PITTSBURGH STEELERS COMMUNICATIONS

Burt Lauten - Director of Communications Michael Bertsch - Communications Manager Angela Tegnelia - Communications Coordinator Thomas Chapman - Communications Intern



UPMC ROONEY SPORTS COME

PITTSBURGH STEELERS

3400 South Water Street • Pittsburgh, PA 15203 412-432-7820 • Fax: 412-432-7878



PITTSBURGH STEELERS GAME RELEASE AFC WILD CARD WEEKEND

CLEVELAND BROWNS

	GAME	INFORM	ATION				
	Sunday, January 10 8:15 p.m. ET		Heinz Field Pittsburgh, PA Capacity 68,400 //	Natural Grass			
	NBC Locally WPXI-TV		Al Michaels (play-b Cris Collinsworth (a Michelle Tafoya (fie	nalysis)			
	Steelers Radio Network (48 a 102.5 WDVE-FM (Pittsburgh) 970 WBGG-AM (Pittsburgh)	•	Bill Hillgrove (play- Tunch Ilkin (analysi Craig Wolfley (analy Missi Matthews (fie	s) ysis)			
	TI	HE SERII	ES				
All-Time	Steelers lead, 77-60-1	Last: Brown	s Win, 24-22 (Jan. 3,	2020)			
Home	Steelers lead, 49-21-0	Last: Steele	ers Win, 38-7 (Oct. 18, 2020)				
Away	Browns lead, 39-28-1 Last: Browns Win, 24-22 (Jan. 3, 2020)						
	TH	E COACH	IES				
				1			

	Head Coach	At Franchise	Overall	vs. Opponent			
Steelers	Mike Tomlin	145-78-1 (14)	145-78-1 (14)	22-5-1			
Browns	Kevin Stefanski	11-5 (1)	11-5 (1)	1-1			

	WHAT'S INSIDE
2	Covering The Steelers
3-4	NFL Standings
5	Countdown To Kickoff
6-11	NFL Playoff Notes
9	Steelers Record When
11-19	Team Notes
19-23	Mike Tomlin Notes
23-26	Offensive Team Notes
25	Ben In The Record Book
26	Ben By The Numbers
25-33	Ben Roethlisberger Notes
33-38	Offensive Player Notes
39-48	Defensive Team Notes
49-57	Defensive Player Notes
57-58	Special Teams Player Notes
59-66	Steelers-Browns Series History
67	NFL Rankings History
68	Steeler In Domes
69-70	Rushing Combinations
71-72	Receiving Combinations
73	Starting QB Records
74-78	All-Time Individual Leaders
70.04	D . 16 .:

'	WHAT'S INSIDE
85	How The Steelers Were Built
86	Depth Chart
87-88	Transactions
89-109	Updated Player Bios
110-114	Updated Supplemental Bios
115	2020 Results
115-117	2020 Individual Statistics
118	2020 Game-by-Game Starters
119-120	2020 Participation
121-122	2020 Individual Game Highs
123-127	2020 Drive Breakdown
128	2020 3rd/4th Down Conversions
129-136	2020 Miscellaneous Stats
137-138	2020 Game-By-Game Statistics
139	2020 Big Games
140	2020 Opening Drives
141-153	2020 Individual Stats Breakdown
154-156	2020 Turnover Chart
157	2020 NFL Stat Rankings
158-173	2020 Game Recaps
174-176	The Last Time
177-227	Steelers In The Postseason

	2020 REGULAR SCHEDULE (12-4)							
Day	Date	Opponent	Location	TV	Time/Result			
Mon.	Sept. 14	New York Giants	MetLife Stadium	ESPN	W, 26-16			
Sun.	Sept. 20	Denver	Heinz Field	•	W, 26-21			
Sun.	Sept. 27	Houston	Heinz Field	•	W, 28-21			
Sun.	0ct. 4	BYE WEEK*						
Sun.	0ct. 11	Philadelphia	Heinz Field	FOX	W, 39-28			
Sun.	Oct. 18	Cleveland	Heinz Field	•	W, 38-7			
Sun.	0ct. 25	Tennessee*	Nissan Stadium	•	W, 27-24			
Sun.	Nov. 1	Baltimore*	M&T Bank Stadium	•	W, 28-24			
Sun.	Nov. 8	Dallas	AT&T Stadium	•	W, 24-19			
Sun.	Nov. 15	Cincinnati	Heinz Field	FOX	W, 36-10			
Sun.	Nov. 22	Jacksonville	EverBank Field	•	W, 27-3			
Wed.	Dec. 2	Baltimore#	Heinz Field		W, 19-14			
Mon.	Dec. 7	Washington#	Heinz Field	FOX	L, 17-23			
Sun.	Dec. 13	Buffalo	New Era Field		L, 15-26			
Mon.	Dec. 21	Cincinnati	Paul Brown Stadium	ESFN	L, 17-27			
Sun.	Dec. 27	Indianapolis	Heinz Field	•	W, 28-24			
Sun.	Jan. 3	Cleveland	FirstEnergy Stadium	•	L, 22-24			

*The Steelers game at Tennessee originally scheduled for Week 4, was rescheduled for Week 7. Pittsburgh's game at Baltimore moved from Week 7 to Week 8. The Steelers bye week was moved from Week 8 to Week 4.

The Steelers game vs. Baltimore, originally scheduled for Thanksgiving (Nov. 26), was postponed three times and ultimately moved to Dec. 2 (Wednesday). It forced Pittsburgh's next game vs. Washington to get moved from Dec. 6 (Sunday) to Dec. 7 (Monday).

NOTE: All times are Eastern | Home games in **Bold**

	2020 POSTSEASON SCHEDULE					
Day	Date	Game				
Sun.	Jan. 10	vs. Cleveland // Heinz Field (Wild Card Weekend)				
Sat./Sun.	Jan. 16/17	Divisional Playoff Games				
Sun.	Jan. 24	Conference Championships				
Sun.	Feb. 7	Super Bowl LV (Tampa, Fla.)				

@SteelersPRDept

The Steelers Communications Department has created a Twitter account — @SteelersPRDept — for media to follow for news and information relating to the team. The department's Twitter account is the primary platform for how the team disseminates news and information including press releases, media advisories, practice and media availability times and more.

www.Steelers.com

For all of the most up-to-date information on the Pittsburgh Steelers, visit the team's official website at www.steelers.com Updated daily, the website has the most extensive information on upcoming games and the most comprehensive news on the Steelers.





79-84 Roster Information

















COVERING THE STEELERS

WEEKLY ZOOM PRESS CONFERENCES

- The Steelers will make head coach **Mike Tomlin**, defensive coordinator **Keith Butler**, offensive coordinator **Randy Fichtner** and players available via Zoom video conference calls.
- Outlets will use the Raise Hand feature in Zoom. Steelers PR will call on you when it is your turn to ask a question.

Monday, January 4

- NT **Tyson Alualu** will be available via Zoom (Weekday 1) at 11 a.m.
- WR **Chase Claypool** will be available via Zoom (Weekday 1) at 11:45 a.m.
- WR **Diontae Johnson** will be available via Zoom (Weekday 1) at 12:15 p.m.

Tuesday, January 5

Head Coach Mike Tomlin will be available via Zoom (Weekday 1) at Noon

Wednesday, January 6

- G **David DeCastro** will be available via Zoom (Weekday 1) at 10:30 a.m.
- QB **Ben Roethlisberger** will be available via Zoom (Weekday 1) at 11:45 a.m.
- Practice: 12:15 p.m. − 2:15 p.m.
- DT **Cameron Heyward** will be available via Zoom (Weekday 1) at 2:15 p.m.
- WR **JuJu Smith-Schuster** will be available via Zoom (Weekday 1) at 2:30 p.m.
- Mike Tomlin will be available by request via Zoom (Weekday 1)

Thursday, January 7

- **Keith Butler** will be available via Zoom (Weekday 1) at 10:20 a.m.
- **Danny Smith** will be available via Zoom (Weekday 2) at 10:30 a.m.
- **Randy Fichtner** will be available via Zoom (Weekday 1) at 10:40 a.m.
- Practice: Noon -2 p.m.
- S **Minkah Fitzpatrick** will be available via Zoom (Weekday 1) at 2:15 p.m.
- **Mike Tomlin** will be available by request via Zoom (Weekday 1)
- Additional player(s) will be available via Zoom (Weekday 1) at TBD

Friday, January 8

- Practice: 11:30 a.m. − 1 p.m.
- Mike Tomlin will be available by request via Zoom (Weekday 1)
- Additional player(s) will be available via Zoom (Weekday 1) at TBD

Saturday, January 9

None

OFFICIAL STEELERS WEBSITE

Media and fans can read about the latest Steelers news on the official Steelers website. The site, www.steelers.com, features breaking news statistics, player biographies and much more

MEDIA ONLY SECTION OF STEELERS.COM

The Steelers Media Relations Department offers a "Media-Only" section on steelers.com. Go to www.steelers.com/media use the password "steelersmedia". All press releases, credential requests and media information are available.

NFLCOMMUNICATIONS.COM

Journalists worldwide have access to the dedicated media website featuring news from the NFL and its teams. Daily releases, statistics, domestic and international NFL updates and other information about the NFL are available.

STEELERS RADIO COVERAGE

For the 22nd consecutive year, WDVE-FM (102.5) and WBGG-AM (970) are carrying all Steelers games.

Additionally, Steelers games can be heard on a 48-station network spanning Pennsylvania, West Virginia, Ohio, Maryland, New York and South Carolina. All Steelers games will be broadcast in both English and Spanish on Steelers.com.

For the 27th straight season, Bill Hillgrove serves as the "Voice of the Steelers" and handles play-by-play duties for the broadcast. Joining Hillgrove for his 23rd season as an expert analyst is Tunch Ilkin, the former Steelers All-Pro offensive tackle. Joining the team for his 19th season is former Steelers offensive lineman Craig Wolfley, who provides sideline analysis. In her second year, Missi Matthews will be in the operational zone throughout the regular season.

Fans in Mexico can also listen to Steelers broadcasts on Grupo Imagen and games are heard on www.steelers.com/espanol. Stations on the Steelers Radio Network include:

FLAGSHIP STATIONS

WDVE-FM (102.5) WBGG-AM (970)

AFFILIATES

PENNSYLVANIA	Latrobe-WCNS (1480)	MARYLAND
Altoona-WVAM (1430)	Milton-WVLY (100.9)	Cumberland-WRQE (106.1)
Altoona-WRKY (104.9)	Saegertown-WUZZ (94.3)	Hagerstown-WHAG (1410)
Beaver Falls-WBVP (1230)	Somerset-WNTI (990)	
Beaver Falls-WMBA (1460)	Starview-WONN (92.7)	VIRGINIA
Bedford-WBVE (107.5)	State College-WQWK (1450)	Vienna-WDMX (100.1)
Butler-WISR (680)	Uniontown-WMBS (590)	
Chambersburg-WCHA (800)	Washington-WJPA (1450)	WEST VIRGINIA
Clarendon-WKNB (104.3)	Williamsport-WCXR (99.3)	Fairmont-WRLF (94.3)
Clarion-WCCR (92.7)	Williamsport-WZXR (103.7)	Fairmont-WMMN (920)
Cooperstown-WUUZ (107.7)		New Martinsville-WXCR
DuBois-WIFT (102.1)	OHIO	(92.3)
DuBois-WKFT (101.3)	Fremont-WOHF (92.1)	
Erie-WRKT (104.9)	Marietta-WJAW (630)	
Johnstown-WNTJ (1490)	Youngstown-WNIO (1390)	

STEELERS NATION HD RADIO

Johnstown-WRKW (99.1)

Steelers Nation Radio is a 24-hour/day HD radio station dedicated specifically to the Pittsburgh Steelers. It can be heard on **www.steelers.com**, the official Steelers app or the iheart app on your smartphone, and at 102.5 WDVE HD2.

A daily schedule of what is on Steelers Nation HD Radio is available at **www.facebook.** com/steelersnationradio.

^{*}Schedule subject to change

^{*}Zoom calls may occur up to 10 minutes before or after its scheduled time. Please plan accordingly.



							ON STANDING					
AFC East	Overall Record	Head to Head	Division Record	Common Games Record	Conf Record	Strength of Victory (Wins)	Strength of Schedule (Wins)	Conf PF + PA Rank	Overall PF + PA Rank	Common Game Net Pts	Overall Net Pts	
yx-Buffalo	13-3-0		6-0-0	0-0-0	10-2-0	.471 (98)	.512 (131)	8	18	0	126	16
Miami	10-6-0		3-3-0	0-0-0	7-5-0	.347 (55)	.467 (119)	12	21	0	66	1
New England	7-9-0		3-3-0	0-0-0	6-6-0	.429 (48)	.527 (135)	16	34	0	-27	-5
NY Jets	2-14-0		0-6-0	0-0-0	1-11-0	.656 (21)	.594 (152)	29	58	0	-214	-27
AFC North	Overall	Head to	Division	Common	Conf	Strength of	Strength of	Conf PF +	Overall PF	Common	Overall	Net
	Record	Head	Record	Games Record	Record	Victory (Wins)	Schedule (Wins)	PA Rank	+ PA Rank	Game Net Pts	Net Pts	TDs
yx-Pittsburgh	12-4-0		4-2-0	0-0-0	9-3-0	.448 (85)	.475 (120)	9	15	0	104	14
x-Baltimore	11-5-0	2	4-2-0	0-0-0	7-5-0	.401 (69)	.494 (125)	5	9	0	165	18
x-Cleveland	11-5-0	-2	3-3-0	0-0-0	7-5-0	.406 (70)	.451 (114)	16	35	0	-11	0
Cincinnati	4-11-1		1-5-0	0-0-0	4-8-0	.420 (28)	.529 (131)	23	51	0	-113	-14
AFC South	Overall	Head to	Division	Common	Conf	Strength of	Strength of	Conf PF +	Overall PF	Common	Overall	Net
	Record	Head	Record	Games Record	Record	Victory (Wins)	Schedule (Wins)	PA Rank	+ PA Rank	Game Net Pts	Net Pts	TDs
yx-Tennessee	11-5-0	0	5-1-0	0-0-0	8-4-0	.398 (70)	.475 (121)	13	28	0	52	7
x-Indianapolis	11-5-0	0	4-2-0	0-0-0	7-5-0	.384 (67)	.443 (113)	10	19	0	89	7
Houston	4-12-0		2-4-0	0-0-0	3-9-0	.219 (14)	.541 (138)	24	45	0	-80	-11
Jacksonville	1-15-0		1-5-0	0-0-0	1-11-0	.688 (11)	.549 (140)	31	61	0	-186	-20
AFC West	Overall	Head to	Division	Common	Conf	Strength of	Strength of	Conf PF +	Overall PF	Common	Overall	Net
	Record	Head	Record	Games Record	Record	Victory (Wins)	Schedule (Wins)	PA Rank	+ PA Rank	Game Net Pts	Net Pts	TDs
*zyx-Kansas City	14-2-0		4-2-0	0-0-0	10-2-0	.464 (104)	.465 (119)	8	16	0	111	13
Las Vegas	8-8-0		4-2-0	0-0-0	6-6-0	.477 (61)	.539 (138)	21	40	0	-44	-7
LA Chargers	7-9-0		3-3-0	0-0-0	6-6-0	.344 (38)	.482 (123)	20	41	0	-42	-4
Denver	5-11-0		1-5-0	0-0-0	4-8-0	.388 (31)	.566 (145)	25	53	0	-123	-12
	Overall Record	Head to Head	Division Record	Common Games Record	Conf Record	Strength of Victory (Wins)	Strength of Schedule (Wins)	Conf PF + PA Rank	Overall PF + PA Rank	Common Game Net Pts	Overall Net Pts	Net TDs
yx-Washington	7-9-0		4-2-0	0-0-0	5-7-0	.388 (42)	.459 (116)	16	29	0	6	0
NY Giants	6-10-0	0	4-2-0	0-0-0	5-7-0	.427 (40)	.502 (127)	21	40	0	-77	-11
Dallas	6-10-0	0	2-4-0	0-0-0	5-7-0	.333 (31)	.471 (119)	22	45	0	-78	-15
Philadelphia	4-11-1		2-4-0	0-0-0	4-8-0	.448 (30)	.537 (133)	28	46	0	-84	-6
NFC North	Overall	Head to	Division	Common	Conf	Strength of	Strength of	Conf PF +	Overall PF	Common	Overall	Net
	Record	Head	Record	Games Record	Record	Victory (Wins)	_	PA Rank	+ PA Rank	Game Net Pts	Net Pts	TDs
*zyx-Green Bay	13-3-0		5-1-0	0-0-0	10-2-0	.387 (80)	.428 (109)	8	14	0	140	24
x-Chicago	8-8-0		2-4-0	0-0-0	6-6-0	.336 (43)	.488 (125)	19	36	0	2	-1
Minnesota	7-9-0		4-2-0	0-0-0	5-7-0	.366 (41)	.504 (129)	20	40	0	-45	2
Detroit	5-11-0		1-5-0	0-0-0	4-8-0	.350 (28)	.508 (130)	25	52	0	-142	-23
NFC South	Overall	Head to	Division	Common	Conf	Strength of	Strength of	Conf PF +	Overall PF	Common	Overall	Net
	Record	Head	Record	Games Record	Record	Victory (Wins)	Schedule (Wins)	PA Rank	+ PA Rank	Game Net Pts	Net Pts	TDs
yx-New Orleans	12-4-0		6-0-0	0-0-0	10-2-0	.406 (78)	.459 (117)	6	10	0	145	20
x-Tampa Bay	11-5-0		4-2-0	0-0-0	8-4-0	.392 (69)	.488 (125)	6	11	0	137	17
Carolina	5-11-0		1-5-0	0-0-0	4-8-0	.388 (31)	.531 (136)	24	42	0	-52	-8
Atlanta	4-12-0		1-5-0	0-0-0	2-10-0	.391 (25)	.551 (141)	19	35	0	-18	-8
NFC West	Overall Record	Head to Head	Division Record	Common Games Record	Conf Record	Strength of Victory (Wins)	Strength of Schedule (Wins)	Conf PF + PA Rank	Overall PF + PA Rank	Common Game Net Pts	Overall Net Pts	
yx-Seattle	12-4-0		4-2-0	0-0-0	9-3-0	.404 (77)	.447 (114)	13	23	0	88	13
x-LA Rams	10-6-0		3-3-0	0-0-0	9-3-0	.484 (77)	.494 (126)	12	23	0	76	10
Arizona	8-8-0		2-4-0	0-0-0	6-6-0	.441 (56)	.475 (121)	12	25	0	43	7
	-			-	-							3
San Francisco	6-10-0		3-3-0	0-0-0	4-8-0	.448 (43)	.549 (140)	20	38	0	-14	<u> </u>

x - clinched playoff berth y - clinched division title

z - clinched first-round bye * - clinched home-field advantage

y @Steelers **y** @SteelersPRDept **f** /Steelers



	2020 NFL REGULAR-SEASON STANDINGS													
	AFC Team	Div	Overall Record	Head to Head	Div Seed (intra-div tie brkr)	Conf Record	Common Games Record	Strength of Victory (Wins)	Strength of Schedule (Wins)	Conf PF + PA Rank	Overall PF + PA Rank	Conf Net Pts	Overall Net Pts	
1	*zyx-Kansas City	West	14-2-0		1	10-2-0	0-0-0	.464 (104)	.465 (119)	8	16	100	111	13
2	yx-Buffalo	East	13-3-0		1	10-2-0	0-0-0	.471 (98)	.512 (131)	8	18	105	126	16
3	yx-Pittsburgh	North	12-4-0		1	9-3-0	0-0-0	.448 (85)	.475 (120)	9	15	86	104	14
4	yx-Tennessee	South	11-5-0		1	8-4-0	0-0-0	.398 (70)	.475 (121)	13	28	49	52	7
5	x-Baltimore	North	11-5-0	1	2	7-5-0	0-0-0	.401 (69)	.494 (125)	5	9	118	165	18
6	x-Cleveland	North	11-5-0	1(b)	3	7-5-0	0-0-0	.406 (70)	.451 (114)	16	35	-55	-11	0
7	x-Indianapolis	South	11-5-0	-1(a),-1(b)	2	7-5-0	0-0-0	.384 (67)	.443 (113)	10	19	41	89	7
8	Miami	East	10-6-0		2	7-5-0	0-0-0	.347 (55)	.467 (119)	12	21	34	66	1
9	Las Vegas	West	8-8-0		2	6-6-0	0-0-0	.477 (61)	.539 (138)	21	40	4	-44	-7
10	New England	East	7-9-0	1	3	6-6-0	0-0-0	.429 (48)	.527 (135)	16	34	23	-27	-5
11	LA Chargers	West	7-9-0	-1	3	6-6-0	0-0-0	.344 (38)	.482 (123)	20	41	-30	-42	-4
12	Denver	West	5-11-0		4	4-8-0	0-0-0	.388 (31)	.566 (145)	25	53	-75	-123	-12
13	Cincinnati	North	4-11-1		4	4-8-0	0-0-0	.420 (28)	.529 (131)	23	51	-77	-113	-14
14	Houston	South	4-12-0		3	3-9-0	0-0-0	.219 (14)	.541 (138)	24	45	-44	-80	-11
15	NY Jets	East	2-14-0		4	1-11-0	0-0-0	.656 (21)	.594 (152)	29	58	-142	-214	-27
16	Jacksonville	South	1-15-0		4	1-11-0	0-0-0	.688 (11)	.549 (140)	31	61	-137	-186	-20
	NFC Team	Div	Overall Record	Head to Head	Div Seed (intra-div tie brkr)	Conf Record	Common Games Record	Strength of Victory (Wins)	Strength of Schedule (Wins)	Conf PF + PA Rank	Overall PF + PA Rank	Conf Net Pts	Overall Net Pts	Net TDs
1	*zyx-Green Bay	North	13-3-0		1	10-2-0	0-0-0	.387 (80)	.428 (109)	8	14	98	140	24
2	yx-New Orleans	South	12-4-0		1	10-2-0	0-0-0	.406 (78)	.459 (117)	6	10	127	145	20
3	yx-Seattle	West	12-4-0		1	9-3-0	0-0-0	.404 (77)	.447 (114)	13	23	48	88	13
4	yx-Washington	East	7-9-0		1	5-7-0	0-0-0	.388 (42)	.459 (116)	16	29	17	6	0
5	x-Tampa Bay	South	11-5-0		2	8-4-0	0-0-0	.392 (69)	.488 (125)	6	11	90	137	17
6	x-LA Rams	West	10-6-0		2	9-3-0	0-0-0	.484 (77)	.494 (126)	12	23	72	76	10
7	x-Chicago	North	8-8-0		2	6-6-0	3-2-0	.336 (43)	.488 (125)	19	36	-36	2	-1
8	Arizona	West	8-8-0		3	6-6-0	1-4-0	.441 (56)	.475 (121)	12	25	27	43	7
9	Minnesota	North	7-9-0		3	5-7-0	0-0-0	.366 (41)	.504 (129)	20	40	-38	-45	2
10	San Francisco	West	6-10-0	1	4	4-8-0	0-0-0	.448 (43)	.549 (140)	20	38	-23	-14	3
11	NY Giants	East	6-10-0	-1	2	5-7-0	0-0-0	.427 (40)	.502 (127)	21	40	-41	-77	-11
12	Dallas	East	6-10-0		3	5-7-0	0-0-0	.333 (31)	.471 (119)	22	45	-68	-78	-15
13	Carolina	South	5-11-0	1	3	4-8-0	0-0-0	.388 (31)	.531 (136)	24	42	-46	-52	-8
14	Detroit	North	5-11-0	-1	4	4-8-0	0-0-0	.350 (28)	.508 (130)	25	52	-103	-142	-23
15	Philadelphia	East	4-11-1		4	4-8-0	0-0-0	.448 (30)	.537 (133)	28	46	-68	-84	-6
16	Atlanta	South	4-12-0		4	2-10-0	0-0-0	.391 (25)	.551 (141)	19	35	-56	-18	-8

x - clinched playoff berth y - clinched division title z - clinched first-round bye * - clinched home-field advantage



GAME NOTES

	COUNTDOWN TO KICKOFF		COUNTDOWN TO KICKOFF
	WR Chase Claypool (873), WR Diontae Johnson (923) and WR JuJu Smith-		Pittsburgh trailed Indianapolis by 17 points (24-7) in the third quarter but rallied for a 28-21
800	Schuster (831) each have 800+ yards receiving in 2020. The Steelers, Panthers Cowboys are the only teams to feature three wideouts with at least 800 yards receiving this season.	17	victory. The 17-point come-from-behind victory was tied for the third largest second-half comeback in franchise history.
337	Since 2014, the Steelers have recorded 337 sacks, which is the most sacks among all NFL teams. Pittsburgh has 33 more sacks than the next best team.	17	LB T.J. Watt has recorded 17 forced fumbles in his career. The 17 forced fumbles are the most in the NFL since the start of the 2017 season.
278	Pittsburgh did not allow a sack in 278 consecutive pass attempts (streak ended at Buffalo in Week 14). It was the second longest streak since the 1970 NFL-AFL merger. Miami (775	17	LB T.J. Watt's 17 combined interceptions (three), forced fumbles (10) and fumble recoveries (four) rank tied for first in the NFL since 2019.
205	pass attempts, 1988-89) is the only franchise to own a longer streak. WR JuJu Smith-Schuster was the third player in NFL history to register 250 career	14	LB T.J. Watt is the first player in franchise history with 14.0 or more sacks in multiple seasons. He is the 14th player in NFL history with at least 14.5 sacks in back-to-back seasons,
265	receptions before his 24th birthday. His 265 catches ranked second in League history among players 23 or younger.		and just the sixth since 1993. LB T.J. Watt (three seasons) has joined Pro Football Hall of Famers Reggie White (four) and
181	Since 2014, the Steelers' offensive line unit has yielded 181 sacks, which is the fewest sacks allowed among all NFL teams.	13.0+	Derrick Thomas (three) as the only players to record at least 13 sacks in three of their first four seasons since 1982, when the individual sack became an official NFL statistic. Watt recorded
149	Since entering the NFL in 2010, CB Joe Haden has recorded 149 career passes defended, which leads the League since 2010 and ranks third among active NFL players.	13	13 sacks in 2018, 14.5 sacks in 2019 and 13.0 sacks in 2020. 5 Minkah Fitzpatrick's 13 total takeaways (interceptions and fumble recoveries) rank second in the NFL since 2019.
127	Mike Tomlin and QB Ben Roethlisberger have teamed up for 127 regular-season wins, which are the third-most by a head coach-quarterback pairing in NFL history.		Pittsburgh has played Cleveland in its regular-season finale on 13 occasions in franchise
103	Pittsburgh leads the NFL with 103 tackles for loss, which ranks first by the franchise and tied for third in the NFL since 2008.	12-1	history. The Steelers have won 12 straight meetings with the Browns in their regular-season finale.
96	OL Alejandro Villanueva extended his regular-season games played streak to 96 which		Pittsburgh overcame a 10-point halftime deficit to win, 27-24, in Week 8 at Baltimore (17-
	is tied for the second-longest active streak among active NFL offensive tackles.	10	7). The Steelers were the first opponent to overcome a halftime deficit of 10 or more points at Baltimore since Oct. 5, 1997. The Ravens are now 59-3 (.952) in franchise history at home
84	WR Chase Claypool hauled in an 84-yard TD in Week 2 vs. Denver. The 84-yard TD reception was tied for the fourth-longest by a rookie in franchise history. The 84-yard TD reception		when leading at halftime by 10 or more points.
	marked the longest scrimmage TD by a Canadian-born player in NFL history.	6TH	CB Mike Hilton is the sixth defensive back in the NFL with at least eight TFL, 3.0 sacks,
	Pittsburgh has registered at least 1.0 sack in an NFL record 73 consecutive regular-season		three interceptions, two fumble recoveries and one forced fumble in a season since 1999. LB T.J. Watt leads the NFL with 15.0 sacks, 23 TFL and 41 QB hits in 2020. Six players have
73	games. Tampa Bay (1999-2003) held the previous League record with at least 1.0 sack in 69 consecutive regular-season games. Head coach Mike Tomlin was on the Buccaneers staff	6	led the League in sacks, TFL and QB hits in the same season since 2006. Four went on to
	during the final three seasons of the streak.		capture NFL Defensive Player of the Year.
	Pittsburgh leads the NFL with 65 takeaways since 2019. The Steelers have forced multiple turnovers in 11 different games this season, which leads the NFL. The Steelers have forced		WR Chase Claypool (nine), WR JuJu Smith-Schuster (nine), WR Diontae Johnson (seven), WR James Washington (five) and TE Eric Ebron (five) have each registered at
65	multiple turnovers in 24 games since 2019, which leads the NFL in that span (eight more		least five receiving TDs in 2020. The Steelers are the the seventh team in NFL history with at
	multiple takeaway games than any other team in the League).	5	least five receivers with five or more TD receptions. Each of the previous six teams also had
58.0	DT Cameron Heyward's 58.0 career sacks are the second-most by a Steelers' defensive lineman, third-most among active NFL defensive tackles and seventh by any Steelers player since 1982.		five. The Steelers joined the New York Giants (1963), St. Louis Rams (1999), Indianapolis Colts (2004), Green Bay Packers (2011), New Orleans Saints (2011) and Tampa Bay Buccaneers (2018).
	Pittsburgh has recorded 50 or more sacks in each of the last four seasons (2017–20). The		WR Chase Claypool became the fourth rookie since 1970 with at least two receiving TDs
50	Steelers are the first team in the NFL to recorded 50 or more sacks in four consecutive seasons	4TH	and one rushing TD in a single game in the Steelers' 38-29 win over Philadelphia in Week 5. He joined Lynn Cain (Oct. 14, 1979), Joey Galloway (Nov. 12, 1995) and Kareem Hunt
	since the New York Giants (1985–88). Pittsburgh is the eighth team to accomplish the feat since sacks became an official statistic in 1982.		(Sept. 7, 2017).
	The Steelers lead the NFL in sacks (56) and rank second in takeaways (27) and		LB T.J. Watt has recorded 15.0 sacks, 23 TFLs and 41 QB hits this season. He's the third
50	rank third in scoring defense (19.5). No team since the 1970 NFL-AFL merger (50 years) has	3RD	player since at least 2006 to record at least 15.0 sacks, 23 tackles for loss and 40 quarterback hits in a season. The previous two players (J.J. Watt, 2012, 2014-15, and Aaron Donald,
	finished with the lead in all three categories. Since entering the NFL in 2017, LB T.J. Watt has recorded 49.5 sacks, which ranks third		2018) each won Defensive Player of the Year.
49.5	overall and second among all NFL linebackers over that span. His 49.5 sacks are the most by		WR Chase Claypool registered seven receptions for 110 yards and three TDs, and added
	a Steeler over his first four seasons with the franchise.	3RD	a rushing TD, in the Steelers' 38-29 win over Philadelphia in Week 5. He is the third rookie wide receiver to record four TDs in a single game in NFL history, joining Jerry Butler (Sept.
34.0	LB T.J. Watt has recorded 34.0 sacks in 32 career games at Heinz Field. He has collected at least half a sack in 20 of the Steelers last 22 home games. Only one player in NFL history has		23, 1979) and Harlon Hill (Oct. 31, 1954).
0 1.0	registered more sacks over their first 32 career home games.		LB T.J. Watt has registered 13.0 or more sacks in each of the last three seasons. Pro Football
20	CB Mike Hilton ranks tied for second and tied for fourth, respectively, in sacks (3.0) and TFL	3	Hall of Famer Reggie White is the only player in NFL history with a longer streak of seasons with 13.0 or more sacks. White had a pair of four-season streaks (1985-88 and 1990-93).
30	(eight) among defensive backs despite missing four games due to injury. His 9.5 sacks and 30 TFL both rank second in the NFL among DBs since 2017 (when he entered the League).	1	S Minkah Fitzpatrick is the only player in the NFL this season with at least four
29	Since entering the NFL in 2010, CB Joe Haden has recorded 29 career interceptions, which	1	interceptions, one forced fumble and one fumble recovery.
ы	ranks third among active NFL players.	1	LB T.J. Watt is the only active player in the NFL with at least 13.0 sacks in each of the last three seasons.
	The Steelers either lead or share the NFL lead in 20 different defensive categories, including tackles for loss (103), tackles for loss/game (6.4), quarterback hit percentage on pass plays		Pittsburgh did not allow a sack in five straight games (Week 9–13). The Steelers' five-game
	(22.4%), quarterback pressures (198), quarterback pressures/game (12.4), sacks/game	0	streak without surrendering a sack was the franchise's longest streak since 1982 when sacks
20	(3.50), sacks (56.0), yards lost by sack (384.0), quarterback hits (136), quarterback hits/		became an official category. Pittsburgh's five-game streak without allowing a sack was tied for the third longest in the NFL since 1982.
	game (8.5), defensive completion percentage (56.7%), fewest completions allowed (298), interceptions/game (1.13), interceptions (18), fourth down defense (25.0), opposing QB		to the disaction goes in the fit contect 1702.
	rating (76.7), quarterback hurries (81), quarterback hurries/game (5.1), sacks/pass attempt		
	(10.65%) and passes defensed (84)		

(10.65%) and passes defensed (84).



KINGS OF THE NORTH

- Pittsburgh clinched the 2020 AFC North title to mark the team's 24th division title, ninth since 2002 and fourth in the last seven years (2014, 2016, 2017 and 2020).
- The Steelers have earned the division title for the 24th time since the 1970 AFL-NFL merger — the most division crowns by an NFL team in that span.
- Pittsburgh has already clinched a playoff berth for the 32nd time since the 1970 AFL-NFL merger — the most playoff berths by an NFL team in that span.
- Since the AFC North was adopted after the restructuring of the 2002 NFL season when the league realigned divisions after expanding to 32 teams, **Mike Tomlin** has won the division seven times (2007, 2008, 2010, 2014, 2016, 2017 and 2020).
- No other head coach has won the AFC North more than four times (John Harbaugh, Marvin Lewis).
- Pittsburgh's nine AFC North titles almost equal the combined total from the rest of the division since 2002.

AFC NORTH TITLES

Team	Titles	
Pittsburgh Steelers	9	
Baltimore Ravens/ Cincinnati Bengals/ Cleveland Browns	10	

AFC NORTH TITLES

Rank	Team	Titles
1.	Pittsburgh Steelers	9
2.	Baltimore Ravens	6
3.	Cincinnati Bengals	4
4.	Cleveland Browns	0

- There were six teams with one-or-fewer losses entering Week 8, tied for the most such teams at this point of a season since at least 1970. Two of those teams, the Ravens and Steelers met in Baltimore on Nov. 1 in a battle for first place in the AFC North.
- The Week 8 game marked the sixth divisional match-up where both teams have one-orfewer losses in Week 8 or later since 1970.
- The eventual division winner won four of the past five match-ups.

STEELERS DOMINATE THE AFC NORTH

- The AFC North was adopted after the restructuring of the 2002 NFL season when the league realigned divisions after expanding to 32 teams.
- Pittsburgh has either won or shared the AFC North Title 10 times (2002, 2004, 2007, 2008, 2010, 2011, 2014, 2016, 2017 and 2020) and finished second six other occasions (2005, 2006, 2009, 2013, 2015 and 2018).
- With its 24-22 defeat at Cleveland in Week 17, Pittsburgh dropped its overall record against the AFC North to 84-35-1 (.704).
- The Steelers' 84 all-time victories against the AFC North are the most of any divisional
- Pittsburgh's .704 all-time winning percentage against the AFC North is the highest of any divisional team.

- Pittsburgh owns a regular season record of 79-34-1 (.697) vs. AFC North.
- The Steelers' 79 regular season victories against the AFC North are the most of any divisional team.
- Pittsburgh's .697 regular season winning percentage against the AFC North is the highest of any divisional team.
- The Steelers' 79 regular season wins and .697 regular season winning percentage against division opponents are the second-most and second highest among all NFL teams in divisional games (New England, 88 and .772).

REGULAR-SEASON AFC NORTH INTER-DIVISION RECORD

Rank	Team	W	L	T	Win Pct.
1.	Pittsburgh Steelers	79	34	1	.697
2.	Baltimore Ravens	67	47	0	.588
3.	Cincinnati Bengals	51	63	0	.447
4.	Cleveland Browns	30	83	1	.268

- Pittsburgh owns a regular season home record of 43-14 (.754) vs. AFC North.
- The Steelers 43 regular season home victories vs. AFC North foes are the most of any
- Pittsburgh's .754 regular season home winning percentage vs. AFC North is the highest of any divisional team.
- Pittsburgh's 43 regular season home wins and .754 regular season home winning percentage against division opponents are tied for the second-most and second highest among all NFL teams in divisional games (New England, 48 and .842).

REGULAR-SEASON AFC NORTH INTER-DIVISION HOME RECORD

Rank	Team	W	L	T	Win Pct.
1.	Pittsburgh Steelers	43	14	0	.754
2.	Baltimore Ravens	39	18	0	.684
3.	Cincinnati Bengals	28	29	0	.491
4.	Cleveland Browns	19	37	1	.342

- Pittsburgh owns an all-time regular-season road record of 36-20-1 (.640) vs. AFC North.
- The Steelers' 36 regular-season road victories against the AFC North are the most of any divisional team.
- Pittsburgh's .640 regular-season road winning percentage against the AFC North is the highest of any divisional team.
- Pittsburgh's 36 regular-season road wins and .640 regular-season road winning percentage against division opponents are the second-most and second-highest among all NFL teams in divisional games (New England, 40 and .702).

REGULAR-SEASON AFC NORTH INTER-DIVISION ROAD RECORD

Rank	Team	W	L	T	Win Pct.
1.	Pittsburgh Steelers	36	20	1	.640
2.	Baltimore Ravens	28	29	0	.491
3.	Cincinnati Bengals	23	34	0	.404
4.	Cleveland Browns	11	46	0	.193



A COMMON FOE IN THE SAME YEAR

- The Steelers will play Cleveland for the third time this season when they meet in the AFC Wild Card playoff game.
- Pittsburgh is 10-1 (.909) all-time in the third match-up of the season in such games, including 2-0 against the Browns (1994 and 2002).
- The following is a look at the Steelers' match-ups when playing a team three times in the same season.

Date	Opponent	Result	Game
10/23/78	vs. Houston Oilers	L, 24-17	Regular Season
12/3/78	at Houston Oilers	W, 13-3	Regular Season
1/7/79	vs. Houston Oilers	W, 34-5	AFC Championship
9/9/79	vs. Houston Oilers	W, 38-7	Regular Season
12/10/79	at Houston Oilers	L, 20-17	Regular Season
1/6/80	vs. Houston Oilers	W, 27-13	AFC Championship
10/22/89	at Houston Oilers	L, 27-0	Regular Season
12/3/89	vs. Houston Oilers	L, 23-16	Regular Season
12/31/89	vs. Houston Oilers	W, 26-23 (OT)	AFC Wild Card
9/11/94	at Cleveland Browns	W, 17-10	Regular Season
12/18/94	vs. Cleveland Browns	W, 17-7	Regular Season
1/7/95	vs. Cleveland Browns	W, 29-9	AFC Divisional Playoff
11/4/01	vs. Baltimore Ravens	L, 13-10	Regular Season
12/16/01	at Baltimore Ravens	W, 26-21	Regular Season
1/20/02	vs. Baltimore Ravens	W, 27-10	AFC Divisional Playoff
9/29/02	vs. Cleveland Browns	W, 16-13 (OT)	Regular Season
11/3/02	at Cleveland Browns	W, 23-20	Regular Season
1/5/03	vs. Cleveland Browns	W, 36-33	AFC Wild Card
10/23/05	at Cincinnati Bengals	W, 27-13	Regular Season
12/4/05	vs. Cincinnati Bengals	L, 38-31	Regular Season
1/8/06	at Cincinnati Bengals	W, 31-17	AFC Wild Card
9/29/08	vs. Baltimore Ravens	W, 23-20	Regular Season
12/14/08	at Baltimore Ravens	W, 13-9	Regular Season
1/18/09	vs. Baltimore Ravens	W, 23-14	AFC Championship

Date	Opponent	Result	Game
10/3/10	vs. Baltimore Ravens	L, 17-14	Regular Season
12/5/10	at Baltimore Ravens	W, 13-10	Regular Season
1/5/11	vs. Baltimore Ravens	W, 31-24	AFC Divisional Playoff
9/11/14	at Baltimore Ravens	L, 26-6	Regular Season
11/2/14	vs. Baltimore Ravens	W, 43-23	Regular Season
1/3/15	vs. Baltimore Ravens	L, 30-17	AFC Wild Card
11/1/15	vs. Cincinnati Bengals	L, 16-10	Regular Season
12/13/15	at Cincinnati Bengals	W, 33-20	Regular Season
1/9/16	at Cincinnati Bengals	W, 18-16	AFC Wild Card

STEELERS VS. TEAMS: PLAYOFFS

Team	Record	Win Pct.
Baltimore/Indianapolis Colts	5-0	1.000
Cincinnati Bengals	2-0	1.000
Cleveland Browns	2-0	1.000
New York Jets	2-0	1.000
Arizona Cardinals**	1-0	1.000
Los Angeles Rams**	1-0	1.000
Minnesota Vikings**	1-0	1.000
Seattle Seahawks**	1-0	1.000
Baltimore Ravens	3-1	.750
Houston Oilers/Tennessee Titans	3-1	.750
Buffalo Bills	2-1	.667
Dallas Cowboys**	2-1	.667
Kansas City Chiefs	1-1	.500
Miami Dolphins	2-2	.500
Oakland/Los Angeles Raiders	3-3	.500
Denver Broncos	3-5	.375
San Diego Chargers	1-2	.333
New England Patriots	1-4	.200
Green Bay Packers**	0-1	.000
Detroit Lions	0-1	.000
Philadelphia Eagles*	0-1	.000
Jacksonville Jaguars	0-2	.000
Total	36-26	.581

^{* 1947} Eastern Division playoff game

^{**} Super Bowl opponent



STEELERS IN THE WILD CARD

- The Steelers make their 12th appearance in an NFL Wild Card playoff in franchise history when they open the 2020 postseason at Heinz Field on Sunday, Jan. 10.
- Pittsburgh owns a 6-5 (.545) record in the Wild Card round.
- The Steelers last played a Wild Card game in 2017 when they defeated Miami, 30–12.
- Pittsburgh is 3–3 (.500) in home Wild Card games.

WILD CARD GAME-BY-GAME

Date	Opponent	Result
1/9/83	vs. San Diego Chargers	L, 31-28
12/31/89	at Houston Oilers	W, 26-23
1/8/94	at Kansas City Chiefs	L, 24-27 (OT)
12/29/96	vs. Indianapolis Colts	W, 42-14
1/5/03	vs. Cleveland Browns	W, 36-33
1/8/06	at Cincinnati Bengals	W, 31-17
1/5/08	vs. Jacksonville Jaguars	L, 31-29
1/8/12	at Denver Broncos	L, 29-23
1/3/15	vs. Baltimore Ravens	L, 30-17
1/9/16	at Cincinnati Bengals	W, 18-16
1/8/17	vs. Miami Dolphins	W, 30-12
TOTALS		6-5 (.545)

STEELERS PLAYOFF OT GAMES

- Pittsburgh's last overtime playoff game a loss at Denver in a 2011 Wild Card was the team's fifth overtime postseason game in franchise history.
- The Steelers are 2-3 in those contests (1-3 on the road), with all games being decided by six points (except for the Broncos game). All three of the Steelers' overtime losses have come on the road.

STEELERS IN PLAYOFF OVERTIME

Date	Opponent	Result	Round
12/31/89	at Houston Oilers	W, 26-23	Wild Card
1/8/94	at Kansas City Chiefs	L, 27-24	Wild Card
1/11/03	at Tennessee Titans	L, 34-31	Divisional
1/15/05	vs. New York Jets	W, 20-17	Divisional
1/8/12	at Denver Broncos	L, 29-23	Wild Card

HEINZ FIELD: PLAYOFF HISTORY

- The Steelers have hosted 13 playoff games at Heinz Field since the stadium opened in 2001 - the second-most home postseason games in the NFL in the time span (New England, 23).
- Pittsburgh holds an 8-5 (.615) mark in home playoff games at Heinz Field.

STEELERS HEINZ FIELD PLAYOFF GAME HISTORY

Date	Opponent	Result	Round
1/20/02	Baltimore	W, 27-10	AFC Divisional Playoff
1/27/02	New England	L, 24-17	AFC Championship
1/5/03	Cleveland	W, 36-33	AFC Wild Card
1/15/05	NY Jets	W, 20-17 (OT)	AFC Divisional Playoff
1/23/05	New England	L, 41-27	AFC Championship
1/5/08	Jacksonville	L, 31-29	AFC Wild Card
1/11/09	San Diego	W, 35-24	AFC Divisional Playoff
1/18/09	Baltimore	W, 23-14	AFC Championship
1/15/11	Baltimore	W, 31-24	AFC Divisional Playoff
1/23/11	NY Jets	W, 24-19	AFC Championship
1/3/15	Baltimore	L, 30-17	AFC Wild Card
1/8/17	Miami	W, 30-12	AFC Wild Card
1/14/17	Jacksonville	L, 45-42	AFC Divisional Playoff
TOTAL		8-5 (.615)	

HOME PLAYOFF GAMES SINCE 2001

Rank	Team	Games
1.	New England Patriots	23
2.	Pittsburgh Steelers	13
3.	Green Bay Packers	12
4.	Seattle Seahawks	11
5.	Philadelphia Eagles	10



STEELERS RECORD WHEN					
	2020		2020		
Overall:	12-4	Leading after the first quarter:	4-0		
At Home:	7-1	Trailing after the first quarter:	5-2		
On the Road:	5-3	Tied after the first quarter:	3-2		
September	3-0	Leading at the Half:	9-0		
October	3-0	Trailing at the Half:	4-3		
November	3-0	Tied at the Half:	0-0		
December	2-3	Leading after three quarters:	9-1		
January	0-1	Trailing after three quarters:	3-3		
vs. AFC:	9-3	Tied after three quarters:	0-0		
vs. AFC North	4-2	Out-rushing the Opponent:	7-0		
vs. AFC East	0-1	Out-rushed by Opponent	5-4		
vs. AFC South	3-0	35 or More Rushing Attempts:	2-0		
vs. AFC West	1-0	Less Than 25 Passing Attempts:	1-0		
vs. NFC:	3-1	Led in Time of Possession:	8-0		
vs. NFC East	3-1	Trailed in Time of Possession:	4-4		
vs. NFC North	0-0	Led in Takeaway/Turnover Ratio:	9-0		
vs. NFC South	0-0	Even in Takeaway/Turnover Ratio:	2-1		
vs. NFC West	0-0	Trailed in Takeaway/Turnover Ratio:	1-3		
Win the coin toss:	8-0	Individual 100-Yard Rusher:	4-0		
Lose the coin toss:	4-4	Individual 300-Yard Passer:	4-2		
On Turf:	2-2	Individual 100-Yard Receiver:	3-1		
On Grass:	10-2	Individual Opponent 100-Yard Rusher:	1-1		
Scoring First:	8-2	Individual Opponent 300-Yard Passer:	0-0		
Opponent Scored First:	4-2	Individual Opponent 100-Yard Receiver:	4-1		
Scoring 20 or More Points:	11-1	Outdoors:	11-4		
Scoring Less Than 20 Points:	1-3	Indoors:	1-0		

THE COACHES					
Coach	Position	Location			
Mike Tomlin	Head Coach	Sideline			
John Mitchell	Assistant Head Coach	Sideline			
Randy Fichtner	Offensive Coordinator	Sideline			
Matt Canada	Quarterbacks	Sideline			
James Daniel	Tight Ends	Press Box			
Ike Hilliard	Wide Receivers	Sideline			
Eddie Faulkner	Running Backs	Sideline			
Shaun Sarrett	Offensive Line	Sideline			
Adrian Klemm	Assistant Offensive Line	Press Box			
Keith Butler	Defensive Coordinator	Sideline			
Teryl Austin	Senior Defensive Assistant/Secondary	Press Box			
Tom Bradley	Defensive Backs	Sideline			
Karl Dunbar	Defensive Line	Sideline			
Jerry Olsavsky	Inside Linebackers	Sideline			
Danny Smith	Special Teams	Sideline			
Denzel Martin	Assistant Outside Linebackers	Press Box			
Blaine Stewart	Assistant Wide Receivers	Sideline			
Matt Symmes	Coaching Assistant	Press Box			

STEELERS IN THE DIVISIONAL ROUND

Pittsburgh owns a 16-10 (.615) record in its 26 Divisional Playoff games:

DIVISIONAL ROUND GAME-BY-GAME

Date	Opponent	Result
12/21/47	vs. Philadelphia Eagles	L, 21-0
12/23/72	vs. Oakland Raiders	W, 13-7
12/22/73	at Oakland Raiders	L, 33-14
12/22/74	vs. Buffalo Bills	W, 32-14
12/27/75	vs. Baltimore Colts	W, 28-10
12/19/76	at Baltimore Colts	W, 40-14
12/24/77	at Denver Broncos	L, 34-21
12/30/78	vs. Denver Broncos	W, 33-10
12/30/79	vs. Miami Dolphins	W, 34-14
1/1/84	at Los Angeles Raiders	L, 38-10
12/30/84	at Denver Broncos	W, 24-17
1/7/90	at Denver Broncos	L, 24-23
1/9/93	vs. Buffalo Bills	L, 24-3
1/7/95	vs. Cleveland Browns	W, 29-9
1/7/95 1/6/96	vs. Cleveland Browns vs. Buffalo Bills	W, 29-9 W, 40-21
1/6/96	vs. Buffalo Bills	W, 40-21
1/6/96	vs. Buffalo Bills at New England Patriots	W, 40-21 L, 28-3
1/6/96 1/5/97 1/3/98	vs. Buffalo Bills at New England Patriots vs. New England Patriots	W, 40-21 L, 28-3 W, 7-6
1/6/96 1/5/97 1/3/98 1/20/02	vs. Buffalo Bills at New England Patriots vs. New England Patriots vs. Baltimore Ravens	W, 40-21 L, 28-3 W, 7-6 W, 27-10
1/6/96 1/5/97 1/3/98 1/20/02 1/11/03	vs. Buffalo Bills at New England Patriots vs. New England Patriots vs. Baltimore Ravens at Tennessee Titans	W, 40-21 L, 28-3 W, 7-6 W, 27-10 L, 34-31 (OT)
1/6/96 1/5/97 1/3/98 1/20/02 1/11/03 1/15/05	vs. Buffalo Bills at New England Patriots vs. New England Patriots vs. Baltimore Ravens at Tennessee Titans vs. New York Jets	W, 40-21 L, 28-3 W, 7-6 W, 27-10 L, 34-31 (OT) W, 20-17 (OT)
1/6/96 1/5/97 1/3/98 1/20/02 1/11/03 1/15/05 1/15/06	vs. Buffalo Bills at New England Patriots vs. New England Patriots vs. Baltimore Ravens at Tennessee Titans vs. New York Jets at Indianapolis Colts	W, 40-21 L, 28-3 W, 7-6 W, 27-10 L, 34-31 (OT) W, 20-17 (OT) W, 21-18
1/6/96 1/5/97 1/3/98 1/20/02 1/11/03 1/15/05 1/15/06 1/11/09	vs. Buffalo Bills at New England Patriots vs. New England Patriots vs. Baltimore Ravens at Tennessee Titans vs. New York Jets at Indianapolis Colts vs. San Diego Chargers	W, 40-21 L, 28-3 W, 7-6 W, 27-10 L, 34-31 (OT) W, 20-17 (OT) W, 21-18 W, 35-24
1/6/96 1/5/97 1/3/98 1/20/02 1/11/03 1/15/05 1/15/06 1/11/09 1/15/11	vs. Buffalo Bills at New England Patriots vs. New England Patriots vs. Baltimore Ravens at Tennessee Titans vs. New York Jets at Indianapolis Colts vs. San Diego Chargers vs. Baltimore Ravens	W, 40-21 L, 28-3 W, 7-6 W, 27-10 L, 34-31 (OT) W, 20-17 (OT) W, 21-18 W, 35-24 W, 31-24
1/6/96 1/5/97 1/3/98 1/20/02 1/11/03 1/15/05 1/15/06 1/11/09 1/15/11 1/17/16	vs. Buffalo Bills at New England Patriots vs. New England Patriots vs. Baltimore Ravens at Tennessee Titans vs. New York Jets at Indianapolis Colts vs. San Diego Chargers vs. Baltimore Ravens at Denver Broncos	W, 40-21 L, 28-3 W, 7-6 W, 27-10 L, 34-31 (OT) W, 20-17 (OT) W, 21-18 W, 35-24 W, 31-24 L, 23-16



STEELERS IN THE AFC CHAMPIONSHIP

- The Steelers made their 16th appearance in an AFC Championship Playoff game when they fell to the New England Patriots, 36-17, on Sunday, Jan. 22, 2017, at Gillette Stadium.
- Pittsburgh has an 8-8 (.500) record in its 16 AFC Championship games.

AFC CHAMPIONSHIP GAME-BY-GAME

Date	Opponent	Result
12/31/72	vs. Miami Dolphins	L, 21-17
12/29/74	at Oakland Raiders	W, 24-13
1/4/76	vs. Oakland Raiders	W, 16-10
12/26/76	at Oakland Raiders	L, 24-7
1/7/79	vs. Houston Oilers	W, 34-5
1/6/80	vs. Houston Oilers	W, 27-13
1/6/85	at Miami Dolphins	L, 45-28
1/15/95	vs. San Diego Chargers	L, 17-13
1/14/96	vs. Indianapolis Colts	W, 20-16
1/11/98	vs. Denver Broncos	L, 24-21
1/27/02	vs. New England Patriots	L, 24-17
1/23/05	vs. New England Patriots	L, 41-27
1/22/06	at Denver Broncos	W, 34-17
1/18/09	vs. Baltimore Ravens	W, 23-14
1/23/11	vs. New York Jets	W, 24-18
1/22/17	at New England Patriots	L, 36-17
TOTAL		8-8 (.500)

STEELERS SUPER BOWL HISTORY

- The Steelers are 36-25 (.590) in the postseason, including a 21-11 record at home, a 9-12 mark on the road and a 6-2 record at neutral sites (Super Bowls IX, X, XIII, XIV, XXX, XL, XLIII and XLV).
- Pittsburgh has played in the Super Bowl three times since 2005 and the team's eight trips to the Super Bowl are tied for the second most in NFL history with the Dallas Cowboys and Denver Broncos (New England: 9). The Steelers' six wins in the Super Bowl are the most in league history.

SUPER BOWL GAME-BY-GAME

Date	Opponent	Result	Site
1/12/75	Minnesota Vikings	W, 16-6	New Orleans, La.
1/18/76	Dallas Cowboys	W, 21-17	Miami, Fla.
1/21/79	Dallas Cowboys	W, 35-31	Miami, Fla.
1/20/80	Los Angeles Rams	W, 31-19	Pasadena, Calif.
1/28/96	Dallas Cowboys	L, 27-17	Tempe, Ariz.
2/5/06	Seattle Seahawks	W, 21-10	Detroit, Mich.
2/1/09	Arizona Cardinals	W, 27-23	Tampa, Fla.
2/6/11	Green Bay Packers	L, 31-25	Arlington, Texas
Total		6-2 (.750)	

TOMLIN IN THE PLAYOFFS

- **Mike Tomlin** is only the second coach in NFL history to reach two Super Bowls in his first four seasons as a head coach (Joe Gibbs - Washington Redskins).
- The Steelers are 8-7 (.533) during the Tomlin era in the postseason, with four of the seven losses being by six points or less.

- Tomlin is the youngest coach in NFL history to win a Super Bowl.
- The following is a look at the youngest head coaches in Super Bowl history.

Season	Head Coach	Team	Year, Days		
2008	Mike Tomlin	Pittsburgh	36, 323*		
1995	Bill Cowher	Pittsburgh	38, 265		
1968	Don Shula	Baltimore	39, 8		
2002	Jon Gruden	Tampa Bay	39, 162		
1967	John Rauch	Oakland	40, 147		
* Age on Feb. 1, 2009					

- Mike Tomlin became just the seventh coach in NFL history to win a Super Bowl within his first two seasons as head coach.
- The following is a look at the eight coaches who have won a Super Bowl within their first two seasons.

Year	Head Coach	Team	Season
2017	Doug Pederson	Philadelphia Eagles	2nd
2008	Mike Tomlin	Pittsburgh Steelers	2nd
2000	Brian Billick	Baltimore Ravens	2nd
1995	Barry Switzer	Dallas Cowboys	2nd
1989	George Siefert	San Francisco 49ers	1st
1982	Joe Gibbs	Washington Redskins	2nd
1980	Tom Flores	Oakland Raiders	2nd
1971	Don McCafferty	Baltimore Colts	2nd

WINNINGEST ACTIVE COACHES: POSTSEASON

Rank	Coach	Years	Games	Wins	Losses	Win %
1.	Bill Belichick	18	43	31	12	0.721
2.	Kyle Shanahan	1	3	2	1	0.667
	Mike Vrabel	1	3	2	1	0.667
	Doug Pederson	3	6	4	2	0.667
5.	John Harbaugh	8	17	10	7	0.588
6.	Mike McCarthy	9	18	10	8	0.556
	Jon Gruden	5	9	5	4	0.556
8.	Pete Carroll	10	20	11	9	0.550
9.	Mike Tomlin	8	15	8	7	0.533
	Sean Payton	8	15	8	7	0.533
11.	Andy Reid	15	29	15	14	0.517
12.	Sean McVay	2	4	2	2	0.500
	Frank Reich	1	2	1	1	0.500
	Matt LaFleur	1	2	1	1	0.500
15.	Ron Rivera	4	7	3	4	0.429
16.	Mike Zimmer	3	5	2	3	0.400
17.	Bruce Arians	2	3	1	2	0.333
18.	Sean McDermott	2	2	0	2	0.000
19.	Matt Nagy	1	1	0	1	0.000
20.	Kevin Stefanski	-	-	-	-	-



MISCELLANEOUS STEELERS POSTSEASON NOTES

- In 2005, the Steelers became the first No. 6 seed in NFL history to win the Super Bowl. Since then two other Wild Card teams have gone on to win the Super Bowl ('10 Green Bay, sixth seed and '07 Giants, fifth seed).
- Pittsburgh has played in 60 playoff games, which is second all-time behind Dallas (63).

MOST PLAYOFF GAMES IN NFL HISTORY

Rank	Team	Games
1.	Dallas Cowboys	63
2.	Pittsburgh Steelers	61
3.	Green Bay Packers	58
4.	New England Patriots	56
5.	San Francisco 49ers	53
6.	Minnesota Vikings	51
7.	New York Giants	49
8.	Los Angeles/St. Louis/Cleveland Rams	47
	Indianapolis/Baltimore Colts	47
10.	Philadelphia Eagles	46

Pittsburgh has registered 36 playoff victories, which is tied with New England for the most in League history.

MOST PLAYOFF WINS IN NFL HISTORY

Rank	Team	Wins
1.	Pittsburgh Steelers	36
	New England Patriots	36
3.	Green Bay Packers	35
	Dallas Cowboys	35
5.	San Francisco 49ers	32
6.	New York Giants	24
7.	Washington Football Team	23
	Denver Broncos	23
	Indianapolis/Baltimore Colts	23
	Philadelphia Eagles	23

Pittsburgh's 36-25 (.590) all-time playoff record ranks fourth in NFL history.

HIGHEST PLAYOFF WIN PERCENTAGE IN NFL HISTORY (MIN. 30 GAMES)

Rank	Team	Wins	Losses	Win %
1.	New England Patriots	36	20	0.643
2.	San Francisco 49ers	32	21	0.604
3.	Green Bay Packers	35	23	0.603
4.	Pittsburgh Steelers	36	25	0.590
5.	Oakland Raiders, Los Angeles Raiders	22	16	0.579
6.	Dallas Cowboys	35	28	0.556
7.	Washington Redskins, Boston Redskins	23	19	0.548
	Denver Broncos	23	19	0.548
9.	Philadelphia Eagles	23	23	0.500
	Seattle Seahawks	17	17	0.500

- Pittsburgh is 8–5 (.615) all-time in the postseason at Heinz Field since the stadium opened in 2001, including winning five of their previous seven.
- The Steelers won the AFC Central title a team–record six consecutive seasons from 1974-79. They also won four consecutive division titles from 1994-97.
- The Steelers won a team-record seven consecutive postseason games, including two Super Bowls (IX and X), from Dec. 22, 1974 through Dec. 19, 1976. They won six consecutive postseason games from Dec. 30, 1978 through Jan. 20, 1980, including victories in Super Bowls XIII and XIV.
- The Steelers have been shut out only once in the postseason, during the 1947 Eastern Division Playoff game, Dec. 21, 1947, versus the Philadelphia Eagles. The Steelers and Eagles finished that season with 8-4 records and tied for first place in the Eastern Division. In those days, there was only one NFL Championship Game, so the two Pennsylvania neighbors squared off for the right to face the Chicago Cardinals in the Championship Game. The Eagles won, 21-0, but lost in the Championship Game, 28-21, to the Cardinals, the same franchise the Steelers faced in Super Bowl XLIII.
- The Steelers record for fewest points allowed in a playoff game is five, during a 34-5 win in the 1978 AFC Championship Game versus the Houston Oilers at Three Rivers Stadium, on Jan. 7, 1979. The Steelers allowed a team-high 45 points during a 45-28 AFC Championship Game road loss to the Miami Dolphins on Jan. 6, 1985.
- Pittsburgh has faced 22 different teams in the postseason and has a winning record against 12 of those opponents. The Steelers have split their postseason contests with three teams and have a losing record versus seven teams.

FIVE STEELERS NAMED TO THE PRO BOWL

- DT Cameron Heyward, LB T.J. Watt, C Maurkice Pouncey, S Minkah **Fitzpatrick** and G **David DeCastro** were named to the 2021 Pro Bowl.
- The Steelers have multiple players in the Pro Bowl for the 20th-straight season and for the 29th time in the last 32 seasons. Pittsburgh has had five or more selections in the Pro Bowl for five consecutive years (2017–21).
- Heyward has been selected to his third-straight Pro Bowl and fourth trip overall (replaced an injured player following the 2017 season).
- Watt earned his second Pro Bowl selection in as many years. He was named to the 2019 Pro Bowl following the 2018 season in place of an injured player.
- Fitzpatrick is also a two-time Pro Bowl selection (2020–21).
- This marks DeCastro's sixth-straight Pro Bowl selection (2015-20 seasons) and Pouncey's ninth time being named to the Pro Bowl in his NFL career (2010-12, 2014 and 2016-20 seasons).

WHEN FACING STARTING QB DRAFTED NO. 1 OVERALL

- Pittsburgh will play its fifth game this season against an opposing starting QB who was drafted No. 1 overall on Sunday when the Steelers play host to Cleveland and Baker Mayfield.
- Pittsburgh has already faced Mayfield (twice), Washington's Alex Smith and Cincinnati's Joe Burrow. The Steelers captured two of those four meetings.
- Three of the first four meetings, against Mayfield, Smith and Burrow, took place at Heinz Field.
- Pittsburgh routed the Bengals, 36–10, in Week 10 and Browns, 38–7, in Week 6.
- With Cleveland's 24-22 victory over Pittsburgh in Week 17, Pittsburgh dropped to 63-34-3 (.645) in the regular season when facing a starting QB who was drafted No. 1 overall (since QB starts were first tracked beginning in 1950).
- Smith and Washington upended the Steelers, 23–17, in Week 13 at Heinz Field.
- The defeat snapped Pittsburgh's 14-game regular-season home winning streak when facing a starting QB drafted No. 1 overall was the longest streak in NFL history.
- Pittsburgh is 35–17–3 (.664) in the regular season at home when facing a starting QB who was drafted No. 1 overall.
- The Steelers are 28–17 (.622) in the regular-season on the road when facing a starting OB who was drafted No. 1 overall.

www.steelers.com



f /Steelers



Pittsburgh is 22–12 (.647) under head coach Mike Tomlin when facing a starting QB who was drafted No. 1 overall.

HIGHEST WIN PCT VS. STARTING QB DRAFTED NO. 1 OVERALL - SINCE 1950

Rank	Team	W	L	T	Win Pct.
1.	Pittsburgh Steelers	63	34	3	.645
2.	Philadelphia Eagles	78	53	2	.594
3.	New England Patriots	57	41	0	.582
4.	Denver Broncos	50	38	0	.568
5.	Minnesota Vikings	54	43	1	.556

MOST WINS VS. STARTING QB DRAFTED NO. 1 OVERALL - SINCE 1950

Rank	Team	W	L	T	Win Pct.
1.	Philadelphia Eagles	78	53	2	.594
2.	Pittsburgh Steelers	63	34	3	.645
	San Francisco 49ers	63	62	1	.504
4.	Seattle Seahawks	61	62	1	.492
5.	Green Bay Packers	60	51	1	.540
	Baltimore/Indianapolis Colts	60	52	0	.536
	New Orleans Saints	60	61	0	.496

FILM AT 11

- Pittsburgh opened the season with an 11-0 record, which was the best start in franchise history. The previous mark was established by the 1978 club when it opened 7-0, finished 14-2 and won the Super Bowl.
- The Steelers were the League's first 11-0 team since Carolina in 2015.
- Only 12 NFL teams have started the season with an 11-0 record since the AFL-NFL merger in 1970.
- All 10 of the previous teams reached the playoffs, nine played in the Super Bowl and five brought home the Vince Lombardi Trophy (most recently was New Orleans in 2009).

12 NFL TEAMS THAT STARTED 11-0

Year	Team	W	L	T	Playoff Result		
2020	Pittsburgh Steelers	12	4	0			
2015	Carolina Panthers	15	1	0	Lost Super Bowl		
2011	Green Bay Packers	15	1	0	Lost Divisional		
2009	New Orleans Saints	13	3	0	Won Super Bowl		
2009	Indianapolis Colts	14	2	0	Lost Super Bowl		
2007	New England Patriots	16	0	0	Lost Super Bowl		
2005	Indianapolis Colts	14	2	0	Lost Divisional		
1998	Denver Broncos	14	2	0	Won Super Bowl		
1991	Washington Redskins	14	2	0	Won Super Bowl		
1985	Chicago Bears	15	1	0	Won Super Bowl		
1984	Miami Dolphins	14	2	0	Lost Super Bowl		
1972	Miami Dolphins	14	0	0	Won Super Bowl		
Reach	Reached the Super Bowl						

10, 11, 12, 13 WIN SEASONS

Pittsburgh has recorded 10 or more wins in 26 different seasons since the 1970 NFL-AFL merger. The 26 10-win seasons are tied with Dallas and New England for the most in the League over the last 50 years.

MOST 10-WIN SEASONS SINCE 1970

Rank	Team	Seasons
1.	Pittsburgh Steelers	26
	Dallas Cowboys	26
	New England Patriots 26	
4.	San Francisco 49ers	24
5.	Miami Dolphins	22

Pittsburgh has recorded 11 or more wins in 18 different seasons since the 1970 NFL-AFL merger. The 18 11-win seasons are the second most in the League over the last 50 years.

MOST 11-WIN SEASONS SINCE 1970

Rank	Team	Seasons
1.	New England Patriots	21
2.	Pittsburgh Steelers	18
3.	Dallas Cowboys	17
4.	San Francisco 49ers	16
5.	Denver Broncos	15

Pittsburgh has recorded 12 or more wins in 11 different seasons since the 1970 NFL-AFL merger. The 11 12-win seasons are the fifth most in the League over the last 50 years.

MOST 12-WIN SEASONS SINCE 1970

Rank	Team	Seasons
1.	San Francisco 49ers	14
2.	New England Patriots	13
3.	Dallas Cowboys	12
4.	Pittsburgh Steelers	11
	Denver Broncos	11

Pittsburgh has recorded 13 or more wins in four different seasons since the 1970 NFL-AFL merger. The four 13-win seasons are tied for the fifth most in the League over the last 50 years.

MOST 13-WIN SEASONS SINCE 1970

Rank	Team	Seasons
1.	San Francisco 49ers	10
2.	New England Patriots	7
3.	Denver Broncos 6	
4.	Green Bay Packers	5
5.	Pittsburgh Steelers	4
	Chicago Bears	4
	Indianapolis Colts	4
	New Orleans Saints	4

@Steelers



STEELERS 2020 TEAM CAPTAINS

- The Steelers selected five players to serve as team captains for the 2020 season determined by a vote of their teammates.
- QB Ben Roethlisberger and C Maurkice Pouncey were selected to serve as offensive captains, DT Cameron Heyward and LB T.J. Watt were picked to serve as defensive captains and S **Jordan Dangerfield** was chosen to serve as the special teams captain.
- Roethlisberger was selected as an offensive captain for the 12th time in his career (2008-09, 2011-20). This marks Heyward's sixth consecutive year as a captain (2015-20), and the fourth time Pouncey has been named a captain (2013, 2018-20).
- Watt and Dangerfield were named captains for the first time in their respective careers.

HALFTIME GOT YOU DOWN

Pittsburgh has won four games when trailing at halftime, which is tied for the most in the NFL this season.

MOST VICTORIES WHEN TRAILING AT HALFTIME IN 2020

Rank	Team	Wins	
1.	Pittsburgh Steelers	4	
	Kansas City Chiefs	4	
3.	Miami Dolphins	3	
	Arizona Cardinals	3	
	Washington Football Team	3	
	Indianapolis Colts	3	
	Tampa Bay Buccaneers	3	

BEST WIN PERCENTAGE WHEN TRAILING AT HALFTIME IN 2020

Rank	Team	Record	Win Pct.
1.	Kansas City Chiefs	4-1	.800
2.	Indianapolis Colts	3-2	.600
3.	Pittsburgh Steelers	4-3	.571
4.	Green Bay Packers	1-1	.500
	New Orleans Saints	2-2	.500

- The Steelers have won three games when trailing at the end of the third quarter, which is tied for the most in the NFL this season.
- Pittsburgh has won three games in which it trailed by 10 or more points in the second half, which is the most in the League this season.

MOST VICTORIES WHEN TRAILING IN SECOND HALF BY 10+ POINTS IN 2020

Rank	Team	Wins	
1.	Pittsburgh Steelers	3	
2.	Arizona Cardinals	2	
	Seattle Seahawks	2	
	Tampa Bay Buccaneers	2	
	Tennessee Titans	2	
	Chicago Bears	2	
	Minnesota Vikings	2	
	Washington Football Team	2	

The Steelers have won four games in which they trailed by 10 or more points, which is the most in the NFI

MOST VICTORIES WHEN TRAILING BY 10+ POINTS IN 2020

Rank	Team	Wins
1.	Pittsburgh Steelers	4
	Tampa Bay Buccaneers	4
	New Orleans Saints	4
4.	Kansas City Chiefs	3
	Arizona Cardinals	3
	Chicago Bears	3
	Dallas Cowboys	3

The four victories by the Steelers when trailing by 10 or more points this season rank tied for third overall in the NFL and tied for second by the franchise since 1991.

MOST SINGLE-SEASON VICTORIES WHEN TRAILING BY 10+ POINTS SINCE 1991

Rank	Team	Year	Wins	
1.	Pittsburgh Steelers	1997	5	
	Seattle Seahawks	1997	5	
3.	Pittsburgh Steelers	2020	4	
	Pittsburgh Steelers	2012	4	
	16 other teams			

The three victories by the Steelers when trailing by 10 or more points in the second half this season rank tied for third overall in the NFL and tied for first by the franchise since 1991.

MOST SINGLE-SEASON VICTORIES WHEN TRAILING BY 10+ POINTS IN THE **SECOND HALF SINCE 1991**

Rank	Team	Year	Wins
1.	New England Patriots	2013	4
	Detroit Lions	2011	4
3.	Pittsburgh Steelers	2020	3
	Pittsburgh Steelers	2012	3
	11 other teams		

- Pittsburgh trailed Indianapolis by 17 points (24-7) in the waning minutes of the third quarter but rallied for a 28-21 victory with 21 unanswered points.
- The 17-point come-from-behind victory was tied for the third largest second-half comeback in franchise history.

LARGEST SECOND-HALF COMEBACKS IN FRANCHISE HISTORY

Rank	Date	Opponent	2nd Half Deficit	Final
1.	10/11/1953	vs. Chicago Cardinals	21	W, 31-28
2.	11/19/1995	at Cincinnati Bengals	18	W, 49-31
3.	12/27/2020	vs. Indianapolis Colts	17	W, 28-24
	10/5/1997	at Baltimore Ravens	17	W, 42-34
	1/5/2003	vs. Cleveland Browns	17	W, 36-33



The 17-point come-from-behind victory was tied for the fifth largest comeback in franchise history, tied for third longest in franchise home history and equaled the Heinz Field record.

LARGEST COMEBACKS IN FRANCHISE HISTORY

Rank	Date	Opponent	2nd Half Deficit	Final
1.	12/15/1985	vs. Buffalo Bills	21	W, 30-24
	10/5/1997	at Baltimore Ravens	21	W, 42-34
	10/11/1953	vs. Chicago Cardinals	21	W, 31-28
4.	11/19/1995	at Cincinnati Bengals	18	W, 49-31
5.	12/27/2020	vs. Indianapolis Colts	17	W, 28-24
	1/5/2003	vs. Cleveland Browns	17	W, 36-33
	12/4/2017	at Cincinnati Bengals	17	W, 23-20
	12/20/2015	vs. Denver Broncos	17	W, 34-27

LARGEST HOME COMEBACKS IN FRANCHISE HISTORY

Rank	Date	Opponent	2nd Half Deficit	
1.	12/15/1985	vs. Buffalo Bills	21	W, 30-24
	10/11/1953	vs. Chicago Cardinals	21	W, 31-28
3.	12/27/2020	vs. Indianapolis Colts	17	W, 28-24
	1/5/2003	vs. Cleveland Browns	17	W, 36-33
	12/20/2015	vs. Denver Broncos	17	W, 34-27

LARGEST COMEBACKS IN HEINZ FIELD HISTORY

Rank	Date	Date Opponent 2nd Half Defici		Final
1.	12/27/2020	vs. Indianapolis Colts	17	W, 28-24
	1/5/2003	vs. Cleveland Browns	17	W, 36-33
	12/20/2015	vs. Denver Broncos	17	W, 34-27
4.	11/11/2007	vs. Cleveland Browns	15	W, 31-28
5.	1/15/2011	vs. Baltimore Ravens	14	W, 31-24
	1/1/2017	vs. Cleveland Browns	14	W, 27-24
	10/29/2019	vs. Miami Dolphins	14	W, 27-14

- Pittsburgh rallied from second-half deficits of 10 or more points in back-to-back weeks (Week 8 at Baltimore, Week 9 at Dallas).
- The Steelers have not erased 10-point deficits en route to back-to-back wins on the road since Week 11 and 12 of 1953.
- Pittsburgh has registered 17 victories when trailing in the second half by 10 or more points since QB Ben Roethlisberger entered the NFL in 2004, which ranks second in the League over that span.

MOST VICTORIES WHEN TRAILING BY 10+ POINTS IN THE SECOND HALF **SINCE 2004**

Rank	Team	Wins
1.	Indianapolis Colts	20
2.	Pittsburgh Steelers	17
3.	Denver Broncos	16
4.	Los Angeles/San Diego Chargers	14
	Miami Dolphins	14

Pittsburgh has registered 10 road victories when trailing in the second half by 10 or more points since QB Ben Roethlisberger entered the NFL in 2004, which ranks tied for second in the League over that span.

MOST ROAD VICTORIES WHEN TRAILING BY 10+ POINTS IN THE SECOND **HALF SINCE 2004**

Rank	Team	Wins
1.	Los Angeles/San Diego Chargers	11
2.	Pittsburgh Steelers	10
	Indianapolis Colts	10
4.	Dallas Cowboys	9
	Kansas City Chiefs	9

- The Steelers rallied from a second-half, 13-point deficit (19-6) to defeat Dallas, 24-19,
- The 13-point come-from-behind road victory over the Cowboys is the fifth best secondhalf comeback since 2000.

LARGEST COMEBACK ROAD WINS WHEN TRAILING BY 10+ POINTS IN THE **SECOND HALF SINCE 2000**

Rank	Date	Opponent	2nd Half Deficit	Final
1.	12/4/2017	at Cincinnati Bengals	17	W, 23-20
2.	11/18/2018	at Jacksonville Jaguars	16	W, 20-16
3.	11/12/2017	at Indianapolis Colts	14	W, 20-17
	12/18/2016	at Cincinnati Bengals	14	W, 24-20
5.	11/8/2020	at Dallas Cowboys	13	W, 24-19

- Pittsburgh outscored Dallas, 15-0, in the fourth quarter of its 24-19 victory in Week 9.
- The 15-point margin for the Steelers in the fourth quarter was their largest since Week 11 of 2017 when Pittsburgh routed Tennessee, 40-17.

STEELERS HARBOR NO ILL WILL WITH BALTIMORE

- Pittsburgh overcame a 10-point halftime deficit to win, 27-24, in Week 8 at Baltimore (17–7). The Steelers had not overcome a deficit of 10 or more points and won on the road since a 23-20 victory at Cincinnati in Week 13 of 2017 at Cincinnati (17-3).
- Pittsburgh was the first opponent to overcome a halftime deficit of 10 or more points at Baltimore since Oct. 5, 1997.
- The comeback was tied for sixth best in road franchise history. The franchise record occurred in Week 6 of 1997 when the Steelers overcame a 17-point halftime deficit (24-7) en route to a 42-34 victory over Baltimore.
- The Ravens entered their Week 8 meeting with the Steelers 110-17-1 (.857) in franchise history at home when leading at halftime.
- Baltimore is now 59-3 (.952) in franchise history at home when leading at halftime by 10 or more points. The three defeats?

TEAMS TO WIN AT BALTIMORE WHEN TRAILING BY 10+ POINTS AT **HALFTIME**

Date	Team	Halftime Deficit (Score)	Final Score
11/1/2020	Pittsburgh Steelers	10 (7-17)	W, 28-24
10/5/1997	Pittsburgh Steelers	17 (7-24)	W, 42-34
11/3/1996	Cincinnati Bengals	18 (3-21)	W, 24-21



WEEK 4 BYE WEEK

Since the NFL went to a 17-week schedule in 1994, 140 teams have had a bye week in Week 4 or earlier.

SEASON OUTCOMES OF TEAMS WITH WEEK 4 BYE WEEK

Result	Teams
Missed Playoffs	72 of 140
Wild Card Defeat	25 of 138
Divisional Playoff Defeat	22 of 138
Conference Championship Defeat	11 of 138
Super Bowl Defeat	8 of 138
Super Bowl Victory	3 of 138

One of the three teams to win the Super Bowl following a Week 4 bye -- Pittsburgh in 2005. The Steelers played 17 straight weeks and defeated Seattle, 21-10, in Super Bowl XL.

BATTLE OF THE UNDEFEATED

- Pittsburgh and Tennessee, two of the last three undefeated teams in the NFL, both entered their Week 7 game with 5-0 records.
- It marked the first time in franchise history that the Steelers face another undefeated foe in Week 5 or later.
- It was the eighth in League history of undefeated and untied teams with at least five
- It was the sixth such meeting since the 1970 AFL-NFL merger, and just the fifth in the last 46 seasons.

Date	Home Team (Record)	Visiting Team (Record)	Result		
Oct. 25, 2020	Tennessee (5-0)	Pittsburgh (5-0)	24-27		
Nov. 1, 2015	*Denver (6-0)	Green Bay (6-0)	29-10		
Nov. 4, 2007	Indianapolis (7-0)	+New England (8-0)	20-24		
Oct. 14, 2007	Dallas (5-0)	+New England (5-0)	27-48		
Oct. 24, 2004	*New England (5-0)	N.Y. Jets (5-0)	13-7		
Oct. 28, 1973	+Minnesota (6-0)	Los Angeles Rams (6-0)	10-9		
Nov. 4, 1923	Chicago Cardinals (5–0)	*Canton Bulldogs (5-0)	3-7		
Nov. 13, 1921 Buffalo All-Americans (6-0)		Akron Pros (7-0)	0-0		
*Won Super Bowl/league championship					

Each of the last six victors in these meetings have either reached the Super Bowl/league championship and three captured the title (Denver 2015, New England in 2004 and Canton in 1923).

WIN FIRST FIVE ROAD GAMES OF A SEASON

- With the 27–3 victory over Jacksonville in Week 11, Pittsburgh has opened three seasons in franchise history with victories in its first five road games (1975, 1983 and 2020).
- The Steelers have not opened a season with victories in each of its first five road games since 1983. The Steelers upended Green Bay, 25–21 (Week 2), Houston, 40–28 (Week 3), Cincinnati, 24–14 (Week 6), Seattle, 27–21 (Week 8) and Baltimore, 24–13 (Week 11).
- Pittsburgh reached the playoffs in each of the two previous seasons and won the Super Bowl following the '75 season.

STEELERS ALL-TIME 5-0 ROAD STARTS

Year	W	L	T	Playoff Result	
2020	12	4	0		
1983	10	6	0	Lost Divisional	
1975	12	2	0	Won Super Bowl	
Reache	Reached the Super Bowl				

WIN FIRST SIX HOME GAMES OF A SEASON

- With the 19–14 victory in Week 12 over Baltimore, Pittsburgh has opened eight seasons in franchise history with victories in its first six home games (1972, 1973, 1979, 1992, 1996, 2004, 2007 and 2020).
- The Steelers have not opened a season with victories in each of its first six home games since 2007 when Pittsburgh won its first seven home games. The Steelers upended Buffalo, 26-3 (Week 2), San Francisco, 37-16 (Week 3), Seattle, 21-0 (Week 5), Baltimore, 38-7 (Week 9), Cleveland, 31-28 (Week 10), Miami, 3-0 (Week 12) and Cincinnati, 24-10 (Week 13).
- Pittsburgh reached the playoffs in seven of those eight previous seasons and played in the Super Bowl once, winning in 1979.

STEELERS ALL-TIME 6-0 HOME STARTS

Year	W	L	T	Playoff Result	
2020	12	4	0		
2007	10	6	0	Lost Wild Card	
2004	15	1	0	Lost Conference Title	
1996	10	6	0	Lost Divisional	
1992	11	5	0	Lost Divisional	
1979	12	4	0	Won Super Bowl	
1973	10	4	0	Lost Divisional	
1972	11	3	0	Lost Conference Title	
Reache	Reached the Super Bowl				

DIFFICULT STRETCH

- Pittsburgh completed a treacherous three-game stretch of the 2020 schedule (Weeks 6-8) with a 3-0 record.
- The Steelers toppled Cleveland (4-1) in Week 6, Tennessee in Week 7 (5-0) and Baltimore in Week 8 (5–1).
- Pittsburgh's three opponents had a combined 14-2 record entering the game with the Steelers.
- The last NFL team to play three consecutive games against teams with 1 or fewer losses starting in Week 6 or later was the 2004 New England Patriots.
- The Patriots only won two of those three games but would ultimately win Super Bowl XXXIX.

HEINZ FIELD ADVANTAGE

- With its 28–24 victory over Indianapolis in Week 16, Pittsburgh improved its overall record at Heinz Field to 124-48-1 (.720).
- The Steelers are 116-43-1 (.728) in regular season games at Heinz Field since the stadium opened in 2001.
- Pittsburgh's 116 regular season victories at Heinz Field rank third in the NFL since 2001.
- Pittsburgh's .728 regular season winning percentage at Heinz Field ranks third in the NFL since 2001.



+Advanced to Super Bowl





MOST REGULAR-SEASON HOME WINS SINCE 2001

Rank	Team	Wins
1.	New England Patriots	132
2.	Baltimore Ravens	117
3.	Pittsburgh Steelers	116
4.	Green Bay Packers	115
5.	Seattle Seahawks	112

BEST REGULAR-SEASON HOME WIN PERCENTAGE SINCE 2001

Rank	Team	Record	Win Pct.
1.	New England Patriots	132-28	.825
2.	Baltimore Ravens	117-43	.731
3.	Pittsburgh Steelers	116-43-1	.728
4.	Green Bay Packers	115-43-2	.725
5.	Seattle Seahawks	112-48	.700

Pittsburgh's .728 regular season winning percentage at Heinz Field is the second-best of any NFL franchise in its current stadium (minimum of 100 games).

BEST ALL-TIME RECORD IN CURRENT STADIUM

Rank	Venue	Record	Win Pct.
1.	Gillette Stadium	126-26	.829
2.	Heinz Field	116-43-1	.728
3.	M&T Bank Stadium	131-53	.712
4.	Lumen Field	106-46	.697
5.	Lucas Oil Stadium	68-36	.654
6.	Lambeau Field	206-109-4	.652
7.	Empower Field at Mile High	101-59	.631
8.	Arrowhead Stadium	226-153-1	.596
9.	Lincoln Financial Field	84-59-1	.587
10.	Hard Rock Stadium	157-111	.586

- Pittsburgh is 93-40 (.699) overall at home against AFC opponents since opening Heinz Field in 2001.
- The Steelers are 85–35 (.708) at home in the regular season against AFC opponents since opening Heinz Field in 2001.
- Pittsburgh's 85 regular season victories against the AFC at Heinz Field rank tied for second in the AFC since 2001.
- Pittsburgh's .708 regular season winning percentage against the AFC at Heinz Field ranks tied for second in the AFC since 2001.

MOST REGULAR-SEASON HOME WINS BY AFC TEAM VS. AFC SINCE 2001

Rank	Team	Wins
1.	New England Patriots	100
2.	Pittsburgh Steelers	85
	Baltimore Ravens	85
4.	Indianapolis Colts	81
5.	Denver Broncos	75

BEST REGULAR-SEASON HOME WIN PERCENTAGE BY AFC TEAM VS. AFC **SINCE 2001**

Rank	Team	Record	Win Pct.
1.	New England Patriots	101-19	.842
2.	Pittsburgh Steelers	85-35	.708
	Baltimore Ravens	85-35	.708
4.	Indianapolis Colts	81-39	.675
5.	Denver Broncos	75-45	.625

THE STANDARD IS THE STANDARD

With the 24–19 victory over Dallas in Week 9, Pittsburgh clinched its 17th consecutive season with a .500 record or better, which is the longest active streak in the NFL, and the longest streak in team history (1972-1984, 13).

MOST CONSECUTIVE NON-LOSING SEASONS (TEAM)

Rank	Team	Seasons	Years
1.	Pittsburgh Steelers	17	2004-20
2.	Seattle Seahawks	9	2012-20
3.	Kansas City Chiefs	8	2013-20

- With the 24-19 victory over Dallas in Week 9, Steelers QB **Ben Roethlisberger** (2004–20) is guaranteed to be on a team with a .500 record or better in each of his first 17 seasons in the NFL, which is an NFL record for an individual player.
- C Frank Winters (1987-2002; Cleveland, New York Giants, Kansas City and Green Bay) held the previous League record with 16 seasons. G Gene Hickerson (1958-60, 1962-73; Cleveland) and LB James Harrison (2002-17; Pittsburgh, Cincinnati and New England) had 15.

MOST CONSECUTIVE NON-LOSING SEASONS (PLAYER)

Rank	Player, Team	Seasons
1.	Ben Roethlisberger, Pittsburgh Steelers	17 (2004-20)
2.	Frank Winters, Cleveland-N.Y. Giants-Kansas City-Green Bay	16 (1987-2002)
3.	Gene Hickerson, Cleveland	15 (1958-60, 1962-73)
	James Harrison, Pittsburgh-Cincinnati-New England	15 (2002-17)

WINNING ERA OF FREE AGENCY

- Pittsburgh has the third-best regular-season record in the NFL during the free agency era, since 1993, with a 283-163-2 (.634) mark.
- The Steelers are one of three teams (New England, 303; Green Bay 284) with at least 275 regular-season wins since 1993.
- Pittsburgh's 283 regular-season victories during the free agency era (since 1993) rank third in the League.
- Pittsburgh's .634 regular-season winning percentage during the free agency era (since 1993) ranks third in the League.
- The following is a look at the best regular-season records in the free agency era.

MOST REGULAR-SEASON WINS IN THE FREE AGENCY ERA

Rank	Team	Wins
1.	New England Patriots	303
2.	Green Bay Packers	284
3.	Pittsburgh Steelers	283
4.	Indianapolis Colts	257
5.	Denver Broncos	256



BEST REGULAR-SEASON WIN PERCENTAGE IN THE FREE AGENCY ERA

Rank	Team	Record	Win Pct.
1.	New England Patriots	303-145	.676
2.	Green Bay Packers	284-162-2	.636
3.	Pittsburgh Steelers	283-163-2	.634
4.	Indianapolis Colts	257-191	.574
5.	Denver Broncos	256-192	.571

- Pittsburgh's 160 regular-season home victories during the free agency era (since 1993) rank third in the League.
- Pittsburgh's .717 regular-season home winning percentage during the free agency era (since 1993) ranks third in the League.

MOST REGULAR-SEASON HOME WINS IN THE FREE AGENCY ERA

Rank	Team	Wins
1.	Green Bay Packers	169
	New England Patriots	169
3.	Pittsburgh Steelers	160
4.	Denver Broncos	149
	Minnesota Vikings	149

BEST REGULAR-SEASON HOME RECORD IN THE FREE AGENCY ERA

Rank	Team	Record	Win Pct.
1.	Green Bay Packers	169-53-2	.759
2.	New England Patriots	169-55	.754
3.	Pittsburgh Steelers	160-63-1	.717
4.	Baltimore Ravens	138-61-1	.693
5.	Denver Broncos	149-75	.665
	Minnesota Vikings	149-75	.665

- Pittsburgh's 123 regular-season road victories during the free agency era (since 1993) rank second in the League.
- Pittsburgh's .551 regular-season road winning percentage during the free agency era (since 1993) ranks second in the League.

MOST REGULAR-SEASON ROAD WINS IN THE FREE AGENCY ERA

Rank	Team	Wins
1.	New England Patriots	134
2.	Pittsburgh Steelers	123
3.	Green Bay Packers	115
4.	New Orleans Saints	113
5.	Indianapolis Colts	112

BEST REGULAR-SEASON ROAD RECORD IN THE FREE AGENCY ERA

Rank	Team	Record	Win Pct.
1.	New England Patriots	134-90	.598
2.	Pittsburgh Steelers	123-100-1	.551
3.	Green Bay Packers	115-109	.513
4.	New Orleans Saints	113-111	.504
5.	Philadelphia Eagles	111-111-2	.500
	Indianapolis Colts	112-112	.500

SINCE THE 1970 AFL-NFL MERGER

- Pittsburgh recorded its 475th regular-season win since the 1970 AFL-NFL merger in Week 1 of 2020 at New York Giants. The Steelers became the first NFL team since the merger to reach 475 wins.
- The Steelers are 486–303–3 (.616) during the regular season since 1970.
- Pittsburgh's 486 victories since the 1970 AFL-NFL merger rank first in the League.
- The Steelers are one of four teams (Dallas, 459; Boston/New England, 456; Miami, 452) with at least 450 regular-season wins since the 1970 AFL-NFL merger.
- Pittsburgh's .616 winning percentage since the 1970 AFL-NFL merger ranks first in the League.

MOST REGULAR-SEASON WINS SINCE 1970 AFL-NFL MERGER

Rank	Team	Wins
1.	Pittsburgh Steelers	486
2.	Dallas Cowboys	459
3.	Boston/New England Patriots	456
4.	Miami Dolphins	452
5.	Denver Broncos	449

BEST REGULAR-SEASON WIN PERCENTAGE SINCE 1970 AFL-NFL MERGER

Rank	Team	Record	Win Pct.
1.	Pittsburgh Steelers	486-303-3	.616
2.	Dallas Cowboys	459-333	.580
3.	Boston/New England Patriots	456-336	.576
4.	Miami Dolphins	452-338-2	.572
5.	Denver Broncos	449-337-6	.571

- The Steelers own the best regular-season home record in the NFL with a 285-110-1 mark (.721) since 1970.
- Pittsburgh's 285 home victories since the 1970 AFL-NFL merger rank first in the League.
- The Steelers are the only team with at least 275 regular-season home wins since the 1970 AFL-NFL merger.
- Pittsburgh's .721 home winning percentage since the 1970 AFL-NFL merger ranks first in the League.

MOST REGULAR-SEASON HOME WINS SINCE 1970 AFL-NFL MERGER

Rank	Team	Wins
1.	Pittsburgh Steelers	285
2.	Denver Broncos	268
3.	Minnesota Vikings	264
4.	Boston/New England Patriots	260
5.	Miami Dolphins	258

BEST REGULAR-SEASON HOME WIN PERCENTAGE SINCE 1970 AFL-NFL MERGER

Rank	Team	Record	Win Pct.
1.	Pittsburgh Steelers	285-110-1	.721
2.	Baltimore Ravens	138-61-1	.693
3.	Denver Broncos	268-125-4	.681
4.	Minnesota Vikings	264-132-1	.666
5.	Boston/New England Patriots	260-136	.657

www.steelers.com



GAME NOTES

- The Steelers own the best regular-season road record in the NFL with a 201-193-2 mark (.510) since 1970.
- Pittsburgh's 201 road victories since the 1970 AFL-NFL merger rank second in the League.
- The Steelers are one of two teams (Dallas, 202) with at least 200 regular-season road wins since the 1970 AFL-NFL merger.
- Pittsburgh's .511 road winning percentage since the 1970 AFL-NFL merger ranks tied for first in the League.

MOST REGULAR-SEASON ROAD WINS SINCE 1970 AFL-NFL MERGER

Rank	Team	Wins
1.	Dallas Cowboys	202
2.	Pittsburgh Steelers	201
3.	Boston/New England Patriots	196
	San Francisco 49ers	196
5.	Miami Dolphins	194

BEST REGULAR-SEASON ROAD WIN PERCENTAGE SINCE 1970 AFL-NFL MERGER

Rank	Team	Record	Win Pct.
1.	Pittsburgh Steelers	201-193-2	.510
	Dallas Cowboys	202-194	.510
3.	San Francisco 49ers	196-200-1	.495
	Boston/New England Patriots	196-200	.495
5.	Miami Dolphins	194-202-1	.490

KINGS OF THE AFC

- With its 24–22 loss at Cleveland in Week 17, Pittsburgh dropped its record to 370–232–2 (.614) in regular season games against the AFC since the 1970 AFL-NFL merger.
- The Steelers' 370 victories against the AFC since the 1970 AFL-NFL merger rank first in the League.
- Pittsburgh is the only team in the NFL with at least 360 regular season wins against the AFC since the 1970 AFL-NFL merger.
- The Steelers' .614 winning percentage against the AFC since the 1970 AFL-NFL merger ranks first in the League.

MOST REGULAR-SEASON WINS BY AFC TEAM VS. AFC SINCE 1970 AFL-NFL **MERGER**

Rank	Team	Wins
1.	Pittsburgh Steelers	370
2.	Boston/New England Patriots	352
3.	Denver Broncos	342
4.	Miami Dolphins	338
5.	Kansas City Chiefs	310
	Indianapolis/Baltimore Colts	310

BEST REGULAR-SEASON WIN PERCENTAGE BY AFC TEAM VS. AFC SINCE 1970 **AFL-NFL MERGER**

Rank	Team	Record	Win Pct.
1.	Pittsburgh Steelers	370-232-2	.614
2.	Boston/New England Patriots	352-254	.581
3.	Denver Broncos	342-252-4	.576
4.	Miami Dolphins	338-263-2	.562
5.	Baltimore Ravens	167-135	.553

- With its 28-24 victory over Indianapolis in Week 16, Pittsburgh improved its record to 216-85 (.718) in regular season home games against the AFC since the 1970 AFL-NFL
- The Steelers' 216 home victories against the AFC since the 1970 AFL-NFL merger rank first in the League.
- Pittsburgh's .718 home winning percentage against the AFC since the 1970 AFL-NFL merger ranks first in the League.

MOST REGULAR-SEASON HOME WINS BY AFC TEAM VS. AFC SINCE 1970 AFL-**NFL MERGER**

Rank	Team	Wins
1.	Pittsburgh Steelers	216
2.	Boston/New England Patriots	205
3.	Denver Broncos	202
4.	Miami Dolphins	195
5.	Kansas City Chiefs	180

BEST REGULAR-SEASON HOME WIN PERCENTAGE BY AFC TEAM VS. AFC **SINCE 1970 AFL-NFL MERGER**

Rank	Team	Record	Win Pct.
1.	Pittsburgh Steelers	216-85	.718
2.	Denver Broncos	202-93-4	.684
3.	Boston/New England Patriots	205-98	.677
4.	Baltimore Ravens	101-51	.664
5.	Miami Dolphins	195-106-1	.647

- With its 24-22 loss at Cleveland in Week 17, Pittsburgh dropped its record to 154-147-2 (.512) in regular season road games against the AFC since the 1970 AFL-NFL merger.
- The Steelers' 154 road victories against the AFC since the 1970 AFL-NFL merger rank first in the League.
- Pittsburgh's .512 road winning percentage against the AFC since the 1970 AFL-NFL merger ranks first in the League.
- The Steelers are the only franchise in the AFC with an above .500 record in conference road games since the 1970 AFL-NFL merger.

MOST REGULAR-SEASON ROAD WINS BY AFC TEAM VS. AFC SINCE 1970 AFL-**NFL MERGER**

Rank	Team	Wins
1.	Pittsburgh Steelers	154
2.	Boston/New England Patriots	147
3.	Baltimore/Indianapolis Colts	143
	Miami Dolphins	143
5.	Denver Broncos	140

@Steelers

AFC WILD CARD - STEELERS VS. BROWNS | 19



BEST REGULAR-SEASON ROAD WIN PERCENTAGE BY AFC TEAM VS. AFC SINCE 1970 AFL-NFL MERGER

Rank	Team	Record	Win Pct.
1.	Pittsburgh Steelers	154-147-2	.512
2.	Boston/New England Patriots	147-156	.485
3.	Miami Dolphins	143-157-1	.477
4.	Baltimore/Indianapolis Colts	143-162	.469
5.	Denver Broncos	140-159	.468

TOMLIN IN THE DIVISION

- **Mike Tomlin** is 58-25-1 (.696) in the regular season against AFC North teams since becoming Pittsburgh's head coach in 2007.
- His 58 regular season wins against division opponents are the most of any AFC North team since 2007, and the second-most among all NFL teams in divisional games (New England, 65):

AFC NORTH INTER-DIVISION RECORD SINCE 2007

Rank	Team	W	L	T	Win Pct.
1.	Pittsburgh Steelers	58	25	1	.696
2.	Baltimore Ravens	50	34	0	.595
3.	Cincinnati Bengals	37	47	0	.440
4.	Cleveland Browns	22	61	1	.268

• Tomlin owns an impressive 33-9 (.786) record against divisional foes at Heinz Field during the regular season.

AFC NORTH INTER-DIVISION HOME RECORD SINCE 2007

Rank	Team	W	L	T	Win Pct.
1.	Pittsburgh Steelers	33	9	0	.786
2.	Baltimore Ravens	28	14	0	.667
3.	Cincinnati Bengals	22	20	0	.524
4.	Cleveland Browns	15	26	1	.369

- Tomlin has won at least four games against division opponents in 11 of his 14 seasons, including 4-2 in 2020.
- Tomlin is 25–16–1 (.607) on the road against divisional foes during the regular season.

AFC NORTH INTER-DIVISION ROAD RECORD SINCE 2007

Rank	Team	W	L	T	Win Pct.
1.	Pittsburgh Steelers	25	16	1	.607
2.	Baltimore Ravens	22	20	0	.524
3.	Cincinnati Bengals	15	27	0	.357
4.	Cleveland Browns	7	35	0	.167

TOMLIN AMONG THE BEST

- Mike Tomlin has led Pittsburgh to a 145–78–1 (.650) record in the regular season since becoming the team's head coach in 2007.
- Tomlin ranks 12th in NFL history with a career record of 67 games over .500.

MOST REGULAR-SEASON GAMES ABOVE .500 BY HEAD COACH IN NFL HISTORY

Rank	Coach	Games > .500
8.	Marty Schottenheimer, 1984–2006	74
9.	John Madden, 1969–1978	71
10.	Tony Dungy, 1996-2008	70
11.	George Allen, 1966-1977	69
12.	Mike Tomlin, 2007-2020	67

- Tomlin, Bill Belichick, Andy Reid and Marty Schottenheimer are the only coaches in NFL history with career records of 60 or more games over .500 not in the Pro Football Hall of Fame.
- Tomlin's 145 victories are second best in the NFL since 2007.

NFL TEAM RECORDS SINCE 2007

Rank	Team	Record	Playoff Apps.	Super Bowl Apps.
1.	New England Patriots	169-55	13	4
2.	Pittsburgh Steelers	145-78-1	9	2
3.	Green Bay Packers	145-77-2	12	1
4.	New Orleans Saints	140-84	9	1
5.	Baltimore Ravens	134-90	10	1

His 145 regular-season victories are the third most among active coaches in the NFL.

MOST REGULAR-SEASON WINS BY AN ACTIVE NFL HEAD COACH

Rank	Coach	Wins
1.	Bill Belichick, Cleveland-New England	280
2.	Andy Reid, Philadelphia-Kansas City	221
3.	Mike Tomlin, Pittsburgh	145
	Pete Carroll, New York Jets-New England-Seattle	145
5.	Sean Payton, New Orleans	143

Tomlin's 145 victories rank tied for 21st in NFL history.

MOST REGULAR-SEASON WINS BY HEAD COACH IN NFL HISTORY

Rank	Coach	Wins
18.	Joe Gibbs, Washington	154
19.	Steve Owen, N.Y. Giants	153
20.	Bill Cowher, Pittsburgh	149
21.	Mike Tomlin, Pittsburgh	145
	Pete Carroll, New York Giants-Seattle	145



Tomlin's .650 regular-season win percentage ranks 11th in NFL history (minimum 100 games).

BEST WIN PERCENTAGE BY HEAD COACH IN NFL HISTORY (MIN. 100 GAMES)

Rank	Coach	Win Pct.
7.	Don Shula, Baltimore–Miami	.677
8.	Bill Belichick, Cleveland-New England	.674
9.	Paul Brown, Cleveland-Cincinnati	.672
10.	Tony Dungy, Tampa Bay-Indianapolis	.668
11.	Mike Tomlin, Pittsburgh	.650
12.	George Seifert, San Francisco-Carolina	.648

Tomlin's .650 regular-season win percentage ranks second among active NFL head coaches (minimum 100 games).

ACTIVE HEAD COACH WINNING PERCENTAGE (MIN. 100 GAMES)

Rank	Coach	W	L	T	Win Pct.
1.	Bill Belichick, Cleveland-New England	280	136	0	.673
2.	Mike Tomlin, Pittsburgh	145	78	1	.650
3.	Sean Payton, New Orleans	143	81	0	.638
4.	Andy Reid, Philadelphia-Kansas City	221	130	1	.629
5.	John Harbaugh, Baltimore	129	79	0	.620

TOMLIN AT HEINZ FIELD

- Mike Tomlin has guided Pittsburgh to a 82–30 (.732) regular-season record at Heinz
- Tomlin earned his 50th regular-season home win in Week 9 in 2015 vs. Oakland and joined Chuck Noll (119) and Bill Cowher (85) as the third head coach in Steelers history with 50 regular season home victories.
- Tomlin has led Pittsburgh to at least five home wins in each of his first 14 seasons as the team's head coach and six home wins in nine of his 14 at the helm.
- Tomlin's 82 regular season home victories rank third in the NFL since 2007.
- Tomlin's .732 regular season home winning percentage ranks third in the NFL since 2007.

MOST REGULAR-SEASON HOME WINS SINCE 2007

Rank	Team	Wins
1.	New England Patriots	95
2.	Green Bay Packers	85
3.	Pittsburgh Steelers	82
4.	Baltimore Ravens	81
5	Seattle Seahawks	77

BEST REGULAR-SEASON HOME WIN PERCENTAGE SINCE 2007

Rank	Team	Record	Win Pct.
1.	New England Patriots	95-17	.848
2.	Green Bay Packers	85-25-2	.768
3.	Pittsburgh Steelers	82-30	.732
4.	Baltimore Ravens	81-31	.723
5.	Seattle Seahawks	77-35	.688

- Tomlin's 63 road victories rank third in the NFL since 2007.
- Tomlin's .567 road winning percentage ranks third in the NFL since 2007.

MOST REGULAR-SEASON ROAD WINS SINCE 2007

Rank	Team	Wins
1.	New England Patriots	74
2.	New Orleans Saints	64
3.	Pittsburgh Steelers	63
4.	Dallas Cowboys	60
	Green Bay Packers	60

BEST REGULAR-SEASON ROAD WIN PERCENTAGE SINCE 2007

Rank	Team	Record	Win Pct.
1.	New England Patriots	74-38	.661
2.	New Orleans Saints	64-48	.571
3.	Pittsburgh Steelers	63-48-1	.567
4.	Dallas Cowboys	60-52	.536
	Green Bay Packers	60-52	.536

TOMLIN VS. AFC

- During his career, **Mike Tomlin's** regular-season record against the AFC is 108-59-1 (.646).
- Tomlin's 108 regular-season victories against the AFC rank ninth in NFL history.
- Tomlin's .646 regular-season winning percentage against the AFC ranks fifth in NFL history.

MOST REGULAR-SEASON WINS VS. AFC BY HEAD COACH IN NFL HISTORY

Rank	Coach	Wins
1.	Bill Belichick, Cleveland-New England	209
2.	Don Shula, Miami	190
3.	Chuck Noll, Pittsburgh	147
4.	Marty Schottenheimer, Cleveland-Kansas City-Washington- San Diego	142
5.	Mike Shanahan, L.A. Raiders–Denver–Washington	116
6.	Bill Cowher, Pittsburgh	115
7.	Marv Levy, Kansas City-Buffalo	112
8.	Chuck Knox, Buffalo-Seattle-L.A. Rams	109
9.	Mike Tomlin, Pittsburgh	108
10.	Jeff Fisher, Houston/Tennessee-St. Louis/L.A. Rams	106



BEST REGULAR-SEASON WIN PERCENTAGE VS. AFC BY HEAD COACH IN NFL **HISTORY (MIN. 100 GAMES)**

Rank	Coach	Win Pct.
1.	Tony Dungy, Tampa Bay–Indianapolis	.731
2.	John Madden, Oakland	.724
3.	Bill Belichick, Cleveland-New England	.670
4.	Andy Reid, Philadelphia-Kansas City	.668
5.	Mike Tomlin, Pittsburgh	.646
6.	Don Shula, Miami	.631
7.	Bill Cowher, Pittsburgh	.628
8.	John Harbaugh, Baltimore	.615
9.	Marty Schottenheimer, Cleveland-Kansas City-Washington- San Diego	.599
10.	Chuck Noll, Pittsburgh	.583

- Pittsburgh's 108 regular-season victories against the AFC under Tomlin ranks second among AFC teams since 2007.
- Pittsburgh's .646 regular-season winning percentage against the AFC under Tomlin ranks second among AFC teams since 2007.

AFC TEAMS VS. AFC SINCE 2007

Rank	Team	W	L	T	Win Pct.
1.	New England Patriots	127	41	0	.756
2.	Pittsburgh Steelers	108	59	1	.646
3.	Indianapolis Colts	98	70	0	.583
	Baltimore Ravens	98	70	0	.583
5.	San Diego/L.A. Chargers	89	79	0	.530

- Pittsburgh's 61 regular-season home victories against the AFC under Tomlin rank second among AFC teams since 2007.
- Pittsburgh's .726 home regular-season winning percentage against the AFC under Tomlin ranks second among AFC teams since 2007.

AFC TEAMS VS. AFC AT HOME SINCE 2007

Rank	Team	W	L	T	Win Pct.
1.	New England Patriots	74	10	0	.881
2.	Pittsburgh Steelers	61	23	0	.726
3.	Baltimore Ravens	58	26	0	.690
4.	Indianapolis Colts	55	29	0	.655
5.	Houston Texans	50	34	0	.595

- Pittsburgh's 47 regular-season road victories against the AFC under Tomlin ranks second among AFC teams since 2007.
- Pittsburgh's .565 road regular-season winning percentage against the AFC under Tomlin ranks second among AFC teams since 2007.

AFC TEAMS VS. AFC ON THE ROAD SINCE 2007

Rank	Team	W	L	T	Win Pct.
1.	New England Patriots	53	31	0	.631
2.	Pittsburgh Steelers	47	36	1	.565
3.	Kansas City Chiefs	45	39	0	.536
4.	Indianapolis Colts	43	41	0	.512
5.	San Diego/L.A. Chargers	42	42	0	.500

Including the postseason Tomlin has a .638 winning percentage (115-65-1) against the AFC during his first 14 years.

TOMLIN VS. NFC

- During his career, **Mike Tomlin's** regular-season record against the NFC is 37-19 (.661), including 21-7 (.750) at Heinz Field.
- Pittsburgh's 37 regular-season victories against the NFC under Tomlin rank second among AFC teams.
- Pittsburgh's .661 regular-season winning percentage against the NFC under Tomlin ranks second among AFC teams.

AFC RECORDS VS. NFC SINCE 2007

Rank	Team	W	L	T	Win Pct.
1.	New England Patriots	42	14	0	.750
2.	Pittsburgh Steelers	37	19	0	.661
3.	Baltimore Ravens	36	20	0	.643
4.	Indianapolis Colts	34	22	0	.607
5.	Tennessee Titans	33	23	0	.589

- Pittsburgh's 21 regular-season home victories against the NFC under Tomlin ranks tied for second among AFC teams.
- Pittsburgh's .750 regular-season home winning percentage against the NFC under Tomlin ranks tied for second among AFC teams.

AFC HOME RECORDS VS. NFC SINCE 2007

Rank	Team	W	L	T	Win Pct.
1.	Baltimore Ravens	23	5	0	.821
2.	Pittsburgh Steelers	21	7	0	.750
	New England Patriots	21	7	0	.750
4.	Kansas City Chiefs	19	9	0	.679
	Denver Broncos	19	9	0	.679
	Indianapolis Colts	19	9	0	.679



- Pittsburgh's 16 regular-season road victories against the NFC under Tomlin rank third among AFC teams.
- Pittsburgh's .571 regular-season road winning percentage against the NFC under Tomlin ranks third among AFC teams.

AFC ROAD RECORDS VS. NFC SINCE 2007

Rank	Team	W	L	T	Win Pct.
1.	New England Patriots	21	7	0	.750
2.	Tennessee Titans	17	11	0	.607
3.	Pittsburgh Steelers	16	12	0	.571
4.	Indianapolis Colts	15	13	0	.536
5.	Baltimore Ravens	13	15	0	.464
	Kansas City Chiefs	13	15	0	.464

Including the postseason Tomlin has a .655 winning percentage (38-20) against the NFC during his first 14 years.

PRIMETIME SPECIALIST

- Since the 2011 season, the Steelers have played in 45 regular-season primetime games, including three games in 2020: Week 1 victory over the New York Giants, 26-16, on Monday Night Football, Week 14 loss at Buffalo, 26-15, on Sunday Night Football and Week 15 loss at Cincinnati, 27-17, on Monday Night Football.
- **Mike Tomlin** has guided Pittsburgh to a 42-23 (.646) record in regular-season primetime games.
- Tomlin's 42 victories in regular-season primetime games rank second in the NFL since
- Tomlin's .646 winning percentage in regular-season primetime games ranks third in the NFL since 2007.

MOST REGULAR-SEASON PRIMETIME WINS SINCE 2007

Rank	Team	Wins
1.	New England Patriots	44
2.	Pittsburgh Steelers	42
3.	Dallas Cowboys	40
4.	Green Bay Packers	38
5.	Philadelphia Eagles	36

BEST REGULAR-SEASON PRIMETIME WIN PERCENTAGE SINCE 2007

Rank	Team	Record	Win Pct.
1.	Seattle Seahawks	33-10-1	.761
2.	New England Patriots	44-20	.688
3.	Pittsburgh Steelers	42-23	.646
4.	New Orleans Saints	34-19	.642
5.	Baltimore Ravens	29-18	.617

- Tomlin has guided the Steelers to a 16-3 (.842) record in Monday Night Football contests, including a 7-0 mark at Heinz Field.
- Tomlin's 16 victories on Monday Night Football rank tied for first in the NFL since 2007.
- Tomlin's .842 winning percentage on Monday Night Football ranks second in the NFL since 2007.
- Tomlin is 18-13 (.581) on Sunday Night Football and 8-7 (.533) on Thursday Night

WINNING RECORD IN FIRST 14 SEASONS

- **Mike Tomlin** secured his 14th straight non-losing season with the Steelers' eighth win in 2020, a 24-19 win at Dallas in Week 9, a streak dating back to his first season as the team's head coach in 2007.
- Tomlin is one of two head coaches in NFL history to begin a head coaching tenure with at least 14 consecutive non-losing seasons.

MOST CONSECUTIVE NON-LOSING SEASONS TO BEGIN NFL HEAD COACHING **CAREER**

Rank	Head Coach	Years	Seasons
1.	Mike Tomlin	2007-20	14
	Marty Schottenheimer	1984-97	14
3.	Don Shula	1963-75	13
4.	George Allen	1966-77	12
	Curly Lambeau	1921-32	12

WIN NO. 140

- Mike Tomlin earned his 140th regular-season win with the Steelers in the 28-24 victory at Baltimore in Week 8.
- The game was Tomlin's 215th of his regular-season tenure, tying him with Curly Lambeau for the third-fewest games by an NFL head coach to secure 140 wins.

FEWEST NFL GAMES COACHED TO 140 WINS

Rank	Head Coach	Teams	Games
1.	Don Shula	Baltimore-Miami	185
2.	George Halas	Chicago	210
3.	Mike Tomlin	Pittsburgh	215
	Curly Lambeau	Green Bay	215
5.	Joe Gibbs	Washington	216

AMONG COACHES IN FIRST 14 YEARS

- **Mike Tomlin** earned his 145th regular-season victory in Week 16 vs. Indianapolis in 2020, and accumulated a 145-78-1 regular-season record in his first 14 seasons as a head coach in NFL (2007-20).
- Tomlin became the first head coach in NFL history with 145 or more regular-season wins in their first 14 seasons as a head coach.

MOST WINS AMONG NFL HEAD COACHES DURING FIRST 14 SEASONS

Rank	Head Coach	Years	Wins
1.	Mike Tomlin	2007-20	145
2.	Don Shula	1963-76	144
3.	Sean Payton	2006-20	142
4.	Bill Cowher	1992-2005	141
5.	Joe Gibbs	1981-92, 2004-05	140

TOMLIN IN 14

- In his first 14 seasons as the head coach of the Steelers, **Mike Tomlin** has an extensive list of accomplishments.
- Tomlin's 145 regular-season wins in his first 14 seasons rank as the most wins in team history for any coach in his first 14 campaigns and his two Super Bowl appearances rank second for the franchise for a coach in his first 14 seasons.
- Tomlin's nine postseason berths rank tied for first in a coach's first 14 seasons with the Steelers and his seven division titles rank tied for second.



www.steelers.com

@Steelers

AFC WILD CARD - STEELERS VS. BROWNS | 23



Below is a look at where Tomlin ranks among Steelers coaches in their first 14 seasons.

STEELERS HEAD COACHES RECORD THROUGH 14 SEASONS

Rank	Head Coach	Record	Years
1.	Mike Tomlin	145-78-1 (.650)	2007-20
2.	Bill Cowher	141-82-1 (.632)	1992-2005
3.	Chuck Noll	123-75-1 (.621)	1969-1982
Rank	Head Coach	Super Bowl App.	Super Bowl Wins
1.	Chuck Noll	4 (1974, '75, '78, '79)	4 (1974, '75, '78, '79)
2.	Mike Tomlin	2 (2008, '10)	1 (2008)
	Bill Cowher	2 (1995, 2006)	1 (2006)
Rank	Head Coach	Playoff App.	Years
1.	Bill Cowher	9	1992-97, 2001, '02, '04
	Mike Tomlin	9	2007-08, '10-11, '14-17, '20
3.	Chuck Noll	8	1972-79
Rank	Head Coach	Division Titles	Years
1.	Bill Cowher	8 (AFC Central/North)	1992, '94-97, 2001, '02, '04
2.	Mike Tomlin	7 (AFC North)	2007-08, ′10, '14, '16-17, '20
	Chuck Noll	7 (AFC Central)	1972, '74-79

TOMLIN'S 100 WINS IN 10 SEASONS

- Mike Tomlin became the third head coach in Steelers history to record 100 regularseason wins in Week 14 of 2016, with the team's 27-20 victory at Buffalo.
- Tomlin joined **Chuck Noll** (1969-91, 193) and **Bill Cowher** (1992-2006, 149) in the team's 100-win club. The Steelers became the first NFL franchise with three 100-win head coaches.
- Tomlin earned his 100th regular-season victory in his 157th career regular-season game, which marked the fewest games by a Steelers head coach to reach the century mark (Chuck Noll, 158; Bill Cowher, 163).
- Tomlin's 100th win occurred in his 10th season with the Steelers, becoming the first Pittsburgh head coach to reach 100 wins in his first 10 years (Bill Cowher, 1992-2001, 99; Chuck Noll, 1976-78, 88).
- Tomlin is the ninth head coach in NFL history to win 100 games in his first 10 seasons with one franchise, joining Bill Belichick (New England), Mike Ditka (Chicago), Joe Gibbs (Washington), John Madden (Oakland), Mike McCarthy (Green Bay), Marty Schottenheimer (Kansas City), Mike Shanahan (Denver) and Don Shula (Miami).

AMONG COACHES IN FIRST 10 YEARS

- Mike Tomlin earned his 100th regular-season victory in Week 14 at Buffalo in 2016, and accumulated a 103-57 regular-season record in his first 10 seasons as a head coach in NFL (2007-16).
- Tomlin became the eighth head coach in NFL history with 100 or more regular-season wins in their first 10 seasons as a head coach.

MOST WINS AMONG NFL HEAD COACHES IN THEIR FIRST 10 SEASONS

Rank	Head Coach	Years	Wins
1.	George Seifert	1989-96, 1999-2000	113
2.	Don Shula	1963-72	105
3.	Mike McCarthy	2006-15	104
4.	Mike Tomlin	2007-16	103
	John Madden	1969-78	103

FEWEST TO 100

Mike Tomlin reached 100 regular-season wins in 157 games, the sixth-fewest games to reach 100 career victories among coaches who began their career after 1970.

FEWEST GAMES COACHED TO 100 WINS

Rank	Head Coach	Years	Wins
1.	George Seifert	San Francisco-Carolina	133
2.	Mike Ditka	Chicago	150
	Joe Gibbs	Washington	150
	Mike McCarthy	Green Bay	150
5.	Tony Dungy	Tampa Bay-Indianapolis	156
6.	Mike Tomlin	Pittsburgh	157

TOMLIN-BEN

- Mike Tomlin and QB Ben Roethlisberger recorded their 108th regular-season win together in Week 5 of 2018 against Atlanta, breaking a tie with Chuck Noll and Terry Bradshaw for the most wins by a head coach-quarterback tandem in franchise history.
- Tomlin and Roethlisberger picked up their 117th regular-season victory in Week 2 of 2020 against Denver, breaking a tie with Don Shula and Dan Marino for the third most wins by a head coach-quarterback tandem in NFL history.
- The duo's 127 regular-season wins are the third-most by a head coach-quarterback pairing in NFL history.

MOST REGULAR-SEASON WINS BY A HEAD COACH-QUARTERBACK IN NFL HISTORY

Rank	Duo	Wins	
1.	Bill Belichick–Tom Brady	219	
2.	Sean Payton–Drew Brees	141	
3.	Mike Tomlin-Ben Roethlisberger	127	
4.	Don Shula-Dan Marino	116	
5.	Chuck Noll-Terry Bradshaw	107	
Active	Active Head Coach-Quarterback		

COMING OUT OF THE GATES

- Pittsburgh scored 24 or more points in each of its first 10 games in 2020. Prior to this year, the Steelers had never previously opened a season with eight straight games of 24 or more points in franchise history.
- Pittsburgh scored 24 or more points in 10 consecutive regular-season games (ended Week 12 vs. Baltimore). The 10-game regular-season streak of 24 or more points was the longest in single-season franchise history. The Steelers registered an eight-game streak, previous franchise record, in 2016.

LONGEST STREAK IN FRANCHISE HISTORY WITH 24 OR MORE POINTS

From	То	Games	
Sept. 14, 2020	Dec. 2, 2020	10	
Nov. 13, 2016	Jan. 1, 2017	8	
Oct. 3, 2004	Nov. 14, 2004	6	
Nov. 8, 2015	Dec. 20, 2015	6	
Dec. 3, 1973	Sept. 22, 1974	5	
Oct. 4, 2009	Nov. 9, 2009	5	
Dec. 17, 1972	Oct. 7, 1973	5	
Nov. 2, 1958	Nov. 30, 1958	5	



NFL MOST GAMES WITH 24 OR MORE POINTS

Rank	Team	Games
1.	New Orleans Saints	14
	Green Bay Packers	14
3.	Kansas City Chiefs	12
	Buffalo Bills	13
	Baltimore Ravens	13
	Tampa Bay Buccaneers	13
7.	Tennessee Titans	12
	Minnesota Vikings	12
	Indianapolis Colts	12
10.	Pittsburgh Steelers	11

LET THE HORSES RUN

- Pittsburgh registered a 100-yard rusher in four of the season's first five games. RB **James Conner** ran for 101 yards on 20 carries (5.0 yards/rush) in Week 6 against the Browns. **RB Benny Snell Jr.** ran for 113 yards on 19 carries (5.9 yards/rush) in Week 1 at New York Giants. **RB James Conner** followed with 106 yards on 16 carries (6.6 yards/rush) and 109 yards on 18 carries (6.1 yards/rush) against Denver and Houston, respectively, in Weeks 2 and 3.
- The Steelers had not registered 100-yard rushers in the season's first three games since
- Pittsburgh owns a nine-game winning streak when it features a 100-yard rusher. The Steelers have won 21 of their last 23 such games (21–1–1, .935).
- Pittsburgh's all-time record when it features a 100-yard rusher is 251-52-2 (.826).
- Since the AFL-NFL merger in 1970, the Steelers are 222–37–2 (.854) when they feature a 100-yard rusher.

LIMITING SACKS

- Pittsburgh has allowed 14 sacks this season, which is the fewest in the NFL.
- The Steelers have allowed 1.0 sack or less in 12 games this season, including six games without a sack.
- Pittsburgh did not allow a sack over a five-game stretch (Nov. 8-Dec. 7).
- The Steelers' five-game streak without surrendering a sack is the franchise's longest streak since 1982 when sacks became an official category.
- The Steelers' five-game streak without allowing a sack is tied for the third longest in the NFL since 1982 when sacks became an official category.

NFL MOST CONSECUTIVE GAMES WITHOUT SURRENDERING A SACK SINCE 1982

Rank	Team	From	То	Games
1.	Miami Dolphins	Oct. 2, 1988	Oct. 22, 1989	19
2.	Washington Redskins	Oct. 6, 1991	Dec. 1, 1991	8
3.	Pittsburgh Steelers	Nov. 8, 2020	Dec. 2, 2020	5
	Tennessee Titans	Sept. 21, 2008	Oct. 27, 2008	5
	New York Giants	Nov. 7, 2010	Dec. 5, 2010	5
	Indianapolis Colts	Oct. 14, 2018	Nov. 18, 2018	5

- Steelers **QB Ben Roethlisberger** attempted 51 passes in the Week 12 victory over Baltimore (19-14) and was not sacked.
- Roethlisberger attempted 53 passes in Week 13 against Washington, and once again, was not sacked.
- The 53 pass attempts without a sack are the most in a single-game in franchise history.
- The previous franchise record, 51, was set the week prior against Baltimore (Week 12).
- Pittsburgh has not yielded a sack when attempting more than 45 passes in 12 different games since 1982, and six have come in 2020.

STEELERS MOST SINGLE-GAME PASS ATTEMPTS WITHOUT A SACK SINCE 1982

Rank	Opponent (Date)	Pass Att.
1.	vs. Washington Football Team (Dec. 7, 2020)	53
2.	vs. Baltimore Ravens (Dec. 2, 2020)	51
3.	vs. Tennessee Titans (Nov. 1, 1998)	49
	vs. Indianapolis Colts (Oct. 26, 2014)	49
	at Tennessee Titans (Oct. 25, 2020)	49
6.	at New England Patriots (Dec. 13, 1997)	48
7.	vs. New England Patriots (Oct. 23, 2016)	47
8.	at Seattle Seahawks (Sept. 25, 1994)	46
	at Cincinnati Bengals (Oct. 14, 2018)	46
	Cincinnati Bengals (Nov. 15, 2020)	46
	at Jacksonville Jaguars (Nov. 22, 2020)	46
12.	at Dallas Cowboys (Nov. 8, 2020)	45

Pittsburgh did not allow a sack in 278 consecutive pass attempts, which is the second longest streak since the 1970 NFL-AFL merger. Miami (775 pass attempts, 1988-89) is the only franchises to own a longer streak.

NFL FEWEST SACKS ALLOWED IN 2020

Rank	Team	Sacks Allowed
1.	Pittsburgh Steelers	14
2.	Green Bay Packers	21
	Indianapolis Colts	21
4.	Tampa Bay Buccaneers	22
5.	Kansas City Chiefs	24
6.	Los Angeles Rams	25
	Tennessee Titans	25
8.	Cleveland Browns	26
9.	Buffalo Bills	27
10.	Las Vegas Raiders	28



The 14 sacks allowed by the Steelers in 2020 are the fewest by the franchise in a single season since 1982.

STEELERS FEWEST SACKS ALLOWED SINCE 1982

Rank	Team	Sacks Allowed
1.	2020	14
2.	1982	19
3.	1986	20
	1997	20
5.	2016	21
	1996	21
7.	2018	24
	1995	24
	2017	24
10.	1987	27

Pittsburgh has yielded a sack on just 2.13% per pass attempt, which ranks the best in the NFL.

NFL FEWEST SACKS/PASS ATTEMPT IN 2020

Rank	Team	Sacks/Attempt
1.	Pittsburgh Steelers	2.13%
2.	Tampa Bay Buccaneers	3.51%
3.	Indianapolis Colts	3.80%
4.	Kansas City Chiefs	3.81%
5.	Green Bay Packers	3.99%
6.	Los Angeles Rams	4.24%
7.	Buffalo Bills	4.53%
8.	Arizona Cardinals	5.04%
9.	Las Vegas Raiders	5.08%
10.	Tennessee Titans	5.15%

NFL FEWEST SACKS/PASS ATTEMPT SINCE 1991

Rank	Team (Year)	Sacks/Attempt
1.	Detroit Lions (2003)	1.87%
2.	Denver Broncos (2008)	1.94%
3.	Washington Football Team (1991)	2.01%
4.	Pittsburgh Steelers (2020)	2.13%
5.	Indianapolis Colts (2009)	2.16%

MOVING ON UP

QB Ben Roethlisberger leads the Steelers in nearly all major career statistics. The following is where Roethlisberger ranks in Steelers history in several key passing categories:

Category	Statistic	Rank
Single-Season TD Passes (2018)	34	1st
Single-Season Passing Yards (2018)	5,129	1st
Career Passing TDs (regular season)	396	1st
Single-Season Completions (2018)	452	1st
Single–Season Pass Attempts (2018)	675	1st
Single-Season Completion Pct. (2015)	68.0	1st
Single-Season Passer Rating (2007)	104.1	1st
3,000-Yard Passing Seasons (2006-18, 2020)	14	1st
Consecutive 3,000–Yard Passing Seasons (2006–18)	13	1st
Single-Game Completion Pct. (9/7/08 vs. Houston)	92.9	1st
Seasons w/ 250+ Completions (2006-09, '11-18, 2020)	13	1st
Seasons w/ Completion Pct. of 60.0+ (2004, '05, '07, '09-'18)	13	1st
Seasons w/ Passer Rating of 90.0+ (2004, '05, '07, '09-'18)	13	1st
Completions in Single Game (12/10/17 vs. Baltimore)	44	1st
Attempts in Single Game (12/10/17 vs. Baltimore)	66	1st
Passing Yards in Single Game (10/26/14 vs. Indianapolis)	522	1st
Career Winning Pct.	.677	1st
Career Completions	5,050	1st
Career Attempts	7,838	1st
Career Passing Yards	60,349	1st
Career Completion Pct.	64.4	1st
Career Passing Yards/Attempts	7.70	1st
Career QB Rating	94.0	1st
Career 300-yard Passing Games (reg and postseason)	72	1st
Career Games w/ 30+ Completions (reg and postseason)	35	1st
Career Games w/ 100.0+ Passer Rating (reg and postseason)	102	1st
Career Perfect Passer Rating Games (158.3) **	4	1st
Career QB Rating in 4th Qtr. *	93.1	1st
Career Touchdown Passes in Final 2 mins./game *	46	1st
Consecutive Reg. Gms. w/ At Least One TD Pass (2012–Week 1 of 2014)	30	1st
Games Played by Rookie QB (2004)	14	1st
Passing Attempts by Rookie QB (2004)	295	1st
Pass Completions by Rookie QB (2004)	196	1st
Passing Yards by Rookie QB (2004)	2,621	1st
Passing TDs by Rookie QB (2004)	17	1st
Rushing Attempts by Rookie QB (2004)	56	1st
Rushing Yards by Rookie QB (2004)	144	1st
Completion Pct. by Rookie QB (2004) **	66.4	1st
Passer Rating by Rookie QB (2004) **	98.1	1st
Comp. %./Single Game by Rookie QB (10/17/04 vs. Dal.) **	84.0	1st
Consecutive Wins to Start Career (2004) **	13	1st
Total Wins by Rookie QB (2004) **	13	1st
Passing TDs in Single Game (10/26/14 vs. Ind. and 11/2/14 vs. Bal.)	6	1st
Single-Game TD Passes at Heinz Field (10/26/14 vs. Ind. and 11/2/14 vs. E	3al.) 6	1st
Passing TDs in Back-to-Back Games **	12	1st
Total Wins When Throwing for 300-plus Yards	38	1st
Seasons w/ 25+ Passing TDs (2007, '09, '12-14, '16-18, '20)	9	1st
Career Wins (Regular Season).	156	1st
Career TD Passes (indoors)	24	1st
Career Touchdown Passes in Dec./Jan.	112	1st
Single-Game TD Passes on MNF (11/5/07 vs. Bal.) **	5	T-1st
2111QIC - Gallic 1D 1 a33C3 011 MINI (11/2/0/ V3. Dal./		
	15	T-1st
Consecutive Passes Completed (11/26/07 vs. Miami) Career Rushing Yards (by QB)	15 1,371	T-1st 3rd

^{*} Since 1991







^{**} NFL Record



The Steelers have allowed 46 sacks since 2019, which ranks tied for first in the NFL.

NFL FEWEST SACKS ALLOWED SINCE 2019

Rank	Team	Sacks Allowed
1.	Pittsburgh Steelers	46
2.	Los Angeles Rams	47
3.	Kansas City Chiefs	49
4.	Indianapolis Colts	53
5.	New Orleans Saints	54
6.	Oakland/Las Vegas Raiders	57
	Green Bay Packers	57
8.	Baltimore Ravens	60
9.	New England Patriots	65
10.	Four teams with	67

Since 2014, the Steelers have yielded 181 sacks, which is the fewest sacks allowed among all NFL teams.

NFL FEWEST SACKS ALLOWED SINCE 2014

Rank	Team	Sacks Allowed
1.	Pittsburgh Steelers	181
2.	New Orleans Saints	183
3.	Baltimore Ravens	195
4.	New England Patriots	209
5.	Las Vegas/Oakland Raiders	212
6.	Los Angeles/St. Louis Rams	222
7.	Los Angeles/San Diego Chargers	233
8.	Indianapolis Colts	237
9.	Kansas City Chiefs	239
10.	Dallas Cowboys	246

BIG BEN, BIG COMEBACKS

In Pittsburgh's 28-24 victory over Indianapolis in Week 16, when the Steelers camefrom-behind despite a 17-point deficit, QB **Ben Roethlisberger** rallied the Steelers from a tie or deficit in the fourth quarter for the 46th time in his career, which is a franchise record and fifth in NFL history.

MOST GAMEWINNING DRIVES IN NFL HISTORY

Rank	Team	GWD		
1.	Peyton Manning, Indianapolis-Denver	54		
2.	Drew Brees, San Diego-New Orleans 53			
3.	Tom Brady, New England-Tampa Bay 48			
4.	Dan Marino, Miami	47		
5.	Ben Roethlisberger, Pittsburgh	46		

	BEN BY THE NUMBERS
IST	Roethlisberger is the first quarterback in NFL history with 500 passing yards in three games (Week 8 2014, Week 15 2009 and Week 14 2017).
3RD	Roethlisberger has thrown 226 TD passes at Heinz Field, which is the
	third most all time at a particular venue in NFL history behind Drew Brees
	(281 at Mercedes–Benz Superdome) and Tom Brady (258 at Gillette).
6	Roethlisberger is one of six quarterbacks in NFL history to throw at least 200 TDs at home during the regular season (226).
8	Roethlisberger is the fifth quarterback (eighth occasion) to record at
	least 20 regular-season wins against one opponent since the 1970
	AFL-NFL merger, earning his 20th regular-season win vs. Cleveland in Week 11 of 2016.
0	Roethlisberger has nine career TD passes of 80 yards or longer, which
9	is tied with Pro Football Hall of Famer Brett Favre for the most in NFL
	history.
10	Roethlisberger has 10 career completions of 80 yards or longer.
11	Roethlisberger has thrown 20 or more TD passes during his NFL career
11	in 11 seasons – a franchise record – including eight consecutive seasons
	prior to 2019 (2011-18, 2020).
15	Roethlisberger threw at least 15 TD passes in each of his first 15 NFL
	seasons, the most consecutive seasons with 15 or more scoring tosses
	to start a NFL career. He added his 16th season with at least 15 TD
	passes in 2020.
+05	The Steelers have scored at least 20 points in 93 of the 116 regular-season games at home with Roethlisberger as the starter.
E 1	Roethlisberger has now thrown a TD pass to 51 different players over
51	his regular-season NFL career (including TE Eric Ebron , WR Chase
	Claypool and WR Diontae Johnson in 2020).
56	Roethlisberger has registered 56 games with three or more TD passes
	(regular season and post season), which is a franchise record and eighth
	in NFL history.
71	Roethlisberger has registered 71 games with 300 or more yards passing
	(regular season and post season), which is a franchise record and seventh in NFL history.
86	Roethlisberger improved his career record as a starting quarterback at
00	Heinz Field to 86-29 (.748).
100.0	Roethlisberger has registered 102 career games (regular season and
100.0	post season) with a passer rating of 100.0 or higher, which is a franchise
	record and seventh in NFL history.
125.0	Roethlisberger has recorded a passer rating of 125.0 or higher 22 times
	in his NFL regular-season career (minimum 20 attempts), most recently Week 5 of 2020 against the Philadelphia Eagles (125.4).
120	Roethlisberger has registered 128 career multi-TD pass games (regular
128	season and post season), which is a franchise record and eighth in NFL
	history.
156-74-1	Roethlisberger's regular-season record as a starting quarterback is
	156-74-1 (.677) - third best record in the NFL among all active quar-
	terbacks (min. 50 starts).
158.3	Roethlisberger has posted a perfect passer rating of 158.3 or better in
	four games during his NFL regular-season career (min. 10 attempts/
∦ ∩∩	game) – the most all-time. Since entering the NFL in 2004, Roethlisberger has produced 12 400–
400	plus yard games – the fourth-most in NFL history.
400+	Roethlisberger is the eighth quarterback in NFL history to surpass 400
JUU'	career passing TDs (regular season and post eason). He surpassed 400
	career passing TDs in his 242nd game (regular season and postseason).



AFC WILD CARD - STEELERS VS. BROWNS | 27





Roethlisberger led the Steelers to an offensive scoring drive in the 4th quarter, with the team trailing by one score, to either tie or take the lead for the 35th time in his career, which is a franchise record and fourth in NFL history.

MOST 4TH QUARTER COMEBACKS IN NFL HISTORY

Rank	Team	4QC			
1.	Peyton Manning, Indianapolis-Denver	43			
2.	om Brady, New England-Tampa Bay 39				
3.	Drew Brees, San Diego-New Orleans	36			
4.	Ben Roethlisberger, Pittsburgh 35				
5.	Johnny Unitas, Baltimore-San Diego	34			

- Roethlisberger picked up his 59th victory (regular season and post season), fifth in 2020 (Week 2 vs. Denver, Week 7 at Tennessee, Week 8 at Baltimore, Week 9 at Dallas and Week 12 vs. Baltimore), in games decided by six points or less.
- Pittsburgh improved to 59-36-1 (.620) in games decided by six points or less with him
- Roethlisberger's 59 victories (regular season and post season) in games decided by six points or less with him under center rank fourth in NFL history.

MOST QB VICTORIES IN GAMES DECIDED BY SIX POINTS OR LESS

Rank	Team	Wins
1.	Tom Brady, New England-Tampa Bay	64
2.	John Elway, Denver	62
	Drew Brees, San Diego-New Orleans	62
4.	Ben Roethlisberger, Pittsburgh	59
5.	Peyton Manning, Indianapolis-Denver	58
	Brett Favre, Atlanta-Green Bay-New York-Minnesota	58

HIGHEST OB WIN PERCENTAGE IN GAMES DECIDED BY SIX POINTS OR LESS (MIN. 50 GAMES STARTED)

Rank	Team	Pct.
1.	Tom Brady, New England-Tampa Bay	64-29 (.688)
2.	Ben Roethlisberger, Pittsburgh	59-36-1 (.620)
3.	Jay Cutler, Denver-Chicago-Miami	37-24 (.607)
4.	Jim Kelly, Buffalo	40-26 (.606)
5.	Terry Bradshaw, Pittsburgh	35-23 (.603)

BEN IN YEAR 17

QB Ben Roethlisberger ranked third in the NFL in both attempts (608) and completions (399). He also ranked tied for seventh in TD passes (33).

Category	Stat	Rank	NFL Leader
Completions	399	3rd	Matt Ryan, Atlanta (407)
Attempts6083rdMatt Ryan, Atlanta (626)		Matt Ryan, Atlanta (626)	
Pass Yards3,80316thDeshaun Watson, Houston (4,823)		Deshaun Watson, Houston (4,823)	
Pass TDs	33	t-7th	Aaron Rodgers, Green Bay (48)

In NFL history among quarterbacks in their 17th season in the League, Ben Roethlisberger ranks first in pass TDs (33), first in completions (399), first in attempts (608), sixth in completion percentage (65.6%), fourth in pass yards (3,804) and sixth in passer rating (94.1).

NFL PASSING RECORDS IN YEAR 17

Category	Name, Team	Stat
Completions	Ben Roethlisberger, Pittsburgh (2020)	399
	Drew Brees, New Orleans (2017)	386
Attempts	Ben Roethlisberger, Pittsburgh (2020)	608
	Drew Brees, New Orleans (2017)	536
Completion Pct.	Drew Brees, New Orleans (2017)	72.0%
	Ben Roethlisberger, Pittsburgh (2020)	65.6%
Pass Yards	Drew Brees, New Orleans (2017)	4,334
	Ben Roethlisberger, Pittsburgh (2020)	3,804
Pass TDs	Ben Roethlisberger, Pittsburgh (2020)	33
	Brett Favre, Green Bay (2007)	28
	Tom Brady, New England (2016)	28
QB Rtg.	Tom Brady, New England (2016)	112.2
	Ben Roethlisberger, Pittsburgh (2020)	94.1

Roethlisberger has thrown 25 or more TD passes nine times over his 17-year career. The nine 25+ TD passing seasons ranks seventh since the 1970 AFL-NFL merger.

25+TD PASS SEASONS

Rank	Team	Seasons
1.	Peyton Manning, Indianapolis-Denver	16
2.	Tom Brady, New England-Tampa Bay	15
3.	Drew Brees, San Diego-New Orleans	14
4.	Brett Favre, Green Bay-Minnesota	11
	Philip Rivers, San Diego/L.A. Chargers	11
	Aaron Rodgers, Green Bay	11
7.	Ben Roethlisberger, Pittsburgh	9
8.	Matt Ryan, Atlanta Falcons	8
9.	Dan Marino, Miami Dolphins	7
	Russell Wilson, Seattle Seahawks	7
	Tony Romo, Dallas Cowboys	7
	Eli Manning, New York Giants	7

Roethlisberger has thrown 30 or more TD passes four times over his 17-year career. The four 30+ TD passing seasons ranks tied for eighth since the 1970 AFL-NFL merger.

30+TD PASS SEASONS

Rank	Team	Seasons
1.	Drew Brees, San Diego-New Orleans 10	
2.	Peyton Manning, Indianapolis-Denver	9
	Brett Favre, Green Bay-Minnesota	9
4.	Tom Brady, New England-Tampa Bay 8	
5.	Aaron Rodgers, Green Bay	7
6.	Philip Rivers, San Diego/L.A. Chargers	6
7.	Russell Wilson, Seattle Seahawks	5
8.	Ben Roethlisberger, Pittsburgh 4	
	Dan Marino, Miami Dolphins	4
	Tony Romo, Dallas Cowboys	4

@Steelers



Roethlisberger has thrown for 3,000+ yards in 14 of his 17 seasons in the NFL. Only Tom Brady (18), Brett Favre (18), Drew Brees (16), Peyton Manning (16) and Philip Rivers (15) have registered more 3,000-yard passing seasons in NFL history.

3,000-YARD PASSING SEASONS

Rank	Player, Team	Seasons
1.	Tom Brady, New England-Tampa Bay	18
	Brett Favre, Green Bay-N.Y. Jets-Minnesota	18
3.	Drew Brees, San Diego–New Orleans	16
	Peyton Manning, Indianapolis-Denver	16
5.	Philip Rivers, San Diego/L.A. Chargers-Indianapolis	15
6.	Ben Roethlisberger, Pittsburgh	14
	Eli Manning, N.Y. Giants	14
8.	Dan Marino, Miami	13
9.	John Elway, Denver	12
	Matt Ryan, Atlanta	12

BEN'S YEAR 15 IN 2018

- **Ben Roethlisberger** set single-season franchise records for TD passes (34), pass completions (452) and passing yards (5,129) in 2018, while leading all NFL players in pass completions and passing yardage.
- In Week 17 at Heinz Field, Roethlisberger eclipsed 5,000 passing yards in 2018 to become the seventh player in League record books to reach the milestone.
- Below is a look at where Roethlisberger ranked in the NFL in 2018.

Statistic	Total	Rank
Pass Completions	452	1st
Passing Yards	5,129	1st
Passes for First Downs	248	1st
300-Yard Passing Games	8	t-2nd
Passes for 25-Plus Yards	36	t-3rd
Touchdown Passes	34	5th
3+ Touchdown Pass Games	5	8th

STARTING IN STYLE

- QB **Ben Roethlisberger** owns a 156-74-1 (.677) career record as a starting quarterback in the regular season, which is the second-best regular season mark in the NFL among all active quarterbacks (min. 100 starts).
- The following is a look at the top five starting records among active quarterbacks in the NFL (min. 100 starts).

BEST STARTING RECORD AMONG ACTIVE QUARTERBACKS (MIN. 100 STARTS)

Rank	Player, Team	W	L	T	Pct.
1.	Tom Brady, New England/Tampa Bay	230	69	0	.769
2.	Ben Roethlisberger, Pittsburgh	156	74	1	.677
3.	Russell Wilson, Seattle	98	45	1	.684
4.	Aaron Rodgers, Green Bay	126	63	1	.666
5.	Drew Brees, New Orleans	172	114	0	.601

- Roethlisberger earned 117 wins in his first 175 regular-season starts, which is the second-most by an NFL QB in NFL history through 175 starts (Tom Brady, 136).
- Roethlisberger made his 150th career regular-season start in Week 8 vs. Indianapolis in 2014 to become the fourth quarterback in NFL history to record 100 wins in their first 150 regular season starts (Tom Brady, 116; Joe Montana, 108; Terry Bradshaw, 102).
- Roethlisberger registered his 90th career win in his 135th career start, becoming the fifth-fastest quarterback who began their career in the Super Bowl era to reach 90 wins.
- Roethlisberger earned his 130th win as a starting guarterback in his 192nd start in Week 10 of 2017 at Indianapolis to mark the third-fewest starts in NFL history to win 130 games (Tom Brady, 168; Peyton Manning, 189).

SIX CAREER 450-YARD PASSING GAMES

- **QB Ben Roethlisberger** threw for at least 450 passing yards twice in 2018 (Week 2 vs. Kansas City and Week 12 at Denver).
- Roethlisberger has six career regular-season games with at least 450 passing yards the most by any player in NFL history.

Rank	Player	450-Yard Games
1.	Ben Roethlisberger, Pittsburgh	6
2.	Dak Prescott, Dallas	5
3.	Dan Marino, Miami	4
4.	Drew Brees, New Orleans	3
	Peyton Manning, Indianapolis-Denver	3
	Matt Schaub, Atlanta	3

BEN TO 5K AND 450 IN 2018

- In 2018, QB Ben Roethlisberger led all NFL quarterbacks and became the seventh player in league history to reach at least 5,000 passing yards in a season.
- Roethlisberger threw for 5,129 yards the seventh-most in NFL single-season history.
- Roethlisberger reached the 5,000-yard passing milestone in the team's regular-season finale at Heinz Field in Week 17.

2018 NFL PASSING YARDAGE LEADERS

Rank	Player, Team	Yards
1.	Ben Roethlisberger, Pittsburgh	5,129
2.	Patrick Mahomes, Kansas City	5,097
3.	Matt Ryan, Atlanta	4,924
4.	Jared Goff, Los Angeles Rams	4,688
5.	Andrew Luck, Indianapolis	4,593

NFL SINGLE-SEASON PASSING YARDAGE LEADERS

Rank	Player, Team	Year	Yards
1.	Peyton Manning, Denver	2013	5,477
2.	Drew Brees, New Orleans	2011	5,476
3.	Tom Brady, New England	2011	5,235
4.	Drew Brees, New Orleans	2016	5,208
5.	Drew Brees, New Orleans	2012	5,177
7.	Ben Roethlisberger, Pittsburgh	2018	5,129



Roethlisberger's 452 pass completions in 2018 were an NFL-best and fourth-most in a season in league history.

2018 NFL SINGLE-SEASON PASS COMPLETIONS LEADERS

Rank	Player, Team	Completions
1.	Ben Roethlisberger, Pittsburgh	452
2.	Andrew Luck, Indianapolis	430
3.	Kirk Cousins, Minnesota	425
4.	Matt Ryan, Atlanta	422
5.	Patrick Mahomes, Kansas City	383

NFL SINGLE-SEASON PASS COMPLETION LEADERS

Rank	Player, Team	Year	Yards
1.	Drew Brees, New Orleans	2016	471
2.	Drew Brees, New Orleans	2011	468
3.	Drew Brees, New Orleans	2014	456
4.	Ben Roethlisberger, Pittsburgh	2018	452
5.	Peyton Manning, Indianapolis	2010	450
	Peyton Manning, Denver	2013	450

CONTROLLING THE NORTH

- **QB Ben Roethlisberger** is 62–19–1 (.762) as a starter against AFC North opponents during his career, including a 4-1 mark in 2020.
- Since 2010, Roethlisberger is 38–12–1 against divisional foes during the regular season.
- Roethlisberger has finished with a .500 or above record against AFC North opponents during the regular season in 15 of his 17 NFL seasons, including winning at least five games in five campaigns.

ROETHLISBERGER VS. AFC NORTH AS A STARTER

Season	Record	Season	Record
2020	4-1	2011	4-2
2018	4-1-1	2010	5-0
2017	5-0	2009	2-3
2016	4-1	2008	6-0
2015	2-2	2007	5-0
2014	4-2	2006	3-3
2013	4-2	2005	3-1
2012	2-1	2004	5-0

- In his 82 career starts versus division opponents, Roethlisberger has posted a perfect passer rating once (11/5/07 vs. Baltimore) and 25 times has recorded a passer rating of over 100.0.
- The following is a look at his statistics against the AFC North in his 82 games as a starter.

ROETHLISBERGER STATISTICS VS. AFC NORTH

Category	Statistic
Record	62-19-1
Completion Pct. (CompAtt.)	62.2 (1,717-2,761)
Passing Yards	20,483
Passing Touchdowns	126
Interceptions	76
Passer Rating	88.6

The following is a look at Roethlisberger's career statistics against AFC North opponents as a starter at home compared to the road.

ROETHLISBERGER STATISTICS VS. AFC NORTH (HOME/AWAY)

Category	Home	Away
Record	33-8	29-11-1
Completion Pct. (CompAtt.)	62.7 (850-1,350)	61.4 (867-1,411)
Passing Yards	10,538	9,945
Passing Touchdowns	73	53
Interceptions	41	35
Passer Rating	92.4	84.8

BACK HOME IN OHIO

- QB Ben Roethlisberger is from Findlay, Ohio, and played collegiately at Miami (Ohio), so it is no wonder he feels at home while playing at Cincinnati or Cleveland.
- Including the postseason, Roethlisberger is a combined 25-5-1 in games played in Ohio (Paul Brown Stadium, 14-3; FirstEnergy Stadium, 11-2-1).
- Below is Roethlisberger's passing stats for games at Cincinnati and Cleveland.

ROETHLISBERGER IN GAMES PLAYED IN OHIO

Opponent	GP	Att.	Cmp.	Pct.	Yds	TDs	Int	Rat.
at Cincinnati	17	570	370	65.9	4,354	25	11	92.3
at Cleveland	14	442	266	60.2	3,233	19	11	86.7
Total	31	1,012	636	62.8	7,587	44	22	89.5

HOME COOKING

- QB **Ben Roethlisberger** owns a 86-29 (.748) mark in his Heinz Field regular-season career as a starting quarterback, including victories in each of his first eight starts as a rookie in 2004.
- Below is a breakdown of Roethlisberger's statistics in his Heinz Field career.

ROETHLISBERGER STATISTICS AT HEINZ FIELD

Category	Statistic			
Record	86-29			
Completion Pct. (CompAtt.)	65.0 (2,528-of-3,889)			
Passing Yards	30,813			
Passing Touchdowns	226			
Interceptions	90			
Passer Rating	99.0			
300-plus Yard Games	37			
Multi-Touchdown Performances	67 (52-14 record)*			
Threw 3 touchdowns in Week 10 of 2015, but did not start				

www.steelers.com



Roethlisberger has thrown 226 TD passes at Heinz Field, which ranks third all time at a venue behind Drew Brees (281 at Mercedes-Benz Superdome) and Tom Brady (258 at Gillette).

TD PASSES IN PARTICULAR VENUE IN NFL HISTORY

Rank	Player (Stadium)	TD Passes				
1.	Drew Brees (Mercedes-Benz Superdome)	281				
2.	Tom Brady (Gillette Stadium)	258				
3.	Ben Roethlisberger (Heinz Field)	226				
4.	Aaron Rodgers (Lambeau Field)	218				
5.	Brett Favre (Lambeau Field)	214				
Active	Active Players					

Roethlisberger threw at least one TD pass in 45 consecutive home games at Heinz Field (2010–17), which was the third-longest streak in NFL history.

CONSECUTIVE HOME GAMES WITH AT LEAST ONE TD PASS

Rank	Player (Year)	Games			
1.	Drew Brees (10/18/09-11/27/16)	60			
2.	Tom Brady (9/14/09-12/14/14)	47			
3.	Ben Roethlisberger (12/19/10-9/17/17)	46			
4.	Dan Marino (10/9/83-11/14/88)	39			
5.	Aaron Rodgers (10/5/08-12/2/12)	35			
Active	Active Players				

FACING THE NFC

- In 60 career regular-season games against NFC opponents, QB **Ben Roethlisberger** has posted a 41-19 (.683) record, including winning each of his first seven starts against conference members.
- Roethlisberger completed 33-of-53 passes (62.3 percent) for 305 yards, two TDs and a 82.7 guarterback rating in the 23-17 loss to Washington in Week 13.
- In his four games against the NFC in 2020, Roethlisberger has completed 110-of-161 passes (68.3 percent) for 1,079 yards, 11 TDs, one interception and a 107.1 quarterback
- Below is a look at the quarterback's numbers in regular-season games against NFC opponents.

ROETHLISBERGER STATISTICS VS. NFC

Category	Statistic
Record	41-19
Completion Pct. (CompAtt.)	65.2 (1,271-of-1,948)
Passing Yards	15,737
Passing Touchdowns	106
Interceptions	40
Passer Rating	99.7
300-plus Yard Games	23
Multi-Touchdown Performances	32 (24–8 record)

- Roethlisberger's statistics against the NFC are equally impressive in games at Heinz Field.
- In 30 career regular-season home games against NFC opponents, Roethlisberger has a 23-7 record while completing 626-of-965 passes (64.90 pct.) for 7,960 yards with 60 TDs and 17 interceptions for a passer rating of 103.9.

ROETHLISBERGER HOME STATISTICS VS. NFC

Category	Statistic
Record	23-7
Completion Pct. (CompAtt.)	64.9 (626-of-965)
Passing Yards	7,960
Passing Touchdowns	60
Interceptions	17
Passer Rating	103.9

WINNING NO. 150

- QB **Ben Roethlisberger** became the fifth quarterback in NFL history to record 150 regular-season wins as a starter during the Steelers' Week 7 win against Tennessee
- Roethlisberger has joined Peyton Manning, Brett Favre, Drew Brees and Tom Brady as the only quarterbacks in NFL history with at least 150 regular-season wins as a starting quarterback.

MOST REGULAR-SEASON WINS AS A STARTING QUARTERBACK

Rank	Player	Wins				
1.	Tom Brady, New England–Tampa Bay	230				
2.	Brett Favre, Green Bay–N.Y. Jets–Minnesota	186				
	Peyton Manning, Indianapolis-Denver	186				
4.	Drew Brees, San Diego-New Orleans	172				
5.	Ben Roethlisberger, Pittsburgh	156				
6.	John Elway, Denver	148				
7.	Dan Marino, Miami	147				
8.	Philip Rivers, San Diego-Los Angeles-Indianapolis	134				
9.	Aaron Rodgers, Green Bay	126				
10.	Fran Tarkenton, Minnesota-New York Giants	124				
Active	Active Players					

FIRST TO 500x3

QB **Ben Roethlisberger** became the first player in NFL history to register three regular-season 500-yard passing yards during Week 14's, 39-38, victory over Baltimore in 2017.

ROETHLISBERGER'S 500-YARD PASSING GAMES

Opponent (Date)	Att.	Cmp.	Pct.	Yds	TDs	INT	Rat.
Green Bay (12/20/09	46	29	63.0	503	3	0	121.9
Indianapolis (10/26/14)	49	40	81.6	522	6	0	150.6
Baltimore (12/10/17)	44	66	66.7	506	2	0	99.7

THE 45 AND 50,000 CLUB

- QB **Ben Roethlisberger** became the eighth quarterback in NFL history first in team history — to reach 50,000 career passing yards in regular-season games. He accomplished the feat in Week 13 of 2017 at Cincinnati.
- Roethlisberger reached 50,000 career passing yards in his 197th regular-season game. He become the fifth guarterback in NFL history to reach the milestone in fewer than 200 games.
- Roethlisberger became the first player in Steelers history to register 45,000 career passing yards, which he accomplished Week 10 of 2016 vs. Dallas.
- Roethlisberger was the 11th guarterback in NFL history to reach the mark, the eighth to do so with one franchise, and the fourth active signal caller with 45,000 passing yards.











BEN GOING OVER 90

- QB Ben Roethlisberger threw his fourth career TD of 94+ yards in Week 12 at Denver in 2018, becoming the first quarterback in NFL history with four TD passes of 94+ yards and the only in NFL history with four TD throws of 90+ yards.
- Roethlisberger's 97-yard connections, (Oct. 29, 2017 at Detroit and Nov. 25, 2018 at Denver) with WR **JuJu Smith-Schuster** are the longest passing plays in franchise history and tie as the longest offensive play in franchise record books.

135 IN FIRST 200

QB **Ben Roethlisberger** earned 135 regular-season wins in his first 200 career starts, which is the third-most wins by a quarterback in NFL history in their first 200 starts.

MOST REGULAR-SEASON WINS AS A STARTING QB IN FIRST 200 STARTS

Rank	Player	Wins
1.	Tom Brady, New England	155
2.	Peyton Manning, Indianapolis	136
3.	Ben Roethlisberger, Pittsburgh	135
4.	Brett Favre, Green Bay	132
5.	Dan Marino, Miami	125

BEN AMONG ACTIVE BESTS

QB **Ben Roethlisberger** ranks in the top 10 among active NFL quarterbacks with a 7.70 yards per attempt average (fifth), 60,349 passing yards (fourth), 5,050 completions (fourth), 7,838 attempts (fourth), 396 passing TDs (fifth) and a 94.0 passer rating (eighth).

NFL ACTIVE PASSING YARDS PER ATTEMPT LEADERS (MIN. 3,000 ATTEMPTS)

Rank	Player	Cpm-Att	Yds	Yds/Att
1.	Russell Wilson, Seattle	2,820-4,335	33,946	7.83
2.	Philip Rivers, San Diego- L.AIndianapolis	5,277-8,134	63,440	7.80
3.	Aaron Rodgers, Green Bay	4,285-6,587	51,245	7.78
4.	Kirk Cousins, Washington-Minnesota	2,453-3,662	28,372	7.75
5.	Ben Roethlisberger, Pittsburgh	5,050-7,838	60,349	7.70

NFL ACTIVE PASSING YARDAGE LEADERS

Rank	Player	GP	Yds
1.	Drew Brees	287	80,358
2.	Tom Brady	301	79,204
3.	Philip Rivers	244	63,440
4.	Ben Roethlisberger	233	60,348
5.	Matt Ryan	205	55,767

NFL ACTIVE PASS COMPLETIONS LEADERS

Rank	Player	GP	Comp.
1.	Drew Brees	287	7,142
2.	Tom Brady	301	6,778
3.	Philip Rivers	244	5,277
4.	Ben Roethlisberger	233	5,050
5.	Matt Ryan	205	4,867

NFL ACTIVE PASS ATTEMPTS LEADERS

Rank	Player	GP	Att.
1.	Tom Brady	301	10,598
2.	Drew Brees	287	10,551
3.	Philip Rivers	244	8,134
4.	Ben Roethlisberger	233	7,838
5.	Matt Ryan	205	7,443

NFL ACTIVE PASSING TOUCHDOWN LEADERS

Rank	Player	GP	TDs
1.	Tom Brady	301	581
2.	Drew Brees	287	571
3.	Philip Rivers	244	421
4.	Aaron Rodgers	197	412
5.	Ben Roethlisberger	233	396

NFL ACTIVE PASSER RATING LEADERS (MIN. 3,000 ATTEMPTS)

Rank	Player	GP	Rtg.
1.	Aaron Rodgers	197	103.9
2.	Russell Wilson	144	101.7
3.	Drew Brees	287	98.7
4.	Kirk Cousins	109	97.9
5.	Tom Brady	301	97.3
8.	Ben Roethlisberger	233	94.0

TOP OF THE STEELERS CHARTS

- QB **Ben Roethlisberger** holds nearly every passing record in Pittsburgh Steelers
- Roethlisberger became the first player in Steelers history to record 40,000 passing yards, a feat he reached during Week 8 vs. Cincinnati in 2015 and reach 50,000 which he accomplished in Week 13 at Cincinnati in 2017.
- Roethlisberger's 60,349 passing yards, 396 passing TDs and 5,050 completions are tops in the team's record books.

STEELERS ALL-TIME PASSING YARDAGE LEADERS

Rank	Player, Years	Cmp-Att	Yds
1.	Ben Roethlisberger, 2004-2020	5,050-7,838	60,349
2.	Terry Bradshaw, 1970-83	2,025-3,901	27,989
3.	Kordell Stewart, 1995–2002	1,190-2,107	13,328
4.	Neil O'Donnell, 1991-95	1,069-1,871	12,867
5.	Bubby Brister, 1986-92	776-1,477	10,104

STEELERS ALL-TIME PASSING TDS LEADERS

Rank	Player, Years	GP	TDs
1.	Ben Roethlisberger, 2004-2020	233	396
2.	Terry Bradshaw, 1970-83	168	212
3.	Kordell Stewart, 1995–2002	113	70
4.	Neil O'Donnell, 1991-95	66	68
5.	Bobby Layne, 1958-62	55	66

www.steelers.com

🎔 @Steelers 🗡 @SteelersPRDept

f /Steelers



STEELERS ALL-TIME PASS COMPLETIONS LEADERS

Rank	Player, Years	GP	Стр
1.	Ben Roethlisberger, 2004-2020	233	5,050
2.	Terry Bradshaw, 1970–83	168	2,025
3.	Kordell Stewart, 1995–2002	113	1,190

BEN AMONG THE ALL-TIME BEST

QB **Ben Roethlisberger** ranks in the top 10 in NFL history in pass yards (seventh; 60,007), pass completions (sixth; 5,016), pass attempts (eighth, 7,789) and TD passes (eighth; 393).

MOST PASSING YARDS IN NFL HISTORY

Rank	Player	Passing Yds	
1.	Drew Brees	80,358	
2.	Tom Brady	79,204	
3.	Peyton Manning	71,940	
4.	Brett Favre	71,838	
5.	Philip Rivers	63,440	
6.	Dan Marino	61,361	
7.	Ben Roethlisberger	60,349	
8.	Eli Manning	57,023	
9.	Matt Ryan	55,767	
10.	John Elway	51,475	
Active	Active Players		

MOST TOUCHDOWN PASSES IN NFL HISTORY

Rank	Player	TDs	
1.	Tom Brady	581	
2.	Drew Brees	571	
3.	Peyton Manning	539	
4.	Brett Favre	508	
5.	Philip Rivers	421	
6.	Dan Marino	420	
7.	Aaron Rodgers	412	
8.	Ben Roethlisberger	396	
9.	Eli Manning	366	
10.	Fran Tarkenton	342	
Active	Active Players		

MOST PASS COMPLETIONS IN NFL HISTORY

Rank	Player	Completions	
1.	Drew Brees	7,142	
2.	Tom Brady	6,778	
3.	Brett Favre	6,300	
4.	Peyton Manning	6,125	
5.	Philip Rivers	5,277	
6.	Ben Roethlisberger	5,050	
7.	Dan Marino	4,967	
8.	Eli Manning	4,895	
9.	Matt Ryan	4,867	
10.	Aaron Rodgers	4,285	
Active	Active Players		

MOST PASS ATTEMPTS IN NFL HISTORY

Rank	Player	Attempts	
1.	Tom Brady	10,598	
2.	Drew Brees	10,551	
3.	Brett Favre	10,169	
4.	Peyton Manning	9,380	
5.	Dan Marino	8,358	
6.	Eli Manning	8,119	
7.	Philip Rivers	8,134	
8.	Ben Roethlisberger	7,838	
9.	Matt Ryan	7,443	
10.	John Elway	7,250	
Active	Active Players		

BEN'S CAREER GAME

- QB **Ben Roethlisberger** set single-game Steelers franchise records in a 51-34 win over Indianapolis in Week 8 of 2014 with 40 pass completions, 522 passing yards and six passing TDs.
- Roethlisberger's 522 passing yards tied as the fourth-most in an NFL game.

MOST SINGLE-GAME PASSING YARDS IN NFL HISTORY

Rank	Player	Yards
1.	Norm Van Brocklin, Los Angeles Rams, 9/28/1951	554
2.	Matt Schaub, Atlanta, 11/18/2012	527
	Warren Moon, Houston Oilers, 12/16/1990	527
4.	Ben Roethlisberger, Pittsburgh, 10/26/2014	522
	Boomer Esiason, Cincinnati, 11/10/1996	522



HITTING 3,000 IN 13 STRAIGHT SEASONS

- QB **Ben Roethlisberger** extended his consecutive seasons of throwing for 3,000 yards to 13 during Week 11's game at the Jacksonville Jaguars in 2018.
- Roethlisberger is one of six players in NFL history to have recorded at least 10 consecutive 3,000-passing yard seasons.
- Roethlisberger's 14 seasons with 3,000 or more pass yards ranks tied for fourth in NFL history.

CONSECUTIVE SEASONS WITH 3,000 PASS YARDS IN NFL HISTORY

Rank	Player	Seasons
1.	Brett Favre, Green Bay-N.Y. Jets-Minnesota	18 (1992-2009)
2.	Peyton Manning, Indianapolis	16 (1998-2014)
	Drew Brees, New Orleans	16 (2004-19)
4.	Ben Roethlisberger, Pittsburgh	14 (2006-18, 2020)
	Eli Manning, New York Giants	14 (2005-18)
	Philip Rivers, San Diego	14 (2006-18)

15 IN FIRST 15

- QB **Ben Roethlisberger** threw three TDs in Week 11 of 2017 vs. Tennessee to increase his season total to 16, which broke a tie with Peyton Manning to set the longest streak of 15 TD campaigns to start an NFL career.
- In Week 9 of 2018, Roethlisberger threw a scoring pass to WR Antonio Brown giving him 15 TD passes on the season. It marked the 15th consecutive year to open his NFL career with at least 15 TD passes.

MOST CONSECUTIVE SEASONS WITH 15+ TD PASSES TO OPEN NFL CAREER

Rank	Player, Years	Seasons
1.	Ben Roethlisberger, Pittsburgh, 2004-18	15
2.	Peyton Manning, Indianapolis, 1998-2010	13
3.	Jim Kelly, Buffalo, 1986-95	10
4.	Dan Marino, Miami, 1983-92	10
5.	Fran Tarkenton, Minnesota, 1961-70	10

O CLAYPOOL, OUR HOME AND NATIVE WIDEOUT

- Rookie WR **Chase Claypool** leads the Steelers in receiving TDs (tied w/ nine), yards/ catch (14.1) and total TDs (11). He ranks second in receiving yards (873).
- Appearing in his 10th career game, Claypool caught a 31-yard TD from QB Ben **Roethlisberger** to help the Steelers rout Jacksonville, 27–3, in Week 11. He registered his eighth receiving TD of the season, and 10th TD overall.
- Claypool's nine receiving TDs this season lead all rookies.
- Claypool's 11 total TDs this season lead all rookie wideouts and ranks tied for second regardless of position (Washington RB Antonio Gibson).

NFL ROOKIE TD LEADERS

Rank	Player, Team	Total TDs
1.	Jonathan Taylor, Indianapolis Colts	12
2.	Chase Claypool, Pittsburgh Steelers	11
	Antonio Gibson, Washington Football Team	11
4.	James Robinson, Jacksonville Jaguars	10
	D'Andre Swift, Detroit Lions	10

NFL ROOKIE RECEIVING TO LEADERS

Rank	Player, Team	Receiving TDs
1.	Chase Claypool, Pittsburgh Steelers	9
2.	Justin Jefferson, Minnesota Vikings	7
	Gabriel Davis, Buffalo Bills	7
4.	Tee Higgins, Cincinnati Bengals	6
5.	Brandon Aiyuk, San Francisco 49ers	5
	CeeDee Lamb, Dallas Cowboys	5

NFL ROOKIE RECEPTION LEADERS

Rank	Player, Team	Receptions
1.	Justin Jefferson, Minnesota Vikings	88
2.	CeeDee Lamb, Dallas Cowboys	74
3.	Tee Higgins, Cincinnati Bengals	67
4.	Chase Claypool, Pittsburgh Steelers	62
5.	Darnell Mooney	61

NFL ROOKIE RECEIVING YARDS LEADERS

Rank	Player, Team	Receiving Yards
1.	Justin Jefferson, Minnesota Vikings	1,400
2.	Tee Higgins, Cincinnati Bengals	935
3.	CeeDee Lamb, Dallas Cowboys	908
4.	Chase Claypool, Pittsburgh Steelers	873
5.	Jerry Jeudy, Denver Broncos	856

Claypool ranks among the rookie leaders in Steelers' history in TD grabs (nine, tied first), receptions (62, first) and receiving yards (873, third).

STEELERS ROOKIE RECEIVING YARDS LEADERS

Rank	Player, Year	Yards
1.	JuJu Smith-Schuster, 2017	917
2.	Jimmy Orr, 1958	910
3.	Chase Claypool, 2020	873
4.	Louis Lipps, 1984	860
5.	Santonio Holmes, 2006	824

STEELERS ROOKIE RECEPTION LEADERS

Rank	Player, Year	Receptions
1.	Chase Claypool, 2020	62
2.	Troy Edwards, 1999	61
3.	Diontae Johnson, 2019	59
4.	JuJu Smith-Schuster, 2017	58
5.	Santonio Holmes, 2006	49



STEELERS ROOKIE RECEIVING TO LEADERS

Rank	Player, Year	Receiving TD
1.	Chase Claypool, 2020	9
	Louis Lipps, 1984	9
3.	Martavis Bryant, 2014	8
4.	JuJu Smith-Schuster, 2017	7
	Eric Green, 1990	7
	Jimmy Orr, 1958	7

Claypool was the first wide receiver in the Super Bowl era and the fourth in league history with at least 10 TDs in his first 10 career games, joining Billy Howton (11 TDs in 1952), Bill Groman (10 in 1960) and Harlon Hill (10 in 1954).

MOST TOUCHDOWNS BY ROOKIE WR IN FIRST 10 CAREER GAMES IN NFL HISTORY

Rank	Player, Team (Year)	TDs
1.	Billy Howton, Green Bay Packers (1952)	11
2.	Chase Claypool, Pittsburgh Steelers (2020)	10
	Bill Groman, Houston Oilers (1960)	10
	Harlon Hill, Chicago Bears (1954)	10

Claypool's 11 TDs ranks tied for sixth by a rookie wideout since 1970.

MOST TOUCHDOWNS BY ROOKIE WIDE RECEIVER SINCE 1970

Rank	Player, Team	TDs
1.	Randy Moss, Minnesota Vikings (1998)	17
2.	John Jefferson, San Diego Chargers (1978)	13
3.	Odell Beckham Jr., New York Giants (2014)	12
	Mike Evans, Tampa Bay Buccaneers (2014)	12
	Tyreek Hill, Kansas City Chiefs (2016)	12
6.	Chase Claypool, Pittsburgh Steelers (2020)	11
	Louis Lipps, Pittsburgh Steelers (1984)	11
	Eddie Kennison, St. Louis Rams (1996)	11
	Mike Williams, Tampa Bay Buccaneers (2010)	11
10.	Calvin Ridley, Atlanta Falcons (2018)	10
	Daryl Turner, Seattle Seahawks (1984)	10
	Sammy White, Minnesota Vikings (1976)	10

Claypool's nine receiving TDs ranks tied for ninth by a rookie since 1970.

MOST TOUCHDOWNS BY ROOKIE WIDE RECEIVER SINCE 1970

Rank	Player, Team	TDs
1.	Randy Moss, Minnesota Vikings (1998)	17
2.	John Jefferson, San Diego Chargers (1978)	13
3.	Odell Beckham Jr., New York Giants (2014)	12
	Mike Evans, Tampa Bay Buccaneers (2014)	12
5.	Mike Williams, Tampa Bay Buccaneers (2010)	11
6.	Calvin Ridley, Atlanta Falcons (2018)	10
	Daryl Turner, Seattle Seahawks (1984)	10
	Sammy White, Minnesota Vikings (1976)	10
t-9.	Chase Claypool, Pittsburgh Steelers (2020)	9

MOST TOUCHDOWNS BY ROOKIE IN FIRST 5 CAREER GAMES IN NFL HISTORY

Rank	Player, Team	TDs
1.	Chase Claypool, Pittsburgh Steelers (2020)	6
	Randy Moss, Minnesota Vikings (1998)	6
	Martavis Bryant, Pittsburgh Steelers (2014)	6
	Willie Gault, Chicago Bears (1983)	6
	Calvin Ridley, Atlanta Falcons (2018)	6

- Claypool, a native of Abbotsford, British Columbia, Canada, registered seven receptions for 110 yards and three TDs, and added a rushing TD, in the Steelers' 38-29 win over Philadelphia in Week 5.
- Claypool is the third rookie wide receiver to record four TDs in a single game in NFL history, joining Jerry Butler (Sept. 23, 1979) and Harlon Hill (Oct. 31, 1954).

MOST TOUCHDOWNS BY ROOKIE IN A SINGLE GAME IN NFL HISTORY

Rank	Player, Team	Opponent	TDs
1.	Gale Sayers, Chicago Bears	vs. San Francisco (1965)	6
t-2.	Chase Claypool, Pittsburgh Steelers	vs. Philadelphia (2020)	4

MOST TOUCHDOWNS IN A SINGLE GAME BY ROOKIE WR IN NFL HISTORY

Rank	Player, Team	Opponent	TDs
1.	Chase Claypool, Pittsburgh Steelers	vs. Philadelphia (2020)	4
	Jerry Butler, Buffalo Bills	vs. New York Jets (1979)	4
	Harlon Hill, Chicago Bears	at San Francisco (1954)	4

@@Steelers

@Steelers



Claypool is the fourth rookie with at least two receiving TDs and one rushing TD in a single game since 1970, joining Lynn Cain (Oct. 14, 1979), Joey Galloway (Nov. 12, 1995) and Kareem Hunt (Sept. 7, 2017).

ROOKIE WR WITH 2 REC TD, 1 RUSH 1 TD IN NFL HISTORY

Player, Team	Opponent	
Chase Claypool, Pittsburgh Steelers	vs. Philadelphia Eagles (2020)	
Lynn Cain, Atlanta Falcons	at Oakland Raiders (1979)	
Joey Galloway, Seattle Seahawks	at Jacksonville Jaguars (1995)	
Kareem Hunt, Kansas City Chiefs	at New England Patriots (2017)	

Claypool is the fourth player since 1990 to register at least three receiving TDs and one rushing TD in a game.

PLAYERS WITH 3 REC TD, 1 RUSH TD IN NFL HISTORY

Player, Team	Opponent	
Chase Claypool, Pittsburgh Steelers	vs. Philadelphia Eagles (2020)	
Jamaal Charles, Kansas City Chiefs	at Oakland Raiders (2013)	
Eric Metcalf, Cleveland Browns	at Los Angels Raiders (1992)	
Danny Woodhead, New England Patriots	vs. Miami Dolphins (2017)	

- Claypool was the first Steelers rookie with three TDs in a game since TE Eric Green in
- Claypool was the first Steelers rookie with four TDs in a game and first Steelers player since Roy Jefferson on November 3, 1968.
- Claypool was the fourth Steeler rookie in franchise history with at least three TDs, joining Green, RB Franco Harris and E Jimmy Orr.
- Claypool was the first Steelers rookie with a rush TD and reception TD in the same game since Franco Harris at Buffalo (Oct. 29, 1972).
- Claypool was the first Steelers wideout with a Rush TD and Rec TD in the same game since Hines Ward in Week 9, 2004, against the Eagles.
- Claypool was the sixth rookie in NFL history to record 2 Rec TD and a Rush TD in a game, joining Kareem Hunt (2017), Joey Galloway (1995), Lynn Cain (1979), Gale Sayers (1965) and Abner Hayes (1960).

JUJU JUST 24

- WR JuJu Smith-Schuster became the fourth-youngest player in NFL history to reach 3,000 career receiving yards and 20 career receiving TDs.
- At 23 years, 310 days, Smith-Schuster passed Odell Beckham Jr. (23 years, 325 days).

YOUNGEST PLAYERS TO REACH 3,000 RECEIVING YARDS/20 RECEIVING TDS

Rank	Player, Team	Age
1.	Mike Evans, Tampa Bay Buccaneers	23 years, 74 days
2.	Larry Fitzgerald, Arizona Cardinals	23 years, 108 days
3.	Randy Moss, Minnesota Vikings	23 years, 231 days
4.	JuJu Smith-Schuster, Pittsburgh Steelers	23 years, 303 days
5.	Odell Beckham, New York Giants	23 years, 325 days

- Smith-Schuster turned 23 on Nov. 22, 2019. With his five catch, 103-yard effort against Miami Dolphins on Oct. 28, 2019, Smith-Schuster became the first wide receiver in NFL history to post 12 100-yard receiving games prior to their 23rd birthday.
- Smith Schuster bested the previous NFL record of 11 held by Hall of Fame wide out Randy Moss.

MOST 100-YARD RECEIVING GAMES IN NFL HISTORY BEFORE 23RD **BIRTHDAY**

Rank	Player, Team	100-Yd Receiving Gms
1.	JuJu Smith-Schuster, Pittsburgh Steelers	12
2.	Randy Moss, Minnesota Vikings	11
3.	Odell Beckham, New York Giants	10
4.	Amari Cooper, Oakland Raiders	9
	Sammy Watkins, Buffalo Bills	9

- Smith-Schuster finished with nine receptions for 96 yards (10.7 avg.) and caught a 28yard TD pass from QB **Ben Roethlisberger** in the fourth quarter that proved to be the gamewinning score in a 28-24 victory over Indianapolis in Week 16.
- Smith-Schuster caught eight passes for 37 yards, including a one-yard TD grab from QB **Ben Roethlisberger** in the fourth quarter to give Pittsburgh a 19-7 lead over Baltimore in Week 12.
- Smith-Schuster caught nine passes for 77 yards, including an eight-yard TD grab from QB **Ben Roethlisberger** in the second quarter to give Pittsburgh a 19-7 lead over Cincinnati in Week 10.
- Smith-Schuster caught four passes for 43 yards, including a 26-yard TD grab from QB Ben Roethlisberger that gave the Steelers a 17-14 lead over Houston with 1:22 left in the first half (Week 3).
- Smith-Schuster recorded six catches for 69 yards and two touchdowns against the New York Giants in Week 1.
- Smith-Schuster is the only NFL player since the 1970 AFL-NFL merger to register at least 250 receptions, 3,300 receiving yards and 21 receiving TDs before his 24th birthday.

YOUNGEST TO 300

- WR JuJu Smith-Schuster caught nine passes vs. Indianapolis (Dec. 27, 2020). At 24 years and 37 days old (at the time of the game), Smith-Schuster surpassed Larry Fitzgerald (24 years, 86 days) as the second-youngest player to reach 300 career receptions in NFL history.
- Christian McCaffrey is the youngest player in League history to reach the 300-career catch plateau.

YOUNGEST PLAYERS TO REACH 300 CAREER RECEPTIONS

Rank	Player, Team	Age
1.	Christian McCaffrey, Carolina Panthers	23 years, 205 days
2.	JuJu Smith-Schuster, Pittsburgh Steelers	24 years, 35 days
3.	Larry Fitzgerald, Arizona Cardinals	24 years, 86 days
4.	Mike Evans, Tampa Bay Buccaneers	24 years, 125 days
5.	DeAndre Hopkins, Houston Texans	24 years, 195 days

AFC WILD CARD - STEELERS VS. BROWNS | 36



JUJU FLYING TO 250

- WR JuJu Smith-Schuster was the third player in NFL history to register 250 career receptions before his 24th birthday.
- Smith-Schuster's 265 receptions were the second most by a player before his 24th birthday since the 1970 AFL-NFL merger.

MOST NFL RECEPTIONS BEFORE 24TH BIRTHDAY

Rank	Player, Team	Receptions
1.	Christian McCaffrey, Carolina Panthers	303
2.	JuJu Smith-Schuster, Pittsburgh Steelers	265
3.	Jarvis Landry, Miami Dolphins	258
4.	DeAndre Hopkins, Houston Texans	239
5.	Mike Evans, Tampa Bay Buccaneers	238

JUJU ECLIPSES 200

- **WR JuJu Smith-Schuster** had three receptions, including his 200th career catch, in the Steelers' 26-24 win over the Colts on Nov. 3, 2019.
- At 22 years and 346 days old, Smith-Schuster was the first player to record 200 career receptions before his 23rd birthday in NFL history.
- The previous youngest player to reach 200 career receptions was Brandin Cooks (23 years and 77 days old).

YOUNGEST PLAYERS TO REACH 200 CAREER RECEPTIONS

Rank	Player, Team	Age
1.	JuJu Smith-Schuster, Pittsburgh Steelers	22 years, 346 days
2.	Brandin Cooks, New Orleans Saints	23 years, 77 days
3.	Mike Evans, Tampa Bay Buccaneers	23 years, 84 days
4.	Larry Fitzgerald, Arizona Cardinals	23 years, 87 days
5.	Christian McCaffrey, Carolina Panthers	23 years, 107 days

- Smith-Schuster accomplished the feat in his 38th career regular-season game.
- Smith-Schuster became the 11th player since the 1970 NFL-AFL merger to record at least 200 catches over their first 38 regular-season games.
- In 58 career games, the fourth-year receiver has 308 catches for 3,726 yards and 26 receiving TDs.

MOST RECEPTIONS IN FIRST 58 GAMES SINCE 1970 AFL-NFL MERGER

Rank	Player, Team	Receptions
1.	Michael Thomas, New Orleans Saints	425
2.	Odell Beckham, New York Giants	387
3.	Julio Jones, Atlanta Falcons	358
4.	Jarvis Landry, Miami Dolphins	355
5.	Anquan Boldin, Arizona Cardinals	350
t-11.	JuJu Smith-Schuster, Pittsburgh Steelers	308

JUJU ON THAT BEAT

WR JuJu Smith-Schuster had 84 receiving yards vs. Seattle (Sept. 15, 2019). At 22 years and 297 days old (at the time of the game), Smith-Schuster surpassed Pro Football Hall of Famer Randy Moss (22 years, 310 days) as the youngest player to reach 2,500 career receiving yards in NFL history.

YOUNGEST PLAYERS TO REACH 2,500 CAREER RECEIVING YARDS

Rank	Player, Team	Age
1.	JuJu Smith-Schuster, Pittsburgh Steelers	22 years, 297 days
2.	Randy Moss, Minnesota Vikings	22 years, 310 days
3.	Larry Fitzgerald, Arizona Cardinals	23 years, 31 days
4.	Mike Evans, Tampa Bay Buccaneers	23 years, 35 days
5.	Odell Beckham, New York Giants	23 years, 39 days

GOOD IN FOUR FOR JUJU

- Since entering the NFL in 2017, **WR JuJu Smith-Schuster** has totaled 308 receptions for 3,726 receiving yards and 12 100-yard receiving games.
- Smith-Schuster's 11 100-yard receiving games combined in 2017 and 2018 were tied for the fourth-most in League history over a player's first two seasons, while his 169 catches were fifth and his 2,343 receiving yards were 10th.

MOST 100-YARD RECEIVING GAMES IN FIRST TWO SEASONS IN NFL HISTORY

Rank	Player, Team (Year)	Games
1.	Bill Groman, Houston Oilers (1960-61)	16
2.	Odell Beckham, Jr., New York Giants (2014-15)	15
3.	Charley Hennigan, Houston Oilers (1960–61)	12
4.	JuJu Smith-Schuster, Pittsburgh Steelers (2017-18)	11
5.	Randy Moss, Minnesota Vikings (1998–99)	11

MOST RECEPTIONS IN FIRST TWO SEASONS IN NFL HISTORY

Rank	Player, Team (Years)	Receptions
1.	Michael Thomas, New Orleans (2016-17)	196
2.	Jarvis Landry, Miami (2014-15)	194
3.	Odell Beckham, Jr., New York Giants (2014–15)	187
	Christian McCaffrey, Carolina Panthers (2017–18)	187
5.	JuJu Smith-Schuster, Pittsburgh Steelers (2017-18)	169

MOST RECEIVING YARDS IN FIRST TWO SEASONS IN NFL HISTORY

Rank	Player, Team (Years)	Yards
1.	Odell Beckham, Jr., New York Giants (2014–15)	2,755
2.	Randy Moss, Minnesota Vikings (1998-99)	2,726
3.	Bill Groman, Houston Oilers (1960-61)	2,648
4.	Jerry Rice, San Francisco 49ers (1985–86)	2,497
5.	Charley Hennigan, Houston Oilers (1960–61)	2,468
10.	JuJu Smith-Schuster, Pittsburgh Steelers (2017-18)	2,343



FIRST 25

WR JuJu Smith-Schuster totaled 1,972 receiving yards in the first 25 regular-season games of his NFL career, which is the fourth-most by any player in the NFL since the 1970 AFL-NFL merger over his first 25 games.

MOST RECEIVING YARDS IN NFL HISTORY OVER FIRST 25 CAREER GAMES

Rank	Player, Team	Yards
1.	Odell Beckham Jr., New York Giants	2,625
2.	Victor Cruz, New York Giants	2,032
3.	Charlie Brown, Washington Redskins	1,975
4.	JuJu Smith-Schuster, Pittsburgh Steelers	1,972
5.	Anquan Boldin, Arizona Cardinals	1,969

CONNER STRONG

- **RB James Conner** has rushed for 683 yards on 160 carries and six TDs this season. He ranks 17th in franchise history with 2,264 rush yards.
- Conner ran for 101 yards on 20 carries and one TD in the Week 6 victory over Cleveland (28–7). He scored on a three-yard run in the second quarter to extend Pittsburgh's lead to 17-0. The TD run was his fourth of the season and 20th of his career.
- Conner registered a TD run in four consecutive games earlier this season for the first time in his career (Week 2-Week 6)
- Conner is the first Steeler with a TD run in at least four straight games since Le'Veon Bell had a five-game streak over the 2013-14 seasons. His four-game streak with a TD run is tied for the fifth longest in franchise history. Jerry Shipkey and Franco Harris each recorded six game streaks in 1948 and 1972, respectively.
- Conner has registered nine career 100-yard rushing games, which is the seventh-most in franchise history.

MOST 100-YARD RUSHING GAMES IN STEELERS HISTORY

Rank	Player, Years	100-Yd Rushing Gms
1.	Jerome Bettis (1996-2005)	50
2.	Franco Harris (1972–83)	47
3.	Willie Parker (2004-09)	25
4.	Barry Foster (1990–94)	20
5.	Le'Veon Bell (2013-17)	18
6.	John Henry Johnson (1960-64)	15
7.	James Conner (2017-2020)	9
8.	Rashard Mendenhall (2009–11)	8
9.	John Fuqua (1970-73)	7
	Earnest Jackson (1986–87)	7

- Pittsburgh improved to 8-0-1 (.944) when he runs for 100 yards or more.
- Conner rushed for 109 yards on 18 carries, including a 25-yard run and 12-yard TD run in the Week 3 victory over Houston. He registered his eighth career 100-yard rushing game, which is tied for the seventh-most in franchise history (Rashard Mendenhall, 2009-11).
- Conner has recorded consecutive 100-yard rushing games for the fourth time in his career and first time since a four-game streak during the 2018 season (Weeks 5-9).
- Conner ranks third in franchise history with a 4.33 rush yards/carry average (minimum 1,500 yards rushing).

HIGHEST PER RUSH AVERAGE IN STEELERS HISTORY

Rank	Player, Years	Yards/carry average
1.	Kordell Stewart (1995–2002)	5.16
2.	Terry Bradshaw (1970–83)	5.08
3.	John Henry Johnson (1960-65)	4.35
4.	Le'Veon Bell (2013-17)	4.34
5.	James Conner (2017-20)	4.33
6.	Barry Foster (1990–94)	4.31
7.	Willie Parker (2004-09)	4.29
8.	Sidney Thornton (1977-82)	4.25
9.	John Fuqua (1970-76)	4.21
10.	Frank Pollard (1980-88)	4.19

NO DAYS OFF

OL **Alejandro Villanueva** extended his consecutive regular-season games played streak to 96, which is tied for the second-longest active streak among active NFL offensive tackles.

MOST CONSECUTIVE REGULAR-SEASON GAMES PLAYED AMONG ACTIVE **OFFENSIVE TACKLES**

Rank	Player, Team	GP
1.	Jake Matthews, Atlanta Falcons	110
2.	Alejandro Villanueva, Pittsburgh Steelers	96
	Morgan Moses, Washington Football Team	96
4.	Taylor Moton, Carolina Panthers	64
	Dion Dawkins, Buffalo Bills	64

Villanueva also extended his consecutive regular-season games started streak to 90, which is the third-longest active streak among active NFL offensive tackles.

MOST CONSECUTIVE REGULAR-SEASON GAMES STARTED AMONG ACTIVE OFFENSIVE TACKLES

Rank	Player, Team	GS
1.	Jake Matthews, Atlanta Falcons	110
2.	Morgan Moses, Washington Football Team	96
3.	Alejandro Villanueva, Pittsburgh Steelers	90
4.	Dion Dawkins, Buffalo Bills	56
5.	Taylor Moton, Carolina Panthers	48



HOLY TOLEDO, WR DIONTAE JOHNSON

- WR **Diontae Johnson** has recorded 88 receptions for 923 yards and seven TDs in 2020. Among all rookies in 2019, Johnson ranked first in receptions (59), sixth in receiving yards (680) and tied for seventh in receiving TDs (five).
- Johnson caught eight passes for 75 yards (9.4 avg.) and one receiving TD. He registered a 39-yard TD pass from QB **Ben Roethlisberger** in the third guarter that cut the Indianapolis lead to 24-14.
- Johnson recorded eight receptions for 59 yards and one TD in the Steelers 27–17 loss to Cincinnati in Week 15.
- Johnson recorded eight receptions for 71 yards and one TD in the Steelers 23-17 loss to Washington in Week 13.
- Johnson caught a career-high 12 passes for 111 yards in the Steelers 27-3 rout at Jacksonville in Week 11.
- Johnson's 12 receptions were the most by a Steelers player since Jaylen Samuels had 13 vs. Indianapolis on Nov. 3, 2019.
- Johnson has registered two 100-yard receiving games this season (and career).
- Johnson caught six passes for 116 yards and one TD in Pittsburgh's 36-10 rout of Cincinnati in Week 10.
- Johnson was the first Steelers wideout with back-to-back 100-yard receiving games since JuJu Smith-Schuster in Weeks 11 and 12 of 2018.
- Johnson caught six or more passes in five games (Week 9–13) for the Steelers. He was the fifth Steelers receiver in the Super Bowl era to record such a streak, joining WR Hines Ward, WR Santonio Holmes, WR Antonio Brown and RB Le'Veon Bell.

LONGEST STREAK WITH 6+ RECEPTIONS IN FRANCHISE HISTORY

Rank	Player	Dates	Streak
1.	Antonio Brown	Oct. 12, 2014 - Sept. 27, 2015	14
2.	Antonio Brown	Oct. 25, 2015 - Sept. 12, 2016	11
3.	Hines Ward	Sept. 12, 2014 - Oct. 31, 2004	7
4.	Le'Veon Bell	Oct. 9, 2016 - Nov. 20, 2016	6
	Antonio Brown	Sept. 16, 2013 - Oct. 27, 2013	6
	Santonio Holmes	Nov. 9, 2009 - Dec. 10, 2009	6
7.	Diontae Johnson	Nov. 8, 2020 - Dec. 7, 2020	5
	Hines Ward	Dec. 14, 2008 - Sept. 20, 2009	5

LONGEST ACTIVE NFL STREAK WITH 6+ RECEPTIONS

Rank	Player, Team	Dates	Streak
1.	Stefon Diggs, Buffalo Bills	Oct. 4-Dec. 7, 2020	9
2.	Davante Adams, Green Bay Packers	Oct. 18-Dec. 6, 2020	8
3.	Diontae Johnson, Pittsburgh Steelers	Nov. 8-Dec. 7, 2020	5
	Travis Kelce, Kansas City Chiefs	Nov. 1-Dec. 6, 2020	5
	Allen Robinson, Chicago Bears	Nov. 1-Dec. 6, 2020	5

SPREADING THE WEALTH

- WR Chase Claypool (nine), WR JuJu Smith-Schuster (nine), WR Diontae **Johnson** (seven), WR **James Washington** (five) and TE **Eric Ebron** (five) have each registered at least five receiving TDs in 2020.
- The Steelers are the first team to have five different receivers with at least five TD receptions since Tampa Bay in 2018 (also had five).
- Pittsburgh is the seventh team in NFL history with at least five receivers with five or more TD receptions. Each of the previous six teams also had five. The Steelers joined the New York Giants (1963), St. Louis Rams (1999), Indianapolis Colts (2004), Green Bay Packers (2011), New Orleans Saints (2011) and Tampa Bay Buccaneers (2018).
- Claypool (873), Johnson (923) and Smith-Schuster (831) each have 800 or more yards receiving in 2020. The Steelers, Cowboys and Panthers are the only teams to feature three wideouts with at least 800 yards receiving this season.
- Claypool (62), Johnson (88), Smith-Schuster (97) and TE Eric Ebron (56) have each registered at least 50 receptions in 2020. Pittsburgh is the only team with a quartet of receivers with at least 50 receptions this season.



DEFENSIVE DOMINANCE

- Pittsburgh ranks in the top five in the NFL in 46 defensive categories.
- The Steelers either lead or share the NFL lead in 20 different defensive categories, including tackles for loss (103), tackles for loss/game (6.4), quarterback hit percentage on pass plays (22.4%), quarterback pressures (198), quarterback pressures/game (12.4), sacks/game (3.50), sacks (56.0), yards lost by sack (384.0), guarterback hits (136), quarterback hits/game (8.5), defensive completion percentage (56.7%), fewest completions allowed (298), interceptions/game (1.13), interceptions (18), fourth down defense (25.0), opposing QB rating (76.7), quarterback hurries (81), quarterback hurries/ game (5.1), sacks/pass attempt (10.65%) and passes defensed (84).

Category	Statistic (NFL Rank)
Tackles for loss	103 (1st)
Tackles for loss/game	6.4 (1st)
Quarterback hit percentage on pass plays	22.4% (1st)
Quarterback pressures	198 (1st)
Quarterback pressures/game	12.4 (1st)
Sacks/game	3.50 (1st)
Sacks	56.0 (1st)
Quarterback hits	136 (1st)
Quarterback hits/game	8.5 (1st)
Defensive Completion Percentage	56.7% (1st)
Fourth Down Defense	25.0 (1st)
Opposing QB Rating	76.7 (1st)
Quarterback hurries	81 (1st)
Quarterback hurries/game	5.1 (1st)
Sacks/pass attempt	10.65% (1st)
Passes Defended	84 (1st)
Fewest Completions Allowed	298 (1st)
Yards Lost by Sack	384.0 (1st)
Interceptions/game	1.13 (t-1st)
Interceptions	18 (t-1st)
Interception rate	3.42% (2nd)
Opponent Scoring Drive Efficiency	29.3% (2nd)
Takeaways	27 (2nd)
Fewest First Downs Allowed/Game	17.6 (2nd)
Defensive TDs	3 (t-2nd)
Redzone Takeaways	5 (t-2nd)
Defensive Knockdowns	61 (3rd)
Defensive Knockdowns/Game	3.8 (3rd)
Scoring Defense	19.5 (3rd)
Net pass yards Allowed	3,110 (3rd)
Net pass yards Allowed/Game	194.4 (3rd)
Passing yards Allowed/Play	5.91 (3rd)
Total yards Allowed/Play	4.91 (3rd)
Total yards Allowed	4,893 (3rd)
Total yards Allowed/Game	305.8 (3rd)
Negative Rush Attempts	47 (3rd)
Gross pass yards Allowed/Game	218.4 (3rd)
Gross pass yards Allowed	3,494 (3rd)

Category	Statistic (NFL Rank)
Fewest Scrimmage TDs Allowed	35 (t-3rd)
Opponent Scoring Drives	55 (t-3rd)
Stuff Percentage	10.9 (4th)
Net pass yards Allowed/Attempt	6.6 (t-4th)
Fewest 1st Downs (Rush)	94 (t-4th)
First Down % (Rush)	22.7 (5th)
Defensive 3rd Down Percentage	37.4% (5th)
Pass TDs Allowed	22 (t-5th)

STEELERS GROUND THE PASSING GAME

- Pittsburgh ranks in the top five in the NFL in 29 passing defensive categories.
- The Steelers either lead or share the NFL lead in 17 different passing defensive categories, including quarterback hit percentage on pass plays (22.4%), quarterback pressures (198), quarterback pressures/game (12.4), sacks/game (3.50), sacks (56.0), yards lost by sack (384.0), quarterback hits (136), quarterback hits/game (8.5), defensive completion percentage (56.7%), interceptions/game (1.13), interceptions (18), opposing QB rating (76.7), quarterback hurries (81), quarterback hurries/game (5.1), sacks/pass attempt (10.65%), passes defensed (84) and fewest completions allowed (298).

Category	Statistic (NFL Rank)
Quarterback hit percentage on pass plays	22.4% (1st)
Quarterback pressures	198 (1st)
Quarterback pressures/game	12.4 (1st)
Sacks/game	3.50 (1st)
Sacks	56.0 (1st)
Quarterback hits	136 (1st)
Quarterback hits/game	8.5 (1st)
Defensive Completion Percentage	56.7% (1st)
Opposing QB Rating	76.7 (1st)
Quarterback hurries	81 (1st)
Quarterback hurries/game	5.1 (1st)
Sacks/pass attempt	10.65% (1st)
Passes Defended	84 (1st)
Fewest Completions Allowed	298 (1st)
Yards Lost by Sack	384.0 (1st)
Interceptions/game	1.13 (t-1st)
Interceptions	18 (t-1st)
Interception rate	3.42% (2nd)
Takeaways	27 (2nd)
Redzone Takeaways	5 (t-2nd)
Defensive Knockdowns	61 (3rd)
Defensive Knockdowns/Game	3.8 (3rd)
Net pass yards Allowed	3,110 (3rd)
Net pass yards Allowed/Game	194.4 (3rd)
Passing yards Allowed/Play	5.91 (3rd)
Gross pass yards Allowed/Game	218.4 (3rd)
Gross pass yards Allowed	3,494 (3rd)
Net pass yards Allowed/Attempt	6.6 (t-4th)
Pass TDs Allowed	22 (t-5th)

f /Steelers

@@Steelers



Pittsburgh has limited its opponents to 56.7 completion percentage and a 76.7 quarterback rating, which both not only lead the NFL, but do so by a wide margin.

NFL DEFENSIVE COMPLETION PERCENTAGE LEADERS

Rank	Team	Def. Comp. Pct.
1.	Pittsburgh Steelers	56.7
2.	New Orleans Saints	59.8
3.	Washington Football Team	62.4
4.	Los Angeles Chargers	62.6
5.	Kansas City Chiefs	62.7
6.	Cincinnati Bengals	62.8
7.	Miami Dolphins	62.9
8.	Los Angeles Rams	63.3
9.	Cleveland Browns	63.4
10.	San Francisco 49ers	63.5

NFL OPPOSING QUARTERBACK RATING LEADERS

Rank	Team	Opp. QB Rtg.
1.	Pittsburgh Steelers	76.7
2.	Los Angeles Rams	80.4
3.	Washington Football Team	81.4
4.	New Orleans Saints	83.3
5.	Buffalo Bills	86.9
6.	Miami Dolphins	87.0
7.	Baltimore Ravens	87.2
8.	San Francisco 49ers	88.6
9.	New England Patriots	89.3
10.	Kansas City Chiefs	89.4

- Pittsburgh's opponent 56.7 completion percentage would be the lowest by a Steeler defense since 2011 (54.5).
- The Steelers opponent 76.7 guarterback rating would be the lowest by a Pittsburgh defense since 2011 (71.7).
- The Steelers have limited 11 opponents below 60.0 completion percentage in 2020, which leads the NFL.

MOST GAMES WITH 60.0 OR LESS OPPONENT COMPLETION PERCENTAGE IN 2020

Rank	Team	Games
1.	Pittsburgh Steelers	11
2.	New Orleans Saints	9
3.	Kansas City Chiefs	8
	Arizona Cardinals	8
5.	Cincinnati Bengals	7
	Cleveland Browns	7
7.	Los Angeles Chargers	6
	Indianapolis Colts	6
	Buffalo Bills	6
	San Francisco 49ers	6

Pittsburgh limited eight straight opponents (Weeks 5–12) to less than 60.0 completion percentage, which was the longest streak in the NFL since Jacksonville had a 10-game streak in 2017.

LONGEST NFL STREAK WITH 60.0 OR LESS OPPONENT COMPLETION PERCENTAGE SINCE 2012

Rank	Team	Dates	Streak
1.	Houston Texans	Nov. 11, 2012 - Sept. 15, 2013	10
	Jacksonville Jaguars	Oct. 8, 2017 - Dec. 17, 2017	10
3.	Green Bay Packers	Oct. 28, 2012 - Dec. 30, 2012	9
	Kansas City Chiefs	Dec. 8, 2016 - Oct. 8, 2017	9
5.	Pittsburgh Steelers	Oct. 11, 2020 - Dec. 2, 2020	8
	New York Jets	Dec. 2, 2012 - Sept. 22, 2013	8

- Pittsburgh registered nine passes defended in the first half of the Week 14 game at Buffalo.
- It was the most passes defended by an NFL team in the first half since Houston had 11 before halftime at Tennessee on Dec. 2, 2012.
- It was tied for the sixth most passes defended in a first half in the League since 2000.
- It was the most passes defended in a half by the Steelers since Dec. 20, 2015 vs. Denver.
- It was tied for the fourth most passes defended in a half by the Steelers since 2000.

NFL MOST PASSES DEFENDED IN FIRST HALF SINCE 2000

Rank	Team	Opponent (Date)	PDs
1.	Philadelphia Eagles	vs. Tennessee Titans (11/19/2006)	12
2.	Houston Texans	at Tennessee Titans (12/2/2012)	11
	Philadelphia Eagles	vs. Green Bay Packers (10/2/2006)	11
	Philadelphia Eagles	vs. Green Bay Packers (11/27/2005)	11
5.	Philadelphia Eagles	vs. Oakland Raiders (9/25/2005)	10
t-6.	Pittsburgh Steelers	at Buffalo Bills (12/13/2020)	9

STEELERS MOST PASSES DEFENDED IN FIRST HALF SINCE 2000

Rank	Opponent (Date)	Half	PDs
1.	vs. Denver Broncos (12/20/2015)	2nd	10
	at Buffalo Bills (11/28/2010)	2nd	10
	vs. Kansas City Chiefs (10/15/2006)	2nd	10
4.	at Buffalo Bills (12/13/2020)	1st	9
	vs. Los Angeles Rams (11/10/2019)	2nd	9

STEELERS STALL THE GROUND GAME

- Pittsburgh ranks in the top five in the NFL in six run defensive categories.
- The Steelers either lead or share the NFL lead in four different rushing defense categories, including tackles for loss (103) and tackles for loss/game (6.4).

Category	Statistic (NFL Rank)
Tackles for loss	103 (1st)
Tackles for loss/game	6.4 (1st)
Negative Rush Attempts	47 (3rd)
Stuff Percentage	10.9 (4th)
Fewest 1st Downs (Rush)	94 (t-4th)
First Down % (Rush)	22.7 (5th)

y @Steelers **y** @SteelersPRDept

f /Steelers

@@Steelers

@Steelers



- Pittsburgh has twice limited an opponent to 29 yards rushing or less in 2020. Both the New York Giants (Week 1) and Houston Texans (Week 3) ran for 29 yards against the
- Tennessee came into the game with the Steelers ranked in the top five in the NFL in rushing offense (5th - 157.8 yards/game). RB Derrick Henry led the League in rush yards (663), rush yards/game (110.5), rush TDs (seven), first down runs (33) and rush yards after contact/game (60.8).

Week 1-7	Statistic	Week 7 vs. Steelers
663	Rush Yards	75
110.5	Rush Yards/Game	75.0
33	First Down Runs	4
60.8	Rush Yards After Contact/Game	0.0

- The Steelers limited the Titans to 82 yards on 23 carries (3.6 yards/rush). Henry managed just 75 yards on 20 carries (3.8 yards/rush).
- The 82 yards on the ground for Tennessee was its fewest in the last 17 games.
- The Steelers have limited seven opponents below 100 rushing yards in 2020, which ranks tied for eighth in the NFL.

MOST GAMES OF 100 RUSH YARDS ALLOWED OR LESS IN 2020

Rank	Team	Games
1.	Tampa Bay Buccaneers	12
2.	Indianapolis Colts	11
	New Orleans Saints	11
4.	Seattle Seahawks	10
5.	Cleveland Browns	8
	Buffalo Bills	8
	Los Angeles Rams	8
8.	Pittsburgh Steelers	7
	Tennessee Titans	7
	Kansas City Chiefs	7
	Atlanta Falcons	7
	6 5 1 10	_
	San Francisco 49ers	7
	San Francisco 49ers Baltimore Ravens	7
	Summanded tyers	•

The Steelers have limited the eighth-most opponents (15) to 100 yards or less of rushing offense in the NFL since 2019.

MOST GAMES OF 100 RUSH YARDS ALLOWED OR LESS SINCE 2019

Rank	Team	Games
1.	Tampa Bay Buccaneers	25
2.	Indianapolis Colts	20
	New Orleans Saints	20
4.	Seattle Seahawks	18
5.	Los Angeles Rams	17
6.	Las Vegas Raiders, Oakland Raiders	16
	New York Jets	16
8.	Pittsburgh Steelers	15
	Baltimore Ravens	15
	Philadelphia Eagles	15
	Buffalo Bills	15
	New England Patriots	15

300: RISE OF AN EMPIRE

- Pittsburgh allowed a season-low 206 yards in the 27-3 rout of Jacksonville in Week 11.
- The 206 yards of total offense for the Jaguars were the fewest by a Steelers opponent since Cincinnati managed just 175 in Week 4 of 2019.
- Pittsburgh held Baltimore in Week 12 to just 219 total yards, including 90 yards through
- Pittsburgh limited Cleveland to just 220 total yards in Week 6, including just 70 yards in the second half.
- The Steelers limited Cincinnati to 230 total yards in their Week 15 loss. The Bengals threw for just 78 yards and converted four of 14 third-down attempts.
- Cincinnati had 14 offensive possessions against the Steelers and gained 40 or more yards on just one drive. Pittsburgh held the Bengals to 10 or fewer yards on nine of those 14 possessions, including seven possessions in which they failed to gain more than five
- Four of Cincinnati's five scoring drives started following either a Steelers turnover or turnover on downs. Those four Bengals scoring drives have totaled 77 yards (four, 38, 26 and nine).
- The Steelers yielded just 260 total yards to the Texans in Week 3 of 2020, including just 51 yards in the second half.
- The Steelers yielded just 291 total yards to the Giants in Week 1 of 2020, and 75 of those yards came late in the fourth quarter when Pittsburgh owned a 16-point lead.
- The Steelers allowed 324 total yards to the Bengals in Week 10 of 2020, but 78 of those yards came late in the fourth quarter when Pittsburgh held a 36-7 lead.



Pittsburgh has limited seven opponents to 306 total yards or less this season, which ranks tied for fourth in the NFL.

MOST GAMES OF 306 YARDS ALLOWED OR LESS IN 2020

Rank	Team	Games
1.	Los Angeles Rams	10
2.	Washington Football Team	9
3.	San Francisco 49ers	8
4.	Pittsburgh Steelers	7
	Baltimore Ravens	7
	Los Angeles Chargers	7
	Indianapolis Colts	7
8.	Tampa Bay Buccaneers	6
	New Orleans Saints	6
	Miami Dolphins	6
	Chicago Bears	6

- Pittsburgh has held 15 of its last 23 opponents to 306 yards of total offense or less (Los Angeles Rams, Cleveland, Cincinnati, Cleveland, Arizona, Buffalo, New York Jets and Baltimore in 2019; New York Giants, Houston, Cleveland, Tennessee, Jacksonville, Baltimore and Cincinnati in 2020).
- Pittsburgh has held 18 opponents to 306 total yards or less since 2019, which ranks tied for first the NFL over the span.

MOST GAMES OF 306 YARDS ALLOWED OR LESS SINCE 2019

Rank	Team	Games
1.	Pittsburgh Steelers	18
	San Francisco 49ers	18
3.	Los Angeles Rams	16
4.	Buffalo Bills	15
	Baltimore Ravens	15
6.	Washington Football Team	14
7.	Los Angeles Chargers	13
	Chicago Bears	13
	Indianapolis Colts	13
10.	New Orleans Saints	12
	Tampa Bay Buccaneers	12
	New England Patriots	12

Tennessee came into the Week 7 match-up with the Steelers ranked in the top five in the NFL in total offense (2nd - 423.2 yards/game), total yards/play (t-4th - 6.19 yards), rushing offense (5th - 157.8 yards/game), first downs/game (2nd - 25.6) and scoring offense (2nd - 32.8 points/game).

Pittsburgh yielded just 292 total yards to the Titans.

Week 1-6	Statistic	Week 7 vs. Pittsburgh
423.2	Total Offense	292.0
6.19	Yards/Play	5.2
157.8	Rushing Offense	82.0
25.6	First Downs/Game	15.0
32.8	Scoring Offense	24.0

- Pittsburgh yielded just 90 passing yards to Baltimore in Week 12.
- The Steelers surrendered just 78 passing yards to Cincinnati in Week 15.
- The Steelers have limited seven opponents to 200 passing yards or less in 2020, which ranks tied for fourth in the NFL.

MOST GAMES OF 200 PASSING YARDS ALLOWED OR LESS IN 2020

Rank	Team	Games
1.	San Francisco 49ers	9
2.	Los Angeles Rams	8
	Washington Football Team	8
4.	Pittsburgh Steelers	7
	Los Angeles Chargers	7
	Miami Dolphins	7
	New England Patriots	7
8.	Buffalo Bills	6
	Baltimore Ravens	6
	New York Giants	6
	Philadelphia Eagles	6
	Arizona Cardinals	6
	Denver Broncos	6
	Tampa Bay Buccaneers	6

Pittsburgh has held 18 opponents to 200 passing yards or less since 2019, which ranks second in the NFL over the span.

MOST GAMES OF 200 PASSING YARDS ALLOWED OR LESS SINCE 2019

Rank	Team	Games
1.	San Francisco 49ers	19
2.	Pittsburgh Steelers	18
3.	Los Angeles Chargers	17
	New England Patriots	17
5.	Buffalo Bills	15
	Baltimore Ravens	15
7.	Los Angeles Rams	14
8.	Washington Football Team	13
	Denver Broncos	13
10.	Carolina Panthers	12
	Kansas City Chiefs	12
	Minnesota Vikings	12
	Indianapolis Colts	12



STEELERS TAKEAWAYS

Pittsburgh ranks second in the NFL with 27 takeaways this season.

NFL MOST TAKEAWAYS IN 2020

Rank	Team	Takeaways
1.	Miami Dolphins	29
2.	Pittsburgh Steelers	27
3.	Buffalo Bills	26
	New Orleans Saints	26
5.	Indianapolis Colts	25
	Tampa Bay Buccaneers	25
7.	Dallas Cowboys	23
	Tennessee Titans	23
	Washington Football Team	23

The Steelers have forced a turnover in 26 games since 2019, which ranks tied for eighth in the NFL in that span.

NFL MOST GAMES WITH AT LEAST ONE TAKEAWAY SINCE 2019

Rank	Team	Games
1.	Minnesota Vikings	29
	Tampa Bay Buccaneers	29
3.	Baltimore Ravens	28
4.	Seattle Seahawks	27
	Miami Dolphins	27
	Tennessee Titans	27
7.	New England Patriots	27
8.	Pittsburgh Steelers	26
	Kansas City Chiefs	26
	Buffalo Bills	26
	Washington Football Team	26

The Steelers rank tied for first in the the NFL with 18 interceptions this season.

NFL MOST INTERCEPTIONS IN 2020

Rank	Team	INT
1.	Pittsburgh Steelers	18
	Miami Dolphins	18
	New Orleans Saints	18
	New England Patriots	18
5.	Washington Football Team	16
	Kansas City Chiefs	16

The Steelers rank second in the NFL in interception rate (3.42%) in 2020.

NFL MOST INTERCEPTIONS PER PASS ATTEMPT PERCENTAGE IN 2020

Rank	Team	INT/Pass Attempt
1.	New England Patriots	3.64%
2.	Pittsburgh Steelers	3.42%
3.	Miami Dolphins	3.30%
4.	New Orleans Saints	3.23%
5.	Washington Football Team	3.02%

- Pittsburgh ranks second in the NFL with 38 interceptions since the start of the 2019
- The four interceptions by the Steelers against Jacksonville in Week 11 are the most in a game since Nov. 16, 2017 when Pittsburgh had four against Tennessee.

NFL MOST INTERCEPTIONS SINCE 2019

Rank	Team	INT
1.	New England Patriots	43
2.	Pittsburgh Steelers	38
3.	Kansas City Chiefs	32
	Minnesota Vikings	32
5.	New Orleans Saints	31
	Miami Dolphins	31

Pittsburgh leads the NFL with 65 takeaways since the start of the 2019 season.

NFL MOST TAKEAWAYS SINCE 2019

Rank	Team	Takeaways
1.	Pittsburgh Steelers	65
2.	New England Patriots	58
3.	Seattle Seahawks	54
4.	Tampa Bay Buccaneers	53
	Minnesota Vikings	53

Pittsburgh has forced multiple turnovers in 11 different games this season, which leads the NFL.

NFL MOST GAMES WITH MULTIPLE TAKEAWAYS IN 2020

Rank	Team	Games
1.	Pittsburgh Steelers	11
2.	Buffalo Bills	9
	Tampa Bay Buccaneers	9
4.	Los Angeles Rams	8
	Miami Dolphins	8
	Indianapolis Colts	8

f /Steelers

@@Steelers



The Steelers have forced multiple turnovers in 24 games since 2019, which leads the NFL in that span (seven more multiple takeaway games than any other team in the League).

NFL MOST GAMES WITH MULTIPLE TAKEAWAYS SINCE 2019

Rank	Team	Games
1.	Pittsburgh Steelers	24
2.	Tampa Bay Buccaneers	17
3.	Seattle Seahawks	16
4.	Indianapolis Colts	15
	New England Patriots	15
	Baltimore Ravens	15

Pittsburgh has forced four or more turnovers in five different games since 2019, which is tied for the NFL lead in that span.

MOST GAMES WITH FOUR TAKEAWAYS SINCE 2019

Rank	Team	Games
1.	Pittsburgh Steelers	5
	New England Patriots	5
	San Francisco 49ers	5
4.	Buffalo Bills	4

Pittsburgh has recovered 27 opponent fumbles since the start of the 2019 season, which is the most in the NFL.

NFL MOST FUMBLE RECOVERIES SINCE 2019

Rank	Team	FR
1.	Pittsburgh Steelers	27
2.	Tampa Bay Buccaneers	26
3.	Baltimore Ravens	24
	Seattle Seahawks	24
5.	San Francisco 49ers	23

Pittsburgh ranks fourth in the NFL with 35 forced fumbles since the start of the 2019 season.

NFL MOST FORCED FUMBLES SINCE 2019

Rank	Team	FF
1.	Baltimore Ravens	40
2.	Tampa Bay Buccaneers	36
	San Francisco 49ers	36
4.	Pittsburgh Steelers	35
5.	Atlanta Falcons	34
	Seattle Saehawks	34
	Arizona Cardinals	34

BLITZBURGH

- Pittsburgh has registered at least 4.0 sacks in 17 games since 2019, including eight times in 2020 (7.0 vs. Denver in Week 2, 5.0 vs. Houston in Week 3, 5.0 vs. Philadelphia in Week 5, 5.0 vs. Cleveland in Week 6, 4.0 at Baltimore in Week 8, 4.0 vs. Cincinnati in Week 10, 5.0 vs. Indianapolis in Week 16 and 4.0 at Cleveland in Week 17).
- The Steelers have registered 4.0 or more sacks in eighth games in 2020, which ranks tied for first in the NFL.

MOST GAMES WITH 4.0 SACKS IN 2020

Rank	Team	Games
1.	Pittsburgh Steelers	8
	Los Angeles Rams	8
3.	Washington Football Team	7
4.	Denver Broncos	5
	Baltimore Ravens	5
	Tampa Bay Buccaneers	5
	Indianapolis Colts	5

Pittsburgh has recorded at least 4.0 sacks in 17 games since 2019, which is the most in the NFL.

MOST GAMES WITH 4.0 SACKS SINCE 2019

Rank	Team	Games
1.	Pittsburgh Steelers	17
2.	Los Angeles Rams	13
3.	Washington Football Team	12
4.	Denver Broncos	10
	Indianapolis Colts	10
	Tampa Bay Buccaneers	10

The Steelers tied a franchise record with three consecutive games of at least 5.0 sacks (Week 2-6). Pittsburgh also accomplished the feat spanning the 2017-18 seasons and the 1982 campaign.

LONGEST STREAK IN FRANCHISE HISTORY WITH AT LEAST 5.0 SACKS

Rank	From	То	Games
1.	Sept. 20, 2020	Oct. 11, 2020	3
	Dec. 25, 2017	Sept. 9, 2018	3
	Nov. 21, 1982	Dec. 5, 1982	3



The three-game streak with at least 5.0 sacks was tied for the eighth-longest since 1982 (when sacks became an officially recognized stat by the NFL).

LONGEST NFL STREAK WITH AT LEAST 5.0 SACKS SINCE 1982

Rank	Team	Dates	Streak
1.	Denver Broncos	Sept. 21, 1986 - Oct. 26, 1986	6
2.	Kansas City Chiefs	Nov. 16, 1997 - Dec. 14, 1997	5
3.	New England Patriots	Sept. 15, 2019 - Oct. 6, 2019	4
	Dallas Cowboys	Nov. 27, 2008 - Dec. 20, 2008	4
	Minnesota Vikings	Oct. 8, 1989 - Oct. 30, 1989	4
	Chicago Bears	Oct. 14, 1984 - Nov. 4, 1984	4
	Miami Dolphins	Jan. 2, 1983 - Sept. 19, 1983	4
t-8.	Pittsburgh Steelers	Sept. 20, 2020 - Oct. 11, 2020	3

- The Steelers recorded 3.0 or more sacks in six straight games, which came to an end in Week 7 at Tennessee.
- The Steelers streak of six consecutive games with at least 3.0 sacks was tied for the longest in franchise history. Pittsburgh also accomplished the feat in 1994, 2001 and 2004.

LONGEST STREAK IN FRANCHISE HISTORY WITH AT LEAST 3.0 SACKS

Rank	From	То	Games
1.	Dec. 29, 2019	Oct. 25, 2020	6
	Oct. 17, 2004	Nov. 28, 2004	6
	Oct. 14, 2001	Nov. 18, 2001	6
	Nov. 6, 1994	Dec. 11, 1994	6
5.	Dec. 1, 2002	Dec. 29, 2002	5
	Oct. 21, 1984	Nov. 19, 1984	5

- Pittsburgh is the only team in the NFL with two players that have registered at least 11.0 sacks in 2020 (LB **T.J. Watt** with 15.0 and DE **Stephon Tuitt** with 11.0).
- Watt and Tuitt are third pair of Steeler teammates to register at least 11.0 sacks in the same season

STEELERS TANDEM WITH 11.0+ SACKS IN A SINGLE SEASON

Year	Player	Sacks
2020	T.J. Watt	15.0
2020	Stephon Tuitt	11.0
2019	T.J. Watt	14.5
2019	Bud Dupree	11.5
2008	James Harrison	16.0
2008	LaMarr Woodley	11.5

Pittsburgh and Tampa Bay are the only teams in the NFL with three players that have registered at least 8.0 sacks in 2020 (Watt with 15.0, Tuitt with 11.0 and LB Bud Dupree with 8.0).

Pittsburgh has registered at least 1.0 sack in an NFL record 73 consecutive regular-season games.

ACTIVE STREAK OF CONSECUTIVE GAMES WITH AT LEAST 1 SACK

Rank	Team	Streak
1.	Pittsburgh Steelers	73
2.	Philadelphia Eagles	29
3.	Green Bay Packers	11
4.	Carolina Panthers	10
	Los Angeles Rams	10
	Seattle Seahawks	10
	San Francisco 49ers	10

STEELERS LONGEST STREAK OF CONSECUTIVE GAMES WITH AT LEAST 1 SACK

Rank	Dates	Streak
1.	Nov. 6, 2016 - Current	73
2.	Nov. 3, 2008 - Nov. 8, 2010	33
3.	Jan. 2, 2005 - Nov. 19, 2006	27
4.	Dec. 21, 1997 - Nov. 14, 1999	26
	Sept. 13, 1992 - Nov. 28, 1993	26

The previous NFL record for consecutive games with at least 1.0 sack was 69 games by Tampa Bay (Oct. 10, 1999 to Nov. 9, 2003). Head coach **Mike Tomlin** was on the Buccaneers staff during the final three seasons of the streak.

LONGEST STREAK OF CONSECUTIVE GAMES WITH AT LEAST 1 SACK IN NFL **HISTORY**

Rank	Team (Years)	Games
1.	Pittsburgh Steelers (2016-present)	73
2.	Tampa Bay Buccaneers (1999–2003)	69
3.	New Orleans Saints (1994–98)	60
	Washington Football Team (1984–87)	60
5.	Arizona Cardinals (2015–19)	59

STACKING UP SACKS

The Steelers registered 56 sacks this season, which led the League. Pittsburgh has now led the NFL in sacks in four straight seasons. The Steelers are the first team in NFL history to accomplish the feat.

NFL MOST SACKS IN 2020

Rank	Team	Sacks
1.	Pittsburgh Steelers	56
2.	Los Angeles Rams	53
3.	Philadelphia Eagles	49
4.	Tampa Bay Buccaneers	48
	Arizona Cardinals	48

The Steelers lead the NFL in sacks per pass attempt percentage (10.65%) in 2020.

NFL MOST SACKS PER PASS ATTEMPT PERCENTAGE IN 2020

Rank	Team	Sacks/Pass Attempt
1.	Pittsburgh Steelers	10.65%
2.	Los Angeles Rams	9.67%
3.	Philadelphia Eagles	9.25%
4.	Washington Football Team	8.88%
5.	Arizona Cardinals	8.42%

Since 2019, the Steelers have recorded 110 sacks, which is the most sacks among all NFL teams. Pittsburgh has seven more sacks than the next best NFL team.

NFL MOST SACKS SINCE 2019

Rank	Team	Sacks
1.	Pittsburgh Steelers	110
2.	Los Angeles Rams	103
3.	New Orleans Saints	96
4.	Tampa Bay Buccaneers	95
5.	Washington Football Team	93

The Steelers have registered an NFL-best 162 sacks since 2018. Pittsburgh has 17 more sacks than the next best NFL team.

NFL MOST SACKS SINCE 2018

Rank	Team	Sacks
1.	Pittsburgh Steelers	162
2.	New Orleans Saints	145
3.	Los Angeles Rams	144
4.	Washington Football Team	139
5.	Arizona Cardinals	137

Pittsburgh has registered an NFL-best 337 sacks since 2014. The Steelers have 33 more sacks than the next best NFL team.

NFL MOST SACKS SINCE 2014

Rank	Team	Sacks
1.	Pittsburgh Steelers	337
2.	St. Louis/Los Angeles Rams	304
3.	Carolina Panthers	298
4.	Denver Broncos	294
	Philadelphia Eagles	294

- Pittsburgh has recorded 50 or more sacks in each of the last four seasons (2017–20).
- The Steelers are the first team in the NFL to recorded 50 or more sacks in four consecutive seasons since the New York Giants (1985-88).
- Pittsburgh is the eighth team to accomplish the feat since sacks became an official statistic in 1982.

The four-year streak with 50 or more sacks ranks tied for fourth in NFL history.

NFL MOST CONSECUTIVE 50-SACK SEASONS SINCE 1982

Rank	Team	Seasons
1.	Washington Redskins (1983–87)	5
	Chicago Bears (1983–87)	5
	Dallas Cowboys (1983–87)	5
4.	Pittsburgh Steelers (2017-20)	4
	New York Giants (1985–88)	4
	Philadelphia Eagles (1984–87)	4
	San Francisco 49ers (1983–86)	4
	Los Angeles Raiders (1983-86)	4

The Steelers have eclipsed the 50-sack plateau 10 times since sacks became an official category in 1982. No NFL team has registered more 50-sack seasons over the span.

NFL MOST 50-SACK SEASONS SINCE 1982

Rank	Team	Seasons
1.	Pittsburgh Steelers	10
	Philadelphia Eagles	10
3.	New Orleans Saints	9
4.	New York Giants	7
5.	Chicago Bears	6
	Dallas Cowboys	6
	Kansas City Chiefs	6
	Denver Broncos	6
	San Francisco 49ers	6
	Washington Redskins	6

STEELERS DOMINATE THE LINE OF SCRIMMAGE

The Steelers have recorded at least six tackles for loss in 12 different games in 2020, which is the most in the NFL.

MOST GAMES WITH 6+ TFL IN 2020

Rank	Team	Games
1.	Pittsburgh Steelers	12
2.	Tampa Bay Buccaneers	9
	Seattle Seahawks	9
4.	Arizona Cardinals	8
5.	New Orleans Saints	7

Pittsburgh has recorded six or more tackles for loss in 20 different games since 2019, which leads the NFL in that span.

MOST GAMES WITH 6+ TFL SINCE 2019

Rank	Team	Games
1.	Pittsburgh Steelers	20
2.	Tampa Bay Buccaneers	18
3.	Arizona Cardinals	17
4.	New York Jets	14
5.	Buffalo Bills	13

f /Steelers

@@Steelers



- The Steelers have registered 10 or more tackles for loss twice in 2020. Only one other team in the NFL has totaled 10 or more in a game.
- The Steelers are the first team in the League since 2006 (when the statistic became recognized) with at least 19 guarterback hits and 10 tackles for loss in a single game (Week 2 vs. Denver).
- Pittsburgh led the NFL with 103 tackles for loss, which is the most by the franchise and ranks tied for third in the League since 2008.

2020 TACKLES FOR LOSS GAME-BY-GAME

Week	Opponent	Date	TFLs
1	at New York Giants	Sept. 14	11
2	vs. Denver Broncos	Sept. 20	11
3	vs. Houston Texans	Sept. 27	7
5	vs. Philadelphia Eagles	Oct. 11	7
6	vs. Cleveland Browns	Oct. 18	6
7	at Tennessee Titans	Oct. 25	6
8	at Baltimore Ravens	Nov. 1	4
9	at Dallas Cowboys	Nov. 8	7
10	vs. Cincinnati Bengals	Nov. 15	6
11	at Jacksonville Jaguars	Nov. 22	3
12	vs. Baltimore Ravens	Dec. 2	8
13	vs. Washington Football Team	Dec. 7	7
14	at Buffalo Bills	Dec. 13	3
15	at Cincinnati Bengals	Dec. 21	5
16	vs. Indianapolis Colts	Dec. 27	6
17	at Cleveland Browns	Jan. 3	6

MOST TACKLES FOR LOSS IN A SINGLE SEASON SINCE 2008

Rank	Team	Season	TFLs
1.	Tampa Bay Buccaneers	2012	105
	Arizona Cardinals	2016	105
3.	Pittsburgh Steelers	2020	103
	Detroit Lions	2014	103
4.	St. Louis Rams	2013	100
	New York Giants	2008	100

- With 4.0 sacks and two interceptions in their Week 6 victory over Cleveland (38-7), Pittsburgh became the second team in NFL history with 3.0 or more sacks and an interception in each of their first five games of a season.
- The Steelers joined the 1985 New York Giants as the only teams in NFL history to record at least 3.0 sacks and an interception in each of their first five games of a season.

3+ SACKS, 1 INTERCEPTION IN FIRST FIVE GAMES OF A SEASON

	Year	Team
ſ	2020	Pittsburgh Steelers
Ī	1985	New York Giants

STEELERS BOTTLE UP THE BENGALS

- The Steelers limited Cincinnati to 230 total yards in their Week 15 loss. The Bengals threw for just 78 yards and converted four of 14 third-down attempts.
- Cincinnati had 14 offensive possessions against the Steelers and gained 40 or more yards on just one drive. Pittsburgh held the Bengals to 10 or fewer yards on nine of those 14 possessions, including seven possessions in which they failed to gain more than five yards.
- Four of Cincinnati's five scoring drives started following either a Steelers turnover or turnover on downs. Those four Bengals scoring drives have totaled 77 yards (four, 38,
- In the first meeting of 2020, Pittsburgh forced Cincinnati into six 3-and-outs over their 14 offensive possessions in Week 10. The Steelers limited the Bengals to 22 yards or less on 10 of those 14 drives.
- Pittsburgh held Cincinnati to 0-for-13 on third down. The last time an NFL team held an opponent to 0-for-13 or worse on third down attempts was the New York Jets when they held Arizona on December 2, 2012 (0-for-15).
- The last time the Steelers held an opponent without a third-down conversion was Week 9 of 2014. Pittsburgh routed unbeaten Philadelphia, 27–3, and held the Eagles to 0-for-8
- Pittsburgh is the fourth team in the League this season to hold an opponent without a third down conversion.
- The Steelers are the eighth team in the NFL to hold a foe without a third down conversion with at least 13 third down attempts since 1991.

BEST SINGLE-GAME DEFENSIVE THIRD DOWN CONVERSION PERCENTAGE **SINCE 1991**

Rank	Team	Opponent (Date)	Def. 3rd %
1.	New York Jets	vs. Arizona Cardinals (12/2/2012)	0.0%, 0-15
2.	New York Jets	at Tampa Bay (12/13/2009)	0.0%, 0-14
3.	Pittsburgh Steelers	vs. Cincinnati Bengals (11/15/2020)	0.0%, 0-13
	New York Giants	vs. Chicago Bears (10/3/2010)	0.0%, 0-13
	Tennessee Titans	at Houston Texans (10/9/2005)	0.0%, 0-13
	Minnesota Vikings	vs. Chicago Bears (12/6/1998)	0.0%, 0-13
	Oakland Raiders	vs. Seattle Seahawks (11/15/1998)	0.0%, 0-13
	New York Jets	vs. Tampa Bay Buccaneers (12/14/1997)	0.0% (0-13)

The Steelers have limited two foes without a third down conversion on at least 10 third down attempts since 1991.

STEELERS BEST SINGLE-GAME DEFENSIVE THIRD DOWN CONVERSION PERCENTAGE SINCE 1991

Rank	Opponent (Date)	Def. 3rd %
1.	vs. Cincinnati Bengals (11/15/2020)	0.0%, 0-13
2.	at Detroit Lions (11/26/1998) 0.0%, 0-10	
3.	vs. Philadelphia Eagles (11/7/2004)	0.0%, 0-8
4.	at Cleveland Browns (9/12/1999)	0.0%, 0-7

STEELERS STIFLE BROWNS ATTACK

Cleveland entered the Week 6 match-up against Pittsburgh ranked among the top 5 in the following offensive categories: rush yards after contact/game (112.8), 10+ yard runs/game (6.6), rush yards/carry (5.48, 2nd), rushing/game (188.2, 1st) scoring/game (31.2, 4th) and sacks allowed/game (1.2, t-4th).



The Steelers completely shut down the Browns ground game.

Week 1-5	Statistic	Week 6 vs. Steelers
112.8	Rush yards after contact/game	0.0
6.6	10+ yard runs/game	2.0
5.48	Rush yards/carry	3.41
188.2	Rushing/game	75.0
31.2	Scoring/game	7.0
1.2	Sacks allowed/game	4.0

STEELERS RUSH DEFENSE TURNS EAGLES TO THE AIR

- Pittsburgh allowed just 162 yards rushing on the year entering its game with Philadelphia in Week 5. The Steelers then yielded a first-quarter 74-yard TD run to Eagles' running back Miles Sanders.
- Pittsburgh limited Philadelphia to only 20 rushing yards over its other 15 carries (1.3 yards per rush).
- Sanders rushed for just 8 yards over his final seven carries of the game.

STEELERS HANDLE HOUSTON IN THE SECOND HALF

- After allowing 209 total yards and 21 points in the first half against Houston in Week 3, the Steelers defense shut out the Texans in the second half and limited Houston to just
- The Texans had TD drives of 74, 54 and 75 in the opening 30 minutes, but managed more than 6 total yards on one of their four offensive possessions in the second half, including a trio of three-and-outs.
- Pittsburgh yielded 11 first downs in the first half and just two after halftime.
- Pittsburgh held the Texans to 29 yards rushing on 15 carries, good for a 1.9 yards per rush average. The 29-yard rushing output was Houston's fourth-lowest total in franchise history and lowest total since they ran for 24 yards against the Giants in Week 5 of 2010.
- Here's a full breakdown of the halftime adjustments.

First Half	Statistic	Second Half
21	Rush yards allowed	8
2.1	Rush yards allowed/carry	1.6
1	Rush TDs	0
202	Pass yards allowed	62
14.4	Pass yards allowed/completion	8.6
10.4	Pass yards allowed/attempt	4.8
77.8	Defensive completion percentage	55.6
150.5	Opponent QB Rating	37.5
209	Total yards allowed	51
7.0	Total yards allowed/play	3.0
11	First Downs	2
6	Quarterback hits	6
3	Tackles for loss	4
2	Sacks	3
0	Takeaways	1
0	Interceptions	1
1	Passes defended	3

STEELERS BUCK THE BRONCOS

- Pittsburgh registered 7.0 sacks in the 26–21 victory over Denver in Week 2. The 7.0 sacks were the most since September 30, 2019 vs. Cincinnati (8-69).
- The Steelers also recorded six passes defended, 11 tackles for loss and 19 quarterback
- Pittsburgh's 19 quarterback hits are the most in a game in the NFL since Jacksonville recorded 20 vs. Indianapolis on October 22, 2017.

MOST QUARTERBACK HITS IN A SINGLE-GAME SINCE 2006

Rank	Team, Date	Opponent	Hits
1.	Baltimore Ravens, Sept. 24, 2006	at Cleveland Browns	22
2.	Jacksonville Jaguars, Oct. 22, 2017	at Indianapolis Colts	20
3.	Pittsburgh Steelers, Sept. 20, 2020	vs. Denver Broncos	19
4.	Cleveland Browns, September 24, 2006	vs. Baltimore Ravens	18
	Denver Broncos, Oct. 2, 2016	at Tampa Bay Buccaneers	18
	Washington Redskins, Sept. 14, 2014	vs. Jacksonville Jaguars	18

- The 19 quarterback hits were the most by the Steelers in a game since 2006 (when the statistic became recognized) and third most by any team in the League.
- Pittsburgh was the first team in the League since 2006 (when the statistic became recognized) with at least 19 quarterback hits and 10 tackles for loss in the same game
- Pittsburg 2018) recorded 11 tackles for loss in back-to-back games (Weeks 1 and 2).

MOST TACKLES FOR LOSS IN A SINGLE-GAME SINCE 2016

Rank	Team, Date	Opponent	TFLs
1.	San Diego Chargers, Dec. 24, 2016	at Cleveland Browns	13
	New Orleans Saints, Nov. 28, 2019	at Atlanta Falcons	13
	Detroit Lions, Oct. 8, 2017	vs. Carolina Panthers	13
	L.A. Rams, Oct. 21, 2018	at San Francisco 49ers	13
t9.	Pittsburgh Steelers, Sept. 20, 2020	vs. Denver Broncos	11

STEELERS D-MEN DOMINATES GIANTS

- Pittsburgh bottled up Giants' RB Saguon Barkley in Week 1. The Steelers limited the dynamic back to just six yards on 15 carries, tied for the second-fewest yards by any player with 15 or more rushes in a game since the 1970 NFL-AFL merger.
- Barkley's six yards rushing were the second-fewest of his career. He had one yard rushing in Week 10 of 2019 at the New York Jets.
- The Steelers were just the sixth defense since 1970 NFL-AFL merger to limit an opposing running back to fewer than 10 yards on 15 or more carries.
- Pittsburgh held the Giants to 29 yards rushing on 20 carries, good for a 1.5 yards per rush average. The 29-yard rushing output was New York's lowest total since they ran for 23 yards at the Jets in Week 10 of 2019.
- The Steelers registered 11 tackles for loss, eight quarterback hits, five passes defensed, 3.0 sacks and two interceptions. Pittsburgh forced 3 three-and-outs and limited the Giants to two yards or less on six of their 11 offensive possessions.



TURN DOWN FOR WATT

- LB **T.J. Watt** recorded 15.0 sacks, 23 tackles for loss and 41 quarterback hits this season. He's the third player since at least 2006 to record at least 15.0 sacks, 23 tackles for loss and 40 quarterback hits in a season.
- Older brother J.J. Watt of the Houston Texans had 20.5 sacks, 39 tackles for loss and 43 guarterback hits in 2012, 20.5 sacks, 29 tackles for loss and 51 guarterback hits in 2014 and 17.5 sacks, 29 tackles for loss and 50 quarterback hits in 2015 -- en route to NFL Defensive Player of the Year honors in 2012, 2014 and 2015.
- Los Angeles Rams' DT Aaron Donald had 20.5 sacks, 25 tackles for loss and 41 quarterback hits in 2018 when he captured NFL Defensive Player of the Year.

T.J. WATT, J.J. WATT AND AARON DONALD COMPARISON

Year	Player, Team	Sacks	TFL	QB Hits	
2020	T.J. Watt, Pittsburgh Steelers	15.0	23	41	
2018	Aaron Donald, Los Angeles Rams	20.5	25	41	
2015	J.J. Watt, Houston Texans	17.5	29	50	
2014	J.J. Watt, Houston Texans	20.5	29	51	
2012	J.J. Watt, Houston Texans	20.5	39	43	
NFL De	NFL Defensive Player of the Year				

In addition to his 15.0 sacks, 23 tackles for loss and 41 quarterback hits in 2020, which all lead the NFL, Watt had seven passes defended, two forced fumbles and one interception.

Category	Stat	Rank	NFL Leader
Sacks	15.0	1st	
Tackles for Loss	23	1st	
Quarterback Hits	41	1st	

- Six players have led the NFL in sacks, tackles for loss and quarterback hits in the same season since 2006 when quarterback hits became an officially recognized statistic.
- Four went on to capture NFL Defensive Player of the Year.

LED THE NFL IN SACKS, TACKLES FOR LOSS AND QUARTERBACK HITS

Year	Player, Team	Sacks	TFL	QB Hits
2020	T.J. Watt, Pittsburgh Steelers	15.0	23	41
2018	Aaron Donald, Los Angeles Rams	20.5	25	41
2017	Chandler Jones, Arizona Cardinals	17.0	28	33
2015	J.J. Watt, Houston Texans	17.5	29	50
2014	J.J. Watt, Houston Texans	20.5	29	51
2012	J.J. Watt, Houston Texans	20.5	39	43
2008	DeMarcus Ware, Dallas Cowboys	20.0	27	30
NFL Defensive Player of the Year				

Watt is the 11th player to register at least 15.0 sacks and 23 TFL in a single season since 1999.

NFL PLAYERS WITH 15.0+ SACKS, 23+ TFLS IN A SINCE SINCE 1999

Year	Player, Team	Sacks	TFL	
2020	T.J. Watt, Pittsburgh Steelers	15.0	23	
2018	Aaron Donald, Los Angeles Rams	20.5	25	
2017	Chandler Jones, Arizona Cardinals	17.0	28	
2015	J.J. Watt, Houston Texans	17.5	29	
2015	Khalil Mack, Chicago Bears	15.0	23	
2014	J.J. Watt, Houston Texans	20.5	29	
2014	Justin Houston, Kansas City Chiefs	22.0	23	
2013	Robert Quinn, St. Louis Rams	19.0	23	
2012	J.J. Watt, Houston Texans	20.5	39	
2012	Von Miller, Denver Broncos	18.5	28	
2011	DeMarcus Ware, Dallas Cowboys	19.5	26	
2011	Jason Pierre-Paul, New York Giants	16.5	23	
2008	DeMarcus Ware, Dallas Cowboys	20.0	27	
2003	Michael Strahan, New York Giants	18.5	23	
2001	Michael Strahan, New York Giants	22.5	24	
NFL De	NFL Defensive Player of the Year			

NFL QUARTERBACK HIT LEADERS IN 2020

Rank	Player, Team	QB Hits
1.	T.J. Watt, Pittsburgh Steelers	41
2.	Carl Lawson, Cincinnati Bengals	32
3.	Leonard Williams, New York Giants	30
4.	Chris Jones, Kansas City Chiefs	28
5.	Joey Bosa, Los Angeles Chargers	27

LB **T.J. Watt's** 41 quarterback hits rank tied for fifth since the NFL started recognizing the statistic in 2006.

NFL SINGLE-SEASON QUARTERBACK HIT LEADERS SINCE 2006

Rank	Player, Team	QB Hits
1.	J.J. Watt, Houston Texans (2014)	51
2.	J.J. Watt, Houston Texans (2015)	50
3.	J.J. Watt, Houston Texans (2013)	46
4.	J.J. Watt, Houston Texans (2012)	43
5.	T.J. Watt, Pittsburgh Steelers (2020)	41
	Aaron Donald, L.A. Rams (2018)	41
NFL Defensive Player of the Year		



NFL TFL LEADERS IN 2020

Rank	Player, Team	TFLs
1.	T.J. Watt, Pittsburgh Steelers	23
2.	Roquan Smith, Chicago Bears	18
3.	Joey Bosa, Los Angeles Chargers	15
	Devin White, Tampa Bay Buccaneers	15
	Haason Reddick, Arizona Cardinals	15

NFL SACK LEADERS IN 2020

Rank	Player, Team	Sacks
1.	T.J. Watt, Pittsburgh Steelers	15.0
2.	Aaron Donald, Los Angeles Rams	13.5
	Trey Hendrickson, Las Vegas Raiders	13.5
4.	Za'Darius Smith, Green Bay Packers	12.5
	Haason Reddick, Arizona Cardinals	12.5

- Watt has recorded at least 1.5 sacks in 12 career games.
- Watt has registered at least 2.0 sacks in 10 career games.
- Watt recorded three tackles, 2.0 sacks, one tackle for loss, one quarterback hit and one forced fumble in the 28-24 victory vs. Indianapolis in Week 16.
- Watt registered four tackles, three tackles for loss, 1.0 sack and one quarterback hit in the 27-17 loss at Cincinnati in Week 15.
- Watt recorded six tackles, five solo stops, 1.0 sack, two tackles for loss, four quarterback hits and one forced fumble in the 23-17 loss to Washington in Week 13.
- Watt collected seven tackles, 2.0 sacks, three tackles for loss and three quarterback hits in the 19-14 victory over Baltimore in Week 12.
- Watt recorded four tackles, four quarterback hits, 2.0 sacks and two tackles for loss in the 36-10 rout of Cincinnati in Week 10.
- Watt registered five tackles, five QB hits and 1.0 sack in the 28-24 victory in Week 8 at Baltimore.
- Watt outperformed his brother J.J. in Pittsburgh's 28-21 victory over Houston in Week 3. He recorded four tackles, four QB hits, two TFLs and 1.0 sack.
- Watt registered four tackles, four quarterback hits, two quarterback hits and 2.5 sacks in the Week 2 victory over Denver.
- Watt registered two passes defensed, two quarterback hits, one tackle for loss and one interception in Week 1 against the Giants. Watt has now picked off four passes over his career. The interception set up the Steelers at the Giants' 36-yard line. Pittsburgh would take advantage and score a touchdown.
- Watt has recorded 34.0 sacks in 32 career games at Heinz Field. He has collected at least half a sack in 20 of the Steelers last 22 home games, including 17 of the last 18 home
- Only one player in NFL history has registered more sacks over their first 32 career home games.

MOST SACKS IN NFL HISTORY OVER FIRST 32 CAREER HOME GAMES

Rank	Player, Years	Sacks	
1.	Derrick Thomas, Kansas City Chiefs (1989–92)	39.5	
2.	T.J. Watt, Pittsburgh Steelers (2017-20)	34.0	
	Reggie White, Philadelphia Eagles (1985-88)	34.0	
4.	Dwight Freeney, Indianapolis Colts (2002–05)	32.0	
NFL Ha	NFL Hall of Famer		

Watt's 77 OB hits lead the NFL since 2019.

NFL QUARTERBACK HIT LEADERS SINCE 2019

Rank	Player, Team	QB Hits
1.	T.J. Watt, Pittsburgh Steelers	77
2.	Za'Darius Smith, Green Bay Packers	60
3.	Joey Bosa, Los Angeles Chargers	58
4.	Matt Judon, Baltimore Ravens	54
	Carl Lawson, Cincinnati Bengals	54

Watt's 10 forced fumbles rank tied for first in the NFL since 2019.

NFL FORCED FUMBLE LEADERS SINCE 2019

Rank	Player, Team	FF
1.	T.J. Watt, Pittsburgh Steelers	10
	Marlon Humphrey, Baltimore Ravens	10
3.	Chandler Jones, Arizona Cardinals	8
	Shaquil Barrett, Tampa Bay Buccaneers	8
	Khalil Mack, Chicago Bears	8
	Yannick Ngakoue, Jacksonville Jaguars-Minnesota Vikings-Baltimore Ravens	8

Watt's 29.5 sacks lead the NFL since 2019.

NFL SACK LEADERS SINCE 2019

Rank	Player, Team	Sacks
1.	T.J. Watt, Pittsburgh Steelers	29.5
2.	Shaquill Barrett, Tampa Bay Buccaneers	27.5
3.	Aaron Donald, Los Angeles Rams	26.0
	Za'Darius Smith, Green Bay Packers	26.0
5.	Cameron Jordan, New Orleans Saints	23.0

Watt's four fumble recoveries rank tied for fifth in the NFL since 2019.

FUMBLE RECOVERIES LEADERS SINCE 2019

Rank	Player, Team	FR
1.	Von Bell, New Orleans Saints-Cincinnati Bengals	7
2.	Devin White, Tampa Bay Buccaneers	5
	DeForest Buckner, Indianapolis Colts-San Francisco 49ers	5
	Justin Houston, Indianapolis Colts	5
5.	T.J. Watt, Pittsburgh Steelers	4
	Devin Bush, Pittsburgh Steelers	4
	Minkah Fitzpatrick, Pittsburgh Steelers-Miami Dolphins	4
	Five other players	4

AFC WILD CARD - STEELERS VS. BROWNS | 51



GAME NOTES

- Watt is the first player in franchise history with 14.0 or more sacks in multiple seasons.
- Watt is the 14th player in NFL history with at least 14.5 sacks in back-to-back seasons, and just the sixth since 1993.
- Watt's 15.0 sacks, which are a single-season high for him, lead the NFL in 2020. His previous single-season high in sacks was 14.5 in 2019.
- Watt's 15.0 sacks in 2020 rank tied for second in single-season franchise history. His 14.5 sacks in 2019 rank fourth and his 13.0 sacks in 2018 rank tied for ninth in a season by a Steelers' defender since the statistic became official in 1982.
- Watt is the only player in franchise history with 13.0 sacks or more in multiple seasons.

STEELERS SINGLE-SEASON SACK LEADERS

Rank	Player, Years	Sacks
1.	James Harrison, 2008	16.0
2.	T.J. Watt, 2020	15.0
	Mike Merriweather, 1984	15.0
4.	T.J. Watt, 2019	14.5
5.	Kevin Greene, 1994	14.0
	Keith Willis, 1983	14.0
7.	LaMarr Woodley, 2009	13.5
	Jason Gildon, 2000	13.5
9.	T.J. Watt, 2018	13.0
	Chad Brown, 1996	13.0
NFL D	efensive Player of the Year	

Watt's 36 tackles for loss lead the NFL since 2019.

TFL LEADERS SINCE 2019

Rank	Player, Team	TFLs
1.	T.J. Watt, Pittsburgh Steelers	36
2.	Aaron Donald, Los Angeles Rams	34
3.	Joey Bosa, Los Angeles Chargers	33
4.	Shaquil Barrett, Tampa Bay Buccaneers	30
	Maxx Crosby, Las Vegas Raiders	30

Watt's 17 combined interceptions (three), forced fumbles (10) and fumble recoveries (four) rank tied for first in the NFL since 2019.

NFL COMBINED (INT, FF, FR) LEADERS SINCE 2019

Rank	Player, Team	Int.	FF	FR	Tot.
1.	T.J. Watt, Pittsburgh Steelers	3	10	4	17
	Marlon Humphrey, Baltimore Ravens	4	10	3	17
3.	Minkah Fitzpatrick, Pittsburgh Steelers	9	3	4	16
	Marcus Peters, L.A. Rams-Baltimore Ravens	9	4	3	16
	J.C. Jackson, New England Patriots	14	0	2	16

WATT SINCE 2017

- Since entering the NFL in 2017, LB **T.J. Watt** has recorded 49.5 sacks and forced 17
- Watt (three seasons) has joined Pro Football Hall of Famers Reggie White (four) and Derrick Thomas (three) as the only players to record at least 13 sacks in three of their first four seasons since 1982, when the individual sack became an official NFL statistic. Watt recorded 13 sacks in 2018, 14.5 sacks in 2019 and 15.0 sacks in 2020.

NFL PLAYERS WITH THREE OR MORE 13.0+ SACK SEASONS IN FIRST FOUR **YEARS**

Player, Team	Years
Reggie White, Philadelphia Eagles	4 (1985-88)
Derrick Thomas, Kansas City Chiefs	3 (1989-91)
T.J. Watt, Pittsburgh Steelers	3 (2018-20)
NFL Hall of Famer	

Watt is the only active player in the NFL with at least 13.0 sacks in each of the last three seasons.

NFL PLAYERS WITH THREE STRAIGHT 13.0+ SACK SEASONS

Player, Team	Years	
Reggie White, Philadelphia Eagles-Green Bay Packers	4 (1990-93)	
Reggie White, Philadelphia Eagles	4 (1985-88)	
T.J. Watt, Pittsburgh Steelers	3 (2018-20)	
Chandler Jones, Arizona Cardinals	3 (2017-19)	
Jared Allen, Minnesota Vikings	3 (2007-09)	
Dexter Manley, Washington Redskins	3 (1984-86)	
Simon Fletcher, Denver Broncos	3 (1991-93)	
Mark Gastineau, New York Jets	3 (1983-85)	
Kevin Greene, Los Angeles Rams	3 (1988-90)	
Derrick Thomas, Kansas City Chiefs	3 (1990-92)	
Jacob Green, Seattle Seahawks	3 (1983-85)	
NFL Hall of Famer		

Watt's 17 forced fumbles lead the NFL since the start of the 2017 season.

NFL FORCED FUMBLE LEADERS SINCE 2017

Rank	Player, Team	Forced Fumbles
1.	T.J. Watt, Pittsburgh Steelers	17
2.	Aaron Donald, Los Angeles Rams	15
	Khalil Mack, Oakland Raiders-Chicago Bears	15
4.	Yannick Ngakoue, Jacksonville Jaguars-Minnesota Vikings-Baltimore Ravens	14
5.	Chandler Jones, Arizona Cardinals	13

@Steelers



Watt's 49.5 sacks over his first four seasons in the NFL is the most by a Steelers player in their first four seasons in the League.

STEELERS MOST SACKS IN FIRST FOUR SEASONS

Rank	Player, Years	Sacks
1.	T.J. Watt, 2017-20	49.5
2.	LaMarr Woodley, 2007-10	39.0
3.	Joey Porter, 1999-2001	30.5
4.	Chad Brown, 1993-96	30.0
5.	Keith Willis, 1982-85	25.5

Watt's 49.5 sacks over his first four seasons in the NFL rank sixth by a player in their first four seasons in the League.

NFL MOST SACKS IN FIRST FOUR SEASONS

Rank	Player, Years	Sacks
1.	Derrick Thomas, Kansas City Chiefs (1989-92)	58.0
2.	J.J. Watt, Houston Texans (2011–14)	57.0
3.	DeMarcus Ware, Dallas Cowboys (2005-08)	53.5
4.	Reggie White, Philadelphia Eagles (1985–88)	52.0
5.	Dwight Freeney, Indianapolis Colts (2002-05)	51.0
6.	T.J. Watt, Pittsburgh Steelers (2017-20)	49.5

Watt's 49.5 sacks rank 10th in franchise history.

STEELERS CAREER SACK LEADERS

Rank	Player, Years	Sacks
1.	James Harrison, 2002, 2004-12, 2014-17	80.5
2.	Jason Gildon, 1994-2003	77.0
3.	L.C. Greenwood, 1969-81	73.5
4.	Joe Greene, 1969-81	66.0
5.	Joey Porter, 1999-2006	60.0
6.	Keith Willis, 1982-91	59.0
7.	Cameron Heyward, 2011-20	58.0
	LaMarr Woodley, 2007-13	57.0
9.	Greg Lloyd, 1998-97	53.5
10.	T.J. Watt, 2017-20	49.5

Watt's 49.5 sacks rank third among all defensive players and first among linebackers since the start of the 2017 season.

NFL SACK LEADERS SINCE 2017

Rank	Player, Team	Sacks
1.	Aaron Donald, Los Angeles Rams	57.5
2.	Chandler Jones, Arizona Cardinals	50.0
3.	T.J. Watt, Pittsburgh Steelers	49.5
4.	Cameron Jordan, New Orleans Saints	48.0
5.	Myles Garrett, Cleveland Browns	42.5

NFL LINEBACKER SACK LEADERS SINCE 2017

Rank	Player, Team	Sacks
1.	Chandler Jones, Arizona Cardinals	50.0
2.	T.J. Watt, Pittsburgh Steelers	49.5
3.	Khalil Mack, Oakland Raiders-Chicago Bears	40.5
4.	Za'Darius Smith, Baltimore Ravens-Green Bay Packers	38.0
5.	Justin Houston, Kansas City Chiefs-Indianapolis Colts	37.0

- Watt has recorded 49.5 sacks over his first 62 career regular-season games.
- Watt's 49.5 sacks rank ninth by any player over their first 62 career NFL games (since sacks became official in 1982).

MOST SACKS IN FIRST 62 GAMES SINCE 1982

Rank	Player, Team (Years)	Sacks	
1.	Reggie White, Philadelphia Eagles	74.5	
2.	Derrick Thomas, Kansas City Chiefs	55.0	
3.	J.J. Watt, Houston Texans	53.0	
4.	DeMarcus Ware, Dallas Cowboys	52.5	
5.	Von Miller, Denver Broncos	52.0	
6.	Justin Houston, Kansas City Chiefs	51.5	
7.	Dwight Freeney, Indianapolis Colts	50.5	
8.	Tim Harris, Green Bay Packers	50.0	
9.	T.J. Watt, Pittsburgh Steelers	49.5	
10.	Bruce Smith, Buffalo Bills	49.0	
NFL Ha	NFL Hall of Famer		

- Watt's 49.5 career sacks are the most by a linebacker over his first 62 career regularseason games since Kansas City's Justin Houston (51.5, 2011-14).
- Watt's 49.5 career sacks rank fourth by a linebacker over his first 62 career regularseason games (since sack became official in 1982).
- Watt registered his 30th career sack in his 41st career game, which was the fastest to 30 career sacks in franchise history and 13th-fastest in NFL history.

FEWEST GAMES PLAYED TO 30 CAREER SACKS

Rank	Player, Team (Years)	GP		
1.	Aldon Smith, San Francisco 49ers (2011–12)	27		
2.	Reggie White, Philadelphia Eagles (1985-88)	28		
3.	Derrick Thomas, Kansas City Chiefs (1989–91)	31		
	Shawne Merriman, San Diego Chargers (2005–07)	31		
	Von Miller, Denver Broncos (2011-14)	31		
t13.	T.J. Watt, Pittsburgh Steelers (2017-19)	41		
NFL Ha	NFL Hall of Famer			

♣ @Steelers



Watt collected 34.5 sacks over his first three seasons in the NFL, which is the most by a Steelers player in their first three seasons in the League.

MOST SACKS BY STEELER IN FIRST THREE NFL SEASONS

Rank	Player, Years	Sacks
1.	T.J. Watt, 2017-19	34.5
2.	LaMarr Woodley, 2007-09	29.0
3.	Keith Willis, 1982-84	20.0
4.	Joey Porter, 1999-2001	21.5
5.	Kendrell Bell, 2001-03	18.0

In 2017 and 2018, Watt recorded 20.0 quarterback sacks over his first two seasons in the NFL. He became the ninth linebacker with at least 20.0 sacks in a player's first two campaigns since the statistic became official in 1982.

FITZPATRICK DOES IT AGAIN

- S Minkah Fitzpatrick led the Steelers with 74 tackles, 11 passes defended, four interceptions, one tackle for loss, one forced fumble and one fumble recovery in 2020.
- Fitzpatrick was the only player in the NFL this season with at least four interceptions, one forced fumble and one fumble recovery.

NFL PLAYERS WITH 4+ INTERCEPTIONS, 1 FORCED FUMBLE, 1 FUMBLE **RECOVERY IN 2020**

Player, Team	Int.	FF	FR
Minkah Fitzpatrick, Pittsburgh Steelers	4	1	1

- Fitzpatrick had five tackles, two interceptions and two passes defended in the 27–3 rout of Jacksonville in Week 11.
- Fitzpatrick has two career multi-interception games (2018–20).
- Fitzpatrick's five takeaways (four interceptions, one fumble recovery) in 2020 rank tied for fourth in the NFL.

NFL TAKEAWAY (INT AND FR) LEADERS IN 2020

Rank	Player, Team	Int.	FR	Tot.
1.	J.C. Jackson, New England Patriots	9	2	11
2.	Xavien Howard, Miami Dolphins	10	0	10
3.	Tyrann Mathieu, Kansas City Chiefs	6	0	6
	Marcus Peters, Baltimore Ravens	4	2	6
	Justin Simmons, Denver Broncos	5	1	6
6.	Minkah Fitzpatrick, Pittsburgh Steelers	4	1	5
	Mike Hilton, Pittsburgh Steelers	3	2	5
	Quandre Diggs, Seattle Seahawks	5	0	5
	Troy Hill, L.A. Rams	3	2	5
	Eric Wilson, Minnesota Vikings	3	2	5
	Harrison Smith, Minnesota Vikings	5	0	5
	Tre'Davious White, Buffalo Bills	3	2	5
	Darnell Savage, Green Bay Packers	4	1	5

Fitzpatrick's four interceptions in 2020 ranked tied for seventh in the NFL.

NFL INTERCEPTION LEADERS IN 2020

Rank	Player, Team	INTs
1.	Xavien Howard, Miami Dolphins	10
2.	J.C. Jackson, New England Patriots	9
3.	Tyrann Mathieu, Kansas City Chiefs	6
4.	Quandre Diggs, Seattle Seahawks	5
	Harrison Smith, Minnesota Vikings	5
	Justin Simmons, Denver Broncos	5
7.	Minkah Fitzpatrick, Pittsburgh Steelers	4
	Eight other players	4

- Fitzpatrick intercepted a pass from Jaquars QB Jake Luton at the Steelers' two-yard line and returned it 37 yards to the 39-yard line. Pittsburgh scored a touchdown just six plays later. He recorded his second interception of the day in the fourth quarter when he picked off Luton at the Steelers' 41-yard line.
- Fitzpatrick's has six combined interceptions (four), forced fumbles (one) and fumble recoveries (one) in 2020 and three have come inside the Steelers' red zone.
- Fitzpatrick has nine interceptions, three fumble recoveries and two forced fumbles after being acquired by the Steelers via trade from the Miami Dolphins in Week 3 of 2019.
- Fitzpatrick intercepted a pass from Browns QB Baker Mayfield at the Browns' 33-yard line and returned it for a touchdown that gave the Steelers a 10-0 first-quarter lead in Week 6. He registered his fourth career defensive TD and third with the Steelers (two interception returns and one fumble return).
- Fitzpatrick had an interception and fumble recovery in the 24-19 victory at Dallas in Week 9.
- Fitzpatrick's four defensive TDs are tied with Marcus Peters for the most in the NFL since he entered the League in 2018.

NFL DEFENSIVE TOUCHDOWN LEADERS SINCE 2018

Rank	Player, Team(s)	TDs
1.	Minkah Fitzpatrick, Pittsburgh Steelers	4
	Eddie Jackson, Chicago Bears	4
	Marcus Peters, Baltimore Ravens	4
4.	Jadeveon Clowney, Houston Texans-Seattle Seahawks-Tennessee Titans	3
	Kyle Van Noy, New England Patriots-Miami Dolphins	3
	Deion Jones, Atlanta Falcons	3

Fitzpatrick's nine interceptions rank tied for fourth in the NFL since 2019.

NFL INTERCEPTION LEADERS SINCE 2019

Rank	Player, Team	INTs
1.	J.C. Jackson, New England Patriots	14
2.	Xavien Howard, Miami Dolphins	11
3.	Tyrann Mathieu, Kansas City Chiefs	10
4.	Minkah Fitzpatrick, Miami Dolphins-Pittsburgh Steelers	9
	Tre'Davious White, Buffalo Bills	9
	Justin Simmons, Denver Broncos	9
	Quandre Diggs, Seattle Seahawks	9

♥ @Steelers ♥ @SteelersPRDept

/Steelers

@@Steelers

@Steelers



Fitzpatrick's 13 total takeaways (interceptions and fumble recoveries) ranks second in the NFL since 2019.

NFL TAKEAWAY (INT AND FR) LEADERS SINCE 2019

Rank	Player, Team	Int.	FR	Tot.
1.	J.C. Jackson, New England Patriots	14	2	16
2.	Minkah Fitzpatrick, Pittsburgh Steelers	9	4	13
3.	Marcus Peters, Baltimore Ravens	9	3	12
4.	Tre'Davious White, Buffalo Bills	9	2	11
	Xavien Howard, Miami Dolphins	11	0	11

Fitzpatrick's 16 combined interceptions (nine), forced fumbles (three) and fumble recoveries (four) rank tied for third in the NFL since 2019.

NFL COMBINED (INT, FF, FR) LEADERS SINCE 2019

Rank	Player, Team	Int.	FF	FR	Tot.
1.	T.J. Watt, Pittsburgh Steelers	3	10	4	17
	Marlon Humphrey, Baltimore Ravens	4	10	3	17
3.	Minkah Fitzpatrick, Pittsburgh Steelers	9	3	4	16
	Marcus Peters, L.A. Rams-Baltimore Ravens	9	4	3	16
	J.C. Jackson, New England Patriots	14	0	2	16

LET MY CAMERON GO

DT Cameron Heyward's 58.0 career quarterback takedowns rank second by a Steelers' defensive lineman since 1982, and seventh by any Steelers defender.

STEELERS DEFENSIVE LINEMAN CAREER SACK LEADERS

Rank	Player, Years	Sacks
1.	Keith Willis, 1982-91	59.0
2.	Cameron Heyward, 2011-20	58.0
3.	Aaron Smith, 1999–2011	44.0
4.	Brett Keisel, 2002-14	30.0
5.	Keith Gary, 1983-88	25.0

STEELERS CAREER SACK LEADERS

Rank	Player, Years	Sacks
1.	James Harrison, 2002, 2004-12, 2014-17	80.5
2.	Jason Gildon, 1994-2003	77.0
3.	L.C. Greenwood, 1969-81	73.5
4.	Joe Greene, 1969-81	66.0
5.	Joey Porter, 1999-2006	60.0
6.	Keith Willis, 1982-91	59.0
7.	Cameron Heyward, 2011-20	58.0
8.	LaMarr Woodley, 2007–13	57.0
9.	Greg Lloyd, 1998-97	53.5
10.	T.J. Watt, 2017-20	49.5

Heyward's 137 tackles rank second in the the NFL among defensive lineman since 2019.

NFL TACKLE LEADERS BY DEFENSIVE LINEMAN SINCE 2019

Rank	Player, Team	Tackles
1.	Sam Hubbard, Cincinnati Bengals	138
2.	Cameron Heyward, Pittsburgh Steelers	137
3.	Jonathan Allen, Washington Redskins	131
4.	Sheldon Richardson, Cleveland Browns	126
5.	Grady Jarrett, Atlanta Falcons	121

Heyward's 41 quarterback hits rank tied for seventh among defensive lineman in the NFL since 2019.

NFL QB HITS LEADERS BY DEFENSIVE LINEMAN SINCE 2019

Rank	Player, Team	QB Hits
1.	Joey Bosa, Los Angeles Chargers	58
2.	Carl Lawson, Cincinnati Bengals	54
3.	Aaron Donald, Los Angeles Rams	50
4.	Chris Jones, Kansas City Chiefs	48
5.	Markus Golden, New York Giants	47
6.	Leonard Williams, New York Giants	46
7.	Cameron Heyward, Pittsburgh Steelers	41
	Cameron Jordan, New Orleans Saints	41
9.	DeForest Buckner, Indianapolis Colts	40

Heyward's 13.0 sacks rank fourth among defensive tackles in the NFL since 2019.

NFL SACK LEADERS BY DEFENSIVE TACKLES SINCE 2019

Rank	Player, Team	Sacks
1.	Aaron Donald, Los Angeles Rams	26.0
2.	DeForest Buckner, San Francisco 49ers-Indianapolis Colts	17.0
3.	Chris Jones, Kansas City Chiefs	16.5
4.	Cameron Heyward, Pittsburgh	13.0
5.	Jordan Phillips, Arizona Cardinals-Buffalo Bills	11.5
	Grady Jarrett, Atlanta Falcons	11.5

Heyward's 18 tackles for loss rank fourth among defensive tackles in the NFL since 2019.

NFL TACKLES FOR LOSS LEADERS BY DEFENSIVE TACKLES SINCE 2019

Rank	Player, Team	TFLs
1.	Aaron Donald, Los Angeles Rams	34
2.	Grady Jarrett, Atlanta Falcons	20
3.	DeForest Buckner, San Francisco 49ers-Indianapolis Colts	19
4.	Cameron Heyward, Pittsburgh Steelers	18
5.	Ndamukong Suh, Tampa Bay Buccaneers	16

- Heyward recorded his eighth career game with at least 2.0 sacks against Cincinnati on Sept. 30, 2019.
- The Steelers are now 8-0 when Heyward collects at least 2.0 sacks in a game.
- Heyward (2017, '18 and '19) is the only defensive linemen in franchise history with 8.0 or more sacks in at least three seasons.



f /Steelers

@@Steelers

@Steelers



STEELERS DEFENSIVE LINEMAN SINGLE-SEASON SACK LEADERS

Rank	Player, Year	Sacks
1.	Keith Willis, 1983	14.0
2.	Cameron Heyward, 2017	12.0
	Keith Willis, 1986	12.0
4.	Cameron Heyward, 2019	9.0
5.	Ray Seals, 1995	8.5
6.	Cameron Heyward, 2018	8.0
	Aaron Smith, 2004	8.0
	Kimo von Oelhoffen, 2003	8.0
	Aaron Smith, 2001	8.0
10.	Cameron Heyward, 2014	7.5
	Keith Gary, 1983	7.5

His 58.0 career sacks rank third among active defensive tackles in the League.

ACTIVE NFL SACK LEADERS BY DEFENSIVE TACKLES

Rank	Player, Years	Sacks
1.	Aaron Donald, St. Louis/L.A. Rams (2014–20)	85.5
2.	Ndamukong Suh, Detroit Lions-Miami Dolphins-St.Louis/L.A. Rams-Tampa Bay Buccaneers (2010-20)	63.5
3.	Cameron Heyward, Pittsburgh Steelers (2011-20)	58.0
4.	Fletcher Cox, Philadelphia Eagles (2012-20)	54.5

- Heyward registered the first interception of his career in Week 1 of 2020 against the Giants (year 10 years, game 135 and start 100). The interception halted a New York drive that opened at its own 9-yard line and marched 87 yards on 19 plays, taking New York down to the Steelers' 4-yard line.
- The Giants 19-play drive was tied for the longest since 1999 that resulted in a turnover. The Saints had a 19-play drive end in a lost fumble in 2018, and the Broncos had a 19play drive end with a fumble in 2002.

HILTON MAGIC

- CB **Mike Hilton** recorded 50 tackles, 41 solo stops, eight tackles for loss, seven passes defended, five guarterback hits, 3.0 sacks, three interceptions, two fumble recoveries and one forced fumble in 2020 (despite missing four games, Week 7–10, due to injury).
- Hilton is the only player in the NFL with at least eight tackles for loss, 3.0 sacks, three interceptions, two fumble recoveries and one forced fumble this season.

NFL PLAYERS WITH 3.0 SACKS, 8 TFL, 3+ INTERCEPTIONS, 2 FUMBLE **RECOVERIES, 1 FORCED FUMBLE IN 2020**

Player, Team	SCK	TFL	INT	FF	FR
Mike Hilton, Pittsburgh Steelers	3.0	8	3	1	2

Hilton is the sixth defensive back in the NFL with at least eight tackles for loss, 3.0 sacks, three interceptions, two fumble recoveries and one forced fumble in a season since 1999.

NFL DEFENSIVE BACKS WITH 3.0 SACKS, 8 TFL, 3+ INTERCEPTIONS, 2 **FUMBLE RECOVERIES, 1 FORCED FUMBLE SINCE 1999**

Player, Team	SCK	TFL	INT	FF	FR
Mike Hilton, Pittsburgh Steelers (2020)	3.0	8	3	1	2
Harrison Smith, Minnesota Vikings (2018)	3.0	9	3	1	2
Eric Berry, Kansas City Chiefs (2013)	3.5	11	3	1	2
Adrian Wilson, Arizona Cardinals (2006)	5.0	12	4	4	2
Ronde Barber, Tampa Bay Buccaneers (2004)	3.0	8	3	2	2
Donnie Edwards, Kansas City Chiefs (1999)	3.0	8	5	1	2

- Hilton, Carnell Lake (1993, 1997), Rod Woodson (1992, 1994) and Deshea Townsend (2004) are the only defensive backs in franchise history with 3.0 or more sacks and three or more interceptions in a single season since 1982.
- Hilton finished with four tackles (two solo), two passes defensed, one interception and one fumble recovery in Week 16's victory over Indianapolis (28-24).
- Hilton was named AFC Defensive Player of the Week for Week 16.
- Hilton recovered a Phillip Rivers' fumble at the Colts' 17-yard line and returned 14 yards (Steelers would score a touchdown).
- Hilton has recovered two fumbles of the season and five in his career (2017–20).
- Hilton also intercepted Colts QB Phillip Rivers' in the fourth guarter.
- Hilton finished with five tackles, one TFL, one interception, one passed defensed and one forced fumble in the Week 14 loss at Buffalo.
- Hilton recorded two TFLs in Week 13 against Washington, along with six tackles and a
- Hilton registered eight tackles, one TFL, 1.0 sack and one guarterback hit in the 38-29 victory over Philadelphia in Week 5.
- Hilton collected seven tackles, one TFL and one pass defended in the 28-21 victory over Houston in Week 3. He added his first interception of the season and fifth of his career.
- Hilton might have put together his best career game in Week 2's 26-21 victory over Denver. He collected eight tackles, two quarterback hits, two tackles for loss, 1.0 sack, one pass defended and one forced fumble.
- Hilton once again found his way into an opponent's backfield in the Steelers Week 1 victory over the Giants. He registered five tackles, two quarterback hits, 1.0 sack, one tackle for loss and one pass defensed.
- Hilton ranks tied for third and tied for fourth, respectively, in sacks (3.0) and tackles for loss (eight) among defensive backs despite missing four games due to injury.

MOST SACKS BY DEFENSIVE BACKS IN 2020

Rank	Player, Team	Sacks
1.	Jamal Adams, Seattle Seahawks	9.5
2.	Donovan Wilson, Dallas Cowboys	3.5
3.	Mike Hilton, Pittsburgh Steelers	3.0
	Antoine Winfield Jr., Tampa Bay Buccaneers	3.0
5.	Marlon Humphrey, Baltimore Ravens	2.5
	DeShon Elliott, Baltimore Ravens	2.5
	Jabrill Peppers, New York Giants	2.5
	Malcolm Jenkins, New Orleans Saints	2.5



MOST TACKLES FOR LOSS BY DEFENSIVE BACKS IN 2020

Rank	Player, Team	TFLs
1.	Jamal Adams, New York Jets-Seattle Seahawks	11
2.	Jordan Whitehead, Tampa Bay Buccaneers	9
	Keanu Neal, Atlanta Falcons	9
4.	Mike Hilton, Pittsburgh Steelers	8
	Jabrill Peppers, New York Giants	8

Hilton has recorded 9.5 sacks over his four-year NFL career. The 9.5 sacks rank tied for second of any defensive back since Hilton entered the League in 2017.

MOST SACKS BY DEFENSIVE BACKS SINCE 2017

Rank	Player, Team	Sacks
1.	Jamal Adams, New York Jets-Seattle Seahawks	21.5
2.	Mike Hilton, Pittsburgh Steelers	9.5
	Logan Ryan, Tennessee Titans-New York Giants	9.5
4.	Desmond King, San Diego/L.A. Chargers-Tennessee Titans	8.5
5.	Vonn Bell, New Orleans Saints-Cincinnati Bengals	7.0
	Jordan Poyer, Buffalo Bills	7.0
	Malcolm Jenkins, Philadelphia Eagles-New Orleans Saints	7.0

Hilton's 30 TFLs ranks second in the NFL among DBs since 2017 (when he entered the League).

MOST TACKLES FOR LOSS BY DEFENSIVE BACKS SINCE 2017

Rank	Player, Team	TFLs
1.	Jamal Adams, Seattle Seahawks	39
2.	Mike Hilton, Pittsburgh Steelers	30
3.	Budda Baker, Arizona Cardinals	25
4.	Malcolm Jenkins, New Orleans Saints	24
5.	Harrison Smith, Minnesota Vikings	22

WILLIAMS ON THE 'D'

- LB **Vince Williams** is no stranger to the Steelers lineup. He has started 69 games over his 121-game, eight-year career with the Steelers. Williams has registered 442 tackles, 48 tackles for loss and 20.5 sacks.
- Williams was remarkable over the first 13 games of the season (he missed two games, Week 14 and 15, while on the COVID-19 List). He registered 69 tackles, including 14 for loss, which ranks tied for fifth in the NFL, 3.0 sacks, four quarterback hits and two fumble recoveries.
- Williams registered two or more TFLs in each of the first three games of the season, and five games overall.
- Williams led the Steelers with 10 tackles, two for loss, 1.0 sack and one guarterback hit in the 27-24 victory at Tennessee in Week 7.

HADEN BREAKING IT UP

- CB **Joe Haden** recorded 52 tackles, 12 passes defended, two interceptions and two tackles for loss in 2020.
- Haden intercepted a pass from Robert Griffin III and returned it 14 yards for a touchdown in a 19-14 victory over the Baltimore Ravens in Week 12.
- Haden has now registered two career interception returns for touchdowns and one with the Steelers.
- Haden has 10 interceptions since joining the Steelers in 2017.
- Haden recorded four tackles and three passes defended in the 36-10 victory over Cincinnati in Week 10.
- Haden's 29 passes defended rank tied for second in the NFL since 2019.

PASSES DEFENDED LEADERS SINCE 2019

Rank	Player, Team	PDs
1.	Carlton Davis, Tampa Bay Buccaneers	37
2.	James Bradberry, New York Giants	30
	Jaire Alexander, Green Bay Packers	30
4.	Joe Haden, Pittsburgh Steelers	29
	Denzel Ward, Cleveland Browns	29

Since entering the NFL in 2010, Haden has recorded 149 career passes defended, which leads the League since 2010 and ranks third overall among active NFL players.

NFL PASSES DEFENSED LEADERS SINCE 2010

Rank	Player, Team(s)	PDs
1.	Joe Haden, Cleveland Browns-Pittsburgh Steelers	
2.	Jonathan Joseph, Cincinnati Bengals-Houston Texans-Tennessee Titans-Arizona Cardinals	132
3.	Tramon Williams, Green Bay Packers–Cleveland Browns–Arizona Cardinals–Baltimore Ravens	120
4.	Janoris Jenkins, St. Louis Rams–New York Giants–New Orleans Saints	118
5.	Richard Sherman, Seattle Seahawks-San Francisco 49ers	115

ACTIVE NFL PASSES DEFENSED CAREER LEADERS

Rank	Player, Team(s)	PDs
1.	Jonathan Joseph, Cincinnati Bengals-Houston Texans-Tennessee Titans-Arizona Cardinals	200
2.	Tramon Williams, Green Bay Packers-Cleveland Browns-Arizona Cardinals-Baltimore Ravens	153
3.	Joe Haden, Cleveland Browns-Pittsburgh Steelers	149
4.	Janoris Jenkins, New Orleans Saints-New York Giants	118
5.	Richard Sherman, Seattle Seahawks-San Francisco 49ers	115

AFC WILD CARD - STEELERS VS. BROWNS | 57



Since entering the NFL in 2010, Haden has recorded 29 career interceptions, which ranks third among active NFL players.

ACTIVE NFL INTERCEPTION LEADERS SINCE 2010

Rank	Player, Team(s)	INT
1.	Richard Sherman, Seattle Seahawks-San Francisco 49ers	36
2.	Marcus Peters, Kansas City Chiefs-L.A. Rams-Baltimore Ravens	31
3.	Joe Haden, Cleveland Browns-Pittsburgh Steelers	
4.	Devin McCourty, New England Patriots	28
	Patrick Peterson, Arizona Cardinals	28
	Harrison Smith, Minnesota Vikings	28

Haden's 29 career interceptions ranks fifth among active NFL players.

ACTIVE NFL INTERCEPTION LEADERS

Rank	Player, Team(s)	
1.	Richard Sherman, Seattle Seahawks-San Francisco 49ers	
2.	Tramon Williams, Green Bay Packers-Cleveland Browns-Arizona Cardinals-Baltimore Ravens	
3.	Jonathan Joseph, Cincinnati Bengals-Houston Texans-Tennessee Titans	
4.	Marcus Peters, Kansas City Chiefs-L.A. Rams-Baltimore Ravens	
5.	Joe Haden, Cleveland Browns-Pittsburgh Steelers	29

- Haden has registered at least two passes defended in a single game 37 times in his career.
- Haden has registered at least three passes defended in a single game 15 times in his
- Haden has recorded at least four passes defended in a single game four times in his
- Haden has twice recorded at least five passes defended in a single game in his career.

BOZ FROM 50-PLUS

- K **Chris Boswell** converted four field goals from 50 yards or further in 2017 the most by a Steelers kicker in a single-season.
- Boswell has made 9-of-12 field goal attempts in his NFL career from 50 yards or further, including a 59-yard try in Week 9 of 2020 at AT&T Stadium against Dallas.
- Boswell's 59-yard field goal in Week 9 at Dallas was the longest field goal in franchise history. The previous mark was 55 yards by both Kris Brown (10/14/01 at Kansas City) and Gary Anderson (11/25/84 vs. San Diego).
- Boswell's nine field goals made from 50-plus yards are the most in Steelers history (Gary Anderson and Jeff Reed shared the previous franchise record with eight).

WIZARD OF BOZ

- Since joining the Steelers in 2015, K **Chris Boswell** 146-of-166 field goal attempts (88.0%), including 50-of-62 (80.6%) between 40-49 yards.
- Boswell made a franchise record 25 consecutive field goals, which was the longest active streak in the NFL when it ended in Week 11 at Jacksonville.

MOST CONSECUTIVE FIELD GOALS IN STEELERS HISTORY

Rank	Kicker, Years	Consecutive FGs
1.	Chris Boswell, 2019-20	25
2.	Shaun Suisham, 2013-14	24
3.	Jeff Reed, 2004-05	22
4.	Gary Anderson, 1994	19
	Jeff Reed, 2007-08	19
6.	Gary Anderson, 1985	18
7.	Norm Johnson, 1997	17
	Chris Boswell, 2016-17	17
9.	Shaun Suisham, 2012-13	16
	Chris Boswell, 2017	16

Boswell ranks third in field goal percentage (88.0%) among all NFL kickers with at least 160 field goal attempts since 2015.

FIELD GOAL PERCENTAGE LEADERS SINCE 2015 (MIN. 160 ATTEMPTS)

Rank	Kicker, Teams	M-A	FG%
1.	Justin Tucker, Baltimore Ravens	194-213	91.1
2.	Robbie Gould, Chicago Bears-N.Y. Giants-S.F. 49ers	157-178	88.2
3.	Chris Boswell, Pittsburgh Steelers	146-166	88.0
4.	Jason Myers, Jacksonville Jaguars-N.Y. Jets-Seattle Seahawks	144-167	86.2
5.	Stephen Gostkowski, Tennessee Titans-New England Patriots	149-174	85.6

- Boswell has connected on 48-of-51 field goal attempts (94.1%), including 16-of-18 (88.9%) between 40-49 yards since 2019.
- Boswell ranks first in field goal percentage (94.1%) among all NFL kickers with at least 50 field goal attempts since 2019.

FIELD GOAL PERCENTAGE LEADERS SINCE 2019 (MIN. 50 ATTEMPTS)

Rank	Kicker, Years	FGM-FGA	FG%
1.	Chris Boswell, Pittsburgh Steelers	48-51	94.1
2.	Justin Tucker, Baltimore Ravens	54-58	93.1
3.	Younghoe Koo, Atlanta Falcons	60-65	92.3
4.	Harrison Butker, Kansas City Chiefs	59-65	90.8
5.	Jason Myers, Seattle Seahawks	47-52	90.4



Boswell's 88.0 field goal percent ranks first in Steelers history among kickers with at least 100 field goal attempts.

STEELERS ALL-TIME FIELD GOAL PERCENTAGE LEADERS (MIN. 100 ATTEMPTS)

Rank	Kicker, Years	FGM-FGA	FG%
1.	Chris Boswell, 2015-current	146-166	88.0
2.	Shaun Suisham, 2010–14	124-141	87.9
3.	Norm Johnson, 1995-98	105-127	82.7
4.	Jeff Reed, 2002-10	204-249	81.9
5.	Gary Anderson, 1982-94	309-395	78.2

Boswell became the sixth player in team history with at least 100 field goals made in Week 2 of 2019.

STEELERS ALL-TIME FIELD GOALS MADE LEADERS

Rank	Kicker, Years	FGM
1.	Gary Anderson, 1982–94	309
2.	Jeff Reed, 2002-10	204
3.	Chris Boswell, 2015-current	146
	Roy Gerela, 1971-78	146
5.	Shaun Suisham, 2010-14	124

- Boswell has registered 23 career games with three or more field goals made.
- Boswell has made all 31 of his field-goal attempts in his regular-season career against the Bengals.
- Boswell has connected on four or more field goals in a single game 10 times in his career.

RAY-RAY A GO-GO ON SPECIAL TEAMS

- WR Ray-Ray McCloud signed with the Steelers as a free agent on Aug. 21.
- McCloud played six games for the Carolina in 2019 where he returned eight kickoffs for 174 yards and 10 punts for 82 yards.
- As a rookie in 2018, McCloud played in 10 games with Buffalo and caught five passes for 36 yards.
- McCloud was orginally drafted by the Bills in the sixth round of the 2018 NFL Draft out of Clemson, where he played for three seasons (2015–17) and was named second team All-American as a punt returner in '17.

McCloud not only ranks fourth in the NFL in punt return average (10.3) but also ranks eighth in the League in kickoff return average (23.1).

NFL PUNT RETURN LEADERS IN 2020

Rank	Player, Team	NoYards	Avg.
1.	Gunner Olszewski, New England Patriots	20-346	17.3
2.	Hunter Renfro, Las Vegas Raiders	23-265	11.5
3.	Jakeem Grant, Miami Dolphins	29-330	11.4
4.	Ray-Ray McCloud, Pittsburgh Steelers	29-298	10.3
5.	Alex Erickson, Cincinnati Bengals	23-232	10.1
6.	Nyheim Hines, Indianapolis Colts	30-300	10.0
7.	Andre Roberts, Buffalo Bills	29-286	9.9
8.	Kalif Raymond, Tennessee Titans	23-208	9.0
9.	James Proche, Baltimore Ravens	23-198	8.6
10.	Nsimba Webster, Los Angeles Rams	25-185	7.4

NFL KICK RETURN LEADERS IN 2020

Rank	Player, Team	NoYards	Avg.
1.	Andre Roberts, Buffalo Bills	32-961	30.0
2.	Cordarrelle Patterson, Chicago Bears	35-1017	29.1
3.	Isaiah Rodgers, Indianapolis Colts	24-692	28.8
4.	Jamal Agnew, Detroit Lions	28-783	28.0
5.	Devin Duvernay, Baltimore Ravens	21-578	27.5
6.	Brandon Wilson, Cincinnati Bengals	24-629	26.2
7.	Tony Pollard, Dallas Cowboys	32-766	23.9
8.	Ray-Ray McCloud, Pittsburgh Steelers	28-646	23.1
9.	Dion Lewis, New York Giants	24-538	22.4
10.	Danny Johnson, Washington Football Team	26-573	22.0







Pittsburgh 22 **Cleveland 24**

2021 ///FIRSTENERGY STADIUM (11,989)



PITTSBURGH-It was the type of game during which Mason Rudolph and Josh Dobbs shared the quarterbacking chores in place of **Ben Roethlisberger** on the same series repeatedly.

When Roethlisberger, DT **Cam Heyward**, C **Maurkice Pouncey** and LB **T.J. Watt** are among those who don't even make the trip, what transpires is destined to be anything but typical.

The Browns' 24-22 victory over the Steelers on Sunday afternoon at FirstEnergy Stadium in Cleveland fit that description.

The Steelers took over at their 35-yard line trailing 24-16 with 3:37 left in regulation after stopping the Browns on downs. Rudolph then directed a seven-play, 65-yard drive in 2:14 that ended on a 2-yard touchdown pass to WR JuJu Smith-Schuster. But the two-point conversion attempt that would have tied the game ended on an incomplete pass to WR Chase Claypool.

The Browns recovered the subsequent onside kick and ran out the clock.

The Steelers concluded the regular season at 12-4. The Browns finished at 11-5.

Both teams advanced to the NFL playoffs, the Steelers as the AFC North Division champions and the AFC's No. 3 seed. The result of the game, combined with the outcomes of the Baltimore Ravens-Cincinnati Bengals and Buffalo Bills-Miami Dolphins contests, sets up a rematch between the Steelers and Browns at Heinz Field in the NFL's Wild Card Round next weekend. Date and time of the game have yet to be released.

Rudolph completed 22 of 39 passes for 315 yards with two touchdowns and an interception. Dobbs completed four of five passes for 2 yards and also ran twice for 20 yards. Claypool had five catches for 101 yards and a touchdown. The Steelers gained 394 total net yards to the Browns' 358.

Cleveland converted 50 percent of its third downs (6-for-12) to the Steelers' 47 percent (8-for-17) and had an edge in time of possession (32:10-27:50)

The Steelers sliced the Browns' 15-point lead to eight early in the fourth quarter. Rudolph found Claypool for a 28-yard touchdown on fourth-and-10 from the Browns' 28, a strike that concluded a 13-play, 75-yard march in 4:50. K **Matthew Wright's** extra point made it 24-16 Cleveland with 10:07 left in the fourth.

Cleveland turned an interception into a touchdown and a 15-point lead three seconds into the

final quarter. INDIVIDUAL STATISTICS							
RUSHING	CLE — N.Chubb 14-108; K.Hunt 10-37; B.Mayfield 6-44. PIT — J. Conner 9-37; J. Dobbs 2-20; A. McFarland 5-17; B. Snell Jr.; 3-10; M. Rudolph 1-1.						
PASSING	CLE – B.Mayfield 17-27-0, 196, 1TD. PIT – M. Rudolph 22-39-1, 315, 2TD.						
RECEIVING	CLE – J.Landry 5-51; A. Hooper 4-37, 1TD; R. Higgins 2-55; K. Hodge 2-25; D. Njoku 2-13; D. Peoples-Jones 1-11; K. Hunt 1-4. PIT – JuJu Smith-Schuster 6-65, 1TD; C. Claypool 5-101, 1TD; V. McDonald 5-33;						

J. Conner 5-25; Di. Johnson 3-96; R. McCloud 2-(-3).

Cornerback M.J. Stewart Jr. intercepted Rudolph on third-and-9 from the Steelers' 42 and returned the ball 30 yards to the Steelers' 20. The Browns found the end zone four plays later on wide receiver Jarvis Landry's 3-yard sweep. Kicker Cody Parkey's extra point made it 24-9 Cleveland with 14:57 left in the fourth.

The Browns increased a one-point, second-half lead to eight at 17-9 on a 2-yard touchdown pass from quarterback Baker Mayfield to tight end Austin Hooper and Parkey's extra point with 3:48 left in the third quarter. Mayfield scampered 28 yards to the Steelers' 16 during the eight-play, 76-yard drive in 4:41.

Wright's third field goal of the day and second from 46 yards out brought the Steelers to within 10-9 with 8:29 left in the third.

A 42-yard connection from Rudolph to Claypool on third-and-8 from the Steelers' 22-yard line extended the possession.

The Browns opened the scoring with a six-play, 85-yard drive for a touchdown on their first possession. Running back Nick Chubb went the final 47 yards on first-and-10 from the Steelers' 47-yard line. Parkey's extra point gave Cleveland a 7-0 lead with 9:29 left in the first guarter.

Parkey upped the Cleveland lead to 10-0 with a 23-yard field goal with 9:45 left in the second guarter. The Browns had achieved a first-and-goal from the Steelers' 4 but a pair of incompletions around a 1-yard loss by Chubb kept Cleveland out of the end zone.

The Steelers' first points came on a 29-yard field goal by Wright that cut the Browns' lead to 10-3 with 4:10 remaining prior to halftime. The splash play on their 11-play, 66-yard drive in 5:35 was a 41-yard completion from Rudolph to WR **Diontae Johnson** on third-and-11 from the Steelers' 34.

Another Wright field goal, this one from 46 yards out, drew the Steelers to within 10-6 with 1:06 remaining prior to the break. Another third-and-long conversion was critical on the eight-play, 48-yard drive in 1:18, a 26-yard completion from Rudolph to Smith-Schuster on third-and-9 from the Steelers' 42.

The Browns out-gained the Steelers in the first half, 195-183, but the Steelers converted five of 10 third downs (50 percent) and held the Brows to a 1-for-5 effort on third downs (20 percent) in the first two quarters.

GAME SUMMARY									
	1	2	3	4	F				
STEELERS (12-4)	0	6	3	13	22				
Browns (11-5)	7	3	7	7	24				

TEAM	Q	TIME	PLAY	DRIVE	SCORE
CLE	1	9:29	N.Chubb 47 yd. run (C.Parkey kick)	(6-85, 2:41)	0-7
CLE	2	9:45	C.Parkey 23 yd. Field Goal	(10-70, 4:20)	0-10
PIT	2	4:10	M.Wright 29 yd. Field Goal	(11-66, 5:35)	3-10
PIT	2	1:07	M.Wright 46 yd. Field Goal	(8-48, 1:18)	6-10
PIT	3	8:29	M.Wright 46 yd. Field Goal	(7-52, 2:51)	9-10
CLE	3	3:48	A.Hooper 2 yd. pass from B.Mayfield (C.Parkey kick)	(8-76, 4:41)	9-17
CLE	4	14:57	J.Landry 3 yd. run (C.Parkey kick)	(4-20, 1:34)	9-24
PIT	4	10:07	C.Claypool 28 yd. pass from M.Rudolph (M.Wright kick)	(13-75, 4:50)	16-24
PIT	4	1:23	J.Smith-Schuster 2 yd. pass from M.Rudolph (pass failed)	(7-65, 2:14)	22-24

TEAM STATISTICS					BROWNS	STARTER	S				STEELERS	STARTE	RS	
	Browns	Steelers	Offens	se		Defen	se		0ffen	se		Defen	se	
First Downs	18	21	WR	80	J.Landry	DE	92	C.Thomas	WR	13	J.Washington	DT	95	C. Wormley
3rd Down	8-17	6-12	LT	67	J.McCray	DT	65	L.Ogunjobi	LT	78	A.Villanueva	NT	94	T. Alualu
Total Net Yards	394	358	LG	75	J.Bitonio	DT	98	S.Richardson	LG	69	K. Dotson	DE	91	S. Tuitt
Off Plays	65	62	C	64	J.Tretter	DE	54	O.Vernon	C	60	J. Hassenauer	LOLB	92	O. Adeniyi
Avg Gain	6.1	5.8	RG	77	W.Teller	WILL	51	M.Wilson	RG	66	D.DeCastro	LILB	51	A. Williamson
Rushing Net	85	192	RT	74	C.Hubbard	MIKE	53	J.Schobert	RT	76	C. Okorafor	RLIB	98	V.Williams
Passing Net	309	166	TE	88	D.Harris	DB	38	T.Carrie	TE	89	V.McDonald	ROLB	56	A. Highsmith
Penalties (Yds)	2 (15)	4 (19)	WR	13	0.Beckham	CB	26	G.Williams	RB	30	J. Conner	LCB	21	S. Davis
Turnovers	1	0	QB	6	B.Mayfield	S	29	S.Redwine	WR	11	C. Claypool	SS	20	C. Sutton
Punts (Avg)	3 (43.3)	3 (46.3)	RB	24	N.Chubb	S	31	J.Burris	QB	2	M. Rudolph	FS	39	M.Fitzpatrick
TDs	2	3	TE	89	S.Carlson	CB	21	D.Ward	TE	87	K. Rader	RCB	22	S.Nelson
FGs	3-3	1-1												
TO Remain	1	3												
Time of Poss.	27:50	32:10												





STEELERS-BROWNS SERIES HISTORY

- Sunday's game will mark the 138th overall and 137th regular-season meeting between the Steelers and Browns.
- The Steelers own a 17.5-game advantage in the overall series (77-59-1) and a 15.5game lead in the regular-season series (75-59-1).
- Sunday's game will be the 68th time the two teams will meet in Cleveland where the Steelers lead the series, 38-28-1, and have won six of the last 10.
- Pittsburgh has won 22 of the last 27 meetings in the series.

INSIDE THE SERIES

Category	Record
Series History	Started in 1950
Overall	Steelers lead, 77-60-1
In Pittsburgh	Steelers lead, 49-21
At Cleveland	Browns lead, 38-29-1
Neutral	n/a
Overall Regular Season	Steelers lead 75-60-1
In Pittsburgh	Steelers lead, 49-21
At Cleveland	Browns lead, 38-29-1
Neutral	n/a
Streak	Browns won the last meeting
Last Regular-Season Game	L, 24-22 (Jan. 3, 2021 in Pittsburgh)
Postseason Series	Steelers lead, 2-0
In Pittsburgh	Steelers lead, 2-0
At Cleveland	n/a
Last Postseason Game	W, 36-33 (Jan. 5, 2003 in Pittsburgh)

2020 STATS COMPARISON

	Steelers	Browns
Total Games	16	16
Total Drives	189	165
Total Drives per Game	11.8	10.3
First downs	322	355
Rushing 1st downs	81	133
Passing 1st downs	206	195
1st downs from penalties	35	27
3rd down eff. (Made-Att-Pct)	97-230-42%	88-196-45%
4th down eff. (Made-Att-Pct)	10-19-53%	8-24-33%
Total Net Yards	5,354	5,913
Avg. Yards per Game	334.6	369.6
Total Plays	1,043	1,022
Yards per play	5.1	5.8
Net Yards Rushing	1351	2374
Rush Attempts	373	495
Yards per rush	3.62	4.80
Net Yards Passing	4003	3539
Sacks-Yards lost	14-126	26-162
Gross Yards	4129	3701
Comp-Att-Pct	428-656-65%	315-501-63%
Yards per pass	6.10	7.06
Interceptions thrown	11	8
Punts (Num-Yds)	77-3470	51-2244
Punts blocked	0	0
Net Punting Avg Yds	39.1	40.6
Gross Punting Avg Yds	45.1	44.0

	Steelers	Browns
Total Return Yds (no Kickoffs)	525	329
Punt Returns (Num-Yds)	37-356	24-115
Kickoff Returns (Num-Yds)	29-670	36-795
Int. Returns (Num-Yds)	18-169	11-214
Penalties-Yards	81-691	100-870
Turnovers	18	16
Fumbles lost	7	8
Interceptions thrown	11	8
Total Net Yards	5,354	5,913
Touchdowns	50	50
Rushing	12	21
Passing	35	27
Interceptions	3	2
Kickoff Returns	0	0
Fumble Returns	0	0
Punt Returns	0	0
Defensive/Special Teams TDs	3	2
Extra Points (Made-Att)	43-50	45-50
Kicking (Made-Att)	41-45	43-48
2Pt Conversions (Made-Att)	2-5	2-2
Safeties	1	2
Kickoffs (Num-EZ-TB)	88-62-45	84-60-45
Field Goals (Made-Att)	23-24	19-24
FGs Blocked - PATs Blocked	0-1	1-0
Goal to Go (Made-Att-Pct)	22-31-71%	26-32-81%
Red Zone (Made-Att-Pct)	33-52-63%	39-53-74%

@@Steelers

@Steelers



ALL-TIME SERIES RESULTS

Steelers lead series, 77-60-1 (H: 49-21, A: 28-39-1) Game# Day 2021-1-3 17 Sun L, 24-22 16 2020-10-18 W, 38-7 6 Sun 2019-12-1 13 W, 20-13 12 Sun 2019-11-14 A 11 10 L, 21-7 Thu 2018-10-28 8 Sun W, 33-18 2018-09-09 T 21-21 (OT) Sun 2017-12-31 17 16 W, 28-24 2017-09-10 Sun W, 21-18 2017-01-01 17 16 Sun W, 27-24 (OT) 2016-11-20 A 11 10 Sun W, 24-9 2016-01-03 A 17 16 Sun W, 28-12 2015-11-15 H 10 10 W, 30-9 Sun 2014-10-12 6 Sun L, 31-10 6 2014-09-07 W, 30-27 2013-12-29 H 17 W, 20-7 16 Sun 2013-11-24 12 11 Sun W, 27-11 2012-12-30 17 16 W, 24-10 Sun 2012-11-25 12 11 L, 20-14 17 2012-01-01 A 16 W, 13-9 Sun 2011-12-08 14 13 Thu W, 14-3 2011-01-02 17 16 Sun W, 41-9 2010-10-17 H 6 Sun W, 28-10 13 Thu 14 L, 13-6 2009-12-10 2009-10-18 6 Sun W, 27-14 2008-12-28 17 16 Sun W, 31-0 2008-09-14 A 2 2 Sun W, 10-6 2007-11-11 W, 31-28 10 9 2007-09-09 W, 34-7 Sun 2006-12-07 14 13 Thu W, 27-7 2006-11-19 11 10 Sun W, 24-20 2005-12-24 16 15 Sat W, 41-0 2005-11-13 10 Sun W, 34-21 2004-11-14 A 10 9 Sun W, 24-10 5 2004-10-10 W, 34-23 Sun 2003-11-23 12 11 Sun W, 13-6 2003-10-05 L, 33-13 Sun 2003-01-05 18 17 W, 36-33 Sun 2002-11-03 9 Sun W, 23-20 2002-09-29 4 W, 16-13 (OT) Sun 2002-01-06 17 16 W, 28-7 9 2001-11-11 A 8 Sun W, 15-12 (OT) 2000-10-22 H 8 Sun W, 22-0 2000-09-17 3 Sun L, 23-20 1999-11-14 H 10 9 Sun L, 16-15 1999-09-12 Sun W, 43-0 1995-11-26 13 12 Sun W, 20-17

ALL-TIME SERIES RESULTS

	s lead se	-				A: 28-39-1)
1995-11-13	Н	11	10	(111. 1	Mon	W, 20-3
1995-01-07	Н	19	17		Sat	W, 29-9
1994-12-18	Н	16	15		Sun	W, 17-7
1994-09-11	A	2	2		Sun	W, 17-10
1994-01-02	Н	18	16		Sun	W, 16-9
	A	8	7			-
1993-10-24	Н	17	16		Sun	L, 28-23
1992-12-27	A	6	5		Sun	W, 23-13
1992-10-11	Н	+			Sun	L, 17-9
1991-12-22		9	16		Sun	W, 17-10
1991-10-27	A	-	8		Sun	L, 17-14
1990-12-23	Н	16	15		Sun	W, 35-0
1990-09-09	A	1	1		Sun	L, 13-3
1989-10-15	A	6	6		Sun	W, 17-7
1989-09-10	Н	1	1		Sun	L, 51-10
1988-11-20	Α	12	12		Sun	L, 27-7
1988-10-02	H	5	5		Sun	L, 23-9
1987-12-26	H	16	15		Sat	L, 19-13
1987-09-20	A	2	2		Sun	L, 34-10
1986-11-23	A	12	12		Sun	L, 37-31 (OT)
1986-10-05	Н	5	5		Sun	L, 27-24
1985-11-03	Н	9	9		Sun	W, 10-9
1985-09-16	А	2	2		Mon	L, 17-7
1984-12-09	Н	15	15		Sun	W, 23-20
1984-09-23	А	4	4		Sun	L, 20-10
1983-12-18	A	16	16		Sun	L, 30-17
1983-10-16	Н	7	7		Sun	W, 44-17
1983-01-02	Н	17	9		Sun	W, 37-21
1982-12-19	A	15	7		Sun	L, 10-9
1981-11-22	A	12	12		Sun	W, 32-10
1981-10-11	Н	6	6		Sun	W, 13-7
1980-11-16	Н	11	11		Sun	W, 16-13
1980-10-26	A	8	8		Sun	L, 27-26
1979-11-25	Н	13	13		Sun	W, 33-30 (OT)
1979-10-07	A	6	6		Sun	W, 51-35
1978-10-15	A	7	7		Sun	W, 34-14
1978-09-24	Н	4	4		Sun	W, 15-9 (OT)
1977-11-13	Н	9	9		Sun	W, 35-31
1977-10-02	А	3	3		Sun	W, 28-14
1976-10-10	А	5	5		Sun	L, 18-16
1976-09-19	Н	2	2		Sun	W, 31-14
1975-12-07	Н	12	12		Sun	W, 31-17
1975-10-05	А	3	3		Sun	W, 42-6
1974-11-17	А	10	10		Sun	W, 26-16
1974-10-20	Н	6	6		Sun	W, 20-16
1973-11-25	А	11	11		Sun	L, 21-16
1973-09-23	Н	2	2		Sun	W, 33-6
1972-12-03	Н	12	12		Sun	W, 30-0

ALL-TIME SERIES RESULTS

Steelers	lead se	ries, 77-6	60-1 (H: 4	9-21, <i>A</i>	: 28-39-1)
1972-11-19	A	10	10	Sun	L, 26-24
1971-11-07	Н	8	8	Sun	W, 26-9
1971-10-10	A	4	4	Sun	L, 27-17
1970-11-29	Н	11	11	Sun	W, 28-9
1970-10-03	A	3	3	Sat	L, 15-7
1969-11-16	Н	9	9	Sun	L, 24-3
1969-10-18	A	5	5	Sat	L, 42-31
1968-11-17	Н	10	10	Sun	L, 45-24
1968-10-05	A	4	4	Sat	L, 31-24
1967-11-05	Н	8	8	Sun	L, 34-14
1967-10-07	A	4	4	Sat	L, 21-10
1966-11-06	Н	9	8	Sun	W, 16-6
1966-10-08	A	5	5	Sat	L, 41-10
1965-11-28	Н	11	11	Sun	L, 42-21
1965-10-09	A	4	4	Sat	L, 24-19
1964-11-01	Н	8	8	Sun	L, 30-17
1964-10-10	A	5	5	Sat	W, 23-7
1963-11-10	Н	9	9	Sun	W, 9-7
1963-10-05	A	4	4	Sat	L, 35-23
1962-11-25	A	11	11	Sun	L, 35-14
1962-10-28	Н	7	7	Sun	L, 41-14
1961-11-05	A	8	8	Sun	W, 17-13
1961-10-22	Н	6	6	Sun	L, 30-28
1960-11-20	Н	9	9	Sun	W, 14-10
1960-10-02	A	2	2	Sun	L, 28-20
1959-11-22	A	9	9	Sun	W, 21-20
1959-09-26	Н	1	1	Sat	W, 17-7
1958-10-19	A	4	4	Sun	L, 27-10
1958-10-05	Н	2	2	Sun	L, 45-12
1957-11-10	A	7	7	Sun	L, 24-0
1957-10-05	Н	2	2	Sat	L, 23-12
1956-10-28	A	5	5	Sun	W, 24-16
1956-10-06	Н	2	2	Sat	L, 14-10
1955-12-04	Н	11	11	Sun	L, 30-7
1955-11-20	A	9	9	Sun	L, 41-14
1954-12-12	A	12	12	Sun	L, 42-7
1954-10-17	Н	4	4	Sun	W, 55-27
1953-11-22	Н	9	9	Sun	L, 20-16
1953-11-08	A	7	7	Sun	L, 34-16
1952-11-16	A	8	8	Sun	L, 29-28
1952-10-04	Н	2	2	Sat	L, 21-20
1951-12-09	Н	11	11	Sun	L, 28-0
1951-10-21	A	4	4	Sun	L, 17-0
1950-10-29	A	7	7	Sun	L, 45-7
1950-10-07	Н	4	4	Sat	L, 30-17
					_ /









	STEELER	S VS. BRO		SUPEKLA	TIVES	
			ng Yards			
	Name	Date	Site	Game #	Week	Result
417	Ben Roethlisberger	10/18/2009	Н	6	6	W, 27-14
379	Ben Roethlisberger	11/15/2015	Н	10	10	W, 30-9
365	Ben Roethlisberger	9/7/2014	Н	1	1	W, 30-27
		Pass Co	mpletion	ıs		
30	Terry Bradshaw	11/25/1979	Н	13	13	W, 33-30
25	Neil O'Donnell	10/24/1993	A	7	8	L, 28-23
	Neil O'Donnell	10/11/1992	А	5	6	L, 17-9
	Ben Roethlisberger	11/19/2006	А	10	11	W, 24-20
		Pass A	ttempts			
45	Jim Finks	11/8/1953	A	7	7	L, 34-16
	Mark Malone	9/16/1985	A	2	2	L, 17-7
44	Terry Bradshaw	11/25/1979	Н	13	13	W, 33-30
	Jim Finks	11/16/1952	А	8	8	L, 29-28
	Ben Roethlisberger	11/19/2006	А	10	11	W, 24-20
		Passing T	ouchdov	vns		
4	Four times					
	Mos recently – Ben Roethlisberger	9/9/2007	A	1	1	W, 34-7
3	Nine times					
	Most recently – Landry Jones	12/31/2017	Н	16	17	W, 28-24
		Rushi	ng Yards			
223	Willie Parker	12/7/2006	Н	13	14	W, 27-7
200	John Henry Johnson	10/10/1964	Α	5	5	W, 23-7
163	Jerome Bettis	11/11/2001	А	8	9	W, 15-12
	1	Rushing	Attemp	ts		'
33	Jerome Bettis	10/22/2000	Н	7	8	W, 22-0
32	Barry Foster	12/18/1994	Н	15	16	W, 17-7
	Franco Harris	11/25/1979	Н	13	13	W, 33-30
	Willie Parker	12/7/2006	Н	13	14	W, 27-7
	I.	Rushing 1	ouchdo	wns		-
3	John Henry Johnson	10/10/1964	Α	5	5	W, 23-7
2	15 times					
	Most recently – James Conner	10/28/2018	Н	7	8	W, 33-18
	l	Rece	ptions			
13	Antonio Brown	1/3/2016	A	16	17	W, 28-12
11	Antonio Brown	9/10/2017	A	1	1	W, 21-18
10	Antonio Brown	11/15/2015	Н	10	10	W, 30-9
-	Dick Compton	10/7/1967	A	4	4	L, 21-10
			ing Yard			,
225	Buddy Dial	10/22/1961	Н	6	6	L, 30-28
235	1,	1,, 1,001	L **	1 -	1 -	_, 55 25
235 187	Antonio Brown	1/3/2016	Α	16	17	W, 28-12

	STEELER	S VS. BRO	WNS	SUPERL	ATIVES	
		Receiving	Touchd	owns		
3	Ray Mathews	10/17/1954	Н	4	4	W, 55-2
2	20 times					
	Most recently - Antonio Brown	10/28/2018	Н	7	8	W, 33-1
		Scrimm	age Yaı	ds		
235	Buddy Dial	10/22/1961	Н	6	6	L, 30-28
	Ray Mathews	10/17/1954	Н	4	4	W, 55-2
232	Franco Harris	11/25/1979	Н	13	13	W, 33-3
		All-Pur	ose Yaı	rds		
265	JuJu Smith-Schuster	12/31/2017	Н	16	17	W, 28-2
235	Buddy Dial	10/22/1961	Н	6	6	L, 30-28
232	Franco Harris	11/25/1979	Н	13	13	W, 33-3
		Ta	ckles			
14	James Farrior	11/23/2003	А	11	12	W, 13-6
12	James Farrior	11/19/2006	A	10	11	W, 24-2
	Vince Williams	9/9/2018	А	1	1	T, 21-21
		S	acks			
4.0	Jerrol Williams	12/22/1991	Н	16	17	W, 17-1
3.0	Three times					
	Most recently – T.J. Watt	9/9/2018	A	1	1	T, 21-21
		Inter	ception	s		
3	Three times					
	Most recently – Darren Perry	9/11/1994	A	2	2	W, 17-1
		Point	s Score	i		
55	10/17/1954		Н	4	4	W, 55-2
51	10/7/1979		А	6	6	W, 51-3
44	10/16/1983		Н	7	7	W, 44-1
		Fewest Po	ints All	owed		
0	Six times					
	Most recently - 12/28/2008		Н	17	16	W, 31-0
		Combir	ed Poir	nts		
86	10/7/1979		А	6	6	W, 51-3
82	10/17/1954		Н	4	4	W, 55-2
73	10/18/1969		A	5	5	L, 42-31
		Margin	of Victo	ory		
43	9/12/1999		А	1	1	W, 43-0
41	12/24/2005		А	16	15	W, 41-0
36	10/5/1975		А	3	3	W, 42-6
		Margin	of Defe	at		
51	9/10/1989		Н	1	1	L, 51-0
38	10/29/1950		А	7	7	L, 45-7
35	12/12/1954		А	12	12	L, 42-7

y @Steelers
 y @SteelersPRDept
 f /Steelers
 Q @Steelers
 ♣ @Steelers



LB MARCU	S ALLEN						
Date	Result	Tot.	Solo	Ast.	Sack	TFL	FF/FR
1/3/2021	L, 24-22 (A)	7	6	1	0.0-0	1	0/0
TOTALS	0-1	7	6	1	0.0-0	1	0/0
DE TYSON	ALUALU						
Date	Result	Tot.	Solo	Ast.	Sack	TFL	FF/FR
11/21/2010	W, 24-20 (H)	2	2	0	1.0-7	1	0/0
11/20/2011	L, 14-10 (A)	3	1	2	0.5-3.5	0	0/0
12/1/2013	W, 32-28 (A)	1	1	0	0.0-0	1	0/0
9/10/2017	W, 21-18 (A)	5	2	3	0.0-0	0	0/0
12/31/2017	W, 28-24 (H)	8	6	2	2.0-15	4	0/0
9/9/2018	T, 21-21 (A)	1	0	1	0.0-0	0	0/0
10/28/2018	W, 33-18 (H)	1	1	0	0.0-0	1	0/0
11/14/2019	L, 21-7 (A)	4	2	2	0.0-0	2	0/0
12/1/2019	W, 20-13 (H)	4	2	2	0.0-0	0	0/0
10/18/2020	W, 38-7 (H)	2	1	1	0.0-0	0	0/0
1/3/2021	L, 24-22 (A)	3	1	2	0.0-0	0	0/0
TOTALS	7-3-1	34	19	15	3.5-25.5	9	0/0
K CHRIS B	OSWELL						
Date	Result	FGM	FGA	Lg.	XPM	XPA	Pts
11/15/2015	W, 30-9 (H)	3	3	34	1	2	10
01/03/2016	W, 28-12 (A)	2	3	39	2	2	8
11/20/2016	W, 24-9 (A)	3	3	33	1	1	10
01/01/2017	W, 27-24 (H)	0	0	0	3	3	3
09/10/2017	W, 21-18 (A)	0	0	0	3	3	3
12/31/2017	W, 28-24 (H)	0	0	0	4	4	4
09/09/2018	T, 21-21 (A)	0	1	0	3	3	3
10/28/2018	W, 33-18 (H)	1	1	42	4	4	7
11/14/2019	L, 21-7 (A)	0	1	0	1	1	1
12/1/2019	W, 20-13 (H)	2	2	39	2	2	8
10/18/2020	W, 38-7 (H)	1	1	35	5	5	8
TOTALS	9-1-1	12	15	42	29	30	65
LB DEVIN	BUSH						
Date	Result	Tot.	Solo	Ast.	Sack	TFL	FF/FR
11/14/2019		6	2	4	0.0-0	1	0/0
12/1/2019	W, 20-13 (H)	7	5	2	0.0-0	1	0/0
10/18/2020	W, 38-7 (H)	5	2	3	0.5-3.5	0	0/0
TOTALS	2-1	18	9	9	0.5-3.5	2	0/0
	CLAYPOOL			-		_	0,0
Date	Result	Tgt.	Rec.	Yds.	Avg.	Lg.	TD
10/18/2020	W, 38-7 (H)	4	4	74	18.5	36	0
		11	5	101	20.2	41	1
	/4-//IAI		1 2	101	20.2	1.77	1.
1/3/2021	L, 24-22 (A)		9	175	19.4	41	1
1/3/2021 TOTALS	1-1	15	9 Vds.	175	19.4	41 TD	1 1st
			9 Yds. 7	175 Avg. 3.5	19.4 Lg. 4	41 TD 1	1 1st

RB JAMES	CONNER						
Date	Result	Att.	Yds.	Avg.	Lg.	TD	1st
9/10/2017	W, 21-18 (A)	4	11	2.8	5	0	0
9/9/2018	T, 21-21 (A)	31	135	4.4	22	2	5
10/28/2018	W, 33-18 (H)	24	146	6.1	30	2	7
11/14/2019	L, 21-7 (A)	5	10	2.0	7	0	0
10/18/2020	W, 38-7 (H)	20	101	5.1	14	1	8
1/3/2021	L, 24-22 (A)	9	37	4.1	9	0	2
TOTALS	3-2-1	93	440	4.7	30	5	22
Date	Result	Tgt.	Rec.	Yds.	Avg.	Lg.	TD
9/10/2017	W, 21-18 (A)	0	0	0	0.0	0	0
9/9/2018	T, 21-21 (A)	6	5	57	11.4	19	0
10/28/2018	W, 33-18 (H)	6	5	66	13.2	14	0
11/14/2019	L, 21-7 (A)	2	1	6	6.0	6	0
10/18/2020	W, 38-7 (H)	1	1	1	1.0	1	0
1/3/2021	L, 24-22 (A)	8	5	25	5.0	11	0
TOTALS	3-2-1	21	15	144	10.8	19	0
S SEAN DA	VIS						
Date	Result	Tot.	Solo	Ast.	Int.	PD	Sack
11/20/2016	W, 24-9 (A)	3	2	1	0-0	1	0.0-0
1/1/2017	W, 27-24 (H) OT	9	8	1	0-0	0	1.0-7
9/10/2017	W, 21-18 (A)	3	3	0	0-0	0	0.0-0
12/31/2017	W, 28-24 (H)	3	2	1	1-0	1	1.0-12
9/9/2018	T, 21-21 (A)	5	4	1	0-0	2	0.0-0
10/28/2018	W, 33-18 (H)	5	4	1	0-0	0	0.0-0
1/3/2021	L, 24-22 (A)	6	6	0	0-0	1	0.0-0
TOTALS	5-1-1	34	29	5	1-0	5	2.0-19
QB JOSHUA	A DOBBS						
Date	Result	A-C	Pct.	Yds.	TD-Int	Lg.	Rat.
1/3/2021	L, 24-22 (A)	5-4	80.0	2	0-0	3	79.2
					1		
IUIALS	∣ 0-1	5-4	80.0	2	0-0	_	_
TOTALS Date	0-1 Result	5-4 Att.	80.0 Yds.	2 Avg.	0-0 Lg.	3	79.2
Date	Result	Att. 2	80.0 Yds. 20	Avg.	0-0 Lg. 13	_	79.2 1st
	1	Att.	Yds.		Lg.	3 TD	79.2
Date 1/3/2021 TOTALS	Result L, 24-22 (A) 0-1	Att. 2	Yds. 20	Avg. 10.0	Lg. 13	3 TD 0	79.2 1st 2
Date 1/3/2021 TOTALS LB BUD DU	Result L, 24-22 (A) 0-1 PREE	Att. 2 2	Yds. 20 20	Avg. 10.0 10.0	Lg. 13 13	3 TD 0 0	79.2 1st 2 2
Date 1/3/2021 TOTALS LB BUD DU Date	Result L, 24-22 (A) 0-1 JPREE Result	Att. 2 2 Tot.	Yds. 20 20 Solo	Avg. 10.0 10.0 Ast.	Lg. 13 13 Sack	3 TD 0 0 TFL	79.2 1st 2 2 FF/FR
Date 1/3/2021 TOTALS LB BUD DU Date 11/15/2015	Result L, 24-22 (A) 0-1 IPREE Result W, 30-9 (H)	Att. 2 2 2 Tot. 3	Yds. 20 20 Solo 2	Avg. 10.0 10.0	13 13 Sack 0.0-0	3 TD 0 0	79.2 1st 2 2 2 FF/FR 0/0
Date 1/3/2021 TOTALS LB BUD DU Date	Result L, 24-22 (A) 0-1 JPREE Result	Att. 2 2 Tot.	Yds. 20 20 Solo	Avg. 10.0 10.0 Ast.	Lg. 13 13 Sack	3 TD 0 0 TFL 0	79.2 1st 2 2 FF/FR
Date 1/3/2021 TOTALS LB BUD DU Date 11/15/2015 1/3/2016 11/20/2016	Result L, 24-22 (A) 0-1 IPREE Result W, 30-9 (H) W, 28-12 (A)	Att. 2 2 2 Tot. 3 2	Yds. 20 20 Solo 2 2 0	Avg. 10.0 10.0 Ast. 1	Lg. 13 13 Sack 0.0-0 0.0-0	3 TD 0 0 TFL 0 0	79.2 1st 2 2 2 FF/FR 0/0 0/0
Date 1/3/2021 TOTALS LB BUD DU Date 11/15/2015 1/3/2016 11/20/2016 1/1/2017	Result L, 24-22 (A) 0-1 PREE Result W, 30-9 (H) W, 28-12 (A) W, 24-9 (A) W, 27-24 (H) OT	Att. 2 2 2 Tot. 3 2 0	Yds. 20 20 Solo 2 2	Avg. 10.0 10.0 Ast. 1 0 0	Lg. 13 13 Sack 0.0-0 0.0-0 0.0-0 1.0-7	3 TD 0 0 TFL 0 0 0	79.2 1st 2 2 2 FF/FR 0/0 0/0 0/0 1/0
Date 1/3/2021 TOTALS LB BUD DU Date 11/15/2015 1/3/2016 11/20/2016	Result L, 24-22 (A) 0-1 IPREE Result W, 30-9 (H) W, 28-12 (A) W, 24-9 (A) W, 27-24 (H) 0T W, 28-24 (H)	Att. 2 2 Tot. 3 2 0 7 0	Yds. 20 20 Solo 2 2 0 5	Avg. 10.0 10.0 Ast. 1 0 0 2	Lg. 13 13 Sack 0.0-0 0.0-0 0.0-0 1.0-7 0.0-0	3 TD 0 0 TFL 0 0 0 0 0 0 0 0	79.2 1st 2 2 2 FF/FR 0/0 0/0 0/0 1/0 0/0
Date 1/3/2021 TOTALS LB BUD DU Date 11/15/2015 1/3/2016 11/20/2016 1/1/2017 12/31/2017 9/9/2018	Result L, 24-22 (A) 0-1 IPREE Result W, 30-9 (H) W, 28-12 (A) W, 24-9 (A) W, 27-24 (H) 0T W, 28-24 (H) T, 21-21 (A)	Att. 2 2 Tot. 3 2 0 7 0 5	Yds. 20 20 Solo 2 2 0 5 0 0	Avg. 10.0 10.0 Ast. 1 0 0 2 0 1 1	Lg. 13 13 Sack 0.0-0 0.0-0 0.0-0 1.0-7 0.0-0 1.0-8	3 TD 0 0 0 TFL 0 0 0 0 0 1 1	79.2 1st 2 2 2 FF/FR 0/0 0/0 0/0 1/0 0/0 1/0
Date 1/3/2021 TOTALS LB BUD DU Date 11/15/2015 1/3/2016 11/20/2016 1/1/2017 12/31/2017 9/9/2018 10/28/2018	Result L, 24-22 (A) 0-1 PREE Result W, 30-9 (H) W, 28-12 (A) W, 24-9 (A) W, 27-24 (H) OT W, 28-24 (H) T, 21-21 (A) W, 33-18 (H)	Att. 2 2 Tot. 3 2 0 7 0 5 4	Yds. 20 20 20 50 0 4 1	Avg. 10.0 10.0 10.0 2 0 1 3	Lg. 13 13 13 Sack 0.0-0 0.0-0 0.0-0 1.0-7 0.0-0 1.0-8 0.0-0	3 TD 0 0 0 TFL 0 0 0 0 0	79.2 1st 2 2 2 FF/FR 0/0 0/0 1/0 0/0 1/0 0/0
Date 1/3/2021 TOTALS LB BUD DU Date 11/15/2015 1/3/2016 11/20/2016 1/1/2017 12/31/2017 9/9/2018 10/28/2018 11/14/2019	Result L, 24-22 (A) 0-1 PREE Result W, 30-9 (H) W, 28-12 (A) W, 24-9 (A) W, 27-24 (H) OT W, 28-24 (H) T, 21-21 (A) W, 33-18 (H) L, 21-7 (A)	Att. 2 Tot. 3 2 0 7 0 5 4 4	Yds. 20 20 Solo 2 2 0 5 0 4	Avg. 10.0 10.0 10.0 2 0 1 3 2 2	Lg. 13 13 Sack 0.0-0 0.0-0 0.0-0 1.0-7 0.0-0 1.0-8 0.0-0 0.0-0	3 TD 0 0 0 TFL 0 0 0 0 0 1 0.2	79.2 1st 2 2 2 FF/FR 0/0 0/0 1/0 0/0 1/0 0/0 0/0 0/0
Date 1/3/2021 TOTALS LB BUD DU Date 11/15/2015 1/3/2016 11/20/2016 1/1/2017 12/31/2017 9/9/2018 10/28/2018	Result L, 24-22 (A) 0-1 PREE Result W, 30-9 (H) W, 28-12 (A) W, 24-9 (A) W, 27-24 (H) OT W, 28-24 (H) T, 21-21 (A) W, 33-18 (H)	Att. 2 2 Tot. 3 2 0 7 0 5 4	Yds. 20 20 20 50 0 4 1 2	Avg. 10.0 10.0 10.0 2 0 1 3	Lg. 13 13 13 Sack 0.0-0 0.0-0 0.0-0 1.0-7 0.0-0 1.0-8 0.0-0	3 TD 0 0 0 TFL 0 0 0 0 0	79.2 1st 2 2 2 FF/FR 0/0 0/0 1/0 0/0 1/0 0/0



TE ERIC E	BRON						
Date	Result	Tgt.	Rec.	Yds.	Avg.	Lg.	TD
11/12/2017	W, 38-24 (H)	3	2	39	19.5	T29	1
10/18/2020	W, 38-7 (H)	4	2	9	4.5	7	0
TOTALS	2-0	7	4	48	12.0	T29	1
S TERREL	L EDMUNDS						
Date	Result	Tot.	Solo	Ast.	Int.	PD	FF/FR
9/9/2018	T, 21-21 (A)	0	0	0	0-0	1	0/0
10/28/2018	W, 33-18 (H)	4	3	1	0-0	0	0/0
11/14/2019	L, 21-7 (A)	3	3	0	0-0	0	0/0
12/1/2019	W, 20-13 (H)	6	4	2	0-0	0	0/0
10/18/2020	W, 38-7 (H)	2	1	1	0-0	1	0/0
TOTALS	3-1-1	15	11	4	0-0	2	0/0
RB TREY	EDMUNDS						
Date	Result	Att.	Yds.	Avg.	Lg.	TD	1st
11/14/2019	L, 21-7 (A)	3	11	3.7	9	0	0
TOTALS	0-1	3	11	3.7	9	0	0
Date	Result	Tgt.	Rec.	Yds.	Avg.	Lg.	TD
11/14/2019	L, 21-7 (A)	3	3	27	9.0	11	0
TOTALS	0-1	3	3	27	9.0	11	0
S MINKAH	I FITZPATRI(CK					
Date	Result	Tot.	Solo	Ast.	Int.	PD	FF/FR
11/14/2019	L, 21-7 (A)	2	0	2	0-0	0	0/0
12/1/2019	W, 20-13 (H)	3	2	1	0-0	1	0/0
10/18/2020	W, 38-7 (H)	1	0	1	1-33 (TD)	1	0/0
1/3/2021	L, 24-22 (A)	5	4	1	0-0	1	0.0
TOTALS	2-2	11	6	5	1-33 (TD)	3	0/0
CB JOE HA	ADEN				(-)		
Date	Result	Tot.	Solo	Ast.	Int.	PD	FF/FR
9/10/2017	W, 21-18 (A)	6	4	2	0-0	1	0/0
12/31/2017	W, 28-24 (H)	2	2	0	0-0	1	0/0
9/9/2018	T, 21-21 (A)	3	2	1	0-0	1	0/0
10/28/2018	W, 33-18 (H)	3	3	0	1-0	2	0/0
			_	_	1	1.	0.10
11/14/2019	L, 21-7 (A)	3	3	0	0-0	0	0/0
11/14/2019 12/1/2019	, , ,	3	3 2	0	1-16	1	0/0
	L, 21-7 (A)			ļ -		ļ -	

DT CAME	ON HEYWAR						
Date	Result	Tot.	Solo	Ast.	Sack	TFL	FF/FR
12/8/2011	W, 14-3 (H)	0	0	0	0.0-0	0	0/0
1/1/2012	W, 13-9 (A)	0	0	0	0.0-0	0	0/0
11/25/2012	L, 20-14 (A)	1	1	0	0.0-0	0	0/0
12/30/2012	W, 24-10 (H)	4	1	3	0.5-2	0	0/0
11/24/2013	W, 27-11 (A)	2	1	1	1.0-7	1	0/1
12/29/2013	W, 20-7 (H)	3	2	1	1.0-7	2	0/0
9/7/2014	W, 30-27 (H)	4	3	1	1.0-6	2	0/0
10/12/2014	L, 31-10 (A)	4	2	2	1.0-7	1	0/0
11/15/2015	W, 30-9 (H)	3	2	1	1.0-3	2	0/0
1/3/2016	W, 28-12 (A)	1	1	0	0.0-0	0	0/0
9/10/2017	W, 21-18 (A)	3	1	2	1.0-4	1	0/0
9/9/2018	T, 21-21 (A)	7	5	2	1.0-11	1	0/0
10/28/2018	W, 33-18 (H)	1	0	1	0.0-0	0	0/0
11/14/2019	L, 21-7 (A)	6	5	1	0.0-0	1	0/0
12/1/2019	W, 20-13 (H)	6	3	3	0.5-1	1	0/1
10/18/2020	W, 38-7 (H)	8	6	2	0.0-0	1	0/0
TOTALS	12-3-1	53	33	20	8.0-48	13	0/2
	HIGHSMITH	33	33		0.0	15	V/ E
Date	Result	Tot.	Solo	Ast.	Sack	TFL	FF/FR
1/3/2021	L, 24-22 (A)	9	6	3	1.0-10	1	0/0
TOTALS	0-1	9	6	3	1.0-10	1	0/0
CB MIKE I	-		·		110 10	•	0,0
Date	Result	Tot.	Solo	Ast.	Int.	PD	FF/FR
9/10/2017	W, 21-18 (A)	2	2	0	0-0	0	0/0
12/31/2017	W, 28-24 (H)	4	3	1	0-0	1	0/0
9/9/2018	T, 21-21 (A)	3	3	0	0-0	2	0/0
10/28/2018	W, 33-18 (H)	4	3	1	0-0	1	0/0
11/14/2019	L, 21-7 (A)	3	3	0	0-0	1	0/0
12/1/2019	W, 20-13 (H)	5	3	2	0-0	2	0/0
10/18/2020	W, 38-7 (H)	-	-	-	-	_	-
1/3/2021	L, 24-22 (A)	1	1	0	0-0	0	0/0
TOTALS	4-1-1	22	18	4	0-0	7	0/0
	AE JOHNSON		10	•		,	6,6
Date	Result	Tgt.	Rec.	Yds.	Avg.	Lg.	TD
11/14/2019	L, 21-7 (A)	4	2	17	8.5	13	0
12/1/2019	W, 20-13 (H)	5	1	14	14.0	14	0
10/18/2020	W, 38-7 (H)	-	-	-	-	-	-
1/3/2021	L, 24-22 (A)	4	3	96	32.0	T47	0
TOTALS	1-2	13	6	127	21.2	T47	0
Date	Result	PR	Yds.	Avg.	Lg.	TD	FC
11/14/2019	L, 7-21 (A)	1	10	10.0	10	0	1
12/1/2019	W, 20-13 (H)	2	14	7.0	13	0	0
10/18/2020	W, 38-7 (H)	-	-	-	-	-	-
TOTALS	1-1	3	24	8.0	13	0	1
IVIAL	1	J	47	0.0	1.5		



TE VANCE	MCDONALD						
Date	Result	Tgt.	Rec.	Yds.	Avg.	Lg.	TD
9/10/2017	W, 21-18 (A)	1	0	0	0.0	0	0
12/31/2017	W, 28-24 (H)	2	1	5	5.0	5	0
10/28/2018	W, 33-18 (H)	3	3	47	15.7	22	0
11/14/2019	L, 21-7 (A)	7	3	33	11.0	22	0
12/1/2019	W, 20-13 (H)	3	3	21	7.0	12	0
10/18/2020	W, 38-7 (H)	-	-	_	-	-	-
1/3/2020	W, 24-22 (A)	6	5	33	6.6	14	0
TOTALS	4-2-0	22	15	139	9.3	22	0
CB STEVE							
Date	Result	Tot.	Solo	Ast.	Int.	PD	FF/FR
12/27/2015	W, 17-13 (H)	0	0	0	0-0	0	0/0
11/4/2018	W, 37-21 (A)	8	8	0	1-18	1	0/0
11/14/2019	L, 21-7 (A)	4	3	1	0-0	1	0/0
12/1/2019	W, 20-13 (H)	5	5	0	0-0	0	0/0
10/18/2020	W, 38-7 (H)	3	3	0	0-0	0	0/0
1/3/2021	L, 24-22 (A)	3	3	0	0-0	1	0/0
TOTALS	4-2	23	22	1	1-18	3	0/0
	DETHLISBERG			•	. 10	9	0,0
Date Date	Result	A-C	Pct.	Yds.	TD-Int	Lg.	Rat.
10/10/2004	W, 34-23 (H)	21-16	76.2	231	1-1	48	107.4
11/14/2004	W, 24-10 (A)	16-10	62.5	134	0-1	22	63.0
12/24/2005	W, 41-0 (A)	20-13	65.0	226	1-0	46	120.0
11/19/2006	W, 24-20 (A)	44-25	56.8	272	2-3	23	61.9
12/7/2006	W, 27-7 (H)	21-11	52.4	225	1-0	49T	106.3
9/9/2007	W, 34-7 (A)	23-12	52.2	161	4-0	40T	114.3
11/11/2007	W, 31-28 (H)	34-23	67.6	278	2-1	22	99.9
9/14/2008	W, 10-6 (A)	20-13	65.0	179	1-0	48	110.2
12/28/2008	W, 31-0 (H)	14-9	64.3	110	0-1	24	58.6
10/18/2009	W, 27-14 (H)	35-23	65.7	417	2-1	52T	113.6
12/10/2009	L, 13-6 (A)	32-18	56.3	201	0-0	24	75.1
10/17/2010	W, 28-10 (H)	27-16	59.3	257	3-1	50	112.7
1/2/2011	W, 41-9 (A)	22-15	68.2	280	2-0	56T	141.3
12/8/2011	W, 14-3 (H)	21-16	76.2	280	2-1	79T	129.6
1/1/2012	W, 13-9 (A)	40-23	57.5	221	0-0	40	73.0
12/30/2012	W, 24-10 (H)	23-15	65.2	134	3-0	16	120.3
11/24/2013	W, 27-11 (A)	34-22	64.7	217	2-0	41T	102.2
12/29/2013	W, 20-7 (H)	31-19	61.3	179	1-2	24	61.1
9/7/2014	W, 30-27 (H)	34-23	67.6	365	1-1	41	100.7
10/12/2014	L, 31-10 (A)	42-21	50.0	228	1-1	26T	64.4
11/15/2015	W, 30-9 (H)*	33-22	66.7	379	3-1	64	123.2
1/3/2016	W, 28-12 (A)	36-24	66.7	349	3-2	66	97.1
11/20/2016	W, 24-9 (A)	36-23	63.9	167	0-0	21	74.7
9/10/2017	W, 21-18 (A)	36-24	66.7	263	2-1	50	95.0
9/9/2018	T, 21-21 (A)	41-23	56.1	335	1-3	67	60.5
10/28/2018	W, 33-18 (H)	36-24	66.7	257	2-1	43T	94.3
10/18/2020	W, 38-7 (H)	22-14	63.6	162	1-0	36	100.9
TOTALS	23-2-1*	794-497	62.6	6,507	41-22	79T	94.1
		1 1 1		0,507		1	

QB MASON							
Date	Result	A-C	Pct.	Yds.	TD-Int	Lg.	Rat.
11/14/2019	L, 21-7 (A)	44-23	52.3	221	1-4	22	36.3
10/18/2020	W, 38-7 (H)	1-1	1.000	6	0-0	6	91.7
1/3/2021	L, 24-22 (A)	39-22	56.4	315	2-1	T47	89.2
TOTALS	1-2	84-46	54.8	542	3-5	T42	61.7
RB JAYLE	N SAMUELS						
Date	Result	Att.	Yds.	Avg.	Lg.	TD	1st
10/28/2018	W, 33-18 (H)	4	17	4.3	7	0	1
11/14/2019	L, 21-7 (A)	5	26	5.2	11	0	1
12/1/2019	W, 20-13 (H)	7	32	4.6	14	1	2
TOTALS	2-1	16	75	4.7	11	1	4
Date	Result	Tgt.	Rec.	Yds.	Avg.	Lg.	TD
10/28/2018	W, 33-18 (H)	0	0	0	0.0	0	0
11/14/2019	L, 21-7 (A)	6	5	19	3.8	10	1
12/1/2019	W, 20-13 (H)	2	2	22	11.0	15	0
TOTALS	2-1	8	7	41	5.6	15	1
WR JUJU	SMITH-SCHU	STER					
Date	Result	Tgt.	Rec.	Yds.	Avg.	Lg.	TD
9/10/2017	W, 21-18 (A)	0	0	0	0.0	0	0
12/31/2017	W, 28-24 (H)	10	9	143	15.9	46	1
9/9/2018	T, 21-21 (A)	8	5	119	23.8	67	0
10/28/2018	W, 33-18 (H)	6	4	33	8.3	19	0
11/14/2019	L, 21-7 (A)	4	2	21	10.5	16	0
10/18/2020	W, 38-7 (H)	4	2	6	3.0	5	0
1/3/2021	L, 24-22 (A)	8	6	65	10.8	26	1
TOTALS	4-2-1	40	28	387	13.8	67	2
	SNELL JR.					-	
Date	Result	Att.	Yds.	Avg.	Lg.	TD	1st
12/1/2019	W, 20-13 (H)	16	63	3.9	14	1	4
10/18/2020	W, 38-7 (H)	6	17	2.8	5	1	2
TOTALS	2-0	22	80	3.6	14	2	6
Date	Result	Tgt.	Rec.	Yds.	Avg.	Lg.	TD
12/1/2019	W, 20-13 (H)	1	1	4	4.0	4	0
10/18/2020	W, 38-7 (H)	1	1	4	4.0	4	0
TOTALS	2-0	2	2	8	4.0	4	0
DE STEPH		_	_			•	
Date	Result	Tot.	Solo	Ast.	Sack	TFL	FF/FR
9/7/2014	W, 30-27 (H)	0	0	0	0.0-0	0	0/0
10/12/2014	L, 31-10 (A)	1	0	1	0.0-0	0	0/0
11/15/2015	W, 30-9 (H)	2	2	0	1.0-8	1	0/0
1/3/2016	W, 28-12 (A)	4	3	1	2.0-16	2	0/0
11/20/2016	W, 24-9 (A)	5	4	1	2.0-10	2	0/0
9/10/2017	W, 24-9 (A)	1	1	0	0.0-0	1	0/0
12/31/2017	W, 28-24 (H)	5	3	2	0.0-0	1	0/0
1417114011	T, 21-21 (A)	4	4	0	0.0-0	0	0/0
9/9/2018	1 1, 4 1 4 1 1/1/	17		_		_	
9/9/2018	-	7	3	1 4	1 1 (1-13	1 1	1 (1/11
10/28/2018	W, 33-18 (H)	7	3	1	1.0-13	1	0/0
	-	7 4 3	3 3	1 0	1.0-13 0.5-3.5 1.0-4	0	0/0



	S WASHINGTO		D	V.I.			TD
Date	Result	Tgt.	Rec.	Yds.	Avg.	Lg.	TD
9/9/2018	T, 21-21 (A)	0	0	0	0.0	0	0
11/14/2019	L, 21-7 (A)	5	3	49	16.3	22	0
12/1/2019	W, 20-13 (H)	4	4	111	27.8	44	1
10/18/2020	W, 38-7 (H)	7	4	68	17.0	T28	1
TOTALS	2-1-1	16	11	228	20.7	44	2
LB T.J. W	ATT						
Date	Result	Tot.	Solo	Ast.	Sack	TFL	FF/FR
9/10/2017	W, 21-18 (A)	6	5	1	2.0-11	2	0/0
12/31/2017	W, 28-24 (H)	8	6	2	1.0-1	2	0/0
9/9/2018	T, 21-21 (A)	10	7	3	3.0-16	4	0/0
10/28/2018	W, 33-18 (H)	7	5	2	1.0-4	2	0/0
11/14/2019	L, 21-7 (A)	4	2	2	1.0-4	1	0/0
12/1/2019	W, 20-13 (H)	2	1	1	1.0-6	1	0/0
10/18/2020	W, 38-7 (H)	3	2	1	0.0-0	1	0/0
TOTALS	5-1-1	40	28	12	9.0-42	13	0/0
LB VINCE	WILLIAMS						
Date	Result	Tot.	Solo	Ast.	Sack	TFL	FF/FR
11/24/2013	W, 27-11 (A)	5	4	1	0.0-0	0	0/0
12/29/2013	W, 20-7 (H)	2	2	0	0.0-0	0	0/0
9/7/2014	W, 30-27 (H)	0	0	0	0.0-0	0	0/0
10/12/2014	L, 31-10 (A)	0	0	0	0.0-0	0	0/0
11/15/2015	W, 30-9 (H)	0	0	0	0.0-0	0	0/0
1/3/2016	W, 28-12 (A)	2	2	0	0.0-0	0	0/0
11/20/2016	W, 24-9 (A)	0	0	0	0.0-0	0	0/0
1/1/2017	W, 27-24 (H) OT	0	0	0	0.0-0	0	0/0
9/10/2017	W, 21-18 (A)	5	4	1	0.0-0	0	0/0
12/31/2017	W, 28-24 (H)	4	3	1	1.0-7	1	0/0
9/9/2018	T, 21-21 (A)	12	4	8	0.0-0	1	0/0
10/28/2018	W, 33-18 (H)	5	1	4	0.0-0	0	0/0
11/14/2019	L, 21-7 (A)	5	3	2	0.0-0	0	0/0
12/1/2019	W, 20-13 (H)	2	1	1	0.0-0	1	0/0
10/18/2020	W, 38-7 (H)	6	3	3	0.0-0	1	0/0
1/3/2021	L, 24-22 (A)	1	1	0	0.0-0	0	0/0
TOTALS	12-3-1	49	28	21	1.0-7	4	0/0
LB AVERY	WILLIAMSON				<u> </u>		
Date	Result	Tot.	Solo	Ast.	Sack	TFL	FF/FR
1/3/2021	L, 24-22 (A)	8	6	2	0.0-0	0	0/0
TOTALS	0-1	8	6	2	0.0-0	0	0/0



STEELERS NFL RANKINGS (1970-2020)

	OFFENSE			DEFENSE			TURNOVER
/ear	Total	Rushing	Passing	Total	Rushing	Passing	Ratio (Ranking)
970	20	12	18	14	12	17	-10
971	17	13	14t	18	5	26	+7
972	13	2	22	8	6	10	+22
973	11	8	15	4	5	5	+15
974	8	2	21	1	6	1	+7
975	7	2	14	4	8	4	+2
976	9	1	22	1	1	6	+15
977	4	7	5	7	5	12	-5
978	8t	14	12	3	2	12	+11
979	1	2	2	2	4	10	-10
980	6	15	6	12	7	22	-2
981	11	5	13	22	8	26	-5
982	8	8	17	17	1	23	0
983	22	4	27	3	7	5	+2
984	8	6t	15	5	4	15	+2 (11)
985	13	13	13	6	12	2	-1
986 986	20	7	24	18	15	18	-3 (16)
987	25	,	28	13		23	
	15	5			4	27	+11 (4t)
988		6	21	28	14		-6 (22t)
989	28	18	28	19	19t	16	+11 (3t)
990	22	13	25	1	11	1	+10 (5)
991	20	17	18	22	11	26	0 (11t)
992	9	4	21	13	17t	8	+11 (2)
993	7	6	13	3	3	15	+11 (3t)
994	13	1	23	2	7	3	+14 (1)
995	6	12	8	3	2	6	0 (14t)
996	15	2	27	2	3	5	+7 (7t)
997	6	1	23	6	1	18	+1 (14)
998	25	7	29	12	13	18	-3 (18)
999	22	10	26	11	26	4	+3 (12t)
000	18	4	29	7	12	9	+14 (6)
001	3	1	21	1	1	4	+7 (9t)
002	4	9	7	3	1	20	0 (15t)
2003	22	31	14	9	12	11	-3 (21)
004	16	2	28	1	1	4	+11 (5t)
005	15	5	24	4	3	16	+7 (9t)
2006	7	10	9	9	3	20	-8 (27t)
2007	17	3	22	1	3	3	+3 (12)
2008	22	23	17	1	2	1	+4 (11t)
2009	7	19	9	5	3	16	-3 (20)
2010	14	11	14	2	1	12	+17 (2)
011	12	14	10	1	8	1	-13 (28t)
012	21	26	14	1	2	1	-10 (24t)
013	20	27t	12	13	21	9	-4 (20t)
014	2	16	2	18	6	27	0 (16t)
015	3	16	3	21	5	30	+2 (16)
016	7	14	5t	12	13	16	+5 (9t)
017	3	20	3	5	10	5	+2 (14)
018	4	31	2	6	6	10	-11 (28)
019	30	29	31	5	14	3	+8 (7)
	24t	32	15	3	11	3	+9 (3t)



STEELERS IN DOMES SINCE 1970 (38-30)

ASTR	DDOME	KINGDO	ME	SILVER	DOME	METRO	DDOME	SUPERI	OOME	LUCAS STADIU	
Year	Result	Year	Result	Year	Result	Year	Result	Year	Result	Year	Result
1970	W (7-3)	1981	L (24-21)	1983	L (45-3)	1986	L (31-7)	1981	W (20-6)	1984	L (17-16)
1971	L (29-3)	1982	L (16-0)	1989	W (22-3)	1993	W (45-17)	1984	L (27-24)	1991	W (21-3)
1972	W (9-3)	1983	W (27-21)	1998	L (19-16, OT)	2005	W (18-3)	1990	W (9-6)	2005	L (26-7)
1973	W (36-7)	1986	L (30-0)		Record: 1-2		Record: 2-1	2002	L (32-29)	^2005	W (21-18)
1974	W (13-7)	1993	L (16-6)					2010	L (20-10)	2011	W (23-20)
1975	W (32-9)		Record: 1-4					2018	L (31-28)	2016	W (28-7)
1976	W (21-0)								Record: 2-4	2017	W (20-17)
1977	L (27-10)										Record: 5-2
1978	W (13-3)										
1979	L (20-17)										
1980	L (6-0)										
1981	L (21-20)										
1982	W (24-10)										
1983	W (40-28)										
1984	L (23-20, OT)										
1985	W (30-7)										
1986	W (22-16, OT)										
1987	L (24-16)										
1988	W (37-24)										
1989	L (27-0)										
^1989	W (26-23, OT)										
1990	L (34-14)										
1991	L (31-6)										
1992	W (29-24)										
1993	L (23-3)										
1994	W (12-9, OT)										
1995	W (34-17)										
1996	L (23-13)										
	Record: 16-12										
GEORG	SIA DOME	EDWAR DOME*	D JONES	FORD F	IELD	NRG ST	TADIUM***	UNIV. O STADIU		AT&T S	TADIUM
Year	Result	Year	Result	Year	Result	Year	Result	Year	Result	Year	Result
1996	W (20-17)	2007	W (41-24)	+2005	W (21-10)	2005	W (27-7)	2007	L (21-14)	#2010	L (31-25)
2006	L (41-38, OT)	2015	W (12-6)	2009	W (28-20)	2011	L (17-10)	2011	W (32-20)	2012	L (27-24, OT)
2014	W (27-20)		Record: 2-0	2017	W (20-15)	2017	W (34-6)	2019	W (23-17)		Record: 0-2
					1	_				1	

^{*}The Colts formerly played at the RCA Dome (1984-2008), which was originally named the Hoosier Dome (switched names in 1994).

Record: 3-0

Record: 2-1

Record: 2-1

Record: 2-1

 $[\]hbox{**The Edward Jones Dome was formerly the TWA Dome and the Dome at America's Center (switched names in 2002).}$

^{**}NRG Stadium was formerly Reliant Stadium (switched names in 2014).

[^]Playoff Game

⁺Super Bowl XL

[#] Super Bowl XLV



RUSHING COMBINATIONS (1969-2020)

Year	Player	Att.	Yds.	Avg.	TD	Long
2020	James Conner	169	721	4.3	6	59
2020	Benny Snell	111	368	3.3	4	30
	Total	280	1,089	3.9	10	59
2019	James Conner	116	464	4.0	4	25
2017	Benny Snell Jr.	108	426	3.9	2	23
	Total	224	890	4.0	6	25
2018	James Conner	215	973	4.5	12	30
2010	Jaylen Samuels	56	256	4.6	0	25
	Total	271	1,229	4.5	12	30
2017	Le'Veon Bell	321	1,291	4.0	9	27
2017	James Conner	32	144	4.5	0	23
	Total	353	1,435	4.1	9	27
2016	Le'Veon Bell	261	1,268	4.9	7	44
2010	DeAngelo Williams	98	343	3.5	4	17
	Total	359	1,611	4.5	11	44
2015	DeAngelo Williams	200	907	4.5	11	55
2013	Le'Veon Bell	113	556	4.9	3	42
	Total	313	1,463	4.7	14	55
2014	Le'Veon Bell	290	1,361	4.7	8	81
2017	LeGarrette Blount	65	266	4.1	2	50
	Total	355	1,627	4.6	10	81
2013	Le'Veon Bell	244	860	3.5	8	43
2013	Jonathan Dwyer	49	197	4.0	0	30
	Total	293	1,057	3.6	8	43
2012	Jonathan Dwyer	156	623	4.0	2	34
2012	Isaac Redman	110	410	3.7	2	28
	Total	266	1,033	3.9	4	34
2011	Rashard Mendenhall	228	928	4.1	9	68
2011	Isaac Redman	110	479	4.4	3	27
	Total	338	1,407	4.2	12	68
2010	Rashard Mendenhall	324	1,273	3.9	13	50t
2010	Isaac Redman	52	247	4.8	0	23
	Total	376	1,520	4.0	13	50t
2009	Rashard Mendenhall	242	1,108	4.6	7	60
	Willie Parker	98	389	4.0	0	34
	Total	340	1,497	4.4	7	60
2008	Willie Parker	210	791	3.8	5	34t
	Mewelde Moore	140	588	4.2	5	32t
	Total	350	1,379	3.9	10	34t
2007	Willie Parker	321	1,316	4.1	2	32
	Najeh Davenport	107	499	4.7	5	45
	Total	428	1,815	4.2	7	45
2006	Willie Parker	337	1,494	4.4	13	76
	Najeh Davenport	60	221	3.7	1	48
	Total	397	1,715	4.3	14	76
2005	Willie Parker	255	1,202	4.7	4	80t
	Jerome Bettis	110	368	3.3	9	39
	Total	365	1,570	4.3	13	80t
2004	Jerome Bettis	250	941	3.8	13	29
	Duce Staley	192	830	4.3	1	38
	Total	442	1,771	4.0	14	38
2003	Jerome Bettis	246	811	3.3	7	21
	Amos Zereoue	132	433	3.3	2	22
	Total	378	1,244	3.3	9	22
2002	Amos Zereoue	193	762	3.9	4	42
	Jerome Bettis	187	666	3.6	9	41t
	Total	380	1,428	3.8	13	42
2001	Jerome Bettis	225	1,072	4.8	4	48
	Kordell Stewart	96	537	5.6	5	48t
	Total	321	1,609	5.0	9	48t

Year	Player	Att.	Yds.	Avg.	TD	Long
2000	Jerome Bettis	355	1,341	3.8	8	30
2000	Kordell Stewart	78	436	5.6	7	45t
	Total	433	1,777	4.1	15	45t
1999	Jerome Bettis	299	1,091	3.6	7	35
1777	Richard Huntley	93	567	6.1	5	52
	Total	392	1,658	4.2	12	52
1998	Jerome Bettis	316	1,185	3.8	3	42
1770	Kordell Stewart	81	406	5.0	2	56
	Total	397	1,591	4.1	5	56
1997	Jerome Bettis	375	1,665	4.4	7	34
1777	Kordell Stewart	88	476	5.4	11	74t
	Total	463	2,141	4.6	18	74t
1996	Jerome Bettis	320	1,431	4.5	11	50t
1770	Erric Pegram	97	509	5.2	1	27
	Total	417	1,940	4.6	12	50t
1995	Erric Pegram	213	813	3.8	5	38
כענו	Bam Morris	148	559	3.8	9	30t
	Total		_	3.8	14	38
1004		361	1,372			
1994	Barry Foster	216	851	3.9	5 7	29t
	Bam Morris	198	836	4.2		20
1003	Total	414	1,687	4.1	12	29t
1993	Leroy Thompson	205	763	3.7	3	36
	Barry Foster	177	711	4.0	8	38
	Total	382	1,474	3.8	11	38
1992	Barry Foster	390	1,690	4.3	11	69
	Leroy Thompson	35	157	4.5	1	25
	Total	425	1,847	4.3	12	69
1991	Merril Hoge	165	610	3.7	2	24
	Barry Foster	96	488	5.1	1	56t
	Total	261	1,098	4.2	3	56t
1990	Merril Hoge	203	772	3.8	7	41t
	Tim Worley	109	418	3.8	0	38
	Total	312	1,190	3.8	7	41t
1989	Tim Worley	195	770	3.9	5	38
	Merril Hoge	186	621	3.3	8	31
	Total	381	1,391	3.7	13	38
1988	Merril Hoge	170	705	4.1	3	20
	Warren Williams	87	409	4.7	0	33
	Total	257	1,114	4.3	3	33
1987	Earnest Jackson	180	696	3.9	1	39
	Frank Pollard	128	536	4.2	3	33
	Total	308	1,232	4.0	4	39
1986	Earnest Jackson	216	910	4.2	5	31
	Walter Abercrombie	214	877	4.1	6	38t
	Total	430	1,787	4.2	11	38t
1985	Frank Pollard	233	991	4.3	3	56
	Walter Abercrombie	227	851	3.8	7	32t
	Total	460	1,842	4.0	10	56
1984	Frank Pollard	213	851	4.0	6	52
	Walter Abercrombie	145	610	4.2	1	31
	Total	358	1,461	4.1	7	52
1983	Franco Harris	279	1,007	3.6	5	19
	Frank Pollard	135	608	4.5	4	32
	Total	414	1,615	3.9	9	32
1982	Franco Harris	140	604	4.3	2	21
.,,,,	Frank Pollard	62	238	3.8	2	18
	Total	202	842	4.2	4	21
	IVLAI	202			_	
1021		242	927	Δ 1	12	50
1981	Franco Harris Frank Pollard	242 123	987 570	4.1	8 2	50 29



RUSHING COMBINATIONS (1969-2020)

Year	Player	Att.	Yds.	Avg.	TD	Long
1980	Franco Harris	208	789	3.8	4	26
	Rocky Bleier	78	340	4.4	1	19
	Total	286	1,129	3.9	5	26
1979	Franco Harris	267	1,186	4.4	11	71t
	Sidney Thornton	118	585	5.0	6	75
	Total	385	1,771	4.6	17	75
1978	Franco Harris	310	1,082	3.5	8	37
	Rocky Bleier	165	633	3.8	5	24
	Total	475	1,715	3.6	13	37
1977	Franco Harris	300	1,162	3.9	11	61t
	Rocky Bleier	135	465	3.4	4	16
	Total	435	1,627	3.7	15	61t
1976	Franco Harris	289	1,128	3.9	14	30
	Rocky Bleier	220	1,036	4.7	5	28
	Total	509	2,164	4.3	19	30
1975	Franco Harris	262	1,006	3.8	10	36
	Rocky Bleier	140	528	3.8	2	17
	Total	402	1,534	3.8	12	36
1974	Franco Harris	208	1,006	4.8	5	54
	Rocky Bleier	88	373	4.2	2	18
	Total	296	1,379	4.6	7	54
1973	Franco Harris	188	698	3.7	3	35
	Preston Pearson	132	554	4.2	2	47
	Total	320	1,252	3.9	5	47
1972	Franco Harris	188	1,055	5.6	10	75t
	Frenchy Fuqua	150	665	4.4	4	47
	Total	338	1,720	5.1	14	75t
1971	Frenchy Fuqua	155	625	4.0	4	30
	Preston Pearson	131	605	4.6	2	27
	Total	286	1,230	4.3	6	30
1970	Frenchy Fuqua	138	691	5.0	7	85
	Preston Pearson	173	503	2.9	2	30
	Total	311	1,194	3.8	9	85
1969	Dick Hoak	151	531	3.5	2	13
	Earl Gros	116	343	3.0	4	16
	Total	267	874	3.3	6	16



RECEIVING COMBINATIONS (1969-2020)

Year	Player	Att.	Yds.	Avg.	TD	Long
2020	Diontae Johnson	88	923	10.5	7	46
	Chase Claypool	62	873	14.1	9	84t
	Total	150	1,796	12.0	16	84t
2019	Diontae Johnson	59	680	11.5	5	45t
	Jaylen Samuels	47	305	6.5	1	27
	Total	106	985	9.3	6	45t
2018	JuJu Smith-Schuster	111	1,426	12.8	7	97t
	Antonio Brown	104	1,297	12.5	15	78t
	Total	215	2,723	12.7	22	97t
2017	Antonio Brown	101	1,533	15.2	9	57
	Le'Veon Bell	85	655	7.7	2	42
	Total	186	2,188	11.8	11	57
2016	Antonio Brown	106	1,284	12.1	12	51
	Le'Veon Bell	75	616	8.2	2	32
	Total	181	1,900	10.5	14	51
2015	Antonio Brown	136	1,834	13.5	10	59
	Heath Miller	60	535	8.9	2	27
	Total	196	2,369	12.1	12	59
2014	Antonio Brown	129	1,698	13.2	13	63t
	Le'Veon Bell	83	854	10.3	3	38
	Total	212	2,552	12.0	16	63t
2013	Antonio Brown	110	1,499	13.6	8	56
20.5	Emmanuel Sanders	67	740	11.0	6	55t
	Total	177	2,239	12.6	14	55t
2012	Heath Miller	71	816	11.5	8	43
2012	Antonio Brown	66	787	11.9	5	60t
	Total	137	1,603	11.7	13	60t
2011	Mike Wallace	72	1,193	16.6	8	95t
2011	Antonio Brown	69		16.1	2	79t
	Total	141	1,108	16.3	10	95t
2010			2,301	_		
2010	Mike Wallace	60 59	1,257 755	21.0 12.8	10	56t 43
	Hines Ward					
2000	Total	119	2,012	16.9	15	56t
2009	Hines Ward	95	1,167	12.3	6	54
	Santonio Holmes	79	1,248	15.8	5	57
	Total	174	2,415	13.9	11	57
2008	Hines Ward	81	1,043	12.9	7	49
	Santonio Holmes	55	821	14.9	5	48
	Total	136	1,864	13.7	12	49
2007	Hines Ward	71	732	10.3	7	25
	Santonio Holmes	52	942	18.1	8	83
	Total	123	1,674	13.6	15	83
2006	Hines Ward	74	975	13.2	6	70t
	Santonio Holmes	49	824	16.8	2	67t
	Total	123	1,799	14.6	8	70t
2005	Hines Ward	69	975	14.1	11	85t
	Antwaan Randle El	35	558	15.9	1	63t
	Total	104	1,533	14.7	12	85t
2004	Hines Ward	80	1,004	12.6	4	58
	Antwaan Randle El	43	601	14.0	3	39
	Total	123	1,605	13.0	7	58
2003	Hines Ward	95	1,163	12.2	10	50
	Plaxico Burress	60	860	14.3	4	47
	Total	155	2,023	13.1	14	50
2002	Hines Ward	112	1,329	11.9	12	72t
	Plaxico Burress	78	1,325	17.0	7	62t
	Total	190	2,654	13.9	19	72t
2001	Hines Ward	94	1,003	10.7	4	34
2001	Plaxico Burress	66	1,003	15.3	6	43
	Total	160	2,011	15.3	10	43
	iviai	100	2,011	13.3	10	43

Year	Player	Att.	Yds.	Avg.	TD	Long
2000	Hines Ward	48	672	14.0	4	77t
	Bobby Shaw	40	672	16.8	4	45t
	Total	88	1,344	15.3	8	77t
1999	Troy Edwards	61	714	11.7	5	41
	Hines Ward	61	638	10.5	7	42
	Total	122	1,352	11.1	12	42
1998	Courtney Hawkins	66	751	11.4	1	53
.,,,	Charles Johnson	65	815	12.5	7	55t
	Total	131	1,566	11.9	8	55t
1997	Yancey Thigpen	79	1,398	17.7	7	69t
1777	Charles Johnson	46	568	12.3	2	49
	Total	125	1,966	15.7	9	69t
1996	Andre Hastings	72	739	10.3	6	38
1770	Charles Johnson	60	1,009	16.8	3	70t
	Total	132		13.2	9	70t
1005			1,747		5	
1995	Yancey Thigpen	85	1,307	15.4	_	43
	Andre Hastings	48	502	10.5	1	36
1001	Total	133	1,809	13.6	6	43
1994	John L. Williams	51	378	7.4	2	23
	Eric Green	46	618	13.4	4	46
	Total	97	996	10.3	6	46
1993	Eric Green	63	942	15.0	5	71t
	Dwight Stone	41	587	14.3	2	44
	Total	104	1,529	14.7	7	71t
1992	Jeff Graham	49	711	14.5	1	51
	Barry Foster	36	344	9.6	0	42
	Total	85	1,055	12.4	1	51
1991	Louis Lipps	55	671	12.2	2	35
	Merril Hoge	49	379	7.7	2	25
	Total	104	1,050	10.1	3	35
1990	Louis Lipps	50	682	13.6	3	37
	Merril Hoge	40	342	8.6	3	27
	Total	90	1,024	11.4	6	37
1989	Louis Lipps	50	944	18.9	5	79t
	Rodney Carter	38	267	7.0	3	22t
	Total	88	1,211	13.7	8	79t
1988	Louis Lipps	50	973	19.5	5	89t
	Merril Hoge	50	487	9.7	3	40
	Total	100	1,460	14.6	8	89t
1987	John Stallworth	41	521	12.7	2	45
1707	Walter Abercrombie	24	209	8.7	0	24
	Total	65	730	11.2	2	45
1986	Walter Abercrombie	47	395	8.4	2	27
1700	Louis Lipps	38	590	15.5	2	48
	Total	85	985	11.6	4	48
1985	John Stallworth	75	937	12.5	5	41
. 703	Louis Lipps	59	1,134	19.2	12	51
	Total	134	2,071	15.5	17	51
1984	John Stallworth	80		_	11	51
1704		45	1,395	17.4	9	80t
	Louis Lipps		860	19.1	_	
1003	Total	125	2,255	18.0	20	80t
1983	Calvin Sweeney	39	577	14.8	5	42
	Bennie Cunningham	35	442	12.6	3	25
	Total	74	1,019	13.8	8	42
1982	Franco Harris	31	249	8.0	0	20
	John Stallworth	27	441	16.3	7	74t
	Total	58	690	11.9	7	74t
1981	John Stallworth	63	1,098	17.4	5	55
	Bennie Cunningham	41	574	14.0	3	30
	Total	104	1,672	16.1	8	55



RECEIVING COMBINATIONS (1969-2020)

Year	Player	Att.	Yds.	Avg.	TD	Long
1980	Lynn Swann	44	710	16.1	7	68t
	Jim Smith	37	711	19.2	9	45t
	Total	81	1,421	17.5	16	68t
1979	John Stallworth	70	1,183	16.9	8	65t
	Lynn Swann	41	808	19.7	5	65
	Total	111	1,991	17.9	13	65t
1978	Lynn Swann	61	880	14.4	11	62
	John Stallworth	41	798	19.5	9	70
	Total	102	1,678	16.5	20	70
1977	Lynn Swann	50	789	15.8	7	47
	John Stallworth	44	784	17.8	7	49t
	Total	94	1,573	16.7	14	49t
1976	Lynn Swann	28	516	18.4	3	47
	Rocky Bleier	24	294	12.3	0	32
	Total	52	810	15.6	3	47
1975	Lynn Swann	49	781	15.9	11	43t
	Franco Harris	28	214	7.6	1	44t
	Total	77	995	12.9	12	44t
1974	Frank Lewis	30	365	12.2	4	31t
	Franco Harris	23	200	8.7	1	31t
	Total	53	565	10.7	5	31t
1973	Ron Shanklin	30	711	23.7	10	67
	Frank Lewis	23	409	17.8	3	53t
	Total	53	1,120	21.1	13	67
1972	Ron Shanklin	38	669	17.6	3	57t
	Frank Lewis	27	391	14.5	5	52
	Total	65	1,060	16.3	8	57t
1971	Ron Shanklin	49	652	13.3	6	42
	Frenchy Fuqua	49	427	8.7	1	40
	Total	98	1,079	11.0	7	42
1970	Ron Shanklin	30	691	23.0	4	81
	Dave Smith	30	458	15.3	2	87
	Total	60	1,149	19.2	6	87
1969	Roy Jefferson	67	1,079	16.1	9	63
	J.R. Wilson	20	373	18.7	0	52
	Total	87	1,452	16.7	9	63

www.steelers.com

Year

Player

Record



REGULAR-SEASON STARTING OB RECORD (1969-2020) AFC WILD CARD - STEELERS VS. BROWNS | 73 Year Player Record 1969 Terry Hanratty 0-5 2-4 1970 Terry Hanratty 3-5 Terry Bradshaw Terry Hanratty 1971 1-0 Terry Bradshaw 5-8 1972 Terry Bradshaw 11-3 1973 Terry Hanratty 2-2 Terry Bradshaw 8-1 Joe Gilliam 0-1 1974 Terry Hanratty 1-0 Terry Bradshaw 5-2 Joe Gilliam 4-1-1 1975 12-2 Terry Bradshaw 4-4 1976 Terry Bradshaw Mike Kruczek 6-0 1977 Terry Bradshaw 9-5 1978 Terry Bradshaw 14-2 1979 Terry Bradshaw 12-4 1980 Terry Bradshaw 9-6 0-1 Cliff Stoudt 1981 Terry Bradshaw 8-6 Mark Malone 0-2 1982 Terry Bradshaw 6-3 1983 Terry Bradshaw 1-0 9-6 Cliff Stoudt 3-4 1984 David Woodley Mark Malone 6-3 1985 David Woodley 4-2 Mark Malone 3-5 Scott Campbell 0-2 1986 6-8 Mark Malone **Bubby Brister** 0-2 1987 Mark Malone 6-6 Steve Bono 2-1 1988 4-9 **Bubby Brister** Todd Blackledge 1-2 1989 Bubby Brister 8-6 Todd Blackledge 1-1 9-7 1990 **Bubby Brister** 5-3 1991 **Bubby Brister** Neil O'Donnell 2-6 1992 Neil O'Donnell 9-3 2-2 **Bubby Brister**

	Mike Tomczak	2-2
1996	Mike Tomczak	10-5
	Jim Miller	0-1
1997	Kordell Stewart	11-5
1998	Kordell Stewart	7-9
1999	Kordell Stewart	5-6
	Mike Tomczak	1-4
2000	Kordell Stewart	7-4
	Kent Graham	2-3
2001	Kordell Stewart	13-3
2002	Tommy Maddox	8-3-1
	Kordell Stewart	2-2
2003	Tommy Maddox	6-10
2004	Ben Roethlisberger	13-0
	Tommy Maddox	2-1
2005	Ben Roethlisberger	9-3
	Charlie Batch	2-0
	Tommy Maddox	0-2
2006	Ben Roethlisberger	7-8
	Charlie Batch	1-0
2007	Ben Roethlisberger	10-5
	Charlie Batch	0-1
2008	Ben Roethlisberger	12-4
2009	Ben Roethlisberger	9-6
	Dennis Dixon	0-1
2010	Ben Roethlisberger	9-3
	Dennis Dixon	2-0
	Charlie Batch	1-1
2011	Ben Roethlisberger	11-4
	Charlie Batch	1-0
2012	Ben Roethlisberger	7-6
	Charlie Batch	1-1
	Byron Leftwich	0-1
2013	Ben Roethlisberger	8-8
2014	Ben Roethlisberger	11-5
2015	Ben Roethlisberger	7-4
	Mike Vick	2-1
	Landry Jones	1-1
2016	Ben Roethlisberger	10-4
	Landry Jones	1-1
2017	Ben Roethlisberger	12-3
	Landry Jones	1-0
2018	Ben Roethlisberger	9-6-1
2019	Ben Roethlisberger	0-2
	Mason Rudolph	5-3
	Devlin Hodges	3–3
2020	Ben Roethlisberger	12-3
	Mason Rudolph	0-1

Name (Years)	Record
Ben Roethlisberger (2004–20)	156-74-1
Terry Bradshaw (1970–83)	107-51
Kordell Stewart (1995–02)	45-29
Neil O'Donnell (1990-95)	39-22
Bubby Brister (1986-92)	28-29
Mark Malone (1981-87)	21-24
Tommy Maddox (2002-05)	16-16-1
Mike Tomczak (1993–99)	15-12
Cliff Stoudt (1977-83)	10-7
David Woodley (1984-85)	7-6
Mike Kruczek (1976-79)	6-0
Charlie Batch (2002–12)	6-3
Terry Hanratty (1969-75)	6-11

Name (Years)	Record
Mason Rudolph (2018-19)	5-4
Joe Gilliam (1972-75)	4-2-1
Devlin Hodges (2019)	3-3
Mike Vick (2015)	2-1
Dennis Dixon (2008-11)	2-1
Steve Bono (1987-88)	2-1
Landry Jones (2013-17)	3-2
Kent Graham (2000)	2-3
Todd Blackledge (1988–89)	2-3
Byron Leftwich (2008, 2010-12)	0-1
Jim Miller (1995-96)	0-1
Scott Campbell (1984-86)	0-2

1993

1994

1995



Neil O'Donnell

Mike Tomczak

Neil O'Donnell

Mike Tomczak

Neil O'Donnell

9-6 0-1

10-4

2-0 9-3





	CAREER TOTAL Y.	ARDS FROI	M SCRIMM	IAGE
Rank	Player	Total Yards	Rush	Receiving
1.	Franco Harris (1972-83)	14,234	11,950	2,284
2.	Hines Ward (1998-11)	12,511	428	12,083
3.	Jerome Bettis (1996-05)	11,377	10,571	806
4.	Antonio Brown (2010-18)	11,326	119	11,207
5.	John Stallworth (1974–87)	8,834	111	8,723
6.	Le'Veon Bell (2013-17)	7,996	5,336	2,660
7.	Heath Miller (2005-15)	6,577	8	6,569
8.	Louis Lipps (1984-91)	6,406	388	6,018
9.	Willie Parker (2004-09)	6,075	5,378	697
10.	Lynn Swann (1974-82)	5,534	72	5,462
11.	Dick Hoak (1961–70)	5,417	3,965	1,452
12.	John Henry Johnson (1960-65)	5,195	4,381	814
13.	Merril Hoge (1987-93)	5,169	3,115	2,054
14.	Rocky Bleier (1968, 1971-80)	5,159	3,865	1,294
15.	Elbie Nickel (1947-57)	5,131	0	5,131
16.	Ray Mathews (1951-59)	4,976	1,057	3,919
17.	Frank Pollard (1980-88)	4,861	3,989	872
18.	Barry Foster (1990-94)	4,747	3,943	804
19.	Buddy Dial (1959-63)	4,737	14	4,723
20.	Walter Abercrombie (1982-87)	4,696	3,343	1,353

	ACTIVE TOTAL YARDS FROM SCRIMMAGE							
Rank	Player	Total Yards	Rush	Receiving				
1.	JuJu Smith-Schuster (2017-20)	3,739	13	3,726				
2.	James Conner (2017–20)	3,265	2,302	963				
3.	Diontae Johnson (2019–20)	1,659	56	1,603				
4.	Ben Roethlisberger (2004-20)	1,356	1,368	-12				
5.	James Washington (2018–20	1,344	0	1,344				
6.	Vance McDonald (2017-20)	1,172	2	1,170				
7.	Jaylen Samuels (2018–20)	1,009	459	550				
8.	Chase Claypool (2020)	889	16	873				
9.	Benny Snell Jr. (2019-20)	878	794	84				
10.	Eric Ebron (2020)	558	0	558				
11.	Anthony McFarland Jr. (2020)	167	113	54				
12.	Ray-Ray McCloud (2020)	142	65	77				
13.	Trey Edmunds (2019-20)	140	92	48				
14.	Deon Cain (2019)	72	0	72				
15.	Devlin Hodges (2019)	68	68	0				
16.	Mason Rudolph (2018–20)	36	36	0				
17.	Joshua Dobbs (2018)	31	31	0				
18.	Zach Gentry (2019-20)	4	0	4				
19.	Alejandro Villanueva (2014-20)	2	0	2				

	CAREER F	RUSHING	YARDS		
Rank	Player	Att.	Yds.	Avg.	TDs
1.	Franco Harris (1972-83)	2,881	11,950	4.1	91
2.	Jerome Bettis (1996-05)	2,683	10,571	3.9	78
3.	Willie Parker (2004-09)	1,253	5,378	4.3	24
4.	Le'Veon Bell (2013-17)	1,229	5,336	4.3	35
5.	John Henry Johnson (1960-65)	1,006	4,381	4.4	26
6.	Frank Pollard (1980-88)	953	3,989	4.2	20
7.	Dick Hoak (1961-70)	1,132	3,965	3.5	25
8.	Barry Foster (1990-94)	915	3,943	4.3	26
9.	Rocky Bleier (1968, 1971-80)	928	3,865	4.2	23
10.	Rashard Mendenhall (2008–12)	864	3,549	4.1	29
11.	Walter Abercrombie (1982-87)	842	3,343	4.0	22
12.	Fran Rogel (1950-57)	900	3,271	3.6	17
13.	Merril Hoge (1987-93)	819	3,115	3.8	21
14.	John Fuqua (1970-76)	699	2,942	4.2	21
15.	Tom Tracy (1958-63)	737	2,717	3.7	15
16.	Kordell Stewart (1995-02)	496	2,561	5.2	35
17.	James Conner (2017-20)	532	2,302	4.3	22
18.	Terry Bradshaw (1970-83)	444	2,257	5.1	32
19.	Preston Pearson (1970-74)	573	2,243	3.9	8
20.	Lynn Chandnois (1950-56)	593	1,934	3.3	16

	ACTIVE R	USHING	YARDS		
Rank	Player	Att.	Yds.	Avg.	TDs
1.	James Conner (2017-20)	532	2,302	4.3	22
2.	Ben Roethlisberger (2004-20)	495	1,367	2.8	19
3.	Benny Snell Jr. (2020)	219	794	3.6	6
4.	Jaylen Samuels (2018–20)	131	459	3.5	1
5.	Anthony McFarland (2020)	33	113	3.4	0
5.	Trey Edmunds (2020)	22	92	4.2	0
7.	Devlin Hodges (2019)	21	68	3.2	0
8.	Ray-Ray McCloud (2020)	4	65	16.3	0
9.	Diontae Johnson (2020)	7	56	8.0	0
10.	Mason Rudolph (2018-19)	28	36	1.3	0
11.	Joshua Dobbs (2018, '00)	6	31	5.2	0
12.	Chase Claypool (2020)	10	16	1.6	2
13.	JuJu Smith-Schuster (2017-20)	1	13	13.0	0
14.	Vance McDonald (2017-20)	1	2	2.0	0



2.

3.

Mason Rudolph (2018-20)

Devlin Hodges (2019)

287

160

179

100

ALL-TIME INDIVIDUAL LEADERS

CAREER PASSING YARDS								
Player	Att.	Comp.	Yards	Pct.	TDs	Int.	Rtg.	
Ben Roethlisberger (2004-20)	7,838	5,050	60,349	64.4	396	201	94.0	
Terry Bradshaw (1970-83)	3,901	2,025	27,989	51.9	212	210	70.9	
Kordell Stewart (1995-02)	2,107	1,190	13,328	56.5	70	72	72.3	
Neil O'Donnell (1990-95)	1,871	1,069	12,867	57.1	68	39	81.8	
Bubby Brister (1986–92)	1,477	776	10,104	52.5	51	57	69.8	
Bobby Layne (1958-62)	1,156	569	9,030	49.2	66	81	65.5	
Jim Finks (1949-55)	1,382	661	8,622	47.8	55	88	54.7	
Mark Malone (1980-87)	1,374	690	8,582	50.2	54	68	62.4	
Tommy Maddox (2001-05)	1,036	603	7,139	58.2	42	40	76.7	
Mike Tomczak (1993–99)	973	546	6,649	56.1	37	43	71.6	
Ed Brown (1962-65)	736	339	5,821	46.1	38	50	62.3	
Bill Nelsen (1963-67)	591	274	4,440	46.4	27	30	66.1	
Dick Shiner (1968-69)	513	245	3,278	47.8	25	27	62.8	
Cliff Stoudt (1977-83)	479	244	3,217	50.9	14	28	57.9	
David Woodley (1984-85)	339	179	2,630	52.8	14	21	66.4	
Kent Nix (1967-69)	451	217	2,597	48.1	14	33	46.0	
Terry Hanratty (1969-75)	417	159	2,478	38.1	24	34	43.8	
Earl Morrall (1957-58)	335	155	2,175	46.3	12	19	56.0	
Joe Gilliam (1972-75)	331	147	2,103	44.4	9	17	53.2	
Charlie Batch (2002-12)	278	165	2,069	59.4	12	12	79.0	
ACTIVE PASSING YARDS								
Player	Att.	Comp.	Yards	Pct.	TDs	Int.	Rtg.	
Ben Roethlisberger (2004-20)	7,838	5,050	60,349	64.4	396	201	94.0	
	Terry Bradshaw (1970-83) Kordell Stewart (1995-02) Neil O'Donnell (1990-95) Bubby Brister (1986-92) Bobby Layne (1958-62) Jim Finks (1949-55) Mark Malone (1980-87) Tommy Maddox (2001-05) Mike Tomczak (1993-99) Ed Brown (1962-65) Bill Nelsen (1963-67) Dick Shiner (1968-69) Cliff Stoudt (1977-83) David Woodley (1984-85) Kent Nix (1967-69) Terry Hanratty (1969-75) Earl Morrall (1957-58) Joe Gilliam (1972-75) Charlie Batch (2002-12)	Ben Roethlisberger (2004-20) 7,838 Terry Bradshaw (1970-83) 3,901 Kordell Stewart (1995-02) 2,107 Neil O'Donnell (1990-95) 1,871 Bubby Brister (1986-92) 1,477 Bobby Layne (1958-62) 1,156 Jim Finks (1949-55) 1,382 Mark Malone (1980-87) 1,374 Tommy Maddox (2001-05) 1,036 Mike Tomczak (1993-99) 973 Ed Brown (1962-65) 736 Bill Nelsen (1963-67) 591 Dick Shiner (1968-69) 513 Cliff Stoudt (1977-83) 479 David Woodley (1984-85) 339 Kent Nix (1967-69) 451 Terry Hanratty (1969-75) 417 Earl Morrall (1957-58) 335 Joe Gilliam (1972-75) 331 Charlie Batch (2002-12) 278	Player Att. Comp. Ben Roethlisberger (2004-20) 7,838 5,050 Terry Bradshaw (1970-83) 3,901 2,025 Kordell Stewart (1995-02) 2,107 1,190 Neil O'Donnell (1990-95) 1,871 1,069 Bubby Brister (1986-92) 1,477 776 Bobby Layne (1958-62) 1,156 569 Jim Finks (1949-55) 1,382 661 Mark Malone (1980-87) 1,374 690 Tommy Maddox (2001-05) 1,036 603 Mike Tomczak (1993-99) 973 546 Ed Brown (1962-65) 736 339 Bill Nelsen (1963-67) 591 274 Dick Shiner (1968-69) 513 245 Cliff Stoudt (1977-83) 479 244 David Woodley (1984-85) 339 179 Kent Nix (1967-69) 451 217 Terry Hanratty (1969-75) 417 159 Earl Morrall (1957-58) 335 155 Joe Gilliam (1972-75) 331 147	Player Att. Comp. Yards Ben Roethlisberger (2004-20) 7,838 5,050 60,349 Terry Bradshaw (1970-83) 3,901 2,025 27,989 Kordell Stewart (1995-02) 2,107 1,190 13,328 Neil O'Donnell (1990-95) 1,871 1,069 12,867 Bubby Brister (1986-92) 1,477 776 10,104 Bobby Layne (1958-62) 1,156 569 9,030 Jim Finks (1949-55) 1,382 661 8,622 Mark Malone (1980-87) 1,374 690 8,582 Tommy Maddox (2001-05) 1,036 603 7,139 Mike Tomczak (1993-99) 973 546 6,649 Ed Brown (1962-65) 736 339 5,821 Bill Nelsen (1963-67) 591 274 4,440 Dick Shiner (1968-69) 513 245 3,278 Cliff Stoudt (1977-83) 479 244 3,217 David Woodley (1984-85) 339 179 2,630 Kent Nix (1967-69	Player Att. Comp. Yards Pct. Ben Roethlisberger (2004-20) 7,838 5,050 60,349 64.4 Terry Bradshaw (1970-83) 3,901 2,025 27,989 51.9 Kordell Stewart (1995-02) 2,107 1,190 13,328 56.5 Neil O'Donnell (1990-95) 1,871 1,069 12,867 57.1 Bubby Brister (1986-92) 1,477 776 10,104 52.5 Bobby Layne (1958-62) 1,156 569 9,030 49.2 Jim Finks (1949-55) 1,382 661 8,622 47.8 Mark Malone (1980-87) 1,374 690 8,582 50.2 Tommy Maddox (2001-05) 1,036 603 7,139 58.2 Mike Tomczak (1993-99) 973 546 6,649 56.1 Ed Brown (1962-65) 736 339 5,821 46.1 Bill Nelsen (1963-67) 591 274 4,440 46.4 Dick Shiner (1968-69) 513 245 3,278 <td< td=""><td> Player</td><td> Player</td></td<>	Player	Player	

1,774

1,063

62.4

62.5

13

9

8

81.8

71.4



ALL-TIME INDIVIDUAL LEADERS

CAREER RECEIVING YARDS							
Rank	Player	No.	Yds.	Avg.	TDs		
1.	Hines Ward (1998-11)	1,000	12,083	12.1	85		
2.	Antonio Brown (2010-18)	837	11,207	13.4	74		
3.	John Stallworth (1974–87)	537	8,723	16.2	63		
4.	Heath Miller (2005-15)	592	6,569	11.1	45		
5.	Louis Lipps (1984-91)	358	6,018	16.8	39		
6.	Lynn Swann (1974–82)	336	5,462	16.3	51		
7.	Elbie Nickel (1947-57)	329	5,131	15.6	37		
8.	Buddy Dial (1959-63)	219	4,723	21.6	42		
9.	Plaxico Burress (2000-04, 2012-13)	264	4,206	15.9	23		
10.	Mike Wallace (2009–12)	235	4,042	17.2	32		
11.	Ray Matthews (1951–59)	230	3,919	17.0	34		
12.	Santonio Holmes (2006-09)	235	3,835	16.3	20		
13.	Roy Jefferson (1965-69)	199	3,671	18.4	29		
14.	Yancy Thigpen (1992–97)	222	3,651	16.4	21		
15.	JuJu Smith-Schuster (2017-20)	308	3,726	12.1	26		
16.	Charles Johnson (1994–98)	247	3,400	13.8	15		
17.	Bennie Cunningham (1976-85)	202	2,879	14.3	20		
18.	Le'Veon Bell (2013-17)	312	2,660	8.5	7		
19.	Franco Harris (1972-83)	306	2,284	7.5	9		
20.	Merril Hoge (1987-93)	241	2,054	8.5	13		

ACTIVE RECEIVING YARDS								
Rank	Player	No.	Yds.	Avg.	TDs			
1.	JuJu Smith-Schuster (2017-20)	308	3,726	12.1	26			
2.	Diontae Johnson (2019-20)	147	1,603	10.9	12			
3.	James Washington (2018–20)	90	1,344	14.9	9			
4.	Vance McDonald (2017-20)	117	1,170	10.0	8			
5.	James Conner (2017–20)	124	963	7.8	4			
6.	Chase Claypool (2020)	62	873	14.1	9			
7.	Eric Ebron (2020)	56	558	10.0	5			
8.	Jaylen Samuels (2018–20)	82	550	6.7	4			
9.	Benny Snell Jr. (2019-20)	13	84	6.5	0			
10.	Ray-Ray McCloud (2020)	20	77	3.9	0			
11.	Deon Cain (2019)	5	72	14.4	0			
12.	Anthony McFarland Jr. (2020)	6	54	9.0	0			
13.	Trey Edmunds (2019)	6	48	8.0	0			
14.	Zach Gentry (2019)	1	4	4.0	0			
15.	Alejandro Villanueva (2014-20)	1	2	2.0	1			

CAREER SCORING							
Rank	Player	TDs	PATs	FGs	Pts		
1.	Gary Anderson (1982-94)	0	416	309	1,343		
2.	Jeff Reed (2002-10)	0	307	204	919		
3.	Roy Gerela (1971-78)	0	293	146	731		
4.	Chris Boswell (2015-20)	0	204	146	642		
5.	Franco Harris (1972-83)	100	0	0	600		
6.	Shaun Suisham (2010-15)	0	173	124	545		
7.	Hines Ward (1998-11)	86	**5	0	526		
8.	Antonio Brown (2010-18)	79	**4	0	482		
	Jerome Bettis (1996-05)	80	**1	0	482		
10.	Norm Johnson (1995-98)	0	137	105	452		
11.	John Stallworth (1974–87)	64	0	0	384		
12.	Kris Brown (1999-01)	0	96	80	336		
13.	Lynn Swann (1974-82)	53	0	0	318		
14.	Mike Clark (1964-67)	0	116	57	287		
15.	Lou Michaels (1961-63)	0	91	62	277		
16.	Heath Miller (2005-15)	45	**3	0	276		
	Louis Lipps (1984-91)	46	0	0	276		
18.	Ray Mathews (1951-59)	43	1	0	@261		
19.	Le'Veon Bell (2013-17)	42	**1	0	254		
20.	Buddy Dial (1959-63)	42	0	0	252		

	ACTIVE	SCORIN	IG		
Rank	Player	TDs	PATs	FGs	Pts
1.	Chris Boswell (2015-20)	0	204	146	642
2.	JuJu Smith-Schuster (2017-20)	27	**2	0	166
3.	James Conner (2017–20)	26	**2	0	160
4.	Ben Roethlisberger (2004-20)	19	0	0	114
5.	Diontae Johnson (2019–20)	13	0	0	78
6.	Chase Claypool (2020)	11	0	0	66
7.	James Washington (2018–20)	9	0	0	54
8.	Vance McDonald (2017-20)	8	0	0	48
9.	Benny Snell Jr. (2019-20)	6	0	0	36
10.	Eric Ebron (2020)	5	**2	0	32
11.	Jaylen Samuels (2018–20)	5	0	0	30
12.	Matthew Wright (2020)	0	7	4	19
13.	Minkah Fitzpatrick (2019–20)	3	0	0	18
14.	Vince Williams (2013-20)	1	0	0	6
	Devin Bush (2019-20)	1	0	0	6
	Bud Dupree (2015-20)	1	0	0	6
	Alejandro Villanueva (2015–20)	1	0	0	6
	Robert Spillane (2019-20)	1	0	0	6
	Joe Haden (2017-20)	1	0	0	6
19.	Derek Watt (2020)	0	0	0	@2

^{**2-}pt. Conversion @ Includes one safety



ALL-TIME INDIVIDUAL LEADERS

	CAREER IN	TERCEP'	TIONS		
Rank	Player	Int.	Yds.	Avg.	TDs
1.	Mel Blount (1970-83)	57	736	12.9	2
2.	Jack Butler (1951–59)	52	827	15.9	4
3.	Donnie Shell (1974-87)	51	490	9.6	2
4.	Rod Woodson (1987-96)	38	779	20.5	5
5.	Dwayne Woodruff (1979-90)	37	689	18.6	3
6.	Mike Wagner (1971-80)	36	491	13.6	0
7.	Troy Polamalu (2003-14)	32	398	12.4	3
	Darren Perry (1992-98)	32	574	17.9	1
	Jack Ham (1971–82)	32	218	6.8	1
10.	Jack Lambert (1974-84)	28	243	8.7	0

	ACTIVE IN	TERCE	PTIONS		
Rank	Player	Int.	Yds.	Avg.	TDs
1.	Joe Haden (2017–20)	10	59	5.9	1
	Minkah Fitzpatrick (2019–20)	9	207	23.0	2
3.	Mike Hilton (2017-20)	7	51	7.3	0
4.	Sean Davis (2016-20)	5	103	20.6	0
5.	T.J. Watt (2017-20)	4	24	8.0	0
6.	Steven Nelson (2019-20)	3	36	12.0	0
	Cameron Sutton (2017-20)	3	26	8.7	0
	Terrell Edmunds (2018-20)	3	46	15.3	0
9.	Vince Williams (2013-20)	2	30	15.0	1
	Devin Bush (2019-20)	2	6	3.0	0
11.	Trey Edmunds (2019-20)	1	2	2.0	0
	Bud Dupree (2015-20)	1	10	10.0	1
	Stephon Tuitt (2014–20)	1	3	3.0	0
	Cameron Heyward (2011-20)	1	0	0.0	0
	Robert Spillane (2020)	1	33	33.0	1
	Alex Highsmith (2020)	1	2	2.0	0

	CAREER SACKS	
Rank	Player	Sacks
1.	James Harrison (2002, 2004–12, 2014–17)	80.5
2.	Jason Gildon (1994-03)	77.0
3.	Joey Porter (1999-06)	60.0
4.	Keith Willis (1982-91)	59.0
5.	Cameron Heyward (2011-20)	58.0
6.	LaMarr Woodley (2007–13)	57.0
7.	Greg Lloyd (1988-97)	53.5
8.	T. J. Watt (2017-20)	49.5
9.	Aaron Smith (1999-11)	44.0
10.	Bud Dupree (2015-20)	39.5
11.	Lawrence Timmons (2007–16)	35.5
	Kevin Greene (1993-95)	35.5
13.	Stephon Tuitt (2014-20)	33.5
14.	Clark Haggans (2000-07)	32.5
15.	Chad Brown (1993-96, 2006)	31.0
	Mike Merriweather (1982-87)	31.0
17.	Brett Keisel (2002-14)	30.0
	James Farrior (2002–11)	30.0
19.	Jason Worilds (2010–14)	25.5
20.	Keith Gary (1983–88)	25.0

	ACTIVE SACKS	
Rank	Player	Sacks
1.	Cameron Heyward (2011–20)	58.0
2.	T.J. Watt (2017-20	49.5
3.	Bud Dupree (2015-20)	39.5
4.	Stephon Tuitt (2014-20)	33.5
5.	Vince Williams (2013-20)	20.5
6.	Mike Hilton (2017–20)	9.5
7.	Tyson Alualu (2017-20)	7.0
8.	Sean Davis (2016-20)	2.5
9.	Devin Bush (2019-20)	2.0
	Robert Spillane (2020)	2.0
	Cameron Sutton (2017–20)	2.0
	Alex Highsmith (2020)	2.0
13.	Terrell Edmunds (2018-20)	1.0
	Joe Haden (2017-20)	1.0
	Avery Williamson (2020)	1.0
	Chris Wormley (2020)	1.0
	Jayrone Elliott (2020)	1.0



	CAREER FUME	BLE RECOVERIE	S
Rank	Player	Fum. Rec.	TDs
1.	Ernie Stautner (1950-63)	23	0
2.	Jack Ham (1971-82)	21	1
3.	Donnie Shell (1974-87)	19	2
4.	John Reger (1955-63)	17	1
5.	Jack Lambert (1974-84)	16	0
6.	Carnell Lake (1989-98)	15	2
	Greg Lloyd (1988-97)	15	0
	Joe Greene (1969-81)	15	0
9.	Robin Cole (1977-87)	14	0
	L.C. Greenwood (1969-81)	14	0

	ACTIVE FUME	LE RECOVERIE	S
Rank	Player	Fum. Rec.	TDs
1.	Vince Williams (2013-20)	6	0
2.	Cameron Heyward (2011–20)	5	0
	Mike Hilton (2017–20)	5	0
3.	T.J. Watt (2017-20)	4	0
	Devin Bush (2019–20)	4	1
6.	Bud Dupree (2015-20)	3	0
	Minkah Fitzpatrick (2019–20)	3	1
8.	Steven Nelson (2019-20)	2	0
9.	Jordan Dangerfield (2014–20)	1	0
	Sean Davis (2016-20)	1	0
	Terrell Edmunds (2018-20)	1	0
	Joe Haden (2017-20)	1	0
	Stephon Tuitt (2014-20)	1	0
	Steven Nelson (2019-20)	1	0
	Robert Spillane (2019-20)	1	0
	Cam Sutton (2017-20)	1	0



ALPHABETICAL ROSTER

No.	Name	Pos.	Ht.	Wt.	DOB	Age	Exp.	College	Birthplace	How Acg
92	Adeniyi, Olasunkanmi	LB	6-1	248	09/12/97	23	3	Toledo	Houston, TX	UDFA '18
27	Allen, Marcus	LB	6-2	215	08/07/96	24	1	Penn State	Silver Spring, MD	D5a '18
94	Alualu, Tyson	DE	6-3	304	05/12/87	33	11	California	Honolulu, HI	UFA '17
4	Berry, Jordan	Р	6-5	195	03/18/91	29	6	Eastern Kentucky	Melbourne, Victoria, Australia	FA '15
)	Boswell, Chris	K	6-2	185	03/16/91	29	6	Rice	Fort Worth, TX	FA '15
25	Brooks Jr., Antoine	S	5-11	210	10/28/97	23	R	Maryland	Lanham, MD	D6 '20
96	Buggs, Isaiah	DE	6-3	295	08/24/96	24	2	Alabama	Ruston, LA	D6b '19
57	Canaday, Kameron	LS	6-4	245	08/20/92	28	4	Portland State	Eugene, OR	FA '17
30	Conner, James	RB	6-1	233	05/05/95	25	4	Pittsburgh	Erie, PA	D3b '17
11	Claypool, Chase	WR	6-4	238	07/08/98	22	R	Notre Dame	Abbotsford, British Columbia, Canada	D2 '20
37	Dangerfield, Jordan	S	5-11	199	12/25/90	30	4	Towson	Elmont, NY	FA '15
'3	Davis, Carlos	DT	6-2	320	08/22/96	24	R	Nebraska	Blue Springs, MO	D7 '20
21	Davis, Sean	S	6-1	202	10/23/93	27	5	Maryland	Washington, DC	D2 '16
66	DeCastro, David	G	6-5	316	01/11/90	30	9	Stanford	Bellevue, WA	D1 '12
	Dobbs, Joshua	QB	6-3	216	01/26/95	25	3	Tennessee	Alpharetta, GA	D4 '17
	Dotson, Kevin	OL.	6-4	321	09/18/96	24	R	Louisiana	Plaquemine, LA	D4b '20
5	Ebron, Eric	TE	6-4	253	04/10/93	27	7	North Carolina	Newark, NJ	UFA' 20
14	Edmunds, Terrell	S	6-1	217	01/20/97	23	3	Virgina Tech	Danville, VA	D1 '18
5	Elliott, Jayrone	LB	6-3	240	11/11/91	29	5	Toledo	Cleveland, OH	FA '20
9	Fitzpatrick, Minkah	Z FR	6-3	240	11/11/91	29	3	Alabama	Old Bridge, NJ	TR '19 (MIA)
3	Haden, Joe	СВ	5-11	195	04/14/89	31	11	Florida	Fort Washington, MD	FA '17
0	Hassenauer, J.C.	(6-2	295	09/01/94	26	1	Alabama	Woodbury, MN	FA '19
5	Hawkins, Jerald	TE	6-6	305	10/16/93	27	5	LSU	Baldwin, LA	FA '20
7	Heyward, Cameron	DT	6-5	295	05/06/89	31	10	Ohio State	Pittsburgh, PA	D1 '11
6	Highsmith, Alex	LB	6-4	242	08/07/97	23	R	Charlotte	Wilmington, NC	D3 '20
8	Hilton, Mike	CB	5-9	184	03/09/94	26	4	Mississippi	Fayetteville, GA	FA '16
4	Isidora, Danny	OL	6-3	306	06/05/94	26	4	Miami	Weston, FL	FA '20
8	Johnson, Diontae	WR	5-10	183	07/05/96	24	2	Toledo	Ruskin, FL	D3a '19
1	Layne, Justin	CB	6-2	192	01/12/98	22	2	Michigan State	Cleveland, OH	D3b '19
.9	Marsh, Cassius	LB	6-4	254	07/07/92	28	7	UCLA	Westlake Village, CA	FA' 20
4	McCloud, Ray-Ray	WR	5-9	190	08/15/96	24	2	Clemson	Tampa, FL	FA '20
19	McDonald, Vance	TE	6-4	267	06/13/90	30	8	Rice	Winnie, TX	TR'17 (SF)
16	McFarland Jr., Anthony	RB	5-8	193	03/04/98	22	R	Maryland	Hyatsville, MD	D4a '20
19	Mondeaux, Henry	DE	6-4	280	09/19/95	25	1	Oregon	Portland, OR	FA '19
12	Nelson, Steven	CB	5-11	194	01/22/93	27	6	Oregon State	Warner Robins, GA	UFA '19
'6	Okorafor, Chukwuma	OL.	6-6	320	08/08/97	23	3	Western Michigan	Southfield, MI	D3b '18
12	Pierre, James	CB	6-2	185	9/16/96	24	R	Florida Atlantic	Deerfield Beach, FL	UDFA' 20
i3	Pouncey, Maurkice	(6-4	304	07/24/89	31	11	Florida	Lakeland, FL	D1 '10
,	Roethlisberger, Ben	QB	6-5	240	03/02/82	38	17	Miami (OH)	Findlay, OH	D1 '04
0	Rudolph, Mason	QB	6-5	235	07/17/95	25	2	Oklahoma State	Rock Hill, SC	D3a '18
8	Samuels, Jaylen	RB	6-0	225	07/29/96	24	3	North Carolina State	Charlotte, NC	D5b '18
9	Smith-Schuster, JuJu	WR	6-1	215	11/22/96	24	4	USC	Long Beach, CA	D2 '17
4	Snell Jr., Benny	RB	5-10	224	02/27/98	22	2	Kentucky	Columbus, OH	D4 '19
0	Sutton, Cameron	CB	5-11	188	02/27/95	25	4	Tennessee	Jonesboro, GA	D3a '17
1	Tuitt, Stephon	DE	6-6	303	05/23/93	27	7	Notre Dame	Miami, FL	D2 '14
8	Villanueva, Alejandro	OT	6-9	320	09/22/88	32	6	Army	Meridian, MS	FA '14
3	Washington, James	WR	5-11	213	04/02/96	24	3	Oklahoma State	Stamford, TX	D2 '18
4	Watt, Derek	FB	6-2	234	11/07/92	28	5	Wisconsin	Pewaukee, WI	UFA' 20
0	Watt, T.J.	LB	6-4	252	10/11/94	26	4	Wisconsin	Pewaukee, WI	D1 '17
8	Williams, Vince	LB	6-1	233	12/27/89	30	8	Florida State	Davenport, FL	D6b '13
1	Williamson, Avery	LB	6-1	246	03/09/92	28	6	Kentucky	Cleveland, OH	TR'20 (NYJ)
5	Wormley, Chris	DL	6-5	300	08/25/93	27	4	Michigan	Toledo	TR '20 (BAL)
	E/INJURED LIST				,,,					(5/12)
5	Bush, Devin	LB	5-11	234	07/18/98	22	2	Michigan	Pembroke Pines, FL	D1' 19
2	Banner, Zach	OT	6-8	335	12/25/93	26	4	USC	Tacoma, WA	FA '19
18	Dupree, Bud	LB	6-4	269	02/12/93	27	6	Kentucky	Macon, GA	D1 '15
13	Edmunds, Trey	RB	6-2	223	12/30/94	25	3	Maryland	Danville, VA	UDFA '18
71	Feiler, Matt	G	6-6	330	07/07/92	28	4	Bloomsburg (PA)	Strasburg, PA	FA '16
	6 : 7						7)	Michigan	Albuquarqua MM	D5 '19
31 54	Gentry, Zach Gilbert III, Ulysees	TE LB	6-8	265 230	09/10/96 08/09/97	24	2	Michigan Akron	Albuquerque, NM Ocala, FL	D6c '19

Experience Includes 2020 Season /// Number of Players on Active Roster: 53



NUMERICAL ROSTER

Manur Brobeth Op.	No.	Name	Pos.	Ht.	Wt.	DOB	Age	Exp.	College	Birthplace	How Acg
Sembors Graph	2										
Descriptioner Charles Charles	4										
Price Stance K 6.2 885 D/R/W 29 6 Rec Fort Warm, T. K. 20 20 20 20 20 20 20 20	5	Josh Dobbs						3			
Chee Clapsoc	7										
Sames Weshington Will S-11 213 Mill 213 Oklahama State Stamford, IX 12.18	9			6-2				6			
March Marc	11	Chase Claypool	WR		238		22	R	Notre Dame	Abbotsford, British Columbia, Canada	D2 '20
Deon Calm	13	James Washington	WR	5-11	213	04/02/96	24	3	Oklahoma State	Stamford, TX	
Beart Description WR 5-10 R81 07075596 V4 2 Toletón Descriptión	14				190	08/15/96	24	2	Clemson	Tampa, FL	
Description	17	Deon Cain	WR	6-2	202	08/09/96	24	3	Clemson	Tampa, FL	FA '19
22	18	Diontae Johnson	WR	5-10	183	07/05/96	24	2	Toledo	Ruskin, FL	D3a '19
Sean Davis	19	JuJu Smith-Schuster	WR	6-1	215	11/22/96	24	4	USC	Long Beach, CA	D2 '17
Seeen Neborn GB 5-11 194 01/12/298 27 6 Osepon State Warner Robins, GA URA' 19 194 195 195 194 197 1	20	Cameron Sutton	СВ	5-11	188	02/27/95	25	4	Tennessee	Jonesboro, GA	D3a '17
Benny Snell N. 88 5-10 224 02,27788 22 2 Extructory Columbus; OH 04-19	21	Sean Davis	S	6-1	202	10/23/93	27	5	Maryland	Washington, DC	D2 '16
Sering Smell Ir. Res Sering 22 2 Embracy Columbus, OH Of 70	22	Steven Nelson	СВ	5-11	194		27	6			UFA '19
25	24	Benny Snell Jr.	RB	5-10	224		22	2			D4 '19
Anthony McFandur RB S-8 193 03.04.498 22 R Maryland Hystaville, MD D44 201		· · · · · · · · · · · · · · · · · · ·			210		23				
Marus Allen B											
Mile Hilton CB 5-9 184 03/69/94 26 4 Microsoppi Foyetteville, GA FA 16		<u> </u>									
Justin Layne											
1											
Section Facing Section Secti											
38 Jaylen Samuels											
Minkah Fitzpatrick S 6-1 207 11/17/96 24 3 Alabama Old Bridge, N.J. TR '19 (MIA)											
Tegray Scales											
A2											. ,
Additional											
Agrone Elliott											
ST											
53 Maurkice Pouncey C 6-4 304 07/24/89 31 11 Florida Lakeland, FL D1'10 56 Alex Hilghsmith LB 6-4 242 08/07/97 23 R Charlotte Wilmington, NC D3 20 57 Kameron Canaday LS 6-4 245 08/07/92 28 4 Portland State Eugene, 0R FA '17 60 J.C. Hassenauer C 6-2 295 09/01/94 26 1 Alabama Woodbury, Minn FA '19 64 Danny Isidora Ol. 6-6-3 306 06/05/94 26 4 Miami Weston, FL FA '20 65 Jerald Hawkins Ol. 6-6-6 305 10/16/93 27 5 LSU Baldwin, LA FA '20 66 David Decastro G 6-5 316 01/11/90 30 9 Stanford Bellevue, WA 01'12 68 Anthony Coyle T 6-4 <td></td> <td>/</td> <td></td> <td></td> <td></td> <td></td> <td></td> <td></td> <td></td> <td></td> <td></td>		/									
56 Alex Highsmith LB 6-4 242 08/07/97 23 R Charlotte Wilmington, NC D3'20 57 Kameron Canaday LS 6-4 245 08/20/92 28 4 Portland State Eugene, OR FA'17 60 J.C. Hassenauer C 6-2 295 09/01/94 26 1 Alabama Woodbury, Minn FA'19 64 Danny Isidora OL 6-3 306 06/05/94 26 4 Miamin Weston, FL FA'20 65 Jerald Hawkins OL 6-6 305 10/16/93 27 5 LSU Baldwin, LA FA'20 66 David Decastro G 6-5 316 0/11/190 30 9 Stanford Bellevue, WA D1'12 68 Anthony Coyle T 6-4 298 09/19/96 24 1 Fordham State Island, NY FA'20 68 Kevin Dotson OL 6-6				6-1							
57 Kameron Canaday LS 6-4 245 08/20/92 28 4 Portland State Eugene, OR FA'17 60 J.C. Hassenauer C 6-2 295 09/01/94 26 1 Alabama Woodbury, Minn FA'19 64 Danny Isidora OL 6-3 306 06/05/94 26 4 Miami Weston, FL FA'20 65 Jerald Hawkins OL 6-6 305 10/16/93 27 5 LSU Baldwin, LA FA'20 66 David DeCastro G 6-5 316 01/11/90 30 9 Stanford Bellevue, WA D1'12 68 Anthony Coyle T 6-4 298 09/19/96 24 1 Fordham State Island, NY FA'20 69 Kevin Dotson OL 6-4 321 09/18/96 24 R Nebraska Blue Springs, MO D7 '20 73 Carios Davis DT 6-2											
60 J.C. Hassenauer C 6-2 295 09/01/94 26 1 Alabama Woodbury, Minn FA '19 64 Danny Isidora OL 6-3 306 06/05/94 26 4 Miami Weston, FL FA '20 65 Jerald Hawkins OL 6-6 305 10/16/93 27 5 LSU Baldwin, LA FA '20 66 David DeCastro G 6-5 316 01/11/90 30 9 Stanford Bellevue, WA D1 '12 68 Anthony Coyle T 6-4 298 09/19/96 24 1 Fordham Staten Island, NY FA '20 69 Kevin Dotson OL 6-4 321 09/18/96 24 R Louisiana Plaquemine, LA D4b '20 73 Carlos Davis DT 6-2 320 08/22/96 24 R Nebraska Blue Springs, MO D7'20 76 Chakwuma Okrafor OL 6-6				6-4				R			
64 Danny Isidora OL 6-3 306 06/05/94 26 4 Miami Weston, FL FA '20 65 Jerald Hawkins OL 6-6 305 10/16/93 27 5 LSU Baldwin, LA FA '20 66 David DeCastro G 6-5 316 01/11/90 30 9 Stanford Bellevue, WA D1 '12 68 Anthony Coyle T 6-4 298 09/19/96 24 R Louisiana Plaquemine, LA D4b '20 69 Kevin Dotson OL 6-4 321 09/18/96 24 R Nebraska Blue Springs, MO D7'20 73 Carlos Davis DT 6-2 320 08/22/96 24 R Nebraska Blue Springs, MO D7'20 76 Chukwuma Okorafor OL 6-6 320 08/08/97 23 3 Western Michigan Southfield, MI D3b '18 78 Alejandro Villanue TE	57	Kameron Canaday	LS	6-4	245		28	4	Portland State		FA '17
65 Jerald Hawkins OL 6-6 305 10/16/93 27 5 LSU Baldwin, LA FA '20 66 David Decastro G 6-5 316 01/11/90 30 9 Stanford Bellevue, WA D1'12 68 Anthony Coyle T 6-4 298 09/19/96 24 R Louislana Plaquemine, LA D4b'20 69 Kevin Dotson OL 6-4 321 09/18/96 24 R Louislana Plaquemine, LA D4b'20 73 Carlos Davis DT 6-2 320 08/22/96 24 R Nebraska Blue Springs, MO D7'20 76 Chukwuma Okorafor OL 6-6 320 08/08/97 23 3 Western Michigan Southfield, MI D3b'18 78 Alejandro Villanueva OT 6-9 320 09/22/88 32 6 Army Meridian, MS FA'14 89 Vance McDonald TE	60		C	6-2	295	09/01/94	26	1	Alabama	Woodbury, Minn	FA '19
66 David DeCastro G 6-5 316 01/11/90 30 9 Stanford Bellevue, WA D1 '12 68 Anthony Coyle T 6-4 298 09/19/96 24 1 Fordham Staten Island, NY FA '20 69 Kevin Dotson OL 6-4 321 09/18/96 24 R Louisiana Plaquemine, LA D4b '20 73 Carlos Davis DT 6-2 320 08/22/96 24 R Nebraska Blue Springs, MO D7 '20 76 Chukwuma Okorafor OL 6-6 320 08/08/97 23 3 Western Michigan Southfield, MI D3b '18 78 Alejandro Villanueva OT 6-9 320 09/22/88 32 6 Army Meridian, MS FA '14 89 Vance McDonald TE 6-4 267 06/13/90 30 8 Rice Winnie, TX TR'17 (SF) 90 T.J. Watt LB	64	Danny Isidora	0L	6-3	306	06/05/94	26	4		Weston, FL	FA '20
68 Anthony Coyle T 6-4 298 09/19/96 24 1 Fordham Staten Island, NY FA '20 69 Kevin Dotson OL 6-4 321 09/18/96 24 R Louisiana Plaquemine, LA D4b '20 73 Carlos Davis DT 6-2 320 08/22/96 24 R Nebraska Blue Springs, MO D7'20 76 Chukwuma Okorafor OL 6-6 320 08/08/97 23 3 Western Michigan Southfield, MI D3b'18 78 Alejandro Villanueva OT 6-9 320 09/22/88 32 6 Army Meridian, MS FA '14 89 Vance McDonald TE 6-4 267 06/13/90 30 8 Rice Winnie, TX TR'14 89 Vance McDonald TE 6-4 252 10/11/94 26 4 Wisconsin Pewaukee, WI D1'17 91 Tsyon Alualu DE	65	Jerald Hawkins	0L	6-6	305	10/16/93	27	5	LSU	Baldwin, LA	FA '20
69 Kevin Dotson OL 6-4 321 09/18/96 24 R Louisiana Plaquemine, LA D4b '20 73 Carlos Davis DT 6-2 320 08/22/96 24 R Nebraska Blue Springs, MO D7 '20 76 Chukwuma Okorafor OL 6-6 320 08/08/97 23 3 Western Michigan Southfield, MI D3b '18 78 Alejandro Villanueva OT 6-9 320 09/22/88 32 6 Army Meridian, MS FA '14 89 Vance McDonald TE 6-4 267 06/13/90 30 8 Rice Winnie, TX TR'17 (SF) 90 T.J. Watt LB 6-4 252 10/11/94 26 4 Wisconsin Pewaukee, WI D1 '17 91 Stephon Tuitt DE 6-6 303 05/23/93 27 7 Notre Dame Miami, FL D2 '14 92 Olasunkanmi Adeniyi LB	66	David DeCastro	G	6-5	316	01/11/90	30	9	Stanford	Bellevue, WA	D1 '12
73 Carlos Davis DT 6-2 320 08/22/96 24 R Nebraska Blue Springs, MO D7 '20 76 Chukwuma Okorafor OL 6-6 320 08/08/97 23 3 Western Michigan Southfield, MI D3b '18 78 Alejandro Villanueva OT 6-9 320 09/22/88 32 6 Army Meridian, MS FA '14 89 Vance McDonald TE 6-4 267 06/13/90 30 8 Rice Winnie, TX TR'17 (SF) 90 T.J. Watt LB 6-4 252 10/11/94 26 4 Wisconsin Pewaukee, WI D1 '17 91 Stephon Tuitt DE 6-6 303 05/23/93 27 7 Notre Dame Mimin, FL D2 '14 92 Olasunkanmi Adeniyi LB 6-1 248 09/12/87 33 Toledo Houston, TX UDFA '18 94 Tyson Alualu DE 6-3	68	Anthony Coyle	Ţ	6-4	298	09/19/96	24	1	Fordham	Staten Island, NY	FA '20
76 Chukwuma Okorafor OL 6-6 320 08/08/97 23 3 Western Michigan Southfield, MI D3b '18 78 Alejandro Villanueva OT 6-9 320 09/22/88 32 6 Army Meridian, MS FA '14 89 Vance McDonald TE 6-4 267 06/13/90 30 8 Rice Winnie, TX TR'17 (SF) 90 T.J. Watt LB 6-4 252 10/11/94 26 4 Wisconsin Pewaukee, WI D1 '17 91 Stephon Tuitt DE 6-6 303 05/23/93 27 7 Notre Dame Miami, FL D2 '14 92 Olasunkanmi Adeniyi LB 6-1 248 09/12/97 23 3 Toledo Houston, TX UDFA '17 94 Tyson Alualu DE 6-3 304 05/12/87 33 11 California Houston, TX UDFA '18 95 Chris Wormley DL	69	Kevin Dotson	OL	6-4	321	09/18/96	24	R	Louisiana	Plaquemine, LA	D4b '20
76 Chukwuma Okorafor OL 6-6 320 08/08/97 23 3 Western Michigan Southfield, MI D3b '18 78 Alejandro Villanueva OT 6-9 320 09/22/88 32 6 Army Meridian, MS FA '14 89 Vance McDonald TE 6-4 267 06/13/90 30 8 Rice Winnie, TX TR'17 (SF) 90 T.J. Watt LB 6-4 252 10/11/94 26 4 Wisconsin Pewaukee, WI D1 '17 91 Stephon Tuitt DE 6-6 303 05/23/93 27 7 Notre Dame Miami, FL D2 '14 92 Olasunkanmi Adeniyi LB 6-1 248 09/12/97 23 3 Toledo Houston, TX UDFA '17 94 Tyson Alualu DE 6-3 304 05/12/87 33 11 California Houston, TX UDFA '18 95 Chris Wormley DL	73	Carlos Davis	DT	6-2	320	08/22/96	24	R	Nebraska	Blue Springs, MO	D7 '20
78 Alejandro Villanueva OT 6-9 320 09/22/88 32 6 Army Meridian, MS FA '14 89 Vance McDonald TE 6-4 267 06/13/90 30 8 Rice Winnie, TX TR'17 (SF) 90 T.J. Watt LB 6-4 252 10/11/94 26 4 Wisconsin Pewaukee, WI D1 '17 91 Stephon Tuitt DE 6-6 303 05/23/93 27 7 Notre Dame Miami, FL D2 '14 92 Olasunkanmi Adeniyi LB 6-1 248 09/12/97 23 3 Toledo Houston, TX UDFA '18 94 Tyson Alualu DE 6-3 304 05/12/87 33 11 California Honolulu, HI UFA '17 95 Chris Wormley DL 6-5 300 08/25/93 27 4 Michigan Toledo TS '20 (BAL) 96 Isaiah Buggs DE 6-3		Chukwuma Okorafor		6-6	320			3	Western Michigan		_
89 Vance McDonald TE 6-4 267 06/13/90 30 8 Rice Winnie, TX TR'17 (SF) 90 T.J. Watt LB 6-4 252 10/11/94 26 4 Wisconsin Pewaukee, WI D1 '17 91 Stephon Tuitt DE 6-6 303 05/23/93 27 7 Notre Dame Miami, FL D2 '14 92 Olasunkanmi Adeniyi LB 6-1 248 09/12/97 23 3 Toledo Houston, TX UDFA '18 94 Tyson Alualu DE 6-3 304 05/12/87 33 11 California Honolulu, HI UFA '17 95 Chris Wornley DL 6-5 300 08/25/93 27 4 Michigan Toledo TR'20 (BAL) 96 Isaiah Buggs DE 6-3 295 08/24/96 24 2 Alabama Ruston, LA D6b '19 97 Cameron Heyward DT 6-5					320			6			
90 T.J. Watt LB 6-4 252 10/11/94 26 4 Wisconsin Pewaukee, WI D1 '17 91 Stephon Tuitt DE 6-6 303 05/23/93 27 7 Notre Dame Miami, FL D2 '14 92 Olasunkanmi Adeniyi LB 6-1 248 09/12/97 23 3 Toledo Houston, TX UDFA '18 94 Tyson Alualu DE 6-3 304 05/12/87 33 11 California Honolulu, HI UFA '17 95 Chris Wormley DL 6-5 300 08/25/93 27 4 Michigan Toledo TR '20 (BAL) 96 Isaiah Buggs DE 6-3 295 08/24/96 24 2 Alabama Ruston, LA D6b '19 97 Cameron Heyward DT 6-5 295 05/06/89 31 10 Ohio State Pittsburgh, PA D1 '11 98 Vince Williams LB 6-1<								8			
91 Stephon Tuitt DE 6-6 303 05/23/93 27 7 Notre Dame Miami, FL D2 '14 92 Olasunkanmi Adeniyi LB 6-1 248 09/12/97 23 3 Toledo Houston, TX UDFA '18 94 Tyson Alualu DE 6-3 304 05/12/87 33 11 California Honolulu, HI UFA '17 95 Chris Wormley DL 6-5 300 08/25/93 27 4 Michigan Toledo TR '20 (BAL) 96 Isaiah Buggs DE 6-3 295 08/24/96 24 2 Alabama Ruston, LA D6b '19 97 Cameron Heyward DT 6-5 295 05/06/89 31 10 Ohio State Pittsburgh, PA D1 '11 98 Vince Williams LB 6-1 233 12/27/89 30 8 Florida State Davenport, FL D6b '13 99 Henry Mondeaux DE											
92 Olasunkanmi Adeniyi LB 6-1 248 09/12/97 23 3 Toledo Houston, TX UDFA '18 94 Tyson Alualu DE 6-3 304 05/12/87 33 11 California Honolulu, HI UFA '17 95 Chris Wormley DL 6-5 300 08/25/93 27 4 Michigan Toledo TR'20 (BAL) 96 Isaiah Buggs DE 6-3 295 08/24/96 24 2 Alabama Ruston, LA D6b '19 97 Cameron Heyward DT 6-5 295 05/06/89 31 10 Ohio State Pittsburgh, PA D1 '11 98 Vince Williams LB 6-1 233 12/27/89 30 8 Florida State Davenport, FL D6b '13 99 Henry Mondeaux DE 6-4 280 09/19/95 25 1 Oregon Portland, OR FA '18 RESERVE/INJURED LIST 33											
94 Tyson Alualu DE 6-3 304 05/12/87 33 11 California Honolulu, HI UFA '17 95 Chris Wormley DL 6-5 300 08/25/93 27 4 Michigan Toledo TR '20 (BAL) 96 Isaiah Buggs DE 6-3 295 08/24/96 24 2 Alabama Ruston, LA D6b '19 97 Cameron Heyward DT 6-5 295 05/06/89 31 10 Ohio State Pittsburgh, PA D1 '11 98 Vince Williams LB 6-1 233 12/27/89 30 8 Florida State Davenport, FL D6b '13 99 Henry Mondeaux DE 6-4 280 09/19/95 25 1 Oregon Portland, OR FA '18 RESERVE/INJURED LIST 33 Trey Edmunds RB 6-2 223 12/30/94 25 3 Maryland Danville, VA UDFA '18 48											
95 Chris Wormley DL 6-5 300 08/25/93 27 4 Michigan Toledo TR '20 (BAL) 96 Isaiah Buggs DE 6-3 295 08/24/96 24 2 Alabama Ruston, LA D6b '19 97 Cameron Heyward DT 6-5 295 05/06/89 31 10 Ohio State Pittsburgh, PA D1 '11 98 Vince Williams LB 6-1 233 12/27/89 30 8 Florida State Davenport, FL D6b '13 99 Henry Mondeaux DE 6-4 280 09/19/95 25 1 Oregon Portland, OR FA '18 RESERVE/INJURED LIST 33 Trey Edmunds RB 6-2 223 12/30/94 25 3 Maryland Danville, VA UDFA '18 48 Bud Dupree LB 6-4 269 02/12/93 27 6 Kentucky Macon, GA D1 '15 54											
96 Isaiah Buggs DE 6-3 295 08/24/96 24 2 Alabama Ruston, LA D6b '19 97 Cameron Heyward DT 6-5 295 05/06/89 31 10 Ohio State Pittsburgh, PA D1 '11 98 Vince Williams LB 6-1 233 12/27/89 30 8 Florida State Davenport, FL D6b '13 99 Henry Mondeaux DE 6-4 280 09/19/95 25 1 Oregon Portland, OR FA '18 RESERVE/INJURED LIST 33 Trey Edmunds RB 6-2 223 12/30/94 25 3 Maryland Danville, VA UDFA '18 48 Bud Dupree LB 6-4 269 02/12/93 27 6 Kentucky Macon, GA D1 '15 54 Ulysees Gilbert III LB 6-0 230 08/09/97 23 2 Akron Ocala, FL D6c '19 55											
97 Cameron Heyward DT 6-5 295 05/06/89 31 10 Ohio State Pittsburgh, PA D1 '11 98 Vince Williams LB 6-1 233 12/27/89 30 8 Florida State Davenport, FL D6b '13 99 Henry Mondeaux DE 6-4 280 09/19/95 25 1 Oregon Portland, OR FA '18 RESERVE/INJURED LIST 33 Trey Edmunds RB 6-2 223 12/30/94 25 3 Maryland Danville, VA UDFA '18 48 Bud Dupree LB 6-4 269 02/12/93 27 6 Kentucky Macon, GA D1 '15 54 Ulysees Gilbert III LB 6-0 230 08/09/97 23 2 Akron Ocala, FL D6c '19 55 Devin Bush LB 5-11 234 07/18/98 22 2 Michigan Pembroke Pines, FL D1' 19 7											
98 Vince Williams LB 6-1 233 12/27/89 30 8 Florida State Davenport, FL D6b '13 99 Henry Mondeaux DE 6-4 280 09/19/95 25 1 Oregon Portland, OR FA '18 RESERVE/INJURED LIST 33 Trey Edmunds RB 6-2 223 12/30/94 25 3 Maryland Danville, VA UDFA '18 48 Bud Dupree LB 6-4 269 02/12/93 27 6 Kentucky Macon, GA D1 '15 54 Ulysees Gilbert III LB 6-0 230 08/09/97 23 2 Akron Ocala, FL D6c '19 55 Devin Bush LB 5-11 234 07/18/98 22 2 Michigan Pembroke Pines, FL D1' 19 71 Matt Feiler G 6-6 330 07/07/92 28 4 Bloomsburg (PA) Strasburg, PA FA '16 72<											_
99 Henry Mondeaux DE 6-4 280 09/19/95 25 1 Oregon Portland, OR FA '18 RESERVE/INJURED LIST 33 Trey Edmunds RB 6-2 223 12/30/94 25 3 Maryland Danville, VA UDFA '18 48 Bud Dupree LB 6-4 269 02/12/93 27 6 Kentucky Macon, GA D1 '15 54 Ulysees Gilbert III LB 6-0 230 08/09/97 23 2 Akron Ocala, FL D6c '19 55 Devin Bush LB 5-11 234 07/18/98 22 2 Michigan Pembroke Pines, FL D1' 19 71 Matt Feiler G 6-6 330 07/07/92 28 4 Bloomsburg (PA) Strasburg, PA FA '16 72 Zach Banner OT 6-8 335 12/25/93 26 4 USC Tacoma, WA FA '19											
RESERVE/INJURED LIST 33 Trey Edmunds RB 6-2 223 12/30/94 25 3 Maryland Danville, VA UDFA '18 48 Bud Dupree LB 6-4 269 02/12/93 27 6 Kentucky Macon, GA D1 '15 54 Ulysees Gilbert III LB 6-0 230 08/09/97 23 2 Akron Ocala, FL D6c '19 55 Devin Bush LB 5-11 234 07/18/98 22 2 Michigan Pembroke Pines, FL D1' 19 71 Matt Feiler G 6-6 330 07/07/92 28 4 Bloomsburg (PA) Strasburg, PA FA '16 72 Zach Banner OT 6-8 335 12/25/93 26 4 USC Tacoma, WA FA '19											
33 Trey Edmunds RB 6-2 223 12/30/94 25 3 Maryland Danville, VA UDFA '18 48 Bud Dupree LB 6-4 269 02/12/93 27 6 Kentucky Macon, GA D1 '15 54 Ulysees Gilbert III LB 6-0 230 08/09/97 23 2 Akron Ocala, FL D6c '19 55 Devin Bush LB 5-11 234 07/18/98 22 2 Michigan Pembroke Pines, FL D1' 19 71 Matt Feiler G 6-6 330 07/07/92 28 4 Bloomsburg (PA) Strasburg, PA FA '16 72 Zach Banner OT 6-8 335 12/25/93 26 4 USC Tacoma, WA FA '19			VΕ	0-4	ZŏU	לל/לו /לט	۷)	1	uregun	rui lidilu, UN	ra 16
48 Bud Dupree LB 6-4 269 02/12/93 27 6 Kentucky Macon, GA D1 '15 54 Ulysees Gilbert III LB 6-0 230 08/09/97 23 2 Akron Ocala, FL D6c '19 55 Devin Bush LB 5-11 234 07/18/98 22 2 Michigan Pembroke Pines, FL D1' 19 71 Matt Feiler G 6-6 330 07/07/92 28 4 Bloomsburg (PA) Strasburg, PA FA '16 72 Zach Banner OT 6-8 335 12/25/93 26 4 USC Tacoma, WA FA '19			00	()	222	12/20/04	2.5	2	M1	Daniilla MA	LIDEA 140
54 Ulysees Gilbert III LB 6-0 230 08/09/97 23 2 Akron Ocala, FL D6c '19 55 Devin Bush LB 5-11 234 07/18/98 22 2 Michigan Pembroke Pines, FL D1' 19 71 Matt Feiler G 6-6 330 07/07/92 28 4 Bloomsburg (PA) Strasburg, PA FA '16 72 Zach Banner OT 6-8 335 12/25/93 26 4 USC Tacoma, WA FA '19											
55 Devin Bush LB 5-11 234 07/18/98 22 2 Michigan Pembroke Pines, FL D1' 19 71 Matt Feiler G 6-6 330 07/07/92 28 4 Bloomsburg (PA) Strasburg, PA FA '16 72 Zach Banner OT 6-8 335 12/25/93 26 4 USC Tacoma, WA FA '19		· · · · · · · · · · · · · · · · · · ·									
71 Matt Feiler G 6-6 330 07/07/92 28 4 Bloomsburg (PA) Strasburg, PA FA '16 72 Zach Banner OT 6-8 335 12/25/93 26 4 USC Tacoma, WA FA '19											
72 Zach Banner OT 6-8 335 12/25/93 26 4 USC Tacoma, WA FA '19											
81 Zach Gentry TE 6-8 265 09/10/96 24 2 Michigan Albuquerque, NM D5 '19		Zach Banner				12/25/93	26	4	USC		
Evnerience Includes 2020 Season /// Number of Players on Active Roster: 52							24	2	Michigan	Albuquerque, NM	D5 '19

Experience Includes 2020 Season /// Number of Players on Active Roster: 52

AFC WILD CARD - STEELERS VS. BROWNS | 81



PRACTICE SQUAD ROSTER // RESERVE/COVID-19

No.	Name	Pos.	Ht.	Wt.	DOB	Age	Exp.	College	Birthplace	How Acg
6	Devlin Hodges	QB	6-1	210	04/12/96	24	2	Samford	Kimberly, AL	UDFA '19
8	Corliss Waitman	Р	6-2	210	07/21/95	25	R	South Alabama	Milton, FL	UDFA' 20
15	Cody White	WR	6-3	215	11/28/98	22	R	Michigan State	Novi, MI	FA '20
16	Matthew Wright	K	6-0	179	03/22/96	24	1	UCF	Lancaster, PA	FA '20
29	Wendell Smallwood	RB	5-10	208	01/20/94	26	4	West Virginia	Wilmington, DE	FA '20
35	John Battle	S	6-0	201	02/21/95	25	1	LSU	Hallandale, FL	FA' 20
46	Christian Kuntz	LS	6-2	228	04/13/94	26	1	Duquesne	Pittsburgh, PA	FA '20
62	Brandon Walton	T	6-5	300	03/18/98	22	R	Florida Atlantic	Clearwater, FL	FA '20
67	Calvin Taylor	DE	6-9	310	12/24/96	24	R	Kentucky	Orangebug, SC	UDFA' 20
77	John Leglue	T	6-7	310	04/17/96	24	1	Tulane	Alexandria, LA	FA '20
83	Anthony Johnson	WR	6-2	220	01/29/95	25	1	Buffalo	Rock Hill, SC	FA' 20
88	Charles Jones	TE	6-4	225	08/05/96	24	1	Tulane	New Orleans, LA	FA '20
93	Demarcus Christmas	DT	6-3	302	07/04/95	25	1	Florida State	Sarasota, FL	FA '20
88	Charles Jones	TE	6-4	225	08/05/96	24	1	Tulane	New Orleans, LA	FA '20
RESERV	E/COVID-19 LIST									
23	Joe Haden	СВ	5-11	195	#REF!		11	Florida	FA '17	
49	Cassius Marsh	LB	6-4	254	#REF!		7	UCLA	FA' 20	
85	Eric Ebron	TE	6-4	253	#REF!		7	North Carolina	UFA' 20	

PRONUNCIATION GUIDE

Olasunkanmi Adeniyi - OH-la-suhn-KAHN-mee ah-DAY-nee

Tyson Alualu - AH-loo AH-loo

Eric Ebron - EE-bron

Minkah Fitzpatrick - MINK-uh J.C. Hassenauer - Hass-en-our Danny Isidora - iz-uh-DORA **Diontae Johnson -** dee-ON-tay Henry Mondeaux - mawn-D00

Chukwuma Okorafor - Chuck-W00-muh oh-KOR-uh-for

Stephon Tuitt - Steff-on Too-it



POSITIONAL ROSTER - OFFENSE

QUARTE	RBACKS (3)									
2	Mason Rudolph	QB	6-5	235	07/17/95	25	2	Oklahoma State	Rock Hill, SC	D3a '18
5	Josh Dobbs	QB	6-3	216	01/26/95	25	3	Tennessee	Alpharetta, GA	D4 '17
7	Ben Roethlisberger	QB	6-5	240	03/02/82	38	17	Miami (OH)	Findlay, OH	D1 '04
RUNNIN	IG BACKS/FULLBACKS (5)									
24	Benny Snell Jr.	RB	5-10	224	02/27/98	22	2	Kentucky	Columbus, OH	D4 '19
26	Anthony McFarland Jr.	RB	5-8	193	03/04/98	22	R	Maryland	Hyatsville, MD	D4a '20
30	James Conner	RB	6-1	233	05/05/95	25	4	Pittsburgh	Erie, PA	D3b '17
38	Jaylen Samuels	RB	6-0	225	07/29/96	24	3	North Carolina State	Charlotte, NC	D5b '18
44	Derek Watt	FB	6-2	234	11/07/92	27	5	Wisconsin	Pewaukee, WI	UFA' 20
WIDE RE	ECEIVERS (6)									
11	Chase Claypool	WR	6-4	238	07/08/98	22	R	Notre Dame	Abbotsford, British Columb	oia, CanadaD2 '20
13	James Washington	WR	5-11	213	04/02/96	24	3	Oklahoma State	Stamford, TX	D2 '18
14	Ray-Ray McCloud	WR	5-9	190	08/15/96	24	2	Clemson	Tampa, FL	FA '20
17	Deon Cain	WR	6-2	202	08/09/96	24	3	Clemson	Tampa, FL	FA '19
18	Diontae Johnson	WR	5-10	183	07/05/96	23	2	Toledo	Ruskin, FL	D3a '19
19	JuJu Smith-Schuster	WR	6-1	215	11/22/96	23	4	USC	Long Beach, CA	D2 '17
TIGHT E										
87	Kevin Rader	TE	6-4	250	04/26/95	25	1	Youngstown State	Pittsburgh, PA	FA '19
89	Vance McDonald	TE	6-4	267	06/13/90	30	8	Rice	Winnie, TX	TR'17 (SF)
OFFENSI	IVE LINEMEN (9)									
53	Maurkice Pouncey	C	6-4	304	07/24/89	31	11	Florida	Lakeland, FL	D1 '10
60	J.C. Hassenauer	C	6-2	295	09/01/94	26	1	Alabama	Woodbury, Minn	FA '19
64	Danny Isidora	0L	6-3	306	06/05/94	26	4	Miami	Weston, FL	FA '20
65	Jerald Hawkins	TE	6-6	305	10/16/93	27	5	LSU	Baldwin, LA	FA '20
66	David DeCastro	G	6-5	316	01/11/90	30	9	Stanford	Bellevue, WA	D1 '12
68	Anthony Coyle	T	6-4	298	09/19/96	24	1	Fordham	Staten Island, NY	FA '20
69	Kevin Dotson	OL	6-4	321	09/18/96	24	R	Louisiana	Plaquemine, LA	D4b '20
76	Chukwuma Okorafor	OL	6-6	320	08/08/97	21	3	Western Michigan	Southfield, MI	D3b '18
78	Alejandro Villanueva	OT	6-9	320	09/22/88	32	6	Army	Meridian, MS	FA '14
LONG SN	NAPPER (1)									
57	Kameron Canaday	LS	6-4	245	08/20/92	28	4	Portland State	Eugene, OR	FA '17
KICKER										
9	Chris Boswell	K	6-2	185	03/16/91	29	6	Rice	Fort Worth, TX	FA '15
RESERVE	E/INJURED LIST	,								
33	Trey Edmunds	RB	6-2	223	12/30/94	25	3	Maryland	Danville, VA	UDFA '18
71	Matt Feiler	G	6-6	330	07/07/92	28	4	Bloomsburg (PA)	Strasburg, PA	FA '16
72	Zach Banner	OT	6-8	335	12/25/93	26	4	USC	Tacoma, WA	FA '19
81	Zach Gentry	TE	6-8	265	09/10/96	24	2	Michigan	Albuquerque, NM	D5 '19

www.steelers.com

Experience Includes 2020 Season



POSITIONAL ROSTER - DEFENSE

DEFENC	IVE LINEAUN (7)									
	IVE LINEMEN (7) Carlos Davis	DT	6.2	220	00/22/06	24	D	Nobracka	Plus Carings MO	D7 '20
73			6-2	320	08/22/96	24	R	Nebraska	Blue Springs, MO	
91	Stephon Tuitt	DE	6-6	303	05/23/93	27	7	Notre Dame	Miami, FL	D2 '14
94	Tyson Alualu	DE	6-3	304	05/12/87	33	11	California	Honolulu, HI	UFA '17
95	Chris Wormley	DL	6-5	300	08/25/93	27	4	Michigan	Toledo	TR '20 (BAL)
96	Isaiah Buggs	DE	6-3	295	08/24/96	24	2	Alabama	Ruston, LA	D6b '19
97	Cameron Heyward	DT	6-5	295	05/06/89	31	10	Ohio State	Pittsburgh, PA	D1 '11
99	Henry Mondeaux	DE	6-4	280	09/19/95	25	1	Oregon	Portland, OR	FA '18
	CKERS (9)									
27	Marcus Allen	LB	6-2	215	08/07/96	24	1	Penn State	Silver Spring, MD	D5a '18
40	Tegray Scales	LB	6-0	227	05/10/96	24	11	Indiana	Cincinnati, OH	FA '20
45	Jayrone Elliott	LB	6-3	240	11/11/91	29	5	Toledo	Cleveland, OH	FA '20
49	Cassius Marsh	LB	6-4	254	7/7/92	28	7	UCLA	Westlake, CA	FA '20
51	Avery Williamson	LB	6-1	246	03/09/92	28	6	Kentucky	Cleveland, OH	TR'20 (NYJ)
56	Alex Highsmith	LB	6-4	242	08/07/97	23	R	Charlotte	Wilmington, NC	D3 '20
90	T.J. Watt	LB	6-4	252	10/11/94	26	4	Wisconsin	Pewaukee, WI	D1 '17
92	Olasunkanmi Adeniyi	LB	6-1	248	09/12/97	23	3	Toledo	Houston, TX	UDFA '18
98	Vince Williams	LB	6-1	233	12/27/89	30	8	Florida State	Davenport, FL	D6b '13
DEFENS	IVE BACKS (11)									
20	Cameron Sutton	CB	5-11	188	02/27/95	25	4	Tennessee	Jonesboro, GA	D3a '17
21	Sean Davis	S	6-1	202	10/23/93	27	5	Maryland	Washington, DC	D2 '16
22	Steven Nelson	СВ	5-11	194	01/22/93	27	6	Oregon State	Warner Robins, GA	FA '19
23	Joe Haden	СВ	5-11	195	04/14/89	31	11	Florida	Fort Washington, MD	FA'17
25	Antoine Brooks Jr.	S	5-11	210	10/28/97	23	R	Maryland	Lanham, MD	D6 '20
28	Mike Hilton	СВ	5-9	184	03/09/94	26	4	Mississippi	Fayetteville, GA	FA '16
31	Justin Layne	СВ	6-2	192	01/12/98	22	2	Michigan State	Cleveland, OH	D3b '19
34	Terrell Edmunds	S	6-1	217	01/20/97	23	3	Virgina Tech	Danville, VA	D1' 18
37	Jordan Dangerfield	S	5-11	199	12/25/90	29	4	Towson	Elmont, NY	FA '15
39	Minkah Fitzpatrick	S	6-1	207	11/17/96	24	3	Alabama	Old Bridge, N.J.	TR '19 (MIA)
42	James Pierre	СВ	6-2	185	9/16/96	24	R	Florida Atlantic	Deerfield Beach, FL	UDFA' 20
PUNTER									·	
4	Jordan Berry	Р	6-5	195	03/18/91	29	6	Eastern Kentucky	Melbourne, Victoria, Australia	FA '15
RESERV	E/INJURED LIST							*		
41	Robert Spillane	LB	6-1	229	12/14/95	25	2	Western Michigan	Oak Park, IL	FA '19
48	Bud Dupree	LB	6-4	269	02/12/93	27	6	Kentucky	Macon, GA	D1 '15
54	Ulysees Gilbert III	LB	6-0	230	08/09/97	23	2	Akron	Ocala, FL	D6c '19
55	Devin Bush	LB	5-11	234	07/18/98	22	2	Michigan	Pembroke Pines, FL	D1' 19
Funania	nce Includes 2020 Season		-	-						<u> </u>



ROSTER BY EXPERIENCE

17th Yea	ar (1)									
7	Ben Roethlisberger	QB	6-5	240	03/02/82	38	17	Miami (OH)	Findlay, OH	D1 '04
11th Yea		QD	0 3	270	03/02/02	30	17	ivilaitii (OTI)	Tillulay, Off	DI 01
53	Maurkice Pouncey	C	6-4	304	07/24/89	31	11	Florida	Lakeland, FL	D1 '10
										UFA '17
94	Tyson Alualu	DE	6-3	304	05/12/87	33	11	California	Honolulu, HI	UFA 1/
10th Ye										
97	Cameron Heyward	DT	6-5	295	05/06/89	31	10	Ohio State	Pittsburgh, PA	D1 '11
9th Yea	r (1)									
66	David DeCastro	G	6-5	316	01/11/90	30	9	Stanford	Bellevue, WA	D1 '12
8th Yea	r (2)									
89	Vance McDonald	TE	6-4	267	06/13/90	30	8	Rice	Winnie, TX	TR'17 (SF)
98	Vince Williams	LB	6-1	233	12/27/89	31	8	Florida State	Davenport, FL	D6b '13
7th Yea			0 1	233	12/2//07	31		Horida State	buvenpore, r E	
91	Stephon Tuitt	DE	6-6	303	05/23/93	27	7	Notro Damo	Miami, FL	D2 '14
		VE	0-0	303	03/23/93	21	/	Notre Dame	IVIIdIIII, FL	DZ 14
6th Yea										
4	Jordan Berry	Р	6-5	195	03/18/91	29	6	Eastern Kentucky	Melbourne, Victoria, Australia	FA '15
9	Chris Boswell	K	6-2	185	03/16/91	29	6	Rice	Fort Worth, TX	FA '15
22	Steven Nelson	CB	5-11	194	01/22/93	27	6	Oregon State	Warner Robins, GA	UFA '19
51	Avery Williamson	LB	6-1	246	03/09/92	28	6	Kentucky	Cleveland, OH	TR'20 (NYJ)
78	Alejandro Villanueva	OT	6-9	320	09/22/88	32	6	Army	Meridian, MS	FA '14
5th Yea									* :	
21	Sean Davis	S	6-1	202	10/23/93	27	5	Maryland	Washington, DC	D2 '16
44	Derek Watt	FB	6-2	234	11/07/92	28	5	Wisconsin	Pewaukee, WI	UFA' 20
45	Jayrone Elliott	LB	6-3	240	11/11/91	29	5	Toledo	Cleveland, OH	FA '20
55	Jerald Hawkins	0L	6-6	305	10/16/93	27	5	LSU	Baldwin, LA	FA '20
4th Yea										
19	JuJu Smith-Schuster	WR	6-1	215	11/22/96	23	4	USC	Long Beach, CA	D2 '17
20	Cameron Sutton	CB	5-11	188	02/27/95	25	4	Tennessee	Jonesboro, GA	D3a '17
28	Mike Hilton	СВ	5-9	184	03/09/94	26	4	Mississippi	Fayetteville, GA	FA '16
30	James Conner	RB	6-1	233	05/05/95	25	4	Pittsburgh	Erie, PA	D3b '17
37	Jordan Dangerfield	S	5-11	199	12/25/90	29	4	Towson	Elmont, NY	FA '15
57	Kameron Canaday	LS	6-4	245	08/20/92	28	4	Portland State	Eugene, OR	FA '17
64	Danny Isidora	OL.	6-3	306	06/05/94	26	4	Miami	Weston, FL	FA '20
	T.J. Watt	LB	6-4	252		26	4			D1 '17
90					10/11/94			Wisconsin	Pewaukee, WI	
95	Chris Wormley	DL	6-5	300	08/25/93	27	4	Michigan	Toledo	TR '20 (BAL)
3rd Yea										
5	Josh Dobbs	QB	6-3	216	01/26/95	25	3	Tennessee	Alpharetta, GA	D4 '17
13	James Washington	WR	5-11	213	04/02/96	24	3	Oklahoma State	Stamford, TX	D2 '18
17	Deon Cain	WR	6-2	202	08/09/96	24	3	Clemson	Tampa, FL	FA '19
27	Marcus Allen	LB	6-2	215	08/07/96	24	2	Penn State	Silver Spring, MD	D5a '18
34	Terrell Edmunds	S	6-1	217	01/20/97	23	3	Virgina Tech	Danville, VA	D1 '18
38	Jaylen Samuels	RB	6-0	225	07/29/96	24	3	North Carolina State	Charlotte, NC	D5b '18
39	Minkah Fitzpatrick	S	6-1	207	11/17/96	23	3	Alabama	Old Bridge, N.J.	TR '19 (MIA)
76					08/08/97			Western Michigan		D3b '18
	Chukwuma Okorafor	OL LB	6-6	320		21	3		Southfield, MI	
92	Olasunkanmi Adeniyi	LB	6-1	248	09/12/97	23	3	Toledo	Houston, TX	UDFA '18
2nd Yea									- 1 1 1 1 1 1 1 1 1 1 1 1 1 1 1 1 1 1 1	
2	Mason Rudolph	QB	6-5	235	07/17/95	25	2	Oklahoma State	Rock Hill, SC	D3a '18
14	Ray-Ray McCloud	WR	5-9	190	08/15/96	24	2	Clemson	Tampa, FL	FA '20
18	Diontae Johnson	WR	5-10	183	07/05/96	23	2	Toledo	Ruskin, FL	D3a '19
24	Benny Snell Jr.	RB	5-10	224	02/27/98	22	2	Kentucky	Columbus, OH	D4 '19
<u>- · </u>	Justin Layne	СВ	6-2	192	01/12/98	22	2	Michigan State	Cleveland, OH	D3b '19
96	Isaiah Buggs	DE	6-3	295	08/24/96	24	2	Alabama	Ruston, LA	D6b '19
1st Year		- DL	0 3	273	00121170	<u> </u>		/ Hubumu	naston, En	300 17
		1.0	6.0	227	0E /10 /0C	24	1	Indiana	Cincinnati OII	EV 130
40	Tegray Scales	LB	6-0	227	05/10/96	24	1	Indiana	Cincinnati, OH	FA '20
50	J.C. Hassenauer	<u> </u>	6-2	295	09/01/94	26	1	Alabama	Woodbury, Minn	FA '19
58	Anthony Coyle	T	6-4	298	09/19/96	24	1	Fordham	Staten Island, NY	FA '20
99	Henry Mondeaux	DE	6-4	280	09/19/95	25	1	Oregon	Portland, OR	FA '18
Rookies	5 (7)					-				
11	Chase Claypool	WR	6-4	238	07/08/98	22	R	Notre Dame	Abbotsford, British Columbia, Canada	D2 '20
25	Antoine Brooks Jr.	S	5-11	210	10/28/97	23	R	Maryland	Lanham, MD	D6 '20
26	Anthony McFarland Jr.	RB	5-8	193	03/04/98	22	R	Maryland	Hyatsville, MD	D4a '20
<u>42</u>									Deerfield Beach, FL	
	James Pierre	СВ	6-2	185	9/16/96	24	R	Florida Atlantic		UDFA' 20
56	Alex Highsmith	LB	6-4	242	08/07/97	23	R	Charlotte	Wilmington, NC	D3 '20
69	Kevin Dotson	0L	6-4	321	09/18/96	24	R	Louisiana	Plaquemine, LA	D4b '20
73	Carlos Davis	DT	6-2	320	08/22/96	24	R	Nebraska	Blue Springs, MO	D7 '20

www.steelers.com



HOW THE STEELERS WERE BUILT

Year	Draftees (29)	Free Agents (23)	Trades/Waivers (3)	
2020	Chase Claypool (2nd) Anthony McFarland Jr. (4th) Alex Highsmith (3rd) Kevin Dotson (4th) Carlos Davis (7th)	Jordan Berry (FA) Eric Ebron (UFA) Derek Watt (UFA) Ray-Ray McCloud (FA) James Pierre (UDFA) Josh Dobbs (D4 '17, FA '20) Sean Davis (D2 '16, FA '20) Jerald Hawkins (FA) Cassius Marsh (FA) Danny Isidora (FA) Deon Cain (FA) Anthony Coyle (FA)	Chris Wormley (T-BAL)	
2019	Devin Bush (1st-IR) Diontae Johnson (3rd) Justin Layne (3rd) Benny Snell Jr. (4th) Zach Gentry (5th-IR) Ulysees Gilbert III (6th-IR) Isaiah Buggs (6th)	Steve Nelson (UFA) Zach Banner (FA-IR) Robert Spillane (FA-IR) J.C. Hassenauer (FA)	Minkah Fitzpatrick (T-MIA)	
2018	Terrell Edmunds (1st) James Washington (2nd) Chukwuma Okorafor (3rd) Mason Rudolph (3rd) Jaylen Samuels (5th)	Olasunkanmi Adeniyi (UDFA) Trey Edmunds (UDFA-IR) Henry Mondeaux (FA)		
2017	T.J. Watt (1st) JuJu Smith-Schuster (2nd) James Conner (3rd) Cameron Sutton (3rd)	Joe Haden (FA) Kameron Canaday (FA) Tyson Alualu (UFA-JAX)	Vance McDonald (T-SF)	
2016		Mike Hilton (FA) Matt Feiler (FA–IR)		
2015	Bud Dupree (1st-IR)	Chris Boswell (FA) Jordan Dangerfield (FA)		
2014	Stephon Tuitt (2nd)	Alejandro Villanueva (FA)		
2013	Vince Williams (6th)			
2012	David DeCastro (1st)			
2011	Cameron Heyward (1st)			
2010	Maurkice Pouncey (1st)			
2004	Ben Roethlisberger (1st)			



2020 DEPTH CHART

				OFFENSE		
Pos.	No.	Name	No.	Name	No.	Name
WR	18	DIONTAE JOHNSON (5-10, 183, 2)	13	James Washington (5–11, 213, 3)	17	Deon Cain (6-2, 202, 3)
LT	78	ALEJANDRO VILLANUEVA (6-9, 320, 6)	76	Chukwuma Okorafor (6-6, 320, 3)	68	Anthony Coyle (6-4, 298, 1)
LG	69	KEVIN DOTSON (6-4, 321, R)	<u>64</u>	<u>Danny Isidora (6-4, 306, 4)</u>		
C	53	MAURKICE POUNCEY (6-4, 304, 11)	60	J.C. Hassenauer (6-2, 295, 1)		
RG	66	DAVID DECASTRO (6-5, 316, 9)	<u>69</u>	Kevin Dotson (6-4, 304, 11)		
RT	76	CHUKWUMA OKORAFOR (6-6, 320, 3)	65	Jerald Hawkins (6-6, 305, 5)		
TE	85	ERIC EBRON (6-4, 253, 7) -OR-	89	VANCE MCDONALD (6-4, 267, 8)	87	Kevin Rader (6-4, 250, 1)
RB	30	JAMES CONNER (6-1, 233, 4)	24	Benny Snell Jr. (5-10, 224, 2)	<u>26</u>	Anthony McFarland Jr. (5–8, 193, R)
					38	Jaylen Samuels (6-0, 225, 3)
FB	44	DEREK WATT (6-2, 234, 5)				
QB	7	BEN ROETHLISBERGER (6-5, 240, 17)	2	Mason Rudolph (6-5, 235, 2)	5	Josh Dobbs (6-3, 216, 3)
WR	19	JUJU SMITH-SCHUSTER (6-1, 215, 4)	11	Chase Claypool (6-4, 238, R)	14	Ray-Ray McCloud (5-9, 190, 2)
				DEFENSE		
Pos.	No.	Name	No.	Name	No.	Name
DT	97	CAMERON HEYWARD (6-5, 295, 10)	<u>73</u>	<u>Carlos Davis (6-2, 320, R)</u>		
NT	94	TYSON ALUALU (6-3, 304, 11)	96	Isaiah Buggs (6-3, 295, 2)		
DE	91	STEPHON TUITT (6-6, 303, 7)	95	Chris Wormley (6-5, 300, 4)	99	Henry Mondeaux (6-4, 280, 1)
LOLB	90	T.J. WATT (6-4, 252, 4)	92	Olasunkanmi Adeniyi (6-1, 248, 3)		
LILB	51	AVERY WILLIAMSON (6-1, 246, 6)	27	Marcus Allen (6-2, 215, 1)		
RILB	98	VINCE WILLIAMS (6-1, 233, 8)	40	Tegray Scales (6-0, 227, 1)		
ROLB	<u>56</u>	ALEX HIGHSMITH (6-4, 242, R)	49	Cassius Marsh (6-4, 254, 7)	45	Jayrone Elliott (6-3, 240, 5)
LCB	23	JOE HADEN (5-11, 195, 11)	<u>42</u>	<u>James Pierre (6-2, 185, R)</u>		
FS	39	MINKAH FITZPATRICK (6-1, 207, 3)	21	Sean Davis (6-1, 202, 5)	25	Antoine Brooks (5-11, 210, R)
SS	34	TERRELL EDMUNDS (6-1, 217, 3)	21	Sean Davis (6-1, 202, 5)	37	Jordan Dangerfield (5-11, 199, 4)
RCB	22	STEVEN NELSON (5-11, 194, 6)	31	Justin Layne (6-2, 192, 2)		
NICK**	28	MIKE HILTON (5-9, 184, 4)	20	Cameron Sutton (5-11, 188, 4)		
				SPECIAL TEAMS		
Pos.	No.	Name	No.	Name	No.	Name
P	4	JORDAN BERRY (6-5, 210, 6)				
K	9	CHRIS BOSWELL (6-2, 185, 5)				
LS	57	KAMERON CANADAY (6-4, 245, 3)				
Н	4	JORDAN BERRY (6-5, 210, 6)				
KR	14	RAY-RAY MCCLOUD (5-9, 190, 2)	<u>26</u>	Anthony McFarland Jr. (5–8, 193, R)	<u>42</u>	James Pierre (6-2, 185, R)
PR	14	RAY-RAY MCCLOUD (5-9, 190, 2)	18	Diontae Johnson (5–10, 183, 2)	<u>42</u>	<u>James Pierre (6-2, 185, R)</u>

- 1/3 Placed CB Joe Haden, TE Eric Ebron & LB Cassius Marsh on the Reserve/COVID-19 List; OT **Anthony Coyle** & WR **Deon Cain** to the Active/Inactive roster from the practice squad; elevated TE Kevin Rader & K Matthew Wright to the Active/Inactive roster from the practice squad as a COVID-19 replacements.
- **12/29** Signed LB/LS **Christian Kuntz** and OT **John Leglue** to the practice squad; placed OT **Jarron Jones** on the Practice Squad/Injured List.
- **12/26** Signed LB **Tegray Scales** to the 53-man roster; elevated K **Matthew Wright** to the Active/Inactive roster from the practice squad & waived OL **Derwin Gray.**
- **12/25** Placed LB **Ulysees Gilbert III** on the Reserve/Injured List.
- **12/23** Activated LB **Vince Williams** from the Reserve/COVID-19 List.
- **12/23** Signed TE **Kevin Rader** to the practice squad; released LS **Christian Kuntz.**
- **12/21** Activated G **Danny Isidora** to the 53-man roster; elevated LB **Tegray Scales** to the Active/Inactive roster from the practice squad and released TE Kevin Rader.
- **12/15** Signed OL **Danny Isidora** from the Kansas City Chiefs practice squad.
- **12/14** Activated DE **Cassius Marsh** to the 53-man roster; placed G **Matt Feiler** on the Reserve/Injured List.
- **12/12** Activated LB **Ulysees Gilbert III** to the 53-man roster; elevated LB **Tegray Scales** to the Active/Inactive roster from the practice squad; placed LB **Robert Spillane** on the Reserve/Injured List.
- **12/11** Activated C **Maurkice Pouncey** from the Reserve/COVID-19 List.
- **12/10** Placed LB **Vince Willams** on the Reserve/COVID-19 List.
- **12/09** Activated RB James Conner from the Reserve/COVID-19 List; signed DE Cassius Marsh from the Indianapolis Colts practice squad
- 12/07 Activated OL Jerald Hawkins from the Reserve/COVID-19 List, elevated K Matthew **Wright** to the Active/Inactive roster from the practice squad & elevated OL **Anthony Coyle** to the Active/Inactive roster from the practice squad as a COVID-19 replacement.
- **12/05** Activated DE **Stephon Tuitt** from the Reserve/COVID-19 List.
- **12/03** Placed LB **Bud Dupree** on the Reserve/Injured List; signed S **Antoine Brooks Jr.** to the Active/Inactive roster.
- 12/2 Placed C Maurkice Pouncey on the Reserve/COVID-19 List; elevated RB Wendell **Smallwood** and OL **Anthony Coyle** to the Active/Inactive roster from the practice squad as COVID-19 replacements.
- 11/30 Activated G Kevin Dotson and DT Isaiah Buggs from the Reserve/COVID-19 List, signed K Matthew Wright to the practice squad and elevated S Antoine Brooks Jr. to the Active/Inactive roster from the practice squad as a COVID-19 replacement.
- **11/28** Placed RB **James Conner** on the Reserve/COVID-19 List.
- 11/27 Placed DT Isaiah Buggs, OL Jerald Hawkins and DE Stephon Tuitt on the Reserve/ COVID-19 List
- **11/26** Placed RB **Trey Edmunds** on the Reserve/Injured List.
- **11/24** Signed TE **Kevin Rader** to the active roster from the practice squad; signed LB/LS Christian Kuntz to the practice squad; placed TE Zach Gentry on the Reserve/Injured List and activated TE **Vance McDonald** from the Reserve/COVID-19 List.
- **11/21** Activated DL **Chris Wormley** to the 53-man roster.
- **11/17** Added TE **Charles Jones** to the Practice Squad; released LB Ray Wilborn from the Practice Squad
- 11/14 Placed OL Kevin Dotson on the Reserve/COVID-19 List; activated S Antoine Brooks **Jr.** from the practice squad to the 53-man roster
- 11/14 Activated QB Ben Roethlisberger, OL Jerald Hawkins, RB Jaylen Samuels and LB Vince Williams from the Reserve/COVID-19 List.
- 11/11 Signed LB **Tegray Scales** to the practice squad.
- 11/10 Signed RB Trey Edmunds to the 53-man roster.
- 11/10 Placed QB Ben Roethlisberger, OL Jerald Hawkins, RB Jaylen Samuels and LB Vince Williams on the Reserve/COVID-19 List.
- **11/9** Placed TE **Vance McDonald** on the reserve/COVID-19 list.
- 11/7 Added LB Avery Williamson and LB Jayrone Elliott to the 53-man roster; waived OL Stefen Wisniewski and RB Trey Edmunds; elevated S **Antoine Brooks Jr.** to the Active/ Inactive roster for Week 9; signed DT **Demarcus Christmas** to the practice squad
- 11/4 Activated OL Stefen Wisniewski to the 53-man roster; placed LB Ulysees Gilbert III on the Reserve/Injured List
- Agreed to acquire LB **Avery Williamson** and a 2022 seventh-round pick via trade from 11/2 the New York Jets in exchange for a 2022 fifth-round pick pending a physical
- 10/31 Placed DL Chris Wormley on the Reserve/Injured list; promoted RB Trey Edmunds from the practice squad to the 53-man roster.

- **10/26** Released WR Amara Darboh from the Practice Squad; Signed WR **Anthony Johnson** to the Practice Squad.
- 10/24 Signed P Jordan Berry
- **10/23** Released P Dustin Colquitt; placed LB **Devin Bush** on the Reserve/Injured List; promoted DE **Henry Mondeaux** to the 53-man roster; signed LB Ray Wilborn to the practice
- Signed DE **Calvin Taylor** to the practice squad; released DB Trajan Bandy from the practice squad.
- 9/24 Signed WR **Cody White** to the practice squad; DT Dan McCullers signed from the practice squad to the Chicago Bears active roster.
- 9/19 Signed T **Brandon Walton** to the practice squad.
- Placed OL Stefen Wisniewski on the Reserve/Injured list; promoted OT **Derwin Gray** from the practice squad to the 53-man roster
- 9/18 Signed S John Battle to the practice squad; S Curtis Riley signed from the practice squad to the Arizona Cardinals active roster
- Placed OT **Zach Banner** on the Reserve/Injured list/Signed OL **Jerald Hawkins**. 9/16
- 9/7 Signed QB **Delvin Hodges** to the practice squad
- 9/7 Signed P Dustin Colquitt; released P Jordan Berry
- 9/7 Signed RB Wendell Smallwood to the practice squad
- 9/6 Signed QB Josh Dobbs and S Sean Davis; released QB Devlin Hodges and S Curtis
- 9/6 Signed CB Traian Bandy, S Antoine Brooks Jr., WR Deon Cain, OT Anthony Coyle, WR Amara Darboh, RB Trey Edmunds, LB Jayrone Elliott, OT Derwin Gray, OT Jarron Jones, DT Daniel McCullers, DE Henry Mondeaux, TE Kevin Rader, S Curtis Riley and P Corliss Waitman to the practice squad
- Signed DT **Cameron Heyward** to a new five-year contract through the 2024 season
- Released QB Paxton Lynch, RB Kerrith Whyte Jr., RB Trey Edmunds, RB Wendell **Smallwood**, WR Saeed Blacknall, WR DeAndre Thompkins, WR **Deon Cain**, WR Amara Darboh, WR Ryan Switzer, OL Christian DiLauro, OL John Keenoy, OL Derwin Gray, OL Anthony Coyle, OL Jarron Jones, TE Kyle Markway, TE Kevin Rader, DL Cavon Walker, DL Henry Mondeaux, DL Calvin Taylor, DL Daniel McCullers, LB Tuzar Skipper, LB Jayrone Elliott, DB Trajan Bandy, DB John Battle, DB Antoine Brooks Jr., P Corliss Waitman and LS Liam McCullough
- 8/28 Signed WR Saeed Blacknall; released LB James Lockhart
- **8/28** Signed WR DeAndre Thompkins; released CB Alexander Myres
- 8/27 Signed LB Jayrone Eliott and LS Liam McCullough; released LB Leo Lewis, waived/ injured WR Anthony Johnson
- Signed TE Kyle Markway; waived/injured TE Dax Raymond 8/22
- Signed WR Ray-Ray McCloud; released WR Saeed Blacknall 8/21
- Activate RB **Jaylen Samuels** from the reserve/COVID-19 List; released FB Spencer Nigh
- Activated CB **Justin Layne** from the reserve/COVID-19 List; released CB Breon Borders 8/11
- 8/7 Activated WR **James Washington** from the reserve/COVID-19 List; released LB John
- 8/3 Waived DB Arrion Springs after he was activated off the reserve/COVID-19 List
- 8/3 Signed free agent S Curtis Riley
- Placed RB Jaylen Samuels and WR James Washington on the reserve/COVID-19 List 8/2
- Released QB J.T. Barrett, RB Ralph Webb, WR Quadree Henderson, OL Christian Montano, LB Christian Kuntz, LB Dewayne Hendrix, S Tyree Kinnel and DE Josiah Coatney
- 7/29 Placed CB Justin Layne on Reserve/COVID-19 List
- Signed RB **Wendell Smallwood** to a one-year contract 7/28
- Placed DB Arrion Springs on Reserve/COVID-19 List
- Signed 2020 NFL Draft picks, WR Chase Claypool, LB Alex Highsmith, RB Anthony McFarland Jr., OL Kevin Dotson, S Antoine Brooks Jr. and DT Carlos Davis all to four-year deals
- 7/21 Signed TE Dax Raymond
- Waived TE Christian Scotland-Williamson
- 5/1 Signed DT James Lockhart
- Signed C Christian Montano 4/30
- Signed DT Josiah Coatney 4/30
- 4/30 Signed RB Spencer Nigh
- Signed DE Calvin Taylor and P Corliss Waitman 4/28



♥ @Steelers ♥ @SteelersPRDept

f /Steelers

@@Steelers



2020 TRANSACTIONS

- 4/28 Signed LB Leo Lewis and DB James Pierre 4/28 Signed DB Trajan Bandy and LB John Houston
- 4/28 Exercised the fifth-year option on LB T.J. Watt
- 4/26 Released RB Darrin Hall, WR Jamal Custis and S Tray Matthews
- 4/25 Agreed to terms with the following undrafted rookie free agents: FB Spencer Nigh (Auburn), OG Christian Montano (Tulane), DB Trajan Bandy (Miami, Fla.), DB James Pierre (Florida Atlantic), LB James Lockhart (Baylor), LB Leo Lewis (Mississippi State), LB John Houston (Southern California), DE Josiah Coatney (Mississippi), DE Calvin Taylor (Kentucky) and P Corliss Waitman (Mississippi State)
- **4/25** Drafted RB **Anthony McFarland Jr.** (Maryland) in the 4th round of the 2020 NFL Draft (124th overall); Drafted OL **Kevin Dotson** (Louisiana-Lafayette) in the 4th round of the 2020 NFL Draft (135th overall); Drafted S **Antoine Brooks Jr.** (Maryland) in the 6th round of the 2020 NFL Draft (198th overall); Drafted DT Carlos Davis (Nebraska) in the 7th round of the 2020 NFL Draft (232nd overall)
- **4/24** Drafted WR **Chase Claypool** (Notre Dame) in the 2nd round of the 2020 NFL Draft (49th overall); Drafted LB Alex Highsmith (Charlotte) in the 3rd round of the 2020 NFL Draft (102nd overall)
- **4/23** LB **Bud Dupree** signed the franchise tag tender
- 4/20 Signed free-agent T Jarron Jones
- Signed free-agent DB Breaon Borders, T **Anthony Coyle**, C John Keenoy and DB Arrion Springs
- 4/13 Signed free-agent WR Saeed Blacknall
- 4/13 Signed free-agent DT Cavon Walker
- **3/30** Signed free-agent TE **Eric Ebron** to a two-year contract
- Signed free-agent DE Dewayne Hendrix, S Tyree Kinnel and LB/LS Christian Kuntz all to a one-year contract
- 3/25 Signed free-agent FB **Derek Watt** to a three-year contract
- **3/25** Signed free-agent OL **Stefen Wisniewski** to a two-year contract
- **3/20** Signed S **Jordan Dangerfield** to a new one-year contract
- Agreed to acquire DL **Chris Wormley** and a 2021 seventh-round pick via trade from the Baltimore Ravens in exchange for a 2021 fifth-round pick pending a physical
- 3/18 Signed OT **Zach Banner** to a new one-year contract
- 3/18 Tendered offers to restricted free agents OT Matt Feiler, CB Mike Hilton
- Signed LS **Kameron Canaday** to a two-year contract; terminated the contract of FB Roosevelt Nix
- Placed LB Ryan Shazier on the Reserve/Retired List 3/17
- **3/16** G Ramon Foster announces his retirement from the NFL
- Placed franchise tag on LB **Bud Dupree**
- Terminated the contracts of LB Mark Barron, LB Anthony Chickillo and WR Johnny Holton 3/16
- Signed S John Battle to a Reserve/Future contract 1/9
- 1/8 Signed WR Anthony Johnson to a Reserve/Future contract
- 1/7 Signed RB Darrin Hall to a Reserve/Future contract

AFC WILD CARD - STEELERS VS. BROWNS | 89



UPDATED PLAYER BIOS

92 OLA ADENIYI

INDIVIDUAL GAME HIGHLIGHTS

- **11/15 vs Cincinnati**: Forced a Cincinnati fumble on Pittsburgh's opening punt of the game that was recovered by the Steelers at the Bengals 32-yard line, setting up a field goal for **K Chris Boswell**.
- **12/27 vs Indianapolis**: Inactive due to a back injury.
- **1/3 at Cleveland**: Made his first career start at ouside linebacker.

ADENIYI'S GAME-BY-GAME STATISTICS

Date	Opponent	GP	GS	T	AT	T01	Sck	Yds	Int/Yds	PD	FF	FR
9/14	at N.Y. Giants	1	0	1	0	1	0.0	0.0	0/0	0	0	0
9/20	DENVER	1	0	0	0	0	0.0	0.0	0/0	0	0	0
9/27	HOUSTON	1	0	2	0	2	0.0	0.0	0/0	0	0	0
10/11	PHILADEPHIA	1	0	1	0	1	0.0	0.0	0/0	0	0	0
10/18	CLEVELAND	1	0	2	0	2	0.0	0.0	0/0	0	0	0
10/25	at Tennessee	1	0	0	1	1	0.0	0.0	0/0	0	0	0
11/1	at Baltimore	1	0	1	0	1	0.0	0.0	0/0	0	0	0
11/8	at Dallas	1	0	0	0	0	0.0	0.0	0/0	0	0	0
11/15	CINCINNATI	1	0	1	0	1	0.0	0.0	0/0	0	1	0
11/22	at Jacksonville	1	0	2	0	2	0.0	0.0	0/0	0	0	0
12/2	BALTIMORE	1	0	1	0	1	0.0	0.0	0/0	0	0	0
12/7	WASHINGTON	1	0	0	2	2	0.0	0.0	0/0	0	0	0
12/13	at Buffalo	1	0	0	1	1	0.0	0.0	0/0	0	0	0
12/21	at Cincinnati	1	0	0	0	0	0.0	0.0	0/0	0	0	0
12/27	INDIANAPOLIS					INA	CTIVE					
1/3	at Cleveland	1	1	0	0	0	0.0	0.0	0/0	0	0	0
SEAS0	N TOTALS	15	1	11	4	15	0.0	0.0	0/0	0	1	0
NFL TO	OTALS	32 1 16 8 24 0.0 0.0 0/0 0 3 0										

Additional Statistics: Forced a Colts' fumble on special teams in the third quarter that was recovered by Pittsburgh WR Johnny Holton and gave the Steelers possession of the ball on the Indianapolis 17-yard line (11/3/19 vs IND) ... forced a Bengals' fumble on special teams that was recovered by Cincinnati (11/24/19 at CIN)... forced a Bengals' fumble on special teams that was recovered by the Steelers at the Cincinnati 32-yard line (11/15/20 vs CIN).

27 MARCUS ALLEN

INDIVIDUAL GAME HIGHLIGHTS

- **10/11 vs Philadelphia**: Inactive due to a foot injury.
- **12/13 at Buffalo**: Made his first NFL start...recorded a career-high 8 tackles (5 solo), including 1TFL.
- **12/21 at Cincinnati**: Recorded 6 tackles (2 solo) and added a QB hit.
- **12/27 vs Indianapolis**: Inactive due to a stinger.
- **1/3 at Cleveland**: Notched 7 tackles (6 solo, 1 for loss).

ALLEN'S GAME-BY-GAME STATISTICS

Date	Opponent	GP	GS	T	AT	T01	Sck	Yds	Int/Yds	PD	FF	FR
9/14	at N.Y. Giants	1	0	0	0	0	0.0	0.0	0/0	0	0	0
9/20	DEN VER	1	0	0	0	0	0.0	0.0	0/0	0	0	0
9/27	HOUSTON	1	0	2	0	2	0.0	0.0	0/0	0	0	0
10/11	PHILADELPHIA						INACT	IVE				
10/18	CLEVELAND	1	0	0	0	0	0.0	0.0	0/0	0	0	0
10/25	at Tennessee	1	0	1	0	1	0.0	0.0	0/0	0	0	0
11/1	at Baltimore	1	0	1	0	1	0.0	0.0	0/0	0	0	0
11/8	at Dallas	1	0	0	1	1	0.0	0.0	0/0	0	0	0
11/15	CINCINNATI	1	0	1	1	2	0.0	0.0	0/0	0	0	0
11/22	at Jacksonville	1	0	0	0	0	0.0	0.0	0/0	0	0	0
12/2	BALTIMORE	1	0	1	1	2	0.0	0.0	0/0	0	0	0
12/7	WASHINGTON	1	0	0	0	0	0.0	0.0	0/0	0	0	0
12/13	at Buffalo	1	1	5	3	8	0.0	0.0	0/0	0	0	0
12/21	at Cincinnati	1	1	2	4	6	0.0	0.0	0/0	0	0	0
12/27	INDIANAPOLIS					INA	CTIVE					
1/3	at Cleveland	1	0	6	1	7	0.0	0.0	0/0	0	0	0
SEASO	N TOTALS	14	2	19	11	30	0.0	0.0	0/0	0	0	0
NFL TO	OTALS	14 2 19 11 30 0.0 0.0 0/0 0 0 0 17 2 20 12 32 0.0 0.0 0/0 0 0 0										

94 TYSON ALUALU

INDIVIDUAL GAME HIGHLIGHTS

- **9/14 at N.Y. Giants**: Registered 4 tackles (3 solo), 2 TFLs and a QB hit.
- **9/20 vs Denver**: Led the defensive line in tackles (5, 3 solo)...took down QB Jeff Driskel for a 10-yard sack - one of seven sacks in the game by the Steelers' defense... added 2 QB hits, 1 pass defensed and 1 TFL.
- **11/1 at Baltimore**: Left the game with a knee injury and did not return.
- 11/8 at Dallas: Inactive due to a knee injury.
- **11/15 vs Cincinnati**: Returned to action and tallied 3 tackles (1 solo).
- **12/13 at Buffalo**: Recorded 4 tackles (2 solo) and strip-sacked QB Josh Allen in the second quarter...the ball was recovered by Buffalo for an 8-yard loss.
- **12/21 at Cincinnati**: Recorded 5 tackles (2 solo).

ALUALU'S GAME-BY-GAME STATISTICS

Date	Opponent	GP	GS	T	AT	TOT	Sck	Yds	Int/Yds	PD	FF	FR
9/14	at N.Y. Giants	1	1	3	1	4	0.0	0.0	0/0	0	0	0
9/20	DENVER	1	0	3	2	5	1.0	10.0	0/0	1	0	0
9/27	HOUSTON	1	0	1	0	1	0.0	0.0	0/0	1	0	0
10/11	PHILADELPHIA	1	1	0	2	2	0.0	0.0	0/0	0	0	0
10/18	CLEVELAND	1	1	1	1	2	0.0	0.0	0/0	1	0	0
10/25	at Tennessee	1	1	1	1	2	0.0	0.0	0/0	0	0	0
11/1	at Baltimore	1	1	0	0	0	0.0	0.0	0/0	0	0	0
11/8	at Dallas					INAC	TIVE					
11/15	CINCINNATI	1	0	1	2	3	0.0	0.0	0/0	0	0	0
11/22	at Jacksonville	1	1	0	0	0	0.0	0.0	0/0	1	0	0
12/2	BALTIMORE	1	1	1	0	1	0.0	0.0	0/0	0	0	0
12/7	WASHINGTON	1	0	0	4	4	0.0	0.0	0/0	0	0	0
12/13	at Buffalo	1	0	2	2	4	1.0	8.0	0/0	0	1	0
12/21	at Cincinnati	1	1	2	3	5	0.0	0.0	0/0	0	0	0
12/27	INDIANAPOLIS	1	1	2	1	3	0.0	0.0	0/0	0	0	0
1/3	at Cleveland	1	1	1	2	3	0.0	0.0	0/0	1	0	0
SEASO	N TOTALS	15	10	18	21	39	2.0	18.0	0/0	5	1	0
NFL TO	OTALS	172	109	253	146	399	24.5	154.0	0/0	14	4	3



4 JORDAN BERRY

INDIVIDUAL GAME HIGHLIGHTS

- 11/15 vs Cincinnati: Landed 4 punts inside the 20-yard line.
- **12/27 vs Indianapolis**: Landed 3 punts inside the 20-yard line.

BERRY'S GAME-BY-GAME STATISTICS

0pp

Date	Opponent	GP	No	Yds	Avg	Ret	Yds	Net	TB	120	Lg	Blk
9/14-1	0/24			NOT ON	N A RO	STER						
10/25	CLEVELAND	1	2	100	50.0	1	5	47.5	0	2	51	0
11/1	at Baltimore	1	6	253	42.2	1	15	39.7	0	2	56	0
11/8	at Dallas	1	4	203	50.8	3	82	30.3	0	1	62	0
11/15	CINCINNATI	1	7	345	49.3	2	13	44.6	1	4	62	0
11/22	at Jacksonville	1	5	216	43.2	2	10	37.2	1	2	55	0
12/2	BALTIMORE	1	4	177	44.3	2	44	42.0	0	2	56	0
12/7	WASHINGTON	1	6	266	44.3	1	9	42.8	0	2	59	0
12/13	at Buffalo	1	8	318	39.8	2	15	37.9	0	2	46	0
12/21	at Cincinnati	1	6	313	52.2	2	17	46.0	1	1	61	0
12/27	INDIANAPOLIS	1	6	288	48.0	3	63	37.5	0	3	61	0
1/3	at Cleveland	1	3	130	43.3	2	4	42.0	0	2	56	0
SEAS0	N TOTALS	11	57	2,609	44.4	21	242	39.9	3	23	62	0
NFL TO	OTALS	91	385	17,104	44.4	136	1,345	39.9	18	154	79	0

9 CHRIS BOSWELL

- Has made 146 field goals as a Steeler, which is the fourth-most in team history.
- Has made at least 20 field goals in four of his first five seasons in the NFL.
- Has recorded nine field goals of 50-yards or more in his NFL career.
- His nine field goals of 50-yards or more are the most in team history (Gary Anderson/ Jeff Reed, 8).
- Has recorded five game-winning field goals in his regular-season career (field goals within one minute of regulation or overtime).
- His 88.0 field goal percentage ranks first in Steelers history among kickers with at least 150 attempts.
- Ranks third in field goal percentage (88.0%) among all NFL kickers with at least 150 field goal attempts since entering the League in 2015.
- Has converted three or more field goals in a game 22 times.
- Owns the longest field goal in team history, connecting on a 59-yard attempt on 11/8/20 vs Dallas.
- Made 25 consecutive field goals, which is a franchise record.

INDIVIDUAL GAME HIGHLIGHTS

- **9/14 at N.Y. Giants**: Made field goals from 41 and 36 yards.
- **10/11 vs Philadelphia**: Made a 41-yard field goal his only attempt of the day.
- **10/25 at Tennessee**: Converted field goals from 38 and 30 yards.
- 11/8 at Dallas: Converted field goals from 59 and 43 yards...his 59-yard field goal is the longest converted field goal in franchise history...surpassed Gary Anderson and Jeff Reed for the most 50+ yard field goals in franchise history with his ninth make.
- **11/15 vs Cincinnati**: Converted field goals from 41, 35 and 45 yards as well as all of his extra point attempts.
- **11/22 at Jacksonville**: Converted field goals from 44 and 47 yards, but hooked a 45-yarder wide left, finishing the day 2-for-3 on field goal attempts...snapped his streak of made field goals ending with a franchise record 25-straight successful attempts.
- **12/7 vs Washington**: Inactive due to a hip injury.
- **12/27 vs Indianapolis**: Inactive due to a groin injury.
- **1/3 at Cleveland**: Inactive due to a groin injury.

BOSWELL'S GAME-BY-GAME STATISTICS (SCORING)

Date	Opponent	G	FGM	FGA	Pct.	Lg	Blk	ΧP	XPA	Pct.	Blk	Pts
9/14	at N.Y. Giants	1	2	2	100.0	41	0	2	3	66.7	0	8
9/20	DENVER	1	1	1	100.0	21	0	3	3	100.0	0	6
9/27	HOUSTON	1	2	2	100.0	33	0	2	2	100.0	0	8
10/11	PHILADELPHIA	1	1	1	100.0	41	0	5	5	100.0	0	8
10/18	CLEVELAND	1	1	1	100.0	35	0	5	5	100.0	0	8
10/25	at Tennessee	1	2	2	100.0	38	0	3	3	100.0	0	9
11/1	at Baltimore	1	0	0		0	0	4	4	100.0	0	4
11/8	at Dallas	1	2	2	100.0	59	0	0	2	0.0	1	6
11/15	CINCINNATI	1	3	3	100.0	45	0	3	3	100.0	0	12
11/22	at Jacksonville	1	2	3	66.7	47	0	3	3	100.0	0	9
12/2	BALTIMORE	1	2	2	100.0	27	0	1	2	50.0	0	7
12/7	WASHINGTON					INA	CTIVE					
12/13	at Buffalo	1	0	0		0	0	1	1	100.0	0	1
12/21	at Cincinnati	1	1	1	100.0	25	0	2	2	100.0	0	5
12/27	INDIANAPOLIS					INA	CTIVE					
1/3	at Cleveland					INA	CTIVE					
SEASO	N TOTALS	13	19	20	95.0	59	0	34	38	89.5	1	83
NFL TO	OTALS	87	146	166	88.0	59	3	204	216	94.4	2	634

BOSWELL'S GAME-BY-GAME STATISTICS (FIELD GOALS) Date Opponent 1-10 (Det) 20-29 (Det) 30-39 (Det) 40-49 (Det) 50+ (Det)

Date Opponent	1-19 (Pct.)	20-29 (Pct.)	30-39 (Pct.)	40-49 (Pct.)	50+ (Pct.)
9/14 at N.Y. Giants	1-1 (100.0)	0-0 (0.0)	1-1 (100.0)	0-0 (0.0)	0-0 (0.0)
9/20 DENVER	0-0 (0.0)	1-1 (100.0)	0-0 (0.0)	0-0 (0.0)	0-0 (0.0)
9/27 HOUSTON	0-0 (0.0)	1-1 (100.0)	1-1 (100.0)	0-0 (0.0)	0-0 (0.0)
10/11 PHILADELPHI	A 0-0 (0.0)	0-0 (0.0)	0-0 (0.0)	1-1 (100.0)	0-0 (0.0)
10/18 CLEVELAND	0-0 (0.0)	0-0 (0.0)	1-1 (100.0)	0-0 (0.0)	0-0 (0.0)
10/25 at Tennessee	0-0 (0.0)	0-0 (0.0)	2-2 (100.0)	0-0 (0.0)	0-0 (0.0)
11/1 at Baltimore	0-0 (0.0)	0-0 (0.0)	0-0 (0.0)	0-0 (0.0)	0-0 (0.0)
11/8 at Dallas	0-0 (0.0)	0-0 (0.0)	0-0 (0.0)	1-1 (100.0)	1-1 (100.0)
11/15 CINCINNATI	0-0 (0.0)	0-0 (0.0)	1-1 (100.0)	2-2 (100.0)	0-0 (0.0)
11/22 at Jacksonvill	e 0-0 (0.0)	0-0 (0.0)	0-0 (0.0)	2-3 (66.7)	0-0 (0.0)
12/2 BALTIMORE	0-0 (0.0)	2-2 (100.0)	0-0 (0.0)	0-0 (0.0)	0-0 (0.0)
12/7 WASHINGTON	V		INACTIVE		
12/13 at Buffalo	0-0 (0.0)	0-0 (0.0)	0-0 (0.0)	0-0 (0.0)	0-0 (0.0)
12/21 at Cincinnati	0-0 (0.0)	1-1 (100.0)	0-0 (0.0)	0-0 (0.0)	0-0 (0.0)
12/27 INDIANAPOLI	S		INACTIVE		
1/3 at Cleveland			INACTIVE		
SEASON TOTALS	1-1 (100.0)	5-5 (100.0)	6-6 (100.0)	6-7 (85.7)	1-1 (0.0)

2-2 (100.0) 42-42 (100.0) 45-50 (90.0) 50-62 (80.6) 9-12 (75.0)

NFL TOTALS





25 ANTOINE BROOKS JR.

INDIVIDUAL GAME HIGHLIGHTS

11/8 at Dallas: Made his NFL debut.

BROOKS' GAME-BY-GAME STATISTICS

Date	Opponent	GP	GS	T	AT	TO	T Sck	Yds	Int/Yds	PD	FF	FR
11/8	at Dallas	1	0	0	0	0	0.0	0.0	0/0	0	0	0
11/15	CINCINNATI	1	0	1	1	2	0.0	0.0	0/0	0	0	0
12/2	BALTIMORE				INA	CTIVE						
12/7	WASHINGTON	1	0	0	0	0	0.0	0.0	0/0	0	0	0
12/13	at Buffalo				DID	NOT I	PLAY					
12/21	at Cincinnati				INAC	TIVE						
12/27	INDIANAPOLIS				DID	NOT I	PLAY					
1/3	at Cleveland	1	0	0	0	0	0.0	0.0	0/0	0	0	0
SEAS0	N TOTALS	4	0	1	1	2	0.0	0.0	0/0	0	0	0

96 ISAIAH BUGGS

INDIVIDUAL GAME HIGHLIGHTS

- **11/1 at Baltimore**: Played a career-high 34 snaps on defense after an injury to **DE** Tyson Alualu...recorded a career-high 5 tackles (3 solo) and a QB hit...tackled QB Lamar Jackson on a QB scramble on third-and-5 in the fourth quarter 3 yards short of a first down.
- 11/8 at Dallas: Made his first career start at DE in place of **DE Tyson Alualu** who was inactive with a knee injury...tallied 3 solo tackles.

BUGGS' GAME-BY-GAME STATISTICS

Date	Opponent	GP	GS	T	AT	TOT	Sck	Yds	Int/Yds	PD	FF	FR		
9/14	at N.Y. Giants	1	0	0	0	0	0.0	0.0	0/0	0	0	0		
9/20	DENVER	1	0	1	0	1	0.0	0.0	0/0	0	0	0		
9/27	HOUSTON	1	0	0	0	0	0.0	0.0	0/0	0	0	0		
10/11	PHILADELPHIA	1	0	0	0	0	0.0	0.0	0/0	0	0	0		
10/18	CLEVELAND	1	0	0	0	0	0.0	0.0	0/0	0	0	0		
10/25	at Tennessee						INACT	IVE						
11/1	at Baltimore	1	0	3	2	5	0.0	0.0	0/0	0	0	0		
11/8	at Dallas	1	1 1 3 0 3 0.0 0.0 0/0 0 0 0											
11/15	CINCINNATI						INACT	IVE						
11/22	at Jacksonville						INACT	IVE						
12/2	BALTIMORE	1	0	0	0	0	0.0	0.0	0/0	0	0	0		
12/7	WASHINGTON	1	0	0	0	0	0.0	0.0	0/0	0	0	0		
12/13	at Buffalo						INACT	IVE						
12/21	at Cincinnati	INACTIVE												
12/27	INDIANAPOLIS						INACT	IVE						
1/3	at Cleveland	1	0	0	1	1	0.0	0.0	0/0	0	0	0		
SEAS0	N TOTALS	10	1	7	4	11	0.0	0.0	0/0	0	0	0		
NFL TO	OTALS	19	1	9	5	14	14 0.0 0.0 0/0 0 0 0							

57 KAMERON CANADAY

Handled all of the team's long-snapping duties through the regular season.

11 CHASE CLAYPOOL

- Leads all rookies with 9 TD catches this season.
- His 11 total touchdowns are tied for the most by any rookie this season.
- His 11 TDs rank tied for sixth by a rookie wideout in a season since 1970.
- His 9TD receptions rank tied for 10th by a rookie in a season since 1970.
- Moved past Louis Lipps (860 in 1984) for third on the Steelers rookie single-season receiving yards list.
- His 62 receptions are the most by a Steelers' rookie in a single season.
- His 9 TD receptions are tied with Louis Lipps (1984) for the most TD catches by a Steelers' rookie in a single season.
- Joined Jerry Butler (1979) and Harlon Hill (1954) as the only rookie wide receivers in NFL history to score 4 TDs in a single game (10/11/20 vs Philadelphia).
- Became the first Steelers rookie in franchise history to score 4TDs in a single game (Eric Green, Franco Harris and Jimmy Orr each had 3 as rookies).
- Became the first Steeler to score 4TDs in a single game since 11/3/68 (Roy Jefferson).
- First Steelers rookie with a rushing TD and receiving TD in the same game since Franco Harris at Buffalo (10/29/72).

INDIVIDUAL GAME HIGHLIGHTS

- **9/14 at N.Y. Giants**: Made his NFL debut...caught 2 passes for 39 yards, including a 28-yard reception on Pittsburgh's opening scoring drive — the Steelers longest reception
- **9/20 vs Denver**: Caught 3 passes for 88 yards, including an 84-yard touchdown in the second quarter, which is tied for the fourth-longest reception by a rookie in franchise
- **10/11 vs Philadelphia**: Caught 7 passes for 110 yards and 3 TD receptions...added 3 rushes for 6 yards and a rushing TD...scored on a 2-yard run in the first guarter...caught a 32-yard TD pass from **QB Ben Roethlisberger** in the second guarter...caught a 5-yard TD pass from **Roethlisberger** in the third quarter...caught a 35-yard TD pass from **Roethlisberger** in the fourth quarter.
- **10/18 vs Cleveland**: Led the team with 74 receiving yards on 4 catches and rushed twice for 7 yards, including a 3-yard touchdown near the end of the third quarter...with his sixth touchdown, tied with Randy Moss (1998), Martavis Bryant (2014), Willie Gault (1983) and Calvin Ridley (2018) for the most TDs by a rookie wide receiver in his first five career games since 1970.
- **11/1 at Baltimore**: Hauled in 5 catches for 42 yards and 1 TD...caught an 8-yard TD pass from QB Ben Roethlisberger in the fourth quarter to give Pittsburgh at 28-24
- **11/8 at Dallas**: Caught 8 passes for 69 yards and added 1 rush for 4 yards.
- **11/15 vs Cincinnati**: Caught 4 passes for 56 yards, including an 11-yard TD reception in the third guarter and a 5-yard TD receotion in the fourt guarter both from **QB Ben** Roethlisberger.
- **11/22 at Jacksonville**: Caught 4 passes for 59 yards, including a 31-yard TD pass from **QB Ben Roethlisberger** in the second guarter.
- **12/2 vs Baltimore**: Caught 6 passes for 52 yards.
- **12/21 at Cincinnati**: Caught 3 passes for 54 yards.
- **12/27 vs Indianapolis**: Caught 4 passes for 54 yards.
- **1/3 at Cleveland**: Finished with 5 catches for 101 yards and a TD, marking the second 100-yard receiving game of his career...caught a 28-yard TD pass from **QB Mason Rudolph** in the fourth quarter.



CLAYPOOL'S GAME-BY-GAME STATISTICS

				REC	EIVIN	G		RUS	SHIN	G			
Date	Opponent	GP	GS	No	Yds	Avg	Lg	TD	No	Yds	Avg	Lg	TD
9/14	at N.Y. Giants	1	0	2	39	19.5	28	0	1	8	8.0	8	0
9/20	DENVER	1	0	3	88	29.3	84t	1	0	0	0.0	0	0
9/27	HOUSTON	1	0	1	7	7.0	7	0	0	0	0.0	0	0
10/11	PHILADELPHIA	1	1	7	110	15.7	35t	3	3	6	2.0	3	1
10/18	CLEVELAND	1	0	4	74	18.5	36	0	2	7	3.5	4	1
10/25	at Tennessee	1	1	1	-2	-2.0	-2	0	0	0	0.0	0	0
11/1	at Baltimore	1	0	5	42	8.4	10	1	0	0	0.0	0	0
11/8	at Dallas	1	0	8	68	8.6	14	0	1	4	4.0	4	0
11/15	CINCINNATI	1	0	4	56	14.0	15	2	2	-3	-1.5	0	0
11/22	at Jacksonville	1	0	4	59	14.8	31t	1	0	0	0.0	0	0
12/2	BALTIMORE	1	0	6	52	8.7	22	0	0	0	0.0	0	0
12/7	WASHINGTON	1	1	2	38	19.0	30	0	0	0	0.0	0	0
12/13	at Buffalo	1	1	3	15	5.0	6	0	0	0	0.0	0	0
12/21	at Cincinnati	1	0	3	54	18.0	37	0	1	-6	-6.0	-6	0
12/27	INDIANAPOLIS	1	1	4	54	13.5	34	0	0	0	0.0	0	0
1/3	at Cleveland	1	1	5	101	20.2	41	1	0	0	0.0	0	0
SEASO	N TOTALS	16	6	62	873	14.1	841	9	10	16	1.6	8	2

30 JAMES CONNER

- Has registered nine 100-yard rushing games in his career, which is the seventh-most in franchise history.
- His 124 career receptions are tied with Lynn Chandnois for 10th-most catches by a Steelers' RB in franchise history.
- Has registered 22 touchdown runs in his career.
- Has registered 26 overall touchdowns.
- Has registered a TD run in four consecutive games for the first time in his career (9/20/20 vs Houston – 10/18/20 vs Cleveland), becoming the first Steeler with a TD run in at least four straight games since Le'Veon Bell had a five-game streak over the 2013-14 seasons.

INDIVIDUAL GAME HIGHLIGHTS

- **9/14 at N.Y. Giants**: Left the game with an ankle injury and did not return.
- **9/20 vs Denver**: Registered his seventh career 100-yard rushing performance with 106 rushing yards on 16 attempts...added three catches for 22 yards...scored on a 2-yard run with 4:27 remaining in the first quarter to give the Steelers a 7-0 lead...broke free on a 59-yard run with 1:30 remaining in the game that sealed the victory for Pittsburgh... the 59-yard run was the longest of Conner's career.
- **9/27 vs Houston**: Rushed for 109 yards on 18 rushes, including a 25-yard run and an 12-yard TD run...added four catches for 40 yards...recorded consecutive 100-yard rushing games for the fourth time in his career.
- **10/11 vs Philadelphia**: Rushed for 44 yards on 15 attempts, including a 1-yard TD run caught 3 passes for 19 yards.
- **10/18 vs Cleveland**: Rushed for 101 yards on 20 attempts (5.1 avg.) and caught 1 pass for 1 yard...scored on a 3-yard run in the second quarter...recorded his third 100yard rushing performance of the season and the 20th of his career...has now rushed for a TD in four consecutive games.
- **10/25 at Tennessee**: Rushed for 82 yards on 20 attempts and added 3 catches for
- **11/1 at Baltimore**: Rushed 15 times for 47 yards including a 1-yard TD...added 3 catches for 13 yards.
- **11/22 at Jacksonville**: Rushed 13 times for 89 yards (avg. 6.8) and caugh 3 passes for 10 yards.
- 12/2 vs Baltimore: Reserve/COVID-19.
- **12/7 vs Washington**: Reserve/COVID-19.
- **12/21 at Cincinnati**: Inactive due to a quad injury.
- **12/27 vs Indianapolis**: Returned from a quad injury...rushed 5 times for 20 yards and caught 5 passes for 45 yards...scored the Steelers' first points on a 1-yard TD run in the second quarter.
- **1/3 at Cleveland**: Rushed 9 times for 37 yards and caught 5 passes for 25 yards.

CONNER'S GAME-BY-GAME STATISTICS

				RU:	SHING		RE(CEIV	ING				
Date	Opponent	GP	GS	No	Yds	Avg	Lg	TD	No	Yds	Avg	Lg	TD
9/14 at	N.Y. Giants	1	1	6	9	1.5	3	0	2	8	4.0	6	0
9/20	DENVER	1	1	16	106	6.6	59	1	2	15	7.5	9	0
9/27	HOUSTON	1	1	18	109	6.1	25	1	4	40	10.0	13	0
10/11	PHILADELPHIA	1	0	15	44	2.9	25	1	3	19	6.3	11	0
10/18	CLEVELAND	1	1	20	101	5.1	14	1	1	1	1.0	1	0
10/25	at Tennessee	1	1	20	82	4.1	24	0	3	29	9.7	18	0
11/1	at Baltimore	1	1	15	47	3.1	18	1	3	13	4.3	13	0
11/8	at Dallas	1	1	9	22	2.4	6	0	2	-2	-1.0	2	0
11/15	CINCINNATI	1	1	13	36	2.8	16	0	2	12	6.0	8	0
11/22	at Jacksonville	1	1	13	89	6.8	25	0	3	10	3.3	14	0
12/2	BALTIMORE				RESEF	RVE/CO	VID-	19					
12/7	WASHINGTON				RESEF	RVE/CO	VID-	19					
12/13	at Buffalo	1	1	10	18	1.8	5	0	0	0	0.0	0	0
12/21	at Cincinnati				INACT	IVE							
12/27	INDIANAPOLIS	1	0	5	20	4.0	12	1	5	45	9.0	10	0
1/3	at Cleveland	1	1	9	37	4.1	9	0	5	25	5.0	11	0
SEASO	N TOTALS	13	11	169	721	4.3	59	6	35	215	6.1	18	0
NFL TO	OTALS	50	33	532	2,30	2 4.3	59	22	124	963	7.8	29	4





37 JORDAN DANGERFIELD

INDIVIDUAL GAME HIGHLIGHTS

11/1 at Baltimore: Inactive due to a quadriceps injury.

DANGERFIELD'S GAME-BY-GAME STATISTICS

Date	Opponent	GP	GS	T	AT	T01	Sck	Yds	Int/Yds	PD	FF	FR
9/14	at N.Y. Giants	1	0	0	0	0	0.0	0.0	0/0	0	0	0
9/20	DENVER	1	0	1	0	1	0.0	0.0	0/0	0	0	0
9/27	HOUSTON	1	0	0	0	0	0.0	0.0	0/0	0	0	0
10/11	PHILADELPHIA	1	0	2	0	2	0.0	0.0	0/0	0	0	0
10/18	CLEVELAND	1	0	2	0	2	0.0	0.0	0/0	0	0	0
10/25	at Tennessee	1	0	1	0	1	0.0	0.0	0/0	0	0	0
11/1	at Baltimore						INACT	IVE				
11/8	at Dallas	1	0	1	0	1	0.0	0.0	0/0	0	0	0
11/15	CINCINNATI	1	0	1	0	1	0.0	0.0	0/0	0	0	0
11/22	at Jacksonville	1	0	0	0	0	0.0	0.0	0/0	0	0	0
12/2	BALTIMORE	1	0	0	1	1	0.0	0.0	0/0	0	0	0
12/7	WASHINGTON	1	0	0	0	0	0.0	0.0	0/0	0	0	0
12/13	at Buffalo	1	0	0	0	0	0.0	0.0	0/0	0	0	0
12/21	at Cincinnati	1	0	1	0	1	0.0	0.0	0/0	0	0	0
12/27	INDIANAPOLIS	1	0	0	0	0	0.0	0.0	0/0	0	0	0
1/3	at Cleveland	1	0	0	0	0	0.0	0.0	0/0	0	0	0
SEASO	N TOTALS	15	0	9	1	10	0.0	0.0	0/0	0	0	0
NFL TO	OTALS	61	3	26	20	46	0.0	0.0	0/0	0	1	1
Λdditi	ional Statistics	·· Racc	warad	hic fi	rct car	oor fuu	mhla n	n cnacial	taams 17/	7/10	vc I	Δ

Additional Statistics: Recovered his first career fumble on special teams 12/2/18 vs. L.A. Chargers.

73 CARLOS DAVIS

INDIVIDUAL GAME HIGHLIGHTS

11/8 at Dallas: Made his NFL debut, tallying 2 solo tackles and 1 TFL.

DAVIS' GAME-BY-GAME STATISTICS

Date	Opponent	GP	GS	T	AT	TO	T Sck	Yds	Int/Yds	PD	FF	FR
9/14	at N.Y. Giants					INA	ACTIVE					
9/20	DENVER					INA	ACTIVE					
9/27	HOUSTON					INA	ACTIVE					
10/11	PHILADELPHIA					INA	ACTIVE					
10/18	CLEVELAND					INA	ACTIVE					
10/25	at Tennessee					INA	ACTIVE					
11/1	at Baltimore					INA	ACTIVE					
11/8	at Dallas	1	0	2	0	2	0.0	0.0	0/0	0	0	0
11/15	CINCINNATI	1	0	1	0	1	0.0	0.0	0/0	0	0	0
11/22	at Jacksonville	1	0	0	0	0	0.0	0.0	0/0	0	0	0
12/2	BALTIMORE	1	0	0	0	0	0.0	0.0	0/0	0	0	0
12/7	WASHINGTON					INA	ACTIVE					
12/13	at Buffalo					DID	NOT PL	AY				
12/21	at Cincinnati	1	0	0	0	0	0.0	0.0	0/0	0	0	0
12/27	INDIANAPOLIS	1	0	1	1	2	0.0	0.0	0/0	0	0	0
1/3	Cleveland	1	0	0	1	1	0.0	0.0	0/0	0	0	0
SEASO	N TOTALS	7	0	4	2	6	0.0	0.0	0/0	0	0	0

21 SEAN DAVIS

INDIVIDUAL GAME HIGHLIGHTS

1/3 at Cleveland: Started at left cornerback in place of Joe Haden...collected 6 solo tackles and 1 pass defensed.

DAVIS'S GAME-BY-GAME STATISTICS

Date	Opponent	GP	GS	T	AT	TOT	i	Yds	Int/Yds	PD	FF	FR
9/14	at N.Y. Giants	1	0	0	0	0	0.0	0.0	0/0	0	0	0
9/20	DENVER	1	0	0	0	0	0.0	0.0	0/0	0	0	0
9/27	HOUSTON	1	0	0	0	0	0.0	0.0	0/0	0	0	0
10/11	PHILADELPHIA	1	0	0	0	0	0.0	0.0	0/0	0	0	0
10/18	CLEVELAND	1	0	0	0	0	0.0	0.0	0/0	0	0	0
10/25	at Tennessee	1	0	0	0	0	0.0	0.0	0/0	0	0	0
11/1	at Baltimore	1	0	0	0	0	0.0	0.0	0/0	0	0	0
11/8	at Dallas	1	0	0	0	0	0.0	0.0	0/0	0	0	0
11/15	CINCINNATI	1	0	2	0	2	0.0	0.0	0/0	0	0	0
11/22	at Jacksonville	1	0	1	0	1	0.0	0.0	0/0	0	0	0
12/2	BALTIMORE	1	0	0	1	1	0.0	0.0	0/0	0	0	0
12/7	WASHINGTON	1	0	1	0	1	0.0	0.0	0/0	0	0	1
12/13	at Buffalo	1	0	1	0	1	0.0	0.0	0/0	0	0	0
12/21	at Cincinnati	1	0	0	0	0	0.0	0.0	0/0	0	0	0
12/27	INDIANAPOLIS	1	0	0	0	0	0.0	0.0	0/0	0	0	0
1/3	at Cleveland	1	1	6	0	6	0.0	0.0	0/0	1	0	0
SEAS0	N TOTALS	16	0	11	1	12	0.0	0.0	0/0	1	0	1
NFL TO	OTALS	64	41	201	58	259	2.5	22.5	5/103	21	1	2

66 DAVID DECASTRO

Six-time Pro Bowler (2015-20)

INDIVIDUAL GAME HIGHLIGHTS

- **9/14 at N.Y. Giants:** Inactive due to a knee injury.
- **9/20 vs Denver:** Inactive due to a knee injury.
- **9/27 vs Houston:** Returned to action after missing two weeks with a knee injury... was part of an offensive line that blocked for 100+ yard rusher (**RB James Conner**).
- **10/11 vs Philadelphia:** Left the game with an abdomen injury and did not return.
- **10/18 vs Cleveland:** Inactive due to an abdomen injury.
- 11/8 at Dallas: Was part of an offensive line that allowed no sacks.
- **11/15 vs Cincinnati:** Was part of an offensive line that allowed no sacks.
- **11/22 at Jacksonville:** Was part of an offensive line that allowed no sacks for the third consecutive week.
- **12/2 vs Baltimore:** Was part of an offensive line that allowed no sacks for the fourth consecutive week.
- **12/7 vs Washington:** Was part of an offensive line that allowed no sacks for the fifth consecutive week.
- **12/27 vs Indianapolis**: Was part of an offensive line that blocked for a 300+ yard passer (QB Ben Roethlisberger).
- **1/3 at Cleveland**: Was part of an offensive line that blocked for a 300+ yard passer (QB Mason Rudolph).

DECASTRO'S NFL TOTALS

Year	Team	GP	GS
2020	Pittsburgh	13	13
NFL TOTALS		125	124



5 JOSH DOBBS

INDIVIDUAL GAME HIGHLIGHTS

1/3 vs Cleveland: Rushed twice for 20 yards (long of 13) and completed 4-of-5 passes for 2 yards.

DOBBS'S GAME-BY-GAME STATISTICS

					Yds/						Yds				
Date	Opponent	GP	GS	Att	Cmp	Pct.	Yds	Att	T) In	t Lg	Sk	Ls	t Rtg	
9/14	at N.Y. Giants						INACTIV	/E							
9/20	DENVER						INACTIV	/E							
9/27	HOUSTON						INACTIV	/E							
10/11	PHILADELPHIA						INACTI	/E							
10/18	CLEVELAND						INACTI	/E							
10/25	at Tennessee						INACTI	/E							
11/1	at Baltimore						INACTI	/E							
11/8	at Dallas						INACTI	/E							
11/15	CINCINNATI						INACTI	/E							
11/22	at Jacksonville						INACTI	/E							
12/2	BALTIMORE						INACTI	/E							
12/7	WASHINGTON						INACTI	/E							
12/13	at Buffalo						INACTI	/E							
12/21	at Cincinnati						INACTI	/E							
12/27	INDIANAPOLIS						INACTI	/E							
1/3	at Cleveland	1	0	5	4	80.0	2	0.4	0	0	3	0	0	79.2	
SEAS0	N TOTALS	1	0	5	4	80.0	2	0.4	0	0	3	0	0	79.2	
NFL TO	OTALS	6	0	17	10	58.8	45	2.6	0	1	22	0	0	39.1	

69 KEVIN DOTSON

INDIVIDUAL GAME HIGHLIGHTS

- **9/20 vs Denver**: Made his first career start at right guard after injuries to both **G** David DeCastro and G Stefen Wisniewski...was part of an offensive line that blocked for 100+ yard rusher (**RB James Conner**) and a 300+ yard passer (**QB Ben** Roethlisberger).
- **9/27 vs Houston:** Was part of an offensive line that blocked for 100+ yard rusher (RB James Conner).
- **10/18 vs Cleveland:** Was part of an offensive line that blocked for 100+ yard rusher (RB James Conner).
- **11/8 at Dallas:** Was part of an offensive line that allowed no sacks.
- 11/15 vs Cincinnati: Reserve/COVID-19
- 11/22 at Jacksonville: Reserve/COVID-19
- **12/2 vs Baltimore:** Elevated from the Reserve/COVID-19 list...was part of an offensive line that allowed no sacks.
- **12/7 vs Washington:** Was part of an offensive line that allowed no sacks for the fifth consecutive week.
- **12/13 at Buffalo:** Left the game with a shoulder injury and did not return.
- **12/21 at Cincinnati**: Inactive due to a shoulder injury.
- **12/27 vs Indianapolis**: Was part of an offensive line that blocked for a 300+ yard passer (QB Ben Roethlisberger).
- **1/3 at Cleveland**: Was part of an offensive line that blocked for a 300+ yard passer (QB Mason Rudolph).

DOTSON'S NFL TOTALS

Year	Team	GP	GS
2020	Pittsburgh	13	4
NFL TOTALS	Pittsburah	13	4

85 ERIC EBRON

INDIVIDUAL GAME HIGHLIGHTS

- **9/27 vs Houston**: Hauled in 5 catches for a team-leading 52 yards and 1 TD his first as a Steeler.
- **10/25 at Tennessee**: Caught 6 passes for 50 yards.
- **11/1 at Baltimore**: Caught 4 passes for 48 yards, including an 18-yard TD grab from **QB Ben Roethlisberger** in the third guarter.
- **11/8 at Dallas**: Caught 3 passes for 22 yards, including an 8-yard go-ahead TD pass from **QB Ben Roethlisberger** with 2:14 left to play in the fourth quarter.
- **11/22 at Jacksonville**: Caught 4 passes for 36 yards, including a 20-yard TD from **QB Ben Roethlisberger** in the fourth quarter.
- **12/2 vs Baltimore**: Caught 7 passes for 54 yards.
- **12/7 vs Washington**: Caught 7 passes for 68 yards.
- **12/21 at Cincinnati**: Left the game with a back injury and did not return.
- **12/27 vs Indianapolis**: Caught 5 passes for 47 yards and a TD...caught a 5 yards TD pass from **QB Ben Roethlisberger** in the fourth quarter to cut the Colts' lead to 3.
- 1/3 at Cleveland: Reserve/COVID-19 List

EBRON'S GAME-BY-GAME STATISTICS

		RECEIVING						RUSHING					
Date	Opponent	GP	GS	No	Yds	Avg	Lg	TD	No	Yds	Avg	Lg	TD
9/14	N.Y. Giants	1	0	1	18	18.0	18	0	0	0	0.0	0	0
9/20	DENVER	1	1	3	43	14.3	21	0	0	0	0.0	0	0
9/27	HOUSTON	1	1	5	52	10.4	17	1	0	0	0.0	0	0
10/11	PHILADELPHIA	1	1	5	43	8.6	17	0	0	0	0.0	0	0
10/18	CLEVELAND	1	1	2	9	4.5	7	0	0	0	0.0	0	0
10/25	at Tennessee	1	1	6	50	8.3	22	0	0	0	0.0	0	0
11/1	at Baltimore	1	1	4	48	12.0	18t	1	0	0	0.0	0	0
11/8	at Dallas	1	0	3	22	7.3	9	1	0	0	0.0	0	0
11/15	CINCINNATI	1	1	2	38	19.0	24	0	0	0	0.0	0	0
11/22	at Jacksonville	1	1	4	36	9.0	20t	1	0	0	0.0	0	0
12/2	BALTIMORE	1	0	7	54	7.7	27	0	0	0	0.0	0	0
12/7	WASHINGTON	1	1	7	68	9.7	22	0	0	0	0.0	0	0
12/13	at Buffalo	1	0	2	30	15.0	17	0	0	0	0.0	0	0
12/21	at Cincinnati	1	0	0	0	0.0	0	0	0	0	0.0	0	0
12/27	INDIANAPOLIS	1	0	5	47	9.4	11	1	0	0	0.0	0	0
1/3	at Cleveland				RESER	VE/CO	VID-	19					
SEASO	N TOTALS	15	9	56	558	10.0	22	5	0	0	0.0	0	0
NFL TO	TALS	98	56	339	3,753	3 11.1	61	32	4	-7	-2.7	0	1

Additional Statistics: Converted a two-point conversition on a pass from QB Ben Roethlisberger (at Buffalo, 12/13/20).



34 TERRELL EDMUNDS

INDIVIDUAL GAME HIGHLIGHTS

- **9/14 at N.Y. Giants**: Led the team with 8 tackles (7 solo).
- **9/20 vs Denver**: Recorded 4 tackles (2 solo), 1 pass defensed and registered his first career sack with a 1:55 remaining in the fourth guarter on fourth-and-2 from the Pittsburgh 15-yard line, which allowed the Steelers to hold onto their 5-point lead.
- **9/27 vs Houston**: Recorded 4 solo tackles.
- **10/11 vs Philadelphia**: Recorded 5 solo tackles and 1 pass defensed.
- **10/25 at Tennessee**: Recorded 2 solo tackles and 2 passes defensed.
- **11/8 at Dallas**: Registered 5 tackles (3 solo).
- **11/15 vs Cincinnati**: Led the team with 8 tackles (5 solo).
- **11/22 at Jacksonville**: Registered his first interceptions of the season, as well as the second and third of his career, picking off QB Jake Luton twice - once in the second quarter at the Pittsburgh 25-yard line and again in the fourth quarter at the Pittsburgh
- **12/7 vs Washington**: Recorded 5 tackles (3 solo) and 1 pass defensed.
- **12/13 at Buffalo**: Registered 8 tackles (5 solo).
- **12/27 vs Indianapolis**: Registered 5 tackles (3 solo).
- **1/3 at Cleveland**: Inactive due to a shoulder injury.

EDMUNDS' GAME-BY-GAME STATISTICS

Date	Opponent	GP	GS	T	AT	TOT	Sck	Yds	Int/Yds	PD	FF	FR
9/14	at N.Y. Giants	1	1	7	1	8	0.0	0.0	0/0	0	0	0
9/20	DENVER	1	1	2	2	4	1.0	11.0	0/0	1	0	0
9/27	HOUSTON	1	1	4	0	4	0.0	0.0	0/0	0	0	0
10/11	PHILADELPHIA	1	0	5	0	5	0.0	0.0	0/0	1	0	0
10/18	CLEVELAND	1	1	1	1	2	0.0	0.0	0/0	1	0	0
10/25	at Tennessee	1	1	2	0	2	0.0	0.0	0/0	2	0	0
11/1	at Baltimore	1	1	2	0	2	0.0	0.0	0/0	0	0	0
11/8	at Dallas	1	0	3	2	5	0.0	0.0	0/0	0	0	0
11/15	CINCINNATI	1	1	5	3	8	0.0	0.0	0/0	0	0	0
11/22	at Jacksonville	1	1	2	2	4	0.0	0.0	2/11	2	0	0
12/2	BALTIMORE	1	1	3	1	4	0.0	0.0	0/0	0	0	0
12/7	WASHINGTON	1	1	3	2	5	0.0	0.0	0/0	1	0	0
12/13	at Buffalo	1	1	3	5	8	0.0	0.0	0/0	0	0	0
12/21	at Cincinnati	1	1	2	1	3	0.0	0.0	0/0	0	0	0
12/27	INDIANAPOLIS	1	0	2	2	4	0.0	0.0	0/0	0	0	0
1/3	at Cleveland					INAC	TIVE					
SEASO	N TOTALS	15	12	46	22	68	1.0	11.0	2/11	8	0	0
NFL TO	OTALS	47	43	172	79	251	1.0	24.0	3/46	15	0	1

45 JAYRONE ELLIOTT

INDIVIDUAL GAME HIGHLIGHTS

1/3 at Cleveland: Registered 4 tackles (3 solo) and sacked QB Baker Mayfield for a 7-yard loss in the third quarter.

ELLIOTT'S GAME-BY-GAME STATISTICS

Date	Opponent	GP	GS	T	AT	TOT	Sck	Yds	Int/Yds	PD	FF	FR
9/14 -1	0/18				PRA	CTICE	SQUAD					
10/25	at Tennessee	1	0	0	0	0	0.0	0.0	0/0	0	0	0
11/1	at Baltimore	1	0	0	0	0	0.0	0.0	0/0	0	0	0
11/8	at Dallas	1	0	1	0	1	0.0	0.0	0/0	0	0	0
11/15	CINCINNATI				INA(TIVE						
11/22	at Jacksonville				INA(TIVE						
12/2	BALTIMORE				INA(TIVE						
12/7	WASHINGTON	1	0	1	1	2	0.0	0.0	0/0	0	0	0
12/13	at Buffalo	1	0	0	0	0	0.0	0.0	0/0	0	0	0
12/21	at Cincinnati	1	0	0	0	0	0.0	0.0	0/0	0	0	0
12/27	INDIANAPOLIS	1	0	0	0	0	0.0	0.0	0/0	0	0	0
1/3	at Cleveland	1	0	3	1	4	1.0	7.0	0/0	0	0	0
SEAS0	N TOTALS	8	0	5	2	7	1.0	7.0	0/0	0	0	0
NFL TO	OTALS	52	0	58	11	69	5.0	39.0	1/2	2	1	1

39 MINKAH FITZPATRICK

- Two-time Pro Bowler (2019–20)
- Has registered 4 defensive TDs in his career (3 INT returns + 1 fumble return).
- His 4 defensive TDs tied with Marcus Peters for most in the NFL since he enter the League in 2018.

INDIVIDUAL GAME HIGHLIGHTS

- **9/20 vs Denver**: Registered 6 tackles (4 solo).
- **9/27 vs Houston**: Registered 5 solo tackles.
- **10/11 vs Philadelphia**: Registered 4 tackles (3 solo).
- **10/18 vs Cleveland**: Intercepted a pass from QB Baker Mayfield in the first quarter that he returned 33 yards for a touchdown.
- **10/25 at Tennessee**: Recorded 5 tackles (3 solo).
- **11/1 at Baltimore**: Recorded 7 tackles (4 solo)...forced QB Lamar Jackson to fumble on fourth-and-3 on the Pittsburgh 8-yard line just after the two-minute warning to give the Steelers the ball back with 1:57 left...broke up a pass from Jackson to WR Willie Snead in the endzone on the final play of the game.
- **11/8 at Dallas**: Recorded 6 tackles (5 solo), 2 passes defensed, 1 interception and 1 fumble recovery...recovered a Cowboys' fumble at the Dallas 38-yard line setting up a Steelers' field goal...intercepted a pass from QB Garrett Gilbert in the Steelers' end zone... for the second week in a row, batted down an opponent's pass in the end zone on the final play of the game to solidify the Steelers' win.
- **11/15 vs Cincinnati**: Registered 6 solo tackles.
- **11/22 at Jacksonville**: Registered his third and fourth interceptions of the season, picking of QB Jake Luton twice - once in the second quarter at the Pittsburgh 2-yard line and again in the fourth at the Pittsburgh 41-yard line.
- **12/13 at Buffalo**: Recorded 6 tackles (4 solo).
- **12/21 at Cincinnati**: Recorded 7 tackles (6 solo, 1 for a loss).
- **12/27 vs Indianapolis**: Registered 8 tackles (6 solo) and added a pass defensed.
- **1/3 at Cleveland**: Notched 5 tackles (4 solo) and 1 pass defensed).





f /Steelers

@Steelers



FITZPATRICK'S GAME-BY-GAME STATISTICS

	. Almen 5	9/111		<i>,</i> , ,			A	51165				
Date	Opponent	GP	GS	T	AT	TOT	Sck	Yds	Int/Yds	PD	FF	FR
9/14	at N.Y. Giants	1	1	2	0	2	0.0	0.0	0/0	0	0	0
9/20	DENVER	1	1	4	2	6	0.0	0.0	0/0	0	0	0
9/27	HOUSTON	1	1	5	0	5	0.0	0.0	0/0	0	0	0
10/11	PHILADELPHIA	1	1	3	1	4	0.0	0.0	0/0	0	0	0
10/18	CLEVELAND	1	1	0	1	1	0.0	0.0	1/33t	1	0	0
10/25	at Tennessee	1	1	3	2	5	0.0	0.0	0/0	0	0	0
11/1	at Baltimore	1	1	4	3	7	0.0	0.0	0/0	1	1	0
11/8	at Dallas	1	1	5	1	6	0.0	0.0	1/7	2	0	1
11/15	CINCINNATI	1	1	6	0	6	0.0	0.0	0/0	0	0	0
11/22	at Jacksonville	1	1	3	2	5	0.0	0.0	2/37	2	0	0
12/2	BALTIMORE	1	1	3	0	3	0.0	0.0	0/0	2	0	0
12/7	WASHINGTON	1	1	2	1	3	0.0	0.0	0/0	1	0	0
12/13	at Buffalo	1	1	4	2	6	0.0	0.0	0/0	0	0	0
12/21	at Cincinnati	1	1	6	1	7	0.0	0.0	0/0	0	0	0
12/27	INDIANAPOLIS	1	1	6	2	8	0.0	0.0	0/0	1	0	0
1/3	at Cleveland	1	1	4	1	5	0.0	0.0	0/0	1	0	0
SEASO	N TOTALS	16	16	60	19	79	0.0	0.0	4/77	11	1	1
NFL TO	OTALS	48	43	155	77	228	0.0	0.0	9/271	29	3	4

21 JOE HADEN

- His 149 passes defensed are the most since he entered the NFL in 2010, the third-most among active players and the 10th-most in NFL history.
- Has registered at least 3 passes defensed in a single game 15 times in his career.
- Has recorded 3 multi-interception games in his career.
- Has recorded 10 interceptions since joining the Steelers in 2017.

INDIVIDUAL GAME HIGHLIGHTS

- 9/14 at N.Y. Giants: Notched 6 solo tackles.
- **9/20 vs Denver**: Picked off QB Jeff Driskel near the end of the second quarter for his first sack of the season and 28th of his career.
- **10/18 vs Cleveland**: Registered 3 solo tackles and 3 passes defensed, marking his 14th career game with 3+ passes defensed.
- **10/25 at Tennessee**: Registered 7 tackles (4 solo), 1 TFL and 1 pass defensed.
- **11/1 at Baltimore**: Registered 7 tackles (6 solo).
- **11/8 at Dallas**: Registered 5 tackles (4 solo).
- **11/15 vs Cincinnati**: Registered 4 solo tackles and 3 passes defensed.
- **12/2 vs Baltimore**: Intercepted a pass from QB Robert Griffin III at the Ravens' 14yard line and returned it for a TD, marking the second intereception return for a TD in his career and first with the Steelers...also recorded 2 solo tackles and 1 TFL.
- **12/7 vs Washington**: Recorded 4 tackles (3 solo) and 1 pass defensed.
- **12/13 at Buffalo**: Inactive due to a concussion.
- 1/3 at Cleveland: Reserve/COVID-19

HADEN'S GAME-BY-GAME STATISTICS

Date	Opponent	GP	GS	T	AT	TOT	Sck	Yds	Int/Yds	PD	FF	FR
9/14	at N.Y. Giants	1	1	6	0	6	0.0	0.0	0/0	0	0	0
9/20	DENVER	1	1	1	0	1	0.0	0.0	1/24	1	0	0
9/27	HOUSTON	1	1	2	0	2	0.0	0.0	0/0	0	0	0
10/11	PHILADELPHIA	1	1	4	0	4	0.0	0.0	0/0	1	0	0
10/18	CLEVELAND	1	1	3	0	3	0.0	0.0	0/0	3	0	0
10/25	at Tennessee	1	1	4	3	7	0.0	0.0	0/0	1	0	0
11/1	at Baltimore	1	1	6	1	7	0.0	0.0	0/0	0	0	0
11/8	at Dallas	1	1	4	1	5	0.0	0.0	0/0	0	0	0
11/15	CINCINNATI	1	1	3	1	4	0.0	0.0	0/0	3	0	0
11/22	at Jacksonville	1	1	3	0	3	0.0	0.0	0/0	0	0	0
12/2	BALTIMORE	1	1	2	0	2	0.0	0.0	1/14t	1	0	0
12/7	WASHINGTON	1	1	4	1	3	0.0	0.0	0/0	1	0	0
12/13	at Buffalo					INAC	TIVE					
12/21	at Cincinnati	1	1	2	0	2	0.0	0.0	0/0	1	0	0
12/27	INDIANAPOLIS	1	1	1	1	2	0.0	0.0	0/0	0	0	0
1/3	at Cleveland					RESE	RVE/CC	VID-19				
SEAS0	N TOTALS	14	14	44	8	52	0.0	0.0	2/38	12	0	0
NFL TO	TALS	146	137	478	99	577	3.0	8.0	29/290	149	6	5

Additional Statistics: Returned 4 kicks for 96 yards (24.0 average) in 2010; returned 2 punts for 18 yards (9.0 average) in 2016; blocked FG at Buffalo, 11/30/14.

60 J.C. HASSENAUER

INDIVIDUAL GAME HIGHLIGHTS

- **9/14 at N.Y. Giants**: Was part of an offensive line that allowed **RB Benny Snell** to register his first career 100+ yard rushing game.
- **9/27 vs Houston:** Was part of an offensive line that blocked for 100+ yard rusher (RB James Conner).
- **10/18 vs Cleveland:** Was part of an offensive line that blocked for 100+ yard rusher (RB James Conner).
- **11/8 at Dallas:** Was part of an offensive line that allowed no sacks.
- **11/15 vs Cincinnati:** Was part of an offensive line that allowed no sacks.
- **11/22 at Jacksonville:** Was part of an offensive line that allowed no sacks for the third consecutive week.
- **12/2 at Baltimore**: Made his first NFL start in place of **C Maurkice Pouncey** who was placed on the Reserve/COVID-19 list...was part of an offensive line that allowed no sacks for the third consecutive week.
- **12/7 vs Washington:** Was part of an offensive line that allowed no sacks for the fifth consecutive week.
- **12/21 at Cincinnati**: Split snaps at LG.
- **12/27 vs Indianapolis**: Was part of an offensive line that blocked for a 300+ yard passer (QB Ben Roethlisberger).
- **1/3 at Cleveland**: Was part of an offensive line that blocked for a 300+ yard passer (QB Mason Rudolph).

HASSENAUER'S NFL TOTALS

Year	Team	GP	GS
2020	Pittsburgh	15	4
NFL TOTALS		15	4



65 JERALD HAWKINS

- **9/27 vs Houston:** Was part of an offensive line that blocked for 100+ yard rusher (RB James Conner).
- **10/18 vs Cleveland:** Was part of an offensive line that blocked for 100+ yard rusher (RB James Conner).
- **11/8 at Dallas:** Was part of an offensive line that allowed no sacks.
- **11/15 vs Cincinnati:** Was part of an offensive line that allowed no sacks.
- **11/22 at Jacksonville:** Was part of an offensive line that allowed no sacks for the third consecutive week.
- **12/2 vs Baltimore**: Reserve/COVID-19
- **12/7 vs Washington**: Activated from the Reserve/COVID-19 list.
- **12/27 vs Indianapolis**: Was part of an offensive line that blocked for a 300+ yard passer (QB Ben Roethlisberger).
- 1/3 at Cleveland: Was part of an offensive line that blocked for a 300+ yard passer (QB Mason Rudolph).

HAWKIN'S NFL TOTALS

Year	Team	GP	GS
2020	Pittsburgh	13	0
NFL TOTALS		19	1

97 CAMERON HEYWARD

- Four-time Pro Bowler (2017-20).
- Was named a team captain for the sixth consecutive season.
- Has the second-most sacks (58.0) in team history among defensive linemen and fifthmost among all Steelers.
- His 58.0 career sacks are the third-most among active defensive tackles in the League.
- Has recorded 10 multi-sack games in his career sixth-most in franchise history.
- Only defensive linemen in franchise history with 8.0 or more sacks in at least three seasons (2017, '18 and '19).
- One of three current Steelers with 35 or more career sacks.
- One of four current Steelers with 55 or more career OB hits.
- One of four current Steelers with 50 or more career TFLs

INDIVIDUAL GAME HIGHLIGHTS

- **9/14 at N.Y. Giants**: Hauled in his first career interception, picking off Daniel Jones in the Giants' end zone off a pass tipped by **LB Bud Dupree**.
- **9/20 vs Denver**: Registered 3 tackles (1 solo), 4 QB hits and split a sack of QB Jeff Driskel in the second guarter with **LB T.J. Watt**.
- **10/11 vs Philadelphia**: Registered 2 solo tackles, 1 pass defensed, 1 QB hit, 1 TFL and notched a 5-yard sack of QB Carson Wentz.
- 10/18 vs Cleveland: Led the team with 8 tackles (6 solo) and added 1 TFL and 1 QB
- **11/1 at Baltimore**: Registered 5 tackles (4 solo).
- 11/8 at Dallas: Registered 4 tackles, (3 solo), 1TFL, 3 QB hits and 0.5 sack...combined with **LB T.J. Watt** for a 17-yard sack of QB Garrett Gilbert in the fourth quarter on fourth-and-8.
- **11/15 vs Cincinnati**: Registered 2 assisted tackles and 2 QB hits.
- 11/22 at Jacksonville: Recorded 5 tackles (1 solo).
- **12/2 at Baltimore**: Sacked QB Robert Griffin III for an 8-yard loss in the first guarter... moved into a tie with LaMarr Woodley (57.0) for the fifth-most tackles in franchise
- **12/7 at Washington**: Finished with 3 tackles (1 solo), 2 QB hits and 1 pass defensed.
- **12/21 at Cincinnati**: Finished with 7 tackles (4 solo) and a TFL.
- **12/27 vs Indianapolis**: Finished with 5 tackles (2 solo), 1.0 sack, a QB hit and a TFL...sacked QB Philip Rivers for a 3-yard loss in the fourth guarter on 3rd-and-5 at the
- 1/3 at Cleveland: Inactive Coaches' Decision.

HEYWARD'S GAME-BY-GAME STATISTICS

Date	Opponent	GP	GS	T	AT	TOT	Sck	Yds	Int/Yds	PD	FF	FR
9/14	at N.Y. Giants	1	1	1	0	1	0.0	0.0	1/0	1	0	0
9/20	DENVER	1	1	1	2	3	0.5	4.0	0/0	0	0	0
9/27	HOUSTON	1	1	2	0	2	0.0	0.0	0/0	0	0	0
10/11	PHILADELPHIA	1	1	2	0	2	1.0	5.0	0/0	0	0	0
10/18	CLEVELAND	1	1	6	2	8	0.0	0.0	0/0	0	0	0
10/25	at Tennessee	1	1	0	1	1	0.0	0.0	0/0	0	0	0
11/1	at Baltimore	1	1	5	1	4	0.0	0.0	0/0	0	0	0
11/8	at Dallas	1	1	3	1	4	0.5	8.5	0/0	0	0	0
11/15	CINCINNATI	1	1	0	2	2	0.0	0.0	0/0	0	0	0
11/22	at Jacksonville	1	1	1	4	5	0.0	0.0	0/0	0	0	0
12/2	BALTIMORE	1	1	1	1	2	1.0	8.0	0/0	0	0	0
12/7	WASHINGTON	1	1	1	2	3	0.0	0.0	0/0	1	0	0
12/13	at Buffalo	1	1	2	1	3	0.0	0.0	0/0	1	0	0
12/21	at Cincinnati	1	1	4	3	7	0.0	0.0	0/0	0	0	0
12/27	INDIANAPOLIS	1	1	2	3	5	1.0	3.0	0/0	0	0	0
1/3	at Cleveland					INAC	TIVE					
SEASO	N TOTALS	15	15	30	24	54	4.0	28.5	1/0	3	0	0
NFL TO	OTALS	149	114	287	164	451	58.0	381.5	1/0	33	6	5

Additional Statistics: Has 2 blocked field goals, 12/4/11 vs. Cincinnati and 11/1/15 vs. Cincinnati ... blocked 2 extra points, 11/29/15 at Seattle and 11/3/19 vs Indianapolis.

56 ALEX HIGHSMITH

INDIVIDUAL GAME HIGHLIGHTS

- 9/14 at N.Y. Giants: Made his NFL debut.
- **10/25 at Tennessee**: Registered 4 tackles (3 solo).
- **11/1 at Baltimore**: Registered his first career interception, picking off a pass from QB Lamar Jackson at the Ravens' 23-yard line, which set up a Steelers TD two plays later.
- 11/8 at Dallas: Registered his first career sack when he dropped QB Garrett Gilbert for a loss of 6 yards in the first guarter on 3rd-and-10 at the Steelers' 20-yard line.
- **12/7 vs Washington**: Made his first career start at right outside linebacker... registered 5 tackles (2 solo).
- **12/21 at Cincinnati**: Finished with 5 tackles (3 solo) and a QB hit.
- **12/27 vs Indianapolis**: Recorded 7 tackles (3 solo) and added 2 QB hits.
- **1/3 at Cleveland**: Led the team with 9 tackles (6 solo) and sacked QB Baker Mayfield for a 10-yard loss in the second quarter.

HIGHSMITH'S GAME-BY-GAME STATISTICS

Date	Opponent	GP	GS	T	ΑT	T01	Sck	Yds	Int/Yds	PD	FF	FR
9/14	at N.Y. Giants	1	0	1	0	1	0.0	0.0	0/0	0	0	0
9/20	DENVER	1	0	0	0	0	0.0	0.0	0/0	0	0	0
9/27	HOUSTON	1	0	1	0	1	0.0	0.0	0/0	0	0	0
10/11	PHILADELPHIA	1	0	1	0	1	0.0	0.0	0/0	0	0	0
10/18	CLEVELAND	1	0	2	1	3	0.0	0.0	0/0	0	0	0
10/25	at Tennessee	1	0	3	1	4	0.0	0.0	0/0	0	0	0
11/1	at Baltimore	1	0	0	2	2	0.0	0.0	1/2	1	0	0
11/8	at Dallas	1	0	3	0	3	1.0	6.0	0/0	0	0	0
11/15	CINCINNATI	1	0	1	0	1	0.0	0.0	0/0	0	0	0
11/22	at Jacksonville	1	0	2	0	2	0.0	0.0	0/0	0	0	0
12/2	BALTIMORE	1	0	0	2	2	0.0	0.0	0/0	0	0	0
12/7	WASHINGTON	1	1	2	3	5	0.0	0.0	0/0	0	0	0
12/13	at Buffalo	1	1	1	0	1	0.0	0.0	0/0	0	0	0
12/21	at Cincinnati	1	1	3	2	5	0.0	0.0	0/0	0	0	0
12/27	INDIANAPOLIS	1	1	4	4	8	0.0	0.0	0/0	0	0	0
1/3	at Cleveland	1	1	6	3	9	1.0	10.0	0/0	0	0	0
SEASO	N TOTALS	16	5	30	18	48	2.0	16.0	1/2	1	0	0





28 MIKE HILTON

- His 30 TFLs rank second in the NFL among DBs since he entered the League in 2017.
- His 9.5 career sacks are tied for the second-most among DBs since he entered the League in 2017.
- His 23 career QB hits rank second among DBs since he entered the League in 2017.
- Has registered 7 career interceptions.

INDIVIDUAL GAME HIGHLIGHTS

- **9/14 at N.Y. Giants**: Recorded 5 tackles (3 solo), 2 QB hits, 1 pass defense and took down Daniel Jones for a 9-yard sack.
- **9/20 vs Denver**: Led the team with 8 solo tackles and added 2 QB hits, 2 TFLs and an 8-yard sack of QB Jeff Driskel on the Bronco's first drive of the second guarter...recovered a fumble forced by **LB Bud Dupree** for the Steelers' first takeaway of the game.
- **9/27 vs Houston**: Led team with 7 solo tackles...added 1 TFL, 1 pass defensed and registered his first interception on the season - fifth of his career.
- **10/11 vs Philadelphia**: Led team with 8 solo tackles...added 1 TFL, 1 QBh hit and sacked QB Carson Wentz for an 8-yard loss in the first guarter.
- **10/18 vs Cleveland**: Left the game with a shoulder injury and did not return.
- **10/25 at Tennessee**: Inactive due to a shoulder injury.
- **11/1 at Baltimore**: Inactive due to a shoulder injury.
- 11/8 at Dallas: Inactive due to a shoulder injury.
- **11/15 vs Cincinnati**: Inactive due to a shoulder injury.
- **11/22 at Jacksonville**: Returned to action after missing four weeks due to a shoulder injury.
- **12/7 vs Washington**: Registered 6 tackles (5 solo), including 2 for a loss and 1 pass defensed.
- **12/13 at Buffalo**: Finished with 5 tackles, 1 TFL, 1 INT, 1 passed defensed and 1 forced fumble...intercepted a pass from Bills QB Josh Allen at the Steelers 27-yard line on Buffalo's second drive of the game...forced a Buffalo fumble that was recovered by **CB Cam Sutton** in the second quarter.
- **12/27 vs Indianapolis**: Finished with 4 tackles (2 solo), 2 passes defensed, an interception and a fumble recovery...recovered a Phillip Rivers' fumble at the Colts' 17-yard line and returned 14 yards to the 3-yard line setting up the Steelers' first TD of the day... intercepted Colts QB Phillip Rivers' at the Steelers 12 yard-line in the fourth guarter.

HILTON'S GAME-BY-GAME STATISTICS

Date	Opponent	GP	GS	T	AT	TOT	Sck	Yds	Int/Yds	PD	FF	FR
9/14	at N.Y. Giants	1	0	3	2	5	1.0	9.0	0/0	1	0	0
9/20	DENVER	1	1	8	0	8	1.0	8.0	0/0	1	0	1
9/27	HOUSTON	1	1	8	0	8	0.0	0.0	1/8	1	0	0
10/11	PHILADELPHIA	1	1	8	0	8	1.0	8.0	0/0	0	0	0
10/18	CLEVELAND	1	0	0	0	0	0.0	0.0	0/0	0	0	0
10/25	at Tennessee					INAC	TIVE					
11/1	at Baltimore					INAC	TIVE					
11/8	at Dallas					INAC	TIVE					
11/15	CINCINNATI					INAC	TIVE					
11/22	at Jacksonville	1	0	0	1	1	0.0	0.0	0/0	0	0	0
12/2	BALTIMORE	1	1	2	0	2	0.0	0.0	0/0	0	0	0
12/7	WASHINGTON	1	1	5	1	6	0.0	0.0	0/0	1	0	0
12/13	at Buffalo	1	1	3	2	5	0.0	0.0	1/0	1	1	0
12/21	at Cincinnati	1	0	2	1	3	0.0	0.0	0/0	0	0	0
12/27	INDIANAPOLIS	1	0	2	2	4	0.0	0.0	1/(-3)	2	0	1
1/3	at Cleveland	1	0	1	0	1	0.0	0.0	0/0	0	0	0
SEASO	N TOTALS	12	6	42	9	51	3.0	25.0	3/5	7	1	2
NFL TO	OTALS	59	20	186	51	237	9.5	75.0	7/51	32	3	5

64 DANNY ISIDORA

INDIVIDUAL GAME HIGHLIGHTS

- **12/21 at Cincinnati**: Was active, but did not play.
- **12/27 vs Indianapolis**: Was active, but did not play.
- 1/3 at Cleveland: Was active, but did not play.

ISIDORA'S NFL TOTALS

Year	Team	GP	GS
2020	Pittsburgh	0	0
NFL TOTALS		25	6

18 DIONTAE JOHNSON

- Has 12 TD catches in his career, including 7 in 2020.
- Leads the team in 2020 with 923 recieving yards.

INDIVIDUAL GAME HIGHLIGHTS

- **9/14 at N.Y. Giants**: Caught six passes for 57 yards.
- **9/20 vs Denver**: Led the team with eight catches for 92 yards and a touchdown
- **9/27 vs Houston**: Left the game in the second quarter and did not return following a possible concussion.
- **10/11 vs Philadelphia**: Left the game in the first guarter and did not return following a back injury.
- **10/18 vs Cleveland**: Inactive due to a back injury
- **10/25 at Tennessee**: Returned to action and tied for the team lead in receptions with 9 catches for 80 yards and 2 touchdowns from **QB Ben Roethlisberger**.
- **11/8 at Dallas**: Caught 6 passes for 77 yards and rushed once for 4 yards.
- **11/15 vs Cincinnati**: Caught 6 passes for 116 yards, including a 12-yard TD grab from **QB Ben Roethlisberger**...marked the first 100-yard recieving game of his
- 11/22 at Jacksonville: Caught 12 passes for 111 yards...became the first Steeler with back-to-back 100-yard receiving games since **WR JuJu Smith-Schuster** (Weeks 11 and 12; 2018).
- **12/2 vs Baltimore**: Caught 8 passes for 46 yards.
- **12/7 vs Washington**: Finished with 8 receptions for 71 yards (8.9 avg.) and 1 receiving TD from **QB Ben Roethlisberger** in the second quarter.
- **12/21 at Cincinnati**: Caught 8 passes for 59 yards, including a 23-yard touchdown caught a 23-yard TD pass from **QB Ben Roethlisberger** in the third quarter.
- **12/27 vs Indianapolis**: Finished with 8 receptions for 75 yards and one TD grab... caught a 39-yard TD pass from QB Ben Roethlisberger in the third quarter.
- **1/3 at Cleveland**: Finished with 3 receptions for 96 yards (32 avg).



JOHNSON'S GAME-BY-GAME STATISTICS

				REC	EIVING	j .		RUS	HIN	G			
Date	Opponent	GP	GS	No	Yds	Avg	Lg	TD	No	Yds	Avg	Lg	TD
9/14 at	N.Y. Giants	1	1	6	57	9.5	18	0	0	0	0.0	0	0
9/20	DENVER	1	1	8	92	11.5	28t	1	0	0	0.0	0	0
9/27	HOUSTON	1	1	0	0	0.0	0	0	1	9	9.0	9	0
10/11	PHILADEPHIA	1	1	1	-2	-2.0	-2	0	0	0	0.0	0	0
10/18	CLEVELAND					INAC	TIVE						
10/25	at Tennessee	1	1	9	80	8.9	14	2	0	0	0.0	0	0
11/1	at Baltimore	1	1	1	6	6.0	6	0	0	0	0.0	0	0
11/8	at Dallas	1	1	6	77	12.8	42	0	1	4	4.0	4	0
11/15	CINCINNATI	1	1	6	116	19.3	46	1	0	0	0.0	0	0
11/22	at Jacksonville	1	1	12	111	9.3	23	0	0	0	0.0	0	0
12/2	BALTIMORE	1	1	8	46	5.8	11	0	0	0	0.0	0	0
12/7	WASHINGTON	1	0	8	71	8.9	17	1	0	0	0.0	0	0
12/13	at Buffalo	1	1	4	40	10.0	17	0	0	0	0.0	0	0
12/21	at Cincinnati	1	1	8	59	7.4	23t	1	0	0	0.0	0	0
12/27	INDIANAPOLIS	1	1	8	75	9.4	39t	1	1	2	2.0	2	0
1/3	at Cleveland	1	0	3	96	32.0	47	0	0	0	0.0	0	0
SEASO	N TOTALS	15	13	88	923	10.5	47	7	3	15	5.0	9	0
NFL TO	TALS	31	25	147	1,603	10.9	47	12	7	56	8.0	17	0

PUNT RETURNS

Date	Opponent	No	FC	Yds	Avg	Lg	TD
9/14	at N.Y. Giants	3	1	13	4.3	12	0
9/20	DENVER	2	0	25	12.5	18	0
9/27	HOUSTON	0	1	0	0.0	0	0
10/11	PHILADELPHIA	2	0	12	6.0	6	0
12/27	INDIANAPOLIS	1	0	8	8.0	8	0
SEASO	N TOTALS	8	2	58	7.3	18	0
NFL TO	OTALS	28	9	306	10.9	85t	1

KICK	RETURNS						
Date	Opponent	No	FC	Yds	Avg	Lg	TD
9/20	DENVER	1	0	24	14.0	24	0
SEASO	ON TOTALS	1	0	24	14.0	24	0
NFLT	OTALS	1	0	24	14.0	24	0

31 JUSTIN LAYNE

INDIVIDUAL GAME HIGHLIGHTS

12/7 vs Washington: Finished with 7 tackles – 5 on defense and 2 on special teams.

LAYNE'S GAME-BY-GAME STATISTICS

Date	Opponent	GP	GS	T	AT	TOT	Sck	Yds	Int/Yds	PD	FF	FR
9/14	at N.Y. Giants	1	0	0	0	0	0.0	0.0	0/0	0	0	0
9/20	DENVER	1	0	0	1	1	0.0	0.0	0/0	0	0	0
9/27	HOUSTON	1	0	0	1	1	0.0	0.0	0/0	0	0	0
10/11	PHILADELPHIA	1	0	0	0	0	0.0	0.0	0/0	0	0	0
10/18	CLEVELAND	1	0	0	0	0	0.0	0.0	0/0	0	0	0
10/25	at Tennessee	1	0	0	1	1	0.0	0.0	0/0	0	0	0
11/1	at Baltimore	1	0	2	0	2	0.0	0.0	0/0	0	0	0
11/8	at Dallas	1	0	1	0	1	0.0	0.0	0/0	0	0	0
11/15	CINCINNATI	1	0	1	0	1	0.0	0.0	0/0	0	0	0
11/22	at Jacksonville	1	0	0	0	0	0.0	0.0	0/0	0	0	0
12/2	BALTIMORE	1	0	0	0	0	0.0	0.0	0/0	0	0	0
12/7	WASHINGTON	1	0	5	2	7	0.0	0.0	0/0	0	0	0
12/13	at Buffalo	1	0	0	2	2	0.0	0.0	0/0	0	0	0
12/21	Cincinnati	1	0	0	0	0	0.0	0.0	0/0	0	0	0
12/27	INDIANAPOLIS	1	0	1	1	2	0.0	0.0	0/0	0	0	0
1/3	at Cleveland	1	0	3	1	4	0.0	0.0	0/0	0	0	0
SEAS0	N TOTALS	16	0	13	9	22	0.0	0.0	0/0	0	0	0
NFL TO	TALS	26	0	16	9	25	0.0	0.0	0/0	0	0	0

49 CASSIUS MARSH

INDIVIDUAL GAME HIGHLIGHTS

1/3 at Cleveland: Reserve COVID-19

MARSH'S GAME-BY-GAME STATISTICS

Date	Opponent	GP	GS	T	ΑT	T01	Sck	Yds	Int/Yo	ls PD	FF	FR
9/20-1	0/11			JACK	(SONV	/ILLE .	IAGUAR	S				
11/12-	11/20			INDI	ANAP	OLIS (COLTS					
12/21	at Cincinnati			INAC	TIVE							
12/27	INDIANAPOLIS	1	0	2	0	2	0.0	0.0	0/0	0	0	0
1/3	at Cleveland			RESE	RVE (OVID	-19					
SEASO	N TOTALS	8	1	14	2	16	0.0	0.0	0/0	0	1	0
STEEL	ERS TOTALS	1	0	2	0	2	0.0	0.0	0/0	0	0	0
NFL T	OTALS	92	9	128	47	175	14.0	94.0	0/0	0	5	2



14 RAY-RAY MCCLOUD

INDIVIDUAL GAME HIGHLIGHTS

- **10/11 vs Philadelphia**: Made his first NFL start...rushed twice for 63 yards, including a 58-yard run on a reverse in the third quarter...caught 3 passes for 12 yards and handled all kickoff return duties.
- **10/25 at Tennessee**: Returned a punt 57 yards to the Titans' 17-yard line late in the second quarter to set up a Steelers TD, marking the longest punt return of his career... also added 2 catches for 12 yards on offense.

MCCLOUD'S GAME-BY-GAME STATISTICS **KICK RETURNS**

Date	Opponent	No	FC	Yds	Avg	Lg	TD
9/14	at N.Y. Giants	1	0	33	33.0	33	0
9/20	DENVER	2	0	64	32.0	49	0
9/27	HOUSTON	2	0	47	23.5	28	0
10/11	PHILADELPHIA	2	0	48	24.0	24	0
10/18	CLEVELAND	1	0	28	28.0	28	0
10/25	at Tennessee	1	0	17	17.0	17	0
11/1	at Baltimore	2	0	48	24.0	26	0
11/8	at Dallas	1	0	29	29.0	29	0
11/15	CINCINNATI	3	0	49	16.3	23	0
11/22	at Jacksonville	0	0	0	0.0	0	0
12/2	BALTIMORE	3	0	52	17.3	26	0
12/7	WASHINGTON	1	0	32	32.0	32	0
12/13	at Buffalo	2	0	40	20.0	25	0
12/21	at Cincinnati	3	0	30	30.0	30	0
12/27	INDIANAPOLIS	4	0	76	19.0	22	0
1/3	at Cleveland	2	0	53	26.5	29	0
SEASO	N TOTALS	28	0	646	23.1	49	0
NFL TO	OTALS	37	0	838	22.6	49	0

PUNTI	RETURNS
--------------	---------

Date	Opponent	No	FC	Yds	Avg	Lg	TD
9/27	HOUSTON	2	1	25	12.5	13	0
10/18	CLEVELAND	3	2	37	12.3	17	0
10/25	at Tennessee	3	1	83	27.7	57	0
11/1	at Baltimore	1	2	5	5.0	5	0
11/8	at Dallas	1	0	0	0.0	0	0
11/15	CINCINNATI	4	1	60	15.0	42	0
11/22	at Jacksonville	3	2	19	6.3	14	0
12/2	BALTIMORE	2	3	6	3.0	6	0
12/7	WASHINGTON	3	3	28	9.3	17	0
12/13	at Buffalo	1	1	0	0.0	0	0
12/21	at Cincinnati	3	2	19	6.3	11	0
12/27	INDIANAPOLIS	2	0	13	6.5	8	0
1/3	at Cleveland	1	1	3	3.0	3	0
SEASO	N TOTALS	29	19	298	10.3	57	0
NFL TO	NFL TOTALS		28	400	9.3	57	0

				REC	EIVIN	G			RU:	SHING	i		
Date	Opponent	GP	GS	No	Yds	Avg	Lg	TD	No	Yds	Avg	Lg	TD
9/14	at N.Y. Giants	1	0	0	0	0.0	0	0	0	0	0.0	0 ()
9/20	DENVER	1	0	0	0	0.0	0	0	0	0	0.0	0	0
9/27	HOUSTON	1	0	0	0	0.0	0	0	0	0	0.0	0	0
10/11	PHILADEPHIA	1	1	3	12	4.0	8	0	2	63	31.5	58	0
10/18	CLEVELAND	1	0	0	0	0.0	0	0	0	0	0.0	0	0
10/25	at Tennessee	1	0	2	12	6.0	9	0	0	0	0.0	0	0
11/1	at Baltimore	1	0	1	6	6.0	6	0	0	0	0.0	0	0
11/8	at Dallas	1	0	2	16	8.0	8	0	0	0	0.0	0	0
11/15	CINCINNATI	1	0	2	4	2.0	4	0	1	-1	-1.0	-1	0
11/22	at Jacksonville	1	0	4	20	5.0	9	0	1	3	3.0	3	0
12/2	BALTIMORE	1	1	1	8	8.0	8	0	0	0	0.0	0	0
12/7	WASHINGTON	1	0	2	4	2.0	6	0	0	0	0.0	0	0
12/13	at Buffalo	1	0	0	0	0.0	0	0	0	0	0.0	0	0
12/21	at Cincinnati	1	0	1	-2	-2.0	-2	0	0	0	0.0	0	0
12/27	INDIANAPOLIS	1	0	0	0	0.0	0	0	0	0	0.0	0	0
1/3	at Cleveland	1	0	2	-3	-1.5	0	0	0	0	0.0	0	0
SEASO	N TOTALS	16	2	20	77	3.9	9	0	5	65	20.7	58	0
NFL TO	32	2	25	113	4.5	16	0	6	69	13.2	58	0	

89 VANCE MCDONALD

INDIVIDUAL GAME HIGHLIGHTS

9/27 vs Houston: Caught 3 passes for 35 yards. **10/25 at Tennessee**: Caught 2 passes for 14 yards.

11/15 vs Cincinnati: Reserve/COVID-19 **11/22 at Jacksonville**: Reserve/COVID-19 **1/3 at Cleveland**: Registered 5 catches for 33 yards.

MCDONALD'S GAME-BY-GAME STATISTICS DECEIVING DUCHING

KECEIVING RUSHING												
Opponent	GP	GS	No	Yds	Avg	Lg	TD	No	Yds	Avg	Lg	TD
N.Y. Giants	1	1	1	3	3.0	3	0	0	0	0.0	0	0
DENVER	1	1	1	3	3.0	3	0	0	0	0.0	0	0
HOUSTON	1	1	3	35	11.7	15	0	0	0	0.0	0	0
PHILADELPHIA	1	0	1	4	4.0	4	0	0	0	0.0	0	0
CLEVELAND	1	1	0	0	0.0	0	0	0	0	0.0	0	0
at Tennessee	1	0	2	14	7.0	9	0	0	0	0.0	0	0
at Baltimore	1	1	0	0	0.0	0	0	0	0	0.0	0	0
at Dallas	1	1	1	2	2.0	2	0	0	0	0.0	0	0
CINCINNATI				RESER	VE/CO	VID-	19					
at Jacksonville				RESER	VE/CO	VID-	19					
BALTIMORE	1	1	0	0	0.0	0	0	0	0	0.0	0	0
WASHINGTON	1	1	0	0	0.0	0	0	0	0	0.0	0	0
at Buffalo	1	1	0	0	0.0	0	0	0	0	0.0	0	0
at Cincinnati	1	1	0	0	0.0	0	0	0	0	0.0	0	0
INDIANAPOLIS	1	1	1	5	5.0	5	0	0	0	0.0	0	0
3 at Cleveland 1 1 5 33 6.6 14 0 0 0 0.0 0 0												
N TOTALS	14	12	15	99	6.6	15	0	0	0	0.0	0	0
OTALS	101	77	181	2,036	5 11.2	75	15	1	2	2.0	2	0
	N.Y. Giants DENVER HOUSTON PHILADELPHIA CLEVELAND at Tennessee at Baltimore at Dallas CINCINNATI at Jacksonville BALTIMORE WASHINGTON at Buffalo at Cincinnati INDIANAPOLIS at Cleveland N TOTALS	N.Y. Giants 1 DENVER 1 HOUSTON 1 PHILADELPHIA 1 CLEVELAND 1 at Tennessee 1 at Baltimore 1 at Dallas 1 CINCINNATI at Jacksonville BALTIMORE 1 WASHINGTON 1 at Buffalo 1 at Cincinnati 1 INDIANAPOLIS 1 at Cleveland 1	N.Y. Giants 1 1 DENVER 1 1 HOUSTON 1 1 PHILADELPHIA 1 0 CLEVELAND 1 1 at Tennessee 1 0 at Baltimore 1 1 at Dallas 1 1 CINCINNATI	Opponent GP GS No N.Y. Giants 1 1 1 DENVER 1 1 1 HOUSTON 1 1 3 PHILADELPHIA 1 0 1 CLEVELAND 1 1 0 at Tennessee 1 1 0 at Baltimore 1 1 1 CINCINNATI 1 1 1 BALTIMORE 1 1 0 WASHINGTON 1 1 0 at Buffalo 1 1 0 at Cincinnati 1 1 0 INDIANAPOLIS 1 1 1 At Cleveland 1 1 5 NOTATALS 14 12 15	Opponent GP GS No Yds N.Y. Giants 1 1 1 3 DENVER 1 1 1 3 HOUSTON 1 1 3 35 PHILADELPHIA 1 0 1 4 CLEVELAND 1 1 0 0 at Tennessee 1 1 0 0 at Baltimore 1 1 0 0 at Jacksonville	Opponent GP GS No Yds Avg N.Y. Giants 1 1 1 3 3.0 DENVER 1 1 1 3 3.0 HOUSTON 1 1 3 35 11.7 PHILADELPHIA 1 0 1 4 4.0 CLEVELAND 1 1 0 0 0.0 at Tennessee 1 0 2 14 7.0 at Baltimore 1 1 0 0 0.0 at Jacksonville	Opponent GP GS No Yds Avg Lg N.Y. Giants 1 1 3 3.0 3 DENVER 1 1 1 3 3.0 3 HOUSTON 1 1 3 35 11.7 15 PHILADELPHIA 1 0 1 4 4.0 4 CLEVELAND 1 1 0 0 0.0 0 at Tennessee 1 1 0 0 0.0 0 at Baltimore 1 1 1 2 2.0 2 CINCINNATI **<	Opponent GP GS No Yds Avg Lg TD N.Y. Giants 1 1 1 3 3.0 3 0 DENVER 1 1 1 3 3.0 3 0 HOUSTON 1 1 1 3 35 11.7 15 0 PHILADELPHIA 1 0 1 4 4 4 0 0 CLEVELAND 1 1 0 0 0.0 0 <t< td=""><td>Opponent GF GS No Yds Avg Lg TD No N.Y. Giants 1 1 1 3 3 0 0 DENVER 1 1 1 3 3 0 0 HOUSTON 1 1 3 35 11.7 15 0 0 PHILADELPHIA 1 0 1 4 4 0 0 0 CLEVELAND 1 1 0 0 0.0 0</td><td>Opponent GP GS No Yds Avg Lg TD No Yds N.Y. Giants 1 1 1 3 3.0 3 0 0 0 0 DENVER 1 1 1 3 3.0 3 0 0 0 0 HOUSTON 1 1 3 35 11.7 15 0 0 0 PHILADELPHIA 1 0 1 4 4.0 4 0<!--</td--><td>Opponent GP GS No Yds Avg Lg TD No Yds Avg N.Y. Giants 1 1 1 3 3.0 3 0 0 0.0 DENVER 1 1 1 3 3.0 3 0 0 0.0 HOUSTON 1 1 3 35 11.7 15 0 0 0.0 PHILADELPHIA 1 0 1 4 4.0 4 0 0 0 0.0 CLEVELAND 1 1 0 0 0.0 0<!--</td--><td>Opponent GF GS No Yds Avg Lg TD No Yds Avg Lg N.Y. Giants 1 1 1 3 3 0</td></td></td></t<>	Opponent GF GS No Yds Avg Lg TD No N.Y. Giants 1 1 1 3 3 0 0 DENVER 1 1 1 3 3 0 0 HOUSTON 1 1 3 35 11.7 15 0 0 PHILADELPHIA 1 0 1 4 4 0 0 0 CLEVELAND 1 1 0 0 0.0 0	Opponent GP GS No Yds Avg Lg TD No Yds N.Y. Giants 1 1 1 3 3.0 3 0 0 0 0 DENVER 1 1 1 3 3.0 3 0 0 0 0 HOUSTON 1 1 3 35 11.7 15 0 0 0 PHILADELPHIA 1 0 1 4 4.0 4 0 </td <td>Opponent GP GS No Yds Avg Lg TD No Yds Avg N.Y. Giants 1 1 1 3 3.0 3 0 0 0.0 DENVER 1 1 1 3 3.0 3 0 0 0.0 HOUSTON 1 1 3 35 11.7 15 0 0 0.0 PHILADELPHIA 1 0 1 4 4.0 4 0 0 0 0.0 CLEVELAND 1 1 0 0 0.0 0<!--</td--><td>Opponent GF GS No Yds Avg Lg TD No Yds Avg Lg N.Y. Giants 1 1 1 3 3 0</td></td>	Opponent GP GS No Yds Avg Lg TD No Yds Avg N.Y. Giants 1 1 1 3 3.0 3 0 0 0.0 DENVER 1 1 1 3 3.0 3 0 0 0.0 HOUSTON 1 1 3 35 11.7 15 0 0 0.0 PHILADELPHIA 1 0 1 4 4.0 4 0 0 0 0.0 CLEVELAND 1 1 0 0 0.0 0 </td <td>Opponent GF GS No Yds Avg Lg TD No Yds Avg Lg N.Y. Giants 1 1 1 3 3 0</td>	Opponent GF GS No Yds Avg Lg TD No Yds Avg Lg N.Y. Giants 1 1 1 3 3 0

Additional Statistics: Has 1 special teams forced fumble on a blocked field goal return (9/24/17 at Chicago)



26 ANTHONY MCFARLAND JR.

INDIVIDUAL GAME HIGHLIGHTS

- **9/27 vs Houston**: Made his NFL debut...rushed 6 times for 42 yards and added 1 catch for 7 yards.
- **11/8 at Dallas**: Rushed 3 times for 7 yards and caught 2 passes for 15 yards.
- **12/2 vs Baltimore**: Rushed 3 times for 9 yards and caught 1 pass for 17 yards.

- **12/7 vs Washington**: Rushed 4 times for 15 yards.
- **12/7 vs Washington**: Rushed 5 times for 17 yards.

MCFARLAND'S GAME-BY-GAME STATISTICS

				RUS	SHING				REC	EIVIN	IG		
Date	Opponent	GP	GS	No	Yds	Avg	Lg	TD	No	Yds	Avg	Lg	TD
9/14 at	N.Y. Giants					INAC	TIVE						
9/20	DENVER					DID N	NOT F	PLAY					
9/27	HOUSTON	1	0	6	42	7.0	20	0	1	7	7.0	7	0
10/11	PHILADELPHIA	1	0	3	6	2.0	4	0	0	0	0.0	0	0
10/18	CLEVELAND	1	0	3	2	0.7	3	0	1	6	6.0	6	0
10/25	at Tennessee	1	0	1	6	6.0	6	0	0	0	0.0	0	0
11/1	at Baltimore	1	0	1	1	1.0	1	0	0	0	0.0	0	0
11/8	at Dallas	1	0	3	7	2.3	6	0	2	15	7.5	8	0
11/15	CINCINNATI					INAC	TIVE						
11/22	at Jacksonville	1	0	3	3	1.0	1	0	0	0	0.0	0	0
12/2	BALTIMORE	1	0	3	9	3.0	3	0	1	17	17.0	17	0
12/7	WASHINGTON	1	0	4	15	3.8	9	0	0	0	0.0	0	0
12/13	at Buffalo					INAC	TIVE						
12/21	at Cincinnati	1	0	1	5	5.0	5	0	1	9	9.0	9	0
12/27	INDIANAPOLIS					INACTIVE							
1/3	at Cleveland	1	0	5	17	3.4	6	0	0	0	0.0	0	0
SEASON TOTALS 11 0 33 113 3.4 20 0 6 54 9.0										17	0		

99 HENRY MONDEAUX

INDIVIDUAL GAME HIGHLIGHTS

- **10/25 at Tennessee**: Made his NFL debut playing 17 snaps on special teams, 6 snaps on defense and 1 snap on offense where he made a key block taking out two Titans defenders as a fullback, setting up a 1-yard TD run for **RB Benny Snell**.
- 11/8 at Dallas: Registered 1 TFL and 1 QB hit.

MONDEAUX'S GAME-BY-GAME STATISTICS

Date	Opponent	GP	GS	Т	AT	TO	T Sck	Yds	Int/Yds	PD	FF	FR
9/14-1	0/18					PR/	ACTICE S	QUAD				
10/25	at Tennessee	1	0	0	0	0	0.0	0.0	0/0	0	0	0
11/1	at Baltimore	1	0	0	0	0	0.0	0.0	0/0	0	0	0
11/8	at Dallas	1	0	1	0	1	0.0	0.0	0/0	0	0	0
11/15	CINCINNATI	1	0	0	0	0	0.0	0.0	0/0	0	0	0
11/22	at Jacksonville	1	0	0	0	0	0.0	0.0	0/0	0	0	0
12/2	BALTIMORE	1	0	1	1	2	0.0	0.0	0/0	0	0	0
12/7	WASHINGTON	1	0	0	0	0	0.0	0.0	0/0	0	0	0
12/13	at Buffalo	1	0	0	0	0	0.0	0.0	0/0	0	0	0
12/21	at Cincinnati	1	0	0	0	0	0.0	0.0	0/0	0	0	0
12/27	INDIANAPOLIS	1	0	1	0	1	0.0	0.0	0/0	0	0	0
1/3	at Cleveland	1	0	0	1	1	0.0	0.0	0/0	0	0	0
SEASO	N TOTALS	11	0	3	2	5	0.0	0.0	0/0	0	0	0

22 STEVEN NELSON

INDIVIDUAL GAME HIGHLIGHTS

- **10/11 vs Philadelphia**: Registered the first multi-touchdown game of his career, picking off QB Carson Wentz twice...now tallies 7 career interceptions...added 6 tackles
- **11/15 vs Cincinnati**: Recorded 2 solo tackles, 1 pass breakup and recovered a Bengals' fumble in the second quarter at the Pittsburgh 45-yard line.
- **12/7 vs Washington**: Inactive due to a knee injury.
- **12/13 at Buffalo**: Recorded 6 tackles (5 solo) and 3 passes defensed.
- **12/21 at Cincinnati**: Recorded 2 solo tackles and 2 passes defensed.
- **12/27 vs Indianapolis**: Tallied 6 solo tackles.

NELSON'S GAME-BY-GAME STATISTICS

Date	Opponent	GP	GS	T	AT	TOT	Sck	Yds	Int/Yds	PD	FF	FR
9/14	at N.Y. Giants	1	1	3	1	4	0.0	0.0	0/0	0	0	0
9/20	DENVER	1	1	2	1	3	0.0	0.0	0/0	0	0	0
9/27	HOUSTON	1	1	1	0	1	0.0	0.0	0/0	0	0	0
10/11	PHILADELPHIA	1	1	5	1	6	0.0	0.0	2/3	2	0	0
10/18	CLEVELAND	1	1	3	0	3	0.0	0.0	0/0	0	0	0
10/25	at Tennessee	1	1	3	1	4	0.0	0.0	0/0	0	0	0
11/1	at Baltimore	1	1	4	0	4	0.0	0.0	0/0	0	0	0
11/8	at Dallas	1	1	2	0	2	0.0	0.0	0/0	0	0	0
11/15	CINCINNATI	1	1	2	0	2	0.0	0.0	0/0	1	0	1
11/22	at Jacksonville	1	1	1	0	1	0.0	0.0	0/0	0	0	0
12/2	BALTIMORE	1	1	1	0	1	0.0	0.0	0/0	0	0	0
12/7	WASHINGTON					INAC	TIVE					
12/13	at Buffalo	1	1	5	1	6	0.0	0.0	0/0	3	0	0
12/21	at Cincinnati	1	1	2	0	2	0.0	0.0	0/0	2	0	0
12/27	INDIANAPOLIS	1	1	6	0	6	0.0	0.0	0/0	0	0	0
1/3	at Cleveland	1	1	3	0	3	0.0	0.0	0/0	1	0	0
SEASO	N TOTALS	15	15	43	5	48	0.0	0.0	2/3	9	0	1
NFL TO	OTALS	82	68	253	38	291	0.0	0.0	7/89	52	1	4

76 CHUKWUMA OKORAFOR

INDIVIDUAL GAME HIGHLIGHTS

- **9/20 vs Denver**: Made his first of the season at right tackle after **T Zach Banner** was moved to IR...was part of an offensive line that blocked for 100+ yard rusher (RB James Conner) and a 300+ yard passer (QB Ben Roethlisberger).
- **9/27 vs Houston:** Was part of an offensive line that blocked for 100+ yard rusher (RB James Conner).
- **10/18 vs Cleveland:** Was part of an offensive line that blocked for 100+ yard rusher (RB James Conner).
- **11/8 at Dallas:** Was part of an offensive line that allowed no sacks.
- **11/15 vs Cincinnati:** Was part of an offensive line that allowed no sacks.
- **11/22 at Jacksonville:** Was part of an offensive line that allowed no sacks for the third consecutive week.
- **12/2 vs Baltimore:** Was part of an offensive line that allowed no sacks for the fourth consecutive week.
- **12/7 vs Washington:** Was part of an offensive line that allowed no sacks for the fifth consecutive week.
- **12/27 vs Indianapolis**: Was part of an offensive line that blocked for a 300+ yard passer (QB Ben Roethlisberger).
- **1/3 at Cleveland**: Was part of an offensive line that blocked for a 300+ yard passer (QB Mason Rudolph).

OKORAFOR'S NFL TOTALS

Year	Team	GP	GS
2020	Pittsburgh	16	15
NFL TOTALS		30	19



www.steelers.com



42 JAMES PIERRE

PIER	PIERRE'S GAME-BY-GAME STATISTICS Date Opponent GP GS T AT TOT Sck Yds Int/Yds PD FF FR													
Date	Opponent	GP	GS	T	AT	T01	Sck	Yds	Int/Yds	PD	FF	FR		
9/14	at N.Y. Giants	1	0	0	0	0	0.0	0.0	0/0	0	0	0		
9/20	DENVER	1	0	0	0	0	0.0	0.0	0/0	0	0	0		
9/27	HOUSTON	1	0	0	0	0	0.0	0.0	0/0	0	0	0		
10/11	PHILADELPHIA	1	0	1	0	1	0.0	0.0	0/0	0	0	0		
10/18	CLEVELAND	1	0	1	0	1	0.0	0.0	0/0	0	0	0		
10/25	at Tennessee	1	0	2	0	2	0.0	0.0	0/0	0	0	0		
11/1	at Baltimore	1	0	0	0	0	0.0	0.0	0/0	0	0	0		
11/8	at Dallas	1	0	1	0	1	0.0	0.0	0/0	0	0	0		
11/15	CINCINNATI	1	0	0	0	0	0.0	0.0	0/0	0	0	0		
11/22	at Jacksonville	1	0	2	0	2	0.0	0.0	0/0	0	0	0		
12/2	BALTIMORE	1	0	0	1	1	0.0	0.0	0/0	0	0	0		
12/7	WASHINGTON	1	0	0	0	0	0.0	0.0	0/0	0	0	0		
12/13	at Buffalo	1	0	0	0	0	0.0	0.0	0/0	0	0	0		
12/21	at Cincinnati	1	0	0	0	0	0.0	0.0	0/0	0	0	0		
12/27	INDIANAPOLIS	1	0	0	1	1	0.0	0.0	0/0	0	0	0		
1/3	at Cleveland	1	0	0	1	1	0.0	0.0	0/0	0	0	0		
SEASO	N TOTALS	16	0	7	3	10	0.0	0.0	0/0	0	0	0		

53 MAURKICE POUNCEY

INDIVIDUAL GAME HIGHLIGHTS

- **9/14 at N.Y. Giants**: Was part of an offensive line that allowed **RB Benny Snell** to register his first career 100+ yard rushing game.
- **9/20 vs. Denver**: Was part of an offensive line that allowed **RB James Conner** to register his seventh career 100+ yard rushing game.
- **9/27 vs. Houston**: Was part of an offensive line that allowed **RB James Conner** to register his eighth career 100+ yard rushing game... Steelers had not registered 100yard rushers in the season's first 3 games since 2007.
- **10/18 vs Cleveland:** Was part of an offensive line that blocked for 100+ yard rusher (RB James Conner).
- **11/8 at Dallas:** Was part of an offensive line that allowed no sacks.
- **11/15 vs Cincinnati:** Was part of an offensive line that allowed no sacks.
- **11/22 at Jacksonville:** Was part of an offensive line that allowed no sacks for the third consecutive week.
- **12/2 vs Baltimore:** Reserve/COVID-19
- **12/7 vs Washington:** Reserve/COVID-19
- **12/27 vs Indianapolis**: Was part of an offensive line that blocked for a 300+ yard passer (QB Ben Roethlisberger).
- 1/3 at Cleveland: Inactive Coaches' Decision

POUNCEY'S NFL TOTALS

Year	Team	GP	GS
2020	Pittsburgh	13	13
NEI TOTALS		134	134

7 BEN ROETHLISBERGER

- Has appeared in 233 regular season games the most regular season games played in team history (Mike Webster: 220).
- His 233 regular season games played at QB ranks 11th in NFL history.
- His 233 regular-season games played at quarterback with one franchise ranks sixth in NFL history.
- Has started 231 games, the most games at QB in team history and eighth-most in NFL history, and he has the most wins in team history (156) during the regular season.
- His 156 regular season wins as a starting quarterback ranks fifth in NFL history.
- His 156-74-1 (.677) win record as a starter is the third-best regular season win record among active QBs.

- In 17 seasons, has led the Steelers to ten postseason berths, eight AFC North Championships, four AFC Championships and two Super Bowl victories in three championship game appearances, becoming the youngest quarterback to ever win a Super Bowl (23, Super Bowl XL), and the second-youngest quarterback to win his second Super Bowl (Tom Brady).
- Holds career franchise regular-season records in numerous passing categories, including passing TDs (396), passing TDs of at least 60 yards (22), passing yards (60,349), passer rating (94.0), completions (5,050), pass attempts (7,838), completion percentage (64.4), yards per attempt (7.7), 300-yard passing games (66) and 3,000yard passing seasons (14).
- Has the most 500-yard passing games in NFL history (3), 450-yard passing games in NFL history (6), the fourth-most 400-yard passing games in NFL history (12), the eighth-most passing TDs in NFL history (396), the seventh-most passing yards in NFL history (60,349) and the sixth-most completions in NFL history (5,050).
- Holds many of the single-season passing records for the Steelers including completions (452 in 2018), attempts (675 in 2018), TD passes (34 in 2018), passer rating (104.1 in 2007), completion percentage (68.0 in 2015), passing yards (5,129 in 2018), 300-yard games (9 in 2014) and games with a passer rating of 100.0 or more (10 in 2014).
- Holds Steelers single-game records for most passing yards (522, 10/26/14 vs. Indianapolis), completions (44, 12/10/17 vs. Baltimore), attempts (66, 12/10/17 vs. Baltimore), completion percentage (min. 20 attempts, 88.0, 11/8/18 vs. Carolina) and TD passes (6), which he did in back-to-back games in 2014 (10/26 vs. Indianapolis and 11/2 vs. Baltimore).
- Has thrown for at least 3,000 passing yards in 14 seasons of his 17 seasons in the NFL, including 13 straight (2006-2018).
- Threw for at least 3,500 passing yards in six consecutive seasons (2013–2018) the longest streak in team history, and 10 total seasons.
- Has thrown for at least 4,000 passing yards in six of his 16 seasons in the NFL.
- Has thrown for at least 4,500 passing yards in two of his 16 seasons in the NFL (2014: 4,952, 2018: 5,129).
- Seventh quarterback in NFL history, 11th occurrence, to record 5,000 passing yards in a season (Drew Brees: 5, Tom Brady: 1, Patrick Mahomes: 1, Peyton Manning: 1, Dan Marino: 1 and Matthew Stafford: 1).
- Won 74 of his first 100 home games starts, which ties as the fourth-most in NFL history (Brady: 87, Brett Favre: 82, John Elway: 77, Peyton Manning: 74).
- Fourth QB in NFL history (Tom Brady, Joe Montana and Terry Bradshaw) to win 100 games in the first 150 starts of his career.
- 25–2 all-time at home in October as a starter, the best winning percentage in the Super Bowl era among QBs who have made at least 10 starts at home in October (.923).
- 22-5 in regular-season primetime games at Heinz Field, including 7-0 on Thursday nights.
- Sixth quarterback in NFL history with at least 200 TD passes in career home games
- Has thrown 226 TD passes at Heinz Field, surpassing Brett Favre (214 at Lambeau) for the third-most all time at a particular venue behind Drew Brees (281 at Mercedes-Benz Superdome) and Tom Brady (258 at Gillette).
- Has thrown at least 3 TD passes in 54 games during the regular season.
- Has registered at least 4 TD passes 16 times in his career.
- Has registered at least 5 TD passes in a game six times in his career, becoming the fifth quarterback in NFL history to register at least 5 TD passes in six games in a career (Drew Brees: 11, Peyton Manning: 9, Tom Brady: 6, Dan Marino: 6).
- Has registered 97 regular season games as a starter with a passer rating over 100.0, which is a franchise record and seventh most in NFL history.
- Has registered a perfect passer rating four times in his career the most such games by an NFL QB in League history (min. 10 attempts).
- Has orchestrated 43 regular-season game-winning drives tied with Brett Favre for fifth-most NFL history.





AFC WILD CARD - STEELERS VS. BROWNS | 103



UPDATED PLAYER BIOS

- Has rallied the Steelers from a tie or deficit in the fourth guarter 46 times in his career, which is a franchise record and passed Brett Favre for the fifth-most such games in NFL
- Steelers are 53-32-1 (.620) in games decided by six points or less with him under
- Registered at least 20 TD passes in eight consecutive seasons (2011–18) and in 11 total seasons.
- Has registered at least 25 TD passes in nine seasons.
- Has registered at least 30 TD passes in four seasons (2007, 2014, 2018 and 2020).
- Threw at least 15 TDs in each of his first 15 seasons in the League, marking the most consecutive seasons to start a career with at least 15 passing TDs in NFL history.
- Only player in NFL history to record at least 500 passing yards three times (12/20/09 vs. Green Bay, 10/26/14 vs. Indianapolis, 12/10/17 vs. Baltimore).
- From 2009–17, threw at least 1 TD pass in 45 consecutive home games, which stands as the third-longest streak in NFL history (Tom Brady: 47 and Drew Brees: 60).
- Has thrown for 200 or more yards in the first half 39 different times in his career.

INDIVIDUAL GAME HIGHLIGHTS

- **9/14 at N.Y. Giants**: Completed 21-of-32 passes for 229 yards and 3 TDs...registered his 50th career 3 TD passing game, which is a franchise record and eighth-most such career games in NFL history.
- **9/20 vs. Denver**: Completed 29-of-41 passes for 311 yards and 2 TDs...threw an 84-yard TD to **WR Chase Claypool** that gave the Steelers a 14-3 lead with 6:34 left in the second quarter...the 84-yard TD pass was his ninth career TD pass of 80 yards or longer (10th career pass completion of 80 yards or longer)...the 9 career TD passes of 80 yards or longer is tied with Pro Football Hall of Famer Brett Favre for the most in NFL history...has now thrown a TD pass to 50 different players over his regular-season NFL career (Claypool and **WR Diontae Johnson**)...registered the 118th multi-TD pass game of his career...registered his 62nd career 300-yard passing game, which is a franchise record and tied Pro Football Hall of Famer Brett Favre for the seventh-most such career games in NFL history.
- **9/27 vs Houston**: Completed 23-of-36 for 237 yards and 2 TDs...registered the 119th multi-TD pass game of his career...hooked up with **TE Eric Ebron** for a 10-yard TD pass that cut the Texans lead to 14-10 with 5:09 left in the first half. The TD pass came on 3rd and goal...connected with **WR JuJu Smith-Schuster** for a 26-yard TD pass that gave the Steelers a 17-14 lead with 1:22 left in the first half.
- **10/11 vs Philadelphia**: Completed 27-of-34 passes for 239 yards 3 TDs and no interceptions for a passer rating of 125.4...registered the 120th multi-touchdown game of his career and his 51st game with three or more TD passes...connected with **WR Chase Claypool** on all three TD passes, which were from 32, 5 and 35 yards.
- **10/18 vs Cleveland**: Completed 14 of 22 passes for 162 yards, 1TD and 0 inteceptions for a passer rating of 100.9...connected with **WR James Washington** for a 28-yard TD in the second guarter...with his 149th win, surpassed John Elway (148) for the fifth-most wins by a starting QB in regular season NFL history.
- **10/25 at Tennessee**: Registered his 150th regular-season win as a starting QB... completed 32-of-49 passes for 268 yards, 2 TDs and 3 interceptions...completed TD passes of 11 and 9 yards to **WR Diontae Johnson** in the first and second quarter respectively.
- **11/1 at Baltimore**: Completed 21-of-32 passes (65.6 percent) for 182 yards, 2 TDs and a 101.3 rating...completed an 8-yard touchdown pass to **WR Chase Claypool** in the fourth quarter...threw an 18-yard TD pass to **TE Eric Ebron** early in the third guarter... rallied the Steelers from a tie or deficit in the fourth guarter for the 44th time in his career, passing Brett Favre for the fifth-most such games in NFL history...picked up his 55th regular-season victory, third in 2020 (Week 2 vs. Denver, Week 7 at Tennessee), in games decided by 6 points or less.

- 11/8 at Dallas: Completed 29-of-42 passes (69.0 percent) for 306 yards, 3 TDs and a 113.8 rating...threw a 17-yard TD pass to **WR James Washington** at the end of the second quarter...threw a 31-yard TD pass to **WR JuJu Smith-Schuster** on the first play of the fourth quarter threw an 8-yard TD pass to **TE Eric Ebron** with 2:19 left in the fourth guarter to take the lead 24-19...left the game briefly with a knee injury before halftime, but returned to play in the second half.
- **11/15 vs Cincinnati**: Completed 27-of-46 passes for 333 yards, 4 TDs and 0 interceptions for a passer rating of 110.1...found **WR Diontae Johnson** in the end zone for a 12-yard TD in the first quarter...connected with **WR JuJu Smith-Schuster** for an 8-yard score in the second guarter...threw 2 TD passes to **WR Chase Claypool** one for 11-yards in the third quarter, and the next for 5-yards in the fourth quarter... completed 17-of-27 passes for 243 yards, 2 TDs in the first half.
- **11/22 at Jacksonville**: Completed 32-of-46 passes for 267 yards and 2 TDs... surpassed Eli Manning (4,895) for the seventh-most completions in NFL history... completed a 31-yard touchdown pass to **WR Chase Claypool** in the second quarter... threw a 20-yard touchdown pass to **TE Eric Ebron** in the fourth quarter.
- **12/2 vs Baltimore**: Completed 36-for-51 passes (70.6 percent) for 266 yards, 1 TD, 1 interception and a pass rating of 81.0...threw a 1-yard TD pass to **WR JuJu Smith-Schuster** in the fourth quarter.
- 12/7 vs Washington: Completed 33-of-53 passes (62.3 percent) for 305 yards, 2 TDs, 1 INT and a 82.7 rating...completed a 3-yard touchdown pass to **WR Diontae Johnson** in the second guarter...threw a 50-yard touchdown pass to **WR James Washington** in the second guarter.
- 12/13 at Buffalo: Completed 21-of-37 passes for 187 yards, 2 TDs, 2 INTs... threw a 19-yard touchdown pass to **WR James Washington** in the second quater ... found **WR JuJu Smith-Schuster** in the end zone for a 3-yard score in the fouth quarter and tossed a pass to **TE Eric Ebron** for the two-point conversion.
- **12/21 at Cincinnati**: Became the seventh quarterback in NFL history with 60,000 or more passing yards and sixth quarterback in NFL history with 5,000 or more pass completions...completed 20-of-38 passes for 170 yards, 1 TD and 1 INT...completed a 23-yard touchdown pass to **WR Diontae Johnson** in the third quarter to cut Cincinnati's lead to 17-7.
- **12/27 vs Indianapolis**: Completed 34-of-49 passes (69.4 percent) for 342 yards, 3 TDs and a 109.4 rating...completed a 39-yard TD pass to **WR Diontae Johnson** in the third quarter...completed a 5-yard TD pass to **TE Eric Ebron** in the fourth quarter... threw a 25-yard go-ahead TD pass to **WR JuJu Smith-Schuster** in the fourth quarter.
- 1/3 at Cleveland: Inactive Coaches' Decision.

ROETHLISBERGER GAME-BY-GAME STATISTICS

Date	Opponent	GP	GS	Att	Cmp	Pct.	Yds	Att	TD	Int	Lg	Sk	Rtg
9/14	at N.Y. Giants	1	1	32	21	65.6	229	7.2	3	0	28	2	117.8
9/20	DENVER	1	1	41	29	70.7	311	7.6	2	1	84t	1	98.7
9/27	HOUSTON	1	1	36	23	63.9	237	6.6	2	0	26t	2	101.3
10/11	PHILADELPHIA	1	1	34	27	79.4	239	7.0	3	0	35t	1	125.4
10/18	CLEVELAND	1	1	22	14	63.6	162	7.4	1	0	36	2	100.9
10/25	at Tennessee	1	1	32	49	65.3	268	5.5	2	3	28	0	67.4
11/1	at Baltimore	1	1	32	21	65.6	182	5.7	2	0	24	2	101.3
11/8	at Dallas	1	1	42	29	69.0	306	7.3	3	0	42	0	113.8
11/15	CINCINNATI	1	1	46	27	58.7	333	7.2	4	0	46	0	110.1
11/22	at Jacksonville	1	1	46	32	69.6	267	5.8	2	1	31t	0	89.7
12/2	BALTIMORE	1	1	51	36	70.6	266	5.2	1	1	27	0	81.0
12/7	WASHINGTON	1	1	53	33	62.3	305	5.8	2	1	50t	0	82.7
12/13	at Buffalo	1	1	37	21	56.8	187	5.1	2	2	20	1	65.9
12/21	at Cincinnati	1	1	38	20	52.6	170	4.5	1	1	37	1	62.4
12/27	INDIANAPOLIS	1	1	49	34	69.4	342	7.0	3	0	39t	1	109.4
1/3	at Cleveland					INACT	IVE						
SEASO	N TOTALS	15	15	608	399	65.6	3,804	6.3	33	10	84t	13	94.1
NFL TO	TALS	233	231	7.838	5,050	64.4	60,349	7.7	396	201	97t	516	94.0



2 MASON RUDOLPH

- Set franchise records for a QB in first career home start (9/30/19 vs Cincinnati) in completions (24), completion percentage (85.7), and QB rating (124.6).
- Set single-game career highs in pass attempts (39) and passing yards (315) at Cleveland (1/3/20).
- Set a single-game career high in completions (26) vs. Indianapolis (11/3/19).
- First quarterback in NFL history to register his first two career wins on Monday Night Football.

INDIVIDUAL GAME HIGHLIGHTS

- **10/18 vs Cleveland**: Relieved starter **Ben Roethlisberger** after the Steelers had racked up a 31-point lead with 6:07 remaining in the fourth guarter.
- **11/8 at Dallas**: Relieved starter **Ben Roethlisberger** for the final series in the first half after he sustained a knee injury...Roethlisberger returned in the second half.
- **11/15 vs Cincinnati**: Relieved starter **Ben Roethlisberger** for the final Steelers' series of the game.
- 11/22 at Jacksonville: Relieved starter Ben Roethlisberger for the Steelers' last two series of the game.
- **1/3 at Cleveland**: Started at QB...completed 22-for-39 for 315 yards (56.4 percent) with 2 TD, 1 INT and a 89.2 passer rating...threw a 28-yard TD pass to WR Chase Clay**pool** in the fourth quarter...completed a 2-yard TD pass to **WR JuJu Smith-Schuster** with 2:14 left in the fourth quarter.

RUDOLPH'S GAME-BY-GAME STATISTICS

								Yds	/				Yds	
Date	Opponent	GP	GS	Att	Cmp	Pct.	Yds	Att	TD	Int	Lg	Sk	(Lst	Rtg
9/14	at N.Y. Giants						DID NO	T PLA	·Υ					
9/20	DENVER						DID NO	T PLA	·Υ					
9/27	HOUSTON						DID NO	T PLA	·Υ					
10/11	PHILADELPHIA						DID NO	T PLA	·Υ					
10/18	CLEVELAND	1	0	1	1	100.0	6	6.0	0	0	6	0	0	91.7
10/25	at Tennessee						DID NO	T PLA	Υ					
11/1	at Baltimore						DID NO	T PLA	Υ					
11/8	at Dallas	1	0	3	2	66.7	3	1.0	0	0	2	0	0	70.1
11/15	CINCINNATI	1	0	0	0	0.0	0	0.0	0	0	0	0	0	0.0
11/22	at Jacksonville	1	0	0	0	0.0	0	0.0	0	0	0	0	0	0.0
12/2	BALTIMORE						DID NO	T PLA	Υ					
12/7	WASHINGTON						DID NO	T PLA	Υ					
12/13	at Buffalo						DID NO	T PLA	Υ					
12/21	at Cincinnati						DID NO	T PLA	Υ					
12/27	INDIANAPOLIS						DID NO	T PLA	Υ					
1/3	at Cleveland	1	1	39	22	56.4	315	8.1	2	1	47	1	8	89.2
SEASO	N TOTALS	5	1	43	25	58.1	324	7.5	2	1	6	1	8	87.7
NFL TO	OTALS	15	9	326	201	61.7	2,089	6.4	15	10	76t	16	5 132	82.7

38 JAYLEN SAMUELS

INDIVIDUAL GAME HIGHLIGHTS

- 11/22 at Jacksonville: Inactive due to a quad injury.
- **12/2 vs Baltimore**: Inactive due to a quad injury.
- **12/7 vs Washington**: Returned from injury...caught 3 passes for 11 yards and rushed
- **12/13 at Buffalo:** Rushed for a season-high 15 yards on four attempts ... made three receptions for 18 yards.

SAMUELS' GAME-BY-GAME STATISTICS

		RUSHING RECEIVING											
Date	Opponent	GP	GS	No	Yds	Avg	Lg	TD	No	Yds	Avg	Lg	TD
9/14	at N.Y. Giants	1	0	1	2	2.0	2	0	1	1	1.0	1	0
9/20	DENVER	1	0	0	0	0.0	0	0	1	4	4.0	4	0
9/27	HOUSTON	1	0	1	1	1.0	0	0	0	0	0.0	0	0
10/11	PHILADELPHIA	1	0	0	0	0.0	0	0	0	0	0.0	0	0
10/18	CLEVELAND	1	0	0	0	0.0	0	0	0	0	0.0	0	0
10/25	at Tennessee	1	0	1	5	5.0	5	0	0	0	0.0	0	0
11/1	at Baltimore	1	0	0	0	0.0	0	0	0	0	0.0	0	0
11/8	at Dallas	1	0	0	0	0.0	0	0	0	0	0.0	0	0
11/15	CINCINNATI	1	0	0	0	0.0	0	0	0	0	0.0	0	0
11/22	at Jacksonville						INA	CTIVE					
12/2	BALTIMORE						INA	CTIVE					
12/7	WASHINGTON	1	0	1	1	1.0	1	0	3	11	3.7	8	0
12/3	at Buffalo	1	0	4	15	3.8	6	0	3	18	6.0	8	0
12/21	at Cincinnati	1	0	1	4	4.0	4	0	1	12	12.0	12	0
12/27	INDIANAPOLIS	1	1	0	0	0.0	0	0	0	0	0.0	0	0
1/3	at Cleveland	1	0	0	0	0.0	0	0	0	0	0.0	0	0
SEASO	N TOTALS	14	1	9	28	3.1	6	0	9	46	5.1	12	0
NFL TO	OTALS	42	8	131	459	3.5	25	1	82	550	6.7	27	4

TEGRA	

SCAI	LES' GAME-	BY-0	GΑN	1ES	TAT	IST	ics					
Date	Opponent	GP	GS	T	AT	TO	T Sck	Yds	Int/Yds	PD	FF	FR
12/13	at Buffalo	1	0	0	0	0	0.0	0.0	0/0	0	0	0
12/21	at Cincinnati	1	0	0	0	0	0.0	0.0	0/0	0	0	0
12/27	INDIANAPOLIS	1	0	0	0	0	0.0	0.0	0/0	0	0	0
1/3	at Cleveland	1	0	0	0	0	0.0	0.0	0/0	0	0	0
SEASO	N TOTALS	4	0	0	0	0	0.0	0.0	0/0	0	0	0
NFL TO	OTALS	4	0	0	0	0	0.0	0.0	0/0	0	0	0



19 JUJU SMITH-SCHUSTER

- At 22 yrs, 297 days, surpassed Randy Moss (22 yrs, 310 days) as the youngest player in NFL history to reach 2,500 career receiving yards (9/15/19 vs Seattle).
- At 22 years and 346 days old, became the youngest player in NFL history to reach 200 career receptions.
- At 23 years and 303 days old, became the fourth-youngest player in NFL history to reach 3,000 career receiving yards.
- At 23 years, 310 days, surpasses Odell Beckham Jr. (23 years, 325 days) as the fourth-youngest player in NFL history to reach 3,000 career receiving yards and 20 career receiving TDs.
- Has registered 25 TD catches in his NFL career.

INDIVIDUAL GAME HIGHLIGHTS

- **9/14 at N.Y. Giants**: Caught 6 passes for 69 yards and 2 TDs... the two TD receptions were the 18th and 19th of his career...second career multi-TD game.
- **9/20 vs Denver**: Caught 7 passes for 48 yards.
- **9/27 vs Houston**: Caught 4 passes for 43 yards, including a 26-yard TD grab...hauled in a 26-yard TD pass from **QB Ben Roethlisberger** that gave the Steelers a 17-14 lead with 1:22 left in the first half...the TD reception was his second of the season and 20th of his career.
- **10/25 at Tennessee**: Tied for the team lead in receptions (9) and led the team in receiving yards (85).
- **11/1 at Baltimore**: Led the team with 7 catches for 67 yards.
- 11/8 at Dallas: Caught 6 passes for 93 yards and 1 TD...connected with QB Ben **Roethlisberger** for a 31-yard TD reception in the fourth quarter.
- **11/15 vs Cincinnati**: Led the team with 9 catches for 77 yards and caught an 8-yard TD pass from **QB Ben Roethlisberger** in the second quarter.
- **12/2 vs Baltimore**: Finished with 8 receptions for 37 yards (4.6 avg.) and caught a 1-yard TD pass from **QB Ben Roethlisberger** in the fourth quarter.
- **12/7 vs Washington**: Finished with 7 catches for 28 yards.
- **12/13 at Buffalo**: Recorded a team-high 6 receptions for 55 yards and a TD... connected with **QB Ben Roethlisberger** in the fourth guarter for a 3-yard TD.
- **12/27 vs Indianapolis**: Led the team with 9 catches for 96 yards and 1 TD...caught a 28-yard TD pass from **QB Ben Roethlisberger** in the fourth guarter that gave Pittsburgh a 28-24 lead.
- **1/3 at Cleveland**: Finished with 6 catches for 65 yards and 1 TD...caught a 2-yard TD pass from QB Mason Rudolph in the fourth quarter.

SMITH-SCHUSTER'S GAME-BY-GAME STATISTICS RECEIVING RUSHING

Date	Opponent	GP	GS	No	Yds	Avg	Lg	TD	No	Yds	Avg	Lg	TD
9/14	at N.Y Giants	1	1	6	69	11.5	17	2	0	0	0.0	0	0
9/20	DENVER	1	1	7	48	6.9	18	0	0	0	0.0	0	0
9/27	HOUSTON	1	1	4	43	10.8	26	1	0	0	0.0	0	0
10/11	PHILADELPHIA	1	1	4	28	7.0	14	0	0	0	0.0	0	0
10/18	CLEVELAND	1	1	2	6	3.0	5	0	0	0	0.0	0	0
10/25	at Tennessee	1	1	9	85	9.4	28	0	0	0	0.0	0	0
11/1	at Baltimore	1	1	6	67	9.6	24	0	0	0	0.0	0	0
11/8	at Dallas	1	1	6	93	15.5	31t	1	0	0	0.0	0	0
11/15	CINCINNATI	1	1	9	77	8.6	24	1	0	0	0.0	0	0
11/22	at Jacksonville	1	1	3	10	4.8	9	0	0	0	0.0	0	0
12/2	BALTIMORE	1	1	8	37	4.6	11	1	0	0	0.0	0	0
12/7	WASHINGTON	1	1	7	28	4.0	8	0	0	0	0.0	0	0
12/13	at Buffalo	1	1	6	55	9.2	20	1	0	0	0.0	0	0
12/21	at Cincinnati	1	1	3	15	5.0	21	0	0	0	0.0	0	0
12/27	INDIANAPOLIS	1	1	9	96	10.7	25t	1	0	0	0.0	0	0
1/3	at Cleveland	1	0	6	65	10.8	47	1	0	0	0.0	0	0
SEASO	N TOTALS	16	14	97	831	8.6	47	9	0	0	0.0	0	0
NFL TO	OTALS	58	46	308	3,726	12.1	97t	26	1	13	13.0	13	0

24 BENNY SNELL JR.

INDIVIDUAL GAME HIGHLIGHTS

- 9/14 at N.Y. Giants: Set single-game highs in rushing yards (113) and rush yards per carry (5.9 - minimum 15 carries).
- **10/18 vs Cleveland**: Rushed 6 times for 17 yards and caught 1 pass for 4 yards.
- **10/25 at Tennessee**: Rushed twice for 2 yards, including a 1-yard TD run early in the second quarter.
- **11/15 vs Cincinnati**: Recovered a Bengals' fumble on Pittsburgh's opening punt of
- **11/22 at Jacksonville**: Rushed 7 times for 15 yards, including a 1-yard TD run in the second quarter.
- **12/2 vs Baltimore**: Rushed 16 times for 60 yards and caught 3 passes for 33 yards.
- **12/13 at Buffalo**: Carried the ball 3 times for 14 yards.
- **12/21 at Cincinnati**: Finished with a team-high 18 carries for 84 yards and a touchdown and caught three passes for 23 yards.

SNELL'S GAME-BY-GAME STATISTICS

				RUS	HING				RECEIVING				
Date	Opponent	GP	GS	No	Yds	Avg	Lg	TD	No	Yds	Avg	Lg	TD
9/14	at N.Y Giants	1	0	19	113	5.9	30	0	0	0	0.0	0	0
9/20	DENVER	1	0	3	5	1.7	3	0	1	-4	-4.0	-4	0
9/27	HOUSTON	1	0	7	11	1.6	4	0	0	0	0.0	0	0
10/11	PHILADELPHIA	1	0	7	19	2.7	8	0	0	0	0.0	0	0
10/18	CLEVELAND	1	0	6	17	2.8	5	0	1	4	4.0	4	0
10/25	at Tennessee	1	0	2	2	1.0	1t	1	0	0	0.0	0	0
11/1	at Baltimore	1	0	0	0	0.0	0	0	0	0	0.0	0	0
11/8	at Dallas	1	0	3	1	0.3	3	0	0	0	0.0	0	0
11/15	CINCINNATI	1	0	3	12	4.0	8	0	0	0	0.0	0	0
11/22	at Jacksonville	1	0	7	15	2.1	5	1	0	0	0.0	0	0
12/2	BALTIMORE	1	1	16	60	3.8	13	0	3	33	11.0	13	0
12/7	WASHINGTON	1	1	8	5	0.6	4	0	2	5	2.5	4	0
12/13	at Buffalo	1	0	3	14	4.7	7	0	0	0	0.0	0	0
12/21	at Cincinnati	1	1	18	84	4.7	29	1	3	23	7.7	14	0
12/27	INDIANAPOLIS	1	1	6	0	0.0	2	0	0	0	0.0	0	0
1/3	at Cleveland	1	0	3	10	3.3	0	0	0	0	0.0	0	0
SEAS0	N TOTALS	16	4	111	368	3.3	30	4	10	61	6.1	14	0
NFL TO	OTALS	29	6	219	794	3.6	30	6	13	84	6.5	14	0

Career Regular-Season Special Teams Tackles (6): 4 in '19 and 2 in '20...recovered a Bengals' fumble on special teams (11/15 vs Cincinnati).

AFC WILD CARD - STEELERS VS. BROWNS | 106



UPDATED PLAYER BIOS

20 CAMERON SUTTON

- Had a forced a fumble in three straight games (Week 8 at BAL, Week 9 at DAL and Week
- His three-game streak with a forced fumble is tied for the ninth longest streak in the NFL since 2000.

INDIVIDUAL GAME HIGHLIGHTS

- **10/18 vs Cleveland**: Intercepted a pass from QB Baker Mayfield in the second guarter, setting up a scoring drive for Pittsburgh...added 2 solo tackles and a sacked Mayfield near the end of the second quarter.
- **10/25 at Tennessee**: Registered 4 solo tackles and 2 passes defensed.
- **11/1 at Baltimore**: Registered 2 solo tackles and forced a Baltimore fumble that went out of bounds.
- 11/8 at Dallas: Forced a Cowboys' fumble that was recovered by S Minkah Fitz**patrick** in the second quarter...added 3 solo tackles.
- **11/15 vs Cincinnati**: Forced a Bengals' fumble that was recovered by Steelers **CB Steven Nelson** at the Pittsburgh 45-yard line...added 4 solo tackles and 1 TFL.
- **12/7 vs Washington**: Registered 3 solo tackles and 1 pass defensed.
- 12/13 at Buffalo: Recovered his first career fumble which was forced by CB Mike **Hilton** that led to a Steelers touchdown two plays later ... recorded 2 tackles and 3 passes defensed.

SUTTON'S GAME-BY-GAME STATISTICS

Date	Opponent	GP	GS	T	AT	T01	Sck	Yds	Int/Yds	PD	FF	FR
9/14	at N.Y. Giants	1	0	0	1	1	0.0	0.0	0/0	0	0	0
9/20	DENVER	1	0	0	1	1	0.0	0.0	0/0	0	0	0
9/27	HOUSTON	1	0	0	0	0	0.0	0.0	0/0	0	0	0
10/11	PHILADELPHIA	1	0	0	0	0	0.0	0.0	0/0	0	0	0
10/18	CLEVELAND	1	0	2	0	2	1.0	0.0	1/0	1	0	0
10/25	at Tennessee	1	0	4	0	4	0.0	0.0	0/0	2	0	0
11/1	at Baltimore	1	0	2	0	2	0.0	0.0	0/0	0	1	0
11/8	at Dallas	1	1	3	0	3	0.0	0.0	0/0	0	1	0
11/15	CINCINNATI	1	1	4	0	4	0.0	0.0	0/0	0	1	0
11/22	at Jacksvonville	1	1	2	1	3	0.0	0.0	0/0	1	0	0
12/2	BALTIMORE	1	0	0	0	0	0.0	0.0	0/0	0	0	0
12/7	WASHINGTON	1	1	3	0	3	0.0	0.0	0/0	1	0	0
12/13	at Buffalo	1	1	2	0	2	0.0	0.0	0.0	3	0	1
12/21	at Cincinnati	1	0	0	0	0	0.0	0.0	0/0	1	0	0
12/27	INDIANAPOLIS	1	1	1	0	1	0.0	0.0	0/0	0	0	0
1/3	at Cleveland	1	1	2	0	2	0.0	0.0	0/0	0	0	0
SEASO	N TOTALS	16	6	27	3	30	1.0	0.0	1/0	8	3	1
NFL T	OTALS	52	8	64	9	73	2.0	1.0	3/26	17	4	1

91 STEPHON TUITT

- His 11.0 sacks rank seventh in the NFL in 2020.
- Reached double digit sacks for the first time in his career in 2020.
- Has recorded 34.5 sacks in his seven-year career (2014–20), which ranks 13th in franchise history.

INDIVIDUAL GAME HIGHLIGHTS

- **9/14 at N.Y. Giants**: Recorded his first sack of the season...made his first appearance for the Steelers since Week 6 of 2019 (missed the rest of the season with a torn pectoral
- **9/20 vs Denver**: Registered an assisted tackle and 3 QB hits.
- **9/27 vs Houston**: Registered 4 tackles (2 solo), 1.0 sack, 1 TFL and 4 QB hits.
- **10/11 vs Philadelphia**: Registered 5 tackles (2 solo), 3 QB hits, 1 TFL and 1.5 sacks of QB Carson Wentz...marked the fifth multi-sack game of his career.
- **10/18 vs Cleveland**: Recorded 5 tackles (4 solo) and split a sack of QB Baker Mayfield with **LB Devin Bush** in the first quarter.
- **10/25 at Tennessee**: Registered 1 tackle and 2 QB hits.
- **11/1 at Baltimore**: Tallied 2.0 sacks of QB Lamar Jackson, marking the sixth multisack game of his career (1.5+ sacks) and fourth game of his career with 2.0+ sacks... notched 3 TFLs for the second time in his career...also registered 7 tackles (6 solo) and 3 QB hits.
- **11/8 at Dallas**: Registered 4 solo tacles and 1 TFL.
- **11/22 at Jacksonville**: Strip-sacked QB Jake Luton in the third guarter on third down...Jacksonville recovered the ball, but was forced to punt.
- 12/2 vs Baltimore: Reserve/COVID-19
- **12/7 vs Washington**: Registered 3 tackles (2 solo) and sacked QB Alex Smith for a 7-yard loss on 3rd-and-16 in the second guarter.
- **12/21 at Cincinnati**: Finished with 5 tackles (3 solo) and an 11-yard sack of QB Ryan Finley in the third guarter and 3 QB hits.
- **12/27 vs Indianapolis**: Finished with 2 tackles (2 solo), 2 QB hits, 1.0 sack, a TFL and a pass defensed...sacked QB Phillip Rivers for an 8-yard loss in the third quarter on 3rd-and-3.
- **1/3 at Cleveland**: Finished with 3 solo tackles and 1.0 sack...sacked QB Baker Mayfield for a 4-yard loss in the fourth quarter.

TUITT'S GAME-BY-GAME STATISTICS

Opponent	GP	GS	T	AT	TOT	Sck	Yds	Int/Yds	PD	FF	FR
at N.Y. Giants	1	1	1	0	1	1.0	1.0	0/0	0	0	0
DENVER	1	1	0	1	1	0.0	0.0	0/0	0	0	0
HOUSTON	1	1	2	2	4	1.0	8.0	0/0	0	0	0
PHILADELPHIA	1	1	2	3	5	1.5	8.0	0/0	0	0	0
CLEVELAND	1	1	4	1	5	0.5	3.5	0/0	0	0	0
at Tennessee	1	1	1	0	1	0.0	0.0	0/0	0	0	0
at Baltimore	1	1	6	1	7	2.0	15.0	0/0	0	0	0
at Dallas	1	1	4	0	4	0.0	0.0	0/0	0	0	0
CINCINNATI	1	1	1	1	2	0.0	0.0	0/0	0	0	0
at Jacksonville	1	1	1	0	1	1.0	9.0	0/0	1	1	0
BALTIMORE				RESI	ERVE/	COVID-	19				
WASHINGTON	1	1	2	1	3	1.0	7.0	0/0	0	0	0
at Buffalo	1	1	0	0	0	0.0	0.0	0/0	0	0	0
at Cincinnati	1	1	3	2	5	1.0	0.0	0/0	0	0	0
INDIANAPOLIS	1	1	2	0	2	1.0	8.0	0/0	0	0	0
at Cleveland	1	1	3	0	3	1.0	4.0	0/0	0	0	0
N TOTALS	15	15	33	12	45	11.0	63.5	0/0	1	1	0
OTALS	91	79	176	70	246	34.5	227.0	1/3	11	5	0
	at N.Y. Giants DENVER HOUSTON PHILADELPHIA CLEVELAND at Tennessee at Baltimore at Dallas CINCINNATI at Jacksonville BALTIMORE WASHINGTON at Buffalo at Cincinnati INDIANAPOLIS at Cleveland N TOTALS	at N.Y. Giants 1 DENVER 1 HOUSTON 1 PHILADELPHIA 1 CLEVELAND 1 at Tennessee 1 at Baltimore 1 at Dallas 1 CINCINNATI 1 at Jacksonville 1 BALTIMORE WASHINGTON 1 at Buffalo 1 at Cincinnati 1 INDIANAPOLIS 1 at Cleveland 1	at N.Y. Giants 1 1 DENVER 1 1 HOUSTON 1 1 PHILADELPHIA 1 1 at Tennessee 1 1 at Baltimore 1 1 at Dallas 1 1 CINCINNATI 1 1 BALTIMORE WASHINGTON 1 1 at Buffalo 1 1 at Cincinnati 1 1 INDIANAPOLIS 1 1 at Cleveland 1 1	at N.Y. Giants 1 1 1 DENVER 1 1 0 HOUSTON 1 1 2 PHILADELPHIA 1 1 2 CLEVELAND 1 1 4 at Tennessee 1 1 1 at Baltimore 1 1 6 at Dallas 1 1 4 CINCINNATI 1 1 1 at Jacksonville 1 1 1 BALTIMORE WASHINGTON 1 1 2 at Buffalo 1 1 0 at Cincinnati 1 1 3 INDIANAPOLIS 1 1 3 INTOTALS 15 15 33	at N.Y. Giants 1 1 0 DENVER 1 1 0 1 HOUSTON 1 1 2 2 PHILADELPHIA 1 1 2 3 CLEVELAND 1 1 4 1 at Tennessee 1 1 1 0 at Baltimore 1 1 6 1 at Dallas 1 1 4 0 CINCINNATI 1 1 1 0 BALTIMORE RES WASHINGTON 1 1 2 1 at Buffalo 1 1 0 0 at Cincinnati 1 1 3 2 INDIANAPOLIS 1 1 3 0 N TOTALS 15 15 33 12	at N.Y. Giants 1 1 1 0 1 DENVER 1 1 0 1 1 HOUSTON 1 1 2 2 4 PHILADELPHIA 1 1 2 3 5 CLEVELAND 1 1 4 1 5 at Tennessee 1 1 1 0 1 at Baltimore 1 1 6 1 7 at Dallas 1 1 4 0 4 CINCINNATI 1 1 1 0 1 ALTIMORE RESERVE/ WASHINGTON 1 1 2 1 3 at Buffalo 1 1 0 0 0 at Cincinnati 1 1 2 0 2 INDIANAPOLIS 1 1 3 0 3 NTOTALS 15 15 33 12	at N.Y. Giants 1 1 1 0 1 1.0 DENVER 1 1 0 1 1 0.0 HOUSTON 1 1 2 2 4 1.0 PHILADELPHIA 1 1 2 3 5 1.5 CLEVELAND 1 1 4 1 5 0.5 at Tennessee 1 1 1 0 1 0.0 at Baltimore 1 1 6 1 7 2.0 at Dallas 1 1 4 0 4 0.0 CINCINNATI 1 1 1 1 2 0.0 at Jacksonville 1 1 1 0 1 1.0 BALTIMORE RESERVE/COVID- WASHINGTON 1 1 2 1 3 1.0 at Buffalo 1 1 2 1 3 1.0	at N.Y. Giants 1 1 1 0 1 1.0 1.0 DENVER 1 1 0 1 1 0.0 0.0 HOUSTON 1 1 2 2 4 1.0 8.0 PHILADELPHIA 1 1 2 3 5 1.5 8.0 CLEVELAND 1 1 4 1 5 0.5 3.5 at Tennessee 1 1 1 0 1 0.0 0.0 at Baltimore 1 1 6 1 7 2.0 15.0 GINCINNATI 1 1 1 1 2 0.0 0.0 0.0 BALTIMORE RESERVE/COVID-19 WASHINGTON 1 1 2 1 3 1.0 7.0 at Buffalo 1 1 0 0 0.0 0.0 0.0 WASHINGTON 1 1 <td< td=""><td>at N.Y. Giants 1 1 1 0 1 1.0 1.0 0/0 DENVER 1 1 0 1 1 0.0 0.0 0/0 HOUSTON 1 1 2 2 4 1.0 8.0 0/0 PHILADELPHIA 1 1 2 3 5 1.5 8.0 0/0 CLEVELAND 1 1 4 1 5 0.5 3.5 0/0 at Tennessee 1 1 1 0 1 0.0 0.0 0/0 at Baltimore 1 1 6 1 7 2.0 15.0 0/0 GINCINNATI 1 1 1 1 2 0.0 0.0 0/0 BALTIMORE RESERVE/COVID-19 WASHINGTON 1 1 2 1 3 1.0 7.0 0/0 at Cincinnati 1 1 2</td><td>at N.Y. Giants 1 1 1 0 1 1.0 1.0 0/0 0 DENVER 1 1 0 1 1 0.0 0.0 0/0 0 HOUSTON 1 1 2 2 4 1.0 8.0 0/0 0 PHILADELPHIA 1 1 2 3 5 1.5 8.0 0/0 0 CLEVELAND 1 1 4 1 5 0.5 3.5 0/0 0 at Tennessee 1 1 1 0 1 0.0 0.0 0/0 0 at Baltimore 1 1 6 1 7 2.0 15.0 0/0 0 GINCINNATI 1 1 1 1 1 1 0 0 0 0/0 0 BALTIMORE RESERVE/COVID-19 WASHINGTON 1 1 2 1 <t< td=""><td>at N.Y. Giants 1 1 1 0 1 1.0 1.0 0/0 0 0 DENVER 1 1 0 1 1 0.0 0.0 0/0 0 0 HOUSTON 1 1 2 2 4 1.0 8.0 0/0 0 0 PHILADELPHIA 1 1 2 3 5 1.5 8.0 0/0 0 0 CLEVELAND 1 1 4 1 5 0.5 3.5 0/0 0 0 at Tennessee 1 1 1 4 1 5 0.5 3.5 0/0 0 0 at Baltimore 1 1 6 1 7 2.0 15.0 0/0 0 0 CINCINNATI 1 1 1 1 1 1 1 1 1 1 1 1 1 1 1</td></t<></td></td<>	at N.Y. Giants 1 1 1 0 1 1.0 1.0 0/0 DENVER 1 1 0 1 1 0.0 0.0 0/0 HOUSTON 1 1 2 2 4 1.0 8.0 0/0 PHILADELPHIA 1 1 2 3 5 1.5 8.0 0/0 CLEVELAND 1 1 4 1 5 0.5 3.5 0/0 at Tennessee 1 1 1 0 1 0.0 0.0 0/0 at Baltimore 1 1 6 1 7 2.0 15.0 0/0 GINCINNATI 1 1 1 1 2 0.0 0.0 0/0 BALTIMORE RESERVE/COVID-19 WASHINGTON 1 1 2 1 3 1.0 7.0 0/0 at Cincinnati 1 1 2	at N.Y. Giants 1 1 1 0 1 1.0 1.0 0/0 0 DENVER 1 1 0 1 1 0.0 0.0 0/0 0 HOUSTON 1 1 2 2 4 1.0 8.0 0/0 0 PHILADELPHIA 1 1 2 3 5 1.5 8.0 0/0 0 CLEVELAND 1 1 4 1 5 0.5 3.5 0/0 0 at Tennessee 1 1 1 0 1 0.0 0.0 0/0 0 at Baltimore 1 1 6 1 7 2.0 15.0 0/0 0 GINCINNATI 1 1 1 1 1 1 0 0 0 0/0 0 BALTIMORE RESERVE/COVID-19 WASHINGTON 1 1 2 1 <t< td=""><td>at N.Y. Giants 1 1 1 0 1 1.0 1.0 0/0 0 0 DENVER 1 1 0 1 1 0.0 0.0 0/0 0 0 HOUSTON 1 1 2 2 4 1.0 8.0 0/0 0 0 PHILADELPHIA 1 1 2 3 5 1.5 8.0 0/0 0 0 CLEVELAND 1 1 4 1 5 0.5 3.5 0/0 0 0 at Tennessee 1 1 1 4 1 5 0.5 3.5 0/0 0 0 at Baltimore 1 1 6 1 7 2.0 15.0 0/0 0 0 CINCINNATI 1 1 1 1 1 1 1 1 1 1 1 1 1 1 1</td></t<>	at N.Y. Giants 1 1 1 0 1 1.0 1.0 0/0 0 0 DENVER 1 1 0 1 1 0.0 0.0 0/0 0 0 HOUSTON 1 1 2 2 4 1.0 8.0 0/0 0 0 PHILADELPHIA 1 1 2 3 5 1.5 8.0 0/0 0 0 CLEVELAND 1 1 4 1 5 0.5 3.5 0/0 0 0 at Tennessee 1 1 1 4 1 5 0.5 3.5 0/0 0 0 at Baltimore 1 1 6 1 7 2.0 15.0 0/0 0 0 CINCINNATI 1 1 1 1 1 1 1 1 1 1 1 1 1 1 1







78 ALEJANDRO VILLANEUVA

- Has played in 96 consecutive regular season games tied for the second-longest active streak among NFL offensive tackles.
- Has started in 90 consecutive regular season games the third-longest active streak among NFL offensive tackles.

INDIVIDUAL GAME HIGHLIGHTS

- **9/14 at N.Y. Giants**: Was part of an offensive line that allowed **RB Benny Snell** to register his first career 100+ yard rushing game.
- **9/20 vs Denver**: Was part of an offensive line that allowed **RB James Conner** to register his seventh career 100+ yard rushing game.
- **9/27 vs Houston**: Was part of an offensive line that allowed **RB James Conner** to register his eighth career 100+ yard rushing game... Steelers had not registered 100yard rushers in the season's first 3 games since 2007.
- **10/18 vs Cleveland:** Was part of an offensive line that blocked for 100+ yard rusher (RB James Conner).
- **11/8 at Dallas:** Was part of an offensive line that allowed no sacks.
- **11/15 vs Cincinnati:** Was part of an offensive line that allowed no sacks.
- 11/22 at Jacksonville: Was part of an offensive line that allowed no sacks for the third consecutive week.
- **12/2 vs Baltimore:** Was part of an offensive line that allowed no sacks for the fourth consecutive week.
- **12/7 vs Washington:** Was part of an offensive line that allowed no sacks for the fifth consecutive week.
- **12/27 vs Indianapolis**: Was part of an offensive line that blocked for a 300+ yard passer (QB Ben Roethlisberger).
- **1/3 at Cleveland**: Was part of an offensive line that blocked for a 300+ yard passer (QB Mason Rudolph).

VILLANEUVA'S NFL TOTALS

Year	Team	GP	GS
2020	Pittsburgh	16	16
NFL TOTALS		95	89

Additional Statistics: Scored a TD on a 2-yard pass from K Chris Boswell, 11/25/18 at Denver.

13 JAMES WASHINGTON

INDIVIDUAL GAME HIGHLIGHTS

- **9/14 at N.Y. Giants**: Caught 2 passes for 34 yards, including a 13-yard TD just before halftime that gave the Steelers a 16-10 lead.
- **9/27 vs Houston**: Caught 5 passes for 36 yards.
- **10/18 vs Cleveland**: Caught 4 passes for 68 yards, including a 28-yard TD pass in the second quarter.
- 11/8 at Dallas: Caught 1 pass from QB Ben Roethlisberger for a 17-yard touchdown.
- **12/2 vs Baltimore:** Caught 2 passes for 19 yards.
- **12/7 vs Washington:** Finished with 2 receptions for 80 yards (40.0 avg.) and 1 receiving TD...caught a 50-yard TD pass from **QB Ben Roethlisberger** in the second
- **12/13 at Buffalo:** Registered three receptions for 29 yards and a TD ... caught his fifth touchdown on the year on a 19-yard pass from **QB Ben Roethlisberger** in the second quarter.
- **12/27 vs Indianapolis**: Caught 2 passes for 20 yards

WASHINGTON'S GAME-BY-GAME STATISTICS

Date	Opponent	GP	GS	Rec	Yds	Avg	Lg	TD
9/14	at N.Y. Giants	1	1	2	34	17.0	21	1
9/20	DENVER	1	0	3	22	7.3	10	0
9/27	HOUSTON	1	0	5	36	7.2	15	0
10/11	PHILADELPHIA	1	0	3	25	8.3	12	0
10/18	CLEVELAND	1	1	4	68	17.0	28t	1
10/25	at Tennessee	1	0	0	0	0.0	0	0
11/1	at Baltimore	1	0	0	0	0.0	0	0
11/8	at Dallas	1	1	1	17	17.0	17t	1
11/15	CINCINNATI	1	1	2	30	15.0	16	0
11/22	at Jacksonville	1	0	1	12	12.0	12	0
12/2	BALTIMORE	1	0	2	19	9.5	16	0
12/7	WASHINGTON	1	1	2	80	40.0	50t	1
12/13	at Buffalo	1	0	3	29	9.7	19t	1
12/21	at Cincinnati	1	1	0	0	0.0	0	0
12/27	INDIANAPOLIS	1	0	2	20	10.0	13	0
1/3	at Cleveland	1	1	0	0	0.0	0	0
SEASO	N TOTALS	16	7	30	392	13.1	50t	5
NFL T	OTALS	45	21	90	1,344	14.9	79t	9

44 DEREK WATT

INDIVIDUAL GAME HIGHLIGHTS

- **9/14 at N.Y. Giants**: Recorded a pair of tackles on special teams.
- 9/20 vs Denver: Registered 2 tackles, including 1 TFL that resulted in a safety, and added another special team stop.
- **9/27 vs Houston**: Left the game with a hamstring injury and did not return.
- **10/11 vs Philadelphia**: Inactive due to a hamstring injury.
- **10/18 vs Cleveland**: Returned to action after missing time due to a hamstring injury.
- **10/25 at Tennessee**: Inactive due to a hamstring injury.
- 11/8 at Dallas: Inactive due to a hamstring injury.
- **11/15 vs Cincinnati**: Returned to action participating on special teams.
- **12/21 at Cincinnati**: Left the game with a possible concussion and did not return.

RECEIVING

DEREK WATT'S GAME-BY-GAME STATISTICS

				NEC	EIVIIV.	U			NU.	эпич	3		
Date	Opponent	GP	GS	No	Yds	Avg	Lg	TD	No	Yds	Avg	Lg	TD
9/14	at N.Y. Giants	1	0	0	0	0.0	0	0	0	0	0.0	0	0
9/20	DENVER	1	0	0	0	0.0	0	0	0	0	0.0	0	0
9/27	HOUSTON	1	0	0	0	0.0	0	0	0	0	0.0	0	0
10/11	PHILADELPHIA					INAC	TIVE						
10/18	CLEVELAND	1	0	0	0	0.0	0	0	0	0	0.0	0	0
10/25	at Tennessee					INAC	TIVE						
11/1	at Baltimore					DID N	NOT F	PLAY					
11/8	at Dallas					INACTIVE							
11/15	CINCINNATI	1	0	0	0	0.0	0	0	0	0	0.0	0	0
11/22	at Jacksonville	1	0	0	0	0.0	0	0	0	0	0.0	0	0
12/2	BALTIMORE	1	0	0	0	0.0	0	0	0	0	0.0	0	0
12/7	WASHINGTON	1	0	0	0	0.0	0	0	0	0	0.0	0	0
12/13	at Buffalo	1	0	0	0	0.0	0	0	0	0	0.0	0	0
12/21	at Cincinnati	1	0	0	0	0.0	0	0	0	0	0.0	0	0
12/27	INDIANAPOLIS	1	0	0	0	0.0	0	0	0	0	0.0	0	0
1/3	at Cleveland	1	0	0	0	0.0	0	0	0	0	0.0	0	0
SEASO	N TOTALS	12	0	0	0	0.0	0	0	0	0	0.0	0	0
CAREE	R TOTALS	76	13	10	152	15.2	53	0	19	49	2.6	17	1

Career Regular-Season Special Teams Tackles (40): 7 in '20, 16 in '19, 5 in '18, 9 in '17 and 4 in '16.





RIICHING



90 T.J. WATT

- Leads the NFL in 2020 in sacks (15.0), QB hits (41) and TFLs (23).
- His 15.0 sacks in 2020 rank tied for second in single-season franchise history.
- First player in franchise history with 14.0+ sacks in multiple seasons.
- 14th player in NFL history with at least 14.5 sacks in back-to-back seasons, and just the sixth since 1993.
- Has registered 49.5 career sacks, which is the eighth-most in franchise history.
- His 49.5 sacks ranks third among all defensive players and first among linebackers since he entered the League in 2017.
- His 49.5 career sacks are the most in franchise history over a player's first four NFL seasons.
- His 49.5 career sacks rank sixth in NFL history over a player's first four NFL seasons.
- One of nine Steelers in team history with 40+ sacks.
- His 34.0 sacks in his first 32 home games ranks second in NFL history.
- Has registered 12 games with at least 1.5 sacks.
- Has registered 10 games with 2 or more sacks.
- Has registered 3 games with 2 or more forced fumbles.
- His 17 forced fumbles lead the NFL since 2017.
- His 111 career QB hits are the most by any linebacker and the second-most by any player since he entered the NFL in 2017 (Aaron Donald - 118).
- His 59 career TFLs are the most by any linebacker and the third-most by any player since he entered the NFL in 2017.

INDIVIDUAL GAME HIGHLIGHTS

- 9/14 at N.Y. Giants: Registered 1 tackle, 1 TFL, 2 passes defensed...added 2 quarterback hits, and picked up his first interception of the season and fourth of his career..the interception set up the Steelers at the Giants' 36-yard line.
- **9/20 vs Denver**: Registered 4 tackles (all solo), 2 QB hits and 2.5 sacks.
- **9/27 vs Houston**: Recorded 4 tackles, 4 QB hits, 2 TFLs and 1.0 sack.
- **10/11 vs Philadelphia**: Recorded 3 solo tackles, 3 TFLs, 3 QB hits and sacked QB Carson Wentz for an 8-yard loss.
- **10/18 vs Cleveland**: Registered 3 tackles (2 solo), including 1 TFL.
- **10/25 at Tennessee**: Registered 5 tackles (4 solo), 3 TFLs, 1 pass defensed and a 7-yard sack of QB Ryan Tannehill.
- **11/1 at Baltimore**: Recorded 5 tackles (3 solo), 1.0 sack of QB Lamar Jackson and added 5 QB hits, which is tied with seven players for the third-most QB hits in a single game in 2020.
- 11/8 at Dallas: Finished with 1 tackle, 3 QB hits, a half-sack and 3 passes defensed... combined with **DT Cameron Heyward** for a 17-yard sack of QB Garrett Gilbert in the fourth quarter on fourth-and-8.
- **11/15 vs Cincinnati**: Registered 4 solo tackles, 4 QB hits, 2 TFLs and 2.0 sacks of Bengals QB Joe Burrow... his 43.5 career sacks rank tied for eighth over a player's first 56 career regular season games (brother J.J. had the same amount over his first career 56 games).
- **11/22 at Jacksonville**: Registered 2 solo tackles and 2 QB hits...surpassed LaMarr Woodley (98) for the third-most QB hits by a Steeler since 2006.
- 12/2 vs Baltimore: Finished with 7 tackles (4 solo), 2.0 sacks, 3 TFLs and 3 QB hits... sacked QB Robert Griffin III twice - once in the second quarter on 3rd-and-4 and once and in third guarter on 2nd-and-9.
- **12/7 vs Washington**: Finished with 6 tackles (5 solo) 1.0 sack, 4 QB hits, 2 TFLs and 1 forced fumble...sacked QB Alex Smith for a 7-yard loss in the second quarter on 2ndand-9 at Pittsburgh's 24-yard line.
- **12/21 at Cincinnati**: Finished with 4 solo tackles, 3 for a loss and sacked QB Ryan Finley for a loss of 11 yards in the first guarter on 3rd-and-5 at the Steelers' 16-yard line.
- **12/27 vs Indianapolis**: Registered 3 solo tackles, 2.0 sacks, and 1 forced fumble... sacked QB Philip Rivers for a 4-yard loss in the first guarter...sacked QB Philip Rivers for a 9-yard loss in the second quarter, forcing a fumble that was recovered by **CB Mike Hilton** and returned to the Colts' 4-yard line, setting up a Steelers touchdown.
- 1/3 at Cleveland: Inactive Coaches' Decision

T.J. WATT'S GAME-BY-GAME STATISTICS

Date	Opponent	GP	GS	T	AT	TOT	Sck	Yds	Int/Yds	PD	FF	FR
9/14	at N.Y. Giants	1	1	1	0	1	0.0	0.0	1/0	2	0	0
9/20	DENVER	1	1	3	1	4	2.5	20.0	0/0	0	0	0
9/27	HOUSTON	1	1	4	0	4	1.0	11.0	0/0	0	0	0
10/11	PHILADELPHIA	1	1	3	0	3	1.0	8.0	0/0	0	0	0
10/18	CLEVELAND	1	1	2	1	3	0.0	0.0	0/0	0	0	0
10/25	at Tennessee	1	1	4	1	5	1.0	7.0	0/0	1	0	0
11/1	at Baltimore	1	1	3	2	5	1.0	0.0	0/0	0	0	0
11/8	at Dallas	1	1	0	1	1	0.5	8.5	0/0	3	0	0
11/15	CINCINNATI	1	1	4	0	4	2.0	15.0	0/0	0	0	0
11/22	at Jacksonville	1	1	2	0	2	0.0	0.0	0/0	0	0	0
12/2	BALTIMORE	1	1	4	3	7	2.0	12.0	0/0	0	0	0
12/7	WASHINGTON	1	1	5	1	6	1.0	7.0	0/0	0	0	0
12/13	at Buffalo	1	1	1	1	2	0.0	0.0	0/0	1	0	0
12/21	at Cincinnati	1	1	4	0	4	1.0	11.0	0/0	0	0	0
12/27	INDIANAPOLIS	1	1	3	0	3	2.0	13.0	0/0	0	1	0
1/3	at Cleveland					INAC	TIVE					
SEAS0	N TOTALS	15	15	43	10	53	15.0	112.5	1/0	7	2	0
NFL TO	OTALS	62	62	167	61	228	49.5	339.5	4/24	25	17	4

Additional Statistics: Has 2 field goal blocks (11/16/17 vs. Tennessee and 9/9/18 at Cleveland).

98 VINCE WILLIAMS

- Ranks tied for fifth in the League in 2020 in TFLs (14).
- Registered 3 TFLs (single -game career-high) in both Week 1 and Week 2.

INDIVIDUAL GAME HIGHLIGHTS

- **9/14 at N.Y. Giants**: Registered 5 tackles (4 solo) and 3 TFLs, 1.0 sack and 1 QB hit... the 3 TFLs equaled his single-game career high, which he set on Oct. 9, 2016 vs. New
- **9/20 vs Denver**: Registered 7 tackles (6 solo) and 3 TFLs...the 3 TFLs equaled his single-game career high, which he set in Week 1 at the New York Giants and Oct. 9, 2016 vs. New York Jets.
- **9/27 vs Houston**: Registered 2 tackles (2 solo) 2 TFLs and 1.0 sack.
- **10/11 vs Philadelphia**: Registered 2 tackles (1 solo), 1 QB hit and 1 TFL.
- 10/18 vs Cleveland: Registered 6 tackles (3 solo) and 1 TFL.
- **10/25 at Tennessee**: Led the team with 10 tackles (9 solo) and 2 TFLs...Added a 3-yard sack of QB Ryan Tannehill.
- 11/1 at Baltimore: Recovered a fumble forced by LB Bud Dupree in the first quarter...added 5 tackles (2 solo).
- **11/15 vs Cincinnati**: Registered 4 tackles (1 solo).
- **11/22 at Jacksonville**: Registered 5 tackles (4 solo).
- **12/2 vs Baltimore**: Recorded 2 tackles (1 solo) and recovered a Baltimore fumble on the Ravens' second drive of the game that gave the Steelers possession at the Baltimore 22-yard line.
- **12/7 vs Washington**: Recorded 7 tackles (3 solo).
- 12/13 at Buffalo: Reserve/COVID-19 List.
- 12/21 at Cincinnati: Reserve/COVID-19 List.
- **12/27 vs Indianapolis**: Recorded 5 solo tackles.

@Steelers



UPDATED PLAYER BIOS

WILLIAMS' GAME-BY-GAME STATISTICS

Date	Opponent	GP	GS	Т	AT	TOT	Sck	Yds	Int/Yds	PD	FF	FR
9/14	at N.Y. Giants	1	1	4	1	5	1.0	7.0	0/0	0	0	0
9/20	DENVER	1	1	6	1	7	0.0	0.0	0/0	0	0	0
9/27	HOUSTON	1	1	2	0	2	1.0	8.0	0/0	0	0	0
10/11	PHILADELPHIA	1	1	1	1	2	0.0	0.0	0/0	0	0	0
10/18	CLEVELAND	1	1	3	3	6	0.0	0.0	0/0	0	0	0
10/25	at Tennessee	1	1	8	2	10	1.0	3.0	0/0	0	0	0
11/1	at Baltimore	1	1	2	3	5	0.0	0.0	0/0	0	0	1
11/8	at Dallas	1	1	6	2	8	0.0	0.0	0/0	0	0	0
11/15	CINCINNATI	1	1	1	3	4	0.0	0.0	0/0	0	0	0
11/22	at Jacksonville	1	1	4	1	5	0.0	0.0	0/0	0	0	0
12/2	BALTIMORE	1	1	1	1	2	0.0	0.0	0/0	0	0	1
12/7	WASHINGTON	1	1	3	4	7	0.0	0.0	0/0	0	0	0
12/13	at Buffalo					RESE	RVE/CO	VID-19				
12/21	at Cincinnati					RESE	RVE/CO	VID-19				
12/27	INDIANAPOLIS	1	1	5	0	5	0.0	0.0	0/0	0	0	0
1/3	at Cleveland	1	1	1	0	1	0.0	0.0	0/0	0	0	0
SEASO	N TOTALS	14	14	47	22	69	3.0	18.0	0/0	0	0	2
NFL TO	OTALS	121	71	333	145	478	20.5	135.5	2/30	5	0	6

Additional Statistics: Recovered his first career fumble on special teams 11/8/15 vs. Oakland.

51 AVERY WILLIAMSON

INDIVIDUAL GAME HIGHLIGHTS

- **11/15 vs Cincinnati**: Saw action in his first game as a Steeler recording 1 solo tackle.
- **12/7 vs Washington**: Lead the team with 9 tackles (6 solo) and 1 for a loss.
- **12/13 at Buffalo**: Recorded a team-best 11 tackles and one quarterback hit in his first start as a Steeler.
- **12/21 at Cincinnati**: Finished with 7 tackles, 4 solo.
- **12/27 vs Indianapolis**: Finished with 14 tackles (9 solo, 2 for loss), 1.0 sack and 1 QB hit...sacked QB Philip Rivers for an 8-yard loss in the third quarter.
- **1/3 at Cleveland**: Finished with 8 tackles (6 solo).

WILLIAMSON'S GAME-BY-GAME STATISTICS

Date	Opponent	GP	GS	<u>T</u>	AT	TOT	Sck	Yds	Int/Yds	PD	FF	FR
9/14-1	1/1				N.Y	JETS						
11/8	at Dallas				DIDI	NOT P	LAY					
11/15	CINCINNATI	1	0	1	0	1	0.0	0.0	0/0	0	0	0
11/22	at Jacksonville	1	0	0	0	0	0.0	0.0	0/0	0	0	0
12/2	BALTIMORE	1	0	2	0	2	0.0	0.0	0/0	0	0	0
12/7	WASHINGTON	1	0	6	3	9	0.0	0.0	0/0	0	0	0
12/13	at Buffalo	1	1	9	2	11	0.0	0.0	0/0	0	0	0
12/21	at Cincinnati	1	1	4	3	7	0.0	0.0	0/0	0	0	0
12/27	INDIANAPOLIS	1	1	9	5	14	1.0	8.0	0/0	0	0	0
1/3	at Cleveland	1	1	6	2	8	0.0	0.0	0/0	0	0	0
SEASO	N TOTALS	15	10	73	38	111	1.0	8.0	1/21	3	0	0
STEEL	ERS TOTALS	7	6	37	15	59	1.0	8.0	0/0	0	0	0
NFL TO	DTALS	94	85	393	215	607	15.5	103.0	4/57	17	5	3

95 CHRIS WORMLEY

INDIVIDUAL GAME HIGHLIGHTS

- **10/18 vs Cleveland**: Registered 1 tackle and 1 QB hit.
- **1/3 at Cleveland**: Recorded 2 tackles (1, solo) and sacked Baker Mayfield for a 9-yard loss second quarter.

WORMLEY'S GAME-BY-GAME STATISTICS

Date	Opponent	GP	GS	T	AT	TOT	Sck	Yds	Int/Yds	PD	FF	FR
9/14	at N.Y. Giants	1	0	0	0	0	0.0	0.0	0/0	0	0	0
9/20	DENVER	1	0	1	0	1	0.0	0.0	0/0	0	0	0
9/27	HOUSTON	1	0	0	1	1	0.0	0.0	0/0	0	0	0
10/11	PHILADELPHIA	1	0	0	0	0	0.0	0.0	0/0	0	0	0
10/18	CLEVELAND	1	0	0	1	1	0.0	0.0	0/0	0	0	0
10/25	at Tennessee	1	0	0	0	0	0.0	0.0	0/0	0	0	0
11/1-1	1/15				RES	ERVE/	INJURE)				
11/22	at Jacksonville	1	0	0	0	0	0.0	0.0	0/0	0	0	0
12/2	BALTIMORE	1	0	1	1	2	0.0	0.0	0/0	0	0	0
12/7	WASHINGTON	1	0	0	1	1	0.0	0.0	0/0	0	0	0
12/13	at Buffalo	1	0	0	0	0	0.0	0.0	0/0	0	0	0
12/21	at Cincinnati	1	0	0	0	0	0.0	0.0	0/0	0	0	0
12/27	INDIANAPOLIS	1	0	0	0	0	0.0	0.0	0/0	0	0	0
1/3	at Cleveland	1	0	1	1	2	1.0	9.0	0/0	0	0	0
SEASO	N TOTALS	13	0	3	5	8	1.0	9.0	0/0	0	0	0
NFL TO	OTALS	52	15	38	24	62	3.5	22.0	0/0	7	0	0
SEASO	N TOTALS	2	1	1	100	0.0 3	7 0	6	6 10	0.0	0	9



93 DEMARCUS CHRISTMAS

POSITION — Defensive Tackle

HEIGHT – 6-3

WEIGHT – 302

COLLEGE — Florida State

BORN – July 4, 1995

HOMETOWN — Bradenton, Florida

HOW ACQUIRED – FA'20

NFL EXPERIENCE – 2nd

CAREER HIGHLIGHTS

- **PRO (0-0/0-0)**: Signed to the Steelers practice squad on November 7, 2020 ... Originally draftedby the Seattle Seahawks in the sixth round (209th overall) of the 2019 NFL Draft ... Placed on the Reserve/PUP list on August 31, 2019...Waived by the Seahawks on September 5, 2020 and was re-signed to the practice squad on September 17 ... Released on October 6 by the Seahawks.
- **COLLEGE**: Appeared in 51 games with 38 starts for Florida State ... Finished his career with 105 tackles, including 10.5 for loss with 3.5 sacks, 13 pass breakups, two fumble recoveries and one blocked kick ... Named third-team AllI-ACC and the team's Most Valuable Defensive Lineman in 2018.
- **PERSONAL**: Consensus four-star defensive tackle prospect in the 2014 recruiting class...was ranked the No. 8 defensive tackle in the nation and No. 15 player in Florida by Rivals (No. 101 overall) . . . rated No. 16 defensive tackle and No. 27 player in Florida by 247Sports (No. 212 overall) . . . ranked No. 17 defensive tackle and No. 37 player in Florida by ESPN (No. 212 overall) . . . Scout's eighth-ranked defensive tackle recruit . . . No. 15 in FlaVarsity 100 preseason rankings...led Manatee to an 11-1 record and the Class 8A-Region 2 semifinals in 2013...collected Class 8A All-State First Team. All-Southwest Florida First Team and Bradenton Herald All-Area First Team accolades as a senior. . . American Family Insurance All-USA Second Team... born July 4, 1995 . . . majored in social science.

21 SEAN DAVIS

POSITION — Safety

HEIGHT -6-1

WEIGHT - 202

COLLEGE – Maryland

BORN – October 23, 1993

HOMETOWN — Washington, D.C.

HOW ACQUIRED – FA '20 (D2 '16)

NFL EXPERIENCE – 5th

CAREER HIGHLIGHTS

- Led the team in tackles in 2017 (90: career high) and 2018 (79).
- In 2016, received the Joe Greene Great Performance Award, given annually to the team's top rookie.
- Named to Gil Brandt's NFL All-Rookie Team in 2016.
- PRO (49-41/4-4): Signed with the Steelers as a free agent on September 6, 2020... released by Washington on September 5, 2020...signed with Washington as a free agent on March 23, 2020...drafted by the Steelers in the second round (58th overall) of the 2016 NFL Draft.
- **COLLEGE**: Appeared in 50 games with 40 starts at Maryland (2012–15)...finished with 318 tackles, 10.0 TFLs, 2.5 sacks, five interceptions, seven forced fumbles and two fumble recoveries...earned 2015 honorable mention All-Big Ten honors, as he led the nation with five forced fumbles, which were the second-most in a single season in school history...in 2014, ranked fourth in the Big Ten overall and first in the Big Ten among defensive backs in tackles (115)...led the team with 102 tackles in 2013... majored in Communications.

PERSONAL: Attended the Maret School (Washington, D.C.)...totaled 87 tackles, 3 forced fumbles and 3 interceptions as a senior, while rushing for 823 yards with 7 rushing TDs, to go along with 601 receiving yards with 5 receiving TDs...also returned 3 kickoffs and 2 punts for scores in his high school career...son of Sean Sr. and Lisa Davis... full name: Sean Eric Davis, Jr.

DAVIS' CAREER STATISTICS

Year Team	GP	GS	T	AT	TOT	Sacks	Yds	Int/Yds	PD	FF	FR
2016 Pittsburgh	16	9	54	15	69	1.5	10.0	1/0	5	0	1
2017 Pittsburgh	16	16	69	21	90	1.0	12.0	3/76	8	1	0
2018 Pittsburgh	15	15	58	21	79	0.0	0.0	1/27	7	0	0
2019 Pittsburgh	1	1	5	0	5	0.0	0.0	0/0	0	0	0
NFL TOTALS	48	41	186	57	243	2.5	22.0	5/103	20	1	1

Career Regular-Season Special Teams Tackles (4): 1 in '16, 2 in '17 and 1 in '18.

5 JOSHUA DOBBS

POSITION – Quarterback

HEIGHT – 6-3

WEIGHT – 216

COLLEGE – Tennessee

BORN – January 26, 1995

HOMETOWN — Alpharetta, Ga.

HOW ACQUIRED – FA '20 (D4 '17)

NFL EXPERIENCE – 3rd

CAREER HIGHLIGHTS

- **PRO (5-0/0-0)**: Signed with the Steelers as a free agent on September 6, 2020... released by Jacksonville on September 5, 2020... traded to Jacksonville in exchange for the Jaguars' fifth-round pick in the 2020 NFL Draft...drafted by the Steelers in the fourth round (135th overall) of the 2017NFL Draft.
- **COLLEGE**: Started 35-of-37 games played at Tennessee (2013-16)...finished his career with a 23-12 record, 3-0 in Bowl games, as a starting guarterback, tying for the fifthmost wins by a starting signal caller in program history...set school records for career rushing yards by a quarterback (2,160), career rushing touchdowns by a quarterback (32), single-season rushing yards by a quarterback (831 in 2016) and single-season rushing touchdowns by a guarterback (12 in 2016)...ranked fifth in Tennessee history in career passing yards (7,138) and his 9,360 yards of total offense (7,138 passing, 2,160 rushing and 62 receiving) ranked third in school annals...one of three quarterbacks in SEC history to record 15 passing touchdowns and 10 rushing scores in multiple seasons...one of four conference quarterbacks to have over 50 career passing touchdowns and 25 career rushing scores...named second-team All-SEC and earned SEC Offensive Player of the Year honors by Athlon Sports in 2016...named TaxSlayer Bowl MVP in 2015...named to the SEC Academic Honor Roll in back-to-back seasons (2014–15)...graduated with a degree in aerospace engineering...spent summer of 2015 at an internship at Pratt & Whitney, where he worked at the world leader in design, manufacture and service of aircraft engines for the United States government.
- PERSONAL: Attended Alpharetta HS (Alpharetta, Ga.)...earned first team All-State, first team All-County, first team All-Region, second team All-Area, first team All-Conference, Alpharetta High School Offensive MVP, and AHS Scholar Athlete honors in his senior and junior seasons...named the Georgia Rising Senior Bowl MVP with a 237-passing yard performance, and rushing for 56 yards with three total touchdowns in the game...also participated in baseball, earning first team All-Region honors...son Stephanie and Robert Dobbs...full name: Robert Joshua Dobbs.



DOBBS' CAREER STATISTICS

								Yds/				Yd	S
Date	Team	GP	GS	Att	Cmp	Pct.	Yds	Att T	D In	t Lg	Sk	Lst	t Rtg
2017	Steelers	0	0	0	0	0.0	0	0.0	0	0	0	0	0.0
2018	Steelers	5	0	12	6	50.0	43	3.6 0	1	22	0	0	24.0
2019	Steelers	0	0	0	0	0.0	0	0.0	0	0	0	0	0.0
	Jaguars	0	0	0	0	0.0	0	0.0	0	0	0	0	0.0
NFL TO	OTALS	5	0	12	6	50.0	43	3.6 0	1	22	0	0	24.0

UPDATED SUPPLEMENTAL BIOS

DOBBS' CAREER RUSHING TOTALS

Year	Team	Att	Yds	Avg	Lg	TD
2018	Pittsburgh	4	11	2.8	10	0
NFL TOTALS		4	11	2.8	10	0

45 JAYRONE ELLIOTT

POSITION – Linebacker

HEIGHT -6-3**WEIGHT** - 240

COLLEGE — Toledo

BORN – November 11, 1991

HOMETOWN — Cleveland, Ohio

HOW ACQUIRED – FA '20 **NFL EXPERIENCE** – 5th

CAREER HIGHLIGHTS

- **PRO (44-0/4-0)**: Signed with the Green Bay Packers as an undrafted free agent on May 12, 2014...one of two undrafted players to make the Packers opening day roster... recorded 57 tackles, 48 solo stops, 4 sacks, 2 passes defended, one interception, one forced fumble and one fumble recovery in his three-year career with Green Bay... traded to the Dallas Cowboys on Sept. 3, 2017, for a 2018 conditional seventh-round draft pick...waived by the Cowboys on Sept. 19, 2017...signed a reserve/future contract with the New Orleans Saints on Jan. 23, 2018 but was released on Sept. 1, 2018... signed with the Miami Dolphins on Apr. 9, 2019 and was released on July 24, 2019... signed with the Pittsburgh Steelers on September 6, 2020...released by the Steelers on September 5, 2020...signed with the Steelers on August 27, 2020...released by the Steelers on November 16, 2019...promoted to the Steelers' 53-man roster on November 14, 2019...released by the Steelers on October 31, 2019...signed with the Steelers on October 23, 2019...released by the Steelers on October 11, 2019...signed with the Steelers on September 10, 2019...released by the Steelers on August 31, 2019...signed with the Steelers on Aug. 22, 2019.
- **COLLEGE**: Played in 47 career games...collected 124 tackles, including 70 solo stops, 22.5 tackles for loss and 16 sacks...added 5 pass breakups, 6 forced fumbles, an interception and a 68-yard fumble return for touchdown...recorded 70 tackles, 14 for loss, 9 sacks and 5 forced fumbles as a senior in 2013.
- **PERSONAL**: Played at Glenville HS (Cleveland, Ohio)...son of Jessie Wilson and Carla Elliott...born on November 11, 1991.

ELLIOTT'S CAREER STATISTICS

Year Team	GP	GS	T	AT	TOT	Sacks	Yds	Int/Yds	PD	FF	FR
2014 Green Bay	13	0	14	1	15	0.0	0.0	0/0	0	0	0
2015 Green Bay	14	0	21	3	24	3.0	24.0	1/2	2	1	1
2016 Green Bay	11	0	14	5	19	1.0	8.0	0/0	0	0	0
2017 Dallas	1	0	0	0	0	0.0	0.0	0/0	0	0	0
2019 Pittsburgh	5	0	4	0	4	0.0	0.0	0/0	0	0	0
NFL TOTALS	44	0	53	9	62	4.0	32.0	1/2	2	1	1

Career Regular-Season Special Teams Tackles (29): 12 in '14, 7 in '15, 7 in '16 and 3 in '19.

65 JERALD HAWKINS

POSITION — Offensive Tackle

HEIGHT - 6-6

WEIGHT – 305

COLLEGE - LSU

BORN — October 15, 1993

HOMETOWN — Baldwin, La.

HOW ACQUIRED – FA '20 (D4 '16)

NFL EXPERIENCE - 5th year

CAREER HIGHLIGHTS

- **PRO (6-1/0-0)**: ... Signed off of the Houston Texans' practice squad by the Steelers on September 16 ... Signed by the Houston Texans in August 10,2020 and was released on September 5 before being added to the practice squad ... Spent the 2019 season with the Tampa Bay Buccaneers after being traded by the Steelers on August 31,2019, for a 2021 sixth round draft pick ... Placed on the Steelers' Reserve/Injured List due to a shoulder injury on August 28, 2016...originally drafted by the Steelers in the fourth round (123rd overall) of the 2016 NFL Draft..
- **COLLEGE**: Started all 37 games played at LSU (25 at right tackle and 12 at left tackle), from 2013–15...in 2015, was a key member of the offensive line that paved the way for the SEC leading rushing offense (256.8 yards per game), and for LSU to generate a school bowl record 638 yards of total offense...in 2014, helped pave the way for 1,000-yard rusher Leonard Fournette, and totaled 43 knockdowns on the season... won the right tackle job during fall camp in 2013, as he went on to start 13 games during the season...majored in sports administration.
- **PERSONAL**: Attended West St. Marty HS (Baldwin, La.) . . . helped West St. Mary reach the postseason for the first time in several years, finishing with a 6–5 record in 2011... didn't allow a sack as a senior in 2011 as he recorded over 20 pancake blocks...on defense as a senior, recorded 70 total tackles, 35.0 TFLs, six forced fumbles, one safety and one fumble recovery. . . earned 2011 LSWA 2A All-State Honorable Mention honors for his play on both offense and defense...also participated in basketball, baseball and track and field throughout his high school career. . . won the Louisiana 2A state title in the shot put in 2011 with a toss of 52-9 ½...son of Theresa and the late Warren Hawkins...Full name: Jerald Lee Hawkins.

HAWKINS' CAREER NFL TOTALS

Year	Team	GP	GS
2017	Pittsburgh	5	1
2019	Tampa Bay	1	0
NFL TO	OTALS	6	1





88 CHARLES JONES

POSITION — Tight End

HEIGHT - 6-4

WEIGHT – 255

COLLEGE – Tulane

BORN – August 5, 1996

HOMETOWN — New Orleans, La.

HOW ACQUIRED – FA'20

NFL EXPERIENCE – 2nd

CAREER HIGHLIGHTS

- **PRO (0-0/0-0)**: Signed to the Steelers practice squad on November 17, 2020 ... A member of the Buffalo Bills' practice squad briefly in 2020 ... Waived by the Jaguars on September 1, 2020 ... Originally signed with the Jacksonville Jaguars as an undrafted free agent in 2019 ... Waived by the Jaguars on August 31, 2019 but signed to the practice squad the next day ... Promoted to the active roster on November 18 and played in four games ... Recorded one reception for five yards in 2019.
- **COLLEGE**: A three-year letterman for the Green Wave ... Played in 40 ames with 22 starts ... Had 51 career receptions for 407 yards with eight touchdowns.
- **PERSONAL**: Three-year letterman at St. Augustine High...Rated a two-star recruit by Rivals.com and ESPN.com...Received a 67 Scout Grade, ranked the No. 55 tight end nationally and listed as the No. 67 recruit in the state by ESPN...Helped lead the Purple Knights to a combined 26-10 overall record with three trips to the state playoffs, a District 10-4A title as a sophomore and a District 9-5A championship as a senior...Hauled in 37 passes for 602 yards and seven touchdowns in final prep season...Also lettered twice in basketball...Off the field, was a member of the Technology Student Association ... Majored in Marketing.

JONES' REGULAR-SEASON STATISTICS

RECEIVING

Year	Team	GP	GS	No	Yds	Avg	Lg	TD
2019	Jacksonville	4	0	1	5	5.0	5	0
NFL T	OTALS	4	0	1	5	5.0	5	0

14 RAY-RAY MCCLOUD

POSITION — Wide Receiver

HEIGHT – 5-9

WEIGHT - 190

COLLEGE – Clemson

BORN – August 18, 1996

HOMETOWN – Tampa, FL

HOW ACQUIRED – FA '20

NFL EXPERIENCE – 2nd

CAREER HIGHLIGHTS

- **PRO (17-1/0-0)**: Played in six games for the Carolina Panthers in 2019 where he returned eight kickoffs for 174 yards and 10 punts for 82 yards...as a rookie in 2018, he played in 10 games with the Buffalo Bills and caught five passes for 36 yards...released by the Bills on July 28, 2020...signed to a Reserve/Future contract with the Bills on January 6, 2020...:signed to the Bills' practice squad on October 17, 2019...released by the Panthers on October 16, 2019...signed with the Panthers off waivers from the Bills on September 1, 2019...released by the Bills on August 31, 2019...signed a four-year contract with the Bills on May 11, 2018... drafted by the Bills in the sixth round of the
- **COLLEGE**: Played for three seasons at Clemson (2015–17)...Second Team All-American punt returner in 2017 (Pro Football Focus).
- **PERSONAL**: Played at Sickles HS (Tampa, Ohio)...son of Raymond Jr. and Lisa McCloud...oldest of five siblings, two brothers and two sisters...majored in Sociology at Clemson...first name is Raymond, but goes by Ray-Ray...born on October 15, 1995.

MCCLOUD'S CAREER STATISTICS

				REC	EIVIN	G			RUS	SHING	j		
Year	Team	GP	GS	No	Yds	Avg	Lg	TD	No	Yds	Avg	Lg	TD
2018	Buffalo	10	1	5	36	7.2	16	0	2	4	2.0	7	0
2019	Carolina	6	0	0	0	0.0	0	0	0	0	0.0	0	0
NFL T	OTALS	16	1	5	36	7.2	16	0	2	4	2.0	7	0

		KICI	(OFF I	RETUE	RNS		PUN	NT RE	TURN	IS		
Year	Team	No	Yds	Avg	Lg	TD	No	FC	Yds	Avg	Lg	TD
2018	Buffalo	1	18	18.0	18	0	4	2	20	5.0	13	0
2019	Carolina	8	174	21.8	31	0	10	7	82	8.2	39	0
NFL T	OTALS	9	192	21.1	31	0	14	9	102	7.3	39	0

29 WENDELL SMALLWOOD

POSITION — Running Back

HEIGHT – 5-10

WEIGHT – 208

COLLEGE — West Virginia

BORN – January 20, 1994

HOMETOWN – Wilmington, DE

HOW ACQUIRED – FA '20 **NFL EXPERIENCE** — 4th

CAREER HIGHLIGHTS

- **PRO (37-12/2-1)**: Drafted by the Philadelphia Eagles in the fifth round of the 2016 NFL Draft...signed a four-year contract with the Eagles on May 9, 2016...placed on Injured Reserve (knee) on December 12, 2016...acquired off waivers by the Washington Redskins from the Eagles on September 1, 2019...signed by the Pittsburgh Steelers on July 28, 2020.
- **COLLEGE**: Appeared in 38 games (22 starts) and finished his three-year college career with 425 carries for 2,462 yards (5.8 avg.) and 12 TDs...ended his West Virginia career ranked 9th all-time on the school's rushing list...compiled 68 career receptions for 618 yards (9.1 avg.), finishing 5th all-time among RBs in school history in both receptions and receiving yards...in 2015, led the Big 12 in rushing yards with the fourth-highest single-season total in school history (1,519)...named second-team All-Big 12 by the Associated Press.
- **PERSONAL**: Born in Wilmington, DE...attended Red Lion Christian Academy in Delaware then transferred to Eastern Christian Academy in Maryland...rated a three-star recruit and the 18th-best player in the state of Maryland.

SMALLWOOD'S REGULAR-SEASON STATISTICS

				REC	EIVIN	G			RUS	SHING	i		
Year	Team	GP	GS	No	Yds	Avg	Lg	TD	No	Yds	Avg	Lg	TD
2016	Philadelphia	13	3	6	55	9.2	18	0	77	312	4.1	19	1
2017	Philadelphia	8	3	13	103	7.9	24	0	47	174	3.7	26	1
2018	Philadelphia	16	6	28	230	8.2	36	2	87	364	4.2	15	3
2019	Washington	15	0	9	64	7.1	18	0	22	81	3.7	17	0
NFL T	OTALS	37	12	56	452	8.1	36	2	223	931	4.0	26	5

SMALLWOOD'S POST-SEASON STATISTICS

				RECEIVING					RUSHING				
Year	Team	GP	GS	No	Yds	Avg	Lg	TD	No	Yds	Avg	Lg	TD
2018	Philadelphia	2	1	3	26	8.7	22	0	18	53	2.9	10	0
NFL T	OTALS	2	1	3	26	8.7	22	0	18	53	2.9	10	0



62 BRANDON WALTON

POSITION — Offensive Tackle

HEIGHT - 6-5

WEIGHT - 300

COLLEGE — Florida Atlantic

BORN – March 18, 1998

HOMETOWN — Largo, Florida

HOW ACQUIRED – FA'20

NFL EXPERIENCE — Rookie

CAREER HIGHLIGHTS

- **PRO (0-0/0-0)**: Originally entered the NFL as an undrafted free agent with the Buffalo Bills...signed to the Steelers' practice squad Sept. 19, 2020.
- **COLLEGE**: Earned the Spring Offensive Lineman "Top Guy" Award...honored as a 2019 C-USA Preseason Second Team Offense selection by Athlon Sports Magazine...first Team preseason All-Conference selection by Phil Steele's Magazine... named spring co-MVP of the offensive line room in 2018...preseason C-USA third team Athlon honoree...Drew starts at both Oklahoma and in the home season opener versus Air Force... drew his first collegiate start in the season opener versus Navy in 2017 as a sophomore.
- **PERSONAL**: Played for Chris Miller at Seminole High School...Blue/Grey All-American invitee following his senior campaign...on the defensive side of the ball, primarily as a junior, he recorded 19 total tackles...earned all-county honors as both a junior and as a senior...named PCAC Lineman of the Year in both 2014 and 2015...earned a spot on the All-Tampa Bay Team and was All-BCP (Big County Preps)...three-star athlete by multiple scouting services...communication major...son of Dawn Lewis.

15 CODY WHITE

POSITION — Wide Receiver

HEIGHT -6-3

WEIGHT - 215

COLLEGE — Michigan State

BORN — November 28, 1998

HOMETOWN — Novi, Michigan

HOW ACQUIRED – FA '20

NFL EXPERIENCE — Rookie

CAREER HIGHLIGHTS

- **PRO (0-0/0-0)**: Originally entered the NFL as an undrafted free agent with the Kansas City Chiefs...signed to the Steelers' practice squad Sept. 24, 2020.
- **COLLEGE**: Three-year letterwinner played in 35 career games, including 26 starts... finished his career ranked seventh in MSU history with 143 receptions, 12th with 1,967 receiving yards and tied for 16th with 12 TD catches...his 4.1 receptions per game rank seventh in MSU history...compiled 2,115 all-purpose yards (1,967 receiving; 85 punt return; 63 rushing)...had five career 100-yard receiving outings... As a junior in 2019, earned honorable mention All-Big Ten by both coaches and media, led the Spartans and ranked fourth in the Big Ten with 66 catches (5.1 pg)...his 66 catches tied for the seventh most in an MSU single-season...also ranked first on the team and sixth in the Big Ten in receiving (922 yards; 70.9 ypg)...his 922 receiving yards ranked 13th most in a Spartan single-season...had a career-high six touchdown catches ... Ranked second on the team with a career-high 984 all-purpose yards (922 receiving; 40 punt return; 22 rushing)...earned team awards for most improved player on offense (Tommy Love Award) and outstanding Detroit-area player (Danziger Award).

PERSONAL: Winner of the Michigan Mr. Football Award played a multitude of positions for Coach Mike Zdebski at Walled Lake Western, including wide receiver, quarterback, running back, safety, cornerback, punter, placekicker and return specialist ...selected to the Detroit Free Press and Detroit News All-State Dream Teams ...son of Sheldon and Amy White...born Nov. 28, 1998...plans to major in business...his father, Sheldon, is the executive director of player personnel and recruiting for the Spartans and previously worked 19 seasons in the front office with the Detroit Lions; he played defensive back in the NFL for six seasons (1988-93).

51 AVERY WILLIAMSON

POSITION – Linebacker

HEIGHT -6-1

WEIGHT - 246

COLLEGE — Kentucky

BORN – March 9, 1992

HOMETOWN – Milan, Tennessee **HOW ACQUIRED** — TR '20 (NYJ)

NFL EXPERIENCE – 7th

CAREER HIGHLIGHTS

- **PRO (86-81/7-6)**: Traded to the Steelers on Nov. 2, 2020 with a 2022 seventh-round NFL Draft pick for a 2022 fifth-round pick from the New York Jets ... played in seven games for the Jets in 2020 with six starts and had 59 tackles, 3 pass defenses and 1 interception ... missed 2019 with a knee injury sustained in the preseason ... signed with the Jets in 2018 as an unrestricted free agent ... led the Jets with 159 tackles and added 3.0 sacks, an interception, 7 passes defensed, two forced fumles and a fumble recovery ... one of just eight players in the league to finish the 2018 season with multiple sacks, forced fumbles, passesdefensed, tackles for loss and guarterback hits while producing at least 100 total tackles ... one of just 12 players int he league with at least 450 tackles and at least 10.0 sacks since entering the league in 2014 ... played in 63 games and started 59 for the Tennessee Titans from 2014-17 ... compiled 518 tackles, 11.5 sacks, six passes defensed, two interceptions, three forced fumbles and two fumble recoveries in his four seasons with the Titans ... drafted in the fifth round (pick 151) by Tennesse
- **COLLEGE**: In a four-year career at Kentucky, Williamson played in 49 games with 21 starts ... he finished his career with 296 total tackles, including double-digit tackles in 12 career contests ... after primarily serving on special teams his first two years, he went over the 100-tackle mark as a junior and senior ... recorded 102 total tackles during his senior campaign, which ranked fourth in the SEC ... was named a team captain in 2013, a member of the All-SEC second team and listed on the SEC Community Service Team ... in 2012, finished first on the team, second in the SEC and seventh nationally with 135 total tackles...
- **PERSONAL**: Played at Milan HS (Milan, Tennessee)... a first-team Class AAA All-State linebacker by the Tennessee SportsWriters Association ... led his high school to consecutive state championship finals with identical 14-1 records as a junior and senior ... named the West Tennessee Football Player of the Year by the Jackson Sun his senior year ... awarded Outstanding Senior of his graduating high school class, recognizing academics, character and athletics ... son of Henry and Jacinca Williamson ...born on March 9, 1992 in Cleveland Ohio ... graduated with a degree in integrated strategic communications in 2014 from the University of Kentukcy.





WILLIAMSON'S CAREER STATISTICS

Year Te	eam	GP	GS	T	AT	TOT	Sacks	Yds	Int/Yds	PD	FF	FR
2014 Te	nnessee	16	12	51	27	78	3.0	19.5	0/0	4	0	2
2015 Te	nnessee	15	15	79	58	137	3.5	28.5	1/0	1	0	0
2016 Te	nnessee	16	16	76	73	149	2.0	14.0	1/0	1	1	0
2017 Te	nnessee	16	16	70	55	125	3.0	12.0	0/0	2	2	0
2018 Ne	ew York Jets	16	16	105	54	159	3.0	21.0	1/36	7	2	1
2019 Ne	ew York Jets	5	injure	d rese	rved							
2020 Ne	ew York Jets	57	6	36	23	59	0.0	0	1/21	3	0	0
NFL TO	TALS	86	81	417	290	707	14.5	95.0	4/57	18	5	3

Career Regular-Season Special Teams Tackles (7): 7 in '14

16 MATTHEW WRIGHT

POSITION – Kicker HEIGHT - 6-0**WEIGHT** – 179 **COLLEGE** – UCF

BORN – March 22, 1996

HOMETOWN — Lancaster, Pennsylvania

HOW ACQUIRED – FA '20 **NFL EXPERIENCE** – 1st

CAREER HIGHLIGHTS

- PRO (1-0/0-0): Has played in one NFL game ... made a 37-yard field goal and connected on each of his two point-after attempts in Week 13 vs. Washington ... elevated to the Steelers Active/Inactive roster on December 26 ... elevated to the Steelers Active/ Inactive roster on December 7 ... signed to Pittsburgh's practice squad on November 30, 2020 ... signed with the Steelers as an undrafted free agent on April 27, 2019.
- **COLLEGE**: Record holder for most points in a career with 375 and most field goals made with 55 at UCF ... set program record with 212 PATs, including a record 153 in a row ... played and started all 13 games as the placekicker and the kickoff specialist his redshirt senior year ... named to American Athletic Conference second team ... with 13 field goals and 80 extra points his redshirt junior year, 119 points scored set a new program record for points kicking in a season and marked the second-most points scored in a season, trailing only Kevin Smith's 180 in 2007 ... played in all 13 games as a placekicker his redshirt sophomore year ... completed his redshirt freshman campaign by going 13-for-17 with a 76.5 percentage ... redshirted his freshman year.
- **PERSONAL**: Attended Lampeter-Strasburgh High School (Lancaster, Pa.) ... converted 9-of-11 field-goal attempts as a senior, with a long of 42 ... missed only four of 126 extra-point attempts in high school ... Lancaster Newspapers Fall All-Star in soccer ... full name: Matthew Wright.

WRIGHT'S CAREER STATISTICS

Year Team	FG	FGA	Pct.	Lg	Blk	XP	XPA	Pct.	Blk	Pts
2020 Pittsburgh	1	1	1.000	37	0	2	2	1.000	0	5
NFL TOTALS	1	1	1.000	37	0	2	2	1.000	0	5

INDIVIDUAL GAME HIGHLIGHTS

12/7 vs Washington: Made his NFL debut, converting 1 field goal for 37 yards and point of his extra point attempts.

WRIGHT'S GAME-BY-GAME STATISTICS (SCORING)

Date	Opponent	G	FG	FGA	Pct.	Lg	Blk	XP	XPA	Pct.	Blk	Pts
9/14-12/2 NOT ON ROSTER												
12/7	WASHINGTON	1	1	1	100.0	37	0	2	2	100.0	0	5
12/3 at Buffalo PRACTICE SQUAD												
SEASO	100.0	37	0	2	2	100.0	0	5				



2020 STATISTICS

Won 12, Lost 4			
9/14/2020	W	26 - 16	at New York Giants
9/20/2020	W	26 - 21	Denver Broncos
9/27/2020	W	28 - 21	Houston Texans
10/11/2020	W	38 - 29	Philadelphia Eagles
10/18/2020	W	38 - 7	Cleveland Browns
10/25/2020	W	27 - 24	at Tennessee Titans
11/1/2020	W	28 - 24	at Baltimore Ravens
11/8/2020	W	24 - 19	at Dallas Cowboys
11/15/2020	W	36 - 10	Cincinnati Bengals
11/22/2020	W	27 - 3	at Jacksonville Jaguars
12/2/2020	W	19 - 14	Baltimore Ravens
12/7/2020	L	17 - 23	Washington Football Team
12/13/2020	L	15 - 26	at Buffalo Bills
12/21/2020	L	17 - 27	at Cincinnati Bengals
12/27/2020	W	28 - 24	Indianapolis Colts
1/3/2021	L	22 - 24	at Cleveland Browns

	Pittsburgh	Opponent
Total First Downs	322	281
Rushing	81	94
Passing	206	163
Penalty	35	24
3rd Down: Made/Att	97/230	83/222
3rd Down Pct.	42.2%	37.4%
4th Down: Made/Att	10/19	5/20
4th Down Pct.	52.6%	25.0%
Possession Avg.	30:49	29:11
Total Net Yards	5354	4893
Avg. Per Game	334.6	305.8
Total Plays	1043	996
Avg. Per Play	5.1	4.9
Net Yards Rushing	1351	1783
Avg. Per Game	84.4	111.4
Total Rushes	373	414
Net Yards Passing	4003	3110
Avg. Per Game	250.2	194.4
Sacked/Yards Lost	14/126	56/384
Gross Yards	4129	3494
Attempts/Completions	656/428	526/298
Completion Pct.	65.2%	56.7%
Had Intercepted	11	18
Punts/Average	77/45.1	81/45.7
Net Punting Avg.	39.6	41
Penalties/Yards	81/691	103/980
Fumbles/Ball Lost	22/7	18/9
Touchdowns	50	36
Rushing	12	13
Passing	35	22
Returns	3	1

Score By Periods	Q1	Q2	Q3	Q4	OT.	Pts	
Team	62	154	68	132	0	416	
Opponents	54	115	66	77	0	312	

Scoring	TD	Ru	Pa	Rt	PAT	FG	2Pt	Pts
C.Boswell	0	0	0	0	34/38	19/20	0	91
C.Claypool	11	2	9	0	0/0	0/0	0	66
J.Smith-Schuster	9	0	9	0	0/0	0/0	1	56
D.Johnson	7	0	7	0	0/0	0/0	0	42
J.Conner	6	6	0	0	0/0	0/0	0	36
E.Ebron	5	0	5	0	0/0	0/0	1	32
J.Washington	5	0	5	0	0/0	0/0	0	30
B.Snell	4	4	0	0	0/0	0/0	0	24
M.Wright	0	0	0	0	7/7	4/4	0	19
R.Spillane	1	0	0	1	0/0	0/0	0	6
M.Fitzpatrick	1	0	0	1	0/0	0/0	0	6
J.Haden	1	0	0	1	0/0	0/0	0	6
D.Watt	0	0	0	0	0/0	0/0	0	2
Team	50	12	35	3	41/45	23/24	2	416
Opponents	36	13	22	1	32/33	20/24	2	312

2-Pt. Conversions: Team 2/5, Opponents: 2/3

Sacks: T.Watt 15.0, S.Tuitt 11.0, B.Dupree 8.0, C.Heyward 4.0, M.Hilton 3.0, V.Williams 3.0, T.Alualu 2.0, A.Highsmith 2.0, R.Spillane 2.0, T.Edmunds 1.0, C.Wormley 1.0, A.Williamson 1.0, J.Elliott 1.0, D.Bush 1.0, C.Sutton 1.0 Team: 56.0, Opponents: 14.0

Rushing	No.	Yds	Avg	Long	TD	
J.Conner	169	721	4.3	59	6	
B.Snell	111	368	3.3	30	4	
A.McFarland	33	113	3.4	20	0	
R.McCloud	4	65	16.3	58	0	
J.Samuels	9	28	3.1	6	0	
J.Dobbs	2	20	10.0	13	0	
C.Claypool	10	16	1.6	8	2	
D.Johnson	3	15	5.0	9	0	
B.Roethlisberger	25	11	0.4	11	0	
M.Rudolph	7	-6	-0.9	1	0	
Team	373	1351	3.6	59	12	
Opponents	414	1783	4.3	74t	13	
Receiving	No.	Yds	Avg	Long	TD	
J.Smith-Schuster	97	831	8.6	31t	9	
D.Johnson	88	923	10.5	47	7	
C.Claypool	62	873	14.1	84t	9	
E.Ebron	56	558	10.0	27	5	
J.Conner	35	215	6.1	18	0	
J.Washington	30	392	13.1	50t	5	
R.McCloud	20	77	3.9	13	0	
V.McDonald	15	99	6.6	15	0	
B.Snell	10	61	6.1	14	0	
J.Samuels	9	46	5.1	12	0	
A.McFarland	6	54	9.0	17	0	
K.Rader	0	0	0.0	0	0	
J.Hawkins	0	0	0.0	0	0	
Team	428	4129	9.6	84t	35	
Opponents	298	3494	11.7	73t	22	



Opponents

2020 STATISTICS

Interceptions	No.	Yds	Avg	Lo	ng Ti	D			
M.Fitzpatrick	4	77	19.3	37	1				
M.Hilton	3	5	1.7	8	0				
J.Haden	2	38	19.0	24	1				
T.Edmunds	2	11	5.5	7	0				
S.Nelson	2	3	1.5	3	0				
R.Spillane	1	33	33.0	33t	1				
A.Highsmith	1	2	2.0	2	0				
C.Heyward	1	0	0.0	0	0				
T.Watt	1	0	0.0	0	0				
C.Sutton	1	0	0.0	0	0				
Team	18	169	9.4	37	3				
Opponents	11	221	20.	1 53	1				
Punting	No	Yds	Avg	Net	ТВ	In	Lg	В	
J.Berry	57	2609	45.8	40.5	3	23	62	0	
D.Colquitt	20	861	43.1	37.1	2	6	59	0	
Team	77	3470	45.1	39.6	5	29	62	0	

3701 45.7 41.0 1

24

67

Punt Returns	Ret	FC	Yds	Avg	Long	TD
R.McCloud	29	19	298	10.3	57	0
D.Johnson	8	2	58	7.3	18	0
J.Haden	0	1	0	0.0	0	0
Team	37	22	356	9.6	57	0
Opponents	32	27	320	10.0	73	0
Kickoff Returns	No.	Yds	Avg	Long	TD	
R.McCloud	28	646	23.1	49	0	
D.Johnson	1	24	24.0	24	0	
Team	29	670	23.1	49	0	
Opponents	41	908	22.1	64	0	
Field Goals	1-19	20-29	30-39	40-49	50+	
C.Boswell	0/0	5/5	6/6	7/8	1/1	
M.Wright	0/0	1/ 1	1/1	2/2	0/0	
Team	0/0	6/6	7/7	9/10	1/1	
Opponents	0/0	5/5	6/6	7/8	2/5	

Fumbles Lost: B.Roethlisberger 1, E.Ebron 1, J.Smith-Schuster 1, R.McCloud 1, D.Johnson 1, B.Snell 1, C.Claypool 1 Total: 7

Opponent Fumble Recoveries: M.Hilton 2, V.Williams 2, S.Nelson 1, C.Sutton 1, R.Spillane 1, M.Fitzpatrick 1, B.Snell 1 Total: 9

Passing	Att	Стр	Yds	Cmp%	Yds/Att	TD	TD%	Int	Int%	Long	Sack	Lost	Rating
B.Roethlisberger	608	399	3803	65.6%	6.2	33	5.4%	10	1.6%	84t	13/	118	94.1
M.Rudolph	43	25	324	58.1%	7.5	2	4.7%	1	2.3%	47	1/	8	87.8
J.Dobbs	5	4	2	80.0%	0.4	0	0.0%	0	0.0%	3	0/	0	79.2
Team	656	428	4129	65.2%	6.3	35	5.3%	11	1.7%	84t	14/	126	93.5
Opponents	526	298	3494	56.7%	6.6	22	4.2%	18	3.4%	73t	56/	384	76.7



2020 STATISTICS

													cial Te					ellane				/Pass S				
Player	Tkl	Ast		Sack	Sk Yds	TFL	QH	Int	PD	FF	FR	Tkl	Ast	FF	FR	BL	Tkl	Ast	FF	FR	TKLr			ASTp	TFLr	TFLp
Minkah Fitzpatrick	60	19	79	-	-	1	-	4	11	1	1	-	-	-	-	-	-	-	-	-	33	27	11	8	1	-
Vince Williams	47	22	69	3	18	14	4	-	-	-	2	-	-	-	-	-	-	-	-	-	28	19	17	5	9	5
Terrell Edmunds	46	22	68	1	11	1	1	2	8	-	-	-	-	-	-	-	-	-	-	-	17	29	16	6	-	1
Cameron Heyward	30	24	54	4	28.5	7	18	1	3	-	-	-	-	-	-	-	-	-	-	-	25	5	20	4	4	3
T.J. Watt	43	10	53	15	112.5	23	41	1	7	2	-	-	-	-	-	-	-	-	-	-	27	16	8	2	10	13
Joe Haden	44	8	52	-	-	2	-	2	12	-	-	-	-	-	-	-	-	-	-	-	14	30	4	4	1	1
Avery Williamson	37	15	52	1	8	3	2	-	-	-	-	-	-	-	-	-	-	-	-	-	20	17	13	2	1	2
Mike Hilton	41	9	50	3	25	8	5	3	7	1	2	1	-	-	-	-	-	-	-	-	18	23	5	4	2	6
Steven Nelson	43	5	48	-	-	2	-	2	9	-	1	-	-	-	-	-	-	-	-	-	11	32	1	4	-	2
Stephon Tuitt	33	12	45	11	63.5	10	25	-	3	2	-	-	-	-	-	-	-	-	-	-	22	11	10	2	2	8
Robert Spillane	37	6	43	2	15	4	3	1	4	-	1	2	-	-	-	-	-	-	-	-	23	14	4	2	1	3
Alex Highsmith	26	16	42	2	16	5	6	1	1	-	-	4	2	-	-	-	-	-	-	-	17	9	15	1	3	2
Tyson Alualu	18	21	39	2	18	4	5	-	5	1	-	-	-	-	-	_	-	-	-	-	15	3	19	2	3	1
Bud Dupree	23	8	31	8	46	8	15	_	2	2	-	-	-	-	-	-	_	-	-	-	14	9	4	4	4	4
Cameron Sutton	26	3	29	1	-	1	-	1	8	3	1	1	_	_	_	_	_	_	_	_	1	25	1	2	_	1
Devin Bush	16	10	26	1	6.5	-	2	-	3	_	_		_	_	_	_	_	_	_	_	9	7	5	5	_	
Marcus Allen	14	10	24	-	-	2	2	_	-	_	_	5	1	_	_	_	_	_	_	_	10	4	8	2	1	1
Isaiah Buggs	7	4	11	-	-	-	1	_	_	_	_	_		_		_	-	-	_	_	7		4	-	<u> </u>	-
Sean Davis	9	1	10	_	_	_		_	1	_	_	2	_		1	_		_	_	_	4	5	1	_	_	_
Justin Layne	7	3	10	_	_	_	_	_	_	_	_	6	6			_	_	_	_	_	1	6		3	_	
Chris Wormley	3	5	8	1	9	1	3		_	_	_	-	-			_		_	_	_	2	1	5	-	_	1
Olasunkanmi Adeniyi		3	7	-	-	1		-	_	-	_	7	1	 1		_			-	_	3	1	3	-	1	
Carlos Davis	4	2	6	_	-	1	_	-		-	_	_	- 1			_		_	_	_	3	1	2	-	<u> </u>	1
Jayrone Elliott	3	1	4	1	7	2	1	-		-		2	1						-		2	1	1		1	1
Henry Mondeaux	2	2	4	-	-	1	2	-	_	-	_	1							_		2		2		1	
		0	2	_		_		-				1	2	-						_	1	1	_		-	
Ulysees Gilbert Antoine Brooks	1	1	2		-	_			-	-	-	-		-	-	-	-	-	-		-	1		1	-	-
			1		-	1	-	-	-	_	-		-	-	-	-	-	-	-	-		1	-	- 1	-	1
James Pierre	1	0	1	-	-	1	-	_	-	-	-	6	3	-	-	-	-	-	-	-	-	-	-	-	-	1
Derek Watt	1	0	1	-	-	•	-	_		_	-	4	3	-	-	-	-	-	-	-	-	-	-	-	-	-
Ray-Ray McCloud	1	0		-	-	-	-	-	-	-	-	-	1	-	-	-	-	-	-	-	-	-	-	-	-	-
Jordan Dangerfield	0	0	0	-	-	-	-	-	_	_	-	9	- 1	-	- 1	-	- 1	-	-	- 1	-	-	-	-	-	-
Benny Snell	0	0	0	-	-	-	-	-	-	-	-	3	2	-	1	-	1	-	-	1	-	-	-	-		-
Chase Claypool	0	0	0	-	-	-	-	_		_	-	2	4	-	-	-	-	-	-	1	-	-	-	-	-	-
Kevin Rader	0	0	0	-	-	-	-	-	-	-	-	2	1	-	-	-	-	-	-	-	-	-	-	-	-	-
Cassius Marsh	0	0	0	-	-	-	-	-	-	-	-	2	-	-	-	-	-	-	-	-	-	-	-	-	-	-
Kameron Canaday	0	0	0	-	-	-	-	-	-	-	-	1	1	-	-	-	-	-	-	-	-	-	-	-	-	-
Jaylen Samuels	0	0	0	-	-	-	-	-	-	-	-	1	-	-	-	-	1	-	-	-	-	-	-	-	-	-
Matt Feiler	0	0	0	-	-	-	-	-	-	-	-	-	-	-	-	-	3	-	-	-	-	-	-	-	-	-
Diontae Johnson	0	0	0	-	-	-	-	-	-	-	-	-	-	-	-	-	2	-	-	2	-	-	-	-	-	-
James Conner	0	0	0	-	-	-	-	-	-	-	-	-	-	-	-	-	1	1	-	2	-	-	-	-	-	-
James Washington	0	0	0	-	-	-	-	-	-	-	-	-	-	-	-	-	1	-	-	-	-	-	-	-	-	-
J.C. Hassenauer	0	0	0	-	-	-	-	-	-	-	-	-	-	-	-	-	1	-	-	-	-	-	-	-	-	-
Ben Roethlisberger	0	0	0	-	-	-	-	-	-	-	-	-	-	-	-	-	1	-	-	2	-	-	-	-	-	-
Alejandro Villanueva	0	0	0	-	-	-	-	-	-	-	-	-	-	-	-	-	-	-	-	1	-	-	-	-	-	-
JuJu Smith-Schuster		0	0	-	-	-	-	-	-	-	-	-	-	-	-	-	-	-	-	2	-	-	-	-	-	-
Team Totals	629	242	871	56	384	103	136	18	84	12	8	62	28	1	2	-	11	1	-	11	329	298	179	63	45	57
Opponent Totals				14	126	60			90			54	26	1	2	1	16	-	-	7		358	193		35	25



2020 GAME-BY-GAME STARTERS

						DFFENSE					
Opponent (Date)	WR	LT	LG	C	RG	RT	TE	WR	QB	RB	FB
at N.Y. Giants (Sept. 14)	Johnson	Villanueva	Feiler	Pouncey	Wisniewski	Banner	McDonald	Smith-Schuster	Roethlisberger	Conner	Washington (WR)
DENVER (Sept. 20)	Johnson	Villanueva	Feiler	Pouncey	Dotson	Okorafor	McDonald	Smith-Schuster	Roethlisberger	Conner	Ebron (TE)
HOUSTON (Sept. 27)	Johnson	Villanueva	Feiler	Pouncey	DeCastro	Okorafor	McDonald	Smith-Schuster	Roethlisberger	Conner	Ebron (TE)
PHILADELPHIA (Oct. 11)	Johnson	Villanueva	Feiler	Pouncey	DeCastro	Okorafor	Ebron	Smith-Schuster	Roethlisberger	McCloud (WR)	Claypool (WR)
CLEVELAND (Oct. 18)	Washington	Villanueva	Feiler	Pouncey	Dotson	Okorafor	Ebron	Smith-Schuster	Roethlisberger	Conner	McDonald (TE)
at Tennessee (Oct. 25)	Johnson	Villanueva	Feiler	Pouncey	DeCastro	Okorafor	Ebron	Smith-Schuster	Roethlisberger	Conner	Claypool (WR)
at Baltimore (Nov. 1)	Johnson	Villanueva	Feiler	Pouncey	DeCastro	Okorafor	Ebron	Smith-Schuster	Roethlisberger	Cnner	McDonald (TE)
at Dallas (Nov. 8)	Johnson	Villanueva	Feiler	Pouncey	DeCastro	Okorafo	McDonald	Smith-Schuster	Roethlisberger	Conner	Washington (WR)
CINCINNATI (Nov. 15)	Johnson	Villanueva	Feiler	Pouncey	DeCastro	Okorafor	Ebron	Smith-Schuster	Roethlisberger	Conner	Washington (WR)
at Jacksonville (Nov. 22)	Johnson	Villanueva	Feiler	Pouncey	DeCastro	Okorafor	Ebron	Smith-Schuster	Roethlisberger	Conner	Gentry (TE)
BALTIMORE (Nov. 26)	Johnson	Villanueva	Feiler	Hassenauer	DeCastro	Okorafor	McDonald	Smith-Schuster	Roethlisberger	Snell	McCloud (WR)
WASHINGTON (Dec. 7)	Claypool	Villanueva	Feiler	Hassenauer	DeCastro	Okorafor	McDonald	Washington	Roethlisberger	Snell	Ebron (TE)
at Buffalo (Dec. 13)	Johnson	Villanueva	Feiler	Pouncey	DeCastro	Okorafor	McDonalad	Smith-Schuster	Roethlisberger	Conner	Claypool (WR)
at Cincinnati (Dec. 21)	Johnson	Villanueva	Hassenauer	Pouncey	DeCastro	Okorafor	McDonald	Smith-Schuster	Roethlisberger	Snell	Washington (WR)
NDIANAPOLIS (Dec. 27)	Johnson	Villanueva	Dotson	Pouncey	DeCastro	Okorafor	McDonald	Smith-Schuster	Roethlisberger	Samuels	Claypool (WR)
at Cleveland (Jan. 3)	Washington	Villanueva	Dotson	Hassenauer	DeCastro	Okorafor	McDonald	Claypool	Rudolph	Conner	Rader (TE)
]	DEFENSI					
Opponent (Date)	DT	NT	RE	LOLB	LILB	RILB	ROLB	LCB	RCB	SS	FS
at N.Y. Giants (Sept. 14)	Heyward	Alualu	Tuitt	Watt	Bush	Williams	Dupree	Haden	Nelson	Te. Edmunds	Fitzpatrick
DENVER (Sept. 20)	Heyward	Hilton (DB)	Tuitt	Watt	Bush	Williams	Dupree	Haden	Nelson	Te. Edmunds	Fitzpatrick
HOUSTON (Sept. 27)	Heyward	Hilton (DB)	Tuitt	Watt	Bush	Williams	Dupree	Haden	Nelson	Te. Edmunds	Fitzpatrick
PHILADELPHIA (Oct. 11)	Heyward	Alualu	Tuitt	Watt	Bush	Williams	Dupree	Haden	Nelson	Hilton (DB)	Fitzpatrick
CLEVELAND (Oct. 18)	Heyward	Alualu	Tuitt	Watt	Bush	Williams	Dupree	Haden	Nelson	Te. Edmunds	Fitzpatrick
at Tennessee (Oct. 25)	Heyward	Alualu	Tuitt	Watt	Spillane	Williams	Dupree	Haden	Nelson	Te. Edmunds	Fitzpatrick
at Baltimore (Nov. 1)	Heyward	Alualu	Tuitt	Watt	Spillane	Williams	Dupree	Haden	Nelson	Te. Edmunds	Fitzpatrick
at Dallas (Nov. 8)	Heyward	Buggs	Tuitt	Watt	Spillane	Williams	Dupree	Haden	Nelson	Sutton (CB)	Fitzpatrick
CINCINNATI (Nov. 15)	Heyward	Sutton (CB)	Tuitt	Watt	Spillane	Williams	Dupree	Haden	Nelson	Te. Edmunds	Fitzpatrick
at Jacksonville (Nov. 22)	Heyward	Alualu	Tuitt	Watt	Spillane	Williams	Dupree	Haden	Nelson	Te. Edmunds	Fitzpatrick
BALTIMORE (Nov. 26)	Heyward	Alualu	Hilton (CB)	Watt	Spillane	Williams	Dupree	Haden	Nelson	Te. Edmunds	Fitzpatrick
WASHINGTON (Dec. 7)	Heyward	Sutton (CB)	Tuitt	Watt	Spillane	Williams	Highsmith	Haden	Hilton	Te. Edmunds	Fitzpatrick
at Buffalo (Dec. 13)	Heyward	Sutton (CB)	Tuitt	Watt	Allen	Williamson	Highsmith	Hillton	Nelson	Te. Edmunds	Fitzpatrick
at Cincinnati (Dec. 21)	Heyward	Alualu	Tuitt	Watt	Allen	Williamson	Highsmith	Haden	Nelson	Te. Edmunds	Fitzpatrick
	1		т			14 9114	-	1,, ,	N. I	_	<u> </u>
NDIANAPOLIS (Dec. 27)	Heyward	Alualu	Tuitt	Watt	Williamson	Williams	Highsmith	Haden	Nelson	C. Sutton	Fitzpatrick



GAMES	1	2	3	1	5	6	7	8	9	10	11	12	13	14	15	16				
UAMES	@NYG		HOU	4 PHI				_									C		20201.	2020
	@NYG	DEN	ноо	PHI	CLE	@TEN	@BAL	@DAL	CIN	@JAX	BAL	WAS	@BUF	@CIN	IND	@CLE	Career G/S	Consec. G/S	2020 Injury Games Missed	2020 G/S
Olasunkanmi Adeniyi	Р	P	Р	Р	P	Р	Р	Р	Р	Р	Р	P	Р	Р	SI	LOLB	32/1	1/1	1	15/1
Marcus Allen	Р	Р	Р	SI	Р	Р	Р	Р	Р	Р	Р	Р	LILB	LILB	SI	Р	14/2	1/0	2	14/2
Tyson Alualu	NT	Р	Р	NT	NT	NT	NT	N	Р	NT	NT	Р	Р	NT	NT	NT	172/110	8/3	1	15/10
Zach Banner	RT	IR	IR	IR	IR	IR	IR	IR	IR	IR	IR	IR	IR	IR	IR	IR	23/2	0/0	14	1/1
Chris Boswell	Р	Р	Р	Р	Р	Р	Р	Р	Р	Р	Р	SI	Р	Р	SI	SI	87/0	2/0	2	13/0
Trajan Bandy	PS	PS	-	-	-	-	-	-	-	-	-	-	-	-	-	-	0/0	0/0	0	0/0
John Battle	-	PS	PS	PS	PS	PS	PS	PS	PS	PS	PS	PS	PS	PS	PS	PS	0/0	0/0	0	0/0
Jordan Berry	-	-	-	-	-	Р	Р	Р	Р	Р	Р	Р	Р	Р	Р	Р	91/0	11/0	0	11/0
Antoine Brooks Jr.	PS	PS	PS	PS	PS	PS	DNP	Р	Р	PS	SI	Р	DNP	SI	DNP	Р	4/0	1/0	0	4/0
Isaiah Buggs	Р	Р	Р	Р	Р	SI	Р	NT	SI	SI	Р	Р	SI	SI	SI	Р	19/1	1/0	1	10/1
Devin Bush	LILB	LILB	LILB	LILB	LILB	IR	IR	IR	IR	IR	IR	IR	IR	IR	IR	IR	21/20	0/0	9	5/5
Deon Cain	PS	PS	PS	PS	Р	PS	PS	PS	PS	PS	PS	PS	PS	PS	PS	Р	15/6	1/0	0	2/0
Kameron Canaday	Р	Р	Р	Р	Р	Р	Р	Р	Р	Р	Р	Р	Р	Р	Р	Р	67/0	32/0	0	16/0
DeMarcus Christmas	-	-	-	-	-	-	-	PS	PS	PS	PS	PS	PS	PS	PS	PS	0/0	0/0	0	0/0
Chase Claypool	Р	Р	Р	WR	Р	WR	Р	Р	Р	Р	Р	WR	WR	Р	WR	WR	16/6	16/2	0	16/6
Dustin Colquitt	Р	Р	Р	Р	Р	-	-	-	-	-	-	-	-	-	-	-	243/0	0/0	0	5/0
James Conner	RB	RB	RB	Р	RB	RB	RB	RB	RB	RB	COVID	COVID	RB	SI	Р	RB	550/33	2/1	1	13/11
Anthony Coyle	PS	PS	PS	PS	PS	PS	PS	PS	PS	PS	DNP	DNP	PS	PS	PS	DNP	0/0	0/0	0	0/0
Jordan Dangerfield	Р	Р	Р	Р	Р	Р	SI	Р	Р	Р	Р	Р	Р	Р	Р	Р	55/3	9/0	1	15/0
Amara Darboh	PS	PS	PS	PS	PS	PS	-	-	-	-	-	-	-	-	-	-	0/0	0/0	0	0/0
Carlos Davis	SI	SI	SI	SI	SI	SI	SI	Р	Р	Р	Р	SI	DNP	Р	Р	Р	7/0	3/0	0	7/0
Sean Davis	Р	Р	Р	Р	Р	Р	Р	Р	Р	Р	Р	Р	Р	Р	Р	SS	64/43	16/1	0	16/1
David DeCastro	SI	SI	RG	RG	SI	RG	RG	RG	RG	RG	RG	RG	RG	RG	RG	RG	111/110	11/11	3	13/13
Joshua Dobbs	SI	SI	SI	SI	SI	SI	SI	SI	SI	SI	SI	SI	SI	SI	SI	Р	7/0	1/0	0	1/0
Kevin Dotson	Р	RG	Р	Р	RG	Р	Р	Р	COVID	COVID	Р	Р	Р	SI	LG	LG	12/3	0/0	1	12/3
Bud Dupree	ROLB	ROLB	ROLB	ROLB	ROLB	ROLB	ROLB	ROLB	ROLB	ROLB	ROLB	IR	IR	IR	IR	IR	74/59	0/0	4	11/11
Eric Ebron	Р	TE	TE	TE	TE	TE	TE	Р	TE	TE	Р	TE	Р	Р	Р	COVID	99/56	15/0	0	15/9
Trey Edmunds	PS	PS	PS	Р	PS	PS	Р	-	Р	SI	IR	IR	IR	IR	IR	IR	34/0	0/0	6	3/0
Terrell Edmunds	SS	SS	SS	Р	SS	SS	SS	Р	SS	SS	SS	SS	SS	SS	Р	SI	47/43	46/0	0	15/12
Jayrone Elliott	PS	PS	PS	PS	PS	Р	Р	Р	SI	SI	SI	Р	Р	Р	Р	Р	51/0	5/0	1	8/0
Matt Feiler	LG	LG	LG	LG	LG	LG	LG	LG	LG	LG	LG	LG	LG	IR	IR	IR	43/39	0/0	2	13/13
Minkah Fitzpatrick	FS	FS	FS	FS	FS	FS	FS	FS	FS	FS	FS	FS	FS	FS	FS	FS	48/43	48/43	0	16/16
Zach Gentry	SI	SI	SI	SI	SI	SI	SI	SI	Р	TE	IR	IR	IR	IR	IR	IR	7/1	0/0	5	2/1
Ulysees Gilbert	SI	SI	SI	Р	SI	Р	SI	IR	IR	IR	IR	IR	Р	Р	IR	IR	11/0	0/0	7	4/0
Derwin Gray	PS	Р	SI	SI	Р	SI	SI	SI	DNP	Р	Р	SI	SI	Р	-	-	5/0	0/0	0	5/0
Joe Haden	LCB	LCB	LCB	LCB	LCB	LCB	LCB	LCB	LCB	LCB	LCB	LCB	SI	LCB	LCB	COVID	146/137	2/2	1	14/14
J.C. Hassenauer	Р	DNP	Р	Р	Р	Р	Р	Р	Р	Р	C	C	Р	LG	Р	C	15/4	14/0	0	15/4
Jerald Hawkins	-	DNP	Р	Р	Р	Р	Р	Р	Р	Р	COVID	Р	Р	Р	Р	Р	19/1	5/0	0	13/0
Cameron Heyward	DT	DT	DT	DT	DT	DT	DT	DT	DT	DT	DT	DT	DT	DT	DT	SI	149/114	47/47	0	15/15
Alex Highsmith	Р	Р	Р	Р	Р	Р	Р	Р	Р	Р	Р	ROLB	ROLB	ROLB	LOLB	ROLB	16/5	16/5	0	16/5
Mike Hilton	Р	СВ	СВ	СВ	Р	SI	SI	SI	SI	Р	СВ	СВ	СВ	Р	Р	Р	59/21	7/0	4	12/6
Devlin Hodges	PS	PS	PS	PS	PS	PS	PS	PS	PS	PS	PS	PS	PS	PS	PS	PS	8/6	0/0	0	0/0
Danny Isidora	-	-	-	-	-	-	-	-	-	-	-	-	-	DNP	DNP	DNP	25/6	0/0	0	1/0

Bold denotes starter and position Р Played DNP Did Not Play SI Sunday Inactive

Reserve/PUP List Active PUP List Reserve/Suspended Reserve/Injured List

COVID

Reserve/Suspended By Commissioner Has not signed franchise tender Reserve/COVID-19 List

IR PS Practice Squad DFR Reserve/Injured; Designated For Return

PUP

APUP

SUS





GAMES	1	2	3	4	5	6	7	8	9	10	11	12	13	14	15	16				15
OHMES	@NYG		HOU	PHI	CLE	@TEN	@BAL	@DAL	CIN	@JAX	BAL	WAS	@BUF	@CIN	IND	@CLE	Career	Consec.	2020 Injury	2020
																	G/S	G/S	Games Missed	G/S
Diontae Johnson	WR	WR	WR	WR	SI	WR	WR	WR	WR	WR	WR	Р	WR	WR	WR	Р	31/24	11/0	1	15/14
Charles Jones	-	-	-	-	-	-	-	-	-	PS	PS	PS	PS	PS	PS	PS	4/0	0/0	0	0/0
Jarron Jones	PS	PS	PS	PS	PS	PS	PS	PS/IR	0/0	0/0	0	0/0								
Christian Kuntz	-	-	-	-	-	-	-	-	-	-	PS	PS	PS	PS	PS	PS	0/0	0/0	0	0/0
Justin Layne	Р	Р	Р	Р	Р	Р	Р	Р	Р	Р	Р	Р	Р	Р	Р	Р	27/0	24/0	0	16/0
Ray-Ray McCloud	Р	Р	Р	WR	Р	Р	Р	Р	Р	Р	WR	Р	Р	Р	Р	Р	33/3	15/0	0	15/2
Daniel McCullers	PS	PS	-	-	-	-	-	-	-	-	-	-	-	-	-	-	73/2	0/0	0	0/0
Vance McDonald	TE	TE	TE	Р	TE	Р	TE	TE	COVID	COVID	TE	TE	TE	TE	TE	TE	101/76	6/6	2	14/12
Anthony McFarland Jr.	SI	DNP	Р	Р	Р	Р	Р	Р	SI	Р	Р	Р	SI	Р	SI	Р	11/0	2/0	1	11/0
Henry Mondeaux	PS	PS	PS	PS	PS	Р	Р	Р	Р	Р	Р	Р	Р	Р	Р	Р	11/0	11/0	0	11/0
Steven Nelson	RCB	RCB	RCB	RCB	RCB	RCB	RCB	RCB	83/68	26/26	0	16/16								
Chukwuma Okorafor	Р	RT	RT	RT	RT	RT	RT	RT	RT	30/18	16/15	0	16/15							
James Pierre	Р	Р	Р	Р	Р	Р	Р	Р	Р	Р	Р	Р	Р	Р	Р	Р	16/0	16/0	0	16/0
Maurkice Pouncey	C	C	C	C	C	C	C	C	C	C	COVID	COVID	C	C	C	SI	134/134	3/3	2	13/13
Kevin Rader	PS	PS	SI	SI	SI	-	-	TE	1/1	1/1	0	1/1								
Curtis Riley	PS	-	-	-	-	-	-	-	-	-	-	-	-	-	-	-	43/19	0/0	0	0/0
Ben Roethlisberger	QB	QB	QB	QB	QB	QB	QB	SI	233/231	15/15	0	15/15								
Mason Rudolph	DNP	DNP	DNP	DNP	Р	DNP	DNP	Р	Р	Р	DNP	DNP	DNP	DNP	DNP	QB	15/9	1/1	0	5/1
Jaylen Samuels	Р	Р	Р	Р	Р	Р	Р	Р	Р	SI	SI	Р	Р	Р	RB	Р	43/5	5/1	2	14/1
Wendell Smallwood	PS	PS	Р	PS	PS	PS	PS	PS	53/12	0/0	0	1/0								
Tegray Scales	-	-	-	-	-	-	-	-	-	-	PS	PS	PS	Р	Р	Р	3/0	3/0	0	3/0
JuJu Smith-Schuster	WR	WR	WR	Р	WR	WR	WR	WR	58/48	18/4	0	16/15								
Benny Snell Jr.	Р	Р	Р	Р	Р	Р	Р	Р	Р	Р	RB	RB	Р	RB	Р	Р	29/5	22/0	0	16/3
Robert Spillane	Р	Р	Р	Р	Р	LILB	LILB	LILB	LILB	LILB	LILB	LILB	IR	IR	IR	IR	20/7	0/0	3	12/7
Cameron Sutton	Р	Р	Р	Р	Р	Р	Р	СВ	СВ	Р	Р	СВ	СВ	Р	СВ	СВ	52/9	35/2	0	15/6
Calvin Taylor	-	-	PS	PS	PS	PS	PS	PS	PS	PS	0/0	0/0	0	0/0						
Stephon Tuitt	DE	DE	COVID	DE	DE	DE	DE	DE	129/74	4/4	0	14/14								
Alejandro Villanueva	LT	LT	LT	LT	LT	LT	LT	LT	96/90	96/90	0	16/16								
Corliss Waitman	PS	PS	PS	PS	PS	PS	PS	PS	0/0	0/0	0	0/0								
Brandon Walton	-	PS	PS	PS	PS	PS	PS	PS	PS	0/0	0/0	0	0/0							
James Washington	WR	Р	Р	Р	WR	Р	Р	WR	WR	Р	Р	WR	Р	WR	WR	WR	45/26	26/4	0	16/8
Derek Watt	Р	Р	Р	SI	Р	SI	DNP	SI	Р	Р	Р	Р	Р	Р	Р	Р	76/17	8/0	3	12/0
T.J. Watt	LOLB	LOLB	LOLB	LOLB	LOLB	LOLB	LOLB	SI	62/62	60/60	0	15/15								
Vince Williams	RILB	RILB	RILB	RILB	COVID	COVID	RILB	RILB	120/68	1/1	0	13/13								
Stefen Wisniewski	RG	IR	IR	IR	IR	IR	IR	-	-	-	-	-	-	-	-	-	135/104	0/0	6	1/1
Cody White	-	-	PS	PS	PS	PS	PS	PS	PS	PS	0/0	0/0	0	0/0						
Ray Wilborn	-	-	-	-	-	PS	PS	PS	PS	-	-	-	-	-	-	-	0/0	0/0	0	0/0
Avery Williamson	-	-	-	-	-	-	-	DNP	Р	Р	Р	Р	LILB	LILB	LILB	LILB	994/85	8/4	0	15/11
Chris Wormley	Р	Р	Р	Р	Р	Р	IR	IR	IR	Р	Р	Р	Р	Р	Р	DT	52/18	7/1	3	13/1
Matthew Wright	-	-	_	_	-	-	-	-	-	-	PS	Р	PS	PS	Р	Р	3/0	2/0	0	3/0

Bold denotes starter and position Played DNP Did Not Play SI Sunday Inactive PS Practice Squad

PUP Reserve/PUP List APUP Active PUP List SUS Reserve/Suspended Reserve/Injured List IR

Reserve/Injured; Designated For Return

COVID

Reserve/Suspended By Commissioner Has not signed franchise tender Reserve/COVID-19 List



DFR



2020 INDIVIDUAL GAME-HIGHS

		STEELERS	
Rushing	No.	Player	Opponent (Date)
Rushes	20	James Conner	CLEVELAND (Oct. 18)
	20	James Conner	at Tennessee (Oct. 25)
Yards	113	Benny Snell Jr.	at New York Giants (Sept. 14)
Long	59	James Conner	DENVER (SEPT. 20)
TDs	1	James Conner	DENVER (SEPT. 20)
	1	James Conner	HOUSTON (SEPT. 27)
	1	James Conner	PHILADELPHIA (OCT. 11)
	1	Chase Claypool	PHILADELPHIA (OCT. 11)
	1	James Conner	CLEVELAND (Oct. 18)
	1	Chase Claypool	CLEVELAND (Oct. 18)
	1	Benny Snell Jr.	CLEVELAND (Oct. 18)
	1	Benny Snell Jr.	at Tennessee (Oct. 25)
	1	James Conner	at Baltimore (Nov. 1)
	1	Benny Snell Jr.	at Jacksonville (Nov. 22)
	1	Benny Snell Jr.	at Cincinnati (Dec. 21)
	1	James Conner	INDIANPOLIS (DEC. 27)
Receiving		-	
Receptions	12	Diontae Johnson	at Jacksonville (Nov. 22)
Yards	116	Diontae Johnson	CINCINNATI (Nov. 15)
Long	84	Chase Claypool	DENVER (SEPT. 20)
TDs	3	Chase Claypool	PHILADELPHIA (OCT. 11)
Passing			
Attempts	53	Ben Roethlisberger	WASHINGTON (DEC.7)
Completions	36	Ben Roethlisberger	BALTIMORE (Dec. 2)
Yards	342	Ben Roethlisberger	INDIANPOLIS (DEC. 27)
Long	84	Ben Roethlisberger	DENVER (SEPT. 20)
TDs	3	Ben Roethlisberger	at New York Giants (Sept. 14)
	3	Ben Roethlisberger	PHILADELPHIA (OCT. 11)
	3	Ben Roethlisberger	at Dallas (Nov. 8)
INTs	3	Ben Roethlisberger	at Tennessee (Oct. 25)
Punt Returns			
Returns	4	Ray-Ray McCloud	CINCINNATI (Nov. 15)
Yards	83	Ray-Ray McCloud	at Tennessee (Oct. 25)
Long	57	Ray-Ray McCloud	at Tennessee (Oct. 25)
TDs	-	-	-
Kickoff Returns		,	
Returns	4	Ray-Ray McCloud	INDIANAPOLIS (DEC. 27)
Yards	64	Ray-Ray McCloud	DENVER (SEPT. 20)
Long	49	Ray-Ray McCloud	DENVER (SEPT. 20)
TDs	-		

		STEELERS	
Punts	No.	Player	Opponent (Date)
Punts	7	Jordan Berry	CINCINNATI (NOV. 15)
Yards	345	Jordan Berry	CINCINNATI (NOV. 15)
Avg.	52.2	Jordan Berry	at Cincinnati (Dec. 21)
Net	47.5	Jordan Berry	at Tennessee (Oct. 25)
Long	62	Jordan Berry	at Dallas (Nov. 8)
1	62	Jordan Berry	CINCINNATI (NOV. 15)
In 20	4	Jordan Berry	CINCINNATI (NOV. 15)
Touchbacks	1	Dustin Colquitt	DENVER (SEPT. 20)
	1	Dustin Colqhitt	CLEVELAND (Oct. 18)
	1	Jordan Berry	CINCINNATI (NOV. 15)
	1	Jordan Berry	at Jacksonville (Nov. 22)
	1	Jordan Berry	at Cincinnati (Dec. 21)
Interceptions			
Interceptions	2	Steven Nelson	PHILADELPHIA (OCT. 11)
	2	Terrell Edmunds	at Jacksonville (Nov. 22)
1	2	Minkah Fitzpatrick	at Jacksonville (Nov. 22)
Long Return	37	Minkah Fitzpatrcik	at Jacksonville (Nov. 22)
TDs	1	Robert Spillane	at Baltimore (Nov. 1)
1	1	Joe Haden	BALTIMORE (Dec. 2)
Tackles			
Total	14	Avery Williamson	INDIANAPOLIS (DEC. 27)
Solo	10	Robert Spillane	at Baltimore (Nov. 1)
Assisted	5	Avery Williamson	INDIANAPOLIS (DEC. 27)
TFLs	3	Vince Williams	DENVER (SEPT. 20)
	3	Vince Williams	at New York Giants (Sept. 14)
	3	T.J. Watt	PHILADELPHIA (OCT. 11)
	3	T.J. Watt	at Tennessee (Oct. 25)
	3	T. J. Watt	at Cincinnati (Dec. 21)
	3	Stephon Tuitt	at Baltimore (Nov. 1)
Sacks	2.5	T.J. Watt	DENVER (SEPT. 20)







2020 INDIVIDUAL GAME-HIGHS

		OPPONENTS	
Rushing	No.	Player	Opponent (Date)
Rushes	20	Derrick Henry	at Tennessee (Oct. 25)
Yards	113	J.K. Dobbins	at Baltimore (Nov. 1)
Long	74	Miles Sanders	PHILADELPHIA (OCT. 11)
TDs	2	Miles Sanders	PHILADELPHIA (OCT. 11)
	2	Jonathan Taylor	INDIANAPOLIS (DEC. 27)
Receiving			,
Receptions	10	Travis Fulgham	PHILADELPHIA (OCT. 11)
	10	J.D. McKissic	WASHINGTON (DEC. 7)
	10	Stefon Diggs	at Buffalo (Dec. 13)
Yards	153	A.J. Brown	at Tennessee (Oct. 25)
Long	73	A.J. Brown	at Tennessee (Oct. 25)
TDs	2	Darius Slayton	at New York Giants (Sept. 14)
Passing		,	, , ,
Attempts	46	Alex Smith	WASHINGTON (Dec. 7)
Completions	26	Daniel Jones	at New York Giants (Sept. 14)
Yards	296	Alex Smith	WASHINGTONG (Dec. 7)
Long	73	Ryan Tannehill	at Tennessee (Oct. 25)
TDs	2	Deshaun Watson	HOUSTON (SEPT. 27)
	2	Jeff Driskel	DENVER (SEPT. 20)
	2	Daniel Jones	at New York Giants (Sept. 14)
	2	Carson Wentz	PHILADELPHIA (OCT. 11)
	2	Ryan Tannehill	at Tennessee (Oct. 25)
	2	Lamar Jackson	at Baltimore (Nov. 1)
INTs	4	Jake Luton	at Jacksonville (Nov. 22)
Punt Returns		Jane Eaton	acoustime (non 22)
Returns	3	Jabrill Peppers	at New York Giants (Sept. 14)
neturis	3	Nyheim Hines	INDIANAPOLIS (DEC. 27)
Yards	73	C.J. Goodwin	at Dallas (Nov. 8)
Long	73	C.J. Goodwin	at Dallas (Nov. 8)
TDs	-	-	at Dalids (Nov. 0)
Kickoff Returns			
Returns	4	D'Ernest Johnson	at Cleveland (Jan. 3)
Yards	107	D'Ernest Johnson	at Cleveland (Jan. 3)
Long	64	Rico Dowdle	at Dallas (Nov. 8)
TDs	04	NICO DOWUIE	at Dallas (NOV. 0)
	-	-	-
Punts	9	Varia Hukar	CINCINNATI (NOV. 15)
Punts		Kevin Huber	CINCINNATI (NOV. 15)
Yards	401	Kevin Huber	CINCINNATI (NOV. 15)
Avg.	54.0	Logan Cooke	at Jacksonville (Nov. 22)
Net	47.5	Logan Cooke	at Jacksonville (Nov. 22)
Long	67	Logan Cooke	at Jacksonville (Nov. 22)
In 20	4	Tress Way	WASHINGTON (Dec. 7)
Touchbacks	1	Logan Cooke	at Jacksonville (Nov. 22)

		OPPONENTS	
Interceptions	No.	Player	Opponent (Date)
Interceptions	1	Justin Simmons	DENVER (SEPT. 20)
	1	Dane Cruikshank	at Tennessee (Oct. 25)
	1	Jayon Brown	at Tennessee (Oct. 25)
	1	Amani Hooker	at Tennessee (Oct. 25)
	1	Daniel Thomas	at Jacksonville (Nov. 22)
	1	Jon Bostic	WASHINGTON (DEC.7)
	1	Taron Johsnon	at Buffalo (Dec. 13)
	1	Levi Wallace	at Buffalo (Dec. 13)
	1	Mackensie Alexander	at Cincinnati (Dec. 21)
	1	M.J. Stewart Jr.	at Cleveland (Jan. 3)
Long Return	51	Taron Johnson	at Buffalo (Dec. 13)
TDs	1	Taron Johnson	at Buffalo (Dec. 13)
Tackles			
Total	13	Joe Schobert	at Jacksonville (Nov. 22)
	13	Chuck Clark	BALTIMORE (Dec. 2)
Solo	8	Benardrick McKinney	HOUSTON (SEPT. 27)
	8	Zach Cunningham	HOUSTON (SEPT. 27)
	8	Blake Martinez	at New York Giants (Sept. 14)
	8	Joe Schobert	at Jacksonville (Nov. 22)
	8	Jordan Phillips	at Cleveland (Jan. 3)
Assisted	8	Chuck Clark	BALTIMORE (DEC. 2)
TFLs	2	Leonard Williams	at New York Giants (Sept. 14)
	2	Tony Brown	CINCINNATI (NOV. 15)
	2	Daron Payne	WASHINGTON (DEC. 7)
	2	Olivier Vernon	at Cleveland (Jan. 3)
Sacks	1.0	Carlos Watkins	HOUSTON (SEPT. 27)
	1.0	Charles Omenihu	HOUSTON (SEPT. 27)
	1.0	Mike Purcell	DENVER (SEPT. 20)
	1.0	Leonard Williams	at New York Giants (Sept. 14)
	1.0	Dexter Lawrence	at New York Giants (Sept. 14)
	1.0	Myles Garrett	CLEVELAND (Oct. 18)
	1.0	Khari Willis	INDIANAPOLIS (DEC. 27)
	1.0	Olivier Vernon	at Cleveland (Jan. 3)

www.steelers.com
y @Steelers
 y @Steelers
 Q @Steelers
 Q @Steelers



						Ç	TEELER	5							
Opponent (Date)	Drives	TD	FG	Missed FG	Blkd. FG	Punt	Blkd. Punt	Downs	Fum.	Int.	Safety	Time	Pts.	Scoring Effic.	1st Drive
at N.Y. Giants (Sept. 14)	10	3	2	0	0	4	0	0	1	0	0	31:44	26	50.0 %	Punt
DENVER (Sept. 20)	14	3	1	0	0	5	0	1	1	1	0	29:29	26	28.6%	Punt
HOUSTON (Sept. 27)	11	3	2	0	0	4	0	0	0	0	0	36:51	28	45.4%	FG
PHILADELPHIA (Oct. 11)	10	5	1	0	0	2	0	0	1	0	0	34:43	38	60.0%	Punt
CLEVELAND (Oct. 18)	12	4	1	0	0	5	0	0	0	0	0	34:06	38	41.7%	FG
at Tennessee (Oct. 25)	11	3	2	0	0	2	0	0	0	3	0	36:37	27	45.5%	TD
at Baltimore (Nov. 1)	10	3	0	0	0	6	0	0	1	0	0	24:38	28	30.%	Fumble
at Dallas (Nov. 8)	11	3	2	0	0	4	0	2	0	0	0	26:36	24	45.5%	Punt
CINCINNATI (Nov. 15)	14	4	3	0	0	7	0	0	0	0	0	30:28	36	50.0%	Punt
at Jacksonville (Nov. 22)	13	3	2	1	0	5	0	0	0	1	0	36:29	27	38.5%	Missed FG
BALTIMORE (Dec. 2)	10	1	2	0	0	4	0	1	0	1	0	33:39	19	30.0%	Punt
WASHINGTON (Dec. 7)	14	2	1	0	0	6	0	2	0	1	0	29:34	17	21.4%	Punt
at Buffalo (Dec. 13)	13	2	0	0	0	8	0	0	0	2	0	24:45	15	15.4%	Punt
at Cincinnati (Dec. 21)	14	2	1	0	0	6	0	1	2	1	0	27:57	17	21.4%	Punt
INDIANAPOLIS (Dec. 27)	13	4	0	0	0	6	0	1	1	0	0	27:32	28	30.8%	Punt
at Cleveland (Jan. 3)	9	2	3	0	0	3	0	0	0	1	0	27:50	22	55.6%	Punt
						0	PPONENT	'S							
Opponent (Date)	Drives	TD	FG	Missed FG	Blkd. FG	Punt	Blkd. Punt	Downs	Fum.	Int.	Safety	Time	Pts.	Scoring Effic.	1st Drive
at N.Y. Giants (Sept. 14)	11	1	1	0	0	5	0	0	0	2	0	28:16	10	18.2%	Punt
DENVER (Sept. 20)	13	2	2	1	0	4	0	1	1	1	1	30:31	21	30.7%	Punt
HOUSTON (Sept. 27)	10	3	0	0	0	6	0	0	0	1	0	23:09	21	30.0%	Punt
PHILADELPHIA (Oct. 11)	10	4	0	1	0	2	0	0	0	2	0	25:17	29	40.0%	Punt
CLEVELAND (Oct. 18)	12	1	0	0	0	6	0	3	0	2	0	25:54	7	8.3%	Int
at Tennessee (Oct. 25)	10	3	1	1	0	4	0	1	0	0	0	23:23	24	40.0%	Punt
at Baltimore (Nov. 1)	12	3	1	0	0	3	0	0	2	2	0	35:22	24	33.3%	Int
at Dallas (Nov. 8)	11	1	4	0	0	2	0	0	1	1	0	33:24	19	45.5%	FG
CINCINNATI (Nov. 15)	14	1	1	0	0	9	0	1	1	0	0	29:32	10	28.0%	Punt
at Jacksonville (Nov. 22)	12	0	1	0	0	6	0	1	0	4	0	23:31	3	8.3%	FG
BALTIMORE (Dec. 2)	12	2	0	0	0	7	0	0	1	1	0	26:21	14	16.7%	Punt
WASHINGTON (Dec. 7)	13	2	3	0	0	7	0	1	0	0	0	30:26	23	38.5%	Punt
at Buffalo (Dec. 13)	12	2	2	0	0	5	0	0	1	1	0	35:15	26	33.3%	Punt
at Cincinnati (Dec. 21)	14	3	2	1	0	7	0	0	0	0	0	32:03	27	35.7%	Punt
INDIANAPOLIS (Dec. 27)	12	3	1	0	0	6	0	1		1	0	32:28	24	33.3%	TD
at Cleveland (Jan. 3)	10	3	1	0	0	2	0	2	0	0	0	32:10	24	40.0%	TD



2020 SCORING DRIVES

			STEEL	ERS					
Opponent	Obtained	Scoring Play	Plays	Yards	Drive Time	Score	Score	Qtr	Time Remaining
at N.Y. Giants	Punt	C.Boswell 41-yard field goal	13	59	6:11	FG	3-3	1	0:49
at N.Y. Giants	Interception	J.Smith-Schuster 10-yard pass from B.Roethlisberger	6	36	3:34	TD	10-9	2	9:01
at N.Y. Giants	Punt	J.Washington 13-yard pass from B.Roethlisberger	8	78	1:25	TD	10-16	2	0:07
at N.Y. Giants	Interception	Boswell 36-yard field goal	9	62	3:58	FG	10-19	4	14:19
at N.Y. Giants	Punt	J.Smith-Schuster 8-yard pass from B.Roethlisberger	11	75	7:00	TD	10-26	4	5:32
DENVER	Fumble	Conner 2-yard rush	9	59	3:19	TD	0-7	1	4:23
DENVER	Punt	Claypool 84-yard pass from Roethlisberger	1	84	0:11	TD	3-14	2	6:23
DENVER	Interception	Boswell 21-yard field goal	4	8	1:19	FG	3-17	2	0:39
DENVER	Kickoff	Johnson 28-yard pass from Roethlisberger	9	75	4:41	TD	14-24	4	11:26
HOUSTON	Punt	Boswell 33-yard field goal	11	53	5:11	FG	0-3	1	8:56
HOUSTON	Kickoff	Ebron 10-yard pass from Roethlisberger	12	84	6:27	TD	14-10	2	5:05
HOUSTON	Punt	Smith-Schuster 26-yard pass from Roethlisberger	7	63	1:24	TD	14-17	2	1:14
HOUSTON	Kickoff	Boswell 26-yard field goal	12	38	5:06	FG	21-20	3	9:54
HOUSTON	Interception	Conner 12-yard run	12	79	7:03	TD	21-28	4	6:54
PHILADLEPHIA	Punt	Claypool 2-yard run	14	62	7:07	TD	0-7	1	1:04
PHILADLEPHIA	Kickoff	Claypool 32-yard pass from Roethlisberger	7	75	3:18	TD	7-14	2	11:49
PHILADLEPHIA	Kickoff	Boswell 41-yard field goal	8	52	4:20	FG	14-17	2	4:20
PHILADLEPHIA	Kickoff	Claypool 5-yard pass from Roethlisberger	6	75	1:59	TD	14-17	3	13:01
PHILADLEPHIA	Interception	Conner 1-yard run	4	23	2:12	TD	14-31	3	10:32
PHILADLEPHIA	Missed FG	Claypool 35-yard pass from Roethlisberger	4	53	0:19	TD	29-38	4	2:59
CLEVELAND	Kickoff	,, , ,	11	58	4:25	FG	0-3	1	
		Boswell 35-yard field goal	11	36	4.23	TD		1	10:35
LEVELAND	Interception	Minkah Fitzpatrick 33-yard return	7		2.27	-	10-0	1	10.20
CLEVELAND	Punt	Conner 3-yard run	l'	88	3:37	TD	0-17	2	10:28
CLEVELAND	Interception	Washington 28-yard pass from Roethlisberger	4	50	1:58	TD	0-24	2	5:43
CLEVELAND	Downs	Claypool 3-yard run	8	28	5:03	TD	7-31	3	0:52
CLEVELAND	Downs	Snell Jr. 1-yard run	9	55	5:35	TD	7-38	4	8:08
TENNESSEE	Kickoff	Johnson 11-yard pass from Roethlisberger	16	75	9:18	TD	0-7	1	5:42
TENNESSEE	Punt	Snell 1-yard run	13	61	7:05	TD	0-14	2	12:16
TENNESSEE	Kickoff	Boswell 38-yard field goal	7	55	2:36	FG	7-17	2	2:50
TENNESSEE	Punt	Johnson 9-yard pass from Roethlisberger	3	17	0:43	TD	7-24	2	0:52
TENNESSEE	Punt	Boswell 30-yard field goal	7	54	2:53	FG	7-27	3	10:26
BALTIMORE	Interception	Robert Spillane 33-yard return				TD	7-0	1	
BALTIMORE	Interception	Ebron 18-yard pass from Roethlisberger	2	21	0:43	TD	14-17	3	13:21
BALTIMORE	Punt	Conner 1-yard run	10	77	6:10	TD	21-17	3	5:38
BALTIMORE	Kickoff	Claypool 8-yard pass from Roethlisberger	8	80	4:27	TD	28-24	4	7:29
at Dallas	Kickoff	Washington 17-yard pass from Roethlisberger	9	75	2:36	TD	6-13	2	1:10
at Dallas	Fumble	Boswell 59-yard field goal	4	-2	0:52	FG	9-13	2	0:00
at Dallas	Kickoff	Smith-Schuster 31-yard pass from Roethlisberger	6	75	2:22	TD	15-19	4	14:51
at Dallas	Interception	Boswell 43-yard field goal	11	75	4:34	FG	18-19	4	7:11
at Dallas	Punt	Ebron 8-yard pass from Roethlisberger	6	79	1″57	TD	24-19	4	2:14
CINCINATTI	Fumble	Boswell 41-yard field goal	4	9	2:01	FG	3-0	1	11:23
CINCINATTI	Punt	Boswell 30-yard field goal	6	34	2:25	FG	6-0	1	4:50
INCINATTI	Punt	Johnson 12-yard pass from Roethlisberger	3	74	1:01	TD	12-0	1	1:51
INCINATTI	Kickoff	Smith-Schuster 8-yard pass from Roethlisberger	7	78	3:14	TD	19-7	2	7:23
INCINATTI	Punt	Boswell 45-yard field goal	8	57	2:20	FG	22-7	2	1:48
INCINATTI	Punt	Claypool 11-yard pass from Roethlisberger	12	67	4:12	TD	29-7	3	4:22
INCINATTI	Punt	Claypool 5-yard pass from Roethlisberger	5	15	2:4`	TD	36-7	4	10:31
nt Jacksonville	Punt	Boswell 44-yard field goal	9	50	4:15	FG	3-3	2	10:45
at Jacksonville	Punt	Claypool 31-yard pass from Roethlisberger	6	71	2:49	TD	10-3	2	7:00
t Jacksonville	Interception	Snell 1-yard rush	7	61	2:13	TD	17-3	2	0:44
at Jacksonville	Punt	Boswell 47-yard field goal	9	45	3:50	FG	20-3	4	10:21
at Jacksonville	Touchdown	Ebron 20-yard pass from Roethlisberger	4	50	1:52	TD	27-3	4	6:40







2020 SCORING DRIVES

STEELERS													
Opponent	Obtained	Scoring Play	Plays	Yards	Drive Time	Score	Score	Qtr	Time Remaining				
BALTIMORE	Kickoff	Boswell 25-yard field goal	12	73	5:17	FG	9-7	2	11:50				
BALTIMORE	Punt	Boswell 27-yard field goal	13	65	5:14	FG	12-7	2	4:27				
BALTIMORE	Punt	Smith-Schuster 1-yard pass from Roethlisberger	12	61	4:52	TD	19-7	4	13:20				
WASHINGTON	Punt	Johnson 3-yard pass from Roethlisberger	14	72	6:16	TD	7-0	2	10:33				
WASHINGTON	Punt	Washington 50-yard pass from Roethlisberger	1	50	0:09	TD	14-0	2	3:54				
WASHINGTON	Punt	Wright 37-yard field goal	11	63	4:23	FG	17-10	4	14:57				
at Buffalo	Fumble	Washington 19-yard pass from Roethlisberger	3	30	1:15	TD	7-0	2	8:21				
at Buffalo	Punt	Smith-Schuster 3-yard pass from Roethlisberger	10	81	4:38	TD	15-26	4	12:18				
at Cincinnati	Punt	Johnson 23-yard pass from Roethlisberger	4	67	1:27	TD	7-17	3	12:07				
at Cincinnati	Punt	Boswell 25-yard field goal	10	67	5:00	FG	10-17	3	5:27				
at Cincinnati	Kickoff	Snell 1-yard run	12	75	5:49	TD	17-24	4	5:32				
INDIANAPOLIS	Fumble	Conner 1-yard run	3	3	0:50	TD	7-7	2	13:47				
INDIANAPOLIS	Punt	Johnson 39-yard pass from Roethlisberger	1	39	0:07	TD	14-24	3	3:16				
INDIANAPOLIS	Punt	Ebron 5-yard pass fro from Roethlisberger	5	74	1:51	TD	21-24	4	14:52				
INDIANAPOLIS	Punt	Smith-Schuster pass from Roethlisberger	10	84	4:28	TD	28-24	4	7:38				
at Cleveland	Kickoff	Wright 29-yard field goal	11	66	5:35	FG	3-10	2	4:10				
at Cleveland	Punt	Wright 46-yard field goal	8	48	1:18	FG	6-10	2	1:07				
at Cleveland	Punt	Wright 46-yard field goal	7	52	2:51	FG	9-10	3	8:29				
at Cleveland	Kickoff	Claypool 28-yard pass from Rudolph	13	75	4:50	TD	16-24	4	10:07				
at Cleveland	Downs	Smith-Schuster 2-yard pass from Rudolph	7	65	2:14	TD	22-24	4	1:23				



2020 OPPONENT SCORING DRIVES

			OPPONE	NTS					
Opponent	Obtained	Scoring Play	Plays	Yards	Drive Time	Score	Score	Qtr	Time Remaining
at N.Y. Giants	Muffed Punt	Gano 21-yard field goal	4	1	0:50	FG	0-3	1	10:34
at N.Y. Giants	Kickoff	Slayton 41-yard pass from D.Jones	6	75	2:04	TD	3-10	2	13:45
at N.Y. Giants	Kickoff	Slayton 7-yard pass from D.Jones	13	75	3:31	TD	26-16	4	1:52
DENVER	Punt	McManus 49-yard Field Goal	5	5	2:53	FG	7-3	2	12:07
DENVER	Interception	McManus 49-yard Field Goal	10	31	3:50	FG	6-17	3	8:00
DENVER	Downs	Fant 20-yard pass from Driskel	6	65	2:47	TD	14-17	3	1:07
DENVER	Fumble	Gordon 16-yard pass from Driskel	6	54	1:58	TD	21-26	4	7:43
HOUSTON	Kickoff	Cobb 28-yard pass from Watson	7	74	2:54	TD	3-7	1	6:01
HOUSTON	Punt	Johnson 2-yard run	9	54	3:58	TD	3-14	2	1 1:32
HOUSTON	Kickoff	Fuller 14-yard pass from Watson	5	75	0:50	TD	17-21	2	0:24
PHILADELPHIA	Kickoff	Sanders 74-yard rush	3	75	0:57	TD	7-7	1	1:04
PHILADELPHIA	Kickoff	Sanders 1-yard rush	10	61	5:32	TD	14-14	2	11:49
PHILADELPHIA	Kickoff	Ward 8-yard pass from Wentz	7	49	4:34	TD	31-22	3	1:54
PHILADELPHIA	Punt	Fulgham 4-yard pass from Wentz	10	85	5:27	TD	31-29	4	6:19
CLEVELAND	Kickoff	Higgins 13-yard pass from Mayfield	9	75	4:42	TD	7-24	2	1:01
TENNESSEE	Kickoff	Davis 4-yard pass from Tannehill	12	75	6:50	TD	7-14	2	5:26
TENNESSEE	Kickoff	Brown 73-yard pass from Tannehill	2	75	0:50	TD	14-27	3	9:36
TENNESSEE	Interception	Gostkowski 51-yard field goal	4	-3	0:49	FG	17-27	3	2:55
TENNESSEE	Punt	Henry 1-yard run	12	70	5:25	TD	24-27	4	10:13
at Baltimore	Kickoff	Boykin 6-yard pass from Jackson	9	75	5:22	TD	7-7	1	8:44
at Baltimore	Punt	Edwards 1-yard run	9	80	5:18	TD	14-7	2	7:24
at Baltimore	Punt	Tucker 51-yard field goal	15	59	3:44	FG	17-7	2	0:00
at Baltimore	Punt	Brown 3-yard pass from Jackson	8	53	3:58	TD	24-21	4	11:56
at Dallas	Punt	Zuerlein 38-yard field goal	12	65	6:47	FG	3-0	1	3:55
at Dallas	Downs	Lamb 20-yard pass from Gilbert	8	65	3:41	TD	10-0	2	7:45
at Dallas	Punt	Zuerlein 44-yard field goal	4	5	2:15	FG	13-0	2	3:46
at Dallas	Kickoff	Zuerlein 45-yard field goal	11	50	4:43	FG	16-9	3	10:17
at Dallas	Punt	Zuerlein 39-yard field goal	12	53	6:26	FG	19-9	3	2:13
CINCINATTI	Punt	Higgins 2-yard pass from Burrow	8	90	3:21	TD	7-12	2	10:37
CINCINATTI	Kickoff	Bullock 37-yard field goal	10	56	5:26	FG	10-36	4	5:05
at Jacksonville	Kickoff	McLaughlin 41-yard field goal	9	52	4:03	FG	3-0	1	10:57
BALTIMORE	Fumble	Edwards 1-yard run	4	16	2:24	TD	7-6	1	2:07
BALTIMORE	Punt	Brown 70-yard pass from McSorley	2	84	0:32	TD	14-19	4	2:58
WASHINGTON	Punt	Hopkins 49-yard field goal	6	28	0:49	FG	3-14	2	0:01
WASHINGTON	Kickoff	Barber 1-yard run	14	82	6:44	TD	10-14	3	8:16
WASHINGTON	Punt	Thomas 15-yard pass from Smith	8	53	3:14	TD	17-17	4	9:09
WASHINGTON	Downs	Hopkins 45-yard field goal	9	45	2:49	FG	20-17	4	2:04
WASHINGTON	Interception	Hopkins 45-yard field goal	4	-2	1:42	FG	23-17	4	0:17
at Buffalo	Punt	Bass 34-yard field goal	9	58	1:42	FG	9-7	2	1:42
at Buffalo	Kickoff	Diggs 19-yard pass from Allen	8	68	4:37	TD	16-7	3	10:23
at Buffalo	Punt	Davis 13-yard pass from Allen	4	57	2:05	TD	23-7	3	7:02
at Buffalo	Kickoff	Bass 23-yard field goal	11	61	4:11	FG	26-15	4	8:07
at Cincinnati	Fumble	Seibert 34-yard field goal	6	9	4:04	FG	3-0	1	5:12
at Cincinnati	Fumble	Bernard 4-yard run	7	38	3:44	TD	10-0	2	12:05
at Cincinnati	Interception	Bernard 14-yard pass from Finley	3	26	1:32	TD	17-0	2	4:20
at Cincinnati	Punt	Finley 23-yard run	9	75	5:54	TD	24-10	4	11:21
at Cincinnati	Downs	Seibert 33-yard field goal	4	9	1:40	FG	27-17	4	0:12

www.steelers.com
y @Steelers
 y @Steelers
 Q @Steelers
 Q @Steelers



2020 OPPONENT SCORING DRIVES

OPPONENTS CONTRACTOR OF THE PROPERTY OF THE PR									
Opponent	Obtained	Scoring Play	Plays	Yards	Drive Time	Score	Score	Qtr	Time Remaining
INDIANAPOLIS	Punt	Taylor 6-yard run	9	70	4:45	TD	7-0	1	9:48
INDIANAPOLIS	Kickoff	Taylor 1-yard run	12	85	7:12	TD	14-7	2	6:35
INDIANAPOLIS	Punt	Pascal 42-yard pass from Rivers	2	43	0:48	TD	21-7	2	4:02
INDIANAPOLIS	Kickoff	Blankenship 28-yard field goal	10	60	5:37	FG	24-7	3	9:23
at Cleveland	Punt	Chubb 47-yard run	6	85	2:41	TD	0-7	1	9:29
at Cleveland	Punt	Parkey 23-yard field goal	10	70	4:20	FG	0-10	2	9:45
at Cleveland	Kickoff	Hooper 2-yard pass from Mayfield	8	76	4:41	TD	9-17	3	3:48
at Cleveland	Interception	Landry 3-yard run	4	20	1:34	TD	9-24	4	14:57

y @Steelers
 y @Steelers
 Q @Steelers
 Q @Steelers



2020 THIRD/FOURTH DOWN CONVERSIONS

			THIRD D	IOWN		FOURTH DOWN			
Date	Opponent	Made	Att.	Pct.	Made	Att.	Pct.		
Sept. 14	STEELERS	8	15	53.0%	1	1	100.0%		
	at New York Giants	8	15	53.0%	1	1	100.0%		
Sept. 20	STEELERS	2	12	16.7%	1	2	50.0%		
	vs. Denver	5	15	33.3%	0	2	0.0%		
Sept. 27	STEELERS	8	18	44.0%	2	2	100.0%		
	vs.Houston	5	12	42.0%	0	0	0.0%		
Oct. 4	BYE								
Oct. 11	STEELERS	11	15	73.3%	0	0	0.0%		
OCI. 11	vs. Philadelphia	10	14	71.4%	0	1	0.0%		
	vs. Pillaueipilla	10	14	71.4%	0	I	0.0%		
Oct. 18	STEELERS	5	14	35.7%	2	2	100.0%		
	vs. Cleveland	1	12	8.3%	0	3	0.0%		
Oct. 25	STEELERS	13	18	72.2%	0	0	0.0%		
	at Tennessee	5	13	38.5%	0	1	0.0%		
Nov. 1	STEELERS	3	9	33.3%	0	0	0.0%		
	at Baltimore	8	15	53.3%	1	2	50.0%		
Nov. 8	STEELERS	5	13	38.5%	0	2	0.0%		
	at Dallas	8	17	47.1%	0	1	0.0%		
	at Builds			,			0.070		
Nov.15	STEELERS	6	16	37.5%	0	0	0.0%		
	vs. Cincinnati	0	13	0.0%	2	3	66.7%		
Nov. 22	CTEFLEDC	7	17	41.20/	1	1	100.00/		
Nov. 22	STEELERS		17	41.2%	1	1	100.0%		
	at Jacksonville	4	13	30.8%	0	I	0.0%		
Dec. 2	STEELERS	3	13	23.1%	0	2	0.0%		
	vs. Baltimore	6	14	42.9%	1	1	100.0%		
Dec. 7	STEELERS	6	15	40.0%	0	2	0.0%		
	vs. Washington	4	17	23.5%	0	1	0.0%		
Dec.13	STEELERS	1	10	10.0%	0	0	0.0%		
עננ. ו	at Buffalo	7	14	50.0%	0	0	0.0%		
	at buildio	/	IT	30.070	0		0.070		
Dec. 21	STEELERS	4	16	25.0%	1	2	50.0%		
	at Cincinnati	4	14	28.6%	0	0	0.0%		
Dec. 27	STEELERS	4	11	36.4%	0	1	0.0%		
	vs. Indianapolis	5	13	38.5%	0	1	0.0%		
lan 2	STEELERS	0	17	47.1%	2	2	100.0%		
Jan. 3	at Cleveland	8			2	2	0.0%		
	at Cieveidila	6	12	50.0%	0	2	0.0%		

y @Steelers
 y @SteelersPRDept
 f /Steelers
 Q @Steelers
 ♣ @Steelers







	I. PASSI	T		
Yards	Туре	TD	Player(s)	Opponent
84	Pass	Yes	Ben Roethlisberger to Chase Claypool	DENVER (9/20)
58	Run	No	James Conner	DENVER (9/20)
58	Run	No	Ray-Ray McCloud	PHILADELPHIA (10/11)
57	PR	No	Ray-Ray McCloud	at Tennessee (10/25)
50	Pass	Yes	Ben Roethlisberger to James Washington	Washington (12/7)
49	KR	No	Ray-Ray McCloud	DENVER (9/20)
47	Pass	No	Mason Rudolph to Diontae Johnson	at Cleveland (1/3)
46	Pass	No	Ben Roethlisberger to Diontae Johnson	CINCINATI (11/15)
42	Pass	No	Ben Roethlisberger to Diontae Johnson	at Dallas (11/8)
41	Pass	No	Mason Rudolph to Chase Claypool	at Cleveland (1/3)
41	Pass	No	Mason Rudolph to Diontae Johnson	at Cleveland (1/3)
39	Pass	No	Ben Roethlisberger to Chase Claypool	at N.Y. Giants (9/14)
39	Pass	Yes	Ben Roethlisberger to Diontae Johnson	INDIANAPOLIS (12/27)
37	Pass	No	Ben Roethlisberger to Chase Claypool	at Cincinnati (12/21)
36	Pass	No	Ben Roethlisberger to Chase Claypool	CLEVELAND (10/11)
35	Pass	Yes	Ben Roethlisberger to Chase Claypool	PHILADELPHIA (10/11)
34	Pass	No	Ben Roethlisberger to Chase Claypool	INDIANAPOLIS (12/27)
33	KR	No	Ray-Ray McCloud	at N.Y. Giants (9/14)
32	Pass	Yes	Ben Roethlisberger to Chase Claypool	PHILADELPHIA (10/11
31	Pass	Yes	Ben Roethlisberger to JuJu Smith-Schuster	at Dallas (11/8)
31	Pass	Yes	Ben Roethlisberger to Chase Claypool	at Jacksonville (11/22)
30	Run	No	Benny Snell Jr.	at N.Y. Giants (9/14)
30	Pass	No	Ben Roethlisberger to James Washington	WASHINGTON (12/7)
30	Pass	No	Ben Roethlisberger to Chase Claypool	WASHINGTON (12/7)
29	KR	No	Ray-Ray McCloud	at Dallas (11/8)
29	Run	No	Benny Snell Jr.	at Cincinnati (12/21)
28	Pass	Yes	Mason Rudolph to Chase Claypool	at Cleveland (1/3)
28	Pass	Yes	Ben Roethlisberger to Diontae Johnson	DENVER (9/20)
28	Pass	Yes	Ben Roethlisberger to James Washington	CLEVELAND (10/11)
28	KR	No	Ray-Ray McCloud	CLEVELAND (10/11)
28	Pass	No	Ben Roethlisberger to JuJu Smith-Schuster	at Tennessee (10/25)
28	KR	No	Ray-Ray McCloud	INDIANAPOLIS (12/27)
27	Pass	No	Ben Roethlisberger to James Washington	CLEVELAND (10/11)
27	Pass	No	Ben Roethlisberger to Eric Ebron	BALTIMORE (12/2)
26	Pass	No	Mason Rudolph to JuJu Smith-Schuster	at Cleveland (1/3)
26	KR	No	Ray-Ray McCloud	at Baltimore (11/1)
25	Run	No	James Conner	PHILADELPHIA (10/11)
25	Run	No	James Conner	HOUSTON (9/27)
25	Run	No	James Conner	at Jacksonville (11/22)
25	Pass	Yes	Ben Roethlisberger to JuJu Smith-Schuster	INDIANAPOLIS (12/27)
24	Run	No	James Conner	at Tennessee (10/25)
21	Run	No	Benny Snell Jr.	at N.Y. Giants (9/14)
20	Run	No	Anthony McFarland Jr.	HOUSTON (9/27)
18	PR	No	Diontae Johnson	DENVER (9/20)
18	Run	No	James Conner	at Baltimore (11/1)
17	PR	No	Ray-Ray McCloud	CLEVELAND (10/11)
17	Run	No	James Conner	at Jacksonville (11/22)

	BIG RUN PLAYS							
	MIN. 15 YARDS							
Yards	Туре	TD	Player(s)	Opponent				
58	Run	No	James Conner	DENVER (9/20)				
58	Run	No	Ray-Ray McCloud	PHILADELPHIA (10/11)				
30	Run	No	Benny Snell Jr.	at N.Y. Giants (9/14)				
29	Run	No	Benny Snell Jr.	at Cincinnati (12/21)				
25	Run	No	James Conner	PHILADELPHIA (10/11)				
25	Run	No	James Conner	HOUSTON (9/27)				
25	Run	No	James Conner	at Jacksonville (11/22)				
24	Run	No	James Conner	at Tennessee (10/25)				
21	Run	No	Benny Snell Jr.	at N.Y. Giants (9/14)				
20	Run	No	Anthony McFarland Jr.	HOUSTON (9/27)				
18	Run	No	James Conner	at Baltimore (11/1)				
17	Run	No	James Conner	at Jacksonville (11/22)				
16	Run	No	James Conner	CINCINNATI (11/16)				
	BIG PASS PLAYS							

	MIN. 25 YARDS							
Yards	Туре	TD	Player(s)	Opponent				
84	Pass	Yes	Ben Roethlisberger to Chase Claypool	DENVER (9/20)				
50	Pass	Yes	Ben Roethlisberger to James Washington	Washington (12/7)				
47	Pass	No	Mason Rudolph to Diontae Johnson	at Cleveland (1/3)				
46	Pass	No	Ben Roethlisberger to Diontae Johnson	CINCINATI (11/15)				
42	Pass	No	Ben Roethlisberger to Diontae Johnson	at Dallas (11/8)				
41	Pass	No	Mason Rudolph to Chase Claypool	at Cleveland (1/3)				
41	Pass	No	Mason Rudolph to Diontae Johnson	at Cleveland (1/3)				
39	Pass	No	Ben Roethlisberger to Chase Claypool	at N.Y. Giants (9/14)				
37	Pass	No	Ben Roethlisberger to Chase Claypool	at Cincinnati (12/21)				
36	Pass	No	Ben Roethlisberger to Chase Claypool	CLEVELAND (10/11)				
35	Pass	Yes	Ben Roethlisberger to Chase Claypool	PHILADELPHIA (10/11)				
34	Pass	No	Ben Roethlisberger to Chase Claypool	INDIANAPOLIS (12/27)				
32	Yes	Yes	Ben Roethlisberger to Chase Claypool	PHILADELPHIA (10/11)				
31	Pass	Yes	Ben Roethlisberger to JuJu Smith-Schuster	at Dallas (11/8)				
31	Pass	Yes	Ben Roethlisberger to Chase Claypool	at Jacksonville (11/22)				
30	Pass	No	Ben Roethlisberger to James Washington	WASHINGTON (12/7)				
30	Pass	No	Ben Roethlisberger to Chase Claypool	WASHINGTON (12/7)				
27	Pass	No	Ben Roethlisberger to Eric Ebron	BALTIMORE (12/2)				
28	Pass	Yes	Mason Rudolph to Chase Claypool	at Cleveland (1/3)				
28	Pass	Yes	Ben Roethlisberger to Diontae Johnson	DENVER (9/20)				
28	Pass	Yes	Ben Roethlisberger to James Washington	CLEVELAND (10/11)				
28	Pass	No	Ben Roethlisberger to JuJu Smith-Schuster	at Tennessee (10/25)				
27	Pass	No	Ben Roethlisberger to James Washington	CLEVELAND (10/11)				
26	Pass	Yes	Ben Roethlisberger to JuJu Smith-Schuster	HOUSTON (9/27)				
25	Pass	Yes	Ben Roethlisberger to JuJu Smith-Schuster	INDIANAPOLIS (12/27)				



BIG PUNT RETURN PLAYS MIN. 15 YARDS Yards Type TD Player(s) **Opponent** 57 PR No Ray-Ray McCloud at Tennessee (10/25) 18 PR No Diontae Johnson DENVER (9/20) 17 PR CLEVELAND (10/11) No Ray-Ray McCloud

17	111	110	nay nay weeroud	CLLVLL/IIID (10/11)				
		BI	G KICKOFF RETURN PLAYS					
	MIN. 25 YARDS							
Yards	Туре	TD	Player(s)	Opponent				
49	KR	No	Ray-Ray McCloud	DENVER (9/20)				
33	KR	No	Ray-Ray McCloud	at N.Y. Giants (9/14)				
29	KR	No	Ray-Ray McCloud	at Dallas (11/8)				
28	KR	No	Ray-Ray McCloud	CLEVELAND (10/11)				
28	KR	No	Ray-Ray McCloud	HOUSTON (9/27)				
28	KR	No	Ray-Ray McCloud	INDIANAPOLIS (12/27)				
26	KR	No	Ray-Ray McCloud	at Baltimore (11/1)				



	וככא ו	NO/ KIC	KOFF RETURNS 25 YARDS; RUNS/PUNT	METORNO IO IANDO
Yards	Туре	TD	Player(s)	Opponent
74	Run	Yes	Miles Sanders	PHILADELPHIA (10/11)
73	Pass	Yes	Ryan Tannehill to A.J. Brown	at Tennessee (10/25)
73	PR	No	C.J. Goodwin	at Dallas (11/8)
70	Pass	Yes	Trace McSorley to Marquise Brown	BALTIMORE (12/2)
64	KR	No	Rico Dowdle	at Dallas (11/8)
54	Pass	No	Joe Burrow to Tee Higgins	CINCINNATI (11/15)
47	Run	Yes	Nick Chubb	at Cleveland (1/3)
42	Pass	Yes	Phillip Rivers to Zach Pascal	INDIANAPOLIS (12/27)
42	Pass	No	Baker Mayfield to Rashard HIggins	at Cleveland (1/3)
41	Pass	Yes	Daniel Jones to Darius Slayton	at N.Y. Giants (9/14)
39	Pass	No	Lamar Jackson to Devin Duvernay	at Baltimore (11/1)
39	Run	No	Shawn Williams	CINCINNATI (11/15)
39	Run	No	Robert Griffin III	BALTIMORE (12/2)
38	Pass	No	Daniel Jones to Saquon Barkley	at N.Y. Giants (9/14)
37	Pass	No	Carson Wentz to J.J. Arcega–Whiteside	PHILADELPHIA (10/11
36	Pass	No	Baker Mayfield to Austin Hooper	CLEVELAND (10/18)
35	KR	No	Andre Roberts	at Buffalo (12/13)
34	Pass	No	Lamar Jackson to Willie Snead	at Baltimore (11/1)
34	Pass	No	Deshaun Watson to Randall Cobb	HOUSTON (9/27)
32	Pass	No	Lamar Jackson to Willie Snead	at Baltimore (11/1)
32	Pass	No	Garrett Gilbert to Amari Cooper	at Dallas (11/8)
32	Pass	No	Garrett Gilbert to CeeDee Lamb	at Dallas (11/8)
31	KR	No	Andre Roberts	at Buffalo (12/13)
31	Pass	No	Carson Wentz to Travis Fulgham	PHILADELPHIA (10/11
31	Pass	No	Alex Smith to Cam Sims	WASHINGTON (12/7)
30	Pass	No	Alex Smith to Cam Sims	WASHINGTON (12/7)
30	Pass	No	Alex Smith to Logan Thomas	WASHINGTON (12/7)
30	Pass	No	Ryan Finley to A.J. Green	at Cincinnati (12/21)
28	Run	No	J.K. Dobbins	at Baltimore (11/1)
28	Pass	Yes	Deshaun Watson to Randall Cobb	HOUSTON (9/27)
28	Run	No	Baker Mayfield	at Cleveland (1/3)
27	KR	No	Andre Roberts	at Buffalo (12/13)
27	KR	No	DeAndre Carter	HOUSTON (9/27)
26	Pass	No	Phillip Rivers to Michael Pittman	INDIANAPOLIS (12/27
26	KR	No	Donovan Peoples-Jones	CLEVELAND (10/18)
26	PR	No	Nyheim Hines	INDIANAPOLIS (12/27)
25	Pass	No	Alex Smith to Cam Sims	WASHINGTON (12/7)
25	Run	No	Gus Edwards	at Baltimore (11/1)
25	Pass	No	Phillip Rivers to T.Y. Hilton	INDIANAPOLIS (12/27
25 25			Ashton Dulin	
	KR	No		INDIANAPOLIS (12/27
24	Pass	No	Case Keenum to Jarvis Landry	CLEVELAND (10/18)
20	Run	No	Gus Edwarrds	at Baltimore (11/1)
20	PR	No	Jabrill Peppers	at N.Y. Giants (9/14)
20	Run	No	Tony Pollard	at Dallas (11/8)
19	Run	No	Dontrel Hilliard	CLEVELAND (10/18)
19	Run	No	Justice Hill	BALTIMORE (12/2)
18	Run	No	Jonathan Taylor	INDIANAPOLIS (12/27
17	Run	No	Derrick Henry	at Tennessee (10/25)

	OPPONENT BIG RUN PLAYS							
	MIN. 15 YARDS							
Yards	Туре	TD	Player(s)	Opponent				
74	Run	Yes	Miles Sanders	PHILADELPHIA (10/11)				
47	Run	Yes	Nick Chubb	at Cleveland (1/3)				
39	Run	No	Shawn Williams	CINCINNATI (11/15)				
39	Run	No	Robert Griffin III	BALTIMORE (12/2)				
20	Run	No	Tony Pollard	at Dallas (11/8)				
19	Run	No	Dontrel Hilliard	CLEVELAND (10/18)				
19	Run	No	Justice Hill	BALTIMORE (12/2)				
18	Run	No	Jonathan Taylor	INDIANAPOLIS (12/27)				
17	Run	No	Melvin Gordon III	DENVER (9/20)				
17	Run	No	Derrick Henry	at Tennessee (10/25)				
17	Ryb	No	James Robinson	at Jacksonville (11/22)				
16	Run	No	Melvin Gordon III	DENVER (9/20)				
15	Run	No	Samej Perine	CINCINNATI (11/15)				
	OPPONENT BIG PASS PLAYS							

	MIN. 25 YARDS						
Yards	Туре	TD	Player(s)	Opponent			
73	Pass	Yes	Ryan Tannehill to A.J. Brown	at Tennessee (10/25)			
70	Pass	Yes	Trace McSorley to Marquise Brown	BALTIMORE (12/2)			
54	Pass	No	Joe Burrow to Tee Higgins	CINCINNATI (11/15)			
45	Pass	No	Jeff Driskel to Courtland Sutton	DENVER (9/20)			
42	Pass	Yes	Phillip Rivers to Zach Pascal	INDIANAPOLIS (12/27)			
42	Pass	No	Baker Mayfield to Rashard Hlggins	at Cleveland (1/3)			
41	Pass	Yes	Daniel Jones to Darius Slayton	at N.Y. Giants (9/14)			
38	Pass	No	Daniel Jones to Saquon Barkley	at N.Y. Giants (9/14)			
37	Pass	No	Carson Wentz to J.J. Arcega-Whiteside	PHILADELPHIA (10/11)			
36	Pass	No	Baker Mayfield to Austin Hooper	CLEVELAND (10/18)			
34	Pass	No	Deshaun Watson to Randall Cobb	HOUSTON (9/27)			
32	Pass	No	Garrett Gilbert to Amari Cooper	at Dallas (11/8)			
32	Pass	No	Garrett Gilbert to CeeDee Lamb	at Dallas (11/8)			
31	Pass	No	Carson Wentz to Travis Fulgham	PHILADELPHIA (10/11)			
31	Pass	No	Alex Smith to Cam Sims	WASHINGTON (12/7)			
30	Pass	No	Alex Smith to Cam Sims	WASHINGTON (12/7)			
30	Pass	No	Alex Smith to Logan Thomas	WASHINGTON (12/7)			
30	Pass	No	Ryan Finley to A.J. Green	at Cincinnati (12/21)			
28	Pass	Yes	Deshaun Watson to Randall Cobb	HOUSTON (9/27)			
26	Pass	No	Phillip Rivers to Michael Pittman	INDIANAPOLIS (12/27)			
25	Pass	No	Alex Smith to Cam Sims	WASHINGTON (12/7)			
25	Pass	No	Phillip Rivers to T.Y. Hilton	INDIANAPOLIS (12/27)			
24	Pass	No	Case Keenum to Jarvis Landry	CLEVELAND (10/18)			

	OPPONENT BIG PUNT RETURN PLAYS						
	MIN. 15 YARDS						
Yards	Туре	TD	Player(s)	Opponent			
73	PR	No	C.J. Goodwin	at Dallas (11/8)			
26	PR	No	Nyheim Hines	INDIANAPOLIS (12/27)			
20	PR	No	Jabrill Peppers	at N.Y. Giants (9/14)			

	OPPONENT BIG KICKOFF RETURN PLAYS						
	MIN. 25 YARDS						
Yards	Туре	TD	Player(s)	Opponent			
64	KR	No	Rico Dowdle	at Dallas (11/8)			
35	KR	No	Andre Roberts	at Buffalo (12/13)			
31	KR	No	Andre Roberts	at Buffalo (12/13)			
28	KR	No	Ashton Dulin	INDIANAPOLIS (12/27)			
27	KR	No	Andre Roberts	at Buffalo (12/13)			

	OPPON	ENT :	BIG KICKOFF RETURN PLAY	S (CONT.)			
MIN. 25 YARDS							
27	KR	No	DeAndre Carter	HOUSTON (9/27)			
26	KR	No	Donovan Peoples–Jones	CLEVELAND (10/18)			
25	KR	No	Ashton Dulin	INDIANAPOLIS (12/27)			



		QUARTERBACK SACKS (56-384)
Opponent (Date)	Total Sacks-Yards	Player (sack-yards)
at N.Y. Giants (Sept. 14)	3-17	Stephon Tuitt (1.0-1), Mike Hilton (1.0-9), Vince Williams (1.0-7)
DENVER (Sept. 20)	7-61	T.J. Watt (2.5-20), Mike Hilton (1.0-8), Terrell Edmunds (1.0-11), Bud Dupree (1.0-8), Tyson Alualu (1.0-10), Cameron Heyward (0.5-
HOUSTON (Sept. 27)	5-33	Bud Dupree (1.5-3), Stephon Tuitt (1.0-8), T.J. Watt (1.0-11), Vince Williams (1.0-8), Devin Bush (0.5-3)
PHILADELPHIA (Oct. 11)	5-34	Stephon Tuitt (1.5-8), T.J. Watt (1.0-8), Mike Hilton (1.0-8), Cameron Heyward (1.0-5), Bud Dupree (0.5-5)
CLEVELAND (Oct. 18)	4-20	Bud Dupree (2.0-13), Cam Sutton (1.0-0), Stephon Tuitt (0.5-3.5), Devin Bush (0.5-3.5)
at Tennessee (Oct. 25)	2-10	T.J. Watt (1.0-7), Vince Williams (1.0-3)
at Baltimore (Nov. 1)	4-16	Stephon Tuitt (2.0-15), T.J. Watt (1.0-0), Bud Dupree (1.0-1)
at Dallas (Nov. 8)	2-23	Alex Highsmith (1.0-6); Cameron Heyward (0.5-8.5); T.J. Watt (0.5-8.5)
CINCINNATI (Nov. 15)	4-28	T.J. Watt (2.0-15); Bud Dupree (1.0-7); Robert Spillane (1.0-6)
at Jacksonville (Nov. 22)	2-18	Stephon Tuitt (1.0-9); Bud Dupree (1.0-9)
BALTIMORE (Dec. 2)	3-20	T.J. Watt (2.0-12); Cameron Heyward (1.0-8)
WASHINGTON (Dec. 7)	3-23	T.J. Watt (1.0-7); Robert Spillane (1.0-9); Stephon Tuitt (1.0-7)
at Buffalo (Dec. 13)	1-8	Tyson Alualu (1.0-8)
at Cincinnati (Dec. 21)	2-11	T.J. Watt (1.0-11); Stephon Tuitt (1.0-0)
INDIANAPOLIS (Dec. 27)	5-32	T.J. Watt (2.0-13); Avery Williamson (1.0-8); Cameron Heyward (1.0-3); Stephon Tuitt (1.0-8)
at Cleveland (Jan. 3)	4-30	Alex Highsmith (1.0-10); Jayrone Elliott (1.0-7); Stephon Tuitt (1.0-4); Chris Wormley (1.0-9)
at elevelana (sam 5)	130	QUARTERBACK HITS (136)
	T . 1111	
Opponent (Date)	Total Hits	Player (number)
at N.Y. Giants (Sept. 14)	8	T.J. Watt (2), Mike Hilton (2), Bud Dupree (1), Vince Williams (1), Stephon Tuitt (1), Tyson Alualu (1)
DENVER (Sept. 20)	19	T.J. Watt (4), Cameron Heyward (4), Bud Dupree (3), Stephon Tuitt (3), Mike Hilton (2), Tyson Alualu (2), Terrell Edmunds (1)
HOUSTON (Sept. 27)	12	Stephon Tuitt (4), T.J. Watt (4), Bud Dupree (2), Devin Bush (1), Vince Williams (1)
PHILADELPHIA (Oct. 11)	11	Stephon Tuitt (3), T.J. Watt (3), Bud Dupree (2), Mike Hilton (1), Cameron Heyward (1), Vince Williams (1)
CLEVELAND (Oct. 18)	7	Bud Dupree (2), Stephon Tuitt (2), Devin Bush (1), Chris Wormley (1), Cameron Heyward (1)
at Tennessee (Oct. 25)	6	Stephon Tuitt (2), Cameron Heyward (1), Chris Wormley (1), T.J. Watt (1), Vince Williams (1)
at Baltimore (Nov. 1)	9	T.J. Watt (5), Stephon Tuitt (3), Isaiah Buggs (1)
at Dallas (Nov. 8)	9	Cameron Heyward (3); T.J. Watt (3); Henry Mondeaux (1); Alex Highsmith (1); Bud Dupree (1)
CINCINNATI (Nov. 15)	9	T.J. Watt (4); Bud Dupree (2); Cameron Heyward (2); Robert Spillane (1)
at Jacksonville (Nov. 22)	7	T.J. Watt (2); Bud Dupree (2); Cam Heyward (1); Stephon Tuitt (1); Henry Mondeaux (1)
BALTIMORE (Dec. 2)	5	T.J. Watt (3); Cameron Heyward (1); Tyson Alualu (1)
WASHINGTON (Dec. 7)	10	T.J. Watt (4); Cameron Heyward (2); Robert Spillane (2); Marcus Allen (1); Stephon Tuitt (1)
t Buffalo (Dec. 13)	5	T.J. Watt (2); Alex Highsmith (1); Tyson Alualu (1); Avery Williamson (1)
at Cincinnati (Dec. 21)	6	Stephon Tuitt (3); Marcus Allen (1); Alex Highsmith (1); T.J. Watt (1)
NDIANAPOLIS (Dec. 27)	7	Alex Highsmith (2); Stephon Tuitt (2); Avery Williamson (1); Cameron Heyward (1); T.J. Watt (1)
at Cleveland (Jan. 3)	4	Alex Highsmtih (1); Jayrone Elliott (1); Stephone Tuitt (1); Chris Wormley (1)
		PASSES DEFENSED (85)
Opponent (Date)	Total Passes Defensed	Player (number)
at N.Y. Giants (Sept. 14)	5	T.J. Watt (2), Bud Dupree (1), Cameron Heyward (1), Mike Hilton (1)
DENVER (Sept. 20)	6	Tyson Alualu (1), Devin Bush (1), Terrell Edmunds (1), Joe Haden (1), Mike Hilton (1), Steven Nelson (1)
HOUSTON (Sept. 27)	3	Tyson Alualu (1), Devin Bush (1), Mike Hilton (1)
PHILADELPHIA (Oct. 11)	5	Steven Nelson (2), Terrell Edmunds (1), Joe Haden (1), Cameron Heyward (1)
CLEVELAND (Oct. 18)	7	Joe Haden (3), Minkah Fitzpatrick (1), Cam Sutton (1), Terrell Edmunds (1), Tyson Alualu (1)
at Tennessee (Oct. 25)	6	Cam Sutton (2), Terrell Edmunds (2), Joe Haden (1), T.J. Watt (1)
t Baltimore (Nov. 1)	4	Robert Spillane (2), Minkah Fitzpatrick (1), Alex Highsmith (1)
at Dallas (Nov. 8)	5	T.J. Watt (3); Minkah Fitzpatrick (2)
CINCINNATI (Nov. 15)	4	Joe Haden (3); Steven Nelson (1)
at Jacksonville (Nov. 22)	8	Minkah Fitzpatrick (2); Terrell Edmunds (2); Bud Dupree (1); Cam Sutton (1); Stephon Tuitt (1); Tyson Alualu (1)
	3	
BALTIMORE (Dec. 2)		Minkah Fitzpatrick (2); Joe Haden (1) Robert Spillang (2): Mike Hitten (1): Farrell Edmunds (1): Joe Haden (1): Cam Sutton (1): Minkah Eitzpatrick (1): Campron Haward (1)
NASHINGTON (Dec. 7)	8	Robert Spillane (2); Mike Hilton (1); Terrell Edmunds (1); Joe Haden (1); Cam Sutton (1); Mikhah Fitzpatrick (1); Cameron Heyward (1)
t Buffalo (Dec. 13)	9	Cameron Sutton (3); Steven Nelson (3); Cameron Heyward (1); Mike Hilton (1); T.J. Watt (1)
at Cincinnati (Dec. 21)	4	Steven Nelson (2); Joe Haden (1); Cameron Sutton (1)
INDIANAPOLIS (Dec. 27)	4	Mike Hilton (2); Minkah Fitzpatrick (1); Stephon Tuitt (1)
1 (1 1 1 1 1 2)	1.4	L Coop David (1), Mindrale Ethanatolal (1), Charan Malana (1), Turna M. J. (4)

Sean Davis (1); Minkah Fitzpatrick (1); Steven Nelson (1); Tyson Alualu (1)

at Cleveland (Jan. 3)

4



QUART	ERBACK SACKS	QUAR'	TERBACK HITS	PASS	ES DEFENSED
Player	Total	Player	Total	Player	Total
T.J. Watt	15.0	T.J. Watt	41	Joe Haden	12
Stephon Tuitt	11.0	Stephon Tuitt	25	Minkah Fitzpatrick	11
Bud Dupree	8.0	Cameron Heyward	18	Steven Nelson	9
Cameron Heyward	4.0	Bud Dupree	15	Cam Sutton	8
Mike Hilton	3.0	Alex Highsmith	6	Terrell Edmunds	8
Vince Williams	3.0	Mike Hilton	5	Mike Hilton	7
Robert Spillane	2.0	Tyson Alualu	5	T.J. Watt	7
Tyson Alualu	2.0	Vince Williams	4	Tyson Alualu	5
Alex Highsmith	2.0	Robert Spillane	3	Robert Spillane	4
Terrell Edmunds	1.0	Chris Wormley	3	Cameron Heyward	3
Devin Bush	1.0	Devin Bush	2	Devin Bush	3
Cameron Sutton	1.0	Henry Mondeaux	2	Stephon Tuitt	3
Chris Wormley	1.0	Marcus Allen	2	Bud Dupree	2
Avery Williamson	1.0	Avery Williamson	2	Alex Highsmith	1
Jayrone Elliott	1.0	Terrell Edmunds	1	Sean Davis	1
		Isaiah Buggs	1		
		Jayrone Elliott	1		

y @Steelers
 y @Steelers
 Q @Steelers
 Q @Steelers





		UP	טמוכטץ	UAKIER	BACK2 /	is. Steel	EK5				
Opponent (Date)	Quarterback	Att.	Cpm.	Pct.	Yds.	Yds./Att.	TD	Int.	Sck.	Yds.	Rtg.
at N.Y. Giants (Sept. 14)	Daniel Jones	26	41	63.4	279	6.8	2	2	3	17	79.2
DENVER (Sept. 20)	Drew Lock	39	19	48.7	276	7.1	2	1	7	61	78.6
	Jeff Driskel										
HOUSTON (Sept. 27)	Deshaun Watson	19	27	70.4	264	9.8	2	1	5	33	110.7
PHILADELPHIA (Oct. 11)	Carson Wentz	20	35	75.7	258	7.4	2	2	5	34	75.7
CLEVELAND (Oct. 18)	Baker Mayfield	28	15	53.6	165	5.9	1	2	4	20	53.4
	Case Keenum										
at Tennessee (Oct. 25)	Ryan Tannehill	18	31	58.1	220	7.1	2	0	2	10	101.5
	Brett Kern										
at Baltimore (Nov. 1)	Lamar Jackson	13	28	46.4	208	7.4	2	2	4	16	65.8
at Dallas (Nov. 8)	Garrett Gilbert	21	38	55.2	243	6.4	1	1	2	23	72.6
CINCINNATI (Nov. 15)	Joe Burrow	21	40	52.5	213	5.3	1	0	4	28	76.4
at Jacksonville (Nov. 22)	Jake Luton	16	37	43.2	151	4.1	0	4	2	18	15.5
BALTIMORE (Dec. 2)	Robert Griffin III	7	12	58.3	33	2.8	0	1	3	20	28.5
	Trace McSorley	2	6	33.3	77	12.8	1	0	0	0	121.5
WASHINGTON (Dec. 7)	Alex Smith	31	46	67.4	296	6.4	1	0	3	23	92.3
at Buffalo (Dec. 13)	Josh Allen	43	24	55.8	238	5.5	2	1	1	8	77.5
at Cincinnati (Dec. 21)	Ryan Finley	7	13	53.8	89	6.8	1	0	2	11	101.1
NDIANAPOLIS (Dec. 27)	Philip Rivers	22	35	62.9	270	7.7	1	1	5	32	84.2
at Cleveland (Jan. 3)	Baker Mayfield	17	27	63.0	196	7.3	1	0	4	30	97.1

y @Steelers
 y @SteelersPRDept
 f | /Steelers
 Q @Steelers
 ♣ @Steelers



	OFFENSE		
Team	Pittsburgh	NFL	Difference
Yards / Game	334.6	359.0	-24.4
Yards / Play	5.13	5.58	-0.45
Rushing Yards / Game	84.4	118.9	-34.5
Rushing Yards / Play	3.62	4.41	-0.79
Passing Yards / Game	250.2	240.2	10
Passing Yards / Play	6.10	6.82	-0.72
Interception Rate	1.68%	2.19%	-0.51%
Sacks / Pass Attempt	2.13%	6.30%	-4.17%
First Downs / Game	20.1	21.7	-1.6
Punt Return Avg	9.6	8.8	0.8
Kickoff Return Avg	23.1	22.5	0.6
Field Goals Made	95.83%	84.58%	11.25%
3rd Down Pct	42.17%	41.64%	0.53%
4th Down Pct	52.63%	55.02%	-2.39%
Red Zone Pct	63.46%	61.20%	2.26%
Goal to Go%	70.97%	75.37%	-4.40%
Avg Possession Time	30:49		
Points / Game	26.0	24.8	1.2

	DEFENSE		
Team	Pittsburgh	NFL	Difference
Yards / Game	305.8	359.0	-53.2
Yards / Play	4.91	5.58	-0.67
Rushing Yards / Game	111.4	118.9	-7.5
Rushing Yards / Play	4.31	4.41	-0.1
Passing Yards / Game	194.4	240.2	-45.8
Passing Yards / Play	5.91	6.82	-0.91
Interception Rate	3.42%	2.19%	1.23%
Sacks / Pass Attempt	10.65%	6.30%	4.35%
First Downs / Game	17.6	21.7	-4.1
Punt Return Avg	10.0	8.8	1.2
Kickoff Return Avg	22.1	22.5	-0.4
3rd Down Pct	37.39%	41.64%	-4.25%
4th Down Pct	25.00%	55.02%	-30.02%
Red Zone Pct	55.56%	61.20%	-5.64%
Goal to Go%	69.23%	75.37%	-6.14%
Points / Game	19.5	24.8	-5.3

							NFL	RANKING	S (OF)	ENSE)						
Tota	l Yards	Rushin	g Yards	Passin	g Yards				Retur	n Avg.			Pct.				
/Game	/Play	/Game	/Play	/Game	/Play	Interception Rate	Sacks / Pass Attempt	First Downs / Game	Punting	Kickoff	Field Goals Made	3rd Down	4th Down	Red Zone	Goal to Go%	Avg. Poss. Time	Points / Game
334.6 (24t)	5.13 (26)	84.4 (32)	3.62 (32)	250.2 (15)	6.10 (25)	1.68% (8)	2.13% (1)	20.1 (26t)	9.6 (12)	23.1 (12)	95.83% (4)	42.17% (14)	52.63% (23)	63.46% (11)	70.97% (24)	30:49 (13)	26.0
							AFC I	RANKING	S (OF	ENSE]						
Tota	l Yards	Rushin	g Yards	Passin	g Yards				Retur	n Avg.			Pct.				
/Game	/Play	/Game	/Play	/Game	/Play	Interception Rate	Sacks / Pass Attempt	First Downs / Game	Punting	Kickoff	Field Goals Made	3rd Down	4th Down	Red Zone	Goal to Go%	Avg. Poss. Time	Points / Game
334.6 (12)	5.13 (14)	84.4 (16)	3.62 (16)	250.2 (7)	6.10 (13)	1.68% (6)	2.13% (1)	20.1 (12)	9.6 (9)	23.1 (7)	95.83% (1)	42.17% (9)	52.63% (11)	63.46% (3)	70.97% (12)	30:49 (8)	26.0
							NFL	RANKING	S (DE	ENSE)						
Tota	l Yards	Rushin	g Yards	Passin	g Yards				Retur	n Avg.			Pct.			Diff/	Game
/Game	/Play	/Game	/Play	/Game	/Play	Interception Rate	Sacks / Pass Attempt	First Downs / Game	Punting	Kickoff	3rd Down	4th Down	Red Zone	Goal to Go%	Points / Game	Points	Yards
305.8 (3)	4.91 (3)	111.4 (11)	4.31 (13)	194.4 (3)	5.91 (3)	3.42% (2)	10.65% (1)	17.6 (2)	10.0 (24)	22.1 (15)	37.39% (5)	25.00% (1)	55.56% (6)	69.23% (7)	19.5	6.5 (7)	28.8 (12
							AFC 1	RANKING	S (DE)	ENSE]						
Tota	l Yards	Rushin	g Yards	Passin	g Yards				Retur	n Avg.			Pct.			Diff/	Game
/Game	/Play	/Game	/Play	/Game	/Play	Interception Rate	Sacks / Pass Attempt	First Downs / Game	Punting	Kickoff	3rd Down	4th Down	Red Zone	Goal to Go%	Points / Game	Points	Yards
305.8 (1)	4.91 (1)	111.4 (4)	4.31 (4)	194.4 (1)	5.91 (1)	3.42% (2)	10.65% (1)	17.6 (1)	10.0 (13)	22.1 (8)	37.39% (3)	25.00% (1)	55.56% (2)	69.23% (2)	19.5	6.5 (4)	28.8 (6)



2020 GAME-BY-GAME OFFENSIVE STATS

Game	@ NYG	DEN	HOU	PHI	CLE	@TEN	@BLT	@DAL	CIN	@JAX	BLT	WAS	@BUF	@CIN	IND	@CLE
Points	26	26	28	38	38	27	28	24	36	27	19	17	15	17	28	22
1st Qtr	3	7	3	7	10	7	7	0	12	0	6	0	0	0	0	0
2nd Qtr	13	10	14	10	14	17	0	9	10	17	6	14	7	0	7	6
3rd Qtr	0	0	3	14	7	3	14	0	7	0	0	0	0	10	7	3
4th Qtr	10	9	8	7	7	0	7	15	7	10	7	3	8	7	14	13
	0	0	0	0	0	0	0	0	0	0	0	0	0	0	0	0
	0-3-0	1-2-0	1-2-0	2-3-0	3-1-1	1-2-0	1-2-1	0-3-0	0-4-0	1-2-0	0-1-1	0-2-0	0-2-0	1-1-0	1-3-0	0-2-0
	2-3	3-3	2-2	5-5	5-5	3-3	4-4	0-2	3-3	3-3	1-2	2-2	1-1	2-2	4-4	1-1
2PT Convs (M/A)	0-0	0-0	1-1	0-0	0-0	0-0	0-0	0-1	0-1	0-0	0-0	0-0	1-1	0-0	0-0	0-1
,	2-2	1-1	2-2	1-1	1-1	2-2	0-0	2-2	3-3	2-3	2-2	1-1	0-0	1-1	0-0	3-3
	0	1	0	0	0	0	0	0	0	0	0	0	0	0	0	0
First Downs	19	19	25	25	18	23	19	20	22	23	22	17	14	12	26	18
Rushing	5	4	10	7	12	6	3	20	2	7	5	1/	3	5	4	5
	14	15	13	13	5	15	11	15	17	12	16	13	10	6	18	13
Passing	0	0	2	5	1	2	5	3	3	4	10	3	10	1	4	0
Penalty 3rd Down Conv (M/A)	8-15	2-12	8-18	11-15	5-14	13-18	3-9	5-13	6-16	7-17	6-14	6-15	1-10	4-16	4-11	8-17
3rd Down Conv Pct																1
	53.33%	16.67%	44.44%	73.33%	35.71%	72.22%	33.33%	38.46%	37.50%	41.18%	42.86%	40.00%	10.00%	25.00%	36.36%	47.06%
` ′	1-1	1-2	2-2	0-0	2-2	0-0	0-0	0-2	0-0	1-1	0-2	0-2	0-0	1-2	0-1	2-2
4th Down Conv Pct	100.00%	50.00%	100.00%	0.00%	100.00%	0.00%	0.00%	0.00%	0.00%	100.00%	0.00%	0.00%	0.00%	50.00%	0.00%	100.00%
	3-4	1-3	2-5	3-3	3-4	3-5	3-3	2-3	4-5	1-1	1-4	1-3	2-2	1-2	2-3	1-2
Red Zone Conv Pct	75.00%	33.33%	40.00%	100.00%	75.00%	60.00%	100.00%	66.67%	80.00%	100.00%	25.00%	33.33%	100.00%	50.00%	66.67%	50.00%
	0-0	1-2	1-3	3-3	3-3	2-2	2-2	0-0	2-2	1-1	1-4	1-2	1-1	1-2	2-3	1-1
	0.00%	50.00%	33.33%	100.00%	100.00%	100.00%	100.00%	0.00%	100.00%	100.00%	25.00%	50.00%	100.00%	50.00%	66.67%	100.00%
	349	410	387	367	277	362	221	355	377	373	334	326	224	224	353	394
	64	64	76	67	62	74	50	63	66	73	71	67	55	62	64	65
, ,	5.5	6.4	5.1	5.5	4.5	4.9	4.4	5.6	5.7	5.1	4.7	4.9	4.1	3.9	5.5	6.1
	141	109	169	136	129	94	48	46	44	106	68	21	47	86	20	85
Total Rushing Plays	30	22	38	32	37	25	16	18	20	27	20	14	17	23	14	20
Avg. Gain Per Rush	4.7	5.0	4.4	4.3	3.5	3.8	3.0	2.6	2.2	3.9	3.4	1.5	2.8	3.7	1.4	4.3
Net Yards Passing	208	301	218	231	148	268	173	309	333	267	266	305	177	158	333	309
Times Sacked	2	1	2	1	2	0	2	0	0	0	0	0	1	1	1	1
Yards Lost on Sacks	21	10	19	8	20	0	9	0	0	0	0	0	10	12	9	8
Gross Yards Passing	229	311	237	239	168	268	182	309	333	267	266	305	187	170	342	317
Pass Attempts	32	41	36	34	23	49	32	45	46	46	51	53	37	38	49	44
Pass Completions	21	29	23	27	15	32	21	31	27	32	36	33	21	20	34	26
Completion Pct	65.63%	70.73%	63.89%	79.41%	65.22%	65.31%	65.63%	68.89%	58.70%	69.57%	70.59%	62.26%	56.76%	52.63%	69.39%	59.09%
Avg. Gain Per Pass	6.1	7.2	5.7	6.6	5.9	5.5	5.1	6.9	7.2	5.8	5.2	5.8	4.7	4.1	6.7	6.9
Interceptions	0	1	0	0	0	3	0	0	0	1	1	1	2	1	0	1
Fumbles / Fum. Lost	3-1	2-1	1-0	1-1	0-0	2-0	3-1	0-0	0-0	0-0	3-1	2-0	1-0	3-2	1-0	0-0
Penalties	3	10	2	8	6	8	3	3	6	6	5	6	3	4	6	2
PenaltyYards	21	89	14	86	45	69	30	16	45	42	40	45	55	30	49	15
Punts	4	5	4	2	5	2	6	4	7	5	4	6	8	6	6	3
Gross Punting Average	45.8	41.8	44.3	41.5	41.8	50.0	42.2	50.8	49.3	43.2	44.3	44.3	39.8	52.2	48.0	43.3
	0	1	0	0	1	0	0	0	1	1	0	0	0	1	0	0
Inside20	1	2	1	1	1	2	2	1	4	2	2	2	2	1	3	2
	0	0	0	0	0	0	0	0	0	0	0	0	0	0	0	0
Net Punting Average	36.0	34.8	40.0	41.0	36.6	47.5	39.7	30.3	44.6	37.2	42.0	42.8	37.9	46.0	37.5	42.0
Punt Returns	3	2	2	2	3	3	1	1	4	3	2	3	1	3	3	1
Punt Return Yards	13	25	25	12	37	83	5	0	60	19	6	28	0	19	21	3
	4.3	12.5	12.5	6.0	12.3	27.7	5.0	0.0	15.0	6.3	3.0	9.3	0.0	6.3	7.	3.0
Fair Catches	1	0	2	0.0	2	1	2	1	1	2	3.0	3	1	2	0	1
Kickoff Returns	1	3	2	2	1	1	2	1	3	0	3	1	2	1	4	2
MCNOTI NCLUIII)	1	-			28	17	48	29	49	0	52	32	40	30	76	53
Kickoff Roturn Varde	33	1 2 2	1 /1 /													1 1 1
	33.0	88 29.3	47 23.5	48 24.0	28.0	17.0	24.0	29.0	16.3	0.0	17.3	32.0	20.0	30.0	19.0	26.5

y @Steelers
 y @SteelersPRDept
 f /Steelers
 @ @Steelers
 ♣ @Steelers





2020 GAME-BY-GAME DEFENSIVE STATS

Game	@ NYG	DEN	HOU	PHI	CLE	@TEN	@BLT	@DAL	CIN	@JAX	BLT	WAS	@BUF	@CIN	IND	@CLE
Points	16	21	21	29	7	24	24	19	10	3	14	23	26	27	24	24
1st Qtr	3	0	7	7	0	0	7	3	0	3	7	0	0	3	7	7
2nd Qtr	7	3	14	7	7	7	10	10	7	0	0	3	9	14	14	3
3rd Qtr	0	11	0	8	0	10	0	6	0	0	0	7	14	0	3	7
4th Qtr	6	7	0	7	0	7	7	0	3	0	7	13	3	10	0	7
Overtime	0	0	0	0	0	0	0	0	0	0	0	0	0	0	0	0
TDs (Ru-P-Ret)	0-2-0	0-2-0	1-2-0	2-2-0	0-1-0	1-2-0	1-2-0	0-1-0	0-1-0	0-0-0	1-1-0	1-1-0	0-2-1	2-1-0	2-1-0	2-1-0
PATs (M/A)	1-1	1-1	3-3	3-3	1-1	3-3	3-3	1-1	1-1	0-0	2-2	2-2	2-3	3-3	3-3	3-3
2PT Convs (M/A)	0-1	1-1	0-0	1-1	0-0	0-0	0-0	0-0	0-0	0-0	0-0	0-0	0-0	0-0	0-0	0-0
FGs (M/A)	1-1	2-3	0-0	0-1	0-0	1-2	1-1	4-4	1-1	1-1	0-0	3-3	2-2	2-3	1-1	1-1
Safeties	0	0	0	0	0	0	0	0	0	0	0	0	0	0	0	0
First Downs	20	23	13	20	12	15	25	19	16	14	10	18	21	13	21	21
Rushing	2	5	1	4	2	5	13	9	7	4	8	4	5	7	10	8
Passing	16	12	12	14	8	8	11	10	9	8	1	12	13	6	10	13
Penalty	2	6	0	2	2	2	1	0	0	2	1	2	3	0	10	0
3rd Down Conv (M/A)	8-15	5-15	5-12	10-14	1-12	5-13	8-15	8-17	0-13	4-13	3-13	4-17	7-14	4-14	5-13	6-12
3rd Down Conv Pct	53.33%	33.33%	41.67%	71.43%	8.33%	38.46%	53.33%	47.06%	0.00%	30.77%	23.08%	23.53%	50.00%	28.57%	38.46%	50.00%
											+			0-0	0-1	0-2
4th Down Conv (M/A)	1-1	0-2	0-0	0-1	0-3	0-1	1-2	0-1	2-3	0-1	1-1	0-1	0-0			
4th Down Conv Pct	100.00%	0.00%	0.00%	0.00%	0.00%	0.00%	50.00%	0.00%	66.67%	0.00%	100.00%	0.00%	0.00%	0.00%	0.00%	0.00%
Red Zone Conv (M/A)	1-3	1-4	2-2	3-3	1-1	2-2	3-5	0-2	1-2	0-1	1-2	2-3	2-5	2-4	2-3	2-3
Red Zone Conv Pct	33.33%	25.00%	100.00%	100.00%	100.00%	100.00%	60.00%	0.00%	50.00%	0.00%	50.00%	66.67%	40.00%	50.00%	66.67%	66.67%
Goal to Go Conv (M/A)	1-2	0-1	1-1	3-3	0-0	2-2	3-4	0-1	1-1	0-0	1-2	1-1	0-1	1-2	2-2	2-3
Goal to Go Conv Pct	50.00%	0.00%	100.00%	100.00%	0.00%	100.00%	75.00%	0.00%	100.00%	0.00%	50.00%	100.0%	0.00%	50.00%	100.00%	66.67%
Total Net Yards	291	319	260	336	220	292	457	364	324	206	219	318	334	230	365	358
Total Off. Plays	64	72	47	57	54	56	79	71	65	56	49	70	71	56	68	62
Avg. Gain Per Play	4.5	4.4	5.5	5.9	4.1	5.2	5.8	5.1	5.0	3.7	4.5	4.5	4.7	4.1	5.4	5.8
Net Yards Rushing	29	104	29	94	75	82	265	144	139	73	129	45	104	152	127	192
Total Rushing Plays	20	26	15	16	22	23	47	31	21	17	28	21	27	41	28	31
Avg. Gain Per Rush	1.5	4.0	1.9	5.9	3.4	3.6	5.6	4.6	6.6	4.3	4.6	2.1	3.9	3.7	4.5	6.2
Net Yards Passing	262	215	231	242	145	210	192	220	185	133	90	273	230	78	238	166
Times Sacked	3	7	5	5	4	2	4	2	4	2	3	3	1	2	5	4
Yards Lost on Sacks	17	61	33	34	20	10	16	23	28	18	20	23	8	11	32	30
Gross Yards Passing	279	276	264	276	165	220	208	243	213	151	110	296	238	89	270	196
Pass Attempts	41	39	27	36	28	31	28	38	40	37	18	46	43	13	35	27
Pass Completions	26	19	19	21	15	18	13	21	21	16	9	31	24	7	22	17
Completion Pct	63.41%	48.72%	70.37%	58.33%	53.57%	58.06%	46.43%	55.26%	52.50%	43.24%	50.00%	67.39%	55.81%	53.85%	62.86%	62.96%
Avg. Gain Per Pass	6.0	4.7	7.2	5.9	4.5	6.4	6.0	5.5	4.2	3.4	4.3	5.6	5.2	5.2	6.0	5.4
Interceptions	2	1	1	2	2	0	2	1	0	4	1	0	1	0	1	0
Fumbles / Fum. Lost	0-0	2-1	0-0	0-0	1-0	1-0	4-2	1-1	2-2	1-0	1-1	1-0	3-1	0-0	1-1	0-0
Penalties	4	4	4	9	7	7	9	7	6	8		9	7	2	9	4
PenaltyYards	25	30	49	84	55	73	110	70	65	105	86	62	48	16	83	19
Punts	5	4	6	2	6	4	3	2	9	6	7	7	5	7	5	3
Gross Punting Average	38.6	42.3	48.5	50.0	40.3	60.5	39.7	39.5	44.6	54.0	45.9	46.0	45.6	45.6	42.4	46.3
Touchbacks	0	0	0	0	0	0	0	0	0	1	0	0	0	0	0	0
Inside20	3	1	1	0	2	1	2	0	1	1	3	4	2	1	1	1
Punts Blocked	0	0	0	0	0	0	0	0	0	0	0	0	0	0	0	0
Net Punting Average	36.0	36.0	44.3	44.0	34.2	39.8	38.0	39.5	37.9	47.5	45.0	42.0	45.6	42.9	38.2	45.3
Punt Returns	3	2	3	1	2	1	1	3	2	7	2	1	2	2	3	2
Punt Return Yards	39	15	17	1	6	5	15	82	13	10	9	9	15	17	63	4
Punt Return Avg.	13.0	7.5	5.7	1.0	3.0	5.0	15.0	27.3	6.5	5.0	4.5	9.0	7.5	8.5	21.0	2.0
Fair Catches	1	2	0	1.0	1	1	3	1	1	1	2	4	3	3	21.0	1
Kickoff Returns	0	3	3	3	5	3	1	2	3	0	2	3	3	0	5	5
Kickoff Return Yards	0	56	57	48	102	43	20	87	63	0	44	72	93	0	103	120
Kickoff Return Avg.	0.0	18.7											31.0			
	LUU	1 lŏ./	19.0	16.0	20.4	14.3	20.0	43.5	21.0	0.0	22.0	24.0	5 I.U	0.0	20.6	24.0

y @Steelers
 y @Steelers
 Q @Steelers
 Q @Steelers



Nov. 8

Nov. 15

Dec. 7

Dec. 27

Jan. 3

at Dallas Cowboys

Cincinnati Bengals

Indianapolis Colts

at Cleveland Browns | Mason Rudolph

Team

Washington Football

2020 BIG GAMES

Date	Opponent	Player	No.	Yds.	Avg.	Lg.	TD
Sept. 14	at New York Giants	Benny Snell Jr.	19	113	5.9	30	0
Sept. 20	Denver Broncos	James Conner	16	106	6.6	59	1
Sept. 27	Houston Texans	James Conner	18	109	6.1	25	1
Oct. 18	Cleveland Browns	James Conner	20	101	5.1	14	1
	STEELER	S 100-YARD	RECE	IVING	GAM	ES	
Date	Opponent	Player	No.	Yds.	Avg.	Lg.	TD
Oct. 11	Philadelphia Eagles	Chase Claypool	7	110	15.7	35t	3
Nov. 15	Cincinnati Bengals	Diontae Johnson	6	116	19.3	46	1
Nov. 22	Jacksonville Jaguars	Diontae Johnson	12	111	9.3	23	0
Jan. 3	at Cleveland Browns	Chase Claypool	5	101	20.2	41	1
Jan. 5							
Jan. 3	STEELE	RS 300-YAR	D PAS	SING	GAME	S	
Date	STEELE! Opponent	RS 300-YAR Player	D PAS	SING Cpm.	GAME Yds.	S TD-Int.	Rtg.

Ben Roethlisberger 42

Ben Roethlisberger

Ben Roethlisberger

Ben Roethlisberger

113.8

110.1

82.7

109.4

89.2

306

333

305

342

315

4-0

2-1

3-0

2-1

27

33

34

39

	OPPONE	NT 100-YARI	RUS	HING	GAME	S	
Date	Opponent	Player	No.	Yds.	Avg.	Lg.	TD
Nov. 1	at Baltimore Ravens	J.K. Dobbins	15	113	7.5	28	0
Jan. 3	at Cleveland Browns	Nick Chubb	14	108	7.7	47t	1
	OPPONEN	T 100-YARD	RECE	IVING	GAM	ES	
Date	Opponent	Player	No.	Yds.	Avg.	Lg.	TD
Sept. 14	at New York Giants	Darius Slayton	6	102	17.0	41t	2
Oct. 11	Philadelphia Eagles	Travis Fulgham	10	152	15.2	31	1
Oct. 25	at Tennessee Titans	A.J. Brown	6	153	25.5	73t	1
Nov. 1	at Baltimore Ravens	Willie Snead	5	106	21.2	24	0
Nov. 15	Cincinnati Bengals	Tee Higgins	7	115	16.4	54	1
Dec. 13	at Buffalo Bills	Stefon Diggs	10	130	13.0	23	1
	OPPONE	NT 300-YAR	D PAS	SING	GAME	S	
Date	Opponent	Player	Att.	Cpm.	Yds.	TD-Int.	Rtg.











2020 OPENING DRIVES

	FIRST HA	LF		SE	COND HALF	
Steelers (Date)	Points	1st Downs	Yards	Points	1st Downs	Yards
at N.Y. Giants (Sept. 14)	0	0	0	0	1	22
DENVER (Sept. 20)	0	0	8	0	1	5
HOUSTON (Sept. 27)	3	4	63	3	3	62
PHILADELPHIA (Oct. 11)	0	1	1	6	3	75
CLEVELAND (Oct. 18)	3	3	58	0	1	5
at Tennessee (Oct. 25)	7	6	75	3	2	54
at Baltimore (Nov. 1)	7	0	33	0	1	24
at Dallas (Nov. 8)	0	2	25	0	0	6
CINCINNATI (Nov. 15)	0	1	18	0	0	3
at Jacksonville (Nov. 22)	0	1	19	0	0	-1
BALTIMORE (Nov. 26)	0	0	5	0	1	44
WASHINGTON (Dec. 7)	0	0	9	0	1	3
at Buffalo (Dec. 13)	0	0	5	0	0	-9
at Cincinnati (Dec. 21)	0	0	2	6	2	67
INDIANAPOLIS (Dec. 27)	0	0	0	0	6	78
at Cleveland (Jan. 3)	0	1	24	3	1	52

	FIRST HA	LF		SE	COND HALF	
Opponent (Date)	Points	1st Downs	Yards	Points	1st Downs	Yards
at N.Y. Giants (Sept. 14)	0	2	35	0	6	87
DENVER (Sept. 20)	0	2	30	0	2	29
HOUSTON (Sept. 27)	0	0	5	0	0	6
PHILADELPHIA (Oct. 11)	0	0	-8	0	0	0
CLEVELAND (Oct. 18)	0	0	7	0	0	-16
at Tennessee (Oct. 25)	0	0	-6	0	0	-6
at Baltimore (Nov. 1)	0	0	4	0	0	0
at Dallas (Nov. 8)	3	3	65	3	3	50
CINCINNATI (Nov. 15)	0	0	-2	0	1	14
at Jacksonville (Nov. 22)	3	3	52	0	2	14
BALTIMORE (Nov. 26)	0	0	5	0	2	24
WASHINGTON (Dec. 7)	0	1	21	6	6	82
at Buffalo (Dec. 13)	0	0	1	6	4	68
at Cincinnati (Dec. 21)	0	0	3	0	0	2
INDIANAPOLIS (Dec. 27)	6	5	70	3	3	65
at Cleveland (Jan. 3)	0	1	24	0	1	15

www.steelers.com



		BEN	RUETHLIS			10-YARD PA -26-1 as a starter)		MES (7I)		
Date	Opponent	Att	Стр	Yds	Pct	TD	Int	Lg	Rtg	Result
2/18/04	at N.Y. Giants	28	18	316	64.3	1	2	40	84.8	W, 33-30
2/4/05	CINCINNATI	41	29	386	70.7	3	3	41	94.2	L, 38-31
10/29/06	at Oakland	37	25	301	67.6	1	4	49	61.7	L, 20-13
1/5/06	DENVER	38	54	433	70.4	1	3	63	77.2	L, 31-20
10/5/08	at Jacksonville	41	26	309	63.4	3	1	48	100.6	W, 26-21
1/16/08	SAN DIEGO	41	31	308	75.6	0	0	30	96.4	W, 11-10
2/21/08	at Tennessee	39	25	329	64.1	2	2	31	86.4	L, 31-14
9/10/09	TENNESSEE	43	33	363	76.7	1	2	34T	89.6	W, 13-10
0/4/09	SAN DIEGO	33	26	333	79.0	2	0	35	128.9	W, 38-28
10/18/09	CLEVELAND	35	23	417	65.7	2	1	52T	113.6	W, 28-14
1/22/09	at Kansas City	42	32	398	76.2	3	2	41	109.0	L, 27-24 (OT
2/20/09	GREEN BAY	46	29	503	63.0	3	0	60T	121.9	W, 37-36
0/24/10	at Miami	27	19	302	70.4	2	0	53T	132.0	W, 23-22
1/14/10	NEW ENGLAND	49	30	387	61.2	3	1	33T	97.9	L, 39-26
2/23/10	CAROLINA	32	22	320	68.8	1	0	43T	111.5	W, 27-3
9/25/11	at Indianapolis	37	25	364	67.6	1	1	81T	97.1	W, 23-20
0/23/11	at Arizona	39	26	361	66.7	3	0	95T	121.8	W, 32-20
0/30/11	NEW ENGLAND	50	36	365	72.0	2	1	26	97.5	W, 25-17
1/6/11	BALTIMORE	37	20	330	54.1	1	1	32	82.0	L, 23-20
2/19/11	at San Francisco	44	25	330	56.8	0	3	39	52.3	L, 20-3
/23/12	at Oakland	49	36	384	73.5	4	0	22	123.2	L, 34-31
0/11/12	at Tennessee	40	24	363	60.0	1	1	82T	87.8	L, 26-23
2/16/12	at Dallas	40	24	339	60.0	2	1	60	93.6	L, 26-24 (OT
9/22/13	CHICAGO	41	26	406	63.4	2	2	45	92.1	L, 40-23
9/29/13	vs. Minnesota	51	36	383	70.6	1	1	36	90.6	L, 34-27
11/3/13	at New England	48	28	400	58.3	4	2	42	95.8	L, 55-31
11/17/13	DETROIT	45	29	367	64.4	4	0	47T	119.4	W, 37-27
12/8/13	MIAMI	39	23	349	58.9	3	0	67	114.2	L, 34-28
9/7/14	CLEVELAND	34	23	365	67.6	1	1	41	100.7	W, 30-27
9/28/14	TAMPA BAY	40	29	314	72.5	3	0	31	120.2	L, 27-24
	INDIANAPOLIS	49	40	522	81.6	6	0	52	150.6	W, 51-34
11/2/14	BALTIMORE	37	25	340	67.6	6	0	54T	136.3	W, 43-23
1/9/14	at N.Y. Jets	43	30	343	69.8	1	2	80T	81.8	L, 20-13
1/30/14	NEW ORLEANS	58	32	435	55.2	2		48	76.4	L, 35-32
						2	2			
2/7/14	at Cincinnati	39	25	350	64.1	3	0	94T	118.5	W, 42-21
2/14/14	at Atlanta	35	27	360	77.1	0	0	44 62T	109.2	W, 27-20
12/28/14	CINCINNATI	38	24	317	63.2	2	1	63T	96.1	W, 27-17
9/10/15	at New England	38	26	351	68.4	1		43	95.4	L, 28-21
9/20/15	SAN FRANCISCO	27	21	369	77.8	3	0	59	155.8	W, 43-18
11/8/15	OAKLAND	44	24	334	54.5	2	1	59	84.8	W, 38-35
	CLEVELAND	33	22	379	66.7	3	1	64	123.2	W, 30-9
1/29/15	at Seattle	55	36	456	65.5	1	2	69T	82.1	L, 39-30
2/6/15	INDIANAPOLIS	39	24	364	61.5	4	0	68T	126.4	W, 45-10
2/20/15	DENVER	55	40	380	72.7	3	2	23T	94.5	W, 34-27
/3/16	at Cleveland	36	24	349	66.7	3	2	66	102.7	W, 28-12
/12/16	at Washington	37	27	300	73.0	3	1	42	112.4	W, 38-16
0/2/16	KANSAS CITY	27	22	300	81.5	5	0	47	152.5	W, 43-14
0/9/16	N.Y. JETS	47	34	380	72.3	4	0	72T	124.4	W, 31-13
1/13/16	DALLAS	46	37	408	80.4	3	0	44	125.4	L, 35-30
0/8/17	JACKSONVILLE	55	33	312	60.0	0	5	49	37.8	L, 30-9

y @Steelers
 y @Steelers
 Q Steelers

 y @Steelers
 Q Steelers



		BEN	ROETHLIS		CAREER 30 EASON — 66 (38-			MES (71)		
Date	Opponent	Att	Стр	Yds	Pct	TD	Int	Lg	Rtg	Result
10/29/17	at Detroit	31	17	317	54.8	1	1	97T	87.7	W, 20-15
11/26/17	GREEN BAY	45	33	351	73.3	4	2	39	106.8	W, 31-28
12/10/17	BALTIMORE	66	44	506	66.7	2	0	57	99.7	W, 39-38
9/9/18	at Cleveland	41	23	335	56.1	1	3	67	60.5	T, 21-21 (OT)
9/16/18	KANSAS CITY	60	39	452	65.0	3	0	46	104.3	L, 42-37
9/24/18	at Tampa Bay	38	30	353	78.9	3	1	75T	120.7	W, 30-27
10/14/18	at Cincinnati	46	32	369	69.6	1	0	48	100.7	W, 28-21
11/8/18	CAROLINA	25	22	328	88.0	5	0	75T	158.3	W, 52-21
11/18/18	at Jacksonville	47	27	314	57.4	2	3	78T	65.4	W, 20-16
11/25/18	at Denver	56	41	462	73.2	1	2	97T	88.5	L, 24-17
12/23/18	at New Orleans	50	33	380	66.8	3	0	49	108.8	L, 31-28
9/20/20	vs. Denver	41	29	311	70.7	2	1	84T	98.7	W, 26-21
11/8/20	at Dallas	42	29	306	69.0	3	0	42	113.8	W, 24-19
11/15/20	CINCINNATI	46	27	333	58.7	4	0	46	110.1	W, 36-10
12/7/20	WASHINGTON	53	33	305	62.3	2	1	50T	82.7	L, 23-17
12/27/20	INDIANAPOLIS	34	49	342	69.4	3	0	39T	109.4	W, 28-24
					POSTSEASON —	5 (0-5)				
Date	Opponent	Att	Cmp	Yds	Pct	TD	Int	Lg	Rtg	Result
1/5/08	JACKSONVILLE	42	29	337	69.0	2	3	37	79.5	L, 31-29
1/3/15	BALTIMORE	45	31	334	68.9	1	2	44	79.3	L, 30-17
1/17/16	at Denver	37	24	339	64.9	0	0	58	94.3	L, 23-16
1/22/17	at New England	47	31	314	66.0	1	1	30t	83.1	L, 36-19
1/14/18	JACKSONVILLE	58	37	469	63.8	5	1	43t	110.5	L, 45-42

BEN ROETHLISBERGER'S GAME-WINNING DRIVES (50)

(Victories in which Roethlisberger rallied the team from a fourth-quarter deficit or tie)

REGULAR SEASON — 4	6
--------------------	---

Date	Opponent	Down	Won	Go-Ahead Score	Drive	Clock at end	Passing
10/3/04	CINCINNATI	14-17	28-17	Bettis 1-yd. run	13-89; 6:41	9:03	2-3, 17 yds.
10/17/04	at Dallas	10-20	24-20	Bettis 2-yd. run	5-24; 1:50	0:30	2-2, 17 yds.
12/5/04	at Jacksonville	14-16	17-16	Reed 37-yd. FG	6-56; 1:37	0:18	3-3, 39 yds.
12/12/04	N.Y. JETS	3-3	17-6	Tuman 10-yd. pass from Bettis	8-80; 2:09	12:51	2-2, 47 yds.
12/18/04	at N.Y. Giants	26-30	33-30	Bettis 1-yd. run	7-67; 3:20	4:57	4-4, 69 yds.
10/10/05	at San Diego	21-22	24-22	Reed 40-yd. FG	11-40; 4:36	0:06	3-3, 19 yds.
10/31/05	BALTIMORE	17-19	20-19	Reed 37-yd. FG	8-60; 1:45	1:36	2-2, 37 yds.
11/12/06	NEW ORLEANS	24-24	38-31	Parker 3-yd. run	6-78; 3:34	14:55	0-0, 0 yds.
11/19/06	at Cleveland	10-20	24-20	Parker 4-yd. pass from Roethlisberger	11-77; 2:34	0:32	6-9, 72 yds.
12/31/06	at Cincinnati	14-17	23-17(OT)	Holmes 67-yd. pass from Roethlisberger	3-78; 1:33	13:27	1-1, 67 yds.
1/11/07	CLEVELAND	21-16	31-28	Roethlisberger 30-yd. run	7-66; 3:15	11:32	2-4, 34 yds.
11/26/07	MIAMI	0-0	3-0	Reed 24-yd. FG	9-36; 3:56	0:17	4-5, 44 yds.
9/29/08	BALTIMORE	20-20	23-20 (OT)	Reed 46-yd. FG	7-29; 3:56	8:55	2-3, 31 yds.
10/5/08	at Jacksonville	20-21	26-21	Ward 8-yd. pass from Roethlisberger	11-80; 4:40	1:53	6-8, 61 yds.
11/16/08	SAN DIEGO	8-10	11-10	Reed 32-yd. FG	13-73; 6:30	0:11	6-6, 61 yds.
12/14/08	BALTIMORE	6-9	13-9	Holmes 4-yd. pass from Roethlisberger	12-92; 2:53	0:43	7-11, 89 yds.
9/10/09	TENNESSEE	10-10	13-10 (OT)	Reed 33-yd. FG	10-63; 4:32	0:00	5-7, 60 yds.
12/20/09	GREEN BAY	30-36	37-36	Wallace 19-yd. pass from Roethlisberger	11-86; 2:06	0:00	6-11, 90 yds.
12/27/09	BALTIMORE	20-20	23-20	Reed 38-yd. FG	8-44; 3:38	5:25	5-7, 44 yds.
10/24/10	at Miami	20-22	23-22	Reed 18-yd. FG	8-47; 2:51	2:26	2-2, 31 yds.
1/28/10	at Buffalo	16-16	19-16 (OT)	Suisham 41-yd. FG	13-58; 7:06	0:00	1-3, 17 yds.
12/5/10	at Baltimore	6-10	13-10	Redman 9-yd. pass from Roethlisberger	3-9; 0:22	2:51	1-3, 9 yds.
9/25/11	at Indianapolis	20-20	23-20	Suisham 38-yd. FG	10-60; 2:05	0:04	3-4, 39 yds.
10/7/12	PHILADELPHIA	13-14	16-14	Suisham 34-yd. FG	14-64; 6:33	0:00	4-5, 50 yds.



21-24

28-24

BEN ROETHLISBERGER'S GAME-WINNING DRIVES (50)

(Victories in which Roethlisberger rallied the team from a fourth-quarter deficit or tie)

				REGULAR SEASON — 46		,	
Date	Opponent	Down	Won	Go-Ahead Score	Drive	Clock at end	Passing
10/21/12	at Cincinnati	17-17	24-17	Rainey 11-yd. run	8-67; 4:42	14:16	5-5, 54 yds.
11/4/12	at N.Y. Giants	17-20	24-20	Redman 1-yd. run	9-51; 4:53	4:02	2-4, 26 yds.
10/20/13	BALTIMORE	16-16	19-16	Suisham 42-yd. FG	7-39; 1:58	0:00	3-4, 31 yds.
11/17/13	DETROIT	23-27	37-27	W. Johnson 1-yd. pass from Roethlisberger	16-97; 8:03	4:46	7-10, 82 yds.
12/22/13	at Green Bay	31-31	38-31	Bell 1-yd. run	5-17; 0:26	1:25	1-2, 5 yds.
9/7/14	CLEVELAND	27-27	30-27	Suisham 41 yd. FG	5-33; 0:47	0:00	3-4, 33 yds.
11/17/14	at Tennessee	13-24	27-24	Brown 12 yd. pass from Roethlisberger	8-65; 4:02	9:01	4-5, 45 yds.
12/7/14	at Cincinnati	20-21	42-21	Bell 13 yd. run	4-24; 1:18	11:27	1-2, 8 yds.
12/20/15	DENVER	27-27	34-27	Brown 23 yd. pass from Roethlisberger	3-37; 0:56	3:24	2-2, 32 yds.
12/18/16	at Cincinnati	20-18	24-20	Rogers 24 yd. pass from Roethlisberger	5-69; 3:22	7:29	2-2, 34 yds.
12/25/16	BALTIMORE	20-10	31-27	Brown 4 yd. pass from Roethlisberger	10-75; 1:09	0:09	8-10, 75 yds.
11/12/17	at Indianapolis	17-9	20-17	Boswell 33-yd. FG	10-70; 3:10	0:00	4-4, 66 yds.
11/26/17	GREEN BAY	28-28	31-28	Boswell 53-yd. FG	4-35; 0:17	0:00	3-3, 35 yds.
12/4/17	at Cincinnati	20-20	23-20	Boswell 38-yd. FG	8-39; 2:42	0:00	3-3, 26 yds.
12/10/17	BALTIMORE	38-36	39-38	Boswell 46 yd. FG	10-55; 1:45	0:42	4-7, 62 yds
10/14/18	at Cincinnati	21-20	28-21	Brown 31 yd. pass from Roethlisberger	7-77; 1:08	0:10	4-8, 72 yds.
11/18/18	at Jacksonville	6-16	20-16	Roethlisberger 1 yd. run	7-68; 1:37	0:05	3-6, 66 yds.
12/30/18	CINCINNATI	13-13	16-13	McCrane 35 yd. FG	12-58; 4:21	1:56	5-7, 49 yds.
9/27/20	HOUSTON	21-20	28-21	Conner 12 yd. run	12-79; 7:03	6:24	6-7, 42 yds.
11/1/20	at Baltimore	24-21	28-24	Claypool 8 yd. pass from Roethlisberger	8-80; 4:27	7:29	7-8, 45 yds.
11/9/20	at Dallas	19-18	24-19	Ebron 8 yd. pass from Roethlisberger	6-79; 1:57	2:14	4-6, 64 yds.

				POSTSEASON – 4			
Date	Opponent	Down	Won	Go-Ahead Score	Drive	Clock at end	Passing
1/15/05	N.Y. JETS	10-17	20-17 (OT)	Reed 33-yd. FG	14-72; 8:19	3:56	3-4, 32 yds.
2/1/09	vs. Arizona	20-23	27-23	Holmes 6-yd. pass from Roethlisberger	8-78; 2:02	0:35	5-7, 84 yds.
1/15/11	vs. Baltimore	24-24	31-24	Mendenhall 1-yd. run	11-65; 2:21	1:31	2-6, 70 yds.
1/9/16	at Cincinnati	15-16	18-16	Boswell 35 yd. FG	9-74; 1:09	0:14	5-7, 40 yds.

Smith-Schuster 25 yd. pass from Roethlisberger | 10-84; 4:28

7:38

6-8, 69 yds.

12/27/20 INDIANAPOLIS



			BEN ROE	THLISBER(GER'S 3+ T	OUCHDOWN	GAMES (S	56)		
				REGULAR	SEASON – 54 (3	9-14 as a starter)			
Date	Opponent	Att	Comp	Yds	Pct	TD	Int	LG	Rating	Result
12/4/05	CINCINNATI	41	29	386	70.7	3	3	41	94.2	L, 38-31
10/22/06	at Atlanta	22	16	238	72.7	3	0	36	147.3	L, 41-38 (OT)
11/12/06	NEW ORLEANS	28	17	264	60.7	3	0	46	127.7	W, 38-31
9/9/07	at Cleveland	23	12	161	52.2	4	0	40	114.3	W, 34-7
10/21/07	at Denver	35	24	290	68.6	4	2	40	108.0	L, 31-28
11/5/07	BALTIMORE	16	13	209	81.3	5	0	45	158.3	W, 38-7
12/16/07	JACKSONVILLE	32	15	142	46.9	3	0	30	90.9	L, 29-22
12/20/07	at St. Louis	20	16	261	80.0	3	0	83	158.3	W, 41-24
10/5/08	at Jacksonville	41	26	309	63.4	3	1	48	100.6	W, 26-21
10/11/09	at Detroit	30	23	277	76.6	3	1	47t	123.9	W, 28-20
11/9/09	at Denver	29	21	233	72.4	3	1	35	116.0	W, 28-10
11/22/09	at Kansas City	42	32	398	76.2	3	2	41	109.0	L, 27-24
12/20/09	GREEN BAY	46	29	503	63.0	3	0	60t	121.9	W, 37-36
1/3/10	at Miami	27	18	220	66.6	3	0	54t	128.6	W, 30-24
10/17/10	CLEVELAND	27	16	257	59.3	3	1	50	112.7	W, 28-10
11/14/10	NEW ENGLAND	49	30	387	61.2	3	1	33t	97.9	L, 39-26
11/21/10	OAKLAND	29	18	275	62.1	3	0	52t	127.8	W, 35-3
10/9/11	TENNESSEE	34	24	228	70.6	5	1	40t	116.2	W, 38-17
10/23/11	at Arizona	39	26	361	66.7	3	0	95t	121.8	W, 32-20
9/23/12	at Oakland	49	36	384	73.5	4	0	22	123.2	L, 34-31
10/28/12	WASHINGTON	33	24	222	72.7	3	0	27	121.0	W, 27-12
12/9/12	SAN DIEGO	42	22	285	52.4	3	1	40t	87.9	L, 34-24
12/30/12	CLEVELAND	23	15	134	65.2	3	0	16	120.3	W, 24-10
11/3/13	at New England	48	28	400	58.3	4	2	42	95.8	L, 55-31
11/17/13	DETROIT	45	29	367	64.4	4	0	47t	119.4	W, 37-27
12/8/13	MIAMI	39	23	349	58.9	3	0	67	114.2	L, 34-28
9/28/14	TAMPA BAY	40	29	314	72.5	3	0	31	120.2	L, 27-24
10/26/14	INDIANAPOLIS	49	40	522	81.6	6	0	52	150.6	W, 51-34
11/2/14	BALTIMORE	37	25	340	67.6	6	0	54t	136.3	W, 43-23
12/7/14	at Cincinnati	39	25	350	64.1	3	0	94t	118.5	W, 42-21
9/20/15	SAN FRANCISCO	27	21	369	77.8	3	0	59	155.8	W, 43-18
*11/15/15		33	22	379	66.7	3	1	64	123.2	W, 30-9
12/6/15	INDIANAPOLIS	39	24	364	61.5	4	0	68t	126.4	W, 45-10
12/20/15	DENVER	55	40	380	72.7	3	2	23t	94.5	W, 34-27

www.steelers.com



BEN ROETHLISBERGER'S 3+ TOUCHDOWN GAMES (56)										
				REGULAR S	SEASON – 54 (39	9-14 as a starter	r)			
Date	Opponent	Att	Comp	Yds	Pct	TD	Int	LG	Rating	Result
1/3/16	at Cleveland	36	24	349	66.7	3	2	66	102.7	W, 28-12
9/12/16	at Washington	37	27	300	73.0	3	1	42	112.4	W, 38-16
9/18/16	CINCINNATI	37	19	259	51.4	3	2	53	78.5	W, 24-16
10/2/16	KANSAS CITY	27	22	300	81.5	5	0	47	152.5	W, 43-14
10/9/16	N.Y. JETS	47	34	380	72.3	4	0	72t	124.4	W, 31-13
11/13/16	DALLAS	46	37	408	80.4	3	0	44	125.4	L, 35-30
11/24/16	at Indianapolis	20	14	221	70.0	3	0	35	146.0	W, 28-7
12/25/16	BALTIMORE	33	24	279	72.7	3	2	39	103.0	W, 31-27
11/16/17	TENNESSEE	45	30	299	66.7	4	0	41T	115.0	W, 40-17
11/26/17	GREEN BAY	45	33	351	73.3	4	2	39	106.8	W, 31-28
9/16/18	KANSAS CITY	60	39	452	65.0	3	0	46	104.3	L, 42-37
9/24/18	at Tampa Bay	38	30	353	78.9	3	1	75T	120.7	W, 30-27
10/7/18	ATLANTA	29	19	250	65.5	3	1	47T	112.7	W, 41-17
11/8/18	CAROLINA	25	22	328	88.0	5	0	75T	158.3	W, 52-21
12/18/18	at New Orleans	50	33	380	66.0	3	0	49	108.8	L, 31-28
9/14/20	at N.Y. Giants	32	21	229	65.6	3	0	28	117.8	W, 26-16
10/11/20	PHILADELPHIA	34	27	239	79.4	3	0	35T	125.4	W, 38-29
11/8/20	at Dallas	42	29	306	69.0	3	0	42	113.8	W, 24-19
11/15/20	CINCINNATI	46	27	333	58.7	4	0	46	110.1	W, 36-10
12/28/20	INDIANAPOLIS	34	39	342	69.4	3	0	39	109/4	W, 28-24
*Did not st	art vs. Cleveland									

BEN ROETHLISBERGER'S 3+ TOUCHDOWN GAMES (55)
--

	POSTSEASON — 2 (1-1)									
Date	Opponent	Att	Стр	Yds	Pct	TD	Int	Lg	Rtg	Result
1/8/06	at Cincinnati	19	14	208	73.7	3	0	54	148.7	W, 31-17
1/14/18	JACKSONVILLE	58	37	469	63.8	5	1	43t	110.5	L, 45-42



		I	BEN ROETHL					G (102)		
Data	0	844	Comm			4-12 as a starte		16	Deting	Donale
Date 11/8/18	Opponent CAROLINA	Att 25	Comp 22	Yds 328	Pct 88.0	TD 5	Int 0	LG 75T	Rating 158.3	Result W, 52-21
12/20/07	at St. Louis	20	16	261	80.0	3	0	83	158.3	W, 41-24
11/5/07	BALTIMORE	16	13	209	81.3	5	0	45	158.3	W, 38-7
9/11/05	TENNESSEE	11	9	218	81.8	2	0	63t	158.3	W, 34-7
12/5/04	at Jacksonville	17	14	221	82.5	2	0	37t	158.0	W, 17-16
9/20/15	SAN FRANCISCO	27	21	369	77.8	3	0	59	155.8	W, 43-18
10/15/06	KANSAS CITY	19	16	238	84.2	2	0	50	153.8	W, 45-16
10/13/06	KANSAS CITY	27	22	300	81.5	5	0	47	152.5	W, 43-7
		49	40	522	81.6	6		52	150.6	
10/26/14	INDIANAPOLIS					3	0			W, 51-34
	at Atlanta	22	16	238	72.7		0	36	147.3	L, 41-38
9/7/08	HOUSTON	14	13	137	92.9	2	0	29	147.0	W, 38-17
	at Indianapolis	20	14	221	70.0	3	0	35	146.0	W, 28-7
1/2/11	at Cleveland	22	15	280	68.2	2	0	56t	141.3	W, 41-9
9/18/05	at Houston	21	14	254	66.7	2	0	54	139.8	W, 27-7
11/2/14	BALTIMORE	37	25	340	67.6	6	0	54t	136.3	W, 43-23
10/24/10	at Miami	27	19	302	70.4	2	0	53t	132.0	W, 23-22
12/9/18	at Oakland	29	25	282	86.2	2	0	48	130.2	L, 24-21
12/8/11	CLEVELAND	21	16	280	76.2	2	1	79t	129.6	W, 14-3
10/4/09	SAN DIEGO	33	26	333	79.0	2	0	35	128.9	W, 38-28
1/3/10	at Miami	27	18	220	66.6	3	0	54t	128.6	W, 30-24
11/21/10	OAKLAND	29	18	275	62.1	3	0	52t	127.8	W, 35-3
11/12/06	NEW ORLEANS	28	17	264	60.7	3	0	46	127.7	W, 38-31
12/6/15	INDIANAPOLIS	39	24	364	61.5	4	0	68t	126.4	W, 45-10
10/31/04	NEW ENGLAND	24	18	196	75.0	2	0	47t	126.4	W, 34-20
10/17/04	at Dallas	25	21	193	84.0	2	0	32	125.5	W, 24-20
11/13/16	DALLAS	46	37	408	80.4	3	0	44	125.4	L, 35-30
10/11/20	PHILADELPHIA	34	27	239	79.4	3	0	35T	125.4	W, 38-29
9/16/12	N.Y. JETS	31	24	275	77.4	2	0	37t	125.1	W, 27-10
12/26/04	BALTIMORE	19	14	221	73.7	2	1	36t	125.1	W, 20-7
10/9/16	N.Y. JETS	47	34	380	72.3	4	0	72t	124.4	W, 31-13
10/11/09	at Detroit	30	23	277	76.6	3	1	47t	123.9	W, 28-20
12/6/09	OAKLAND	24	18	278	75.0	2	1	57	123.3	L, 27-24
*11/15/15	CLEVELAND	33	22	379	66.7	3	1	64	123.2	W, 30-9
9/23/12	at Oakland	49	36	384	73.5	4	0	22	123.2	L, 34-31
12/20/09	GREEN BAY	46	29	503	63.0	3	0	60t	121.9	W, 37-36
10/23/11	at Arizona	39	26	361	66.7	3	0	95t	121.8	W, 32-20
10/28/12	WASHINGTON	33	24	222	72.7	3	0	27	121.0	W, 27-12
10/7/07	SEATTLE	22	18	206	81.8	1	0	25	120.8	W, 21-0
9/24/18	at Tampa Bay	38	30	353	78.9	3	1	75T	120.7	W, 30-27
12/30/12	CLEVELAND	23	15	134	65.2	3	0	16	120.3	W, 24-10
9/28/14	TAMPA BAY	40	29	314	72.5	3	0	31	120.2	L, 27-24
12/24/05	at Cleveland	20	13	226	65.0	1	0	46	120.0	W, 41-0
11/17/13	DETROIT	45	29	367	64.4	4	0	47t	119.4	W, 37-27
12/7/14	at Cincinnati	39	25	350	64.1	3	0	94t	118.5	W, 42-21
9/14/20	at N.Y. Giants	32	21	229	65.6	3	0	28	117.8	W, 26-16
0/22/17	CINCINNATI	24	14	224	58.3	2	0	42	117.4	W, 29-14
12/4/11	CINCINNATI	23	15	176	65.2	2	0	45	117.3	W, 35-7
10/9/11	TENNESSEE	34	24	228	70.6	5	1	40t	116.2	W, 38-17
1/9/09	at Denver	29	21	233	72.4	3	1	35	116.0	W, 28-10
9/18/11	SEATTLE	30	22	298	73.3	1	0	53	115.7	W, 24-0
1/16/17	TENNESSEE	45	30	290	66.7	4	0	41t	115.7	W, 40-17
		29	20	299	69.0	2	0	411	115.0	W, 34-6
	at Houston	29			52.2			49		
	at Cleveland	25	12	161		4	0		114.3	W, 34-7
9/9/07 12/8/13	MIAMI	39	23	349	58.9	3	0	62	114.2	L, 34-28

y @Steelers **y** @SteelersPRDept

f /Steelers

@@Steelers

@Steelers





		В	EN ROETHL	ISBERGER	'S 100+ PA	SSER RAT	ING GAMES	(102)		
				REGULAR S	SEASON – 97 (8	4-12 as a starte	r)			
Date	Opponent	Att	Comp	Yds	Pct	TD	Int	LG	Rating	Result
10/13/13	at N.Y. Jets	30	23	264	76.7	1	0	55t	113.8	W, 19-6
11/8/20	at Dallas	42	29	306	69.0	3	0	42	113.8	W, 24-19
10/18/09	CLEVELAND	35	23	417	65.7	2	1	52t	113.6	W, 28-14
10/17/10	CLEVELAND	27	16	257	59.3	3	1	50	112.7	W, 28-10
10/7/18	ATLANTA	29	19	250	65.5	3	1	47t	112.7	W, 41-17
9/21/14	at Carolina	30	22	196	73.3	2	0	30	112.6	W, 37-19
9/12/16	at Washington	37	27	300	73.0	3	1	42	112.4	W, 38-16
12/21/14	KANSAS CITY	25	18	220	72.0	1	0	44	112.1	W, 20-12
12/23/10	CAROLINA	32	22	320	68.8	1	0	43t	111.5	W, 27-3
12/17/17	NEW ENGLAND	30	22	281	73.3	2	1	69	110.6	L, 27-24
9/14/08	at Cleveland	20	13	179	65.0	1	0	48	110.2	W, 10-6
11/15/20	CINCINNATI	46	27	333	58.7	4	0	46	110.1	W, 36-10
10/28/07	at Cincinnati	26	19	230	73.1	2	1	42	109.5	W, 24-13
12/27/20	INDIANAPOLIS	34	49	342	69.4	3	0	39t	109.4	W, 28-24
11/7/04	PHILADELPHIA	18	11	183	61.1	2	1	47	109.3	W, 27-3
12/14/14	at Atlanta	35	27	360	77.1	0	0	44	109.2	W, 27-20
12/11/05	CHICAGO	20	13	173	65.0	1	0	45	109.0	W, 21-9
11/22/09	at Kansas City	42	32	398	76.2	3	2	41	109.0	L, 27-24
12/23/18	at New Orleans	50	33	380	66.0	3	0	49	108.8	L, 31-28
10/19/08	at Cincinnati	28	17	216	60.7	2	0	50t	108.6	W, 38-10
10/21/07	at Denver	35	24	290	68.6	4	2	40	108.0	L, 31-28
10/10/04	CLEVELAND	21	16	231	76.2	1	1	48	107.4	W, 34-23
10/20/13	BALTIMORE	23	17	160	73.9	1	0	19	107.2	W, 19-16
11/26/17	GREEN BAY	45	33	351	73.3	4	2	39	106.8	W, 31-28
9/23/07	SAN FRANCISCO	20	13	160	65.0	1	0	29	106.2	W, 37-16
12/7/06	CLEVELAND	21	11	225	52.0	1	0	49t	106.2	W, 27-7
10/2/05	at San Diego	26	17	225	65.4	1	0	33	105.4	W, 24-22
11/21/04	at Cincinnati	21	15	138	71.4	1	0	26	104.9	W, 19-14
9/17/17	MINNESOTA	35	23	243	65.7	2	0	51	104.8	W, 26-9
9/16/18	KANSAS CITY	60	39	452	65.0	3	0	46	104.3	L, 42-37
10/5/14	at Jacksonville	36	26	273	72.2	1	0	30	103.1	W, 17-9
12/25/16	BALTIMORE	33	24	279	72.7	3	2	39	103.0	W, 31-27
1/3/16	at Cleveland	36	24	349	66.7	3	2	66	102.7	W, 28-12
11/24/13	at Cleveland	34	22	217	64.7	2	0	41t	102.2	W, 27-11
9/27/20	HOUSTON	36	23	237	63.4	2	0	26	101.3	W, 28-21
12/17/06	at Carolina	17	10	125	58.8	1	0	21	101.3	W, 37-3
11/1/20	at Baltimore	32	21	182	65.6	2	0	24	101.3	W, 28-24
10/3/04	CINCINNATI	25	17	174	68.0	1	0	30	101.1	W, 28-17
10/18/20	CLEVELAND	14	22	162	63.6	1	0	36	100.9	W, 38-7
9/7/14	CLEVELAND	34	23	365	67.6	1	1	41	100.7	W, 30-27
10/14/18	at Cincinnati	46	32	369	69.6	1	0	48	100.7	W, 28-21
10/5/08	at Jacksonville	41	26	309	63.4	3	1	48t	100.6	W, 26-21
*Did not sta	art vs. Cleveland									

POSTSEASON — 5 (4-1)										
Date	Opponent	Att	Стр	Yds	Pct	TD	Int	Lg	Rtg	Result
1/8/06	at Cincinnati	19	14	208	73.7	3	0	54	148.7	W, 31-17
1/22/06	at Denver	29	21	275	72.4	2	0	30	124.9	W, 34-17
1/14/18	JACKSONVILLE	58	37	469	63.8	5	1	43t	110.5	L, 45-42
1/8/17	MIAMI	18	13	197	72.2	2	2	62t	105.3	W, 30-12
1/15/11	BALTIMORE	32	19	226	59.4	2	0	58	101.8	W, 31-24

www.steelers.com



BEN ROETHLISBERGER IN CLOSE GAMES
Overall Record in Games Decided By Six Points or Less — 59-36-1

	Overall Record in Games	Decided By Six P	oints or Less — 59	9-36-1
Date	Opponent	Score	Result	Margin
10/17/04	at Dallas	24-20	W	+4
11/21/04	at Cincinnati	19-14	W	+5
12/5/04	at Jacksonville	17-16	W	+1
12/18/04	at N.Y. Giants	33-30	W	+3
9/25/05	NEW ENGLAND	23-20	L	-3
10/10/05	at San Diego	24-22	W	+2
10/31/05	BALTIMORE	20-19	W	+1
10/22/06	at Atlanta	41-38 (OT)	L	-3
11/19/06	at Cleveland	24-20	W	+4
12/31/06	at Cincinnati	23-17 (OT)	W	+6
10/21/07	at Denver	31-28	L	-3
11/11/07	CLEVELAND	31-28	W	+3
11/18/07	at N.Y. Jets	19-16 (OT)	L	-3
11/26/07	MIAMI	3-0	W	+3
9/14/08	at Cleveland	10-6	W	+4
9/29/08	BALTIMORE *	23-20 (OT)	W	+3
10/5/08	at Jacksonville	26-21	W	+5
11/9/08	INDIANAPOLIS	24-20	L	-4
11/16/08	SAN DIEGO	11-10	W	+1
12/14/08	at Baltimore	13-9	W	+4
9/10/09	TENNESSEE	13-10 (OT)	W	+3
9/20/09	at Chicago	17-14	L	-3
9/27/09	at Cincinnati	23-20	L	-3
11/15/09	CINCINNATI	18-12	L	-6
11/22/09	at Kansas City	27-24	L	-3
12/6/09	OAKLAND	27-24	L	-3
12/20/09	GREEN BAY	27-26	W	+1
12/27/09	BALTIMORE	23-20	W	+3
1/3/10	at Miami	30-24	W	+6
10/24/10	at Miami	23-22	W	+1
11/8/10	at Cincinnati	27-21	W	+6
11/28/10	at Buffalo *	19-16 (OT)	W	+3
12/5/10	at Baltimore	13-10	W	+3
12/19/10	N.Y. JETS	22-17	L	-5
9/25/11	at Indianapolis	23-20	W	+3
10/16/11	JACKSONVILLE	17-13	W	+4
11/6/11	BALTIMORE	23-20	L	-3
11/27/11	at Kansas City	13-9	W	+4
1/1/12	at Cleveland	13-9	W	+4
9/23/12	at Oakland	34-31	L	-3
10/7/12	PHILADELPHIA	16-14	W	+2
10/11/12	at Tennessee	26-23	L	-3
11/4/12	at N.Y. Giants	24-20	W	+4
11/12/12	KANSAS CITY*	16-13 (OT)	W	+3
12/16/12	at Dallas*	27-24 (OT)	L	-3
12/23/12	CINCINNATI	13-10	L	-3
10/20/13	BALTIMORE	19-16	W	+3
10/27/13	at Oakland	21-18	L	-3
11/28/13	at Baltimore	22-20	L	-2
12/8/13	MIAMI	34-28	L	-6
9/7/14	CLEVELAND	30-27	W	+3
9/28/14	TAMPA BAY	27-24	L	-3
11/17/14	at Tennessee	27-24	W	+3
11/30/14	NEW ORLEANS	35-32	L	-3
9/27/15	at St. Louis	12-6	W	+6

BEN ROETHLISBERGER	IN CLOSE GAMES
--------------------	----------------

11/8/15 (12/27/15 a	Opponent OAKLAND at Baltimore	Score 38-35	Result	Margin
12/27/15 a	at Baltimore		\\/	
			VV	+3
11/12/16		20-17	L	-3
11/13/16 [DALLAS	35-30	L	-5
12/18/16 a	at Cincinnati	24-20	W	+4
12/25/16 E	BALTIMORE	31-27	W	+4
9/10/17	at Cleveland	21-18	W	+3
9/24/17	at Chicago*	23-17 (OT)	L	-6
10/15/17	at Kansas City	19-13	W	+6
	at Detroit	20-15	W	+5
11/12/17 8	at Indianapolis	20-17	W	+3
	GREEN BAY	31-28	W	+3
12/4/17	at Cincinnati	23-20	W	+3
12/10/17 E	BALTIMORE	39-38	W	+1
12/17/17	NEW ENGLAND	27-24	L	-3
9/9/18	at Cleveland	21-21	T	0
9/16/18 H	KANSAS CITY	42-37	L	-5
9/24/18	at Tampa Bay	30-27	W	+3
11/18/18 8	at Jacksonville	20-16	W	+4
12/2/18 L	L.A. Chargers	33-30	L	-3
12/9/18	at Oakland	24-21	L	-3
12/23/18 a	at New Orleans	31-28	L	-3
12/30/18 (CINCINNATI	16-13	W	+3
9/15/19	SEATTLE	28-26	W	+2
9/20/20 [DENVER	26-21	W	+5
10/25/20 a	at Tennessee	27-24	W	+3
11/1/20	at Baltimore	28-24	W	+4
11/8/20	at Dallas	24-19	W	+5
12/2/20 E	BALTIMORE	19-14	W	+5
12/7/20	WASHINGTON	23-17	L	-6
	NDIANAPOLIS	28-24	W	+4

	Post-Season Record i	n Games Decided	By Six Points	or Less — 6-4	
1/15/05	N.Y. JETS * #	20-17	W	+3	
1/15/06	at Indianapolis #	21-18	W	+3	
1/5/08	JACKSONVILLE#	31-29	L	-2	
2/1/09	vs. Arizona #	27-23	W	+4	
1/23/11	N.Y. JETS #	24-19	W	+5	
2/6/11	vs. Green Bay #	31-25	L	-6	
1/8/12	at Denver #	29-23 (OT)	L	-6	
1/9/16	at Cincinnati #	18-16	W	+2	
1/15/17	at Kansas City #	18-16	W	+2	
1/14/18	JACKSONVILLE#	45-42	L	-3	
*Overtime					

*Overtime

www.steelers.com
y @Steelers
 y @Steelers
 Q @Steelers
 Q @Steelers



BI	BEN ROETHLISBERGER'S CAREER RUSHING TDS							
		REGULAR-SEASON: 19						
Date	Opponent	Play	Result					
10/10/04	CLEVELAND	Roethlisberger 6-yd. run	W, 34-23					
10/10/05	at San Diego	Roethlisberger 7-yd. run	W, 24-22					
12/18/05	at Minnesota	Roethlisberger 3-yd. run	W, 18-3					
1/1/06	DETROIT	Roethlisberger 7-yd. run	W, 35-21					
12/7/06	CLEVELAND	Roethlisberger 2-yd. run	W, 27-7					
12/17/06	at Carolina	Roethlisberger 1-yd. run	W, 37-3					
11/11/07	CLEVELAND	Roethlisberger 30-yd. run	W, 31-28					
12/2/07	CINCINNATI	Roethlisberger 6-yd. run	W, 24-10					
11/3/08	at Washington	Roethlisberger 1-yd. run	W, 23-6					
11/20/08	CINCINNATI	Roethlisberger 8-yd. run	W, 27-10					
9/20/09	at Chicago	Roethlisberger 2-yd. run	L, 17-14					
9/27/09	at Cincinnati	Roethlisberger 1-yd. run	L, 23-20					
11/21/10	OAKLAND	Roethlisberger 16-yd. run	W, 35-3					
12/23/10	CAROLINA	Roethlisberger 1-yd. run	W, 27-3					
12/22/13	at Green Bay	Roethlisberger 13-yd. run	W, 38-31					
11/6/16	at Baltimore	Roethlisberger 4-yd. run	L, 21-14					
9/16/18	KANSAS CITY	Roethlisberger 3-yd. run	L, 42-37					
11/4/18	at Baltimore	Roethlisberger 1-yd. run	W, 23-16					
11/18/18	at Jacksonville	Roethlisberger 1-yd. run	W, 20-16					
		POSTSEASON — 3						
Date	Opponent	Play	Result					
1/2/06	at Denver	Roethlisberger 4-yd. run	W, 34-17					
2/5/06	vs. Seattle	Roethlisberger 1-yd. run	W, 21-10					
1/23/11	N.Y. JETS	Roethlisberger 2-yd. run	W, 24-19					

Ben Roethlisberger's Career Touchdown Passes (By Target): (426 Total) REGULAR SEASON - 396

Antonio Brown (74); Heath Miller (41); Hines Ward (40); Mike Wallace (29); JuJu Smith-Schuster (25); Santonio Holmes (18); Martavis Bryant (14); Jerricho Cotchery (12); Emmanuel Sanders (11); Nate Washington (11); Jesse James (9); Chase Claypool (8); Diontae Johnson (7); Le'Veon Bell (7); Matt Spaeth (7); Markus Wheaton (7); Plaxico Burress (6); James Washington (6); Vance McDonald (5); Eric Ebron (5); Mewelde Moore (4); Willie Parker (4); Eli Rogers (4); Jerame Tuman (4); Najeh Davenport (3); Xavier Grimble (3); Antwaan Randle El (3); Jaylen Samuels (3); Sammie Coates (2); Darrius Heyward-Bey (2); Will Johnson (2); Rashard Mendenhall (2); Leonard Pope (2); Isaac Redman (2); Jay Riemersma (2); James Conner (1); Ladarius Green (1); Cobi Hamilton (1); Verron Haynes (1); Justin Hunter (1); David Johnson (1); Dan Kreider (1); Lance Moore (1); Quincy Morgan (1); Derek Moye (1); Roosevelt Nix (1); Michael Palmer (1); Weslye Saunders (1); Ryan Switzer (1); DeAngelo Williams (1); Cedrick Wilson (1).

POSTSEASON - 30

Hines Ward (6); Antonio Brown (4); Heath Miller (4); Martavis Bryant (3); Santonio Holmes (3); Cedrick Wilson (2); Le'Veon Bell (1); Plaxico Burress (1); Jerricho Cotchery (1); Cobi Hamilton (1); Willie Parker (1); Antwaan Randle El (1); JuJu Smith-Schuster (1); Mike Wallace (1).



		DL TYS	ON AL	UALU			
	1.5 SA	CKS OR MO	RE – Regi	ular Sea	ison (1)		,
Date	Opponent		Sacks	Yds. L	.ost	Result	
12/31/17	CLEVELAND		2.0	15		W	
		K CHRI	S Bosi	NELL			
	50+YAF	RD FIELD GO	ALS – Re	gular Se	eason (9)		
Date	Opponent	Length	Result				
10/18/15	ARIZONA	51	W				
12/6/15	INDIANAPOLIS	51	W				
11/16/17	TENNESSEE	50	W				
11/26/17	GREEN BAY	53	W				
12/10/17	BALTIMORE	52	W				
12/17/17	NEW ENGLAND	51	L				
11/8/18	CAROLINA	50	W				
11/3/19	INDIANAPOLIS	51	W				
11/8/20	DALLAS	59	W				
GAME-	-WINNING FGS (1 I	Minute of R	egulation	/0verti	me) – Re	gular Sea	son (5)
Date	Opponent	Length	Clock				
11/18/15	OAKLAND	18	0:02				
11/12/17	at Indianapolis	33	0:00				
11/26/17	GREEN BAY	53	0:00				
12/4/17	at Cincinnati	38	0:00				
12/10/17	BALTIMORE	46	0:42				
GAN	NE-WINNING FGS (1 Minute of	Regulati	on/Ovei	rtime) – I	Postseaso	n (1)
Date	Opponent	Length	Clock				
1/9/16	at Cincinnati	35	0:14				
		LB DE	IVIN B	USH			
	10 OR I	MORE TACK	LES – Reg	ular Se	ason (3)		
Date	Opponent	Tackles	U	Α	Result		
9/8/19	at New England	11	7	4	L		
9/22/19	at San Francisco	10	7	3	L		
12/29/19	at Baltimore	12	11	1	L		
	V	R CHAS	SE CLA	YPOO	IL.		
		RD RECEPTI		-			
Date	Opponent	ND NECEI II	Lg	Resul	-		
Date	opponent		-	1			
9/20/20	DENIVER		2/IT	\//			
9/20/20	DENVER at Cleveland		84T	W			
9/20/20 1/3/21	at Cleveland	AMFS (RFC	41	L	ar Spacon	(1)	
1/3/21	at Cleveland 100-YARD G		41 EIVING) –	L - Regula	1	1	Recult
1/3/21 Date	at Cleveland 100-YARD G Opponent	Rec	41 EIVING) – Yds	L Regula Avg	Lg	TD	Result
1/3/21 Date	at Cleveland 100-YARD G Opponent PHILADELPHIA	Rec 7	41 EIVING) – Yds 110	Regula Avg	Lg 35T	TD 3	Result
1/3/21 Date 10/11/20	at Cleveland 100-YARD G Opponent PHILADELPHIA SEVEN OR I	Rec 7 MORE RECE	41 EIVING) – Yds 110 PTIONS –	Regula Avg 15.7 Regula	Lg 35T r Season	TD 3 (2)	W
1/3/21 Date 10/11/20 Date	at Cleveland 100-YARD G Opponent PHILADELPHIA SEVEN OR I Opponent	Rec 7 MORE RECE Rec	41 EIVING) – Yds 110 PTIONS – Yds	L Regula 15.7 Regula Avg	Lg 35T r Season Lg	TD 3 (2) TD	W Result
1/3/21 Date 10/11/20 Date 11/8/20	at Cleveland 100-YARD C Opponent PHILADELPHIA SEVEN OR I Opponent DALLAS	7 MORE RECE Rec 8	41 EIVING) - Yds 110 PTIONS - Yds 69	Avg 15.7 Regula Avg 8.6	35T r Season Lg	TD 3 (2) TD 0	W Result
1/3/21 Date 10/11/20	at Cleveland 100-YARD G Opponent PHILADELPHIA SEVEN OR I Opponent DALLAS PHILADELPHIA	Rec 7 MORE RECE Rec 8	41 EIVING) – Yds 110 PTIONS – Yds 69 110	Avg 15.7 Regula Avg 8.6 15.7	35T r Season Lg 14 35T	TD 3 (2) TD 0 3	W Result
1/3/21 Date 10/11/20 Date 11/8/20 10/11/20	at Cleveland 100-YARD CO Opponent PHILADELPHIA SEVEN OR IO Opponent DALLAS PHILADELPHIA MULTI-TOL	Rec 7 MORE RECE Rec 8 7 JCHDOWN 0	41 EIVING) - Yds 110 PTIONS - Yds 69 110 GAMES -	Avg 15.7 Regula Avg 8.6 15.7 Regular	Lg 35T r Season Lg 14 35T Season (TD 3 (2) TD 0 3 1)	Result W W
1/3/21 Date 10/11/20 Date 11/8/20 10/11/20 Date	at Cleveland 100-YARD C Opponent PHILADELPHIA SEVEN OR I Opponent DALLAS PHILADELPHIA MULTI-TOL Opponent	Rec 7 MORE RECE Rec 8 7 JCHDOWN 0 Rec	41 EIVING) – Yds 110 PTIONS – Yds 69 110 GAMES – Yds	Regula Avg 15.7 Regula Avg 8.6 15.7 Regular Avg	Lg 35T r Season Lg 14 35T r Season (3 (2) TD 0 3 (1) TD	Result W W
1/3/21 Date 10/11/20 Date 11/8/20 10/11/20	at Cleveland 100-YARD CO Opponent PHILADELPHIA SEVEN OR IO Opponent DALLAS PHILADELPHIA MULTI-TOL	Rec 7 MORE RECE Rec 8 7 JCHDOWN 0	41 EIVING) - Yds 110 PTIONS - Yds 69 110 GAMES -	Avg 15.7 Regula Avg 8.6 15.7 Regular	Lg 35T r Season Lg 14 35T Season (TD 3 (2) TD 0 3 1)	Result W W

		RB JA	MES C	ONNEF	l	
	100-YARD	GAMES (R	USHING) -	– Regula	r Seasoi	n (9)
Date	Opponent	Att.	Yds.	Avg.	TDs	Result
9/9/18	at Cleveland	31	135	4.4	2	T
10/7/18	ATLANTA	21	110	5.2	2	W
10/14/18	at Cincinnati	19	111	5.8	2	W
10/28/18	CLEVELAND	24	146	6.1	2	W
11/4/18	at Baltimore	24	107	4.5	0	W
10/28/19	MIAMI	23	145	6.3	1	W
9/20/20	DENVER	16	106	6.6	1	W
9/27/20	HOUSTON	18	109	6.1	1	W
10/18/20	CLEVELAND	20	101	5.1	1	W
	MULTI-TOL	JCHDOWN	I GAMES -	- Regular	Seasor	ı (5)
Date	Opponent	Att.	Yds.	Avg.	TDs	Result
9/9/18	at Cleveland	31	135	4.4	2	T
10/7/18	ATLANTA	21	110	5.2	2	W
10/14/18	at Cincinnati	19	111	5.8	2	W
10/28/18	CLEVELAND	24	146	6.1	2	W
12/2/18	L.A. CHARGERS	15	60	4.0	2	L
10/13/19	at L.A. Chargers	16	41	2.6	2	W
		LB B	UD DUI	PREE		
	1.5 SA	CKS OR M	ORE – Re	gular Sea	son (5)	
Date	Opponent		Sacks	Yds. L	.ost	Result
12/11/16	at Buffalo		2.5	11.0		W
11/3/19	INDIANAPOLIS		2.0	15.0		W
12/1/19	CLEVELAND		1.5	7		W
			1 [1		14/
9/27/20	HOUSTON		1.5	3		W

2.0

13

10/18/20 CLEVELAND



		16.6	RIC EE	KUN			
	100-YARD G	AMES (RE	CEIVING)	– Regul	ar Seaso	on (1)	
Date	Opponent	Rec	Yds	Avg	Lg	TD	Result
10/4/18	at New England	9	105	11.7	28	2	L
	SEVEN OR I	MORE REC	EPTIONS -	- Regula	r Seaso	n (6)	
Date	Opponent	Rec	Yds	Avg	Lg	TD	Result
10/30/16	at Houston	7	79	11.3	34	0	L
11/6/16	at Dallas	8	93	11.6	21	0	L
12/26/16	at Minnesota	7	92	13.1	23	0	W
12/10/17	at Tampa Bay	10	94	9.4	21	0	W
10/4/18	at New England	9	105	11.7	28	2	L
12/2/18	at Jacksonville	10	81	8.1	20	0	L
12/2/20	BALTIMORE	7	54	7.7	27	0	W
	MULTI-TOL	ICHDOWN	I GAMES –	Regula	r Seasoi	n (3)	
Date	Opponent	Rec	Yds	Avg	Lg	TD	Result
10/4/18	at New England	9	105	11.7	28	2	L
11/11/18	MIAMI	5	45	9.0	14	2	W
11/25/18	JACKSONVILLE	3	69	23.0	53	2	W
	40+ YAI	RD RECEP	TIONS — Re	egular S	eason (6)	'
Date	Opponent		Lg	Resu	lt		
11/20/16	JACKSONVILLE		61	W			
10/25/15	MINNESOTA		55	L			
11/11/18	JACKSONVILLE		53	W			
9/29/19	OAKI AND		48	1			
12/21/15	at New Orleans		45	W			
10/29/17	PITTSBURGH		44	1			
10/25/17		TFDD	ELL ED	MIIN	ne		
						\	
Date	Opponent	Tackle	KLES — Re s U	A A	Resu		
9/15/19	SEATTLE	11	8	3	nesu	Ι.	
9/13/19	at San Francisco	10	7	3	L		
12/15/19	BUFFALO	11	10	1	L		
12/13/19			PTIONS — I			(1)	
Date		INTLACE	INTs	Yds.	Resu		
11/22/20	Opponent at Jacksonville		2	11	W	Ι.	
11/22/20		AINIV A	H FITZ	1			
		INTERCE	PTIONS —		1		
Date	Opponent		INTs	Yds.	Resu	lt	
10/28/19	MIAMI		2	6	W		
		CB 3	JOE HA	DEN			
	10 OR I	MORE TAC	KLES – Re	gular Se	ason (3)	
Date	Opponent	Tackle	s U	A	Resu	lt	
9/14/14	NEW ORLEANS	10	6	4	W		
11/16/14	HOUSTON	13	10	3	L		
12/16/18	NEW ENGLAND	12	8	4	W		
	MULTIPLE	INTERCE	PTIONS –	Regular	Season	(3)	
Date	Opponent		INTs	Yds.	Resu	lt	
11/17/13	at Cincinnati		2	44	L		
9/18/16	BALTIMORE		2	9	L		
2/ 10/ 10							

			'ILD CAR			J V O. DIK	JWNS
			KE HIL				
		CKS OR MC					
Date	Opponent		Sacks	Yds.	Lost	Resu	lt
12/25/17	at Houston		3.0	28		W	
		CAME					
	1.5 SA	CKS OR MC		_			
Date	Opponent		Sacks	Yds.	Lost	Resu	lt
12/21/14	KANSAS CITY		1.5	10.0		W	
10/2/16	KANSAS CITY		3.0	16.0		W	
10/1/17	at Baltimore		2.0	14.0		W	
11/16/17	TENNESSEE		2.0	23.0	_	W	
11/26/17	GREEN BAY		2.0	7.0		W	
12/25/17	at Houston		2.0	3.0		W	
10/7/18	ATLANTA		1.5	8.5		W	
11/8/18	CAROLINA		2.0	15.0		W	
12/30/18	CINCINNATI		2.0	15.0		W	
9/30/19	CINCINNATI		2.5	23.0		W	
	10 OR	MORE TACK	(LES – Reg	gular Se	ason (1)	
Date	Opponent	Tackles	U	Α	Resu	lt	
12/8/13	MIAMI	12	8	4	L		
	W	R DION	TAE J	OHNS	ON		
	SEVEN OR					n (1)	
Date	Opponent	Rec	Yds	Avg	Lg	TD	Result
12/22/19	at N.Y. Jets	8	81	10.1	29T	1	L
9/20/20	DENVER	8	92	11.5	28T	1	W
10/25/20	at Tennessee	9	80	8.9	14	2	W
11/22/20	at Jacksonville	12	111	9.3	23	0	W
12/2/20	BALTIMORE	8	46	5.8	11	0	W
12/7/30	WASHINGTON	8	71	8.9	17	1	L
12/21/20	at Cincinnati	8	59	7.4	23T	1	L
12/27/20	INDIANAPOLIS	8	75	9.4	39T	1	W
	MULTI-TO	JCHDOWN	GAMES –	Regula	r Seaso	n (1)	
Date	Opponent	Rec.	Yds.	Avg.	Lg.	TD	Result
12/8/19	at Arizona	6	60	10.0	18	*2	W
10/25/20	at Tennessee	9	80	8.9	14	2	W
*PRTD						<u> </u>	
11110	40+ YA	 RD RECEPT	IONS — Re	nular S	eason (6)	
Date	Opponent	ILD RECEI I	Lg	Resu		<u> </u>	
10/29/19	MIAMI		45T	W			
9/30/19	CINCINNATI		431	W			
11/8/20	at Dallas		43	W			
	CINCINNATI		46	W			
11/17/20				+			
1/3/21	at Cleveland		47	L			
1/3/21	at Cleveland	INIT BETTE	41	L	. (4)		
		INT RETUR					
Date	Opponent	Yds	Return	ed to	Resu	It of Ens	uing Drive

12/8/19

at Arizona

85T

Return Touchdown



	1	E VAN	ICE MC	DONA	LD					
	100-	YARD GAN	ЛES — Reg	ular Seas	on (1)					
Date	Opponent	Yds	Rec	Avg	Lg	TD	Result			
9/24/18	at Tampa Bay	112	4	28.0	75T	1	W			
5 OR MORE RECEPTIONS — Regular Season (7)										
Date	Opponent	Yds	Rec	Avg	Lg	TD	Result			
11/29/15	ARIZONA	6	71	11.8	20	1	L			
12/27/15	at Detroit	5	61	12.2	26	1	L			
10/1/18	BALTIMORE	5	62	12.4	33	0	L			
10/14/18	at Cincinnati	7	68	9.7	26	0	W			
9/15/19	SEATTLE	7	38	5.4	8	0	L			
11/3/19	INDIANAPOLIS	5	30	6.0	13	1	W			
1/3/21	at Cleveland	5	33	6.6	15	0	L			
	40+ YA	RD RECEP	TIONS — R	egular S	eason (2)				
Date	Opponent		Lg	Resu	lt					
9/24/18	at Tampa Bay		75T	W						
12/23/18	at New Orleans		49	L						
	Į.	B JAY	LEN SA	AMUE	LS					
	100-YARD	GAMES (F	RUSHING) -	– Regula	r Seaso	n (1)				

100-YARD GAMES	(RUSHING) –	Regulai	r Season	(1)

Date	Opponent	Att.	Yds.	Avg.	TDs	Result
12/16/18	NEW ENGLAND	19	142	7.5	0	W

WR JUJU SMITH-SCHUSTER

100-YARD GAMES (RECEIVING) — Regular Season (12)

Date	Opponent	Yds	Rec	Avg	Lg	TD	Result
10/29/17	at Detroit	193	7	27.6	97T	1	W
12/17/17	NEW ENGLAND	114	6	19.0	69	0	L
12/31/17	CLEVELAND	143	9	15.9	46	1	W
9/9/18	at Cleveland	119	5	23.8	67	0	T
9/16/18	KANSAS CITY	121	13	9.3	21	1	L:
9/24/18	at Tampa Bay	116	9	12.9	43	0	W
10/14/18	at Cincinnati	111	7	15.9	29	0	W
11/18/18	at Jacksonville	104	8	13.0	35	0	W
1125/18	at Denver	189	13	14.5	97T	1	L
12/9/18	at Oakland	130	8	16.3	43	2	L
12/23/18	at New Orleans	115	11	10.5	23	0	L
11/28/19	MIAMI	103	5	20.6	34	1	W

	SEVEN OR N	ORE RECE	PTIONS -	- Regula	r Seasor	ı (14)			
Date	Opponent	Yds	Rec	Avg	Lg	TD	Result		
10/29/17	at Detroit	7	193	27.6	97T	1	W		
12/31/17	CLEVELAND	9	143	15.9	46	1	W		
9/16/18	KANSAS CITY	13	121	9.3	21	1	L		
9/24/18	at Tampa Bay	9	116	12.9	43	0	W		
10/14/18	at Cincinnati	7	111	15.9	29	0	W		
11/4/18	at Baltimore	7	78	11.1	22	0	W		
11/18/18	at Jacksonville	8	104	13.0	35	0	W		
1125/18	at Denver	13	189	14.5	97T	1	L		
12/9/18	at Oakland	8	130	16.3	43	2	L		
12/23/18	at New Orleans	11	115	10.5	23	0	L		
10/6/19	BALTIMORE	7	75	10.7	35	1	L		
9/20/20	DENVER	7	48	6.9	18	0	W		
10/25/20	at Tennessee	9	85	8.9	28	0	W		
11/1/20	at Baltimore	7	67	9.6	24	0	W		
11/15/20	CINCINNATI	9	77	8.6	24	1	W		
12/2/20	BALTIMORE	8	37	4.6	11	1	W		
12/27/20	INDIANAPOLIS	9	96	10.7	25T	1	W		
	MULTI TOUCHDOWN CAMEC Degular Cassan (2)								

MULTI-TOUCHDOWN GAMES — Regular Season (3)

Date	Opponent	Rec.	Yds.	Avg.	Lg.	TD	Result
12/31/17	CLEVELAND	9	143	15.9	46	*2	W
12/9/18	at Oakland	8	130	16.3	43	2	L
9/14/20	at N.Y. Giants	6	69	11.5	17	2	W
*KRTD							

40+ YARD RECEPTIONS - Regular Season (13)

Date	Opponent	Lg	Result	
10/29/17	at Detroit	97T	W	
11/25/18	at Denver	97T	L	
11/8/18	CAROLINA	75T	W	
12/17/17	NEW ENGLAND	69	L	
9/9/18	at Cleveland	67	T	
10/29/17	at Detroit	41	W	
11/12/17	at Indianapolis	44	W	
12/25/17	at Houston	49	W	
12/31/17	CLEVELAND	46	W	
9/24/18	at Tampa Bay	43	W	
12/9/18	at Oakland	43	L	
9/15/19	SEATTLE	45	L	
9/22/19	at San Francisco	76T	L	

KICKOFF RETURNS OF 30+ YARDS (1)

Date	e Opponent Yds		Returned to	Result of Ensuing Drive	
12/31/17	CLEVELAND	96T		Touchdown (0-0; 0:12)	



	RB BENNY SNELL JR.						
	100-YARD GAMES (RUSHING) — Regular Season (1)						
Date	Opponent	Att.	Yds.	Avg.	TDs	Result	
9/14/20	at N.Y. Giants	19	113	5.9	0	W	
	DE STEPHON TUITT						

E	ST	ΈΡ	HO	N	Tl	Ш	T'	Γ

1.5 SACKS	OR MOR	E – Regul	ar Season	(4)

	1.5 SAC	K2 OK MO	ke – kegi	ılar Season (4)	1	
Date	Opponent		Sacks	Yds. Lost	Result	
9/20/15	SAN FRANCISCO		1.5	7.0	W	
1/3/16	at Cleveland		2.0	16.0	W	
11/20/16	at Cleveland		2.0	14.0	W	
9/15/19	SEATTLE		2.5	15.0	L	
10/11/20	PHILADELPHIA		1.5	8.0	W	
11/1/20	at Baltimore		2.0	15.0	W	

10 OR MORE TACKLES — Regular Season (1)

Date	Opponent	Tackles	U	Α	Result	
10/1/15	BALTIMORE	10	10	0	L	

WR JAMES WASHINGTON

100-YARD GAMES — Regular Season (1)

Date	Opponent	Yds	Rec	Avg	Lg	TD	Result
12/1/19	CLEVELAND	111	4	27.8	44T	1	W

5 OR MORE RECEPTIONS — Regular Season (4)

Date	Opponent	Yds	Rec	Avg	Lg	TD	Result
11/10/19	L.A. RAMS	90	6	15.0	34	1	W
12/15/19	BUFFALO	83	5	16.6	34	0	L
12/22/19	at N.Y. Jets	41	5	8.2	13	0	L
9/27/20	HOUSTON	36	5	7.2	15	0	W

LB T.J. WATT

1.5 SACKS OR MORE — Regular Season (8)

Date	Opponent		Sacks	Yds. Lost	Result
9/10/17	at Cleveland		2.0	11	W
9/9/18	at Cleveland		3.0	16	T
10/7/18	ATLANTA		3.0	25	W
11/18/18	at Jacksonville		2.0	11	W
9/30/19	CINCINNATI		1.5	9	W
10/28/19	MIAMI		2.0	16.0	W
11/3/19	INDIANAPOLIS		1.5	13.0	W
11/10/19	L.A. RAMS		2.0	15	W
9/20/20	DENVER		2.5	20	W
11/5/20	CINCINNATI		2.0	15	W
12/2/20	BALTIMORE		2.0	12	W
12/27/20	INDIANAPOLIS		2.0	13	W
	10 OR N	ORE TACKL	ES — Reg	ular Season (1)

Date	Opponent	Tackles	U	Α	Result	
9/9/18	at Cleveland	11	8	3	T	

LB VINCE WILLIAMS									
1.5 SAC	KS OR MO	RE – Regi	ılar Sea	son (1)					
Opponent		Sacks	Yds. L	.ost	Result				
at Kansas City		2.0	15.0		W				
10 OR MORE TACKLES — Regular Season (4)									
Opponent	Tackles	U	Α	Result					
vs. Minnesota (London)	10	6	4	L					
KANSAS CITY	15	13	2	W					
at Cleveland	12	4	8	T					
at Jacksonville	10	6	4	W					
at Tennessee	10	9 1 W		W					
10 OR	MORE TAC	KLES — P	ostseas	on (1)					
Opponent	Tackles	U	Α	Result					
JACKSONVILLE	10	6	4	L					
	1.5 SAC Opponent at Kansas City 10 OR M Opponent vs. Minnesota (London) KANSAS CITY at Cleveland at Jacksonville at Tennessee 10 OR Opponent	1.5 SACKS OR MODE Opponent at Kansas City 10 OR MORE TACKI Opponent vs. Minnesota (London) 10 KANSAS CITY at Cleveland at Jacksonville at Tennessee 10 10 OR MORE TACKI Opponent Tackles	1.5 SACKS OR MORE — Regular Sacks at Kansas City 2.0 10 OR MORE TACKLES — Regular Sacks 2.0 10 OR MORE TACKLES — Regular Sacks 3.0 vs. Minnesota (London) 10 6 KANSAS CITY 15 13 at Cleveland 12 4 at Jacksonville 10 6 at Tennessee 10 9 10 OR MORE TACKLES — Polyponent Tackles U	Opponent Sacks Yds. L at Kansas City 2.0 15.0 10 OR MORE TACKLES — Regular Sea Opponent Tackles U A vs. Minnesota (London) 10 6 4 KANSAS CITY 15 13 2 at Cleveland 12 4 8 at Jacksonville 10 6 4 at Tennessee 10 9 1 10 OR MORE TACKLES — Postsease Opponent Tackles U A	1.5 SACKS OR MORE – Regular Season (1) Opponent Sacks Yds. Lost at Kansas City 2.0 15.0 10 OR MORE TACKLES – Regular Season (4) Opponent Tackles U A Result vs. Minnesota (London) 10 6 4 L KANSAS CITY 15 13 2 W at Cleveland 12 4 8 T at Jacksonville 10 6 4 W at Tennessee 10 9 1 W 10 OR MORE TACKLES – Postseason (1) Opponent Tackles U A Result	1.5 SACKS OR MORE − Regular Season (1) Opponent Sacks Yds. Lost Result at Kansas City 2.0 15.0 W 10 OR MORE TACKLES − Regular Season (4) Opponent Tackles U A Result vs. Minnesota (London) 10 6 4 L KANSAS CITY 15 13 2 W at Cleveland 12 4 8 T at Jacksonville 10 6 4 W at Tennessee 10 9 1 W 10 OR MORE TACKLES − Postseason (1) Opponent Tackles U A Result			



2020 TURNOVER CHART

			GIVEAWAYS (18)
Date	Opponent	Total	Type (Player) - Result
Sept. 14	at New York Giants	1	Fumble (Diontae Johnson) - Field Goal
Sept. 20	Denver Broncos	2	Interception (Ben Roethlisberger) – Field Goal
			Fumble (Benny Snell Jr.) – Touchdown
Sept. 27	Houston Texans		
Oct. 4	BYE		
Oct. 11	Philadelphia Eagles	1	Fumble (Eric Ebron) – Missed Field Goal
Oct. 18	Cleveland Browns	-	-
Oct. 25	at Tennessee Titans	3	Interception (Ben Roethlisberger) - End of Quarter
			Interception (Ben Roethlisberger) - Field Goal
			Interception (Ben Roethlisberger) - Missed Field Goal
Nov. 1	at Baltimore Ravens	1	Fumble (Chase Claypool) - Turnover
Nov. 22	at Jacksonville Jaguars	1	Interception (Ben Roethlisberger) - End of Quarter
Dec. 2	Baltimore Ravens	2	Interception (Ben Roethlisberger) - Interception
			Fumble (Ray-Ray McCloud) -Touchdown
Dec. 7	Washington Football Team	1	Interception (Ben Roethlisberger) - Field Goal
Dec. 13	at Buffalo Bills	2	Interception (Ben Roethlisberger) - Touchdown
			Interception (Ben Roethlisberger) - End of Game
Dec. 21	at Cincinnati Bengals	3	Fumble (Ben Roethlisberger) - Field Goal
			Fumble (JuJu Smith–Schuster) – Touchdown
			Interception (Ben Roethlisberger) - Touchdown
Jan. 3	at Cleveland Browns	1	Interception (Mason Rudolph)-Touchdown



2020 TURNOVER CHART

			TAKEAWAYS (27)
Date	Opponent	Total	Type (Player) - Result
Sept. 14	at New York Giants	2	Interception (T.J. Watt) – Touchdown
			Interception (Cam Heyward) - Field Goal
Sept. 20	Denver Broncos	2	Fumble Recovery (Mike Hilton; Forced Fumble- Bud Dupree) - Touchdown
			Interception (Joe Haden) - Field Goal
Sept. 27	Houston Texans	1	Interception (Mike Hilton) - Touchdown
Oct. 4	BYE		
Oct. 11	Philadelphia Eagles	2	Interception (Steven Nelson) – Touchdown
			Interception (Steven Nelson) – End of Game
Oct. 18	Cleveland Browns	2	Intcerception (Minkah Fitzpatrick) – Touchdown
			Interception (Cameron Sutton) – Touchdown
Oct. 25	at Tennessee Titans	-	-
Nov. 1	at Baltimore Ravens	4	Interception Returned for a TD (Alex Highsmith)
			Fumble Recovery (Vince Williams; Forced Fumble - Bud Dupree) - Punt
			Interception (Alex Highsmith) – Touchdown
			Fumble Recovery (Robert Spillane; Forced Fumble - Minkah Fitzpatrick) - Punt
Nov. 8	at Dallas Cowboys	2	Fumble Recovery (Minkah Fitzpatrick; Forced Fumble - Cam Sutton) - Field Goal
			Interception (Minkah Fitzpatrick) - Field Goal
Nov. 15	Cincinnati Bengals	2	Fumble Recovery (Benny Snell; Forced Fumble – Ola Adeniyi) – Field Goal
			Fumble Recovery (Steven Nelson; Forced Fumble - Cam Sutton) - Punt
Nov. 22	at Jacksonville Jaguars	4	Interception (Minkah Fitzpatrick) - Touchdown
			Interception (Terrell Edmunds) – Interception
			Interception (Terrell Edmunds) – Touchdown
			Interception (Minkah Fitzpatrick) - Punt
Dec. 2	Baltimore Ravens	2	Fumble Recovery (Vince Williams) – Interception
			Interception (Joe Haden) - Touchdown
Dec. 13	at Buffalo Bills	2	Interception (Mike Hilton) - Punt
Dec. 27	vs. Indianpolis Colts	2	Fumble Recovery (Mike Hilton; Forced Fumble - T.J. Watt) - Touchdown
			Interception (Mike Hilton) - Punt



2020 TURNOVER CHART

		DEFEN	SE _	_	OFFEN	SE	MISCELLANEOUS					
		Takeawa	ys		Giveawa	ys	Fum./	Game	Season	AFC	NFL	
Opponent (Date)	Int.	Fum.	Tot.	Int.	Fum.	Tot.	Rec.	Net	Net	Rank	Rank	
at N.Y. Giants (Sept. 14)	2	0	2	0	1	1	0/0	+1	+1	t-5	t-8	
DENVER (Sept. 20)	1	1	2	1	1	2	2/1	0	+1	t-5	t-9	
HOUSTON (Sept. 27)	1	0	1	0	0	0	0/0	+1	+2	t-5	t-9	
PHILADELPHIA (Oct. 11)	2	0	2	0	1	1	1/0	+1	+3	t-6	t-7	
CLEVELAND (Oct. 18)	2	0	2	0	0	0	0/0	+2	+5	t-3	t-4	
at Tennessee (Oct. 25)	0	0	0	3	0	0	2/0	-3	+2	t-6	t-9	
at Baltimore (Nov. 1)	2	2	4	0	1	1	4/2	+3	+5	t-3	t-4	
at Dallas (Nov. 8)	1	1	2	0	0	0	0/1	+2	+7	3	3	
CINCINNATI (Nov. 15)	0	2	2	0	0	0	0/2	+2	+9	2	2	
at Jacksonville (Nov. 22)	4	0	4	1	0	1	0/0	+3	+12	1	1	
BALTIMORE (Dec.2)	1	1	2	1	1	2	1/1	0	+12	1	1	
WASHINGTON (Dec. 6)	0	0	0	1	0	1	0/0	-1	+11	t-1	t-1	
at Buffalo (Dec. 13)	1	1	2	2	0	2	1/1	0	+11	1	1	
at Cincinnati (Dec. 21)	0	0	0	1	2	3	3/0	-3	+8	t-5	t-5	
INDIANAPOLIS (Dec. 27)	1	1	2	0	0	0	1/0	+2	+10	t-3	t-3	
at Cleveland (Jan. 3)	0	0	0	1	0	0	0/0	-1	+9	t-3	t-3	



2020 STAT RANKINGS

			OI	FENSE					DI	FENSE			
		AFC Ranki	ngs		NFL Ranki	ings		AFC Ranki	ngs		NFL Rankings		
Week	Total	Rush	Pass	Total	Rush	Pass	Total	Rush	Pass	Total	Rush	Pass	
1	10	4	8	21	8	t21	4	1	13	7	1	24	
2	7	9	4	14	15	10	2T	1	7	2T	1	15	
3	8	6	7	14	10	17	2	1	7	2	1	12	
4							BYE WEEK						
5	8	4	10	16	8	19	2	1	6	3	2	15	
6	10	6	11	21	9	24	1	1	3	2	2	8	
7	10	6	11	21	11	23	1	1	3	1	2	6	
8	13	8	11	25	16	24	2	2	3	5	5	7	
9	13	9	10	25	19	22	2	3	2	6	9	5	
10	12	11	7	24	24	18	2	3	2	6	9	5	
11	10	10	7	21	21	18	2	2	1	4	7	3	
12	10	12	6	22	25	16	1	2	1	3	8	1	
13	9	14	6	21	29	14	1	1	1	3	6	2	
14	11	15	7	26	31	16	1	2	1	3	6	2	
15	12	15	7	27	31	17	1	2	1	2	8	2	
16	12	14	7	25	32	16	1	2	1	2	8	2	
17	12	16	7	24t	32	15	1	4	1	3	11	3	





Pittsburgh 26 **New York Giants 16**

SEPTEMBER 14, 2020 ///METLIFE STADIUIM (0)



EAST RUTHERFORD, N.J. – There was one overriding reason QB **Ben Roethlisberger** worked so hard to return from a major elbow injury.

His team.

Roethlisberger, who missed the final 14 games last season after elbow surgery, threw for three scores and the Steelers beat the New York Giants 26-16 at an empty and eerie MetLife Stadium. He also got all the help he could ask for from his defense and backup RB Bennie Snell.

A key part of it, along with several defensive plays and Snell's 113 yards on 19 carries -- his first 100-yard performance in his second NFL season.

The defense, while not quite on the level of the famed Steel Curtain, was stingy and physical. It held Saquon Barkley to 6 yards on 15 carries, swarming in the backfield nearly all night.

Three Steelers stars got them their first touchdown. All-Pro LB **T.J. Watt** made a clever interception at the New York 36. Roethlisberger beat a blitz with a perfect throw to WR JuJu Smith-Schuster for a 10-yard second-quarter score K Chris Roswell's extra point bit the upright leaving them behind 10-9

10-yaru seconu-quarter score. R Chiris Doswell's extra point filt the upright, leaving them beninu 10-9.									
INDIVIDUAL STATISTICS									
RUSHING	Steelers – B.Snell 19-113; J.Conner 6-9; B.Roethlisberger 3-9, C.Claypool 1-8, J.Samuels 1-2. Giants – D.Jones 4-22, S.Barkley 15-6, D.Lewis 1-1.								
PASSING	Steelers – B.Roethlisberger 21-32-0, 229, 3 TD. Giants – D.Jones 26-41-2, 279, 2 TD.								
RECEIVING	Steelers – J.Smith-Schuster 6-69, 2 TD, D.Johnson 6-57, C.Claypool 2-39, J.Washington 2-34, 1 TD, J.Conner 2-8, E.Ebron 1-18, V.McDonald 1-3, J.Samuels 1-1. Giants – D.Slayton 6-102, 2 TD, S.Barkley 6-60, S.Shepard 6-47, C.Board								

2-17, K.Smith 2-17, E.Engram 2-9, W.Gallman 1-14, L.Toilolo 1-13.

They got the lead with 7 seconds remaining in the half as Roethlisberger connected with WR James **Washington**, who dived into the end zone for a 13-yard score. Boswell made the PAT this time, and added a 36-yard field goal early in the final quarter. That came following the night's biggest play.

Even though the Pittsburgh defense broke down as the Giants marched 87 yards on 19 plays in the third quarter, it still came up with a huge stop. LB **Bud Dupree** pressured quarterback Daniel Jones as he rolled left from the 4 and deflected his pass. DT **Cam Heyward** practically made a fair catch in the end zone for the interception.

Roethlisberger then took Pittsburgh 62 yards for the field goal and a 19-10 lead. He hit Smith-Schuster again for a 10-yard touchdown and a 26-10 lead before New York got a late TD.

Roethlisberger finished 21 of 32 for 229 yards has now thrown for 366 touchdowns, a franchise record, tying Eli Manning for the eighth most in NFL history.

GAME SUMMA	RY					
	1	2	3	4	F	
STEELERS (1-0)	3	13	0	10	26	
Giants (0-1)	3	7	0	6	16	

TEAM Q	TIME	PLAY	DRIVE	SCORE
Giants 1	10:34	G.Gano 21 yd. Field Goal	4-1, 0:50	0-3
Steelers 1	0:49	C.Boswell 41 yd. Field Goal	13-59, 6:11	3-3
Giants 2	13:45	D.Slayton 41 yd. pass from D.Jones (G.Gano kick)	6-75, 2:04	3-10
Steelers 2	9:01	J.Smith-Schuster 10 yd. pass from B.Roethlisberger (kick failed)	6-36, 3:34	9-10
Steelers 2	0:07	J.Washington 13 yd. pass from B.Roethlisberger (C.Boswell kick)	8-78, 1:25	16-10
Steelers 4	14:19	C.Boswell 36 yd. Field Goal	9-62, 3:58	19-10
Steelers 4	5:23	J.Smith-Schuster 8 yd. pass from B.Roethlisberger (C.Boswell kick	()11-75, 7:00	26-10
Giants 4	1:52	D.Slayton 7 yd. pass from D.Jones (pass failed)	13-75, 3:31	26-16

TEAM STAT	TEAM STATISTICS				STEELERS S	TARTE	RS		GIANTS STARTERS					
	Steelers	Giants	0ffen	se		Defen	se		Offen:	se		Defen	se	
1st Downs	19	20	WR	18	D.Johnson	DT	97	C. Heyward	WR	87	S.Shepard	SLB	59	L.Carter
3rd Downs	8-15	8-15 (53.3%)	LT	78	A.Villanueva	NT	94	T.Alualu	TE	88	E.Engram	CB	30	D.Holmes
	(53.3%)		LG	71	M.Feiler	DE	91	S.Tuitt	RT	75	C.Fleming	MLB	54	B.Martinez
4th Downs	1-1 (100%)	1-1 (100%)	C	53	M.Pouncey	LOLB	90	T. Watt	RG	70	K.Zeitler	NT	94	D.Tomlinson
Total Net Yards	349	291	RG	61	S.Wisniewski	LILB	55	D.Bush	C	65	N.Gates	WILL	52	D.Downs
Plays-Avg.	64-5.5	64-4.5	RT	72	Z.Banner	RILB	98	V.Williams	LG	71	W.Hernandez	DT	99	L.Williams
Rushing Yards	141	29	TE	89	V. McDonald	ROLB	48	B.Dupree	LT	78	A.Thomas	OLB	53	0.Ximines
Rush AttAvg.	30-4.7	20-1.5	RB	30	J. Conner	LCB	23	J.Haden	RB	26	S.Barkley	LCB	24	J.Bradberry
Net Passing	208	262	WR	13	J.Washington	FS	39	M.Fitzpatrick	WR	82	K.Smith	FS	21	J.Peppers
AttCompInt.	32-21-0	41-26-2	QB	7	B.Roethlisberger	SS	34	T. Edmunds	TE	85	L.Toilolo	FS	20	J.Love
Sacks By	2-21	3-17	WR	19	J.Smith-Schuster	RCB	22	S.Nelson	QB	8	D.Jones	RCB	25	C.Ballentine
Punts-Avg.	4-45.8	5-38.6												
Penalties	3-21	4-25												
Fumbles-Lost	3-1	0-0												
Time of Poss.	31:44	28:16												







Pittsburgh 26 **Denver 21**

20. 2020 ///HEINZ FIELD (0)



PITTSBURGH – They started strong but in the end they were hanging on.

All the twists and turns made the Steelers' 26-21 victory over Denver this afternoon at Heinz Field less than aesthetically pleasing, but the final result sure beat the alternative.

"We were far from perfect," head coach **Mike Tomlin** assessed. "We gotta get better. We're thankful to win in spite of it.

The biggest play was made by SS **Terrell Edmunds**.

Edmunds' sack of Broncos backup quarterback Jeff Driskel on fourth-and-2 from the Steelers' 15-yard line with 1:51 left in the fourth quarter ended what turned out to be Denver's final possession.

The Broncos had driven from their 18 to the Steelers 15 but couldn't finish what could have been a game-stealing march.

RB **James Conner's** subsequent 59-yard burst allowed the Steelers to run out the clock.

A fumble by RB **Benny Snell** immediately after the Steelers' punt-return team had registered a safety opened the door for the Broncos to get back in the game.

Denver eventually turned that into a 16-yard touchdown pass from Driskell to running back Melvin Gordon that brought the Broncos to within 26-21.

QB **Ben Roethlisberger** finished 29-for-41 passing for 311 yards and two touchdowns, but he was also intercepted once (the Broncos turned that turnover into a field goal and a 17-6 third-quarter deficit) and directed an offense that converted just two of 12 third downs.

"I didn't play well and that's on me," he said.

In the early stages it was the Steelers' defense generating the turnovers and the Steelers' offense taking advantage.

The tone was set on Denver's second possession, when Steelers outside LB **Bud Dupree** sacked guarterback Drew Lock and forced a fumble that was recovered by CB **Mike Hilton** and returned 8 yards to the Steelers' 41.

Denver lost Lock (shoulder) for the remainder of the afternoon on the play, the first of five sacks registered by the Steelers in the first half.

The Steelers' offense responded with a nine-play, 59-yard drive in 3:19 for a 7-0 lead.

CB Joe Haden's interception of a Driskel pass that deflected off the hands of wide receiver Courtland Sutton and 24-yard return set the Steelers up at the Denver 11 with 1:58 left in the second guarter. But this time Conner lost 1 yard on third-and-1 from the Broncos' 2 and the Steelers settled for K Chris **Boswell's** 21-yard field goal and a 17-3 lead.

In between, the Steelers sprinkled in some spectacular via an 84-yard connection from Roethlisberger to rookie second-round WR Chase Claypool. Roethlisberger let it fly on first-and-10 from the Steelers' 16 and Claypool hauled the ball in over rookie third-round cornerback Michael Ojemudia, managed to navigate the sideline after coming down with it and sprinted the final 47 yards into the end zone. Boswell's extra point gave the Steelers a 14-3 lead with 6:23 left in the half.

A 36-yard punt by P **Dustin Colquitt** and 9-yard return by Diontae Spencer started a Broncos' possession at the Steelers' 36 at the start of the second. Kicker Brandon McManus' 49-yard field goal drew Denver to within 7-3 five plays later.

And a stop by the Denver defense on fourth-and-2 from the Broncos' 35 (Roethlisberger threw incomplete for TE **Eric Ebron**) turned into a six-play, 65-yard drive that ended with a 20-yard touchdown pass to tight end Noah Fant and a two-point conversion to Fant that sliced the Steelers' lead to 17-14 with 1:07 left in the third.

The Steelers countered with a 28-yard touchdown pass from Roethlisberger to WR **Diontae Johnson**, and with a safety when Broncos punter Sam Martin fumbled a snap and the ball was eventually knocked out of the back of the end zone.

Roethlisberger broke a tie with Eli Manning and assumed sole possession of eighth place on the NFL's all-time touchdown passes list at 368.

His 311 passing yards moved him ahead of Manning and into seventh place all-time with 57,085.

INDIVIDUAL	STATISTICS
RUSHING	Steelers – J. Conner 16-106, 1 TD; B. Snell 3-5; B.Roethlisberger 3-(-2) Broncos – M. Gordon 19-70; R.Freeman 3-20, K. Hamler 1-9; J. Driskel 2-5; S. Martin 1-0.
PASSING	Steelers – B.Roethlisberger 21-32-0, 229, 3 TD Broncos – D. Lock 1-5, 20; J. Driskel 18-34, 256 2 TD, 1 INT
RECEIVING	Steelers – D.Johnson 8-92, 1 TDs; J. Smith-Schuster 7-48; C Claypool 3-88, 1 TD; E. Ebron 3-43; J. Washington 3-22; J. Conner 2-15; J. Samuels 1-4; V. McDonald 1-3; B. Snell 1-(-4). Broncos – J. Jeudy 4-62; N. Fant 4-57, 1 TD; C. Sutton 3-66; K. Hamler 3-48; T. Patrick 2-24; M. Gordon 2-14, 1 TD; D. Hamilton 1-5.

GAME SUMMA	RY					
	1	2	3	4	F	
Broncos (0-2)	0	3	11	7	21	
Steelers (2-0)	7	10	0	9	26	

TEAM	Q	TIME	PLAY	DRIVE	SCORE
Steelers	1	4:23	J.Conner 2 yd. run (C.Boswell kick)	9-59, 3:19	0-7
Broncos	2	12:07	B.McManus 49 yd. Field Goal	5-5, 2:53	3-7
Steelers	2	6:23	C.Claypool 84 yd. pass from B.Roethlisberger (C.Boswell kick)	1-84, 0:11	3-14
Steelers	2	0:39	C.Boswell 21 yd. Field Goal	4-8, 1:19	3-17
Broncos	3	8:00	B.McManus 28 yd. Field Goal	10-31, 3:50	6-17
Broncos	3	1:07	N.Fant 20 yd. pass from J.Driskel (J.Driskel-N.Fant pass)	6-65, 2:47	14-17
Steelers	4	11:26	D.Johnson 28 yd. pass from B.Roethlisberger (C.Boswell kick)	9-75, 4:41	14-24
Steelers	4	10:01	S.Martin tackled in end zone by D.Watt for a Safety		14-26
Broncos	4	7:43	M.Gordon 16 yd. pass from J.Driskel (B.McManus kick)	6-54, 1:58	21-26

TEAM STAT		STEELERS STARTERS							BRONCOS STARTERS						
	Steelers	Broncos	Offen:	se	·	Defen	se		Offen:	se		Defen	Defense		
1st Downs	19	23	WR	18	D.Johnson	DT	97	C. Heyward	WR	14	C. Sutton	DE	96	S. Harris	
3rd Downs	2-12 (17%)	5-15 (33%)	LT	78	A.Villanueva	DB	28	M. Hilton	TE	87	N. Fant	NT	98	M. Purcell	
4th Downs	0-2 (0%)	1-2 (50%)	LG	71	M.Feiler	DE	91	S.Tuitt	LT	72	G. Bolles	DE	99	J. Casey	
Total Net Yards	410	319	(53	M.Pouncey	LOLB	90	T. Watt	LG	66	D. Risner	SLB	97	J. Attaochu	
Plays-Avg.	64-6.4	72-4.4	RG	61	S.Wisniewski	LILB	55	D.Bush	C	79	L. Cushenberry	WLB	55	B. Chubb	
Rushing Yards	109	104	RT	76	C. Okorafor	RILB	98	V.Williams	RG	61	G. Glasgow	ILB	45	A. Johnson	
Rush AttAvg.	22-5	26-4	TE	85	E. Ebron	ROLB	48	B.Dupree	RT	68	E. Wilkinson	ILB	47	J. Jewell	
Net Passing	301	215	RB	30	J. Conner	LCB	23	J.Haden	RB	25	M. Gordon	RCB	29	B. Callahan	
AttCompInt.	41-29-1	39-19-1	TE	89	V. McDonald	FS	39	M.Fitzpatrick	WR	10	J. Jeudy	SS	22	K. Jackson	
Sacks By	1-10	7-61	QB	7	B.Roethlisberger	SS	34	T. Edmunds	WR	81	T. Patrick	FS	31	J. Simmons	
Punts-Avg.	5-34.8	4-36.0	WR	19	J.Smith-Schuster	RCB	22	S.Nelson	QB	3	D. Lock	LCB	23	M. Ojemudia	
Penalties	10-89	4-30													
Fumbles-Lost	2-1	2-1													
Time of Poss.	29:29	30:31													







Pittsburgh 28 **Houston 21**

SEPTEMBER 27, 2020 ///HEINZ FIELD



PITTSBURGH – QB Ben Roethlisberger's record-setting afternoon turned into a first-half shootout with Houston.

Roethlisberger appeared in his 221st regular-season game, which broke a tie with Hall-of-Fame center Mike Webster and elevated Roethlisberger into sole possession of first place on the Steelers' all-time list.

The Steelers made it an occasion to celebrate with a 28–21 victory over the Texans.

The Steelers improved to 3-0.

What had been a back-and-forth exhibit of offense in the first two quarters turned into a slug-fest in the second half.

Trailing 21-20 in the fourth quarter, Roethlisberger directed a 12-play, 79-yard drive in 7:03 that ended on a 12-yard burst for a touchdown by RB **James Conner** and a pass for a two-point conversion from Roethlisberger to WR **JuJu Smith-Schuster** and a 28-21 Steelers' lead with 6:24 left in regulation.

The Texans failed to manage a first down on their next possession and punted, and the Steelers exhausted the final 4:47 left on the clock.

Houston had put up 21 points and gained 209 total net yards in the first half.

The Steelers' defense pitched a second-half shutout while limiting the Texans to 51 total net yards and two first downs, and coming up with the game's only turnover, an interception by nickel CB Mike **Hilton** that set the table for what became the game-winning drive.

"They had a really good plan," Steelers head coach **Mike Tomlin** said of the Texans. "It took us a while to get adjusted to it. It took us a while to find our rhythm."

The Steelers had closed to within 21–20 on a 26–yard field goal from K Chris Boswell with 9:54 left
in the third quarter. Their 12-play, 62-yard drive in 5:06 required a pair of fourth-down conversions, one
a 2-yard effort by Conner to the Houston 48-yard line and one on a 29-yard pass interference penalty
on a deep ball to WR Chase Claypool that set the Steelers up at the Texans' 10.

The drive that closed out the game included a 7-yard pass from Roethlisberger to WR James Washington on fourth-and-1 from the Houston 35 with 3:11 left in the fourth

The Steelers responded to an early 14-3 deficit with consecutive touchdown drives for a 17-14 advantage. Roethlisberger found TE **Eric Ebron** with a back shoulder-fade on third-and-goal from the Houston 10 with 5:05 left in the second quarter. Boswell's extra point brought the Steelers to within 14-10.

The Steelers got the ball back 2:38 before the break and turned the possession into a seven-play, 63-yard march for a touchdown in 1:24. Smith-Schuster ran through the Houston secondary uncovered and walked into the end zone on a drive-capping, 26-yard catch-and-run touchdown. Boswell's PAT made in 17-14 Steelers with 1:14 remaining in the second.

It took the Texans just 50 seconds to re-take the lead.

A five-play, 75-yard drive ended with a 14-yard fade from guarterback Deshaun Watson to wide receiver Will Fuller over CB **Steven Nelson** in the back of the end zone. Ka'imi Fairbairn's extra point gave Houston a 21-17 lead with 24 seconds left before halftime.

INDIVIDUAL	STATISTICS
RUSHING	Steelers – J.Conner 18-109, 1TD; A.McFarland 6-42; B.Snell 7-11; D.Johnson 1-9; J.Samuels 1-1; B.Roethlisberger 5-(-3). Texans – D.Johnson 13-23; D.Watson 1-1; C.Prosise 1-1.
PASSING	Steelers – B.Roethlisberger 23-36, 237, 2TD Texans – D.Watson 19-27, 264, 2TD
RECEIVING	Steelers – E.Ebron 5-52, 1 TD; J.Washington 5-36; J.Smith-Schuster 4-43, 1 TD; J.Conner 4-40; V.McDonald 3-35; C.Claypool 1-24; A.McFarland 1-7. Texans – R.Cobb 4-95, 1 TD; W.Fuller 4-54, 1 TD; K.Stills 3-35; B.Cooks 3-23; J.Akins 2-28; D.Johnson 2-23; C.Gillaspia 1-6.

GAME SUMMA	ARY					
	1	2	3	4	F	
Texans (0-3)	7	14	0	0	21	
Steelers (3-0)	3	14	3	8	28	

TEAM	Q	TIME	PLAY	DRIVE	SCORE
Steelers	1	8:55	C.Boswell 33 yd. Field Goal	11-63, 5:11	0-3
Texans	1	6:01	R.Cobb 28 yd. pass from D.Watson (K.Fairbairn kick)	7-74, 2:54	7-3
Texans	2	11:32	D.Johnson 2 yd. run (K.Fairbairn kick)	9-54, 3:58	14-3
Steelers	2	5:05	E.Ebron 10 yd. pass from B.Roethlisberger (C.Boswell kick)	12-75, 6:27	14-10
Steelers	2	1:14	J.Smith-Schuster 26 yd. pass from B.Roethlisberger (C.Boswell kick)	7-63, 1:24	14-17
Texans	2	0:24	W.Fuller 14 yd. pass from D.Watson (K.Fairbairn kick)	5-75, 0:50	21-17
Steelers	3	9:54	C.Boswell 26 yd. Field Goal	12-62, 5:06	21-20
Steelers	4	6:24	J.Conner 12 yd. run (B.Roethlisberger-J.Smith-Schuster pass)	12-79, 7:03	21-28

TEAM STAT		STEELERS STARTERS							BRONCOS STARTERS					
	Steelers	Texans	Offen	se		Defen	se		0ffen	se		Defe	nse	
1st Downs	25	13	WR	18	D.Johnson	DT	97	C. Heyward	WR	18	R. Cobb	DE	99	J.J. Watt
3rd Downs	8-18 (44%)	5-12 (42%)	LT	78	A.Villanueva	DB	28	M. Hilton	TE	87	D. Fells	DT	92	B. Dunn
4th Downs	2-2 (100%)	0-0 (0%)	LG	71	M.Feiler	DE	91	S.Tuitt	LT	78	L. Tunsil	DT	96	P. Hall
Total Net Yards	367	260	(53	M.Pouncey	LOLB	90	T. Watt	LG	74	M. Scharping	LB	59	W. Mercilus
Plays-Avg.	76-5.1	47-260	RG	61	S.Wisniewski	LILB	55	D.Bush	C	66	N. Martin	LB	41	Z. Cunningham
Rushing Yards	169	29	RT	76	C. Okorafor	RILB	98	V.Williams	RG	73	Z. Fulton	LB	55	B. McKinney
Rush AttAvg.	38/4.4	15-1.9	TE	85	E. Ebron	ROLB	48	B.Dupree	RT	71	T. Howard	DB	33	A. Moore
Net Passing	218	231	RB	30	J. Conner	LCB	23	J.Haden	RB	31	D. Johnson	CB	21	B. Roby
AttCompInt.	36-23-0	27-19-1	TE	89	V. McDonald	FS	39	M.Fitzpatrick	WR	15	W. Fuller	S	23	E. Murray
Sacks By	2-19	5-33	QB	7	B.Roethlisberger	SS	34	T. Edmunds	WR	13	B. Cooks	S	20	Ju. Reid
Punts-Avg.	4-40.0	6-44.3	WR	19	J.Smith-Schuster	RCB	22	S.Nelson	QB	4	D. Watson	CB	26	V. Hargreaves
Penalties	2-14	4-49												
Fumbles-Lost	0-0	0-0												
Time of Poss.	36:51	23:09												





Philadelphia 29 Pittsburgh 38

OCTOBER 11, 2020 ///HEINZ FIELD (4,708)



PITTSBURGH – Rookie WR Chase Claypool, a native of Abbotsford, British Columbia, rushed for one touchdown and caught passes for three more scores and the Steelers broke open what had been a tight game at halftime and then hung on and outlasted the Eagles, 38-29, on Sunday afternoon at Heinz Field. Claypool tied a Steelers record for most touchdowns scored in a game with the four, and most points scored in a game with 24 (tying records set by Roy Jefferson, 1968, and Ray Mathews, 1954)

The Steelers improved to 4–0 for the first time since 1979 and for the fourth time in franchise history (1978, 1973).

The Eagles fell to 1-3-1.

Philadelphia trailed 31-29 and had a chance to grab a late lead but a 57-yard field goal attempt by kicker Jake Elliott missed wide right with 3:18 left in regulation.

The Steelers countered with a 35-yard touchdown pass from QB **Ben Roethlisberger** to Claypool with 2:59 left in the fourth quarter. Claypool's fourth touchdown of the day and K Chris Boswell's extra point turned the two-point lead into a nine-point advantage at 38-29.

Claypool finished with seven catches for 110 yards and three touchdowns, and three carroes for 6 yards and a score. Claypool became the fourth rookie since the 1970 AFL-NFL merger with two receiving touchdowns and one rushing touchdown in the same game.

An announced crowd of 4,708 attended the first game fans were permitted to attend amid the pandemic. The Steelers lost G David DeCastro (abdomen) for the game after their initial touchdown drive. DeCastro was replaced by rookie G Kevin Dotson.

WR **Diontae Johnson** went down and stayed down (back) after a 5-yard punt return at the end of Philadelphia's second possession and did not return.

C Maurkice Pouncey (foot) left for the locker room at the two-minute warning. Pouncey was replaced at center on the Steeler's game-ending possession by C **J.C. Hassenauer**.

TD; C. Wentz 4-11; B. Scott 1-3. Steelers – B.Roethlisberger 27-34-0, 239, 3 TD Eagles – C. Wentz 20-35-2, 258, 2 TD Steelers – C. Claypool 7-110 3 TD; E. Ebron 5-43; J. Smith-Schuster 4-28; J. Washington 3-25: J. Copper 3-19: R. McCloud 3-12: V. McDonald 1-4: D. Johnson	INDIVIDUAL	STATISTICS
Eagles – C. Wentz 20-35-2, 258, 2TD Steelers – C. Claypool 7-110 3TD; E. Ebron 5-43; J. Smith-Schuster 4-28; J. Washington 3-25: J. Conner 3-19: R. McCloud 3-12: V. McDonald 1-4: D. Johnson	RUSHING	3-6; C.Claypool 3-6, TD; B. Roethllisberger 2- (-2). Eagles – M. Sanders 11-80, 2
Washington 3-25: I Conner 3-19: R. McCloud 3-12: V. McDonald 1-4: D. Johnson	PASSING	3
1–(–2). Eagles – T. Fulgham 10–152, TD; G. Ward 4–26, TD; M. Sanders 2–19; J. Hightower 2–18; J. Arcega–Whitside 1–37; R. Rodgers 1–18; Z. Ertz 1–6.	RECEIVING	Washington 3-25; J. Conner 3-19; R. McCloud 3-12; V. McDonald 1-4; D. Johnson 1-(-2). Eagles – T. Fulgham 10-152, TD; G. Ward 4-26, TD; M. Sanders 2-19; J.

DAME SUMMAR	I					
	1	2	3	4	F	
Eagles (1-3-1)	7	7	8	7	29	
STEELERS (4-0)	7	10	14	7	38	
TEAM Q TIME PLAY	Y					DRIVE SCORE
		1 (**				

TEAM Q TIME P	PLAY	DRIVE	SCORE
Steelers 1 1:04 C.	.Claypool 2 yd. run (C.Boswell kick)	(14-62, 7:07)	0-7
Eagles 1 0:07 M	A.Sanders 74 yd. run (J.Elliott kick)	(3-75, 0:57)	7-7
Steelers 2 11:49 C.	.Claypool 32 yd. pass from B.Roethlisberger (C.Boswell kick)	(7-75, 3:18)	7-14
Eagles 2 6:17 M	A.Sanders 1 yd. run (J.Elliott kick)	(10-76, 5:32)	14-14
Steelers 2 1:57 C	C.Boswell 41 yd. Field Goal	(8-52, 4:20)	14-17
Steelers 3 13:01 C.	.Claypool 5 yd. pass from B.Roethlisberger (C.Boswell kick)	(6-75, 1:59)	14-24
Steelers 3 10:32 J.	Conner 1 yd. run (C.Boswell kick)	(4-23, 2:12)	14-31
Eagles 3 5:58 G	i.Ward 8 yd. pass from C.Wentz (C.Wentz-J.Hightower pass)	(7-75, 4:34)	22-31
Eagles 4 11:27 T.	.Fulgham 4 yd. pass from C.Wentz (J.Elliott kick)	(10-80, 5:27)	29-31
Steelers 4 2:59 C.	.Claypool 35 yd. pass from B. Roethlisberger (C. Boswell kick)	(4-53, 0:19)	29-38

TEAM STAT	TISTICS			STEELERS STARTERS							EAGLES STARTERS					
	Steelers	Eagles	Offen	se		Defen	se		Offen	se		Defen	se			
1st Downs	25	20	WR	18	D.Johnson	DT	97	C.Heyward	WR	13	T.Fulgham	DT	93	J.Hargrave		
3rd Downs	11-15	10-14	LT	78	A.Villanueva	NT	94	T. Alualu	LT	68	J.Mailata	DE	96	D.Barnett		
4th Downs	367	336	LG	71	M.Feiler	DE	91	S.Tuitt	RG	69	M.Pryor	DT	91	F.Cox		
Total Net Yards	67	57	C	53	M.Pouncey	LOLB	90	T.Watt	C	62	J.Kelce	DE	55	B.Graham		
Plays-Avg.	5.5	5.9	RG	66	D.DeCastro	LILB	55	D.Bush	LG	67	N.Herbig	OLB	47	N.Gerry		
Rushing Yards	136	94	RT	76	C.Okorafor	RILB	98	V. Williams	RT	65	L.Johnson	S	22	M.Epps		
Rush AttAvg.	231	42	TE	85	E.Ebron	ROLB	48	B.Dupree	TE	86	Z.Ertz	OLB	50	D.Riley		
Net Passing	8 (86)	9 (84)	WR	14	R.McCloud	LCB	23	J.Haden	WR	84	G.Ward	CB	31	N.Robey		
AttCompInt.	1	2	QB	7	B.Roethlisberger	FS	39	M. Fitzpatrick	WR	82	J.Hightower	S	23	R.McLeod		
Sacks By	2 (41.5)	2 (50.0)	WR	19	J.Smith-Schuster	CB	28	M.Hilton	RB	26	M.Sanders	CB	24	D.Slay		
Punts-Avg.	5	4	WR	11	C.Claypool	RCB	22	S. Nelson	QB	11	C.Wentz	S	21	J.Mills		
Penalties	1-1	0-1														
Fumbles-Lost	2	1														
Time of Poss.	34:43	25:17														

of



STEELERS-BROWNS: WEEK 6



Cleveland 7 Pittsburgh 38

OCTOBER 11. 2020 ///HEINZ FIELD (5.260)



PITTSBURGH-The Browns came to Heinz Field determined to challenge for first place in the AFC North Division but the Steelers had all the answers on Sunday afternoon at Heinz Field. The defense sacked quarterback Baker Mayfield and took the ball away. The offense ran the ball and sprinkled in big plays.

Mayfield, battling a rib injury at the outset he had officially been listed as "questionable/chest" watched the fourth quarter from the bench as the Steelers improved to 5–0 for the second time in franchise history and for the first time since 1978. The Browns saw their four-game winning streak snapped and fell to 4–2. Cleveland has lost 17 consecutive games at Heinz Field and is 1–19 all-time at the facility.

"It was a good win, but I'm going to leave it at that," Steelers defensive tackle and defensive captain

A sequence late in the third quarter told the story as well as any.

Down 24-7, the Browns went for a first down on fourth-and-1 from the Cleveland 29-yard line and 5:59 left in the third. Running back Kareem Hunt was engulfed for a 1-yard loss and the Steelers took

From there the Steelers ran the ball eight consecutive times on the way to re-establishing a 24-point lead at 31-7. The march included a 2-yard sneak by QB Ben Roethlisberger on fourth-and-1 from the Browns' 5 and a 3-yard touchdown run by WR **Chase Claypool** on a sweep. The Steelers dominated the first half while building a 24-7 lead.

uarterback Baker Mayfield and took the ball away. The offense ran the ball and sprinkled in big plays.	gave the Steelers a 10-0 advantage.
It all added up to a 38-7 Steelers' victory.	"We needed to set the tone on defense," Fitzpatrick said. "A pick-six on the first (defensive) drive o
"That was varsity ball today," Steelers head coach Mike Tomlin announced. "They stepped up and	the game is definitely a way to do it."
tepped up big and met a challenge."	Added Tomlin: "I think it sent a message to them, third down wasn't going to be easy sledding today."
Marking baselines with interest to be a second of the baseline of the second of the se	The Feeler had a consisted 10 of 14 third down attended in the Ctarley 20, 20 victors and Dhila

The Eagles had converted 10 of 14 third-down attempts in the Steelers' 38-29 victory over Philadelphia on Oct. 11.

The first big play was an interception and 33-yard return for a touchdown by FS Minkah Fitzpatrick

on third-and-3 from the Cleveland 28 with 9:05 left in the first quarter. K Chris Boswell's extra point

Cleveland went 1-for-12 on third down and 0-for-3 on fourth down. Mayfield was sacked four times and intercepted twice.

And the Browns' No. 1 rushing offense was held to 75 yards on 22 carries, less than half of the 188.4 yards per game on the ground Cleveland had been amassing on average.

The Steelers rushed for 129 yards, including 101 on 20 carries by RB **James Conner**, and scored three touchdowns on the ground. "At the end of the day it comes down to respect," Conner said. "We just want our respect."

	3
INDIVIDUAL	STATISTICS
RUSHING	Steelers – J. Conner 20-101, TD; B. Snell 6-17, TD; C. Claypool 2-7; B. Roethllisberger 3-5; A. McFarland 3-2; Rudolph 3-(-3). Browns – K. Hunt 13-40; D. Hilliard 4-29; B. Mayfield 1-5; D. Johnson 4-1.
PASSING	Steelers – B.Roethlisberger 14-22-0, 162, TD Browns – B. Mayfield 10-18-2, 119, TD; C. Keenum 5-10-0, 46.
RECEIVING	Steelers – C. Claypool 4-74; J. Washington 4-68, TD; E. Ebron 2-9; J. Smith-Schuster 2-6; A. McFarland 1-6; B. Snell 1-4; J. Conner 1-1. Browns – A. Hooper 5-52; J. Landry 3-40; O. Beckham 2-25; K. Hunt 2-17; R. Higgins 1-13, TD; H. Bryant 1-11; D. Njoku 1-7.

GAME SUMMARY												
	1	2	3	4	F							
Browns (4-2)	0	7	0	0	7							
STEELERS (5-0)	10	14	7	7	38							

TEAM Q TI	ME	PLAY	DRIVE	SCORE
Steelers 1 10):35	C.Boswell 35 yd. Field Goal	(11-58, 4:25)	0-3
Steelers 1 8	3:58	M.Fitzpatrick 33 yd. interception return (C.Boswell kick)		0-10
Steelers 2 10):28	J.Conner 3 yd. run (C.Boswell kick)	(7-88, 3:37)	0-17
Steelers 2 5	5:43	J.Washington 28 yd. pass from B.Roethlisberger (C.Boswell kick	(4-50, 1:58)	0-24
Browns 2 1:	1:01	R.Higgins 13 yd. pass from B.Mayfield (C.Parkey kick)	(9-75, 4:42)	7-24
Steelers 3 0):52	C.Claypool 3 yd. run (C.Boswell kick)	(8-28, 5:03)	7-31
Steelers 4 8	3:08	B.Snell 1 yd. run (C.Boswell kick)	(9-55, 5:35)	7-38

TEAM STAT	TISTICS			BROWNS STARTERS							STEELERS STARTERS				
Browns Steelers			Offen	Offense Defense						Offense			Defense		
First Downs	12	18	WR	80	J.Landry	DE	95	M.Garrett	LT	78	A.Villanueva	DT	97	C.Heyward	
3rd Down	1-12	5-14	LT	71	J.Wills	DT	98	S.Richardson	LG	71	M.Feiler	NT		T. Alualu	
Total Net Yards	220	277	LG	75	J.Bitonio	DT	65	L.Ogunjobi	C	53	M.Pouncey	DE	91	S.Tuitt	
Off Plays	54	62	C	64	J.Tretter	DE	54	0.Vernon	RG	69	K.Dotson	LOLB	90	T. Watt	
Avg Gain	4.1	4.5	RT	78	J.Conklin	WILL	51	M.Wilson	RT	76	C.Okorafor	LILB	55	D.Bush	
Rushing Net	75	129	TE	81	A.Hooper	MIKE	93	B.Goodson	TE	85	E.Ebron	RILB	98	V.Williams	
Passing Net	145	148	WR	13	0.Beckham	SAM	44	S.Takitaki	RB	30	J.Conner	ROLB	48	B.Dupree	
Penalties (Yds)	7 (55)	6 (45)	FB	31	A.Janovich	CB	21	D.Ward	TE	89	V.McDonald	LCB	23	J.Haden	
Turnovers	2	0	QB	6	B.Mayfield	CB	39	T.Mitchell	QB	7	B.Roethlisberger	FS	39	M.Fitzpatrick	
Punts (Avg)	6 (40.3)	5 (41.8)	RB	27	K.Hunt	FS	23	A.Sendejo	WR	19	J.Smith-Schuster	SS	34	Te.Edmunds	
TDs	1	5	RG	74	C.Hubbard	SS	29	S.Redwine	WR	13	J.Washington	RCB	22	S.Nelson	
FGs	0-0	1-1									-				
TO Remain	3	1													
Time of Poss.	25:54	34:06													



STEELERS-TITANS: WEEK 7



Pittsburgh 27 **Tennessee 24**

OCTOBER 25, 2020 ///NISSAN STADIUM (10.355

NASHVILLE -A blowout became a nail-biter that wasn't decided until the final hold-your-breath seconds. Titans K Stephen Gostkowski missed wide right on a 45-yard field goal attempt with 14 seconds left in the fourth quarter and the Steelers held on to beat Tennessee, 27-24, on Sunday afternoon in Nashville.

The Steelers improved to 6-0.

Tennessee fell to 5-1.

"All we can say is we're 6-0," DT **Cam Heyward** offered. "It's a good win but there's a lot we have to improve on going forward."

Tennessee had trailed by 20 at 27-7 early in the third quarter but pulled to within three at 27-24 with

RB Derrick Henry blasted home on first-and-goal from the Steelers' 1-yard line after a defensive holding penalty on FS **Minkah Fitzpatrick** on fourth-and-goal from the 1 had given Tennessee a fresh set of downs. Gostkowski's extra point brought the Titans to within a field goal of tying the game."

"No one's really satisfied after today," LB **T.J. Watt** said. "We gotta do a much better job in the second half." The Steelers held Henry to 75 yards on 20 carries a week after he had rushed for 212 yards against Houston. Steelers RB James Conner out-gained Henry on the ground (20 carries, 82 yards) and the Steelers enjoyed a 36:37-23:23 advantage in time of possession and out-gained the Titans, 362-292. A big reason for the offense's success was a 13-for-18 performance converting third downs (72 percent). The Titans converted five of 13 third-down tries (38 percent).

Three interceptions thrown by Steelers QB **Ben Roethlisberger**, two off of deflections, were the only turnovers of the game.

"It wasn't always pretty," Roethlisberger said. "There were times it was but three interceptions is unacceptable. "At the end of the day, we got a win against a really good football team at their place."

The Steelers improved what had been a 17-point halftime advantage on their first possession of the third, which ended on a 30-yard field goal by K **Chris Boswell** that upped their lead to 27-7.

The Titans answered back with a two-play, 75-yard touchdown march comprised almost entirely by a 73-yard touchdown pass from QB Ryan Tannehill to WR A.J. Brown. The catch was made at the Tennessee 35, after which Brown eluded Fitzpatrick and was gone. Gostowski's extra point drew Tennessee to within 27-14.

The Titans crept back within to within 10 at 27–17 on a 51-yard Gostkowski field goal with 2:55 left in the third.
Tennessee took over at the Steelers' 30 after a pass by Roethlisberger was tipped by DT Jeffery Simmons and
intercepted by LB Jayon Brown. But the defense stiffened and forced the Gostkowski attempt after a sack of
Tannehill for a 3-yard loss and a couple of incompletions

The Steelers dominated on third downs in achieving a commanding lead in total net yards, time of possession and on the scoreboard through 30 minutes.

They opened by winning the coin toss, taking the ball and driving it 75 yards for a touchdown in 16 plays that consumed the game's first 9:18. The monster march ended on an 11-yard pass from Roethlisberger to WR **Diontae** Johnson and included conversions on third-and-3, third-and-11 and two third-and-1s. Boswell's extra point gave the Steelers a 7-0 lead with 5:42 left in the first quarter.

The Steelers' second possession resulted in a second touchdown and a 14-0 advantage.

This time the Steelers drive 61 yards in 13 plays and ate up 7:05. RB **Benny Snell** followed just-activated DL **Henry Mondeaux**, who had lined up at fullback, around left end for a 1-yard score on second-and-goal. The Steelers moved the chains on third-and-14, third-and-1 and third-and-12 on the way to the end zone. Boswell's extra point made it 14-0 Steelers with 12:16 left in the second quarter.

Tennessee countered with a 12-play, 75-yard touchdown drive in 6:50 that cut the Steelers' lead to 14-7. Tannehill finished it on third-and-goal with a 4-yard pass to WR Corey Davis with 5:26 left in the second.

The Steelers finally failed to convert on third down on their eighth opportunity (Roethlisberger threw incomplete for WR **JuJu Smith-Schuster**) and settled for a 38-yard field goal by Boswell that ended their third possession and upped their lead to 17-7 with 2:50 left prior to halftime.

The Steelers struck again after WR **Ray-Ray McCloud**'s 57-yard punt return set up a first-and-10 at the Tennessee 17. Roethlisberger hit Johnson for another touchdown, this one a catch-and-run, 9-yard connection, on third-and-2. The Steelers' eighth third-down conversion in nine attempts and Boswell's third extra point upped the Steelers' lead to 24-7 with 52 seconds remaining before the break.

The Steelers out-gained the Titans, 228-83, and had a 19:56-10:04 advantage in time of possession in the first two quarters.

RUSHING	Steelers – J. Conner 20-82; A. McFarland 1-6; J. Samuels 1-5; B. Snell 2-2, TD; B. Roethlisberger 1-(-1). Titans –D. Henry 20-75, TD; R. Tannehill 2-5; J. McNichols 1-2.
PASSING	Steelers – B.Roethlisberger 32-49-3, 268, 2TD
	Titans – R. Tannehill 18–30-0, 220, 2 TD; B. Kern 0-1, 0
	Steelers – J. Smith-Schuster 9-85; D. Johnson 9-80, 2 TD; E. Ebron 6-50; J.
	Conner 3-29; V. McDonald 2-14; R. McCloud 2-12; C. Claypool 1-(-2); A. McFarland
RECEIVING	1-0; J. Washington 1-0. Titans – A. Brown 6-153, TD; C. Davis 6-35, TD; A. Firkse
	2-7, D. Henry 2-(-3); A. Humphries 1-19; J. Smith 1-9; G. Swaim 0-0

GAME SUMMA	RY				
	1	2	3	4	F
STEELERS (6-0)	7	17	3	0	27
Titans (5-1)	0	7	10	7	0

TEAM Q TIME	PLAY	DRIVE	SCORE
Steelers 1 5:42	D. Johnson 11 yd. pass from B. Roethlisberger (C. Boswell kick)	(16-75, 9:18)	7-0
Steelers 2 12:16	B. Snell 1 yd run (C. Boswell kick)	(13-61, 7:05)	14-0
Titans 2 5:26	C. Davis 4 yd. pass from R. Tannehill (S.Gostkowski kick)	(12-75, 6:50)	14-7
Steelers 2 2:50	C. Boswell 38 yd. Field Goal	(7-55, 2:36)	17-7
Steelers 2 0:52	D. Johnson 9 yd. pass from B. Roethlisberger (C.Boswell kick)	(3-17, 0:43)	24-7
Steelers 3 10:26	C. Boswell 30 yd. Field Goal	(7-54, 2:53)	27-7
Titans 3 9:36	A. Brown 73 yd. pass from R. Tannehill (S. Gostkowski kick)	(2-75, 0:50)	27-14
Titans 3 2:55	S. Gostkowski 51 yd. Field Goal	(43,0:49)	27-17
Titans 4 10:13	D. Henry 1 yd. run (S. Gostkowski kick)	(12-70, 5:25)	27-24

TEAM STATISTICS				STEELERS STARTERS						TITANS STARTERS				
	Steelers	Titans	0ffen	Offense Defense						Offense				
First Downs	23	15	LT	78	A.Villanueva	DT	97	C.Heyward	LT	70	T. Sambrailo	NT	90	D. Jones
3rd Down	13-18	5-13	LG	71	M.Feiler	NT	94	T. Alualu	LG	76	R. Saffold	DT	98	J. Simmons
Total Net Yards	362	292	C	53	M.Pouncey	DE	91	S.Tuitt	C	60	B. Jones	OLB	99	J. Clowney
Off Plays	74	56	RG	66	D. DeCastro	LOLB	90	T. Watt	RG	64	N. Davis	ILB	54	R.Evans
Avg Gain	4.9	5.2	RT	76	C.Okorafor	LILB	41	R. Spillane	RT	71	D. Kelly	ILB	55	J. Brown
Rushing Net	94	82	TE	85	E.Ebron	RILB	98	V.Williams	WR	85	M. Pruitt	OLB	58	H. Landry
Passing Net	268	220	RB	30	J.Conner	ROLB	48	B.Dupree	WR	11	A. Brown	CB	23	T. Smith
Penalties (Yds)	8 (69)	7 (73)	WR	11	Chase Claypool	LCB	23	J.Haden	TE	89	V.McDonald	CB	26	K. Fulton
Turnovers	3	0	QB	7	B.Roethlisberger	FS	39	M.Fitzpatrick	QB	17	R. Tannehill	SS	24	K. Vaccaro
Punts (Avg)	2 (50.0)	4 (60.5)	WR	19	J.Smith-Schuster	SS	34	Te.Edmunds	RB	22	D. Henry	FS	31	K. Byard
TDs	3	3	WR	18	D. Johnson	RCB	22	S.Nelson	WR	84	C. Davis	CB	21	M. Butler
FGs	2-2	1-2												
TO Remain	2	1												
Time of Poss.	36:37	23:23												





Pittsburgh 28 **Baltimore 24**

NOVEMBER 1, 2020 /// M&T BANK STADIUM (4.345)



BALTIMORE - The Steelers started slowly but finished strong in Baltimore and improved to 7-0 with a 28-24 victory over the Ravens.

Baltimore fell to 5-2.

The game featured five lead changes, including three in the second half.

"This rivalry is what it is, man," Steelers head coach Mike Tomlin observed.

Nose tackle **Isaiah Buggs**, who was playing due to a knee injury sustained by **Tyson Alualu** early in the game, came off a block and started to take Ravens quarterback Lamar Jackson to the ground short of the line to gain on fourth-and-3 from the Steelers' 8-yard line just inside the two-minute warning. Free safety **Minkah Fitzpatrick** helped finish Jackson off on the play, which resulted in a fumble and a recovery by inside linebacker Robert Spillane.

The Steelers were unable to generate a first down and punted the ball back to the Ravens with 52 seconds left in regulation.

The Ravens took over at their 37-yard line and drove to the Steelers' 23 with eight seconds left in the fourth quarter but Fitzpatrick successfully defended Jackson's last-gasp pass into the end zone for wide receiver Willie Snead IV, with help from cornerback Justin Layne.

"This wasn't our best defensive performance," defensive end Stephon Tuitt acknowledged. "But those two drives we had to stop them on was what's most important."

Added Spillane: "We knew what it was going to take to win the game."

The Steelers rallied from a 24-21, fourth-quarter deficit with an eight-play, 80-yard drive in 4:27 that ended on an 8-yard touchdown pass from guarterback Ben Roethlisberger to wide receiver **Chase Claypool**. Kicker **Chris Boswell**'s extra point gave the Steelers a 28-24 lead with 7:29 left in regulation.

The Ravens had re-taken the lead on their previous possession, an eight-play, 53-yard drive in 3:58 for a touchdown and a 24-21 advantage. Jackson finished the march with a 3-yard touchdown pass to wide receiver Marquise Brown. Kicker Justin Tucker converted with 11:56 left in the fourth.

The Steelers struck for two touchdowns on consecutive possessions in the third quarter that turned a 17-7 deficit into a 21-17 lead.

The first took advantage of a short field thanks to an interception by outside linebacker **Alex Highsmith** that set the Steelers up at the Ravens' 21 with 14:04 left in the third. Roethlisberger found tight end Eric

Ebron wide open on a shallow cross on second-and-7 from the Ravens' 18 and Ebron cruised untouched into the end zone. Boswell's extra point trimmed the Baltimore lead to 17-14 with 13:21 left in the third.

After the defense produced a three-and-out, the Steelers drove 77 yards in 10 plays for a touchdown and their second lead of the game.

Running back **James Conner** finished the possession with a 1-yard touchdown run. Roethlisberger had found wide receiver **JuJu Smith-Schuster** for 14 yards on second-and-13 from the Rayens' 15 just prior to the TD. Boswell's extra point put the Steelers ahead, 21-17, with 5:38 left in the third.

The Steelers gained 157 of their 221 total net yards in the second half.

Baltimore rushed for 265 yards and had 457 total net yards but came up 23 short.

"They punched us in the mouth," Ebron said. "We had to make adjustments.

"We fought our (backside) off."

The Steelers didn't produce any points on offense and only held the ball for 9:51 in a first half that ended with a 51-vard field goal by Tucker that increased Baltimore's lead to 17-7. Baltimore took over at its 8 with 3:44 left in the second quarter and was able to convert three third downs on a 15-play, 59-yard drive that exhausted the remainder of the first half.

The Ravens had taken a 14–7 lead on a 1-yard touchdown run by running back Gus Edwards and Tucker's extra point with 7:24 left in the second quarter. Edwards' rumble into the end zone capped a nine-play, 80-vard drive in 5:18.

Baltimore tied the game at 7-7 on 6-yard touchdown pass from Jackson to wide receiver Miles Boykin and a Tucker extra point with 8:48 left in the first quarter. The Ravens moved 75 yards in nine plays and ate up 5:22 on their second possession of the game.

Baltimore's first possession on the afternoon ended on an interception and 33-yard return for a touchdown by Spillane. Boswell's extra point gave the Steelers a 7-0 lead just 54 seconds into the game.

The Ravens went 5-for-8 on third downs and gained 254 total net yards, including 179 on the ground, while possessing the ball for 20:09 in the first two quarters.

The Steelers allowed an average of 68.8 yards against on the ground over their first six games.

The Steelers went 0-for-3 on third downs and had 64 total net yards in the first 30 minutes.

INDIVIDUAL	STATISTICS						
RUSHING Steelers – J. Conner 15-47, TD; A. McFarland 1-1 Ravens – J. Dobb G. Edwards 16-87, TD; L. Jackson 16-65							
PASSING	Steelers – B. Roethlisberger 21–32, 182, 2TD Ravens – L. Jackson 13–28–2, 208, 2TD						
RECEIVING	Steelers – J. Smith-Schuster 7-67; C. Claypool 5-42, TD; E.Ebron 4-48, TD; J. Conner 3-13; D. Johnson 1-6; R. McCloud 1-6. Ravens – W. Snead 5-106; M. Andrews 3-32; M. Boykin 2-20, TD; D. Duvernay 1-39; J. Dobbins 1-8; M. Brown 1-3, TD.						

GAME SUMMAR	RY					
	1	2	3	4	F	
STEELERS (7-0)	7	0	14	7	28	
Ravens (5-2)	7	10	0	7	24	

TEAM Q TIME	PLAY	DRIVE	SCORE
Steelers 1 14:06	R. Spillane 33 yd. interception return (C. Boswell kick)		7-0
Ravens 1 8:44	M. Boykin 6 yd. pass from L. Jackson (J. Tucker kick)	(9-75, 5:22)	7-7
Ravens 2 7:24	G. Edwards 1 yd. run (J. Tucker kick)	(9-80, 5:18)	7-14
Ravens 2 0:00	J. Tucker 51 yd. Field Goal	(15-59, 3:44)	7-17
Steelers 3 13:21	E. Ebron 18 yd. pass from B. Roethlisberger (C. Boswell kick)	(2-21; 0:43)	14-17
Steelers 3 5:38	J. Conner 1 yd. run (C. Boswell kick)	(10-77, 6:10)	21-17
Ravens 4 11:56	M. Brown 3 yd. pass from L. Jackson (J. Tucker kick)	(8-53, 3:58)	21-24
Steelers 4 7:29	C. Claypool 8 yd. pass from B. Roethlisberger (C. Boswell kick)	(8-80, 4:27)	28-24

TEAM STATISTICS				STEELERS STARTERS							RAVENS STARTERS					
	Steelers	Ravens	Offen	se		Defen	se		0ffen	se		Defen	se			
First Downs	19	25	LT	78	A.Villanueva	DT	97	C.Heyward	WR	80	M. Boykin	DT	93	C. Campbell		
3rd Down	3-9	8-15	LG	71	M.Feiler	NT	94	T. Alualu	WR	15	M. Brown	NT	98	B. Williams		
Total Net Yards	221	457	C	53	M.Pouncey	DE	91	S.Tuitt	LT	79	R. Stanley	ILB	49	C. Board		
Off Plays	50	79	RG	66	D. DeCastro	LOLB	90	T. Watt	LG	77	B. Bozeman	OLB	90	P. McPhee		
Avg Gain	4.4	5.8	RT	76	C.Okorafor	LILB	41	R. Spillane	C	68	M. Skura	MLB	48	P. Queen		
Rushing Net	48	265	TE	85	E.Ebron	RILB	98	V.Williams	RG	74	T. Phillips	WLB	58	L. Fort		
Passing Net	173	192	RB	30	J.Conner	ROLB	48	B.Dupree	RT	78	O. Brown	SAM	99	M. Judon		
Penalties (Yds)	3 (30)	9 (110)	TE	89	V. McDonald	LCB	23	J.Haden	TE	86	N. Boyle	LCB	44	M. Humphrey		
Turnovers	1	4	QB	7	B.Roethlisberger	FS	39	M.Fitzpatrick	FB	42	P. Ricard	SS	36	C. Clark		
Punts (Avg)	6 (42.2)	3 (39.7)	WR	19	J.Smith-Schuster	SS	34	Te.Edmunds	QB	8	L. Jackson	FS	32	D. Elliott		
TDs	4	3	WR	18	D. Johnson	RCB	22	S.Nelson	RB	35	G. Edwards	RCB	24	M. Peters		
=Gs	0-0	1-1														
TO Remain	0	0														
Time of Poss.	24:38	35:22														





Pittsburgh 24 Dallas 19

NOVEMBER 8, 2020 /// AT&T STADIUM (31,700)

ARLINGTON -A week after trailing by 10 points at halftime in Baltimore, the Steelers faced a 10-point, fourth-quarter deficit in Dallas.

As they had done against the Ravens, the Steelers rallied to beat the Cowboys.

"I joke I feel like I'm too old for this stuff," QB **Ben Roethlisberger** said. "But we keep winning, having fun with the guys, that's all that matters."

Roethlisberger's 8-yard touchdown pass to TE **Eric Ebron** with 2:14 left in regulation achieved the Steelers' first lead and they hung on for a 24-19 victory.

Dallas' next possession ended when defensive tackle Cam Heyward and LB T.J. Watt sacked quarterback Garrett Gilbert on fourth-and-8 from the Dallas 41-yard line with 1:37 left in regulation.

The Cowboys regained the ball at their 19 with 38 seconds left after the Steelers turned it over on downs. Dallas reached the Pittsburgh 23 but Gilbert's pass into the end zone was knocked down by S **Minkah Fitzpatrick** on a third-and-4 snap with four seconds left.

"Every time we face adversity we fight," Ebron said, "At the end of the day I wouldn't bet against us." The Steelers improved to 8-0 for the first time in franchise history.

"We're humbled and honored to be that group," head coach **Mike Tomlin** said. "I'm really proud of our football team. We've got a group that sticks together, a group that's mentally tough." Dallas fell to 2-7.

Tomlin tied Marty Schottenheimer's NFL record for consecutive seasons coaching with a .500 record or better at 14.

Roethlisberger was temporarily lost to a left knee injury but only missed one offensive series.

He finished with 29 completions on 42 attempts for 306 yards, three touchdowns and a passer rating of 113.8. The six-play drive for the game-winning touchdown covered 79 yards in 1:57.

K Chris Boswell's second field goal of the day, this one from 43 yards out, drew the Steelers to within one point at 19-18 with 7:11 left in the fourth. The 11-play, 75-yard scoring drive in 4:34 began at the Steelers' 1 after an interception in the end zone by Fitzpatrick (strong safety Terrell Edmunds was penalized for an illegal block on the return).

INDIVIDUAL	STATISTICS
RUSHING	Steelers – J. Conner 19-22; B. Roethlisberger 1-8; A. McFarland 3-7; D. Johnson 1-4; C. Claypool 1-4; B. Snell 3-1 Cowboys –T. Pollard 9-57; E. Elliott 18-51; G. Gilbert 3-28; A. Cooper 1-8
PASSING	Steelers – B. Roethlisberger 29-42, 306, 3TD; M. Rudolph 2-3, 3 Cowboys – G. Gilbert 21-38-1, 243, TD
RECEIVING	Steelers –C. Claypool 8-69; J. Smith-Schuster 6-93, TD; D. Johnson 6-77; E. Ebron 3-22, TD; R.McCloud 2-16; A. McFarland 2-15; J. Conner 2-(-2); J.Washington 1-17, TD; V. McDonald 1-2 Cowboys – A. Cooper 5-67; C. Lamb 4-71, TD; D. Schultz 4-48; M. Gallup 3-6; E. Elliott 2-18; C. Wilson 1-6; T. Pollard 1-1; B. Bell 1-(-4)

The Steelers pulled to within 19-15 on a 31-yard touchdown pass from Roethlisberger to WR JuJu **Smith-Schuster** on the first play of the fourth (Boswell's extra point attempt was blocked).

The six-play, 75-yard scoring drive in 2:22 included completions to Smith-Schuster for 20, 20 and 9 yards prior to the touchdown pass (Ebron was penalized 10 yards for holding and the Cowboys 5 yards for offside on the march).

Dallas improved a four-point halftime cushion to 10 by turning consecutive third-quarter possessions into field goals by kicker Greg Zuerlein.

The first, from 45 yards out, increased the Cowboys' lead to 16-9 with 10:17 left in the third.

The second, a 39-yard effort with 2:13 left in the third, gave Dallas a 19-9 advantage.

The Steelers turned their final two possessions of the first half into nine points and headed to the locker room at halftime trailing, 13-9.

Boswell's franchise-record 59-yard field goal closed the second quarter.

The Steelers had regained possession at the Dallas 39-vard line 52 seconds before the half on a forced fumble by CB Cam Sutton and a recovery by Fitzpatrick.

The Steelers first got on the board on a 17-yard touchdown pass from

Roethlisberger to WR **James Washington** 1:10 prior to intermission. Boswell missed the extra point attempt wide left and the Cowboys led, 13-6.

Roethlisberger limped to the locker room after the touchdown pass favoring his left knee.

Backup QB Mason Rudolph directed the subsequent four-play field goal drive and completed two of three passes for 3 yards.

The Cowboys grabbed a 3-0 lead on a 38-yard field goal by Zuerlein that ended a 12-play, 65-yard drive in 6:47 on Dallas' first possession.

The Cowboys upped their lead to 10-0 on a 20-yard touchdown pass from Gilbert to wide receiver CeeDee Lamb and a Zuerlein extra point with 7:45 left in the second. The scoring strike wrapped up an eight-play, 65-vard drive in 3:41.

Dallas turned a throwback on a punt return that went for 73 yards after an illegal block penalty had been enforced into a 44-yard field goal by Zuerlein and a 13-0 lead with 3:46 left in the second.

GAME SUMMA	RY				
	1	2	3	4	F
STEELERS (8-0)	0	9	0	15	24
Cowboys (2-7)	3	10	6	0	19

TEAM Q TIME	PLAY	DRIVE	SCORE
Cowboys 1 3:55	G. Zuerlin 38 yd. Field Goal	12-65, 6:47	0-3
Cowboys 2 7:45	C. Lamb 20 yd. pass from G. Gilbert (G. Zuerlin kick)	8-65, 3:41	0-10
Cowboys 2 3:46	G. Zuerlin 44 yd. Field Goal	4-5, 2:15	0-13
Steelers 2 1:10	J. Washington 17 yd. pass from B. Roethlisberger (kick failed wl)	9-75, 2:36	6-13
Steelers 2 0:00	C. Boswell 59 yd. Field Goal	42, 0:52	9-13
Cowboys 3 10:17	G. Zuerlin 45 yd. Field Goal	11-50, 4:43	9-16
Cowboys 3 2:13	G. Zuerlin 39 yd. Field Goal	12-53, 6:26	9-19
Steelers 4 14:51	J. Smith-Schuster 31 yd. pass from B. Roethlisberger (kick blkd)	6-75, 2:22	15-19
Steelers 4 7:11 C	. Boswell 43 yd. Field Goal (11-75, 4:34)	18-19
Steelers 4 2:14 E	. Ebron 8 yd. pass from B. Roethlisberger (pass failed)	(6-79, 1:57)	24-19

TEAM STAT	TEAM STATISTICS				STEELERS S	TARTE		COWBOYS STARTERS						
	Steelers	Cowboys	0ffen	se		Defen	se		Offen	se		Defen	se	
First Downs	20	18	LT	78	A.Villanueva	DT	97	C.Heyward	WR	19	A. Cooper	DE	90	D. Lawrence
3rd Down	5-13	8-17	LG	71	M.Feiler	NT	96	I. Buggs	LT	75	C. Erving	DT	96	N. Gallimore
Total Net Yards	355	364	(53	M.Pouncey	DE	91	S.Tuitt	LG	52	C. Williams	DT	99	A. Woods
Off Plays	63	71	RG	66	D. DeCastro	LOLB	90	T. Watt	C	73	J. Looney	DE	58	A.Smith
Avg Gain	5.6	5.1	RT	76	C.Okorafor	LILB	41	R. Spillane	RG	70	Z. Martin	MLB	55	L. Vander Esch
Rushing Net	46	144	WR	13	J. Washington	RILB	98	V. Williams	RT	78	T. Steele	WLB	54	J. Smith
Passing Net	309	243	RB	30	J.Conner	ROLB	48	B.Dupree	TE	86	D. Schultz	CB	26	J. Smith
Penalties (Yds)	3 (16)	7 (70)	TE	89	V. McDonald	LCB	23	J.Haden	WR	88	C. Lamb	CB	30	A. Brown
Turnovers	0	2	QB	7	B.Roethlisberger	FS	39	M.Fitzpatrick	WR	13	M. Gallup	CG	27	T. Diggs
Punts (Avg)	4 (50.8)	2(39.5)	WR	19	J.Smith-Schuster	CB	20	C. Sutton	QB	3	G. Gilbert	S	37	D. Wilson
TDs	3	1	WR	18	D. Johnson	RCB	22	S.Nelson	RB	21	E. Elliott	S	25	X. Woods
FGs	2-3	0-2												
TO Remain	2	0												
Time of Poss.	26:36	33:24												







Cincinnati 10 Pittsburgh 36

NOVEMBER 15, 2020 /// HEINZ FIELD (5,909)



PITTSBURGH -Steelers quarterback Ben Roethlisberger threw for four touchdowns, two to wide receiver **Chase Claypool**, and the defense held Cincinnati without a conversion on third down on all 13 Bengals' attempts in a 36-10 victory on Sunday afternoon at Heinz Field.

"I like what we did on third down," Steelers head coach **Mike Tomlin** said. "We were very good on the possession downs."

The Steelers improved to 9-0 for the first time in franchise history.

The Bengals fell to 2-6-1.

Announced attendance was 5,909.

"We're just taking it one game at a time," outside linebacker **T.J. Watt** said. "We'll take a win any way we can get it.

"The train keeps rolling."

Roethlisberger's fourth touchdown pass and Claypool's second touchdown reception, a 5-yard connection, finished off a five-play drive that began at the Cincinnati 15-yard line following a 42-yard punt return by wide receiver **Ray-Ray McCloud**. Kicker **Chris Boswell**'s extra point gave the Steelers a 36-7 lead with 10:31 left in the fourth quarter.

Roethlisberger finished 27-for-46 passing for a season-high 333 yards and four touchdowns and wasn't

His preparation in the week leading up to the game was virtual until he was activated from the Steelers' Reserve/COVID-19 list and able to participate in what Roethlisberger described as an "up-tempo walkthrough" on Saturday.

"I attribute it to the guys around me," he said. "It was way more than me. It was a total team victory. Added wide receiver JuJu Smith-Schuster: "Ben does what Ben does, I'm nit surprised."

Mason Rudolph took over at quarterback for a possession that began with 5:02 left in regulation, just after a 37-yard field goal by Bengals kicker Randy Bullock accounted for the final margin.

The Steelers took a 22-point lead late in the third quarter on a 12-play, 67-yard drive in 4:12 that culminated on an 11-yard pass from Roethlisberger to Claypool. Roethlisberger converted three third downs, including two third-and-10s, with completions on the march (11 yards to Claypool, 14 yards to tight end **Eric Ebron** and 12 yards to Smith Schuster). Boswell's extra point gave the Steelers a 29-7 advantage.

Boswell's third field goal in three tries in the first half gave the Steelers a 22-7 lead with 1:48 left in the
second quarter. They carried that 15-point advantage into halftime

The Steelers opened the scoring thanks in part to a turnover generated on special teams.

Outside linebacker **Ola Adeniyi** forced a fumble on a punt return and running back **Benny Snell** recovered at the Cincinnati 32-vard line. The Steelers were unable to register a first down but Boswell converted from 41 yards away from a 3-0 lead with 11:23 left in the first guarter.

A 15-yard punt return by McCloud gave the Steelers possession at the Bengals' 46 midway through the first. They drove to the Cincinnati 12 but ultimately settled for a 30-yard Boswell field goal and a 6-0 lead with 4:50 left in the opening quarter.

The offense required just three plays to score the game's first touchdown on the Steelers' next possession. Roethlisberger hit wide receiver **Diontae Johnson** for 46 yards, wide receiver **James Washington** for 16 and then Johnson again for a 12-yard touchdown on successive snaps. A two-point conversion pass from Roethlisberger to Claypool fell incomplete, keeping the Steelers' lead at 12-0 with 1:51 left in the first.

The Bengals responded with an eight-play, 90-yard touchdown drive in 3:21. A pass from quarterback Joe Burrow to wide receiver Tee Higgins on fourth-and-goal from the Steelers' 2 got Cincinnati into the end zone and onto the scoreboard. Bullock's extra point trimmed the Steelers' lead to 12-7 with 10:37 left in the second. Cincinnati went 2-for-3 on fourth down, including a fake punt that gained 39 yards to the Steelers' 27 and set up Bullock's field goal.

The Steelers' second touchdown, an 8-yard pass from Roethlisberger to Smith-Schuster, capped a seven-play, 78-yard drive in 3:14. Boswell's extra point upped the Steelers' advantage to 19-7 with 7:23 remaining prior

Johnson finished the first half with six catches for 116 yards and a touchdown and didn't catch a pass in the second half.

The two teams combined for just 45 rushing yards in the opening 30 minutes (29 for the Bengals and 16 for the Steelers). The Bengals out-rushed the Steelers, 139-44, overall.

The Steelers sacked Burrow four times and have registered at least one sack in 66th consecutive regular-season games, three off the NFL record of 69 set by Tampa Bay from 1999-2003.

INDIVIDUAL	STATISTICS
RUSHING	Bengals – S. Perine 7-48; S.Williams 1-39; G.Bernard 8-30; T.Williams 5-22. Steelers – J.Conner 13-36; B.Snell 3-12; B.Roethlisberger 1-0; R.McCloud 1-(-1); C.Claypool 2-(-3).
PASSING	Bengals – J.Burrow 21–40–0, 213, 1 TD. Steelers – B. Roethlisberger 27–46–0, 333, 4 TD.
RECEIVING	Bengals — T.Higgins 7-115,TD; T.Boyd 6-41; A.Tate 2-24; G.Bernard 4-17; D.Sample 1-9; S.Perine 1-7. Steelers — D.Johnson 6-116,TD; J.Smith-Schuster 9-77,TD; C.Claypool 4-56,2 TD; E.Ebron 2-38; J.Washington 2-30; J.Conner 2-12; R.McCloud 2-4.

GAME SUMMA	RY				
	1	2	3	4	F
Bengals (2-6-1)	0	7	0	3	10
STEELERS (9-0)	12	10	7	7	36

TEAM Q	TIME	PLAY	DRIVE S	CORE
Steelers 1	11:23	C. Boswell 41 yd. Field Goal	(4-9, 2:01)	0-3
Steelers 1	4:50	C. Boswell 30 yd. Field Goal	(6-34, 2:25)	0-6
Steelers 1	1:51	D. Johnson 12 yd. pass from B. Roethlisberger (pass failed)	(3-74, 1:01)	0-12
Bengals 2	10:37	T. Higgins 2 yd. pass from J. Burrow (R.Bullock kick)	(8-90,3:21)	7-12
Steelers 2	7:23	J. Smith-Schuster 8 yd. pass from B. Roethlisberger (C. Boswell	kick) (7-78, 3:14)	7-19
Steelers 2	1:48	C. Boswell 45 yd. Field Goal	(8-57, 2:20)	7-22
Steelers 3	4:22	C. Claypool 11 yd. pass from B. Roethlisberger (C. Boswell kick)	(12-67, 4:12)	7-29
Steelers 4	10:31	C. Claypool 5 yd. pass from B. Roethlisberger (C. Boswell kick)	(5-15, 2:41)	7-36
Bengals 4	5:05	R. Bullock 37 yd. Field Goal	(10-56, 5:26)	10-36

TEAM STATISTICS				BENGALS STARTERS							STEELERS STARTERS					
	Bengals	Steelers	0ffen	Offense			Defense			Offense			Defense			
First Downs	16	22	TE	89	D. Sample	DT	71	X. Williams	LT	78	A.Villanueva	DT	97	C.Heyward		
3rd Down	0-13	6-16	LT	77.	H. Adeniji	NT	76	M. Daniels	LG	71	M.Feiler	CB	20	C. Sutton		
Total Net Yards	324	377	LG	60	M. Jordan	DT	99	C.Covington	C	53	M.Pouncey	DE	91	S.Tuitt		
Off Plays	65	66	C	66	T. Hopkins	DE	94	S.Hubbard	RG	66	D. DeCastro	LOLB	90	T. Watt		
Avg Gain	5.0	5.7	RG	62	A. Redmond	LB	56	J. Bynes	RT	76	C.Okorafor	LILB	41	R. Spillane		
Rushing Net	139	44	RT	67	Q. Spain	LB	55	L. Wilson	WR	13	J. Washington	RILB	98	V. Williams		
Passing Net	185	333	WR	83	T.Boyd	NCB	21	M. Alexander	RB	30	J.Conner	ROLB	48	B.Dupree		
Penalties (Yds)	6(65)	6(45)	WR	18	A. Green	CB	27	T.Brown	TE	85	E. Ebron	LCB	23	J.Haden		
Turnovers	2	0	WR	85	T. Higgins	CB	22	W. Jackson III	QB	7	B.Roethlisberger	FS	39	M.Fitzpatrick		
Punts (Avg)	9(44.6)	7(49.3)	QB	9	J. Burrow	S	24	V. Bell	WR	19	J.Smith-Schuster	SS	34	Te. Edmunds		
TDs	1	4	НВ	25	G. Bernard	S	30	J. Bates III	WR	18	D. Johnson	RCB	22	S.Nelson		
FGs	1-1	3-3														
TO Remain	2	1														
Time of Poss.	29:32	30:28														





Pittsburgh 27 Jacksonville 3

NOVEMBER 22, 2020 /// TIAA BANK FIELD 17.244)



PITTSBURGH -The Steelers fell behind early but responded with 27 unanswered points and stayed undefeated with a 27-3 victory over the Jaguars this afternoon at TIAA Bank Stadium in Jacksonville.

The Steelers improved to 10-0.

The Jaquars lost their ninth straight and fell to 1-9.

The focus turned immediately in the aftermath to Thursday night's hosting of Baltimore (6-4 after an overtime loss to the Titans and third in the AFC North Division behind the Steelers and 7-3 Cleveland).

A potential regular season record of 16-0 remains off the Steelers' radar.

"Just focus on one week at a time, and that's what this team has done," quarterback **Ben Roethlisberger** said. "We're not chasing perfection, we're chasing a Lombardi (Trophy)."

Roethlisberger's 20-yard touchdown pass to tight end **Eric Ebron** with 6:40 left in the fourth quarter provided the exclamation point in Jacksonville. Kicker **Chris Boswell'**s extra point accounted for the final margin.

"We did the job," head coach Mike Tomlin said. "We checked the boxes.

"It wasn't perfect, but nothing's perfect about us except our record."

Wide receiver **Diontae Johnson** had his second consecutive 100-yard game receiving, with 12 catches for 111 yards.

Boswell's 47-yard field goal with 10:21 left in regulation had been the only scoring in the second half prior to the Roethlisberger-to-Ebron touchdown.

The Steelers have scored at least 24 points in every game this season.

"We gotta put more points on the board," Roethlisberger insisted. "Offensively, we got the win but we know we need to be better."

Roethlisberger went 32-for-46 passing, for 267 yards, with two touchdowns and an interception, before being relieved late by Mason Rudolph.

The Steelers gained 110 yards on their first 24 rushing attempts after failing to crack the 50-yard plateau on the ground in three consecutive games. Their final possession consisted of Rudolph kneeling three times and losing 4 yards while running out the clock.

Running back **James Conner** had 89 yards on 13 carries (a 6.8 average).

"We weren't down on ourselves," he said of the running game. "We knew we had an opportunity to keep growing."

Running back Benny Snell 's 1-yard touchdown run with 44 seconds left prior to halftime gave the Steelers
a two-score lead. The Steelers drove 61 yards on seven plays in 2:13 after nose tackle Tyson Alualu 's pass
deflection and free safety Minkah Fitzpatrick's interception and 37-yard return to the Steelers' 39-yard
line. Boswell's extra point put the Steelers ahead, 17–3.

The Steelers achieved their first lead of the afternoon on a 31-yard touchdown pass from Roethlisberger to wide receiver **Chase Claypool**. The possession covered 71 yards over six plays in 2:49. The touchdown was Claypool's eighth receiving and 10th overall in 10 games. Boswell's extra point made it a 10-3 game.

Boswell had tied the game at 3-3 with a 44-yard field goal with 10:45 left in the second, a kick that capped a nine-play, 50-yard drive in 4:15.

The Jaguars took a 3-0 lead on the game's first possession. Jacksonville's nine-play, 52-yard drive in 4:03 was culminated by kicker Chase McLaughlin's 41-yard field goal.

Boswell missed a 45-yard try with 8:47 left in the first quarter, which snapped streaks of 14 straight field goals this season and 25 in a row overall dating back to last season.

An interception in the Jacksonville end zone on the last play of the first half denied the Steelers a chance to add to their advantage.

The Steelers outscored the Jaguars, 17-0, out-gained them, 185-69, and possessed the ball for 9:46 in the second quarter. Strong safety **Terrell Edmunds** also had an interception, his first of the season, in the quarter. Edmunds and Fitzpatrick each accounted for their second interception on the day, the third and fourth collected by the Steelers' defense, in the fourth quarter.

Defensive end **Stephon Tuitt'**s sack of quarterback Jake Luton in the third quarter extended the Steelers' streak to 67 games with at least one sack, two shy of the NFL-record of 69 (Tampa Bay, 1999-2003). The defense finished with two sacks.

INDIVIDUAL STATISTICS								
RUSHING	Steelers – J. Conner 13-89; B. Snell 7-15, TD; A. McFarland 3-3; R. McCloud1-3; M. Rudolph 3-(-4) Jaguars –J. Robinson 17-73							
PASSING	Steelers – B. Roethlisberger 32-46-1, 276, 2TD Jaguars – J. Luton 16-37-4, 151							
RECEIVING	Steelers – D. Johnson 12-111; C. Claypool 4-59, TD; E. Ebron 4-36, TD; R. McCloud 4-20; J. Smith-Schuster 4-19; J. Conner 3-10; J. Washington 1-12 Jaguars – D. Chark 4-41; D. Ozigbo 3-5; T. Eifert 2-32; K. Cole Sr. 2-26; J. Robinson 2-21; C.Conley 1-13; B. Ellefson 1-10; E. Saubert 1-3; D. Ogunbowale 0-0							

łΥ					
1	2	3	4	F	
0	17	0	10	27	
3	0	0	0	3	
	1 0 3	1 2 0 17 3 0	1 2 3 0 17 0 3 0 0	1 2 3 4 0 17 0 10 3 0 0 0	1 2 3 4 F 0 17 0 10 27 3 0 0 0 3

TEAM Q TI	IME	PLAY	DRIVE	SCORE
Jaguars 1 10	0:57	C.McLaughlin 41 yd. Field Goal	(9-52, 4:03)	0-3
Steelers 2 10	0:45	C.Boswell 44 yd. Field Goal	(9-50, 4:15)	3-3
Steelers 2	7:00	C. Claypool 31 yd. pass from B. Roethlisberger (C. Boswell kick)	(6-71, 2:49)	10-3
Steelers 2 (0:44	B. Snell 1 yd. run (C. Boswell kick)	(7-61, 2:13)	17-3
Steelers 4 10	0:21	C. Boswell 47 yd. Field Goal	(9-45, 3:50)	20-3
Steelers 4 6	6:40	E. Ebron 20 yd. pass from B. Roethlisberger (C. Boswell kick)	(4-50, 1:52)	27-3

TEAM STATISTICS				STEELERS STARTERS							JAGUARS STARTERS						
	Steelers	Jaguars	Offen	Offense Defense								Defense					
First Downs	23	14	LT	78	A.Villanueva	DT	97	C.Heyward	WR	17	D. Chark Jr.	DE	41	J. Allen			
3rd Down	7-17	4-13	LG	71	M.Feiler	NT	94	T. Alualu	LT	74	C. Robinson	NT	52	D. Hamilton			
Total Net Yards	373	206	C	53	M.Pouncey	DE	91	S.Tuitt	LG	68	A. Norwell	DT	58	D. Costin			
Off Plays	73	53	RG	66	D. DeCastro	LOLB	90	T. Watt	C	65	B. Linder	DE	96	A. Gotsis			
Avg Gain	5.1	3.7	RT	76	C.Okorafor	LILB	41	R. Spillane	RG	60	A.Cann	WLB	44	M. Jack			
Rushing Net	106	73	WR	18	D. Johnson	RILB	98	V. Williams	RT	75	J. Taylor	MLB	47	J. Schobert			
Passing Net	267	133	RB	30	J.Conner	ROLB	48	B.Dupree	QB	6	J. Luton	SLB	55	K. Correa			
Penalties (Yds)	4(48)	1(53)	TE	85	E. Ebron	LCB	23	J.Haden	RB	30	J. Robinson	FS	26	J. Wilson			
Turnovers	1	4	QB	7	B.Roethlisberger	FS	39	M.Fitzpatrick	WR	84	K. Cole Sr.	SS	20	D. Thomas			
Punts (Avg)	5(43.2)	6(54.0)	WR	19	J.Smith-Schuster	SS	34	Te. Edmunds	TE	85	E.Saubert	CB	37	T. Herndon			
TDs .	3	0	TE	81	Z. Gentry	RCB	22	S.Nelson	TE	86	B. Ellefson	СВ	27	C. Claybrooks			
-Gs	2-3	1-1															
O Remain	3	3															
Time of Poss.	36:29	23:31															





STEELERS-RAVENS: WEEK 12



Baltimore Ravens 14 Pittsburgh Steelers 19

DECEMBER 2, 2020 ///HEINZ FIELD



PITTSBURGH — The Steelers overcame rust and the Ravens in the two teams' thrice-postponed rematch and improved to 11-0 with a 19-14 victory on Wednesday afternoon at Heinz Field.

Head coach Mike Tomlin was happy about the result but little else associated with the Steelers' performance. "I'm really disappointed," Tomlin fumed. "It was really junior varsity in all three phases.

"It was just bad by all parties involved, coaches first, players second. We didn't play well or coach well." The game had originally been scheduled for Thanksgiving night.

Quarterback **Ben Roethlisberger** acknowledged "a very challenging last few days," but wouldn't attribute the way the Steelers played to the multiple postponements.

"I don't want to make excuses," he said. "We just weren't good enough at all today."

Added wide receiver **JuJu Smith-Schuster**: "I wouldn't say it hindered us. It was kind of frustrating the game kept being pushed back"

Tomlin cited too many dropped passes among what he found disappointing.

"I need to be more accurate with my passes," Roethlisberger said. "I'll take the heat for the drops and things that weren't accurate."

Baltimore crept within five points on a two-play, 84-yard drive in 32 seconds late in the fourth quarter. Quarterback Trace McSorley, who had replaced injured starter Robert Griffin III, hit wide receiver Marquise Brown for a 70-yard catch-and-run touchdown on first-and-10 from the Baltimore 30-yard line and kicker Justin Tucker's extra point brought the Ravens to within 19-14 with 2:58 left in regulation.

The Steelers received the subsequent kickoff and were able to run out the clock from there. Baltimore fell to 6-5.

The Ravens activated 10 players from their practice squad as COVID-19 replacements prior to kickoff.

"We played like JV," said Smith-Schuster, who caught eight passes for 37 yards and a touchdown. "We played down to their level.

"They came out with a JV squad. We were playing JV. We didn't come out and execute and play the way we wanted to play.

"It was a close game, which it should't have been."

The Steelers out-gained the Ravens, 334-219, and held a 33:39-26:21 edge in time of possession but scored just one touchdown in four red zone possessions.

Roethlisberger completed 36 of 51 passes for 266 yards, with one touchdown and one interception.

The interception occurred on a throw into the end zone on fourth-and-goal from the Baltimore 1 tl	hat ende	d
the Steelers' second possession		

The McSorley-to-Brown touchdown late in the fourth quarter was the Ravens' first first down converted through the air.

Roethlisberger's 1-yard touchdown pass to Smith-Schuster with 13:20 left in the fourth was the first score of the second half. Kicker Chris Boswell's extra point upped the Steelers' five-point halftime lead to 12 at 19-7.

The Steelers' offense failed to score a touchdown in the first half.

Cornerback Joe Haden opened the scoring when he intercepted Griffin on third-and-4 from the Baltimore 12 and returned the ball 14 yards for a touchdown. Boswell's missed extra point, his fourth on 34 attempts, kept the Steelers' lead at 6-0, with 6:57 left in the first quarter.

The Ravens countered after gaining possession at the Steelers' 16 following a muffed punt return by wide receiver Ray-Ray McCloud and a recovery by Ravens defensive back/linebacker Anthony Levine Sr. Baltimore turned the turnover into a four-play, 16-yard drive in 2:24 that ended on a 1-yard carry by running back Gus Edwards. Tucker's extra point put the Ravens ahead, 7-6, with 2:07 left in the first.

The Steelers regained the lead at 9-7 on a 25-yard field goal by Boswell with 11:50 left in the second quarter. The Steelers' 12-play, 73-yard drive in 5:17 achieved a first-and-goal at the Ravens' 5 but eventually stalled.

Boswell's second field goal of the day, this one from 27 yards out, upped the advantage to 12-7 with 4:27 left prior to halftime. This time a 13-play, 65-yard drive in 5:14 established a first-and-goal at the Baltimore 8 before fizzling.

The Steelers took a lead into the locker room at halftime thanks in part to free safety **Minkah Fitzpatrick'**s pass defensed on a throw into the end zone from Griffin to tight end Luke Willson on third-and-goal from the Steelers' 1 with three seconds remaining before the break.

Griffin was sacked twice in the first half and three times overall.

The Steelers increased their streak of consecutive games with at least one sack to 68, one shy of Tampa Bay's NFI -record 69 (1999-2003).

The Steelers announced prior to kickoff that center **Maurkice Pouncey** had been placed on the Reserve/ COVID-19 list

First-year pro **J.C. Hassenauer** started at center, his first career start.

Running back Benny Snell started in place of James Conner (Reserve/COVID-19 list) and finished with 60 yards on 16 carries and 33 yards on three receptions.

INDIVIDUAL STATISTICS										
RUSHING	Steelers – B.Snell 19-113; J.Conner 6-9; B.Roethlisberger 3-9, C.Claypool 1-8, J.Samuels 1-2. Giants – D.Jones 4-22, S.Barkley 15-6, D.Lewis 1-1.									
PASSING	Steelers – B.Roethlisberger 21–32–0, 229, 3 TD. Giants – D.Jones 26–41–2, 279, 2 TD.									
RECEIVING	Steelers — J.Smith-Schuster 6-69, 2TD, D.Johnson 6-57, C.Claypool 2-39, J.Washington 2-34, 1TD, J.Conner 2-8, E.Ebron 1-18, V.McDonald 1-3, J.Samuel: 1-1. Giants — D.Slayton 6-102, 2TD, S.Barkley 6-60, S.Shepard 6-47, C.Board 2-17, K.Smith 2-17, E.Engram 2-9, W.Gallman 1-14, L.Toilolo 1-13.									

GAME SUMMA	GAME SUMMARY											
	1	2	3	4	F							
Ravens (6-5)	7	0	0	7	14							
STEELERS (11-0)	6	6	0	7	19							

TEAM Q	TIME	PLAY	DRIVE S	SCORE
Steelers 1	6:57	J. Haden 14 yd. interception return (kick failed, wr)		0-6
Ravens 1	2:07	G. Edwards 1 yd. run (J. Tucker kick)	4-16, 2:24	7-6
Steelers 2	11:50	C. Boswell 25 yd. Field Goal	12-73, 5:17	7-9
Steelers 2	4:27	C. Boswell 27 yd. Field Goal	13-65, 5:14	7-12
Steelers 4	13:20	J. Smith-Schuster 1 yd. pass from B. Roethlisberger (C.	Boswell kick) 12-61, 4:52	7-19
Ravens 4	2:58	M. Brown 70 yd. pass from T. McSorley (J. Tucker kick)	2-84, 0:32	14-19

ream stat	TISTICS			RAVENS STARTERS							STEELERS STARTERS					
Ravens Steelers			0ffen	Offense Defense							Offense Defense					
st Downs	10	22	WR	80	M. Boykin	OLB	45	J. Ferguson	WR	18	D. Johnson	DT	97	C. Heyward		
rd Downs	3-13 (23%)	6-14 (43%)	WR	15	M. Brown	NT	71	J. Ellis	LT	78	A. Villanueva	NT	94	T. Alualu		
th Downs	1-1 (100%)	0-2(0%)	LT	78	O. Brown	DE	95	D.Wolfe	LG	71	M. Feiler	CB	28	M. Hilton		
tal Net Yards	219	334	LG	77	B. Bozeman	RUSH	91	Y. Ngakoue	C	60	J. Hassenauer	LOLB	90	T. Watt		
lays-Avg.	49-4.5	71-4.7	C	63	T. Colon-Castillo	MLB	48	P. Queen	RG	66	D. DeCastro	LILB	41	R. Spillane		
ushing Yards	129	68	RG	72	B. Powers	WLB	58	L. Fort	RT	76	C. Okorafor	RILB	98	V. Williams		
ısh AttAvg.	28-4.6	20-3.4	RT	70	D. Fluker	CB	22	J. Smith	TE	89	V. McDonald	ROLB	48	B. Dupree		
et Passing	90	266	TE	85	E. Tomlinson	LCB	24	M. Peters	QB	7	B. Roethlisberger	LCB	23	J. Haden		
ttCompInt.	18-9-1	51-36-1	QB	3	R. Griffin	SS	36	C. Clark	WR	19	J. Smith-Schuster	FS	39	M. Fitzpatrick		
icks By	0-0	3-20	WR	13	D. Duvernay	FS	32	D. Elliott	RB	24	B. Snell	SS	34	Te. Edmunds		
ınts-Avg.	7-45.9	4-44.3	RB	35	G. Edwards	RCB	44	M. Humphrey	WR	14	R. McCloud	RCB	22	S.Nelson		
enalties	7-86	5-40														
ımbles-Lost	1-1	3-1														
me of Poss.	26:21	33:39														





Washington Football Team 23 Pittsburgh Steelers 17

DECEMBER 7, 2020 ///HEINZ FIELD (0)



PITTSBURGH —The Steelers' dreams of an undefeated regular season are history and they'll have to wait at least until this Sunday to clinch a return trip to the postseason following Washington's 23-17 victory this evening at Heinz Field.

Washington kicker Dustin Hopkins' 45-yard field goal with 2:04 left in regulation provided Washington's first lead. The visitors got into position to break a 17-17 tie on a 29-yard completion from quarterback Alex Smith to wide receiver Cam Sims on third-and-4 from the Washington 44-yard line.

Steelers quarterback **Ben Roethlisberger** was intercepted by former Steelers linebacker Jon Bostic on a pass that was tipped by defensive end Montez Sweat on first-and-10 from the Steelers' 25 with 2:04 left in the fourth quarter. Hopkins added another 45-yard field goal with 17 seconds left in the fourth quarter.

The Steelers' last-gasp possession started from their 25 and ended with a completion to tight end Eric Ebron that ran out the clock.

"We're not frustrated," cornerback **Mike Hilton** said. "We just know we gotta play better."

Added quarterback Ben Roethlisberger: "We just need to make plays. I need to deliver us into plays that are best suited for situations. It starts with me. I need to be better."

The 5 p.m. kickoff was the second game in a stretch that includes three in 12 days for the Steelers, who next play this Sunday night in Buffalo.

The Steelers fell to 11-1.

Washington improved to 5-7.

"We just gotta make routine lays routinely," head coach Mike Tomlin said. "We're not making them routinely enough right now."

The Steelers finished with slight edges in total net yards (326-318) and third down conversions (6-for-15, 40 percent to Washington's 4-for-17, 24 percent).

Washington had a slight edge in time of possession (30:26-29:34) after having the ball for just 12:49 in the

Washington moved 53 yards in eight plays midway through the fourth and tied the game at 17-17 on a 15-yard touchdown pass from Smith to tight end Logan Thomas and Hopkins' extra point.

Fill-in kicker **Matthew Wright**'s 37-yard field goal on the first play of the fourth put the Steelers ahead by seven at 17-10. Wright was activated from the practice squad prior to kickoff to replace Chris Boswell (hip).

Washington closed to within 14-10 after receiving the kickoff to open the second half. The visitors used 14

plays to drive 82 yards in 6:44 on a march that was capped by a 1-yard touchdown burst by running back Peyton Barber. Hopkins' extra point drew Washington within four. Washington was able to extend the drive on a 31-yard flanker screen from Smith to Sims on third-and-14 from the Washington 14-yard line. Smith also hooked up with Thomas for a 30-yard gain to the Steelers' 1.

The Steelers broke the ice early in the second quarter following an opening 15 minutes that saw the two teams combine for six first downs and punt a combined six times.

Roethlisberger capped a 14-play, 72-yard drive in 6:16 with a 3-yard touchdown pass to wide receiver **Diontae** Johnson. Wright converted the extra point and the Steelers led, 7-0. Running back Benny Snell converted a thirdand-1 with a 2-yard gain at the outset of the drive, and Roethlisberger hit Johnson for 17 yards on third-and-12, Ebron for 15 on third-and-6 and wide receiver **Chase Claypool** for 8 on third-and-7 on the way to the end zone.

The Steelers struck again late in the second on a 50-yard catch-and-run touchdown connection from Roethlisberger to wide receiver **James Washington.** The one-play drive concluded a sequence that saw Snell stopped on fourth-and-goal from the Washington 1 and the Steelers' defense force a three-and-out from the Washington offense. Wide receiver **Ray-Ray McCloud**'s 17-yard punt return established possession for the Steelers at midfield. Wright's second successful extra point made it 14-0 with 3:54 left in the first half.

Washington got on the scoreboard on a 49-yard field goal from Hopkins with one second left before the break. Washington used six plays and drove 28 yards in 49 seconds to close to within 14-3.

Inside linebacker **Robert Spillane'**s sack of Smith in the first quarter extended the Steelers streak of registering at least one sack to an NFL record-tying 69 consecutive games. Tampa Bay established the mark from 1999-2003. Smith was sacked three times overall, including outside linebacker T.J. Watt's NFL-leading 12th of the season. Watt forced a fumble in the fourth quarter that was recovered by Washington.

The Steelers out-gained Washington 211-114 in the opening 30 minutes, held a 17:11-12:49 edge in time of possession and converted four of nine third downs (44.4 percent) to zero for Washington in eight attempts.

Washington lost rookie running back Antonio Gibson to a toe injury in the first quarter after he'd carried twice and gained 14 yards on the ground.

The Steelers lost Spillane (knee) and cornerback Joe Haden (evaluated for a concussion) in the second half.

INDIVIDUAL	STATISTICS
RUSHING	Steelers – A. McFarland 4-15, B. Snell 8-5, J. Sameuls 1-1, B. Roethlisberger 1-0. Washington Football Team – P. Barber 14-23 TD, A. Gibson 2-14, J. McKissic 5-8
PASSING	Steelers – B.Roethlisberger 33-53-1, 2TD Washington Football Team – A. Smith 31-46, TD
RECEIVING	Steelers – D. Johnson 8-71, TD; E. Ebron 7-68; J. Smith-Schuster 7-28; J. Samuels 3-11; J. Washington 2-80, TD; C.Claypool 2-38; B. Snell 2-5; R. McCloud 2-4 Washington Football Team – J. McKissic 10-70; L. Thomas 9-98, TD; C. Sims 5-92; S. Sims 4-17; T. McLaurin 2-14; I. Wright 1-5.

GAME SUMMARY											
	1	2	3	4	F						
Washington (5-7)	0	3	7	13	23						
STEELERS (11-1)	0	14	0	3	17						

TEAM	Q	TIME	PLAY	DRIVE	SCORE
PIT	2	10:33	D. Johnson 3 yd. pass from B. Roethlisberger (M. Wright kick)	14-72,6:16	0-7
PIT	2	3:54	J. Washington 50 yd. pass from B. Roethlisberger (M. Wright kick)	1-50, 0:09	0-14
WAS	2	0:01	D. Hopkins 49 yd. Field Goal	6-28, 0:49	3-14
WAS	3	8:16	P.Barber 1 yd. run (D. Hopkins kick)	14-82, 6:44	10-14
PIT	4	14:57	M. Wright 37 yd.Field Goal	11-63, 4:23	10-17
WAS	4	9:09	L. Thomas 15 yd. pass from A. Smith (D. Hopkins kick)	8-53, 3:14	17-17
WAS	4	2:04	D. Hopkins 45 yd. Field Goal	9-45, 2:49	20-17
WAS	4	0:17	D. Hopkins 45 yd Field Goal	42, 1:42	23-17

TEAM STAT	TEAM STATISTICS				WASHINGTO	N START		STEELERS STARTERS						
	Washington	Pittsburgh	Offen	se		Defen	se		0ffen	se		Defense		
1st Downs	18	17	WR	89	C. Sims	DE	99	C. Young	TE	85	E. Ebron	DT	97	C. Heyward
3rd Downs	4-17(24%)	6-15(40%)	TE	82	L. Thomas	DT	94	D. Payne	LT	78	A. Villanueva	DB	20	C. Sutton
4th Downs	0-1(0%)	0-2(0%)	LT	78	C. Lucas	DT	93	J. Allen	LG	71	M. Feiler	DE	91	S. Tuitt
Total Net Yards	318	326	LG	71	W.Schweitzer	DE	90	M. Sweat	C	60	J. Hassenauer	LOLB	90	T. Watt
Plays-Avg.	70-4.5	67-4.9	C	73	C. Roullier	OLB	55	C. Holcomb	RG	66	D. DeCastro	LILB	41	R. Spillane
Rushing Yards	45	21	RG	75	B. Scherff	MLB	53	J. Bostic	RT	76	C. Okorafor	RILB	98	V. Williams
Rush AttAvg.	21-2.1	14-1.5	RT	67	M. Moses	OLB	54	K.Pierre-Louis	TE	89	V. McDonald	ROLB	56	A. Highmsith
Net Passing	273	305	WR	83	I. Wright	CB	29	K. Fuller	QB	7	B. Roethlisberger	LCB	23	J. Haden
AttCompInt.	46-31-0	53-33-1	QB	11	A. Smith	CB	23	R. Darby	WR	13	J. Washington	FS	39	M. Fitzpatrick
Sacks By	0-0	3-23	RB	24	A. Gibson	SS	31	K. Curl	WR	11	C. Claypool	SS	34	Te. Edmunds
Punts-Avg.	7-46.0	6-44.3	WR	17	T. McLaurin	FS	22	D. Everett	RB	24	Benny Snel	RCB	28	M. Hilton
Penalties	9-62	6-45												
Fumbles-Lost	1-0	2-0												
Time of Poss.	30:26	29:34												



STEELERS-BILLS: WEEK 14



Pittsburgh 15 **Buffalo 26**

DECEMBER 13, 2020 /// BILLS STADIUM (0)



BUFFALO -The Steelers took the field in Buffalo knowing they had qualified for the playoffs but left the turf at Bills Stadium with a two-game losing streak.

Kansas City's 33-27 victory over Miami on Sunday afternoon assured the Steelers of their first trip to the postseason since 2017, but there wasn't much to celebrate after a 26-15 loss to the Bills on Sunday night. The Steelers fell to 11-2.

The Bills improved to 10-3.

Buffalo exhausted the final 7:11 of regulation after the second interception of the night thrown by Steelers quarterback **Ben Roethlisberger** gave the Bills possession at their 29-yard line.

"We're facing some adversity but we're not hitting the panic button," Roethlisberger said. "We all need to look in the mirror and understand we all need to play better.

"It starts with me."

Kicker Tyler Bass' 23-yard field goal with 8:07 left in the fourth quarter re-established breathing room for the Bills at 26-15 with 8:07 left in regulation.

Buffalo had 334 total net yards to the Steelers' 224, 21 first downs to the Steelers' 14 and possessed the ball for 35:15 to the Steelers' 24:45.

The Bills converted seven of 14 third downs (50 percent).

The Steelers went 1-for-10 on third downs (10 percent).

"Just not enough play-making for us," Steelers head coach Mike Tomlin said. "We gotta possess the ball better. We gotta score more points.

"It got tough as attrition set in. We had (left guard) **Matt Feiler** go down with a pec (pectoral injury). We had (**Kevin**) **Dotson** (who had replaced Feiler) go down with a pec. Such is life in the NFL. We gotta find a way to collect ourself and make sufficient plays. We didn't, so we accept responsibility for that and get ready for our next opportunity."

The Steelers are at Cincinnati a week from tonight.

1-2

Buffalo gained 232 of its total net yards and scored both of its offensive touchdowns in the second half. "We played like crap, simple as that," defensive tackle **Cam Heyward** said. "We can talk about our defense in the first quarter but after that it all went to hell."

The Steelers battled back from a 16-point deficit and made it a one-score game early in the fourth. Roethlisberger capped a 10-play, 81-yard drive in 4:38 with a 3-yard touchdown pass to wide receiver JuJu Smith-Schuster. Roethlisberger followed with a two-point conversion pass to tight end Eric **Ebron** that brought the Steelers to within 23-15 with 12:18 left in the fourth.

Quarterback Josh Allen's 13-yard touchdown pass to wide receiver Gabriel Davis and Bass' extra point gave the Bills a 23-7 lead with 7:02 left in the third quarter. Buffalo moved 57 yards in four plays in 2:05 for its second touchdown in as many second-half possessions.

Buffalo took the second-half kickoff and drove 68 yards in eight plays in 4:37 for a touchdown that increased a two-point halftime advantage to nine. The march culminated on a 19-yard pass from Allen to wide receiver Stefon Diggs. Bass' extra point gave the Bills a 16-7 lead with 10:23 left in the third quarter.

Cornerback Taron Johnson's interception and 51-yard return for a touchdown put the Bills ahead, 9-7, with 52 seconds left in the first half. Johnson stepped in front of a pass from Roethlisberger that was intended for Smith-Schuster on second-and-5 from the Steelers' 47-yard line. Bass missed the extra point wide right.

"We made a few plays in the first half," Tomlin said. "They made a few plays.

"Their plays were more significant than ours. The pick-six was the significant play."

Bass had brought Buffalo to within 7-3 with a 34-yard field goal with 1:42 left in the second quarter. The Bills drove 58 yards in nine plays in 3:14.

The Steelers opened the scoring on a 19-yard touchdown pass from Roethlisberger to wide receiver **James Washington** with 8:21 left before the half. What became a three-play, 30-yard scoring drive in 1:15 began after a completion from Allen to tight end Dawson Knox, a fumble by Knox and a recovery by cornerback Cam Sutton. Running back James Conner fumbled on the first snap from the Buffalo 30, but Smith-Schuster recovered. Kicker **Chris Boswell** converted the extra point.

Nose tackle **Tyson Alualu** was credited with a sack when he forced an Allen fumble on first-and-10 from the Buffalo 24 midway through the second. Bills center Mitch Morse recovered, but the play allowed

INDIVIDUAL	STATISTICS
RUSHING	Steelers – J. Conner 10–18; J. Samuels 4–15; B. Snell 3–14 Bills –Z. Moss 13–43; D. Singletary 7–32; J. Allen 6–28; S. Diggs 1–1
PASSING	Steelers — B. Roethlisberger 21–37–187, 2 TD, 2 INT Bills — J. Allen 24–43–238, 2 TD, INT
RECEIVING	Steelers – J. Smith-Schuster 6-55, TD; D. Johnson 4-40; J. Washington 3-29, 1 TD; J. Samuels 3-18; C. Claypool 3-15; E. Ebron 2-30 Bills – S. Diggs 10-130, TD; C. Beasley 5-41; D. Knox 4-34; G. Davis 3-19, TD; I. McKenzie 1-12; D. Singletary

GAME SUMMARY											
	1	2	3	4	F						
STEELERS (11-2)	0	7	0	8	15						
Bills (10-3)	0	9	14	3	26						

TEAM	I Q	TIME	PLAY	DRIVE	SCORE
PIT	2	8:21	J. Washington 19 yd. pass from B. Roethlisberger (C. Boswel	l kick) (3-30, 1:15)	7-0
BUF	2	1:42	T. Bass 34 yd. Field Goal	(9-58, 3:14)	7-3
BUF	2	0:52	T. Johnson 51 yd. intereption return (kick failed, wr)		7-9
BUF	3	10:23	S. Diggs 19 yd. pass from J. Allen (T. Bass kick)	(8-68,4:37)	7-16
BUF	3	7:02	G. Davis 13 yd. pass from J. Allen (T. Bass kick)	(4-57, 2:05)	7-23
PIT	4	12:18	J. Smith-Schuster 3 yd. pass from B. Roethlisberger (Roetlisb	erger-Ebron pass)	
				(10-81, 4:38)	15-23
BUF	4	8:07	T. Bass 23 yd. Field Goal	(11-61, 4:11)	15-26

TEAM STAT				STEELERS S	TARTE	RS			BILLS STARTERS							
	Steelers	Bills	Offense Defense						Offen	se		Defense				
First Downs	14	14	14	21	WR	18	D. Johnson	DE	91	S. Tuitt	WR	26	D. Singletary	LDE	55	J.Hughes
3rd Down	1-10	7-14	WR	19	J. Smith-Schuster	DT	97	C. Heyward	WR	19	I. McKenzie	DT	94	V. Butler		
Total Net Yards	224	334	TE	89	V. McDonald	LOLB	90	T.Watt	WR	11	C. Beasley	RDT	91	E. Oliver		
Off Plays	55	71	LT	78	A. Villanueva	LILB	27	M. Allen	LT	73	D. Dawkins	RDE	97	M.Addison		
Avg Gain	4.1	4.7	LG	71	M. Feiler	RILB	51	A. Williamson	LG	65	I. Boettger	MLB	49	Tr. Edmunds		
Rushing Net	47	104	C	53	M. Pouncey	ROLB	56	A. Highsmith	(60	M. Morse	WLB	54	A. Klein		
Passing Net	177	230	RG	66	D. DeCastro	LCB	20	C. Sutton	RG	76	J. Feliciano	LCB	27	T. White		
Penalties (Yds)	3-55	7-48	RT	76	C. Okorafor	RCB	28	M. Hilton	RT	75	D. Williams	RCB	24	T. Johnson		
Turnovers	2	2	WR	11	C. Claypool	RCB	22	S. Nelson	WR	14	S. Diggs	RCB	39	L. Wallace		
Punts (Avg)	8-39.8	5-45.6	QB	7	B. Roethlisberger	FS	39	M. Fitzpatrick	WR	13	G. Davis	SS	21	J. Poyer		
TDs	2	3	RB	30	J. Conner	SS	34	Te. Edmunds	QB	17	J. Allen	FS	23	M. Hyde		
FGs	0-0	2-2														
TO Remain	1	2														
Time of Poss.	24:45	35:15														
					·			·			·					



STEELERS-BENGALS: WEEK 15



Pittsburgh 17 Cincinnati 27

DECEMBER 21, 2020 /// PAUL BROWN STADIUM (10,249)



CINCINNATI-The Steelers' losing streak has reached three consecutive games and the AFC North Division championship remains up for grabs after Monday night's 27-17 loss in Cincinnati.

The Steelers fell to 11-3.

The Bengals improved to 3–10–1.

"We just didn't get the job done," defensive tackle **Cam Heyward** lamented. "It just (ticks) me off that we didn't finish."

The Steelers would have clinched the division championship with a victory.

They have failed to score at least 20 points in four consecutive games.

"Just not good enough," head coach Mike Tomlin said. "The performance speaks for itself.

"We're not a good football group right now."

Quarterback **Ben Roethlisberger** became the seventh player in NFL history to reach 60,000 career passing yards and the sixth to achieve 5,000 career completions.

His 20-for-38 night for 170 yards, with one touchdown and one interception, left him with 60,007 passing yards and 5,016 completions.

"The disconnect was probably me just not making it happen," Roethlisberger said. "I just wasn't good enough "Right now it doesn't feel like there are many positives. I'm not consistent enough."

The Steelers trailed 17-0 and 24-10 but got back to within a touchdown at 24-17 on running back **Benny Snell's** 1-yard plunge and kicker **Chris Boswell's** extra point with 5:32 left in the fourth quarter. The 12-play, 75-yard drive in 5:49 was extended by a pass interference penalty against cornerback William Jackson III on fourth-and-4 from the Cincinnati 13-yard line. Snell scored on the next play.

The defense forced a punt on Cincinnati's subsequent possession after free safety **Minkah Fitzpatrick** tackled quarterback Ryan Finley for a 1-yard loss on a keeper on third-and-3 from the Cincinnati 42-yard line. The offense took over at the Steelers' 24 with 2:17 left in regulation but turned the ball back over to the

Bengals following four consecutive incompletions. Bengals kicker Austin Seibert booted a 33-yard field goal with 12 seconds left that established the final margin.

The Bengals re-established a two-score lead at 24-10 on a 23-yard keeper by Finley and Seibert's extra point with 11:21 left in the fourth quarter. Cincinnati's scoring drive covered 80 yards in nine plays in 5:54, including 65 yards on eight rushing attempts.

INDIAIDOUT 2	TATISTICS
	PIT – B. Snell 18-84, TD; A. McFarland 1-5; J. Samuels 1-4; B. Roethlisberger 2-(-1); C. Claypool 1-(-6). CIN –G. Bernard 25-83, TD; R. Finley 10-47, TD; S. Perine 4-14; T. Williams 2-8.

PIT - B. Roethlisberger 20-38-178, TD, INT

CIN - R. Finley 7-13-89, TD

PIT –D. Johnson 8-59, TD; C.Claypool 3-54; B. Snell 3-23; J. Smith-Schuster 3-15; J. Samuels 1-12; A. McFarland 1-9; R. McCloud 1-(-2). **CIN -** T. Higgins 3-31; A. Green 2-40; G. Bernard 1-14, TD; D. Sample 1-4.

GAME SUMMARY												
	1	2	3	4	F							
STEELERS (11-3)	0	0	10	7	17							
Bengals (3-10-1)	3	14	0	10	27							

TEAM	Q	TIME	PLAY	DRIVE	SCORE
CIN	1	5:12	A. Seibert 34 yd. Field Goal	6-4,4:04	0-3
CIN	2	12:05	G. Bernard 4 yd. run (A. Seibert kick)	7-38, 3:44	0-10
CIN	2	4:20	G. Bernard 14 yd. pass from R. Finley (A. Seibert kick)	3-26, 1:34	0-17
PIT	3	12:07	D. Johnson 23 yd. pass from B. Roethlisberger (C. Boswell kick)	4-67, 1:27	7-17
PIT	3	5:27	C.Boswell 25 yd. Field Goal	10-67, 5:00	10-17
CIN	4	11:21	R.Finley 23 yd. run (A. Seibert kick)	9-80, 5:54	10-24
PIT	4	5:32	B. Snell 1 yd.run (C.Boswell kick)	12-75,5:49	17-24
CIN	4	0:12	A. Seibert 33 yd. Field Goal	4-9,1:40	17-27

TEAM STAT	TISTICS STEELERS STARTERS							BENGALS STARTERS						
	Steelers	Bengals	Offen	se		Defen	se		Offense			Defense		
First Downs	12	13	WR	18	D. Johnson	DT	97	C. Heyward	WR	18	A. Green	LDE	94	S. Hubbard
3rd Down	4-16	4-14	LT	78	A. Villanueva	NT	94	T. Alualu	LT	74	F. Johnson	NT	76	M. Daniels
Total Net Yards	244	230	LG	60	J. Hassenauer	DE	91	S. Tuitt	LG	72	X. Su'a-Filo	DT	99	C. Covington
Off Plays	62	56	C	53	M. Pouncey	LOLB	90	T.Watt	C	66	T. Hopkins	RDE	58	C. Lawson
Avg Gain	3.9	4.1	RG	66	D.DeCastro	RILB	27	M. Allen	RG	67	Q. Spain	LB	56	J. Bynes
Rushing Net	86	152	RT	76	C.Okorafor	LILB	51	A. Williamson	RT	68	B. Hart	LB	57	G. Pratt
Passing Net	158	78	TE	89	V.McDonald	ROLB	56	A. Highsmith	TE	89	D. Sample	NCB	21	M.Alexander
Penalties (Yds)	4-30	2-16	RB	24	B. Snell	LCB	23	J. Haden	TE	82	C.Carter	CB	23	D. Phillips
Turnovers	3	0	QB	7	B. Roethlisberger	FS	39	M. Fitzpatrick	WR	85	T. Higgins	CB	22	W. Jackson III
Punts (Avg)	6-52.2	7-45.6	WR	13	J. Washington	SS	34	Te. Edmunds	QB	5	R. Finley	S	24	V. Bell
TDs	2	3	WR	19	J. Smith-Schuster	RCB	22	S. Nelson	НВ	25	G. Bernard	S	30	J. Bates III
FGs	1-1	2-3												
TO Remain	0	0												
Time of Poss.	27:57	32:03												





Indianapolis 24 Pittsburgh 28



DECEMBER 27, 2020 /// HEINZ FIELD (0)

PITTSBURGH-Shortly after they couldn't gain a yard with the Indianapolis goal line within reach, the Steelers suddenly couldn't be stopped

Their rally from a 24-7, third-quarter deficit for 21 unanswered points produced a 28-24 victory that snapped a three-game losing streak and clinched the AFC North Division championship on Sunday afternoon at Heinz Field.

"I'm proud of the guys to finally get it done," guarterback **Ben Roethlisberger** said. "This wasn't our end goal."

The T-shirts handed out afterward read "Division Champions Won Not Done."

"We're excited about the hats and T-shirts," head coach Mike Tomlin said. "We've been waiting to put them on for a few weeks now."

The Steelers improved to 12-3 and scored 20 or more points for the first time in five games.

The Colts fell to 10-5.

The Steelers picked up 20 first downs and 260 total net yards while scoring 21 second-half points.

The Colts managed eight first downs, 148 total net yards and three points after halftime.

Defensive end **Stephon Tuitt** summed up the locker room celebration as follows:

"It was exciting. It was overcoming. It was brotherhood."

The Steelers took their first lead midway through the fourth quarter with their third touchdown during a span of 10:38 in the second half.

Roethlisberger found wide receiver JuJu Smith-Schuster for a 25-yard touchdown, Roethlisberger's third touchdown pass of the game, with 7:38 left in regulation and kicker Matthew Wright's extra point put the Steelers ahead, 28-24. The touchdown pass capped a 10-play, 84-yard drive in 4:28.

Colts quarterback Philip Rivers was intercepted by cornerback **Mike Hilton** three plays later and the Steelers produced two first downs before punting the ball back to the Colts with 2:18 left in the fourth.

Indianapolis drove to the Steelers' 33-yard line on what would be its final possession, Rivers' fourth-and-8 pass for wide receiver Zach Pascal fell incomplete with 1:14 to play.

"We needed this game,"Tuitt said. "We knuckled down. We made the plays we needed to make."

Outside linebacker **T.J. Watt** had two of the Steelers' five sacks (Tuitt, defensive tackle **Cam Heyward** and inside linebacker **Avery Williamson** had the other three).

INDIVIDUAL STATISTICS												
RUSHING	Steelers – J. Conner 5-20, TD; D. Johnson 1-2; B.Snell 6-0; B. Roethlisberger 2-(2). Colts –J. Taylor 18-74, 2 TD; N.Hines 8-44; A. Dulin 1-8; J. Brissett 1-1.											
PASSING	Steelers – B. Roethlisberger 34-49-342, 3 TD. Colts –P. Rivers 22-35-270, 1 TD, 1 INT.											
RECEIVING	Steelers – J. Smith-Schuster 9-96, TD; D.Johnson 8-75, TD; E. Ebron 5-47, TD; J. Conner 5-45; C.Claypool 4-54; J. Washington 2-20; V. McDonald 1-5. Colts - N. Hines 5-20; J. Doyle 4-50; Z. Pascal 3-64, TD; T. Hilton 3-60; M. Pittman 3-38; T. Burton 3-18; M. Alie-Cox 1-20.											

The Colts had allowed 16 sacks in their first 14 games but were without starting offensive tackles Anthony Castonzo and Braden Smith.

"At the end of the day I felt like we got after them pretty good," Watt said.

A 5-yard touchdown pass from Roethlisberger to tight end **Eric Ebron** and Wright's extra point drew the Steelers to within 24-21 with 14:52 left in the fourth. The five-play, 74-yard drive in 1:51 followed a second consecutive three-and-out series induced by the Steelers' defense.

The Steelers closed to within 10 at 24-14 on a 39-yard touchdown pass from Roethlisberger to wide receiver **Diontae Johnson**, who made a diving catch in the end zone, and Wright's extra point, with 3:16 left in the third quarter. The one-play drive followed a three-and-out on an Indianapolis possession that began at the Colts' 2-yard line after the Steelers turned the ball over on downs.

The Colts increased their 14-point halftime advantage to 24-7 on a 28-yard field goal by kicker Rodrigo Blankenship with 9:23 left in the third. A 10-play, 65-yard drive that opened the second half was stopped short of the end zone on a sack by Tuitt on third-and-3 from the Steelers' 7.

Indianapolis built a two-touchdown lead on a 42-yard scoring strike from Rivers to Pascal with 4:02 left in the second quarter. The possession began at the Steelers' 43 after a 22-yard punt return by running back Nyheim Hines and a 10-yard penalty for an illegal block on Steelers cornerback **Justin Layne**. Blankenship's extra point gave the visitors a 21-7 cushion.

The Steelers got on the scoreboard on a plunge by running back **James Conner** on third-and-goal from the Colts' 1 with 13:47 left in the second quarter. Wright's extra point tied the game at 7–7.

The touchdown was set up by a sack and forced fumble by Watt and cornerback Mike Hilton's fumble recovery and 14-yard return to the Indianapolis 3.

The Colts responded with a 12-play, 85-yard drive in 7:12 that re-established an Indianapolis lead at 14-7. Rivers was 4-for-5 passing for 64 yards and the Colts ran seven times for 21 yards on the march, which ended on a 1-yard burst by running back Jonathan Taylor. Blankenship converted for a seven-point Colts' advantage. Indianapolis opened the scoring with a nine-play, 70-yard drive for a touchdown in 4:45 on the Colts' first

possession. Rivers extended the drive when he hit wide receiver Michael Pitman Jr. for 26 yards on thirdand-8 from the Colts' 32 and Taylor converted Indianapolis' second third down of the game when he darted

GAME SUMMAI	RY					
	1	2	3	4	F	
Colts (10-5)	7	14	3	0	24	
STEELERS (12-3)	0	7	7	14	28	

TEAM	l Q	TIME	PLAY	DRIVE	SCORE
IND	1	9:48	J. Taylor 6 yd. run (R. Blakenship kick)	9-70, 4:45	7-0
PIT	2	13:47	J. Conner 1 yd. run (M. Wright kick)	3-3, 0:50	7-7
IND	2	6:35	J. Taylor 1 yd. run (R. Blankenship kick)	12-85, 7:12	14-7
IND	2	4:02	Z. Pascal 42 yd. pass from P. Rivers (R. Blankenship kick)	2-43, 0:48	21-7
IND	3	9:23	R. Blankenship 28 yd. Field Goal	10-65, 5:37	24-7
PIT	3	3:16	D. Johnson 39 yd. pass from B. Roethlisberger (M. Wright kick)	1-39,0:07	24-14
PIT	4	14:52	E. Ebron 5yd. passfrom Ben Roethlisberger (M. Wright kick)	5-74, 1:51	24-21
PIT	4	7:38	J. Smith-Schuster 25 yd. pass from B. Roethlisberger (M. Wright kid	:k) 10-84, 4:28	24-28

TEAM STAT	TISTICS			COLTS STARTERS						STEELERS STARTERS					
	Colts	Steelers	Offen	se		Defen	se		0ffen	se		Defen	se		
First Downs	21	26	WR	13	T. Hilton	DE	50	J. Houston	WR	18	D. Johnson	DT	97	C. Heyward	
3rd Down	5-13	4-11	LG	56	Q. Nelson	DT	99	D. Buckner	LT	78	A. Villanueva	NT	94	T. Alualu	
Total Net Yards	365	353	C	78	R. Kelly	NT	90	G. Stewart	LG	69	K. Dotson	DE	91	S. Tuitt	
Off Plays	68	64	RG	64	M. Glowinski	DE	96	D. Autry	C	53	M. Pouncey	LOLB	90	T. Watt	
Avg Gain	5.4	5.5	TE	84	J. Doyle	WLB	53	D. Leonard	RG	66	D. DeCastro	LILB	51	A. Williamson	
Rushing Net	127	20	WR	14	Z. Pascal	MLB	54	A. Walker	RT	76	C. Okorafor	RILB	98	V. Williams	
Passing Net	238	333	WR	11	M. Pittman	CB	23	K. Moore	TE	89	V. McDonald	ROLB	56	A. Highsmith	
Penalties (Yds)	9-83	6-49	RB	28	J. Taylor	CB	26	R. Ya-Sin	RB	38	J. Samuels	LCB	23	J. Haden	
Turnovers	2	0	QB	17	P. Rivers	FS	32	J. Blackmon	QB	7	B. Roethlisberger	SS	20	C. Sutton	
Punts (Avg)	5-42.4	6-48.0	RT	69	W. Holden	SS	37	K. Willis	WR	11	C. Claypool	RCB	22	S. Nelson	
TDs	3	4	LT	75	C. Green	СВ	27	X. Rhodes	WR	19	J. Smith-Schuster	FS	39	M. Fitzpatrick	
FGs	1-1	0-0													
TO Remain	0	3													
Time of Poss.	32:28	27:32													





Pittsburgh 22 **Cleveland 24**

2021 ///FIRSTENERGY STADIUM (11,989)



PITTSBURGH-It was the type of game during which Mason Rudolph and Josh Dobbs shared the quarterbacking chores in place of **Ben Roethlisberger** on the same series repeatedly.

When Roethlisberger, DT **Cam Heyward**, C **Maurkice Pouncey** and LB **T.J. Watt** are among those who don't even make the trip, what transpires is destined to be anything but typical.

The Browns' 24-22 victory over the Steelers on Sunday afternoon at FirstEnergy Stadium in Cleveland fit that description.

The Steelers took over at their 35-yard line trailing 24-16 with 3:37 left in regulation after stopping the Browns on downs. Rudolph then directed a seven-play, 65-yard drive in 2:14 that ended on a 2-yard touchdown pass to WR JuJu Smith-Schuster. But the two-point conversion attempt that would have tied the game ended on an incomplete pass to WR Chase Claypool.

The Browns recovered the subsequent onside kick and ran out the clock.

The Steelers concluded the regular season at 12-4. The Browns finished at 11-5.

Both teams advanced to the NFL playoffs, the Steelers as the AFC North Division champions and the AFC's No. 3 seed. The result of the game, combined with the outcomes of the Baltimore Ravens-Cincinnati Bengals and Buffalo Bills-Miami Dolphins contests, sets up a rematch between the Steelers and Browns at Heinz Field in the NFL's Wild Card Round next weekend. Date and time of the game have yet to be released.

Rudolph completed 22 of 39 passes for 315 yards with two touchdowns and an interception. Dobbs completed four of five passes for 2 yards and also ran twice for 20 yards. Claypool had five catches for 101 yards and a touchdown. The Steelers gained 394 total net yards to the Browns' 358.

Cleveland converted 50 percent of its third downs (6-for-12) to the Steelers' 47 percent (8-for-17) and had an edge in time of possession (32:10-27:50)

The Steelers sliced the Browns' 15-point lead to eight early in the fourth quarter. Rudolph found Claypool for a 28-yard touchdown on fourth-and-10 from the Browns' 28, a strike that concluded a 13-play, 75-yard march in 4:50. K **Matthew Wright's** extra point made it 24-16 Cleveland with 10:07 left in the fourth.

Cleveland turned an interception into a touchdown and a 15-point lead three seconds into the

final quarter. INDIVIDUAL STATISTICS											
RUSHING	CLE — N.Chubb 14–108; K.Hunt 10–37; B.Mayfield 6-44. PIT — J. Conner 9-37; J. Dobbs 2-20; A. McFarland 5-17; B. Snell Jr.; 3-10; M. Rudolph 1-1.										
PASSING	CLE – B.Mayfield 17-27-0, 196, 1TD. PIT – M. Rudolph 22-39-1, 315, 2TD.										
RECEIVING	CLE – J.Landry 5–51; A. Hooper 4–37, 1TD; R. Higgins 2–55; K. Hodge 2–25; D. Njoku 2–13; D. Peoples-Jones 1–11; K. Hunt 1–4. PIT – JuJu Smith-Schuster 6–65, 1TD; C. Claypool 5–101, 1TD; V. McDonald 5–33;										

J. Conner 5-25; Di. Johnson 3-96; R. McCloud 2-(-3).

Cornerback M.J. Stewart Jr. intercepted Rudolph on third-and-9 from the Steelers' 42 and returned the ball 30 yards to the Steelers' 20. The Browns found the end zone four plays later on wide receiver Jarvis Landry's 3-yard sweep. Kicker Cody Parkey's extra point made it 24-9 Cleveland with 14:57 left in the fourth.

The Browns increased a one-point, second-half lead to eight at 17-9 on a 2-yard touchdown pass from quarterback Baker Mayfield to tight end Austin Hooper and Parkey's extra point with 3:48 left in the third quarter. Mayfield scampered 28 yards to the Steelers' 16 during the eight-play, 76-yard drive in 4:41.

Wright's third field goal of the day and second from 46 yards out brought the Steelers to within 10-9 with 8:29 left in the third.

A 42-yard connection from Rudolph to Claypool on third-and-8 from the Steelers' 22-yard line extended the possession.

The Browns opened the scoring with a six-play, 85-yard drive for a touchdown on their first possession. Running back Nick Chubb went the final 47 yards on first-and-10 from the Steelers' 47-yard line. Parkey's extra point gave Cleveland a 7-0 lead with 9:29 left in the first guarter.

Parkey upped the Cleveland lead to 10-0 with a 23-yard field goal with 9:45 left in the second guarter. The Browns had achieved a first-and-goal from the Steelers' 4 but a pair of incompletions around a 1-yard loss by Chubb kept Cleveland out of the end zone.

The Steelers' first points came on a 29-yard field goal by Wright that cut the Browns' lead to 10-3 with 4:10 remaining prior to halftime. The splash play on their 11-play, 66-yard drive in 5:35 was a 41-yard completion from Rudolph to WR **Diontae Johnson** on third-and-11 from the Steelers' 34.

Another Wright field goal, this one from 46 yards out, drew the Steelers to within 10-6 with 1:06 remaining prior to the break. Another third-and-long conversion was critical on the eight-play, 48-yard drive in 1:18, a 26-yard completion from Rudolph to Smith-Schuster on third-and-9 from the Steelers' 42.

The Browns out-gained the Steelers in the first half, 195-183, but the Steelers converted five of 10 third downs (50 percent) and held the Brows to a 1-for-5 effort on third downs (20 percent) in the first two quarters.

GAME SUMMARY												
	1	2	3	4	F							
STEELERS (12-4)	0	6	3	13	22							
Browns (11-5)	7	3	7	7	24							

TEAM	Q	TIME	PLAY	DRIVE	SCORE
CLE	1	9:29	N.Chubb 47 yd. run (C.Parkey kick)	(6-85, 2:41)	0-7
CLE	2	9:45	C.Parkey 23 yd. Field Goal	(10-70, 4:20)	0-10
PIT	2	4:10	M.Wright 29 yd. Field Goal	(11-66, 5:35)	3-10
PIT	2	1:07	M.Wright 46 yd. Field Goal	(8-48, 1:18)	6-10
PIT	3	8:29	M.Wright 46 yd. Field Goal	(7-52, 2:51)	9-10
CLE	3	3:48	A.Hooper 2 yd. pass from B.Mayfield (C.Parkey kick)	(8-76, 4:41)	9-17
CLE	4	14:57	J.Landry 3 yd. run (C.Parkey kick)	(4-20, 1:34)	9-24
PIT	4	10:07	C.Claypool 28 yd. pass from M.Rudolph (M.Wright kick)	(13-75, 4:50)	16-24
PIT	4	1:23	J.Smith-Schuster 2 yd. pass from M.Rudolph (pass failed)	(7-65, 2:14)	22-24

TEAM STAT	TEAM STATISTICS				BROWNS	STARTER	IS				STEELERS	STARTE	RS	
	Browns	Steelers	Offen:	se		Defen	se		Offen	se		Defen	se	
First Downs	18	21	WR	80	J.Landry	DE	92	C.Thomas	WR	13	J.Washington	DT	95	C. Wormley
3rd Down	8-17	6-12	LT	67	J.McCray	DT	65	L.Ogunjobi	LT	78	A.Villanueva	NT	94	T. Alualu
Total Net Yards	394	358	LG	75	J.Bitonio	DT	98	S.Richardson	LG	69	K. Dotson	DE	91	S. Tuitt
Off Plays	65	62	C	64	J.Tretter	DE	54	0.Vernon	C	60	J. Hassenauer	LOLB	92	O. Adeniyi
Avg Gain	6.1	5.8	RG	77	W.Teller	WILL	51	M.Wilson	RG	66	D.DeCastro	LILB	51	A. Williamson
Rushing Net	85	192	RT	74	C.Hubbard	MIKE	53	J.Schobert	RT	76	C. Okorafor	RLIB	98	V.Williams
Passing Net	309	166	TE	88	D.Harris	DB	38	T.Carrie	TE	89	V.McDonald	ROLB	56	A. Highsmith
Penalties (Yds)	2 (15)	4 (19)	WR	13	0.Beckham	CB	26	G.Williams	RB	30	J. Conner	LCB	21	S. Davis
Turnovers	1	0	QB	6	B.Mayfield	S	29	S.Redwine	WR	11	C. Claypool	SS	20	C. Sutton
Punts (Avg)	3 (43.3)	3 (46.3)	RB	24	N.Chubb	S	31	J.Burris	QB	2	M. Rudolph	FS	39	M.Fitzpatrick
TDs	2	3	TE	89	S.Carlson	СВ	21	D.Ward	TE	87	K. Rader	RCB	22	S.Nelson
FGs	3-3	1-1												
TO Remain	1	3												
Time of Poss.	27:50	32:10												





OVERTIME GAME WON

By Steelers – Pittsburgh 27, Cleveland 24, 1/1/17 By Opponent – Chicago 23, Pittsburgh 17, 9/24/17

Tie Game

Home – Pittsburgh 34, Atlanta 34, 11/10/02 Away - Pittsburgh 21, at Cleveland 21, 9/9/18

Shutout

By Steelers - Pittsburgh 27, St. Louis 0, 12/24/11 By Opponent – Jacksonville 9, Pittsburgh 0, 9/18/06

Kickoff Returned for a TD

By Steelers – JuJu Smith Schuster (96 yards) vs. Cleveland, 12/31/17 By Opponent - Jacoby Jones (108 yards) vs. Baltimore, 11/2/14

Punt Returned for a TD

By Steelers - Diontae Johnson (85 yards) vs. Arizona, 12/8/19 By Opponent – Desmond King II (73 yards) vs. LA Chargers, 12/2/18

Intercepted Pass Returned for a TD

By Steelers – Joe Haden (14 yards) vs. Baltimore Ravens, 12/2/20 By Opponent – Taron Johnson (51 yards) at Buffalo Bills, 12/13/20

Fumble Returned for a TD

By Steelers – Minkah Fitzpatrick (43 yards) vs. Los Angeles Rams, 11/10/19 By Opponent – Jordan Richards (O yards) at Baltimore Ravens, 12/31/19

Blocked Punt

By Steelers - Roosevelt Nix vs. Atlanta, 10/7/18 **By Opponent –** Javorius Allen at Baltimore, 11/6/16

Blocked Punt for a TD

By Steelers – Tyler Matakevich (0-yard recovered by Anthony Chickillo) at Cleveland, 9/10/17 By Opponent – Chris Moore (14 yards) at Baltimore, 11/6/16

Blocked Field Goal

By Steelers - J.J. Fort at New Orleans, 12/23/18 By Opponent – Justin Simmons at Denver, 11/25/18

Blocked Field Goal for a TD

By Steelers - Bob O'Neill (73 yards) vs. Chicago Cards, 10/13/57 **By Opponent –** Chris Moore (14 yards) at Baltimore, 11/6/16

Blocked PAT

By Steelers – Cameron Heyward vs. Indianapolis, 11/3/19 By Opponent - Tyrone Crawford at Dallas, 11/8/20

Safety Scored

By Steelers – 9/20/20 vs. Denver Broncos (Sam Martin tackled in endzone by Derek Watt) By Opponent – 12/31/19 at Baltimore Ravens (Devlin Hodges called for intentional grounding in the endzone)

Two 100-Yard Rushers in Same Game

By Steelers – 9/21/14 at Carolina (Le'Veon Bell 147, LeGarrette Blount 118) By Opponent - None

200 Yards Rushing

By Steelers – Le'Veon Bell (236 yards) at Buffalo, 12/11/16 By Opponent – Jay Ajayi (204 yards) at Miami, 10/16/16

300 Yards Passing

By Steelers – Mason Rudolph (315 yards) at Cleveland, 1/4/21 By Opponent – Drew Brees (326 yards) at New Orleans, 12/23/18

400 Yards Passing

By Steelers – Ben Roethlisberger (402 yards) at Denver, 11/25/18 By Opponent – Ryan Fitzpatrick (411 yards) at Tampa Bay, 9/24/18

500 Yards Passing

By Steelers – Ben Roethlisberger (506 yards) vs. Baltimore, 12/10/17 By Opponent – None

200 Yards Receiving

By Steelers – Markus Wheaton (201 yards) at Seattle, 11/29/15 By Opponent – A.J. Green (224 yards) at Cincinnati, 12/7/14

Four TD Passes

By Steelers – Ben Roethlisberger vs. Cincinnati, 11/15/20 By Opponent - Derek Carr vs. Oakland, 11/8/15

Five TD Passes

By Steelers - Ben Roethlisberger vs. Carolina, 11/8/18 **By Opponent –** Russell Wilson at Seattle, 11/29/15

Six TD Passes

By Steelers - Ben Roethlisberger vs. Baltimore, 11/2/14 By Opponent – Patrick Mahomes vs. Kansas City, 9/16/18

Three TD Receptions

By Steelers – Chase Claypool vs. Philadelphia, 10/11/20 By Opponent - Doug Baldwin at Seattle, 11/29/15

Four TD Receptions

By Steelers – Roy Jefferson vs. Atlanta, 11/3/68 By Opponent – Don Beebe at Buffalo, 9/8/91

Three TDs Rushing

By Steelers – Le'Veon Bell at Buffalo, 12/11/16 By Opponent - Arlen Harris vs. St. Louis, 10/26/03

Four Field Goals

By Steelers - Chris Boswell vs. Indianapolis, 11/3/19 By Opponent – Justin Tucker at Baltimore, 12/31/1

Five Field Goals

By Steelers - Chris Boswell at Cincinnati, 10/22/17 By Opponent – Matt Prater at Detroit, 10/29/17

Six Field Goals

By Steelers - Chris Boswell at Cincinnati, 12/18/16 By Opponent - Todd Peterson vs. Seattle, 9/26/99

Three Interceptions

By Steelers - Darren Perry at Cleveland, 9/11/94 By Opponent – Jake Luton (4) at Jacksonville, 11/22/20

Four Interceptions

By Steelers – Jack Butler vs. Washington, 12/13/53 By Opponent – Jake Luton at Jacksonville, 11/22/20

Three Sacks

By Steelers - T.J. Watt vs. Atlanta, 10/17/18 **By Opponent –** Terrell Suggs at Baltimore, 9/11/11

Four Sacks

By Steelers – Joey Porter at Tampa Bay, 10/21/01 By Opponent – Alfred Williams vs. Cincinnati, 10/16/94







THE LAST TIME

Five Sacks

By Steelers – Joe Greene at Houston, 12/10/72

By Opponent - None

Gained 500 Yards of Total Offense

By Steelers - 527 (75 rushing, 452 passing) at Denver, 11/25/18

By Opponent – 610 (197 rushing, 413 passing) at New England, 11/3/13

Limited Team to Under 100 Yards of Total Offense

By Steelers – 98 (81 rushing, 17 passing), 10/29/06 at Oakland

By Opponent – 53 (36 rushing, 17 passing), 9/10/89 vs. Cleveland

Three Interceptions (TEAM)

By Steelers – at Jacksonville (4), 11/22/20

By Opponent – at. Tennessee, 10/25/20

Four Interceptions (TEAM)

By Steelers - at Jacksonville, 11/22/20

By Opponent – vs. Buffalo, 12/15/19

Five Interceptions (TEAM)

By Steelers – vs. New England, 12/5/93

By Opponent – vs. Jacksonville, 10/8/17

Five Takeaways (TEAM)

By Steelers – (5) at San Francisco, 9/22/19, (2 INT, 3 FUM)

By Opponent – (5) vs. Buffalo, 12/15/19 (4 INT, 1 FUM)

Six Takeaways (TEAM)

By Steelers – (7) at Tennessee, 9/19/10, (3 INT, 4 FUM)

By Opponent – (6) at Cleveland, 9/9/18 (4 INT, 2 FUM)

Two 100-Yard Receivers in Same Game

By Steelers – at New Orleans (Brown 185, Smith-Schuster 115), 12/23/18

By Opponent – vs. Kansas City (Kelce 109, Watkins 100), 9/16/18

100 Yards Rushing

By Steelers – at Jacksonville (27–106), 11/22/20

By Opponent – vs. Indianapolis (28-127), 12/27/20

200 Yards Rushing

By Steelers – at Buffalo (42-240), 12/11/16

By Opponent – at Baltimore (47-265), 11/1/20

100-Yard Rusher and 100-Yard Receiver

By Steelers – vs. Miami (Conner 145, Smith-Schuster 103), 11/28/19

By Opponent – at Baltimore (Dobbins 113, Snead 106, 11/1/20

100-Yard Rusher and Two 100-Yard Receivers

By Steelers – at Cincinnati (Conner 111, Smith-Schuster 111, Brown 105), 10/7/18

By Opponent – at New England (Ridley 115, Gronkowski 143, Dobson 130), 11/3/13

100-Yard Rusher, 300-Yard Passer and 100-Yard Receiver

By Steelers – at Cleveland (Conner 135, Roethlisberger 335, Smith–Schuster 119), 9/9/18

By Opponent – vs. Dallas (Elliott 114, Prescott 319, Bryant 116), 11/13/16

100-Yard Rusher, 300-Yard Passer and Two 100-Yard Receivers

By Steelers – at Cincinnati (Conner 111, Smith-Schuster 111, Brown 105, Roethlisberger 369),

By Opponent – at New England (Ridley 115, Brady 432, Gronkowski 143, Dobson 130), 11/3/13

100-Yard Rusher and 300-Yard Passer

By Steelers – vs. Indianapolis (D. Williams 134, Roethlisberger 364), 12/6/15

By Opponent – at New England (Ridley 115, Brady 432), 11/3/13

100-Yard Receiver and 300-Yard Passer

By Steelers – vs. Cincinnati (Johnson 116, Roethlisberger 333), 11/15/20

By Opponent – at Los Angeles Chargers (Henry 100, Rivers 320), 10/13/19

Two 100-Yard Receivers and 300-Yard Passer

By Steelers – at New Orleans (Brown 185, Smith-Schuster 115, Roethlisberger 462), 12/23/18

By Opponent – vs. Kansas City (Kelce 109, Watkins 100, Mahomes 326), 9/16/18

100-Yard Rusher, 100-Yard Receiver, 200-Yard Receiver and 400-**Yard Passer**

By Steelers – vs. Atlanta (Zereoue 123, Burress 253, Ward 139, Maddox 473), 11/10/02

By Opponent - None

100-Yard Rusher, Two 100-Yard Receivers and 400-Yard Passer

By Steelers – vs. Atlanta (Zereoue 123, Burress 253, Ward 139, Maddox 473), 11/10/02

By Opponent – at New England (Ridley 115, Gronkowski 143, Dobson 130, Brady 432), 11/3/13

Three 100-Yard Receivers and 300-Yard Passer

By Steelers – vs. Chicago Cardinals (Orr 205, McClairen 139, Tracy 106, Layne 409), 12/13/58

By Opponent – at St. Louis (D. Williams 114, Conrad 133, Smith 105, Hart 353), 11/10/68

Three Rushing Touchdowns

By Steelers – at Buffalo (Bell 3), 12/11/16

By Opponent – at New Orleans (Kamara 2, Ingram 1), 12/23/18

Four Rushing Touchdowns

By Steelers – vs. Detroit (Bettis 3, Roethlisberger 1), 1/1/06

By Opponent – at San Diego (McGee 2, Anderson 1, Spencer 1), 12/8/85

Five Rushing Touchdowns

By Steelers – at Kansas City (Bettis 2, Stewart 2, Pegram 1), 11/3/96

By Opponent – at Cleveland (Hanulak 3, Morrison 1, Reynolds 1), 12/12/54

Three Touchdown Passes

By Steelers – vs. Indianapolis (Roethlisberger 3), 12/27/20

By Opponent – at Tampa Bay (Fitzpatrick 3), 9/29/18

Four Touchdown Passes

By Steelers – vs. Cincinnati (Roethlisberger 4), 11/15/19

By Opponent – at Seattle (Wilson 5), 11/29/15

Five Touchdown Passes

By Steelers – vs. Carolina (Roethlisberger 5), 11/8/18

By Opponent – vs. Kansas City (Mahomes 6), 9/16/18

Six Touchdown Passes

By Steelers – vs. Baltimore (Roethlisberger 6), 11/2/14

By Opponent – vs. Kansas City (Mahomes 6), 9/16/18

Six Sacks

By Steelers – at Jacksonville (6-40), 11/18/18

By Opponent – vs. Baltimore (6-34), 11/20/05

Seven or more Sacks

By Steelers – vs. Denver Broncos (7-61), 9/20/20

By Opponent – at Cleveland (8-60), 12/20/09

Two Opponent Fumble Recoveries

By Steelers – vs. Cincinnati (B. Snell 1, S. Nelson 1), 11/15/20

By Opponent – at New Orleans (Okafor 1, Davis 1), 12/23/18

Three Opponent Fumble Recoveries

By Steelers – at San Francisco (D. Bush 2, T. Watt 1), 9/22/19

By Opponent – at Cleveland (Schobert 2, Peppers 1), 9/9/18







THE LAST TIME

Shutout on Road

By Steelers – at Cleveland (41-0), 12/24/05 **By Opponent –** at Baltimore (0-27), 11/26/06

Shutout at Home

By Steelers – vs. St. Louis (27-0), 12/24/11 **By Opponent –** vs. Baltimore (0-16), 9/3/00

Overtime Win away from Pittsburgh

By Steelers – at Buffalo (19–16), 11/28/10 **By Opponent –** at Dallas (27–24), 12/16/12

Overtime Win in Pittsburgh

By Steelers – vs. Cleveland (27-24), 1/1/17 **By Opponent –** vs. Baltimore (23–20), 10/1/15

40 Points

By Steelers – vs. Atlanta (41-17), 10/17/18 **By Opponent –** vs. Kansas City (42–37), 9/16/18

50 Points

By Steelers – vs. Carolina (52-21), 11/8/18 **By Opponent –** at New England (55–31), 11/3/13

Two-Point Conversion

By Steelers —at Buffalo (Roethlisberger -Ebron pass), 12/13/20 **By Opponent –** vs. Denver (Driskel-Fant pass), 9/20/20

Missed Point-After-Touchdown Attempt

By Steelers – vs. Baltimore (Chris Boswell missed kick), 12/2/20 **By Opponent –** at Buffalo (Tyler Bass missed wide right), 12/13/20



STEELERS IN THE POSTSEASON

DE TYSON	ALUALU						
Date	Opponent	Tot.	Solo	Ast.	Sack	TFL	FF/FR
1/14/2018	vs. Jacksonville	1	1	0	0.0-0	0	0/0
TOTALS	0-1	1	1	0	0.0-0	0	0/0
P JORDAN	BERRY						
Date	Opponent	Punt	Yds	Avg.	Net Avg.	120	Lg.
1/9/2016	at Cincinnati	7	293	41.9	37.0	3	47
1/17/2016	at Denver	6	238	39.7	29.3	1	52
1/8/2017	vs. Miami	2	79	39.5	35.0	0	42
1/15/2017	at Kansas City	1	35	35.0	35.0	0	35
1/22/2017	at New England	4	154	38.5	33.5	2	47
1/14/2018	vs. Jacksonville	2	79	39.5	29.5	0	40
TOTALS	3-3	22	878	39.9	33.3	6	52
K CHRIS E	OSWELL						
Date	Opponent	FGM	FGA	Lg.	XPM	XPA	Pts
1/9/2016	at Cincinnati	4	4	39	0	0	12
1/17/2016	at Denver	3	3	47	1	1	10
1/8/2017	vs. Miami	1	1	34	3	4	6
1/15/2017	at Kansas City	6	6	45	0	0	18
1/22/2017	at New England	1	1	23	0	1	3
1/14/2018	vs. Jacksonville	0	0	0	6	6	6
TOTALS	3-3	15	15	47	10	12	55
S SEAN DA	AVIS						
Date	Opponent	Tot.	Solo	Ast.	Int.	PD	Sack
1/8/2017	vs. Miami	4	3	1	0-0	0	0.0-0
1/15/2017	at Kansas City	3	1	2	0-0	0	0.0-0
1/22/2017	at New England	9	5	4	0-0	0	1.0-0
1/14/2018	vs. Jacksonville	12	9	3	0-0	0	0.0-0
TOTALS	2-2	28	18	10	0-0	0	1.0-0
TE ERIC E	BRON						
Date	Opponent	Tgt.	Rec.	Yds.	Avg.	Lg.	TD
1/4/2015	at Dallas	3	3	21	7.0	8	0
1/7/2017	at Seattle	6	2	23	11.5	12	0
1/5/2019	at Houston	6	3	26	8.7	15	1
1/12/2019	at Kansas City	9	5	51	10.0	21	0
TOTALS	1-3	24	13	121	9.3	21	1
CB JOE HA	ADEN						
Date	Opponent	Tot.	Solo	Ast.	Int.	PD	FF/FR
1/14/2018	vs. Jacksonville	4	4	0	0-0	1	0/0
TOTALS	0-1	4	4	0	0-0	1	0/0
DT CAME	ON HEYWARD						
Date	Opponent	Tot.	Solo	Ast.	Sack	TFL	FF/FR
1/8/2012	at Denver	4	3	1	0.0-0	0	0/0
1/3/2015	vs. Baltimore	2	2	0	0.0-0	0	0/0
1/9/2016	at Cincinnati	1	1	0	1.0-11	0	1/0
1/17/2016	at Denver	0	0	0	0.0-0	0	0/0
1/14/2018	vs. Jacksonville	1	1	0	0.0-0	1	0/0
TOTALS	1-4	8	7	1	1.0-11	1	1/0

CB MIKE I	HILTON						
Date	Opponent	Tot.	Solo	Ast.	Int.	PD	FF/FR
1/14/2018	vs. Jacksonville	2	1	1	0-0	0	0/0
TOTALS	0-1	2	1	1	0-0	0	0/0
TE VANCE	MCDONALD						
Date	Opponent	Tgt.	Rec.	Yds.	Avg.	Lg.	TD
1/5/2014	at Green Bay	0	0	0	0.0	0	0
1/12/2014	at Carolina	0	0	0	0.0	0	0
1/19/2014	at Seattle	1	1	13	13.0	13	0
1/14/2018	vs. Jacksonville	16	10	112	11.2	22	0
TOTALS	2-2	17	11	125	11.4	22	0
CB STEVE	N NELSON						
Date	Opponent	Tot.	Solo	Ast.	Int.	PD	FF/FR
1/9/2016	at Houston	0	0	0	0-0	1	0/0
1/16/2016	at New England	0	0	0	0-0	0	0/0
1/15/2017	vs. Pittsburgh	5	4	1	0-0	0	0/0
1/6/2018	vs. Tennessee	3	2	1	0-0	1	0/0
1/12/2019	vs. Indianapolis	2	2	0	0-0	1	0/0
1/20/2019	vs. New England	3	3	0	0-0	1	0/0
TOTALS	2-4	13	11	2	0-0	4	0/0
QB BEN RO	DETHLISBERGE	R					
Date	Opponent	A-C	Pct.	Yds.	TD-Int	Lg.	Rat.
1/15/2005	vs. N.Y. Jets	30-17	56.67	181	1-2	21	57.8
1/23/2005	vs. New England	24-14	58.33	226	2-3	34	78.1
1/8/06	at Cincinnati	19-14	73.68	208	3-0	54	148.7
1/15/06	at Indianapolis	24-14	58.33	197	2-1	45	95.3
1/22/06	at Denver	29-21	72.41	275	2-0	30	124.9
2/5/06	vs. Seattle	21-9	42.86	123	0-2	37	22.6
1/5/08	vs. Jacksonville	42-29	69.05	337	2-3	T37	79.2
1/11/09	vs. San Diego	26-17	65.38	181	1-0	41	98.4
1/18/09	vs. Baltimore	33-16	48.48	255	1-0	T65	84.8
2/1/09	vs. Arizona	30-21	70.00	256	1-1	40	93.2
1/15/11	vs. Baltimore	32-19	59.38	226	2-0	58	101.8
1/23/11	vs. N.Y. Jets	19-10	52.63	133	0-2	24	35.5
2/6/11	vs. Green Bay	40-25	62.50	263	2-2	37	77.4
1/8/12	at Denver	40-22	55.00	289	1-1	33	75.9
1/3/15	vs. Baltimore	45-31	68.89	334	1-2	44	79.3
1/9/16	at Cincinnati	31-18	58.06	229	1-0	60	92.0
1/17/16	at Denver	37-24	64.86	339	0-0	58	94.3
1/8/17	vs. Miami	18-13	72.22	197	2-2	T62	105.3
1/15/17	at Kansas City	31-20	64.52	224	0-1	52	72.5
1/22/17	at New England	47-31	65.96	314	1-1	T30	83.1
1 1/1 / / / 10							
1/14/18 TOTALS	vs. Jacksonville 13-8	58-37 676-422	63.79 62.4	469 5,256	5-1 30-24	T43	110.5 86.5



STEELERS IN THE POSTSEASON

Date	Opponent	Tgt.	Rec.	Yds.	Avg.	Lg.	TD
1/14/18	vs. Jacksonville	5	3	5	1.7	4	1
TOTALS	0-1	5	3	5	1.7	4	1
	RON SUTTON		,			·	•
Date	Opponent	Tot.	Solo	Ast.	Int.	PD	FF/FF
1/14/2018	vs. Jacksonville	0	0	0	0-0	0	0/0
TOTALS	0-1	0	0	0	0-0	0	0/0
	ON TUITT	·				•	0, 0
Date	Opponent	Tot.	Solo	Ast.	Sack	TFL	FF/FI
1/3/2015	vs. Baltimore	2	2	0	0.0-0	0	0/1
1/9/2016	at Cincinnati	3	1	2	0.0-0	0	0/0
1/17/2016	at Denver	4	2	2	0.0-0	1	0/0
1/8/2017	vs. Miami	4	2	2	0.0-0	0	0/1
1/15/2017	at Kansas City	1	1	0	0.0-0	0	0/0
1/22/2017	at New England	1	1	0	0.0-0	1	0/0
1/14/2018	vs. Jacksonville	3	2	1	0.0-0	0	0/0
TOTALS	3-4	33	23	10	0.0-0.0	2	0/2
LB T.J. W	ATT						
Date	Opponent	Tot.	Solo	Ast.	Sack	TFL	FF/F
1/14/2018	vs. Jacksonville	2	1	1	0.0-0	0	0/0
TOTALS	0-1	2	1	1	0.0-0	0	0/0
LB VINCE	WILLIAMS						
Date	Opponent	Tot.	Solo	Ast.	Sack	TFL	FF/F
1/3/2015	vs. Baltimore	2	1	1	0.0-0	1	0/0
1/9/2016	at Cincinnati	1	1	0	0.0-0	0	0/0
1/17/2016	at Denver	0	0	0	0.0-0	0	0/0
1/8/2017	vs. Miami	0	0	0	0.0-0	0	0/0
1/15/2017	at Kansas City	0	0	0	0.0-0	0	0/0
1/22/2017	at New England	0	0	0	0.0-0	0	0/0
1/14/2018	vs. Jacksonville	10	6	4	0.0-0	0	0/0
TOTALS	3-4	13	8	5	0.0-0	1	0/0



STEELERS IN THE POSTSEASON



Pittsburgh 0 Philadelphia 21

NFL DIVISIONAL (DEC. 21, 1947)



PHILADELPHIA — The Eagles of coach Earle (Greasy) Neale were on the rise, destined to play the next three NFL title games, whereas Jock Sutherland's Steelers—the last of the Single-Wing offenses to make the playoffs—would have only one winning season in the next decade and that is how each played.

The Eagles capitalized early on a Pittsburgh error. Pete Pihos blocked a punt by Bob Cifers, and the Eagles gained possession at the Steelers' 14. Two plays later, Tommy Thompson threw a 15-yard touchdown pass to Steve Van Buren. The next period, Thompson went to the air again and found Jack Ferrante for 28 yards and a score that made it 14-0.

In the third guarter, the punting game again got the Steelers into trouble. Cifers outkicked his coverage and Bosh Pritchard wound his way through the Pittsburgh defense, going 79 yards

Going into the game the Steelers were torn by controversy. The players demanded an extra paycheck for the playoff. Although they got their money, they outraged their coach Jock Sutherland, who proceeded to hold his pre-game practices outdoors in the snow and ice.

GAME SUMM	ARY				
	1	2	3	4	F
STEELERS	0	0	0	0	0
Eagles	7	7	7	0	21

TEAN	N Q	PLAY	SCORE
PHI	1	Van Buren 15 pass from Thompson (Patton kick)	0-7
PHI	2	Ferrante 28 pass from Thompson (Patton kick)	0-14
PHI	3	Pritchard 79 punt return (Patton kick)	0-21



Pittsburgh 10 **Detroit 17**

PLAYOFF BOWL (JAN. 6, 1963)



MIAMI — The Steelers and Lions met in the third game of what was known as the Playoff Bowl. From 1960-66, the Playoff Bowl was played in Miami, Fla., consisting of the runners-up in each division. Detroit won its third consecutive Playoff Bowl, a 17-10 victory over the Steelers.

In what was a very physical game, the Steelers lost three key starters throughout the game. Halfback Willie Daniel sustained a concussion and a broken jaw, eventual Hall-of-Fame fullback John Henry Johnson left the game with a concussion, and tackle Dan James fractured his leg.

The Lions had the only scoring opportunity of the first quarter, however, a Wayne Walker 27-yard field goal attempt was wide left. He had a second chance in the second guarter and connected to give the Lions a 3-0 lead. The Steelers answered with a five-yard touchdown run by Dick Hoak, giving them a 7-3 lead. Detroit scored on their following drive thanks to a 20-yard pass from Milt Plum to Ken Webb, to give the Lions a 10-7 lead at halftime.

The Steelers tied the game halfway through the third quarter when Lou Michaels kicked a 40-yard field goal.

Detroit clinched the game with an 80-yard, four-play drive. Plum hit Dan Lewis for a gain of 73 yards. Then Ken Webb clinched the victory for the Lions with a three-yard touchdown run.

Bobby Layne replaced Ed Brown at quarterback with 7:46 remaining in the game and almost completed a Steelers' comeback. However, his effort fell short. Layne did complete 4-of-8 passes for 69 yards and one interception.

GAME SUMM	IARY				
	1	2	3	4	F
STEELERS	0	7	3	0	10
Lions	0	10	7	0	17

TEAN	ΛQ	PLAY	SCORE
DET	2	Walker 27 FG	0-3
PIT	2	Hoak 5 run (Michaels kick)	7-3
DET	2	Webb 20 pass from Plum (Walker kick)	7-10
PIT	3	Michaels 40 FG	10-10
DET	3	Webb 2 run (Walker kick)	10-17







0akland 7 Pittsburgh 13

1972 AFC DIVISIONAL PLAYOFF (DEC. 23, 1972)

PITTSBURGH — Two unusual plays, one perhaps the oddest—and certainly the most controversial—in the long history of professional football, provided most of the offense in the final two minutes of what had been a tension-filled defensive struggle.

Field goals of 18 and 20 yards by Roy Gerela had given Pittsburgh a 6-0 lead. QB Ken Stabler erased it as he scrambled 30 yards on a broken play to put Oakland in front with one minute and 13 seconds remaining.

Down to their last play, the Steelers were 60 yards from the Oakland goal when rookie Franco Harris made an incredible shoe-top catch off a ricocheted pass and ran 42 yards for the TD.

The dispute on the game-winning play centered on whether the flight of the ball was altered by the contact of Oakland's Jack Tatum or the Steelers' John "Frenchy" Fugua.

GAME SUMM	ARY				
	1	2	3	4	F
Oakland	0	0	0	7	7
STEELERS	0	0	3	10	13

TEAN	1 Q	PLAY	DRIVE	SCORE
PIT	3	Gerela 18 FG	12-78, 5:08	3-0
PIT	4	Gerela 29 FG	5-13, 2:15	6-0
OAK	4	Stabler 30 run (Blanda kick)	12-80, 2:29	6-7
PIT	4	Harris 60 pass from Bradshaw (Gerela kick)	6-80, 1:13	13-7

INDIVIDUAL	STATISTICS
RUSHING	PIT — Harris 18–64; Fuqua 16-25; Bradshaw 2-19. OAK — Hubbard 14-44; Smith 14-57; Davis 2-7; Stabler 1-30, 1 TD.
PASSING	PIT — Bradshaw 25-11-1, 175 1 TD OAK — Lamonica 18-6-2, 45; Stabler 12-6-0, 57
RECEIVING	PIT – Shanklin 3-55; Harris 5-96, 1 TD; McMakin 1-9; Young 1-4; Fuqua 1-11. OAK - Hubbard 1-2; Biletnikoff 3-28; Smith 2-8; Chester 3-40; Otto 1-5; Banaszak 1-12; Siani 1-7.

TEAM STAT	ristics	
	Raiders	Steelers
First Downs	13 (9-4-0)	13 (7-6-0)
Third Downs	5-16 (31%)	6-18 (33%)
Total Net Yards	216	252
Plays-Avg.	65-3.5	64-4.0
Rushing Yards	138	108
AttAvg.	31-4.5	36-3.0
Passing Yards	78	144
Sacked by Opp.	4-24	3-31
AttCompInt.	30-12-2	25-11-1
Punts-Avg.	7-45.1	7-48.2
Penalties	2-15	1-5
Fumbles-Lost	3-2	0-0



Miami 21 Pittsburgh 17



AFC CHAMPIONSHIP (DEC. 31, 1972)

PITTSBURGH — The Steelers stumbled on the last step to a Super Bowl berth when QB Bob Griese rallied the unbeaten Miami Dolphins.

Actually, the outcome may have been determined on a trick play. With the Steelers leading 7-0 by virtue of a TD the first time they had the ball, Larry Seiple ran 37 yards on a fake punt deep into Pittsburgh territory.

The play took away the Steelers' early momentum and led to the Dolphins tying score. After a field goal early in the third quarter gave Pittsburgh its last lead, Griese took over from Earl Morrall and drove his team 80 yards for the go-ahead TD.

A blocked field goal attempt paved the way for Miami's third TD. Terry Bradshaw made it necessary as he returned to the game after suffering a first quarter head injury. He completed four straight passes for 71 yards to pull his team within four points, but two interceptions ended Pittsburgh's Cinderella season.

GAME SUMM	ARY				
	1	2	3	4	F
Dolphins	0	7	7	7	21
STEELERS	7	0	3	7	17

TEAN	1 Q	PLAY	DRIVE	SCORE
PIT	1	Mullins recovered Bradshaw fumble in end zone (Ge	erela kick) 11–48, 6:44	7-0
MIA	2	Csonka 9 pass from Morrall (Yepremian kick)	6-54, 3:03	7-7
PIT	3	Gerela 14 FG	9-73, 4:00	10-7
MIA	3	Kiick 2 run (Yepremian kick)	12-80, 6:29	10-14
MIA	4	Kiick 3 run (Yepremian kick)	11-49, 5:22	10-21
PIT	4	Young 12 pass from Bradshaw (Gerela kick)	4-71, 2:04	17-21

INDIVIDUAL STATISTICS					
RUSHING	MIA — Morris 16-76; Csonka 24-68; Seiple 1-37; Kiick 8-12, 2 TD. PIT — Harris 16-76; Fuqua 8-47; Bradshaw 2-5.				
PASSING	MIA — Morrall 11-7-1, 51, 1TD; Griese 5-3-0, 70. PIT — Bradshaw 10-5-2, 80, 1TD; Hanratty 10-5-0, 57.				
RECEIVING	MIA — Fleming 5-50; Warfield 2-63; Csonka 1-9, 1TD; Mandich 1-5; Morris 1-(-6). PIT - Young 4-54, 1TD; Shanklin 2-49; Harris 2-3; McMakin 1-22; Brown				

TEAM STATISTICS						
	Dolphins	Steelers				
First Downs	19 (11-6-2)	13 (6-6-1)				
Third Downs	9-20 (45%)	5-12 (42%)				
Total Net Yards	314	250				
Plays-Avg.	65-4.8	46-5.4				
Rushing Yards	193	128				
AttAvg.	49-3.9	26-4.9				
Passing Yards	121	122				
AttCompInt.	16-10-1	20-10-2				
Punts-Avg.	4-35.5	4-51.3				
Penalties-Yds.	2-19	4-30				
Fumbles-Lost	0-0	2-0				





Pittsburgh 14 **Oakland 33**

1973 AFC WILD CARD (DEC. 22, 1973)

OAKLAND — The Raiders got a full measure of revenge for three straight losses to the Steelers, including one on the opening round of the AFC playoffs in 1972.

Oakland drove 80 yards for a touchdown the first time they had the ball and quarterback Ken Stabler mixed a strong inside running game with accurate short passes, a pattern he was to follow all afternoon.

A Steelers' touchdown late in the second quarter narrowed the halftime score to 10-7.

The Raiders added field goals on their first two third-quarter possessions. Two plays after the second one Willie Brown picked off a Terry Bradshaw pass in the flat and returned it 54 yards to put the game out of reach.

A fourth George Blanda field goal preceded Bradshaw's second touchdown pass—a 26-yarder to Frank Lewis.

GAME SUMM	ARY				
	1	2	3	4	F
STEELERS	0	7	0	7	14
Raiders	7	3	13	10	33

Q	PLAY	SCORE
1	Hubbard 1 run (Blanda kick)	0-7
2	Blanda 25 FG	0-10
2	Pearson 4 pass from Bradshaw (Gerela kick)	7-10
3	Blanda 31 FG	7-13
3	Blanda 22 FG	7-16
3	Brown 54 Interception return (Blanda kick)	7-23
4	Blanda 10 FG	7-26
4	Lewis 26 pass from Bradshaw (Gerela kick)	14-26
4	Hubbard 1 run (Blanda kick)	14-33
	1 2 2 3 3 3 4 4	1 Hubbard 1 run (Blanda kick) 2 Blanda 25 FG 2 Pearson 4 pass from Bradshaw (Gerela kick) 3 Blanda 31 FG 3 Blanda 22 FG 3 Brown 54 Interception return (Blanda kick) 4 Blanda 10 FG 4 Lewis 26 pass from Bradshaw (Gerela kick)

07111	riabbara i raii (biariaa kick)
INDIVIDUAL	STATISTICS
RUSHING	PIT — Harris 10-29; Pearson 4-14; Fuqua 3-13; Bradshaw 3-9. OAK — Hubbard 20-91, 2TD; Smith 17-73; Davis 12-48; Banaszak 5-17; Moore 1-3.
PASSING	PIT – Bradshaw 12-25-3, 167, 2 TD. OAK – Stabler 14-17-0, 142.
RECEIVING	PIT — Lewis 4-70, 1 TD, Fuqua 4-52; B. Pearson 2-7 1 TD; P. Pearson 1-24; Williams 1-14. OAK - Siani 5-68; Moore 3-26; Smith 2-10; Hubbard 1-17; Biletnikoff 1-8; Branch 1-8; Banaszak 1-5.

TEAM STAT	ristics	
	Steelers	Raiders
First Downs	15 (2-10-3)	24 (14-8-2)
Third Downs	5-11 (45%)	10-17 (59%
Total Net Yards	223	361
Plays-Avg.	46-4.8	74-4.8
Rushing Yards	65	232
AttAvg.	20-3.2	55-4.2
Passing Yards	158	129
AttCompInt.	25-12-3	17-14-0
Punts-Avg.	5-41.6	2-39.0
Penalties-Yds.	4-60	9-75



Buffalo 14 Pittsburgh 32



1974 AFC DIVISIONAL PLAYOFF (DEC. 22, 197

PITTSBURGH — The Steelers' offense took the pressure off their defensive teammates early by exploding for four second-quarter touchdowns as Terry Bradshaw played one of the finest games of his pro career.

Trailing 7–3 after young Joe Ferguson led the Bills on a well-executed 56-yard drive, the Steelers went ahead for good when Bradshaw connected with Rocky Bleier for a 27-yard scoring toss. Before the halftime intermission, Franco Harris ripped off three touchdown runs in less than five minutes to tie an NFL record and put the game out of Buffalo's reach.

Harris' middle score was set up by Lynn Swann's sensational diving catch on the Buffalo fouryard line that was the game's biggest play and probably the turning point.

The game's most crucial turnover, a Jim Braxton fumble after he had run 30 yards into Steelers' territory, preceded that Pittsburgh series.

The big halftime margin forced the Bills out of their normal ball-control offense and Ferguson was greatly handicapped as he threw 15 times in the second half against a stacked defense. While Buffalo played catch-up, the Steelers were content to run the ball. Bradshaw threw just five times in the final half.

GAME SUMM	ARY				
	1	2	3	4	F
Bills	7	0	7	0	14
STEELERS	3	26	0	3	32

TEAN	ΛQ	PLAY	SCORE
PIT	1	Gerela 21 FG	0-3
BUF	1	Seymour 22 pass from Ferguson (Leypoldt kick)	7-3
PIT	2	Bleier 27 pass from Bradshaw (kick failed)	7-9
PIT	2	Harris 1 run (Gerela kick)	7-16
PIT	2	Harris 4 run (kick failed)	7-22
PIT	2	Harris 1 run (Gerela kick)	7-29
BUF	3	Simpson 3 pass from Ferguson (Leypoldt kick)	14-29
PIT	4	Gerela 22 FG	14-32

INDIVIDUAL	STATISTICS	TEAM STA	TISTICS	
RUSHING	BUF – Simpson 15-49; Braxton 5-48; Ferguson 1-3. PIT — Harris 24-74, 2 TD; Bradshaw 5-48; Bleier 14-45; Davis 5-32; Swann 2-24; Gilliam 1-12.	First Downs Third Downs Total Net Yards Plays-Avg.	Bills 15 (5-10-0) 3-11 (27%) 264 47-5.6	Steelers 29 (18-9-2) 7-14 (50%) 438 72-6.1
PASSING	BUF — Ferguson 26-11-0, 164, 2 TD. PIT — Bradshaw 19-12-0 203, 1 TD; Gilliam 2-0-0.	Rushing Yards AttAvg. Passing Yards AttCompInt.	100 21-4.8 164 26-11-0	235 51-4.6 203 21-12-0
RECEIVING	BUF — Hill 4-59; Simpson 3-37; Seymour 2-35; Rasha 1-25; Braxton 1-8. PIT - Swann 3-60; Bleier 3-54, 1TD; Lewis 2-18; Brown 1-29; McMakin 1-22; Shanklin 1-15; Harris 1-5.	Punts-Avg. Penalties-Yds.	5-39.4 3-15	3-38.7 2-10





Pittsburgh 24 **Oakland 13**

1973 AFC CHAMPIONSHIP (DEC. 29, 1974)



OAKLAND — The Steelers combined the power running of Franco Harris and Rocky Bleier with a defense that held the Raiders to an incredible 29 yards rushing and intercepted three Ken Stabler passes en route to a 24–13 victory.

The Steelers took command of the game after Stabler combined with Cliff Branch on a 38-yard touchdown pass to give the Raiders a 10-3 lead in the third quarter.

The teams had traded first half field goals. Taking the kickoff following Branch's score, the Steelers grinded out 61 yards in nine plays with Harris blasting up the middle for eight yards and the touchdown on the first play of the fourth quarter. Jack Ham's second interception of the day paved the way to the Steelers' winning score. He returned it 24 yards to the Oakland nine.

Terry Bradshaw, who played another outstanding game, hit Lynn Swann in the end zone for the touchdown. The Raiders added a second field goal but it was the end of the line for them as the Steeler defense totally dominated the line of scrimmage.

J.T. Thomas' interception with just over a minute to play ended any Oakland comeback hopes. Harris followed with a 21-yard touchdown run.

GAME SUMMA	ARY				
	1	2	3	4	F
STEELERS	0	3	0	21	24
Raiders	3	0	7	3	13

TEAM	l Q	PLAY	DRIVE	SCORE
OAK	1	Blanda 40 FG	7-41, 2:45	0-3
PIT	2	Gerela 23 FG	9-50, 5:12	3-3
OAK	3	Branch 38 pass from Stabler (Blanda kick)	8-80, 4:10	3-10
PIT	4	Harris 8 run (Gerela kick)	9-61, 4:59	10-10
PIT	4	Swann 6 pass from Bradshaw (Gerela kick)	4-9, 1:23	17-10
OAK	4	Blanda 24 FG	9-85, 4:00	17-13
PIT	4	Harris 21 run (Gerela kick)	2-24, 0:13	24-13

INDIVIDUAL S	STATISTICS
RUSHING	PIT – Harris 29-111, 2TD; Bleier 18-98; Bradshaw 3-15. OAK – Davis 10-16; Banaszak 3-7; Hubbard 7-6; Stabler 1-0.
PASSING	PIT – Bradshaw 17-8-1, 95, 1TD. OAK – Stabler 36-19-3 271, 1TD.
RECEIVING	PIT — Brown 2-37; Bleier 2-25; Swann 2-17, 1 TD; Stallworth. OAK - Branch 9-186, 1 TD; Moore 4-32; Biletnikoff 3-45; Davis 2-8; Banaszak 1-0.

TEAM STAT	ristics	
	Steelers	Raiders
First Downs	20 (11-7-2)	15 (0-13-2)
Third Downs	9-16 (56%)	4-13 (31%)
Total Net Yards	305	278
Plays-Avg.	67-4.6	57-4.8
Rushing Yards	224	29
AttAvg.	50-4.5	21-1.4
Passing Yards	81	249
AttCompInt.	17-8-1	36-19-3
Punts-Avg.	4-41.0	5-43.4
Penalties-Yds.	4-30	5-60
Fumbles-Lost	3-2	0-0



Baltimore 10 Pittsburgh 28

1975 AFC DIVISIONAL PLAYOFF (DEC. 27, 1975

PITTSBURGH — Franco Harris ran for an AFC playoff record 153 yards but it was Mel Blount's interception late in the third quarter that provided the Steelers with the impetus to overcome a 10-7 Baltimore lead, propelling the Steelers to a 28-10 victory.

Following Jack Ham's interception, the Steelers put together a 61-yard, four-play drive, highlighted by Frank Lewis' sensational one-handed 34-yard catch, to take a 7-0 lead late in the first quarter.

Playing without regular quarterback Bert Jones, the Colts used a Lloyd Mumphord interception to tie the game on Marty Domres' pass to Glenn Doughty.

Another turnover, one of four by the Steelers, a fumble by Harris at his own 19, gave the Colts a field goal and their only lead of the game. Three minutes later Blount made his steal and Bleier scored standing up on the first play.

The Pittsburgh defense stiffened, holding the Colts without a first down on their next three possessions. The Steelers put it out of reach with Terry Bradshaw's gutty two-yard touchdown run which capped a 39-yard drive.

GAME SUMM	ARY				
	1	2	3	4	F
Colts	0	7	3	0	10
STEELERS	7	0	7	14	28

TEAN	ΛQ	PLAY	DRIVE	SCORE
PIT	1	Harris 8 run (Gerela kick)	4-61, 1:30	7-0
BAL	1	Doughty 5 pass from Domres (Linhart kick)	5-19, 2:33	7-7
BAL	3	Linhart 24 FG	7-15, 2:54	7-10
PIT	3	Bleier 7 run (Gerela kick)	1-7, 0:05	14-10
PIT	4	Bradshaw 2 run (Gerela kick)	7-39, 2:21	21-10
PIT	4	Russell 93 fumble return (Gerela kick)	_	28-10

INDIVIDUAL	STATISTICS
RUSHING	BLT — Mitchell 26-63; Domres 4-17; Jones 2-6; Olds 5-6; McCauley 3-3; Carr 1-(-13). PIT — Harris 27-153, 1TD; Bleier 12-28, 1TD; Bradshaw 3-22; Collier 1-8.
PASSING	BLT – Jones 11-6-0, 91; Domres 11-2-2, 9, 1 TD. PIT – Bradshaw 13-8-2, 103.
RECEIVING	BLT — Mitchell 4-20; Doughty 2-63; McCauley 1-9; Kennedy 1-8. PIT - Lewis 3-65; Swann 2-15; Bleier 2-14; Brown 1-9.

TEAM STAT	ristics	
	Colts	Steelers
First Downs	10 (4-4-2)	16 (13-3-0
Third Downs	6-21 (28%)	4-12 (33%
Total Net Yards	154	287
Plays-Avg.	68-2.3	59-4.9
Rushing Yards	82	211
AttAvg.	41-2.3	43-4.9
Passing Yards	72	76
AttCompInt.	22-8-2	13-8-2
Punts-Avg.	9-40.1	4-39.8
Fumbles-Lost	2-1	3-3
Penalties-Yds.	6-53	5-45









Oakland 10 Pittsburgh 16

1975 AFC CHAMPIONSHIP (JAN. 4, 1976)



PITTSBURGH — In a game that was not decided until the final play, the Steelers overcame eight turnovers, including a lost onside kick, which gave the Raiders a final opportunity to win, for a 16-10 victory.

The game was played on an icy field with temperatures in the teens and strong, gusty winds. Oakland intercepted two passes in the first quarter but the best they could get out of them was a missed 38-yard field goal. The Steelers took advantage of the initial Raider turnover, the first of Mike Wagner's two interceptions and a 20-yard return, to get on the board with a field goal.

The Steelers missed two field-goal attempts, 44- and 48-yard tries, in a third quarter in which the Raiders committed three turnovers to the Steelers' one.

Franco Harris completed a 70-yard drive when he found the middle jammed and swung around his left side for 25 yards scoring the game's first TD on the second play of the final quarter.

Ken Stabler responded with a 60-yard, six-pass drive to reduce the Steeler lead to three again.

Another Oakland fumble, which Jack Lambert grabbed for his third recovery of the game on the Oakland 25, set up the final Steelers score. While the Steelers were running out the clock, Harris fumbled and the Raiders quickly moved into position for a 41-yard field goal. The Steelers committed their third fumble in the final five minutes of the game on the ensuing onside kickoff but time ran out on the Raiders.

GAME SUMMA	ARY				
	1	2	3	4	F
Raiders	0	0	0	10	10
STEELERS	0	3	0	13	16

TEAN	1 Q	PLAY	DRIVE	SCORE
PIT	2	Gerela 36 FG	5-31, 2:29	3-0
PIT	4	Harris 25 run (Gerela kick)	5-70, 2:15	10-0
OAK	4	Siani 14 pass from Stabler (Blanda kick)	6-60, 1:45	10-7
PIT	4	Stallworth 20 pass from Bradshaw (snap fumbled)	3-25, 1:18	16-7
OAK	4	Blanda 41 FG	6-41, 1:14	16-10

INDIVIDUAL!	STATISTICS
RUSHING	PIT — Banaszak 8-33; Hubbard 10-30; C. Davis 13-29; J. Phillips 1-1. OAK — Harris 27-79; Bradshaw 2-22; Bleier 10-16.
PASSING	PIT – Stabler 42-18-2, 246, 1TD. OAK – Bradshaw 25-15-3, 215, 1TD.
RECEIVING	PIT – Siani 5-80, 1 TD; Casper 5-67; Branch 2-56; Banaszak 2-12; Moore 2-12; Hart 1-16; C. Davis 1-3. OAK – Harris 5-58; Grossman 4-36; Swann 2-45; Stallworth 2-30, 1 TD; Lewis 1-33; Brown 1-13.

TEAM STAT	TISTICS	
	Raiders	Steelers
First Downs	18 (3-13-2)	16 (5-10-1)
Third Downs	7-18 (39%)	5-13 (38%)
Total Net Yards	321	332
Plays-Avg.	76-4.2	64-5.2
Rushing Yards	93	117
AttAvg.	32-2.9	39-3.0
Passing Yards	228	215
AttCompInt.	42-18-2	25-15-3
Punts-Avg.	8-37.8	4-38.5
Fumbles-Lost	4-3	5-5
Penalties-Yds.	4-40	3-32



Baltimore 14 Pittsburgh 40

1976 AFC DIVISIONAL PLAYOFF (DEC. 19, 1976



PITTSBURGH — The Steelers struck quick with a 76-yard touchdown pass from Terry Bradshaw to Frank Lewis on the game's third play en route to setting league marks for total yardage and a then-team postseason record for points, with a 40-14 win.

Terry Bradshaw played the finest game of his career, setting then-personal highs by completing 78 percent of his passes for three touchdowns.

The Steelers scored five of the first six times they had the ball and their 17-point second guarter sealed the victory.

First-half interceptions by Mike Wagner and Glen Edwards and five quarterback sacks, two by Andy Russell on successive plays, paced the defense.

However, the victory was a very costly one, which would take its toll one week later.

Both Franco Harris and Rocky Bleier suffered injuries which sidelined them for the AFC title game. Harris was hurt early in the third quarter after rushing for 132 yards. Frenchy Fugua and Reggie Harrison picked up the slack, making large contributions rushing and receiving.

GAME SUMM	MARY					
	1	2	3	4	F	
STEELERS	9	17	0	14	40	
Colts	7	0	0	7	14	

TEAN	ΛQ	PLAY	DRIVE	SCORE
PIT	1	Lewis 76 pass from Bradshaw (kick failed)	3-78, 1:28	6-0
PIT	1	Gerela 45 FG	8-50, 4:06	9-0
BAL	1	Carr 17 pass from Jones (Linhart kick)	9-69, 5:04	9-7
PIT	2	Harrison 1 run (Gerela kick)	6-32, 3:00	16-7
PIT	2	Swann 29 pass from Bradshaw (Gerela kick)	5-54, 1:45	23-7
PIT	2	Gerela 25 FG	5-39, 0:36	26-7
PIT	4	Swann 11 pass from Bradshaw (Gerela kick)	9-68, 4:34	33-7
BAL	4	Leaks 1 run (Linhart kick)	9-65, 3:17	33-14
PIT	4	Harrison 10 run (Mansfield kick)	5-50, 3:04	40-14

INDIVIDUAL!	STATISTICS
RUSHING	PIT – Harris 18-132; Fuqua 11-54; Harrison 10-40, 2TD; Bleier 1-(-1). BLT – Mitchell 16-55; Leaks 4-12, 1TD; McCauley 1-1; Jones 2-3.
PASSING	PIT – Bradshaw 18-14-0, 264, 3 TD; Kruczek 6-5-0, 44. BLT – Jones 25-11-2, 144, 1 TD.
RECEIVING	PIT – Swann 5-77, 2 TD; Harrison 4-37; Harris 3-24; Lewis 2-103, 1 TD; Fuqua 2-34; Bell 2-25; Stallworth 1-8. BLT - Mitchell 5-42, Chester 3-42; Carr 2-35; Doughty 1-25.

ISTICS	
Steelers	Colts
29 (12-15-2)	16 (4-8-4)
9-10 (90%)	4-9 (44%)
526	170
65-8.1	53-3.2
225	71
40-5.6	23-3.1
301	99
24-19-0	25-11-2
1-33	4-40.5
2-1	0-0
12-8	7-59
	29 (12-15-2) 9-10 (90%) 526 65-8.1 225 40-5.6 301 24-19-0 1-33 2-1





Pittsburgh 7 0akland 24

AFC CHAMPIONSHIP (DEC. 26, 1976)

OAKLAND — The Steelers and Raiders met for a fifth straight year in the playoffs and third season in a row for the AFC title.

The Raiders ended the Steelers seven-game postseason winning streak with a surprisingly strong running game and the timely passing of Ken Stabler, which they parlayed with a tenacious defense onto a 24-7 victory.

Oakland grabbed a 10-point lead on a pair of Steelers' errors. A partially blocked punt led to a field goal and an interception on a deflection that was returned to the one yard-line set up a touchdown.

Forced to throw because of injuries to Franco Harris and Rocky Bleier, neither of whom played, the Steelers fought back and on their next possession and went 75 yards with all but 16 coming through the air. However, the Raiders matched it by storming 69 yards to score with 23 seconds left in the half.

After their 63-yard scoring drive in the third quarter, the Raiders were content to play conservatively while the desperate Steelers were forced to play catch-up, something they were unable to do this day.

GAME SUMMA	RY				
	1	2	3	4	F
STEELERS	0	7	0	0	7
Raiders	3	14	7	0	24

TEAM	1 Q	PLAY	DRIVE	SCORE
OAK	1	Mann 39 FG	7-38, 3:20	0-3
OAK	2	Davis 1 run (Mann kick)	3-1, 5:30	0-10
PIT	2	Harrison 3 run (Mansfield kick)	8-75, 5:00	7-10
OAK	2	Bankston 4 pass from Stabler (Mann kick)	14-69, 4:04	7-17
OAK	3	Banaszak 5 pass from Stabler (Mann kick)	12-63, 6:47	7-24

INDIVIDUAL S	STATISTICS
RUSHING	PIT – Harrison 11–44, 1 TD; Fuqua 8–24; Bradshaw 1–4; Cunningham 1–0. OAK – Van Eeghen 22–66; Davis 11–54, 1 TD; Banaszak 15–46; Garrett 2–4; Casper 1–(–13).
PASSING	PIT – Bradshaw 35-14-1, 176. OAK – Stabler 16-10-0, 88, 2TD; Rae 0-0-0, 0.
RECEIVING	PIT – Cunningham 4–36; Swann 3–58; Fuqua 2–11; Harrison 2–10; Brown 1–32; Stallworth 1–18; Lewis 1–11. OAK - Branch 3–46; Bankston 2–11, 1 TD; Davis 2–7; Van Eeghen 1–14; Banaszak 1–5, 1TD; Casper 1–5.

TEAM STAT	FISTICS	
	Steelers	Raiders
First Downs	13 (3-8-2)	15 (7-7-1)
Third Downs	4-14 (28%)	7-18 (39%)
Total Net Yards	237	220
Plays-Avg.	59-4.0	68-3.3
Rushing Yards	72	157
AttAvg.	21-3.4	51-3.1
Passing Yards	165	63
AttCompInt.	35-14-1	16-10-0
Punts-Avg.	7-37.3	7-44
Fumbles-Lost	1-0	2-0
Penalties-Yds.	5-29	7-34



Pittsburgh 21 **Denver 34**

1977 AFC DIVISIONAL PLAYOFF (DEC. 24, 197)



DENVER — Making the same mistakes that typified their play during the regular season, the Steelers were eliminated in the opening round of the playoffs for the first time since 1973, losing to Denver 34-21.

Pittsburgh lost the football on four turnovers plus a blocked punt, which accounted for 24 of Denver's points. The blocked punt and a Franco Harris fumble set up short scoring drives of 17 and 10 yards which kept the Broncos in the game in the first half when the Steelers held a 183-44 edge in offensive yardage. Both Steelers touchdowns came on long, time-consuming drives in the second quarter as Harris ran for 82 yards in the first half with 60 of them coming during the two scoring efforts.

In the second half, the Steelers deserted their productive running game and rushed the ball just nine times with Harris getting it five times after carrying on 23 occasions in the initial 30 minutes. They were outgained by Denver, 214-121.

After stopping the Broncos four times from inside the two-yard line in the third quarter, the Steelers could not get out of the hole that led to Denver's third score, a first down pass for 30 yards.

The Steelers had one more comeback attempt left as they came from behind for the third time to even the score on a 60-yard, four-play march with all but one of the yards coming through the air.

After that, Pittsburgh got just one first down on its final three possessions and turned the ball over twice on interceptions to set up Denver's last 10 points.

The lone positive note for the Steelers was Harris becoming the first pro player to gain 1,000 yards in postseason play, pushing his total to 1,050.

GAME SUMMAR	RY					
	1	2	3	4	F	
STEELERS	0	14	0	7	21	
Broncos	7	7	7	13	34	

TEAN	1 Q	PLAY	DRIVE	SCORE
DEN	1	Lytle 7 run (Turner kick)	4-17, 1:18	0-7
PIT	2	Bradshaw 1 run (Gerela kick)	11-56, 5:10	7-7
DEN	2	Armstrong 10 run (Turner kick)	1-10, 0:43	7-14
PIT	2	Harris 1 run (Gerela kick)	9-65, 2:23	14-14
DEN	3	Odoms 30 pass from Morton (Turner kick)	4-41, 0:51	14-21
PIT	4	Brown 1 pass from Bradshaw (Gerela kick)	4-61, 1:42	21-21
DEN	4	Turner 44 FG	7-39, 2:29	21-24
DEN	4	Turner 35 FG	4-2, 0:36	21-27
DEN	4	Dolbin 34 pass from Morton (Turner kick)	2-33, 0:13	21-34

INDIVIDUAL	STATISTICS
RUSHING	PIT — Harris 28–92, 1TD; Bleier 7–14; Bradshaw 4–21, 1TD. DEN — Lytle 12–26, 1 TD; Keyworth 5–20; Jensen 4–13; Armstrong 11–44, 1 TD; Morton 5–0.
PASSING	PIT — Bradshaw 37-19-3, 177, 1TD. DEN — Morton 23-11-0, 164, 1TD.
RECEIVING	PIT – Harris 4–20; Cunningham 3–42; Swann 1–6; Stallworth 4–80; Bleier 2–10; Brown 1–1, 1TD; Maxson 3–11; Grossman 1–7. DEN – Jensen 2–33; Odoms 5–43, 1TD; Moses 2–45; Armstrong 1–9;

TEAM STAT	HSTICS	
	Steelers	Broncos
First Downs	18 (10-8-0)	15 (5-9-1)
Third Downs	11-22 (50%)	4-13 (31%)
Total Net Yards	304	258
Plays-Avg.	76-4.0	61-4.2
Rushing Yards	127	103
AttAvg.	39-3.3	37-2.8
Passing Yards	177	155
AttCompInt.	37-19-3	23-11-0
Punts-Avg.	6-34.0	5-37.6
Fumbles-Lost	2-1	3-1
Penalties-Yds.	10-67	3-20



www.steelers.com



overall performances ever in postseason play, defeating Denver, 33-10.



Denver 10 Pittsburgh 33

1978 AFC DIVISIONAL PLAYOFF (DEC. 30, 1978)



After falling behind 3-0, the Steelers scored touchdowns on back-to-back possessions to assume a commanding lead and were never seriously threatened thereafter.

The offense gained 425 yards, while Terry Bradshaw had a postseason career-high of 272 yards passing and was aided by the great touchdown receptions of John Stallworth and Lynn Swann, both of whom took balls away from Denver defenders in the end zone. Stallworth set a then-NFL Divisional Playoff record with his 10 catches. Franco Harris added to four NFL postseason records he already held. He increased his totals to 1,155 yards, 282 rushing attempts, five 100yard games and 12 touchdowns.

The Pittsburgh defense was no less than devastating, completely shutting down the Broncos' running game and marking the sixth straight game in which it did not allow 100 yards rushing. This forced Denver to go to a passing game and resulted in six guarterback sacks.

Joe Greene took away the Broncos early second-half momentum when he blocked a field goal attempt. Then Stallworth and Swann settled the issue with two big catches in a 32-second span of the fourth quarter. Sandwiched between those two plays was Rick Upchurch's fumble on the kickoff following Stallworth's big play, which Dennis Winston recovered.

GAME SUMM	IARY				
	1	2	3	4	F
Broncos	3	7	0	0	10
STFFI FRS	6	13	0	14	33

TEAM	Q	PLAY	DRIVE	SCORE
DEN	1	Turner 37 FG	5-6, 3:41	0-3
PIT	1	Harris 1 run (kick failed)	8-66, 3:14	6-3
PIT	2	Harris 18 run (Gerela kick)	4-43, 2:05	13-3
PIT	2	Gerela 24 FG	8-38, 2:20	16-3
DEN	2	Preston 3 run (Turner kick)	4-49, 1:00	16-10
PIT	2	Gerela 27 FG	7-45, 1:42	19-10
PIT	4	Stallworth 48 pass from Bradshaw (Gerela kick)	4-71, 2:14	26-10
PIT	4	Swann 38 pass from Bradshaw (Gerela kick)	2-29, 0:39	33-10

INDIVIDUAL	STATISTICS
RUSHING	PIT — Keyworth 6-12; Lytle 5-6; Canada 1-3; Perrin 6-6; Preston 4-14, 1TD; Weese 4-43; Armstrong 1-3. DEN — Harris 24-105, 2TD; Bleier 8-26; Bradshaw 2-4; Thornton 2-4; Moser 2-6; Smith 1-4; Deloplaine 1-4.
PASSING	PIT — Morton 5-3-0, 34; Weese 16-8-0, 118; Dilts 1-1-0, 16. DEN — Bradshaw 29-16-1, 272, 2TD.
RECEIVING	PIT — Moses 2-33; Dolbin 4-77; Lytle 1-(-1); Perrin 2-16; Odoms 1-24; Preston 2-19. DEN - Stallworth 10- 156, 1TD; Grossman 4-64; Swann 2-52, 1TD.

TEAM STA	FISTICS	
	Broncos	Steelers
First Downs	15 (5-8-2)	24 (9-11-4)
Third Downs	3-14 (21%)	6-14 (43%)
Total Net Yards	218	425
Plays-Avg.	55-3.9	69-6.1
Rushing Yards	87	153
AttAvg.	27-3.2	40-3.8
Passing Yards	131	272
AttCompInt.	22-12-0	29-16-1
Punts-Avg.	6-34	2-36
Fumbles-Lost	2-2	4-1
Penalties-Yds.	8-104	11-88



Houston 5 Pittsburgh 34

AFC CHAMPIONSHIP (JAN. 7, 1979)



PITTSBURGH — The Steelers won their third AFC Championship in five years with an awesome offensive and defensive display, defeating the Houston Oilers, 34-5.

The game was played in a cold, steady rain which contributed to an NFL postseason record of 12 fumbles.

The Steelers built a 14–3 lead on touchdown runs by Franco Harris (seven yards) and Rocky Bleier (17 yards). They broke the game open with a 17-point burst in the last 52 seconds of the first half by capitalizing on three Houston fumbles. Both touchdowns in this span came on Terry Bradshaw passes to John Stallworth and Lynn Swann.

The Steelers quarterback was spectacular in completing 11-of-19 attempts for 200 yards while Dan Pastorini, his counterpart, was harassed by the Pittsburgh defense and the weather. He was intercepted five times and sacked on four occasions, and the tremendous Steelers pass rush forced him to throw most of the time under severe pressure.

Rookie Earl Campbell, the NFL's leading rusher, was limited to 26 yards on 15 carries in the first half and finished the game with just 62 yards on 22 attempts.

The Steelers' dominance was best exhibited by the first half yardage totals of 287 to 54. All-Pro linebacker Jack Ham was a standout with an interception, two fumble recoveries and a sack. The Steelers enjoyed great field position most of the game that was aided by 90 yards in interception returns and 91 yards on Theo Bell's six punt returns.

GAME SUMM	IARY				
	1	2	3	4	F
Oilers	0	3	2	0	5
STEEL ERS	14	17	3	0	34

TEAN	1 Q	PLAY	DRIVE	SCORE
PIT	1	Harris 7 run (Gerela kick)	5-57, 1:14	7-0
PIT	1	Bleier 17 run (Gerela kick)	2-17, 0:38	14-0
HOU	2	Fritsch 19 FG	5-16, 1:18	14-3
PIT	2	Swann 29 pass from Bradshaw (Gerela kick)	4-69, 0:25	21-3
PIT	2	Stallworth 17 pass from Bradshaw (Gerela kick)	2-17, 0:13	28-3
PIT	2	Gerela 37 FG	3-5, 0:14	31-3
PIT	3	Gerela 22 FG	6-9, 2:32	34-3
HOU	3	Washington tackled Bleier for safety		34-5

INDIVIDUAL	STATISTICS
RUSHING	HOU – Campbell 22-62; Woods 1-9; Coleman 1-(- 5); Wilson 2-6. PIT – Harris 20-51, 1 TD; Bleier 10-45, 1 TD; Bradshaw 7-29; Deloplaine 3-28; Thornton 3-22; Moser 3-7; Kruczek 1-(-3).
PASSING	HOU – Pastorini 26-12-5, 96. PIT – Bradshaw 19-11-2, 200, 2 TD; Kruczek 0-0-0, 0.
RECEIVING	HOU — Caster 5-44; Wilson 5-33; Coleman 1-15; Campbell 1-4. PIT - Swann 4-98, 1 TD; Grossman 2-43; Bleier 4-42; Stallworth 1-17. 1 TD

רוכדורכ	
	Steelers
10 (5-3-2)	21 (8-11-2)
1-11 (9%)	1-9 (11%)
142	379
56-3.0	66-5.7
72	179
26-2.8	47-3.8
70	200
26-12-5	19-11-2
6-39.5	1-53
6-4	6-3
5-48	4-32
	1-11 (9%) 142 56-3.0 72 26-2.8 70 26-12-5 6-39.5 6-4





Miami 14 Pittsburgh 34

1979 AFC DIVISIONAL PLAYOFF (DEC. 30, 1979)



PITTSBURGH — The Steelers were flawless in the first quarter, controlling the football for more than 13 minutes and scoring touchdowns the first three times they had the ball en route to a 34–14 victory. Miami was able to run just seven plays for a net of two yards.

Pittsburgh converted four of four third-down plays in the opening period and was successful on 11-of-14 the entire game. In directing the three early drives, Terry Bradshaw completed 7-of-9 passes.

With a big cushion, the defense never gave Miami a chance, stopping the Dolphins without a score twice in the second quarter when they had first downs inside the Pittsburgh 10-yard line. Dennis Winston's interception ended one drive and a great goal-line stand the other.

At halftime the Steelers held a 229-35 edge in yardage and a 15-4 margin in first downs. For the game, the Dolphins, a ball-control team, rushed for 25 yards on 22 carries with 21 of those yards coming in the final quarter.

It was the fourth straight postseason game in which the Steelers had scored over 30 points. Bradshaw set a personal postseason record with 21 completions, and Franco Harris was the leading rusher for the 12th time in 15 postseason games increasing his all-time lead total to 1,357 yards and scored his 15th touchdown, another postseason record. The victory was the Steelers' 15th straight at home and sixth postseason win in a row at Three Rivers Stadium.

GAME SUMM	IARY				
	1	2	3	4	F
Dolphins	0	0	7	7	14
STEELERS	20	0	7	7	34

TEAM	I Q	PLAY	DRIVE	SCORE
PIT	1	Thornton 1 run (Bahr kick)	13-62, 6:53	7-0
PIT	1	Stallworth 17 pass from Bradshaw (kick blocked)	9-62, 1:55	13-0
PIT	1	Swann 20 pass from Bradshaw (Bahr kick)	6-56, 2:28	20-0
MIA	3	Harris 7 pass from Griese (Von Schamann kick)	2-11, 0:49	20-7
PIT	3	Bleier 1 run (Bahr kick)	12-69, 3:53	27-7
PIT	4	Harris 5 run (Bahr kick)	9-43, 5:08	34-7
MIA	4	Csonka 1 run (Von Schamann kick)	13-76, 5:48	34-14

INDIVIDUAL S	STATISTICS
RUSHING	MIA — Csonka 10-20, 1TD; Williams 8-1; Davis 2-12; Griese 1-1; Roberts 1-(-9). PIT — Harris 21-83, 1TD; Thornton 12-52, 1TD; Bleier 4-13, 1TD; Hawthorne 2-15; Anderson 1-(-4).
PASSING	MIA — Griese 26-14-1, 118, 1TD; Strock 14-8-1, 125. PIT — Bradshaw 31-21-0, 230, 2TD.
RECEIVING	MIA — Williams 6-26; Moore 5-93; Harris 3-61, 1TD; Nathan 3-27; Davis 2-24; Hardy 2-12. PIT - Stallworth 6-86, 1TD; Smith 4-41; Harris 5-32; Swann 3-37, 1TD; Thornton

TEAM STA	HSTICS	
	Dolphins	Steelers
First Downs	16 (2-11-3)	27 (14-12-1)
Third Downs	7-19 (36%)	11-14 (78%)
Total Net Yards	249	379
Plays-Avg.	65-3.8	72-5.3
Rushing Yards	25	159
AttAvg.	65-3.8	72-5.3
Passing Yards	224	220
AttCompInt.	40-22-2	31-21-0
Punts-Avg.	4-36.3	2-29.5
Fumbles-Lost	0-0	3-3
Penalties-Yds.	4-35	8-41



Houston 13 Pittsburgh 27

AFC CHAMPIONSHIP (JAN. 6, 19



PITTSBURGH — The Steelers won their fourth AFC Championship in six years in a hardfought, physical game over the Houston Oilers that was much closer than the 27-13 final score indicates, typifying the rivalry that exists between the AFC Central rivals.

Even though the statistics favored the Steelers, their last touchdown came in the final minute and the final score was their largest margin of the game.

Terry Bradshaw continued his spectacular postseason play, converting 13-of-19 third-down opportunities, and the defense did not allow a touchdown, holding the Oilers to just 24 yards rushing and Earl Campbell to 15 yards on 17 attempts.

Houston jumped in front when Vernon Perry stopped a promising drive with an interception which he returned 75 yards for a score. The teams traded field goals on back-to-back possessions.

Bradshaw guided his team to touchdowns on their next two chances which gave the Steelers a lead they never surrendered although it was seriously threatened late in the third quarter when the officials ruled Mike Renfro did not have possession on what appeared to be a tying touchdown pass. The Oilers settled for a field goal which the Steelers soon matched.

A fumble led to Pittsburgh's last score.

Bradshaw's two touchdown passes gave him a postseason career total of 26, an NFL record, increasing his yardage record to 3,199. Franco Harris was the leading rusher for the 13th time in 16 postseason games and increased his rushing yardage to 1,442, another NFL mark. The win was the Steelers 16th straight at home and seventh playoff win in a row at Three Rivers Stadium.

GAME SUMM	IARY				
	1	2	3	4	F
Oilers	7	3	0	3	13
STEELERS	3	14	0	10	27

TEAN	ΛQ	PLAY	DRIVE	SCORE
HOU	1	Perry 75 interception return (Fritsch kick)	_	0-7
PIT	1	Bahr 21 FG	7-36, 3:06	3-7
HOU	2	Fritsch 27 FG	8-72, 4:33	3-10
PIT	2	Cunningham 16 pass from Bradshaw (Bahr kick)	10-67, 4:31	10-10
PIT	2	Stallworth 20 pass from Bradshaw (Bahr kick)	6-49, 3:22	17-10
HOU	4	Fritsch 23 FG	12-81, 6:42	17-13
PIT	4	Bahr 39 FG	11-55, 4:55	20-13
PIT	4	Bleier 4 run (Bahr kick)	9-45, 4:52	27-13

PII 4 I	Stelet 4 full (Batif Kick)
INDIVIDUAL	STATISTICS
RUSHING	HOU — Campbell 17–15; Wilson 4–9; Caster 1–0. PIT — Harris 21–85; Bleier 13–52, 1 TD; Bradshaw 1–25; Thornton 1–(–1).
PASSING	HOU — Pastorini 28-19-1, 203, 1TD; Nielsen 1-1-0, 9. PIT — Bradshaw 30-18-1, 219, 2TD.
RECEIVING	HOU – Wilson 7-60; Carpenter 5-23; Renfro 3-52; Coleman 2-46; Merkens 1-12; Campbell 1-11; Barber 1-8. PIT - Harris 6-50, Swann 4-64; Stallworth 3-52, 1 TD; Bleier 3-39; Cunningham

2-14, 1 TD.

TEAM STAT	ristics	
	Oilers	Steelers
First Downs	11 (2-7-2)	22 (9-13-0)
Third Downs	3-11 (27%)	13-19 (68%)
Total Net Yards	227	358
Plays-Avg.	52-4.4	69-5.2
Rushing Yards	24	161
AttAvg.	22-1.1	36-4.5
Passing Yards	203	197
AttCompInt.	29-20-1	30-18-1
Punts-Avg.	4-30	3-51
Fumbles-Lost	4-2	1-1
Penalties-Yds.	2-10	5-34







3-34.





San Diego 31 Pittsburgh 28



2 AFC WILD CARD (JAN. 9. 1983)

PITTSBURGH — The Steelers ended their 50th season with one of their most bitter losses ever, a 31-28 defeat to the San Diego Chargers.

Dan Fouts threw two short touchdown passes to Kellen Winslow in the final nine minutes after the Steelers had taken an 11-point lead early in the fourth quarter.

Terry Bradshaw played one of the greatest games of his career, completing 25 of his first 28 passes, including 15 in a row, but threw two interceptions, which knocked the Steelers out of the playoffs.

The initial interception came on a first down play from the San Diego 29-yard line on the first play after the two-minute warning in the second guarter with the Steelers leading, 14-10. Bruce Laird returned the interception 35 yards and the Chargers drove 64 yards to take their first lead, 17-14.

The last and most costly interception came with 11 minutes to play and the Steelers holding a 28-17 margin. This one was returned by Jeff Allen to the Pittsburgh 29-yard line from where the Chargers scored on five plays plus an important holding penalty which nullified a Mel Blount interception.

After two Steelers first downs on the next series, John Goodson's 20-yard punt gave San Diego decent field position and they capitalized on the winning score.

The game started on a bizarre note when rookie Guy Ruff recovered James Brooks' fumble off the opening kickoff in the end zone to set an NFL record for the quickest score at the start of the game.

GAME SUM	MARY				
	1	2	3	4	F
Chargers	3	14	0	14	31
STEFLERS	14	0	7	7	28

TEAM	Q	PLAY	DRIVE	SCORE
PIT	1	Ruff recovered Brooks fumble in end zone (Anderson kick)	_	7-0
SD	1	Benirschke 25 FG	11-91, 4:21	7-3
PIT	1	Bradshaw 1 run (Anderson kick)	9-71, 5:06	14-3
SD	2	Brooks 18 run (Benirschke kick)	11-80, 4:53	14-10
SD	2	Sievers 10 pass from Fouts (Benirschke kick)	7-64, 1:18	14-17
PIT	3	Cunningham 2 pass from Bradshaw (Anderson kick)	8-74, 4:40	21-17
PIT	4	Stallworth 9 pass from Bradshaw (Anderson kick)	10-86, 6:37	28-17
SD	4	Winslow 8 pass from Fouts (Benirschke kick)	5-29, 2:19	28-24
SD	4	Winslow 2 pass from Fouts (Benirschke kick)	8-64, 2:59	28-31

1	Willistow Z pass from Fouts (bein
INDIVIDUAI	. STATISTICS
RUSHING	SD — Muncie 25-126; Brooks 3-20, 1 TD; Cappelletti 1-0. PIT — Harris 10-35; Pollard 9-47; Hawthorne 2-3; Bradshaw 2-12, 1 TD.
PASSING	SD – Fouts 42-27-0, 333, 3 TD. PIT – Bradshaw 39-28-2, 325, 2 TD.
RECEIVING	SD – Chandler 9-124; Winslow 7-102, 2 TD; Joiner 5-68; Sievers 2-17, 1 TD; Muncie 1-12; Fitzkee 1-8; Brooks 1-4; Cappelletti 1-(-2). PIT - Harris 11-71; Stallworth 8-116, 1 TD; Cunningham 5-55, 1 TD; Pollard 2-29; Smith 1-40;

TEAM STAT	TISTICS .	
	Chargers	Steelers
First Downs	29 (6-19-4)	26 (6-19-1)
Third Downs	9-14 (64%)	6-12 (50%)
Total Net Yards	479	422
Plays-Avg.	71-6.7	62-6.8
Rushing Yards	146	97
AttAvg.	29-5.0	23-4.2
Passing Yards	333	325
AttCompInt.	42-21-0	39-28-2
Punts-Avg.	1-48	2-32.5
Fumbles-Lost	3-2	1-0
Penalties-Yds.	6-51	6-54



Pittsburgh 10 Los Angeles 38



AFC DIVISIONAL PLAYOFF (JAN. 1, 1984

LOS ANGELES — For the second straight year, the Steelers were eliminated in the first round of the playoffs, losing 38-10, to the Los Angeles Raiders. The defeat was their fifth in the last six games and their sixth straight to the Raiders.

After taking the lead on an impressive 78-yard drive, which produced three first downs, the Pittsburgh offense struggled for the balance of the game.

On their first scoring series, the Steelers elected to kick a field goal rather than try for a touchdown inches from the Raider goal line. The march was highlighted by a spectacular 44-yard reception by Wayne Capers. The Raiders took the lead the next time the Steelers had the ball when Lester Hayes stepped in front of a Cliff Stoudt to Calvin Sweeney sideline pass. Los Angeles scored on its next possession and added a field goal with six seconds remaining in the first half.

The Raiders scored the first three times they had the ball in the second half with drives of 72, 58, and 65 yards, while the Steelers settled for a 58-yard scoring pass from Stoudt to John Stallworth.

It was a record-tying 10th touchdown reception for Stallworth and the eighth straight playoff game in which he had scored to extend his own NFL mark.

The attendance of 90,334 was the largest postseason crowd in NFL history other than a Super Bowl and the second largest to ever see the Steelers play.

GAME SUMM	ARY					
	1	2	3	4	F	
STEELERS	3	0	1	0	10	
Raiders	7	10	21	0	38	

TEAN	N Q	PLAY	DRIVE	SCORE
PIT	1	Anderson 17 FG	8-78, 3:29	3-0
LA	1	Hayes 18 interception return (Bahr kick)	_	3-7
LA	2	Allen 4 run (Bahr kick)	9-80, 4:23	3-14
LA	2	Bahr 45 FG	7-43, 0:57	3-17
LA	3	King 9 run (Bahr kick)	9-72, 4:55	3-24
LA	3	Allen 49 run (Bahr kick)	2-58, 0:48	3-31
PIT	3	Stallworth 58 pass from Stoudt (Anderson kick)	4-75, 1:19	10-31
LA	3	Hawkins 2 run (Bahr kick)	10-65, 4:41	10-38

INDIVIDUAL	STATISTICS
RUSHING	PIT — Stoudt 9-50; Pollard 9-37; Abercrombie 6-36; F. Harris 6-33; Odom 1-4; T. Harris 1-2. LAR — Allen 13-121, 2TD; Hawkins 10-25, 1TD; King 6-20, 1 TD; Plunkett 2-23; Guy 1-2; Wilson 1-(-3).
PASSING	PIT – Stoudt 20-10-1, 187, 1TD; Malone 7-3-0, 22. LAR – Plunkett 34-21-0, 232.
RECEIVING	PIT – F. Harris 4-31; Capers 2-54; Cunningham 2-32; Sweeney 2-24; Stallworth 1-58, 1 TD; Odom 1-6; Abercrombie 1-4. LAR - Christensen 7-88; Branch

3-30.

6-76; Allen 5-38; Barnwell

	Steelers	Raiders
First Downs	17 (9-8-0	24 (13-9-2)
Third Downs	4-14 (29%)	5-13 (38%)
Total Net Yards	331	413
Plays-Avg.	64-5.2	68-6.1
Rushing Yards	162	188
AttAvg.	32-5.1	33-5.7
Passing Yards	169	225
AttCompInt.	27-13-1	34-21-0
Punts-Avg.	8-40.9	6-41.3
Fumbles-Lost	2-1	2-0
Penalties-Yds.	4-30	2-15

TEAM STATISTICS

Swann 1-14.





Pittsburgh 24 **Denver 17**

84 AFC DIVISIONAL PLAYOFF (DEC. 30.

DENVER — The Steelers overcame a near-disastrous start, a blocked punt and three missed field goals to earn their first postseason win since Super Bowl XIV, a 24-17 victory over Denver.

Eric Williams' interception and 28-yard return to the two-yard line with three and a half minutes to go set up the winning touchdown, scored on a gutty two-yard plunge by Frank Pollard. Twice the Steelers came back from seven point deficits and their three scoring drives prior to the final TD averaged almost 70 yards while the Broncos, meanwhile, never traveled more than 46 yards for their 17 points.

The game opened with Mark Malone losing two fumbles in Pittsburgh's first two possessions. However, Malone rebounded from his early miscues to complete six-of-eight passes on the Steelers' two scoring drives that gave them a halftime lead, 10–7.

A blocked punt on Pittsburgh's first second half possession gave Denver the ball on the four-yard line but for the second time inside their own 10, the Steeler defense stiffened and the Broncos had to settle for a field goal. The next time the Broncos had the ball they broke the 10-10 tie with their most impressive offensive series of the game with the touchdown coming on a John Elway bullet to Steve Watson, the Denver offensive hero with 11 receptions. After a 10-yard touchdown reception by Louis Lipps on which he broke several tackles, the Broncos managed only two first downs the rest of the game.

Two plays after a Gary Anderson missed field goal attempt, Williams turned the game around again with his big interception. Pollard with 99 yards and Abercrombie with 75 had postseason career highs rushing while Gary Dunn had his first career interception in the second guarter to end a Denver threat on the four-yard line.

GAME SUMM	ARY				
	1	2	3	4	F
STEELERS	0	10	7	7	24
Broncos	7	0	10	0	17

TEAN	1 Q	PLAY	DRIVE	SCORE
DEN	1	Wright 9 pass from Elway (Karlis kick)	5-22, 8:30	0-7
PIT	2	Anderson 28 FG	12-62, 0:04	3-7
PIT	2	Pollard 1 run (Anderson kick)	8-78, 13:46	10-7
DEN	3	Karlis 21 FG	4-0, 2:50	10-10
DEN	3	Watson 20 pass from Elway (Karlis kick)	6-46, 7:45	10-17
PIT	3	Lipps 10 pass from Malone (Anderson kick)	7-66, 11:41	17-17
PIT	4	Pollard 2 run (Anderson kick)	3-2, 13:01	17-24

	OM 4 M10M100
INDIVIDUAL	STATISTICS
RUSHING	PIT – Pollard 16-99, 2TD; Abercrombie 17-75; Veals 1-1; Lipps 1-0; Malone 5-(- 6). DEN – Winder 15-37; Elway 4-16; Willhite 1-1; Parros 1-0; Watson 1-(-3).
PASSING	PIT — Malone 28-17-0, 224 1 TD. DEN — Elway 37-19-2, 184 2 TD; Willhite 1-1-0, 52.
RECEIVING	PIT – Lipps 5-86, 1TD; Pollard 4-48; Stallworth 3-38; Abercrombie 3-18; Cunningham 1-19; Thompson 1-15. DEN - Watson 11-177, 1 TD; Winder 4-22; Wright 2-16, 1TD; Willhite 2-12; Alexander 1-9.

TEAM STAT	ristics	
	Broncos	Steelers
First Downs	15 (4-11-0)	25 (12-13-0)
Third Downs	4-13 (31%)	5-13 (39%)
Total Net Yards	250	381
Plays-Avg.	64-3.9	70-5.4
Rushing Yards	51	169
AttAvg.	22-2.3	40-4.2
Passing Yards	199	212
AttCompInt.	38-20-2	28-17-0
Punts-Avg.	4-42.3	3-28.3
Fumbles-Lost	2-0	3-2
Penalties-Yds.	1-5	4-30



Pittsburgh 28 Miami 45





MIAMI — Dan Marino set AFC Championship game records with 421 yards passing and four touchdowns to lead the Dolphins to a 45-28 victory over Pittsburgh.

Eleven of Marino's 21 completions were for 20 yards or more and three were at least 40 yards, as the Steelers secondary could not contain the ultra-quick Dolphin receivers and three of their touchdown drives took less than two minutes to complete.

The Steelers controlled the ball on the ground most of the first half but after they had taken a 14-10 lead on John Stallworth's NFL record 11th touchdown reception in postseason, the Dolphins scored two touchdowns in the last 2:52 of the half and added another one on their first possession of the second half.

Following the scoring barrage, the Steelers were forced to open up their offense and stray away from their ball-control game which was very effective in the first 30 minutes and had accounted for 123 yards rushing and a four-minute edge in possession time. If there was a turning point, it came with a minute and a half left in the first half and Miami holding a 17-14 lead when Mark Malone suffered his third interception which the Dolphins quickly converted into a touchdown and a 10-point margin.

From the end of the first half to their first series of the fourth quarter, the Dolphins scored on five straight possessions. The 1,024 total yards by both teams was an AFC title game record as was the 50 first downs. Stallworth added to his touchdown reception mark with a tumbling third-quarter touchdown reception that brought the Steelers to within 10 points. Marino answered with 80 and 66-yard drives to put the game out of reach. Malone had career-highs with 20 completions and 312 yards passing.

GAME SUMM	MARY				
	1	2	3	4	F
STEELERS	7	7	7	7	28
Dolphins	7	17	14	7	45

TEAN	1 Q	PLAY	DRIVE	SCORE
MIA	1	Clayton 40 pass from Marino (von Schamann kick)	4-67, 7:15	0-7
PIT	1	Erenberg 7 run (Anderson kick)	7-66, 11:30	7-7
MIA	2	von Schamann 26 FG	8-55, 5:56	7-10
PIT	2	Stallworth 65 pass from Malone (Anderson kick)	3-71, 12:08	14-10
MIA	2	Duper 41 pass from Marino (von Schamann kick)	5-77, 13:30	14-17
MIA	2	Nathan 2 run (von Schamann kick)	5-35, 14:24	14-24
MIA	3	Duper 36 pass from Marino (von Schamann kick)	4-78, 1:48	14-31
PIT	3	Stallworth 19 pass from Malone (Anderson kick)	9-72, 7:05	21-31
MIA	3	Bennett 1 run (von Schamann kick)	10-80, 13:20	21-38
MIA	4	Moore 6 pass from Marino (von Schamann kick)	9-66, 3:55	21-45
PIT	4	Capers 29 pass from Malone (Anderson kick)	5-84, 14:35	28-45

PH	4	Capers 29 pass from Maione (An
INI	IVIDUAI	L STATISTICS
RU	SHING	PIT – Abercrombie 15-68; Pollard 11-48; Erenberg 6-27, 1TD. MIA – Nathan 19-64, 1TD; Bennett 8-33, 1TD; Johnson 10-39; Strock 1-(-2).
PAS	SSING	PIT – Malone 36-20-3, 312, 3 TD. MIA – Marino 32-21-1, 421, 4 TD; Nathan 1-1-0, 9.
REO	CEIVING	PIT – Stallworth 4-111, 2 TD; Erenberg 5-59; Lipps 3-45; Sweeney 3-42; Pollard 3-13; Capers 1-29; Abercrombie 1-13. MIA - Nathan 8-114; Duper 5-148, 2 TD; Clayton 4-95 1 TD; Moore 2-34, 1 TD; Hardy

2-16; Rose 1-28.

TEAM STAT	TISTICS	
	Dolphins	Steelers
First Downs	28 (10-18-0)	22 (8-14-0)
Third Downs	4-11 (36%)	6-11 (54%)
Total Net Yards	569	455
Plays-Avg.	71-8.0	68-6.7
Rushing Yards	134	143
AttAvg.	38-3.5	32-4.5
Passing Yards	435	312
AttCompInt.	33-22-1	36-20-3
Punts-Avg.	2-42.5	3-43.7
Fumbles-Lost	1-1	2-1
Penalties-Yds.	3-25	3-30





Pittsburgh 26 Houston 23 (ot)

9 AFC WILD CARD (DEC. 31, 19



HOUSTON — Houston attempted and missed a 55-yard field goal on their first possession and had a punt blocked by linebacker Jerry Olsavsky on their second to set up running back Tim Worley's nine-yard touchdown run which came on a fourth-and-one situation to set the tone for a 26-23 overtime win.

Both teams then added three field goals each before the Oilers staged a fourth-quarter comeback.

Quarterback Warren Moon hit wide receiver Ernest Givins with touchdown passes of 19 and nine yards to put Houston ahead 23-16 with 6:02 left in the game. The Steelers then marched 82 yards on 11 plays, including a 22-yard reverse by wide receiver Dwight Stone, to tie the score at 23-23 with 46 seconds remaining.

In overtime, Pittsburgh got the ball first but was forced to punt after three plays, giving Houston possession at their own 45-yard line. On the Oilers' first play, running back Lorenzo White ran left and fumbled when hit by cornerback Rod Woodson, who recovered the ball at the Houston 46. Five plays later, Gary Anderson booted a 50-yard field goal to end the game at 3:26 of overtime.

Anderson's field goal broke two Steelers postseason records, for most in a game (four) and longest. Running back Merril Hoge became the second Steelers running back to rush for 100 yards in a postseason game, while the Oilers' Givins finished with 11 receptions for 136 yards and two touchdowns.

GAME SUMM	ARY						
	1	2	3	4	OT	F	
STEELERS	7	3	3	10	3	26	
Oilers	0	6	3	14	0	23	

TEAM	l Q	PLAY	DRIVE	SCORE
PIT	1	Worley 9 run (Anderson kick)	5-32, 12:07	7-0
HOU	2	Zendejas 26 FG	18-87, 5:53	7-3
HOU	2	Zendejas 35 FG	5-24, 8:50	7-6
PIT	2	Anderson 25 FG	8-78, 13:03	10-6
HOU	3	Zendejas 26 FG	4-6, 3:30	10-9
PIT	3	Anderson 30 FG	7-30, 11:55	13-9
PIT	4	Anderson 48 FG	9-33, 0:30	16-9
HOU	4	Givins 18 pass from Moon (Zendejas kick)	10-80, 5:46	16-16
HOU	4	Givins 9 pass from Moon (Zendejas kick)	5-38, 8:58	16-23
PIT	4	Hoge 1 run (Anderson kick)	11-82, 14:14	23-23
PIT	5	Anderson 50 FG	5-14, 3:26	26-23

INDIVIDUAL S	STATISTICS
RUSHING	PIT – Hoge 17-100, 1TD; Worley 11-54, 1TD; Stone 1-22; Brister 1-1. HOU – Pinkett 8-26; White 7-13; Rozier 5-12; Moon 3-12; Highsmith 2-2.
PASSING	PIT – Brister 33-15-0 127. HOU – Moon 48-29-0 315, 2 TD.
RECEIVING	PIT – Worley 4-23; Mularkey 3-40; Hoge 3-26; Lipps 3-24; HIII 1-7; Stock 1-7. HOU - Givins 11-136 2 TD; HiII 6-98; Pinkett 3-24; Highsmith 3-21; Jeffires 3-16; Duncan 2-15; Rozier 1-5.

TEAM STAT	TISTICS .	
	Steelers	Oilers
First Downs	17 (8-9-0)	22 (2-18-2)
Third Downs	3-14 (21%)	8-18 (44%)
Total Net Yards	289	380
Plays-Avg.	64-4.5	73-5.2
Rushing Yards	177	65
AttAvg.	30-5.9	25-2.6
Passing Yards	112	315
AttCompInt.	33-15-0	48-29-0
Punts-Avg.	6-25.3	4-33.0
Fumbles-Lost	1-1	3-2
Penalties-Yds.	5-40	8-45



Pittsburgh 23 **Denver 24**

IVISIONAL PLAYOFF (JAN. 7, 1990)



DENVER — The Steelers dominated Denver throughout the game before falling behind by one point with 2:27 remaining, and suffered a 24-23 loss. A fumbled snap from shotgun formation on third down led to the defeat and eliminated them from advancing to the AFC Championship game.

The Steelers produced a season-high 404 offensive yards including 180 total yards by running back Merril Hoge, but Denver marched 71 yards in nine plays on a fourth-guarter drive for the winning touchdown.

The Steelers had a lead throughout the game, opening with the first of Gary Anderson's three field goals. In the second guarter, Hoge swept left end untouched for a seven-yard touchdown run that extended the Steelers' lead to 10-0 and capped a 93-yard drive that began with a 45-yard run by Hoge.

The Broncos responded with a 12-play, 75-yard drive with running back Melvin Bratton scoring the first of his two one-yard touchdown runs.

Wide receiver Louis Lipps gave Pittsburgh a 10-point lead again with a nine-yard touchdown catch from Bubby Brister, but the Broncos tied the score at 17-17 on wide receiver Vance Johnson's 37-yard reception. Anderson's 35- and 32-yard field goals extended the Steelers' lead to six before Bratton's touchdown and the PAT put Denver ahead, 24–23.

Hoge became the first Steelers player to have consecutive 100-yard rushing games in postseason as he ran 10 times for 100 yards in the first half. Anderson set a team record with his seventh consecutive field goal in postseason, while Brister's 65.5 percent completion rate (19 of 29) was the fourth highest in team history for a game.

GAME SUMM	ARY				
	1	2	3	4	F
STEELERS	3	14	3	3	23
Broncos	0	10	7	7	24

l Q	PLAY	DRIVE	SCORE
1	Anderson 32 FG	13-65	3-0
2	Hoge 7 run (Anderson kick)	5-93	10-0
2	Bratton 1 run (Treadwell kick)	12-75	10-7
2	Lipps 9 pass from Brister (Anderson kick)	12-77	17-7
2	Treadwell 43 FG	3-41	17-10
3	Johnson 37 pass from Elway (Treadwell kick)	1-37	17-17
3	Anderson 35 FG	10-62	20-17
4	Anderson 32 FG	10-34	23-17
4	Bratton 1 run (Treadwell kick)	9-71	23-24
	1 2 2 2 2 2 3 3 4	1 Anderson 32 FG 2 Hoge 7 run (Anderson kick) 2 Bratton 1 run (Treadwell kick) 2 Lipps 9 pass from Brister (Anderson kick) 2 Treadwell 43 FG 3 Johnson 37 pass from Elway (Treadwell kick) 3 Anderson 35 FG 4 Anderson 32 FG	1 Anderson 32 FG 13-65 2 Hoge 7 run (Anderson kick) 5-93 2 Bratton 1 run (Treadwell kick) 12-75 2 Lipps 9 pass from Brister (Anderson kick) 12-77 2 Treadwell 43 FG 3-41 3 Johnson 37 pass from Elway (Treadwell kick) 1-37 3 Anderson 35 FG 10-62 4 Anderson 32 FG 10-34

DLIN 4	Diatton Fruit (Headwell Kick)
INDIVIDUA	L STATISTICS
RUSHING	PIT – Hoge 16–120, 1 TD; Worley 13–50; Brister 2–4; Lipps 1–1. DEN – Humphrey 18–85; Elway 7–44; Sewell 1–6; Bratton 4–3, 2 TD; Winder 1–0.
PASSING	PIT – Brister 29-19-0 229, 1 TD. DEN – Elway 20-12-1 239, 1 TD.
RECEIVING	PIT – Hoge 8-60; Lipps 3-29, 1TD; Stone 3-18, Mularkey 2-36; Worley 1-33; Stock 1-30; Thompson 1-23. DEN - Jackson 5-111; Johnson 3-85, 1TD; Young 2-22; Nattiel 1-15; Humphrey 1-6.

TEAM STA	rictice	
ILAM JIA	Steelers	Broncos
First Downs	19 (7-12-0)	19 (8-9-2)
Third Downs	9-15 (60%)	6-10 (60%)
Total Net Yards	404	364
Plays-Avg.	61-6.6	52-7.0
Rushing Yards	175	138
AttAvg.	32-5.5	31-4.5
Passing Yards	229	226
AttCompInt.	29-19-0	20-12-1
Punts-Avg.	2-43.0	4-37.5
Fumbles-Lost	2-2	1-0
Penalties-Yds.	8-50	2-19



♣ @Steelers



Buffalo 24 Pittsburgh 3

92 AFC DIVISIONAL PLAYOFF (JAN. 9, 1993)



HOUSTON — Ten years to the day since their last home playoff game, the Steelers fell victim to turnovers and a tough Buffalo defense in front of a then-Three Rivers Stadium-record crowd of 60,407, for a 24-3 loss.

Gary Anderson's 38-yard field goal on their first drive was the extent of Pittsburgh's scoring as Neil O'Donnell threw two interceptions, fumbled once and was sacked seven times in his first action since December 6.

The Bills' first touchdown came on a one-yard pass from Frank Reich to offensive lineman Mitch Frerotte while the Steelers lost two interceptions and a fumble in the first half to fall behind 7-3. Buffalo scored on their first three possessions of the second half while the Steelers punted twice, failed to convert a fourth-down attempt and gave the ball up on downs following an aborted field goal try on their four second-half drives.

A turning point in the game came in the middle of the third quarter when left cornerback Richard Shelton stepped in front of Don Beebe but was unable to make the interception with an open field in front of him. James Lofton caught a 17-yard scoring pass on the next play to give the Bills a 14-3 lead.

The Steelers got inside the Buffalo 20 only twice and got a field goal, but Buffalo capitalized with three touchdowns on three trips inside the Pittsburgh 20.

Thurman Thomas was held to 54 yards rushing although Kenneth Davis gained 104 yards on 10 carries. Barry Foster countered with 104 yards on 20 carries in his first postseason game.

GAME SUMMA	ARY				
	1	2	3	4	F
Bills	0	7	7	10	24
STEELERS	3	0	0	0	3

TEAN	1 Q	PLAY	DRIVE	SCORE
PIT	1	Anderson 38 FG	9-33, 4:32	3-0
BUF	2	Frerotte 1 pass from Reich (Christie kick)	9-59, 4:31	3-7
BUF	3	Lofton 17 pass from Reich (Christie kick)	13-80, 6:44	3-14
BUF	4	Christie 43 FG (Christie kick)	10-44, 5:49	3-17
BUF	4	Gardner 1 run (Christie kick)	8-86, 5:20	3-24

INDIVIDUAL	STATISTICS
RUSHING	PIT — Foster 20-104; O'Donnell 4-26; Thompson1-3; Stone 1(-4); Royals 1-0. BUF — Thomas 19-54; Gardner 7-22, 1 TD; Davis 10-104; Reed 1-(-8); Reich 2-(-3).
PASSING	PIT – O'Donnell 29-15-2, 163. BUF – Reich 23-16-0, 160, 2 TD.
RECEIVING	PIT – Mills 8-93; Davenport 3-54; Stone 1-9; Foster 3-7. BUF - Metzelaars 2-11; Beebe 6-72; Thomas 3-25; Frerotte1-1, 1TD; Lofton 2-29 1TD; McKeller 2-22.

TEAM STAT	TISTICS	
	Bills	Steelers
First Downs	19 (7-11-1)	18 (7-10-1)
Third Downs	8-14 (57%)	6-12 (50%)
Total Net Yards	325	240
Plays-Avg.	63-5.2	63-3.8
Rushing Yards	169	129
AttAvg.	39-4.3	27-4.8
Passing Yards	156	111
AttCompInt.	23-16-0	29-15-2
Punts-Avg.	4-42.3	3-37.3
Fumbles-Lost	0-0	4-1
Penalties-Yds.	4-33	2-23



Pittsburgh 24 Kansas City 27 (ot)



WILD CARD (JAN. 8, 1994)

KANSAS CITY — The Steelers never trailed until Nick Lowery's 32-yard field goal 11:03 into overtime clinched the 27-24 Kansas City win.

Scoring on their first drive, Pittsburgh held a 10-point lead at halftime before the Chiefs came back with 17 second-half points, tying the Steelers at 17-17 in the fourth quarter and at 24-24 with 1:43 left in the game.

The final tying touchdown was set up on a blocked punt by the Chiefs' Keith Cash, which was returned 31 yards by Fred Jones to the Pittsburgh nine-yard line.

From there, on fourth-and-goal, Joe Montana found Tim Barnett in the back of the end zone with his only touchdown pass.

The Steelers were then forced to punt again, and the Chiefs drove to the Pittsburgh 25 with an opportunity to take the lead, but Lowery's 43-yard field goal try was wide right with 12 seconds remaining.

In overtime, both teams punted on their first possession before Kansas City marched 66 yards in 11 plays to the Pittsburgh 14, setting up Lowery's game-winner.

Neil O'Donnell threw three touchdown passes, one each to tight ends Adrian Cooper and Eric Green as well as wide receiver Ernie Mills, while completing 23-of-42 attempts for 286 yards. Despite throwing incomplete on his first seven passes, Montana completed 28 of 42 for 276 yards and was sacked four times, three by Gerald Williams.

The Steelers converted nine of 19 third-down plays with a good mix of runs and passes, and had a possession advantage of 32:08 to 27:52 in regulation, but the Chiefs held the ball for 8:13 in overtime and limited the Steelers to just 2:50.

GAME SUMN	MARY						
	1	2	3	4	OT.	F	
STEELERS	7	10	0	7	0	24	
Chiefs	7	0	3	14	3	27	

TEAN	N Q	PLAY	DRIVE	SCORE
PIT	1	Cooper 10 pass from O'Donnell (Anderson kick)	9-66, 5:00	7-0
KC	1	Birden 23 pass from Krieg (Lowry kick)	7-75, 2:21	7-7
PIT	2	Anderson 30 FG	15-63, 7:05	10-7
PIT	2	Mills 26 from O'Donnell (Anderson kick)	6-51, 0:37	17-7
KC	3	Lowery 23 FG	11-49, 5:11	17-10
KC	4	Allen 2 run (Lowery kick)	9-80, 5:18	17-17
PIT	4	Green 22 pass from O'Donnell (Anderson kick)	9-74, 4:47	24-17
KC	4	Barnett 7 pass from Montana (Lowery kick)	4-9, 0:46	24-24
KC	5	Lowery 32 FG	11-66, 5:59	24-27

INDIVIDUAL S	TATISTICS
RUSHING	PIT – Thompson 25-60; Hoge 6-27; Stone 3-11; O'Donnell 1-(-1). KC – Allen 21-67 1TD; Anders 5-27; Montana4-13; McNair 2-9; Jones 1-9.
PASSING	PIT – O'Donnell 42-23-0, 286 3 TD. KC – Montana 43-28-0, 276 1 TD; Krieg 1-1-0, 23 1 TD.
RECEIVING	PIT – Graham 7–96; Mills 4–60, 1TD; Hoge 3–43; Stone 3–36; Thompson 3–4; Green 2–37, 1TD; Cooper 1–10, 1 TD. KC - Cash 7–56; Birden 6–72, 1TD; Allen 4–29; Anders 3–30; Barnett 3–30, TD; Davis 2–47; Hayes 2–11; Hughes 1–15; McNair 1–9.

'ISTICS	
Steelers	Chiefs
21 (5-15-1)	28 (7-19-2)
9-19 (47%)	4-13 (31%)
369	401
80-4.6	81-5.0
97	125
35-2.8	33-3.8
272	276
42-23-0	44-29-0
7-38.3	6-44.8
1-0	0-0
5-40	5-25
	21 (5-15-1) 9-19 (47%) 369 80-4.6 97 35-2.8 272 42-23-0 7-38.3 1-0







Cleveland 9 Pittsburgh 29

994 AFC DIVISIONAL PLAYOFF (JAN. 7, 1995)



PITTSBURGH — Pittsburgh scored on its first three possessions on drives of 65, 53 and 74 yards en route to a 29-9 victory at Three Rivers Stadium.

The Browns made it 17–3 with a 22-yard Matt Stover field goal. Pittsburgh got one more opportunity when Tim McKyer intercepted Vinny Testaverde on the Cleveland 27 yard-line and returned it to the six, with 46 seconds remaining in the half. Three plays later, Pittsburgh took a 24–3 halftime lead when Neil O'Donnell hit Yancey Thigpen for a nine-yard grab.

The Steelers added a 40-yard Anderson field goal in the third guarter and a safety by Carnell Lake in the fourth quarter.

Cleveland drove into Pittsburgh territory just three times in 12 possessions. The Steelers outgained Cleveland 424 yards to 186, 23 first downs to 10 and had 42:27 to 17:33 advantage in time of possession.

The victory was Pittsburgh's first playoff win in five years.

GAME SUMM	ARY				
	1	2	3	4	F
Browns	0	3	0	6	9
STEELERS	3	21	3	2	29

TEAN	1 Q	PLAY	DRIVE	SCORE
PIT	1	Anderson 29 FG	13-65, 7:20	3-0
PIT	2	Green 2 pass from O'Donnell (Anderson kick)	8-53, 4:37	10-0
PIT	2	Williams 26 run (Anderson kick)	6-74, 3:10	17-0
CLE	2	Stover 22 FG	6-25, 2:27	17-3
PIT	2	Thigpen 9 pass from O'Donnell (Anderson kick)	3-6, 0:20	24-3
PIT	3	Anderson 40 FG	14-72, 7:52	27-3
CLE	4	McCardell 20 pass from Testaverde (pass failed)	3-73, 0:43	27-9
PIT	4	Testaverde sacked by Lake for a safety	_	29-9

INDIVIDUAL S	STATISTICS
RUSHING	CLE — Byner 9-43; Hoard 3-8; Metcalf 5-4. PIT — Foster 24-133; Morris 22-60; Williams 2-43, 1 TD; Tomczak 3-2.
PASSING	CLE – Testaverde 31-13-2, 144, 1TD. PIT – O'Donnell 23-16-0, 186, 2TD.
RECEIVING	CLE – Jackson 3-47; McCardell 3-47, 1 TD; Metcalf 2-18; Carrier 2-8; Byner 1-14; Hoard 1-5; Kinchen 1-5. PIT - Mills 5-117; Williams 4-20; Green 3-21, 1 TD; Hastings 2-18; Thigpen 2-10, 1 TD.

TEAM STAT	FISTICS	
	Browns	Steelers
First Downs	10 (3-6-1)	23 (14-9-0)
Third Downs	2-11 (18%)	8-15 (53%)
Fourth Downs	1-2 (50%)	0-0 (0%)
Total Net Yards	186	424
Plays-Avg.	50-3.7	75-5.7
Rushing Yards	55	238
AttAvg.	17-3.2	51-4.7
Passing Yards	131	186
Sacked by Opp.	2-13	0-0
AttCompInt.	31-13-2	23-16-0
Punts-Avg.	5-38	5-38.2
Penalties	2-17	4-50
Fumbles-Lost	0-0	2-1
Time of Poss.	17:33	42:27



Cleveland 9 Pittsburgh 29

AFC CHAMPIONSHIP (JAN. 15, 1995)



PITTSBURGH — The Chargers used a goal-line stand in the final two minutes to deal Pittsburgh a heart-breaking 17-13 loss before a record crowd of 61,545 at Three Rivers Stadium.

Pittsburgh opened the game with a 13-play, 67-yard drive to take a 7-0 lead. Twice the Steelers advanced inside San Diego's 20-yard line but only came away with two Gary Anderson field goals.

Pittsburgh led 13-3 until midway through the third quarter when Chargers' quarterback Stan Humphries connected with Alfred Pupunu for a 43-yard score.

The Steelers, who nearly doubled San Diego's offensive output in all categories, didn't fall behind until there were less than six minutes remaining in the game. A San Diego false start penalty on Harry Swayne nullified a third-down defensive stand to give the Chargers one more chance. On third-down and in need of 14 yards, Humphries hit Tony Martin with a 43-yard score with Tim McKeyer in coverage to give the Chargers a 17-13 lead.

The Steelers began their final drive at their 17 yard-line to the Chargers' three. On fourth down and three yards, San Diego linebacker Dennis Gibson batted down the scoring strike intended for Barry Foster. San Diego controlled the clock for the game's final minute.

GAME SUMM	IARY				
	1	2	3	4	F
Chargers	0	3	7	7	17
STEELERS	7	3	3	0	13

TEA!	N Q	PLAY	DRIVE	SCORE
PIT	1	Williams 16 run (Anderson kick)	13-67, 7:32	7-0
SD	2	Carney 20 FG	6-77, 3:11	7-3
PIT	2	Anderson 39 FG	12-51, 3:32	10-3
PIT	3	Anderson 23 FG	9-50, 3:22	13-3
SD	3	Pupunu 43 pass from Humphries (Carney kick)	5-64, 2:34	13-10
SD	4	Martin 43 pass from Humphries (Carney kick)	8-80, 4:44	13-17

INDIVIDUAL	STATISTICS
RUSHING	SD – Means 20-69; Humphries 4-(-3). PIT – Foster 20-47; Williams 3-16; Morris 2-2; O'Donnell 1-1.
PASSING	SD – Humphries 22-11-1, 165, 2 TD. PIT – O'Donnell 54-32-0, 349, 1 TD.
RECEIVING	SD – Pupunu 4-76, 1TD; Means 2-19; Jefferson 2-16; Martin 1-43, 1TD; Mitchell 1-19; 1-(-8). PIT - Mills 8-106; Williams 7-45, 1TD; Hastings 5-55; Green 4-80; Thigpen 3-35; Foster 3-12; Hayes 1-16; Morris 1-0.

TEAM STAT	FISTICS	
	Chargers	Steelers
First Downs	13 (4-8-1)	22 (4-17-1)
Third Downs	3-11 (27%)	11-20 (55%
Fourth Downs	0-0 (0%)	2-3 (67%)
Total Net Yards	226	415
Plays-Avg.	47-4.8	80-5.2
Rushing Yards	66	66
AttAvg.	24-2.8	26-2.5
Passing Yards	160	349
Sacked by Opp.	1-5	0-0
AttCompInt.	22-11-1	54-32-0
Punts-Avg.	5-38.4	5-44.4
Penalties	3-15	8-111
Fumbles-Lost	0-0	3-1
Time of Poss.	22:47	37:13





Buffalo 6 Pittsburgh 40

995 AFC DIVISIONAL PLAYOFF (JAN. 6. 1996)



PITTSBURGH — The Pittsburgh Steelers dealt the Buffalo Bills their worst postseason loss in non-Super Bowl play with a 40-21 defeat in Three Rivers Stadium.

Pittsburgh scored on five of their seven first-half possessions, including touchdowns by John L. Williams and Ernie Mills on their first two drives. Buffalo added a Thurman Thomas touchdown at 49 seconds before the half, but Pittsburgh closed the half with Norm Johnson's third field goal to take a 23-7 halftime lead.

It seemed the game might turn into a rout when Pittsburgh marched to the Bills'four yard-line on the first possession of the second half, but the drive ended with a Greg Evans interception.

The Steelers added a record (tied) fourth field goal by Norm Johnson in the third quarter to take a 19-point lead.

Buffalo battled back with a touchdown pass from Jim Kelly to Thurman Thomas to cut the lead to less than a touchdown with over 11 minutes remaining in the game. Pittsburgh responded with a 76-yard drive that included key third-down receptions by Yancey Thigpen for 21 yards and Andre Hastings for 17 yards. Bam Morris finished off the drive with a 13-yard touchdown run.

Interceptions by Jerry Olsavsky and Levon Kirkland ended the Bills' next two drives, the latter at the Bills' 17 yard-line. Four plays later, the Steelers added a second Bam Morris touchdown and gained a 40-21 advantage at the two-minute warning.

The 40 points scored tied a then Steelers postseason game high (40, Dec. 19, 1976 at Baltimore). The offense ran 78 plays, second most all-time postseason, and the line allowed no sacks for the 12th time in postseason history.

GAME SUMMA	ARY				
	1	2	3	4	F
Bills	0	7	7	7	21
STEELERS	7	16	3	14	40

TEAN	1 Q	PLAY	DRIVE	SCORE
PIT	1	Williams 1 run (Johnson kick)	9-76, 5:31	7-0
PIT	2	Mills 10 pass from O'Donnell (Johnson kick)	10-58, 5:23	14-0
PIT	2	Johnson 45 FG	5-16, 1:14	17-0
PIT	2	Johnson 38 FG	4-8, 1:43	20-0
BUF	2	Thomas 1 run (Christie kick)	4-49, 0:55	20-7
PIT	2	Johnson 34 FG	5-53, 0:38	23-7
PIT	3	Johnson 39 FG	4-4, 0:56	26-7
BUF	3	Cline 2 pass from Van Pelt (Christie kick)	4-42, 2:00	26-14
BUF	4	Thomas 9 pass from Kelly (Christie kick)	6-36, 2:46	26-21
PIT	4	Morris 13 run (Johnson kick)	9-76, 5:07	33-21
PIT	4	Morris 2 run (Johnson kick)	4-23, 1:48	40-21

INDIVIDUAL	STATISTICS	
RUSHING	BUF — Thomas 13–46, 1 TD; Tasker 1–40; Holmes 4–14; Van Pelt 2–8; Mohr 1–(–14). PIT — Morris 25–106, 2 TD; Pegram 8–33; Stewart 1–5; Williams 4–3, 1 TD; Mills 1–3; O'Donnell 4–(–3).	
PASSING	BUF — Kelly 29-14-3, 135, 1TD; Van Pelt 10-4-1, 27, 1TD. PIT — O'Donnell 35-19-2, 262, 1TD.	
RECEIVING	BUF — Johnson 5-28; Cline 3-36, 1TD; Brooks 3-28; Thomas 3-12, 1TD; Tasker 2-38; Reed 2-20. PIT - Mills 5-66, 1TD; Thigpen 3-77; Hastings 3-39; Stewart 2-27; Pegram 2-21; Morris 2-7; Hayes 1-17; Williams 1-8.	

TEAM STAT	ristics	
	Bills	Steelers
First Downs	18 (6-11-1)	23 (8-15-15)
Third Downs	3-12 (25%)	5-16 (31%)
Fourth Downs	0-0 (0%)	0-0 (0%)
Total Net Yards	250	409
Plays-Avg.	62-4.0	78-5.2
Rushing Yards	94	147
AttAvg.	21-4.5	43-3.4
Passing Yards	156	262
Sacked by Opp.	2-6	0-0
AttCompInt.	39-18-3	35-19-2
Punts-Avg.	5-39.8	5-32.8
Penalties	5-25	5-41
Fumbles-Lost	3-1	1-0
Time of Poss.	21:56	38:04



Indianapolis 16 Pittsburgh 20

AFC CHAMPIONSHIP (JAN. 14.



PITTSBURGH — The Pittsburgh Steelers exorcised the demons of the 1994 AFC Championship game with a 20-16 heart-stopper over the Indianapolis Colts to advance to the Super Bowl.

For the second straight year it was a pass on the game's final play that determined Pittsburgh's Super Bowl future. A Hail Mary pass by Colts' quarterback Jim Harbaugh to Aaron Bailey was batted away by DB Randy Fuller to send the Steelers to Arizona.

The game was reminiscent of the 1995 AFC Championship game. The Steelers had a 10-6 advantage at halftime with a five-yard touchdown pass from Neil O'Donnell to Kordell Stewart in the closing seconds of the half and a first quarter Norm Johnson field goal.

The Colts's coring came from the foot of kicker Cary Blanchard. Indianapolis added a third field goal on their opening drive in the third quarter to pull within one point.

The Steelers countered with a second Norm Johnson field goal, but found themselves behind 16-13 after Jim Harbaugh hit Floyd Turner for a 47-yard touchdown strike with 8:46 remaining in the game.

The Steelers and the Colts traded punts as the clock slipped to 3:03 and Pittsburgh took over the ball at their own 33 yard-line. After a fourth-down reception by Andre Hastings, O'Donnell hit Ernie Mills along the right sideline for a 37-yard gain to advance to the Colts' one-yard line. Two plays later, Bam Morris punched in the go-ahead touchdown.

However, the Colts weren't ready to be corralled. Starting at his own 16-yard line, Jim Harbaugh led Indianapolis to the Pittsburgh 29-yard line before throwing the "Hail Mary" pass with just five seconds left in the game.

GAME SUMM					
	1	2	3	4	F
Colts	3	3	3	7	16
STEELERS	3	7	3	7	20

TEAN	1 Q	PLAY	DRIVE	SCORE
IND	1	Blanchard 34 FG	4-7, 1:58	0-3
PIT	1	Johnson 31 FG	11-40, 5:53	3-3
IND	2	Blanchard 36 FG	17-80, 7:27	3-6
PIT	2	Stewart 5 pass from O'Donnell (Johnson kick)	10-61, 5:03	10-6
IND	3	Blanchard 37 FG	10-61, 5:03	10-9
PIT	3	Johnson 36 FG	7-44, 3:17	13-9
IND	4	Turner 47 pass from Harbaugh (Blanchard kick)	4-70, 2:11	13-16
PIT	4	Morris 1 run (Johnson kick)	8-67, 1:29	20-16

INDIVIDUAL S	STATISTICS
RUSHING	IND – Warren 15-53; Harbaugh 6-29; Crockett 1-2; Humphrey 1-(-1). PIT – Pegram 10-46; Stewart 4-12; Morris 7-9; Williams 1-6; Mills 1-5; O'Donnell 1-2.
PASSING	IND — Harbaugh 33-21, 267, 1TD; Warren 1-0-0. PIT — O'Donnell 41-25-1, 205, 1TD.
RECEIVING	IND – Dawkins 7-96; Warren 7-37; Turner 3-73; Crockett 2-22; Dilger 1-30; Bailey 1-9. PIT - Thigpen 6-65; Williams 4-21; Morris 4-11; Mills 3-52; Hastings 3-21; Stewart 2-18; Holliday 1-8; Bruener 1-6; Pegram 1-3.

TEAM STAT	ristics	
	Colts	Steelers
First Downs	16 (4-12-0)	21 (6-12-3)
Third Downs	5-15 (33%)	6-14 (43%)
Fourth Downs	1-1 (100%)	1-1 (100%)
Total Net Yards	186	285
Plays-Avg.	50-3.7	66-4.3
Rushing Yards	83	80
AttAvg.	23-3.6	24-4.3
Passing Yards	245	205
Sacked by Opp.	3-22	1-0
AttCompInt.	34-21-0	41-25-1
Punts-Avg.	4-50	4-38.8
Penalties	5-57	4-25
Fumbles-Lost	1-0	0-0
Time of Poss.	30:36	29:24











Indianapolis 14 Pittsburgh 42

96 AFC WILD CARD (DEC. 29.



PITTSBURGH — The Steelers overcame two first-half turnovers to score the most points in Steelers playoff history and the team's most decisive postseason win in 18 years with a 42-14 victory against Indianapolis.

The team scored the game's first 13 points and final 29 with a ground attack that ranked fourth in Steelers postseason history.

The Steelers took a 10-0 lead with Norm Johnson field goal and Kordell Stewart's one-yard touchdown scamper that was set up by a Jahine Arnold 31-yard punt return. Pittsburgh added a 50-yard Johnson field goal to start the second quarter.

Indianapolis responded with 14 unanswered points for a 14-13 halftime lead.

Pittsburgh regained the momentum on the opening drive of the second half. Starting from their own nine-yard line, the Steelers marched 91 yards in 16 plays while running 9:30 off the clock. The drive ended with a Jerome Bettis touchdown and a Stewart to John Farquhar twopoint conversion.

The Steelers offense churned out 228 yards in the second half, while the defense held the Colts to 22 second-half yards and two first downs. Included in the Steelers three fourth-quarter touchdowns was Witman's 31-yard rushing touchdown which was his first NFL touchdown and second-longest postseason touchdown run in Steelers' history.

Five rushing touchdowns was a single-game postseason record. It was the fourth time in a Steeler playoff history they had a 100-yard rusher and 100-yard receiver in a game. The Steelers' 42 points was their highest point total in the postseason.

GAME SUMN	MARY				
	1	2	3	4	F
Colts	0	14	0	0	14
STEFLERS	10	3	8	21	42

TEAN	1 Q	PLAY	DRIVE	SCORE
PIT	1	Johnson 29 FG	8-51, 3:26	3-0
PIT	1	Stewart 1 run (Johnson kick)	4-31, 1:39	10-0
PIT	2	Johnson 50 FG	7-26, 2:25	13-0
IND	2	Daniels 59 interception return (Blanchard kick)	-	13-7
IND	2	Bailey 9 pass from Harbaugh (Blanchard kick)	4-60, 1:50	13-14
PIT	3	Bettis 1 run (Stewart pass to Farquhar)	16-91, 9:30	21-14
PIT	4	Bettis 1 run (Johnson kick)	5-18, 2:13	28-14
PIT	4	Witman 31 run (Johnson kick)	5-71, 2:39	34-14
PIT	4	Stewart 3 run (Johnson kick)	7-40, 3:14	42-14

INDIVIDUAL	STATISTICS
RUSHING	IND — Faulk 9-25; Groce 2-11; Harbaugh 3-6; Warren 1-(-1). PIT — Bettis 25-102, 2TD; Stewart 9-48, 2TD; Witman 7-48; 1TD; McAfee 5-21; Hastings 2-7; Mills 1-4; Lester 1-2; Tomczak 1-(-1).
PASSING	IND — Harbaugh 32-12-1, 134, 1TD; Justin 1-1-0, 6. PIT — Tomczak 21-13-2, 176; Stewart 1-1-0, 0.
RECEIVING	IND — Harrison 3-71; Stablein 3-28; Faulk 3-10; Dawkins 2-18; Baily 1-9, 1TD; Dilger 1-4. PIT - Johnson 5-109; Hastings 3-30; Botkin 2-26; Lester 2-7; Bettis 1-4; McAfee 1-0.

TEAM STAT	ristics	
	Colts	Steelers
First Downs	8 (0-7-1)	24 (16-7-1)
Third Downs	5-15 (33%)	6-12 (50%)
Fourth Downs	0-1 (0%)	0-0 (0%)
Total Net Yards	146	407
Plays-Avg.	52-2.8	73-5.6
Rushing Yards	41	231
AttAvg.	15-2.7	51-4.5
Passing Yards	105	176
Sacked by Opp.	4-35	0-0
AttCompInt.	33-13-1	22-14-2
Punts-Avg.	8-42.4	2-41.5
Penalties	6-30	3-19
Fumbles-Lost	1-1	2-1
Time of Poss.	22:24	37:36



Pittsburgh 3 **New England 28**

1996 AFC DIVISIONAL PLAYOFF (JAN. 5, 1997



FOXBORO — The Steelers playoff hopes ended on a fog enshrouded field in Foxboro and a 28-3 defeat.

It was a game of big plays from the opening drive. Unfortunately, the Patriots made them and scored on three of their first four possessions.

Quarterback Drew Bledsoe hit Terry Glenn for a 53-yard gain against Rod Woodson on New England's first play from scrimmage. One play later, Curtis Martin made the score, 7-0.

The Steelers second possession ended with their second punt. New England used a short field to gain a 14-0 lead with a Bledsoe to Keith Byars 34-yard touchdown reception.

New England added an exclamation point when Martin broke a 78-yard touchdown run to open the second quarter. Pittsburgh's struggling offense gained just 29 yards in 13 plays in three first-quarter possessions. They fared no better in the second quarter, converting just one of seven third-down plays.

Jerome Bettis, despite two pulled groin muscles, tried to carry the ground attack. The Steelers turned a Chad Brown interception into a Norm Johnson field goal, giving them their only points of the day. But two second-half interceptions, including one that led to a third Martin touchdown, kept the Steelers from making a rally.

GAME SUMN	MARY					
	1	2	3	4	F	
STEELERS	0	0	3	0	3	
Patriots	14	7	0	7	28	

TEAM (PLAY		DRIVE	SCORE
NE	Martin 2 rui	n (Vinatieri kick)	2-55, 0:51	0-7
NE	Byars 34 pa	ss from Bledsoe (Vinatieri kick)	4-59, 1:59	0-14
NE :	Martin 78 ru	un (Vinatieri kick)	1-78, 0:12	0-21
PIT :	Johnson 29	FG	5-26, 2:50	3-21
NE 4	Martin 23 ru	un (Vinatieri kick)	6-61, 3:49	3-28
			,	

INDIVIDUAL	STATISTICS
RUSHING	PIT — Bettis 13–43; McAfee 5–30; Tomczak 2–20; Stewart 4–19; Witman 3–11. NE — Martin 19–166, 3 TD; Meggett 2–18; Byars 2–8; Greier 5–7; Zolak 3–(–4); Bledsoe 1(–2).
PASSING	PIT – Tomczak 29-16-2, 110; Stewart 10-0-0. NE – Bledsoe 24-14-2, 164, 1TD; Zolak 2-1-0, 3.
RECEIVING	PIT – Hastings 5-35; Botkin 2-20; Arnold 2-16; Mills 2-15; McAfee 2-7; Bettis 2-(-1); Witman 1-(- 2). NE - Byars 4-53, 1TD; Glenn 3-69; Coates 3-18; Jefferson 3-18; Martin 2-9.

TEAM STAT	FISTICS	
	Steelers	Patriots
First Downs	12 (7-5-0)	17 (9-6-2)
Third Downs	3-18 (17%)	5-13 (38%)
Fourth Downs	2-4 (50%)	0-1 (0%)
Total Net Yards	213	346
Plays-Avg.	69-3.1	60-5.8
Rushing Yards	123	194
AttAvg.	27-4.6	32-6.1
Passing Yards	90	152
Sacked by Opp.	3-20	2-15
AttCompInt.	39-16-2	26-15-2
Punts-Avg.	9-42	7-43.6
Penalties	3-15	2-21
Fumbles-Lost	0-0	0-0
Time of Poss.	28:39	31:21





New England 6 Pittsburgh 7

997 AFC DIVISIONAL PLAYOFF (JAN. 3, 19



PITTSBURGH — The Steelers defeated the New England Patriots for the second time in three weeks, 7-6, in the AFC Divisional Playoff.

Pittsburgh forced four turnovers, including two in the final 1:44 of the game, and advanced to the AFC Championship for the third time in four years.

The Steelers struck early when Kordell Stewart scampered around left end and raced 40 yards for a touchdown on the team's opening possession with 9:49 left in the first quarter. The drive began when rookie cornerback Chad Scott intercepted quarterback Drew Bledsoe and returned it 27 yards to the Steelers 38.

New England was limited to a pair of short field goals by Adam Vinatieri and fell two games short of a return to the Super Bowl.

Linebacker Jason Gildon recovered a pair of fumbles for the Steelers. The second recovery came after backup left end Mike Vrabel stripped Bledsoe of the ball, and Gildon pounced on it at the Pittsburgh 34 with 1:44 to play.

The Patriots got back the ball in the final seconds before linebacker Levon Kirkland intercepted a long pass by Bledsoe to seal the win.

GAME SUMM	IARY				
	1	2	3	4	F
Patriots	0	3	0	3	6
STEELERS	7	0	0	0	7

TEA	N Q	PLAY	DRIVE	SCORE
PIT	1	Stewart 40 run (Johnson kick)	8-62, 3:41	7-0
NE	2	Vinatieri 31 FG	10-65, 3:37	7-3
NE	4	Vinatieri 46 FG	10-52, 4:44	7-6

INDIVIDUAL S	STATISTICS
RUSHING	PIT – Stewart 11-68 1 TD; Bettis 25-67; McAfee 1-10. NE – Shaw 10-22; Cullors 7-18; Bledsoe 2(-4).
PASSING	PIT – Stewart 31-14-1, 134. NE – Bledsoe 44-23-2, 264.
RECEIVING	PIT – Hawkins 4–28; Thigpen 3–54; Johnson 3–28; Lester 2–3; Blackwell 1–14; Bettis 1–7. NE – Jefferson 9–104; Glenn 5–96; Brisby 3–37; Byars 2–1; Shaw 1–13; Brown 1–6; Gash 1–6; Cullors 1–1.

TEAM STA	MSTICS	
	Patriots	Steelers
First Downs	15 (1-14-0)	16 (6-8-2)
Third Downs	6-15 (40%)	8-18 (44%)
Fourth Downs	0-0 (0%)	0-1 (0%)
Total Net Yards	280	279
Plays-Avg.	65-4.3	70-4.0
Rushing Yards	36	145
AttAvg.	19-1.9	37-3.9
Passing Yards	244	134
Sacked by Opp.	2-20	2-0
AttCompInt.	44-23-2	31-14-1
Punts-Avg.	7-42	9-32.7
Penalties	7-68	5-41
Fumbles-Lost	2-2	0-0
Time of Poss.	24:23	35:37



Denver 24 Pittsburgh 21



AFC CHAMPIONSHIP (JAN. 11.

PITTSBURGH — John Elway passed for two touchdowns in the final 1:47 of the first half to help Denver build a 24–14 lead, while the Broncos defense forced four turnovers by Pittsburgh quarterback Kordell Stewart to propel Denver to a 24-21 victory against the Steelers in the AFC Championship Game.

The Steelers, who were hosting the AFC Championship for the third time in four years under coach Bill Cowher, had a 14-7 lead after a Kordell Stewart 33-yard touchdown run in the first quarter.

Stewart was 6-of-17 for 69 yards with two interceptions in the first half. He finished 18-of-36 for 201 yards with three interceptions and a fumble.

The only score of the second half was a 15-yard touchdown pass from Stewart to Charles Johnson that pulled the Steelers within 24–21 with 2:46 left in the fourth quarter. The touchdown capped a 10-play, 79-yard drive in just 2:57.

Because Pittsburgh had all three timeouts left, Cowher opted not to attempt an on-side kick. But just after the two-minute warning on a third-and-six play, Elway drilled an 18-yard pass to tight end Shannon Sharpe to the Denver 33 with Jason Gildon in coverage. On the next play, Elway rolled right and flipped a 10-yard pass to Ed McCaffrey. Davis then broke off a 19-yard run with less than 50 seconds remaining to seal the win.

GAME SUMM	IARY					
	1	2	3	4	F	
Broncos	7	17	0	0	24	
STEELERS	7	7	0	7	21	

TEAN	ΛQ	PLAY	DRIVE	SCORE
DEN	1	Davis 8 run (Elam kick)	6-72, 3:15	0-7
PIT	1	Stewart 33 run (Johnson kick)	6-65, 3:02	7-7
PIT	2	Bettis 1 run (Johnson kick)	11-68, 4:46	14-7
DEN	2	Elam 43 FG	11-45, 4:22	14-10
DEN	2	Griffith 15 pass from Elway (Elam kick)	5-80, 2:53	14-17
DEN	2	McCaffrey 1 pass from Elway (Elam kick)	4-54, 0:30	14-24
PIT	4	C. Johnson 14 pass from Stewart (Johnson kick)	10-79, 2:57	21-24

INDIVIDUAL S	STATISTICS
RUSHING	PIT – Bettis 23-104, 1 TD; Stewart 3-44, 1TD; McAfee 1-12. DEN – Davis 26-139, 1TD; Elway 2-9; Hebron 2-2.
PASSING	PIT – Stewart 36-18-3, 201, 1TD. DEN – Elway 31-18-1, 210, 3 TD.
RECEIVING	PIT – Thigpen 6-92; Hawkins 4-30; Johnson 3-34; Blackwell 2-19; Bruener 1-16; Lester 1-7; Bettis 1-3. DEN - JeffSmith 6-87; McCaffery 5-37, 1 TD; Sharpe 3-49; Griffith 2-26, 1 TD; Hebron 1-9; Davis 1-2.

TEAM STAT	'ISTICS	
	Broncos	Steelers
First Downs	23 (6-15-2)	23 (8-13-2)
Third Downs	8-14 (57%)	6-11 (55%)
Fourth Downs	0-0 (0%)	0- (0%)
Total Net Yards	345	354
Plays-Avg.	63-5.5	66-5.4
Rushing Yards	150	161
AttAvg.	30-5.0	27-6.0
Passing Yards	195	193
Sacked by Opp.	2-15	3-8
AttCompInt.	31-18-1	36-18-3
Punts-Avg.	5-31.4	4-42
Penalties	4-21	4-71
Fumbles-Lost	2-1	1-1
Time of Poss.	30:01	29:59





Baltimore 10 Pittsburgh 27

OOI AFC DIVISIONAL PLAYOFF (JAN. 20. 200



PITTSBURGH — The Steelers advanced to the AFC Championship Game by dominating the Baltimore Ravens during a 27-10 victory at Heinz Field.

Starting running back Jerome Bettis missed the game due to an adverse reaction to pain medication that he received prior to the game.

However, the Steelers' defense dominated the game, limiting Baltimore to only 22 yards rushing and 150 yards total, while intercepting Ravens quarterback Elvis Grbac three times, including two interceptions in the end zone by free safety Brent Alexander.

Steelers' cornerback Chad Scott intercepted Grbac's first pass of the game to set up Kris Brown's 21-yard field goal that gave Pittsburgh a 3-0 first guarter lead.

Pittsburgh extended their lead to 10-0 later in the quarter when running back Amos Zereoue capped a 51-yard drive with a one-yard touchdown run.

Zereoue's second touchdown, also from one yard out, increased the Steelers' lead to 17-0 midway through the second quarter. Brown's 46-yard field goal on Pittsburgh's next drive gave the Steelers a 20-0 advantage with 3:46 left in the first half.

A 26-yard field goal by Baltimore kicker Matt Stover made the score 20-3 at halftime. Jermaine Lewis' 88-yard punt return for a touchdown in the third quarter pulled the Ravens to within 20-10.

Pittsburgh made the final score 27-10 when quarterback Kordell Stewart completed a 32-yard touchdown pass to wide receiver Plaxico Burress early in the fourth quarter.

GAME SUMN	MARY				
	1	2	3	4	F
Ravens	0	3	7	0	10
STEELERS	10	10	0	7	27

TEAM	Q	TIME	PLAY	DRIVE	SCORE
PIT	1	9:07	Brown 21 FG	7-40; 4:16	7-0
PIT	1	3:49	Zereoue 1 run (Brown kick)	7-51; 3:13	10-0
PIT	2	5:43	Zereoue 1 run (Brown kick)	6-43; 3:27	17-0
PIT	2	3:46	Brown 46 FG	4-6; 1:33	20-0
BAL	2	0:51	Stover 26 FG	11-57; 2:55	20-3
BAL	3	7:18	J. Lewis 88 punt return (Stover kick)	—;—	20-10
PIT	4	14:11	Burress 32 pass from Stewart (Brown kick)	12-83; 5:54	27-10

INDIVIDUAL	STATISTICS
RUSHING	BAL — Allen 4-11; Brookins 4-6; Williams 3-5. PIT — Zereoue 24-63, 2TD; Fuamatu-Ma'afala 12-30; Stewart 10-30; Edwards 1-23; Ward 1-6; Witman 1-2.
PASSING	BAL — Grbac 37-18-3, 153. Pit. — Stewart 22-12-1, 154, 1 TD. PIT — Elway 31-18-1, 210, 3 TD.
RECEIVING	BAL — Sharpe 5-56; Taylor 4-27; Williams 4-24; Allen 3-11; Stokley 1-27; Ismail 1-8. PIT - Burress 5-84, 1 TD; Ward 3-37; Zereoue 2-13; Shaw 1-14; Edwards 1-6.

TEAM STA	FISTICS	
	Ravens	Steelers
1st Downs	7 (0-6-1)	21 (11-8-2)
3rd Downs	1-12 (8%)	7-16 (44%)
4th Downs	1-1 (100%)	0-0 (0%)
Total Net Yards	150	297
Plays-Avg.	51-2.9	73-4.1
Rushing Yards	22	154
AttAvg.	11-2.0	49-3.1
Passing Yards	128	143
Sacked by Opp.	3-25	2-11
AttCompInt.	37-18-3	22-12-1
Punts-Avg.	8-37.4	5-41.6
Penalties	6-70	6-40.3
Fumbles-Lost	1-1	3-0
Time of Poss.	19:15	40:45



New England 24 Pittsburgh 17

2001 AFC CHAMPIONSHIP (1.27,2002)



PITTSBURGH — After trailing 21–3 in the third quarter, a Steelers' comeback fell short as Pittsburgh was defeated by the Patriots, 24-17, ending their Super Bowl hopes.

Despite the anticipated return of running back Jerome Bettis, the Steelers ground game never got rolling against a Patriots defense that held Pittsburgh's league leading rushing attack to a season-low 58 yards.

New England jumped out to a 7-0 lead after a penalty nullified a 64-yard Josh Miller punt and Troy Brown returned the second kick 55 yards for a touchdown in the first quarter. The Steelers responded with a 10-play, 65-yard drive that ended with Kris Brown booting a 30-yard field goal to cut the Patriots' lead to 7-3.

With two minutes left in the first half, New England quarterback Tom Brady was forced out of the game with an ankle injury after completing a 28-yard pass to Troy Brown on a key third-down play. Drew Bledsoe came in and moved the offense 40-yards in four plays, capped by an 11-yard touchdown pass to David Patten, giving the Patriots to take a 14-3 halftime lead.

Things continued to look glum for Pittsburgh when Kris Brown's 34-yard field goal attempt was blocked by defensive lineman Brian Mitchell and recovered by Troy Brown who lateraled the ball to Antwan Harris for a 49-yard return for a touchdown to give New England a 21-3 advantage.

The Steelers offense then found their rhythm, scoring on the next two possessions with touchdown runs (1, 11) by Jerome Bettis and Amos Zereoue, respectively, pulling Pittsburgh within 21-17 through three quarters.

New England kicker Adam Vinatieri's 44-yard field goal early in the fourth guarter put the Patriots up 24-17 with 11:12 left. The Steelers were forced to punt on the ensuing drive and Kordell Stewart was intercepted in their final two possessions.

GAME SUMN	MARY				
	1	2	3	4	F
Patriots	7	7	7	3	24
STEELERS	0	3	14	0	17

TEAM	Q	TIME	PLAY	DRIVE	SCORE
N.E.	1	3:42	T. Brown 55 punt return	—;—	7-0
PIT	2	13:33	K. Brown 30 FG	10-65; 5:09	7-3
N.E.	2	0:58	Patten 11 pass from Bledsoe (Vinatieri kick)	7-70; 1:44	14-3
N.E.	3	8:51	Harris 49 return of blocked FG (Vinatieri kick)	—;—	21-3
PIT	3	5:11	Bettis 1 run (Brown kick)	8-79; 3:40	21-10
PIT	3	1:29	Zereoue 11 run (Brown kick)	5-32; 1:41	21-17
N.E.	4	11:12	Vinatieri 44 FG	11-45; 5:17	24-17

INDIVIDUAL	STATISTICS
RUSHING	NE – Smith 15-47; Redmond 3-13; Brady 2-3; Edwards 1-3; Bledsoe 4-1. PIT – Stewart 8-41; Zereoue 4-11, 1TD; Bettis 9-8, 1TD; Ward 1-(-2).
	NE — Bledsoe 21–10–0, 102, 1 TD; Brady 18–12–0, 115.
PASSING	PIT – Stewart 42-24-3, 255.
RECEIVING	NE – Brown 8-121; Patten 4-39, 1 TD; Edwards 4-26; Johnson 2-22; Wiggins 2-7; Redmond 2-2. PIT - Ward 6-64; Burress 5-67; Zereoue 4-50; Bettis 2-23; Edwards 2-16; Kreider 2-13; Cushing 1-10; Shaw 1-9; Tuman 1-3.

TEAM STAT	TISTICS	
	Patriots	Steelers
1st Downs	15 (4-11-0)	23 (4-14-5)
3rd Downs	6-17 (35%)	4-14 (29%)
4th Downs	0-1 (0%)	0-0 (0%)
Total Net Yards	259	306
Plays-Avg.	68-3.8	67-4.6
Rushing Yards	67	58
AttAvg.	25-2.7	22-2.6
Passing Yards	192	248
Sacked by Opp.	4-25	3-7
AttCompInt.	39-22-0	42-24-3
Punts-Avg.	7-39.1	6-43.0
Penalties	12-87	3-25
Fumbles-Lost	0-0	2-1
Time of Poss.	30:55	29:05







Cleveland 33 Pittsburgh 36

2002 AFC WILD CARD (JAN. 5, 2003)

PITTSBURGH — The Steelers rallied from a 13-point, fourth-quarter deficit to defeat the Cleveland Browns, 36-33, in one of the most thrilling games in team history.

The Steelers overcame three early turnovers and several big plays by Cleveland to register the comefrom-behind victory. Pittsburgh trailed 24-7 in the third quarter and 33-21 in the fourth before scoring two touchdowns in the final 3:06 to win.

The Browns led 14-0 after a touchdown run by RB William Green and a 32-yard TD pass by QB Kelly Holcomb to WR Dennis Northcutt.

Steelers' rookie WR Antwaan Randle El muffed a punt earlier that set up a Browns' score, but he rebounded to return his next punt 66 yards for a touchdown to make the score, 14-7. It was the longest postseason punt return in Steelers' history and the first punt return for a touchdown in the postseason by a Steeler.

The Browns increased their lead to 24-7 on a 31-yard field goal by K Phil Dawson and a 15-yard touchdown pass.

Steelers QB Tommy Maddox, who threw for a team postseason-record 367 yards and three touchdowns, connected with WR Plaxico Burress for a six-yard touchdown pass with 3:50 left in the third guarter to close the score to 24-14.

A 22-yard touchdown pass by Holcomb increased Cleveland's lead to 33-21 after a failed two-point

Maddox led Pittsburgh on a 10-play, 77-yard drive, capped off by a five-yard TD pass to WR Hines Ward to pull within five, 33-28.

Pittsburgh forced the Browns to punt and then drove 61 yards in 1:41, culminating with a three-yard touchdown run by RB Chris Fuamatu-Ma'afala. Randle El then completed a pass to Tuman for the two-point conversion to give the Steelers a 36-33 lead.

GAME SUMM	IARY				
	1	2	3	4	F
Browns	7	10	7	9	33
STEEL ERS	0	7	7	22	36

TEAM	Q	TIME	PLAY	DRIVE	SCORE
CLE	1	13:44	Green 1 run (Dawson kick)	1:16	0-7
CLE	2	14:38	Northcutt 32 pass from Holcomb (Dawson kick)	1-32; 0:06	0-14
PIT	2	9:35	Randle El 66 punt return (Reed kick)	—;—	7-14
CLE	2	0:49	Dawson 31 FG	10-45; 4:24	7-17
CLE	3	12:11	Northcutt 15 pass from Holcomb (Dawson kick)	3-14; 0:49	7-24
PIT	3	3:50	Burress 6 pass from Maddox (Reed kick)	10-71; 3:45	14-24
CLE	4	14:52	Dawson 24 FG	8-64; 3:58	14-27
PIT	4	12:28	Tuman 3 pass from Maddox (Reed kick)	6-65; 2-24	21-27
CLE	4	10:17	Andre Davis 22 pass from Holcomb (pass failed)	5-61; 2:11	21-33
PIT	4	3:06	Ward 5 pass from Maddox (Reed kick)	10-77; 2:24	28-33
PIT	4	0:54	Fuamatu-Ma'afala 3 run (Randle El-Tuman pass)	6-61; 1:41	36-33

INDIVIDUAL	STATISTICS	TEAM STA	TISTICS	
RUSHING	CLE — Green 25-30, 1TD; Northcutt 1-5; Holcomb 2-3. PIT — Zereoue 13-73; Maddox 2-7; Fuamatu-Ma'afala 2-4, 1 TD; Ward 1-4; Randle El 1-3; Bettis 1- (-2).	1st Downs 3rd Downs 4th Downs Total Net Yards	73-6.1 38 28-1.4 409 0. 2-20 t. 43-26-1 7-38.6 9-75	30 (3-24-3) 3-10 (30%) 0-0 (0%) 432
PASSING	CLE — Holcomb 43-26-1, 429, 3 TD; Johnson 0-0-0, 0. PIT — Maddox 48-30-2, 367, 3 TD.	Plays-Avg. Rushing Yards AttAvg. Passing Yards		71-6.1 89 20-4.5 343 3-24 48-30-2 6-35.3 4-35 1-1 26:58
RECEIVING	CLE — Northcutt 6-92, 2 TD; White 5-45; Johnson 4-140; Campbell 3-31; Andre Davis 2-65, 1 TD; Morgan 2-30; Green 2-8; King 1-16; Sanders 1-2. PIT - Ward 11-104, 1 TD; Burress 6-100, 1 TD; Randle El 5-85; Mathis 3-40; Tuman 3-18, 1 TD; Fuamatu-Ma'afala 2-20.	Sacked by Opp. AttCompInt. Punts-Avg. Penalties Fumbles-Lost Time of Poss.		



Pittsburgh 31 Tennessee 34 (ot)



2002 AFC DIVISIONAL PLAYOFF (1.11.2003)

NASHVILLE — The Steelers lost a hard-fought game against the Tennessee Titans in overtime, 34–31. The Titans jumped out to a 14-0 first-quarter lead, but the Steelers scored 20 straight points by early in the third quarter.

QB Tommy Maddox led Pittsburgh on an eight-play, 61-yard drive at the end of the second guarter and Reed's 39-yard field goal made the score 14-13 at the half.

On Tennessee's first play from scrimmage in the second half, Steelers NT Casey Hampton tackled George for a two-yard loss, forcing a fumble that was recovered by DE Aaron Smith. George received a concussion and did not return to the game.

Pittsburgh capitalized on the fumble when RB Amos Zereoue broke several tackles and raced 31 yards for a touchdown on the first play, which put it ahead 20-14.

Two Tennessee scores made it 28-20 before Maddox connected with Ward for a 21-yard touchdown pass in the fourth quarter to make the score 28-26. Ward tied the game with a pass to Plaxico Burress for the two-point conversion.

Reed's 40-yard field goal and a 42-yard kick by Tennessee K Joe Nedney made the score 31-31 in the fourth quarter. Nedney missed a 48-yard attempt at the end of regulation.

Tennessee got the ball in overtime and McNair completed two passes to WR Justin McCareins to put the Titans in field-goal position. Nedney missed a 31-yard attempt, but Steelers CB Dewayne Washington was flagged for running into the kicker. Nedney then converted a 26-yarder to give the Titans a 34-31 victory.

GAME SUMN	MARY						
	1	2	3	4	OT.	F	
STEELERS	0	13	7	11	0	31	
Titans	14	0	14	3	3	34	

TEAM	Q	TIME	PLAY	DRIVE	SCORE
TEN	1	11:01	McNair 8 run (Nedney kick)	7-52; 3:19	0-7
TEN	1	0:17	George 1 run (Nedney kick)	16-76; 9:03	0-14
PIT	2	9:29	Ward 8 pass from Maddox (Reed kick)	2-8; 9:03	7-14
PIT	2	6:47	Reed 30 FG	5-47; 1:53	10-14
PIT	2	0:00	Reed 39 FG	8-61; 1:35	13-14
PIT	3	14:37	Zereoue 31 run (Reed kick)	1-31: 0:08	20-14
TEN	3	9:37	Wycheck 7 pass from McNair (Nedney kick)	8-63; 5:00	20-21
TEN	3	4:38	Kinney 2 pass from McNair (Nedney kick)	8-58; 4:04	20-28
PIT	4	10:09	Ward 21 pass from Maddox (Ward-Burress pass)	6-65; 2:07	28-28
PIT	4	8:30	Reed 40 FG	5-35; 1:24	31-28
TEN	4	5:40	Nedney 42 FG	7-34; 2:50	31-31
TEN	OT	12:45	Nedney 26 FG	5-61; 2:15	31-34

INDIVIDUAL S	TATISTICS
RUSHING	PIT – Zereoue 14-49, 1TD; Randle El 1-11; Bettis 3-6; Ward 2-1. TEN – George 15-33, 1TD; McNair 8-29, 1 TD; Mason 2-20; Holcombe 11-17.
PASSING	PIT – Maddox 41-21-1, 266, 2TD; Randle El 1-0-0, 0. TEN – McNair 44-27-2, 338, 2TD; O'Donnell 1-0-0, 0.
RECEIVING	PIT – Ward 7-82, 2 TD; Randle El 4-53, Mathis 3-40; Burress 2-62; Kreider 2-14; Zereoue 2-10; Fuamatu- Ma'afala 1-5. TEN - Wycheck 10-123, 1 TD; Bennett 7-85; Mason 5-47; McCareins 2-53; Kinney 2-20; Holcombe 1-10.

TEAM STAT	FISTICS	
	Steelers	Titans
1st Downs	21 (4-12-5)	29 (10-18-1)
3rd Downs	4-14 (29%)	12-18 (67%)
4th Downs	0-0 (0%)	1-1 (100%)
Total Net Yards	324	430
Plays-Avg.	63-5.1	82-5.2
Rushing Yards	67	99
AttAvg.	20-3.4	36-2.8
Passing Yards	257	331
Sacked by Opp.	1-9	1-7
AttCompInt.	42-21-1	45-27-2
Punts-Avg.	6-31.8	4-28.8
Penalties	6-41	8-92
Fumbles-Lost	0-0	2-2
Time of Poss.	24:33	37:32



@SteelersPRDept

/Steelers

@@Steelers

@Steelers

www.steelers.com





New York Jets 17 Pittsburgh 20 (ot)

2004 AFC DIVISIONAL PLAYOFF (JAN. 15, 2005)



PITTSBURGH — A 33-yard field goal by K Jeff Reed allowed the Steelers to pull out a thrilling, 20-17, overtime victory against the New York Jets at Heinz Field.

The Steelers nearly saw their Super Bowl dreams end twice in the fourth quarter, but Jets K Doug Brien missed field goals of 47 and 43 yards in the final 2:02, sending the game into overtime tied at 17-17.

Pittsburgh took a 3-0 lead in the first quarter on a 45-yard field goal by Reed. Steelers' SS Troy Polamalu intercepted Pennington's next pass and returned it 14 yards to the Jets 25-yard line, setting up a three-yard touchdown run by RB Jerome Bettis for a 10-0 Pittsburgh lead.

The Jets tied the game in the second quarter on a field goal (42) by Brien and a 75-yard punt return by Santana Moss.

The game remained tied until late in the third quarter when Steelers QB Ben Roethlisberger was intercepted by Jets SS Reggie Tongue, who returned the ball 86 yards for a touchdown and a 17-10 New York lead.

The Jets held the lead until Roethlisberger completed a four-yard shovel pass to WR Hines Ward, tying the game at 17–17, with six minutes left in regulation.

Brien missed a 47-yard field-goal attempt with 2:02 left in regulation, but Roethlisberger was intercepted by Jets CB David Barrett, who returned it 24 yards to the Pittsburgh 37. Brien, however, missed a 43-yard attempt at the end of regulation to send the game into overtime.

After the Jets were forced to punt on their first drive in overtime, Pittsburgh regained possession at their own 13-yard line and moved the ball 72 yards on 13 plays, to the New York 15-yard line. After a New York timeout, Reed booted his 33-yard field goal to win the game.

GAME SUMMARY								
	1	2	3	4	OT	F		
Jets	0	10	7	0	0	17		
STEEL ERS	10	0	0	7	3	20		

TEAM	Q	PLAY	DRIVE	SCORE	
PIT	1	5:18	Reed 45 FG	7-37; 3:20	3-0
PIT	1	1:58	Bettis 3 run (Reed kick)	5-25; 2:18	10-0
NYJ	2	10:33	Brien 42 FG	11-38; 6:25	10-3
NYJ	2	3:00	Moss 75 punt return (Brien kick)	—;—	10-10
NYJ	3	3:52	Tongue 86 interception return (Brien kick)	—;—	10-17
PIT	4	6:00	Ward 4 pass from Roethlisberger (Reed kick)	12-66; 6:41	17-17
PIT	5	3:56	Reed 33 FG	14-72; 8:19	20-17

INDIVIDUAL 9	TATISTICS
RUSHING	NYJ – Martin 19-77; Jordan 5-30; Pennington 2-3; Cotchery 1-0. PIT – Bettis 27-101, 1TD; Staley 11-54; Roethlisberger 4-30; Haynes 1-8.
PASSING	NYJ – Pennington 33-21- 1, 182. PIT – Roethlisberger 30- 17-2, 181, 1TD.
RECEIVING	NYJ – McCareins 5-82; Moss 4-31; Martin 4-29; Sowell 3-11; Becht 2-15; Baker 2-8; Jordan 1-6. PIT - Ward 10-105, 1TD; Burress 2-28; Mays 2-19; Bettis 1-21; Randle El 1-6; Haynes 1-2.

y @Steelers **y** @SteelersPRDept

f /Steelers

@@Steelers

TEAM STA	TEAM STATISTICS								
	Jets	Steelers							
1st Downs	17 (4-11-2)	23 (10-13-0)							
3rd Downs	3-12 (25%)	8-15 (53%)							
4th Downs	0-0 (0%)	0-0 (0%)							
Total Net Yards	275	364							
Plays-Avg.	63-4.4	74-4.9							
Rushing Yards	110	193							
AttAvg.	27-4.1	43-4.5							
Passing Yards	165	171							
Sacked by Opp.	3-17	1-10							
AttCompInt.	33-21-1	30-17-2							
Punts-Avg.	6-38.5	5-39.6							
Penalties	4-35	6-45							
Fumbles-Lost	0-0	1-1							
Time of Poss.	31:22	39:42							



New England 41 Pittsburgh 27



AFC CHAMPIONSHIP (JAN. 23, 2005

PITTSBURGH — The Steelers dreams of advancing to the Super Bowl ended as they lost a disappointing 41-27 loss to New England in the AFC Championship Game at Heinz Field.

Three first-half Steelers' turnovers were converted into 17 New England points as the Patriots jumped out to a 24-3 lead at halftime, despite controlling the ball for only 10:19.

Steelers rookie QB Ben Roethlisberger suffered his first career loss as a starter. His first pass of the game was intercepted by New England, setting up a 48-yard Adam Vinatieri field goal.

New England capitalized on its next possession when QB Tom Brady hit WR Deion Branch for a 60-yard touchdown score.

Pittsburgh cut the lead to 10-3 on a 43-yard field goal by K Jeff Reed. The Patriots extended their lead to 17-3 on a nine-yard TD pass to WR David Givens.

The Steelers were ready to answer on their next drive, moving the ball to the New England 19. But Roethlisberger's pass was picked off by S Rodney Harrison and returned 87 yards for a touchdown.

Steelers RB Jerome Bettis scored on a five-yard touchdown run to bring Pittsburgh within 24-10 in the third. On the next drive, though, the Patriots increased the lead to 31-10 on a 25-yard touchdown run by Corey Dillon.

A 30-yard touchdown pass to WR Hines Ward and a 20-yard field goal by Jeff Reed trimmed the lead

Vinatieri's 31-yard field goal and a 23-yard touchdown pass to Branch extended the Patriots lead to 41-20. Pittsburgh scored its final touchdown on a seven-yard pass to Burress, but New England ran out the clock for the victory.

GAME SUMMARY							
	1	2	3	4	F		
Patriots	10	14	7	10	41		
STEELERS	3	0	14	10	27		

TEAM	Q	PLAY	DRIVE	SCORE	
NE	1	11:20	Vinatieri 48 FG	5-18; 2:13	0-3
NE	1	6:49	Branch 60 pass from Brady (Vinatieri kick)	1-60; 0:09	0-10
PIT	1	1:22	Reed 43 FG	5-23; 2:10	3-10
NE	2	7:08	Givens 9 pass Brady (Vinatieri kick)	5-70; 2:52	3-17
NE	2	2:14	Harrison 87 interception return	—;—	3-24
PIT	3	10:54	Bettis 5 run (Reed kick)	5-56; 2:39	10-24
NE	3	7:27	Dillon 25 run (Vinatieri kick)	7-69; 3:27	10-31
PIT	3	2:35	Ward 30 pass from Roethlisberger (Reed kick)	10-60; 4:52	17-31
PIT	4	13:29	Reed 20 FG	6-53; 2:14	20-31
NE	4	8:03	Vinatieri 31 FG	10-49; 5:26	20-34
NE	4	2:23	Branch 23 run (Vinatieri kick)	10-55; 5:06	20-41
PIT	4	0:52	Burress 7 pass from Roethlisberger (Reed kick)	6-61; 1:31	27-41

INDIVIDUAL	CT A TICTICC
INDIVIDUAL	31 A 1 13 1 1C3
RUSHING	NE — Dillon 24-73, 1 TD; Branch 2-37, 1 TD; Faulk 3-20, 1 TD; Brady 2-(-2); Givens 1-(-2). PIT — Bettis 17-64, 1 TD; Roethlisberger 5-45; Haynes 5-28; Staley 10-26.
PASSING	NE – Brady 21-14-0, 207, 2 TD. PIT – Roethlisberger 24-14-3, 226, 2 TD.
RECEIVING	NE — Givens 5-59, 1 TD; Branch 4-116, 1 TD; Brown 1-11; Fauria 1-9; Patten 1-8; Dillon 1-5; Graham 1-(-1). PIT — Ward 5-109, 1 TD; Randle El 3-52; Burress 3-37; Haynes 1-14; Turman 1-8; Rasby 1-6.

TEAM OTAT	поттее	
TEAM STAT	151165	
	Patriots	Steelers
1st Downs	18 (7-9-2)	19 (8-11-0)
3rd Downs	5-12 (42%)	4-12 (33%)
4th Downs	1-1 (100%)	1-2 (50%)
Total Net Yards	322	388
Plays-Avg.	55-5.9	62-6.3
Rushing Yards	126	163
AttAvg.	32-3.9	37-4.4
Passing Yards	196	225
Sacked by Opp.	2-11	1-1
AttCompInt.	21-14-0	24-14-3
Punts-Avg.	4-40.3	3-43.0
Penalties	1-5	2-20
Fumbles-Lost	1-0	2-1
Time of Poss.	28:29	31:31

www.steelers.com





Pittsburgh 31 Cincinnati 17

2005 AFC WILD CARD (JAN. 8, 2006)



CINCINNATI — Pittsburgh scored 24 unanswered points to turn a 17-7 deficit into a 31-17 victory over Cincinnati in the AFC Wild Card Game at Paul Brown Stadium. The win marked the first road playoff victory for head coach Bill Cowher.

The Pittsburgh offense compiled 346 total yards led by QB Ben Roethlisberger, who tossed three touchdowns and finished with a QB rating of 148.7. RB Jerome Bettis ran for 52 yards on 10 carries (5.2 avg.) and one touchdown. WR Cedrick Wilson caught three passes for 104 yards (34.7 avg.), with one touchdown.

The Steelers defense recorded four sacks and two interceptions while holding the Bengals to just 84 yards rushing.

Cincinnati was dealt an early blow when starting QB Carson Palmer suffered a torn ACL on the first offensive play of the game. The Bengals jumped out to a 10-0 lead with a 23-yard field goal by K Shayne Graham and a 20-yard touchdown run by RB Rudi Johnson.

Pittsburgh got on the board when RB Willie Parker took a screen pass 19 yards for a touchdown, the first postseason touchdown catch by a Steelers' running back since Rocky Bleier in Super Bowl XIII (Jan. 21, 1979).

Backup QB Jon Kitna gave the Bengals another 10-point lead after he hit WR T.J. Houshmandzadeh for a seven-yard score.

Pittsburgh responded with four straight scores. Roethlisberger completed a five-yard touchdown pass to WR Hines Ward for the final score of the first half. Ward extended his streak to five consecutive postseason games with at least one touchdown and the Steelers trailed, 17-14, at halftime.

The Steelers scored on their opening drive of the second half with a five-yard touchdown run by Bettis to give Pittsburgh its first lead at 21-17. Pittsburgh extended its lead with a trick play. WR Antwaan Randle El took a direct snap and ran to his right. He stopped and threw the ball across the field to Roethlisberger, who then threw a 43-yard touchdown strike to Wilson.

James Farrior ended the next Bengals' possession by intercepting a Kitna pass. The turnover led to a 21-yard field goal by K Jeff Reed to complete the scoring. SS Troy Polamalu also intercepted a Kitna pass.

1 2 3 F **STEELERS** 0 14 14 31 Bengals 10 0 17 0

TEAM	Q	PLAY	DRIVE	SCORE	
CIN	1	6:54	Graham 23 FG	9-84; 4:25	0-3
CIN	1	1:09	Johnson 20 run (Graham kick)	7-76; 3:26	0-10
PIT	2	13:11	Parker 19 pass from Roethlisberger (Reed kick)	8-60; 2:58	7-10
CIN	2	6:13	Houshmandzadeh 7 pass from Kitna (Graham kick)	14-57; 6:58	7-17
PIT	2	3:48	Ward 5 pass from Roethlisberger (Reed kick)	6-76; 2:25	14-17
PIT	3	5:12	Bettis 5 run (Reed kick)	8-66; 4:39	21-17
PIT	3	1:13	Wilson 43 pass from Roethlisberger (Reed kick)	3-50; 1:25	28-17
DIT	1	10.20	Pood 21 FC	6 37. 2.56	21 17

TANDILLI DILA I	
INDIVIDUAL	STATISTICS
RUSHING	PIT – Bettis 10-52, 1TD; Haynes 3-46; Parker 16-38; Randle El 1-5; Roethlisberger 4-3. CIN – Johnson 13-56, 1TD; Kitna 4-25; Perry 2-3; Larson 1-0.
PASSING	PIT – Roethlisberger 19-14- 0, 208, 3 TD; Bettis 1-0-0, 0; Randle 1-0-0, 0. CIN – Kitna 40-24-2, 197, 1 TD; Palmer 1-1-0, 66.
RECEIVING	PIT – Wilson 3-104, 1 TD; Parker 3-41, 1 TD; Miller 2-15; Randle El 2-15; Ward 2-10, 1 TD; Haynes 1-14; Tuman 1-9. CIN - Perry 6-11; Walter 5-73; C. Johnson 4-59; Houshmandzadeh 4-25, 1 TD; R. Johnson 2-14; Schobel 2-11; Henry 1-66; Kelly 1-4.

TEAM STATISTICS						
	Steelers	Bengals				
1st Downs	19 (9-8-2)	19 (4-13-2)				
3rd Downs	6-11 (55%)	9-16 (56%)				
4th Downs	0-0 (0%)	0-1 (0%)				
Total Net Yards	346	327				
Plays-Avg.	56-6.2	65-5.0				
Rushing Yards	144	84				
Rush AttAvg.	34-4.2	20-4.2				
Passing Yards	202	243				
Sacks	4-20	1-6				
AttCompInt.	21-14-0	41-25-2				
Punts-Avg.	3-47.0	3-43.7				
Penalties	6-39	7-90				
Fumbles-Lost	0-0	2-0				
Time of Poss.	28:57	31:03				



Pittsburgh 21 **Indianapolis 18**

2005 AFC DIVISIONAL PLAYOFF (JAN. 15, 200



INDIANAPOLIS — Pittsburgh advanced to its second straight AFC Championship Game with a dramatic 21–18 victory over the Indianapolis Colts at the RCA Dome. The win propelled the Steelers to their sixth appearance in the conference title game during Bill Cowher's 14 seasons as head coach for Pittsburgh and it also marked the first time a six seed advanced to the conference championship in league history.

Avenging an earlier-season setback to the Colts, Pittsburgh came out of the gates on fire by scoring on a 10-play, 84-yard drive to open the game that culminated with a six-yard touchdown pass from QB Ben Roethlisberger to WR Antwaan Randle El.

The Steelers upped their lead to 14-0 in the first quarter after Roethlisberger connected with rookie TE Heath Miller on a seven-vard score.

Pittsburgh's defense, which kept the high-scoring Indianapolis offense in check for most of the game, allowed just a field goal in the first half as they entered the half with a 14-3 advantage.

The Steelers stretched the lead to 21-3 with under two minutes remaining in the third guarter as RB Jerome Bettis dove in from one yard out. It was his eighth career postseason rushing touchdown and the fourth straight game with a rushing score.

Indianapolis finally posted a touchdown as Peyton Manning hit Dallas Clark for a 50-yard strike early in the fourth guarter, pulling the Colts to within 21-10.

Pittsburgh took over with eight minutes off the clock but came up empty on their next offensive drive. Indianapolis then used a three-yard rushing touchdown by Edgerrin James and a successful two-point conversion to make the game 21-18 with 4:24 remaining.

After punting the ball back to the Colts with 2:31 left in the game, Pittsburgh's defense appeared to have sealed the victory by pressuring Indianapolis to minus-16 yards while giving the ball back to its' offense on the two-yard line.

However, on the first play Bettis uncharacteristically fumbled and Nick Harper picked up the ball and darted to the Colts' 42-yard line before Roethlisberger made a shoestring tackle. Five plays later, Mike Vanderjagt's potential game-tying 46-yard field goal sailed wide right with 21 seconds remaining.

Pittsburgh posted five sacks on the day, including 2.5 by LB James Farrior. It limited the Colts to just 58 yards rushing.

Roethlisberger became the first quarterback in NFL history to reach the conference championship game in each of his first two seasons as he finished 14-of-24 for 197 yards and two touchdowns and one interception.

GAME SUMMARY						
	1	2	3	4	F	
STEELERS	14	0	7	0	21	
Colts	0	3	0	15	18	

TEAM	Q	PLAY	DRIVE	SCORE	
PIT	1	9:25	Randle El 6 pass from Roethlisberger (Reed kick)	10-84; 5:35	7-0
PIT	1	3:12	Miller 7 pass from Roethlisberger (Reed kick)	7-72; 2:53	14-0
IND	2	1:20	Vanderjagt 20 FG	15-96; 9:39	14-3
PIT	3	1:26	Bettis 1 run (Reed kick)	6-30; 3:21	21-3
IND	4	14:09	Clark 50 pass from Manning (Vanderjagt kick)	6-72; 2:17	21-10
IND	4	4:24	James 3 run (Manning to Wayne pass)	6-80; 1:39	21-18

IND 4 4.2	24 Jannes 5 Tun (Manining to
INDIVIDUAI	. STATISTICS
RUSHING	PIT — Parker 17–59; Bettis 17–46, 1 TD; Haynes 2–8; Kreider 1–2; Roethlisberger 5–(–3). IND — James 13–56, 1 TD; Rhodes 1–2.
PASSING	PIT – Roethlisberger 24-14-1, 197, 2 TD. IND – Manning 38-22-1, 290, 1 TD.
RECEIVING	PIT — Ward 3-68; Miller 3-61, 1TD; Randle El 3-30, 1 TD; Parker 3-19; Tuman 1-19; Haynes 1-0. IND - Wayne 7-97; James 5-26; Clark 4-84, 1TD; Harrison 3-52; Fletcher 2-18; Stokley 1-13.

TEAM STATISTICS							
	Steelers	Colts					
1st Downs	21 (10-8-3)	15 (4-11-0)					
3rd Downs	6-14 (43%)	3-13 (23%)					
4th Downs	2-2 (100%)	1-2 (50%)					
Total Net Yards	295	305					
Plays-Avg.	68-4.3	57-5.4					
Rushing Yards	112	58					
Rush AttAvg.	42-2.7	14-4.1					
Passing Yards	183	247					
Sacks	5-43	2-14					
AttCompInt.	24-14-1	38-22-0					
Punts-Avg.	5-41.6	6-45.3					
Penalties	2-8	9-67					
Fumbles-Lost	1-1	1-0					
Time of Poss.	34:52	25:08					









San Diego 24 Pittsburgh 35

2008 AFC DIVISIONAL PLAYOFF (JAN. 11, 2009

PITTSBURGH — The Steelers advanced to their fourth AFC Championship Game in eight seasons as they defeated the San Diego Chargers 35-24 in an AFC Divisional contest at Heinz Field. Pittsburgh advanced to its 14th career AFC Championship Game with the win.

San Diego struck first on the opening possession of the game, covering 75 yards in only four plays, taking barely two minutes off the game clock. WR Vincent Jackson got behind Steelers' CB Ike Taylor and hauled in a 41-yard touchdown reception to give the Chargers a 7-0 lead.

Steelers' WR Santonio Holmes evened the score when he returned a punt 67 yards for a score. San Diego retook the lead, 10-7, courtesy of a 42-yard field goal by K Nate Kaeding.

RB Willie Parker gave the Steelers a 14-10 lead that they would never relinquish with 40 seconds remaining in the first half when he ran into the end zone around left end on a three-yard touchdown scamper.

The Steelers stretched that lead to 21–10 as they drove 77 yards in 13 plays, taking 7:56 off the clock with their opening possession of the third quarter. QB Ben Roethlisberger found TE Heath Miller on an eight-yard touchdown reception to cap the drive.

RB Gary Russell swelled the lead to 28-10 when he plunged across the goal-line from one-yard out in the beginning of the fourth quarter.

San Diego scored two touchdowns, a four-yard reception by WR Legedu Naanee and a 62-yard reception by RB Darren Sproles, sandwiched around a 16-yard touchdown run by Parker, his second score of the evening, to conclude the scoring in favor of the Steelers, 35-24.

Roethlisberger had a very efficient game, completing 17-of-26 passes for 181 yards with one touchdown and a passer rating of 98.4. He improved to 6-2 (.750 pct.) in the playoffs. Parker recorded his first career 100-yard rushing performance in the postseason with 146 yards on 27 attempts (5.4 avg.) with two touchdowns. WR Hines Ward had another big postseason performance with four receptions for 70 yards (17.5 avg.), including a long reception of 41 yards.

Defensively, the Steelers sacked Rivers four times, with LB LaMarr Woodley leading the charge with two sacks. LB James Harrison and DE Brett Keisel had the other two Steelers' sacks. LB Larry Foote had a third-quarter interception, the second of his postseason career.

GAME SUMMARY								
	1	2	3	4	F			
Chargers	7	3	0	14	24			
STEELERS	7	7	7	14	35			

TEAM	Q	TIME	PLAY	DRIVE	SCORE
SD	1	12:59	Jackson 41 pass from Rivers (Kaeding kick)	4-75; 2:01	0-7
PIT	1	7:41	Holmes 67 punt return (Reed kick)	-;-	7-7
SD	2	1:56	Kaeding 42 FG	7-20; 3:09	7-10
PIT	2	0:40	Parker 3 run (Reed kick)	7-66; 1:16	14-10
PIT	3	7:04	Miller 8 pass from Roethlisberger (Reed kick)	13-77; 7:56	21-10
PIT	4	12:52	Russell 1 run (Reed kick)	2-49; 0:49	28-10
SD	4	9:09	Naanee 4 pass from Rivers (Kaeding kick)	10-73; 3:43	28-17
PIT	4	4:11	Parker 16 run (Reed kick)	9-73; 4:58	35-17
SD	4	1:53	Sproles 62 pass from Rivers (Kaeding kick)	4-79; 0:50	35-24

INDIVIDUAL	STATISTICS	TEAM STATISTICS		
	SD – Sproles 11-15; Bennett		Chargers	Steelers
RUSHING	1-0. PIT — Parker 27-146, 2	1st Downs	15 (1-13-1)	22 (12-8-2)
	TD; Moore 3-13; Holmes 2-7;	3rd Downs	5-12 (42%)	6-14 (43%)
	Russell 4–5, 1 TD; Davis 1–0; Leftwich 4–(–2); Clark 1–(–4).	4th Downs	0-0 (0%)	0-2 (0%)
		Total Net Yards	290	342
PASSING	SD – Rivers 35–21–1, 308,	Plays-Avg.	51-5.7	70-4.9
	3 TD. PIT — Roethlisberger 26-17-0,	Rushing Yards	15	165
	181, 1 TD; Leftwich 1-0-0, 0.	Rush AttAvg.	12-1.3	42-3.9
	SD – Sproles 5–91, 1 TD;	Passing Yards	275	177
	Gates 5-59; Chambers 4-72; Jackson 2-49, 1TD; Hester 2-13; Manumaleuna 1-14;	AttCompInt.	35-21-1	27-17-0
		Sacks By	1-4	4-33
RECEIVING		Punts-Avg.	6-47.2	5-43.4
MEGELVINO	Bennett 1-6; Naanee 1-4, 1TD.	Penalties	8-104	7-44
	PIT - Bell 5-28; Smith 4-61; Putzier 4-55; Anderson 3-11;	Fumbles-Lost	1-1	0-0
	Telie 2-68, 1TD.	Time of Poss.	23:30	36:30



Baltimore 14 Pittsburgh 23

2008 AFC CHAMPIONSHIP (JAN. 18, 2009)



PITTSBURGH — The Steelers put themselves in position to become the first NFL franchise to win six Vince Lombardi Trophies when they face the Arizona Cardinals in Super Bowl XLIII on February 1. Pittsburgh earned their second trip to the Super Bowl in four seasons by defeating the Baltimore Ravens 23-14 in the AFC Championship Game at Heinz Field.

Pittsburgh struck first following the opening kickoff, covering 50 yards in seven plays, the key play being a 45-yard pass from QB Ben Roethlisberger to WR Hines Ward. K Jeff Reed connected from 34 yards out to make it 3-0 in favor of Pittsburgh.

Reed would increase the Pittsburgh lead to 6-0 when he nailed his second field goal, this time a 42-yarder, following an interception by Steelers' CB Deshea Townsend.

The Steelers faced a third-and-nine situation from their own 36-yard line barely a minute into the second guarter when Roethlisberger and WR Santonio Holmes teamed up on a 65-yard scoring strike that

Baltimore got on the scoreboard with 2:40 remaining in the first half when RB Willis McGahee ran into the end zone from three yards out to cut the Pittsburgh lead to 13-7.

Reed converted his third field goal of the afternoon, a 46-yarder, with 3:38 left to play in the third quarter to increase the Steelers' lead to 16-7. McGahee's one-yard run with 9:29 to play in regulation allowed Baltimore to creep within two points of the lead, 16-14.

Steelers' S Troy Polamalu ended any thoughts Baltimore had of completing the comeback when he intercepted a QB Joe Flacco pass and took it 40 yard into the end zone to clinch a 23-14 Steelers' victory.

Roethlisberger led the Steelers offensively, completing 16-of-33 passes for 255 yards with one touchdown for a passer rating of 84.8. RB Willie Parker rushed 24 times for 47 yards (2.0 avg.). Holmes caught two passes for 70 yards (35.0 avg.) and one touchdown.

Defensively, the Steelers sacked Flacco three times, including two by LB LaMarr Woodley, his third consecutive postseason game with two-sacks, and one by DE Aaron Smith. Along with Polamalu and Townsend, S Tyrone Carter had the Steelers' other interception. S Ryan Clark forced a fumble near the end of regulation which was recovered by LB Lawrence Timmons.

GAME SUMM	MARY				
	1	2	3	4	F
Ravens	0	7	0	7	14
STEELERS	6	7	3	7	23

Q	TIME	PLAY	DRIVE	SCORE
1	11:22	Reed 34 FG	7-50; 3:38	3-0
1	6:11	Reed 42 FG	7-11; 1:19	6-0
2	13:58	Holmes 65 pass from Roethlisberger (Reed kick)	3-66; 1:37	13-0
2	2:40	McGahee 3 run (Stover kick)	3-17; 0:57	13-7
3	3:38	Reed 46 FG	11-51; 5:29	16-7
4	9:29	McGahee 1 run (Stover kick)	6-58; 3:09	16-14
4	4:24	Polamalu 40 interception return (Reed kick)	-;-	23-14
		1 11:22 1 6:11 2 13:58 2 2:40 3 3:38 4 9:29	1 11:22 Reed 34 FG 1 6:11 Reed 42 FG 2 13:58 Holmes 65 pass from Roethlisberger (Reed kick) 2 2:40 McGahee 3 run (Stover kick) 3 3:38 Reed 46 FG 4 9:29 McGahee 1 run (Stover kick)	1 11:22 Reed 34 FG 7-50; 3:38 1 6:11 Reed 42 FG 7-11; 1:19 2 13:58 Holmes 65 pass from Roethlisberger (Reed kick) 3-66; 1:37 2 2:40 McGahee 3 run (Stover kick) 3-17; 0:57 3 3:38 Reed 46 FG 11-51; 5:29 4 9:29 McGahee 1 run (Stover kick) 6-58; 3:09

INDIVIDUAL S	STATISTICS
RUSHING	BAL – McGahee 20-60, 2 TD; Clayton 1-16; McClain 1-3; Rice 1-2; Flacco 2-(-8). PIT – Parker 24-47; Moore 1-6; Washington 1-1; Roethlisberger 2-(-2).
PASSING	BAL – Flacco 30-13-3, 141. PIT – Roethlisberger 33-16-0, 255, 1TD.
RECEIVING	BAL – Rice 3-43; Mason 3-41; Heap 3-26; Clayton 2-18; McGahee 2-13. PIT - Miller 3-62; Ward 3-55; Washington 3-21; Holmes 2-70, 1TD; Sweed 2-20; Davis 1-20; Moore 1-9; Parker 1-(-2).

TEAM STAT	TISTICS	
	Ravens	Steelers
1st Downs	13 (5-6-2)	11 (1-9-1)
3rd Downs	3-13 (23%)	7-18 (39%)
4th Downs	0-1 (0%)	0-0 (0%)
Total Net Yards	198	275
Plays-Avg.	58-3.4	65-4.2
Rushing Yards	73	52
Rush AttAvg.	25-2.9	28-1.9
Passing Yards	125	223
AttCompInt.	30-13-3	33-16-0
Sacks By	4-32	3-16
Punts-Avg.	7-40.9	7-37.7
Penalties	6-53	6-67
Fumbles-Lost	3-1	2-1
Time of Poss.	26:51	33:09







Baltimore 24 Pittsburgh 31

2010 AFC DIVISIONAL PLAYOFF (JAN. 15, 2011)



PITTSBURGH — Down 14 points at halftime, the Steelers rallied to score 24 second-half points to beat the Baltimore Ravens in the AFC Divisional Playoff Game. With the victory, Pittsburgh improved to 3-0 all-time against the Ravens in the postseason. The Steelers advanced to their 15th AFC Championship game since 1970 and for the fifth time since 2001.

The Steelers got off to a hot start as RB Rashard Mendenhall scored from one-yard out on the Steelers' first drive of the game. It was Mendenhall's first career postseason rushing touchdown. The Ravens responded with a 10-play drive that was capped off with a 14-yard touchdown run by RB Ray Rice.

The Ravens went up 14-7 when DE Cory Redding returned QB Ben Roethlisberger's fumble 13 yards for a touchdown. And following another Steelers' turnover, QB Joe Flacco found TE Todd Heap for a four-yard touchdown and a 21-7 Ravens' lead at halftime.

Early in the third quarter the Steelers defense took over the game, forcing turnovers on three consecutive Ravens' possessions. After a fumble by Rice, Roethlisberger found TE Heath Miller for a nine-yard score to cut the lead 21–14. S Ryan Clark then posted his first career postseason interception, picking off Flacco to set the Steelers up in Ravens' territory. Roethlisberger then found WR Hines Ward for an eight-yard touchdown and the game was tied 21–21. Roethlisberger finished the game with 226 yards passing with two touchdowns and no interceptions.

Another Ravens fumble led to K Shaun Suisham's 35-yard field goal, which gave the Steelers a 24-21 lead. But the Ravens tied the game on K Billy Cundiff's 24-yard field goal late in the fourth guarter. The Steelers took over with less than four minutes left in the game, and they faced a third-and-19 from their own 38-yard line. Roethlisberger found rookie WR Antonio Brown streaking down the sideline for a 58yard completion to set up Mendenhall's game-winning one-yard touchdown run, his second of the game.

The Steelers defense limited the Ravens to just 126 yards, the second-lowest total in team postseason history. The defense had five sacks, including three by LB James Harrison, forced three turnovers and held the Ravens to just 28 yards in the second half.

GAME SUMN	MARY				
	1	2	3	4	F
Ravens	14	7	0	3	24
STEELERS	7	Λ	14	10	31

TEAM	Q	TIME	PLAY	DRIVE	SCORE
PIT	1	6:18	Mendenhall 1 run (Suisham kick)	10-80; 6:04	7-0
BAL	1	1:20	Rice 14 run (Cundiff kick)	10-69: 4:58	7-7
BAL	1	0:53	Redding 13 fumble return (Cundiff kick)	—;—	7-14
BAL	2	5:43	Heap 4 pass from Flacco (Cundiff kick)	6-16; 3:02	7-21
PIT	3	9:11	Miller 9 pass from Roethlisberger (Suisham kick)	2-23; 0:53	14-21
PIT	3	1:21	Ward 8 pass from Roethlisberger (Suisham kick)	4-25; 2:17	21-21
PIT	4	12:15	Suisham 35 FG	8-6; 3:49	24-21
BAL	4	3:54	Cundiff 24 FG	5-23; 2:01	24-24
PIT	4	1:33	Mendenhall 2 run (Suisham kick)	11-65: 2:21	31-24

INDIVIDUAL S	STATISTICS
RUSHING	BAL – Rice 12-32, 1 TD; McGahee 4-4; Flacco 2-(-1). PIT – Mendenhall 20-46, 2 TD; Moore 2-12; Roethlisberger 6-11; Redman 1-4; Wallce 2-(-2).
PASSING	BAL – Flacco 30-16-1, 125, 1 TD. PIT – Roethlisberger 32-19- 0, 226, 2 TD.
RECEIVING	BAL – Rice 7-32; Heap 3-43, 1TD; Houshmandzadeh 3-38; McGahee 2-14; Boldin 1-(-2). PIT – Miller 5-39, 1TD; Sanders 4-54; Brown 3-75; Ward 3-25, 1TD; Wallace 3-20; Mendenhall 1-13.

TEAM STAT	ISTICS	
	Ravens	Steelers
1st Downs	12 (2-8-2)	21 (7-11-3)
3rd Downs	5-12 (42%)	7-14 (50%)
4th Downs	0-1 (0%)	1-1 (100%)
Total Net Yards	126	263
Plays-Avg.	53-2.4	69-3.8
Rushing Yards	35	71
Rush AttAvg.	18-1.9	31-2.3
Passing Yards	91	192
AttCompInt.	30-16-1	32-19-0
Sacks By	6-34	5-34
Punts-Avg.	4-53.8	4-48.5
Penalties	6-74	9-93
Fumbles-Lost	2-2	2-2
Time of Poss.	25:32	34:28



New York Jets 19 Pittsburgh 24

2010 AFC CHAMPIONSHIP (JAN. 23, 2011)



PITTSBURGH — The Pittsburgh Steelers advanced to their eighth Super Bowl with a 24–19 victory over the New York Jets in the AFC Championship at Heinz Field. The eight trips to the Super Bowl are tied for the most in NFL history with the Dallas Cowboys, and the Steelers' eight wins in an AFC Championship Game are the most in conference history.

The Steelers grabbed a 7-0 lead on the opening drive of the game as RB Rashard Mendenhall capped off the 15-play drive with a one-yard rushing touchdown. Mendenhall finished with a game-high 121 yards rushing, which is the sixth-most in team postseason history.

K Shaun Suisham added to the Steelers' lead with his 20-yard field goal in the second quarter to make it 10-0, and with two minutes left in the half, QB Ben Roethlisberger scored on a two-yard touchdown run to give the Steelers a 17-0 lead. It was Roethlisberger's third career postseason rushing touchdown.

On the Jets' ensuing drive, CB lke Taylor posted a sack and forced fumble, both career firsts in the postseason, and CB William Gay returned the fumble 19 yards to make it 24-0. It was Gay's first career postseason touchdown and the first defensive touchdown for Pittsburgh in the postseason since LB James Harrison's 100-yard interception return for touchdown in Super Bowl XLIII.

The Jets got on the board just prior to halftime when K Nick Folk connected from 42 yards out to trim the lead to 24-3. On the Jets' first drive of the second half, QB Mark Sanchez found WR Santonio Holmes for a 45-yard touchdown pass to cut the lead to 24-10. Following a goal-line stand by the Steelers' defense, Roethlisberger fumbled the first snap and was tackled in the end zone for a safety.

On the Jets' next drive, Sanchez found WR Jericho Cotchery for a four-yard touchdown to make it 24-19 with three minutes left in the game. The Steelers converted on two key third-downs on their ensuing drive, including the game-winning first down reception by WR Antonio Brown to seal their second AFC Championship in the last three seasons.

Pittsburgh improved to 5-1 in the postseason under Head Coach Mike Tomlin with the victory. Tomlin joined Hall of Famer Joe Gibbs as the only head coaches to reach two Super Bowls in their first four seasons as a head coach.

Rookie LB LaMarr Woodley posted a team-high two sacks as the Steelers held Jacksonville to just 239 yards of total offense.

GAME SUMM	ARY				
	1	2	3	4	F
Jets	0	3	7	9	19
STEELERS	7	17	0	0	24

Q	TIME	PLAY	DRIVE	SCORE
1	5:54	Mendenhall 1 run (Suisham kick)	15-66; 9:06	7-0
2	6:51	Suisham 20 FG	8-60; 3:41	10-0
2	2:00	Roethlisberger 2 run (Suisham kick)	7-66; 3:57	17-0
2	1:13	Gay 19 fumble return (Suisham kick)	—;—	24-0
2	0:09	Folk 42 FG	7-44; 1:04	24-3
3	12:13	Holmes 45 pass from Sanchez (Folk kick)	5-90; 2:47	24-10
4	7:38	Safety (Roethlisberger tackled in end zone)	—;—	24-12
4	3:06	Cotchery 4 pass from Sanchez (Folk kick)	10-58; 4:32	24-19
	1 2 2 2 2 2 3 4	1 5:54 2 6:51 2 2:00 2 1:13 2 0:09 3 12:13 4 7:38	1 5:54 Mendenhall 1 run (Suisham kick) 2 6:51 Suisham 20 FG 2 2:00 Roethlisberger 2 run (Suisham kick) 2 1:13 Gay 19 fumble return (Suisham kick) 2 0:09 Folk 42 FG 3 12:13 Holmes 45 pass from Sanchez (Folk kick) 4 7:38 Safety (Roethlisberger tackled in end zone)	1 5:54 Mendenhall 1 run (Suisham kick) 15-66; 9:06 2 6:51 Suisham 20 FG 8-60; 3:41 2 2:00 Roethlisberger 2 run (Suisham kick) 7-66; 3:57 2 1:13 Gay 19 fumble return (Suisham kick) —; — 2 0:09 Folk 42 FG 7-44; 1:04 3 12:13 Holmes 45 pass from Sanchez (Folk kick) 5-90; 2:47 4 7:38 Safety (Roethlisberger tackled in end zone) —; —

INDIVIDUAL	STATISTICS	TEAM STA	TISTICS	
RUSHING	NYJ — Greene 9–52; Tomlinson 9–16; Sanchez 3–6; Cotchery 1–(–4). PIT — Mendenhall 27–121, 1TD; Redman 4–27; Roethlisberger 11–21, 1TD; Moore 1–(–3).	1st Downs 3rd Downs 4th Downs Total Net Yards	Jets 17 (2-12-3) 5-14 (36%) 2-3 (67%) 289	Steelers 23 (10-9-4) 6-11 (55%) 0-1 (0%) 287
PASSING	NYJ – Sanchez 33–20-0, 233, 2 TD. PIT – Roethlisberger 19- 10-2, 133.	Plays-Avg. Rushing Yards Rush AttAvg. Passing Yards	57-5.1 70 22-3.2 219	64-4.5 166 43-3.9 121
RECEIVING	NYJ – Keller 8-64; Cotchery 5-33, 1 TD; Edwards 3-50; Holmes 2-61, 1 TD; Smith 2-25. PIT - Miller 2-38; Mendenhall 2-32; Ward 2-14; Sanders 1-20; Brown 1-14; Moore 1-9; Wallace 1-6.	AttCompInt. Sacks By Punts-Avg. Penalties Fumbles-Lost Time of Poss.	33-20-0 2-12 4-36.5 6-50 2-1 25:19	19-10-2 2-14 1-38.0 4-25 3-0 34:41









Pittsburgh 23 Denver 29 (ot)

2011 AFC WILD CARD (JAN. 8, 2012)



The Steelers got off to a fast start, moving the football into Denver territory on their first two possessions. But they had to settle for two field goals. K Shaun Suisham connected on a 45-yarder to give the Steelers a 3-0 lead, and with less than a minute remaining in the first quarter, Suisham connected on a 38-yard field goal to put the Steelers up 6-0.

But the Broncos would score 20 unanswered points. Tebow found WR Eddie Royal for a 30-yard touchdown to give the Broncos a 7-6 lead. Tebow then scored on an eight-yard run less than three minutes later to give the Broncos a 14-6 lead. K Matt Prater connected on two field goals of 20 and 28 yards before halftime to give the Broncos a 20-6 lead going into the break.

The Steelers though would mount a comeback. WR Mike Wallace scored on a one-yard run midway through the third quarter to cut the lead 20-13. Prater added a 35-yard field goal to give the Broncos a 23-13 lead but the Steelers answered with another Suisham field goal.

Trailing 23-16, the Steelers defense forced RB Willis McGahee to fumble, giving QB Ben Roethlisberger a short field. Roethlisberger found WR Jerricho Cotchery for a 31-yard touchdown to tie the game 23-23.

The Steelers had a chance to win the game in regulation, but Roethlisberger was sacked on two of the team's final three plays, forcing overtime. After Suisham's kickoff sailed through the uprights, the Broncos took over at their own 20-yard line. Tebow threw the touchdown to Thomas on the very next play.

Despite the loss, the Steelers held each Bronco running back to less than 100 yards rushing. The Steelers have not allowed a single running back to rush for more than 100 yards in 18-consecutive postseason games, the longest current streak in the NFL.

Roethlisberger became just the second player in team history to throw for more than 3,000 yards in the postseason.

GAME SUMM	ARY					
	1	2	3	4	OT	F
STEELERS	6	0	7	10	0	23
Broncos	0	20	0	3	6	29

TEAM	Q	TIME	PLAY	DRIVE	SCORE
PIT	1	11:14	Suisham 45 yd. FG	8-53; 3:46	3-0
PIT	1	0:23	Suisham 38 yd. FG	12-47; 5:50	6-0
DEN	2	13:24	Royal 30 yd. pass from Tebow (Prater kick)	5-80; 1:59	6-7
DEN	2	10:36	Tebow 8 yd. run (Prater kick)	4-73; 2:18	6-14
DEN	2	7:30	Prater 20 yd. FG	4-16; 1:44	6-17
DEN	2	1:05	Prater 28 yd. FG	8-59; 4:04	6-20
PIT	3	4:29	Wallace 1 yd. run (Suisham kick)	11-87; 5:56	13-20
DEN	4	13:10	Prater 35 yd. FG	12-63; 6:19	13-23
PIT	4	9:59	Suisham 37 yd. FG	7-61; 3:11	16-23
PIT	4	3:48	Cotchery 31 yd. pass from Roethlisberger (Suish	am kick)7-55; 3:47	23-23
DEN	5	14:49	Thomas 80 yd. pass from Tebow	1-80; 0:11	23-29

JLIN)	14.49	IIIOIIIas ou yu. pass iioiii	IEDOM	1-00
INDI	VIDU	AL S	TATISTICS	TEAM STA	TISTICS
RUSI	HING		PIT – Redman 17-121; Brown 1-18; Roethlisberger 3-15; Clay 1-1; Wallace 1-1, 1 TD. DEN – McGahee 19-61; Tebow 10-50, 1 TD; Ball 4-11; Decker 1-9.	1st Downs 3rd Downs 4th Downs Total Net Yards	Steelers 21 (9-11-7-16 (44%) 0-1 (0%) 400
PASS	SING		PIT – Roethlisberger 40-22- 1, 289, 1TD. DEN – Tebow 21-10-0, 316, 2TD.	Plays-Avg. Rushing Yards Rush AttAvg. Passing Yards	68-5.9 156 23-6.8 289
RECE	EIVIN	NG .	PIT – Sanders 6–81; Brown 5–70; Miller 5–60; Wallace 3–26; Redman 2–21; Cotchery 1–31, 1TD. DEN - Thomas 4–204; 1TD; Royal 3–49, 1TD; Fells 2–57; Ball 1–6.	Sacks AttCompInt. Punts-Avg. Penalties Fumbles-Lost Time of Poss.	0-0 40-22-1 4-46.0 6-61 2-0 31:06
				TITLE OF POSS.	31.00

TEAM STAT	FISTICS	
	Steelers	Broncos
1st Downs	21 (9-11-1)	18 (6-9-3)
3rd Downs	7-16 (44%)	3-10 (30%)
4th Downs	0-1 (0%)	0-0 (0%)
Total Net Yards	400	447
Plays-Avg.	68-5.9	55-8.1
Rushing Yards	156	131
Rush AttAvg.	23-6.8	34-3.9
Passing Yards	289	316
Sacks	0-0	5-45
AttCompInt.	40-22-1	21-10-0
Punts-Avg.	4-46.0	4-41.0
Penalties	6-61	5-30
Fumbles-Lost	2-0	2-1



Baltimore 30 Pittsburgh 17

2014 AFC WILD CARD (JAN. 3, 2015)



PITTSBURGH — QB Joe Flacco's 21-yard touchdown pass to TE Crockett Gillmore midway through the fourth quarter sealed the victory for Baltimore in the AFC Wild Card Game at Heinz Field.

Pittsburgh moved the ball well in the first half but only managed to come away with three field goals by K Shaun Suisham (45, 22 and 47). Baltimore RB Bernard Pierce scored on a five-yard run and K Justin Tucker connected on a 28-yard field goal to give Baltimore its 10 points of the first half, and the Ravens led 10-9 at the break.

Tucker connected from 45 yards early in the third quarter to put Baltimore up 13–9. Flacco threw an 11-yard touchdown pass to WR Torrey Smith midway through the third quarter to give the Ravens a 20-9 advantage.

The Steelers got a splash play from their defense early in the fourth quarter when rookie DE Stephon Tuitt recovered a Ravens' fumble. QB Ben Roethlisberger then connected with WR Antonio Brown for a 44-yard gain and rookie WR Martavis Bryant for a six-yard touchdown to cut the lead to 20-15.

Baltimore responded with a 52-yard field goal by Tucker to increase the Ravens' lead to 23-15. On the Steelers' ensuing drive, Roethlisberger was picked off by LB Terrell Suggs. On Baltimore's next play, Flacco hit Gillmore for the game-deciding touchdown.

The Steelers tried to rally but Roethlisberger was picked off in the end zone. A blocked punt for a safety by S Shamarko Thomas cut the Ravens' lead to 30-17.

Trailing by 13, Pittsburgh took over with less than two minutes remaining. TE Heath Miller fumbled and the Ravens secured the football and took over at the Pittsburgh 38-yard line. Baltimore then went into its victory formation.

RB Le'Veon Bell, the team's MVP, wasn't able to suit up due to a knee injury.

GAME SUMM	GAME SUMMARY								
	1	2	3	4	F				
Ravens	0	10	10	10	30				
STEELERS	3	6	0	8	17				

TEAM	Q	TIME	PLAY	DRIVE	SCORE
PIT	1	1:29	Suisham 45 yd. FG	9-33; 5:36	3-0
BAL	2	12:28	Pierce 5 yd. run (Tucker kick)	8-80; 4:01	3-7
PIT	2	5:40	Suisham 22 yd. FG	12-82; 6:48	6-7
BAL	2	2:41	Tucker 28 yd. FG	10-70; 2:59	6-10
PIT	2	0:37	Suisham 47 yd. FG	9-53; 2:04	9-10
BAL	3	10:06	Tucker 45 yd. FG	9-57; 4:54	9-13
BAL	3	4:13	T. Smith 11 yd. pass from Flacco (Tucker kick)	6-69; 3:25	9-20
PIT	4	11:01	Bryant 6 yd. pass from Roethlisberger (Pass failed)	2-45; 0:50	15-20
BAL	4	8:47	Tucker 52 yd. FG	7-29; 2:14	15-23
BAL	4	7:56	Gilmore 21 yd. pass from Flacco (Tucker kick)	1-21; 0:07	15-30
PIT	4	1:56	Punt block by S. Thomas out of end zone for safety		17-30

INDIVIDUAL	STATISTICS	TEAM STA	TISTICS	
RUSHING	BAL – Forsett 16-40; Flacco 8-8; Pierce 1-5, 1TD. PIT – Harris 9-25; Tate 5-19; Roethlisberger 2-16; Bryant 1-6; Johnson 1-3; Archer 1-(-1).	1st Downs 3rd Downs 4th Downs Total Net Yards	Ravens 19 4-11 (36%) 1-1 (100%) 299	Steelers 22 5-16 (31%) 2-3 (67%) 387
PASSING	BAL – Flacco 29–18-0, 259, 2 TD. PIT – Roethlisberger 45– 31–2, 334, 1 TD; Gradkowski 3–2–0, 22.	Plays-Avg. Rushing Yards Rush AttAvg. Passing Yards AttCompInt.	55-5.4 53 25-2.1 246 29-18-0	72-5.4 68 19-3.6 319 348-33-2
RECEIVING	BAL — Smith Sr. 5–101; Daniels 4–70; T. Smith 2–28, 1 TD; Juszczyk 2–16; Gilmore 1–21, 1 TD; Brown 1–9; Forsett 1–7; Aiken 1–4; Jones 1–3. PIT - Brown 9–117; Miller 6–76; Wheaton 5–66; Bryant 5–61, 1 TD; Archer 3–15; Tate 2–9; Harris 2–6; Heyward–Bey 1–6.	Sacks By Punts-Avg. Penalties Fumbles-Lost Time of Poss.	5-37 2-24.5 2-14 2-1 23:43	1-13 3-38.3 8-114 2-1 35:17

29:05





Pittsburgh 18 Cincinnati 16

2015 AFC WILD CARD (JAN. 9, 2016)



CINCINNATI — K Chris Boswell connected on a game-winning 35-yard field goal with 14 seconds remaining in the game to beat the Bengals, 18-16, in the AFC Wild Card Game at Paul Brown Stadium.

Pittsburgh led 15-0 after three quarters, thanks to three Boswell field goals and a 10-yard touchdown pass from QB Ben Roethlisberger to WR Martavis Bryant.

The Steelers defense also forced three turnovers (one interception and two fumbles) in the first three quarters to help give Pittsburgh the 15-point advantage.

On the final play of the third quarter, Roethlisberger injured his shoulder, and he was taken to the locker room to be evaluated. On Cincinnati's ensuing possession, RB Jeremy Hill scored on a one-yard run to cut the lead to 15-7.

After a Steelers' punt, the Bengals marched into Steelers' territory where K Mike Nugent made a 36-yard field goal to cut Pittsburgh's lead to 15-10.

Shortly after the two-minute warning, Cincinnati took a 16-15 lead when QB AJ McCarron threw a 25-yard touchdown pass to WR A.J. Green. On Pittsburgh's ensuing drive, QB Landry Jones, filling in for Roethlisberger, was picked off by LB Vontaze Burfict.

LB Ryan Shazier though would force a fumble on Hill, which was recovered by CB Ross Cockrell, giving the Steelers one more chance. Roethlisberger came back into the game and led the team on a nine-play, 74-yard drive that was capped off by Boswell's game-winning 35-yarder.

GAME SUMMARY								
	1	2	3	4	F			
STEELERS	0	6	9	3	18			
Bengals	0	0	0	16	16			

TEAM	Q	TIME	PLAY	DRIVE	SCORE
PIT	2	2:27	Boswell 39 yd. FG	6-20; 2:30	3-0
PIT	2	0:33	Boswell 30 yd. FG	9-63; 1:16	6-0
PIT	3	10:09	Boswell 34 yd. FG	5-47; 2:04	9-0
PIT	3	5:02	Bryant 10 yd. pass from Roethlisberger (Pass failed)	6-82; 3:29	15-0
CIN	4	13:57	Hill 1 yd. run (Nugent kick)	3-46; 0:50	15-7
CIN	4	5:12	Nugent 36 yd. FG	13-70; 5:59	15-10
CIN	4	1:50	Green 25 yd. pass from McCarron (Run failed)	7-45; 1:38	15-16
CIN	4	0:14	Boswell 35 yd. FG	9-74; 1:09	18-16

INDIVIDUAL STATISTICS				
RUSHING	PIT – Todman 11-65; Toussaint 17-58; Bryant 1-44. CIN – Hill 12-50, 1TD; Bernard 6-28; McCarron 5-9; Burkhead 1-4.			
PASSING	PIT – Roethlisberger 31-18- 0, 229, 1TD; Jones 5-2-1, 11. CIN – McCarron 41-23-1, 212, 1TD.			
RECEIVING	PIT – Brown 7-119; Bryant 5-29, 1TD; Toussaint 4-60; Wheaton 2-23; Miller 2-9. CIN - Green 5-71, 1TD; Eifert 5-58; Jones 4-32; Hill 3-27; Sanu 3-17; Bernard 2-2; Burkhead 1-5.			

TEAM STATISTICS								
	Steelers	Bengals						
1st Downs	21	19						
3rd Downs	2-13 (15%)	5-15 (33%)						
4th Downs	1-1 (100%)	1-1 (100%)						
Total Net Yards	369	279						
Plays-Avg.	69-5.3	68-4.1						
Rushing Yards	167	91						
Rush AttAvg.	29-5.8	24-3.8						
Passing Yards	202	188						
AttCompInt.	36-20-1	41-23-1						
Sacks By	3-24	4-38						
Punts-Avg.	7-41.9	6-42.5						
Penalties	10-142	8-79						
Fumbles-Lost	2-1	5-3						
Time of Poss	30:37	29.23						



Pittsburgh 16 **Denver 23**

2015 AFC DIVISIONAL PLAYOFF (JAN. 17, 20

DENVER — The Broncos beat the Steelers 23-16 in the 2015 AFC Divisional Playoff at Sports Authority Field at Mile High.

Denver K Brandon McManus connected on two first quarter field goals to give the Broncos an early 6-0 lead. Pittsburgh took a 7-6 lead late in the first quarter on RB Fitzgerald Toussaint's one-yard touchdown run.

K Chris Boswell made a 43-yard field goal early in the second quarter to extend the Steelers' lead to 10-6. McManus' 51-yard field goal as time expired in the first half cut Pittsburgh's lead to 10-9 at the break.

Teams exchanged field goals in the third quarter, and the Steelers led 13-12 heading into the final period. Pittsburgh traveled to Denver's 34-yard line early in the fourth quarter, but CB Bradley Roby forced a fumble on Toussaint that was recovered by DE DeMarcus Ware.

QB Peyton Manning then led Denver on a 13-play drive that was capped off by RB C.J. Anderson's one-yard run. After a successful two-point conversion, Denver led 20-13.

The Broncos held the Steelers on fourth down. McManus made a 45-yard field goal to extend Denver's lead to 23-13. Boswell made a 47-yard field goal with 19 seconds remaining in the game to cut the lead to 23-16 but Pittsburgh's onside kick attempt was recovered by Denver, ending the game.

GAME SUMMARY								
	1	2	3	4	F			
STEELERS	7	3	3	3	16			
Broncos	6	3	3	11	23			

TEAM	Q	TIME	PLAY	DRIVE	SCORE
DEN	1	11:21	McManus 28 yd. FG	5-20; 1:57	0-3
DEN	1	3:40	McManus 41 yd. FG	4-8; 1:26	0-6
PIT	1	1:22	Toussaint 1 yd. run (Boswell kick)	5-80; 2:18	7-6
PIT	2	10:19	Boswell 43 yd. FG	7-60; 3:53	10-6
DEN	2	0:00	McManus 51 yd. FG	11-62; 3:14	10-9
PIT	3	9:32	Boswell 28 yd. FG	8-69; 2:19	13-9
DEN	3	2:45	McManus 41 yd. FG	7-30; 3:08	13-12
DEN	4	3:00	Anderson 1 yd. run (Pass to Thomas)	13-65; 6:52	13-20
DEN	4	0:53	McManus 45 yd. FG	4-3; 0:56	13-23
PIT	4	0:19	Boswell 47 yd. FG	4-51; 0:34	16-23

INDIVIDUAL	STATISTICS			
RUSHING	PIT – Bryant 2-40; Toussaint 12-39, 1TD; Todman 5-6. DEN – Anderson 15-72, 1 TD; Hillman 16-38; Manning 2-(-1).			
PASSING	PIT — Roethlisberger 37-24-0, 339. DEN — Manning 37-21-0, 222.			
RECEIVING	PIT — Bryant 9-154; Wheaton 5-30; Toussaint 3-2; Heyward-Bey 2-64; Coates 2-61; James 1-22; Miller 1-5; Spaeth 1-1. DEN - Sanders 5-85; Thomas 4-40; Fowler 2-35; Latimer 2-18; Green 2-14; Anderson 2-11; Daniels 2-10; Norwood 1-10; Caldwell 1-(-1).			

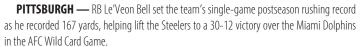
ISTICS	
Steelers	Broncos
16	19
2-12 (17%)	3-15 (20%)
0-2 (0%)	0-1 (0%)
396	324
59-6.7	71-4.6
85	109
19-4.5	33-3.3
311	215
37-24-0	37-21-0
1-7	3-28
6-39.7	6-47.0
5-38	4-49
2-1	1-0
28:27	31:33
	16 2-12 (17%) 0-2 (0%) 396 59-6.7 85 19-4.5 311 37-24-0 1-7 6-39.7 5-38 2-1





Miami 12 Pittsburgh 30

2016 AFC WILD CARD (JAN. 8, 2017)



Pittsburgh raced to an early lead thanks to two touchdown passes from QB Ben Roethlisberger to WR Antonio Brown. The two connected on a 50-yard score and then on a 62-yard score to give the Steelers a 14-0 lead midway through the first quarter. K Dustin Franks got the Dolphins on the board late in the first quarter.

Early in the second quarter, Bell scored on a one-yard run to give Pittsburgh a 20-3 lead. Franks made a 47-yard field goal late in the second guarter, and the Steelers led 20-6 at the break.

The Steelers scored 10 points in the third quarter to seal the victory. K Chris Boswell made a 34-yard field goal, and Bell scored his second rushing touchdown of the game to make it 30-6. Miami got a late touchdown on QB Mat Moore's four-yard touchdown to RB Damien Williams.

Pittsburgh's defense forced three turnovers and recorded 5.0 sacks, which are tied for the most sacks in team history in a single game since sacks became an official statistic in 1982.

GAME SUMMARY								
	1	2	3	4	F			
Dolphins	3	3	0	6	12			
STEELERS	14	6	10	0	30			

TEAM	Q	TIME	PLAY	DRIVE	SCORE
PIT	1	12:15	Brown 50 yd. pass from Roethlisberger (Boswell	kick) 5-85; 2:45	7-0
PIT	1	6:50	Brown 62 yd. pass from Roethlisberger (Boswell	kick) 6-90; 3:10	14-0
MIA	1	3:06	Franks 38 yd. FG	7-39; 3:44	14-3
PIT	2	12:39	Bell 1 yd. run (Missed PAT)	10-83; 5:27	20-3
MIA	2	4:52	Franks 47 yd. FG	12-39; 7:47	20-6
PIT	3	6:32	Boswell 34 yd. FG	8-43; 4:16	23-6
PIT	3	2:05	Bell 8 yd. run (Boswell kick)	7-25; 4:18	30-6
MIA	4	5:57	Williams 4 yd. pass from Moore (Pass failed)	9-70; 4:20	30-12

INDIVIDUAL STATISTICS					
RUSHING	MIA — Ajayi 16-33; Williams 3-14; Thomas 1-3; Moore 1-2. PIT — Bell 29-167, 2 TD; Roethlisberger 4-10; D. Williams 2-2.				
PASSING	MIA – Moore 36-29-1, 289, 1 TD. PIT – Roethlisberger 18-13- 2, 197, 2 TD.				
RECEIVING	MIA — Landry 11–102; Stills 5–82; Sims 5–34; Parker 4–55; Ajayi 3–12; Williams 1–4, 1 TD. PIT – Brown 5–124, 2TD; Ayers 2–21; Bell 2–7; Rogers 1–19; Heyward–Bey 1–10; Hamilton 1–10; James 1–6.				

TEAM STAT	FISTICS	
	Dolphins	Steelers
1st Downs	18 (1-16-1)	19 (9-7-3)
3rd Downs	6-14 (43%)	4-9 (44%)
4th Downs	2-4 (50%)	0-0 (0%)
Total Net Yards	305	367
Plays-Avg.	62-4.9	54-6.8
Rushing Yards	52	179
Rush AttAvg.	21-2.5	35-5.1
Net Passing	253	188
AttCompInt.	36-29-1	18-13-2
Sacks By	1-9	5-36
Punts-Avg.	2-51.0	2-39.5
Penalties	6-64	6-60
Fumbles-Lost	3-2	0-0
Time of Poss.	32:02	27:58



Pittsburgh 18 **Kansas City 16**

2016 AFC DIVISIONAL PLAYOFF (JAN. 15, 2017)



KANSAS CITY — K Chris Boswell made an NFL single-game postseason record six field goals, and RB Le'Veon Bell set the team's single postseason game rushing record, recording 170 yards, as they helped lift the Steelers to an 18-16 victory over the Kansas City Chiefs at Arrowhead Stadium.

Boswell's 22-yard field goal gave Pittsburgh the early 3-0 lead. Kansas City took its only lead of the game on QB Alex Smith's five yard touchdown pass to WR Albert Wilson.

Boswell made three field goals, 38 yards, 36 yards and 45 yards, to give Pittsburgh a 12-7 lead at halftime. Boswell's 43-yard field goal early in the third guarter increased Pittsburgh's lead to 15-7.

K Cairo Santos connected on a 43-yard field goal late in the third guarter to cut the Steelers' lead to 15-10. Boswell's final field goal of the game gave the Steelers an eight-point advantage, 18–10, early in the fourth quarter.

With less than three minutes remaining in the game, Chiefs' RB Spencer Ware scored on a one-yard run. Pittsburgh's defense stopped the Chiefs' two point try.

QB Ben Roethlisberger's first-down completion to WR Antonio Brown after the two-minute warning, sealed the victory for Pittsburgh.

GAME SUMMARY								
	1	2	3	4	F			
STEELERS	6	6	3	3	18			
Kansas City	7	0	3	6	16			

TEAM	Q	TIME	PLAY	DRIVE	SCORE
PIT	1	9:38	Boswell 22 yd. FG	11-66; 5:22	3-0
KC	1	6:09	Wilson 5 yd. pass from Smith (Santos kick)	6-55; 3:29	3-7
PIT	1	3:51	Boswell 38 yd. FG	7-55; 2:18	6-7
PIT	2	9:18	Boswell 36 yd. FG	14-53; 6:30	9-7
PIT	2	0:55	Boswell 45 yd. FG	9-28; 4:08	12-7
PIT	3	10:06	Boswell 43 yd. FG	7-49; 3:42	15-7
KC	3	0:10	Santos 48 yd. FG	7-16; 2:50	15-10
PIT	4	9:49	Boswell 43 yd. FG	10-45; 5:21	18-10
KC	4	2:43	Ware 1 yd. run (Pass failed)	13-75; 7:06	18-16

	DIE D II 20 470
RUSHING	PIT – Bell 30-170; Roethlisberger 4-1. KC – Ware 8-35, 1TD; Hill 3-18; Smith 2-9; West 1-(-1).
PASSING	PIT — Roethlisberger 30-21-1, 224. KC — Smith 34-20-1, 172, 1TD.
RECEIVING	PIT — Brown 6-108; James 5-83; Rogers 5-27; Bell 2-(-4); Ayers 1-6; Hamilton 1-4. KC - Kelce 5-77; Hill 4-77; Maclin 2-28; Conley 2-19; West 2-14; Wilson 2-3, 1TD; Ware 2-1; Sherman 1-3.

TEAM STAT	HSTICS	
	Steelers	Chiefs
1st Downs	20 (10-10-0)	16 (4-9-3)
3rd Downs	7-15 (47%)	2-9 (22%)
4th Downs	0-0 (0%)	2-2 (0%)
Total Net Yards	389	227
Plays-Avg.	66-5.9	49-4.6
Rushing Yards	171	61
Rush AttAvg.	34-5.0	14-4.4
Net Passing	218	166
AttCompInt.	31-20-1	34-20-1
Sacks By	1-6	1-6
Punts-Avg.	1-35.0	4-45.8
Penalties	4-53	6-60
Fumbles-Lost	0-0	1-1
Time of Poss.	34:13	25.47





Pittsburgh 17 New England 26

16 AFC CHAMPIONSHIP (JAN. 22, 2017)



FOXBOROUGH — QB Tom Brady threw for 384 yards with three touchdowns to help lift the Patriots to a 36-17 victory over the Steelers in the AFC Championship Game.

New England led 10–0 at the end of the first quarter. K Stephen Gostkowski made a 31-yard field goal on the Patriots' opening drive, and Brady threw a 16-yard touchdown to WR Chris Hogan.

Early in the second quarter, RB DeAngelo Williams scored on a five-yard run to cut the lead to 10-6. But it would be the closest Pittsburgh would get the rest of the game.

Midway through the second quarter, Brady connected with Hogan again, this time for a 34-yard touchdown. K Chris Boswell made a 23-yard field goal late in the second quarter. New England led 17-9 at halftime.

The Patriots scored 19 unanswered points to put the game out of reach. Gostkowski made a 47-yard field goal. RB LeGarrette Blount scored on a one-yard run. Brady threw a 10-yard touchdown pass to WR Julian Edelman. And Gostkowski connected on a 26-yard field goal.

Pittsburgh's final points of the game came on a 30-yard touchdown pass from QB Ben Roethlisberger to WR Cobi Hamilton.

GAME SUMMARY									
	1	2	3	4	F				
STEELERS (13-6)	0	9	0	8	17				
Patriots (16-2)	10	7	16	3	36				

TEAM	Q	TIME	PLAY	DRIVE	SCORE
NE	1	13:08	Gostkowski 31 yd. FG	6-62; 1:52	0-3
NE	1	2:47	Hogan 16 yd. pass from Brady (Gostkowski kick)	11-80; 4:36	0-10
PIT	2	11:31	D. Williams 5 yd. run (Kick failed)	13-84; 6:16	6-10
NE	2	7:43	Hogan 34 yd. pass from Brady (Gostkowski kick)	9-82; 3:48	6-17
PIT	2	1:39	Boswell 23 yd. FG	15-70; 6:04	9-17
NE	3	9:59	Gostkowski 47 yd. FG	9-55; 3:11	9-20
NE	3	2:44	Blount 1 yd. run (Gostkowski kick)	8-88; 3:52	9-27
NE	3	1:35	Edelman 10 yd. pass from Brady (Kick failed)	4-28; 1:01	9-33
NE	4	6:24	Gostkowski 26 yd. FG	8-24; 3:50	9-36
PIT	4	3:36	Hamilton 30 yd. pass from Roethlisberger (Pass to D. Williams)	9-75; 2:48	17-36

INDIVIDUAL STATISTICS				
RUSHING	PIT – D. Williams 14-34, 1 TD; Bell 6-20. NE – Blount 16-47, 1 TD; Lewis 6-11; White 1-0; Brady 4-(-1).			
PASSING	PIT – Roethlisberger 47-31-1, 314, 1TD. NE – Brady 42-32-0, 384, 3TD.			
RECEIVING	PIT – Brown 7-77; Rogers 7-66; D. Williams 7-51; James 5-48; Hamilton 2-37, 1TD; Coates 2-34; Johnson 1-1. NE - Hogan 9-180, 2 TD; Edelman 8-118, 1TD; Bennett 5-32; White 3-8; Amendola 2-12; Lewis 2-8; Develin 1-13; Blount 1-8; Mitchell 1-5.			

TEAM STATISTICS						
	Steelers	Patriots				
1st Downs	22 (3-18-1)	26 (8-17-1)				
3rd Downs	9-15 (60%)	11-17 (65%)				
4th Downs	0-1 (0%)	0-0 (0%)				
Total Net Yards	368	431				
Plays-Avg.	67-5.5	71-6.1				
Rushing Yards	54	57				
Rush AttAvg.	20-2.7	27-2.1				
Net Passing	314	374				
AttCompInt.	47-31-1	42-32-0				
Sacks By	2-10	0-0				
Punts-Avg.	4-38.5	2-48.5				
Penalties	3-19	2-10				
Fumbles-Lost	1-1	0-0				
Time of Poss.	28:34	31:26				



Jacksonville 45 Pittsburgh 42

Pittsburgh 42 2017 AFC DIVISIONAL PLAYOFF (JAN. 14, 201



PITTSBURGH — The Steelers were unable to overcome a 21-point deficit in their 45-42 AFC Divisional Playoff loss to the Jacksonville Jaguars at Heinz Field.

Three straight rushing touchdowns gave Jacksonville a 21-0 lead early in the second quarter. Pittsburgh rallied with a 23-yard touchdown pass from QB Ben Roethlisberger to WR Antonio Brown, but a Steelers' fumble recovered by Jacksonville and returned for a touchdown on the following Pittsburgh drive allowed the Jaguars to maintain their 21-point lead.

The Steelers responded with 14 straight points off of Roethlisberger touchdown passes, first to WR Martavis Bryant, then to RB Le'Veon Bell.

Each team added seven more points early in the fourth quarter, Jacksonville with a touchdown run from RB Leonard Fournette and Pittsburgh with a second touchdown reception from Brown.

With less than five minutes remaining, Jaguars QB Blake Bortles connected with FB Tommy Bohanon on a 14-yard touchdown pass. The Steelers cut their deficit back to seven with an 8-yard touchdown run by Bell.

With just 1:45 remaining, Jacksonville K Josh Lambo converted a 45-yard field goal that increased the score to 45-42.

Roethlisberger recorded his fifth touchdown pass of the day, finding WR JuJu Smith-Schuster in the end zone for a 4-yard score, but the Steelers came up short as time expired.

GAME SUMMARY					
	1	2	3	4	F
Jaguars	14	14	0	17	45
STEELERS	0	14	7	21	42

TEAM	Q	TIME	PLAY	DRIVE	SCORE
JAX	1	10:40	Fournette 1 yd. run (Lambo kick)	8-66; 4:20	7-0
JAX	1	5:26	Fournette 18 yd. run (Lambo kick)	1-18; 0:05	14-0
JAX	2	11:31	Yeldon 4 yd. run (Lambo kick)	11-75; 4:36	21-0
PIT	2	8:20	Brown 23 yd. pass from Roethlisberger (Boswell kick)	6-64; 3:11	21-7
JAX	2	2:20	Smith 50 yd. fumble return (Lambo kick)		28-7
PIT	2	0:25	Bryant 36 yd. pass from Roethlisberger (Boswell kick)	7-51; 1:55	28-14
PIT	3	9:09	Bell 19 yd. pass from Roethlisberger (Boswell kick)	10-77; 5:51	28-21
JAX	4	10:34	Fournette 3 yd. run (Lambo kick)	5-61; 2:10	35-21
PIT	4	9:05	Brown 43 yd. pass from Roethlisberger (Boswell kick)	5-75; 1:29	35-28
JAX	4	4:19	Bohanon 14 yd. pass from Bortles (Lambo kick)	8-75; 4:46	42-28
PIT	4	2:18	Bell 8 yd. run (Boswell kick)	12-75; 2:01	42-35
JAX	4	1:45	Lambo 45 yd. Field Goal	4-9; 0:33	45-35
PIT	4	0:01	Smith-Schuster 4 yd. pass from Roethlisberger (Boswell kick)	10-75; 1:44	45-42

INDIVIDUAL	STATISTICS	TEAM STATISTICS			
RUSHING	JAX – Fournette 25-109, 3 TD; Bortles 5-35; Yeldon 5-20, TD. PIT – Bell 16-67, TD; Roethlisberger 2-16.		Jaguars 22 8-14 (57%)	Steelers 28 7-16 (44%)	
PASSING	JAX – Bortles 24-14-0, 214, TD. PIT – Roethlisberger 58-37- 1, 469, 5 TD.	4th Downs Total Net Yards Plays-Avg. Rushing Yards	1-1 (100%) 378 61-6.2 164	4-6 (67%) 545 78-7.0 83	
RECEIVING	JAX – Yeldon 3-57; Lee 3-28; Fournette 2-10; Cole 1-45; Koyack 1-21; O'Shaughnessy 1-19; Bohanon 1-14, TD; Hurns 1-12; Westbrook 1-8. PIT - McDonald 10-112; Bell 9-88, TD; Brown 7-132, 2 TD; Smith-Schuster 3-5, TD; Bryant 2-78, TD; James 1-12.	Rush AttAvg. Net Passing AttCompInt. Sacks By Punts-Avg. Penalties Fumbles-Lost Time of Poss.	35-4.7 212 58-37-1 2/7 4-32.8 3-40 1-0 28:50	18-4.6 462 34-20-1 0/0 2-39.5 4-25 1-1 31:10	





Pittsburgh 16 Minnesota 6

BOWL IX (JAN. 12, 1975)



NEW ORLEANS —The Steelers made their first appearance in the Super Bowl and captured their first NFL Championship with a 16-6 victory.

The veteran Vikings, meanwhile, had been to the Super Bowl twice before. The Vikings had a savvy leader in quarterback Fran Tarkenton. The Steelers had a strong defense but their quarterback, Terry Bradshaw, was unproven.

The first half was dominated by both defenses. Pittsburgh concentrated on the middle of the Minnesota defensive line. One defensive tackle, Ernie Holmes, played over Vikings' center Mick Tingelhoff, while the other tackle, Joe Greene, lined up at an angle pointed directly at Tingelhoff. Holmes sometimes took on the Vikings' center directly, allowing Greene to knife through and pursue Tarkenton. At other times, Greene would smash into Tingelhoff while Holmes looped behind him.

The only score in the first half was a safety registered by the Pittsburgh Steelers. Fran Tarkenton fumbled a handoff to Dave Osborn, scrambled to recover the ball in the end zone, and was downed by Pittsburgh defensive end Dwight White.

Leading 2-0, Pittsburgh kicked to Minnesota to open the second half and the Vikings' Bill Brown fumbled and Mary Kellum recovered for Pittsburgh at the Minnesota 30. The Steelers took four plays to go the distance, with Franco Harris taking the ball in from the 9.


Harris was named game MVP. He ran for 158 yards on 34 tries, both new highs for the Super Bowl, and Rocky Bleier added 65 yards on 17 carries. Minnesota, meanwhile, managed only 17 yards rushing.

Denied on the ground, the Vikings weren't much better in the air. Tarkenton, under constant pressure from Greene, Holmes, White, and L.C. Greenwood, completed only 11-of-26 attempts for 102 yards—an average of fewer than four yards per pass.

Despite their dominance, Pittsburgh's 9-0 lead was far from safe, and it narrowed to 9-6 in the final quarter when Matt Blair blocked Bobby Walden's punt, and Terry Brown recovered in the end zone.

After that touchdown, Pittsburgh put the game on ice with a drive that began on its 34.
The big play of the drive was a 30-yard toss from Bradshaw to Larry Brown, who later scored
the final TD

Soon after the ensuing kickoff, Pittsburgh's Mike Wagner intercepted a Tarkenton pass, and the Steelers held possession until the game was nearly over.



The Steelers celebrate their safety against Vikings' quarterback Fran Tarkenton in Super Bowl IX.

INDIVIDUAL S	TATISTICS
RUSHING	PIT – Harris 34-158, 1 TD; Bleier 17-65; Bradshaw 5-33; Swann 1-(-7). MIN – Foreman 12-18; Tarkenton 1-0; Osborn 8-(-1).
PASSING	PIT – Bradshaw 14-9-0, 96, 1 TD. MIN – Tarkenton 26-11-3, 102.
RECEIVING	PIT – Brown 3-49, 1 TD; Stallworth 3-24; Bleier 2-11; Lewis 1-12. MIN - Foreman 5-50; Voigt 2-31; Osborn 2-7; Gilliam 1-16; Reed 1-9.

TEAM STAT	TISTICS .	
	Steelers	Vikings
First Downs	17 (11-5-1)	9 (2-5-2)
Third Downs	7-18	5-12
Fourth Downs	0-0 (0%)	0-0 (0%)
Total Net Yards	333	119
Plays-Avg.	73-4.6	47-2.5
Rushing Yards	249	17
AttAvg.	57-4.4	21-0.8
Passing Yards	84	102
Sacked by Opp.	2-12	0-0
AttCompInt.	14-9-0	26-11-3
Punts-Avg.	7-34.7	6-37.2
Penalties	8-122	4-18
Fumbles-Lost	4-2	3-2
Time of Poss.	30:36	29:24

GAME SUMMARY					
	1	2	3	4	F
STEELERS	0	2	7	7	16
Vikings	0	0	0	6	6

TEAM	Q	PLAY		SCORE
PIT	2	Safety (White downed Tarkenton in end zone)	_	2-0
PIT	3	Harris 9 run (Gerela kick)	4-30, 1:24	9-0
MIN	4	Brown Recovered blocked punt (kick failed)	_	9-6
PIT	4	Brown 4 pass from Bradshaw (Gerela kick)	11-66, 6:47	16-6

www.steelers.com





Pittsburgh 21 Dallas 17

BOWL X (JAN. 18, 1976)



MIAMI – What were, at the time, the two most popular teams in the NFL met in Super Bowl X, and the contrast between their styles was as great as the hue of their jerseys.

The glitzy, white-clad Dallas Cowboys—"America's Team"—combined a high-tech offense and a state-of-the-art Flex Defense to put on a dazzling show each Sunday. They were easy to like, and for once, they even had something of an underdog aura, having reached the Super Bowl as a Wild Card team. The black-clad Pittsburgh Steelers, out to defend their Super Bowl victory of the year before, lived by a Steel-hard defense occasionally spelled by a grind-it-out running attack that would have been at home in the NFL of the 1930s.

The Cowboys struck first when Roger Staubach zeroed in on Drew Pearson for a 29-yard touchdown pass.

Before the end of the quarter, Pittsburgh evened the score on a seven-yard pass from Terry Bradshaw to tight end Randy Grossman. Setting up the score was a 32-yard pass to Lynn Swann, whose health was questionable because of a concussion he had suffered in the AFC Championship Game. Swann outleaped a Dallas defender, then magically kept both feet inside the sideline to make his catch.

Dallas reclaimed the lead at 10-7 only 15 seconds into the second quarter when Toni Fritsch booted a 36-yard field goal.

Later, Pittsburgh's Roy Gerela, playing at less than 100 percent because of a cracked rib he suffered making a tackle on the opening kickoff, shanked a field-goal try and Dallas went to the locker room with a 10-7 lead.

Defense continued to dominate in the scoreless third quarter. Pittsburgh sacked Staubach seven times during the game and forced him to scramble on numerous occasions. Moreover, they pressured him into an uncharacteristic 3 interceptions.

One of the interceptions set up another field-goal try by Gerela, but he pulled it left from 33 yards. Dallas safety Cliff Harris mockingly patted him on the helmet, only to be unceremoniously dumped on his hip pads by irate Pittsburgh linebacker Jack Lambert. The inspired Steelers dominated after that.

In the fourth quarter, Steelers reserve fullback Reggie Harrison blocked Mitch Hoopes's punt. The ball rolled through the end zone for a safety to cut the Cowboys' lead to 10-9. Gerela, who'd donned a corset to protect his ribs, regained his kicking touch with field goals of 36 and 18 yards to put the Steelers in front 15-10.

With 3:02 left in the game, Bradshaw lofted a long pass to game MVP Swann, who caught the ball at the five and took it over the goal line to complete a 64-yard lightning strike. Swann finished the day with 161 yards on four catches, a 40.3 average-per-catch. Gerela missed the extra point.

INDIVIDUAL STATISTICS				
RUSHING	DAL – Newhouse 16-56; Staubach 5-22; Dennison 5-16; Pearson 5-14. PIT – Harris 27-82; Bleier 15-51; Bradshaw 4-16.			
PASSING	DAL — Staubach 24–15–3 204, 2 TD. PIT — Bradshaw 19–9–0 209, 2 TD.			
RECEIVING	DAL — P. Pearson 5-53; Young 3-31, 1 TD; D. Pearson 2-59, 1 TD; Newhouse 2-12; Howard 1-34, 1 TD; Fugett 1-9; Dennison 1-6. PIT - Swann 4-161, 1 TD; Stallworth 2-8; Harris 1-26; Grossman 1-7, 1 TD; Brown 1-7.			


INDIVIDUAL STATISTICS

TEAM STATISTICS						
	Cowboys	Steelers				
First Downs	14 (6-8-0)	13 (7-6-0)				
Third Downs	4-15 (27%)	8-21 (38%)				
Total Net Yards	270	339				
Plays-Avg.	62-4.4	67-5.1				
Rushing Yards	108	149				
AttAvg.	31-3.5	46-3.2				
Passing Yards	162	209				
AttCompInt.	24-15-3	19-9-0				
Punts-Avg.	7-35	4-39.8				
Fumbles-Lost	4-0	4-0				
Penalties-Yds.	2-20	0-0				



Terry Hanratty replaced Bradshaw, still woozy from the hit suffered after his touchdown pass to Swann, but the Steelers were stalled on a fourth-and-9 at the Dallas 41 with almost a minute and a half to go. Coach Noll feared a blocked kick and called for a Rocky Bleier run that gained only 2 yards. Noll was gambling that his defense could stop the Cowboys.

Trailing only 21-17, Staubach had the ball back with more time than he usually needed to negotiate 61 yards. The Cowboys reached Pittsburgh's 38. With five seconds left, Staubach launched his final pass into the end zone. Steelers Mike Wagner batted the ball, which was caught by the Steelers, Glen Edwards and the Steelers had their second consecutive Super Bowl victory.



Pittsburgh's "Steel Curtain" defense forced Cowboys' quarterback Roger Staubach into throwing three interceptions in the Steelers' Super Bowl X victory.

GAME SUMMARY							
	1	2	3	4	F		
Cowboys	7	3	0	7	17		
STEELERS	7	0	0	14	21		

I Q PLAY	SCORE
1 D. Pearson 29 pass from Staubach (Fritsch kick)	0-7
1 Grossman 7 pass from Bradshaw (Gerela kick)	7-7
2 Fritsch 36 FG	7-10
4 Safety, Harrison blocks kick	9-10
4 Gerela 36 FG	12-10
4 Gerela 18 FG	15-10
4 Swann 64 pass from Bradshaw (kick failed)	21-10
4 Howard 34 pass from Staubach (Fritsch kick)	21-17
4 4	Gerela 36 FG Gerela 18 FG Swann 64 pass from Bradshaw (kick failed)

Pittsburgh 35 Dallas 21





MIAMI —This was more than just the first rematch in Super Bowl history: It re-staged what many still consider the most enjoyable and dramatic Super Bowl battle to that point. Opportunity—recognizing it and capitalizing on it—was the theme. Failure to embrace it would play a hand too. It was the Steelers, though, who managed a 35-31 victory.

Dallas had its chances. The Cowboys took a 14-7 lead in the second quarter when linebacker Mike Hegman simply took the ball away from Steelers quarterback Terry Bradshaw and ran 37 yards to score. But Bradshaw countered immediately with a 75-yard touchdown strike to John Stallworth.

In the third quarter, trailing 21-14, Dallas marched from its 42 to the Steelers' 10. On third-andthree, Cowboys guarterback Roger Staubach saw tight end Jackie Smith alone in the end zone. Smith slipped and fell reaching for Staubach's pass and Dallas settled for a 27-yard field goal.

Pittsburgh scored two touchdowns early in the fourth quarter—a 22-yard run by Franco Harris and an 18-yard pass from Bradshaw to Swann. Harris' score followed a pass-interference call against Dallas cornerback Benny Barnes, who was covering Swann. The mistake cost the Cowboys 33 yards. Dallas did score touchdowns with 2:27 and 22 seconds to play, on passes from Staubach to tight end Billy Joe Dupree and wide receiver Butch Johnson, but Pittsburgh held on to win, 35-31.

With the victory, the Steelers became the first team to win three Super Bowls. The two teams set a Super Bowl record for points scored.

No.	2 2	
12	ne 2"	0.104
	- 4	6,2

Steeler's quarterback Terry Bradshaw threw for 318 yards and four touchdowns in the 35-31 victory over Dallas in Super Bowl XIII.

INDIVIDUAL STATISTICS				
RUSHING	PIT – Harris 20-68, 1 TD; Bleier 2-3; Bradshaw 2-(- 5). DAL – Dorsett 15-96; Newhouse 8-3; Pearson 1-(-13); Staubach 4-37; Pearson 1-6; Laidlaw 3-12.			
PASSING	PIT – Bradshaw 30-17-1, 318, 4 TD. DAL – Staubach 30-17-1, 228, 3 TD.			
RECEIVING	PIT – Swann 7-154, 1 TD; Stallworth 3-115, 2 TD; Grossman 3-29; Harris 1-22; Bleier 1-7, 1 TD; Bell 2-21. DAL – Dorsett 5-44; D. Pearson 4-73; Hill 2-49, 1 TD; Johnson 2-30, 1 TD; Dupree 2-17, 1 TD; P. Pearson 2-15.			

TEAM STA	TISTICS	
	Steelers	Cowboys
First Downs	19 (2-15-2)	20 (6-13-1)
Third Downs	9-15 (60%)	9-16 (56%)
Total Net Yards	357	317
Plays-Avg.	58-6.2	67-4.7
Rushing Yards	66	141
AttAvg.	24-2.8	32-4.4
Passing Yards	291	176
AttCompInt.	30-17-1	30-17-1
Punts-Avg.	3-43.0	5-39.6
Fumbles-Lost	2-2	3-2
Penalties-Yds.	5-35	9-89

	1	2	3	4	F
STEELERS	7	14	0	14	35
Cowboys	7	7	3	14	31

TEAM	Q	PLAY	SCORE
PIT	1	Stallworth 28 pass from Bradshaw (Gerela kick)	7-0
DAL	1	Hill 39 pass from Staubach (Septien kick)	7-7
DAL	2	Hegman 37 fumble recovery return (Septian kick)	7-14
PIT	2	Stallworth 75 pass from Bradshaw (Gerela kick)	14-14
PIT	2	Bleier 7 pass from Bradshaw (Gerela kick)	21-14
DAL	3	Septien 27 FG	21-17
PIT	4	Harris 22 run (Gerela kick)	28-17
PIT	4	Swann 18 pass from Bradshaw (Gerela kick)	35-17
DAL	4	DuPree 7 pass from Staubach (Septien kick)	35-24
DAL	4	Johnson 4 pass from Staubach (Septien kick)	35-31





Pittsburgh 31 Los Angeles Rams 19

SUPER BOWL XIV (JAN. 20, 1980



PASADENA –There was a moment of heroism and self-sacrifice when an old warrior, Los Angeles Rams defensive end Jack Youngblood, announced his intention to play in his team's first Super Bowl despite a fractured leg.

There was a rush of "What if?" euphoria as the underdog Rams took a 19-17 lead into the fourth guarter.

And there was cold reality: Pittsburgh, a team with as much patience as talent, struck quickly and surely for two touchdowns in the fourth quarter and it was over. The 31-19 victory was the Steelers' fourth in the Super Bowl in only six seasons.

The signature image of Super Bowl XIV is of Steelers wide receiver John Stallworth at the Rams' 32, looking back over his head for a lofty Terry Bradshaw pass, catching it in stride just over the outstretched arms of Rams cornerback Rod Perry, and continuing into the end zone for a 73-yard touchdown.

The Steelers had taken the lead and then surrendered it in the third quarter. Bradshaw hit wide receiver Lynn Swann over the middle for a 47-yard score. The Rams came back with a 24-yard halfback pass from Lawrence McCutcheon to Ron Smith that made it 19-17 before Bradshaw-to-Stallworth put Pittsburgh ahead for good.

Los Angeles intercepted Bradshaw three times, but it was the Steelers' lone interception—by Jack Lambert—that punctuated the ending. With the score 24-19 and the Rams driving, Lambert intercepted a pass from quarterback Vince Ferragamo at the Pittsburgh 14.

For the second year in a row, Bradshaw was named the game's most valuable player after passing for 309 yards and 2 touchdowns.

J. Je	
	C D D
1-10	

Steelers' running back Franco Harris ran for two touchdowns, including the game's final score, as Pittsburgh recorded a 31-19 win over the Los Angeles Rams in Super Bowl XIV.

,	,
INDIVIDUAL	STATISTICS
RUSHING	LAR — Tyler 17–60; Bryant 6–30, 1 TD; McCutcheon 5–10; Ferragamo 1–7. PIT — Harris 20–46, 2 TD; Bleier 10–25; Bradshaw 3–9; Thornton 4–4.
PASSING	LAR — Ferragamo 25–15–1, 212; McCutcheon 1–1–0, 24, 1 TD. PIT — Bradshaw 21–14–3, 309, 2 TD.
RECEIVING	LAR — Waddy 3-75; Bryant 3-21; Tyler 3-20; Dennard 2-32; Nelson 2-20; Hill 1-28; Smith 1-24, 1 TD; McCutcheon 1-16. PIT —Swann 5-79, 1 TD; Stallworth 3-121, 1 TD; Harris 3-66; Cunningham 2-21; Thornton 1-22.

TEAM STAT	ristics	
	Rams	Steelers
First Downs	16 (6-9-1)	19 (8-10-1)
Third Downs	6-16 (38%)	9-14 (64%)
Total Net Yards	301	393
Plays-Avg.	59-5.1	58-6.8
Rushing Yards	107	84
AttAvg.	29-3.7	37-2.3
Passing Yards	194	309
AttCompInt.	26-16-1	21-14-3
Punts-Avg.	5-44.0	2-42.5
Fumbles-Lost	0-0	0-0
Penalties-Yds.	2-26	6-65

	1	2	3	4	F	
Rams	7	6	6	0	19	
STEELERS	3	7	7	14	31	

TEAM	Q	PLAY	SCORE
PIT	1	Bahr 41 FG	3-0
LA	1	Bryant 1 run (Corral kick)	3-7
PIT	2	Harris 1 run (Bahr kick)	10-7
LA	2	Corral 31 FG	10-10
LA	2	Corral 45 FG	10-13
PIT	3	Swann 47 pass from Bradshaw (Bahr kick)	17-13
LA	3	Smith 24 pass from McCutcheon (kick failed)	17-19
PIT	4	Stallworth 73 pass from Bradshaw (Bahr kick)	24-19
PIT	4	Harris 1 run (Bahr kick)	31-19





Dallas 27 Pittsburgh 17

BOWL XXX (JAN. 28,




TEMPE —After producing 10 lopsided outcomes in its last 12 editions, the Super Bowl was due for some drama. Pittsburgh was up to the task and made a game of it, but the game turned on two interceptions by the game's Most Valuable Player, Dallas cornerback Larry Brown as the Steelers fell to the Cowboys, 27-17.

The first of Brown's interceptions came midway through the third quarter. No Steelers receiver was within 10 yards when Brown accepted Neil O'Donnell's misfired pass at the Cowboys' 38 and returned it 44 yards to the Steelers' 18. Troy Aikman's pass to Michael Irvin took Dallas to the one, and Emmitt Smith scored to give the Cowboys a 20-7 lead.

The Steelers made it 20-10 with Norm Johnson's 46-yard field goal, and then recovered an onside kick. They reduced the gap to 20-17 when Bam Morris scored from the one with 6:36 to play. With 4:15 left, Pittsburgh had the ball again at its 32 after forcing Dallas to punt.

Two plays later, Brown intercepted O'Donnell at the Steelers' 39 and returned it to the six. Smith scored from the four two plays later, and the Cowboys had locked up their record-tying fifth Super Bowl. The Steelers never led, and Dallas scored on its first three possessions—a three-yard pass from Aikman to tight end Jay Novacek and two field goals by Chris Boniol for a 13-0 lead. Shortly before halftime, the Steelers made it 13-7 when O'Donnell threw a six-yard touchdown pass to Yancey Thigpen.

The statistical irony of the day was that O'Donnell entered the game as the NFL's career leader in fewest interceptions per pass attempt. On the game's final play, he was intercepted for the third time.



Pittsburgh's defense limited Dallas to just 56 rushing yards in their Super Bowl XXX matchup.

INDIVIDUAL S	STATISTICS
RUSHING	DAL — Smith 18-49, 2 TD; Johnston 2-8; Williams 1-2; Aikman 4-(-3). PIT — Morris 19-73, 1 TD; Pegram 6-15; Stewart 4-15; O'Donnell 1-0; Williams 1-0.
PASSING	DAL – Aikman 23-15-0, 209, 1 TD. PIT – O'Donnell 49-28-3, 239, 1 TD.
RECEIVING	DAL — Irvin 5-76; Novacek 5-50; Williams 2-29; Sanders 1-47; Johnston 1-4; Smith 1-3. PIT — Hastings 10-98; Mills 8-78; Thigpen 3-19, 1 TD; Morris 3-18; Holliday 2-19; Williams 2-7.

TEAM STAT	ristics	
	Cowboys	Steelers
First Downs	15 (5-10-0)	25 (9-15-1)
Third Downs	2-10 (20%)	9-19 (47%)
Total Net Yards	254	310
Plays-Avg.	50-5.1	84-3.7
Rushing Yards	56	103
AttAvg.	25-2.2	31-3.3
Passing Yards	198	207
AttCompInt.	23-15-0	49-28-3
Punts-Avg.	5-38.2	4-44.8
Fumbles-Lost	0-0	2-0
Penalties-Yds.	5-25	2-15

GAME SUMMARY								
	1	2	3	4	F			
Cowboys	10	3	7	7	27			
STEELERS	0	7	0	10	17			

TEAM	Q	PLAY	DRIVE	SCORE
DAL	1	Boniol 42 FG	7-47, 2:55	0-3
DAL	1	Novacek 3 pass from Aikman (Boniol kick)	8-75, 4:35	0-10
DAL	2	Boniol 35 FG	14-62, 8:44	0-13
PIT	2	Thigpen 6 pass from O'Donnell	13-54, 3:39	7-13
DAL	3	Smith 1 run (Boniol kick)	2-18, 0:36	7-20
PIT	4	Johnson 46 FG	11-52; 4:13	10-20
PIT	4	Morris 1 run (Johnson kick)	9-52, 4:44	17-20
DAL	4	Smith 4 run (Boniol kick)	2-6, 0:18	17-27

www.steelers.com





Pittsburgh 21 Seattle 10

SUPER BOWL XL (FEB. 5, 2006)



DETROIT —Pittsburgh won its fifth Super Bowl title and its first in 26 years as it captured a 21-10 victory over the Seattle Seahawks at Ford Field. The Steelers' fifth title matched the most in NFL history, tying the San Francisco 49ers and Dallas Cowboys.

Backed by predominantly a Pittsburgh crowd, the Steelers were led by Super Bowl MVP Hines Ward, who finished with a game-high 123 receiving yards on five catches (24.6 avg.) with one touchdown.

Pittsburgh struggled offensively in the first quarter as it did not gain a single first down, but found itself down only 3-0 after Seattle's Josh Brown booted a 47-yard field goal with 22 seconds remaining in the opening period.

The Steelers' offense came to life briefly on their first drive of the second quarter, including a 18-yard end-around run by Ward, but it was stalled as QB Ben Roethlisberger was picked off by the Seahawks' S Michael Boulware.

However, Pittsburgh's defense, which gave up just three points in both of its two previous games in the first half, continued to buckle down and halt any Seattle chances of extending its lead.

The Steelers finally got on the board late in the second quarter as Roethlisberger followed a block by RB Jerome Bettis and dove into the end zone for a one-yard touchdown run, giving Pittsburgh a 7-3 halftime lead. It was his second postseason rushing touchdown and the first-ever by a Steelers' quarterback in a Super Bowl.

Pittsburgh came out of halftime and stretched its lead to 14-3 on the second play of the half as RB Willie Parker darted 75 yards for a score, just 22 seconds into the third guarter. The 75-yard run was the longest in Super Bowl history, surpassing L.A. Raider Marcus Allen's 74-yard run against Washington in Super Bowl XVIII.

After a missed field goal by Brown on Seattle's first drive of the second half, the Steelers appeared on the verge of breaking the game open as they drove down to the Seahawks' seven-yard line on the ensuing drive. However, Roethlisberger threw an interception at the four-yard line to Kelly Herndon, which he returned 76 yards to the Pittsburgh 20. Three plays later Seattle scored on a 16-yard pass from QB Matt Hasselbeck to TE Jerramy Stephens to cut the lead to 14-10.

The Seahawks had an opportunity to take the lead early in the fourth quarter before Hasselbeck was picked off by CB lke Taylor at the Steelers' five-yard line. Taylor finished with a team-best seven tackles.

INDIVIDUAL S	TATISTICS
RUSHING	SEA – Alexander 20-95; Hasselbeck 3-35; Strong 2-7. PIT – Parker 10-93, 1 TD; Bettis 14-43; Roethlisberger 7-25, 1 TD; Ward 1-18; Haynes 1-2.
PASSING	SEA – Hasselbeck 49-26-1, 273, 1 TD. PIT – Roethlisberger 21-9-2, 123, 0 TDs; Randle El 1-1-0, 43, 1 TD.
RECEIVING	SEA – Engram 6-70; Jurevicius 5-93; Jackson 5-50; Stevens 3-25, 1 TD; Strong 2-15; Hannam 2-12; Alexander 2-2; Morris 1-6. PIT –Ward 5-123, 1 TD; Randle El 3-22; Wilson 1-20; Parker 1-1.


TEAM STAT	TISTICS	
	Seahawks	Steelers
1st Downs	20 (5-15-0)	14 (6-8-0)
3rd Downs	5-17 (29%)	8-15 (53%)
4th Downs	1-2 (50%)	0-0 (0%)
Total Net Yards	396	339
Plays-Avg.	77-5.1	56-6.1
Rushing Yards	137	181
Rush AttAvg.	25-5.5	33-5.5
Passing Yards	259	158
Sacks	1-8	3-14
AttCompInt.	49-26-1	22-10-2
Punts-Avg.	6-50.2	6-48.7
Penalties	7-70	3-20
Fumbles-Lost	0-0	0-0
Time of Poss.	33:02	26:58

Pittsburgh all but sealed the game four plays later on a gadget play, which became a part of the Steelers' arsenal throughout the season. WR Antwaan Randle El took a reverse handoff from Parker and threw a 43-yard strike to Ward, pushing the Pittsburgh lead to 21-10 with just under nine minutes remaining in the game. Randle El became the first wide receiver in Super Bowl history to throw for a touchdown.

The Steelers' defense clamped down on the final two Seattle possessions while the offense milked the clock for over four minutes in the final minutes of the game to post the victory.

Roethlisberger became the youngest starting quarterback to win a Super Bowl and finished 9-of-21 for 123 yards. Parker finished with a team-high 93 yards on 10 carries, while Bettis added 43 yards on 14 rushes.

Pittsburgh's defense racked up three sacks, including one each from CB Deshea Townsend, LB Clark Haggans and NT Casey Hampton.



Pittsburgh's Deshea Townsend had one of three sacks in the Steelers' 21-10 victory over the Seattle Seahawks in Super Bowl XL.

GAME SUMMARY							
	1	2	3	4	F		
Seahawks	3	0	7	0	10		
STEELERS	0	7	7	7	21		

TEAM	Q	TIME	PLAY	DRIVE	SCORE
SEA	1	0:22	Brown 47 FG	7-22; 3:39	0-3
PIT	2	1:55	Roethlisberger 1 run (Reed kick)	11-59; 6:20	7-3
PIT	3	14:38	Parker 75 run (Reed kick)	2-75; 0:22	14-3
SEA	3	6:45	Stevens 16 pass from Hasselbeck (Brown kick)	3-20; 0:53	14-10
PIT	4	8:56	Ward 43 pass from Randle El (Reed kick)	4-56; 1:50	21-10



Pittsburgh 27 Arizona 23

BOWL XLIII (FEB. 1, 2009)



TAMPA — Trailing by three points with only 2:30 left in the fourth guarter, QB Ben Roethlisberger led the Steelers on an eight -play, 78-yard scoring drive, punctuated by a six-yard touchdown pass to WR Santonio Holmes to clinch the Steelers' NFL record sixth Lombardi Trophy with a 27–23 victory over the Arizona Cardinals in Super Bowl XLIII.

Pittsburgh, which led most of the evening, struck first after Arizona deferred the opening kick. Roethlisberger and WR Hines Ward connected for a 38-yard gain on the Steelers' second play from scrimmage, setting up an eventual 18-yard field goal by K Jeff Reed to make it 3-0. RB Gary Russell increased that lead to double digits, 10–0, when he plunged in from one-yard out early in the second quarter. Arizona quickly answered that score as QB Kurt Warner hit TE Ben Patrick in the back of the end zone on a one-yard scoring strike to cut the Pittsburgh lead to 10-7.

Arizona appeared as though they were going to take their first lead as the first half was set to expire, but LB James Harrison swung momentum back into Pittsburgh's favor by intercepting Warner at the goal-line, racing 100 yards behind several outstanding blocks by his teammates, and diving into the end zone with two Cardinals on his back for the longest play in Super Bowl history, and a 17-7 Steelers advantage at the half.

A 21-yard field goal by Reed capped a 16-play, 79-yard drive which took 8:39 off the third quarter clock, upping the Steelers' lead to 20-7.

Arizona got back onto the scoreboard midway through the fourth quarter as Warner tossed another one-yard score, this time to WR Larry Fitzgerald, cutting the Steelers' lead to 20-14. A costly holding penalty in the end zone against Steelers' C Justin Hartwig gave the Cardinals a safety, further decreasing the Steelers' advantage to 20–16.

On the second play following the ensuing free kick, Warner found Fitzgerald on a 64-yard scoring strike through the middle of the Steelers' defense to give Arizona its first lead of the night, 23-20.

Roethlisberger and the Steelers were down, but not out. Backed up to their own 12-yard line following a holding call, Roethlisberger promptly completed four-of-six passes, three to Holmes, including a 40-yarder that moved the ball to the Arizona six. On second-and-goal, Roethlisberger scrambled to his right and threaded a perfect pass through three defenders, where Holmes kept his toes in bounds for a six-yard touchdown reception and a 27-23 Steelers' lead with 42 seconds remaining.

Arizona had one more chance, but LB LaMarr Woodley sacked Warner, forcing a fumble recovered by DE Brett Keisel, and the Steelers had their second championship in four seasons. Holmes was named the game's MVP after catching nine passes for 131 yards (14.6 avg.) and the game-winning touchdown reception. He caught four passes for 73 yards on the winning drive. Roethlisberger finished 21-of-30 for 256 yards with one touchdown and one interception for a passer rating of 93.2.TE Heath Miller caught five passes for 57 yards (11.4 avg.).

Defensively, Woodley recorded both Steelers' sacks, giving him two sacks in each of his four postseason games, an NFL record.



WR Santonio Holmes catches the game-winning six-yard touchdown pass from QB Ben Roethlisberger to seal the Steelers' victory in Super Bowl XLIII.

Teda With 12 Seet	mas remaining.
INDIVIDUAL S	STATISTICS
RUSHING	PIT – Parker 19-53; Moore 1-6; Roethlisberger 4-2; Russell 2-(-3), 1 TD. ARI – James 9-33; Warner 1-0; Hightower 1-0; Arrington 1-0.
PASSING	PIT — Roethlisberger 30-21-1, 256, 1 TD. ARI — Warner 43-31-1, 377, 3 TD.
RECEIVING	PIT — Holmes 9–131, 1 TD; Miller 5–57; Ward 2–43; Washington 1–11; Davis 1–6; Spaeth 1–6; Moore 1–4; Parker 1–(–2). ARI — Boldin 8–84; Fitzgerald 7–127, 2 TD; Breaston 6–71; James 4–28; Arrington 2–35; Hightower 2–13; Urban 1–18; Patrick 1–1, 1 TD.

TEAM STAT	TISTICS	
	Steelers	Cardinals
1st Downs	20 (4-12-4)	23 (2-20-1)
3rd Downs	4-10 (40%)	3-8 (38%)
4th Downs	0-0 (0%)	0-0 (0%)
Total Net Yards	292	407
Plays-Avg.	58-5.0	57-7.1
Rushing Yards	58	33
Rush AttAvg.	26-2.2	12-2.8
Passing Yards	234	374
Sacks	2-3	2-22
AttCompInt.	30-21-1	43-31-1
Punts-Avg.	3-46.3	5-36.0
Penalties	7-56	11-106
Fumbles-Lost	0-0	2-1
Time of Poss.	33:01	26:59

GAME SUMMA	RY				
	1	2	3	4	F
STEELERS	3	14	3	7	27
Cardinals	0	7	0	16	23

TEAM	Q	TIME	PLAY	DRIVE	SCORE
PIT	1	9:45	Reed 18 FG	9-71; 5:15	3-0
PIT	2	14:01	Russell 1 run (Reed kick)	11-69; 7:12	10-0
ARI	2	8:34	Patrick 1 pass from Warner (Rackers kick)	9-83; 5:27	10-7
PIT	2	0:00	Harrison 100 interception return (Reed kick)	—;—	17-7
PIT	3	2:11	Reed 21 FG	16-79; 8:39	20-7
ARI	4	7:33	Fitzgerald 1 pass from Warner (Rackers kick)	8-87; 3:57	20-14
ARI	4	2:58	Safety (Hartwig Holding in End Zone)	—;—	20-16
ARI	4	2:37	Fitzgerald 64 pass from Warner (Rackers kick)	2-64; 0:21	20-23
PIT	4	0:35	Holmes 6 pass from Roethlisberger (Reed kick)	8-78: 2:02	27-23





Green Bay 31 Pittsburgh 25



ARLINGTON —The Steelers could not overcome an early 18-point deficit and fell short in their quest for their seventh Super Bowl victory, losing to the Green Bay Packers 31-25 in Super Bowl XLV.

The Packers struck first when QB Aaron Rodgers found WR Jordy Nelson for a 29-yard touchdown pass late in the first quarter to give Green Bay the 7-0 lead. Only 24 seconds later, Steelers' QB Ben Roethlisberger was picked off by S Nick Collins, who returned it 37 yards for a touchdown to give the Packers a 14-0 lead at the end of the first quarter.

The Steelers got on the board early in the second quarter when K Shaun Suisham connected from 33 yards to cut the Packers' lead to 14-3. On the Steelers' next possession, Roethlisberger was picked off again. On the Packers' ensuing drive, Rodgers found WR Greg Jennings for a 21-yard touchdown to put Green Bay ahead 21-3.

The Steelers though would cut the lead to 21–10 when WR Hines Ward caught an eight-yard touchdown pass from Roethlisberger late in the first half. Ward finished the game with seven catches for 78 yards and one touchdown.

Pittsburgh cut the lead to 21–17 in the third quarter when RB Rashard Mendenhall scored from eight yards. Mendenhall finished with a game-high 63 yards rushing and one touchdown.


The Steelers' defense forced the Packers to punt on every third-quarter possession, and the offense looked to take the lead. However, on the first play of the fourth quarter, Mendenhall fumbled, the Packers marched down the field, and Rodgers found Jennings again, this time for an eight-yard score, increasing their lead to 28-17.

The Steelers, however, responded on their ensuing posession as Roethlisberger found WR Mike Wallace for a 25-yard touchdown pass, and with a two-point conversion, the Steelers were only down 28-25.

INDIVIDUAL S	TATISTICS
RUSHING	PIT – Mendenhall 14-63, 1TD; Roethlisberger 4-31; Redman 2-19; Moore 3-13. GB – Starks 11-52; Rodgers 2-(-1).
PASSING	PIT — Roethlisberger 40-25-2, 263, 2 TD. GB — Rodgers 39-24-0, 304, 3 TD.
RECEIVING	PIT – Wallace 9-89, 1TD; Ward 7-78, 1TD; Randle El 2-50; Sanders 2-17; Miller 2-12; Spaeth 1-9; Mendenhall 1-7; Brown 1-1. GB – Nelson 9-140, 1TD; Jones 5-50; Jennings 4-64, 2TD; Driver 2-28; Jackson 1-14; Quarless 1-5; Hall 1-2; Crabtree 1-1.

TEAM STAT	ristics	
	Steelers	Cardinals
1st Downs	19 (8-11-0)	15 (4-11-0)
3rd Downs	7-13 (54%)	6-13 (46%)
4th Downs	0-1 (0%)	0-0 (0%)
Total Net Yards	387	338
Plays-Avg.	64-6.0	55-6.1
Rushing Yards	126	50
Rush AttAvg.	23-5.5	13-3.8
Passing Yards	261	288
AttCompInt.	40-25-2	39-24-0
Sacks By	3-16	1-2
Punts-Avg.	3-51.0	6-40.5
Penalties	6-55	7-67
Fumbles-Lost	1-1	1-0
Time of Poss.	33:25	26:35

On the Packers' next drive, K Mason Crosby connected from 23 yards out to give Green Bay a six-point lead. The Steelers still had time, taking over with two minutes left in the game, but they failed to convert a fourth-and-five from their own 33-yard line.



WR Santonio Holmes catches the game-winning six-yard touchdown pass from QB Ben Roethlisberger to seal the Steelers' victory in Super Bowl XLIII.

GAME SUMMARY							
	1	2	3	4	F		
STEELERS	0	10	7	8	25		
Packers	14	7	0	10	31		

TEAM	Q	TIME	PLAY	DRIVE	SCORE
GB	1	3:44	Nelson 29 pass from Rodgers (Crosby kick)	9-80; 4:33	0-7
GB	1	3:20	Collins 37 interception return (Crosby kick)	—;—	0-14
PIT	2	11:08	Suisham 33 FG	13-49; 7:12	3-14
GB	2	2:24	Jennings 21 pass from Rodgers (Crosby kick)	4-53; 2:04	3-21
PIT	2	0:39	Ward 8 pass from Roethlisberger (Suisham kick)	7-77; 1:45	10-21
PIT	3	10:19	Mendenhall 8 run (Suisham kick)	5-50; 2:20	17-21
GB	4	11:57	Jennings 8 pass from Rodgers (Crosby kick)	8-55; 2:53	17-28
PIT	4	7:34	Wallace 25 pass from Roethlisberger (Suisham kick)	7-66; 4:23	25-28
GB	4	2:07	Crosby 23 FG	10-70; 5:27	25-31



POS	TSEASON EXPERIENCE A	AS STEELERS (19)
Games	Player(s)	Name
21	1	QB Ben Roethlisberger
7	4	G David DeCastro
		C Maurkice Pouncey
		DE Stephon Tuitt
		LB Vince Williams
6	3	P Jordan Berry
		K Chris Boswell
		OT Alejandro Villanueva
5	1	DE Cameron Heyward
4	1	S Sean Davis
3	1	S Jordan Dangerfield
1	8	DE Tyson Alualu
		LS Kameron Canaday
		CB Joe Haden
		CB Mike Hilton
		TE Vance McDonald
		WR JuJu Smith-Schuster
		CB Cameron Sutton
		LB T.J. Watt

POSTSEASON EXPERIENCE ON OTHER NEL TEAMS (7)

Games Player(s)		Name			
6	1	CB Steven Nelson (Kansas City)			
4	3	TE Eric Ebron (Indianapolis, Detroit)			
		LB Jayrone Elliott (Green Bay)			
		LB Cassius Marsh (Seattle)			
3	2	TE Vance McDonald (San Francisco)			
		DL Chris Wormley (Baltimore)			
2	2	FB Derek Watt (L.A. Chargers)			
		LB Avery Williamson (Tennessee)			

NO POSTSEASON EXPERIENCE (27)

LB Olasunkanmi Adeniyi, LB Marcus Allen, S Antoine Brooks Jr., DL Isaiah Buggs, WR Chase Claypool, RB James Conner, DL Carlos Davis, QB Joshua Dobbs, OL Kevin Dotson, S Terrell Edmunds, S Minkah Fitzpatrick, C J.C. Hassenauer, T Jerald Hawkins, LB Alex Highsmith, OL Danny Isidora, WR Diontae Johnson, CB Justin Layne, WR Ray-Ray McCloud, RB Anthony McFarland Jr., DL Henry Mondeaux, OL Chukwuma Okorafor, CB James Pierre, QB Mason Rudolph, RB Jaylen Samuels, LB Tegray Scales, RB Benny Snell Jr., WR James Washington

	SUPER BOWL EXPERIENCE (1)							
Games	Player(s)	Name						
3	1	QB Ben Roethlisberger						

NOTES

- C Maurkice Pouncey (ankle) missed Super Bowl XLV and the 2011 AFC Wild Card Game, and he was on the team's Reserve/Injured List for the 2015 postseason (leg).
- OT **Jerald Hawkins** (shoulder) was on the team's Reserve/Injured List for the 2016 postseason.
- DE **Cameron Heyward** (pectoral) was on the team's Reserve/Injured List for the 2016
- RB **James Conner** was inactive for the 2017 postseason game against the Jaguars.
- S **Jordan Dangerfield** was on the practice squad for the 2017 postseason.

PLAYOFF BERTHS SINCE 1970 AFL-NFL MERGER					
Rank	Team	Berths			
1.	Pittsburgh	30			
2.	Dallas	28			
	Minnesota	28			
4.	New England	26			
5.	San Francisco	25			
6.	Miami	23			
	Balt./Ind. Colts	23			
8.	Denver	22			

וען	DIVISION TITLES SINCE 1970 AFL-NFL MERGER						
Rank	Team	Titles					
1.	Pittsburgh	23					
2.	New England	20					
	San Francisco	20					
4.	Dallas	19					
5.	Minnesota	18					
6.	Balt./Ind. Colts	15					
	Denver	15					
	Green Bay	15					
9.	Miami	14					
10.	Oakland	13					

PUS	PUSTSEASUN WINS SINCE 1970 AFL-NFL MERGER						
Rank	Team	Wins					
1.	New England	37					
2.	Pittsburgh	36					
3.	Dallas	33					
4.	San Francisco	32					
5.	Denver	23					
	Green Bay	23					
7.	Oakland	22					
8.	Miami	20					
	N.Y. Giants	20					
	Washington	20					



				STEELERS IN	THE POSTSEASO	N (36-25)		
Year	Record	Game	Date	Opponent	Attendance	Steelers	Opponent	Result
1947	8-4	Eastern Division Playoff	12/21/47	Philadelphia	35,729	0	21	L
1962	9-5	Playoff Bowl	1/6/63	Detroit	36,284	10	17	L
1972*	11-3	AFC Divisional Playoff	12/23/72	Oakland	50,327	13	7	W
		AFC Championship	12/31/72	Miami	50,845	17	21	L
1973	10-4	AFC Divisional Playoff	12/22/73	at Oakland	52,646	14	33	L
1974*+	10-3-1	AFC Divisional Playoff	12/22/74	Buffalo	49,841	32	14	W
		AFC Championship	12/29/74	at Oakland	53,800	24	13	W
		Super Bowl IX	1/12/75	Minnesota	80,997	16	6	W
1975*+	12-2	AFC Divisional Playoff	12/27/75	Baltimore	49,557	28	10	W
		AFC Championship	1/4/76	Oakland	50,609	16	10	W
		Super Bowl X	1/18/76	Dallas	80,187	21	17	W
1976*	10-4	AFC Divisional Playoff	12/19/76	at Baltimore	59,296	40	14	W
1570	10 1	AFC Championship	12/26/76	at Oakland	53,821	7	24	1
 1977*	9-5	AFC Divisional Playoff	12/24/77	at Denver	75,059	21	34	1
1978*+	14-2	AFC Divisional Playoff	12/30/78	Denver	50,230	33	10	W
1770 1	IT Z	AFC Championship	1/7/79	Houston	50,725	34	5	W
		Super Bowl XIII	1/21/79	Dallas	79,484	35	31	W
1979*+	12-4	AFC Divisional Playoff	12/30/79	Miami	50,214	34	14	W
12/2 T	12-4	AFC Championship	1/6/80	Houston	50,475	27	13	W
		Super Bowl XIV	1/20/80	L.A. Rams		31	19	W
1002	()	<u> </u>	-		103,985			VV
1982 1983*	6-3	AFC Wild Card	1/9/83	San Diego	53,546	28	31	L
	10-6	AFC Divisional Playoff	1/1/84	at L.A. Raiders	90,380	10	38	L NA/
1984*	9-7	AFC Divisional Playoff	12/30/84	at Denver	74,981	24	17	W
1000	0.7	AFC Championship	1/6/85	at Miami	76,029	28	45	L
1989	9-7	AFC Wild Card Game	12/31/89	at Houston	58,306	26	23	W, OT
		AFC Divisional Playoff	1/7/90	at Denver	75,868	23	24	L
1992*	11-5	AFC Divisional Playoff	1/9/93	Buffalo	60,407	3	24	L
1993	9-7	AFC Wild Card Game	1/8/94	at Kansas City	75,868	24	27	L, OT
1994*	12-4	AFC Divisional Playoff	1/7/95	Cleveland	58,185	29	9	W
		AFC Championship	1/15/95	San Diego	61,545	13	17	L
1995*+	11-5	AFC Divisional Playoff	1/6/96	Buffalo	50,072	40	21	W
		AFC Championship	1/14/96	Indianapolis	61,062	20	16	W
		Super Bowl XXX	1/28/96	Dallas	76,347	17	27	L
1996*	10-6	AFC Wild Card Game	12/29/96	Indianapolis	58,078	42	14	W
		AFC Divisional Playoff	1/5/97	at New England	60,188	3	28	L
1997*	11-5	AFC Divisional Playoff	1/3/98	New England	61,228	7	6	W
		AFC Championship	1/11/98	Denver	61,382	21	24	L
2001*	13-3	AFC Divisional Playoff	1/20/02	Baltimore	63,976	27	10	W
		AFC Championship	1/27/02	New England	64,704	17	24	L
2002#	10-5-1	AFC Wild Card Game	1/5/03	Cleveland	62,595	36	33	W
		AFC Divisional Playoff	1/11/03	at Tennessee	68,809	31	34	L, OT
2004#	15-1	AFC Divisional Playoff	1/15/05	N.Y. Jets	64,915	20	17	W, OT
		AFC Championship	1/23/05	New England	65,242	27	41	L
2005+	11-5	AFC Wild Card Game	1/8/06	at Cincinnati	65,870	31	17	W
		AFC Divisional Playoff	1/15/06	at Indianapolis	57,449	21	18	W
		AFC Championship Game	1/22/06	at Denver	76,174	34	17	W
		Super Bowl XL	2/5/06	Seattle	68,206	21	10	W
2007#	10-6	AFC Wild Card Game	1/5/08	Jacksonville	63,629	29	31	L
2008#+	12-4	AFC Divisional Playoff	1/11/09	San Diego	63,899	35	24	W
		AFC Championship Game	1/18/09	Baltimore	65,350	23	14	W
		Super Bowl XLIII	2/1/09	Arizona	70,774	27	23	W
				1				





Year	Record	Game	Date	Opponent	Attendance	Steelers	Opponent	Result
2010#	12-4	AFC Divisional Playoff	1/15/11	Baltimore	64,879	31	24	
		AFC Championship Game	1/23/11	New York Jets	66,662	24	19	
		Super Bowl XLV	2/6/11	Green Bay	103,219	25	31	
2011	12-4	AFC Wild Card Game	1/8/12	at Denver	75,970	23	29	L, OT
2014#	11-5	AFC Wild Card Game	1/3/15	Baltimore	62,780	17	30	
2015	10-6	AFC Wild Card Game	1/9/16	at Cincinnati	63,257	18	16	W
		AFC Divisional Playoff	1/17/16	at Denver	79,956	23	16	
2016#	11-5	AFC Wild Card Game	1/8/17	Miami	66,726	30	12	W
		AFC Divisional Playoff	1/15/17	at Kansas City	75,678	18	16	W
		AFC Championship Game	1/22/17	at New England	66,829	36	17	L
2017#	13-3	AFC Divisional Playoff	1/14/18	Jacksonville	64,524	42	45	L

y @Steelers
 y @SteelersPRDept
 f /Steelers
 Q @Steelers
 ♣ @Steelers



MOST GAMES			
Rank	No.	Name	
1.	21	Ben Roethlisberger (2004–17)	
2.	19	Mel Blount (1972–83)	
	19	Terry Bradshaw (1972–82)	
	19	Franco Harris (1972-83)	
5.	18	Larry Brown (1972-83)	
	18	Hines Ward (2001-11)	
	18	James Harrison (2002, 2004-12, 2014-16)	
		MOST POINTS (CAREER)	
Rank	No.	Name	
1.	102	Franco Harris (1972-83)	
2.	85	Jeff Reed (2003-10)	
3.	81	Roy Gerela (1972–78)	
4.	72	John Stallworth (1974–84)	
5.	68	Gary Anderson (1982-94)	
		MOST POINTS (GAME)	
Rank	No.	Name	
1.	18	Chris Boswell (1-15-17 at Kansas City)	
2.	16	Norm Johnson (1–6–96 vs. Buffalo)	
3.	14	Gary Anderson (12–31–89 at Houston)	
		MOST TOUCHDOWNS (CAREER)	
Rank	No.	Name	
1.	17	Franco Harris (1972-83)	
2.	12	John Stallworth (1974–84)	
3.	10	Hines Ward (2001–11)	
4.	9	Lynn Swann (1974-82)	
1.	9	Jerome Bettis (1996-05)	
		MOST TOUCHDOWNS (GAME)	
Rank	No.	Name	
1.	3	Franco Harris (12–22–74 vs. Buffalo)	
		20 times, last by Le'Veon Bell and Antonio Brown (1-14-18 vs.	
2.	2	Jacksonville)	
		MOST FIELD GOALS (CAREER)	
Rank	No.	Name	
1.	16	Jeff Reed (2003–10)	
2.	15	Roy Gerela (1972-78)	
۷.	15	Gary Anderson (1982–94)	
	15	Chris Boswell (2015-17)	
	15	MOST FIELD GOALS (GAME)	
Dank	No		
Rank	No.	Name Chris Populal (1, 15, 17 at Kansas City)	
1. 2.	4	Chris Boswell (1–15–17 at Kansas City) Chris Boswell (1–9–16 at Cincinnati)	
۷.	4	Norm Johnson (1–6–1996 vs. Buffalo)	
	4		
		Gary Anderson (12/31/1989 at Houston)	
		CONSECTUIVE FIELD GOALS (CAREER)	
Rank	No.	Name	
1.	15	Chris Boswell (1–9–16 at Cincinnati through 1–15–17 at Kansas	
		City)	

		LONGEST FIELD GOAL
Rank	No.	Name
1.	50	Gary Anderson (12–31–89 at Houston)
	50	Norm Johnson (12–29–96 vs. Indianapolis)
3.	48	Gary Anderson (12–31–89 at Houston)
4.	47	Jeff Reed (1-22-06 at Denver)
	47	Shaun Suisham (1–3–15 vs. Baltimore)
	47	Chris Boswell (1–17–16 at Denver)
7.	46	Norm Johnson (1–28–96 vs. Dallas)
	46	Kris Brown (1–20–02 vs. Baltimore)
	46	Jeff Reed (1–18–09 vs. Baltimore)
	MOST	FIELD GOAL ATTEMPTS (CAREER)
Rank	No.	Name
1.	26	Roy Gerela (1972-78)
2.	19	Gary Anderson (1982–94)
3.	18	Jeff Reed (2002–10)
4.	15	Chris Boswell (2015-16)
	MOS	T FIELD GOAL ATTEMPTS (GAME)
Rank	No.	Name
1.	6	Chris Boswell (1-15-17 at Kansas City)
2.	4	7 times, last time by Chris Boswell (1-9-16 at Cincinnati)
9.	3	10 times, last time by Chris Boswell (1-17-16 at Denver)
	MOS	T EXTRA POINTS MADE (CAREER)
Rank	No.	Name
1.	37	Jeff Reed (2003-10)
2.	36	Roy Gerela (1972-78)
	M 0	IST EXTRA POINTS MADE (GAME)
Rank	No.	Name
1.	6	Chris Boswell (1-14-18 vs. Jacksonville)
2.	5	Roy Gerela (1-21-79 vs. Dallas)
	5	Jeff Reed (1-11-09 vs. San Diego)
4.	4	11 times, last time by Shaun Suisham (1-15-11 vs. Baltimore)
	MOST E	XTRA POINTS ATTEMPTED (CAREER)
Rank	No.	Name
	42	Roy Gerela (1971-78)
1.	42	noy dereid (1571-76)
	37	Jeff Reed (2002-2010)
2.		
2.	37 23	Jeff Reed (2002–2010)
2.	37 23	Jeff Reed (2002-2010) Gary Anderson (1982-94)
2. 3. Rank	37 23 MOST	Jeff Reed (2002-2010) Gary Anderson (1982-94) EXTRA POINTS ATTEMPTED (GAME)
2. 3. Rank 1.	37 23 MOST No.	Jeff Reed (2002-2010) Gary Anderson (1982-94) EXTRA POINTS ATTEMPTED (GAME) Name
2. 3. Rank 1.	37 23 MOST No. 6	Jeff Reed (2002-2010) Gary Anderson (1982-94) EXTRA POINTS ATTEMPTED (GAME) Name Chris Boswell (1-14-18 vs. Jacksonville)
2. 3. Rank 1.	37 23 MOST No. 6	Jeff Reed (2002-2010) Gary Anderson (1982-94) EXTRA POINTS ATTEMPTED (GAME) Name Chris Boswell (1-14-18 vs. Jacksonville) Roy Gerela (1-21-79 vs. Dallas)
1. 2. 3. Rank 1. 2. 5.	37 23 MOST No. 6 5	Jeff Reed (2002-2010) Gary Anderson (1982-94) EXTRA POINTS ATTEMPTED (GAME) Name Chris Boswell (1-14-18 vs. Jacksonville) Roy Gerela (1-21-79 vs. Dallas) Matt Bahr (12-30-79 vs. Miami)
2. 3. Rank 1. 2.	37 23 MOST No. 6 5 5 5	Jeff Reed (2002-2010) Gary Anderson (1982-94) EXTRA POINTS ATTEMPTED (GAME) Name Chris Boswell (1-14-18 vs. Jacksonville) Roy Gerela (1-21-79 vs. Dallas) Matt Bahr (12-30-79 vs. Miami) Jeff Reed (1-11-09 vs. San Diego)
2. 3. Rank 1. 2.	37 23 MOST No. 6 5 5 5	Jeff Reed (2002-2010) Gary Anderson (1982-94) EXTRA POINTS ATTEMPTED (GAME) Name Chris Boswell (1-14-18 vs. Jacksonville) Roy Gerela (1-21-79 vs. Dallas) Matt Bahr (12-30-79 vs. Miami) Jeff Reed (1-11-09 vs. San Diego) 14 times, last time by Chris Boswell (1-8-17 vs. Miami)
2. 3. Rank 1. 2. 5.	37 23 MOST No. 6 5 5 5	Jeff Reed (2002-2010) Gary Anderson (1982-94) EXTRA POINTS ATTEMPTED (GAME) Name Chris Boswell (1-14-18 vs. Jacksonville) Roy Gerela (1-21-79 vs. Dallas) Matt Bahr (12-30-79 vs. Miami) Jeff Reed (1-11-09 vs. San Diego) 14 times, last time by Chris Boswell (1-8-17 vs. Miami) //OST RUSHING YARDS (CAREER)
2. 3. Rank 1. 2. S. Rank 1.	37 23 MOST No. 6 5 5 5 4	Jeff Reed (2002-2010) Gary Anderson (1982-94) EXTRA POINTS ATTEMPTED (GAME) Name Chris Boswell (1-14-18 vs. Jacksonville) Roy Gerela (1-21-79 vs. Dallas) Matt Bahr (12-30-79 vs. Miami) Jeff Reed (1-11-09 vs. San Diego) 14 times, last time by Chris Boswell (1-8-17 vs. Miami) MOST RUSHING YARDS (CAREER) Name
2. 3. Rank 1. 2. 5. Rank 1. 2. 2.	37 23 MOST No. 6 5 5 5 4 No. 1,556	Jeff Reed (2002-2010) Gary Anderson (1982-94) EXTRA POINTS ATTEMPTED (GAME) Name Chris Boswell (1-14-18 vs. Jacksonville) Roy Gerela (1-21-79 vs. Dallas) Matt Bahr (12-30-79 vs. Miami) Jeff Reed (1-11-09 vs. San Diego) 14 times, last time by Chris Boswell (1-8-17 vs. Miami) //OST RUSHING YARDS (CAREER) Name Franco Harris (1972-83)
2. 3. Rank 1. 2.	37 23 MOST No. 6 5 5 5 4 No. 1,556 674	Jeff Reed (2002-2010) Gary Anderson (1982-94) EXTRA POINTS ATTEMPTED (GAME) Name Chris Boswell (1-14-18 vs. Jacksonville) Roy Gerela (1-21-79 vs. Dallas) Matt Bahr (12-30-79 vs. Miami) Jeff Reed (1-11-09 vs. San Diego) 14 times, last time by Chris Boswell (1-8-17 vs. Miami) //OST RUSHING YARDS (CAREER) Name Franco Harris (1972-83) Jerome Bettis (1996-05)



MOST RUSHING YARDS (GAME)				
Rank	No.	Name		
1.	170	Le'Veon Bell (1-15-17 at Kansas City)		
2.	167	Le'Veon Bell (1-8-17 vs. Miami)		
3.	158	Franco Harris (1–12–75 vs. Minnesota)		
4.	153	Franco Harris (12-27-75 vs. Baltimore)		
5.	146	Willie Parker (1-11-09 vs. San Diego)		
6.	133	Barry Foster (1-7-95 vs. Cleveland)		
7.	132	Franco Harris (12–19–76 at Baltimore)		
8.	121	Rashard Mendenhall (1–23–11 vs. N.Y. Jets)		
	121	Isaac Redman (1-8-12 at Denver)		
10.	120	Merril Hoge (1-7-90 at Denver)		
	MOST RUSHING ATTEMPTS (CARFER)			

	MO!	ST RUSHING ATTEMPTS (CAREER)
Rank	No.	Name
1.	400	Franco Harris (1972-83)
2.	199	Jerome Bettis (1996-05)
3.	141	Rocky Bleier (1972-79)
4.	127	Willie Parker (2005–08)
5.	81	Le'Veon Bell (2016-17)

MOST RUSHING ATTEMPTS (GAME)			
Rank	No.	Name	
1.	34	Franco Harris (1-12-75 vs. Minnesota)	
2.	30	Le'Veon Bell (1-15-17 at Kansas City)	
3.	29	Le'Veon Bell (1-8-17 vs. Miami)	
	29	Franco Harris (12-29-74 at Oakland)	
5.	28	Franco Harris (12-24-77 at Denver)	
6.	27	Willie Parker (1/11/09 vs. San Diego)	
	27	Franco Harris (12/27/75 vs. Baltimore)	
	27	Franco Harris (1/18/76 vs. Dallas)	
	27	Franco Harris (1/4/76 vs. Oakland)	
	27	Rashard Mendenhall (1/23/11 vs. N.Y. Jets)	
	27	Jerome Bettis (1/15/05 vs. N.Y. Jets)	

	MOST	RUSHING TOUCHDOWNS (CAREER)
Rank	No.	Name
1.	16	Franco Harris (1972–83)
2.	9	Jerome Bettis (1996-05)
3.	4	Rocky Bleier (1972-79)
	4	Bam Morris (1994-95)
	4	Kordell Stewart (1995–2001)
	4	Amos Zereoue (2001-02)
	4	Rashard Mendenhall (2010)

	MOST RUSHING TOUCHDOWNS (GAME)		
Rank	No.	Name	
1.	3	Franco Harris (12-22-74 vs. Buffalo)	
2.	2	13 times, last time by Le'Veon Bell (1–8–17 vs. Miami)	

HIGHEST AVERAGE PER RUSH (CAREER) - MIN. 20 ATT.			
Rank	No.	Name	
1.	7.13	Isaac Redman (2010–2011)	
2.	6.33	Merril Hoge (1989-93)	
3.	5.27	Terry Bradshaw (1972-82)	
4.	5.23	Le'Veon Bell (2016-17)	
5.	5.22	Kordell Stewart (1995–2001)	
6.	5.13	Frank Pollard (1982-84)	
7.	4.71	Walter Abercrombie (1982-84, 1988)	
8.	4.44	Barry Foster (1992, 1994)	
9.	4.33	Tim Worley (1989)	
10.	4.00	Reggie Harrison (1974–77)	

LUNGEST RUNS FRUM SCRIMMAGE			
Rank	No.	Name	
1.	75	Willie Parker (2-5-06 vs. Seattle)	
2.	50	Franco Harris (12–19–76 at Baltimore)	
3.	49	Merril Hoge (12-31-89 at Houston)	
4.	45	Merril Hoge (1-7-90 at Denver)	
5.	44	Martavis Bryant (1–9–16 at Cincinnati)	
6.	40	Martavis Bryant (1–17–16 at Denver)	
	40	Kordell Stewart (1-3-98 vs. New England)	
8.	38	Le'Veon Bell (1-15-17 at Kansas City)	
9.	36	Amos Zereoue (1-5-03 vs. Cleveland)	
10.	35	Rashard Mendenhall (1-3-11 vs. N.Y. Jets)	

MOST YARDS PASSING (CAREER)			
Rank	No.	Name	
1.	5,256	Ben Roethlisberger (2004-17)	
2.	3,833	Terry Bradshaw (1972-82)	
3.	1,690	Neil O'Donnell (1992-95)	
4.	744	Kordell Stewart (1995-97, 2001)	
5.	633	Tommy Maddox (2002)	
	MOOTH WARRANT COLUMN (CANADA		

		MUST YARUS PASSING (GAME)
Rank	No.	Name
1.	469	Ben Roethlisberger (1-14-18 vs. Jacksonville)
2.	367	Tommy Maddox (1–5–03 vs. Cleveland)
3.	349	Neil O'Donnell (1-15-95 vs. San Diego)
4.	339	Ben Roethlisberger (1-17-16 at Denver)
5.	337	Ben Roethlisberger (1–5–08 vs. Jacksonville)
6.	334	Ben Roethlisberger (1–3–15 vs. Baltimore)
7.	325	Terry Bradshaw (1–9–83 vs. San Diego)
8.	318	Terry Bradshaw (1-21-79 vs. Dallas)
9.	314	Ben Roethlisberger (1–22–17 at New England)
10.	312	Mark Malone (1-6-85 at Miami)
	3.400	OT DACCING ATTEMPT (CAREED)

	MUSI PASSING ATTEMPTS (CAREER)		
Rank	No.	Name	
1.	676	Ben Roethlisberger (2004-17)	
2.	456	Terry Bradshaw (1972-82)	
3.	273	Neil O'Donnell (1992-95)	
4.	142	Kordell Stewart (1995–2001)	
5.	89	Tommy Maddox (2002)	

www.steelers.com
y @Steelers
 y @SteelersPRDept
 f /Steelers
 @ @Steelers
 ♣ @Steelers



anl-		DST PASSING ATTEMPTS (GAME)
Rank	No. 58	Name Pan Poethlicherger (1 14 19 vs. Jacksonville)
<u>1.</u> 2.	58	Ben Roethlisberger (1–14–18 vs. Jacksonville)
		Neil O'Donnell (1-15-95 vs. San Diego)
3.	49	Neil O'Donnell (1-28-96 vs. Dallas)
4. -	48	Tommy Maddox (1-5-03 vs. Cleveland)
5.	47	Ben Roethlisberger (1-22-17 at New England)
б. 7	45	Ben Roethlisberger (1-3-15 vs. Baltimore)
7.	42	Ben Roethlisberger (1-5-08 vs. Jacksonville)
	42	Kordell Stewart (1-27-02 vs. New England)
10	42	Neil O'Donnell (1-8-94 at Kansas City)
10.	41	Tommy Maddox (1-11-03 at Tennessee)
	41	Neil O'Donnell (1–14–96 vs. Indianapolis)
	MU	ST PASSES COMPLETED (CAREER)
Rank	No.	Name
1.	422	Ben Roethlisberger (2004–17)
2.	261	Terry Bradshaw (1972–82)
3.	158	Neil O'Donnell (1992-95)
4.	69	Kordell Stewart (1995–2001)
5.	51	Tommy Maddox (2002)
	M	OST PASSES COMPLETED (GAME)
Rank	No.	Name
1.	37	Ben Roethlisberger (1–14–18 vs. Jacksonville)
2.	32	Neil O'Donnell (1-15-95 vs. San Diego)
3.	31	Ben Roethlisberger (1–22–17 at New England)
	31	Ben Roethlisberger (1-3-14 vs. Baltimore)
5.	30	Tommy Maddox (1–5–03 vs. Cleveland)
	29	Ben Roethlisberger (1–5–08 vs. Jacksonville)
7.	28	Neil O'Donnell (1–28–96 vs. Dallas)
•	28	Terry Bradshaw (1–9–83 vs. Dan Diego
).	25	Ben Roethlisberger (2-6-11 vs. Green Bay)
· ·	25	Neil O'Donnell (1–14–96 vs. Indianapolis)
		OST CONSECUTIVE COMPLETIONS
Dank		
Rank 1.	No.	Name Pag Postblicherger (1 14 10 vs. Jacksonville)
l.	_	Ben Roethlisberger (1–14–18 vs. Jacksonville)
)	14	Terry Bradshaw (1–9–83 vs. San Diego)
3.	13	Ben Roethlisberger (1-22-17 at New England)
		LONGEST PASS COMPLETIONS
Rank	No.	Name
1.	76t	Terry Bradshaw to Frank Lewis (12–19–76 at Baltimore)
<u>)</u> .	75t	Terry Bradshaw to John Stallworth (1–21–79 vs. Dallas)
3.	73t	Terry Bradshaw to John Stallworth (1–20–80 vs. L.A. Rams)
1.	65t	Ben Roethlisberger to Santonio Holmes (1–18–09 vs. Baltimore)
	65t	Mark Malone to John Stallworth (1-6-85 at Miami)
5 .	64t	Terry Bradshaw to Lynn Swann (1–18–76 vs. Dallas)
7.	62t	Ben Roethlisberger to Antonio Brown (1–8–17 vs. Miami)
8.	60	Terry Bradshaw to Franco Harris (12–23–72 vs Oakland)
Э.	58	Clif Stout to John Stallworth (1–20–80 at L.A. Raiders)
10.	47	Terry Bradshaw to Lynn Swann (1–20–80 vs. L.A. Rams)

		MPLETION PCT. (CAREER) - MIN. 50 ATT.
Rank	No.	Name
1.	62.4%	Ben Roethlisberger (422-676, 2004-17)
2.	58.0%	Mike Tomczak (29–50, 1994–97)
3.	57.9%	Neil O'Donnell (133-232, 1992-95)
4.	57.3%	Tommy Maddox (51–89, 2002)
5.	57.2%	Terry Bradshaw (261–456, 1972–82)
HIC	SHEST C	OMPLETION PCT. (GAME) - MIN. 15 ATT.
Rank	No.	Name
1.	77.8%	Terry Bradshaw (14-18, 12-19-76 at Baltimore)
2.	73.7%	Ben Roethlisberger (14–19, 1–8–06 at Cincinnati)
3.	72.4%	Ben Roethlisberger (21-29, 1-22-06 at Denver)
4.	72.2%	Ben Roethlisberger (13-18, 1-8-17 vs. Miami)
5.	71.8%	Terry Bradshaw (28-39, 1-9-83 vs. San Diego)
6.	70.0%	Ben Roethlisberger (21–30, 2–1–09 vs. Arizona)
7.	69.6%	Neil O'Donnell (16-23, 1-7-95 vs. Cleveland)
8.	69.0%	Ben Roethlisberger (29-42, 1-5-08 vs. Jacksonville)
9.	68.9%	Ben Roethlisberger (31-45, 1-3-15 vs. Baltimore)
10.	67.7%	Terry Bradshaw (21–31, 12–30–79 vs. Miami)
	MOS	T TOUCHDOWN PASSES (CAREER)
Rank	No.	Name
1.	30	Ben Roethlisberger (2004–17)
1.	30	Terry Bradshaw (1972–82)
3.	9	Neil O'Donnell (1992-95)
4.	5	Tommy Maddox (2002)
5.	4	Mark Malone (1983-84)
J.		ST TOUCHDOWN PASSES (GAME)
Rank	No.	Name
	5	Ben Roethlisberger (1-14-18 vs. Jacksonville)
1.	4	
2.	3	Terry Bradshaw (1–21–79 vs. Dallas) Terry Bradshaw (12–19–76 at Baltimore)
3.	3	Mark Malone (1–6–85 at Miami)
	3	,
		Neil O'Donnell (1–8–94 at Kansas City) Tommy Maddox (1–5–03 vs. Cleveland)
	3	, , , , , , , , , , , , , , , , , , , ,
		Ben Roethlisberger (1–8–06 at Cincinnati)
		PASSES INTERCEPTED (CAREER)
Rank	No.	Name
1.	26	Terry Bradshaw (1972–82)
2.	24	Ben Roethlisberger (2004–16)
3.	8	Kordell Stewart (1995-2001)
	8	Neil O'Donnell (1992-95)
	4	Mike Tomczak (1994, 1996–97)
5.		TO THE PARTY OF TH
5.	MOS	ST PASSES INTERCEPTED (GAME)
5. Rank	MOS No.	Name









		MOST RECEPTIONS (CAREER)
Rank	No.	Name
1.	88	Hines Ward (2001-11)
2.	57	John Stallworth (1974–84)
3.	51	Antonio Brown (2010-17)
	51	Franco Harris (1972-83)
5.	49	Heath Miller (2005-15)
6.	48	Lynn Swann (1974-82)
7.	43	Ernie Mills (1992–96)
8.	31	Andre Hastings (1993–96)
9.	27	Antwaan Randle El (2002, 2004-05, 2010)
10.	26	Yancey Thigpen (1992-97)
		MOST RECEPTIONS (GAME)
Rank	No.	Name
1.	11	Franco Harris (1–9–83 vs.San Diego)
1.	11	Hines Ward (1–5–03 vs. Cleveland)
2	10	Vance McDonald (1–14–18 vs. Jacksonville)
3.	10	John Stallworth (12–30–78 vs. Denver)
	10	Andre Hastings (1–28–96 vs. Dallas)
	10	Hines Ward (1-15-05 vs. N.Y. Jets)
^	10	Hines Ward (1–5–08 vs. Jacksonville)
8.	9	Le'Veon Bell (1–14–18 vs. Jacksonville)
	9	Santonio Holmes (2–1–09 vs. Arizona)
	9	Mike Wallace (2-6-11 vs. Green Bay)
	9	Antonio Brown (1-3-15 vs. Baltimore)
	9	Martavis Bryant (1–17–16 at Denver)
	MC	OST YARDS RECEIVING (CAREER)
Rank	No.	Name
1.	1,181	Hines Ward (2001–11)
2.	1,054	John Stallworth (1974–84)
3.	907	Lynn Swann (1974-82)
4.	837	Antonio Brown (2010-17)
5.	587	Heath Miller (2005-15)
	587	Ernie Mills (1992-96)
7.	504	Franco Harris (1972-83)
8.	378	Plaxico Burress (2001–04)
9.	365	Antwaan Randle El (2002, 2004-05, 2010)
10.	352	Yancey Thigpen (1992-97)
		OST YARDS RECEIVING (GAME)
Rank	No.	Name
1.	161	Lynn Swann (1–18–76 vs. Dallas)
2.	156	John Stallworth (12–30–78 vs. Denver)
3.	154	Martavis Bryant (1-17-16 at Denver)
4.	135	Hines Ward (1–5–08 vs. Jacksonville)
5.	132	Antonio Brown (1-14-18 vs. Jacksonville)
6.	131	Santonio Holmes (2–1–09 vs. Arizona)
7.	124	Antonio Brown (1-8-17 vs. Miami)
	124	Lynn Swann (1-21-79 vs. Dallas)
9.	123	Hines Ward (2-5-06 vs. Seattle)
10	1434	11 1 C 11 11 (4 20 00 1 A 1 D)

Rank No. Name
1. 12 John Stallworth (1974-84) 2. 10 Hines Ward (2001-11) 3. 9 Lynn Swann (1974-82) 4. 4 Antonio Brown (2010-17) 4 Heath Miller (2005-15) 6. 3 Martavis Bryant (2014-15, '17) 3 Santonio Holmes (2007-08) 4 Plaxico Burress (2001-2004) MOST TOUCHDOWNS RECEIVING (GAME) Rank No. Name 1. 2 6 times, last time by Antonio Brown (1-14-18 vs. Jacksonville) MOST CONSECUTIVE GAMES WITH A RECEPTION Rank No. Name 1. 17 John Stallworth (12-29-74 at Oakland to 1-6-85 at Miami) 17 Hines Ward (1-20-02 vs. Baltimore — 2-6-11 vs. Green Bay) 3. 13 Lynn Swann (12-27-75 vs. Baltimore to 1-9-83 vs. San Diego) MOST PUNTS (CAREER) Rank No. Name 1. 48 Bobby Walden (1972-76) 2. 36 Josh Miller (1996-2001) 3. 26 Chris Gardocki (2004-05) 4. 25 Craig Colquitt (1978-84) 5. 22 Jordan Berry (2015-17) 6. 18 Mark Royals (1992-94) 7. 14 Mitch Berger (2008) 8. 12 Tom Rouen (2002) Jeremy Kapinos (2010-11)
2. 10 Hines Ward (2001-11) 3. 9 Lynn Swann (1974-82) 4. 4 Antonio Brown (2010-17) 6. 3 Martavis Bryant (2014-15, '17) 3 Santonio Holmes (2007-08) 3 Plaxico Burress (2001-2004) MOST TOUCHDOWNS RECEIVING (GAME) Rank No. 1. 2 6 times, last time by Antonio Brown (1-14-18 vs. Jacksonville) MOST CONSECUTIVE GAMES WITH A RECEPTION Rank No. Name 1. 17 John Stallworth (12-29-74 at Oakland to 1-6-85 at Miami) 17 Hines Ward (1-20-02 vs. Baltimore - 2-6-11 vs. Green Bay) 3. 13 Lynn Swann (12-27-75 vs. Baltimore to 1-9-83 vs. San Diego) MOST PUNTS (CAREER) Rank No. Name 1. 48 Bobby Walden (1972-76) 2. 36 Josh Miller (1996-2001) 3. 26 Chris Gardocki (2004-05) 4. 25 Craig Colquitt (1978-84) 5. 22 Jordan Berry (2015-17) 6. 18 Mark Royals
3. 9 Lynn Swann (1974-82) 4. 4 Antonio Brown (2010-17) 4. Heath Miller (2005-15) 6. 3 Martavis Bryant (2014-15, '17) 3 Santonio Holmes (2007-08) 3 Plaxico Burress (2001-2004) MOST TOUCHDOWNS RECEIVING (GAME) Rank No. 1. 2 6 times, last time by Antonio Brown (1-14-18 vs. Jacksonville) MOST CONSECUTIVE GAMES WITH A RECEPTION Rank No. Name 1. 17 John Stallworth (12-29-74 at Oakland to 1-6-85 at Miami) 17 Hines Ward (1-20-02 vs. Baltimore – 2-6-11 vs. Green Bay) 3. 13 Lynn Swann (12-27-75 vs. Baltimore to 1-9-83 vs. San Diego) MOST PUNTS (CAREER) Rank No. Name 1. 48 Bobby Walden (1972-76) 2. 36 Josh Miller (1996-2001) 3. 26 Chris Gardocki (2004-05) 4. 25 Craig Colquitt (1978-84) 5. 22 Jordan Berry (2015-17) 6. 18 Mark Royals (1992-94)
4.
4 Heath Miller (2005-15) 6. 3 Martavis Bryant (2014-15, '17) 3 Santonio Holmes (2007-08) 3 Plaxico Burress (2001-2004) MOST TOUCHDOWNS RECEIVING (GAME) Rank No. Name 1. 2 6 times, last time by Antonio Brown (1-14-18 vs. Jacksonville) MOST CONSECUTIVE GAMES WITH A RECEPTION Rank No. Name 1. 17 John Stallworth (12-29-74 at Oakland to 1-6-85 at Miami) 17 Hines Ward (1-20-02 vs. Baltimore — 2-6-11 vs. Green Bay) 3. 13 Lynn Swann (12-27-75 vs. Baltimore to 1-9-83 vs. San Diego) MOST PUNTS (CAREER) Rank No. Name 1. 48 Bobby Walden (1972-76) 2. 36 Josh Miller (1996-2001) 3. 26 Chris Gardocki (2004-05) 4. 25 Craig Colquitt (1978-84) 5. 22 Jordan Berry (2015-17) 6. 18 Mark Royals (1992-94) 7. 14 Mitch Berger (2008) 8. 12 Tom Rouen (2002) 12 Jeremy Kapinos (2010-11)
6. 3 Martavis Bryant (2014–15, ′17) 3 Santonio Holmes (2007–08) 3 Plaxico Burress (2001–2004) MOST TOUCHDOWNS RECEIVING (GAME) Rank No. Name 1. 2 6 times, last time by Antonio Brown (1–14–18 vs. Jacksonville) MOST CONSECUTIVE GAMES WITH A RECEPTION Rank No. Name 1. 17 John Stallworth (12–29–74 at Oakland to 1–6–85 at Miami) 17 Hines Ward (1–20–02 vs. Baltimore — 2–6–11 vs. Green Bay) 3. 13 Lynn Swann (12–27–75 vs. Baltimore to 1–9–83 vs. San Diego) MOST PUNTS (CAREER) Rank No. Name 1. 48 Bobby Walden (1972–76) 2. 36 Josh Miller (1996–2001) 3. 26 Chris Gardocki (2004–05) 4. 25 Craig Colquitt (1978–84) 5. 22 Jordan Berry (2015–17) 6. 18 Mark Royals (1992–94) 7. 14 Mitch Berger (2008) 8. 12 Tom Rouen (2002) 12 Jeremy Kapinos (2010–11)
3
MOST TOUCHDOWNS RECEIVING (GAME) Rank
Rank No. Name
Rank No. Name 1. 2 6 times, last time by Antonio Brown (1-14-18 vs. Jacksonville) MOST CONSECUTIVE GAMES WITH A RECEPTION Rank No. Name 1. 17 John Stallworth (12-29-74 at Oakland to 1-6-85 at Miami) 17 Hines Ward (1-20-02 vs. Baltimore — 2-6-11 vs. Green Bay) 3. 13 Lynn Swann (12-27-75 vs. Baltimore to 1-9-83 vs. San Diego) MOST PUNTS (CAREER) Rank No. Name 1. 48 Bobby Walden (1972-76) 2. 36 Josh Miller (1996-2001) 3. 26 Chris Gardocki (2004-05) 4. 25 Craig Colquitt (1978-84) 5. 22 Jordan Berry (2015-17) 6. 18 Mark Royals (1992-94) 7. 14 Mitch Berger (2008) 8. 12 Tom Rouen (2002) 12 Jeremy Kapinos (2010-11)
1. 2 6 times, last time by Antonio Brown (1-14-18 vs. Jacksonville) MOST CONSECUTIVE GAMES WITH A RECEPTION Rank No. Name 1. 17 John Stallworth (12-29-74 at Oakland to 1-6-85 at Miami) 17 Hines Ward (1-20-02 vs. Baltimore — 2-6-11 vs. Green Bay) 3. 13 Lynn Swann (12-27-75 vs. Baltimore to 1-9-83 vs. San Diego) MOST PUNTS (CAREER) Rank No. Name 1. 48 Bobby Walden (1972-76) 2. 36 Josh Miller (1996-2001) 3. 26 Chris Gardocki (2004-05) 4. 25 Craig Colquitt (1978-84) 5. 22 Jordan Berry (2015-17) 6. 18 Mark Royals (1992-94) 7. 14 Mitch Berger (2008) 8. 12 Tom Rouen (2002) 12 Jeremy Kapinos (2010-11)
MOST CONSECUTIVE GAMES WITH A RECEPTION Rank No. Name 1. 17 John Stallworth (12-29-74 at Oakland to 1-6-85 at Miami) 17 Hines Ward (1-20-02 vs. Baltimore — 2-6-11 vs. Green Bay) 3. 13 Lynn Swann (12-27-75 vs. Baltimore to 1-9-83 vs. San Diego) MOST PUNTS (CAREER) Rank No. Name 1. 48 Bobby Walden (1972-76) 2. 36 Josh Miller (1996-2001) 3. 26 Chris Gardocki (2004-05) 4. 25 Craig Colquitt (1978-84) 5. 22 Jordan Berry (2015-17) 6. 18 Mark Royals (1992-94) 7. 14 Mitch Berger (2008) 8. 12 Tom Rouen (2002) 12 Jeremy Kapinos (2010-11)
Rank No. Name 1. 17 John Stallworth (12-29-74 at Oakland to 1-6-85 at Miami) 17 Hines Ward (1-20-02 vs. Baltimore — 2-6-11 vs. Green Bay) 3. 13 Lynn Swann (12-27-75 vs. Baltimore to 1-9-83 vs. San Diego) MOST PUNTS (CAREER) Rank No. Name 1. 48 Bobby Walden (1972-76) 2. 36 Josh Miller (1996-2001) 3. 26 Chris Gardocki (2004-05) 4. 25 Craig Colquitt (1978-84) 5. 22 Jordan Berry (2015-17) 6. 18 Mark Royals (1992-94) 7. 14 Mitch Berger (2008) 8. 12 Tom Rouen (2002) 12 Jeremy Kapinos (2010-11)
1. 17 John Stallworth (12-29-74 at Oakland to 1-6-85 at Miami) 17 Hines Ward (1-20-02 vs. Baltimore — 2-6-11 vs. Green Bay) 3. 13 Lynn Swann (12-27-75 vs. Baltimore to 1-9-83 vs. San Diego) MOST PUNTS (CAREER) Rank No. Name 1. 48 Bobby Walden (1972-76) 2. 36 Josh Miller (1996-2001) 3. 26 Chris Gardocki (2004-05) 4. 25 Craig Colquitt (1978-84) 5. 22 Jordan Berry (2015-17) 6. 18 Mark Royals (1992-94) 7. 14 Mitch Berger (2008) 8. 12 Tom Rouen (2002) 12 Jeremy Kapinos (2010-11)
17
3. Lynn Swann (12-27-75 vs. Baltimore to 1-9-83 vs. San Diego) MOST PUNTS (CAREER) Rank No. Name 1. 48 Bobby Walden (1972-76) 2. 36 Josh Miller (1996-2001) 3. 26 Chris Gardocki (2004-05) 4. 25 Craig Colquitt (1978-84) 5. 22 Jordan Berry (2015-17) 6. 18 Mark Royals (1992-94) 7. 14 Mitch Berger (2008) 8. 12 Tom Rouen (2002) 12 Jeremy Kapinos (2010-11)
MOST PUNTS (CAREER) Rank No. Name 1. 48 Bobby Walden (1972-76) 2. 36 Josh Miller (1996-2001) 3. 26 Chris Gardocki (2004-05) 4. 25 Craig Colquitt (1978-84) 5. 22 Jordan Berry (2015-17) 6. 18 Mark Royals (1992-94) 7. 14 Mitch Berger (2008) 8. 12 Tom Rouen (2002) 12 Jeremy Kapinos (2010-11)
Rank No. Name 1. 48 Bobby Walden (1972-76) 2. 36 Josh Miller (1996-2001) 3. 26 Chris Gardocki (2004-05) 4. 25 Craig Colquitt (1978-84) 5. 22 Jordan Berry (2015-17) 6. 18 Mark Royals (1992-94) 7. 14 Mitch Berger (2008) 8. 12 Tom Rouen (2002) 12 Jeremy Kapinos (2010-11)
1. 48 Bobby Walden (1972-76) 2. 36 Josh Miller (1996-2001) 3. 26 Chris Gardocki (2004-05) 4. 25 Craig Colquitt (1978-84) 5. 22 Jordan Berry (2015-17) 6. 18 Mark Royals (1992-94) 7. 14 Mitch Berger (2008) 8. 12 Tom Rouen (2002) 12 Jeremy Kapinos (2010-11)
2. 36 Josh Miller (1996-2001) 3. 26 Chris Gardocki (2004-05) 4. 25 Craig Colquitt (1978-84) 5. 22 Jordan Berry (2015-17) 6. 18 Mark Royals (1992-94) 7. 14 Mitch Berger (2008) 8. 12 Tom Rouen (2002) 12 Jeremy Kapinos (2010-11)
3. 26 Chris Gardocki (2004-05) 4. 25 Craig Colquitt (1978-84) 5. 22 Jordan Berry (2015-17) 6. 18 Mark Royals (1992-94) 7. 14 Mitch Berger (2008) 8. 12 Tom Rouen (2002) 12 Jeremy Kapinos (2010-11)
4. 25 Craig Colquitt (1978-84) 5. 22 Jordan Berry (2015-17) 6. 18 Mark Royals (1992-94) 7. 14 Mitch Berger (2008) 8. 12 Tom Rouen (2002) 12 Jeremy Kapinos (2010-11)
5. 22 Jordan Berry (2015–17) 6. 18 Mark Royals (1992–94) 7. 14 Mitch Berger (2008) 8. 12 Tom Rouen (2002) 12 Jeremy Kapinos (2010–11)
6. 18 Mark Royals (1992-94) 7. 14 Mitch Berger (2008) 8. 12 Tom Rouen (2002) 12 Jeremy Kapinos (2010-11)
7. 14 Mitch Berger (2008) 8. 12 Tom Rouen (2002) 12 Jeremy Kapinos (2010–11)
8. 12 Tom Rouen (2002) 12 Jeremy Kapinos (2010–11)
12 Jeremy Kapinos (2010–11)
12 Rohn Stark (1995)
MOST PUNTS (GAME)
Rank No. Name
1. 9 Josh Miller (1–3–98 vs. New England)
9 Josh Miller (1-5-97 at New England)
3. Craig Colquitt (1–1–84 at Los Angeles Raiders)
4. 7 Jordan Berry (1-9-16 at Cincinnati)
7 Mitch Berger (1–18–09 vs. Baltimore)
7 Bobby Walden (12–26–76 at Oakland)
7 Bobby Walden (1–12–75 vs. Minnesota)
8. 6 Mark Royals (1–8–94 at Kansas City)
6 Bobby Walden (12-23-72 vs. Oakland)
6 Josh Miller (1–20–02 vs. Baltimore)
6 Josh Miller (1–27–02 vs. New England)
6 Tom Rouen (1–11–03 at Tennessee)
6 Jordan Berry (1–17–16 at Denver)

121

10.

John Stallworth (1-20-80 vs. Los Angeles Rams)



		UNT AVERAGE (CAREER) - MIN. 10 PUNTS
Rank	No.	Name
1.	47.4	Jeremy Kapinos (2010–11)
2.	44.1	Mark Royals (1992-94)
3.	43.8	Craig Colquitt (1978-84)
4.	42.9	Chris Gardocki (2004-05)
5.	42.5	Mitch Berger (2008)
б.	41.5	Bobby Walden (1972–76)
7.	39.9	Jordan Berry (2015–17)
8.	39.5	Josh Miller (1996)
9.	38.1	Rohn Stark (1995)
10	33.6	Tom Rouen (2002)
HI	GHEST !	PUNT AVERAGE (GAME) - MIN. 3 PUNTS
Rank	No.	Name
1.	51.0	Jeremy Kapinos (2-6-11 vs. Green Bay)
2.	48.7	Chris Gardocki (2–5–06 vs. Seattle)
3.	48.5	Jeremy Kapinos (1-15-11 vs. Baltimore)
4.	48.0	Mitch Berger (1–11–09 vs. San Diego)
5.	47.0	Chris Gardocki (1–8–06 at Cincinnati))
6.	46.3	Mitch Berger (2–1–09 vs. Arizona)
7.	46.0	Jeremy Kapinos (1-8-12 at Denver)
8.	44.8	Rohn Stark (1–28–96 vs. Dallas)
9.	44.7	Mark Royals (1-8-94 at Kansas City)
10.	44.4	Mark Royals (1–15–95 vs. San Diego)
		LONG PUNTS
Rank	No.	Name
1.	66	Craig Colquitt (1–6–80 vs. Houston)
2.	62	Jeremy Kapinos (1-8-12 at Denver)
3.	61	Bobby Walden (12-23-72 vs. Oakland)
4.	60	2 times, last time by Chris Gardocki (2–5–06 vs. Seattle)
		2 times, last time by Josh Miller (12–29–96 vs. Indianapolis)
6.	59	2 times, last time by Josh Miller (12–29–96 vs. Indianapolis) Jeremy Kapinos (2–6–11 vs. Green Bay)
6. 8.	59 56	Jeremy Kapinos (2–6–11 vs. Green Bay)
6. 8.	59 56 55	Jeremy Kapinos (2-6-11 vs. Green Bay) 4 times, last time by Jeremy Kapinos (1-15-11 vs. Baltimore)
6. 8. 9.	59 56 55 M	Jeremy Kapinos (2-6-11 vs. Green Bay) 4 times, last time by Jeremy Kapinos (1-15-11 vs. Baltimore) 10ST PUNT RETURNS (CAREER)
6. 8. 9. Rank	59 56 55 No.	Jeremy Kapinos (2-6-11 vs. Green Bay) 4 times, last time by Jeremy Kapinos (1-15-11 vs. Baltimore) fost punt returns (career) Name
6. 8. 9. Rank 1.	59 56 55 M No. 26	Jeremy Kapinos (2-6-11 vs. Green Bay) 4 times, last time by Jeremy Kapinos (1-15-11 vs. Baltimore) (OST PUNT RETURNS (CAREER) Name Antwaan Randle El (2002-10)
6. 8. 9. Rank 1.	59 56 55 No. 26 23	Jeremy Kapinos (2-6-11 vs. Green Bay) 4 times, last time by Jeremy Kapinos (1-15-11 vs. Baltimore) (OST PUNT RETURNS (CAREER) Name Antwaan Randle El (2002-10) Theo Bell (1976-79)
6. 8. 9. Rank 1. 2.	59 56 55 No. 26 23 14	Jeremy Kapinos (2-6-11 vs. Green Bay) 4 times, last time by Jeremy Kapinos (1-15-11 vs. Baltimore) (IOST PUNT RETURNS (CAREER) Name Antwaan Randle El (2002-10) Theo Bell (1976-79) Glen Edwards (1972-77)
6. 8. 9. Rank 1. 2.	59 56 55 Mo. 26 23 14 12	Jeremy Kapinos (2-6-11 vs. Green Bay) 4 times, last time by Jeremy Kapinos (1-15-11 vs. Baltimore) (OST PUNT RETURNS (CAREER) Name Antwaan Randle El (2002-10) Theo Bell (1976-79) Glen Edwards (1972-77) Lynn Swann (1974-82)
6. 88. 99. Rank 1. 22. 33.	59 56 55 No. 26 23 14 12	Jeremy Kapinos (2-6-11 vs. Green Bay) 4 times, last time by Jeremy Kapinos (1-15-11 vs. Baltimore) (OST PUNT RETURNS (CAREER) Name Antwaan Randle El (2002-10) Theo Bell (1976-79) Glen Edwards (1972-77) Lynn Swann (1974-82) Antonio Brown (2010-16)
6. 88. 99. Rank 1. 22. 33.	59 56 55 No. 26 23 14 12 12	Jeremy Kapinos (2-6-11 vs. Green Bay) 4 times, last time by Jeremy Kapinos (1-15-11 vs. Baltimore) (IOST PUNT RETURNS (CAREER) Name Antwaan Randle El (2002-10) Theo Bell (1976-79) Glen Edwards (1972-77) Lynn Swann (1974-82) Antonio Brown (2010-16) Rod Woodson (1989-96)
6. 88. 99. Rank 1. 22. 33. 44.	59 56 55 No. 26 23 14 12 12 10 10	Jeremy Kapinos (2-6-11 vs. Green Bay) 4 times, last time by Jeremy Kapinos (1-15-11 vs. Baltimore) (OST PUNT RETURNS (CAREER) Name Antwaan Randle El (2002-10) Theo Bell (1976-79) Glen Edwards (1972-77) Lynn Swann (1974-82) Antonio Brown (2010-16) Rod Woodson (1989-96) Jahine Arnold (1996)
6. 88. 99. Rank 1. 22. 33. 44.	59 56 55 Mo. 26 23 14 12 12 10 10	Jeremy Kapinos (2-6-11 vs. Green Bay) 4 times, last time by Jeremy Kapinos (1-15-11 vs. Baltimore) (OST PUNT RETURNS (CAREER) Name Antwaan Randle El (2002-10) Theo Bell (1976-79) Glen Edwards (1972-77) Lynn Swann (1974-82) Antonio Brown (2010-16) Rod Woodson (1989-96) Jahine Arnold (1996) Santonio Holmes (2007-08)
6. 88. 99. Rank 1. 22. 33. 44.	59 56 55 No. 26 23 14 12 10 10 7	Jeremy Kapinos (2-6-11 vs. Green Bay) 4 times, last time by Jeremy Kapinos (1-15-11 vs. Baltimore) (OST PUNT RETURNS (CAREER) Name Antwaan Randle El (2002-10) Theo Bell (1976-79) Glen Edwards (1972-77) Lynn Swann (1974-82) Antonio Brown (2010-16) Rod Woodson (1989-96) Jahine Arnold (1996) Santonio Holmes (2007-08) Andre Hastings (1993-96)
6. 88. 99. Rank 1. 22. 33. 44.	59 56 55 No. 26 23 14 12 12 10 10 7 7	Jeremy Kapinos (2-6-11 vs. Green Bay) 4 times, last time by Jeremy Kapinos (1-15-11 vs. Baltimore) (OST PUNT RETURNS (CAREER) Name Antwaan Randle El (2002-10) Theo Bell (1976-79) Glen Edwards (1972-77) Lynn Swann (1974-82) Antonio Brown (2010-16) Rod Woodson (1989-96) Jahine Arnold (1996) Santonio Holmes (2007-08) Andre Hastings (1993-96) Troy Edwards (2001)
5. 8. 9. Part of the state of t	59 56 55 No. 26 23 14 12 12 10 10 7 7	Jeremy Kapinos (2-6-11 vs. Green Bay) 4 times, last time by Jeremy Kapinos (1-15-11 vs. Baltimore) (OST PUNT RETURNS (CAREER) Name Antwaan Randle El (2002-10) Theo Bell (1976-79) Glen Edwards (1972-77) Lynn Swann (1974-82) Antonio Brown (2010-16) Rod Woodson (1989-96) Jahine Arnold (1996) Santonio Holmes (2007-08) Andre Hastings (1993-96) Troy Edwards (2001) MOST PUNT RETURNS (GAME)
6. 88. 99. Rank 1. 22. 33. 44. 56. 88.	59 56 55 No. 26 23 14 12 12 10 10 7 7	Jeremy Kapinos (2-6-11 vs. Green Bay) 4 times, last time by Jeremy Kapinos (1-15-11 vs. Baltimore) (OST PUNT RETURNS (CAREER) Name Antwaan Randle El (2002-10) Theo Bell (1976-79) Glen Edwards (1972-77) Lynn Swann (1974-82) Antonio Brown (2010-16) Rod Woodson (1989-96) Jahine Arnold (1996) Santonio Holmes (2007-08) Andre Hastings (1993-96) Troy Edwards (2001)
6. 8. 9. Rank 1. 2. 3. 4. Rank	59 56 55 No. 26 23 14 12 10 10 7 7	Jeremy Kapinos (2-6-11 vs. Green Bay) 4 times, last time by Jeremy Kapinos (1-15-11 vs. Baltimore) (OST PUNT RETURNS (CAREER) Name Antwaan Randle El (2002-10) Theo Bell (1976-79) Glen Edwards (1972-77) Lynn Swann (1974-82) Antonio Brown (2010-16) Rod Woodson (1989-96) Jahine Arnold (1996) Santonio Holmes (2007-08) Andre Hastings (1993-96) Troy Edwards (2001) MOST PUNT RETURNS (GAME)
6. 8. 9. Rank 1. 2. 3. 4. 6. Rank 1. 2.	59 56 55 No. 26 23 14 12 10 10 7 7 7	Jeremy Kapinos (2-6-11 vs. Green Bay) 4 times, last time by Jeremy Kapinos (1-15-11 vs. Baltimore) (OST PUNT RETURNS (CAREER) Name Antwaan Randle El (2002-10) Theo Bell (1976-79) Glen Edwards (1972-77) Lynn Swann (1974-82) Antonio Brown (2010-16) Rod Woodson (1989-96) Jahine Arnold (1996) Santonio Holmes (2007-08) Andre Hastings (1993-96) Troy Edwards (2001) MOST PUNT RETURNS (GAME) Name
5. 3. 9. P. Rank 1. 22. 33. 4. 55. Sa. Rank 1.	59 56 55 No. 26 23 14 12 10 10 7 7 7 No. 6	Jeremy Kapinos (2-6-11 vs. Green Bay) 4 times, last time by Jeremy Kapinos (1-15-11 vs. Baltimore) (OST PUNT RETURNS (CAREER) Name Antwaan Randle El (2002-10) Theo Bell (1976-79) Glen Edwards (1972-77) Lynn Swann (1974-82) Antonio Brown (2010-16) Rod Woodson (1989-96) Jahine Arnold (1996) Santonio Holmes (2007-08) Andre Hastings (1993-96) Troy Edwards (2001) Name Theo Bell (1-7-79 vs. Houston)

No. 288 195 133	T PUNT RETURN YARDS (CAREER) Name Antwaan Randle El (2002-10) Theo Bell (1976-79)
195 133	
133	Theo Bell (1976-79)
111	Glen Edwards (1972–77)
1111	Jahine Arnold (1996)
103	Santonio Holmes (2007-08)
MO	ST PUNT RETURN YARDS (GAME)
No.	Name
91	Theo Bell (1-7-79 vs. Houston)
78	Will Blackwell (1-3-98 vs. New England)
77	Antwaan Randle El (1–5–03 vs. Cleveland)
77	Jahine Arnold (12-29-96 vs. Indianapolis)
73	Santonio Holmes (1-11-09 vs. San Diego)
65	Troy Edwards (1–20–02 vs. Baltimore)
53	Andre Hastings (1-14-96 vs. Indianapolis)
50	Antwaan Randle El (1–15–06 at Indianapolis)
40	Antwaan Randle El (1–23–05 vs. New England)
	Jahine Arnold (1-5-97 at New England)
MOST P	UNT RETURN TOUCHDOWNS (CAREER)
No.	Name
1	Antwaan Randle El (2002-10)
1	Santonio Holmes (2007–08)
MOST :	PUNT RETURN TOUCHDOWNS (GAME)
No.	Name
1	Antwaan Randle El (1–5–03 vs. Cleveland)
1	Santonio Holmes (1-11-09 vs. San Diego)
EST PU	NT RETURN AVERAGE (CAREER) - MIN. 10
No.	Name
11.1	Jahine Arnold (1996)
11.1	Antwaan Randle El (2002-10)
9.5	Glen Edwards (1972–77)
8.5	Theo Bell (1976-79)
7.7	Lynn Swann (1974–82)
6.2	Rod Woodson (1989-96)
HEST P	UNT RETURN AVERAGE (GAME) - MIN. 3
No.	Name
19.5	Will Blackwell (1-3-98 vs. New England)
19.3	Antwaan Randle-El (1-5-03 vs. Cleveland)
17.7	Andre Hastings (1–14–96 vs. Indianapolis)
16.3	Troy Edwards (1–20–02 vs. Baltimore)
15.4	Jahine Arnold (12-29-96 vs. Indianapolis)
	LONGEST PUNT RETURNS
No.	Name
67t	Santonio Holmes (1–11–09 vs. San Diego)
66t	Antwaan Randle El (1-5-03 vs. Cleveland)
58	Will Blackwell (1–3–98 vs. New England)
35	Troy Edwards (1-20-02 vs. Baltimore)
33	Andre Hastings (1–14–96 vs. Indianapolis)
	78 77 77 73 65 53 50 40 34 MOST P No. 1 1 1 1 SST PU No. 11.1 11.1 9.5 8.5 7.7 6.2 HEST P No. 19.5 19.3 17.7 16.3 15.4 No. 67t 66t 58 35



	Ml	ST KICKOFF RETURNS (CAREER)
Rank	No.	Name
1.	17	Ernie Mills (1992–96)
2.	16	Larry Anderson (1978-79)
3.	13	Antonio Brown (2010-16)
4.	11	Ike Taylor (2004–2014)
5.	10	Rod Woodson (1989-96)
	10	Antwaan Randle El (2002–10)
	N	IOST KICKOFF RETURNS (GAME)
Rank	No.	Name
1.	5	5 times, last time by Najeh Davenport (1–5–08 vs. Jacksonville)
6.	4	13 times, last by Antonio Brown (2-6-11 vs. Green Bay)
	MOST	KICKOFF RETURN YARDS (CAREER)
Rank	No.	Name
1.	387	Larry Anderson (1978-79)
2.	354	Ernie Mills (1992–96)
3.	257	Antonio Brown (2010-16)
	MUS	T KICKOFF RETURN YARDS (GAME)
Rank	No.	Name
1.	162	Larry Anderson (1-20-80 vs. Los Angeles Rams)
2.	106	Rich Erenberg (1-6-85 at Miami)
3.	99	Ernie Mills (1-5-97 at New England)
4.	96	Ernie Mills (1-14-96 vs. Indianapolis)
5.	88	Antonio Brown (2-6-11 vs. Green Bay)
6.	86	2 times, last time by Lee Mays (1–11–03 at Tennessee)
8.	85	Antonio Brown (1-15-11 vs. Baltimore)
HIGH	EST KI	CKOFF RETURN AVERAGE (CAREER) - MIN. 10
Rank	No.	Name
1.	24.2	Larry Anderson (1978–79)
2.	20.8	Ernie Mills (1992-96)
3.	19.8	Antonio Brown (2010–16)
4.	18.3	Antwaan Randle-El (2002-10)
5.	18.0	Ike Taylor (2004–14)
		CKOFF RETURN AVERAGE (GAME) - MIN. 3
Rank	No.	Name
1.	32.4	Larry Anderson (1–20–80 vs. Los Angeles Rams)
2.	27.0	Lee Mays (1–11–03 at Tennessee)
3.	25.7	Steve Davis (12-22-03 at Oakland)
<u>ع.</u> 4.	25.7	Steve Davis (12-22-0) at Oakland) Steve Davis (12-29-74 at Oakland)
r.	ر.دے	LONGEST KICKOFF RETURNS
Rank	No.	Name
1.	45	Larry Anderson (1-20-80 vs. Los Angeles Rams)
2.	38	Antonio Brown (2-6-11 vs. Green Bay)
3.	36	Ernie Mills (1-5-97 at New England)
	36	lke Taylor (1–8–06 at Cincinnati)

		AFC WILD CARD - STEELERS VS. BROWNS 221
		COOM INTERPORTATIONS (OLD TERM)
	l l	MOST INTERCEPTIONS (CAREER)
Rank	No.	Name
1.	5	Jack Ham (1972-82)
	5	Mike Wagner (1972-78)
3.	4	Mel Blount (1972-83)
	4	Levon Kirkland (1992–97)
5.	3	Glen Edwards (1972-77)
	3	Chad Scott (1997–2004)
	3	Troy Polamalu (2004–14)
	3	Ike Taylor (2004–14)
		MOST INTERCEPTIONS (GAME)
Rank	No.	Name
1.	2	Jack Ham (12-29-74 at Oakland)
	2	Mike Wagner (1–4–76 vs. Oakland)
	2	Brent Alexander (1-20-02 vs. Baltimore)
M	IOST IN	TERCEPTION RETURN YARDS (CAREER)
Rank	No.	Name
1.	100	James Harrison (2002, 2004-12, 2014-16)
2.	91	Mike Wagner (1972-78)
3.	89	Glen Edwards (1972–77)
4.	72	J.T. Thomas (1973-79)
5.	59	Mel Blount (1972-83)
6.	58	Troy Polamalu (2004–14)
7.	56	Ike Taylor (2004–14)
8.	46	Chad Scott (1997, 2001–04)
9.	35	Valentino Blake (2014–15)
	35	Loren Toews (1973-83)
	Most II	NTERCEPTION RETURN YARDS (GAME)
Rank	No.	Name
1.	100	James Harrison (2-1-09 vs. Arizona)
2.	40	Troy Polamalu (1-18-09 vs. Baltimore)
3.	37	J.T. Thomas (12-29-74 at Oakland)
4.	35	Antwon Blake (1-9-16 at Cincinnati)
	35	Glen Edwards (1-18-76 vs. Dallas)
	35	Mike Wagner (1-4-76 vs. Oakland)
	35	J.T. Thomas (1–18–76 vs. Dallas)
8.	32	Brent Alexander (1–20–02 vs. Baltimore)
9.	31	Ike Taylor (1–5–08 vs. Jacksonville)
10.	28	Eric Williams (12–30–84 at Denver)
	28	Glen Edwards (12-31-72 vs. Miami)
MOST	Γ INTEF	RCEPTION RETURN TOUCHDOWNS (CAREER)
Rank	No.	Name
1.	1	James Harrison (2002, 2004–12, 2014–16)
	1	Troy Polamalu (2004–14)
MOS	T INTE	ERCEPTION RETURN TOUCHDOWNS (GAME)
Rank	No.	Name
1.	1	James Harrison (2–1–09 vs. Arizona)
14	1	T. D.L. L. (1.10.00 D.Lr.)

Troy Polamalu (1–18–09 vs. Baltimore)



	LC	INGEST INTERCEPTION RETURNS
Rank	No.	Name
1.	100t	James Harrison (2-1-09 vs. Arizona)
2.	40t	Troy Polamalu (1–18–09 vs. Baltimore)
3.	37	J.T. Thomas (12-29-74 at Oakland)
4.	35	3 times, last time by Antwon Blake (1–9–16 at Cincinnati)
7.	32	Brent Alexander (1–20–02 vs. Baltimore)
8.	31	lke Taylor (1–5–08 vs. Jacksonville)
		MOST POINTS SCORED
Rank	No.	Opponent (Date)
1.	42	vs. Jacksonville (1–14–18)
	42	vs. Indianapolis (12–29–96)
3.	40	vs. Buffalo (1-6-96)
	40	at Baltimore (12-19-76)
5.	36	vs. Cleveland (1-5-03)
6.	35	vs. Dallas (1-21-79)
	35	vs. San Diego (1-11-09)
8.	34	at Denver (1-22-06)
	34	vs. Houston (1-7-79)
	34	vs. Miami (12-30-79)
		MOST POINTS ALLOWED
Rank	No.	Opponent (Date)
1.	45	at Miami (1-6-85)
	45	vs. Jacksonville (1–14–08)
3.	41	vs. New England (1–23–05)
4.	38	at L.A. Raiders (1–1–84)
5.	36	at New England (1–22–07)
6.	34	at Denver (12-24-77)
	34	at Tennessee (1–11–03)
8.	33	vs. Cleveland (1-5-03)
	33	at Oakland (12-22-73)
10.	31	vs. San Diego (1–9–83)
	31	vs. Jacksonville (1-5-08)
	31	vs. Green Bay (2-6-11)
	31	vs. Dallas (1-21-79)
		FEWEST POINTS SCORED
Rank	No.	Opponent (Date)
1.	0	vs. Philadelphia (12–21–47)
2.	3	vs. Buffalo (1-9-93)
	3	at New England (1-5-97)
4.	7	vs. New England (1-3-98)
-	7	at Oakland (12-26-76)
6	10	at L.A. Raiders (1–1–84)
7.	13	vs. San Diego (1-15-95)
•	13	vs. Oakland (12–23–72)
9.	14	at Oakland (12-22-73)
10.	16	at Denver (1–17–06)
	16	vs. Oakland (1-4-76)

		AFC WILD CARD - STEELERS VS. BROWNS	222
		FEWEST POINTS ALLOWED	
Rank	No.	Opponent (Date)	
1.	5	vs. Houston (1-7-79)	
2.	6	vs. New England (1–3–98)	
	6	vs. Minnesota (1–12–75)	
4.	7	vs. Oakland (12-23-72)	
5.	9	vs. Cleveland (1-7-95)	
6.	10	vs. Baltimore (1–20–02)	
	10	vs. Seattle (2-5-06)	
	10	vs. Oakland (1-4-76)	
	10	vs. Denver (12-30-78)	
	10	vs. Baltimore (12-27-75)	
	MOS	T POINTS SCORED BY BOTH TEAMS	
Rank	No.	Opponent (Date)	
1.	87	vs. Jacksonville (1–14–18, Jacksonville 45, Pittsburgh 42)	
2.	73	at Miami (1–6–85, Miami 45, Pittsburgh 28)	
3.	69	vs. Cleveland (1-5-03, Pittsburgh 36, Cleveland 33)	
4.	68	vs. New England (1–23–05, New England 41, Pittsburgh 27)	
5.	66	vs. Dallas (1-21-79, Pittsburgh 35, Dallas 31)	
6.	65	at Tennessee (1–11–03, Tennessee 34, Pittsburgh 31)	
7.	61	vs. Buffalo (1-6-96, Pittsburgh 40, Buffalo 21)	
8.	60	vs. Jacksonville (1–5–08, Jacksonville 31, Pittsburgh 29)	
9.	59	vs. San Diego (1–11–09, Pittsburgh 35, San Diego 24)	
	59	vs. San Diego (1–9–83, San Diego 31, Pittsburgh 28)	
	FEWE	ST POINTS SCORED BY BOTH TEAMS	
Rank	No.	Opponent (Date)	
1.	13	vs. New England (1–3–98, Pittsburgh 7, New England 6)	
2.	20	at Oakland (12-23-72, Pittsburgh 13, Oakland 7)	
3.	21	vs. Philadelphia (12-21-47, Philadelphia 21, Pittsburgh 0)	
4.	22	vs. Minnesota (1-12-75, Pittsburgh 16, Minnesota 6)	
5.	26	vs. Oakland (1-4-76, Pittsburgh 16, Oakland 10)	
6.	27	vs. Buffalo (1-9-93, Buffalo 24, Pittsburgh 3)	
7.	30	vs. San Diego (1-15-95, San Diego 17, Pittsburgh 13)	
8.	31	at Oakland (12-26-76, Oakland 24, Pittsburgh 7)	
	31	at New England (1-5-97, New England 28, Pittsburgh 3)	
	31	vs. Seattle (2-5-06, Pittsburgh 21, Seattle 10)	
		MOST TOUCHDOWNS SCORED	
Rank	No.	Opponent (Date)	
1.	6	vs. Jacksonville (1-4-18)	
2.	5	6 times, last time vs. San Diego (1–11–09)	
8.	4	13 times, last time vs. Miami (1-8-17)	
21.	3	15 times, last time vs. Green Bay (2-6-11)	
		MOST TOUCHDOWNS ALLOWED	
Rank	No.	Opponent (Date)	
1.	6	2 times, last time vs. Jacksonville (1–14–18)	
3.	5	2 times, last time vs. New England (1–23–05)	
5.	4	9 times, last time at New England (1–22–17)	
1.4	1	12 ::	

13 times, last time vs. Baltimore (1-3-15)

14.



		MOCT DUCKING TOLICHDOWNS
		MOST RUSHING TOUCHDOWNS
Rank	No.	Opponent (Date)
1.	5	vs. Indianapolis (12-29-96)
2.	3	5 times, last time vs. San Diego (1–11–09)
7.	2	17 times, last time vs. Miami (1-8-17)
	MOS'	T RUSHING TOUCHDOWNS ALLOWED
Rank	No.	Opponent (Date)
1.	4	2 times, last time vs. Jacksonville (1-14-18)
3.	3	at New England (1–5–97)
4.	2	10 times, last time vs. Baltimore (1–18–09)
		MOST TOUCHDOWNS PASSING
Rank	No.	Opponent (Date)
1.	5	vs. Jacksonville (1–14–18)
2.	4	vs. Dallas (1-21-79)
3.	3	5 times, last time at Cincinnati (1–8–06)
8.	2	17 times, last time vs. Miami (1-8-17)
	MOS	T TOUCHDOWNS PASSING ALLOWED
Rank	No.	Opponent (Date)
1.	4	at Miami (1-6-85)
2.	3	7 times, last time at New England (1–22–17)
9.	2	16 times, last time vs. Baltimore (1–3–15)
J.		MOST DEFENSIVE TOUCHDOWNS
David		
Rank	No.	Opponent (Date)
1.	1 400m n	6 times, last time vs. N.Y. Jets (1-23-11)
		EFENSIVE TOUCHDOWNS BY OPPONENT
Rank	No.	Opponent (Date)
1.	1	11 times, last time vs. Green Bay (2-6-11)
		MOST PATS/ATTEMPTS
Rank	No.	Opponent (Date)
1.	6/6	vs. Jacksonville (1-14-18)
2.	5/5	4 times, last time vs. San Diego (1–11–09)
6.	4/4	14 times, last time vs. Miami (1–8–17)
	MOS	T PATS/ATTEMPTS BY OPPONENT
Rank	No.	Opponent (Date)
1.	6/6	2 times, last time vs. Jacksonville (1–14–18)
3.	5/5	2 times, last time vs. New England (1–23–05)
5.	4/4	7 times, last time vs. Green Bay (2-6-11)
		MOST FIELD GOALS MADE
Rank	No.	Opponent (Date)
1.	6	at Kansas City (1-15-17)
2.	4	4 times, last time at Cincinnati (1-9-16)
6.	3	5 times, last time at Denver (1-17-16)
		FIELD GOALS MADE BY OPPONENT
Dank		_
Rank	No. 5	Opponent (Date)
1.	4	at Denver (1-17-16) at Oakland (12-22-73)
2.	3	
3.)	4 times, last time vs. Baltimore (1-3-15)

		AFC WILD CARD - STEELERS VS. BROWNS 223
		MOST FIRST DOWNS
Dank	Ne	
Rank	No.	Opponent (Date)
1.		vs. Cleveland (1–5–03)
2.	29	at Baltimore (12-19-76)
4	29	vs. Buffalo (12-22-74)
4.	28	vs. Jacksonville (1-14-18)
5.	27	vs. Miami (12-30-79
6.	26	vs. San Diego (1–9–83
7.	25	vs. Dallas (1-28-96)
^	25	at Denver (12–30–84)
9.	24	vs. Indianapolis (12-29-96)
	24	vs. Jacksonville (1-5-08))
	24	vs. Denver (12–30–78)
		OST FIRST DOWNS BY OPPONENT
Rank	No.	Opponent (Date)
1.	29	at Tennessee (1–11–03)
	29	vs. San Diego (1–9–83)
3.	28	at Kansas City (1–8–94)
	28	at Miami (1-6-85)
5.	26	at New England (1–22–17)
6.	24	at Oakland (12-22-73)
	24	at L.A. Raiders (1–1–84)
8.	23	vs. Denver (1-11-98)
	23	vs. Arizona (2–1–09)
10.	22	vs. Jacksonville (1-14-18)
	22	at Houston (12-31-89)
	MOS	ST FIRST DOWNS BY BOTH TEAMS
Rank	No.	Opponent (Date)
1.	55	vs. San Diego (1-9-83, S.D. 29, Pitt. 26)
2.	51	vs. Cleveland (1-5-03, Pitt. 30, Clev. 21)
3.	50	3 times, last time vs. Jacksonville (1-14-18, Pitt. 28, Jax. 22)
6.	49	at Kansas City (OT) (1-8-94, K.C. 28, Pitt. 21)
7.	48	at New England (1–22–17, N.E. 26, Pitt. 22)
8.	46	vs. Denver (1-11-98, Den. 23, Pitt. 23)
9.	45	at Baltimore (12-19-76, Pitt. 26, Balt. 19)
	·	FEWEST FIRST DOWNS
Rank	No.	Opponent (Date)
1.	11	vs. Baltimore (1-18-09)
2.	12	at New England (1-5-97)
3.	13	4 times, last time at Oakland (12–26–76)
7.	14	vs. Seattle (2-5-06)
8.	15	at Oakland (12–22–73)
o.		VEST FIRST DOWNS BY OPPONENT
Daw!.		_
Rank	No.	Opponent (Date)
1.	7	vs. Baltimore (1–20–02)
2.	8	vs. Indianapolis (12-29-96)
3.	9	vs. Minnesota (1-12-75)
4.	10	3 times, last time vs. Cleveland (1-7-95)





11

vs. Houston (1-6-80)



		MOST FIRST DOWNS RUSHING			
Rank	No.	Opponent (Date)			
1.	18	vs. Buffalo (12-22-74)			
2.	16	vs. Indianapolis (12-29-96)			
3.	14	vs. Miami (12-30-79)			
	14	vs. Cleveland (1-7-95)			
5.	13	vs. Baltimore (12-27-75)			
	MOST 1	FIRST DOWNS RUSHING BY OPPONENT			
Rank	No.	Opponent (Date)			
1.	14	at Oakland (12-22-73)			
2.	13	at Los Angeles Raiders (1–1–84)			
3.	11	vs. Miami (12-31-72)			
4.	10	2 times, last time at Tennessee (1-11-03)			
	F	FEWEST FIRST DOWNS RUSHING			
Rank	No.	Opponent (Date)			
1.	1	vs. Baltimore (1–18–09)			
2.	2	vs. Dallas (1–21–79)			
3.	3	3 times, last time at New England (1–22–17)			
5. 6.	4	6 times, last time at New England (1–22–17)			
		FIRST DOWNS RUSHING BY OPPONENT			
Rank	No.	Opponent (Date)			
1.	0	3 times, last time vs. Baltimore (1–20–02)			
4.	1	3 times, last time vs. Miami (1-8-17)			
7.	2	7 times, last time vs. N.Y. Jets (1–23–11)			
14.	3	3 times, last time vs. Cleveland (1-7-95)			
		MOST FIRST DOWNS PASSING			
Rank	No.	Opponent (Date)			
1.	24	vs. Cleveland (1-5-03)			
2.	23	vs. Jacksonville (1–14–18)			
3.	19	vs. San Diego (1-9-83)			
4.	18	at New England (1-22-17)			
5.	17	2 times, last time vs. Jacksonville (1–5–08)			
	MOST	FIRST DOWNS PASSING BY OPPONENT			
Rank	No.	Opponent (Date)			
1.	20	vs. Arizona (2-1-09)			
2.	19	2 times, last time at Kansas City (OT) (1–8–94)			
4.	18	4 times, last at Tennessee (1–11–03)			
8.	17	at New England (1-22-17)			
9.	16	vs. Miami (1-8-17)			
,.		FEWEST FIRST DOWNS PASSING			
Rank					
капк 1.	No.	vs. Baltimore (12-27-75)			
2.	4	vs. Minnesota (1–12–75)			
	_				
3.	6 'EWECT	3 times, last time vs. Dallas (1–18–76)			
		FIRST DOWNS PASSING BY OPPONENT			
Rank	No.	Opponent (Date)			
1	3	vs. Houston (1–7–79)			
1.		3 times, last time vs. Baltimore (12–27–75)			
2. 5.	5	3 times, last time vs. Baltimore (12-27-75) 2 times, last time vs. Jacksonville (1-5-08)			

ı	MOST F	IRST DOWNS BY PENALTY (STEELERS)		
Rank	No.	Opponent (Date)		
1.	5	3 times, last time at Cincinnati (1–9–16)		
4.	4	3 times, last time vs. N.Y. Jets (1–23–11)		
7.	3	6 times, last time vs. Miami (1–8–17)		
		IRST DOWNS BY PENALTY (STEELERS)		
Rank	No.	Opponent (Date)		
1.	4	2 times, last time vs. San Diego (1–9–83)		
3.	3	7 times, last time at Kansas City (1–15–17)		
10.	2	18 times, last time vs. Baltimore (1-15-11)		
101		MOST NET YARDS GAINED		
Rank	No.	Opponent (Date)		
1.	545	vs. Jacksonville (1–14–18)		
2.	526	at Baltimore (12-19-76)		
z. 3.	455	at Miami (1-6-85)		
4.	438	vs. Buffalo (12-22-74)		
4. 5.	432	vs. Cleveland (1–5–03)		
Э.				
		NET YARDS GAINED BY OPPONENT		
Rank	No.	Opponent (Date)		
1.	569	at Miami (1-6-85)		
2.	479	vs. San Diego (1-9-83)		
3.	447	2 times, last time at Denver (1-8-12)		
4.	431	at New England (1-22-17)		
5.	430	at Tennessee (1–11–03)		
		FEWEST NET YARDS GAINED		
Rank	No.	Opponent (Date)		
1.	213	at New England (1-5-97)		
2.	223	at Oakland (12-22-73)		
3.	237	at Oakland (12-26-76)		
4.	240	vs. Buffalo (1-9-93)		
5.	250	vs. Miami (12-31-72)		
	FEWES	ST NET YARDS GAINED BY OPPONENT		
Rank	No.	Opponent (Date)		
	119	vs. Minnesota (1-12-75)		
	126	vs. Baltimore (1-15-11)		
	142	vs. Houston (1-7-79)		
	146	vs. Indianapolis (12-29-96)		
	150	vs. Baltimore (1-20-02)		
		MOST TOTAL PLAYS		
Rank	No.	Opponent (Date)		
1.	84	vs. Dallas (1-28-96)		
2.	80	2 times, last time vs. San Diego (1-15-95)		
4.	78	2 times, last vs. Jacksonville (1–14–18)		
б .	76	at Denver (12-24-77)		
7.	74	3 times, last vs. Jacksonville (1-5-08)		
	M	OST TOTAL PLAYS BY OPPONENT		
Rank	No.	Opponent (Date)		
1.	82	at Tennessee (OT) (1–11–03)		
2.	81	at Kansas City (OT) (1–8–94)		
		vs. Seattle (2-5-06)		
3.	/ /			
3. 4.	76	vs. Oakland (1-4-76)		

www.steelers.com
y @Steelers
 y @SteelersPRDept
 f /Steelers
 Q @Steelers
 ♣ @Steelers



		FEWEST TOTAL PLAYS				
Rank	No.	Opponent (Date)				
1.	46	at Oakland (12-22-73)				
2.	48	vs. Miami (12-31-72)				
3.	54	vs. Miami (1-8-17)				
4.	56	2 times, last time vs. Seattle (2-5-06)				
6.	58	3 times, last time vs. Arizona (2–1–09)				
		VEST TOTAL PLAYS BY OPPONENT				
Rank	No.	Opponent (Date)				
1.	47	3 times, last time vs. San Diego (1-15-95)				
4.	49	at Kansas City (1–15–17)				
5.	50	3 times, last time vs. San Diego (1–11–09)				
8.	51	vs. Baltimore (1-20-02)				
9.	52	3 times, last time vs. Indianapolis (12-29-96)				
		MOST YARDS GAINED RUSHING				
Rank	No.	Opponent (Date)				
1.	249	vs. Minnesota (1-12-75)				
2.	238	vs. Cleveland (1-7-95)				
3.	235	vs. Buffalo (12-22-74)				
4.	231	vs. Indianapolis (12–29–96)				
5.	225	at Baltimore (12-19-76)				
	Most y	ARDS GAINED RUSHING BY OPPONENT				
Rank	No.	Opponent (Date)				
1.	232	at Oakland (12-22-73)				
2.	194	at New England (1–5–97)				
3.	193	vs. Miami (12–31–72)				
4.	188	at Los Angeles Raiders (1–1–84)				
5.	169	vs. Buffalo (1–9–93)				
	F	EWEST YARDS GAINED RUSHING				
Rank	No.	Opponent (Date)				
1.	43	vs. Jacksonville (1–5–08)				
2.	52	vs. Baltimore (1-18-09)				
3.	54	at New England (1–22–17)				
4.	58	2 times, last time vs. Arizona (2–1–09)				
6.	65	at Oakland (12-22-73)				
F.	EWEST	YARDS GAINED RUSHING BY OPPONENT				
Rank	No.	Opponent (Date)				
1.	15	vs. San Diego (1-11-09)				
2.	17	vs. Minnesota (1-12-75)				
3.	22	vs. Baltimore (1–20–02)				
4.	24	vs. Houston (1-6-80)				
5.	25	vs. Miami (12-30-79)				
6.	29	at Oakland (12-29-74)				
		MOST RUSHING ATTEMPTS				
Rank	No.	Opponent (Date)				
1.	57	vs. Minnesota (1-12-75)				
2.	51	3 times, last time vs. Cleveland (1–7–95)				
5.	150	dl UdKldNU (12-29-74)				
5. 6.	49	vs. Baltimore (1–20–02)				

			225
	MOST	RUSHING ATTEMPTS BY OPPONENT	
Rank	No.	Opponent (Date)	
1.	55	at Oakland (12–22–73)	
2.	51	at Oakland (12–26–76)	
3.	49	vs. Miami (12-31-72)	
4.	41	vs. Baltimore (12-27-75)	
5.	39	vs. Buffalo (1-9-93)	
		FEWEST RUSHING ATTEMPTS	
Rank	No.	Opponent (Date)	
1.	18	vs. Jacksonville (1–14–18)	
2.	19	2 times, last time vs. Denver (1-17-06)	
4.	20	4 times, last time at New England (1-22-17)	
8.	21	at Oakland (12-26-76)	
9.	22	vs. New England (1-27-02)	
	FEWES	T RUSHING ATTEMPTS BY OPPONENT	
Rank	No.	Opponent (Date)	
1.	11	2 times, last time vs. San Diego (1-11-09)	
3.	12	vs. Arizona (2-1-09)	
4.	13	vs. Green Bay (2-6-11)	
5.	14	2 times, last time at Kanas City (1-15-17)	
	M	OST NET YARDS GAINED PASSING	
Rank	No.	Opponent (Date)	
1.	462	vs. Jacksonville (1–14–18)	
2.	349	vs. San Diego (1-15-95)	
3.	343	vs. Cleveland (1-5-03)	
4.	325	vs. San Diego (1-9-83)	
5.	319	vs. Baltimore (1–3–15)	
MC	IST NET	T YARDS GAINED PASSING BY OPPONENT	
Rank	No.	Opponent (Date)	
1.	435	at Miami (1-6-85)	
2.	409	vs. Cleveland (1-5-03)	
3.	374	2 times, last time at New England (1-22-17)	
5.	333	vs. San Diego (1-9-83)	
6.	331	at Tennessee (1–11–03)	
	FEV	VEST NET YARDS GAINED PASSING	
Rank	No.	VEST NET YARDS GAINED PASSING Opponent (Date)	
Rank 1.			
Rank 1. 2.	No.	Opponent (Date)	
1.	No. 43	Opponent (Date) vs. Philadelphia (12–21–47)	
1. 2.	No. 43 76	vs. Philadelphia (12–21–47) vs. Baltimore (12–27–75)	
1. 2. 3. 4.	No. 43 76 84	vs. Philadelphia (12-21-47) vs. Baltimore (12-27-75) vs. Minnesota (1-12-75)	
1. 2. 3. 4. 5.	No. 43 76 84 90 95	vs. Philadelphia (12-21-47) vs. Baltimore (12-27-75) vs. Minnesota (1-12-75) at New England (1-5-97)	
1. 2. 3. 4. 5. FEW	No. 43 76 84 90 95	vs. Philadelphia (12-21-47) vs. Baltimore (12-27-75) vs. Minnesota (1-12-75) at New England (1-5-97) at Oakland (12-29-74)	
1. 2. 3. 4. 5. FEW	No. 43 76 84 90 95	vs. Philadelphia (12-21-47) vs. Baltimore (12-27-75) vs. Minnesota (1-12-75) at New England (1-5-97) at Oakland (12-29-74) TYARDS GAINED PASSING BY OPPONENT	
1. 2. 3. 4. 5. FEW Rank 1.	No. 43 76 84 90 95 /EST NI	vs. Philadelphia (12-21-47) vs. Baltimore (12-27-75) vs. Minnesota (1-12-75) at New England (1-5-97) at Oakland (12-29-74) ET YARDS GAINED PASSING BY OPPONENT Opponent (Date)	
1. 2. 3. 4. 5. FEW Rank 1.	No. 43 76 84 90 95 /EST NI No. 63	vs. Philadelphia (12-21-47) vs. Baltimore (12-27-75) vs. Minnesota (1-12-75) at New England (1-5-97) at Oakland (12-29-74) ET YARDS GAINED PASSING BY OPPONENT Opponent (Date) at Oakland (12-26-76)	
1. 2. 3. 4. 5. FEW	No. 43 76 84 90 95 /EST Ni No. 63 70	vs. Philadelphia (12-21-47) vs. Baltimore (12-27-75) vs. Minnesota (1-12-75) at New England (1-5-97) at Oakland (12-29-74) TYARDS GAINED PASSING BY OPPONENT Opponent (Date) at Oakland (12-26-76) vs. Houston (1-7-79)	





		MOST PASS ATTEMPTS			
Rank	No.	Opponent (Date)			
1.	58	vs. Jacksonville (1-14-18)			
2.	54	vs. San Diego (1-15-95)			
3.	49	vs. Dallas (1–28–96)			
4.	48	2 times, last time vs. Baltimore (1–3–15)			
6.	47	at New England (1–22–17)			
		T PASS ATTEMPTS BY OPPONENT			
Rank	No.	Opponent (Date)			
1.	49	vs. Seattle (2-5-06)			
2.	48	at Houston (OT) (12–31–89)			
3.	45	at Tennessee (1–11–03)			
ر. 4.	44	2 times, last time vs. New England (1-3-98)			
4. 6.	43	2 times, last time vs. New England (1-3-98)			
0.	43	FEWEST PASS ATTEMPTS			
		.			
Rank	No.	Opponent (Date)			
1.	13	vs. Baltimore (12-27-75)			
2.	14	vs. Minnesota (1-12-75)			
3.	17	at Oakland (12-29-74)			
4.	18	2 times, last time vs. Miami (1-8-17)			
6.	19	3 times, last time vs. N.Y. Jets (1–23–11)			
	FEWE	EST PASS ATTEMPTS BY OPPONENT			
Rank	No.	Opponent (Date)			
1.	16	2 times, last time at Oakland (12-26-76)			
3.	17	at Oakland (12-22-73)			
4.	18	vs. Philadelphia (12-21-47)			
5.	20	at Denver (1-7-90)			
6.	21	2 times, last time at Denver (1-8-12)			
		MOST PASS COMPLETIONS			
Rank	No.	Opponent (Date)			
1.	37	vs. Jacksonville (1-14-18)			
2.	33	vs. Baltimore (1-3-15)			
3.	32	vs. San Diego (1–15–95)			
4.	31	at New England (1–22–17)			
5.	30	vs. Cleveland (1–5–03)			
6.	29	vs. Jacksonville (1-5-08)			
	MOST	PASS COMPLETIONS BY OPPONENT			
Rank	No.	Opponent (Date)			
1.	32	at New England (1-22-17)			
2.	31	vs. Arizona (2-1-09)			
3.	29	3 times, last time vs. Miami (1-8-17)			
6.	27	2 times, last time at Tennessee (OT) (1–11–03)			
8.	26	2 times, last time vs. Seattle (2-5-06)			
		FEWEST PASS COMPLETIONS			
Dank	No				
Rank	No.	Opponent (Date)			
1.	4	vs. Philadelphia (12–21–47)			
2.	8	2 times, last time vs. Baltimore (12-27-75)			
4.	9	2 times, last time vs. Dallas (1–18–76)			
6.	10	3 times, last time vs. N.Y. Jets (1-23-11)			
9.	11	2 times, last time vs. Houston (1–7–79)			

	FEWES	ST PASS COMPLETIONS BY OPPONENT					
Rank	No.	Opponent (Date)					
1.	8	vs. Baltimore (12–27–75)					
2.	9	vs. Jacksonville (1-5-08)					
3.	10	3 times, last time at Denver (1–8–12)					
6.	11	6 times, last time vs. San Diego (1-15-95)					
12.	12	4 times, last time at Denver (1–7–90)					
F	EWEST	PASS COMPLETIONS BY BOTH TEAMS					
Rank	No.	Opponent (Date)					
1.	91	vs. Cleveland (1–5–03)					
2.	89	at New England (1–22–17)					
3.	87	at Tennessee (OT) (1–11–03)					
4.	86	at Kansas City (OT) (1–8–94)					
5.	84	vs. Jacksonville (1–14–18)					
6.	81	3 times, last time vs. New England (1-27-02)					
M	IOST PA	ASSES HAD INTERCEPTIONS (STEELERS)					
Rank	No.	Opponent (Date)					
1.	3	10 times, last time vs. Jacksonville (1–5–08)					
11.	2	15 times, last time vs. Miami (1-8-17)					
M	IOST P <i>i</i>	ASSES HAD INTERCEPTIONS (OPPONENT)					
Rank	No.	Opponent (Date)					
1.	5	vs. Houston (1-7-79)					
2.	3	6 times, last time vs. Baltimore (1–18–09)					
8.	2	13 times, last time vs. Jacksonville (1–5–08)					
	MC	IST SACKS ALLOWED (SINCE 1982)					
Rank	No.	Opponent (Date)					
1.	7.0	vs. Buffalo (1-9-93)					
2.	6.0	2 times, last time vs. Baltimore (1-15-11)					
4.	5.0	3 times, last time vs. Baltimore (1–3–15)					
		MOST SACKS (SINCE 1982)					
Rank	No.	Opponent (Date)					
1.	5.0	3 times, last time vs. Miami (1-8-17)					
4.	4.0	7 times, last time vs. Jacksonville (1-5-08)					
11.	3.0	8 times, last time at Cincinnati (1–9–16)					
		MOST PUNTS					
Rank	No.	Opponent (Date)					
1.	9	2 times, last time vs. New England (1–3–98)					
3.	8	at Los Angeles Raiders (1–1–84)					
4.	7	6 times, last time at Cincinnati (1–9–16)					
	·	MOST PUNTS BY OPPONENT					
Rank	No.	Opponent (Date)					
1.	9	vs. Baltimore (12-27-75)					
2.	8	3 times, last time vs. Baltimore (1–20–02)					
5.	7	7 times, last time vs. Baltimore (1–18–09)					
		FEWEST PUNTS					
Rank	No.	Opponent (Date)					
1.	1	4 times, last time at Kansas City (1-15-17)					
	_						
5. 13.	2	8 times, last time vs. Jacksonville (1–13–17) 11 times, last time vs. Baltimore (1–3–15)					







	FEWEST PUNTS BY OPPONENT			
Rank No. Opponent (Date)				
1.	1	vs. San Diego (1-9-83)		
2.	2	6 times, last time at New England (1-22-17)		
8.	3	at Cincinnati (1-8-06)		

	HIGHEST PUNTING AVERAGE (MIN. 3 PUNTS)				
Rank	No.	Opponent (Date)			
1.	51.3	vs. Miami (12-31-72)			
2.	51.0	2 times, last time vs. Green Bay (2-6-11)			
4.	48.7	vs. Seattle (2-5-06)			
5.	48.5	vs. Baltimore (1-15-11)			
6	48.2	vs Oakland (12–23–72)			

HIGHEST	r Pul	NTING	AVERAGE	BY	OPPONENT	(MIN.	3
			PUNTS)			

Rank	No.	Opponent (Date)		
1.	53.8	vs. Baltimore (1-15-11)		
2.	50.2	s. Seattle (2-5-06)		
3.	50.0	2 times, last time vs. Jacksonville (1–5–08)		
5.	47.2	vs. San Diego (1-11-09)		
6.	47.0	at Denver (1-17-06)		

MOST PENALTIES				
Rank No. Opponent (Date)				
1.	12	at Baltimore (12-19-76)		
2.	11	vs. Denver (12–30–78)		
3	10	2 times last time at Cincinnati (1–9–16)		

MOST PENALTIES BY OPPONENT					
Rank No. Opponent (Date)					
1.	12	vs. New England (1-27-02)			
2.	11	vs. Arizona (2-1-09)			
3.	9	5 times, last time at Indianapolis (1–15–06)			

	MOST YARDS PENALIZED		
Rank	No.	Opponent (Date)	
1.	142	at Cincinnati (1-9-16)	
2.	122	vs. Minnesota (1-12-75)	
3.	114	vs. Baltimore (1-3-15)	

MOST YARDS PENALIZED BY OPPONENT			
Rank	No.	Opponent (Date)	
1.	106	vs. Arizona (2–1–09)	
2.	104	2 times, last time vs. San Diego (1-11-09)	
4.	92	at Tennessee (1-11-03)	

MOST TURNOVERS				
Rank	No.	Opponent (Date)		
1.	7	vs. Oakland (1-4-76)		
2.	5	2 times, last time vs. Houston (1-7-79)		
4.	4	6 times, last time vs. Jacksonville (1–5–08)		

MOST TURNOVERS BY OPPONENT			
Rank	No.	Opponent (Date)	
1.	9	vs. Houston (1-7-79)	
2.	5	2 times, last time vs. Oakland (1-4-76)	
4.	4	8 times, last time at Cincinnati (1–9–16)	

MOST FUMBLES LOST				
Rank	No.	Opponent (Date)		
1.	4	vs. Oakland (1-4-76)		
2.	3	3 times, last time vs. Miami (12-30-79)		
5.	2	7 times, last time vs. Baltimore (1-15-11)		
	MO	ST FUMBLES LOST BY OPPONENT		
Rank	No.	Opponent (Date)		
1.	4	vs. Houston (1-7-79)		

2 times, last time at Cincinnati (1–9–16) 13 times, last time vs. Miami (1-8-17)

2.



y @Steelers
 y @Steelers
 Q Steelers

 y @Steelers
 Q Steelers