# WEEKLY MEDIA INFORMATION PACKET GREEN BAY PACKERS AT NEW ORLEANS SAINTS

7:20 PM CT | SUNDAY, SEPTEMBER 27, 2020 | MERCEDES-BENZ SUPERDOME



Packers Communications • Lambeau Field Atrium • 1265 Lombardi Avenue • Green Bay, WI 54304 920/569-7500 • 920/569-7201 fax

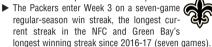
Jason Wahlers, Sarah Quick, Tom Fanning, Nathan LoCascio

#### VOL. XXII; NO. 5

GREEN BAY (2-0) AT NEW ORLEANS (1-1) Sunday ● Sept. 27 ● 7:20 p.m. CST Mercedes-Benz Superdome

### **PACKERS TAKE ON SAINTS ON SNF**

The Green Bay Packers travel to New Orleans to face the Saints in a prime-time matchup.



- The Packers have started 2-0 in back-to-back seasons for the first time since 2010-11.
- Marks the third straight prime-time meeting at New Orleans (2008 on *Monday Night Football*, 2014 on Sunday Night Football).
- The winning team has scored 34-plus points in seven of the last nine matchups.
- Green Bay last won at New Orleans in 1995.
- The Packers open with two of the first three games on the road for the first time since 2016.
- Sunday is the first of three games against NFC South opponents for Green Bay over the next four weeks.
- In Week 4, the Packers will have another night game, this time against the Atlanta Falcons, marking the second time in three years (2018) that Green Bay has a Monday Night Football contest going into its bye.

### **GREEN BAY UNDER THE LIGHTS**

- The Packers were 4-2 in prime-time contests in 2019, with their .667 winning percentage tied for No. 8 in the NFL, while the four prime-time wins tied New Orleans (4-0) for the second most in the NFL last year (San Francisco, 5-1).
- Green Bay was 3-1 on the road in prime-time games last season. The three wins tied with Kansas City (3-0) for the most in the NFL in 2019 and the .750 winning percentage ranked No. 3 in the league last year among the 14 teams who played multiple prime-time games on the road.
- In prime-time contests in 2019, QB Aaron Rodgers threw for 255.5 yards per game (No. 4 in the league) with nine touchdowns (tied for No. 2 in the NFL) and three interceptions (tied for the third fewest among players with min. 15 pass att.)
- Last year, WR Davante Adams averaged 8.5 receptions per game (No. 3 in the NFL) and 93.8 receiving yards per game (No. 9 in the NFL) in prime-time contests.

#### WITH THE CALL

NBC will broadcast the game to a national audience. Play-byplay man **Mike Tirico** joins analyst **Cris Collinsworth** in the booth with **Michele Tafoya** reporting from the sidelines.

**REGULAR-SEASON WEEK 3** 

- Milwaukee's WTMJ (620 AM), airing Green Bay games since November 1929, heads up the Packers Radio Network that is made up of 50 stations in four states. Wayne Larrivee (play-by-play), two-time Packers Pro Bowler Larry McCarren (analyst) and three-time Packers Pro Bowler and two-time All-Pro John Kuhn (sideline) will call the action. McCarren first joined the team's broadcasts in 1995 and enters his 25th season calling Packers games. After originally being paired together in 1999, McCarren and Larrivee enter their 22nd season of broadcasts together. They surpassed Jim Irwin and Max McGee for the most regular-season and postseason games broadcast for the Packers with 313 at the 2018 season opener against Chicago.
- The broadcast is also available on Sirius Satellite Radio (WTMJ feed).
- Westwood One Sports will air the game on radio across the country. Brandon Gaudin (play-by-play) and Rod Woodson (analyst) will call the action with Scott Graham hosting the pregame and halftime shows.

<b>REGULAR SEASON</b>			
Date	Opponent	Time (CT)	TV/Att.
Sun., Sept. 13	at Minnesota Vikings	W, 43-34	0
Sun., Sept. 20	DETROIT LIONS	W, 42-21	0
Sun., Sept. 27	at New Orleans Saints	7:20 p.m.	NBC
Mon., Oct. 5	ATLANTA FALCONS	7:15 p.m.	ESPN
Sun., Oct. 11	BYE		
Sun., Oct. 18	at Tampa Bay Buccaneers	*3:25 p.m.	FOX
Sun., Oct. 25	at Houston Texans	*12 p.m.	FOX
Sun., Nov. 1	MINNESOTA VIKINGS	*12 p.m.	FOX
Thu., Nov. 5	at San Francisco 49ers	7:20 p.m.	FOX/NFLN
Sun., Nov. 15	JACKSONVILLE JAGUARS	*12 p.m.	FOX
Sun., Nov. 22	at Indianapolis Colts	*12 p.m.	FOX
Sun., Nov. 29	CHICAGO BEARS	*7:20 p.m.	NBC
Sun., Dec. 6	PHILADELPHIA EAGLES	*3:25 p.m.	CBS
Sun., Dec. 13	at Detroit Lions	*12 p.m.	FOX
Dec. 19/Dec. 20	CAROLINA PANTHERS	TBD	TBD
Sun., Dec. 27	TENNESSEE TITANS	*7:15 p.m.	NBC
Sun., Jan. 3	at Chicago Bears	*12 p.m.	FOX

-Start time and broadcast may shift due to NFL flexible scheduling

#### **NFL POSTSEASON DATES**

Jan. 9-10	AFC and NFC Wild Card Playoffs
Jan. 16-17	AFC and NFC Divisional Playoffs
Jan. 24	AFC and NFC Championship Games
Jan. 31	Pro Bowl, Allegiant Stadium, Las Vegas
Jan. 9-10 Jan. 16-17 Jan. 24 Jan. 31 Feb. 7	Super Bowl LV, Raymond James Stadium, Tampa Bay



# THE DOPE SHEET

### HEAD COACH MATT LAFLEUR

#### **LAFLEUR LEADS THE PACK**

Green Bay Packers Head Coach **Matt LaFleur** (la-flew-er) enters his second season looking to build off the success he guided the team to in Year 1.

- LaFleur is the first Packer head coach to start both of his first two seasons 2-0.
- ► LaFleur joined Phil Bengston (1968-69) as the only head coaches in franchise history to win the season opener in their first two seasons.
- LaFleur led the biggest one-year win improvement in franchise history last season:

Seasons	Win Improvement
1. 2018 (6) to 2019 (13	3) +7
2t. 1928 (6) to 1929 (12)	+6
2t. 1958 (1) to 1959 (7)	+6
2t. 1971 (4) to 1972 (10)	+6
2t. 1988 (4) to 1989 (10)	+6

► LaFleur (13-3) finished with the most NFL wins by a Packer head coach in their first season:

	Regular-Season
Head Coach, 1st Season	Record
1. Matt LaFleur, 2019	13-3
2t. Mike Holmgren, 1992	9-7
2t. Mike Sherman, 2000	9-7
4t. Forrest Gregg, 1984	8-8
4t. Mike McCarthy, 2006	8-8
4t. Ray Rhodes, 1999	8-8
7. Vince Lombardi, 1959	7-5

- LaFleur joined Jim Caldwell and Steve Mariucci as the only head coaches with 13-plus wins to go undefeated in their division in their first season.
- LaFleur tied for the third-most wins by an NFL head coach in their first season:

Re	gular-Season
Head Coach, First Season	Record
1t. Jim Caldwell, IND, 2009	14-2
1t. George Seifert, SF, 1989	14-2
3t. Matt LaFleur, GB, 2019	13-3
3t. Jim Harbaugh, SF, 2011	13-3
3t. Steve Mariucci, SF, 1997	13-3

- ► LaFleur became the first coach in franchise history to lead his team to a division title in his first season.
- LaFleur guided Green Bay to a 6-0 record in the NFC North. Dating back to 1967, it is just the second time (6-0 in 2011) that Green Bay has gone undefeated in division games.
- Dating back to 2002 when the NFC North was formed, the Packers are the only team to go undefeated in the division in a single regular season (2019, 2011).
- LaFleur led Green Bay to seven home wins, the most by a Packers head coach in his first season:

Head Coach, First Season	Home Record
1. Matt LaFleur, 2019	7-1
2t. Mike Holmgren, 1992	6-2
2t. Mike Sherman, 2000	6-2
4t. Forrest Gregg, 1984	5-3
4t. Ray Rhodes, 1999	5-3
6. Vince Lombardi, 1959	4-2

- While LaFleur was the first Packer head coach to lead his team to the postseason in his first year, he was the fourth consecutive head coach to win his first postseason game. The other three head coaches to win their first playoff game led Green Bay to the postseason in their second seasons (Mike McCarthy, Mike Sherman and Mike Holmgren).
- Dating back to 1970, LaFleur joined McCarthy as the only head coaches in franchise history to lead their teams to the NFC Championship Game in their first appearance in the postseason.
- ► LaFleur became the first head coach to reach a conference championship in his first season since Jim Harbaugh led San Francisco to the NFC Championship Game in 2011.
- LaFleur is the first head coach in franchise history to win seven of his first eight NFL games and the first to win his first three road NFL contests.
- LaFleur is the 19th NFL head coach and the first since Jim Harbaugh in 2011 to win at least seven of his first eight games (Elias Sports Bureau).
- He joined Vince Lombardi (3-0) as the only head coaches in franchise history to win their first three NFL games.
- It was the first time since 2015 and just the third time (2011) in the last 12 seasons that Green Bay has started 3-0.
- According to the Elias Sports Bureau, LaFleur joined John Harbaugh (2008) and Don Coryell (1973) as the only head coaches since the merger (1970) to win each of their first two games, both against divisional opponents.
- With a win at Chicago in Week 1 of 2019, LaFleur became the sixth head coach in franchise history to win his first game, joining Curly Lambeau, Vince Lombardi, Phil Bengston, Forrest Gregg and Ray Rhodes. He joins Lombardi as the only Packers head coaches to beat the Bears in their first game.
- LaFleur became only the second coach to make his headcoaching debut in the NFL's prime-time kickoff game (since 2002), joining Jim Zorn, who made his debut with Washington in a losing effort against the New York Giants (16-7) in 2008.
- LaFleur is in his 11th season in the NFL in 2019, having served as an offensive coordinator for two seasons (Los Angeles Rams, 2017; Tennessee Titans, 2018), a quarterbacks coach for six seasons (Washington Redskins, 2010-13; Atlanta Falcons, 2015-16) and an offensive assistant for two seasons (Houston Texans, 2008-09).
- During his first 10 seasons in the NFL, LaFleur was a part of offensive staffs that helped their teams rank in the top 10 in the league in total yards seven times (2008-09, 2012-13, 2015-17). In three of his last six seasons in the NFL, he was on a staff that helped its offense finish in the top five in the league in scoring, highlighted by No. 1 rankings in 2016 with the Falcons and in 2017 with the Rams.
- The former quarterback began his coaching career in 2003 at his alma mater, Saginaw Valley State. LaFleur has six seasons of coaching experience at the collegiate level.



Two years after he co-founded the Packers with Curly Lambeau, George Calhoun began writing a piece called The Dope Sheet, which served as the official press release from 1921-24.

#### **OFFENSIVE OUTBURST TO OPEN SEASON**

DOPE SH

The Packers opened the season with two victories fueled by excellent offensive performances.

- Green Bay joined the 1991 Buffalo Bills (87 points, 1,119 yards) as the only teams in NFL history to register 85-plus points and 1,000-plus total yards in the first two games of the season (per the Elias Sports Bureau).
- It is the first time since 1919 that the Packers have scored 40-plus points in both of their first two games.
- While the Packers have scored 40-plus points in two games this season, only one other team has reached the 40-point mark in a game (Dallas Cowboys, 40 vs. Atlanta in Week 2).
- Dating back to 1940, Green Bay is tied for the sixth most 40-plus point games it has recorded in a single season. In 2011, the Packers registered the most with six (profootball-reference.com).
- The Packers lead the NFL in points per game this season:

r	
<u>Team</u>	Points Per Game
1. Green Bay	42.5
2. Seattle	36.5
3. Baltimore	35.5
4. Las Vegas	34.0
5. Atlanta	32.0

- This season is the first time in team history (since 1940) that the Packers have rushed for 400-plus yards (417) and averaged 6-plus yards per carry (6.22) in the first two games of the season. The last NFL team to do it was the 2008 Atlanta Falcons (423 yards, 6.04 avg.).
- The Packers rushed for 259 yards and two TDs on 35 carries (7.4 avg.) in the Week 2 win over Detroit, the most rushing yards by Green Bay in a game since Dec. 28, 2003, vs. Denver (262 yards on 34 carries).
- Week 2 marked Green Bay's first game with 250-plus rushing yards and 40-plus points since Dec. 11, 1994, vs. Chicago (257 yards rushing and 40 points).
- Despite dealing with injuries, the Packers' offensive line only allowed one sack in the first two games. That is tied for the fewest sacks allowed in the first two games of the season in team history (last time: 2008).
- Green Bay is tied for the fewest sacks allowed in the NFL and ranks No. 1 in sacks per pass attempt this season:

Team	Sacks Allowed
1t. Green Bay	1
1t. New Orleans	2
3t. Cleveland	2
3t. Kansas City	2
3t. L.A. Rams	2
3t. Tennessee	2
7t. Five teams	3
Team	Sacks Per Pass Att.
1. Green Bay	1.35%
2. New Orleans	1.45%
3. Kansas City	2.53%

Green Bay ranks at the top or near the top of the NFL in the following offensive categories this season:

the following offensive categories this season:		
Team1. Green Bay2. Dallas3. Buffalo	Total Yards Per Game 505.0 475.0 464.0	
Team1. Green Bay2. Seattle3. Buffalo	Total Yards Per Play 7.11 6.88 6.63	
Team1. Green Bay2. Cleveland3. L.A. Rams	Rushing Yards Per Game 208.5 176.5 172.0	
Team1. Green Bay2. Cleveland3. San Francisco	Rushing Yards Per Play           6.22           5.69           5.65	
Team 1. Green Bay 2. Indianapolis 3. Buffalo	Avg. Time of Possession 38:01 35:54 35:06	
Team 1. Green Bay 2t. Dallas 2t. Pittsburgh 4t. Five teams	Two-Minute Offense (Points Scored) 14 10 10 7	
Team1. Green Bay2t. Buffalo2t. Dallas2t. Seattle	30-Plus-Yard Completions 6 4 4 4 4	
Team 1. Seattle 2. Green Bay 3. Las Vegas	Offensive Touchdowns 10 9 8	
Team 1t. Buffalo 1t. L.A. Rams 3t. Green Bay 3t. Baltimore 3t. Cleveland	20-Plus-Yard Plays 12 12 11 11 11 11	
Team 1. Indianapolis 2. Cleveland	<u>3 &amp; Out %</u> 0.0 (0-19) 4.8 (1-21)	

#### **COMEBACK TIMES THREE**

In Week 2, Green Bay rallied from 14-3 to beat the Detroit Lions 42-21, marking the third straight game the Packers overcame a double-digit deficit to beat the Lions.

- Green Bay became the fourth team in NFL history to defeat an opponent in three consecutive games, having trailed by 10-plus points in each of those contests (per the Elias Sports Bureau):
  - DET vs. CLE (11/22/09 11/12/17)
  - CAR vs. IND (12/3/95 10/12/03)
  - SEA vs. OAK (12/22/96 12/14/97)

# THE DOPE SHEET

### **THE FIRST MONTH**

Green Bay has been one of the most successful teams in the league early in the season.

► From 2008-19, the Packers finished the month of September with a record at or above .500 in 11 of 12 seasons, including each of the last six:

<u>Season</u>	September Record	Winning Pct.
2020	2-0	1.000
2019	3-1	.750
2018	2-1-1	.625
2017	3-1	.750
2016	2-1	.667
2015	3-0	1.000
2014	2-2	.500
2013	1-2	.333
2012	2-2	.500
2011	3-0	1.000
2010	2-1	.667
2009	2-1	.667
2008	2-2	.500

Since 2008, the Packers have the most September wins in the NFC and are tied for the second most in the NFL:

Team	Septemi	ber Wins (Since 2	2008)
1. New Eng	land	31	
2t. Green	Bay	29	
2t. Baltimo	re	29	
4. Dallas		27	
5t. Denver		26	
5t. Kansas	City	26	
7. Buffalo		25	
8t. Five tea	ms	24	

The Packers lead the NFL with 42.5 points per game this season. Green Bay ranks No. 3 in the NFL in points per game in the month of September since 2008:

Team Points	Scored in Sept. (2008-20)
<ol> <li>New Orleans</li> </ol>	27.4
<ol><li>New England</li></ol>	27.3
3. Green Bay	26.7
4. Atlanta	26.4
5. Baltimore	26.0
6. Denver	25.9
7. Philadelphia	25.2

- In 2015, QB Aaron Rodgers recorded a passer rating of 135.4 in the month of September. Dating back to 1948, it ranks No. 8 among NFL quarterbacks in the month of September (min. 40 pass attempts).
- Rodgers is one of five NFL QBs to record a 100-plus passer rating in both of his first two games this season.
- Rodgers has registered 22 September games with a passer rating of 100-plus since 2008, tied for No. 3 in the NFL over that span:

Sept. Games With 100-Plus		
Season	Passer Rati	ng (Since 2008)
1t. Philip River	s, SD/LAC/IND	23
1t. Matt Ryan,	ATL	23
3t. Aaron Ro	dgers, GB	22
3t. Drew Brees	, NO	22
5. Tom Brady,	NE/TB	19

- Rodgers recorded a passer rating of 100-plus in the month of September five times from 2011-19.
- Since 1948, Rodgers is the only quarterback in the NFL with a passer rating of 100-plus in the month of September (min. 500 att.) according to Sportradar:

Quarterback Pass	er Rating in Sept.
1. Aaron Rodgers, GB	103.1
2. Russell Wilson, SEA	99.9
3. Matt Ryan, ATL	99.3
4. Philip Rivers, SD/LAC/IND	98.9
5. Peyton Manning, IND/DEN	98.6

Dating back to 1948, Rodgers ranks in the top 10 in passing touchdowns thrown in the month of September (Sportradar):

Pa	assing TD	3
Quarterback	in Sept.	<u>GP</u>
1. Brett Favre, GB/NYJ/MIN	136	69
2. Peyton Manning, IND/DEN	120	56
3. Tom Brady, NE/TB	114	59
4. Drew Brees, SD/NO	107	61
5. Dan Marino, MIA	103	57
6. Aaron Rodgers, GB	93	44
7. Philip Rivers, SD/LAC/IND	91	50
8. Matt Ryan, ATL	86	44
9t. John Elway, DEN	80	62
9t. Eli Manning, NYG	80	50

Below are Rodgers' touchdown, interception and passerrating numbers for each season he has been a starter in the month of September:

			Passer
Season	Passing TDs	Ints	Rating
2020	6	0	119.4
2019	6	1	95.4
2018	7	1	97.4
2017	10	3	100.7
2016	7	1	98.6
2015	10	0	135.4
2014	9	1	109.1
2013	8	3	105.1
2012	7	3	95.7
2011	8	1	120.9
2010	5	3	93.3
2009	4	0	97.2
2008	6	3	91.4

- Dating back to 2019, WR Davante Adams has recorded the second-most receiving yards (570) and the third-most receptions (42) in the NFL in the month of September.
- RB Aaron Jones is tied for No. 3 in the NFL with three rushing TDs this season. Dating back to 2019, he ranks No. 3 in rushing TDs in September in the league:

		oucdowns In
<u>Season</u>	September	r (Since 2019)
1t. Christian McC	affrey, CAR	8
1t. Dalvin Cook, N	ЛIN	8
3. Aaron Jones	s, GB	7
4t. Nick Chubb, C	LE	6
4t. Mark Ingram,	BAL	6

### THE DOPE ON THIS WEEK'S OPPONENT:

HE DOPE SHEE



Packers at Saints: All-time regular season:

16-9

All-time, at New Orleans: 6-6 (5-6 at Mercedes-Benz Superdome) Streaks: The teams have each registered five wins in their last 10 regular-season matchups

Last meeting, regular season: Oct. 2, 2017, Lambeau Field, Saints won, 26-17 Last meeting, regular season, at New Orleans: Oct. 26, 2014, Mercedes-Benz Superdome, Saints won, 44-23

#### COACHES CAPSULES

Matt LaFleur: 15-3-0. .833: (1-1 postseason): 2nd NFL season

Sean Payton: 132-78, .629, (8-7 postseason); 14th NFL season

Head to Head: LaFleur 0-0 vs. Payton

vs. Opponent: LaFleur 0-0 vs. Saints; Payton 4-1 vs. Packers

MATT LaFLEUR ... In his second season as the Packers' 15th head coach.

- In his 12th season in the NFL, having previously served as an offensive coordinator for two seasons (Los Angeles Rams, 2017; Tennessee Titans, 2018), a guarterbacks coach for six seasons (Washington Redskins, 2010-13: Atlanta Falcons, 2015-16), and an offensive assistant for two seasons (Houston Texans, 2008-09)
- ▶ In his first season leading the Packers in 2019, because the first coach in club history to lead the team to the playoffs in his debut season. Also led the largest one-vear win improvement in team history (plus-seven wins).
- Became only the fifth coach in NFL history to win 13-plus regular-season games in his first season as a head coach (Jim Caldwell, George Seifert, Jim Harbaugh, Steve Mariucci)
- Guided the Titans' offense in 2018 to a No. 7 league rank-ing in rushing (126.4 ypg) as Tennessee registered 11 games with 100-plus rushing yards, tied for No. 2 in the ŇFL
- Helped the Rams lead the league in scoring with an average of 29.9 points per game in 2017, more than doubling their average from 2016 (14.0 ppg).
- Tutored QB Matt Ryan, who led the league in passer rating (117.1) in 2016 on his way to being named NFL Most Valuable Player by The Associated Press, and QB Robert Griffin III, who became the first QB in Washington franchise history to win AP Offensive Rookie of the Year in 2012.

SEAN PAYTON...Is in his 14th year as the Saints' 14th head coach.

- Has led New Orleans to eight playoff appearances, six NFC South titles and the franchise's first Super Bowl title following the 2009 season.
- Is the longest-tenured head coach in the NFC and trails only Bill Belichick of New England for the longesttenured head coach in the NFL.
- Has won eight postseason games with the Saints since taking over a franchise that had won just once in the postseason in the nearly 40 years prior to his arrival.
- Before joining New Orleans, coached for the Dallas Cowboys from 2003-05, serving as the assistant head coach/quarterbacks the first two years and the assistant head coach/passing game coordinator in his last vear
- ► Began his coaching career in the NFL as the quarterbacks coach for the Philadelphia Eagles in 1997-98 and then coached for the New York Giants from 1999-2002, serving as the offensive coordinator his last three seasons

#### THE PACKERS-SAINTS SERIES

- These clubs launched their series in 1968, when former Vince Lombardi assistants Phil Bengston (Packers) and Tom Fears (Saints) met in Milwaukee. The Packers, one year after winning Super Bowl II, defeated the second-year Saints, 29-7. Fears, a Packers assistant for five seasons, was New Orleans' first head coach.
- Green Bay and New Orleans are tied for No. 3 in the NFL with a .629 regular-season winning percentage since 2008.
- Since 2008, Saints QB Drew Brees (117 starts won) and Packers QB Aaron Rodgers (115 starts won) rank second and third in the NFL in QB starts won.

#### NOTABLE CONNECTIONS

Packers CB Parry Nickerson played at Tulane and is from New Orleans, La. ... Packers vice president of football administration/player finance Russ Ball spent six seasons (2002-07) with the Saints, the final two as vice president of football administration and the first four as senior football administrator...Packers general manager Brian Gutekunst assisted the offensive line of the Saints during training camp in the summer of 1995...Saints RB Ty Montgomery played four seasons (2015-2018) with Green Bay...Saints TE Jared Cook spent the 2016 season with the Packers...New Orleans T Ryan Ramczyk played at Wisconsin and Wisconsin-Stevens Point and is a native of Stevens Point, Wis. ... Saints LB Zach Baun played at Wisconsin and is a native of Brown Deer, Wis. ... Saints quarterbacks coach Joe Lombardi is the grandson of legendary Packers Head Coach Vince Lombardi...Saints QB Taysom Hill was a part of the Packers training camp and preseason roster in 2017...Packers defensive line coach Jerry Montgomery spent the 2002 training camp on the Saints roster...Packers G Elgton Jenkins and Saints DB J.T. Gray played together at Clarksdale (Miss.) High School in 2013 before both attending Mississippi State...Packers defensive backs coach Jerry Gray and special teams quality control coach Rayna Stewart both coached for the Titans during Cook's stint with the team (2009-12)...Saints C Nick Easton and RB Latavius Murrav both spent time with the Vikings when Gray coached the team's defensive backs from 2014-19...Packers running backs coach Ben Sirmans held the same position for the St. Louis Rams from 2012-15, during which time Cook and Saints DB Janoris Jenkins were on the roster...Packers G/T Billy Turner played with Saints WR Emmanuel Sanders for the Broncos from 2016-18.. Saints LB Craig Robertson played alongside Packers LB Christian Kirksey on the Browns defense from 2014-15... Packers defensive coordinator Mike Pettine, special teams coordinator Shawn Mennenga and assistant defensive backs coach Rvan Downard all spent time with the Browns organization during Robertson's tenure with the team (2012-15) and Saints secondary coach Aaron Glenn was on Pettine's coaching staff in 2014-15...Pettine and Packers outside linebackers coach Mike Smith coached Saints LB Demario Davis when Davis was with the Jets in 2012...Mennenga was a special teams assistant for the Browns when Davis played for the team in 2016... New Orleans LB Michael Burton played alongside Packers S Adrian Amos on the Bears' roster during the 2017-18 seasons...Packers assistant offensive line coach Luke Butkus (2002) and coaching assistant Ruvell Martin (2004) both played for the Chargers during Saints QB Drew Brees's tenure with the team...Butkus coached the offensive line at Illinois during the senior season of Saints DB Justin Hardee (2016)...Former college teammates include: Packers RB Jamaal Williams and Saints QB Taysom Hill (Brigham Young); Packers CB Chandon Sullivan and Saints K Will Lutz (Georgia State); Packers CB Jaire Alexander and Saints DT Sheldon Rankins (Louisville); Packers C Corey Linsley and Saints WR Michael Thomas (Ohio State); Packers LB Rashan Gary, G Jon Runyan and Saints OL Cesar Ruiz (Michigan).

#### **DIVISION DOMINANCE**

- Green Bay started off the 2020 season with continued success in the NFC North, defeating the Minnesota Vikings in Week 1 and the Detroit Lions in Week 2.
- Green Bay's eight-game divisional winning streak is tied for the second longest for the franchise since the league went to a divisional format in 1967:

	Divisional
Seasons	Winning Streak
1. 2010-12	12
2t. 2019-20	8
2t. 1996-97	8
2t. 2001-02	8
5. 1997-98	7

- In 2019, the Packers clinched their 24th division title and first since 2016.
- Matt LaFleur was the first head coach in team history to lead the Packers to a division title in his first season.
- It was the sixth division title Green Bay has won with Aaron Rodgers as the starting guarterback.
- LaFleur is one of four head coaches to debut in the Super Bowl era to win his first eight divisional games with a team. All coaches listed below were in their first career head-coaching positions (via the Elias Sports Bureau):

	In a Ro	ional Wins ow To Start
Head Coach	Head Coa	aching Career
1. Steve Mariucci, S	SF, 1997-98	12
2. Chan Gailey, DAI	_, 1998-99	10
3. Raymond Berry,	NE, 1984-85	9
4. Matt LaFleur,	GB, 2019-20	08
5t. Jim Haslett, NO	2000	7
5t. Barry Switzer, D	AL, 1994	7

Dating back to 1995, the Packers have the secondmost division titles in the NFL:

Team	Division Titles (Since 1995)
1. New England	*19
2. Green Bay	*13
3. Pittsburgh	12
4. Indianapolis	10
5t. Philadelphia	*9
5t. Seattle	9
7t. Dallas	8
7t. Denver	8
7t. Kansas City	*8
*2019 Division (	Champion

- The Packers finished with a 6-0 division record in 2019 for just the second time (2011) since 1967.
- Green Bay joined Kansas City (6-0) as the only teams to be undefeated in division games during the 2019 regular season.
- From 2011-19, the Packers were one of four NFL teams (Denver, Indianapolis, Kansas City) to go undefeated in division games in two seasons.
- Green Bay allowed the third-fewest points in division games in the NFL in 2019 (84). Dating back to 2002 when the NFC North was formed, 2019 marked the third time that the Packers gave up less than 100 points to division opponents in a single season (83 in 2010 and 90 in 2006):

	Points Allowed In	
<u>Season</u>	Division Games (2002-19)	
1.2010	83	
2. 2019	84	
3. 2006	90	

The Packers scored 43 points at Minnesota in Week 1 and 42 points versus Detroit in Week 2 this season. Dating back to 2002, it was the sixth-most points and tied for the seventh-most points Green Bay has scored in a division game:

Point Scored In A		
Year/Opp. NFC North	Game (Since 2002)	
1. 2014 vs. Chicago	55	
2. 2008 at Detroit	48	
3t. 2011 vs. Detroit	45	
3t. 2011 vs. Minnesota	45	
5. 2013 at Minnesota	44	
6. 2020 at Minnesota	43	
7t. 2020 vs. Detroit	42	
7t. 2014 vs. Minnesota	42	
9. 2002 vs. Detroit	40	

RB Aaron Jones registered five rushing TDs against NFC North opponents last year, the most by a Packer since Ahman Green in 2003 (six) and tied for No. 1 in the NFL in 2019. Jones has three rushing TDs in two NFC North games this season and his eight since the start of last season rank No. 1:

	Rushing TDs Against		
Player	NFC Nort	h Teams (2	<u>2019-20)</u>
1. Aaron Jo	nes, GB	8	
2. Dalvin Cook	, MIN	7	
3t. Ezekiel Ellio	ott, DAL	4	
3t. Josh Jacob	os, OAK	4	
3t. Jordan Hov	ward, PHI	4	

LB Za'Darius Smith recorded a sack in each of the two division games this season. Smith ranks No. 1 in sacks against NFC North opponents since 2019:

	Sacks Against		
Player	NFC North	Teams (2019-20)	
1. Za'Darius	Smith, GB	7.5	
2. Danielle Hun	ter, MIN	6.0	
3. Kenny Cla	rk, GB	4.5	
4t. Preston S	mith, GB	4.0	
4t. Matthew loa	nnidis, WAS	4.0	
4t. Trey Flowers	s, DET	4.0	

- Dating back to 2019, the Packers have 24 sacks against NFC North teams, seven more than any other team against the division over that time span.
- In 2019, Green Bay swept the regular-season series with Minnesota for the the seventh time in the last 18 years (since 2002). With a win this season in Week 1, the Packers have beaten the Viknings three straight times for the first time since 2014-15.
- The Packers swept the 2019 regular-season series with the Bears for the 15th time in the last 26 years (since 1994) and the seventh time in the last 11 seasons.
- Green Bay gave up a total of 16 points in two games to the Bears in 2019. Dating back to 1940, that was the seventh-fewest points the Packers allowed to Chicago in a single regular season and the fewest since giving up nine in two games in 1994 (according to pro-footballreference.com).
- The 42 points that the Packers allowed to the Vikings and Bears last season were the fewest in a season by Green Bay since 1994 (32).

# THE DOPE SHEET

### **NOTES FROM WEEK 1**

The Green Bay Packers opened up the 2020 season with a victory at the Minnesota Vikings.

- It was the second straight year the Packers opened the season with a road victory over an NFC North opponent (10-3 at Chicago in 2019).
- Dating back to 2000, Green Bay leads the NFL in winning percentage in Week 1 road games:

Record In Week 1			
Team Road Games (Since 2000) Pct.			
1. Green Bay	6-3	.667	
<ol><li>New England</li></ol>	5-3	.625	
3t. Kansas City	6-4	.600	
3t. N.Y. Jets	6-4	.600	
5. Philadelphia	7-5	.583	

- ► For the **first time in franchise history**, the Packers scored 40-plus points (43), totaled 500-plus yards (522), registered 30-plus first downs (31) and had no turnovers in a game.
- In the win at Minnesota, Green Bay scored the secondmost points they have scored in a Week 1 game in franchise history:

Points Scored In	
Season Week 1	Games (Since 1919)
1. 1919 vs. Menominee N	E A.C. 53
2. 2020 at MIN	43
3. 2011 vs. NO	42
4t. 1983 at HOU	41
4t. 1965 at PIT	41
6. 1998 vs. DET	40

- The 43 points scored at Minnesota in Week 1 were the most the Vikings have given up at U.S. Bank Stadium and the most allowed under head coach Mike Zimmer (since 2014).
- Despite dealing with injuries along the offensive line, the Packers did not allow a sack in Week 1, marking the 10th regular-season game since 2014 in which the Vikings defense did not record a single sack and the first since Dec. 30, 2018, vs. Chicago. It was also the first time the Packers did not allow a sack to Minnesota since Oct. 24, 2010.
- The Packers had the ball for 41:16 in Week 1, Green Bay's highest time of possession since controling the ball for 41:39 vs. San Francisco on Nov. 22, 2009.
- QB Aaron Rodgers threw for four TDs in Week 1 at Minnesota, joining QB Lynn Dickey (five at HOU in 1983) and QB Brett Favre (four at TB in 1996 and four vs. OAK in 1999) as the only Packers with four-plus passing TDs in Week 1 since 1948.
- Rodgers also threw for 364 yards, zero interceptions and a 127.5 passer rating against the Vikings. It was his 16th career game with at least 300 passing yards and four TD passes, tied with Pro Football Hall of Famer Dan Marino (16) for the fourth-most such games in league annals.

- ▶ WR Davante Adams hauled in 14 receptions for 156 yards (11.1 avg.) and two TDs, tying Don Hutson (1942) for the most receptions in a single game in franchise history. Adams is the only player in Packer history to record three or more games with 13-plus receptions:
  - 14 rec.: Davante Adams, at Min., 9/13/20 (156 yds.)
  - 14 rec.: Don Hutson, at NYG, 11/22/42 (134 yds.)
  - 13 rec.: Don Hutson, vs. CleR, 10/18/42 (209 yds.)
  - 13 rec.: Davante Adams, vs. CHI, 10/20/16 (132 yds.)
  - 13 rec.: Davante Adams, at MIN, 12/23/19 (116 yds.)
- Adams also became the first player in franchise history to have three straight 100-yard receiving games against Minnesota (2019-20).
- Along with Adams, Packers WRs Allen Lazard (four rec. for 63 yds. and a TD) and Marquez Valdes-Scantling (four rec. for 96 yds. and a TD) also contributed in Week 1. It was just the second time that Green Bay's wide receivers combined for 20-plus receptions (22), 300-plus receiving yards (337) and four-plus receiving TDs (four) in the same game since the merger (vs. Denver, Oct. 2, 2011, 20 rec. for 337 yds. and four TDs).
- CB Jaire Alexander became the first Packers DB with a safety since Doug Hart in the 1971 season opener at the New York Giants.
- According to Sportradar, Alexander and Hart (1971) are the only Packers to register an interception and safety in the same game, dating back to 1948.
- Alexander also intercepted Minnesota QB Kirk Cousins in Week 1 to become the fifth NFL player to record a sack, interception and a safety in a single game since 2000, joining Rocky Boiman (Week 4, 2003), Calais Campbell (Week 5, 2016), James Harrison (Week 11, 2008) and Adalius Thomas (Week 2, 2006).

### **ON THE ROAD AGAIN**

Green Bay has performed well on the road over the years and this season has been no different.

- The Packers opened with a victory at Minnesota to stretch their regular-season road winning streak to four.
- Green Bay was 6-2 (.750) on the road during the 2019 regular season, marking just the fourth time since 1978 (7-1 in 2011 / 6-2 in 2007 and 2004), when the NFL went to a 16-game schedule, that Green Bay won six-plus road games in the regular season (pro-football-reference.com).
- Dating back to 2000, the Packers have been able to stay above the .500 mark on the road, a notable achievement in the National Football League.
- Since 2000, Green Bay is one of only six NFL teams to have a regular-season road record above .500:

Team	W-L Record	Pct.
1. New England	107-54-0	.665
2. Philadelphia	93-66-1	.581
3. Pittsburgh	93-67-1	.581
4. New Orleans	90-71-0	.559
5. Indianapolis	88-73-0	.547
6. Green Bay	84-77-0	.522
7t. Dallas	77-84-0	.478
7t. Denver	77-84-0	.478
7t. N.Y. Giants	77-84-0	.478
10. Seattle	75-85-1	.469

# HE DOPE SHEET

### **HOME SWEET HOME**

Green Bay has a long tradition of playing well at Lambeau Field, and it has continued this seson.

- Green Bay has won eight straight home openers (2013-20), further extending the longest streak in team history. Since 2007, the Packers are 13-1 in their first game of the season at Lambeau Field.
- Green Bay has 234 victories at Lambeau Field, the most home wins by any franchise at one stadium in NFL history.
- Dating back to 2018, the Packers are 13-3-1 at home during the regular season, a .794 winning percentage that is No. 3 in the NFL over that span. Green Bay's three losses are tied for the second fewest at home in the NFL since 2018.
- Last season Green Bay finished with a 7-1 record at home, registering a .875 winning percentage that tied for No. 1 in the NFL:

Team Record At Home (2019) P		Pct.
1t. Green Bay	7-1	.875
1t. Baltimore	7-1	.875
3t. Four teams	6-2	.750

- The Packers' 7-1 record at home in 2019 was their best since finishing 8-0 in 2014.
- The victory over Oakland in Week 7 (2019) was the 15th in the last 18 games the Packers have played against an AFC team at Lambeau Field.
- ► Green Bay has finished with a record of .500 or better at home for each season from 2007-19:

<u>Season</u>	Home Record
2020	1-0
2019	7-1
2018	5-2-1
2017	4-4
2016	6-2
2015	5-3
2014	8-0
2013	4-3-1
2012	7-1
2011	8-0
2010	7-1
2009	6-2
2008	4-4
2007	7-1

Since 2007, Green Bay ranks No. 2 in the NFL at home during the regular season:

	Record At		
<u>Team</u>	Home (Since 2007)	Pct.	
1. New England	91-14	.867	
2. Green Bay	79-24-2	.762	
<ol><li>Baltimore</li></ol>	77-28	.733	
<ol> <li>Pittsburgh</li> </ol>	76-29	.724	
5t. New Orleans	71-34	.676	
5t. Seattle	71-34	.676	
7. Minnesota	70-35	.667	

Since the start of 2014, Green Bay ranks in the top five in winning percentage at home during the regular season:

Record At		
<u>Team</u>	Home (Since 2014)	Pct.
1. New England	41-8	.837
2. Kansas City	37-12	.755
3. Green Bay	36-12-1	.745
4. Pittsburgh	35-14	.714

 Green Bay finished with a plus-49 point differential at home during the 2019 regular season, the highest by the Packers since 2016 (plus-60). Green Bay ranked No.
 6 in the NFL in point differential at home last season. This season, Green Bay ranks No. 2 in the league:

-	Point Differential
<u>Team</u>	At Home (2020)
<ol> <li>Baltimore</li> </ol>	+32
2. Green Bay	+21
<ol><li>Indianapolis</li></ol>	+17
4. Arizona	+15
5t. Kansas City	+14
5t. Tampa Bay	+14

- ▶ Green Bay has given up one sack at home this season. The Packers tied for No. 5 in the NFL in sacks allowed at home (12) last season.
- OB Aaron Rodgers has started 87 home games during the regular season for Green Bay, with the Packers holding a 69-17-1 record in those contests. He has completed 1,941 of 2,947 passes (65.9 pct.) for 23,553 yards (270.7 per game), 197 touchdowns, 35 interceptions and a passer rating of 107.6.
- Rodgers ranks No. 1 in the NFL since 1970 in passer rating at home as a starter (min. 500 pass att.), according to Sportradar:

Player	Passer Rating At Home (Since 1970)
1. Aaron Rodgers, G	
2. Deshaun Watson, HC	)U 106.1
3. Patrick Mahomes, KO	C 105.5
4. Russell Wilson, SEA	104.0
5. Drew Brees, SD/NO	103.9

- Rodgers had a passer rating of 101.6 at home last season, No. 9 in the NFL (min. 150 pass att., Sportradar).
- Rodgers has led Green Bay to a 18-3-1 record in his last 22 starts at home, recording a passer rating of 100-plus in 11 of those games, including the first perfect passer rating (158.3) of his career in a Week 7 win over Oakland last season.
- RB Aaron Jones ranked No. 1 in the NFL in rushing TDs (10) at home last season and tied for No. 1 in the league in total TDs (11) at home in 2019.
- Jones has played in 19 home games in his career and has scored 19 touchdowns (18 rushing and one receiving).
- Jones ranks in the top five in the NFL in games with a TD and rushing TDs at home since 2017:

	Rushing TDs
Player	At Home (Since 2017)
1. Todd Gurley, LAR	
2t. Aaron Jones, (	GB 18
2t. Derrick Henry, TE	EN 18
4. Christian McCaffr	
5. Mark Ingram, NO/	/BAL 15

# THE DOPE SHEET

### AMONG THE BEST IN 2019

- Green Bay finished the regular season with a five-game winning streak, which tied for the third-longest winning streak to end a regular season in team history.
- The Packers' 13-3 record in 2019 tied for the team's second-best regular-season record since the NFL went to a 16-game schedule in 1978:

R	egular-Season
<u>Season</u>	Record
1 2011	15-1
<b>2t. 2019</b> , 2007, 1997, 1996	<b>13-3</b>
5t. 2014, 2002, 2001	12-4

Green Bay was one of four NFL teams with at least 13 wins during the 2019 regular season, with three of those teams residing in the NFC:

Team Regula	ar-Season Record (2019)
1. Baltimore	14-2
2t. Green Bay	13-3
2t. New Orleans	13-3
2t. San Francisco	13-3
5t. Kansas City	12-4
5t. New England	12-4
7. Seattle	11-5

- Dating back to 1978, it was only the second time (2011) that the NFC had three teams finish with 13-plus wins in a regular season. It was the fifth time (2017, 2011, 2007, 1999) that the NFL had four teams finish with 13-plus wins in the same season.
- ▶ From 2010-19, the Packers led the NFC with a regularseason record of 102-56-2 (.644) and Seattle ranked No. 2 with a record of 100-59-1 (.628).
- ► The Packers were 10-2 (.833) in 2019 in Sunday games, tied for No. 2 in the NFL:

<u>Team</u>	Sunday Record (Win Pct.)
1. Baltimore	12-2 (.857)
2t. Green Bay	/ 10-2 (.833)
2t. San Francisc	0 10-2 (.833)
<ol> <li>New Orleans</li> </ol>	10-3 (.769)
5. Kansas City	10-4 (.714)
5. Minnesota	7-4 (.636)
6t. Dallas	6-5 (.545)
6t. L.A. Rams	6-5 (.545)

Green Bay finished 10-2 (.833) against NFC teams during the 2019 regular season, tied for No. 1 among NFC teams:

<u>Team</u> 1t. Green Bay	NFC vs. NFC <u>Record (Win Pct.)</u> 10-2 (.833)
1t. San Francisco	10-2 (.833)
3t. New Orleans	9-3 (.750)
3t. Seattle	8-4 (.667)
5t. Five teams	7-5 (.583)

Dating back to 2000, the Packers' 10 wins against NFC teams in 2019 were the second most they registered in one season (12-0 in 2011).

- RB Aaron Jones finished No. 1 in the NFL in 2019 in rushing TDs (14) against NFC teams.
- Jones' 14 rushing TDs against the NFC during the 2019 regular season were most by a Packer in a single season since 1970:

Packer, Season Vs.	Rushing TDs NFC (Since 1970)
1. Aaron Jones, 2019	14
2t. Ahman Green, 2003	10
2t. Ahman Green, 2001	10
4t. Eddie Lacy, 2014	8
4t. Eddie Lacy, 2013	8
4t. Ryan Grant, 2009	8
4t. Ahman Green, 2001	8

- Jones rushed for 918 yards against NFC teams in 2019, tied for No. 3 in the NFL.
- ►For just the fourth time since 1978 (7-1 in 2011 / 6-2 in 2019, 2007 and 2004), when the NFL went to a 16-game schedule, Green Bay won six-plus road games in the regular season (pro-football-reference.com).

#### 2019 AWARDS

- T David Bakhtiari and quarterback Aaron Rodgers were original selections to the Pro Bowl in 2019 and WR Davante Adams, DL Kenny Clark and LB Za'Darius Smith were named to the Pro Bowl as injury replacements.
- It was the most Pro Bowlers for the Packers since five were selected in 2015.
- Bakhtiari earned his second trip to the Pro Bowl and his first original selection after being chosen as an injury replacement for Philadelphia Eagles T Jason Peters in 2016.
- Bakhtiari was named second-team All-Pro by The Associated Press in 2019, marking the fourth year in a row he was named All-Pro by the AP (second team in 2016-17 and first team in 2018).
- Bakhtiari was also named All-NFC by the Professional Football Writers of America for the second consecutive season.
- For Rodgers, it marked the eighth Pro Bowl selection of his career (2009, 2011-12, 2014-16, 2018-19). He has the second-most selections by a Green Bay quarterback, trailing Brett Favre's nine (1992-93, 1995-97, 2001-03, 2007), and is tied for the third-most selections by a Packer behind only Favre and T Forrest Gregg (nine).
- It was Adams' third straight trip to the Pro Bowl (2017-19), making him the first Packer WR to make three consecutive Pro Bowls since Sterling Sharpe (1992-94).
- Clark and Smith each earned their first trip to the Pro Bowl.
- Clark joined Mike Daniels (2017), B.J. Raji (2011), Bob Brown (1972), Henry Jordan (1960-61, 1963, 1966) and Dave Hanner (1953-54) as the only Packers defensive tackles to make the Pro Bowl.
- Smith was the first Green Bay linebacker to make the Pro Bowl since Clay Matthews and Julius Peppers in 2015.
- G Elgton Jenkins and S Darnell Savage were selected to the PFWA All-Rookie team. Dating back to 1974, it marks the seventh time and the first time since 2014 that Green Bay has had multiple players selected to the team. It is only the fourth time that the Packers have had an offensive player and a defensive player selected in the same year (1978, 2006, 2014).

# DOPE SH

	NFL Regular- <u>Offense</u>	Season Rank Defense
at Minnesota Vikings (0-2)	30	29
Detroit Lions (0-2)	17	28
at New Orleans Saints (1-1)	21	8
Atlanta Falcons (0-2)	4	31
at Tampa Bay Buccaneers (	1-1) 25	11t
at Houston Texans (0-2)	24	20
at San Francisco 49ers (1-1)	19	6
Jacksonville Jaguars (1-1)	20	23
at Indianapolis Colts (1-1)	11	1
Chicago Bears (2-0)	23	16
Philadelphia Eagles (0-2)	28	9
Carolina Panthers (0-2)	9	15
Tennessee Titans (2-0)	18	25

### A LOOK AT THE SCHEDULE

The Green Bay Packers' 2020 NFL regular-season schedule is highlighted by five prime-time contests (subject to flexible scheduling) on the original schedule for the seventh straight year (2014-20).

- ▶ The Packers opened the season at the Minnesota Vikings for the first time in team history, marking the third straight year that Green Bay will face a divisional foe in Week 1, which last happened in 1996-98 when the Packers were in the NFC Central. The previous time the two teams met in Week 1 was in 2008 on Monday Night Football at Lambeau Field.
- ► For the third consecutive year. Green Bay opened the season with two NFC North games as they hosted the Detroit Lions in Week 2. It was the earliest the Lions have visited Green Bay since 2003 (Week 2).
- ▶ In Week 3, Green Bay travels to New Orleans to face the Saints in a Sunday night contest, marking the third straight prime-time meeting at the Saints (2008 on MNF, 2014 on SNF). The winning team has scored 34-plus points in seven of the last nine matchups.
- ▶ The Packers will have another night game in Week 4, this time against the Atlanta Falcons, marking the second time in three years (2018) that Green Bay has a MNF contest going into its bye.
- ▶ After the third Week 5 bye (1995, 2009) for the Packers, they will play their only set of back-to-back road games. the fewest in a season for Green Bay since 2013 (zero).
- ▶ The Packers make their first trip to Tampa since a 20-3 win in 2014 to take on the Buccaneers in Week 6 and then head to Houston to face the Texans in Week 7. It is the fifth matchup between the Packers and Texans, with

**2020 SCHEDULE NOTES** 

Green Bay holding a 3-1 lead, including a 2-0 mark in Houston.

- ▶ Green Bay returns home and to an NFC North opponent in Week 8 when it hosts the Vikings, marking the first time since 2009 that Minnesota and Green Bay will square off twice by Week 8.
- The Packers then face a long trip on a short turnaround. traveling west to take on the San Francisco 49ers on a Thursday night in Week 9. It is the first-ever Thursday meeting between the teams.
- ▶ The Packers next take on two AFC South teams, hosting the Jacksonville Jaguars in Week 10 and visiting the Indianapolis Colts in Week 11. The Packers are 4-2 all-time against the Jaguars, including wins in both of the last two matchups (2012 in Green Bay and 2016 in Jacksonville), while Green Bay is looking for its first regular-season win in Indinapolis, having lost the previous four games at the Colts.
- Green Bay will then return to Lambeau Field, finishing the regular season with four of its last six games at home for the first time since 1977.
- ▶ The matchup against Chicago in Week 12 on a Sunday night at Lambeau Field marks the 15th consecutive regular season that the Packers and Bears have squared off in primetime. It also will be the third and final home game in November, the most for Green Bay in the month of November since 2014.
- ▶ The Packers stay at home to face the Philadelphia Eagles in Week 13. It is the Eagles' first visit to Lambeau Field in the month of December. In the last six meetings in Green Bay, four have been decided by seven points or less.
- In Week 14, Green Bay goes to Detroit to face the Lions. The Packers swept the season series last season for the ninth time in the last 16 years.
- ▶ Week 15 brings a game against the Carolina Panthers that will take place on either Saturday or Sunday. The date and time will be determined at least four weeks in advance of the game. Five of the last six matchups between the teams have been decided by eight points or less, including a 24-16 victory by Green Bay last season at Lambeau Field. The Packers have a 5-2 mark at home vs. Carolina, scoring 30-plus points in five of those games.
- Green Bay's last regular-season home game is slated for a Sunday night versus the Tennessee Titans in Week 16, the second-ever prime-time game against the Titans (MNF in 2004). It is one of two prime-time contests in 2020 for Green Bay against teams that played in the conference championship games last season (San Francisco).
- ▶ For the fourth time in the last five years, Green Bay will end the regular season on the road, traveling to Chicago to take on the Bears. It is the first time since 2013 that the Packers will close out the regular season at Chicago and marks only the second regular-season meeting between the teams at Soldier Field in the month of January (2004 season).

### **CONSECUTIVE SELLOUT STREAK ON PAUSE**

Due to health and safety concerns, the Packers made the decision to not have fans at the first two home games of the 2020 season and did not sell tickets, which puts a pause to the franchise's sellout streak at 350 regular-season games (not including replacement games).

- The league's longest-tenured stadium, Lambeau Field is hosting its 64th season of football in 2020. For the victory over Seattle in the Divisional round of the 2019 playoffs, 78,998 Packers fans filled Lambeau Field for the second-highest paid attendance in stadium history (79,704 in the Divisional round of the 2014 playoffs versus Dallas).
- Across American professional sports, only Boston's Fenway Park (1912) and Chicago's Wrigley Field (1914) have longer tenures.

### **BREAKING DOWN THE ROSTER**

The Packers enter Week 3 of the 2020 with a 52-man roster that is composed of 24 offensive players, 25 defensive players and three specialists.

- Of the 52 players on Green Bay's roster, 30 of them (57.7 percent) were draft picks of the Packers. Green Bay has seven players that were drafted in the first round, including six that were selected by the Packers.
- Green Bay has 12 players on the roster that began their careers as undrafted free agents.
- Nearly 40 percent of the players (20 of 52, 38.5 percent) on Green Bay's roster entered the league as a sixthround or seventh-round pick or as an undrafted player.
- Of the 52 players on the roster, 46 of them (88.5 percent) are 28 years old or younger (as of September 22, 2020) and 20 players (38.5 percent) are 24 years old or younger.
- Of the 52 players on the roster, 15 of them (28.8 percent) played collegiately outside of the "Power Five" conferences (ACC, Big 10, Big 12, Pac-12 and SEC).

# **PRONUNCIATION GUIDE**

### PLAYERS

PLATERS	
Montravius Adams	mon-TRAY-vee-us
Jaire Alexander	ji-air
Adrian Amos	AY-miss
David Bakhtiari	bock-tee-R-ee
Reggie Begelton	BEG-ul-tin
	duh-mar-ee-ay
Josiah Deguara	duh-gwa-rah
	kay-be-on N-toe
	FUN-chess
	tee-puh nah-lee-eye
	kuh-DARR HOLE-man
	EL-ton
	KEE-KEE
	luh-ZARD
	love-it
	kuh-MALL
	(rhymes with Josh) NY-man
	PREV-ih-lahn
	zuh-DARE-ee-us
	eck-wah-nihm-ee-ous
	step-uh-nack
	JAYCE
	CHAN-din
Marquez Valdes-Scantling	Jmar-KWEZ

### GREEN BAY'S ROSTER ...

### BY AGE (as of September 22, 2020)

21 players
25 players
3 players
3 players

#### **BY EXPERIENCE**

R-1	10 players
2-3	20 players
4-5	9 players
6-9	10 players
10-plus	3 players

#### BY DRAFT ROUND

1st	7 players
2nd/3rd	13 players
4th/5th	12 players
6th/7th	8 players
Undrafted	12 players

#### BY COLLEGIATE CONFERENCE

SEC	11 players
Big 10	10 players
Pac-12	7 players
ACC	5 players
Big 12	4 players
NCAA Division I FCS	4 players
American	3 players
Mountain West	3 players
FBS Independents	1 player
Conference USA	1 player
MAC	1 player
NCAA Division II	1 player
Sun Belt	1 player

#### COACHES

Wendel Davis	WEN-del
Ryan Downard	DOWN-erd
Kevin Koger	KO-ger
Matt LaFleur	la-flew-er
Mark Lovat	luh-VOTT
Ruvell Martin	ROO-vell
Shawn Mennenga	MEN-in-guh
Kirk Olivadotti	ah-luh-vuh-DOT-ee
Justin Outten	OW-ten
Mike Pettine	PETT-in
Adam Stenavich	STEN-uh-vitch
Rayna Stewart	ruh-NAY

#### **BRIAN GUTEKUNST INTERVIEWS**

One-on-one interviews with Gutekunst should be arranged through Jason Wahlers (920-569-7210).

#### MATT LaFLEUR PRESS CONFERENCES

- During the regular season, LaFleur generally will be available via Zoom on Monday, Wednesday, Thursday, Friday and after games.
- One-on-one interviews with LaFleur should be arranged through Jason Wahlers (920-569-7210).

#### **PLAYER INTERVIEWS**

HE DOPE SH

- During the regular season, players will be availble via Zoom generally on Monday, Wednesday, Thursday, Friday and following games.
- All interviews with players on the practice squad or injured reserve need to be requested and approved through the communications department.
- At the conclusion of all games, players will be made available via following the NFL's standard "cooling-off" period.
- Any requests to interview players other than on the aforementioned days should be directed to a member of the Packers' communications department.

#### **ASSISTANT COACH AVAILABILITY**

- Coordinators Nathaniel Hackett (offense), Mike Pettine (defense) and Shawn Mennenga (special teams) – will continue to serve as primary spokesmen in their respective areas.
- During the regular season, coordinators will be available via Zoom once a week. Position coaches generally will be available via Zoom every week with offensive and defensive assistant alternating weeks. Specific availability will be included in our weekly advisory.
- Following games, LaFleur will be the only coach available to the media.
- Position coaches are available for questions on specific players and their position group only. Broader interview topics need to be directed to the respective coordinators.
- No assistant coach should be contacted directly by telephone (at his desk, home or on his cell phone), or by email. All interviews must be arranged through the communications department.
- Sarah Quick (920-569-7213) serves as the primary contact for assistant coaches. In her absence, feel free to contact another member of the communications staff.

#### PRACTICE ACCESS, PHOTOGRAPHY AND Social-Media Guidelines

- During the regular season, practices will be open to 2M and 3-OA media who regularly cover the team for designated periods during the beginning of each session, similar to previous seasons. Also as in prior years, photo/video opportunities will be limited to the beginning portions of practice.
- The team reserves the right to limit photography/video to certain periods for competitive reasons. This restriction applies to both training-camp and regular-season practices.
- During practice periods in which B-roll and still photography are NOT permitted, the media may not utilize camera phones, either. The communications staff will alert the media of the permissible "shooting" periods before and during each practice.
- Video of practice or Zoom press conferences by an individual or media outlet can be posted on social-media sites in compliance with the NFL online-content policy.
- No live-streaming or live broadcast of practice or Zoom press conferences is permitted by an individual or media outlet at any time on any platform.

- NO entries about specific schemes, personnel groupings or anything that might be related in any way to game planning. If you have ANY questions about this, please ask a member of the Packers' communications staff before posting.
- NO entries regarding "football communications," including specific exchanges between coaches and players that might be overheard. Acknowledgement that the conversation occurred is acceptable, but we ask that the details of the conversation be withheld.
- NO detailed speculation as to the potential nature or severity of an injury until LaFleur has addressed it following practice. Once again, acknowledging that an injury occurred and providing general details (i.e., "right leg..." or "left wrist ...") is permitted, but anything beyond that would be purely speculative and possibly inaccurate.
- Photographers (video and still) are asked to avoid filming, photographing, printing and/or airing any shots of any injury situation, while the injury occurs, while trainers attend to/treat the injured player, and while the player is leaving the field, either on his own or with aid. This includes minor injuries. The team will allow shots of players after they've been treated. For instance, cameras are allowed to shoot a player on the sideline with ice on his knee, after trainers have left. However, cameras are not allowed to film a player on crutches, either on the field or in the locker room. If outlets choose not to respect this policy – or any other policy – the team will have no choice but to consider limiting access to the field and/or locker room.

#### **ONLINE-CONTENT POLICY**

- According to the 2020 NFL non-game online-content policy, accredited organizations may distribute online non-game audio and video content, including press conferences, training camp, practice and/or interviews at NFL venues or events, acquired as a result of credentialed access ("Game Information") to games or club/ league facilities provided that such distribution: is 90 seconds maximum per day (180 seconds in two-team markets - 90 seconds per team) which includes postings on the accredited organization's or credential bearer's social-media accounts: is not posted or streamed live or in real time in any form or media; may not be "archived" (i.e., made available for on-demand public access) for more than 24 hours after posting; appears in an editorial context only (no sponsorship, merchandising or advertising integrated with or around the content including digital advertising); and is accompanied by links back to NFL.com and to the club website.
- The 90-second limit does not include video/audio material that is composed entirely of a credentialed media employee providing commentary or analysis ("talking head" reporting), including pregame or postgame standup material shot on the field or at another facility location.
- While a game is in progress, any forms of accounts of the game must be sufficiently time-delayed and limited in amount (e.g., score updates with detail given only in quarterly game updates, fewer than 10 photographs during the game) so that the accredited organization's game coverage cannot be used as a substitute for, or otherwise approximate, authorized play-by-play accounts.
- The Packers have their own social-media and onlinecontent policies for practice reporting, which will be communicated by the communications staff for both training camp and the regular season. Members of the media are encouraged to contact the communications staff with any questions.

# P THE DOPE SHEET

#### **INJURY INFORMATION**

All injury information will be issued by Head Coach Matt LaFleur. Please do not address injury questions to another coach or staff member.

#### **CELL PHONES**

The team does not tolerate cell-phone distractions at practice. Please set all phones to off or vibrate. Phone conversations are strongly discouraged, but if necessary, should be conducted well away from the field.

#### **POOL REPORTER**

►As assigned by the Professional Football Writers of America (PFWA), the Green Bay pool reporter for the 2020 season is Rob Demovsky of ESPN.com. Pete Dougherty of the Green Bay Press-Gazette is the alternate.

#### **MISCELLANEOUS**

- All items brought to practice (cameras, bags, tripods, equipment, etc.) should be stored against the wall, away from the field, for safety reasons.
- ► Food is not allowed during practice.
- Any equipment not stored should be held at all times; when avoiding oncoming action, it is important that anything in your possession moves as you move.
- No players or coaches may be actively engaged in conversation or interviewed while practice is in progress.

#### CREDENTIALS

- All credential requests may be requested through Sarah Quick, assistant director of communications, via email: quicks@packers.com. Credentials will not be mailed, unless the requesting outlet provides a Federal Express or UPS number, and if scheduled in advance, should be picked up in person at the Packers' corporate offices, located in the Lambeau Field Atrium. Credentials not obtained prior to gameday will be left at Media Will Call on the south side of the stadium near the South Gate. Media Will Call opens three hours prior to kickoff.
- Due to a reduced-capacity press box, 2020 credentials will be issued on a per-game basis and no season credentials will be distributed.

### **PHOTO CREDENTIALS**

Photo credentials will not be issued to freelance photographers unless on a specific assignment from an accredited organization. Credentials are not provided to "grips" due to operational zone space limitations.

# PACKERS IN WEEKLY 2020 TEAM RANKINGS

		NFL	. Offe	nse	NFL Defense		
After Week	Орр.	Total	Rush	Pass	Total	Rush	Pass
1	@MIN	1	4	2	23	21	22
2	DET	1	1	5	10	13	13
GB in	2019	18	15	17	18	23	14
GB in	2018	12	22	9	18	22	12
GB in	2017	26	17	25	22	17	23
GB in	2016	8	20	7	22	8	31
GB in	2015	23	12	25t	15	21	6
GB in	2014	6	11	8	15	23	10
GB in	2013	3	7	6	25	25	24
GB in	2012	13	20	9	11	17	11
GB in	2011	3	27	3	32	14	32
GB in	2010	9	24	5	5	18	5
GB in	2009	6	14	7	2	1	5
GB in	2008	8	17	8	20	26	12
GB in	2007	2	21	2	11	14	12
GB in	2006	9	23	8	12	13	17
GB in	2005	18	30	7	7	23	1
GB in	2004	3	10	3	25	14	25
GB in	2003	4	3	16	17	10	23
GB in	2002	12	12	10	12	21	3
GB in	2001	6	21	3	12	16	15
GB in	2000	15	23	8	15	8	19
GB in	1999	9	21	7	19	22	18
GB in	1998	5	25	3	4	4	10
GB in	1997	4	12	3	7	20	8
GB in	1996	5	11	5	1	4	1
GB in	1995	7	26	3	14	7	21
GB in	1994	9	19	9	6	3	15
GB in	1993	19	22	18	2	8	7
GB in	1992	15	21	9	23	16	23

## **ROSTER/ALPHABETICAL**

NO.	NAME	POS.	HT.	WT.	AGE	EXP	COLLEGE	HOMETOWN	HOW ACQ.
17	Adams, Davante	WR	6-1		27	7	Fresno State	Palo Alto, Calif.	D2-14
90	Adams, Montravius	DL	6-4	304	25	4	Auburn	Vienna, Ga.	D3-17
23 31	Alexander, Jaire	CB S		196 214	23 27	3 6	Louisville Penn State	Charlotte, N.C. Baltimore, Md.	D1-18
69	Amos, Adrian Bakhtiari, David	T	6-4	310	28	8	Colorado	San Mateo, Calif.	UFA-19 (CHI) D4a-13
51	Barnes, Krys	LB	6-2	229	22	R	UCLA	Bakersfield, Calif.	FA-20
8	Boyle, Tim	QB	6-4	232	25	3	Eastern Kentucky	Middletown, Conn.	FA-18
43 42	Bradley, Hunter	LS LB	6-3 6-3	241 233	26 25	3 3	Mississippi State Vanderbilt	Collierville, Tenn.	D7b-18 D3-18
42 97	Burks, Oren Clark, Kenny	DL	6-3	233 314	23	5	UCLA	Lorton, Va. Rialto, Calif.	D3-18 D1-16
2	Crosby, Mason	K	6-1		36	14	Colorado	Georgetown, Texas	D6c-07
81	Deguara, Josiah	TE	6-2		23	R	Cincinnati	Folsom, Calif.	D3-20
28 32	Dillon, AJ Ervin, Tyler	RB RB	6-0	247 192	22 26	R 5	Boston College San Jose State	Groton, Mass. Colton, Calif.	D2-20 W (JAX)-19
53	Garvin, Jonathan	LB	6-4		20	R	Miami	Lake Worth, Fla.	D7b-20
52	Gary, Rashan	LB		277	22	2	Michigan	Paramus, N.J.	D1a-19
24	Greene, Raven	S		197	25	3	James Madison	Virginia Beach, Va.	FA-18
29	Hollman, Ka'dar	CB		196 196	26 24	2 3	Toledo	Burlington, N.J.	D6a-19
37 74	Jackson, Josh Jenkins, Elgton	CB G	6-0 6-5	311	24 24	2	lowa Mississippi State	Corinth, Texas Clarksdale, Miss.	D2-18 D2-19
33	Jones, Aaron	RB	5-9	208	25	4	Texas-El Paso	El Paso, Texas	D5b-17
96	Keke, Kingsley	DL	6-3	288	23	2	Texas A&M	Richmond, Texas	D5-19
20	King, Kevin	CB	6-3	200	25	4	Washington	Oakland, Calif.	D2a-17
58 95	Kirksey, Christian Lancaster, Tyler	LB DL	6-2 6-3	235 313	28 25	7 3	lowa Northwestern	St. Louis, Mo. Plainfield, III.	FA-20 FA-18
13	Lazard, Allen	WR	6-5	227	24	2	Iowa State	Urbandale, Iowa	FA-18 (PS-Jax.)
89	Lewis, Marcedes	TE	6-6	267	36	15	UCLA	Long Beach, Calif.	FA-18
63	Linsley, Corey	С	6-3	301	29	7	Ohio State	Boardman, Ohio	D5a-14
10 94	Love, Jordan	QB	6-4	219 296	21 26	R	Utah State	Bakersfield, Calif. Rockford, III.	D1-20
94 35	Lowry, Dean Nickerson, Parry	DL CB		296 182	20 25	5 3	Northwestern Tulane	Harvey, La.	D4b-16 FA-20
73	Nijman, Yosh	T	6-7	314	24	1	Virginia Tech	Maplewood, N.J.	FA-19
62	Patrick, Lucas	G	6-3		27	4	Duke	Brentwood, Tenn.	FA-16
56	Ramsey, Randy	LB	6-3		25	1	Arkansas	Fort Lauderdale, Fla.	FA-19
25 12	Redmond, Will Rodgers, Aaron	S QB	6-2	186 225	26 36	5 16	Mississippi State California	Memphis, Tenn. Chico, Calif.	FA-18 D1-05
76	Runyan, Jon	G	6-4		23	R	Michigan	Philadelphia, Pa.	D6a-20
26	Savage, Darnell	S		198	23	2	Maryland	Bear, Del.	D1b-19
6	Scott, JK	Р		208	24	3	Alabama	Denver, Colo.	D5b-18
36 91	Scott, Vernon Smith, Preston	S LB	6-2 6-5	202 265	23 27	R 6	TCU Mississippi State	Arlington, Texas Stone Mountain, Ga.	D7a-20 UFA-19 (WAS)
55	Smith, Za'Darius	LB	6-4		28	6	Kentucky	Greenville, Ala.	UFA-19 (WA3)
87	Sternberger, Jace	TE	6-4	251	24	2	Texas A&M	Kingfisher, Okla.	D3-19
39	Sullivan, Chandon	CB		189	24	3	Georgia State	Winder, Ga.	FA-19
44 65	Summers, Ty	LB G	6-1 6-3	241 324	24 30	2 8	TCU Oklahoma State	San Antonio, Texas Arlington, Texas	D7-19 FA-13
86	Taylor, Lane Taylor, Malik	WR	6-1	220	24	1	Ferris State	Montrose, Mich.	FA-13 FA-19
85	Tonyan, Robert	TE	6-5	237	26	3	Indiana State	McHenry, III.	FA-17
77	Turner, Billy	G/T	6-5	310	28	7	North Dakota State	Arden Hills, Minn.	UFA-19 (DEN)
83	Valdes-Scantling, Marquez		6-4	206	25	3	South Florida	St. Petersburg, Fla.	D5c-18
71 30	Wagner, Rick Williams, Jamaal	T RB	6-6 6-0	315 213	30 25	8 4	Wisconsin Brigham Young	West Allis, Wis. Fontana, Calif.	FA-20 D4b-17
Practice	e Squad (16)								
84	Begelton, Reggie	WR		200	27	1	Lamar	Beaumont, Texas	FA-20
41 16	Black, Henry Foster, Robert	S WR	6-0 6-2	204 196	23 26	R 3	Baylor Alabama	Shreveport, La. Monaca, PA	FA-20 FA-20
50	Galeai, Tipa	LB	6-5	229	20	R	Utah State	Euless, Texas	FA-20
67	Hanson, Jake	С	6-4		23	R	Oregon	Eureka, Calif.	D6b-20
59	Harris, De'Jon	LB	6-0	231	22	R	Arkansas	Marrero, La.	FA-20
68	Johnson, Zack	G	6-6	301	23	R	North Dakota State	Spring Lake Park, Minn.	FA-20
45 78	Lovett, John Pope, Ryan	TE T	6-2 6-7	234 320	24 23	2 1	Princeton San Diego State	Hyattsville, Md. Lakewood, Calif.	W (KC)-20 FA-20
99	Previlon, Willington	DL	6-5	287	23	R	Rutgers	Orange, N.J.	FA-20
57	Roberts, Greg	LB	6-5	258	24	2	Baylor	Nacogdoches, Texas	FA-19
46	Samuels, Stanford	CB	6-1	187	21	R	Florida State	Pembroke Pines, Fla.	FA-20
98 9	Scott, Delontae	DL WR	6-5 5-11	246	23 24	R 2	SMU North Dakota State	Irving, Texas Rive Springs, Mo	FA-20 FA-19
9 22	Shepherd, Darrius Williams, Dexter	RB		212	24	2	North Dakota State Notre Dame	Blue Springs, Mo. Winter Garden, Fla.	D6b-19
93	Winn, Billy	DL		305	31	7	Boise State	Las Vegas, Nev.	FA-20
Reserve 40	e/PUP (1) Bolton, Curtis	LB	6-0	228	24	2	Oklahoma	Murrieta, Calif.	FA-19
		LD	0-0	220	24	2	OKIdHUHId	Wurneta, Gain.	14-15
	e/NFIN (2)	0	c /	040	00		Indiana	Hamilton Ohio	D6c-20
72 27	Stepaniak, Simon Taylor, Patrick	G RB	6-4	316 217	23 22	R R	Indiana Memphis	Hamilton, Ohio Humble, Texas	D6C-20 FA-20
		10	0.5	217			moniprito		17.20
Injured 48	Reserve (3) Ento, Kabion	CB	6-1	187	24	1	Colorado	Pine Bluff, Ark.	FA-19
40 54	Martin, Kamal	LB	6-3	240	24	R	Minnesota	Burnsville, Minn.	D5-20
19	St. Brown, Equanimeous	WR	6-5	214	23	3	Notre Dame	Anaheim, Calif.	D6-18
<b>Reserve</b> 11	e/Opt-Out (1) Funchess, Devin	WR	6-4	225	26	6	Michigan	Farmington Hills, Mich.	UFA-20 (IND)
			-	-	-				

# **ROSTER/NUMERICAL**

NO.	NAME	POS	HT.	WT.	AGE	EXP	COLLEGE	HOMETOWN	HOW ACQ.
2	Mason Crosby	К		207	36	14	Colorado	Georgetown, Texas	D6c-07
6	JK Scott	Ρ	6-6	208	24	3	Alabama	Denver, Colo.	D5b-18
8 10	Tim Boyle	QB QB	6-4	232 219	25 21	3 R	Eastern Kentucky	Middletown, Conn.	FA-18 D1-20
12	Jordan Love Aaron Rodgers	QB		219	36	16	Utah State California	Bakersfield, Calif. Chico, Calif.	D1-20 D1-05
13	Allen Lazard	ŴŔ	6-5	227	24	2	Iowa State	Urbandale, Iowa	FA-18 (PS-Jax.)
17	Davante Adams	WR		215	27	7	Fresno State	Palo Alto, Calif.	D2-14
20	Kevin King	CB		200	25	4 3	Washington	Oakland, Calif.	D2a-17
23 24	Jaire Alexander Raven Greene	CB S		196 197	23 25	3	Louisville James Madison	Charlotte, N.C. Virginia Beach, Va.	D1-18 FA-18
25	Will Redmond	Š		186	26	5	Mississippi State	Memphis, Tenn.	FA-18
26	Darnell Savage	S		198	23	2	Maryland	Bear, Del.	D1b-19
28 29	AJ Dillon Ka'dar Hollman	RB CB	6-0	247 196	22 26	R 2	Boston College	Groton, Mass.	D2-20 D6a-19
29 30	Jamaal Williams	RB		213	20	4	Toledo Brigham Young	Burlington, N.J. Fontana, Calif.	D6a-19 D4b-17
31	Adrian Amos	S		214	27	6	Penn State	Baltimore, Md.	UFA-19 (CHI)
32	Tyler Ervin	RB		192	26	5	San Jose State	Colton, Calif.	W (JAX)-19
33	Aaron Jones	RB		208	25	4	Texas-El Paso	El Paso, Texas	D5b-17
35 36	Parry Nickerson Vernon Scott	CB S		182 202	25 23	3 R	Tulane TCU	Harvey, La. Arlington, Texas	FA-20 D7a-20
37	Josh Jackson	CB		196	24	3	lowa	Corinth, Texas	D2-18
39	Chandon Sullivan	CB	5-11	189	24	3	Georgia State	Winder, Ga.	FA-19
42	Oren Burks	LB	6-3		25	3	Vanderbilt	Lorton, Va.	D3-18
43 44	Hunter Bradley	LS LB	6-3 6-1	241 241	26 24	3 2	Mississippi State TCU	Collierville, Tenn. San Antonio, Texas	D7b-18 D7-19
44 51	Ty Summers Krys Barnes	LB		229	24	R	UCLA	Bakersfield, Calif.	FA-20
52	Rashan Gary	LB		277	22	2	Michigan	Paramus, N.J.	D1a-19
53	Jonathan Garvin	LB		257	21	R	Miami	Lake Worth, Fla.	D7b-20
55	Za'Darius Smith	LB		272	28	6	Kentucky	Greenville, Ala.	UFA-19 (BAL)
56 58	Randy Ramsey Christian Kirksey	LB LB	6-3 6-2	238 235	25 28	1 7	Arkansas Iowa	Fort Lauderdale, Fla. St. Louis, Mo.	FA-19 FA-20
62	Lucas Patrick	G	6-3	313	27	4	Duke	Brentwood, Tenn.	FA-16
63	Corey Linsley	С	6-3	301	29	7	Ohio State	Boardman, Ohio	D5a-14
65	Lane Taylor	G	6-3	324	30	8	Oklahoma State	Arlington, Texas	FA-13
69 71	David Bakhtiari Rick Wagner	T T	6-4 6-6	310 315	28 30	8 8	Colorado Wisconsin	San Mateo, Calif. West Allis, Wis.	D4a-13 FA-20
73	Yosh Nijman	Ť	6-7	314	24	1	Virginia Tech	Maplewood, N.J.	FA-19
74	Elgton Jenkins	Ġ	6-5	311	24	2	Mississippi State	Clarksdale, Miss.	D2-19
76	Jon Runyan	G	6-4		23	R	Michigan	Philadelphia, Pa.	D6a-20
77	Billy Turner	G/T	6-5	310	28	7	North Dakota State	Arden Hills, Minn.	UFA-19 (DEN)
81 83	Josiah Deguara Marquez Valdes-Scantling	TE WR	6-2 6-4	238 206	23 25	R 3	Cincinnati South Florida	Folsom, Calif. St. Petersburg, Fla.	D3-20 D5c-18
85	Robert Tonyan	TE	6-5	237	26	3	Indiana State	McHenry, III.	FA-17
86	Malik Taylor	WR	6-1	220	24	1	Ferris State	Montrose, Mich.	FA-19
87	Jace Sternberger	TE	6-4	251	24	2	Texas A&M	Kingfisher, Okla.	D3-19
89 90	Marcedes Lewis Montravius Adams	TE DL	6-6 6-4	267 304	36 25	15 4	UCLA Auburn	Long Beach, Calif. Vienna, Ga.	FA-18 D3-17
90 91	Preston Smith	LB	6-5	265	27	6	Mississippi State	Stone Mountain, Ga.	UFA-19 (WAS)
94	Dean Lowry	DL	6-6	296	26	5	Northwestern	Rockford, III.	D4b-16
95	Tyler Lancaster	DL	6-3	313	25	3	Northwestern	Plainfield, III.	FA-18
96 97	Kingsley Keke Kenny Clark	DL DL		288 314	23 24	2 5	Texas A&M UCLA	Richmond, Texas Rialto, Calif.	D5-19 D1-16
Practic	e Squad (16)								
9	Darrius Shepherd	WR		186	24	2	North Dakota State	Blue Springs, Mo.	FA-19
16 22	Robert Foster Dexter Williams	WR RB		196 212	26 23	3 2	Alabama Notre Dame	Monaca, PA Winter Garden, Fla.	FA-20 D6b-19
41	Henry Black	S		204	23	Ř	Baylor	Shreveport, La.	FA-20
45	John Lovett	TE	6-2	234	24	2	Princeton	Hyattsville, Md.	W (KC)-20
46	Stanford Samuels	CB	6-1	187	21	R	Florida State	Pembroke Pines, Fla.	FA-20
50	Tipa Galeai Grea Babarta	LB	6-5 6-5	229 258	23 24	R 2	Utah State	Euless, Texas Nacogdoches, Texas	FA-20
57 59	Greg Roberts De'Jon Harris	LB LB	6-0	230	24	R	Baylor Arkansas	Marrero, La.	FA-19 FA-20
67	Jake Hanson	C	6-4	296	23	R	Oregon	Eureka, Calif.	D6b-20
68	Zack Johnson	G	6-6	301	23	R	North Dakota State	Spring Lake Park, Minn.	FA-20
78	Ryan Pope	T	6-7	320	23	1	San Diego State	Lakewood, Calif.	FA-20
84 93	Reggie Begelton Billy Winn	WR DL		200 305	27 31	1 7	Lamar Boise State	Beaumont, Texas Las Vegas, Nev.	FA-20 FA-20
98	Delontae Scott	DL		246	23	Ŕ	SMU	Irving, Texas	FA-20
99	Willington Previlon	DL	6-5	287	23	R	Rutgers	Orange, N.J.	FA-20
	e/PUP (1)		<u> </u>	000	04	0	Oldahama	Mussista Calif	EA 10
40	Curtis Bolton	LB	6-0	228	24	2	Oklahoma	Murrieta, Calif.	FA-19
	e/NFIN (2)			01-		-	Mamahia	Userable Terris	F4 00
27 72	Patrick Taylor Simon Stepaniak	RB G		217 316	22 23	R R	Memphis Indiana	Humble, Texas Hamilton, Ohio	FA-20 D6c-20
	Reserve (3)				-				
19	Equanimeous St. Brown	WR	6-5	214	23	3	Notre Dame	Anaheim, Calif.	D6-18
48 54	Kabion Ento Kamal Martin	CB	6-1	187	24 22	1 B	Colorado	Pine Bluff, Ark.	FA-19
		LB	0-3	240	22	R	Minnesota	Burnsville, Minn.	D5-20
Reserv 11	e/Opt-Out (1) Devin Funchess	WR	6-4	225	26	6	Michigan	Farmington Hills, Mich.	UFA-20 (IND)

# **ROSTER/POSITIONAL**

QUARTERBACKS (3)	
8 Boyle, Tim	10 Love, Jordan QB
RUNNING BACKS (4)	
28 Dillon, AJ RB 32 Ervin, Tyler RB	30 Williams, Jamaal RB 33 Jones, Aaron RB
WIDE RECEIVERS (4)	
13 Lazard, Allen WR 83 Valdes-Scantling, Marquez WR	17 Adams, Davante WR 86 Taylor, Malik WR
TIGHT ENDS (4)	
81 Deguara, Josiah TE 87 Sternberger, Jace TE	85 Tonyan, Robert TE 89 Lewis, Marcedes TE
OFFENSIVE LINE (9)	
62 Patrick, Lucas	63 Linsley, Corey C 69 Bakhtiari, David T 73 Nijman, Yosh T 76 Runyan, Jon G
LINEBACKERS (9)	
42 Burks, Oren         LB           51 Barnes, Krys         LB           53 Garvin, Jonathan         LB           56 Ramsey, Randy         LB           91 Smith, Preston         LB	44 Summers, Ty LB 52 Gary, Rashan LB 55 Smith, Za Darius LB 58 Kirksey, Christian LB
DEFENSIVE BACKS (11)	
20 King, Kevin       CB         24 Greene, Raven       S         26 Savage, Darnell       S         31 Amos, Adrian       S         36 Scott, Vernon       S         39 Sullivan, Chandon       CB	23 Alexander, Jaire
DEFENSIVE LINE (5)	
90 Adams, Montravius DL 95 Lancaster, Tyler DL 97 Clark, Kenny DL	94 Lowry, Dean DL 96 Keke, Kingsley DL
SPECIALISTS (3)	
2 Crosby, Mason K 43 Bradley, Hunter LS	6 Scott, JK P

# **ROSTER/HOW BUILT**

YEAR	DRAFTEES (30)	FREE AGENTS (12)	<b>COLLEGE FREE AGENTS (8)</b>	TRADES/WAIVERS (1)	PRACTICE SQUAD (1)
2005	QB A. Rodgers (1)				
2007	K M. Crosby (6c)				
2013	T D. Bakhtiari (4a)		G L. Taylor (FA-13)		
2014	WR D. Adams (2) C C. Linsley (5a)				
2016	DL K. Clark (1) DL D. Lowry (4b)		G L. Patrick (FA-16)		
2017	CB K. King (2a) DL M. Adams (3) RB J. Williams (4b) RB A. Jones (5b)	TE R. Tonyan (FA-17)			
2018	CB J. Alexander (1) CB J. Jackson (2) LB O. Burks (3) P J. Scott (5b) WR M. Valdes-Scantling (5c) LS H. Bradley (7b)	TE M. Lewis (FA-18) S W. Redmond (FA-18)	QB T. Boyle (FA-18) S R. Greene (FA-18) DL T. Lancaster (FA-18)		WR A. Lazard (FA-18 PS- Jax.)
2019	LB R. Gary (1a) S D. Savage (1b) G E. Jenkins (2) TE J. Sternberger (3) DL K. Keke (5) CB K. Hollman (6a) LB T. Summers (7)	S A. Amos (UFA-19 CHI) LB P. Smith (UFA-19 WAS) LB Z. Smith (UFA-19 BAL) CB C. Sullivan (FA-19) WR M. Taylor (FA-19) G/T B. Turner (UFA-19 DEN)	T Y. Nijman (FA-19) LB R. Ramsey (FA-19)	RB T. Ervin (W JAX -19)	
2020	QB J. Love (1) RB A. Dillon (2) TE J. Deguara (3) G J. Runyan (6a) S V. Scott (7a) LB J. Garvin (7b)	LB C. Kirksey (FA-20) CB P. Nickerson (FA-20) T R. Wagner (FA-20)	LB K. Barnes (FA-20)		

### **DEPTH CHART**

OFFENSE 83 Marquez Valdes-Scantling

- 73 Yosh Nijman
- 76 Jon Runyan
- 62 Lucas Patrick
- 76 Jon Runyan
- 71 Rick Wagner
- 87 Jace Sternberger
- 81 Josiah Deguara
- 86 Malik Taylor
- 8 Tim Boyle
- 30 Jamaal Williams
- 10 Jordan Love
- 32 Tyler Ervin
- 28 AJ Dillon

#### DEFENSE

DE:	94	Dean Lowry	90	Montravius Adams		
NT:	97	Kenny Clark	90	Montravius Adams		
DE:	95	Tyler Lancaster	96	Kingsley Keke		
OLB:	91	Preston Smith	56	Randy Ramsey	<u>53</u>	<u>Jonathan Garvin</u>
ILB:	58	Christian Kirksey	<u>51</u>	<u>Krys Barnes</u>	42	Oren Burks
					44	Ty Summers
OLB:	55	Za'Darius Smith	52	Rashan Gary		
CB:	23	Jaire Alexander	29	Ka'dar Hollman		
CB:	20	Kevin King	35	Parry Nickerson		
CB:	39	Chandon Sullivan	37	Josh Jackson		
S:	31	Adrian Amos	25	Will Redmond	<u>36</u>	Vernon Scott
S:	26	Darnell Savage	24	Raven Greene		
			005	0141 TE 4140		

### SPECIAL TEAMS

К:	2	Mason Crosby
P:	6	JK Scott
H:	6	JK Scott
PR:	32	Tyler Ervin
KR:	32	Tyler Ervin
LS:	43	Hunter Bradley
## Ro	okies a	re underlined ##

WR:

LT:

LG:

C:

RG:

RT:

TE:

TE:

WR:

QB:

RB:

17

69

74

63

62

77

89

85

13

12

33

Davante Adams

David Bakhtiari

Elgton Jenkins

Corey Linsley

Lucas Patrick

Marcedes Lewis

Robert Tonvan

Aaron Rodgers

Aaron Jones

Billy Turner

Allen Lazard

- 37 Josh Jackson
- 39 Chandon Sullivan

### COACH LOCATIONS AT LAMBEAU FIELD

- Coaches' Box: Butch Barry (senior analyst), Luke Butkus (assistant offensive line), Wendel Davis (defensive quality control), Ryan Downard (assistant defensive backs), Nathaniel Hackett (offensive coordinator), Kevin Koger (offensive quality control), Connor Lewis (offensive quality control), Christian Parker (defensive quality control) and Rayna Stewart (special teams quality control).
- Sideline: Maurice Drayton (assistant special teams), Luke Getsy (quarterbacks/passing game coordinator), Jerry Gray (defensive backs), Ruvell Martin (coaching assistant minority fellowship), Shawn Mennenga (special teams coordinator), Jerry Montgomery (defensive line), Kirk Olivadotti (inside linebackers), Justin Outten (tight ends), Mike Pettine (defensive coordinator), Ben Sirmans (running backs), Mike Smith (outside linebackers), Adam Stenavich (offensive line) and Jason Vrable (wide receivers).
  \*Locations may vary in away stadiums

Unofficial, Sept. 22, 2020

# **GAME-BY-GAME STARTERS**

	2020 REGULAR SEASON OFFENSE												
DATE	OPPONENT	WR	TE	LT	LG	C	RG	RT	TE	WR	QB	RB	
9/13	at Minnesota	D. Adams	M. Lewis	D. Bakhtiari	L. Patrick	C. Linsley	L. Taylor	E. Jenkins	J. Deguara	A. Lazard	A. Rodgers	A. Jones	
9/20	Detroit	D. Adams	M. Lewis	D. Bakhtiari	E. Jenkins	C. Linsley	L. Patrick	R. Wagner	R. Tonyan	A. Lazard	A. Rodgers	A. Jones	
9/27	at New Orleans												
10/5	Atlanta												
10/18	at Tampa Bay		-					-			-		
10/25	at Houston												
11/1	Minnesota		-								-		
11/5	at San Francisco												
11/15	Jacksonville		-					-			-		
11/22	at Indianapolis												
11/29	Chicago												
12/6	Philadelphia												
12/13	at Detroit												
12/20	Carolina												
12/27	Tennessee												
1/3	at Chicago												

					2	020 REGULAR							
						DEFENS	E						
DATE	OPPONENT	DE	NT	DE	OLB	ILB	ILB	OLB	CB	CB	CB	S	S
9/13	at Minnesota	D. Lowry	K. Clark	K. Keke	P. Smith	C. Kirksey	K. Barnes	Z. Smith	J. Alexander	K. King		A. Amos	D. Savage
9/20	Detroit	D. Lowry	T. Lancaster	K. Keke	P. Smith	C. Kirksey		Z. Smith	J. Alexander	K. King	C. Sullivan	A. Amos	D. Savage
9/27	at New Orleans												
10/5	Atlanta												
10/18	at Tampa Bay												
10/25	at Houston												
11/1	Minnesota												
11/5	at San Francisco												
11/15	Jacksonville												
11/22	at Indianapolis												
11/29	Chicago												
12/6	Philadelphia												
12/13	at Detroit												
12/20	Carolina												
12/27	Tennessee												
1/3	at Chicago												

Rookies <u>underlined</u>.

# PLAYER PARTICIPATION

					2020 R	EGULAR S	EASON (	GREEN B	AY PACKI	ERS PLAY	ER PART	ICIPATIO	DN							
	@ MIN	DET	@ NO	ATL	@ TB	@ HOU	MIN	@ SF	JAX	@ IND	CHI	PHI	@ DET	CAR	TEN	@ CHI				
PLAYERS	9/13	9/20	9/27	10/5	10/18	10/25	11/1	11/5	11/15	11/22	11/29	12/6	12/13	12/20	12/27	1/3	GP	GS	DNP	IN
Adams, Davante	WR	WR	•	-	-	-	-	-	•	-	•	-	-	-	•	-	2	2	0	0
Adams, Montravius	GXGI	Р	-	-	-	-	-	-	-	-	-	· ·	-	-	-	-	1	0	0	1
Alexander, Jaire	CB	CB	-	-	-	-	-	-	-	-	-	-	-	-	-	-	2	2	0	0
Amos, Adrian	S	S	-	-	-	-	-	-	-	-	-	-	-	-	-	-	2	2	0	0
Bakhtiari, David	LT	LT	-	-	-	-	-	-	-	-	-	•	-	-	-	-	2	2	0	0
Barnes, Krys	ILB	Р	-	-	-	-	-	-	-	-	-	-	-	-	-	-	2	1	0	0
Begelton, Reggie	PS	PS	-	-	-	-	-	-	-	-	-	•	-	-	-	-	0	0	0	0
Black, Henry	PS	PS	-	-	-	-	-	-	-	-	-	-	-	-	-	-	0	0	0	0
Bolton, Curtis	R/PUP	R/PUP	-	•	-	•	-	-	-	•	-	•		-	-	-	0	0	0	0
Boyle, Tim	Р	Р	•	-	-	-	-	-	-	-	-	-	-	-	-	-	2	0	0	0
Bradley, Hunter	Р	Р	-	-	-	-	-	-	-	-	-	•	-	-	-	-	2	0	0	0
Burks, Oren	Р	Р	-	-	-	-	-	-	-	-	-	-	-	-	-	-	2	0	0	0
Clark, Kenny	NT	GXGI	-	-	-	-	-	-	-	-	-	•	-	-	-	-	1	1	0	1
Crosby, Mason	Р	Р	-	-	-	-	-	-	-	-	-	-	-	-	-	-	2	0	0	0
Deguara, Josiah	TE	GXGI	-	-	-	-	-	-	-	-	-	-	-	-	-	-	1	1	0	1
Dillon, AJ	Р	Р	-	-	-	-	-	-	-	-	-	•	-	-	-	-	2	0	0	0
Ento, Kabion	IR	IR	-	-	-	-	-	-	-	-	-	•	-	-	-	-	0	0	0	0
Ervin, Tyler	Р	Р	-	-	-	-	-	-	-	•	-	-	•	-	-	•	2	0	0	0
Galeai, Tipa	Р	PS		-		-	-	-	•	•		-	-	-		•	1	0	0	0
Garvin, Jonathan	Р	Р	-	-	-	-	-	-		•	-	•	•	-	-	•	2	0	0	0
Gary, Rashan	Р	Р	•		•	-	•	-		•	•	•		-	•	•	2	0	0	0
Greene, Raven	GXGI	P	-	-	-	-	-	-	-		-	-		-	-		1	0	0	1
Hanson, Jake	PS	PS	•		•	-		-	•	•	•	•	-	-	•	•	0	0	0	0
Harris, De'Jon	PS	PS	-	-		-	-	-						-	-		0	0	0	0
Hollman, Ka'dar	P	P	•	•	•			-		•	•	•	•	-	•	•	2	0	0	0
Jackson, Josh	P	P	-	-	-	-	-	-	-	-	-	-	-	-	-		2	0	0	0
Jenkins, Elgton	BT	LG		-				-									2	2	0	0
Johnson, Zack	PS	PS						-	-		-	-		-			0	0	0	0
Jones, Aaron	RB	RB		-			-							-			2	2	0	0
Keke, Kingsley	DE	DE				-		-		-			-	-			2	2	0	0
King, Kevin	CB	CB		-			-	-					-			-	2	2	0	0
Kirksey, Christian	ILB	ILB		-		-	-	-		-			-			-	2	2	0	0
	Р	NT			•	-	-	-	•	-	•	•	-	•	•	-	2	2	0	0
Lancaster, Tyler							-											_	0	
Lazard, Allen	WR TE	WR		•	-	-	-	•	-	-	-		-	-	-	-	2	2	0	0
Lewis, Marcedes							-										2	2	0	0
Linsley, Corey	C	C	•	-	•	•	-	-	•	-	•	•	-	-	•	-	2	2	0	2
Love, Jordan	DE	DE		-	-		-	-	-	•	•	-	•	-	-	-	2	2	0	0
Lowry, Dean	IR	IR	•		-	-	-	-	-	-	-			-	-		2	2	0	0
Martin, Kamal			-	-	-		-	-	-	-	-	-	-	-	-	-		0		
Nickerson, Parry	N	N	_	-		-	-	-			-	•	-	-	-	-	0		0	2
Nijman, Yosh	Р	Р	-	•	-	-	-	-	-	•	-	•	•	-	-	•	2	0	0	0
Patrick, Lucas	LG	RG		-			-	-			-	-	-	-		•	2	2	0	0
Pope, Ryan	^	PS	-	•	•	-	-	•	•	•	•	•		-	•	-	0	0	0	0
Previlon, Willington	PS	X	-	-	-	-	-	-	-	•	-	•	•	-	-	•	0	0	1	0
Ramsey, Randy	GXGI	GXGI	•	-	•	•	-	-	•	-	•	•	-	-	•	•	0	0	0	2
Redmond, Will	P	P	-	-	-	-	-	-	-	-	-	-	-	-	-	•	2	0	0	0
Roberts, Greg	PS	PS	-	-	-	•	-	-	-	•	-	-	-	-	-	-	0	0	0	0
Rodgers, Aaron	QB	QB	-	-	-	-	-	-	-	•	-	•	•	-	-	•	2	2	0	0
Runyan, Jon	Р	Р	-	-	•	-	-	-	•	•	•	•	•	-	•	•	2	0	0	0
Samuels, Stanford	PS	PS	-	-	-	-	-	-	-	-	-	-	-	-	-	-	0	0	0	0
Savage, Darnell	S	S	-	-	-	-	-	-	-	-	-	-	-	-	-	-	2	2	0	0
Scott, Delontae	PS	PS	-	-	-	-	-	-	-	-	-	-	-	-	-	-	0	0	0	0
Scott, JK	Р	Р	-	-	-	-	-	-	-	-	-	•	-	-	-	-	2	0	0	0
Scott, Vernon	Active	Active	-	-	-	-	-	-	-	•	-	-	•	-	-	-	2	0	0	0
Shepherd, Darrius	PS	PS	-	-	-	-	-	-	•	•	•	•	•	-	•	•	0	0	0	0
Smith, Preston	OLB	OLB	-	-	-		-	-	•	•	-	•	•	-	-	•	2	2	0	0
Smith, Za'Darius	OLB	OLB	•	-	•	-	-	-	•	•	•	-	-	-	•	•	2	2	0	0
St. Brown, E.	GXGI	IR	-	-	-	-	-	-	-	-	-	-	•	-	-	•	0	0	0	1
Stepaniak, Simon	R/NFIN	R/NFIN	•	-	•	•	•	-	•	•	•	•		-	•	•	0	0	0	0
Sternberger, Jace	Р	Р	-	-	-	-	-	-		•	-	•	•	-	•	•	2	0	0	0
Sullivan, Chandon	Р	CB	•		•			-	•	•	•	•	•	-	•	•	2	1	0	0
Summers, Ty	P	P		-	-	-	-	-	-	-	-	-	-	-	-		2	0	0	0
Tavlor, Lane	RG	GXGI	•		•	-	•	-	-	•	-	•		-	-		1	1	0	1
	P	P		-	-	-	-	-	-	-		-	-	-	-		2	0	0	0
Taylor, Malik	1	R/NFIN					-	-					-	-			0	0	0	0
Taylor, Malik Taylor, Patrick	B/NFIN			-	-	-	-	-	-	-	-	-	-	-	-		2	1	0	0
Taylor, Patrick	R/NFIN P	TE	· · ·															0	1	1
Taylor, Patrick Tonyan, Robert	Р	TE	-	-						-					-					
Taylor, Patrick Tonyan, Robert Turner, Billy	P GXGI	X	•	•		-	-	-	-					-			0	-		
Taylor, Patrick Tonyan, Robert Turner, Billy Valdes-Scantling, M.	P GXGI P	X P	-		-	-	•	-	-	-	-	-	-	-	-	-	2	0	0	0
Taylor, Patrick Tonyan, Robert Turner, Billy Valdes-Scantling, M. Wagner, Rick	P GXGI P P	X P RT	-		-		-	-	-	•	-	•	•	-	-	-	2	0	0	0
Taylor, Patrick Tonyan, Robert Turner, Billy Valdes-Scantling, M. Wagner, Rick Williams, Dexter	P GXGI P P PS	X P RT PS	-	•	-		•		-	-	-	-		-	-	-	2 2 0	0 1 0	0 0 0	0 0 0
Taylor, Patrick Tonyan, Robert Turner, Billy Valdes-Scantling, M. Wagner, Rick	P GXGI P P	X P RT	-		-		-	-	-	•	-	- - -	•	-	-	-	2	0	0	0

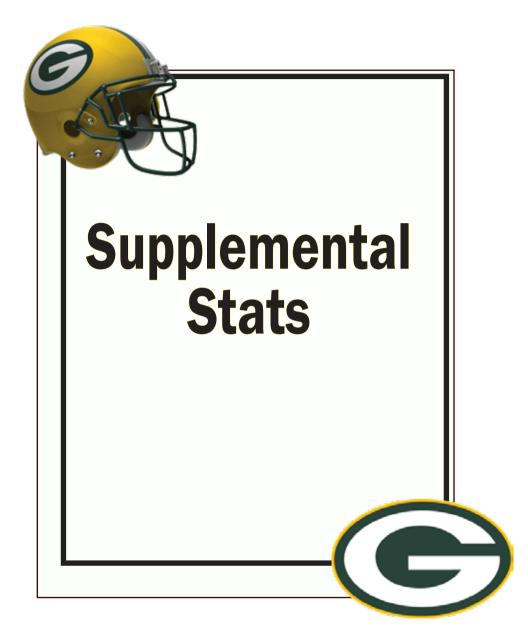
#### LEGEND:

CAPS=Starter, GXGI=Game Inactive/Injury, P=Player was a substitution, N=On Inactive List, X=Did Not Play (Non-injury), IR=Injured Reserve, NOT=Not on Roster, PS=Practice Squad, R/PUP=Reserve/PUP, R/NFIN=Reserve/NFIN, ^=With Other Team

# WEEKLY INACTIVES

9/13	at	Minnesota:	M. Adams, R. Greene, J. Love, P. Nickerson, R. Ramsey, E. St. Brown, B. Turner
9/20		Detroit:	K. Clark, J. Deguara, J. Love, P. Nickerson, R. Ramsey, L. Taylor
9/27	at	New Orleans:	
10/5		Atlanta:	
10/18	at	Tampa Bay:	
10/25	at	Houston:	
11/1		Minnesota:	
11/5	at	San Francisco:	
11/15		Jacksonville:	
11/22	at	Indianapolis:	
11/29		Chicago:	
12/6		Philadelphia:	
12/13	at	Detroit:	
12/19 or 12/20		Carolina:	
12/27		Tennessee:	
1/3/21	at	Chicago:	
SEASON TO	DTALS:	M. Adams (1), K.	Clark (1), J. Deguara (1), R. Greene (1), J. Love (2), P. Nickerson (2), R. Ramsey (2),

E. St. Brown (1), L. Taylor (1), B. Turner (1)



# **TEAM STATS**

#### GREEN BAY PACKERS / REGULAR SEASON WEEK 2 / THROUGH SUNDAY, SEPTEMBER 20, 2020

WON 2, LOS	T O			N	IATT LAFLEUR	(2 GAMES)
09/13	W	43-34	at Mir	nnesota		0
09/20	W	42-21	Detro	it		0
		2020	TEAM STATI	STICS		
					GB	OPP.
FIRST DOWN	IS				57	44
	Rushing				20	18
	Passing				30	22
	Penalty				7	4
		wn-Made/Att			12/23	9/18
		wn Efficiency			52.2%	50.0%
		own-Made/A			2/3	0/2
		own Efficiend	cy		66.7%	0.0%
TOTAL NET Y					1,010	689
	Avg. Per				505.0	344.5
	Total Play				142	107
	Avg. Per	Play			7.1	6.4
NET YARDS		-			417	223
	Avg. Per				208.5	111.5
	Total Rus				67	43
	Avg. Per	Rush			6.2	5.2
NET YARDS					593	466
	Avg. Per				296.5	233.0
		ards Lost			1/11	6/37
	Gross Ya				604	503
		Completion Completion	S		74/50 67.6%	58/39 67.2%
	Had Inter				07.0%	07.2%
PUNTS/AVEF		cepteu			4/42.0	7/50.1
FUNIS/AVER		ng Average			4/42.0	49.3
PUNT RETUR		ny Average			3/2.0	49.0
KICKOFF RE					3/17.3	3/30.3
INTERCEPTI					2/1.5	0/0.0
PENALTIES/		,,,,,,,,,,,,,,,,,,,,,,,,,,,,,,,,,,,,,,			14/123	12/90
FUMBLES/B/					1/0	0/0
TOUCHDOW					10	7
	Rushina				3	3
	Passing				6	4
	Returns				1	0
EXTRA POIN	TS/ATTEMF	TS			9/9	4/4
TWO POINT	CONVERSIO	DN/ATT.			1/1	3/3
FIELD GOALS	S/ATTEMPT	S			4/4	1/2
AVG. TIME O	F POSSES	SION			38:01	21:59
SCUDE BY D	EDIODO	01	02	02	04 0	T DTC

SCORE BY PERIODS		Q1		12	Q3	Q4		OT	PTS
TEAM		6	1	33	24	22		0	85
OPPONENTS		21		3	0	31		0	55
SCORING	TD	RU	PA	RT	K-PAT	FG	2PT	S	PTS
A. Jones	4	3	1	0	0/0	0/0	0	0	24
M. Crosby	0	0	0	0	9/9	4/4	0	0	21
D. Adams	2	0	2	0	0/0	0/0	0	0	12
A. Lazard	1	0	1	0	0/0	0/0	0	0	6
C. Sullivan	1	0	0	1	0/0	0/0	0	0	6
R. Tonyan	1	0	1	0	0/0	0/0	0	0	6
M. Valdes-Scantling	1	0	1	0	0/0	0/0	0	0	6
J. Alexander	0	0	0	0	0/0	0/0	0	1	2
J. Williams	0	0	0	0	0/0	0/0	1	0	2
TEAM	10	3	6	1	9/9	4/4	1	1	85
OPPONENTS	7	3	4	0	4/4	1/2	3	0	55

RUSHING	NO.		DS	AVG		LONG		TD
A. Jones	34		234	6.9		75t		3
J. Williams	15		84	5.6		18		C
T. Ervin	3		38	12.7		21		(
A. Dillon	7		31	4.4		12		(
A. Lazard	1		19	19.0		19		(
A. Rodgers	3		14	4.7		8		(
T. Boyle	4		-3	-0.8		0		0
TEAM	67		117	6.2		75t		3
OPPONENTS	43	2	223	5.2		25		3
RECEIVING	TAR	NO.			AVG	LONO	3	TE
D. Adams	20	17	192		11.3	40		2
A. Jones	14	8	78		9.8	30		1
A. Lazard	9	7	108		15.4	38		1
M. Valdes-Scantling	13	7	160 21	)	22.9 5.3	45t		1
J. Williams	4					15		(
T. Ervin	2	2	10 25		5.0 12.5	6 14		0
R. Tonyan	3	2	25		12.5	14 12		1
J. Deguara	1	1	4		4.0	4		
M. Lewis	1	1	4 -6		4.0 -6.0	4 -6		(
A. Rodgers	2	0	-b 0		-0.0	-b 0		0
J. Sternberger	71	50	604		12.1	45t		(
TEAM	55	39	503		12.1	45t 37t		6
OPPONENTS	55	39	503	5	12.9	3/1		4
INTERCEPTIONS	NO.	1	DS	AVG		LONG		TC
C. Sullivan	1		7	7.0		7t		1
J. Alexander	1		-4	-4.0		-4		(
TEAM	2		3	1.5		7t		1
FUMBLES	FUN	1 - C	LST	FF		REC		TD
A. Jones	1		0	0		0		(
TEAM	1		0	0		0		(
OPPONENTS	1		0	0		0		(
PUNTING	NO.	YDS	AVG	NET	TB	IN	LG	E
J. Scott	4	168	42.0	42.0	0	4	54	(
TEAM	4	168	42.0	42.0	0	4	54	(
OPPONENTS	7	351	50.1	49.3	0	3	67	(
PUNT RETURNS	RET	FC	YDS		AVG	LONG	1	TC
J. Jackson	1	0	6		6.0	6		(
T. Ervin	2	3	0		0.0	0		(
TEAM	3	3	6		2.0	6		(
KICKOFF RETURNS	NO.	Y	'DS	AVG		LONG		TC
T. Ervin	3		52	17.3		19		(
TEAM	3		52	17.3		19		(
OPPONENTS	3		91	30.3		38		(
FIELD GOALS	1-19	21	1-29	30-3	۵	40-49		504
	0/0		D/0	2/2		2/2		0/0
M. Crosby								
M. Crosby TEAM	0/0	1	D/O	2/2		2/2		0/0

OPP: (35G) (57WR)

2-Pt Conv: J. Williams 1 TM 1-1 OPP 3-3 SACKS: Z. Smith 2.0, R. Gary 1.5, V. Scott 1.0, J. Alexander 1.0, P. Smith 0.5, TM 6.0, OPP 1.0 FUM/LOST: A. Jones 1/0, TM 1/0, OPP 1/0

PASSING	ATT	CMP	YDS	CMP%	YDS/ATT	TD	TD%	INT	INT%	LONG	SACK/	LOST	RATING
A. Rodgers	74	50	604	67.6	8.2	6	8.1	0	0.0	45t	1/	11	119.4
TEAM	74	50	604	67.6	8.2	6	8.1	0	0.0	45t	1/	11	119.4
OPPONENTS	58	39	503	67.2	8.7	4	6.9	2	3.4	37t	6/	37	102.9

## **DEFENSIVE STATS**

2020 REGULAR SEASON GREEN BAY PACKERS DEFENSIVE STATS (THROUGH WEEK 2)													
PLAYER	SOLO	ASST.	TOTAL	TFL	SACKS/YDS.	PR	FR	FF	INT./YDS.	PD			
C. Kirksey	16	8	24	0	0.0/0.0	0	0	0	0/0	0			
J. Alexander	7	2	9	1	1.0/4.0	1	0	0	1/-4	1			
K. King	7	2	9	0	0.0/0.0	0	0	0	0/0	0			
K. Barnes	5	4	9	2	0.0/0.0	0	0	0	0/0	0			
D. Savage	5	4	9	0	0.0/0.0	0	0	0	0/0	0			
Z. Smith	5	1	6	2	2.0/17.0	3	0	0	0/0	0			
R. Gary	3	3	6	1	1.5/12.5	4	0	0	0/0	0			
A. Amos	3	2	5	0	0.0/0.0	0	0	0	0/0	0			
W. Redmond	3	0	3	0	0.0/0.0	1	0	0	0/0	1			
P. Smith	2	1	3	0	0.5/2.5	1	0	0	0/0	0			
C. Sullivan	2	1	3	0	0.0/0.0	0	0	0	1/7	2			
R. Greene	2	0	2	0	0.0/0.0	0	0	0	0/0	0			
K. Keke	2	0	2	0	0.0/0.0	0	0	0	0/0	0			
V. Scott	2	0	2	1	1.0/1.0	1	0	0	0/0	0			
K. Clark	1	1	2	0	0.0/0.0	0	0	0	0/0	0			
D. Lowry	1	1	2	0	0.0/0.0	0	0	0	0/0	0			
M. Adams	0	1	1	0	0.0/0.0	0	0	0	0/0	0			
J. Jackson	0	0	0	0	0.0/0.0	0	0	0	0/0	1			
TOTALS	66	31	97	7	6.0/37.0	11	0	0	2/3	5			
			DEF	ENSIVE	SCORES								

INT (1) (8:37) M.Stafford pass short left intended for D.Amendola INTERCEPTED by C.Sullivan at DET 7. C.Sullivan for 7 yards. vs. DET (09/20/20)

FR (0)

Safety (1) (11:43) K.Cousins sacked in End Zone for -4 yards, SAFETY (J.Alexander). @ MIN (09/13/20)

SPECIAL TEAMS BIG PLAYS

FR (0)

Regular Season defensive and special teams statistics are based on press box statistics.

# SPECIAL TEAMS STATS

	2020 REGULAR SEASON SPECIAL TEAMS STATS													
PLAYER		TACKLES	SOLO	ASSISTS	FOR FUMBLES	FUMBLE REC	BLKD FG	<b>BLKD PAT</b>	<b>BLKD PUNT</b>					
Krys Barnes		1	1	0	0	0	0	0	0					
Ka'dar Hollman		1	0	1	0	0	0	0	0					
Will Redmond		1	0	1	0	0	0	0	0					
Vernon Scott		1	1	0	0	0	0	0	0					
2020 TO	TALS	4	2	2	0	0	0	0	0					
OPPON	ENTS	7	5	2	0	0	0	0	0					

## **OPPONENT STATS**

#### NEW ORLEANS SAINTS / REGULAR SEASON WEEK 2 / THROUGH MONDAY, SEPTEMBER 21, 2020

WON 1, LOST 1

09/13	w	34-23		Ta	mpa Bay				0
09/21	Ľ	24-34			Las Vegas				0
			2020 TE		ATISTICS				-
			2020 11	4111 01	ATISTICS		NO	0	PP.
FIRST DOWN	S						44		51
	Rushing						13		12
	Passing						27		28
	Penalty						4		11
	Third Do Third Do						12/26 46.2%	15 50.	/30
	Fourth D						40.2%		0% 3/3
	Fourth D						0.0%	100	
TOTAL NET Y		UWITEI	nciency				695		585
IUTAL NET I	Ava. Per	Game					347.5		2.5
	Total Pla						123		141
	Avg. Per						5.7		4.9
NET YARDS F		···uy					194		202
	Ava. Per	Game					97.0		1.0
	Total Ru	shes					53		61
	Avg. Per						3.7		3.3
NET YARDS P	ASSING						501	4	183
	Avg. Per	Game					250.5	24	1.5
	Sacked/\		ost				1/9		/38
	Gross Ya						510		521
	Attempts						69/45		/51
	Pct. of C						65.2%	68.	
	Had Inte	rceptec					1		2
PUNTS/AVER							9/41.4	7/4	
PUNT RETUR	Net Punt	ing Ave	erage				40.9 4/14.8		6.7 <b>2.5</b>
KICKOFF RET							2/32.0	3/1	
INTERCEPTIO		-					2/32.0		5.5 6.0
PENALTIES/Y		W/AVU.					16/248	12/	
FUMBLES/BA							0/0		4/2
TOUCHDOWN							7		7
	Rushina						3		2
	Passing						3		5
	Returns						1		0
EXTRA POINT	S/ATTEM	PTS					7/7		6/6
TWO POINT C			r.				0/0		0/1
FIELD GOALS							3/3		3/4
AVG. TIME O	F POSSES	SION					27:33	32	:27
SCORE BY PE	RIODS		Q1	Q2	Q3	Q		OT	PT
TEAM			10	24	7	1		0	5
OPPONENTS			7	17	17	1	ь	0	5
SCORING	TD	RU	PA	RT	K-PAT	FG	2PT	S	PT
A. Kamara	4	3	1	0	0/0	0/0	1	0	2
W. Lutz	0	0	0	0	7/7	3/3	0	0	1

RUSHING	NO.	YD		AVG		LONG		TD
A. Kamara	25	95		3.8		21		3
L. Murray	18	62	-	3.4		8		0
T. Hill	5	21		4.2		13		0
D. Harris	2	20		10.0		11		0
D. Brees	2	0		0.0		1		0
T. Montgomery	1	-4	ļ.	-4.0		-4		0
TEAM	53	19	4	3.7		21		3
OPPONENTS	61	20	2	3.3		21		2
RECEIVING	TAR	NO.	YDS	A	VG	LON	3	TD
A. Kamara	17	14	146	1	0.4	38		1
J. Cook	12	7	93	1	3.3	46		1
T. Smith	8	6	90	1	5.0	29		0
D. Harris	6	4	40	1	0.0	17		ő
E. Sanders	8	4	33		1.3	18		1
T. Montgomery	3	2	25		2.5	17		ó
L. Murrav	3	2	19		1.5	10		0
M. Thomas	5	3	17			8		0
A. Trautman	1	1	17		7.0	17		0
A. Trautman J. Hill	3	1	16		6.0	16		0
•••••	1	1	14		6.0 4.0	14		-
T. Hill	67	45				46		0
TEAM			510		1.3			3
OPPONENTS	68	51	521	1	D.2	37		5
INTERCEPTIONS	NO.	YD		AVG		LONG		TD
J. Jenkins	1	36		36.0		36t		1
M. Williams	1	17		17.0		17		0
TEAM	2	53	3	26.5		36t		1
OPPONENTS	1	6		6.0		6		0
FUMBLES	FUM	L	.ST	FF		BEC		TD
OPPONENTS								
PUNTING	4		2	0		1		0
		YDS		-	TR		16	
	4 NO. 9	YDS 373	AVG	NET	TB 0	1 IN 7	<b>LG</b> 51	В
T. Morstead	NO. 9	373	<b>AVG</b> 41.4	<b>NET</b> 40.9		IN 7	51	<b>B</b> 0
	NO.	373 373	AVG	NET	0	IN		В
T. Morstead TEAM OPPONENTS	NO. 9 9 7	373 373 316	AVG 41.4 41.4 45.1	NET 40.9 40.9 36.7	0 0 0	IN 7 7 0	51 51 59	B 0 0
T. Morstead TEAM OPPONENTS PUNT RETURNS	NO. 9 9 7 RET	373 373 316 FC	AVG 41.4 41.4 45.1 YDS	NET 40.9 40.9 36.7	0 0 0 /G	IN 7 7 0 LONG	51 51 59	B 0 0 0 0 TD
T. Morstead TEAM OPPONENTS PUNT RETURNS D. Harris	NO. 9 9 7 RET 4	373 373 316 FC 3	AVG 41.4 41.4 45.1 YDS 59	NET 40.9 40.9 36.7	0 0 0 /G 1.8	IN 7 7 0 LONC 18	51 51 59	B 0 0 0 <b>TD</b> 0
T. Morstead TEAM OPPONENTS PUNT RETURNS D. Harris TEAM	NO. 9 9 7 RET	373 373 316 FC	AVG 41.4 41.4 45.1 YDS	NET 40.9 40.9 36.7 AN 14	0 0 0 /G	IN 7 7 0 LONG	51 51 59	B 0 0 0 0 TD
T. Morstead TEAM OPPONENTS PUNT RETURNS D. Harris TEAM OPPONENTS	NO. 9 9 7 <b>RET</b> 4 4 4 2	373 373 316 FC 3 3 3 6	AVG 41.4 41.4 45.1 45.1 59 59 59	NET 40.9 40.9 36.7 14 14 2	0 0 0 /G 1.8	IN 7 7 0 LONC 18 18 5	51 51 59	B 0 0 0 TD 0 0
T. Morstead TEAM OPPONENTS PUNT RETURNS D. Harris TEAM OPPONENTS KICKOFF RETURNS	NO. 9 9 7 RET 4 4 2 NO.	373 373 316 FC 3 3 3 6 YD	AVG 41.4 45.1 YDS 59 59 59 59 59	NET 40.9 40.9 36.7 AV 14 2 AVG	0 0 0 /G 1.8	IN 7 7 0 LONC 18 18 5 LONG	51 51 59	B 0 0 0 0 7 0 0 0 0 0
T. Morstead TEAM OPPONENTS PUNT RETURNS D. Harris TEAM OPPONENTS KICKOFF RETURNS D. Harris	NO. 9 9 7 <b>RET</b> 4 4 2 2 NO. 2	373 373 316 FC 3 3 6 YD 64	AVG 41.4 41.4 45.1 YDS 59 59 59 59 59	NET 40.9 36.7 A1 14 2 AVG 32.0	0 0 0 /G 1.8	IN 7 7 0 LONC 18 18 5 LONG 35	51 51 59	B 0 0 0 0 0 0 0 0 0 0 0 0 0 0
T. Morstead TEAM OPPONENTS PUNT RETURNS D. Harris TEAM OPPONENTS KICKOFF RETURNS D. Harris TEAM	NO. 9 9 7 RET 4 4 4 2 NO. 2 2 2	373 373 316 FC 3 3 6 YD 6 <sup>4</sup> 6 <sup>4</sup>	AVG 41.4 41.4 45.1 45.1 59 59 5 5 5 8	NET 40.9 40.9 36.7 14 14 2 AVG 32.0 32.0	0 0 0 /G 1.8	IN 7 7 0 LONG 18 18 5 5 LONG 35 35	51 51 59	B 0 0 0 0 0 0 0 0 0 0 0 0 0 0 0 0 0 0
T. Morstead TEAM OPPONENTS PUNT RETURNS D. Harris TEAM OPPONENTS N. Harris TEAM OPPONENTS	NO. 9 9 7 <b>RET</b> 4 4 2 2 NO. 2	373 373 316 FC 3 3 6 YD 64	AVG 41.4 41.4 45.1 45.1 59 59 5 5 5 8	NET 40.9 36.7 A1 14 2 AVG 32.0	0 0 0 /G 1.8	IN 7 7 0 LONC 18 18 5 LONG 35	51 51 59	B 0 0 0 0 0 0 0 0 0 0 0 0 0 0
T. Morstead TEAM OPPONENTS PUNT RETURNS D. Harris TEAM OPPONENTS KICKOFF RETURNS D. Harris TEAM OPPONENTS FIELD GOALS	NO. 9 9 7 RET 4 4 2 NO. 2 2 2 3 3 1-19	373 373 316 FC 3 3 6 YD 64 64 64 64 20-1	AVG 41.4 41.4 45.1 59 59 59 5 5 5 5 5 5 5 29	NET 40.9 40.9 36.7 14 14 2 AVG 32.0 32.0 15.3 30-39	0 0 0 /G 1.8	IN 7 7 0 LONG 18 18 18 5 18 5 5 5 35 35 30 40-49	51 51 59	B 0 0 0 0 0 0 0 0 0 0 0 0 0 0 0 0 0 0 0
T. Morstead TEAM OPPONENTS PUNT RETURNS D. Harris TEAM OPPONENTS N. Harris TEAM OPPONENTS	NO. 9 9 7 RET 4 4 2 2 2 2 2 3 3 1-19 0/0	373 373 316 FC 3 3 6 YD 64 64 64 64 64 20- 2/2	AVG 41.4 41.4 45.1 59 59 59 59 5 5 5 5 5 5 29 29	NET 40.9 40.9 36.7 14 14 2 AVG 32.0 32.0 32.0 15.3 30-39 1/1	0 0 0 /G 1.8	IN 7 0 LONG 18 18 18 5 5 LONG 35 35 30 40-49 0/0	51 51 59	B 0 0 0 0 0 0 0 0 0 0 0 0 0 0 0 0 0 0 0
T. Morstead TEAM OPPONENTS PUNT RETURNS D. Harris TEAM OPPONENTS KICKOFF RETURNS D. Harris TEAM OPPONENTS FIELD GOALS	NO. 9 9 7 RET 4 4 2 NO. 2 2 2 3 3 1-19	373 373 316 FC 3 3 6 YD 64 64 64 64 20-1	AVG 41.4 41.4 45.1 59 59 59 5 5 5 5 5 5 5 29 2 2 2	NET 40.9 40.9 36.7 14 14 2 AVG 32.0 32.0 15.3 30-39	0 0 0 /G 1.8	IN 7 7 0 LONG 18 18 18 5 18 5 5 5 35 35 30 40-49	51 51 59	B 0 0 0 0 0 0 0 0 0 0 0 0 0 0 0 0 0 0 0

W. Lutz: (29G, 21G) (31G) OPP: (54B, 38G) (28G, 54G)

7 7 2-Pt Conv: A. Kamara 1 TM 1-1 OPP 0-1

1 ō 1 0 0/0 0/0 0 0 6

1

1

ō

ō

3 3 1 7/7 3/3 1 0 58

2 5

J. Cook

TEAM

J. Jenkins

E. Sanders

OPPONENTS

0 SACKS: T. Hendrickson 2.0, M. Jenkins 1.0, D. Davis 1.0, C. Granderson 1.0, D. Onyemata 1.0, TM 6.0, OPP 1.0 FUM/LOST: TM 0/0, OPP 4/2

6/6 3/4

0 1 0/0 0/0

1 0 0/0 0/0 0 0 6

PASSING	ATT	CMP	YDS	CMP%	YDS/ATT	TD	TD%	INT	INT%	LONG	SACK/	LOST	RATING
D. Brees	68	44	472	64.7	6.9	3	4.4	1	1.5	46	1/	9	93.5
T. Hill	1	1	38	100.0	38.0	0	0.0	0	0.0	38	0/	0	118.8
TEAM	69	45	510	65.2	7.4	3	4.3	1	1.4	46	1/	9	95.7
OPPONENTS	74	51	521	68.9	7.0	5	6.8	2	2.7	37	6/	38	100.1

ō

0

0 6

0 57

## **OFFENSE - TEAM STATS - GAME-BY-GAME**

DESLOWIS         -         -         -         -         -         -         -         -         -         7<					202				EEMOE						
e         e         e         e         e         e         e         e         e         e         e           HSS DWSS Dashing         11         9         1         9         1         9         1         9         1         9         1         9         1         9         1         9         1         9         1         9         1         9         1         9         1         9         1         9         1         9         1         9         1         1         9         1         1         9         1		09/13	09/20	09/27	_	_				12/06	12/13	12/20	12/27	01/03	
MM         Det         MO         ATL         Ted         MO         MN         SP         MA         ND         MN         Poil         Piol			00/20		10,00		11/01	10,10	11/20	12,00		12,20	12/21		
Total         31         26         37           Backing         17         3         40         30         <			DET		ATL		MIN	JAX	CHI	PHI		CAR	TEN		Totals
Pachage         11         9         22         23         4         30         90	FIRST DOWNS														
Pashag     17     13     4     30     37       TIMB DOWNS		31	26												57
Parally     3     4     0     7       HHR DOWNS Attampts     1     12     23       Converted     6     6     12       Perstange     55     500%     12       Perstange     1     1     2       Perstange     1     1     2       Perstange     500%     000%     2       Perstange     500%     000%     2       Perstange     52     488     101       Perstange     52     488     101       Paratage     74     74     74       Paratage     74     77     76       Ang. Fay     75     76     77       Ang. Fay     74     74     74       Passa     74     74     74       Net Yards     78     74     74       Passa     74     74     74       Passa     74     74     74       Passa     74     74     74       Passa     74     74     74       Romata     74     74     74       Romata     74     74     74       Romata     74     74     74       Romata     74     74     74															
THER DOWNS         I <thi< td=""><td></td><td></td><td></td><td></td><td></td><td></td><td></td><td></td><td></td><td></td><td></td><td></td><td></td><td></td><td></td></thi<>															
Attempts         11         2         33           Coverted         6         6         12           Percentage         54.5%         50.0%         52.27           FUBITH DOVINS		3	4												7
Converted         6         6         12 <t< td=""><td></td><td></td><td></td><td></td><td></td><td></td><td></td><td></td><td></td><td></td><td></td><td></td><td></td><td></td><td></td></t<>															
Promiting       64.5%       50.0%       92.2         EQHTH DOWNS															
EUPTH DOWNS         I <thi< th="">         I         <thi< th=""> <thi< th=""> <thi< th=""> <thi< t<="" td=""><td></td><td></td><td></td><td></td><td></td><td></td><td></td><td></td><td></td><td></td><td></td><td></td><td></td><td></td><td></td></thi<></thi<></thi<></thi<></thi<>															
Attempts       2       1       3         Converted       1       1       3         Converted       500%       100.0%       56.75         TOT. OFFENSE		04.0%	50.0%												52.2%
Converted         1															
Percentage     50.0%     100.0%     66.7%       TOT. OFFNSE NY Yards     522     488     100.0%     100.0%       Pays     76     66     110.0%     110.0%       Pays     76     66     112.0%     112.0%       Apy JPlay     69     7.4     112.0%     112.0%       Net Yards     158     259     86.1%     166.7%       Net Yards     158     259     86.1%     167.7%       Apy JAtt     49     7.4     162.7%     162.7%       Net Yards     364     229     16.1%     162.7%       Net Yards     364     229     16.1%     17.1       Net Yards     364     229     16.1%     16.0%       Net Yards     364     240     10.0%     10.0%       Yards     36     26.0%     10.0%     10.0%       Yards     36.0%     10.0%     10.0%     10.0%       Yards     36.0%     10.0%     10.0%     10.0%       Yards     36.0%     10.0%     10.0%															
ID. OFFENS:         ID. OFFENS:															66.7%
Net Yards5248810Plays7666142Arg/Play697.4142Atternet15829167Aug.Att.323567Arg.Att.4322962Arg.Att.36422974Net Yards36422974Met Yards36422978Atternets3218363Completions3218363Completions34200Conse Yards34200Sacked0100Yards Lost01010Yards Lost01010Yards Lost01010Yards Lost01010Planters1010Planters1010Planters1010Planters1010Planters1010Planters1010Planters1010Planters1010Planters1010Planters1010Planters11Completions33Contro33Contro33Contro33Contro33Contro3Contro3Contro3C		00.070	100.070												
Plays       76       66       142         Arg./Pay       6.9       7.4       7.1         NUSHING		522	488												1,010
Arg.PRay         6.9         7.4         7.1           NUSHING Net Yards         558         259         417           Rush.Att.         32         35         67           Arg.Att.         49         7.4         62           Passing         58         57         57           Net Yards         364         229         58         583           Net Yards         364         229         583         50         50           Net Yards         364         229         583         50         71         71         71         720         71         71         71         71         71         71         71         720         71         720         71         720         71															142
BUSHING         ISB         259         417           Net Yards         158         259         417           Rush Att         32         35         62           PASSING															
het Yands       158       259       411         Rush. Att.       32       35       62         PASSING								 							
Rush. Att.       32       35       67         Arg.Art.       49       7.4       62 <b>PASSING</b>		158	259												417
Avg.Att.       4.9       7.4       62.2         PASSING															
PASSING															
Net Yards       364       229       533         Attempts       44       30       74         Completions       32       18       00         Gross Yards       364       240       604         Sacked       0.0       10       10         Yards Lost       0       11       11         ADVANCES       K       67       67         Rushes       32       38       50         Totals       64       53       50         Totals       64       53       50         PENALTIES       V       20       20         PENALTIES       V       11       12         Number       6       8       14         Yards       63       60       11         Lost       0       0       12         Number       1       0       12       12         Number       1       3       13       14         Net Yards       40       128       40         Punts       1       3       33       33         Col O       20       20       20         Dentis       43       42															
Completions         32         18         50           Intercepted         0         0         0         0           Gross Vards         364         240         50         644         50           Sacked         0.0         1.0         11		364	229												593
Intercepted         0         0         0         0         00 <t< td=""><td>Attempts</td><td>44</td><td>30</td><td></td><td></td><td></td><td></td><td></td><td></td><td></td><td></td><td></td><td></td><td></td><td></td></t<>	Attempts	44	30												
Gross Yards         364         240         604           Sacked         0.0         1.0         1.0         1.0           Yards Lost         0         11         11         11           AVANCES         .         .         .         .           Rushes         32         35         .         .         .           Completions         32         18         .	Completions														
Sackad         0.0         1.0         1.0         1.0           Yards Lost         0         11         11         11           ADVANCES         Rushes         32         35         67           Completions         32         18         50         50           Totals         64         53         10         120           PENALTIES         71         710         710         710           Punter         6         8         14         14           Yards         63         60         123         123           FUMBLES          12         123         10         0         0         10															-
Yards Lost       0       11       11         ADVANCES       7         Rushes       32       35       50         Completions       32       18       50         Totals       64       53       117         Total/brives       10       0       20         PENALTIES       7       20       20         Number       6       8       11         Yards       63       60       14         Yards       63       60       123         FUMELES       7       11       11         Number       1       0       11       11         Lost       0       0       11       11         Scoring       40       42.7       40.14       49.5         Gross Avg.       40.0       42.7       40.5       40.5         Scoring       43       42       33       30.3       6       6         02       19       14       8       22.4       33.3       30.3       6       6         02       19       14       8       22.4       33.3       30.3       6       6         02															
ADVANCES         S<															
Rushes       32       35       67         Completions       32       18       50         Totals       64       53       50         Total Drives       10       10       20         PENALTISS       -       -       20         PENALTISS       -       -       14         Yards       63       60       123         PUMBLES       -       -       123         PUMBLES       -       -       10         Puts       1       0       0       0         PUTING       -       -       10         Punts       1       3       44       44         Net Avads       40.0       42.7       445.5       56         Gross Avag.       40.0       42.7       42.0       42.0         SCORING       -       -       -       42.0         Points       43       33       3       6       6         02       19       14       8       22       22         OT       3       3       6       6       22         OT       0       0       22       20       33		0	11												11
Source         Source<															
Total S         64         53         117           Total Drives         10         10         20           PENALTIES															
Total Drives         10         10         20           PENALTES          40         14           Vards         63         60         123           FUMBLES          1         123           PUMBLE          1         0         0           PUTING          1         1         0         0         0           PUTING           40         128         168															
PENALTIES         Immber         6         8         14           Yards         63         60         123           PUMBLE         1         0         123           PUMDEr         1         0         1           Lost         0         0         0           PUNTING         -         1         1           Lost         0         0         0         0           PUNTING         -         -         1         1           Net Avg.         40.0         42.7         40.0         42.7         42.0           Sconnek         -         -         42.0         35         55         51         3         3         32         42.0         33         32         42.0         33         32         42.0         33         32         42.0         33         32         42.0         33         32         42.0         33         32         42.0         33         32         42.0         33         32         42.0         33         32         42.0         33         33         32         42.0         33         33         33         33         33         33         33															
Number         6         8         14           Yards         63         60         123           FUMBLES         1         0         1           Lost         0         0         0         0         1         1           Lost         0<		10	10												20
Yards         63         60         123           EUMBLES Number         1         0         1           Lost         0         0         1           Development         1         0         0           PUNTING         1         3         16           Punts         1         3         44           Net Arafs         40.0         42.7         40.0           Gross Avg.         40.0         42.7         40.0           SCORING         Points         43         33           O1         3         3         66           02         19         14         33         33           O3         7         17         0         33           O4         14         8         22         24           O4         14         8         22         07           O         0         0         33         3         33           OT         0         0         0         3         3           OT         0         0         3         3         3           OT         0         0         3         3         3		6													14
FUMBLES         Immber         1         0         1         1         1         0 <t< td=""><td></td><td></td><td></td><td></td><td></td><td></td><td></td><td></td><td></td><td></td><td></td><td></td><td></td><td></td><td></td></t<>															
Number         1         0         1         1         1         1         1         0         168						 									.20
Lost         0         0         0           PUMTING		1	0												1
PUTTING         Variable         128         168 <t< td=""><td></td><td></td><td></td><td></td><td></td><td></td><td></td><td></td><td></td><td></td><td></td><td></td><td></td><td></td><td></td></t<>															
Net Yards       40       128       168         Punts       1       3       4       4         Net Avg.       40.0       42.7       42.0       42.0         Gross Avg.       40.0       42.7       42.0       42.0         SCORING       7       7       66       66         02       19       14       33       3       66         03       7       17       24       24       24         04       14       8       22       20       10       12       22         07       0       0       0       22       10			-					 							
Punts       1       3       4         Net Avg.       40.0       42.7       40.5         Gross Avg.       40.0       42.7       42.0         Points       43       42       45         O1       3       3       6         O2       19       14       6         O3       7       17       33         O4       14       8       22         OT       0       0       0         TD Rushing       1       2       33         OF Passing       4       2		40	128												168
Net Avg.         40.0         42.7         40.6         42.7           Gross Nay_L         42.7         42.0         42.0         42.0         42.0         42.0         42.0         42.0         42.0         42.0         42.0         42.0         42.0         42.0         45.0															
Gross Avg.         40.0         42.7         42.0         45.0															40.5
SCORING         Points         43         42         85           01         3         3         6         85           02         19         14         333         33           03         7         17         24           04         14         8         222           0T         0         0         0           TD Rushing         1         2         33           TD Passing         4         2         6		40.0	42.7												42.0
Points     43     42       01     3     3       02     19     14       03     7     17       04     14     8       0T     0     0       1D Rushing     1     2       1D Passing     4     2															
02     19     14     33       03     7     17     24       04     14     8     22       0T     0     0     0       TD Pushing     1     2     3       TD Passing     4     2     6			42												
03     7     17     24       04     14     8     22       0T     0     0     0       TD Rushing     1     2     3       TD Passing     4     2     6			-												
Q4         14         8         22           OT         0         0         0           TD Rushing         1         2         3           TD Passing         4         2         6															
OT         0         0           TD Rushing         1         2         3           TD Passing         4         2         6															
TD Rushing         1         2         3           TD Passing         4         2         6															
TD Passing 4 2 6															
	TD Passing TD KO Returns	4	2												6 0
TD Punt Returns 0 0 0															
TD Sp. Teams 0 0 0															
TD Def. Returns 0 1 1															
F6 Attempts 2 2 4			2												
FG Made 2 2 4															4
Safety 1 0 1															1
2-Pt Attempts 0 1 1			1												1
2-Pt Made 0 1 1	2-Pt Made														
TOP 41:16 34:46 76:0:	ТОР	41:16	34:46												76:02

## **DEFENSE - TEAM STATS - GAME-BY-GAME**

				201				KERS G/	ME-DV-		EEMQE						
	09/13	09/20	09/27	10/05	10/18	10/25	11/01	11/05	11/15	11/22	11/29	12/06	12/13	12/20	12/27	01/03	
	@		@		@	@		@		@			@			@	
	MIN	DET	NO	ATL	TB	HOU	MIN	SF	JAX	IND	CHI	PHI	DET	CAR	TEN	CHI	Totals
FIRST DOWNS																	
Total	25	19															44
Rushing	10 12	8 10															18 22
Passing Penalty	3	10															4
THIRD DOWNS	0																-
Attempts	6	12															18
Converted	3	6															9
Percentage	50.0%	50.0%															50.0%
FOURTH DOWNS																	
Attempts	1	1															2
Converted	0	0															0
Percentage	0.0%	0.0%															0.0%
TOT. OFFENSE																	
Net Yards	382	307															689
Plays	49	58															107
Avg./Play	7.8	5.3															6.4
RUSHING Net Yards	134	89															223
Net Yards Rush. Att.	134 22	89 21															223 43
Avg./Att.	6.1	4.2															43 5.2
PASSING																	
Net Yards	248	218															466
Attempts	25	33															58
Completions	19	20															39
Intercepted	1	1															2
Gross Yards	259	244															503
Sacked	2.0	4.0															6.0
Yards Lost	11	26															37
ADVANCES																	
Rushes	22	21															43 39
Completions Totals	19 41	20 41															82
Total Drives	10	11															21
PENALTIES																	
Number	5	7															12
Yards	20	70															90
FUMBLES																	
Number	0	0															0
Lost	0	0															0
PUNTING																	
Net Yards	80	271															351
Punts	2	5															7
Net Avg.	40.0 40.0	53.0															50.1
Gross Avg.	40.0	54.2															50.1
SCORING Points	34	21															55
Points Q1	34 7	14															55 21
02	3	0															3
Q3	0	0															0
Q4	24	7															31
от	0	0															0
TD Rushing	2	1															3
TD Passing	2	2															4
TD KO Returns	0	0															0
TD Punt Returns	0	0 0															0 0
TD Sp. Teams	0	0															U
TD Def. Returns FG Attempts	1	1															2
FG Made	1	0															1
Safety	0	0															0
2-Pt Attempts	3	0															3
2-Pt Made	3	0															3
TOP	18:44	25:14															43:58

# SACKS / QB HITS / PASSES DEFENSED

### **2020 REGULAR SEASON**

	QUARTERBACK SACKS								
DATE	OPPONENT	SACKS	YARDS	PLAYERS					
09/13	at Minnesota	2.0	11	Jaire Alexander 1.0-4.0, Za'Darius Smith 1.0-7.0					
09/20	Detroit	4.0	26	Rashan Gary 1.5-12.5, Vernon Scott 1.0-1.0, Za'Darius Smith 1.0-10.0, Preston Smith 0.5-2.5					
09/27	at New Orleans								
10/05	Atlanta			**					
10/18	at Tampa Bay								
10/25	at Houston								
11/01	Minnesota								
11/05	at San Francisco								
11/15	Jacksonville								
11/22	at Indianapolis								
11/29	Chicago								
12/06	Philadelphia								
12/13	at Detroit								
12/20	Carolina			**					
12/27	Tennessee								
01/03	at Chicago								
TOTAL	S	6.0	37	ZA'DARIUS SMITH 2.0-17.0, RASHAN GARY 1.5-12.5, VERNON SCOTT 1.0-1.0, JAIRE ALEXANDER 1.0-4.0, PRESTON SMITH 0.5-2.5					

	QUARTERBACK HITS								
DATE	OPPONENT	QBH	PLAYERS						
09/13	at Minnesota	4	Rashan Gary 2, Jaire Alexander 1, Za'Darius Smith 1						
09/20	Detroit	7	Za'Darius Smith 2, Rashan Gary 2, Will Redmond 1, Preston Smith 1, Vernon Scott 1						
09/27	at New Orleans								
10/05	Atlanta								
10/18	at Tampa Bay								
10/25	at Houston								
11/01	Minnesota								
11/05	at San Francisco		-						
11/15	Jacksonville								
11/22	at Indianapolis								
11/29	Chicago								
12/06	Philadelphia								
12/13	at Detroit								
12/20	Carolina								
12/27	Tennessee								
01/03	at Chicago								
TOTAL	S	11	RASHAN GARY 4, ZA'DARIUS SMITH 3, JAIRE ALEXANDER 1, WILL REDMOND 1, PRESTON SMITH 1, VERNON Scott 1						

	PASSES DEFENSED									
DATE	OPPONENT	PD	PLAYERS							
09/13	at Minnesota	1	Jaire Alexander 1							
09/20	Detroit	4	Chandon Sullivan 2, Josh Jackson 1, Will Redmond 1							
09/27	at New Orleans									
10/05	Atlanta									
10/18	at Tampa Bay									
10/25	at Houston									
11/01	Minnesota									
11/05	at San Francisco									
11/15	Jacksonville									
11/22	at Indianapolis									
11/29	Chicago									
12/06	Philadelphia									
12/13	at Detroit									
12/20	Carolina									
12/27	Tennessee									
01/03	at Chicago									
TOTAL	S	5	CHANDON SULLIVAN 2, JAIRE ALEXANDER 1, JOSH JACKSON 1, WILL REDMOND 1							

# INTERCEPTIONS

INTERCEPTIONS		(AS OF SEP 22, 2020, 4:10 PM CDT)	2020 : REGULAR SEASON
PACKERS INTERCEPTIONS			
PLAYERS	TIMES	WHERE/WHEN	
Jaire Alexander	1	1 at Minnesota - (9/13)	
Chandon Sullivan	1	1 Detroit - (9/20)	
2020 TOTALS	2		

FUMBLES										
(AS OF SEP 22, 2020, 4:10 PM CDT) 2020 : REGULAR SEASON										
PLAYER	FUMBLES LOST		OWN RECOVERED	OWN REC YARDS	FUMBLED GAMES					
Aaron Jones	0	0 - at Minnesota (9/13);								
2020 TOTALS	1	0	0	0	-					

# **INDIVIDUAL GXG STATS: PUNTING**

	2020 REGULAR SEASON INDIVIDUAL GAME-BY-GAME STATS												
PUNTI	NG:		JK SCOTT										
DATE	OPP.	NO.	YDS	AVG	ТВ	IN 20	LG	NET	BLK				
09/13	at Minnesota	1	40	40.0	0	1	40	40.0	0				
09/20	Detroit	3	128	42.7	0	3	54	42.7	0				
09/27	at New Orleans												
10/05	Atlanta												
10/18	at Tampa Bay												
10/25	at Houston												
11/01	Minnesota												
11/05	at San Francisco												
11/15	Jacksonville												
11/22	at Indianapolis												
11/29	Chicago												
12/06	Philadelphia												
12/13	at Detroit												
12/20	Carolina												
12/27	Tennessee												
01/03	at Chicago												
TOTALS		4	168	42.0	0	4	54	42.0	0				

## INDIVIDUAL GXG STATS: FIELD GOALS

	2020 REGULAR SEASON INDIVIDUAL GAME-BY-GAME STATS										
FIELD	GOALS:		2020	NEGULAR OF			CROSBY	міо			
DATE	OPP.	0-19	20-29	30-39	40-49	50+	TOTAL	FGM	FGA	PCT	LG
09/13	at Minnesota	0/0	0/0	1/1	1/1	0/0	2/2	2	2	100.0%	43
09/20	Detroit	0/0	0/0	1/1	1/1	0/0	2/2	2	2	100.0%	43
09/27	at New Orleans										
10/05	Atlanta										
10/18	at Tampa Bay										
10/25	at Houston										
11/01	Minnesota										
11/05	at San Francisco										
11/15	Jacksonville										
11/22	at Indianapolis										
11/29	Chicago										-
12/06	Philadelphia										
12/13	at Detroit										
12/20	Carolina										
12/27	Tennessee										
01/03	at Chicago										
TOTAL	S	0/0	0/0	2/2	2/2	0/0	4/4	4	4	100.0%	43

# INDIVIDUAL GXG STATS: KICKOFF RETURNS

_											
	2020 REGULAR SEASON INDIVIDUAL GAME-BY-GAME STATS										
_	FF RETURNS:	<u>TYLER ERVIN</u>									
DATE	OPP.	NO.	YDS	AVG	LG	FC	TD				
09/13	at Minnesota	1	18	18.0	18	0	0				
09/20	Detroit	2	34	17.0	19	0	0				
09/27	at New Orleans										
10/05	Atlanta										
10/18	at Tampa Bay										
10/25	at Houston										
11/01	Minnesota										
11/05	at San Francisco										
11/15	Jacksonville										
11/22	at Indianapolis										
11/29	Chicago										
12/06	Philadelphia										
12/13	at Detroit										
12/20	Carolina										
12/27	Tennessee										
01/03	at Chicago										
TOTAL	S	3	52	17.3	19	0	0				

# **INDIVIDUAL GXG STATS: PUNT RETURNS**

	2020 REGULAR SEASON INDIVIDUAL GAME-BY-GAME STATS												
PUNT	RETURNS:	TYLER ERVIN						JOSH JACKSON					
DATE	OPP.	NO.	YDS	AVG	LG	FC	TD	NO.	YDS	AVG	LG	FC	TD
09/13	at Minnesota	1	0	0.0		1	0	0	0	0.0		0	0
09/20	Detroit	1	0	0.0		2	0	1	6	6.0	6	0	0
09/27	at New Orleans												
10/05	Atlanta												
10/18	at Tampa Bay												
10/25	at Houston												
11/01	Minnesota												
11/05	at San Francisco												
11/15	Jacksonville												
11/22	at Indianapolis												
11/29	Chicago												
12/06	Philadelphia												
12/13	at Detroit												
12/20	Carolina												
12/27	Tennessee												
01/03	at Chicago												
TOTAL	S	2	0	0.0	0	3	0	1	6	6.0	6	0	0

## **SCORING DRIVES**

### PACKERS 2020 REGULAR SEASON SCORING DRIVES

09/13         at Minnesota         Kickoff         GB 25         13         63         01/7:33         5         M. Crosby: 31-yard FG           Punt         GB 44         8         31         02/3:31         3         M. Crosby: 43-yard FG           Punt         GB 40         11         60         02/3:52         4         D. Adams: 24-yard pass from A. Rodgers           Interception         MIN 45         2         45         02/0:11         1         M. Vaides-Scantling: 45-yard pass from A. Rodgers           Downs         GB 25         7         75         04/3:51         3         A. Lazard: 4-yard pass from A. Rodgers           Kickoff         GB 25         7         75         04/4:36         5         A. Jones: 5-yard run           09/20         Detroit         Kickoff         GB 25         12         50         01/4:51         3         M. Crosby: 43-yard FG           Punt         GB 38         4         20         20/2:46         4         R. Coroby: 75-yard run           09/20         Detroit         Kickoff         GB 26         7         74         04/5:01         3         A. Jones: 75-yard run           09/27         at New Orleans <t< th=""><th></th><th></th><th></th><th>DRIVE</th><th></th><th></th><th></th><th>FIRST</th><th></th><th></th><th></th></t<>				DRIVE				FIRST			
Nickoff         GB 44         8         31         Q2[3:31         3         M. Crosby: 43-yard FG           Punt         GB 40         11         60         Q2[5:25         4         D. Adams: 24-yard pass from A. Rodgers           Interception MIN 45         2         Q2[1:11         1         M. Valdes-Scantling: 45-yard pass from A. Rodgers           Downs         GB 39         8         61         Q3[4:11         3         D. Adams: 1-yard pass from A. Rodgers           Kickoff         GB 25         7         75         Q4[3:51         3         A. Lazard: 4-yard pass from A. Rodgers           Kickoff         GB 25         8         75         Q4[4:51         3         M. Crosby: 43-yard FG           09/20         Detroit         Kickoff         GB 25         12         50         Q1[4:51         3         M. Crosby: 43-yard FG           Vickoff         GB 25         1         75         Q1[4:55         5         Q2: A. Jones: 7-yard pass from A. Rodgers           Kickoff         GB 26         7         74         Q4[5:01         4         M. Crosby: 35-yard run           09/27         at New Orleans         -         -         -         -         -         -           10/05 <t< th=""><th>ATE</th><th>OPPONENT</th><th>ACQUIRED</th><th>START</th><th>PLAYS</th><th>YARDS</th><th>Q TIME</th><th>DOWNS</th><th>SCORING PLAY</th><th>GB</th><th>OPP</th></t<>	ATE	OPPONENT	ACQUIRED	START	PLAYS	YARDS	Q TIME	DOWNS	SCORING PLAY	GB	OPP
Punt         GB 40         11         60         02[5:25         4         D. Adams: 24-yard pass from A. Rodgers           Downs         GB 39         8         61         02[5:25         4         D. Adams: 24-yard pass from A. Rodgers           Downs         GB 25         7         75         04[3:51         3         A. Lazard: 4-yard pass from A. Rodgers           Kickoff         GB 25         7         75         04[3:51         3         A. Lazard: 4-yard pass from A. Rodgers           Kickoff         GB 25         12         50         01[4:51         3         M. Crosby: 3-yard fG           Kickoff         GB 25         12         50         01[4:55         5         02:A. Jones: 7-yard pass from A. Rodgers           Punt         GB 38         4         62         02[0:46         4         R. Tonyan: 11-yard pass from A. Rodgers           Vent         GB 26         7         74         04[5:01         3         A. Jones: 75-yard run           09/27         at New Orleans                10/18         at Tamp Bay                 11/10         Minesota        <	9/13	at Minnesota	Kickoff	GB 25	13	63	Q1 7:33		M. Crosby: 31-yard FG	3	0
Interception         MIN 45         2         45         Q2[0:11         1         M. Valdes-Scantling: 45-yard pass from A. Rodgers           Downs         GB 39         8         61         Q3[4:11         3         D. Adams: 1-yard pass from A. Rodgers           Kickoff         GB 25         7         C4         3         A. Lazard: 4-yard pass from A. Rodgers           09/20         Detroit         Kickoff         GB 25         12         50         O1[4:51         3         A. Lazard: 4-yard pass from A. Rodgers           Punt         GB 38         4         62         02[2:46         4         R. Tonyan: 11-yard pass from A. Rodgers           Punt         GB 38         4         62         02[2:46         4         R. Tonyan: 11-yard pass from A. Rodgers           Kickoff         GB 25         1         75         03[6:01         4         M. Crosby: 35-yard run           09/27         at New Orleans                10/25         Atlanta                 10/26         at Houston			Kickoff		•		Q2 3:31			8	7
Downs         GB 39         8         61         Column (1)         D. Adams: 1-yard pass from A. Rodgers           Nickoff         GB 25         8         75         Cd4[3:51         3         A. Lazard: 4-yard pass from A. Rodgers           09/20         Detroit         Kickoff         GB 25         8         75         Cd4[4:51         3         M. Crosby: 43-yard FG           09/20         Detroit         Kickoff         GB 25         9         75         Cd1[4:51         3         M. Crosby: 43-yard FG           Vickoff         GB 25         9         75         Cd1[4:51         3         M. Crosby: 43-yard FG           Vickoff         GB 25         1         7         74         Cd1[5:1         3         A. Jones: 7-yard pass from A. Rodgers           Punt         GB 14         12         69         Q3[6:01         4         R. Tonyan: 11-yard pass from A. Rodgers           Vickoff         GB 26         7         74         Q4[5:01         3         A. Jones: 75-yard run           10/05         Atlanta                 10/05         at New Orleans             <			Punt	GB 40	11		Q2 5:25			15	7
Kickoff         GB 25         7         75         04[3:51         3         A. Lazard: 4-yard pass from A. Rodgers           09/20         Detroit         Kickoff         GB 25         12         50         01[4:51         3         M. Crosby: 43-yard fG           09/20         Detroit         Kickoff         GB 25         12         50         01[4:55         5         02: A. Jones: 7-yard pass from A. Rodgers           Punt         GB 38         4         62         02[0:46         4         R. Tonyan: 11-yard pass from A. Rodgers           Punt         GB 26         7         74         04[5:01         3         A. Jones: 7-yard run           Punt         GB 26         7         74         04[5:01         3         A. Jones: 14-yard FG           09/27         at New Orleans                 10/05         Atlata                   10/18         at Tampa Bay                  11/01         Minspata <td></td> <td></td> <td></td> <td></td> <td>-</td> <td></td> <td></td> <td></td> <td></td> <td></td> <td>7</td>					-						7
Kickoff         GB 25         8         75         Q4[4:36]         5         A. Jones: 5-yard run           09/20         Detroit         Kickoff         GB 25         12         50         01[4:51]         3         M. Crosby: 43-yard FG           Punt         GB 38         4         62         02[2:46]         4         R. Tonyan: 11-yard pass from A. Rodgers           Punt         GB 38         4         62         02[0:46]         4         R. Tonyan: 11-yard pass from A. Rodgers           Kickoff         GB 25         1         75         03[6:01         4         A. Jones: 7-yard pass from A. Rodgers           Kickoff         GB 26         7         74         04[5:01         3         A. Jones: 14-yard run           09/27         at New Orleans                10/15         Atata                 10/25         at Mouston                 11/01         Minesota                  11/12         at San Fran					-					29	10
Og/20         Detroit         Kickoff         GB 25         12         50         01/4:51         3         M. Crosby: 43-yard FG           09/20         Detroit         Kickoff         GB 25         12         50         01/4:51         3         M. Crosby: 43-yard FG           02/20         GB 25         12         50         01/4:51         5         02: A. Jones: 7-yard pass from A. Rodgers           Punt         GB 26         7         74         04/50:1         1         A. Jones: 75-yard FG           Vickoff         GB 26         7         74         04/50:1         3         A. Jones: 75-yard run           09/27         at New Orleans                 10/05         Atlanta                  10/05         at armap Bay                  11/05         at San Francisco                  11/15         Jacksonville            <										36	18
Kickoff         GB 25         9         75         014:55         5         02: A. Jones: 7-yard pass from A. Rodgers           Punt         GB 25         1         75         014:55         5         02: A. Jones: 7-yard pass from A. Rodgers           Punt         GB 25         1         75         03[0:12         1         A. Jones: 75-yard pass from A. Rodgers           Punt         GB 26         1         75         03[0:12         1         A. Jones: 75-yard run           Punt         GB 26         7         74         04[5:01         3         A. Jones: 14-yard run           09/27         at New Orleans                 10/05         Atlanta                  10/18         at Tampa Bay                  11/10         Minesota                  11/15         at San Francisco <t< td=""><td></td><td></td><td>Kickoff</td><td>GB 25</td><td>8</td><td>75</td><td>Q4 4:36</td><td></td><td>A. Jones: 5-yard run</td><td>43</td><td>26</td></t<>			Kickoff	GB 25	8	75	Q4 4:36		A. Jones: 5-yard run	43	26
Punt         GB 38         4         62         02[0:46         4         R. Tonyan: 11-yard pass from A. Rodgers           Punt         GB 38         4         62         02[0:46         4         R. Tonyan: 11-yard pass from A. Rodgers           Punt         GB 14         12         69         03[6:01         4         M. Crosby: 35-yard FG           Kickoff         GB 26         7         74         04[5:01         3         A. Jones: 14-yard run           09/27         at New Orleans                10/05         Atlanta                 10/18         at Tampa Bay                 11/01         Minesota                 11/05         at San Francisco                 11/12         Atlianapolis                 11/12         Atlianapolis            <	9/20	Detroit	Kickoff		12	50	Q1 4:51			3	7
Kickoff         GB 25         1         75         Q3[0:12]         1         A. Jones: 75-yard run           Punt         GB 14         12         69         Q3[6:01]         4         M. Crosby: 35-yard FG           M. Crosby: 35-yard FG         Kickoff         GB 26         7         74         Q4[5:01]         3         A. Jones: 75-yard run           09/27         at New Orleans                10/05         Atlanta                10/18         at Tampa Bay                10/25         at Houston                10/15         at San Francisco                11/01         Minesota                 11/12         Atlanapolis                 11/12         at San Francisco               -					•					10	14
Punt         GB 14         12         69         03[6:01         4         M. Crosby: 35-yard FG           09/27         at New Orleans  -					4					17	14
Kickoff         GB 26         7         74         Q4[5:01]         3         A. Jones: 14-yard run           09/27         at New Orleans <t< td=""><td></td><td></td><td></td><td></td><td></td><td></td><td></td><td></td><td></td><td>24</td><td>14</td></t<>										24	14
09/27       at New Orleans					. –					34	14
10/05       Atlanta                                     10/25       at Houston                11/01       Minesota               11/05       at San Francisco <td></td> <td></td> <td>Kickoff</td> <td>GB 26</td> <td>7</td> <td>74</td> <td>Q4 5:01</td> <td>3</td> <td>A. Jones: 14-yard run</td> <td>42</td> <td>21</td>			Kickoff	GB 26	7	74	Q4 5:01	3	A. Jones: 14-yard run	42	21
10/18 at Tampa Bay                                       11/01 Minnesota               11/03 at San Francisco   11/29 Lickson ville											
10/25 at Houston                                    11/05 at San Francisco              11/15 Jacksonville                11/12 dt Indianapolis              11/12 dt Indianapolis                    11/29 Chicago                11/29 Chicago											
11/01       Minnesota                                    11/05       3t San Francisco                11/12       11/12       Stationapolis              11/12       Stationapolis                11/12       Stationapolis                      11/12       Stationapolis                   11/12       Stationapolis              11/12/12       Stationapolis	0/18	at Tampa Bay									
11/05 at San Francisco  11/22       11/22 at Indianapolis <td>0/25</td> <td>at Houston</td> <td></td> <td></td> <td></td> <td></td> <td></td> <td></td> <td></td> <td></td> <td></td>	0/25	at Houston									
11/15       Jacksonville                                     11/20       Chicago                              11/20       Chicago <td>1/01</td> <td>Minnesota</td> <td></td> <td></td> <td></td> <td></td> <td></td> <td></td> <td></td> <td></td> <td></td>	1/01	Minnesota									
11/22 at Indianapolis   10/0       10/0	1/05	at San Francisco									
11/29       Chicago                                   12/20       Statistical statistatistical statistical s	1/15	Jacksonville									
12/06       Philadelphia                                 12/12       12/20       Carolina               12/27       Tennessee	1/22	at Indianapolis									
12/13 at Detroit               12/20 Carolina             12/20 Carolina             12/27 Tennessee             12/27 Tennessee											
12/20 Carolina               12/27       Tennessee             12/27       Tennessee   <	2/06	Philadelphia									
12/27 Tennessee            01/03 at Chicago            AVG     7.8     62.7     3:55.69     3.4	2/13	at Detroit									
O1/03 at Chicago	2/20	Carolina									
AVG 7.8 62.7 3:55.69 3.4	2/27	Tennessee									
	1/03										
TOTALS 102 815 51:04 44		AVG			7.8	62.7	3:55.69	3.4			
		TOTALS			102	815	51:04	44			

# **DRIVE CHARTS - OPENING DRIVES**

						202	O REC	GULAF	R SEAS	ON							
			P	ACKEF	S								<b>OPPO</b>	NENT			
			FIRS	T HALF		:	SECON	ID HAL	F		FIRS	r half			SECON	ID HAL	F
DATE	OPPONENT	PLAYS	YDS	TIME	RESULT	PLAYS	YDS	TIME	RESULT	PLAYS	YDS	TIME	RESULT	PLAYS	YDS	TIME	RESULT
09/13	at Minnesota	13	63	7:33	FG	7	32	4:32	Punt	8	75	4:03	TD	6	26	3:03	Punt
09/20	Detroit	12	50	4:51	FG	1	75	0:12	TD	8	75	4:27	TD	3	4	1:39	Punt
09/27	at New Orleans																
10/05	Atlanta																
10/18	at Tampa Bay																
10/25	at Houston																
11/01	Minnesota																
11/05	at San Francisco																
11/15	Jacksonville																
11/22	at Indianapolis																
11/29	Chicago																
12/06	Philadelphia																
12/13	at Detroit																
12/20	Carolina																
12/27	Tennessee																
01/03	at Chicago																

# **DRIVE EFFICIENCY - GAME-BY-GAME**

			2020			(THROUG	H WEEK 2		0 211020					
DATE	TEAMS	DRIVES	3/0UT	TD	FGA	FGM	PNT	DWN	TRN	SAF	CLK	POINTS	PTS/DRV	EFF
9/13	Green Bay	10	1	5	2	2	1	1	0	1	1	41	4.10	0.700
	at Minnesota	10	2	4	1	1	2	1	1	0	0	34	3.40	0.600
9/20	Green Bay	10	1	4	2	2	3	0	0	0	1	35	3.50	0.600
	Detroit	11	5	3	1	0	5	1	1	0	0	21	1.91	0.273
9/27	Green Bay													
	at New Orleans													
10/5	Green Bay													
	Atlanta													
10/18	Green Bay													
	at Tampa Bay													
10/25	Green Bay													
	at Houston													
11/1	Green Bay													
	Minnesota													
11/5	Green Bay													
	at San Francisco													
11/15	Green Bay													
	Jacksonville													
11/22	Green Bay													
	at Indianapolis													
11/29	Green Bay													
	Chicago													
12/6	Green Bay													
	Philadelphia													
12/13	Green Bay													
	at Detroit													
12/20	Green Bay													
	Carolina													
12/27	Green Bay													
	Tennessee													
1/3	Green Bay													
	at Chicago													
TOTALS	PACKERS	20	2	9	4	4	4	1	0	1	2	76	3.80	0.650
	OPPONENTS	21	7	7	2	1	7	2	2	0	0	55	2.62	0.429

# YARDS GAINED BY DOWN

			P	ACKE	RS	2020	REGL	JLAF	R SEA	SON 1	YAR	DS G	AINED	BY	DOW	N									
							PACI	KER	S										OPPO	NEN	Т				
		15	T DO	WN		ID DO			D DO			H DO		1	ST DC	WN	2N	ID DO	WN	3R	D DC				OWN
Date	Opponent	Att	Yds	Avg	Att	Yds	Avg	Att	Yds	Avg	Att	Yds	Avg	Att	Yds	Avg	Att	Yds	Avg	Att	Yds	Avg	Att	Yds	Avg
09/13	at Minnesota	35	215	6.1	28	189	6.8	11	116	10.5	2	2	1.0	28	314	11.2	14	44	3.1	6	24	4.0	1	0	0.0
09/20	Detroit	31	235	7.6	22	151	6.9	12	92	7.7	1	10	10.0	26	158	6.1	19	105	5.5	12	44	3.7	1	0	0.0
09/27	at New Orleans																								
10/05	Atlanta																								
10/18	at Tampa Bay																								
10/25	at Houston																								
11/01	Minnesota																								
11/05	at San Francisco																								
11/15	Jacksonville																								
11/22	at Indianapolis																								
11/29	Chicago																								
12/06	Philadelphia																								
12/13	at Detroit																								
12/20	Carolina																								
12/27	Tennessee																								
01/03	at Chicago																								
	TOTALS	66	450	6.8	50	340	6.8	23	208	9.0	3	12	4.0	54	472	8.7	33	149	4.5	18	68	3.8	2	0	0.0

# THIRD-DOWN EFFICIENCY

			PACKE	RS 2020 RE	GULAR SE	<b>ASON THIRI</b>	D DOWN EF	FICIENCY				
						KERS						
Date	Opponent	3rd & 1	3rd & 2	3rd & 3	3rd & 4	3rd & 5	3rd & 6	3rd & 7	3rd & 8	3rd & 9	3rd & 10+	Total
09/13	at Minnesota	1/2	0/0	0/0	0/1	2/2	1/2	2/2	0/0	0/0	0/2	6/11
09/20	Detroit	0/0	1/1	1/2	1/2	0/0	1/2	0/1	1/1	0/0	1/3	6/12
12/31	at New Orleans											
12/31	Atlanta											
12/31	at Tampa Bay											
12/31	at Houston											
12/31	Minnesota											
12/31	at San Francisco											
12/31	Jacksonville											
12/31	at Indianapolis											
12/31	Chicago											
12/31	Philadelphia											
12/31	at Detroit											
12/31	Carolina											
12/31	Tennessee											
12/31	at Chicago											
	TOTALS	1/2	1/1	1/2	1/3	2/2	2/4	2/3	1/1	0/0	1/5	12 / 23
		50.0%	100.0%	50.0%	33.3%	100.0%	50.0%	66.7%	100.0%	0.0%	20.0%	52.2%
		3RD &	1-3:3/5=	60.0%	3RD &	4-6:5/9=	55.6%	3F	D & 7-10+:	4/9 = 44.	4%	

#### **OPPONENT 2020 REGULAR SEASON THIRD DOWN EFFICIENCY**

OPPONENT 222 NEGOCIAR SECON TIME DOWN ET FOLKOT													
Date	Opponent	3rd & 1	3rd & 2	3rd & 3	3rd & 4	3rd & 5	3rd & 6	3rd & 7	3rd & 8	3rd & 9	3rd & 10+	Total	
09/13	at Minnesota	2/2	0/0	0/0	0/0	0/0	0/0	0/0	1/3	0/0	0/1	3/6	
09/20	Detroit	3/4	1/1	0/0	1/1	0/0	0/1	0/0	0/0	0/0	1/5	6 / 12	
12/31	at New Orleans												
12/31	Atlanta												
12/31	at Tampa Bay												
12/31	at Houston												
12/31	Minnesota												
12/31	at San Francisco												
12/31	Jacksonville												
12/31	at Indianapolis												
12/31	Chicago												
12/31	Philadelphia												
12/31	at Detroit												
12/31	Carolina												
12/31	Tennessee												
12/31	at Chicago												
	TOTALS	5/6	1/1	0 / 0	1/1	0 / 0	0/1	0/0	1/3	0 / 0	1/6	9 / 18	
	83.3% 100.0% 0.0% 100.0% 0.0% 0.0% 33.3% 0.0% 16.7% 50											50.0%	
		3RD &	1-3:6/7=	85.7%	3RD &	4-6:1/2=	50.0%	3F	D & 7-10+:	2/9=22.	2%		

# FOURTH-DOWN EFFICIENCY

				2020 RE	GULAR SE	ASON FOUR	RTH DOWN	<b>EFFICIEN</b>	CY				
				PAC							NENT		
Date	Opponent	4th & 1	4th & 2	4th & 3	4th & 4	4th & 5+	Total	4th & 1	4th & 2	4th & 3	4th & 4	4th & 5+	Total
09/13	at Minnesota	1/2	0/0	0/0	0/0	0/0	1/2	0/0	0/0	0/1	0/0	0/0	0/1
09/20	Detroit	0/0	0/0	0/0	0/0	1/1	1/1	0/0	0/0	0/0	0/0	0/1	0/1
09/27	at New Orleans												
10/05	Atlanta												
10/18	at Tampa Bay												
10/25	at Houston												
11/01	Minnesota												
11/05	at San Francisco												
11/15	Jacksonville												
11/22	at Indianapolis												
11/29	Chicago												
12/06	Philadelphia												
12/13	at Detroit												
12/20	Carolina												
12/27	Tennessee												
01/03	at Chicago												
	TOTALS	1/2	0/0	0/0	0 / 0	1/1	2/3	0 / 0	0/0	0/1	0 / 0	0/1	0/2
		50.0%	0.0%	0.0%	0.0%	100.0%	66.7%	0.0%	0.0%	0.0%	0.0%	0.0%	0.0%

## **INSIDE THE 20**

	2020	REGULAR SEASON - INSIDE THE 20	
DATE	OPPONENT	OFFENSE	DEFENSE
09/13	at Minnesota	FG - 31 yards	TD - Run
		Downs	FG - 35 yards
		FG - 43 yards	TD - Run
		TD - Pass	TD - Pass
		TD - Pass TD - Run	
09/20	Detroit	TD - Ruit	TD - Run
09/20	Detion	TD - Pass	TD - Pass
		Punt	15 1400
		FG - 35 yards	
		TD - Run	
09/27	at New Orleans		
10/05	Atlanta		
10/18	at Tampa Bay		
10/25	at Houston		
11/01	Minnesota		
11/05	at San Francisco		
11/15	Jacksonville		
11/22	at Indianapolis		
11/29	Chicago		
12/06	Philadelphia		
12/13	at Detroit		
12/20	Carolina		
12/27	Tennessee		
01/03	at Chicago		

	OFFENSE	DEFENSE
Inside the 20	11	6
Scores	9	6
Touchdowns	6	5
Field Goals	3	1
Total Points in 20	52	40
Fumbles	0	0
Interceptions	0	0
Missed Field Goals	0	0
Lost on Downs	1	0
End of Half/Game	0	0
TDs Outside	3	2

# **GOAL-TO-GO SITUATIONS**

	2020	REGULAR SEASON - GOAL TO GO SITUATIONS	
DATE	OPPONENT	OFFENSE	DEFENSE
09/13	at Minnesota	Field Goal - 31 yards Lost on Downs TD - Pass TD - Pass TD - Run	TD - Run TD - Run
09/20	Detroit	NONE	TD - Run TD - Pass
09/27	at New Orleans		
10/05	Atlanta		
10/18	at Tampa Bay		
10/25	at Houston		
11/01	Minnesota		
11/05	at San Francisco		
11/15	Jacksonville		
11/22	at Indianapolis		
11/29	Chicago		
12/06	Philadelphia		
12/13	at Detroit		
12/20	Carolina		
12/27	Tennessee		
01/03	at Chicago		

	OFFENSE	DEFENSE
Goal-To-Go Situations	5	4
Scores	4	4
Touchdowns	3	4
Field Goals	1	0
Total Points	24	29
Fumbles	0	0
Interceptions	0	0
Missed Field Goals	0	0
Lost on Downs	1	0
End of Half/Game	0	0

# **BIG PLAYS OF 20+ YARDS**

2020 RE	GULAR SEASON -	BIG	PLAYS OF 20+ YARDS										
DATE	OPPONENT	QTR	PACKERS PLAYER	RUI	I PASS	DOWN	RESULT	QTF	OPP. PLAYER	RU	N PASS	DOWN	RESULT
09/13	at Minnesota	2	Aaron Rodgers -> Davante Adams		24T	2-9-MIN 24	TD	1	Kirk Cousins -> Adam Thielen		25	2-3-MIN 32	TD
		2	Aaron Rodgers -> Marquez Valdes-Scantling		45T	2-10-MIN 45	TD	2	Alexander Mattison run	21		1-10-MIN 25	FG
		3	Aaron Rodgers -> Marquez Valdes-Scantling		39	3-5-MIN 41	TD	2	Kirk Cousins -> Kyle Rudolph		22	1-10-MIN 46	FG
		4	Tyler Ervin run	21		2-2-GB 33	TD	3	Kirk Cousins -> Bisi Johnson		29	1-10-MIN 23	TD
		4	Aaron Rodgers -> Allen Lazard		38	3-7-MIN 43	TD	4	Kirk Cousins -> Adam Thielen		37T	1-10-GB 37	TD
		4	Aaron Rodgers -> Davante Adams		40	1-20-GB 37	TD	4	Kirk Cousins -> Bisi Johnson		22	1-10-GB 25	TD
09/20	Detroit	2	Aaron Rodgers -> Aaron Jones		22	2-5-GB 39	TD	1	Matthew Stafford -> T.J. Hockenson		29	2-5-DET 30	TD
		3	Aaron Jones run	75T		1-10-GB 25	TD	1	Adrian Peterson run	25		2-9-GB 34	TD
		3	Aaron Rodgers -> Aaron Jones		30	2-15-GB 34	Punt	4	Matthew Stafford -> Marvin Hall		24T	1-10-GB 24	TD
		3	Aaron Rodgers -> Allen Lazard		25	3-2-GB 33	FG	4	Matthew Stafford -> Quintez Cephus		36	1-10-DET 10	Downs
		4	Aaron Rodgers -> Marquez Valdes-Scantling		41	3-4-GB 32	TD						
09/27	at New Orleans		-						-				
10/05	Atlanta												
10/18	at Tampa Bay												
10/25	at Houston												
11/01	Minnesota												
11/05	at San		-										
	Francisco												
11/15	Jacksonville												
11/22	at Indianapolis												
11/29	Chicago												
12/06	Philadelphia												
12/13	at Detroit		-						-				
12/20	Carolina												
12/27	Tennessee		-						-			-	
01/03	at Chicago												
TOTALS			11 - 400 (36.4), 3 TDS (2 RUNS	, 1 TD.	9 PASS	ES, 2 TDS)			10 - 270 (27.0), 2 TDS (2 RUN	IS, O TDS	, 8 PAS	SES, 2 TDS)	

# BIG PLAYS: RUSH 10+, RECEPTIONS 20+, RETURNS 30+

		RUSHES				RECEPTIONS			RETURNS			
DATE OPPONENT	GAIN	PLAYER	QTR	RESULT	GAIN	PLAYER	QTR	RESULT	GAIN	PLAYER	QTR	RESULT
09/13 at Minnesota	19	Allen Lazard	1	Downs	24t	Davante Adams	2	TD				
	15	Aaron Jones	3	Punt	45t	Marquez Valdes-Scantling	2	TD				
	21	Tyler Ervin	4	TD	39	Marquez Valdes-Scantling	3	TD				
	12	Tyler Ervin	4	TD	38	Allen Lazard	4	TD				
					40	Davante Adams	4	TD				
09/20 Detroit	12	Aaron Jones	1	FG	22	Aaron Jones	2	TD				
	11	Jamaal Williams	2	Punt	30	Aaron Jones	3	Punt				
	13	Jamaal Williams	2	TD	25	Allen Lazard	3	FG				
	75t	Aaron Jones	3	TD	41	Marquez Valdes-Scantling	4	TD				
	18	Jamaal Williams	3	Punt								
	11	Aaron Jones	3	FG								
	14t	Aaron Jones	4	TD								
	12	AJ Dillon	4	Game								
09/27 at New Orleans												
10/05 Atlanta												
10/18 at Tampa Bay												
10/25 at Houston												
11/01 Minnesota												
11/05 at San Francisco												
11/15 Jacksonville												
11/22 at Indianapolis												
11/29 Chicago												
12/06 Philadelphia												
12/13 at Detroit												
12/20 Carolina												
12/27 Tennessee												
01/03 at Chicago												

- result within the same drive

## **BIG-YARDAGE GAMES**

		2020 REGULAR SEASON BIG YARI	DAGE GAMES				
		100-YARD PASS RECEIV	ERS				
DATE	OPPONENT	PLAYER	REC.	YDS.	AVG.	LG	TD
9/13	at Minnesota	Davante Adams	14	156	11.1	40	2
		100-YARD RUSHERS					
DATE	OPPONENT	PLAYER	ATT.	YDS.	AVG.	LG	TD
9/20	vs. Detroit	Aaron Jones	18	168	9.3	75T	2
		300-YARD PASSERS					
DATE	OPPONENT	PLAYER	REC.	YDS.	COMP.	LG	TD
9/13	at Minnesota	Aaron Rodgers	44	364	32	45T	4
		2020 OPPONENTS BIG YARDAG					
		100-YARD PASS RECEIV					
DATE	OPPONENT	PLAYER	REC.	YDS.	AVG.	LG	TD
9/13	at Minnesota	Adam Thielen	6	110	18.3	37T	2

## **COMPLETIONS BY DISTANCE**

	2020 REGULAR SEASON											
Date	Opponent	Quarterback	Loss	0-9	10-19	20-29	30-39	40-49	50+			
09/13	at Minnesota	Rodgers	2	18 (2)	7	1 (1)	2	2 (1)				
09/20	Detroit	Rodgers	1	5 (1)	7 (1)	3	1	1				
09/27	at New Orleans											
10/05	Atlanta											
10/18	at Tampa Bay											
10/25	at Houston											
11/01	Minnesota											
11/05	at San Francisco											
11/15	Jacksonville											
11/22	at Indianapolis											
11/29	Chicago											
12/06	Philadelphia											
12/13	at Detroit											
12/20	Carolina											
12/27	Tennessee											
01/03	at Chicago											
	PLAYER TOTALS	Rodgers	3	23 (3)	14 (1)	4 (1)	3	3 (1)				
		TEAM TOTALS	3	23 (3)	14 (1)	4 (1)	3	3 (1)				

# WEEKLY INDIVIDUAL STATISTICAL LEADERS

			2020 REGULAR	SEASON GREE	N BAY PACKERS	WEEK-BY-WEE	K LEADERS (THROUGH WEE	EK 2)		
		SCORING	PASSING YARDS	CARRIES	RUSHING Yards	RECEPTIONS	RECEIVING YARDS	TACKLES	SOLO TACKLES	SACKS
DATE	OPPONENT	PLAYER NO.	PLAYER NO.	PLAYER NO.	PLAYER NO.	PLAYER NO.	PLAYER NO.	PLAYER NO.	PLAYER NO.	PLAYER NO.
09/13	at Minnesota	D. Adams 12	A. Rodgers 364	A. Jones 16	A. Jones 66	D. Adams 14	D. Adams 156	C. Kirksey 12		J. Alexander 1.0 Z. Smith
09/20	Detroit	A. Jones 18	A. Rodgers 240	A. Jones 18	A. Jones 168	A. Jones 4	A. Jones 68	C. Kirksey 12	C. Kirksey 10	R. Gary 1.5
09/27	at New Orleans									
10/05	Atlanta									
10/18	at Tampa Bay									
10/25	at Houston									
11/01	Minnesota									
11/05	at San Francisco									
11/15	Jacksonville									
11/22	at Indianapolis									
11/29	Chicago									
12/06	Philadelphia									
12/13	at Detroit									
12/20	Carolina									
12/27	Tennessee									
01/03	at Chicago									
		D. ADAMS 1 A. JONES	A. RODGERS <sup>2</sup>	A. JONES 2			A. JONES 1 D. Adams	C. KIRKSEY 2		J. ALEXANDER 1 Z. Smith R. Gary

								OPPON	ENTS	8									
		SCORING	3	PASSING YA	ARDS	CARRIES		RUSHING YA	RDS	RECEPTIO	INS	RECEIVING YAR	RDS	TACKLES	;	SOLO TACK	LES	SACKS	
DATE	OPPONENT	PLAYER	NO.	PLAYER	NO.	PLAYER	NO.	PLAYER	NO.	PLAYER	NO.	PLAYER	NO.	PLAYER	NO.	PLAYER	NO.	PLAYER	NO.
09/13	at Minnesota	D. Cook	16	K. Cousins	259	D. Cook		D. Cook A. Mattison	50	A. Thielen	6	A. Thielen	110	E. Kendricks		E. Kendricks H. Hill	7		
09/20		K. Johnson M. Jones Jr. M. Hall	6	M. Stafford	244	K. Johnson	8	A. Peterson	41	D. Swift	5	T. Hockenson	62	J. Okudah	7	J. Okudah	7	J. Collins Sr.	1.0
09/27	at New Orleans																		
10/05	Atlanta																		
10/18	at Tampa Bay																		
10/25	at Houston																		
11/01	Minnesota																		
11/05	at San Francisco																		
11/15	Jacksonville																		
11/22	at Indianapolis																		
11/29	Chicago																		
12/06	Philadelphia																		
12/13	at Detroit																		
12/20	Carolina																		
12/27	Tennessee																		
01/03	at Chicago																		

# **TURNOVER CHART**

	2020 REGULAR SEASON - DEFENSIVE TAKEAWAYS								
DATE	OPPONENT	TAKEAWAY	QTR.	SCORE	YD-LINE	RESULT			
09/13	at Minnesota	J. Alexander INT (K. Cousins)	2	15-7	MIN-41	TD			
09/20	Detroit	C. Sullivan INT (M. Stafford)	3	17-14	DET-7	TD			
09/27	at New Orleans								
10/05	Atlanta								
10/18	at Tampa Bay								
10/25	at Houston								
11/01	Minnesota								
11/05	at San Francisco								
11/15	Jacksonville								
11/22	at Indianapolis								
11/29	Chicago								
12/06	Philadelphia								
12/13	at Detroit								
12/20	Carolina								
12/27	Tennessee								
01/03	at Chicago								

			<b>2020 REGULAR SEASON</b>	- OFFENSIVE GIVEAWAYS				
DATE	OPPONENT	GIVEAWAY			QTR.	SCORE	YD-LINE	RESULT
9/13	at Minnesota	None						
9/20	Detroit	None						
09/27	at New Orleans							
10/05	Atlanta							
10/18	at Tampa Bay							
10/25	at Houston							
11/01	Minnesota							
11/05	at San Francisco							
11/15	Jacksonville							
11/22	at Indianapolis							
11/29	Chicago							
12/06	Philadelphia							
12/13	at Detroit							
12/20	Carolina							
12/27	Tennessee							
01/03	at Chicago							

	2020 REGULAR SEASON - TURNOVERS						
Offense:	0 Giveaways 0 Points (0 TD, 0 FG)	Ratio					
Defense:	2 Takeaways 14 Points (2 TD, 0 FG)	+2 (2 takes, 0 gives)					
Special Teams:	0 Giveaways 0 Points (0 TD, 0 FG)	Points Off Turnovers Ratio					
	0 Takeaways 0 Points (0 TD, 0 FG)	+14 (14 scored, 0 allowed)					

## TAKEAWAY/GIVEAWAY CHART

DATE	OPPONENT	GB +/- RATIO	GB TAKES	POINTS OFF Takes	GB GIVES	POINTS OFF GIVES	POINTS OFF To ratio
09/13	at Minnesota	+1	1 (0 FUM, 1 INT)	7	0 (0 FUM, 0 INT)	0	+7
09/20	Detroit	+1	1 (0 FUM, 1 INT)	7	0 (0 FUM, 0 INT)	0	+7
09/27	at New Orleans						
10/05	Atlanta						
10/18	at Tampa Bay						
10/25	at Houston						
11/01	Minnesota						
11/05	at San Francisco						
11/15	Jacksonville						
11/22	at Indianapolis						
11/29	Chicago						
12/06	Philadelphia						
12/13	at Detroit						
12/20	Carolina						
12/27	Tennessee						
01/03	at Chicago						
	TOTALS	+2	2 (0 FUM, 2 INT)	0	0 (0 FUM, 0 INT)	0	0

# TEAM RECORD WHEN...

2020 SEASON W-L-T 1-0 1-0 1-0	FROM 1992 W-L-T 169-54-2	CATEGORY	2020 SEASON W-L-T	FROM 1992
1-0 1-0	169-54-2		W-L-T	
1-0				W-L-T
		ON SUNDAY NIGHT	0-0	27-15
1_0	113-112	ON THURSDAY NIGHT	0-0	12-10
1-0	231-99-2	ON MONDAY NIGHT	0-0	27-22
1-0	51-67	ON SATURDAY	0-0	4-1
0-0	40-42			
0-0	240-124-2	KICKOFF AT 12:00 CDT	2-0	154-83-2
		KICKOFF AT 3:00/3:05/3:15/3:35 CDT	0-0	57-35
1-0	186-62-2			
1-0	94-104	VS. NFC	2-0	215-121-2
		VS. NFC NORTH OVERALL	2-0	126-62-2
0-0	160-43-1	VS. NFC NORTH AT HOME	1-0	73-20-2
2-0	53-80	VS. NFC NORTH ON THE ROAD	1-0	53-42
2-0	217-41-2	VS. AFC	0-0	67-45
0-0	52-107-1			
0-0	13-17	OPPONENTS HAVE 100-YARD RUSHER	0-0	50-54-1
2-0	237-28-2	WITH A 300-YARD PASSER	1-0	79-39
0-0	31-130-1	VERSUS A 100-YARD RECEIVER	1-0	88-64-2
0-0	10-8-2	VERSUS A 300-YARD PASSER	0-0	46-32-2
		WITH A 100-YARD RECEIVER	1-0	49-39
1-0	79-20-1	OPPONENTS HAVE 1 100-YARD RECEIVER	1-0	33-45
1-0	79-39			
1-0	131-57			
	0-0 0-0 1-0 1-0 2-0 2-0 2-0 0-0 0-0 0-0 0-0 0-0 0-0 1-0	1-0         40-42           0-0         240-124-2           1-0         186-62-2           1-0         94-104           0-0         160-43-1           2-0         53-80           2-0         217-41-2           0-0         160-13-1           2-0         237-80-2           0-0         31-130-1           0-0         10-8-2           1-0         79-20-1           1-0         79-39	1-0         1-0         240-124-2         KICKOFF AT 12:00 CDT           1-0         186-62-2         KICKOFF AT 3:00/3:05/3:15/3:35 CDT           1-0         186-62-2         VS. NFC           1-0         94-104         VS. NFC           VS. NFC NORTH OVERALL         VS. NFC           0-0         160-43-1         VS. NFC NORTH AT HOME           2-0         53-80         VS. NFC NORTH ON THE ROAD           2-0         52-107-1         VS. AFC           0-0         13-17         OPPONENTS HAVE 100-YARD RUSHER           2-0         237-28-2         WITH A 300-YARD PASSER           0-0         31-130-1         VERSUS A 100-YARD PASSER           0-0         10-8-2         VERSUS A 300-YARD PASSER           0-0         10-8-2         VERSUS A 100-YARD RECEIVER           0-10         79-20-1         OPPONENTS HAVE 1 100-YARD RECEIVER           1-0         79-39	1-0         1-0         1-0           0-0         240-124-2         KICKOFF AT 12:00 CDT         2-0           KICKOFF AT 3:00/3:05/3:15/3:35 CDT         0-0         0-0           1-0         186-62-2         KICKOFF AT 3:00/3:05/3:15/3:35 CDT         0-0           1-0         94-104         VS. NFC         2-0           VS. NFC         VS. NFC         2-0           0-0         160-43-1         VS. NFC NORTH AT HOME         1-0           2-0         53-80         VS. NFC NORTH AT HOME         1-0           2-0         217-41-2         VS. NFC NORTH AT HOME         1-0           0-0         13-17         OPPONENTS HAVE 100-YARD RUSHER         0-0           0-0         31-130-1         VERSUS A 100-YARD PASSER         1-0           0-0         31-130-1         VERSUS A 300-YARD PASSER         0-0           0-0         10-8-2         VERSUS A 300-YARD RECEIVER         1-0           0-0         10-8-2         VERSUS A 300-YARD RECEIVER         1-0           0-1         1-0-8-2         WITH A 100-YARD RECEIVER         1-0           0-1         79-20-1         00PONENTS HAVE 1100-YARD RECEIVER         1-0           1-0         79-39         10         10-YARD REC

## **TRANSACTIONS BY DATE**

		. PLAYER	TRANSACTION	9/5	WR	Reggie Begelton	Released
/6	WR	Reggie Begelton	Signed to a reserve/future contract	9/5	S	Henry Black	Released
6	FB	Elijah Wellman	Signed to a reserve/future contract	9/5	LB	Curtis Bolton	Placed on reserve/physically unable t
15	CB	DaShaun Amos	Signed to a reserve/future contract	9/5	T	Cadu Canuau	perform
18	S	Raven Greene	Activated from injured reserve; designated for return	9/5	RB	Cody Conway Damarea Crockett	Released
21	TE	Evan Baylis	Signed	9/5	LB	Tipa Galeai	Released
21	T	Cody Conway	Signed	9/5	C	Jake Hanson	Released
21	RB	Damarea Crockett	Signed	9/5	DL	Treyvon Hester	Waived/injured
21	CB	Kabion Ento	Signed	9/5	G	Zack Johnson	Released
21	TE	James Looney	Signed	9/5	WR	Jake Kumerow	Released
/21	LB	Randy Ramsey	Signed	9/5	T	John Leglue	Released
/21	WR	Darrius Shepherd	Signed	9/5	T/G	Alex Light	Released
/21	WR	Malik Taylor	Signed	9/5	FB	John Lovett	Released
/21	QB	Manny Wilkins	Signed	9/5	DL	Willington Previlon	Released
/21	LB	Tim Williams	Signed	9/5	LB	Greg Roberts	Released
/24	К	Mason Crosby	Signed contract extension	9/5	CB	Stanford Samuels	Released
/12	TE	Jimmy Graham	Released	9/5	LB	Delontae Scott	Released
/17	LB	Christian Kirksey	Signed	9/5	WR	Darrius Shepherd	Released
17	Т	Rick Wagner	Signed	9/5	G	Simon Stepaniak	Placed on reserve/non-football injury
27	S	Will Redmond	Signed	9/5	CB	Will Sunderland	Waived/injured
30	RB	Tyler Ervin	Re-signed	9/5	RB	Patrick Taylor	Placed on reserve/non-football injury
2	WR	Devin Funchess	Signed	9/5	WR	Malik Turner	Released
21	LB	Jamal Davis	Claimed off waivers from MIA	9/5	RB	Dexter Williams	Released
21	DL	Gerald Willis	Claimed off waivers from MIA	9/5	LB	Tim Williams	Released
27	QB	Manny Wilkins	Released	9/6	DL	Treyvon Hester	Reverted to injured reserve
29	LB	Krys Barnes	Signed	9/6	CB	Will Sunderland	Reverted to injured reserve
29	S	Henry Black	Signed	9/6	LB	Krys Barnes	Signed to practice squad
/29	Т	Travis Bruffy	Signed	9/6	WR	Reggie Begelton	Signed to practice squad
29	CB	Marc-Antoine Dequoy	Signed	9/6	S	Henry Black	Signed to practice squad
29	LB	Tipa Galeai	Signed	9/6	RB	Damarea Crockett	Signed to practice squad
29	S	Frankie Griffin	Signed	9/6	LB	Tipa Galeai	Signed to practice squad
29	FB	Jordan Jones	Signed	9/6	С	Jake Hanson	Signed to practice squad
/29	QB	Jalen Morton	Signed	9/6	G	Zack Johnson	Signed to practice squad
29	DL	Willington Previlon	Signed	9/6	T/G	Alex Light	Signed to practice squad
29	CB	Stanford Samuels	Signed	9/6	TE	John Lovett	Signed to practice squad
/29	LB	Delontae Scott	Signed	9/6	DL	Willington Previlon	Signed to practice squad
/29	CB	Will Sunderland	Signed	9/6	LB	Greg Roberts	Signed to practice squad
/29	RB	Patrick Taylor	Agreed to terms	9/6	CB	Stanford Samuels	Signed to practice squad
/1	G	Zack Johnson	Signed	9/6	DL	Delontae Scott	Signed to practice squad
1	WR	Darrell Stewart	Signed	9/6	WR	Darrius Shepherd	Signed to practice squad
/1	DL	Treyvon Hester	Signed	9/7	CB	Kabion Ento	Placed on injured reserve
/26	LB	Jonathan Garvin	Signed	9/7	LB	Kamal Martin	Placed on injured reserve
/1	G	Simon Stepaniak	Signed	9/7	CB	Parry Nickerson	Signed
1	S	Vernon Scott	Signed	9/9	WR	Robert Foster	Signed to practice squad
5	G	Jon Runyan	Signed	9/9	LB	De'Jon Harris	Signed to practice squad
1	QB	Jordan Love	Signed	9/9	CB	Will Sunderland	Released from injured reserve; injury settlement
1	RB	AJ Dillon	Signed	9/10	DL	Treyvon Hester	Released from injured reserve; injury
9	LB	Kamal Martin	Signed	9/10	DL	Treyvoll Hester	settlement
10	С	Jake Hanson	Signed	9/10	RB	Damarea Crockett	Released from practice squad
24	TE	Josiah Deguara	Signed	9/10	T/G	Alex Light	Released from practice squad
27	DL	Gerald Willis	Released	- 9/10	DL	Daylon Mack	Signed to practice squad
/28	WR	Devin Funchess	Reserve/Opt-Out	9/10	RB	Dexter Williams	Signed to practice squad
/31	FB	Jordan Jones	Released	- 9/12	LB	Krys Barnes	Signed to active roster
/31	G	Cole Madison	Released	9/12		Tipa Galeai	Elevated from practice squad to activ
/3	QB	Jalen Morton	Released			,	roster for gameday
3	FB	Elijah Wellman	Released	9/12	TE	John Lovett	Elevated from practice squad to activ
/5	FB	John Lovett	Claimed off waivers from KC				roster for gameday
10	LB	Jamal Davis	Released	9/14	LB	Tipa Galeai	Reverted to practice squad
12	S	Frankie Griffin	Released	9/14	TE	John Lovett	Reverted to practice squad
12	WR	Malik Turner	Signed	9/16	DL	Daylon Mack	Released from practice squad
15	WR	Travis Fulgham	Claimed off waivers from DET	_ 9/16	Т	Ryan Pope	Signed to practice squad
15	DL	Kenny Clark	Signed contract extension	9/16	DL	Billy Winn	Signed to practice squad
/15	CB	Marc-Antoine Dequoy	Released	9/19	TE	John Lovett	Elevated from practice squad to activ
/15	TE	James Looney	Released	0/10	DI	Willington Dravile	roster for gameday
/15	WR	Darrell Stewart	Released	9/19	DL	Willington Previlon	Elevated from practice squad to active roster for gameday
/19	T	Travis Bruffy	Released	9/19	WR	Equanimenus St. Brown	Placed on injured reserve
/19	WR	Travis Fulgham	Released	9/21	TE	John Lovett	Reverted to practice squad
/5	CB	DaShaun Amos	Released	9/21	DL	Willington Previlon	Reverted to practice squad
/5	LB	Krys Barnes	Released	5/21	DL		noronoo to praotico squau

### TRANSACTIONS BY PLAYER

Amos DaShaun - CR Signed to reserve/future contract 9/5/20 Released Barnes, Krys - LB 4/29/20 Signed 9/5/20 Released 9/6/20 Signed to practice squad 9/12/20 Signed to active roster Baylis Evan - TE 1/21/20 Signed 9/5/20 Released Begelton, Reggie - WR 1/6/20 Signed to reserve/future contract 9/5/20 Ralascad 9/6/20 Signed to practice squad Black, Henry - S 4/29/20 Sianed 9/5/20 Released 9/6/20 Signed to practice squad Bolton. Curtis - LB 9/5/20 Placed on reserve/physically Jones, Jordan - FB unable to perform Bruffy, Travis - T 4/29/20 Signed 8/19/20 Released Clark, Kenny - DL 8/15/20 Signed contract extension Conway, Cody - T 1/21/20 Signed Released 9/5/20 Crockett. Damarea - RB 1/21/20 Sianed 9/5/20 Released 9/6/20 Signed to practice squad 9/10/20 Released from practice squad Crosby, Mason - K 2/24/20 Signed contract extension Davis II, Jamal - LB 4/21/20 Claimed off waivers from MIA 8/10/20 Released Dequara, Josiah - TE 7/21/20 Signed Dequoy, Marc-Antoine - CB 4/29/20 Signed 8/15/20 Released Dillon, AJ - RB 7/1/20 Signed Ento. Kabion - CB 1/21/20 Sianed 9/7/20 Placed on injured reserve Ervin, Tyler - RB 3/30/20 Re-signed Foster, Robert - WR 9/9/20 Signed to practice squad Fulgham, Travis - WR Claimed off waivers from DET 8/15/20 8/19/20 Released Funchess, Devin - WR 4/2/20 Signed 7/28/20 Placed on reserve/opt-out Galeai, Tipa - LB 4/29/20 Signed 9/5/20 Released 9/6/20 Signed to practice squad 9/12/20 Elevated from practice squad to active roster for gameday 9/14/20 Reverted to practice squad Garvin, Jonathan - LB 5/26/20 Signed Graham, Jimmy - TE 3/12/20 Released

Greene, Raven - S Activated from injured 1/18/20 reserve: designated for return Griffin. Frankie - S 4/29/20 Signed 8/12/20 Released Hanson, Jake - C 7/10/20 Signed 9/5/20 Released 9/6/20 Signed to practice squad Harris, De'Jon - LB 9/9/20 Signed to practice squad Hester. Trevvon - DL 5/1/20 Signed 9/5/20 Waived/injured 9/6/20 Reverted to injured reserve Released from injured 9/10/20 reserve; injury settlement Johnson. Zack - G 5/1/20 Signed 9/5/20 Released 9/6/20 Signed to practice squad 4/29/20 Signed 7/31/20 Released Kirksey, Christian - LB 3/17/20 Signed Kumerow, Jake - WR 9/5/20 Released Leglue, John - T 9/5/20 Released Liaht, Alex - T/G 9/5/20 Released 9/6/20 Signed to practice squad 9/10/20 Released from practice squad Loonev. James - TE Signed 8/15/20 Released Love, Jordan - QB 7/1/20 Signed Lovett, John - TE 8/5/20 Claimed off waivers from KC 9/5/20 Released Signed to practice squad 9/6/20 9/12/20 Elevated from practice squad to active roster for gameday 9/14/20 Reverted to practice squad 9/19/20 Elevated from practice squad to active roster for gameday 9/21/20 Reverted to practice squad Mack. Davion - DL 9/10/20 Signed to practice squad 9/16/20 Released from practice squad Madison, Cole - G 7/31/20 Released Martin, Kamal - LB 7/9/20 Sianed Placed on injured reserve 9/7/20 Morton, Jalen - QB 4/29/20 Signed 8/3/20 Released Nickerson, Parry - CB 9/7/20 Signed Pope, Ryan - T 9/16/20 Signed to practice squad Previlon, Willington - DL 4/29/20 Signed 9/5/20 Released 9/6/20 Signed to practice squad 9/19/20 Elevated from practice squad to active roster for gameday 9/21/20 Reverted to practice squad Ramsey, Randy - LB Signed 1/21/20

Redmond. Will - S 3/27/20 Signed Roberts, Grea - LB 9/5/20 Released 9/6/20 Signed to practice squad Bunyan Jon - G 6/5/20 Signed Samuels, Stanford - CB 4/29/20 Signed 9/5/20 Released 9/6/20 Signed to practice squad Scott. Delontae - DL 4/29/20 Signed 9/5/20 Released 9/6/20 Signed to practice squad Scott Vernon -\$ 6/1/20 Signed Shepherd, Darrius - WR 1/21/20 Sianed 9/5/20 Released 9/6/20 Signed to practice squad St. Brown. Equanimeous - WR 9/19/20 Placed on injured reserve Stepaniak. Simon - G 6/1/20 Signed 9/5/20 Placed on reserve/nonfootball iniurv Stewart, Darrell - WR 5/1/20 Signed 8/15/20 Released Sunderland, Will - CB 4/29/20 Signed 9/5/20 Waived/iniured 9/6/20 Reverted to injured reserve 9/9/20 Released from injured reserve: injury settlement Taylor, Malik -WR 1/21/20 Signed Taylor, Patrick - RB 4/29/20 Agreed to terms Placed on reserve/non-9/5/20 football injury Turner. Malik -WR 8/12/20 Signed 9/5/20 Released Wagner, Rick - T 3/17/20 Signed Wellman. Elijah - FB 1/6/20 Signed to reserve/future contract 8/3/2020 Released Wilkins, Manny - QB 1/21/20 Signed 4/27/20 Released Williams. Dexter - RB 9/5/20 Released 9/10/20 Signed to practice squad Williams Tim - I B 1/21/20 Signed 9/5/20 Released Willis, Gerald - DL 4/21/20 Claimed off waivers from MIA 7/27/20 Released Winn, Billy - DL 9/16/20 Signed to practice squad

## THE LAST TIME

### **BY OPPONENT**

	RUSHING			
* Never Has Happened *	300 YARDS RUSHING	* Never Has Happened *		
218 yards, Ahman Green vs. Denver, 12/28/03	200 YARDS RUSHING	210 yards, Adrian Peterson vs. Minnesota, 12/02/12		
168 yards, Aaron Jones vs. Detroit, 09/20/20	100 YARDS RUSHING	108 yards, Christian McCaffrey vs. Carolina, 11/10/19		
106 yards/106 yards, Ryan Grant/DeShawn Wynn vs. Detroit, 12/28/08	TWO 100-YARD RUSHERS	* Never Has Happened *		
* Never Has Happened *	FIVE TOUCHDOWNS RUSHING	* Never Has Happened		
4 tds, Aaron Jones: (3, 5, 1, 18) @ Dallas, 10/06/19	FOUR TOUCHDOWNS RUSHING	4 tds, DeAngelo Williams: (1, 1, 1, 1) vs. Carolina, 11/30/08		
3 tds, Aaron Jones: (5, 1, 13) vs. Carolina, 11/10/19	THREE TOUCHDOWNS RUSHING	3 tds, Rob Kelley: (10, 1, 4) @ Washington, 11/20/16		
2 tds, Aaron Jones: (75, 14) vs. Detroit, 09/20/20	TWO TOUCHDOWNS RUSHING	2 tds, Dalvin Cook: (1, 3) @ Minnesota, 09/13/20		
Brandon Jackson: (6, 4)/Ryan Grant: (3, 56) vs. Seattle, 12/27/09	TWO PLAYERS WITH TWO TD RUSHING	* Never Has Happened *		
	RECEIVING			
132 yards/104/103 yards, Davante Adams/Jimmy Graham/Marquez Valdes-Scantling vs. San Francisco, 10/15/18	TWO 100-YARD RECEIVERS	125 yards/118 yards, Allen Robinson Il/Anthony Miller vs. Chicago, 12/15/19		
209 yards, Jordy Nelson vs. N.Y. Jets, 09/14/14	200 YARDS RECEIVING	226 yards, Amari Cooper @ Dallas, 10/06/19		
156 yards, Davante Adams @ Minnesota, 09/13/20	100 YARDS RECEIVING	110 yards, Adam Thielen @ Minnesota, 09/13/20		
* Never Has Happened *	FIVE TOUCHDOWN RECEPTIONS	* Never Has Happened *		
* Never Has Happened *	FOUR TOUCHDOWN RECEPTIONS	* Never Has Happened *		
3 tds, Randall Cobb: (3, 4, 4) vs. Kansas City, 09/28/15	THREE TOUCHDOWN RECEPTIONS	3 tds, Vincent Jackson: (23, 5, 29) @ San Diego, 11/06/11		
2 tds, Davante Adams: (24, 1) @ Minnesota, 09/13/20	TWO TOUCHDOWN RECEPTIONS	2 tds, Adam Thielen: (37, 19) @ Minnesota, 09/13/20		
Jordy Nelson: (3, 11)/Randall Cobb: (22, 3) @ Chicago, 09/28/14	TWO PLAYERS WITH TWO TD RECEPTIONS	* Never Has Happened *		
	PASSING			
* Never Has Happened *	500 YARDS PASSING	503 yards, Philip Rivers vs. San Diego, 10/18/15		
44 att., Aaron Rodgers @ Minnesota, 09/13/20	40+ PASS ATTEMPTS	53 att., Mitchell Trubisky vs. Chicago, 12/15/19		
55 att., Aaron Rodgers @ Detroit, 12/29/19	50+ PASS ATTEMPTS	53 att., Mitchell Trubisky vs. Chicago, 12/15/19		
429 yards, Aaron Rodgers vs. Oakland, 10/20/19	400 YARDS PASSING	463 yards, Dak Prescott @ Dallas, 10/06/19		
364 yards, Aaron Rodgers @ Minnesota, 09/13/20	300 YARDS PASSING	334 yards, Mitchell Trubisky vs. Chicago, 12/15/19		
* Never Has Happened *	SEVEN TOUCHDOWN PASSES	* Never Has Happened *		
6 tds, Aaron Rodgers: (1, 4, 73, 40, 56, 18) vs. Chicago, 11/09/14	SIX TOUCHDOWN PASSES	* Never Has Happened *		
5 tds, Aaron Rodgers: (21, 2, 37, 3, 74) vs. Oakland, 10/20/19	FIVE TOUCHDOWN PASSES	5 tds, Matthew Stafford: (8, 13, 2, 5, 12) vs. Detroit, 01/01/12		
4 tds, Aaron Rodgers: (24, 45, 1, 4) @ Minnesota, 09/13/20	FOUR TOUCHDOWN PASSES	4 tds, Kirk Cousins: (14, 3, 75, 22) vs. Minnesota, 09/16/18		
* Never Has Happened *	FOUR OR MORE INTERCEPTION GAME	* Never Has Happened *		
3 tds, Aaron Rodgers: (4, 3, 67) @ Kansas City, 10/27/19	THREE TOUCHDOWN PASSES	3 tds, Carson Wentz: (6, 3, 20) vs. Philadelphia, 09/26/19		
* Never Has Happened *	THREE INTERCEPTION GAME	* Never Has Happened *		
2 int, Ha Ha Clinton-Dix @ Chicago, 12/18/16	TWO INTERCEPTION GAME	2 int, Harrison Smith vs. Minnesota, 12/23/17		
4 ints, Brett Favre vs. Chicago, 12/25/05	FOUR INTERCEPTIONS THROWN	4 ints, Nick Foles vs. St. Louis, 10/11/15		
3 ints, Aaron Rodgers @ Carolina, 12/17/17	THREE INTERCEPTIONS THROWN	3 ints, Daniel Jones @ N.Y. Giants, 12/01/19		
2 ints, Brett Hundley @ Detroit, 12/31/17	TWO INTERCEPTIONS THROWN	2 ints, Mitchell Trubisky vs. Chicago, 12/15/19		
	COMBINED YARDS			
100 yards/323 yards, Aaron Jones/Aaron Rodgers @ Detroit, 12/29/19	100-YARD RUSHER AND 300-YARD PASSER	108 yards/307 yards, Christian McCaffrey/Kyle Allen vs. Carolina, 11/10/19		
156 yards/364 yards, Davante Adams/Aaron Rodgers @ Minnesota, 09/13/20	100-YARD RECEIVER AND 300-YARD PASSER	125/118 yards/334 yards, Allen Robinson II/Anthony Miller/Mitchell Trubisky vs. Chicago, 12/15/19		
154 yards/116 yards, Aaron Jones/Davante Adams @ Minnesota, 12/23/19	100-YARD RUSHER AND 100-YARD RECEIVER	108 yards/120 yards, Christian McCaffrey/DJ Moore vs. Carolina, 11/10/19		
120 yards/315 yards/113 yards, Eddie Lacy/Aaron		108 yards/307 yards/120 yards, Christian McCaffrey/Kyle Allen		

**BY PACKERS** 

## THE LAST TIME

### DEFENSE

7 yards, Chandon Sullivan: (8:37) 9-M.Stafford pass short let intended for 80-D.Amendola INTERCEPTED by 39-C.Sullivan at DET 7. 39-C.Sullivan for 7 yards, TOUCHDOWN. vs. Detroit, 09/20/20	INTERCEPTED PASS RETURNED FOR A Touchdown	27 yards, Khalil Mack: (:50) (Shotgun) 9-D.Kizer pass short middle intended for 88-T.Montgomery INTERCEPTED by 52- K.Mack [95-R.Robertson-Harris] at 68 27: 52-K.Mack for 27 yards, TOUCHDOWN. vs. Chicago, 09/09/18
62 yards, Dean Lowry: (4:31) 66-LWester reported in as eligible. 3-J.Winston sacked at 68 38 for -3 yards (97-KClark). FWIBLES (97-KClark) (97-KClark), RCCOVRED by 68-94- D.Lowry at 68 38. 94-D.Lowry for 62 yards, TOUCHDOWN. VS. Tampa Bay, 12/03/17	FUMBLE RETURNED FOR A TOUCHDOWN	15 yards, Desmond Trufant: (14:17) (Shotgun) 12- ARodgers saked at GB 21 for -9 yards (44-V Beasley), FUMBLES (44-V Beasley), FOVCRED by X1-2-10-Tufant at GB 15.21-D. Trufant for 15 yards, TOUCHDOWN. The Replay Official reviewed the backward pass ruling, and the play was Upheld. The ruling on the field stands. @ Atlanta, 09/17/17
Jaire Alexander: (11:43) 8-K.Cousins sacked in End Zone for -4 yards, SAFETY (23-J.Alexander). @ Minnesota, 09/13/20	SAFETY SCORED	Mark Barron: (2:54) 33-A.Jones up the middle tackled in End Zone for -1 yards, SAFETY (26-M.Barron). @ L.A. Rams, 10/28/18
Green Bay 22, Buffalo 0 VS. Buffalo, 09/30/18	SHUTOUT	Detroit 31, Green Bay 0 VS. Detroit, 12/30/18
4.0 sk, Kabeer Gbaja-Biamila @ Chicago, 01/02/05	FOUR SACK GAME	4.0 sk, Chris Clemons @ Seattle, 09/24/12
3.5 sk, Za'Darius Smith @ Minnesota, 12/23/19	THREE SACK GAME	3.0 sk, Ezekiel Ansah @ Detroit, 12/31/17
2.0 sk, Kenny Clark vs. Chicago, 12/15/19	TWO SACK GAME SPECIAL TEAMS	2.0 sk, Arik Armstead @ San Francisco, 11/24/19
108 yards, Randall Cobb: 6-T.Morstead kicks 73 yards from NO 35 to GB -8. 18-R.Cobb for 108 yards, TOUCHDOWN. VS. New Orleans, 09/08/11	KICKOFF RETURNED FOR A TOUCHDOWN	99 yards, Andre Roberts: 2-M.Crosby kicks 64 yards from GB 35 to NYJ 1. 19-A.Roberts for 99 yards, TOUCHDOWN. @ N.Y. Jets, 12/23/18
55 yards, Micah Hyde: (5:04) 6-S.Martin punts 45 yards to GB 45, Center-48-D.Muhlbach: 33-M.Hyde for 55 yards, TOUCHDOWN. vs. Detroit, 12/28/14	PUNT RETURNED FOR A TOUCHDOWN	75 yards, Marcus Thigpen: (2:27) 8-T.Masthay punts 31 yards to BUF 25, Center-61-B.Goode. 11-M. Thigpen for 75 yards, TOUCHDOWN. @ Buffalo, 12/14/14
* Never Has Happened *	BLOCKED FIELD GOAL RETURNED FOR A TOUCHDOWN	Lamar King: (8:10) 8-R.Longwell 50 yard field goal is BLOCKED (92-LKing), Centre-f0-R.Davis, Holder-11-M.Hasselbeck, RECOVERED by SEA-24-S.Spring as IS5A 93-24-SSpring as IS5A 93-24-SSpring as IS5A 93-24-SSpring as IS5A 93-24-SSpring as ISA 93-24-SSPRING and SAR 94- yards, TOUCHDOWN, PENALTY on GB-11-M.Hasselbeck, Unsportsmanlike Conduct, 15 yards, enforced between downs. vs. Seattle, 11/01/99
Geronimo Allison: (7:33) 6-M.Wile punt is BLOCKED by 81- G.Alison, Center-47-K.McDermott, RECOVERED by GB-37- J.Jackson at MIN -1. TOUCHDOWN. vs. Minnesota, 09/16/18	BLOCKED PUNT RETURNED FOR A TOUCHDOWN	Bryan Braman: (5:35) 8-T.Masthay punt is BLOCKED by 50- B.Braman, Center-61-B.Goode, RECOVERED by H5T-11-D Posey at GB 0. TOUCHDOWN. @ Houston, 10/14/12
54 yards, Mason Crosby: (:50) 2-M.Crosby 54 yard field goal is GOOD, Center-43-H.Bradley, Holder-6-J.Scott. @ L.A. Chargers, 11/03/19	MADE FIELD GOAL OF 50 YARDS OR LONGER	56 yards, Matt Prater: (11:13) 5-M.Prater 56 yard field goal is GOOD, Center-48-D.Muhlbach, Holder-6-S.Martin. @ Detroit, 12/29/19
38 yards, Mason Crosby: (6:50) 2-M.Crosby 38 yard field goal is BLOCKED (91-A.Robinson), Center-54-D.Hart, Holder-8- J.Vogel. vs. Detroit, 11/06/17	BLOCKED FIELD GOAL	50 yards, Greg Zuerlein: (4:19) 4-6.Zuerlein 50 yard field goal is BLOCKED (95-D.Jones), Center-44-J.McQuaide, Holder-6- J.Hekker. vs. St. Louis, 10/11/15
JK Scott: (13:20) 51-K-Fackrell reported in as eligible. 6-J.Scott punt is BLOCKED by 38-B.Bolden, Center-43-H.Bradley, RECOVERED by MIA-88-L Carroo to GB 28 for no gain (44-A.Morrison). VS. Miami, 11/11/18	BLOCKED PUNT	Matt Wile: (7:33) 6-M.Wile punt is BLOCKED by 81-G.Allison, Center-47-K.McDermott, RECOVERED by GB-37-J.Jackson at MIN -1. TOUCHDOWN. vs. Minnesota, 09/16/18
Mason Crosby: 2-M.Crosby extra point is No Good, Wide Right, Center-43-H.Bradley, Holder-6-J.Scott. @ Minnesota, 12/23/19	MISSED POINT AFTER TOUCHDOWN ATTEMPT	Dustin Hopkins: 3-D.Hopkins extra point is No Good, Wide Right, Center-57-N.Sundberg, Holder-5-T.Way. VS. Washington, 12/08/19
Dan Bailey: 5-D.Bailey extra point is Blocked (28-T.Brown), Center-58-A.Cutting, Holder-2-B.Colquitt. vs. Minnesota, 09/15/19	POINT AFTER TOUCHDOWN ATTEMPT BLOCKED	Mason Crosby: 2-M.Crosby extra point is Blocked (77- R.Hageman), Center-61-B.Goode, Holder-8-T.Masthay. VS. Atlanta, 12/08/14
Jermaine Whitehead: 2-M.Crosby kicks onside 14 yards from GB 35 to GB 49. RECOVERED by GB-35-J.Whitehead. @ Detroit, 12/31/17	SUCCESSFUL ONSIDE KICK	Jayron Kearse: 2-K.Forbath kicks onside 12 yards from MIN 35 to MIN 47. RECOVERED by MIN-27-J.Kearse. vs. Minnesota, 12/24/16
5 fg, Mason Crosby: (37, 40, 31, 48, 36) vs. Minnesota, 09/16/18	FIVE FIELD GOALS	5 fg, Matt Prater: (26, 22, 41, 51, 54) vs. Detroit, 10/14/19
4 fg, Mason Crosby: (29, 39, 51, 27) vs. San Francisco, 10/15/18	FOUR FIELD GOALS	4 fg, Michael Badgley: (29, 40, 34, 43) @ L.A. Chargers, 11/03/19
3 fg, Mason Crosby: (32, 40, 33) @ Detroit, 12/29/19	THREE FIELD GOALS	3 fg, Chase McLaughlin: (29, 27, 48) @ San Francisco, 11/24/19
	TEAM/MISCELLANEOUS	
522 yards, Green Bay 522, Minnesota 382 @ Minnesota, 09/13/20	500 TOTAL YARDS OF OFFENSE	563 yards, Dallas 563, Green Bay 335 @ Dallas, 10/06/19
488 yards, Green Bay 488, Detroit 307 vs. Detroit, 09/20/20	400 TOTAL YARDS OF OFFENSE	415 yards, Chicago 415, Green Bay 292 vs. Chicago, 12/15/19

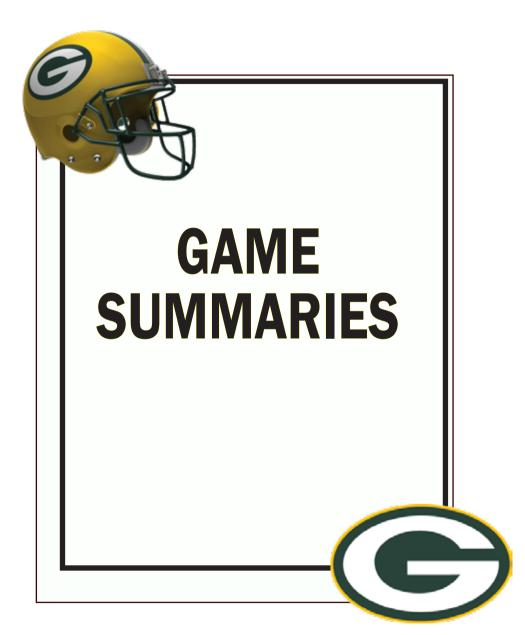
### THE LAST TIME

ST: (2:04) L.Taylor and J.Tretter reported in as eligible. E.Lacy right tackle for 1 yard, TOUCHDOWN.ST: (3:38) (Shotgun) A.Rodgers pass short right to D.Adams for 6 yards, TOUCHDOWN.ST: (10:45) (No Hudde, Shotgun) A.Rodgers pass deep right to J.Nelson for 27 yards, TOUCHDOWN.ST: (14:52) (Shotgun) A.Rodgers pass short left to E.Lacy for 32 yards, TOUCHDOWN.DEF: (10:49) (No Huddle, Shotgun) M.Sanchez TUMBLES (Aborde) at GB 39, RECOVERED by GB-CHayward at PHI 49, CHayward for 49 yards, TOUCHDOWN.DEF: (6:07) (No Huddle, Shotmun M. Sanchez assoch right interder for E.Cela Huddle, Shotgun) M.Sanchez pass short right intended for B.Celek INTERCEPTED by J.Peppers at GB 48. J.Peppers for 52 yards, TOUCHDOWN. PENALTY on PHI-M.Sanchez, Low Block, 15 yards, IOUCHUOWN, PENALI Y on PHI-M.Sanchez, Low Block, Io yard enforced between downs.OFF (2:18) D.Jones punts 50 yards to GB 25, Center-J.Dorenbos. M.Hyde for 75 yards, TOUCHDOWN. PENALTY on GB, Unsportsmanike Conduct, 15 yards, enforced between downs. vs. Philadelphia, 11/16/14

ST: (11:44) (Shotgun) J.Freeman pass short left to K.Winslow for 7 yards, TOUCHDOWN.ST: (4:20) (Shotgun), J.Freeman pass short right to S.Stroughter for 7 yards, TOUCHDOWN.ST: (8:52) (Shotgun) J.Freeman pass short right to D.Ward for 6 yards, TOUCHDOWN.DEF: (5:2) (Shotgun) A.Rodgers pass deep left intended for D.Driver INTERCEPTIE Dy T.Jackson at G8 35. T.Jackson for 35 yards, TOUCHDOWN.DFF: (12:09) (Pmt formation) J.Agnions punt is BLOCKED by 6.Haskeys, Center-B.Goode, RECOVERED by T-B-R.Barber at G8 31. R. Barber for 31 yards E TURYLINDW. (M. TANDRAW), 11/0/80/19. yards, TOUCHDOWN. @ Tampa Bay, 11/08/09

TOUCHDOWN ON OFFENSE, DEFENSE AND SPECIAL TEAMS

Jamaal Williams: two-Point CONVERSION ATTEMPT: 30- J.Williams rushes up the middle. ATTEMPT SUCCEEDS. VS. Detroit, 09/20/20	MADE TWO-POINT CONVERSION	Dalvin Cook/Dalvin Cook/Kirk Cousins: Two-PoINT CONVERSION ATTEMPT. 33-0. Cook rushes up the middle. ATTEMPT SUCCEOS (Pars formation) TWO-POINT CONVERSION ATTEMPT. 33-0. Cook rushes up the middle. ATTEMPT SUCCEOS: TWO-POINT CONVERSION ATTEMPT. 8- KCousins pass to 19-A. Thielen is complete. ATTEMPT SUCCEOS: PENALTY on 68-02-K King. Defensive Holding. 5 yards, enforced between downs. @ Minnesota, 09/13/20
Aaron Rodgers: TWO-POINT CONVERSION ATTEMPT. 12- A.Rodgers pass to 83-M.Valdes-Scantiing is incomplete. ATTEMPT FAILS. @ Detroit, 10/07/18	FAILED TWO-POINT CONVERSION	Dwayne Haskins Jr.: TWO-POINT CONVERSION ATTEMPT. 7-D.Haskins rushes left tackle. ATTEMPT FAILS. VS. Washington, 12/08/19
Green Bay 53, Philadelphia 20 VS. Philadelphia, 11/16/14	50 POINTS	New Orleans 51, Green Bay 29 @ New Orleans, 11/24/08
Green Bay 42, Detroit 21 VS. Detroit, 09/20/20	40 POINTS	Washington 42, Green Bay 24 @ Washington, 11/20/16
Green Bay 44, N.Y. Jets 38 @ N.Y. Jets, 12/23/18	OVERTIME WIN	Miami 23, Green Bay 20 vs. Miami, 10/17/10
Miami 23, Green Bay 20 vs. Miami, 10/17/10	OVERTIME LOSS	Green Bay 44, N.Y. Jets 38 @ N.Y. Jets, 12/23/18
Minnesota 26, Green Bay 26 vs. Minnesota, 11/24/13	OVERTIME TIE	Minnesota 26, Green Bay 26 vs. Minnesota, 11/24/13



## **GAME SUMMARIES**



#### WEEK 1 Green Bay Packers 43, Minnesota Vikings 34 0 🕞 U.S. Bank Stadium 🕞 Sep 13, 2020

3

7



Green Bay Packers Minnesota Vikinos

Mi	nne	sota Vikir	ngs Sta	rtei	s	Gr	een	Bay Pack	ers Sta	arte	rs
OFFEN	SE		DEFENSE			OFFEN	SE		DEFEN	SE	
WR	81	B. Johnson	LE	95	I. Odenigbo	WR	17	D. Adams	DE	94	D
LT	71	R. Reiff	NT	93	S. Stephen	TE	89	M. Lewis	NT	97	K.
LG	78	D. Dozier	DT	94	J. Johnson	LT	69	D. Bakhtiari	DE	96	K. I
С	56	G. Bradbury	DE	90	J. Holmes	LG	62	L. Patrick	OLB	91	P. 5
RG	65	P. Elflein	SLB	55	A. Barr	C	63	C. Linsley	ILB	58	C. K
RT	75	B. O'Neill	MLB	54	E. Kendricks	RG	65	L. Taylor	ILB	51	K. B
TE	82	K. Rudolph	WLB	50	E. Wilson	RT	74	E. Jenkins	OLB	55	Z. S
WR	19	A. Thielen	CB	27	C. Dantzler	TE	81	J. Deguara	CB	23	J. Al
QB	8	K. Cousins	CB	21	M. Hughes	WR	13	A. Lazard	CB	20	K. Ki
RB	33	D. Cook	S	22	H. Smith	QB	12	A. Rodgers	S	31	A. Ar
FB	30	C. Ham	FS	41	A. Harris	RB	33	A. Jones	S	26	D. Sa

OFFICIALS: Referse: Bill Vinovich (52), Umpire: Tony Michalek (115), Down Judge: Mike Carr (63), Line Judge: Jeff Seeman (45), Field Judge: David Meslow (118), Side Judge: Dow Wilard (58), Back Judge: Perry Pacanelli (46), Realay Official: Mark Buttervorth: Realay and Assistant Joe Wollan

#### **Scoring Drives**

TEAM	QTR	TIME	SCORING PLAY	GB	MIN
Packers	1	07:27	M.Crosby 31 yd. Field Goal (13-63, 7:33)	3	0
Vikings	1	03:24	D.Cook 1 yd. run (D.Bailey kick) (8-75, 4:03)	3	7
Packers	2	11:39	K.Cousins sacked in end zone by J.Alexander for a Safety	5	7
Packers	2	08:08	M.Crosby 43 yd. Field Goal (8-31, 3:31)	8	7
Packers	2	00:39	D.Adams 24 yd. pass from A.Rodgers (M.Crosby kick) (11-60, 5:25)	15	7
Packers	2	00:14	M.Valdes-Scantling 45 yd. pass from A.Rodgers (M.Crosby kick) (2-45, 0:11)	22	7
Vikings	2	00:00	D.Bailey 35 yd. Field Goal (3-58, 0:14)	22	10
Packers	3	00:09	D.Adams 1 yd. pass from A.Rodgers (M.Crosby kick) (8-61, 4:11)	29	10
Vikings	4	13:53	A.Thielen 37 yd. pass from K.Cousins (D.Cook run) (4-77, 1:16)	29	18
Packers	4	10:02	A.Lazard 4 yd. pass from A.Rodgers (M.Crosby kick) (7-75, 3:51)	36	18
Vikings	4	07:55	D.Cook 3 yd. run (D.Cook run) (7-65, 2:07)	36	26
Packers	4	03:19	A.Jones 5 yd. run (M.Crosby kick) (8-75, 4:36)	43	26
Vikings	4	01:21	A.Thielen 19 yd. pass from K.Cousins (K.Cousins-A.Thielen pass) (9-75, 1:58)	43	34

#### **Green Bay Packers**

PASSING	ATT	CP	YDS	SK	/YD	TD	LG	INT	RTG
Aaron Rodgers	44	32	364		0/0	4	45	0	127.5
TOTAL	44	32	364		0/0	4	45	0	127.5
RUSHING	ł	ATT	Y	DS		AVG		LG	TD
Aaron Jones		16		66		4.1		15	1
Jamaal Williams		7		21		3.0		5	0
Tyler Ervin		3		38		12.7		21	0
AJ Dillon		2		14		7.0		8	0
Tim Boyle		2		-2		-1.0		-1	0
Allen Lazard		1		19		19.0		19	0
Aaron Rodgers		1		2		2.0		2	0
TOTAL		32	1	58		4.9		21	1
RECEIVING	1	01	YD	S	ł	AVG		LG	TD
Davante Adams		14	4 156		11.1		40	2	
Marquez Valdes-Scantling		4	9	96		24.0		45t	1
Allen Lazard		4	6	53	1	5.8		38	1
Jamaal Williams		4	2	21		5.3		15	0
Aaron Jones		4	1	10 2.5			6	0	
Josiah Deguara		1	1	12	1	2.0		12	0
Tyler Ervin		1		6		6.0		6	0
TOTAL		32	36	j4	1	1.4		45T	4
TOP DEFENSE	TO	Т	SOLO	1	<b>I</b> ST	S	K	YDS	INT
Christian Kirksey	1	2	6		6	0	.0	0.0	0
Krys Barnes		6	4		2	0	.0	0.0	0
Darnell Savage		5	3		2	0	.0	0.0	0
FIELD GOALS	I	FGA/	FGM		PER	CEN	Т	RE	SULTS
Mason Crosby			2-2			100.	0	(	31, 43)
TOTAL			2-2			100.	0		

MINNEAPOLIS (AP) — Aaron Rodgers took full advantage of the young cornerbacks and the empty building in Minnesota, passing for 364 yards and four touchdowns to lead the Packers past the Vikings, 43-34. Davante Adams thrived all over the field with a franchise-record-tying 14 catches for 156 yards and two touchdowns. Marquez Valdes-Scantling and Allen Lazard each reached the end zone, too, as Green Bay had its way with a new-look Minnesota defense. Aaron Jones rushed for 66 yards and a touchdown for the Packers, who posted their highest score against the Vikings since a 44-31 victory at the Metrodome on Oct. 27, 2013. This was the most points Minnesota has allowed since coach Mike Zimmer was hired in 2014. Dalvin Cook rushed 12 times for 50 yards, two touchdowns and two two-point conversions. Adam Thielen caught six passes for 110 yards, two scores and another two-pointer, but Cousins underthrew him in the final minute of the first half, when Jaire Alexander, who also recorded a safety on an untouched cornerback blitz in the second quarter, made a bobbling interception.

Minnesota	VIKINGS
D400000	

. . . . .

....

19 3

7 0

24

PASSING	ATT	CP	YDS	SK/YD	TD	LG	INT	RTG
Kirk Cousins	25	19	259	2/11	2	37	1	118.6
TOTAL	25	19	259	2/11	2	37	1	118.6
RUSHING	1	ATT	Y	DS	AVG		LG	TD
Dalvin Cook		12		50	4.2		12	2
Alexander Mattison		6		50	8.3		21	0
Kirk Cousins		4		34	8.5		16	0
TOTAL		22	1	34	6.1		21	2

RECEIVING	NO	YDS	A	VG	LG	TD
Adam Thielen	6	110	1	8.3	37t	2
Alexander Mattison	4	30		7.5	9	0
Bisi Johnson	3	56	1	8.7	29	0
Kyle Rudolph	2	28	1	4.0	22	0
Justin Jefferson	2	26	1	3.0	17	0
Irv Smith Jr.	1	11	1	1.0	11	0
Dalvin Cook	1	-2	-	2.0	-2	0
TOTAL	19	259	13	3.6	37T	2
TOP DEFENSE	TOT	0.01.0	AOT	0.01/	VDO	INT
TOP DEI LINGE	TOT	SOLO	AST	SCK	YDS	INI
Eric Kendricks	11	50LU 7	451 4	0.0	0.0	0
Eric Kendricks	11	7	4	0.0	0.0	0
Eric Kendricks Anthony Harris	11 8	7 5	4 3	0.0 0.0	0.0 0.0	0
Eric Kendricks Anthony Harris	11 8 7	7 5	4 3 0	0.0 0.0	0.0 0.0 0.0	0
Eric Kendricks Anthony Harris Holton Hill	11 8 7	7 5 7	4 3 0 PER	0.0 0.0 0.0	0.0 0.0 0.0	0 0 0
Eric Kendricks Anthony Harris Holton Hill FIELD GOALS	11 8 7	7 5 7 //FGM	4 3 0 PER	0.0 0.0 0.0	0.0 0.0 0.0	0 0 0 ULTS

#### Team **Statistics**

### **Packers Vikings**

First Downs	31	25
3rd Down Eff. (Made/Att/Pct)	6/11/55%	3/6/50%
4th Down Eff. (Made/Att/Pct)	1/2/50%	0/1/0%
Total Net Yards	522	382
Total Plays	76	49
Yards Per Play	6.9	7.8
Rushes/Net Yards	32/158	22/134
Net Passing	364	248
Pass Attempts/Completions	44/32	25/19
Had Intercepted	0	1
Sacked/Yards Lost	0/0	2/11
Punts/Average	1/40.0	2/40.0
Penalties/Yards	6/63	5/20
Fumbles/Lost	1/0	0/0
Possession Time	41:16	18:44

## **GAME SUMMARIES**



#### WEEK 2 Detroit Lions 21, Green Bay Packers 42 0 🕞 Lambeau Field 🕥 Sep 20, 2020

14

3

0

14

0

17



Detroit Lions Green Bay Packers

Detroit Lions Starters						Green Bay Packers Starters						
OFFEN	SE		DEFE	NSE		OFFENS	E		DEFENS	E		
WR	11	M. Jones Jr.	DE	90	T. Flowers	WR	17	D. Adams	DE	94	D. Lowry	
WR	17	M. Hall	DT	71	D. Shelton	TE	89	M. Lewis	NT	95	T. Lancaster	
LT	68	T. Decker	DT	93	D. Hand	LT	69	D. Bakhtiari	DE	96	K. Keke	
LG	76	O. Aboushi	LB	58	J. Collins Sr.	LG	74	E. Jenkins	OLB	91	P. Smith	
C	77	F. Ragnow	LB	40	J. Davis	С	63	C. Linsley	ILB	58	C. Kirksey	
RG	73	J. Jackson	LB	52	C. Jones	RG	62	L. Patrick	OLB	55	Z. Smith	
RT	65	T. Crosby	LB	51	J. Tavai	RT	71	R. Wagner	CB	23	J. Alexander	
TE .	88	T. Hockenson	CB	24	A. Oruwariye	TE	85	R. Tonyan	CB	20	K. King	
TE .	83	J. James	CB	30	J. Okudah	WR	13	A. Lazard	CB	39	C. Sullivan	
2B	9	M. Stafford	S	26	D. Harmon	QB	12	A. Rodgers	S	31	A. Amos	
RB	33	K. Johnson	S	25	W. Harris	RB	33	A. Jones	S	26	D. Savage	

OFFICIALS: Referee: Clete Blakaman (34). Umpire: Fred Bryan (11), Down Judge: Mark Hither (28), Line Judge: Torn Stephan (68), Field Judge: Joe Blubaugh (57), Side Judge: Michael Banks (72), Back Judge: Socht Heverson (33). Beolar Official: Michael Chase. Realay Assistant: Ben Crowell

#### **Scoring Drives**

TEAM	QTR	TIME	SCORING PLAY	DET	GB
Lions	1	10:33	K.Johnson 1 yd. run (M.Prater kick) (8-75, 4:27)	7	0
Packers	1	05:42	M.Crosby 43 yd. Field Goal (12-50, 4:51)	7	3
Lions	1	00:04	M.Jones 4 yd. pass from M.Stafford (M.Prater kick) (13-75, 5:38)	14	3
Packers	2	10:09	A.Jones 7 yd. pass from A.Rodgers (M.Crosby kick) (9-75, 4:55)	14	10
Packers	2	00:14	R.Tonyan 11 yd. pass from A.Rodgers (M.Crosby kick) (4-62, 0:46)	14	17
Packers	3	14:48	A.Jones 75 yd. run (M.Crosby kick) (1-75, 0:12)	14	24
Packers	3	08:32	C.Sullivan 7 yd. interception return (M.Crosby kick)	14	31
Packers	3	01:32	M.Crosby 35 yd. Field Goal (12-69, 6:01)	14	34
Lions	4	13:00	M.Hall 24 yd. pass from M.Stafford (M.Prater kick) (8-75, 3:32)	21	34
Packers	4	07:59	A.Jones 14 yd. run (J.Williams run) (7-74, 5:01)	21	42

#### Detroit Lions

Detroit Lions									
PASSING	ATT	CP	YDS	SK/YD	TD	LG	INT	RTG	
Matthew Stafford	33	20	244	4/26	2	36	1	91.0	
TOTAL	33	20	244	4/26	2	36	1	91.0	
RUSHING	P	TT	YE	)S	AVG		LG	TD	
Kerryon Johnson		8		32	4.0		8	1	
Adrian Peterson		7		41	5.9		25	Q	
D'Andre Swift		5		12	2.4		5	0	
Matthew Stafford		1		4	4.0		4	Ċ	
TOTAL		21	1	39	4.2		25	1	
RECEIVING		10	YD		WG		LG	TD	
D'Andre Swift	r	5	6		2.0		17	(	
T.J. Hockenson		4	6		5.5		29	(	
Marvin Jones Jr.		4	2		5.8		2.5	1	
Quintez Cephus		3	5	-	8.0		36	Ċ	
Danny Amendola		2	2		10.0		13	0	
Marvin Hall		1	2		24.0		241		
Jamal Agnew		1	-	0	0.0		0	1	
TOTAL	:	20	24		2.2		36	2	
TOP DEFENSE	T0	r :	SOLO	AST	SC	K	YDS	INT	
Jeff Okudah		7	7	0	0.	0	0.0	0	
Jahlani Tavai	(	6	3	3	0.	0	0.0	0	
Danny Shelton	:	5	2	3	0.	0	0.0	0	
FIELD GOALS	F	GA/I	FGM	PERCENT			RESULTS		
Matt Prater			1-0		0.0	)		57WF	
TOTAL			1-0		0.0	)			

GREEN BAY, Wis. (AP) -- Aaron Jones rushed for a career-high 168 yards and scored three touchdowns, including a 75-yard breakaway, as the Green Bay Packers rallied from an early 11-point deficit to beat the Detroit Lions, Bay Packers ralled from an early 11-point deficit to beat the Detroit Lions, 4/2-21, on Stunday, Jones also had a team-high 68 yards receiving on four catches as the Packers (2-0) won their home opener for an eighth consecutive year and improved to 8-0 against NFC North foes during coach Matt LaFleur's tenure. Jones had a 14-yard touchdown run to go along with his 75-yarder. Rodgers was 18 of 30 for 240 yards with touchdown passes to Leone and Robert Denwor Meta winnie 4/2 3 dr. Milorectol Lapt work to Jones and Robert Tonyan. After winning, 43-34, at Minnesota last week, the Packers are the eighth team in the Super Bowl era to score at least 40 points in each of their first two games. The last two teams to accomplish that feat -- New Orleans in 2009 and Denver on 2013 -- went on to reach the Super Bowl. Green Bay took the lead for good, 17-14, on Rodgers' 11-yard pass to Tonyan with 14 seconds left in the second quarter. Jones then raced through a hole on the right side and scored on the Packers' first play from scrimmage in the second half. Jones' 75-yard burst was the longest touchdown run by a Packer since Ahman Green had a 90-yarder against Dallas in 2004. The Packers extended the lead to 31-14 later in the third quarter when Rashan Gary pressured Matthew Stafford into throwing an interception that Chandon Sullivan returned for a 7-yard touchdown.

Green Bay Packe	ers							
PASSING	ATT	CP	YDS	SK/YE	) TD	LG	INT	RTG
Aaron Rodgers	30	18	240	1/11	2	41	0	107.6
TOTAL	30	18	240	1/11	2	41	0	107.6
RUSHING	1	١TT	YE	)S	AVG		LG	TD
Aaron Jones		18	10	68	9.3		75t	2
Jamaal Williams		8	(	63	7.9		18	0
AJ Dillon		5		17	3.4		12	0
Aaron Rodgers		2		12	6.0		8	0
Tim Boyle		2		-1	-0.5		0	0
TOTAL		35	2	59	7.4		75T	2
RECEIVING		NO	YE	2	AVG		LG	TD
Aaron Jones		4		58	17.0		30	1
Marguez Valdes-Scantling		3		34	21.3		41	0
Allen I azard		3		15	15.0		25	0
Davante Adams		3	2	36	12.0		17	0
Robert Tonyan		2	-	25	12.5		14	1
Marcedes Lewis		1		4	4.0		4	0
Tyler Ervin		1		4	4.0		4	0
Aaron Rodgers		1		-6	-6.0		-6	0
TOTAL		18	24	10	13.3		41	2
TOP DEFENSE	TO	т	SOLO	AST	S	СК	YDS	INT
Christian Kirksey	1	2	10	2	. 0	0.0	0.0	0
Darnell Savage		4	2	2	0	0.0	0.0	0
Jaire Alexander		4	3	1	C	0.0	0.0	0
FIELD GOALS		FGA/	FGM	PE	RCEN	т	RE	SULTS
Mason Crosby			2-2		100.	0	(	43, 35)
TOTAL			2-2		100.	0		

Team Statistics

Lions Packers

otatistics		
First Downs	19	26
3rd Down Eff. (Made/Att/Pct)	6/12/50%	6/12/50%
4th Down Eff. (Made/Att/Pct)	0/1/0%	1/1/100%
Total Net Yards	307	488
Total Plays	58	66
Yards Per Play	5.3	7.4
Rushes/Net Yards	21/89	35/259
Net Passing	218	229
Pass Attempts/Completions	33/20	30/18
Had Intercepted	1	0
Sacked/Yards Lost	4/26	1/11
Punts/Average	5/54.2	3/42.7
Penalties/Yards	7/70	8/60
Fumbles/Lost	0/0	0/0
Possession Time	25:14	34:46

### **National Football League Game Summary**

NFL Copyright © 2020 by The National Football League. All rights reserved. This summary and play-by-play is for the express purpose of assisting media in their coverage of the game; any other use of this material is prohibited without the written permission of the National Football League.

	iday, 9/20/2	020			Lions at G ambeau Field	-		ckers			Start	Time: 12:00	rin con
					Game Day \	Neather —							
	ather: Sunn en Stadium	·	SISGrass					Temp: 66°	F (18.9° C)	Humidity:	41%	, Wind: South	12 mpl
					Offic	ials ———							
	Referee: Bl	akeman, (	Clete (34)	Un	npire: Bryan,	Fred (11)			Down J	udge: Hittr	ner, M	Mark (28)	
	e Judge: St				udge: Blubau					udge: Bank			
Bac	k Judge: He	elverson,	Scott (93)	Replay Of	ficial: Chase,	Mike (0)				-			
					Line								
					Line	ups —							
			Detroit Lions						ireen Bay	Packers			
	Offen			Defense	,			Offense				Defense	
	88 T.Hock		DE	90 T.Flowers		WR		D.Adams		DE		D.Lowry	
	83 J.Jame		DT	71 D.Shelton		LT		D.Bakhtiari		NT		T.Lancaster	
LT			DE	93 D.Hand		LG		E.Jenkins		DE		K.Keke	
	76 O.Abou		LB	52 Ch.Jones		C		C.Linsley		OLB		P.Smith	
	77 F.Ragr		LB	40 J.Davis		RG		L.Patrick		ILB		C.Kirksey	
	73 J.Jacks			58 J.Collins		RT		R.Wagner				Z.Smith	
RT		by	LB			TE		M.Lewis				J.Alexander	
WR	17 M.Hall			24 A.Oruwariye		TE		R.Tonyan		CB		K.King	
WR	11 M.Jone	es	CB	30 J.Okudah		WR	13	A.Lazard		CB	39	C.Sullivan	
QB	9 M.Staf	ford	S	25 W.Harris		QB	12	A.Rodgers		S	31	A.Amos	
RB	33 K.John	son	S	26 D.Harmon		RB	33	A.Jones		S	26	D.Savage	
RB 31 T.J D.Virgin, I 48 D.Muh	ohnson, RB RB/WR 39 J Ibach, S 49	32 D.Swif Agnew, L C.Moore,	- Substitutions — T.Walker, RB 28 A. t, CB 34 T.McRae, B 44 J.Reeves-May LB 55 E.Lee, LB 59	S 35 M.Killebrew, bin, LB/FB 45 J.C R.Ragland, T 67	CB 36 abinda, LS M.Nelson,	28 A.Dillon, CB 37 J.Jack J.Lovett, LB	CB 2 son, 51 K	9 K.Hollman, LB 42 O.Burl .Barnes, LB 5	8 T.Boyle, RB 30 J.W ks, LS 43 H 2 R.Gary,	/illiams, RB I.Bradley, L LB 53 J.Gar	32 T B 44 vin,	S 25 W.Redm Ervin, S 36 V T.Summers, T 73 Y.Nijmar	.Scott, TE 45 1, G 76
RB 31 T.J D.Virgin, I 48 D.Muh G 79 K.Wi	ohnson, RB RB/WR 39 J Ibach, S 49	32 D.Swif Agnew, L C.Moore, 30 D.Ame wara	T.Walker, RB 28 A. t, CB 34 T.McRae, B 44 J.Reeves-May LB 55 E.Lee, LB 59 ndola, WR 87 Q.Ce	S 35 M.Killebrew, bin, LB/FB 45 J.C R.Ragland, T 67	CB 36 abinda, LS M.Nelson,	28 A.Dillon, CB 37 J.Jack J.Lovett, LB	CB 2 (son, 51 K /R 83	9 K.Hollman, LB 42 O.Burl .Barnes, LB 5	8 T.Boyle, RB 30 J.W ks, LS 43 H i2 R.Gary, antling, W	S 24 R.Gre /illiams, RB I.Bradley, L LB 53 J.Gar R 86 M.Tay	32 T B 44 vin,	Ervin, S 36 V T.Summers,	.Scott, TE 45 1, G 76
RB 31 T.J D.Virgin, F 48 D.Muh G 79 K.Wi K.Strong,	ohnson, RB RB/WR 39 J Ibach, S 49 iggins, WR 8 DE 95 R.Ok	32 D.Swif Agnew, L C.Moore, 30 D.Ame wara	T.Walker, RB 28 A. t, CB 34 T.McRae, B 44 J.Reeves-May LB 55 E.Lee, LB 59 ndola, WR 87 Q.Ce - <b>Did Not Play</b> —	S 35 M.Killebrew, bin, LB/FB 45 J.C R.Ragland, T 67	CB 36 abinda, LS M.Nelson,	28 A.Dillon, CB 37 J.Jack J.Lovett, LB J.Runyan, W DL 90 M.Ada	CB 2 son, 51 K /R 83 ams	9 K.Hollman, LB 42 O.Burl .Barnes, LB 5 M.Valdes-Sc	8 T.Boyle, RB 30 J.W ks, LS 43 H 2 R.Gary, antling, W — <b>Did No</b>	S 24 R.Gre /illiams, RB I.Bradley, L LB 53 J.Gar R 86 M.Tay	32 T B 44 vin,	Ervin, S 36 V T.Summers, T 73 Y.Nijmar	.Scott, TE 45 1, G 76
RB 31 T.J D.Virgin, F 48 D.Muh G 79 K.Wi K.Strong,	ohnson, RB RB/WR 39 J Ibach, S 49 iggins, WR 8	32 D.Swif Agnew, L C.Moore, 30 D.Ame wara	T.Walker, RB 28 A. t, CB 34 T.McRae, B 44 J.Reeves-May LB 55 E.Lee, LB 59 ndola, WR 87 Q.Ce - <b>Did Not Play</b> —	S 35 M.Killebrew, bin, LB/FB 45 J.C R.Ragland, T 67	CB 36 abinda, LS M.Nelson,	28 A.Dillon, CB 37 J.Jack J.Lovett, LB J.Runyan, W DL 90 M.Ada	CB 2 son, 51 K /R 83 ams	9 K.Hollman, LB 42 O.Burl .Barnes, LB 5	8 T.Boyle, RB 30 J.W ks, LS 43 H 2 R.Gary, antling, W — <b>Did No</b>	S 24 R.Gre /illiams, RB I.Bradley, L LB 53 J.Gar R 86 M.Tay	32 T B 44 vin,	Ervin, S 36 V T.Summers, T 73 Y.Nijmar	.Scott, TE 45 1, G 76
RB 31 T.J. D.Virgin, F 48 D.Muh G 79 K.Wi K.Strong,	ohnson, RB RB/WR 39 J Ibach, S 49 iggins, WR 8 DE 95 R.Ok	32 D.Swif Agnew, L C.Moore, 30 D.Ame wara	T.Walker, RB 28 A. t, CB 34 T.McRae, B 44 J.Reeves-May LB 55 E.Lee, LB 59 ndola, WR 87 Q.Ce - <b>Did Not Play</b> —	S 35 M.Killebrew, bin, LB/FB 45 J.C R.Ragland, T 67	CB 36 abinda, LS M.Nelson,	28 A.Dillon, CB 37 J.Jack J.Lovett, LB J.Runyan, W DL 90 M.Ada	CB 2 son, 51 K /R 83 ams	9 K.Hollman, LB 42 O.Burl .Barnes, LB 5 M.Valdes-Sc	8 T.Boyle, RB 30 J.W ks, LS 43 H 2 R.Gary, antling, W — <b>Did No</b>	S 24 R.Gre Villiams, RB I.Bradley, L LB 53 J.Gar R 86 M.Tay <b>t Play</b> —	32 T B 44 vin,	Ervin, S 36 V T.Summers, T 73 Y.Nijmar	.Scott, TE 45 1, G 76
RB 31 T.J. D.Virgin, F 48 D.Muh G 79 K.Wi K.Strong, QB 4 C.Da WR 19 K.(	ohnson, RB RB/WR 39 J. Ibach, S 49 iggins, WR 8 DE 95 R.Ok aniel, OL 61 Golladay, CE	32 D.Swif Agnew, L C.Moore, 30 D.Amer wara L.Stenber 3 23 D.Tru	T. Walker, RB 28 A. t, CB 34 T.McRae, B 44 J.Reeves-May LB 55 E.Lee, LB 59 ndola, WR 87 Q.Cep - <b>Did Not Play</b> — rg	S 35 M.Killebrew, bin, LB/FB 45 J.C. R.Ragland J. T.G7 phus, DL 91 J.Pen s, T 72 H.Vaitai, 1	CB 36 abinda, LS M.Nelson, isini, DT 92 TE 86	28 A.Dillon, CB 37 J.Jack J.Lovett, LB J.Runyan, W DL 90 M.Ada G/T 77 B.Tu QB 10 J.Lov J.Deguara, I	CB 2 (son, 51 K /R 83 ams rner, e, CB DL 97	9 K.Hollman, LB 42 O.Burl Barnes, LB 5 M.Valdes-Sc DT 99 W.Pre	8 T.Boyle, RB 30 J.W ks, LS 43 H 22 R.Gary, antling, W — <b>Did No</b> evilon — <b>Not A</b>	S 24 R.Gre filliams, RB I.Bradley, L LB 53 J.Gar R 86 M.Tay <b>t Play</b> — <b>ctive</b> —	32 T B 44 vin, lor, 1	Ervin, S 36 V T.Summers, T 73 Y.Nijmar	.Scott, TE 45 h, G 76 berger,
RB 31 T.J. D.Virgin, f 48 D.Muh G 79 K.Wi K.Strong, QB 4 C.Da QB 4 C.Da WR 19 K.C H.Bryant,	ohnson, RB RB/WR 39 J. Ibach, S 49 iggins, WR 8 DE 95 R.Ok aniel, OL 61 Golladay, CE	32 D.Swif Agnew, L C.Moore, 30 D.Amer wara L.Stenber 3 23 D.Tru	T. Walker, RB 28 A. t, CB 34 T.McRae, B 44 J.Reeves-May LB 55 E.Lee, LB 59 ndola, WR 87 Q.Cef - Did Not Play	S 35 M.Killebrew, bin, LB/FB 45 J.C. R.Ragland J. T.G7 phus, DL 91 J.Pen s, T 72 H.Vaitai, 1	CB 36 abinda, LS M.Nelson, iisini, DT 92	28 A.Dillon, CB 37 J.Jack J.Lovett, LB J.Runyan, W DL 90 M.Ada G/T 77 B.Tu QB 10 J.Lov J.Deguara, I Ie ( ) & miss	CB 2 (son, 51 K /R 83 ams rner, e, CB DL 97	9 K.Hollman, LB 42 O.Burl Barnes, LB 5 M.Valdes-Sc DT 99 W.Pre	8 T.Boyle, RB 30 J.W ks, LS 43 H 22 R.Gary, antling, W — <b>Did No</b> evilon — <b>Not A</b>	S 24 R.Gre filliams, RB 1.Bradley, L LB 53 J.Gar R 86 M.Tay <b>t Play</b> — <b>ctive</b> — R.Ramsey,	32 T B 44 vin, lor, 1	.Ervin, S 36 V T.Summers, <sup>-</sup> T 73 Y.Nijmar IE 87 J.Sternb	.Scott, TE 45 h, G 76 berger,
RB 31 T.J. D.Virgin, f 48 D.Muh G 79 K.Wi K.Strong, QB 4 C.Da QB 4 C.Da WR 19 K.C H.Bryant,	ohnson, RB RB/WR 39 J. Ibach, S 49 iggins, WR 8 DE 95 R.Ok aniel, OL 61 Golladay, CE	32 D.Swif Agnew, L C.Moore, 30 D.Amer wara L.Stenber 3 23 D.Tru	T. Walker, RB 28 A. t, CB 34 T.McRae, B 44 J.Reeves-May B 55 E.Lee, LB 59 ndola, WR 87 Q.Cep - <b>Did Not Play</b> - <b>Oid Not Play</b> - <b>Not Active</b> - <b>Ind Active</b> - <b>Ind Active</b>	S 35 M.Killebrew, bin, LB/FB 45 J.C. R.Ragland J. T.G7 phus, DL 91 J.Pen s, T 72 H.Vaitai, 1	CB 36 abinda, LS M.Nelson, isini, DT 92 TE 86	28 A.Dillon, CB 37 J.Jack J.Lovett, LB J.Runyan, W DL 90 M.Ada G/T 77 B.Tu QB 10 J.Lov J.Deguara, I	CB 2 (son, 51 K /R 83 ams rner, e, CB DL 97	9 K.Hollman, LB 42 O.Burl Barnes, LB 5 M.Valdes-Sc DT 99 W.Pre	8 T.Boyle, RB 30 J.W ks, LS 43 H 22 R.Gary, antling, W — <b>Did No</b> evilon — <b>Not A</b>	S 24 R.Gre filliams, RB I.Bradley, L LB 53 J.Gar R 86 M.Tay <b>t Play</b> — <b>ctive</b> —	32 T B 44 vin, lor, 1	.Ervin, S 36 V T.Summers, <sup>-</sup> T 73 Y.Nijmar IE 87 J.Sternb	.Scott, TE 45 h, G 76 berger,
RB 31 T.J. D.Virgin, J 48 D.Muh G 79 K.Wi K.Strong, QB 4 C.Da WR 19 K.C H.Bryant, M.Prater	ohnson, RB RB/WR 39 J Ibach, S 49 JE 95 R.Ok aniel, OL 61 Golladay, CE DE 97 N.Wi	32 D.Swif Agnew, L C.Moore, 80 D.Amer wara L.Stenber 3 23 D.Tru Iliams, DE	T. Walker, RB 28 A. t, CB 34 T.McRae, B 44 J.Reves-May LB 55 E.Lee, LB 59 ndola, WR 87 Q.Cef - Did Not Play 'g - Not Active ifant, CB 41 C.Jone 99 J.Okwara 57WR	S 35 M.Killebrew, bin, LB/FB 45 J.C. R.Ragland J. T.G7 phus, DL 91 J.Pen s, T 72 H.Vaitai, 1	CB 36 abinda, LS M.Nelson, isini, DT 92 TE 86	28 A.Dillon, CB 37 J.Jack J.Lovett, LB J.Runyan, W DL 90 M.Ada G/T 77 B.Tu QB 10 J.Lov J.Deguara, [ le ( ) & miss M.Crosby	CB 2 (son, 51 K /R 83 ams rner, e, CB DL 97	9 K.Hollman, LB 42 O.Burl Barnes, LB 5 M.Valdes-Sc DT 99 W.Pre 35 P.Nickers K.Clark	8 T.Boyle, RB 30 J.W ks, LS 43 H 2 R.Gary, antling, W — <b>Did No</b> evilon — <b>Not A</b> son, LB 56	S 24 R.Gre filliams, RB I.Bradley, L I.B 53 J.Gar R 86 M.Tay <b>t Play</b> — <b>ctive</b> — R.Ramsey, (43) (35)	32 T B 44 vin, lor, 1	.Ervin, S 36 V T.Summers, J T 37 Y.Nijmar FE 87 J.Sternb	.Scott, TE 45 h, G 76 herger, 81
RB 31 T.Ji D.Virgin, F 48 D.Muh G 79 K.Wi K.Strong, QB 4 C.Da WR 19 K.(	ohnson, RB RB/WR 39 J Ibach, S 49 gigins, WR & DE 95 R.Ok aniel, OL 61 Golladay, CE DE 97 N.WI	32 D.Swif Agnew, L C.Moore, 30 D.Amer wara L.Stenber 3 23 D.Tru	T. Walker, RB 28 A. t, CB 34 T. McRae, B 44 J. Reeves-May IB 55 E. Lee, LB 59 ndola, WR 87 Q.Cef - <b>Did Not Play</b> — '9 - <b>Not Active</b> — ifant, CB 41 C. Jone 57WR	S 35 M.Killebrew, bin, LB/FB 45 J.C. R.Ragland J. T.G7 phus, DL 91 J.Pen s, T 72 H.Vaitai, 1	CB 36 abinda, LS M.Nelson, isini, DT 92 TE 86 I Goals (mad	28 A.Dillon, CB 37 J.Jack J.Lovett, LB J.Runyan, W DL 90 M.Adz G/T 77 B.Tu QB 10 J.Lov J.Deguara, I le () & miss M.Crosby 1 14 3	CB 2 (son, 51 K /R 83 ams rner, e, CB DL 97	9 K.Hollman, LB 42 O.Burl Barnes, LB 5 M.Valdes-Sc DT 99 W.Pre 355 P.Nickers K.Clark	8 T.Boyle, RB 30 J.W ks, LS 43 H i2 R.Gary, antling, W — <b>Did No</b> evilon — <b>Not A</b> son, LB 56	S 24 R.Gre filliams, RB I.Bradley, L IB 53 J.Gar R 86 M.Tay <b>t Play</b> <b>ctive</b> R.Ramsey, (43) (35) <b>4</b>	32 T B 44 vin, lor, 1	.Ervin, S 36 V T.Summers, T 37 Y.Nijmar FE 87 J.Sternb 5 L.Taylor, TE OT	.Scott, TE 45 , G 76 , erger, 81 <b>Total</b>
RB 31 T.J. D.Virgin, F 48 D.Muhd G 79 K.Wi K.Strong, QB 4 C.Da QB 4 C.Da WR 19 K.C. H.Bryant, M.Prater VISITOR: HOME:	ohnson, RB RB/WR 39 J Ibach, S 49 gggins, WR & DE 95 R.Ok aniel, OL 61 Golladay, CE DE 97 N.Wi DE 97 N.Wi	32 D.Swift Agnew, L C.Moore, 80 D.Amei wara L.Stenbei 3 23 D.Trr Iliams, DE etroit Lion reen Bay I	T. Walker, RB 28 A. t, CB 34 T. McRae, B 44 J. Reeves-May LB 55 E. Lee, LB 59 ndola, WR 87 Q.Cef <b>Did Not Play</b> — ' <b>G</b> <b>Not Active</b> — ifant, CB 41 C. Jone 57WR 57WR	S 35 M.Killebrew, bin, LB/FB 45 J.C. R.Ragland, T 67 phus, DL 91 J.Pen s, T 72 H.Vaitai, 1	CB 36 abinda, LS M.Nelson, isini, DT 92 TE 86 I Goals (mad	28 A.Dillon, CB 37 J.Jack J.Lovett, LB J.Runyan, W DL 90 M.Adz G/T 77 B.Tu QB 10 J.Lov J.Deguara, I le () & miss M.Crosby 1 14 3	CB 2 (son, 51 K /R 83 ams rner, e, CB DL 97	9 K.Hollman, LB 42 O.Burl Barres, LB 5 M.Valdes-Sc DT 99 W.Pro 3 35 P.Nickers K.Clark 2 0	8 T.Boyle, RB 30 J.W ks, LS 43 H 2 R.Gary, antling, W — <b>Did No</b> evilon — <b>Not A</b> son, LB 56 <b>3</b> 0	S 24 R.Gre filliams, RB I.Bradley, L IB 53 J.Gar R 86 M.Tay <b>t Play</b> — <b>ctive</b> — R.Ramsey, (43) (35) <b>4</b> 7	32 T B 44 vin, lor, 1	Ervin, S 36 V T.Summers, T 73 Y.Nijmar FE 87 J.Sternb 5 L.Taylor, TE 0 0 0	.Scott, TE 45 b, G 76 berger, 81 <b>Total</b> 21 42
RB 31 T.J. D.Virgin, f 48 D.Muh G 79 K.Wi K.Strong, QB 4 C.Da QB 4 C.Da WR 19 K.C. H.Bryant, WR 19 K.C. H.Bryant, VISITOR: HOME:	ohnson, RB RB/WR 39 J Ibach, S 49 giggins, WR & DE 95 R.Ok aniel, OL 61 Golladay, CE Golladay, C	32 D.Swift Agnew, L C.Moore, 80 D.Amer wara L.Stenber 3 23 D.Trr Iliams, DE etroit Lion reen Bay I	T. Walker, RB 28 A. t, CB 34 T. McRae, B 44 J. Reeves-May IB 55 E. Lee, LB 59 ndola, WR 87 Q.Cef <b>Did Not Play</b> — '9 <b>Not Active</b> — ifant, CB 41 C. Jone 599 J.Okwara 57WR S Packers <b>Play Description</b>	S 35 M.Killebrew, bin, LB/FB 45 J.C. R.Ragland, T 67 phus, DL 91 J.Pen s, T 72 H.Vaitai, 1 Field	CB 36 abinda, LS M.Nelson, isini, DT 92 TE 86 I Goals (mad Goals (mad Scoring Drive Info)	28 A.Dillon, CB 37 J.Jack J.Lovett, LB J.Runyan, W DL 90 M.Adz G/T 77 B.Tu QB 10 J.Lov J.Deguara, I le ( ) & miss M.Crosby 1 14 3 g Plays	CB 2 (son, 51 K /R 83 ams rner, e, CB DL 97	9 K.Hollman, LB 42 O.Burl Barres, LB 5 M.Valdes-Sc DT 99 W.Pro 3 35 P.Nickers K.Clark 2 0	8 T.Boyle, RB 30 J.W ks, LS 43 H 2 R.Gary, antling, W — <b>Did No</b> evilon — <b>Not A</b> son, LB 56 <b>3</b> 0	S 24 R.Gre filliams, RB I.Bradley, L IB 53 J.Gar R 86 M.Tay <b>t Play</b> — <b>ctive</b> — R.Ramsey, (43) (35) <b>4</b> 7	32 T B 44 vin, lor, 1	Ervin, S 36 V T.Summers, T 73 Y.Nijmar E 87 J.Sternb 5 L.Taylor, TE 0 0 0 0 Visitor	.Scott, TE 45 b, G 76 berger, 81 <b>Total</b> 21 42 Home
RB 31 T.J. D.Virgin, f 48 D.Muh G 79 K.Wi K.Strong, QB 4 C.Dz WR 19 K.C H.Bryant, W.Prater VISITOR: HOME:	ohnson, RB RB/WR 39 J Bach, S 49 ggins, WR & DE 95 R.Ok aniel, OL 61 Golladay, CE DE 97 N.Wi Di Golladay, CE DE 97 N.Wi Gi Qtr 1	32 D.Swift Agnew, L C.Moore, 80 D.Amer wara L.Stenber 3 23 D.Tru Iliams, DE etroit Lion reen Bay I Time 10:33	T. Walker, RB 28 A. t, CB 34 T.McRae, B 44 J.Reeves-May LB 55 E.Lee, LB 59 ndola, WR 87 Q.Cef Did Not Play — rg Not Active — ifant, CB 41 C.Jone 9 J.Okwara 57WR s Packers Play Description K.Johnson 1 yd. r	S 35 M.Killebrew, bin, LB/FB 45 J.C. R.Ragland, T 67 phus, DL 91 J.Pen s, T 72 H.Vaitai, 1 Field full (Extra Point) ( un (M.Prater kick)	CB 36 abinda, LS hinda, LS rE 86 I Goals (mad Scoring Drive Info) (8-75, 4:27)	28 A.Dillon, CB 37 J.Jack J.Lovett, LB J.Runyan, W DL 90 M.Adz G/T 77 B.Tu QB 10 J.Lov J.Deguara, I le ( ) & miss M.Crosby 1 14 3 g Plays	CB 2 (son, 51 K /R 83 ams rner, e, CB DL 97	9 K.Hollman, LB 42 O.Burl Barres, LB 5 M.Valdes-Sc DT 99 W.Pro 3 35 P.Nickers K.Clark 2 0	8 T.Boyle, RB 30 J.W ks, LS 43 H 2 R.Gary, antling, W — <b>Did No</b> evilon — <b>Not A</b> son, LB 56 <b>3</b> 0	S 24 R.Gre filliams, RB I.Bradley, L IB 53 J.Gar R 86 M.Tay <b>t Play</b> — <b>ctive</b> — R.Ramsey, (43) (35) <b>4</b> 7	32 T B 44 vin, lor, 1	Ervin, S 36 V T.Summers, T T 3 Y.Nijmar E 87 J.Sternb 5 L.Taylor, TE 0 0 0 0 Visitor 7	Scott, TE 45 b, G 76 herger, 81 <b>Total</b> 21 42 Home
RB 31 T.J. D.Virgin, I 48 D.Muh G 79 K.Wi K.Strong, QB 4 C.Da WR 19 K.C. H.Bryant, M.Prater VISITOR: HOME: Ceam ions ackers	ohnson, RB RB/WR 39 J Jbach, S 49 ggins, WR & DE 95 R.Ok aniel, OL 61 Golladay, CE DE 97 N.Wi Golladay, CE DE 97 N.Wi Dr Golladay, CE T 1 1	32 D.Swift Agnew, L C.Moore, 30 D.Amei wara L.Stenbei 3 23 D.Trt Iliams, DE etroit Lion reen Bay I Time 10:33 5:42	T. Walker, RB 28 A. t, CB 34 T.McRae, B 44 J.Reves-May LB 55 E.Lee, LB 59 ndola, WR 87 Q.Cef Did Not Play — g Not Active — ifant, CB 41 C.Jone 9 J.Okwara 57WR s Packers Play Description K.Johnson 1 yd. r M.Crosby 43 yd. F	S 35 M.Killebrew, bin, LB/FB 45 J.C. Phus, DL 91 J.Pen s, T 72 H.Vaitai, 1 Field n (Extra Point) ( un (M.Prater kick) ield Goal (12-50,	CB 36 abinda, LS mini, DT 92 TE 86 d Goals (mad Scoring Drive Info) (8-75, 4:27) 4:51)	28 A.Dillon, CB 37 J.Jack J.Lovett, LB J.Runyan, W DL 90 M.Add G/T 77 B.Tu QB 10 J.Lov J.Deguara, I QB 10 J.Lov J.Deguara, I tel () & miss M.Crosby 1 14 3 J Plays —	CB 2 sson, 51 K 78 83 ams rner, e, CB DL 97 ed) –	9 K.Hollman, LB 42 O.Burl Barres, LB 5 M.Valdes-Sc DT 99 W.Pro 3 35 P.Nickers K.Clark 2 0	8 T.Boyle, RB 30 J.W ks, LS 43 H 2 R.Gary, antling, W — <b>Did No</b> evilon — <b>Not A</b> son, LB 56 <b>3</b> 0	S 24 R.Gre filliams, RB I.Bradley, L IB 53 J.Gar R 86 M.Tay <b>t Play</b> — <b>ctive</b> — R.Ramsey, (43) (35) <b>4</b> 7	32 T B 44 vin, lor, 1	Ervin, S 36 V T.Summers, T 73 Y.Nijmar E 87 J.Sternb 5 L.Taylor, TE 0 0 0 Visitor 7 7	Scott, TE 45 , G 76 eerger, 81 <b>Total</b> 21 42 Hom
RB 31 T.J. D.Virgin, I 48 D.Muh G 79 K.Wi K.Strong, QB 4 C.Dz QB 4 C.Dz WR 19 K.C H.Bryant, W.Prater VISITOR: HOME: ions ackers ions	ohnson, RB RB/WR 39 J Ibach, S 49 gigins, WR & DE 95 R.Ok aniel, OL 61 Golladay, CE DE 97 N.Wi Di Gladay, CE DE 97 N.Wi Di Gl Qtr 1 1 1	32 D.Switi Agnew, L C.Moore, 30 D.Amei wara L.Stenber 3 23 D.Trr Illiams, DE 23 D.Trr Illiams, DE 24 D.Trr Illiams, DE 25 D.Trr Illiams, DE 26 D.Trr Illiams, DE 27 D.Trr Illiams	T. Walker, RB 28 A. t, CB 34 T.McRae, B 44 J.Reeves-May LB 55 E.Lee, LB 59 ndola, WR 87 Q.Cef <b>Did Not Play</b> — g <b>Not Active</b> — ifant, CB 41 C.Jone 99 J.Okwara 57WR s Packers <b>Play Description</b> K.Johnson 1 yd. r M.Crosby 43 yd. F M.Jones 4 yd. pas	S 35 M.Killebrew, bin, LB/FB 45 J.C. Phus, DL 91 J.Pen s, T 72 H.Vaital, 1 Field (Extra Point) ( un (M.Prater kick) ield Goal (12-50, is from M.Stafford	CB 36 abinda, LS M.Nelson, isini, DT 92 TE 86 I Goals (mad Scoring (Drive Info) (8-75, 4:27) (8-75, 4:27)	28 A.Dillon, CB 37 J.Jack J.Lovett, LB J.Runyan, W DL 90 M.Adz G/T 77 B.Tu QB 10 J.Lov J.Deguara, I le () & misss M.Crosby 1 14 3 g Plays 	CB 2' sson, 51 K (R 83 ams rner, e, CB DL 97 ed) -	9 K.Hollman, LB 42 O.Burl Barres, LB 5 M.Valdes-Sc DT 99 W.Pro 3 35 P.Nickers K.Clark 2 0	8 T.Boyle, RB 30 J.W ks, LS 43 H 2 R.Gary, antling, W — <b>Did No</b> evilon — <b>Not A</b> son, LB 56 <b>3</b> 0	S 24 R.Gre filliams, RB I.Bradley, L IB 53 J.Gar R 86 M.Tay <b>t Play</b> — <b>ctive</b> — R.Ramsey, (43) (35) <b>4</b> 7	32 T B 44 vin, lor, 1	Ervin, S 36 V T.Summers, T 73 Y.Nijmar E 87 J.Sternb 5 L.Taylor, TE 0 0 0 Visitor 7 7 14	Scott, TE 45 , G 76 herger, 81 <b>Total</b> 21 42 Hom
RB 31 T.J. D.Virgin, I 48 D.Muh G 79 K.Wi K.Strong, QB 4 C.Da WR 19 K.C. H.Bryant, M.Prater VISITOR: HOME: ions ackers ions ackers	ohnson, RB RB/WR 39 J. Ibach, S 49 giggins, WR & DE 95 R.Ok aniel, OL 61 Golladay, CE DE 97 N.Wi Di Golladay, CE DE 97 N.Wi Di Gu Gu Gu Qtr 1 1 1 2	32 D.Switi Agnew, L C.Moore, 30 D.Amer wara L.Stenber 3 23 D.Trr lliams, DE 23 D.Trr lliams, DE 24 D.Troit Lion reen Bay I Time 10:33 5:42 0:04 10:09	T. Walker, RB 28 A. t, CB 34 T. McRae, B 44 J. Reeves-May LB 55 E. Lee, LB 59 ndola, WR 87 Q.Cej <b>Did Not Play</b> — 'G <b>Not Active</b> — ifant, CB 41 C. Jone 59 J. Okwara 57WR s Packers <b>Play Description</b> K. Johnson 1 yd. r M.Crosby 43 yd. Fa A. Jones 7 yd. pas	S 35 M.Killebrew, bin, LB/FB 45 J.C, R.Ragland, T 67 phus, DL 91 J.Pen s, T 72 H.Vaitai, 1 Field f(Extra Point) ( un (M.Prater kick) ield Goal (12-50, s from M.Ratford s from A.Rodgers	CB 36 abinda, LS M.Nelson, isini, DT 92 TE 86 I Goals (mad Coals (mad Scoring Drive Info) (8-75, 4:27) (4:51) (M.Prater kik (M.Crosby kik	28 A.Dillon, CB 37 J.Jack J.Lovett, LB J.Runyan, W DL 90 M.Adz G/T 77 B.Tu QB 10 J.Lov J.Deguara, I le () & miss M.Crosby 1 14 3 g Plays :k) (13-75, 5:	CB 2 <sup>2</sup> (Son, 551 K (R 833 ams rner, e, CB DL 97 ed) - ed) - 388) 55)	9 K.Hollman, LB 42 O.Burl Barres, LB 5 M.Valdes-Sc DT 99 W.Pro 35 P.Nickers K.Clark 2 0 14	8 T.Boyle, RB 30 J.W ks, LS 43 H 2 R.Gary, antling, W — <b>Did No</b> evilon — <b>Not A</b> son, LB 56 <b>3</b> 0	S 24 R.Gre filliams, RB I.Bradley, L IB 53 J.Gar R 86 M.Tay <b>t Play</b> — <b>ctive</b> — R.Ramsey, (43) (35) <b>4</b> 7	32 T B 44 vin, lor, 1	Ervin, S 36 V T.Summers, T 73 Y.Nijmar E 87 J.Sternb 5 L.Taylor, TE 0 0 0 Visitor 7 7 14 14 14	Scott, TE 45 , G 76 werger, 81 <b>Total</b> 81 <b>1</b> 42 <b>Hom</b>
RB 31 T.J. D.Virgin, I 48 D.Muh 63 P3 K.Wi K.Strong, QB 4 C.Da QB 4 C.Da WR 19 K.C H.Bryant, WI.Prater VISITOR: HOME: VISITOR: HOME: ions ackers ackers ackers	ohnson, RB RB/WR 39 J Ibach, S 49 ggins, WR & DE 95 R.Ok aniel, OL 61 Golladay, CE DE 97 N.Wi Golladay, CE DE 97 N.Wi Di Golladay, CE DE 97 N.Wi 1 1 1 1 2 2	32 D.Switi Agnew, L C.Moore, 30 D.Amei wara L.Stenber 32 33 D.Tru lliams, DE 23 23 D.Tru lliams, DE 23 23 D.Tru lliams, DE 24 20 0.11 10:33 5:42 0:04 10:09 0:14	T. Walker, RB 28 A. t, CB 34 T.McRae, B 44 J.Reeves-May LB 55 E.Lee, LB 59 ndola, WR 87 Q.Cef <b>Did Not Play</b> rg <b>Not Active</b> rg <b>Not Active</b> rg <b>Not Active</b> rg <b>Not Active</b> S7WR S Packers <b>Play Description</b> K.Johnson 1 yd. r M.Jones 4 yd. pas R.Jones 7 yd. pas R.Tonyan 11 yd. pa	S 35 M.Killebrew, bin, LB/FB 45 J.C. R.Ragland, T 67 phus, DL 91 J.Pen s, T 72 H.Vaital, 1 Field (Extra Point) ( un (M.Prater kick) ield Goal (21-50, is from A.Rodgers pass from A.Rodgers	CB 36 abinda, LS M.Nelson, M.Nelson, isini, DT 92 TE 86 I Goals (mad Goals (mad Coals (mad (8-75, 4:27) (8-75, 4:27) (M.Crosby ki ers (M.Crosby	28 A.Dillon, CB 37 J.Jack J.Lovett, LB J.Runyan, W DL 90 M.Adz G/T 77 B.Tu QB 10 J.Lov J.Deguara, I le () & miss M.Crosby 1 14 3 g Plays :k) (13-75, 5:	CB 2 <sup>2</sup> (Son, 551 K (R 833 ams rner, e, CB DL 97 ed) - ed) - 388) 55)	9 K.Hollman, LB 42 O.Burl Barres, LB 5 M.Valdes-Sc DT 99 W.Pro 35 P.Nickers K.Clark 2 0 14	8 T.Boyle, RB 30 J.W ks, LS 43 H 2 R.Gary, antling, W — <b>Did No</b> evilon — <b>Not A</b> son, LB 56 <b>3</b> 0	S 24 R.Gre filliams, RB I.Bradley, L IB 53 J.Gar R 86 M.Tay <b>t Play</b> — <b>ctive</b> — R.Ramsey, (43) (35) <b>4</b> 7	32 T B 44 vin, lor, 1	Ervin, S 36 V T.Summers, <sup>-</sup> T 73 Y.Nijmar E 87 J.Sternb 5 L.Taylor, TE 0 0 0 Visitor 7 7 14 14 14	Scott, J. G 76 re 45 , G 76 eerger, 81 <b>Total</b> 21 42 Hom
RB 31 T.J. D.Virgin, F 48 D.Muh G 79 K.Wi K.Strong, QB 4 C.Da QB 4 C.Da QB 4 C.Da WR 19 K.C H.Bryant, WI.Prater VISITOR: HOME: VISITOR: HOME: VISITOR: HOME: VISITOR: HOME:	ohnson, RB RB/WR 39 J Blach, S 49 ggins, WR & DE 95 R.Ok aniel, OL 61 Golladay, CE DE 97 N.Wi Golladay, CE DE 97 N.Wi Dr Golladay, CE DE 97 N.Wi U Dr Golladay, CE DE 97 N.Wi Dr Golladay, CE DE 97 N.Wi Dr Golladay, CE DE 97 N.Wi State State	32 D.Switi Agnew, L C.Moore, 30 D.Amei wara L.Stenbei 3 23 D.Trt lliams, DE etroit Lion reen Bay I Time 10:33 5:42 0:04 10:09 0:114	T. Walker, RB 28 A. t, CB 34 T.McRae, B 44 J.Reeves-May LB 55 E.Lee, LB 59 ndola, WR 87 Q.Cef <b>Did Not Play</b> - <b>Not Active</b> - <b>not Acti</b>	S 35 M.Killebrew, bin, LB/FB 45 J.C. R.Ragland, T 67 phus, DL 91 J.Pen s, T 72 H.Vaital, 1 Field (Contemportantic field for the second field Goal (12-50, ss from M.Stafford s from A.Rodgers ass from A.Rodgers n (M.Crosby kick)	CB 36 abinda, LS minda, LS	28 A.Dillon, CB 37 J.Jack J.Lovett, LB J.Runyan, W DL 90 M.Add G/T 77 B.Tu QB 10 J.Lov J.Deguara, I QB 10 J.Lov J.Deguara, I tet () & miss M.Crosby 1 14 3 J Plays Etk) (13-75, 5: ck) (9-75, 4:5; kick) (4-62,	CB 2 <sup>2</sup> (Son, 551 K (R 833 ams rner, e, CB DL 97 ed) - ed) - 388) 55)	9 K.Hollman, LB 42 O.Burl Barres, LB 5 M.Valdes-Sc DT 99 W.Pro 35 P.Nickers K.Clark 2 0 14	8 T.Boyle, RB 30 J.W ks, LS 43 H 2 R.Gary, antling, W — <b>Did No</b> evilon — <b>Not A</b> son, LB 56 <b>3</b> 0	S 24 R.Gre filliams, RB I.Bradley, L IB 53 J.Gar R 86 M.Tay <b>t Play</b> — <b>ctive</b> — R.Ramsey, (43) (35) <b>4</b> 7	32 T B 44 vin, lor, 1	Ervin, S 36 V T.Summers, T 73 Y.Nijmar E 87 J.Sternb 5 L.Taylor, TE 0 0 0 Visitor 7 7 14 14 14 14	Scott, J, G 76 F45, J, G 76 81 <b>Total</b> 81 <b>Hom</b> 1 1 1 2 2
RB 31 T.J. D.Virgin, I 48 D.Muh G 79 K.Wi K.Strong, QB 4 C.Dz QB 4 C.Dz QB 4 C.Dz WR 19 K.C H.Bryant, WR 19 K.C H.Bryant, WISITOR: HOME: VISITOR: HOME: 'eam ions iackers iackers iackers iackers iackers iackers	ohnson, RB RB/WR 39 J Ibach, S 49 gigins, WR & DE 95 R.Ok aniel, OL 61 Golladay, CE DE 97 N.Wi Di Golladay, CE DE 97 N.Wi Di Gu Qtr 1 1 1 2 2 3 3	32 D.Switi Agnew, L C.Moore, 30 D.Amei wara L.Stenbei 32 3 D.Trr lliams, DE 23 D.Trr lliams, DE 24 D.Tr lliams, DE 25 D.Tr lliams, DE 26 D.Tr lliams, DE 27 D.Tr lliams, DE 20 D.Tr lliams, D.Tr lliams, DE 20 D.Tr lliams, DE	T. Walker, RB 28 A. t, CB 34 T.McRae, B 44 J.Reeves-May LB 55 E.Lee, LB 59 ndola, WR 87 Q.Cef <b>Did Not Play</b> — g <b>Not Active</b> — ifant, CB 41 C.Jone 99 J.Okwara 57WR s Packers <b>Play Description</b> K.Johnson 1 yd. r M.Jones 4 yd. pas A.Jones 7 yd. pas R.Tonyan 11 yd. r M.Jones 7 yd. ras R.Tonyan 11 yd. r	S 35 M.Killebrew, bin, LB/FB 45 J.C. Phus, DL 91 J.Pen s, T 72 H.Vaital, 1 Field (un (M.Prater kick) ield Goal (12-50, is from M.Stafford s from A.Rodgers pass from A.Rodgers pass from A.Rodgers pass from A.Rodgers	CB 36 abinda, LS M.Nelson, isini, DT 92 TE 86 I Goals (mad Scoring (Drive Info) (8-75, 4:27) (M.Prater kid (M.Crosby kid (M.Crosby kid (M.Crosby kid	28 A.Dillon, CB 37 J.Jack J.Lovett, LB J.Runyan, W DL 90 M.Add G/T 77 B.Tu QB 10 J.Lov J.Deguara, I QB 10 J.Lov J.Deguara, I tet () & miss M.Crosby 1 14 3 J Plays Etk) (13-75, 5: ck) (9-75, 4:5; kick) (4-62,	CB 2 <sup>2</sup> (Son, 551 K (R 833 ams rner, e, CB DL 97 ed) - ed) - 388) 55)	9 K.Hollman, LB 42 O.Burl Barres, LB 5 M.Valdes-Sc DT 99 W.Pro 35 P.Nickers K.Clark 2 0 14	8 T.Boyle, RB 30 J.W ks, LS 43 H 2 R.Gary, antling, W — <b>Did No</b> evilon — <b>Not A</b> son, LB 56 <b>3</b> 0	S 24 R.Gre filliams, RB I.Bradley, L IB 53 J.Gar R 86 M.Tay <b>t Play</b> — <b>ctive</b> — R.Ramsey, (43) (35) <b>4</b> 7	32 T B 44 vin, lor, 1	Ervin, S 36 V T.Summers, T 73 Y.Nijmar E 87 J.Sternb 5 L.Taylor, TE 0 0 Visitor 7 7 14 14 14 14 14	Scott, J, G 76 J, G 76 81 <b>Total</b> 81 <b>Total</b> 81 21 21 22 3 3
RB 31 T.J. D.Virgin, F 48 D.Muh 6 79 K.Wuk K.Strong, QB 4 C.Da WR 19 K.C H.Bryant, M.Prater	ohnson, RB RB/WR 39 J Blach, S 49 ggins, WR & DE 95 R.Ok aniel, OL 61 Golladay, CE DE 97 N.Wi Golladay, CE DE 97 N.Wi Dr Golladay, CE DE 97 N.Wi U Dr Golladay, CE DE 97 N.Wi Dr Golladay, CE DE 97 N.Wi Dr Golladay, CE DE 97 N.Wi State State	32 D.Switi Agnew, L C.Moore, 30 D.Amer wara L.Stenber 3 23 D.Trr lliams, DE 23 D.Trr lliams, DE 20 D.Trr l	T. Walker, RB 28 A. t, CB 34 T.McRae, B 44 J.Reeves-May LB 55 E.Lee, LB 59 ndola, WR 87 Q.Cef <b>Did Not Play</b> - <b>Not Active</b> - <b>not Acti</b>	S 35 M.Killebrew, bin, LB/FB 45 J.C. R.Ragland, T 67 phus, DL 91 J.Pen s, T 72 H.Vaitai, 1 Field (un (M.Prater kick) isd Goal (12-50, s from A.Rodgers aass from A.Rodgers aass from A.Rodgers terception return ield Goal (12-69,	CB 36 abinda, LS M.Nelson, isini, DT 92 TE 86 I Goals (mad Goals (mad Goals (mad Goals (mad (M.Crosby kid (M.Crosby kid (M.Crosby kid (M.Crosby kid 6:01)	28 A.Dillon, CB 37 J.Jack J.Lovett, LB J.Runyan, W DL 90 M.Adz G/T 77 B.Tu QB 10 J.Lov J.Deguara, I le ( ) & misse M.Crosby 1 14 3 g Plays ck) (13-75, 5: ck) (9-75, 4:5 ck) (9-75, 4:5 ck) (4-62, ck)	CB 2 son, 51 K (R 83 ams 	9 K.Hollman, LB 42 O.Burl Barres, LB 5 M.Valdes-Sc DT 99 W.Pro 35 P.Nickers K.Clark 2 0 14	8 T.Boyle, RB 30 J.W ks, LS 43 H 2 R.Gary, antling, W — <b>Did No</b> evilon — <b>Not A</b> son, LB 56 <b>3</b> 0	S 24 R.Gre filliams, RB I.Bradley, L IB 53 J.Gar R 86 M.Tay <b>t Play</b> — <b>ctive</b> — R.Ramsey, (43) (35) <b>4</b> 7	32 T B 44 vin, lor, 1	Ervin, S 36 V T.Summers, T 73 Y.Nijmar E 87 J.Sternb 5 L.Taylor, TE 0 0 0 Visitor 7 7 14 14 14 14	Scott, J, G 76 F45 , G 76 81 Total 81 42 Hom

### **National Football League Game Summary**

NFL Copyright © 2020 by The National Football League. All rights reserved. This summary and play-by-play is for the express purpose of assisting media in their coverage of the game; any other use of this material is prohibited without the written permission of the National Football League.

Packers 4 7:59 A.Jones 14 yd. run (J.Williams run) (7-74, 5:01) Paid Attendance: 0 21 42 Time: 3:07

## **Final Individual Statistics**

		etroit	lion	۰. د		-						Gro	en Ba	v Dav	kore			
RUSHING		elion		YDS	AVG		LG	TD	RUSH	ING		Gie		ATT	YDS	AVG	LG	TD
A.Peterson			7	41	5.9		25	0	A.Jone	-				18	168	9.3		
K.Johnson			8	32	4.0		8	1	J.Willia					8	63	7.9	18	
D.Swift			5	12	2.4		5	0	A.Dillo					5	17	3.4	12	
M.Stafford			1	4	4.0		4	0	A.Rod					2	12	6.0	8	
									T.Boyl					2	-1	-0.5	0	
Total			21	89	4.2	2	25	1	Total					35	259	7.4	75	2
PASSING	ATT	СМР	YDS	SK/YD	TD	LG	IN	RT	PASS	ING		ATT	СМР	YDS	SK/YD	TD I	LG IN	RT
M.Stafford	33	20	244	4/26	2	36	1	91.0	A.Rod	gers		30	18	240	1/11	2	41 0	107.6
Total	33	20	244	4/26	2	36	1	91.0	Total			30	18	240	1/11	2	41 0	107.6
PASS RECEIVING		TAR	REC	YDS	AVG	6	LG	TD	PASS	REC	IVING		TAR	REC	YDS	AVG	LG	TD
D.Swift		5	5	60	12.0	)	17	0	A.Jone	es			8	4	68	17.0	30	1
T.Hockenson		4	4	62	15.5	5	29	0	M.Valo	des-So	antling		7	3	64	21.3	41	0
M.Jones		6	4	23	5.8	3	8	1	A.Laza	ard			5	3	45	15.0	25	0
Q.Cephus		3	3	54	18.0	)	36	0	D.Ada	ms			3	3	36	12.0	17	0
D.Amendola		7	2	21	10.5	5	13	0	R.Ton	yan			3	2	25	12.5	14	1
M.Hall		2	1	24	24.0	)	24	1	M.Lew	is			1	1	4	4.0	4	0
J.Agnew		1	1	0	0.0	)	0	0	T.Ervi	n			1	1	4	4.0	4	0
K.Johnson		1	0	0	0.0	)	0	0	A.Rod	gers			1	1	-6	-6.0	-6	0
T.Johnson		1	0	0	0.0	)	0	0	J.Ster	nberge	er		1	0	0	0.0	0	0
Total		30	20	244	12.2	2	36	2	Total				30	18	240	13.3	41	2
INTERCEPTIONS			NO	YDS	AVG	3	LG	TD	INTE	RCEP	TIONS			NO	YDS	AVG	LG	TD
									C.Sulli	van				1	7	7.0	7	1
Total			0	0	C	)	0	0	Total					1	7	7.0	7	1
PUNTING	NO	YDS	AVG	NET	TB	3 I	N20	LG	PUNT	ING		NO	YDS	AVG	NET	ТВ	IN20	LG
J.Fox	5	271	54.2	53.0	C	)	2	67	J.Scot	t		3	128	42.7	42.7	0	3	54
Total	5	271	54.2	53.0	C	)	2	67	Total			3	128	42.7	42.7	0	3	54
PUNT RETURNS		NO	YDS	AVG	FC	2	LG	TD	PUNT	RET	URNS		NO	YDS	AVG	FC	LG	TD
[DOWNED]		1	0	0.0	C	)	0	0	J.Jack	son			1	6	6.0	0	6	0
[OUT OF BOUNDS]		2	0	0.0	C	)	0	0	T.Ervi	n			1	0	0.0	2	0	0
									[OUT	OF BC	UNDS]		1	0	0.0	0	0	0
Total		0	0	0.0	C	)	0	0	Total				2	6	3.0	2	6	0
KICKOFF RETURNS		NO	YDS	AVG	FC	:	LG	TD	кіск	OFF F	RETURNS		NO	YDS	AVG	FC	LG	TD
J.Agnew		1	27	27.0	C	)	27	0	T.Ervi	n			2	34	17.0	0	19	0
[TOUCHBACK]		7	0	0.0	C	)	0	0	[TOUC	CHBAC	[K]		2	0	0.0	0	0	0
Total		1	27	27.0	C	)	27	0	Total				2	34	17.0	0	19	0
Detroit Lions FUMBLES				FUM	LO	ST	ov	VN-REC	YDS	TD	FORCED	OPP	-REC	YDS	TD	OUT-	BDS	
Total				0		0		0	0	0	0		0	0	0		0	
Green Bay Pa	ckers																	
FUMBLES				FUM	LO	ST	ov	VN-REC	YDS	TD	FORCED	OPP	-REC	YDS	TD	OUT-	BDS	
Total				0		0		0	0	0	0		0	0	0		0	

### **Final Team Statistics**

	Visitor Lions	Home Packers
TOTAL FIRST DOWNS	19	26
By Rushing	8	9
By Passing	10	13
By Penalty	1	4
THIRD DOWN EFFICIENCY	6-12-50%	6-12-50%
FOURTH DOWN EFFICIENCY	0-1-0%	1-1-100%
TOTAL NET YARDS	307	488
Total Offensive Plays (inc. times thrown passing)	58	66
Average gain per offensive play	5.3	7.4
NET YARDS RUSHING	89	259
Total Rushing Plays	21	35
Average gain per rushing play	4.2	7.4
Tackles for a loss-number and yards	0-0	2-3
NET YARDS PASSING	218	229
Times thrown - yards lost attempting to pass	4-26	1-11
Gross yards passing	244	240
PASS ATTEMPTS-COMPLETIONS-HAD INTERCEPTED	33-20-1	30-18-0
Avg gain per pass play (inc.# thrown passing)	5.9	7.4
KICKOFFS Number-In End Zone-Touchbacks	4-2-2	8-8-7
PUNTS Number and Average	5-54.2	3-42.7
Had Blocked	0	0
FGs - PATs Had Blocked	0-0	0-0
Net Punting Average	53.0	42.7
TOTAL RETURN YARDAGE (Not Including Kickoffs)	0	13
No. and Yards Punt Returns	0-0	2-6
No. and Yards Kickoff Returns	1-27	2-34
No. and Yards Interception Returns	0-0	1-7
PENALTIES Number and Yards	7-70	8-60
FUMBLES Number and Lost	0-0	0-0
TOUCHDOWNS	3	5
Rushing	1	2
Passing	2	2
Interceptions	0	1
EXTRA POINTS Made-Attempts	3-3	5-5
Kicking Made-Attempts	3-3	4-4
Rushing Made-Attempts	0-0	1-1
FIELD GOALS Made-Attempts	0-1	2-2
RED ZONE EFFICIENCY	2-2-100%	3-5-60%
GOAL TO GO EFFICIENCY	2-2-100%	0-0-0%
SAFETIES	0	0
FINAL SCORE	21	42
TIME OF POSSESSION	25:14	34:46

## **Ball Possession And Drive Chart**

#### Detroit Lions

#	Time Recd	Time Lost		How Ball Obtained	Drive Began	# Play	Yds Gain	Yds Pen	Net Yds	1st Down	Last Scrm	How Given Up
1	15:00	10:33	4:27	Kickoff	DET 25	8	60	15	75	5	* GB 1	Touchdown
2	5:42	0:04	5:38	Kickoff	DET 25	13	75	0	75	5	* GB 4	Touchdown
3	10:09	6:07	4:02	Kickoff	DET 25	9	35	-15	20	2	DET 45	Punt
4	1:45	1:00	0:45	Punt	DET 7	3	-2	0	-2	0	DET 5	Punt
5	0:14	0:00	0:14	Kickoff	DET 25	3	31	5	36	2	GB 39	Missed FG
6	14:48	13:09	1:39	Kickoff	DET 25	3	4	0	4	0	DET 29	Punt
7	8:37	8:32	0:05	Punt	DET 5	1	0	0	0	0	DET 5	Interception
8	8:32	7:33	0:59	Kickoff	DET 25	3	9	0	9	0	DET 34	Punt
9	1:32	13:00	3:32	Kickoff	DET 25	8	75	0	75	4	GB 24	Touchdown
10	7:59	6:14	1:45	Kickoff	DET 23	3	-10	-10	-20	0	DET 3	Punt
11	4:21	2:13	2:08	Punt	DET 10	5	30	0	30	1	DET 40	Downs

(220) Average DET 20

#### Green Bay Packers

#	Time Recd	Time Lost		How Ball Obtained	Drive Began	# Play	Yds Gain	Yds Pen	Net Yds	1st Down	Last Scrm	How Given Up
1	10:33	5:42	4:51	Kickoff	GB 25	12	50	0	50	3	DET 25	Field Goal
2	0:04	10:09	4:55	Kickoff	GB 25	9	70	5	75	5	* DET 7	Touchdown
3	6:07	1:45	4:22	Punt	GB 10	7	53	-15	38	2	GB 48	Punt
4	1:00	0:14	0:46	Punt	GB 38	4	32	30	62	4	* DET 11	Touchdown
5	15:00	14:48	0:12	Kickoff	GB 25	1	75	0	75	1	GB 25	Touchdown
6	13:09	8:37	4:32	Punt	GB 21	8	55	-15	40	3	* DET 39	Punt
7	7:33	1:32	6:01	Punt	GB 14	12	64	5	69	4	* DET 17	Field Goal
8	13:00	7:59	5:01	Kickoff	GB 26	7	79	-5	74	3	* DET 14	Touchdown
9	6:14	4:21	1:53	Punt	GB 36	3	0	0	0	0	GB 36	Punt
10	2:13	0:00	2:13	Downs	DET 40	5	10	0	10	1	<b>DET 30</b>	End of Game

(280) Average GB 28

\* inside opponent's 20

Time of	Possession by Quarter	1st	2nd	3rd	4th	от	Total
Visitor	Detroit Lions	10:05	5:01	4:15	5:53		25:14
Home	Green Bay Packers	4:55	9:59	10:45	9:07		34:46
Kickoff I	Drive NoStart Average	Lions: 8 -	DET 25		Packers: 4 -	GB 25	

### **Final Defensive Statistics**

Detroit Lions			R	egular	Defens	ive Pl	ays					s	pecial	Team	IS			Misc		
	TKL	AST	сомв	SK	/ YDS	TFL	Q	IN	PD	FF	FR	TKL	AST	FF	FR	BL	TKL	AST	FF	FR
J.Okudah	7	0	7	0	0	0	0	0	0	0	0	0	0	0	0	0	0	0	0	0
J.Tavai	3	3	6	0	0	0	0	0	0	0	0	0	0	0	0	0	0	0	0	0
J.Collins	4	1	5	1	11	2	1	0	0	0	0	0	0	0	0	0	0	0	0	0
W.Harris	4	1	5	0	0	0	0	0	0	0	0	0	0	0	0	0	0	0	0	0
D.Shelton	2	3	5	0	0	0	0	0	0	0	0	0	0	0	0	0	0	0	0	0
Ch.Jones	4	0	4	0	0	0	0	0	1	0	0	1	0	0	0	0	0	0	0	0
J.Davis	3	1	4	0	0	1	1	0	0	0	0	0	0	0	0	0	0	0	0	0
D.Harmon	3	1	4	0	0	0	0	0	1	0	0	0	0	0	0	0	0	0	0	0
R.Okwara	3	1	4	0	0	1	0	0	0	0	0	0	0	0	0	0	0	0	0	0
K.Strong	2	2	4	0	0	0	0	0	0	0	0	0	0	0	0	0	0	0	0	0
A.Oruwariye	3	0	3	0	0	0	0	0	0	0	0	0	0	0	0	0	0	0	0	0
D.Roberts	2	0	2	0	0	0	0	0	0	0	0	0	0	0	0	0	0	0	0	0
T.Walker	1	1	2	0	0	0	1	0	2	0	0	0	0	0	0	0	0	0	0	0
D.Hand	1	1	2	0	0	0	0	0	0	0	0	0	0	0	0	0	0	0	0	0
R.Ragland	0	1	1	0	0	0	0	0	0	0	0	0	1	0	0	0	0	0	0	0
E.Lee	0	0	0	0	0	0	0	0	0	0	0	1	0	0	0	0	0	0	0	0
D.Virgin	0	0	0	0	0	0	0	0	0	0	0	1	0	0	0	0	0	0	0	0
T.Johnson	0	0	0	0	0	0	0	0	0	0	0	0	1	0	0	0	0	0	0	0
Total	42	16	58	1	11	4	3	0	4	0	0	3	2	0	0	0	0	0	0	0

TKL = Tackle AST = Assist COMB = Combined QH=QB Hit IN = Interception PD = Pass Defense FF = Forced Fumble FR = Fumble Recovery

Green Bay Packers			R	egular	Defens	ive Pla	ays					5	Special <sup>·</sup>	Team	s			Misc		
	TKL	AST	СОМВ	SK	/ YDS	TFL	QH	IN	PD	FF	FR	TKL	AST	FF	FR	BL	TKL	AST	FF	FR
C.Kirksey	10	2	12	0	0	0	0	0	0	0	0	0	0	0	0	0	0	0	0	0
Z.Smith	3	1	4	1	10	1	2	0	0	0	0	0	0	0	0	0	0	0	0	0
J.Alexander	3	1	4	0	0	0	0	0	0	0	0	0	0	0	0	0	0	0	0	0
K.King	3	1	4	0	0	0	0	0	0	0	0	0	0	0	0	0	0	0	0	0
R.Gary	2	2	4	1.5	12.5	1	2	0	0	0	0	0	0	0	0	0	0	0	0	0
D.Savage	2	2	4	0	0	0	0	0	0	0	0	0	0	0	0	0	0	0	0	0
P.Smith	2	1	3	0.5	2.5	0	1	0	0	0	0	0	0	0	0	0	0	0	0	0
K.Barnes	1	2	3	0	0	0	0	0	0	0	0	0	0	0	0	0	0	0	0	0
V.Scott	2	0	2	1	1	1	1	0	0	0	0	1	0	0	0	0	0	0	0	0
K.Keke	2	0	2	0	0	0	0	0	0	0	0	0	0	0	0	0	0	0	0	0
R.Greene	2	0	2	0	0	0	0	0	0	0	0	0	0	0	0	0	0	0	0	0
D.Lowry	1	1	2	0	0	0	0	0	0	0	0	0	0	0	0	0	0	0	0	0
A.Amos	1	1	2	0	0	0	0	0	0	0	0	0	0	0	0	0	0	0	0	0
W.Redmond	1	0	1	0	0	0	1	0	1	0	0	0	0	0	0	0	0	0	0	0
C.Sullivan	1	0	1	0	0	0	0	1	2	0	0	0	0	0	0	0	0	0	0	0
M.Adams	0	1	1	0	0	0	0	0	0	0	0	0	0	0	0	0	0	0	0	0
J.Jackson	0	0	0	0	0	0	0	0	1	0	0	0	0	0	0	0	0	0	0	0
Total	36	15	51	4	26	3	7	1	4	0	0	1	0	0	0	0	O	0	0	0

### **First Half Summarv**

						Fi	rst	Ha	alf	Sι	ımı	na	ary									
		PE	ERIOD S	CORES									TIME	OF PO	SSESS	ION						
Lions			14	0 = 1	4			L	ions					15:06								
Packers			3	14 = 1	7			F	acker					14:54								
-	<u>.</u>					-				-	Plays -											
Team	Qtr		-	-	ion (Ext			-		-									,	isitor/		lome
Lions	1				i. run (M.			•	5, 4:2.	/)										7		0
Packers Lions	1 1				<ol> <li>Field G pass from</li> </ol>				votor I	رامار	(12 75	F. 2	0)							14		3 3
Packers	2				pass from			•			•		·							14		10
Packers	2				d. pass fr															14		10
	-	0.11	larony		ai puss ii		litoug	0.0 (.		<i>5</i> , 10		52, 0										
TOTAL FIRS		\$													Detr	oit Lion 1			Greer	n Bay F		ers 14
	wns Rush		sina-by F	Penalty												6 - 7 -				3	8 - 8	
THIRD DOW		-	Jing-by i	charty												5-7-719					-5-40	
TOTAL NET																19				-		205
	ffensive P	lays														3						31
NET YARDS	RUSHING	G														8	0					78
NET YARDS	PASSING	3														11	9				1	27
Gross Y	ards Pas	sing														12	9				1	27
Times t	hrown-yar	rds lost at	ttempting	g to pas	s											1-1	0				(	0-0
Pass Attemp	ots-Comp	letions-H	lad Inte	rcepte	d										18	3 - 12 -	0			18	- 12	- 0
Punts-Numb	er and Av	verage														2 - 5	1				1 -	45
Penalties-Nu																4 - 5					5 -	
Fumbles-Nu		l Lost														0 -	-				-	- 0
Red Zone Ef	-														2	-2-100%				2-2	2-100	
Average Driv	ve Start															DET 2	1				GB	24
			Detroi	t Lions											Gree	en Bay	Packe	ers				
RUSHING				ATT	YDS	AV	G	LG	TD	F	RUSHI	NG					ATT	YDS	AV	G	LG	TD
A.Peterson				5	35	7.	0	25	0	A	A.Jones						8	35	4.	4	12	0
K.Johnson				8	32	4.	0	8	1	J	I.Williar	าร					4	35	8.	8	13	0
D.Swift				2	9	4.	5	5	0	A	A.Rodge	ers					1	8	8.	0	8	0
M.Stafford				1	4	4.		4	0													
Total				16	80	5.	0	25	1	Т	Fotal						13	78	6.	0	13	0
PASSING		ATT	СМР	YDS	SK/YD	TD	LG	IN	RT	F	PASSI	IG			ATT	СМР	YDS	SK/YD	TD	LG	IN	RT
M.Stafford		18	12	129	1/10	1	29		106.0		A.Rodge	ers			18	12	127	0/0	2	22	0	124.1
Total		18	12	129	1/10	1	29	0	106.0	Т	Fotal				18	12	127	0/0	2	22	0	124.1
PASS RECEI	IVING		TAR	REC	YDS	AV	G	LG	TD	F	PASS R	ECE	IVING	ì		TAR	REC	YDS	AV	G	LG	TD
M.Jones			6	4	23	5.	8	8	1	C	D.Adam	s				3	3	36	12.	0	17	0
T.Hockenson			3	3	58	19.	3	29	0	A	A.Jones					4	2	29	14.	5	22	1
D.Swift			3	3	35	11.	7	14	0	Ν	4.Valde	s-Sca	antling			4	2	23	11.	5	15	0
D.Amendola			2	1	13	13.	0	13	0	A	A.Lazaro	ł				2	2	20	10.	0	10	0
J.Agnew			1	1	0	0.	0	0	0	F	R.Tonya	n				2	1	11	11.	0	11	1
M.Hall			1	0	0	0.	0	0	0	Т	F.Ervin					1	1	4	4.	0	4	0
											4.Lewis					1	1	4	4.		4	0
											I.Sternb	erge	r			1	0	0	0.		0	0
Total			16	12	129	10.	8	29	1	T	Fotal					18	12	127	10.	6	22	2
Detroit Lions	5				Regu	lar D	efens	sive P	lays					Spe	ecial 1	Teams			M	1isc		
		TK				-		TFL	-	IN	PD	FF	FR	TKL	AST		FR	BLT			FF	FR
J.Okudah				0	5	0	C		0 0	0		0	0	0		0 0	0	0	0	0	0	0
J.Tavai				2	4	0	C	) (	0 0	0		0	0	0		0 0	0	0	0	0	0	0
J.Davis			3	0	3	0	C	) :	1 0	0	0	0	0	0		0 0	0	0	0	0	0	0
A.Oruwariye			3	0	3	0	C	) (	0 0	0	0	0	0	0		0 0	0	0	0	0	0	0
Total			13	2	15	0	0	) :	10	0	0	0	0	0		0 0	0	0	0	0	0	0

### **First Half Summary**

Green Bay Packers			R	egular	Defens	ive Pl	ays					s	pecial <sup>·</sup>	Team	IS			Misc		
	TKL	AST	СОМВ	SK	/ YDS	TFL	QH	IN	PD	FF	FR	TKL	AST	FF	FR	BL	TKL	AST	FF	FR
C.Kirksey	7	1	8	0	0	0	0	0	0	0	0	0	0	0	0	0	0	0	0	0
K.King	3	1	4	0	0	0	0	0	0	0	0	0	0	0	0	0	0	0	0	0
J.Alexander	2	1	3	0	0	0	0	0	0	0	0	0	0	0	0	0	0	0	0	0
D.Savage	2	1	3	0	0	0	0	0	0	0	0	0	0	0	0	0	0	0	0	0
Total	14	4	18	0	0	0	0	0	0	0	0	0	0	0	0	0	0	0	0	0

	Detroit Lions vs Green Bay Packers at Lambeau Field	
Play By Play	First Quarter	9/20/2020
	ss and elects to defer. DET elects to Receive, and GB elects to defend the north goal.	
M.Crosby kicks 65	yards from GB 35 to end zone, Touchback.	
Detroit Lions at 15	:00	
1-10-DET 25	(15:00) (Shotgun) M.Stafford pass short middle to M.Jones to DET 30 for 5 yards (J.Alexander).	
2-5-DET 30	(14:29) M.Stafford pass short left to T.Hockenson to GB 41 for 29 yards (K.Barnes).	P1
1-10-GB 41	(13:51) K.Johnson up the middle to GB 37 for 4 yards (C.Kirksey).	
2-6-GB 37	(13:17) K.Johnson right end to GB 42 for -5 yards (Z.Smith).	
	PENALTY on GB-Z.Smith, Unnecessary Roughness, 15 yards, enforced at GB 37 - No Play.	X2
1-10-GB 22	(13:00) K.Johnson right guard to GB 18 for 4 yards (K.Barnes; C.Kirksey).	
2-6-GB 18	(12:25) (Shotgun) M.Stafford pass short left to M.Jones to GB 12 for 6 yards (K.King; J.Alexander).	P3
1-10-GB 12	(11:43) K.Johnson up the middle to GB 5 for 7 yards (C.Kirksey, D.Savage).	
2-3-GB 5	(11:10) (Shotgun) K.Johnson up the middle to GB 1 for 4 yards (P.Smith).	R4
<u>1-1-GB 1</u>	(10:37) M.Nelson reported in as eligible. K.Johnson left guard for 1 yard, TOUCHDOWN.	R5
	M.Prater extra point is GOOD, Center-D.Muhlbach, Holder-J.Fox.	
	DET 7 GB 0, 8 plays, 75 yards, 1 penalty, 4:27 drive, 4:27 elapsed	
J.Fox kicks 55 yard	s from DET 35 to GB 10. T.Ervin to GB 25 for 15 yards (E.Lee).	
Green Bay Packer	s at 10:33, (1st play from scrimmage 10:29)	
1-10-GB 25	(10:29) A.Jones right guard to GB 37 for 12 yards (D.Harmon, J.Tavai).	R1
1-10-GB 37	(9:47) (Shotgun) A.Jones left tackle to GB 41 for 4 yards (D.Hand).	
2-6-GB 41	(9:10) A.Jones up the middle to GB 39 for -2 yards (J.Davis).	
3-8-GB 39	(8:26) (Shotgun) A.Rodgers pass short middle to M.Valdes-Scantling ran ob at DET 46 for 15 yards (J.Okudah).	P2
	Timeout #1 by GB at 07:47.	
1-10-DET 46	(7:47) A.Rodgers pass short right to M.Lewis to DET 42 for 4 yards (Ch.Jones).	
2-6-DET 42	(7:04) A.Rodgers pass incomplete short right to J.Sternberger.	
3-6-DET 42	(7:00) (Shotgun) A.Rodgers pass incomplete deep left to R.Tonyan (T.Walker).	
4-6-DET 42	(6:53) (Shotgun) A.Rodgers pass short middle to A.Lazard to DET 32 for 10 yards (A.Oruwariye).	P3
1-10-DET 32	(6:34) (No Huddle) J.Williams right tackle to DET 25 for 7 yards (Ch.Jones).	
2-3-DET 25	(5:56) A.Rodgers pass incomplete short left to A.Jones.	
3-3-DET 25	(5:52) (Shotgun) A.Rodgers pass incomplete deep left to A.Jones.	
4-3-DET 25	(5:46) M.Crosby 43 yard field goal is GOOD, Center-H.Bradley, Holder-J.Scott.	
	DET 7 GB 3, 12 plays, 50 yards, 4:51 drive, 9:18 elapsed	
M.Crosby kicks 65	yards from GB 35 to end zone, Touchback.	
Detroit Lions at 5:	42	
1-10-DET 25	(5:42) M.Stafford sacked at DET 15 for -10 yards (K.Barnes). FUMBLES (K.Barnes), recovered by DET-F.Ragnow at DET 19. Detroit challenged the fumble ruling, and the play was REVERSED. M.Stafford pass incomplete middle.	
2-10-DET 25	(5:38) (Shotgun) M.Stafford pass short right to D.Swift to DET 34 for 9 yards (W.Redmond).	
3-1-DET 34	(5:08) A.Peterson up the middle to DET 39 for 5 yards (K.King).	R6
1-10-DET 39	(4:28) M.Stafford pass short right to M.Jones to DET 47 for 8 yards (C.Kirksey).	
2-2-DET 47	(3:57) A.Peterson right tackle to DET 47 for no gain (K.Keke).	
3-2-DET 47	(3:19) (Shotgun) M.Stafford scrambles up the middle to GB 49 for 4 yards (K.King).	R7
1-10-GB 49	(2:43) (Shotgun) M.Stafford pass incomplete short middle.	
0 10 CD 40		100

 1-10-GB 49
 (2:43) (Shotgun) M.Stafford pass incomplete short middle.

 2-10-GB 49
 (2:39) (Shotgun) M.Stafford pass short middle to D.Swift to GB 35 for 14 yards (C.Kirksey).

 1-10-GB 35
 (2:01) A.Peterson left guard to GB 34 for 1 yard (R.Gary; M.Adams).

 2-9-GB 34
 (1:24) (Shotgun) A.Peterson right end pushed ob at GB 9 for 25 yards (C.Kirksey).

 1-9-GB 9
 (:50) (Shotgun) M.Stafford pass incomplete short right to M.Hall.

 2-9-GB 9
 (:47) D.Swift up the middle to GB 4 for 5 yards (R.Greene).

 3-4-GB 4
 (:08) (Shotgun) M.Stafford pass short right to M.Jones for 4 yards, TOUCHDOWN.

 M.Prater extra point is GOOD, Center-D.Muhlbach, Holder-J.Fox.
 PENALTY on GB-M.Adams, Defensive Offside, 5 yards, enforced between downs.

DET 14 GB 3, 13 plays, 75 yards, 5:38 drive, 14:56 elapsed

P8

R9

P10

J.Fox kicks 60 yards from DET 40 to end zone, Touchback.

#### Green Bay Packers at 0:04

1-10-GB 25 (:04) A.Jones right end to GB 29 for 4 yards (J.Collins).

END OF QUARTER		Time			owns		Efficiencies	
	Score	Poss	R	Р	х	Т	3 Down	4 Down
Detroit Lions	14	10:05	5	4	1	10	3/3	0/0
Green Bay Packers	3	4:55	1	2	0	3	1/3	1/1

	Detroit Lions vs Green Bay Packers at Lambeau Field	
Play By Play	Second Quarter	9/20/2020
Green Bay Packers		5,20,2020
2-6-GB 29	(15:00) A.Rodgers pass incomplete deep left to A.Lazard.	
	PENALTY on DET-A. Oruwariye, Defensive Holding, 5 yards, enforced at GB 29 - No Play.	X4
1-10-GB 34	(14:53) A.Jones left end to GB 39 for 5 yards (A.Oruwariye).	
2-5-GB 39	(14:10) (Shotgun) A.Rodgers pass short right to A.Jones to DET 39 for 22 yards (J.Collins).	P5
	Penalty on DET-A.Oruwariye, Defensive Holding, declined.	
1-10-DET 39	(13:42) (Shotgun) A.Rodgers pass short right to D.Adams pushed ob at DET 28 for 11 yards (J.Okudah).	P6
1-10-DET 28	(13:05) (Shotgun) A.Rodgers pass short right to T.Ervin to DET 24 for 4 yards (J.Okudah).	
2-6-DET 24	(12:20) (Shotgun) A.Rodgers pass short right to A.Lazard to DET 14 for 10 yards (J.Okudah).	P7
1-10-DET 14	(11:39) (Shotgun) A.Jones right guard to DET 9 for 5 yards (W.Harris).	
2-5-DET 9	(10:53) (Shotgun) A.Jones right tackle to DET 7 for 2 yards (D.Shelton).	
3-3-DET 7	(10:13) (Shotgun) A.Rodgers pass short left to A.Jones for 7 yards, TOUCHDOWN.	P8
	M.Crosby extra point is GOOD, Center-H.Bradley, Holder-J.Scott.	
	DET 14 GB 10, 9 plays, 75 yards, 1 penalty, 4:55 drive, 4:51 elapsed	
M.Crosby kicks 65	yards from GB 35 to end zone, Touchback.	1
Detroit Lions at 10	:09	
1-10-DET 25	(10:09) K.Johnson left end ran ob at DET 33 for 8 yards (K.King).	
2-2-DET 33	(9:38) K.Johnson right tackle to DET 34 for 1 yard (D.Lowry).	
3-1-DET 34	(9:01) K.Johnson right guard to DET 37 for 3 yards (A.Amos).	R11
1-10-DET 37	(8:24) M.Stafford pass incomplete short left to M.Jones.	
2-10-DET 37	(8:18) (Shotgun) M.Stafford pass incomplete deep right to D.Amendola.	
3-10-DET 37	(8:13) (Shotgun) M.Stafford pass short left to D.Amendola to 50 for 13 yards (D.Savage).	P12
1-10-50	(7:32) M.Stafford pass incomplete short right to M.Jones.	
2-10-50	(7:28) (Shotgun) M.Stafford pass short right to J.Agnew to 50 for no gain (J.Alexander). GB-T.Lancaster was injured during the play.	
	PENALTY on DET-O.Aboushi, Unnecessary Roughness, 15 yards, enforced between downs.	
3-25-DET 35	(7:05) (Shotgun) M.Stafford pass short left to T.Hockenson to DET 45 for 10 yards (C.Kirksey).	
4-15-DET 45	(6:14) J.Fox punts 45 yards to GB 10, Center-D.Muhlbach, out of bounds.	
Green Bay Packer	s at 6:07	
1-10-GB 10	(6:07) A.Rodgers scrambles right end ran ob at GB 18 for 8 yards (J.Davis).	
2-2-GB 18	(5:31) J.Williams right tackle to GB 29 for 11 yards (J.Tavai).	R9
<u>1-10-GB 29</u>	(4:49) (Shotgun) J.Williams right guard to GB 33 for 4 yards (J.Okudah, J.Tavai).	
2-6-GB 33	(4:06) A.Rodgers pass short middle to D.Adams to 50 for 17 yards (J.Davis).	P10
<u>1-10-50</u>	(3:22) (Shotgun) A.Rodgers pass short right to T.Ervin to DET 46 for 4 yards (D.Roberts).	
	PENALTY on GB-D.Bakhtiari, Offensive Holding, 10 yards, enforced at 50 - No Play.	
1-20-GB 40	(2:52) (Shotgun) A.Rodgers pass short left to M.Valdes-Scantling ran ob at GB 48 for 8 yards (A.Oruwariye).	
2-12-GB 48	(2:12) (Shotgun) A.Jones left guard to DET 47 for 5 yards (K.Strong).	
Two-Minute Warni	ng	
3-7-DET 47	(2:00) (Shotgun) A.Rodgers pass incomplete deep right to M.Valdes-Scantling (D.Harmon). GB-M.Valdes-Scantling was injured during the planet of	lay.
	Timeout #2 by GB at 01:54.	
4-7-DET 47	(1:54) (Shotgun) PENALTY on GB, Delay of Game, 5 yards, enforced at DET 47 - No Play.	
4-12-GB 48	(1:54) J.Scott punts 45 yards to DET 7, Center-H.Bradley, out of bounds.	
Detroit Lions at 1:	45	
1-10-DET 7	(1:45) (Shotgun) D.Swift left guard to DET 11 for 4 yards (R.Gary, D.Lowry).	
2-6-DET 11	(1:24) (No Huddle, Shotgun) M.Stafford sacked at DET 1 for -10 yards (Z.Smith).	
	Timeout #3 by GB at 01:15.	
3-16-DET 1	(1:15) A.Peterson left tackle to DET 5 for 4 yards (Z.Smith).	
	Penalty on DET-O.Aboushi, Offensive Holding, declined.	
4-12-DET 5	(1:08) J.Fox punts 57 yards to GB 38, Center-D.Muhlbach, fair catch by T.Ervin.	
Green Bay Packer		
1-10-GB 38	(1:00) (Shotgun) A.Rodgers pass incomplete deep right to M.Valdes-Scantling.	

	Detroit Lions vs Green Bay Packers at Lambeau Field					
	PENALTY on DET-W.Harris, Unnecessary Roughness, 15 yards, enforced at GB 38 - No Play.	X11				
1-10-DET 47	(:54) (Shotgun) A.Rodgers pass short middle to D.Adams to DET 39 for 8 yards (W.Harris).					
	PENALTY on DET-W.Harris, Horse Collar Tackle, 15 yards, enforced at DET 39.	X12				
1-10-DET 24	(:46) (Shotgun) J.Williams up the middle to DET 11 for 13 yards (J.Tavai, W.Harris).	R13				
1-10-DET 11	(:22) (No Huddle, Shotgun) A.Rodgers pass incomplete short right to M.Valdes-Scantling (Ch.Jones).					
2-10-DET 11	(:19) (Shotgun) A.Rodgers pass short middle to R.Tonyan for 11 yards, TOUCHDOWN. P14					
	Penalty on DET-D.Roberts, Defensive Holding, declined.					
	M.Crosby extra point is GOOD, Center-H.Bradley, Holder-J.Scott.					
	DET 14 GB 17, 4 plays, 62 yards, 2 penalties, 0:46 drive, 14:46 elapsed	٦				
M.Crosby kicks 65 y	yards from GB 35 to end zone, Touchback.					
Detroit Lions at 0:1	14					
1-10-DET 25	(:14) (Shotgun) M.Stafford pass short right to D.Swift to DET 37 for 12 yards (C.Kirksey).	P13				
	Timeout #1 by DET at 00:07.					
1-10-DET 37	(:07) (Shotgun) M.Stafford pass short middle to T.Hockenson to GB 44 for 19 yards (D.Savage).					
	Timeout #2 by DET at 00:03.					
1-10-GB 44	(:03) (Shotgun) PENALTY on GB-P.Smith, Neutral Zone Infraction, 5 yards, enforced at GB 44 - No Play.					
1-5-GB 39	(:03) M.Prater 57 yard field goal is No Good, Wide Right, Center-D.Muhlbach, Holder-J.Fox.					
END OF QUARTE						
	Score Poss R P X T 3 Down 4 Down					
Detroit Lions						
Green Bay Packers	s 17 9:59 2 6 3 11 1/2 0/0					

Detroit Lions vs Green Bay Packers at Lambeau Field

Play By Play	Third Quarter	9/20/2020
GB elects to Receiv	e, and DET elects to defend the South goal.	
J.Fox kicks 65 yards	s from DET 35 to end zone, Touchback.	
Green Bay Packers	s at 15:00	
1-10-GB 25	(15:00) (Shotgun) A.Jones up the middle for 75 yards, TOUCHDOWN.	R15
	M.Crosby extra point is GOOD, Center-H.Bradley, Holder-J.Scott.	
	DET 14 GB 24, 1 plays, 75 yards, 0:12 drive, 0:12 elapsed	
M.Crosby kicks 65	yards from GB 35 to end zone, Touchback.	I
Detroit Lions at 14	:48	
1-10-DET 25	(14:48) A.Peterson left tackle to DET 25 for no gain (K.Keke, Z.Smith).	
2-10-DET 25	(14:05) (Shotgun) M.Stafford pass short left to T.Hockenson to DET 29 for 4 yards (C.Kirksey) [Z.Smith].	
3-6-DET 29	(13:23) (Shotgun) M.Stafford pass incomplete short middle to D.Amendola.	
4-6-DET 29	(13:18) J.Fox punts 50 yards to GB 21, Center-D.Muhlbach. T.Ervin to GB 21 for no gain (D.Virgin).	
Green Bay Packers	s at 13:09	
1-10-GB 21	(13:09) J.Williams left guard to GB 39 for 18 yards (T.Walker, D.Harmon).	R16
1-10-GB 39	(12:28) PENALTY on GB-M.Valdes-Scantling, False Start, 5 yards, enforced at GB 39 - No Play.	
1-15-GB 34	(12:02) (Shotgun) A.Rodgers pass incomplete short right to A.Jones [T.Walker].	
2-15-GB 34	(11:58) (Shotgun) A.Rodgers pass deep right to A.Jones to DET 36 for 30 yards (D.Roberts).	P17
1-10-DET 36	(11:14) A.Jones left guard to DET 32 for 4 yards (Ch.Jones).	
2-6-DET 32	(10:35) A.Rodgers pass short right to R.Tonyan to DET 18 for 14 yards (D.Harmon).	P18
1-10-DET 18	(9:47) (Shotgun) A.Rodgers pass incomplete short right to J.Sternberger.	
	PENALTY on GB-L.Patrick, Offensive Holding, 10 yards, enforced at DET 18 - No Play.	
1-20-DET 28	(9:41) (Shotgun) A.Rodgers pass incomplete deep left to A.Lazard (T.Walker).	
2 20 DET 20	(9:35) (Shotgun) A.Rodgers pass incomplete short right to A.Lazard.	
2-20-DET 28		
2-20-DET 28 3-20-DET 28	(9:30) (No Huddle, Shotgun) A.Rodgers sacked at DET 39 for -11 yards (J.Collins).	
	(9:30) (No Huddle, Shotgun) A.Rodgers sacked at DET 39 for -11 yards (J.Collins). (8:45) J.Scott punts 39 yards to DET 0, Center-H.Bradley, penalty enforced.	
3-20-DET 28		
3-20-DET 28	(8:45) J.Scott punts 39 yards to DET 0, Center-H.Bradley, penalty enforced. PENALTY on DET-J.Agnew, Unnecessary Roughness, 5 yards, enforced at DET 10.	
3-20-DET 28 4-31-DET 39	<ul> <li>(8:45) J.Scott punts 39 yards to DET 0, Center-H.Bradley, penalty enforced.</li> <li>PENALTY on DET-J.Agnew, Unnecessary Roughness, 5 yards, enforced at DET 10.</li> <li>(8:37) M.Stafford pass short left intended for D.Amendola INTERCEPTED by C.Sullivan at DET 7. C.Sullivan for 7 yard</li> </ul>	s,
3-20-DET 28 4-31-DET 39 Detroit Lions at 8:	<ul> <li>(8:45) J.Scott punts 39 yards to DET 0, Center-H.Bradley, penalty enforced.</li> <li>PENALTY on DET-J.Agnew, Unnecessary Roughness, 5 yards, enforced at DET 10.</li> <li>37</li> <li>(8:37) M.Stafford pass short left intended for D.Amendola INTERCEPTED by C.Sullivan at DET 7. C.Sullivan for 7 yard TOUCHDOWN.</li> </ul>	s,
3-20-DET 28 4-31-DET 39 Detroit Lions at 8: 1-10-DET 5	<ul> <li>(8:45) J.Scott punts 39 yards to DET 0, Center-H.Bradley, penalty enforced.</li> <li>PENALTY on DET-J.Agnew, Unnecessary Roughness, 5 yards, enforced at DET 10.</li> <li>37</li> <li>(8:37) M.Stafford pass short left intended for D.Amendola INTERCEPTED by C.Sullivan at DET 7. C.Sullivan for 7 yard TOUCHDOWN.</li> </ul>	s,
3-20-DET 28 4-31-DET 39 Detroit Lions at 8: 1-10-DET 5	<ul> <li>(8:45) J.Scott punts 39 yards to DET 0, Center-H.Bradley, penalty enforced.</li> <li>PENALTY on DET-J.Agnew, Unnecessary Roughness, 5 yards, enforced at DET 10.</li> <li>(8:37) M.Stafford pass short left intended for D.Amendola INTERCEPTED by C.Sullivan at DET 7. C.Sullivan for 7 yard TOUCHDOWN.</li> <li>s at 8:32</li> </ul>	s,
3-20-DET 28 4-31-DET 39 Detroit Lions at 8:: 1-10-DET 5 Green Bay Packers	<ul> <li>(8:45) J.Scott punts 39 yards to DET 0, Center-H.Bradley, penalty enforced.</li> <li>PENALTY on DET-J.Agnew, Unnecessary Roughness, 5 yards, enforced at DET 10.</li> <li>(8:37) M.Stafford pass short left intended for D.Amendola INTERCEPTED by C.Sullivan at DET 7. C.Sullivan for 7 yard TOUCHDOWN.</li> <li>s at 8:32</li> <li>M.Crosby extra point is GOOD, Center-H.Bradley, Holder-J.Scott.</li> </ul>	s,
3-20-DET 28 4-31-DET 39 Detroit Lions at 8:: 1-10-DET 5 Green Bay Packers	(8:45) J.Scott punts 39 yards to DET 0, Center-H.Bradley, penalty enforced. PENALTY on DET-J.Agnew, Unnecessary Roughness, 5 yards, enforced at DET 10. 37 (8:37) M.Stafford pass short left intended for D.Amendola INTERCEPTED by C.Sullivan at DET 7. C.Sullivan for 7 yard TOUCHDOWN. sa t8:32 M.Crosby extra point is GOOD, Center-H.Bradley, Holder-J.Scott. DET 14 GB 31, 0 plays, 7 yards, 0:00 drive, 6:28 elapsed yards from GB 35 to end zone, Touchback.	s,
3-20-DET 28 4-31-DET 39 Detroit Lions at 8:: 1-10-DET 5 Green Bay Packers M.Crosby kicks 65	(8:45) J.Scott punts 39 yards to DET 0, Center-H.Bradley, penalty enforced. PENALTY on DET-J.Agnew, Unnecessary Roughness, 5 yards, enforced at DET 10. 37 (8:37) M.Stafford pass short left intended for D.Amendola INTERCEPTED by C.Sullivan at DET 7. C.Sullivan for 7 yard TOUCHDOWN. sa t8:32 M.Crosby extra point is GOOD, Center-H.Bradley, Holder-J.Scott. DET 14 GB 31, 0 plays, 7 yards, 0:00 drive, 6:28 elapsed yards from GB 35 to end zone, Touchback.	s,
3-20-DET 28 4-31-DET 39 Detroit Lions at 8:: 1-10-DET 5 Green Bay Packers M.Crosby kicks 65 Detroit Lions at 8::	(8:45) J.Scott punts 39 yards to DET 0, Center-H.Bradley, penalty enforced. PENALTY on DET-J.Agnew, Unnecessary Roughness, 5 yards, enforced at DET 10. 37 (8:37) M.Stafford pass short left intended for D.Amendola INTERCEPTED by C.Sullivan at DET 7. C.Sullivan for 7 yard TOUCHDOWN. sat 8:32 M.Crosby extra point is GOOD, Center-H.Bradley, Holder-J.Scott. DET 14 GB 31, 0 plays, 7 yards, 0:00 drive, 6:28 elapsed yards from GB 35 to end zone, Touchback. 32	s,
3-20-DET 28 4-31-DET 39 Detroit Lions at 8:: 1-10-DET 5 Green Bay Packers M.Crosby kicks 65 Detroit Lions at 8:: 1-10-DET 25	(8:45) J.Scott punts 39 yards to DET 0, Center-H.Bradley, penalty enforced. PENALTY on DET-J.Agnew, Unnecessary Roughness, 5 yards, enforced at DET 10. 37 (8:37) M.Stafford pass short left intended for D.Amendola INTERCEPTED by C.Sullivan at DET 7. C.Sullivan for 7 yard TOUCHDOWN. s at 8:32 M.Crosby extra point is GOOD, Center-H.Bradley, Holder-J.Scott. DET 14 GB 31, 0 plays, 7 yards, 0:00 drive, 6:28 elapsed yards from GB 35 to end zone, Touchback. 32 (8:32) (Shotgun) M.Stafford pass incomplete short middle to K.Johnson.	s,
3-20-DET 28 4-31-DET 39 Detroit Lions at 8:: 1-10-DET 5 Green Bay Packers M.Crosby kicks 65 Detroit Lions at 8:: 1-10-DET 25 2-10-DET 25	(8:45) J.Scott punts 39 yards to DET 0, Center-H.Bradley, penalty enforced. PENALTY on DET-J.Agnew, Unnecessary Roughness, 5 yards, enforced at DET 10. 37 (8:37) M.Stafford pass short left intended for D.Amendola INTERCEPTED by C.Sullivan at DET 7. C.Sullivan for 7 yard TOUCHDOWN. s at 8:32 M.Crosby extra point is GOOD, Center-H.Bradley, Holder-J.Scott. DET 14 GB 31, 0 plays, 7 yards, 0:00 drive, 6:28 elapsed yards from GB 35 to end zone, Touchback. 32 (8:32) (Shotgun) M.Stafford pass incomplete short middle to K.Johnson. (8:28) (No Huddle, Shotgun) M.Stafford pass short middle to Q.Cephus to DET 34 for 9 yards (C.Kirksey).	s,
3-20-DET 28 4-31-DET 39 Detroit Lions at 8: 1-10-DET 5 Green Bay Packers M.Crosby kicks 65 Detroit Lions at 8: 1-10-DET 25 2-10-DET 25 3-1-DET 34	<ul> <li>(8:45) J.Scott punts 39 yards to DET 0, Center-H.Bradley, penalty enforced.</li> <li>PENALTY on DET-J.Agnew, Unnecessary Roughness, 5 yards, enforced at DET 10.</li> <li>(8:37) M.Stafford pass short left intended for D.Amendola INTERCEPTED by C.Sullivan at DET 7. C.Sullivan for 7 yard TOUCHDOWN.</li> <li>sat 8:32</li> <li>M.Crosby extra point is GOOD, Center-H.Bradley, Holder-J.Scott.</li> <li>DET 14 GB 31, 0 plays, 7 yards, 0:00 drive, 6:28 elapsed</li> <li>yards from GB 35 to end zone, Touchback.</li> <li>(8:32) (Shotgun) M.Stafford pass incomplete short middle to K.Johnson.</li> <li>(8:28) (No Huddle, Shotgun) M.Stafford pass short middle to Q.Cephus to DET 34 for 9 yards (C.Kirksey).</li> <li>(7:47) (Shotgun) M.Stafford pass incomplete deep right to D.Amendola (C.Sullivan).</li> <li>(7:41) J.Fox punts 52 yards to GB 14, Center-D.Muhlbach, fair catch by T.Ervin.</li> </ul>	s,
3-20-DET 28 4-31-DET 39 Detroit Lions at 8:: 1-10-DET 5 Green Bay Packers M.Crosby kicks 65 5 Detroit Lions at 8:: 1-10-DET 25 2-10-DET 25 3-1-DET 34 4-1-DET 34	<ul> <li>(8:45) J.Scott punts 39 yards to DET 0, Center-H.Bradley, penalty enforced.</li> <li>PENALTY on DET-J.Agnew, Unnecessary Roughness, 5 yards, enforced at DET 10.</li> <li>(8:37) M.Stafford pass short left intended for D.Amendola INTERCEPTED by C.Sullivan at DET 7. C.Sullivan for 7 yard TOUCHDOWN.</li> <li>sat 8:32</li> <li>M.Crosby extra point is GOOD, Center-H.Bradley, Holder-J.Scott.</li> <li>DET 14 GB 31, 0 plays, 7 yards, 0:00 drive, 6:28 elapsed</li> <li>yards from GB 35 to end zone, Touchback.</li> <li>(8:32) (Shotgun) M.Stafford pass incomplete short middle to K.Johnson.</li> <li>(8:28) (No Huddle, Shotgun) M.Stafford pass short middle to Q.Cephus to DET 34 for 9 yards (C.Kirksey).</li> <li>(7:47) (Shotgun) M.Stafford pass incomplete deep right to D.Amendola (C.Sullivan).</li> <li>(7:41) J.Fox punts 52 yards to GB 14, Center-D.Muhlbach, fair catch by T.Ervin.</li> </ul>	s,
3-20-DET 28 4-31-DET 39 Detroit Lions at 8:: 1-10-DET 5 Green Bay Packers M.Crosby kicks 65 5 Detroit Lions at 8:: 1-10-DET 25 2-10-DET 25 3-1-DET 34 4-1-DET 34 Green Bay Packers	<ul> <li>(8:45) J.Scott punts 39 yards to DET 0, Center-H.Bradley, penalty enforced. PENALTY on DET-J.Agnew, Unnecessary Roughness, 5 yards, enforced at DET 10.</li> <li>(8:37) M.Stafford pass short left intended for D.Amendola INTERCEPTED by C.Sullivan at DET 7. C.Sullivan for 7 yard TOUCHDOWN.</li> <li>(8:37) M.Stafford pass short left intended for D.Amendola INTERCEPTED by C.Sullivan at DET 7. C.Sullivan for 7 yard s et 8:32 M.Crosby extra point is GOOD, Center-H.Bradley, Holder-J.Scott. DET 14 GB 31, 0 plays, 7 yards, 0:00 drive, 6:28 elapsed yards from GB 35 to end zone, Touchback.</li> <li>(8:32) (Shotgun) M.Stafford pass incomplete short middle to K.Johnson. (8:28) (No Huddle, Shotgun) M.Stafford pass short middle to Q.Cephus to DET 34 for 9 yards (C.Kirksey). (7:47) (Shotgun) M.Stafford pass incomplete deep right to D.Amendola (C.Sullivan). (7:41) J.Fox punts 52 yards to GB 14, Center-D.Muhlbach, fair catch by T.Ervin. s at 7:33</li> </ul>	
3-20-DET 28 4-31-DET 39 Detroit Lions at 8:: 1-10-DET 5 Green Bay Packers M.Crosby kicks 65 Detroit Lions at 8:: 1-10-DET 25 3-1-DET 34 4-1-DET 34 Green Bay Packers 1-10-GB 14	<ul> <li>(8:45) J.Scott punts 39 yards to DET 0, Center-H.Bradley, penalty enforced. PENALTY on DET-J.Agnew, Unnecessary Roughness, 5 yards, enforced at DET 10.</li> <li>(8:37) M.Stafford pass short left intended for D.Amendola INTERCEPTED by C.Sullivan at DET 7. C.Sullivan for 7 yard TOUCHDOWN.</li> <li>(8:37) M.Stafford pass short left intended for D.Amendola INTERCEPTED by C.Sullivan at DET 7. C.Sullivan for 7 yard s at 8:32 M.Crosby extra point is GOOD, Center-H.Bradley, Holder-J.Scott. DET 14 GB 31, 0 plays, 7 yards, 0:00 drive, 6:28 elapsed yards from GB 35 to end zone, Touchback.</li> <li>(8:32) (Shotgun) M.Stafford pass incomplete short middle to K.Johnson. (8:28) (No Huddle, Shotgun) M.Stafford pass short middle to Q.Cephus to DET 34 for 9 yards (C.Kirksey). (7:47) (Shotgun) M.Stafford pass incomplete deep right to D.Amendola (C.Sullivan). (7:41) J.Fox punts 52 yards to GB 14, Center-D.Muhlbach, fair catch by T.Ervin. s at 7:33 (7:33) A.Jones right end to GB 25 for 11 yards (W.Harris).</li> </ul>	
3-20-DET 28 4-31-DET 39 Detroit Lions at 8:: 1-10-DET 5 Green Bay Packers M.Crosby kicks 65 Detroit Lions at 8:: 1-10-DET 25 2-10-DET 25 3-1-DET 34 4-1-DET 34 Green Bay Packers 1-10-GB 14 <u>1-10-GB 25</u>	<ul> <li>(8:45) J.Scott punts 39 yards to DET 0, Center-H.Bradley, penalty enforced. PENALTY on DET-J.Agnew, Unnecessary Roughness, 5 yards, enforced at DET 10.</li> <li>(8:37) M.Stafford pass short left intended for D.Amendola INTERCEPTED by C.Sullivan at DET 7. C.Sullivan for 7 yard TOUCHDOWN. at 8:32 M.Crosby extra point is GOOD, Center-H.Bradley, Holder-J.Scott. DET 14 GB 31, 0 plays, 7 yards, 0:00 drive, 6:28 elapsed yards from GB 35 to end zone, Touchback.</li> <li>(8:32) (Shotgun) M.Stafford pass incomplete short middle to K.Johnson. (8:28) (No Huddle, Shotgun) M.Stafford pass short middle to Q.Cephus to DET 34 for 9 yards (C.Kirksey). (7:47) (Shotgun) M.Stafford pass incomplete deep right to D.Amendola (C.Sullivan). (7:43) A.Jones right end to GB 25 for 11 yards (W.Harris). (6:53) A.Jones right end to GB 28 for 3 yards (D.Shelton; K.Strong).</li> </ul>	
3-20-DET 28 4-31-DET 39 Detroit Lions at 8:: 1-10-DET 5 Green Bay Packers M.Crosby kicks 65 : Detroit Lions at 8:: 1-10-DET 25 2-10-DET 25 3-1-DET 34 4-1-DET 34 Green Bay Packers 1-10-GB 14 <u>1-10-GB 14</u> <u>1-10-GB 25</u> 2-7-GB 28	<ul> <li>(8:45) J.Scott punts 39 yards to DET 0, Center-H.Bradley, penalty enforced. <i>PENALTY on DET-J.Agnew, Unnecessary Roughness, 5 yards, enforced at DET 10.</i></li> <li>(8:37) M.Stafford pass short left intended for D.Amendola INTERCEPTED by C.Sullivan at DET 7. C.Sullivan for 7 yard TOUCHDOWN. at 8:32 M.Crosby extra point is GOOD, Center-H.Bradley, Holder-J.Scott. DET 14 GB 31, 0 plays, 7 yards, 0:00 drive, 6:28 elapsed yards from GB 35 to end zone, Touchback.</li> <li>(8:32) (Shotgun) M.Stafford pass incomplete short middle to K.Johnson. (8:28) (No Huddle, Shotgun) M.Stafford pass short middle to Q.Cephus to DET 34 for 9 yards (C.Kirksey). (7:47) (Shotgun) M.Stafford pass incomplete deep right to D.Amendola (C.Sullivan). (7:41) J.Fox punts 52 yards to GB 14, Center-D.Muhlbach, fair catch by T.Ervin. sat 7:33 (7:33) A.Jones right end to GB 25 for 11 yards (W.Harris). (6:53) A.Jones right tackle to GB 33 for 5 yards (D.Shelton).</li> </ul>	
3-20-DET 28 4-31-DET 39 Detroit Lions at 8: 1-10-DET 5 Green Bay Packers M.Crosby kicks 65 Detroit Lions at 8: 1-10-DET 25 2-10-DET 25 3-1-DET 34 4-1-DET 34 Green Bay Packers 1-10-GB 14 <u>1-10-GB 14</u> <u>1-10-GB 25</u> 2-7-GB 28 3-2-GB 33	<ul> <li>(8:45) J.Scott punts 39 yards to DET 0, Center-H.Bradley, penalty enforced. <i>PENALTY on DET-J.Agnew, Unnecessary Roughness, 5 yards, enforced at DET 10.</i></li> <li>(8:37) M.Stafford pass short left intended for D.Amendola INTERCEPTED by C.Sullivan at DET 7. C.Sullivan for 7 yard TOUCHDOWN.</li> <li>(8:37) M.Stafford pass short left intended for D.Amendola INTERCEPTED by C.Sullivan at DET 7. C.Sullivan for 7 yard TOUCHDOWN.</li> <li>(8:32) M.Crosby extra point is GOOD, Center-H.Bradley, Holder-J.Scott.</li> <li>DET 14 GB 31, 0 plays, 7 yards, 0:00 drive, 6:28 elapsed yards from GB 35 to end zone, Touchback.</li> <li>(8:32) (Shotgun) M.Stafford pass incomplete short middle to K.Johnson. (8:32) (Shotgun) M.Stafford pass incomplete short middle to Q.Cephus to DET 34 for 9 yards (C.Kirksey). (7:47) (Shotgun) M.Stafford pass incomplete deep right to D.Amendola (C.Sullivan). (7:41) J.Fox punts 52 yards to GB 14, Center-D.Muhlbach, fair catch by T.Ervin. (8:33) A.Jones right end to GB 25 for 11 yards (W.Harris). (6:53) A.Jones right end to GB 28 for 3 yards (D.Shelton). (5:25) (Shotgun) A.Rodgers pass short right to A.Lazard pushed ob at DET 42 for 25 yards (D.Harmon).</li> </ul>	
3-20-DET 28 4-31-DET 39 Detroit Lions at 8: 1-10-DET 5 Green Bay Packers M.Crosby kicks 65; Detroit Lions at 8: 1-10-DET 25 2-10-DET 25 3-1-DET 34 4-1-DET 34 Green Bay Packers 1-10-GB 14 <u>1-10-GB 14</u> <u>1-10-GB 15</u> 2-7-GB 28 3-2-GB 33 <u>1-10-DET 42</u>	<ul> <li>(8:45) J.Scott punts 39 yards to DET 0, Center-H.Bradley, penalty enforced. <i>PENALTY on DET-J.Agnew, Unnecessary Roughness, 5 yards, enforced at DET 10.</i></li> <li>(8:37) M.Stafford pass short left intended for D.Amendola INTERCEPTED by C.Sullivan at DET 7. C.Sullivan for 7 yard TOUCHDOWN.</li> <li>as at 8:32</li> <li>M.Crosby extra point is GOOD, Center-H.Bradley, Holder-J.Scott.</li> <li>DET 14 GB 31, 0 plays, 7 yards, 0:00 drive, 6:28 elapsed</li> <li>yards from GB 35 to end zone, Touchback.</li> <li>82</li> <li>(8:32) (Shotgun) M.Stafford pass incomplete short middle to K.Johnson.</li> <li>(8:32) (Shotgun) M.Stafford pass incomplete short middle to Q.Cephus to DET 34 for 9 yards (C.Kirksey).</li> <li>(7:47) (Shotgun) M.Stafford pass incomplete deep right to D.Amendola (C.Sullivan).</li> <li>(7:41) J.Fox punts 52 yards to GB 14, Center-D.Muhlbach, fair catch by T.Ervin.</li> <li>sat 7:33</li> <li>(6:53) A.Jones right end to GB 25 for 11 yards (W.Harris).</li> <li>(6:53) A.Jones right tackle to GB 33 for 5 yards (D.Shelton).</li> <li>(5:25) (Shotgun) A.Rodgers pass short right to A.Lazard pushed ob at DET 42 for 25 yards (D.Harmon).</li> <li>(4:46) (Shotgun) J.Williams right guard to DET 39 for 3 yards (Ch.Jones, K.Strong).</li> </ul>	R19 P20
3-20-DET 28 4-31-DET 39 Detroit Lions at 8: 1-10-DET 5 Green Bay Packers M.Crosby kicks 65; Detroit Lions at 8: 1-10-DET 25 2-10-DET 25 3-1-DET 34 4-1-DET 34 Green Bay Packers 1-10-GB 14 <u>1-10-GB 14</u> <u>1-10-GB 14</u> <u>1-10-GB 25</u> 2-7-GB 28 3-2-GB 33 <u>1-10-DET 42</u> 2-7-DET 39	<ul> <li>(8:45) J.Scott punts 39 yards to DET 0, Center-H.Bradley, penalty enforced. <i>PENALTY on DET-J.Agnew, Unnecessary Roughness, 5 yards, enforced at DET 10.</i></li> <li>(8:37) M.Stafford pass short left intended for D.Amendola INTERCEPTED by C.Sullivan at DET 7. C.Sullivan for 7 yard TOUCHDOWN.</li> <li>at 8:32</li> <li>M.Crosby extra point is GOOD, Center-H.Bradley, Holder-J.Scott.</li> <li>DET 14 GB 31, 0 plays, 7 yards, 0:00 drive, 6:28 elapsed</li> <li>yards from GB 35 to end zone, Touchback.</li> <li>(8:32) (Shotgun) M.Stafford pass incomplete short middle to K.Johnson.</li> <li>(8:32) (Shotgun) M.Stafford pass incomplete short middle to Q.Cephus to DET 34 for 9 yards (C.Kirksey).</li> <li>(7:47) (Shotgun) M.Stafford pass incomplete deep right to D.Amendola (C.Sullivan).</li> <li>(7:41) J.Fox punts 52 yards to GB 14, Center-D.Muhlbach, fair catch by T.Ervin.</li> <li>sat 7:33</li> <li>(7:33) A.Jones right end to GB 25 for 11 yards (W.Harris).</li> <li>(6:07) A.Jones right tackle to GB 33 for 5 yards (D.Shelton).</li> <li>(5:25) (Shotgun) A.Rodgers pass short right to A.Lazard pushed ob at DET 42 for 25 yards (D.Harmon).</li> <li>(4:46) (Shotgun) J.Williams right guard to DET 39 for 3 yards (Ch.Jones, K.Strong).</li> <li>(4:02) A.Jones right end pushed ob at DET 30 for 9 yards (J.Okudah).</li> </ul>	R19 P20
3-20-DET 28 4-31-DET 39 Detroit Lions at 8:: 1-10-DET 5 Green Bay Packers M.Crosby kicks 65 ; Detroit Lions at 8:: 1-10-DET 25 2-10-DET 25 3-1-DET 34 4-1-DET 34 Green Bay Packers 1-10-GB 14 1-10-GB 14 1-10-GB 25 2-7-GB 28 3-2-GB 33 1-10-DET 42 2-7-DET 39 1-10-DET 30	<ul> <li>(8:45) J.Scott punts 39 yards to DET 0, Center-H.Bradley, penalty enforced. <i>PENALTY on DET-J.Agnew, Unnecessary Roughness, 5 yards, enforced at DET 10.</i></li> <li>(8:37) M.Stafford pass short left intended for D.Amendola INTERCEPTED by C.Sullivan at DET 7. C.Sullivan for 7 yard TOUCHDOWN.</li> <li>(8:32) M.Crosby extra point is GOOD, Center-H.Bradley, Holder-J.Scott.</li> <li>DET 14 GB 31, 0 plays, 7 yards, 0:00 drive, 6:28 elapsed</li> <li>yards from GB 35 to end zone, Touchback.</li> <li>(8:32) (Shotgun) M.Stafford pass incomplete short middle to K.Johnson.</li> <li>(8:28) (No Huddle, Shotgun) M.Stafford pass short middle to Q.Cephus to DET 34 for 9 yards (C.Kirksey).</li> <li>(7:47) (Shotgun) M.Stafford pass incomplete deep right to D.Amendola (C.Sullivan).</li> <li>(7:41) J.Fox punts 52 yards to GB 14, Center-D.Muhlbach, fair catch by T.Ervin.</li> <li>sa <b>7:33</b></li> <li>(7:33) A.Jones right end to GB 25 for 11 yards (W.Harris).</li> <li>(6:53) A.Jones right tackle to GB 35 nof 3 yards (D.Shelton).</li> <li>(5:25) (Shotgun) A.Rodgers pass short right to A.Lazard pushed ob at DET 42 for 25 yards (D.Harmon).</li> <li>(4:46) (Shotgun) J.Williams right guard to DET 39 for 3 yards (Ch.Jones, K.Strong).</li> <li>(4:02) A.Jones right end pushed ob at DET 30 for 9 yards (J.Okudah).</li> <li>(3:27) (Shotgun) A.Rodgers scrambles right end to DET 26 for 4 yards (D.Roberts).</li> </ul>	R19 P20
3-20-DET 28 4-31-DET 39 Detroit Lions at 8:: 1-10-DET 5 Green Bay Packers M.Crosby kicks 65 5 Detroit Lions at 8:: 1-10-DET 25 2-10-DET 25 3-1-DET 34 4-1-DET 34 Green Bay Packers 1-10-GB 14 <u>1-10-GB 14</u> <u>1-10-GB 28</u> 3-2-GB 33 <u>1-10-DET 42</u> 2-7-DET 39 <u>1-10-DET 42</u> 2-7-DET 30 <u>2-6-DET 26</u>	<ul> <li>(8:45) J.Scott punts 39 yards to DET 0, Center-H.Bradley, penalty enforced. <i>PENALTY on DET-J.Agnew, Unnecessary Roughness, 5 yards, enforced at DET 10.</i></li> <li>(8:37) M.Stafford pass short left intended for D.Amendola INTERCEPTED by C.Sullivan at DET 7. C.Sullivan for 7 yard TOUCHDOWN.</li> <li>s at 8:32 M.Crosby extra point is GOOD, Center-H.Bradley, Holder-J.Scott. DET 14 GB 31, 0 plays, 7 yards, 0:00 drive, 6:28 elapsed</li> <li>yards from GB 35 to end zone, Touchback.</li> <li>82 (8:32) (Shotgun) M.Stafford pass incomplete short middle to K.Johnson. (8:28) (No Huddle, Shotgun) M.Stafford pass short middle to Q.Cephus to DET 34 for 9 yards (C.Kirksey). (7:47) (Shotgun) M.Stafford pass incomplete deep right to D.Amendola (C.Sullivan). (7:41) J.Fox punts 52 yards to GB 14, Center-D.Muhlbach, fair catch by T.Ervin. s at 7:33 (7:33) A.Jones right end to GB 25 for 11 yards (W.Harris). (6:07) A.Jones right tackle to GB 33 for 5 yards (D.Shelton). (5:25) (Shotgun) A.Rodgers pass short right to A.Lazard pushed ob at DET 42 for 25 yards (D.Harmon). (4:46) (Shotgun) J.Williams right guard to DET 39 for 3 yards (Ch.Jones, K.Strong). (4:02) A.Jones right end pushed ob at DET 30 for 9 yards (J.Okudah). (3:27) (Shotgun) A.Rodgers scambles right end to DET 29 for 3 yards (D.Roberts). (2:38) (Shotgun) J.Williams left guard to DET 22 for 4 yards (D.Roberts). (2:38) (Shotgun) J.Williams left guard to DET 22 for 4 yards (D.Roberts). (2:38) (Shotgun) J.Williams left guard to DET 22 for 4 yards (D.Roberts).</li> </ul>	R19 P20
3-20-DET 28 4-31-DET 39 Detroit Lions at 8:: 1-10-DET 5 Green Bay Packers M.Crosby kicks 65 5 Detroit Lions at 8:: 1-10-DET 25 2-10-DET 25 3-1-DET 34 4-1-DET 34 Green Bay Packers 1-10-GB 14 <u>1-10-GB 14</u> <u>1-10-GB 28</u> 3-2-GB 33 <u>1-10-DET 42</u> 2-7-DET 39 <u>1-10-DET 42</u> 2-7-DET 30 <u>2-6-DET 26</u>	<ul> <li>(8:45) J.Scott punts 39 yards to DET 0, Center-H.Bradley, penalty enforced. <i>PENALTY on DET-J.Agnew, Unnecessary Roughness, 5 yards, enforced at DET 10.</i></li> <li>(8:37) M.Stafford pass short left intended for D.Amendola INTERCEPTED by C.Sullivan at DET 7. C.Sullivan for 7 yard TOUCHDOWN.</li> <li>(8:48) M.Crosby extra point is GOOD, Center-H.Bradley, Holder-J.Scott. DET 14 GB 31, 0 plays, 7 yards, 0:00 drive, 6:28 elapsed</li> <li>(8:32) (Shotgun) M.Stafford pass incomplete short middle to K.Johnson.</li> <li>(8:32) (Shotgun) M.Stafford pass incomplete short middle to Q.Cephus to DET 34 for 9 yards (C.Kirksey).</li> <li>(7:47) (Shotgun) M.Stafford pass incomplete deep right to D.Amendola (C.Sullivan).</li> <li>(7:41) J.Fox punts 52 yards to GB 14, Center-D.Muhlbach, fair catch by T.Ervin.</li> <li>(6:53) A.Jones right end to GB 25 for 11 yards (W.Harris).</li> <li>(6:53) A.Jones right to GB 33 for 5 yards (D.Shelton),</li> <li>(5:25) (Shotgun) A.Rodgers pass short right to A.Lazard pushed ob at DET 42 for 25 yards (D.Harmon).</li> <li>(4:46) (Shotgun) J.Williams left guard to DET 39 for 3 yards (D.Lones, K.Strong).</li> <li>(3:27) (Shotgun) J.Williams left guard to DET 25 for 4 yards (J.Davis; R.Okwara).</li> <li>(1:54) (Shotgun) J.Williams left guard to DET 22 for 4 yards (J.Davis; R.Okwara).</li> <li>(1:54) (Shotgun) J.Williams left guard to DET 22 for 4 yards (J.Rayland).</li> </ul>	R19 P20 R21

Detroit Lions vs Green Bay Packers at Lambeau Field

		De	ti on 1	Jons v	sole	en Da	ay I ackers at I	Jambeau Fie	iu	
	Timeout #1 by GB at 01:40.									
3-10-DET 17	(1:40) (Shotgun) A.Rodgers p	ass incomp	olete sł	nort lef	t to A.	Jones	s.			
4-10-DET 17	(1:36) M.Crosby 35 yard fiel	d goal is C	GOOD	, Cent	er-H.	Brad	ley, Holder-J.S	cott.		
	DET	14 GB 34,	12 pl	ays, 69	) yard	s, 1 p	enalty, 6:01 d	rive, 13:28 el	apsed	
M.Crosby kicks 65 ya	rds from GB 35 to end zone, To	ouchback.								
Detroit Lions at 1:32	1									
1-10-DET 25	(1:32) (Shotgun) M.Stafford p	ass short r	ight to	D.Swi	ift to E	DET 3	3 for 8 yards (J	.Alexander).		
2-2-DET 33	(1:04) D.Swift left tackle to D	ET 35 for	2 yard	s (Z.Sr	nith).					R15
1-10-DET 35	(:30) (Shotgun) M.Stafford pa	ss short lef	ft to Q.	Cephu	is to D	ET 4	4 for 9 yards (R	.Greene).		
2-1-DET 44	(:11) (Shotgun) M.Stafford pa	ss short mi	iddle to	D.Sw	vift to	GB 3	9 for 17 yards (	C.Kirksey; D	.Savage).	P16
END OF QUARTER	L Contraction of the second seco	Time	F	irst Do	owns		Effici	encies		
	Score	Poss	R	Р	х	Т	3 Down	4 Down		
Detroit Lions	14	4:15	1	1	0	2	0/2	0/0		
Green Bay Packers	34	10:45	4	3	1	8	1/3	0/0		

Detroit Lions vs Green Bay Packers at Lambeau Field

	Detroit Lions vs Green Bay Packers at Lambeau Field	
Play By Play	Fourth Quarter	9/20/2020
Detroit Lions conti	nued.	
1-10-GB 39	(15:00) (Shotgun) M.Stafford pass short left to D.Amendola to GB 31 for 8 yards (C.Kirksey).	
2-2-GB 31	(14:36) D.Swift up the middle to GB 30 for 1 yard (C.Sullivan).	
3-1-GB 30	(13:50) M.Nelson reported in as eligible. A.Peterson up the middle to GB 24 for 6 yards (K.Barnes; A.Amos).	R17
1-10-GB 24	(13:06) (Shotgun) M.Stafford pass deep right to M.Hall for 24 yards, TOUCHDOWN.	P18
	M.Prater extra point is GOOD, Center-D.Muhlbach, Holder-J.Fox.	
	DET 21 GB 34, 8 plays, 75 yards, 3:32 drive, 2:00 elapsed	
J.Fox kicks 58 yard	ls from DET 35 to GB 7. T.Ervin to GB 26 for 19 yards (T.Johnson; R.Ragland).	
Green Bay Packer	s at 13:00, (1st play from scrimmage 12:55)	
1-10-GB 26	(12:55) A.Jones left tackle to GB 30 for 4 yards (J.Tavai).	
2-6-GB 30	(12:09) (Shotgun) A.Rodgers pass short left to M.Lewis to GB 38 for 8 yards (A.Oruwariye).	
	PENALTY on GB, Illegal Shift, 5 yards, enforced at GB 30 - No Play.	
2-11-GB 25	(11:45) (Shotgun) A.Jones left guard to GB 32 for 7 yards (K.Strong).	
3-4-GB 32	(11:01) (No Huddle, Shotgun) A.Rodgers pass deep right to M.Valdes-Scantling ran ob at DET 27 for 41 yards [J.Davis].	P23
1-10-DET 27	(10:08) A.Jones up the middle to DET 26 for 1 yard (J.Okudah).	
2-9-DET 26	(9:24) (Shotgun) J.Williams right guard to DET 23 for 3 yards (R.Okwara).	
3-6-DET 23	(8:41) (Shotgun) A.Rodgers pass short left to A.Jones ran ob at DET 14 for 9 yards (W.Harris).	P24
1-10-DET 14	(8:05) (Shotgun) A.Jones left tackle for 14 yards, TOUCHDOWN.	R25
	TWO-POINT CONVERSION ATTEMPT. J.Williams rushes up the middle. ATTEMPT SUCCEEDS.	
	DET 21 GB 42, 7 plays, 74 yards, 5:01 drive, 7:01 elapsed	
M.Crosby kicks 69	yards from GB 35 to DET -4. J.Agnew to DET 23 for 27 yards (V.Scott).	
Detroit Lions at 7	59, (1st play from scrimmage 7:53)	
1-10-DET 23	(7:53) (Shotgun) M.Stafford pass incomplete short middle [W.Redmond].	
	PENALTY on DET-M.Stafford, Intentional Grounding, 10 yards, enforced at DET 23.	
2-20-DET 13	(7:45) (Shotgun) M.Stafford sacked at DET 3 for -10 yards (R.Gary).	
3-30-DET 3	(7:04) (Shotgun) D.Swift up the middle to DET 3 for no gain (P.Smith).	
4-30-DET 3	(6:23) J.Fox punts 67 yards to GB 30, Center-D.Muhlbach. J.Jackson to GB 36 for 6 yards (Ch.Jones).	
Green Bay Packer		
1-10-GB 36	(6:14) A.Dillon right tackle to GB 39 for 3 yards (D.Hand; D.Shelton).	
2-7-GB 39	(5:26) A.Dillon up the middle to GB 42 for 3 yards (R.Ragland; J.Collins).	
	Timeout #2 by GB at 04:40.	
3-4-GB 42	(4:40) (Shotgun) A.Rodgers pass short middle to A.Rodgers to GB 36 for -6 yards (J.Collins).	
	Timeout #1 by DET at 04:30.	
4-10-GB 36	(4:30) J.Scott punts 54 yards to DET 10, Center-H.Bradley, out of bounds.	
Detroit Lions at 4		
1-10-DET 10	(4:21) (Shotgun) M.Stafford pass deep middle to Q.Cephus to DET 46 for 36 yards (V.Scott).	P19
1-10-DET 46	(3:55) (No Huddle, Shotgun) M.Stafford pass incomplete short middle to D.Amendola (W.Redmond).	
2-10-DET 46	(3:51) (Shotgun) M.Stafford sacked at DET 45 for -1 yards (V.Scott).	
3-11-DET 45	(3:08) (Shotgun) M.Stafford sacked at DET 40 for -5 yards (sack split by R.Gary and P.Smith).	
4-16-DET 40	(2:21) (No Huddle, Shotgun) M.Stafford pass incomplete deep left to T.Johnson (J.Jackson).	
Green Bay Packer		
1-10-DET 40	(2:13) A.Dillon left tackle to DET 41 for -1 yards (R.Okwara, D.Shelton).	
Two-Minute Warni	-	
2-11-DET 41	(2:00) A.Dillon right tackle to DET 41 for no gain (J.Tavai; T.Walker).	
	Timeout #2 by DET at 01:54.	
3-11-DET 41	(1:54) A.Dillon right tackle to DET 29 for 12 yards (R.Okwara).	R26
1-10-DET 29	(1:08) T.Boyle kneels to DET 30 for -1 yards.	
2-11-DET 30	(:35) T.Boyle kneels to DET 30 for no gain.	

		Detroit Lions vs Green Bay Packers at Lambeau Field								
END OF QUARTER		Time	F	First Downs			Efficiencies			
	Score	Poss	R	Р	х	Т	3 Down	4 Down		
Detroit Lions	21	5:53	1	2	0	3	1/3	0/1		
Green Bay Packers	42	9:07	2	2	0	4	3/4	0/0		

## **Miscellaneous Statistics Report**

#### **Detroit Lions vs Green Bay Packers** 9/20/2020 at Lambeau Field

			9/20/2020 at Lambeau Field
Ten Lo	ngest	Plays for Detro	<u>bit Lions</u>
Yards	Qtr	Play Start	Play Description
36	4	1-10-DET 10	(4:21) (Shotgun) M.Stafford pass deep middle to Q.Cephus to DET 46 for 36 yards (V.Scott).
29	1	2-5-DET 30	(14:29) M.Stafford pass short left to T.Hockenson to GB 41 for 29 yards (K.Barnes).
25	1	2-9-GB 34	(1:24) (Shotgun) A.Peterson right end pushed ob at GB 9 for 25 yards (C.Kirksey).
24	4	1-10-GB 24	(13:06) (Shotgun) M.Stafford pass deep right to M.Hall for 24 yards, TOUCHDOWN.
19	2	1-10-DET 37	(:07) (Shotgun) M.Stafford pass short middle to T.Hockenson to GB 44 for 19 yards (D.Savage).
17	3	2-1-DET 44	(:11) (Shotgun) M.Stafford pass short middle to D.Swift to GB 39 for 17 yards (C.Kirksey; D.Savage).
14	1	2-10-GB 49	(2:39) (Shotgun) M.Stafford pass short middle to D.Swift to GB 35 for 14 yards (C.Kirksey).
13	2	3-10-DET 37	(8:13) (Shotgun) M.Stafford pass short left to D.Amendola to 50 for 13 yards (D.Savage).
12	2	1-10-DET 25	(:14) (Shotgun) M.Stafford pass short right to D.Swift to DET 37 for 12 yards (C.Kirksey).
10	2	3-25-DET 35	(7:05) (Shotgun) M.Stafford pass short left to T.Hockenson to DET 45 for 10 yards (C.Kirksey).
Ten Lo	ngest	Plays for Gree	n Bay Packers
Yards	Qtr	Play Start	Play Description
Yards 75	•	Play Start 1-10-GB 25	Play Description (15:00) (Shotgun) A.Jones up the middle for 75 yards, TOUCHDOWN.
	3	•	
75	3	1-10-GB 25	(15:00) (Shotgun) A.Jones up the middle for 75 yards, TOUCHDOWN.
75 41	3 4 3	1-10-GB 25 3-4-GB 32	(15:00) (Shotgun) A.Jones up the middle for 75 yards, TOUCHDOWN. (11:01) (No Huddle, Shotgun) A.Rodgers pass deep right to M.Valdes-Scantling ran ob at DET 27 for 41 yards [J.Davis].
75 41 30	3 4 3 3	1-10-GB 25 3-4-GB 32 2-15-GB 34	<ul> <li>(15:00) (Shotgun) A.Jones up the middle for 75 yards, TOUCHDOWN.</li> <li>(11:01) (No Huddle, Shotgun) A.Rodgers pass deep right to M.Valdes-Scantling ran ob at DET 27 for 41 yards [J.Davis].</li> <li>(11:58) (Shotgun) A.Rodgers pass deep right to A.Jones to DET 36 for 30 yards (D.Roberts).</li> </ul>
75 41 30 25	3 4 3 3 2	1-10-GB 25 3-4-GB 32 2-15-GB 34 3-2-GB 33	<ul> <li>(15:00) (Shotgun) A.Jones up the middle for 75 yards, TOUCHDOWN.</li> <li>(11:01) (No Huddle, Shotgun) A.Rodgers pass deep right to M.Valdes-Scantling ran ob at DET 27 for 41 yards [J.Davis].</li> <li>(11:58) (Shotgun) A.Rodgers pass deep right to A.Jones to DET 36 for 30 yards (D.Roberts).</li> <li>(5:25) (Shotgun) A.Rodgers pass short right to A.Lazard pushed ob at DET 42 for 25 yards (D.Harmon).</li> </ul>
75 41 30 25 23	3 4 3 3 2 2	1-10-GB 25 3-4-GB 32 2-15-GB 34 3-2-GB 33 1-10-DET 47	<ul> <li>(15:00) (Shotgun) A.Jones up the middle for 75 yards, TOUCHDOWN.</li> <li>(11:01) (No Huddle, Shotgun) A.Rodgers pass deep right to M.Valdes-Scantling ran ob at DET 27 for 41 yards [J.Davis].</li> <li>(11:58) (Shotgun) A.Rodgers pass deep right to A.Jones to DET 36 for 30 yards (D.Roberts).</li> <li>(5:25) (Shotgun) A.Rodgers pass short right to A.Lazard pushed ob at DET 42 for 25 yards (D.Harmon).</li> <li>(:54) (Shotgun) A.Rodgers pass short middle to D.Adams to DET 39 for 8 yards (W.Harris).</li> </ul>
75 41 30 25 23 22	3 4 3 2 2 3	1-10-GB 25 3-4-GB 32 2-15-GB 34 3-2-GB 33 1-10-DET 47 2-5-GB 39	<ul> <li>(15:00) (Shotgun) A.Jones up the middle for 75 yards, TOUCHDOWN.</li> <li>(11:01) (No Huddle, Shotgun) A.Rodgers pass deep right to M.Valdes-Scantling ran ob at DET 27 for 41 yards [J.Davis].</li> <li>(11:58) (Shotgun) A.Rodgers pass deep right to A.Jones to DET 36 for 30 yards (D.Roberts).</li> <li>(5:25) (Shotgun) A.Rodgers pass short right to A.Lazard pushed ob at DET 42 for 25 yards (D.Harmon).</li> <li>(:54) (Shotgun) A.Rodgers pass short middle to D.Adams to DET 39 for 8 yards (W.Harris).</li> <li>(14:10) (Shotgun) A.Rodgers pass short right to A.Jones to DET 39 for 22 yards (J.Collins).</li> </ul>
75 41 30 25 23 22 18	3 4 3 2 2 3 2	1-10-GB 25 3-4-GB 32 2-15-GB 34 3-2-GB 33 1-10-DET 47 2-5-GB 39 1-10-GB 21	<ul> <li>(15:00) (Shotgun) A.Jones up the middle for 75 yards, TOUCHDOWN.</li> <li>(11:01) (No Huddle, Shotgun) A.Rodgers pass deep right to M.Valdes-Scantling ran ob at DET 27 for 41 yards [J.Davis].</li> <li>(11:58) (Shotgun) A.Rodgers pass deep right to A.Jones to DET 36 for 30 yards (D.Roberts).</li> <li>(52:5) (Shotgun) A.Rodgers pass short right to A.Lazard pushed ob at DET 42 for 25 yards (D.Harmon).</li> <li>(:54) (Shotgun) A.Rodgers pass short right to D.Adams to DET 39 for 8 yards (W.Harris).</li> <li>(14:10) (Shotgun) A.Rodgers pass short right to A.Jones to DET 39 for 22 yards (J.Collins).</li> <li>(13:09) J.Williams left guard to GB 39 for 18 yards (T.Walker, D.Harmon).</li> </ul>

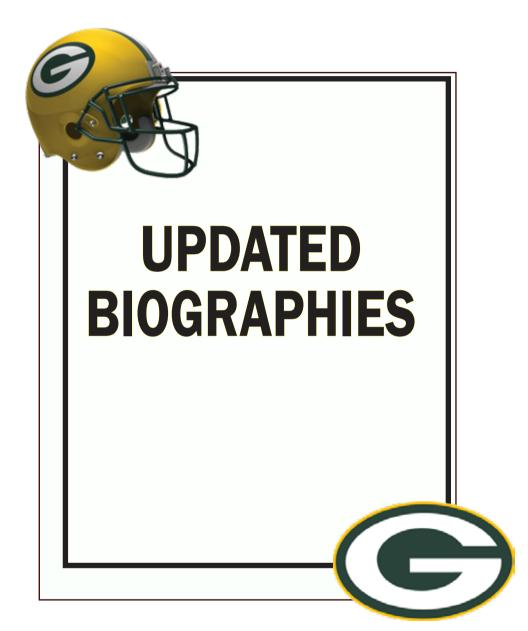
Toucho		ring Information Detroit Lions				o	ffense 3	Defe	ense 0	Special	Teams 0					
HOME		Green Bay Packers					4		1		0					
Player	Scoring I	nformation														
Club	Player		TD	Rush TD	Rec K TD	O TD	Punt In TD	t TD	Fum TD	Misc TD	FG	XP	2Pt Rush	2Pt Rec	Sfty	Points
DET	K.Johnson		0	1	0	0	0	0	0	0	0	0	0	0	0	6
DET	M.Jones		0	0	1	0	0	0	0	0	0	0	0	0	0	6
DET	M.Hall		0	0	1	0	0	0	0	0	0	0	0	0	0	6
DET	M.Prater		0	0	0	0	0	0	0	0	0	3	0	0	0	3
GB .	A.Jones		0	2	1	0	0	0	0	0	0	0	0	0	0	18
GB	M.Crosby		0	0	0	0	0	0	0	0	2	4	0	0	0	10
GB	R.Tonyan		0	0	1	0	0	0	0	0	0	0	0	0	0	6
GB	C.Sullivan		0	0	0	0	0	1	0	0	0	0	0	0	0	6
GB .	J.Williams		0	0	0	0	0	0	0	0	0	0	1	0	0	2
Posses	ssion Deta	il	First	Half			Seco	ond H	alf				Gam	е		
			Visitor	Ho	me		Visito	or	Hom	e		v	<b>isito</b> r	Ho	me	
Largest	: Lead		11		3			0	2	21			11		21	
Drives I	Leading		3		0			0		6			3		6	
Time of	f Possession	n Leading	10:25	(	0:00		0:0	00	19:5	52			10:25	19	:52	
Largest	Deficit		-3		-11		-2	21		0			-21		-11	

Largest Deficit	-3	-11	-21	0	-21	-11
Drives Trailing	1	4	6	0	7	4
Time of Possession Trailing	0:14	14:54	10:08	0:00	10:22	14:54
Times Score Tied Up		0		0		0
Lead Changes		2		0		2

Playtime Percentage Percent of playtime per player on offense, defense and special teams

		Detroit Lion	s	ine per pia	yer on	unense, derense and sp		en Bay Pack	ers		
		Offense	Defense	Special 1	Teams			Offense	Defense	Special	Teams
J Jackson	G	59 100%		4	13%	R Wagner	G	73 100%		6	20%
T Crosby	т	59 100%		4	13%	L Patrick	G	73 100%		6	20%
F Ragnow	С	59 100%		4	13%	E Jenkins	G	73 100%		6	20%
O Aboushi	G	59 100%		4	13%	D Bakhtiari	т	68 93%			
T Decker	т	59 100%				A Rodgers	QB	68 93%			
M Stafford	QB	59 100%				C Linsley	С	65 89%			
M Jones	WR	53 90%				A Lazard	WR	61 84%			
T Hockenson	TE	41 69%				M Valdes-Scantling	WR	46 63%			
Q Cephus	WR	39 66%		8	27%	R Tonyan	TE	44 60%		5	17%
D Amendola	WR	33 56%				D Adams	WR	38 52%			
J James	TE	30 51%		12	40%	A Jones	RB	35 48%			
D Swift	RB	20 34%				M Lewis	TE	33 45%			
K Johnson	RB	19 32%				J Williams	RB	31 42%		11	37%
M Hall	WR	17 29%				T Ervin	RB	28 38%		8	27%
A Peterson	RB	15 25%				J Sternberger	TE	16 22%		16	53%
J Cabinda	LB	12 20%		18	60%	M Taylor	WR	15 21%		15	50%
J Agnew	WR	9 15%		11	37%	J Lovett	QB	11 15%		7	23%
T Johnson	RB	5 8%		12	40%	J Runyan	G	8 11%		6	20%
M Nelson	Т	2 3%		4	13%	A Dillon	RB	7 10%		5	17%
D Harmon	SS		73 100%	8	27%	Y Nijman	т	5 7%		6	20%
A Oruwariye	CB		73 100%		20%	T Boyle	QB	5 7%			
J Okudah	CB		73 100%			C Kirksey	LB		59 100%	5	17%
J Tavai	LB		59 81%		17%	Z Smith	LB		56 95%	4	13%
J Collins	LB		56 77%		23%	P Smith	LB		55 93%	1	3%
W Harris	SS		49 67%		43%	D Savage	SS		54 92%	9	30%
D Roberts	CB		48 66%			A Amos	FS		54 92%	1	3%
C Jones	LB		46 63%		40%	J Alexander	CB		53 90%	1	3%
D Shelton	DT		46 63%		20%	K King	CB		53 90%	1	3%
D Hand	DE		46 63%		20%	D Lowry	DE		44 75%	11	37%
J Davis	LB		46 63%		3%	C Sullivan	CB		43 73%	13	43%
R Okwara	DE		44 60%		43%	K Keke	DE		35 59%	3	10%
T Flowers	DE		43 59%		23%	T Lancaster	NT		33 56%	11	37%
T Walker	FS		39 53%		20%	R Gary	LB		33 56%	1	3%
R Ragland	LB		31 42%		30%	R Greene	FS		21 36%	4	13%
J Penisini	DT DT		18 25% 13 18%			K Barnes	LB		15 25%	11	37%
K Strong M Killebrew	FS		13 18%	26	87%	W Redmond	SS		12 20%	23	77%
				26	87%	M Adams	DE		12 20%	8	27%
J Reeves-Maybin	LB					J Jackson	CB		5 8%	19	63%
E Lee	LB			19 19	63% 63%	V Scott	DB		5 8%		53%
C Moore T McRae	FS CB			19	63% 60%	K Hollman	CB		5 8%		40%
J Fox	Р			18	43%	J Garvin	LB		2 3%		
D Virgin	CB			15	43%	O Burks	LB		_ 5/0	23	77%
D Muhlbach	LS			9	40% 30%	T Summers	LB			23	77%
M Prater	K			9 4		M Crosby	ĸ			14	47%
IN FIGUEI	ĸ			4	13%0						., ,,

K Wiggins	G	4	13% J Scott	Р	9	30%
			H Bradley	LS	9	30%





 $\bigcirc$ 

Ht: 6-1 | Wt: 215 | Born: December 24, 1992 | NFL Games Played/Started: 88/81 | Acquired: D2-14

## AT A GLANCE ...

- » Leads the NFL in receiving TDs (42) and games with at least one TD catch (33) since 2016.
- » Was named to his third consecutive Pro Bowl last season, becoming the first Green Bay WR to be honored for three straight years since Sterling Sharpe (1992-94).
- » Ranked No. 5 in the NFL in receiving yards per game (83.1) in '19, joining Falcons WR Julio Jones and Buccaneers WR Mike Evans as the only players in the league to finish in the top five in the category in both 2018 and 2019.
- » Led the team with a career-high 111 receptions in 2018, the second most in team history behind only Sharpe's 112 in 1993, for a career-hest 1,386 vards (12,5 avg.) and a career-high 13 TDs
- career-best 1,386 yards (12.5 avg.) and a career-high 13 TDs. \* Was the only player in the NFL with 70-plus receptions and 10-plus TD catches each season from 2016-18. Joined Sharpe (1982-94) as the only players in team history to accomplish the feat in three straight seasons.
- » Is one of only three players in team history (WR Don Hutson, 1941-43; Sharpe, 1992-94) to register 10-plus TD catches in three straight seasons (2016-18).
- » Has posted 10 games in his career with 10-plus catches, the most in franchise history (Sharpe and WR Donald Driver, seven each).
- Registered 431 receptions from 2014-19, the second most in franchise history by a player in his first six NFL seasons behind only Sharpe (501).

**2020 SEASON:** Has started both games and leads the team with 17 receptions for 192 yards (11.3 avg.) and two TDs... Ranks No. 3 in the NFL in receptions, with his 17 catches tied for the second most through two games in franchise history (Jordy Nelson, 18 in 2014)... At Minnesota (Sept. 13): Started and played 70 of 78 snaps, matching Don Hutson's single-game franchise record (Nov. 22, 1942) for receptions with 14 catches for 156 yards (11.1 avg.) and two TDs. Became just the fourth NFL player in the last 10 seasons (Will Fuller, Antonio Brown, Wes Welker) to post 14-plus receptions for 150-plus yards (11.4 avg.) and a TD in the first half alone, matching his career high for receptions in a half (nine in the first half wilnnesota in 2019). Further extended his franchise record with his 10th game of 10-plus catches and became the first player in team history to register three games with 13-plus catches (Hutson, two). Became the first player and gainst Minnesota. His first TD came on a 24-yard grab late in the first half, tapping his feet in bounds on the sideline in front of S Anthony Harris...**Vs. Detroit (Sept. 20**): Started, but was limited to just 38 snaps after departing the game in the third quarter due to a hamstring injury. Posted three receptions for 36 yards (12.0 avg.).

#### **REGULAR SEASON COMPARISON: RECEIVING - NEW ORLEANS SAINTS**

DATE OPP	W/L GF	P/GS REC	YDS.	AVG.	TD	LG	TGTS	YAC
10/26/14 GB @ NO	L	S 7	75	10.7	0	16	9	25
10/22/17 GB vs. NO	L	S 2	12	6.0	0	8	5	3
TOTALS	0/2 2	2/2 9	87	9.7	0	16	14	28

#### DAVANTE ADAMS' NFL REGULAR SEASON RECEIVING STATISTICS

						RECEIVING		
DATE	TEAM	GP	GS	NO.	YDS.	AVG.	LG	TD
2014	Packers	16	11	38	446	11.7	45	3
2015	Packers	13	12	50	483	9.7	40	1
2016	Packers	16	15	75	997	13.3	66t	12
2017	Packers	14	14	74	885	12.0	55t	10
2018	Packers	15	15	111	1,386	12.5	57	13
2019	Packers	12	12	83	997	12.0	58	5
2020	Packers	2	2	17	192	11.3	40	2
NFL TO	DTALS	88	81	448	5,386	12.0	66t	46

#### DAVANTE ADAMS' NFL POSTSEASON RECEIVING STATISTICS

						RECEIVING		
DATE	TEAM	GP	GS	NO.	YDS.	AVG.	LG	TD
2014	Packers	2	2	8	124	15.5	46t	1
2015	Packers	1	0	4	48	12.0	20	1
2016	Packers	3	3	16	217	13.6	32	2
2019	Packers	2	2	17	298	17.5	65	2
NFL TO	DTALS	8	7	45	687	15.3	65	6

#### SINGLE-GAME HIGHS: RUSHING/RECEIVING

Receptions	14 at Minnesota Vikings, Sep 13, 2020 13 at Minnesota Vikings, Dec 23, 2019	All-purpose yards	180 vs. Philadelphia Eagles, Sep 26, 2019 166 at Seattle Seahawks, Nov 15, 2018
	1 more at 13.	Miscellaneous Tackles	1 vs. Minnesota Vikings, Sep 15, 2019
Receiving Yards	180 vs. Philadelphia Eagles, Sep 26, 2019		1 vs. Buffalo Bills, Sep 30, 2018
	166 at Seattle Seahawks, Nov 15, 2018		4 more at 1.
Longest Receptions	66t vs. Seattle Seahawks, Dec 11, 2016	Most TDs	2 at Minnesota Vikings, Sep 13, 2020
	58 vs. Philadelphia Eagles, Sep 26, 2019		2 at New York Giants, Dec 01, 2019
Receiving TDs	2 at Minnesota Vikings, Sep 13, 2020		7 more at 2.
	2 at New York Giants, Dec 01, 2019		
	7 more at 2.		

#### SINGLE-GAME HIGHS - POSTSEASON: RUSHING/RECEIVING

Receptions	9 at San Francisco 49ers, Jan 19, 2020 8 vs. Seattle Seahawks, Jan 12, 2020 1 more at 8.	Receiving TDs	2 vs. Seattle Seahawks, Jan 12, 2020 1 at Atlanta Falcons, Jan 22, 2017 3 more at 1.
Receiving Yards	160 vs. Seattle Seahawks, Jan 12, 2020 138 at San Francisco 49ers, Jan 19, 2020	All-purpose yards	160 vs. Seattle Seahawks, Jan 12, 2020 138 at San Francisco 49ers, Jan 19, 2020
Longest Receptions	65 at San Francisco 49ers, Jan 19, 2020 46t vs. Dallas Cowboys, Jan 11, 2015	Most TDs	2 vs. Seattle Seahawks, Jan 12, 2020 1 at Atlanta Falcons, Jan 22, 2017 3 more at 1.

#### **100-YARD RECEIVING GAMES (17): REGULAR SEASON**

DATE	TEAM	NO.	YDS.	AVG.	LG	TD
11/30/14	PATRIOTS	6	121	20.2	45	0
10/20/16	BEARS	13	132	10.2	24	2
11/13/16	at Titans	6	156	26.0	46	0
11/28/16	at Eagles	5	113	22.6	50	2
12/11/16	SEAHAWKS	4	104	26.0	66t	1
11/19/17	RAVENS	8	126	15.8	33	0
10/07/18	at Lions	9	140	15.6	30	1
10/15/18	49ERS	10	132	13.2	38	2
10/28/18	at Rams	5	133	26.6	48	0
11/15/18	at Seahawks	10	166	16.6	57	0
12/16/18	at Bears	8	119	14.9	28	0
09/15/19	VIKINGS	7	106	15.1	39	0
09/26/19	EAGLES	10	180	18.0	58	0
11/10/19	PANTHERS	7	118	16.9	38	0
12/15/19	BEARS	7	103	14.7	34	1
12/23/19	at Vikings	13	116	8.9	18	0
09/13/20	at Vikings	14	156	11.1	40	2

#### **100-YARD RECEIVING GAMES (4): POSTSEASON**

DATE	TEAM	NO.	YDS.	AVG.	LG	TD
01/11/15	COWBOYS	7	117	16.7	46t	1
01/08/17	GIANTS	8	125	15.6	31	1
01/12/20	SEAHAWKS	8	160	20.0	40t	2
01/19/20	at 49ers	9	138	15.3	65	0

			REC	EIVING				RUS	SHING				
DATE OPPONENT	P/S	NO.	YDS.	AVG.	LG	TD	NO.	YDS.	AVG.	LG	TD	W/L	SCORE
09/13 at Vikings	S	14	156	11.1	40	2	0	0	0.0	0	0	W	43-34
09/20 Lions	S	3	36	12.0	17	0	0	0	0.0	0	0	W	42-21
2020 TOTALS	2-2	17	192	11.3	40	2	0	0	0.0	0	0	2-0	

				RECI	IVING				
DATE	OPPONENT	P/S	NO.	YDS.	AVG.	LG	TD	W/L	SCORE
09/05	at Bears	S	4	36	9.0	11	0	W	10-3
09/15	Vikings	S	7	106	15.1	39	0	W	21-16
09/22	Broncos	S	4	56	14.0	22	0	W	27-16
09/26	Eagles	S	10	180	18.0	58	0	L	27-34
10/06	at Cowboys			GAME INAC	TIVE/INJURY			W	34-24
10/14	Lions			GAME INAC	TIVE/INJURY			W	23-22
10/20	Raiders			GAME INAC	TIVE/INJURY			W	42-24
10/27	at Chiefs			GAME INAC	TIVE/INJURY			W	31-24
11/03	at Chargers	S	7	41	5.9	9	0	L	11-26
11/10	Panthers	S	7	118	16.9	38	0	W	24-16
11/24	at 49ers	S	7	43	6.1	14	1	L	8-37
12/01	at Giants	S	6	64	10.7	25	2	W	31-13
12/08	Washington	S	4	41	10.3	15	0	W	20-15
12/15	Bears	S	7	103	14.7	34	1	W	21-13
12/23	at Vikings	S	13	116	8.9	18	0	W	23-10
12/29	at Lions	S	7	93	13.3	33	1	W	23-20
2019 T	OTALS	12-12	83	997	12.0	58	5	13-3	

#### 2019 GAME-BY-GAME POSTSEASON STATISTICS (PACKERS)

			REC	EIVING				
DATE OPPONENT	P/S	NO.	YDS.	AVG.	LG	TD	W/L	SCORE
01/12 Seahawks	S	8	160	20.0	40t	2	W	28-23
01/19 at 49ers	S	9	138	15.3	65	0	L	20-37
2019 TOTALS	2-2	17	298	17.5	65	2	1-1	

#### 2020 GAME-BY-GAME REGULAR SEASON STATISTICS (PACKERS)

		l	KICKOFF	RETURI	NS			P	UNT RET	URNS				
DATE OPPONENT	P/S	RET	YDS	AVG	LG	TD	NO	FC	YDS	AVG	LG	TD	W/L	SCORE
09/13 at Vikings	S	0	0	0.0	0	0	0	0	0	0.0	0	0	W	43-34
09/20 Lions	S	0	0	0.0	0	0	0	0	0	0.0	0	0	W	42-21
2020 TOTALS	2-2	0	0	0.0	0	0	0	0	0	0.0	0	0	2-0	

				KICKOFF	RETUR	NS		PUNT RETURNS							
DATE	OPPONENT	P/S	RET	YDS	AVG	LG	TD	NO	FC	YDS	AVG	LG	TD	W/L	SCORE
09/05	at Bears	S	0	0	0.0	0	0	0	0	0	0.0	0	0	W	10-3
09/15	Vikings	S	0	0	0.0	0	0	0	0	0	0.0	0	0	W	21-16
09/22	Broncos	S	0	0	0.0	0	0	0	0	0	0.0	0	0	W	27-16
09/26	Eagles	S	0	0	0.0	0	0	0	0	0	0.0	0	0	L	27-34
10/06	at Cowboys					GAN	1E INAC	TIVE/IN	IJURY					W	34-24
10/14	Lions					GAN	1e inac	TIVE/IN	IJURY					W	23-22
10/20	Raiders					GAN	1e inac	TIVE/IN	IJURY					W	42-24
10/27	at Chiefs					GAN	1e inac	TIVE/IN	IJURY					W	31-24
11/03	at Chargers	S	0	0	0.0	0	0	0	0	0	0.0	0	0	L	11-26
11/10	Panthers	S	0	0	0.0	0	0	0	0	0	0.0	0	0	W	24-16
11/24	at 49ers	S	0	0	0.0	0	0	0	0	0	0.0	0	0	L	8-37
12/01	at Giants	S	0	0	0.0	0	0	0	0	0	0.0	0	0	W	31-13
12/08	Washington	S	0	0	0.0	0	0	0	0	0	0.0	0	0	W	20-15
12/15	Bears	S	0	0	0.0	0	0	0	0	0	0.0	0	0	W	21-13
12/23	at Vikings	S	0	0	0.0	0	0	0	0	0	0.0	0	0	W	23-10
12/29	at Lions	S	0	0	0.0	0	0	0	0	0	0.0	0	0	W	23-20
2019 T	OTALS	12-12	0	0	0.0	0	0	0	0	0	0.0	0	0	13-3	

# MONTRAVIUS ADAMS 200 DEFENSIVE LINEMAN AUBURN Fourth NFL Season | Fourth Packers Season



Ht: 6-4 | Wt: 304 | Born: July 24, 1995 | NFL Games Played/Started: 38/3 | Acquired: D3-17

### AT A GLANCE ...

- » Has played in 31 regular-season games with three starts over the past three seasons (2018-20) while appearing in both 2019 postseason contests.
- » Played in all 16 games with one start in 2018, posting 26 tackles (17 solo), 1½ sacks, six tackles for a loss, a forced fumble and three quarterback pressures.
- » Earned first-team All-Southeastern Conference honors from The Associated Press as a senior in 2016 after recording 44 tackles (26 solo), 8% tackles for a loss. 4% sacks, a forced fumble, two fumble recoveries (one for a TD) and an interception.
- Was named second-team All-America by AP, the American Football Coaches Association and CBS Sports in 2016. Also was a semifinalist for the Rotary Lombardi Award.
- » Earned third-team AI-SEC honors from AP as a junior in 2015 after posting 44 tackles (16 solo), three tackles for a loss, two sacks and two forced fumbles.
- » As a senior at Dooly County High (Vienna, Ga.), registered 127 tackles, 34 tackles for a loss and seven sacks as he helped lead his team to the Class A state title game.

2020 SEASON: Has played in one game, appearing on defense and special teams...Was inactive (toe) for one contest...At Minnesota (Sept. 13): Inactive (toe)...Ws. Detroit (Sept. 20): Made his first game appearance of the season, recording one assisted tackle while playing 12 snaps on defense and eight snaps on special teams.

#### MONTRAVIUS ADAMS' NFL REGULAR SEASON DEFENSIVE STATISTICS

							TA	CKLE	S			IN	TERC	EPT	ION	S	0.	. FU	MB		_	ST			MI	SC
DATE	TEAM	GP	GS	TK	S	A	TFL	YDS	SK	YDS	QBH	NO	YDS	LG	TD	PD	FF	FR	YDS	ТΚ	S	Α	FF	FR	S	Α
2017	Packers	7	0	5	1	4	0	0	0.0	0.0	1	0	0	0	0	0	0	0	0	0	0	0	0	0	0	0
2018	Packers	16	1	26	17	9	6	3	1.5	3.5	0	0	0	0	0	0	1	0	0	0	0	0	0	0	0	0
2019	Packers	14	2	19	14	5	0	0	0.0	0.0	2	0	0	0	0	3	0	1	0	0	0	0	0	0	0	0
2020	Packers	1	0	1	0	1	0	0	0.0	0.0	0	0	0	0	0	0	0	0	0	0	0	0	0	0	0	0
NFL T	DTALS	38	3	51	32	19	6	3	1.5	3.5	3	0	0	0	0	3	1	1	0	0	0	0	0	0	0	0

#### MONTRAVIUS ADAMS' NFL POSTSEASON DEFENSIVE STATISTICS

											ITERC						MB			ST			MISC		
DATE TEAM	GP	GS	ΤK	S	A	TFL	YDS	SK	YDS	QBH	NO	YDS	LG	TD	PD	FF	FR	YDS	ТΚ	S	А	FF	FR	S	Α
2019 Packer	rs 2	0	0	0	0	0	0	0.0	0.0	1	0	0	0	0	0	0	0	0	0	0	0	0	0	0	0
NFL TOTALS	2	0	0	0	0	0	0	0.0	0.0	1	0	0	0	0	0	0	0	0	0	0	0	0	0	0	0

#### SINGLE-GAME HIGHS: DEFENSIVE

Total Tackles	7 vs. Detroit Lions, Dec 30, 2018 5 at Los Angeles Chargers, Nov 03, 2019
Sacks	1.0 vs. Miami Dolphins, Nov 11, 2018
	0.5 at Chicago Bears, Dec 16, 2018
Passes Defensed	1 vs. Carolina Panthers, Nov 10, 2019 1 at Kansas City Chiefs, Oct 27, 2019 1 more at 1.

Forced Fumbles Fumble Recoveries Tackles For Loss 1 at Chicago Bears, Dec 16, 2018 1 vs. Carolina Panthers, Nov 10, 2019 2 at New York Jets, Dec 23, 2018 2 at Chicago Bears, Dec 16, 2018

					T	ACKL	ES			INT	FERCE	PTI	ONS	0	. FUM	IB	8	T		MIS	C		
DATE	OPPONENT	P/S	TK	s a	SK	YDS	TFL	YDS	QBH	NO	YDS	LG	rd pd	FF	FR Y	DS	TK S A	\ FF	FR	S	A	W/L	SCORE
09/13	at Vikings								-				E/INJU									W	43-34
09/20	Lions	Р	1	01	0.0	0.0	0	0	0	0	0	0	0 0	) ( C	0	0	000	0 (	0	0	0	W	42-21
2020 T	OTALS	1-0	1	01	0.0	0.0	0	0	0	0	0	0	0 0		0	0	000	) ()	0	0	0	2-0	

					T/	ACKL	ES			INT	ERCE	PT	ION	S	0.	FU	MB		ST			MIS	C		
DATE	OPPONENT	P/S	TK	S A	SK	YDS	TFL	YDS	QBH	NO	YDS	LG	TD	PD	FF	FR	YDS	TK S	A	FF I	R	S	A	W/L	SCORE
09/05	at Bears	S	4	22	0.0	0.0	0	0	0	0	0	0	0	0	0	0	0	00	0	0	0	0	0	W	10-3
09/15	Vikings	S	1	10	0.0	0.0	0	0	0	0	0	0	0	0	0	0	0	00	0	0	0	0	0	W	21-16
09/22	Broncos								GA	ME	NAC	TIVE	E/IN	JUI	RY									W	27-16
09/26	Eagles								GA	ME	NAC	TIVE	E/IN	JUI	RY									L	27-34
10/06	at Cowboys	Р	2	20	0.0	0.0	0	0	0	0	0	0	0	0	0	0	0	00	0	0	0	0	0	W	34-24
10/14	Lions	Р	0	00	0.0	0.0	0	0	0	0	0	0	0	1	0	0	0	00	0	0	0	0	0	W	23-22
10/20	Raiders	Р	4	31	0.0	0.0	0	0	0	0	0	0	0	0	0	0	0	00	0	0	0	0	0	W	42-24
10/27	at Chiefs	Р	0	00	0.0	0.0	0	0	0	0	0	0	0	1	0	0	0	00	0	0	0	0	0	W	31-24
11/03	at Chargers	Р	5	50	0.0	0.0	0	0	0	0	0	0	0	0	0	0	0	00	0	0	0	0	0	L	11-26
11/10	Panthers	Р	1	01	0.0	0.0	0	0	1	0	0	0	0	1	0	1	0	00	0	0	0	0	0	W	24-16
11/24	at 49ers	Р	1	01	0.0	0.0	0	0	0	0	0	0	0	0	0	0	0	00	0	0	0	0	0	L	8-37
12/01	at Giants	Р	1	10	0.0	0.0	0	0	0	0	0	0	0	0	0	0	0	00	0	0	0	0	0	W	31-13
12/08	Washington	Р	0	00	0.0	0.0	0	0	0	0	0	0	0	0	0	0	0	00	0	0	0	0	0	W	20-15
12/15	Bears	Р	0	00	0.0	0.0	0	0	1	0	0	0	0	0	0	0	0	00	0	0	0	0	0	W	21-13
12/23	at Vikings	Р	0	00	0.0	0.0	0	0	0	0	0	0	0	0	0	0	0	00	0	0	0	0	0	W	23-10
12/29	at Lions	Р	0	00	0.0	0.0	0	0	0	0	0	0	0	0	0	0	0	00	0	0	0	0	0	W	23-20
2019 T	OTALS	14-2	19	14 5	0.0	0.0	0	0	2	0	0	0	0	3	0	1	0	0 0	0	0	0	0	0	13-3	

		1	ACKI	LES			INT	ERC	EPTI	IONS	3	0. F	UMB		ST		MI	SC		
DATE OPPONENT	P/S	TK S A SK	YDS	TFL '	YDS Q	BH	NO	YDS	LG 1	TD F	D	FF FF	R YDS	TK S	AF	F FR	S	A	W/L	SCORE
01/12 Seahawks		0 0 0 0.0																		
01/19 at 49ers	Р	0 0 0 0.0	0.0	0	0	0	0	0	0	0	0	0 (	) (	00	0	0 0	0	0	L	20-37
2019 TOTALS	2-0	0000.0	0.0	0	0	1	0	0	0	0	0	0	) ()	0 0	0	0 0	0	0	1-1	



Ht: 5-10 | Wt: 196 | Born: February 9, 1997 | NFL Games Played/Started: 31/29 | Acquired: D1-18

#### AT A GLANCE ...

- » Named a Pro Bowl alternate after starting all 16 games and leading the team with a career-hiph 23 passes defensed in 2019. Also started both postseason contests and ranked No. 2 on the team with 13 tackles (10 solo).
- » Was named to the PFWA's All-Rookie team after leading Green Bay with 15 passes defensed in 2018. Became just the second Packers CB to be honored since 1974 (CB Casey Hayward, 2012).
- » Appeared in 13 games with 11 starts as a rookie and ranked No. 2 on the team with 76 tackles (61 solo) while adding a half-sack, three tackles for a loss, an interception and a QB pressure.
- In Week 8 at the Los Angeles Rams, finished with five passes defensed, the most by a Green Bay defender during the 2018 season.
- » Earned second-team All-Atlantic Coast Conference recognition as a sophomore in 2016 after posting a team-high five interceptions (tied for No. 11 in the country) along with a career-best 39 tackles (31 solo) and 14 passes defensed.
- » Posted a 9.9-yard average on 44 punt returns during his collegiate career, highlighted by a 10.5-yard average on 20 returns as a sophomore in 2016 that included a 69-yard touchdown return vs. Florida State (Sept. 17).

2020 SEASON: Started both games and is tied for No. 2 on the team in both tackles (nine) and solo tackles (seven) while also being tied for No. 2 in the NFL with one interception...At Minnesota (Sept. 13): Posted five tackles (four solo, tied for No. 2 on the team), a tackle for a loss, a QB hit, a pass defensed, an interception and a sack for a safety. With Minnesota on their own 4-yard line early in the second quarter, blitzed off the left side and went untouched to sack QB Kirk Cousins for a safety. Became the first Packers DB with a safety since Doug Hart in the 1971 season opener at the New York Giants. According to Sportradar, Alexander and Hart (1971) are the only Packers to register an interception and safety in the same game, dating back to 1948. With 34 seconds left in the first half, picked off Cousins on a deep pass down the right side intended for WR Adam Thielen, Warquez Valdes-Scantling to take 22-7 lead. Became the fifth NFL player to record a sack, interception and a safety in a single game since 2000, joining Rocky Boiman (Week 4, 2003), Calais Campbell (Week 5, 2016), James Harrison (Week 11, 2008) and Adalius Thomas (Week 2, 2006)...Vs. Detroit (Sept. 20); Finished ted for Na Cala

#### JAIRE ALEXANDER'S NFL REGULAR SEASON DEFENSIVE STATISTICS

							TAC	KLES	3			IN	TERC	EPT	'ION	S	0.	FU	MB			ST			MI	SC
DATE	TEAM	GP	GS	TK	S	Α	TFL	YDS	SK	YDS	QBH	NO	YDS	LG	TD	PD	FF	FR	YDS	TK	S	А	FF	FR	S	Α
2018	Packers	13	11	76	61	15	3	27	0.5	3.0	1	1	27	27	0	15	0	0	0	2	2	0	0	2	0	0
2019	Packers	16	16	63	41	22	2	4	0.0	0.0	0	2	37	37	0	23	1	1	0	0	0	0	0	0	0	0
2020	Packers	2	2	9	7	2	1	4	1.0	4.0	1	1	-4	0	0	1	0	0	0	0	0	0	0	0	0	0
NFL T	OTALS	31	29	148	109	39	6	35	1.5	7.0	2	4	60	37	0	39	1	1	0	2	2	0	0	2	0	0

#### JAIRE ALEXANDER'S NFL POSTSEASON DEFENSIVE STATISTICS

						_	T/	ACKLE	S			IN	TERC	EPT	ION	8	0.	FU	MB		_	ST			MI	SC
DATE	TEAM	GP	GS	ΤK	S	Α	TFL	YDS	SK	YDS	QBH	NO	YDS	LG	TD	PD	FF	FR	YDS	ТΚ	S	A	FF	FR	S	A
2019	Packers	2	2	13	10	3	0	0	0.0	0.0	0	0	0	0	0	1	0	0	0	0	0	0	0	0	0	0
NFL TO	DTALS	2	2	13	10	3	0	0	0.0	0.0	0	0	0	0	0	1	0	0	0	0	0	0	0	0	0	0

#### SINGLE-GAME HIGHS: DEFENSIVE

Total Tackles	12 vs. Atlanta Falcons, Dec 09, 2018	Interceptions	1 at Minnesota Vikings, Sep 13, 2020
Sacks	10 vs. Minnesota Vikings, Sep 16, 2018 1.0 at Minnesota Vikings, Sep 13, 2020		1 vs. Chicago Bears, Dec 15, 2019 2 more at 1.
	0.5 vs. Minnesota Vikings, Sep 16, 2018	Interception Return Yards	37 at Dallas Cowboys, Oct 06, 2019
Passes Defensed	5 at Los Angeles Rams, Oct 28, 2018		27 vs. Buffalo Bills, Sep 30, 2018
	4 vs. Minnesota Vikings, Sep 15, 2019	Safeties	1 at Minnesota Vikings, Sep 13, 2020
Forced Fumbles	1 vs. Denver Broncos, Sep 22, 2019	Special Teams Tackles	1 at Washington, Sep 23, 2018
Fumble Recoveries	1 vs. Denver Broncos, Sep 22, 2019		1 vs. Minnesota Vikings, Sep 16, 2018
Tackles For Loss	1 at Minnesota Vikings, Sep 13, 2020	Special Teams Fumble Recoveries	2 vs. Atlanta Falcons, Dec 09, 2018
	1 vs. Chicago Bears, Dec 15, 2019		
	4 more at 1.		

#### SINGLE-GAME HIGHS - POSTSEASON: DEFENSIVE

9 vs. Seattle Seahawks, Jan 12, 2020 4 at San Francisco 49ers, Jan 19, 2020

Passes Defensed 1 vs. Seattle Seahawks, Jan 12, 2020

#### 2020 GAME-BY-GAME REGULAR SEASON STATISTICS (PACKERS)

		T	ACKL	.ES			IN	TERC	EPT	ION	S	0.	FUMB			ST		MIS	SC		
DATE OPPONENT	P/S	TK S A SK	YDS	TFL	YDS	QBH	NO	YDS	LG	TD F	PD	FF	FR YDS	Tł	(S	A FI	F FR	S	Α	W/L	SCORE
09/13 at Vikings		5411.0																			
09/20 Lions	S	4310.0	0.0	0	0	0	0	0	0	0	0	0	0 0	0	0 (	0 (	0 0	0	0	W	42-21
2020 TOTALS	2-2	9721.0	4.0	1	4	1	1	-4	-4	0	1	0	0 0	(	) ()	0 0	0 0	0	0	2-0	

Total Tackles

					T/	ACKLI	ES			INT	ERCI	EPT	ION	S	0.	FUN	ИB		<b>S</b> 1	[		MIS	C		
DATE	OPPONENT	P/S	ТΚ	S	A SK	YDS	TFL	YDS Q	BH	NO	YDS	LG	TD I	PD	FF	FR ۱	(DS	TK	S A	FF I	FR	S	Α	W/L	SCORE
09/05	at Bears	S	6	2	4 0.0	0.0	0	0	0	0	0	0	0	2	0	0	0	0	00	0	0	0	0	W	10-3
09/15	Vikings	S	5	3	2 0.0	0.0	0	0	0	0	0	0	0	4	0	0	0	0	00	0	0	0	0	W	21-16
09/22	Broncos	S	6	6	0 0.0	0.0	0	0	0	0	0	0	0	2	1	1	0	0	00	0	0	0	0	W	27-16
09/26	Eagles	S	2	1	1 0.0	0.0	0	0	0	0	0	0	0	0	0	0	0	0	00	0	0	0	0	L	27-34
10/06	at Cowboys	S	3	2	1 0.0	0.0	0	0	0	1	37	37	0	3	0	0	0	0	00	0	0	0	0	W	34-24
10/14	Lions	S	2	2	0 0.0	0.0	0	0	0	0	0	0	0	2	0	0	0	0	00	0	0	0	0	W	23-22
10/20	Raiders	S	3	1	2 0.0	0.0	0	0	0	0	0	0	0	0	0	0	0	0	00	0	0	0	0	W	42-24
10/27	at Chiefs	S	5	4	1 0.0	0.0	1	1	0	0	0	0	0	1	0	0	0	0	00	0	0	0	0	W	31-24
11/03	at Chargers	S	2	1	1 0.0	0.0	0	0	0	0	0	0	0	1	0	0	0	0	00	0	0	0	0	L	11-26
11/10	Panthers	S	7	5	2 0.0	0.0	0	0	0	0	0	0	0	1	0	0	0	0	00	0	0	0	0	W	24-16
11/24	at 49ers	S	3	0	3 0.0	0.0	0	0	0	0	0	0	0	1	0	0	0	0	00	0	0	0	0	L	8-37
12/01	at Giants	S	2	2	0 0.0	0.0	0	0	0	0	0	0	0	1	0	0	0	0	00	0	0	0	0	W	31-13
12/08	Washington	S	3	1	2 0.0	0.0	0	0	0	0	0	0	0	1	0	0	0	0	00	0	0	0	0	W	20-15
12/15	Bears	S	8	6	2 0.0	0.0	1	3	0	1	0	0	0	2	0	0	0	0	00	0	0	0	0	W	21-13
12/23	at Vikings	S	2	2	0 0.0	0.0	0	0	0	0	0	0	0	1	0	0	0	0	00	0	0	0	0	W	23-10
12/29	at Lions	S	4	3	1 0.0	0.0	0	0	0	0	0	0	0	1	0	0	0	0	00	0	0	0	0	W	23-20
2019 T	OTALS	16-16	63	41	22 0.0	0.0	2	4	0	2	37	37	0	23	1	1	0	0	0 0	0	0	0	0	13-3	

					T/	ACKL	ES.			IN.	TERC	EPT	ION	S	0.	FUM	B	\$T		MI	SC		
DATE OPPONENT	P/S	ΤK	S	S A	SK	YDS	TFL	YDS	QBH	NO	YDS	LG	TD	PD	FF I	RY	DS	TK S A	FF FF	S	A	W/L	SCORE
01/12 Seahawks	S	9	7	2	0.0	0.0	0	0	0	0	0	0	0	1	0	0	0	000	0 0	0	0	W	28-23
01/19 at 49ers	S	4	3	31	0.0	0.0	0	0	0	0	0	0	0	0	0	0	0	000	0 0	0	0	L	20-37
2019 TOTALS	2-2	13	1(	3	0.0	0.0	0	0	0	0	0	0	0	1	0	0	0	000	0 0	0	0	1-1	





Ht: 6-0 | Wt: 214 | Born: April 29, 1993 | NFL Games Played/Started: 78/74 | Acquired: UFA-19 (CHI)

#### AT A GLANCE ...

- » Named an alternate for the Pro Bowl after starting all 16 games and finishing No. 3 on the team with 87 tackles (64 solo) in his first season with the Packers. Also started both postseason contests.
- » Played in 60 games with 56 starts for the Chicago Bears over four seasons (2015-18), recording 305 tackles (244 solo), 17 passes defensed, three interceptions, three forced fumbles, three fumble recoveries, 13 tackles for a loss, two sacks and seven tackles on special teams.
- » Started all 16 games for a Chicago defense that finished No. 1 in the NFL in 2018 in points allowed per game (17.7), yards per play (4.78), takeaways (36) and interceptions (27). Set career highs in passes defensed (eight) and interceptions (two).
- » Appeared in one postseason contest for the Bears, recording six tackles (five solo), two passes defensed and an interception.
   » Named to PFWA's All-Rookie team in 2015 after he became the first
- » Named to PFWA's All-Rookie team in 2015 after he became the first Bears rookie to lead the team in tackles (based on coaches' review) since LB Brian Urlacher in 2000.
- In 49 career games (38 starts) at Penn State, the three-time All-Big Ten honorable mention safety notched 149 tackles, seven interceptions, 19 pass breakups, three sacks and nine tackles for a loss.

2020 SEASON: Started both games and has tallied five tackles (three solo)...At Minnesota (Sept. 13): Posted two tackles (one solo) and joined LB Christian Kirksey as the only Packers to play all 52 defensive snaps...Vs. Detroit (Sept. 20): Saw action on 54 of a possible 59 defensive snaps and recorded two tackles (one solo).

#### **REGULAR SEASON COMPARISON: DEFENSIVE - NEW ORLEANS SAINTS**

									TAC	KLES		Ν	<b>AISC</b>	
DATE OPP	W/L	GP/GS	TOT	SOLO	ASST	SACK	YDS.	INT	TFL	PD	QBH	TD	FF	FR
10/29/17 CHI @ NO	L	S	5	5	0	0.0	0	0	2	0	0	0	1	1
TOTALS	0/1	1/1	5	5	0	0.0	0	0	2	0	0	0	1	1

#### ADRIAN AMOS' NFL REGULAR SEASON DEFENSIVE STATISTICS

				-			TAC		•				TED	) E D T		•	•									
						_	_	KLE	ī —				TERC	_		-	0.	_	MB			ST	_		MI	_
DATE	TEAM	GP	GS	TK	S	A	TFL	YDS	SK	YDS	QBH	NO	YDS	LG	TD	PD	FF	FR	YDS	TK	S	A	FF	FR	S	Α
2015	Bears	16	16	108	78	30	2	8	1.0	7.0	1	0	0	0	0	2	0	0	0	0	0	0	0	0	0	0
2016	Bears	15	14	60	50	10	3	8	0.0	0.0	0	0	0	0	0	5	1	1	21	3	3	0	0	0	0	0
2017	Bears	13	10	66	59	7	6	11	0.0	0.0	0	1	90	90t	1	3	2	1	4	2	2	0	0	0	0	0
2018	Bears	16	16	71	57	14	2	4	1.0	2.0	1	2	27	26	0	9	0	1	15	1	1	0	0	0	0	0
2019	Packers	16	16	87	64	23	6	8	1.0	4.0	1	2	12	9	0	8	0	0	0	3	3	0	0	0	0	0
2020	Packers	2	2	5	3	2	0	0	0.0	0.0	0	0	0	0	0	0	0	0	0	0	0	0	0	0	0	0
NFL T	DTALS	78	74	397	311	86	19	39	3.0	13.0	3	5	129	90t	1	27	3	3	40	9	9	0	0	0	0	0

#### ADRIAN AMOS' NFL POSTSEASON DEFENSIVE STATISTICS

																										_
							T	ACKL	ES			IN	TERC	EPT	10N	S	0.	. FU	MB			ST			MI	SC
DATE	TEAM	GP	GS	ΤK	S	A	TFL	YDS	SK	YDS	QBH	NO	YDS	LG	TD	PD	FF	FR	YDS	ТΚ	S	Α	FF	FR	S	Α
2018	Bears	1	1	6	5	1	0	0	0.0	0.0	0	1	0	0	0	2	0	0	0	0	0	0	0	0	0	0
2019	Packers	2	2	6	3	3	0	0	0.0	0.0	0	0	0	0	0	1	0	0	0	0	0	0	0	0	0	0
NFL T	OTALS	3	3	12	8	4	0	0	0.0	0.0	0	1	0	0	0	3	0	0	0	0	0	0	0	0	0	0

#### SINGLE-GAME HIGHS: DEFENSIVE

Total Tackles	11 at Minnesota Vikings, Dec 31, 2017 11 vs. Detroit Lions, Oct 02, 2016 1 more at 11.	Tackles For Loss	2 vs. Minnesota Vikings, Sep 15, 2019 2 at Minnesota Vikings, Dec 31, 2017 1 more at 2.
Sacks	1.0 vs. Washington, Dec 08, 2019 1.0 at Buffalo Bills, Nov 04, 2018 1 more at 1.0.	Interceptions	1 vs. Washington, Dec 08, 2019 1 at Chicago Bears, Sep 05, 2019 3 more at 1.
Passes Defensed	3 at Buffalo Bills, Nov 04, 2018 2 vs. Washington, Dec 08, 2019 2 more at 2.	Interception Return Yards Special Teams Tackles	90 at Baltimore Ravens, Oct 15, 2017 26 vs. Minnesota Vikings, Nov 18, 2018 2 at Chicago Bears, Sep 05, 2019
Forced Fumbles	1 at Philadelphia Eagles, Nov 26, 2017 1 at New Orleans Saints, Oct 29, 2017 1 more at 1.		1 vs. Minnesota Vikings, Sep 15, 2019 6 more at 1.
Fumble Recoveries	1 vs. Detroit Lions, Nov 11, 2018 1 at New Orleans Saints, Oct 29, 2017 1 more at 1.		

#### SINGLE-GAME HIGHS - POSTSEASON: DEFENSIVE

Total Tackles	6 vs. Philadelphia Eagles, Jan 06, 2019	Interceptions	1 vs. Philadelphia Eagles, Jan 06, 2019
	4 at San Francisco 49ers, Jan 19, 2020		
Passes Defensed	2 vs. Philadelphia Eagles, Jan 06, 2019		
	1 vs. Seattle Seahawks, Jan 12, 2020		

#### 2020 GAME-BY-GAME REGULAR SEASON STATISTICS (PACKERS)

		1					IN.	TERCI	EPT	IONS	(	). Fl	JMB		8	Т		MIS	SC		
DATE OPPONENT	P/S	TK S A SK	YDS	TFL	YDS	QBH	NO	YDS	LG	td Pi	DF	F FR	YDS	TK	S A	\ FF	FR	S	Α	W/L	SCORE
09/13 at Vikings		3210.0																			
09/20 Lions	S	2110.0	0.0	0	0	0	0	0	0	0	0	0 0	0	0	0 0	) ()	0	0	0	W	42-21
2020 TOTALS	2-2	5320.0	0.0	0	0	0	0	0	0	0	0	0 0	0	0	0 0	) ()	0	0	0	2-0	

#### 2019 GAME-BY-GAME REGULAR SEASON STATISTICS (PACKERS)

					T/	CKLI	E <b>S</b>			INT	ERCE	PT	ION	S	0.	FUMB		S1	i		MISC	;	
DATE	OPPONENT	P/S	TK	S	A SK	YDS	TFL	YDS Q	BH	NO	YDS	LG	TD	PD	FF	FR YDS	3 1	K S A	FF I	FR	S A	W/L	SCORE
09/05	at Bears	S	5	3	2 0.0	0.0	0	0	0	1	0	0	0	1	0	0 (	ו	220	0	0	0 (	w	10-3
09/15	Vikings	S	4	4	0 0.0	0.0	2	1	0	0	0	0	0	0	0	0 (	)	110	0	0	0 (	) W	21-16
09/22	Broncos	S	10	7	3 0.0	0.0	0	0	0	0	0	0	0	0	0	0 (	)	000	0	0	0 (	w	27-16
09/26	Eagles	S	7	5	2 0.0	0.0	1	0	0	0	0	0	0	0	0	0 (	)	000	0	0	0 (	) L	27-34
10/06	at Cowboys	S	4	4	0 0.0	0.0	0	0	1	0	0	0	0	0	0	0 (	ן	000	0	0	0 (	w	34-24
10/14	Lions	S	4	2	2 0.0	0.0	0	0	0	0	0	0	0	0	0	0 (	ו	000	0	0	0 (	w	23-22
10/20	Raiders	S	6	5	1 0.0	0.0	0	0	0	0	0	0	0	2	0	0 (	ן	000	0	0	0 (	w	42-24
10/27	at Chiefs	S	7	4	3 0.0	0.0	0	0	0	0	0	0	0	1	0	0 (	ן	000	0	0	0 (	w	31-24
11/03	at Chargers	S	7	7	0 0.0	0.0	0	0	0	0	0	0	0	0	0	0 (	ן	000	0	0	0 (	) L	11-26
11/10	Panthers	S	7	3	4 0.0	0.0	0	0	0	0	0	0	0	1	0	0 (	)	000	0	0	0 (	w	24-16
11/24	at 49ers	S	4	3	1 0.0	0.0	0	0	0	0	0	0	0	0	0	0 (	ן	000	0	0	0 (	) L	8-37
12/01	at Giants	S	6	5	1 0.0	0.0	0	0	0	0	0	0	0	1	0	0 (	ן	000	0	0	0 0	) w	31-13
12/08	Washington	S	7	4	3 1.0	4.0	1	4	0	1	3	3	0	2	0	0 (	ן	000	0	0	0 (	w	20-15
12/15	Bears	S	3	3	0 0.0	0.0	1	1	0	0	9	9	0	0	0	0 (	ן	000	0	0	0 0	) w	21-13
12/23	at Vikings	S	1	1	0 0.0	0.0	0	0	0	0	0	0	0	0	0	0 (	)	000	0	0	0 (	w	23-10
12/29	at Lions	S	5	4	1 0.0	0.0	1	2	0	0	0	0	0	0	0	0 (	)	000	0	0	0 (	w	23-20
2019 T	OTALS	16-16	87	64	23 1.0	4.0	6	8	1	2	12	9	0	8	0	0 (	ןנ	330	0	0	0 (	13-3	3

		Т						TERCI	EPT	ONS	3	0.	FUMB		8	Т		MI	SC		
DATE OPPONENT	P/S	TK S A SK	YDS	TFL	YDS	QBH	NO	YDS	LG '	rd P	D	FF F	R YDS	TK	S A	\ FF	FR	S	Α	W/L	SCORE
01/12 Seahawks		2 1 1 0.0																			
01/19 at 49ers		4 2 2 0.0																			
2019 TOTALS	2-2	6330.0	0.0	0	0	0	0	0	0	0	1	0	0 0	0	0 0	) (	0	0	0	1-1	



 $\bigcirc$ 

Ht: 6-4 | Wt: 310 | Born: September 30, 1991 | NFL Games Played/Started: 108/108 | Acquired: D4a-13

#### AT A GLANCE ...

- » Last name is pronounced bock-tee-R-ee.
- » Earned second-team All-Pro honors from *The Associated Press* in 2019, joining Chiefs T Mitchell Schwartz as the only tackles in the league to earn *AP* All-Pro honors each of the last four seasons.
- » Became just the second Green Bay tackle in team history (Forrest Gregg, 1962-67) to earn AP All-Pro recognition in four-plus consecutive seasons.
- Was selected to his second career Pro Bowl last season (also 2016), his first as an original selection.
   Earned first-team AP All-Pro honors in 2018, the first Packers
- » Earned first-team AP All-Pro honors in 2018, the first Packers offensive tackle to earn first-team recognition since Gregg in 1967.
- » Has started all 108 regular-season games he has appeared in at LT since entering the league in 2013. Has opened all 16 regularseason games in five of his seven seasons in the NFL.
- In 2013, became the first rookie to start every game at LT for Green Bay since the league went to a 16-game schedule in 1978.
   Earned second-team All-Pacific-12 honors from the conference's
- coaches each of his last two seasons (sophomore and junior) at Colorado.

**2020 SEASON:** Has started both games at LT and has helped the Packers rank No. 1 in the NFL in total offense (50.5.0 ypg), rushing offense (20.8 5 ypg), scoring (42.5 ppg), yards per play (7.11 avg.), yards per carry (6.22 avg.) and time of possession (88:01)...Part of a line that has allowed just one sack on the season (tied for No. 1 in the league), tied for the fewest in franchise history in the first two games...At Minnesota (Sept. 24, 2010, and their first game in franchise history with 40-plus points, 500-plus yards, 30-plus first downs and no turnovers. Blocked for OB Aaron Rodgers as he connected on 32 of 44 passes for 364 yards and four TDs with no INTs for a 127.5 rating...Vs. Detroit (Sept. 20): Started at LT and played 68 of 73 snaps, resting the final series (9.3 avg.) as Jones finished with a career-best 236 yards from scrimmage, the third most in a game in franchise history. Part of an offense that racked up 259 yards rushing on 35 attempts (7.4 avg.), the top vardage total by Green Bay since Dec. 28, 2003, vs. Denver (262 yards on 34 carries). Also was part of a line that allowed just one sack of Rodgers on the afternoon.

#### DAVID BAKHTIARI'S NFL REGULAR SEASON STATISTICS

DATE	TEAM	GP	GS
2013	Packers	16	16
2014	Packers	16	16
2015	Packers	14	14
2016	Packers	16	16
2017	Packers	12	12
2018	Packers	16	16
2019	Packers	16	16
2020	Packers	2	2
NFL TO	DTALS	108	108

#### DAVID BAKHTIARI'S NFL POSTSEASON STATISTICS

DATE	TEAM	GP	GS
2013	Packers	1	1
2014	Packers	2	2
2015	Packers	1	1
2016	Packers	3	3
2019	Packers	2	2
NFL TO	DTALS	9	9

OPPONENT	P/S	W/L	S
at Vikings	S	W	4
0 Lions	S	W	4
O TOTALS	2-2	2-0	

2010				
DATE	OPPONENT	P/S	W/L	SCORE
09/05	at Bears	S	W	10-3
09/15	Vikings	S	W	21-16
09/22	Broncos	S	W	27-16
09/26	Eagles	S	L	27-34
10/06	at Cowboys	S	W	34-24
10/14	Lions	S	W	23-22
10/20	Raiders	S	W	42-24
10/27	at Chiefs	S	W	31-24
11/03	at Chargers	S	L	11-26
11/10	Panthers	S	W	24-16
11/24	at 49ers	S	L	8-37
12/01	at Giants	S	W	31-13
12/08	Washington	S	W	20-15
12/15	Bears	S	W	21-13
12/23	at Vikings	S	W	23-10
12/29	at Lions	S	w	23-20
2019 T	OTALS	16-16	13-3	



Ht: 6-2 | Wt: 229 | Born: April 2, 1998 | NFL Games Played/Started: 2/1 | Acquired: FA-20

#### AT A GLANCE ...

- » Leads all undrafted rookies with nine total tackles (five solo) and two tackles for a loss in the 2020 season.
- » Became the first undrafted rookie LB to start a Week 1 contest for the Packers since the 1970 NFL/AFL merger, doing so at Minnesota (Sept. 13, 2020).
- » Played in 43 games with 31 starts in his four seasons at UCLA, recording 212 tackles (139 solo), 21 tackles for a loss, five sacks, a forced fumble, two interceptions and 15 passes defensed.
- » Started all 11 games he played in as a senior in 2019 and recorded 74 tackles (49 solo), 10 tackles for a loss (matched his career high), a career-best four sacks, a forced fumble, an INT and a career-high eight passes defensed.
- » Was presented the Kenneth S. Washington Most Outstanding Senior Award at UCLA's team banquet following the 2019 season.
- Senior Avail a dictor Steam lought on while 2019 Season. Attended Liberty High School in Bakersfield, Calift, where he was a teammate of Packers 0B Jordan Love. Was named to the PrepStar Dream Team and was selected to the Tacoma News-Tribune's Western 100 as a senior.

2020 SEASON: Has appeared in both games with one start and currently leads all NFL undrafted rookies with nine total tackles (five soio) and two tackles for a loss (league stats)...At Minnesota (Sept. 13): Started and appeared on 15 snaps on defense and eight snaps on special teams, becoming the first undrafted rookie LB to start a Week 1 contest for the Packers since the 1970 NFL/AFL merger. Finished the game with six tackles (four solo) and two tackles for a loss while also notching one special teams tackle. Midway through the third quarter, corralled RB Dalvin Cook for a 2-yard loss on a screen pass...Vs. Detroit (Sept. 20): Played on 15 snaps on defense and 11 snaps on special teams, finishing with three tackles (one solo).

#### KRYS BARNES' NFL REGULAR SEASON DEFENSIVE STATISTICS

							Т	ACKL	ES			IN	TERC	EPT	ION	S	0	. FU	MB			<b>S</b> 1			MI	SC
DATE 1	TEAM	GP	GS	TK	S	A	TFL	YDS	SK	YDS	QBH	NO	YDS	LG	TD	PD	FF	FR	YDS	ΤK	S	A	FF	FR	S	Α
2020 F	Packers	2	1	9	5	4	2	3	0.0	0.0	0	0	0	0	0	0	0	0	0	1	1	0	0	0	0	0
NFL TOT	ALS	2	1	9	5	4	2	3	0.0	0.0	0	0	0	0	0	0	0	0	0	1	1	0	0	0	0	0

#### SINGLE-GAME HIGHS: DEFENSIVE

#### Total Tackles 6 at Minnesota Vikings, Sep 13, 2020 3 vs. Detroit Lions, Sep 20, 2020 7 ackles For Loss 2 at Minnesota Vikings, Sep 13, 2020

Special Teams Tackles

1 at Minnesota Vikings, Sep 13, 2020

								IN	TERC	EPT	IONS		0.	FUME	3		S	T		MIS	SC		
DATE OPPONEI	NT P/S	TK S	A SK	YDS	TFL	YDS	QBH	NO	YDS	LG	TD P	D	FF	FR YD	S	TK	S A	FF	FR	S	Α	W/L	SCORE
09/13 at Vikings																							43-34
09/20 Lions	Р	31	2 0.0	0.0	0	0	0	0	0	0	0	0	0	0	0	0	0 0	0	0	0	0	W	42-21
2020 TOTALS	2-1	95	4 0.0	0.0	2	3	0	0	0	0	0	0	0	0	0	1	1 (	0	0	0	0	2-0	



#### AT A GLANCE ...

- » Saw action in three games in 2019, completing 3 of 4 passing attempts (75.0 pct.) for 15 yards and an 80.2 passer rating. Was active but did not play in the other 13 contests.
- » Spent his rookie season in 2018 on the Packers' active roster. Was listed as a gameday inactive for every game with the exception of Week 2 vs. Minnesota (Sept. 16) when he was active but did not play.
- » Signed by Green Bay as an undrafted free agent on May 4, 2018. Started 19 of 36 games played over four seasons at Eastern Kentucky (2017) and Connecticut (2013-15), finishing his career with 3,371 yards and 12 TDs on 334-of-602 passing (55.4 pct.) with 26 interceptions.

2020 SEASON: Has played in both games, taking over at QB for the final series in both contests...At Minnesota (Sept. 13): Took over at QB for the final two snaps of the game (kneel-downs) as the Packers ran out the clock...Vs. Detroit (Sept. 20): Came in at QB for the final series with the Packers leading, 42-21. Handed the ball off to RB AJ Dillon three times and then had two kneeldowns to run out the clock.

TIM BOYLE'S NFL REGULAR SEASON PASSING STATISTICS	

DATE	TEAM	GP	GS	ATT.	CMP.	PCT.	YDS	AVG.	TD	INT.	LG	SK	LST	RATE
2019	Packers	3	0	4	3	75.0	15	3.8	0	0	7	0	0	80.2
2020	Packers	2	0	0	0	0.0	0	0.0	0	0	0	0	0	0.0
TOTAL	S	5	0	4	3	75.0	15	3.8	0	0	7	0	0	80.2

ТІМ	BOYLE'S	NFL RE	GULAR	R SEASON RUSHING STATIST	CS	
DATE	TEAM	NO.	YDS.	AVG.	LG	TD
2019	Packers	5	-7	-1.4	0	0
2020	Packers	4	-3	-0.8	0	0
TOTAL	.S	9	-10	-1.1	0	0

#### TIM BOYLE'S NFL REGULAR SEASON PASSING/RUSHING STATISTICS

					PASSING										RUSHING						
DATE	TEAM	GP	GS	ATT.	CMP.	PCT.	YDS	AVG.	TD	INT.	LG	SK	LST	RATE	NO.	YDS.	AVG.	LG	TD		
2019	Packers	3	0	4	3	75.0	15	3.8	0	0	7	0	0	80.2	5	-7	-1.4	0	0		
2020	Packers	2	0	0	0	0.0	0	0.0	0	0	0	0	0	0.0	4	-3	-0.8	0	0		
TOTAL	S	5	0	4	3	75.0	15	3.8	0	0	7	0	0	80.2	9	-10	-1.1	0	0		

#### SINGLE-GAME HIGHS: QUARTERBACK

Pass Attempts	4 at San Francisco 49ers, Nov 24, 2019
Pass Completions	3 at San Francisco 49ers, Nov 24, 2019
Yards Passing	15 at San Francisco 49ers, Nov 24, 2019

Long Passes	75
Rush Attempts	3

7 at San Francisco 49ers, Nov 24, 2019 5 at San Francisco 49ers, Nov 24, 2019 3 vs. Oakland Raiders, Oct 20, 2019 2 vs. Detroit Lions, Sep 20, 2020 ...2 more at 2.

			PASSING											RUSHI				
DATE OPPOI	ENT P/S	ATT	CMP	YDS	PCT	Y/A	Y/C	TD	INT	LG	SK/YD	RATE	ATT	YDS	LG	TD	W/L	SCORE
09/13 at Vikin	igs P	0	0	0	0.0	0.0	0.0	0	0	0	0/0	0.0	2	-2	-1	0	W	43-34
09/20 Lions	Р	0	0	0	0.0	0.0	0.0	0	0	0	0/0	0.0	2	-1	0	0	W	42-21
2020 TOTALS	2-0	0	0	0	0.0	0.0	0.0	0	0	0	0/0	0.0	4	-3	0	0	2-0	

							PA	SSINC	3	-			ŀ	RUSHI	NG			
DATE	OPPONENT	P/S	ATT	CMP	YDS	PCT	Y/A	Y/C	TD II	NT L	G SK/YD	RATE	ATT	YDS	LG	TD	W/L	SCORE
09/05	at Bears						DID	) NOT	PLAY	(NON	I-INJURY	)					W	10-3
09/15	Vikings						DID	) NOT	PLAY	(NON	I-INJURY	)					W	21-16
09/22	Broncos						DID	) NOT	PLAY	(NON	I-INJURY	)					W	27-16
09/26	Eagles						DID	NOT	PLAY	(NON	I-INJURY	)					L	27-34
10/06	at Cowboys						DID	) NOT	PLAY	(NON	I-INJURY	)					W	34-24
10/14	Lions						DID	NOT	PLAY	(NON	I-INJURY	)					W	23-22
10/20	Raiders	Р	0	0	0	0.0	0.0	0.0	0	0	0 0/0	0.0	3	-3	0	0	W	42-24
10/27	at Chiefs						DID	NOT	PLAY	(NON	I-INJURY	)					W	31-24
11/03	at Chargers						DID	) NOT	PLAY	' (NON	I-INJURY	)					L	11-26
11/10	Panthers						DID	NOT	PLAY	(NON	I-INJURY	)					W	24-16
11/24	at 49ers	Р	4	3	15	75.0	3.8	5.0	0	0 7	0/0	80.2	0	0	0	0	L	8-37
12/01	at Giants	Р	0	0	0	0.0	0.0	0.0	0	0	0 0/0	0.0	2	-4	-1	0	W	31-13
12/08	Washington						DID	NOT	PLAY	(NON	I-INJURY	)					W	20-15
12/15	Bears						DID	NOT	PLAY	(NON	I-INJURY	)					W	21-13
12/23	at Vikings						DID	) NOT	PLAY	(NON	I-INJURY	)					W	23-10
12/29	at Lions						DID	) NOT	PLAY	' (NON	I-INJURY	)					W	23-20
2019 T	OTALS	3-0	4	3	15	75.0	3.8	5.0	0	0 7	0/0	80.2	5	-7	0	0	13-3	

			PASSING											RUSHI	NG			
DATE OPPONENT	P/S	ATT	CMP	YDS	PCT	Y/A	Y/C	TD	INT	LG	SK/YD	RATE	ATT	YDS	LG	TD	W/L	SCORE
01/12 Seahawks						DI	d No	T PL	AY (N	ION-	INJURY)	1					W	28-23
01/19 at 49ers						DI	D NO	T PL	AY (N	ION-	INJURY)						L	20-37
2019 TOTALS	0-0	0	0	0	0.0	0.0	0.0	0	0	0	0/0	0.0	0	0	0	0	1-1	



AT A GLANCE ...

- » Has handled snapping duties in all 34 regular-season games in his first three season (2018-20) while also appearing in two 2019 playoff games.
- » Snapped for K Mason Crosby as he tied the single-season franchise record in 2019 for field-goal percentage (22 of 24, 91.67).
- » As a rookie in 2018, handled snapping duties in all 16 games and had one tackle on special teams.
- Played in 4 career games for Mississippi State, serving as the primary long snapper since Week 2 of the 2015 season. The Bulldogs went to a bowl game all six seasons he was at MSU.
- » Participated in the 2018 East-West Shrine Game.
- » Entered college as a tight end, but suffered two knee injuries in his first two years and moved to long snapper.

2020 SEASON: Has handled snapping duties in both games...At Minnesota (Sept. 13): Handled snapping duties for K Mason Crosby's two field goals (31, 43) and five extra points along with P JK Scott's lone punt (40 yards, gross and net)...Vs. Detroit (Sept. 20): Snapped for Scott as he placed all three of his punts inside the 20 (42.7-yard gross and net average). Also snapped for Crosby's two field goals/four extra points.

HUNT	ER BRADLE	Y'S NFL REGULAR SEASON STATISTICS
DATE 1	EE A BA	CD

DAIL	LAIN	u
2018	Packers	16
2019	Packers	16
2020	Packers	2
NFL TO	TALS	34

#### HUNTER BRADLEY'S NFL POSTSEASON STATISTICS

DATE TEAM	I GP
2019 Packers	ers 2
NFL TOTALS	2

DATE	OPPONENT		W/L	SCORE
09/13	at Vikings	Р	W	43-34
09/20	Lions	Р	W	42-21
2020 T	OTALS	2	2-0	



Ht: 6-3 | Wt: 233 | Born: March 21, 1995 | NFL Games Played/Started: 28/4 | Acquired: D3-18

#### AT A GLANCE ...

- » Has played in 28 games with four stats in his first three seasons (2018-20) while also appearing in two 2019 playoff games. Has posted 19 tackles on special teams since entering the league, the nost on the Packers over that span
- » Was tied for the team lead for special teams tackles in both the 2019 regular season (nine) and postseason (three) and ranked No.
- 20 or the team with 10 tackes on special teams as a rookie in 2018. Played in 45 games with 40 starts in four seasons with the commodores and registered 237 tackles (136 solo), 15½ tackles for a loss, 4½ sacks, five interceptions, 27 passes defensed, two forced fumbles and three fumble recoveries. Played various positions throughout his collegiate career: inside linebacker in 2017, linebacker/safety hybrid in 2016, free safety in 2015 and safety in 2014.
- » Was named to the Butkus Award watch list in 2017 and went on to post career highs in tackles (82), solo tackles (45) and tackles for a loss (seven) in his first season at inside linebacker.
- » Was a candidate for the Senior CLASS Award in 2017, a finalist for the Wooden Citizenship Cup in 2017 and a member of the Allstate-AFCA Good Works Team in 2016, which honored 12 Division I-A football players from across the country for their commitment to community service. Also served as president of the Vanderbilt Student-Athlete Advisory Committee in 2016-17.
- Attended South County High School (Lorton, Va.), where he earned first-team all-state honors and was named the district Defensive Player of the Year as a senior after posting 123 tackles, 17 tackles for a loss, 31/2 sacks, six forced fumbles and three interceptions.

2020 SEASON: Has appeared in both games, contributing on defense and special teams...At Minnesota (Sept. 13): Appeared on three defensive snaps and 18 plays on special teams... Vs. Detroit (Sept. 20): Appeared on 23 plays on special teams.

#### **OREN BURKS' NFL REGULAR SEASON DEFENSIVE STATISTICS**

				-			T/	ACKL	ES			IN	TERC	EPT	ION	S	0	. FU	MB	-		ST			MI	SC
DATE	TEAM	GP	GS	TK	S	А	TFL	YDS	SK	YDS	QBH	NO	YDS	LG	TD	PD	FF	FR	YDS	ΤK	S	Α	FF	FR	S	Α
2018	Packers	14	4	16	13	3	0	0	0.0	0.0	0	0	0	0	0	0	0	0	0	8	6	2	0	0	0	0
2019	Packers	12	0	8	4	4	0	0	0.0	0.0	0	0	0	0	0	0	0	0	0	5	4	1	0	0	0	0
2020	Packers	2	0	0	0	0	0	0	0.0	0.0	0	0	0	0	0	0	0	0	0	0	0	0	0	0	0	0
NFL T	OTALS	28	4	24	17	7	0	0	0.0	0.0	0	0	0	0	0	0	0	0	0	13	10	3	0	0	0	0

#### **OREN BURKS' NFL POSTSEASON DEFENSIVE STATISTICS**

												_													_	
								ACKL					ITERC						MB			ST			MI	SC
DATE	TEAM	GF	e GS	ΤK	S	A	TFL				QBH															
2019	Packers	2	2 0	3	0	3	0	0	0.0	0.0	0	0	0	0	0	0	0	0	0	3	2	1	0	0	0	0
NFL TO	DTALS	2	2 0	3	0	3	0	0	0.0	0.0	0	0	0	0	0	0	0	0	0	3	2	1	0	0	0	0

#### SINGLE-GAME HIGHS: DEFENSIVE

Total Tackles	4 at Detroit Lions, Oct 07, 2018 3 vs. Oakland Raiders, Oct 20, 2019 2 more at 3.	Special Teams Tackles	2 at New York Giants, Dec 01, 2019 2 vs. Miami Dolphins, Nov 11, 2018 1 more at 2.
SINGLE-GA	ME HIGHS - POSTSEASON: DEF	ENSIVE	

#### Total Tackles

3 vs. Seattle Seahawks, Jan 12, 2020

Special Teams Tackles

3 vs. Seattle Seahawks, Jan 12, 2020

					1	ACK	LES			IN	TERC	EPT	ION	S	0.	FU	MB		5	T		MIS	SC		
DATE	OPPONENT	P/S	TK	S A	SK	YDS	TFL	YDS	QBH	NO	YDS	LG	TD	PD	FF	FR	YDS	TK	S I	\ FF	FR	S	Α	W/L	SCORE
09/13	at Vikings	Р	0	00	0.0	0.0	0	0	0	0	0	0	0	0	0	0	0	0	0 (	) (	0 (	0	0	W	43-34
09/20	Lions	Р	0	0 0	0.0	0.0	0	0	0	0	0	0	0	0	0	0	0	0	0 (	) (	0	0	0	W	42-21
2020 T	OTALS	2-0	0	0 0	0.0	0.0	0	0	0	0	0	0	0	0	0	0	0	0	0 0	) (	0	0	0	2-0	

				TACKL	ES		INT	FERCI	PT	ION	S	0.	FUM	B	\$T	•		MIS	C		
DATE	OPPONENT	P/S	TK S A SP	YDS 1	TFL YD	S QBH	NO	YDS	LG	TD F	PD	FF I	FR YI	DS	TK S A	FF F	R	S	A	W/L	SCORE
09/05	at Bears					G	AME	INAC	TIV	E/IN	JU	RY								W	10-3
09/15	Vikings					G	AME	INAC	TIV	E/IN	JU	RY								W	21-16
09/22	Broncos					G	AME	INAC	TIV	E/IN	JU	RY								W	27-16
09/26	Eagles					G	AME	INAC	TIV	E/IN	JU	RY								L	27-34
10/06	at Cowboys	Р	2110.0	0.0	0	0 0	0	0	0	0	0	0	0	0	110	0	0	0	0	W	34-24
10/14	Lions	Р	2110.0	0.0	0	0 0	0	0	0	0	0	0	0	0	000	0	0	0	0	W	23-22
10/20	Raiders	Р	3 1 2 0.0	0.0	0	0 0	0	0	0	0	0	0	0	0	110	0	0	0	0	W	42-24
10/27	at Chiefs	Р	0 0 0 0.0	0.0	0	0 0	0	0	0	0	0	0	0	0	000	0	0	0	0	W	31-24
11/03	at Chargers	Р	0 0 0 0.0	0.0	0	0 0	0	0	0	0	0	0	0	0	000	0	0	0	0	L	11-26
11/10	Panthers	Р	0000.0	0.0	0	0 0	0	0	0	0	0	0	0	0	000	0	0	0	0	W	24-16
11/24	at 49ers	Р	0 0 0 0.0	0.0	0	0 0	0	0	0	0	0	0	0	0	000	0	0	0	0	L	8-37
12/01	at Giants	Р	1100.0	0.0	0	0 0	0	0	0	0	0	0	0	0	211	0	0	0	0	W	31-13
12/08	Washington	Р	0000.0	0.0	0	0 0	0	0	0	0	0	0	0	0	000	0	0	0	0	W	20-15
12/15	Bears	Р	0000.0	0.0	0	0 0	0	0	0	0	0	0	0	0	110	0	0	0	0	W	21-13
12/23	at Vikings	Р	0000.0	0.0	0	0 0	0	0	0	0	0	0	0	0	000	0	0	0	0	W	23-10
12/29	at Lions	Р	0000.0	0.0	0	0 0	0	0	0	0	0	0	0	0	000	0	0	0	0	W	23-20
2019 T	OTALS	12-0	8440.0	0.0	0	0 0	0	0	0	0	0	0	0	0	541	0	0	0	0	13-3	

		Т	ACKL	.ES		INT	TERC	EPT	IONS		0. F	UMB		ST		MIS	C		
DATE OPPONENT	P/S	TK S A SK	YDS '	TFL YI	DS QBH	NO	YDS	LG	TD P	D	FF FF	YDS	TK S	A FI	FR	S	Α	W/L	SCORE
01/12 Seahawks		3030.0																	
01/19 at 49ers	Р	0000.0	0.0	0	0 0	0	0	0	0	0	0 0	) ()	00	0 (	) ()	0	0	L	20-37
2019 TOTALS	2-0	3030.0	0.0	0	0 0	0	0	0	0	0	0 (	) ()	32	1 (	) ()	0	0	1-1	



Ht: 6-3 | Wt: 314 | Born: October 4, 1995 | NFL Games Played/Started: 61/47 | Acquired: D1-16

#### AT A GLANCE ...

- Earned his first trip to the Pro Bowl (injury replacement for Rams DT Aaron Donald) after a 2019 season where he started all 16 games, ranked No. 2 on the team with a career-high 89 tackles (52 solo) and tied his career high with six sacks.
- » Named a Pro Bowl alternate in 2018 after recording a career-high six sacks (No. 2 on the team) and finishing No. 3 on the team with 73 tackles (36 solo) despite missing three games.
- Add (No. 2014) and the second s
- » Played in all 16 games with two starts as a rookie (2016) and became the youngest player to appear in a season opener for the Packers since Arnie Herber (20 years old) in 1930.
- Played in all 39 games in his three seasons at UCLA with 29 starts, opening the final 29 games of his career for the Bruins. Finished with 164 tackles (96 solo), seven sacks and 20% tackles for a loss.
   Earned third-team All-America honors from The Associated Press
- » Earned third-team All-America honors from The Associated Press and first-team All-Pacific-12 recognition from the coaches and media as a junior in 2015.
- » Was named the CIF Eastern Division Defensive Player of the Year as a senior in 2012 at Wilmer Amina Carter High School in Rialto, Calif., where he posted 71 tackles, 11 sacks, five forced fumbles and a fumble recovery.

2020 SEASON: Suffered a groin injury in the season opener and missed Week 2...At Minnesota (Sept. 13): Recorded two tackles (one solo) in 15 defensive snaps before suffering a groin injury that ended his day late in the second quarter...Vs. Detroit (Sept. 20): Inactive (groin).

#### **REGULAR SEASON COMPARISON: DEFENSIVE - NEW ORLEANS SAINTS**

									TAC	KLES		Ν	/IISC	
DATE OPP	W/L	GP/GS	TOT	SOLO	ASST	SACK	YDS.	INT	TFL	PD	QBH	TD	FF	FR
10/22/17 GB vs. NO	L	S	8	2	6	0.0	0	0	0	0	1	0	0	0
TOTALS	0/1	1/1	8	2	6	0.0	0	0	0	0	1	0	0	0

#### KENNY CLARK'S NFL REGULAR SEASON DEFENSIVE STATISTICS

_																		_		_				1	
							IA	CKLE	8			IN	IERC	E۲I	101	S	υ.	FU	MR		_	T			ISC
DATE	TEAM	GP	GS	TK	S	Α	TFL	YDS	SK	YDS	QBH	NO	YDS	LG	TD	PD	FF	FR	YDS	TK	S	۱	F	R	S A
2016	Packers	16	2	33	14	19	1	1	0.0	0.0	2	0	0	0	0	2	0	2	2	0	0	) (	ו	0 (	0 0
2017	Packers	15	15	78	39	39	6	24	4.5	26.5	6	0	0	0	0	1	2	0	0	0	0	) (	ו	0 0	0 0
2018	Packers	13	13	73	46	27	11	48	6.0	43.0	9	0	0	0	0	3	1	2	0	0	0 0	) (	ו	0 (	0 0
2019	Packers	16	16	89	52	37	11	34	6.0	36.5	28	0	0	0	0	0	1	0	0	0	0	) (	ו	0 0	0 0
2020	Packers	1	1	2	1	1	0	0	0.0	0.0	0	0	0	0	0	0	0	0	0	0	0	) (	ו	0 0	0 0
NFL TO	DTALS	61	47	275	152	123	29	107	16.5	106.0	45	0	0	0	0	6	4	4	2	0	0	) (	ונ	0 0	0 0

#### **KENNY CLARK'S NFL POSTSEASON DEFENSIVE STATISTICS**

							T/	ACKLE	S			IN	TERC	EPT	ION	S	0.	FU	MB			ST			MI	SC
DATE	TEAM	GP	GS 1	K	S	A	TFL	YDS	SK	YDS	QBH	NO	YDS	LG	TD	PD	FF	FR	YDS	ТΚ	S	Α	FF	FR	S	Α
2016	Packers	3	0	9	5	4	1	2	0.0	0.0	0	0	0	0	0	0	0	0	0	0	0	0	0	0	0	0
2019	Packers	2	2	7	5	2	1	2	1.0	2.0	3	0	0	0	0	0	0	0	0	0	0	0	0	0	0	0
NFL T	OTALS	5	2	16	10	6	2	4	1.0	2.0	3	0	0	0	0	0	0	0	0	0	0	0	0	0	0	0

#### SINGLE-GAME HIGHS: DEFENSIVE

Total Tackles	10 at Washington, Sep 23, 2018	Forced Fumbles	1 vs. Minnesota Vikings, Sep 15, 2019
	10 at Minnesota Vikings, Oct 15, 2017		1 vs. Buffalo Bills, Sep 30, 2018
Sacks	2.0 vs. Chicago Bears, Dec 15, 2019		2 more at 1.
	2.0 at Los Angeles Rams, Oct 28, 2018	Fumble Recoveries	1 vs. Buffalo Bills, Sep 30, 2018
	1 more at 2.0.		1 vs. Chicago Bears, Sep 09, 2018
Passes Defensed	1 vs. Arizona Cardinals, Dec 02, 2018		2 more at 1.
	1 at Washington, Sep 23, 2018	Tackles For Loss	4 at Los Angeles Rams, Oct 28, 2018
	4 more at 1.		3 vs. Chicago Bears, Dec 15, 2019

#### SINGLE-GAME HIGHS - POSTSEASON: DEFENSIVE

Total Tackles	4 at San Francisco 49ers, Jan 19, 2020
	4 at Dallas Cowboys, Jan 15, 2017
Sacks	1.0 vs. Seattle Seahawks, Jan 12, 2020

Tackles For Loss 1 vs. Seattle Seahawks, Jan 12, 2020 1 at Dallas Cowboys, Jan 15, 2017

#### 2020 GAME-BY-GAME REGULAR SEASON STATISTICS (PACKERS)

					1	ACK	LES			IN	TERC	EPT	ION	S	0.	FU	MB		8	Т		MI	SC		
DATE	OPPONENT	P/S	TK :	S A	SK	YDS	TFL	YDS	QBH	NO	YDS	LG	TD	PD	FF	FR	YDS	TK	S A	\ FF	FR	S	Α	W/L	SCORE
09/13	at Vikings	S	2	11	0.0	0.0	0	0	0	0	0	0	0	0	0	0	0	0	0 0	) (	) ()	0	0	W	43-34
09/20	Lions								G	AME	INA	CTIV	E/II	١JŪ	RY									W	42-21
2020 T	OTALS	1-1	2	11	0.0	0.0	0	0	0	0	0	0	0	0	0	0	0	0	0 0	) (	) ()	0	0	2-0	

#### 2019 GAME-BY-GAME REGULAR SEASON STATISTICS (PACKERS)

					T	ACKLE	ES			INT	TERC	EPT	ION	S	0.	FUM	B		T		Μ	ISC		
DATE	OPPONENT	P/S	TK	S	A SK	YDS	TFL	YDS (	QBH	NO	YDS	LG	TD	PD	FF	FR Y	DS	TK S	A FI	FF	S	A	W/L	SCORE
09/05	at Bears	S	8	3	5 0.5	0.0	1	0	0	0	0	0	0	0	0	0	0	00	) (	) (		0	W	10-3
09/15	Vikings	S	7	4	3 1.0	7.0	1	0	5	0	0	0	0	0	1	0	0	00	) (	) (		0	W	21-16
09/22	Broncos	S	6	3	3 0.0	0.0	0	0	1	0	0	0	0	0	0	0	0	00	) (	) (		0	W	27-16
09/26	Eagles	S	7	3	4 0.0	0.0	1	0	0	0	0	0	0	0	0	0	0	00	) (	) (		0	L	27-34
10/06	at Cowboys	S	3	0	3 0.0	0.0	0	0	5	0	0	0	0	0	0	0	0	00	) (	) (		0	W	34-24
10/14	Lions	S	2	2	0.0 0	0.0	0	0	0	0	0	0	0	0	0	0	0	00	) (	) (		0	W	23-22
10/20	Raiders	S	9	5	4 0.0	0.0	0	0	0	0	0	0	0	0	0	0	0	00	) (	) (		0	W	42-24
10/27	at Chiefs	S	4	3	1 0.0	0.0	0	0	1	0	0	0	0	0	0	0	0	00	) (	) (		0	W	31-24
11/03	at Chargers	S	4	3	1 0.0	0.0	0	0	2	0	0	0	0	0	0	0	0	00	) (	) (		0	L	11-26
11/10	Panthers	S	5	3	2 0.0	0.0	0	0	4	0	0	0	0	0	0	0	0	00	) (	) (		0	W	24-16
11/24	at 49ers	S	3	3	0.0 0	0.0	1	2	1	0	0	0	0	0	0	0	0	00	) (	) (		0	L	8-37
12/01	at Giants	S	6	4	2 0.0	0.0	1	3	2	0	0	0	0	0	0	0	0	00	) (	) (		0	W	31-13
12/08	Washington	S	6	2	4 1.5	14.5	1	9	1	0	0	0	0	0	0	0	0	00	) (	) (		0	W	20-15
12/15	Bears	S	6	6	0 2.0	9.0	3	12	2	0	0	0	0	0	0	0	0	00	) (	) (		0	W	21-13
12/23	at Vikings	S	7	3	4 1.0	6.0	1	6	4	0	0	0	0	0	0	0	0	00	) (	) (		0	W	23-10
12/29	at Lions	S	6	5	1 0.0	0.0	1	2	0	0	0	0	0	0	0	0	0	00	) (	) (		0	W	23-20
2019 T	OTALS	16-16	89	52	37 6.0	36.5	11	34	28	0	0	0	0	0	1	0	0	00	0 (	) (		0	13-3	

			TACK	LES			IN.	TERC	EPT	ION	S	0.	FUMB			ST		MIS	SC		
DATE OPPONENT	P/S	TK S A SI	( YDS	TFL	YDS	QBH	NO	YDS	LG	TD	PD	FF	FR YD	S   1	rk s	A FI	F FR	S	Α	W/L	SCORE
01/12 Seahawks		3211.0																			
01/19 at 49ers	S	4310.0	0.0	0	0	1	0	0	0	0	0	0	0	)	00	0 0	0 (	0	0	L	20-37
2019 TOTALS	2-2	7521.	2.0	1	2	3	0	0	0	0	0	0	0	D	0 0	0 (	) ()	0	0	1-1	

# MASON CROSBY KICKER COLORADO Fourteenth NFL Season | Fourteenth Packer

Ht: 6-1 | Wt: 207 | Born: September 3, 1984 | NFL Games Played/Started: 210/0 | Acquired: D6c-07

## AT A GLANCE ....

- » With 1,596 career points, ranks No. 1 on the all-time franchise scoring list, having surpassed K Ryan Longwell (1,054) in 2015. With 10 points in Week 2 vs. Detroit, moved past Eddie Murray 1,594 career points) into No. 21 in NFL history in scoring
- Is the all-time franchise leader in field goals (333), 50-yard field goals (35) and extra points (597).
- Has not missed a game in his career, playing in 210 straight contests in the regular season, the second-longest streak in franchise history (QB Brett Favre, 255).
- » Has kicked the seven longest field goals in franchise history (58yarder in 2011, two 57-yarders in 2013, 56-yarders in 2010, 2011 and 2015, 55-yarder in 2014).
- Tied a single-season franchise record for FG percentage when he connected on 22 of 24 field goals in 2019 (91.67 percent), matching K Jan Stenerud's mark set in 1981 (22 of 24)
- Registered a franchise-record 10 straight 100-point seasons (2007-16), one of only three players in NFL history to register 100plus points in 10-plus consecutive seasons (Jason Elam, 16, 1993-2008; Adam Vinatieri, 13, 1996-2008). Set a club record with 23 consecutive field goals made (2010-11),
- topping K Chris Jacke's mark of 17 straight in 1993.
- Is the only player in franchise history to record five FGs in a game three times in his career (Week 5 vs. Detroit in 2013, Week 11 at Minnesota in 2015, Week 2 vs. Minnesota in 2018)
- Holds the NFL postseason record for most consecutive FGs made with 23 straight from 2010-16.
- 33 Has scored 143 points during his career in the postseason, No. 1 in team history and No. 5 in NFL playoff annals

# 2020 SEASON: Has played in both games and has converted all 2020 SEASON: Has played in both games and has converted all four field-goal attempts and all nine extra points... Has recorded touchbacks on 13 of 16 kickoffs...Through Week 2, ranks No. 2 in the NFC among kickers with 21 points...At Minnesota (Sept. 13): Connected on both of his field-goal attempts (31, 43) and all five of his extra-point tries. His 11 points tied Detroit K Matt Prater for first among all NFL kickers in Week 1. Posted touchbacks on six of his eight kickoffs...Vs. Detroit (Sept. 20): Was true on two field-goal attempts (43, 35) and four extra points while recording touchbacks on sown of a joint kickoffs. while recording touchbacks on seven of eight kickoffs.

#### **REGULAR SEASON COMPARISON: KICKING - NEW ORLEANS SAINTS**

DATE OPP	W/L	GP/GS	FGA	FGM	PCT	LONG	XPA	XPM	PTS	1-19	20-29	30-39	40-49	50+	KO	TB
10/26/14 GB @ NO	L	Р	3	3	100%	49	2	2	11	0-0	1-1	0-0	0-0	0-0	6	4
10/22/17 GB vs. NO	L	Р	2	1	50%	46	2	2	5	0-0	0-0	0-0	1-1	0-0	4	2
11/24/08 GB @ NO	L	Р	0	0	0%	0	3	3	3	0-0	0-0	0-0	0-0	0-0	5	1
9/8/11 GB vs. NO	W	Р	0	0	0%	0	6	6	6	0-0	0-0	0-0	0-0	0-0	7	4
9/30/12 GB vs. NO	W	Р	0	0	0%	0	4	4	4	0-0	0-0	0-0	0-0	0-0	5	2
TOTALS	2/3	5/0	5	4	80%	49	17	17	29	0-0	1-1	0-0	1-1	0-0	27	13

#### MASON CROSBY'S NFL REGULAR SEASON KICKING STATISTICS DATE TEAM GP FGM FGA PCT XP/ PCT RI K PTS XP 2007 Packers 16 31 39 79.5 53 48 48 100.0 141 1 2008 Packers 16 27 34 79.4 53 46 46 100.0 2 127 2009 Packers 16 27 36 75.0 52 48 49 98.0 0 129 2010 22 28 78.6 56 46 46 100.0 2 Packers 16 112 2011 Packers 28 0 16 24 85 7 58 68 69 98.6 140 2012 0 Packers 16 21 33 63.6 54 50 50 100.0 113 2013 16 33 89.2 42 42 100.0 0 Packers 37 141 3 27 2014 Packers 16 33 81.8 53 55 96.4 134 2015 Packers 16 24 28 85.7 56 36 36 100.0 1 108 2016 Packers 16 26 30 86.7 53 44 47 93.6 1 122 2017 Packers 16 15 19 78.9 50 33 35 94.3 1 78 0 2018 Packers 16 30 37 81.1 53 34 36 94.4 124 2019 16 22 24 91.7 54 40 41 97.6 0 106 Packers 2 0 2020 Packers 4 4 100.0 43 9 9 100.0 21 NFL TOTALS 210 333 410 81.2 58 597 609 98.0 11 1,596

MAS	ON CROS	BY'S N	FL POSTS	EASON	KICKING	STATI	STICS				
DATE	TEAM	GP	FGM	FGA	PCT.	LG	XP	XPA	PCT.	BLK	PTS
2007	Packers	2	2	2	100.0	37	8	8	100.0	0	14
2009	Packers	1	1	2	50.0	20	6	6	100.0	0	9
2010	Packers	4	3	4	75.0	43	16	16	100.0	0	25
2011	Packers	1	2	2	100.0	47	2	2	100.0	0	8
2012	Packers	2	2	2	100.0	31	7	7	100.0	0	13
2013	Packers	1	2	2	100.0	34	2	2	100.0	0	8
2014	Packers	2	7	7	100.0	48	3	3	100.0	0	24
2015	Packers	2	4	4	100.0	43	5	5	100.0	0	17
2016	Packers	3	3	4	75.0	56	10	10	100.0	0	19
2019	Packers	2	0	0	0.0	0	6	6	100.0	0	6
NFL TO	DTALS	20	26	29	89.7	56	65	65	100.0	0	143

MAS	ON CROS	BY'S NFL	REGUL	AR SEAS	ON FIEI	LD-GOAL	ACCURA	CY STAT	ISTICS		
DATE	TEAM	1-19	PCT.	20-29	PCT.	30-39	PCT.	40-49	PCT.	50+	PCT.
2007	Packers	1-1	100.0	8-8	100.0	10-11	90.9	9-14	64.3	3-5	60.0
2008	Packers	1-1	100.0	8-8	100.0	10-13	76.9	5-6	83.3	3-6	50.0
2009	Packers	1-1	100.0	13-13	100.0	7-9	77.8	4-7	57.1	2-6	33.3
2010	Packers	1-1	100.0	7-8	87.5	4-5	80.0	8-10	80.0	2-4	50.0
2011	Packers	1-1	100.0	4-5	80.0	14-14	100.0	3-5	60.0	2-3	66.7
2012	Packers	0-0	0.0	5-5	100.0	5-7	71.4	9-12	75.0	2-9	22.2
2013	Packers	1-1	100.0	13-13	100.0	8-8	100.0	6-8	75.0	5-7	71.4
2014	Packers	0-0	0.0	7-7	100.0	11-12	91.7	5-7	71.4	4-7	57.1
2015	Packers	1-1	100.0	7-7	100.0	4-4	100.0	8-11	72.7	4-5	80.0
2016	Packers	1-1	100.0	6-6	100.0	13-15	86.7	5-6	83.3	1-2	50.0
2017	Packers	0-0	0.0	8-8	100.0	2-4	50.0	4-4	100.0	1-3	33.3
2018	Packers	0-0	0.0	4-4	100.0	10-11	90.9	11-15	73.3	5-7	71.4
2019	Packers	1-1	100.0	2-2	100.0	11-11	100.0	7-8	87.5	1-2	50.0
2020	Packers	0-0	0.0	0-0	0.0	2-2	100.0	2-2	100.0	0-0	0.0
NFL T	DTALS	9-9	100.0	92-94	97.9	111-126	88.1	86-115	74.8	35-66	53.0

MAS	ON CROS	BY'S NFL	POSTSE	ASON F	ELD-GO	AL ACCU	IRACY S	TATISTI	cs		
DATE	TEAM	1-19	PCT.	20-29	PCT.	30-39	PCT.	40-49	PCT.	50+	PCT.
2007	Packers	0-0	0.0	0-0	0.0	2-2	100.0	0-0	0.0	0-0	0.0
2009	Packers	0-0	0.0	1-1	100.0	0-0	0.0	0-0	0.0	0-1	0.0
2010	Packers	0-0	0.0	1-1	100.0	1-1	100.0	1-1	100.0	0-1	0.0
2011	Packers	0-0	0.0	0-0	0.0	1-1	100.0	1-1	100.0	0-0	0.0
2012	Packers	0-0	0.0	1-1	100.0	1-1	100.0	0-0	0.0	0-0	0.0
2013	Packers	0-0	0.0	1-1	100.0	1-1	100.0	0-0	0.0	0-0	0.0
2014	Packers	2-2	100.0	0-0	0.0	1-1	100.0	4-4	100.0	0-0	0.0
2015	Packers	0-0	0.0	2-2	100.0	1-1	100.0	1-1	100.0	0-0	0.0
2016	Packers	0-0	0.0	0-0	0.0	1-1	100.0	0-1	0.0	2-2	100.0
2019	Packers	0-0	0.0	0-0	0.0	0-0	0.0	0-0	0.0	0-0	0.0
NFL TO	DTALS	2-2	100.0	6-6	100.0	9-9	100.0	7-8	87.5	2-4	50.0

#### SINGLE-GAME HIGHS: KICKER

Field Goals Made	5 vs. Minnesota Vikings, Sep 16, 2018 5 at Minnesota Vikings, Nov 22, 2015 1 more at 5.	PAT Attempts	7 vs. Chicago Bears, Nov 09, 2014 7 vs. Tennessee Titans, Dec 23, 2012 1 more at 7.
Field Goal Attempts	6 vs. Minnesota Vikings, Sep 16, 2018 5 at Detroit Lions, Oct 07, 2018 5 more at 5.	Points	17 vs. Minnesota Vikings, Sep 16, 2018 16 at Minnesota Vikings, Nov 22, 2015 2 more at 16.
Longest Field Goals Made	58 at Minnesota Vikings, Oct 23, 2011 57 at Dallas Cowboys, Dec 15, 2013 1 more at 57.	Special Teams Tackles	2 at Dallas Cowboys, Nov 29, 2007 1 at Dallas Cowboys, Oct 06, 2019 23 more at 1.
PATs Made	7 vs. Chicago Bears, Nov 09, 2014 7 vs. Tennessee Titans, Dec 23, 2012 1 more at 7.		

#### SINGLE-GAME HIGHS - POSTSEASON: KICKER

Field Goals Made	5 at Seattle Seahawks, Jan 18, 2015 2 at Dallas Cowboys, Jan 15, 2017 7 more at 2.	PAT Attempts	6 at Atlanta Falcons, Jan 15, 2011 6 at Arizona Cardinals, Jan 10, 2010 1 more at 6.
Field Goal Attempts	5 at Seattle Seahawks, Jan 18, 2015 3 at Atlanta Falcons, Jan 15, 2011	Points	16 at Seattle Seahawks, Jan 18, 2015 12 at Atlanta Falcons, Jan 15, 2011
Longest Field Goals Made	56 at Dallas Cowboys, Jan 15, 2017 48 at Seattle Seahawks, Jan 18, 2015	Special Teams Tackles	1 vs. San Francisco 49ers, Jan 05, 2014 1 vs. Pittsburgh Steelers, Feb 06, 2011
PATs Made	6 at Atlanta Falcons, Jan 15, 2011 6 at Arizona Cardinals, Jan 10, 2010 1 more at 6.		1 more at 1.

#### 2020 GAME-BY-GAME REGULAR SEASON STATISTICS (PACKERS)

			FIELD GO	ALS			EXT	RA POINTS				
DATE OPPONENT		FGM	FGA	PCT	LG	ХР	XPA	PCT	BLK	PTS	W/L	SCORE
09/13 at Vikings	Р	2	2	100.0	43	5	5	100.0	0	11	W	43-34
09/20 Lions	Р	2	2	100.0	43	4	4	100.0	0	10	W	42-21
2020 TOTALS	2	4	4	100.0	43	9	9	100.0	0	21	2-0	

#### 2019 GAME-BY-GAME REGULAR SEASON STATISTICS (PACKERS)

				FIELD GO	ALS			EXT	RA POINTS	;			
DATE	OPPONENT		FGM	FGA	PCT	LG	ХР	XPA	PCT	BLK	PTS	W/L	SCORE
09/05	at Bears	Р	1	1	100.0	39	1	1	100.0	0	4	W	10-3
09/15	Vikings	Р	0	0	0.0	0	3	3	100.0	0	3	W	21-16
09/22	Broncos	Р	2	3	66.7	42	3	3	100.0	0	9	W	27-16
09/26	Eagles	Р	2	2	100.0	31	3	3	100.0	0	9	L	27-34
10/06	at Cowboys	Р	2	2	100.0	38	4	4	100.0	0	10	W	34-24
10/14	Lions	Р	3	3	100.0	48	2	2	100.0	0	11	W	23-22
10/20	Raiders	Р	0	0	0.0	0	6	6	100.0	0	6	W	42-24
10/27	at Chiefs	Р	1	1	100.0	35	4	4	100.0	0	7	W	31-24
11/03	at Chargers	Р	1	1	100.0	54	0	0	0.0	0	3	L	11-26
11/10	Panthers	Р	1	1	100.0	47	3	3	100.0	0	6	W	24-16
11/24	at 49ers	Р	0	0	0.0	0	0	0	0.0	0	0	L	8-37
12/01	at Giants	Р	1	1	100.0	47	4	4	100.0	0	7	W	31-13
12/08	Washington	Р	2	2	100.0	33	2	2	100.0	0	8	W	20-15
12/15	Bears	Р	0	0	0.0	0	3	3	100.0	0	3	W	21-13
12/23	at Vikings	Р	3	3	100.0	42	0	1	0.0	0	9	W	23-10
12/29	at Lions	Р	3	4	75.0	40	2	2	100.0	0	11	W	23-20
2019 T	OTALS	16	22	24	91.7	54	40	41	97.6	0	106	13-3	

			F	IELD GOA	<b>LS</b>			EXT	<b>RA POINTS</b>				
DATE	OPPONENT		FGM	FGA	PCT	LG	ХР	XPA	PCT	BLK	PTS	W/L	SCORE
01/12	Seahawks	Р	0	0	0.0	0	4	4	100.0	0	4	W	28-23
01/19	at 49ers	Р	0	0	0.0	0	2	2	100.0	0	2	L	20-37
2019 T	OTALS	2	0	0	0.0	0	6	6	100.0	0	6	1-1	



Ht: 6-2 | Wt: 238 | Born: February 14, 1997 | NFL Games Played/Started: 1/1 | Acquired: D3-20

#### AT A GLANCE ...

- » Last name is pronounced duh-gwa-rah.
- » Posted 1,117 receiving yards at the University of Cincinnati, joining Brent Celek (1,135 yards) as the only tight ends in school history to post 1,000-plus receiving yards.
- » Registered 92 career receptions, the most in school history by a tight end, with 77 of those catches coming in his final two seasons.
- Earned first-team All-American Athletic Conference honors as a senior in 2019 after leading the Bearcats with 39 receptions for 504 yards (12.9 avg.) and seven TDs.
- His 504 receiving yards in 2019 were the second most in a season by a TE in school annals, trailing only Travis Kelce's 722 yards in 2012.
- Selected by the Packers in the third round (No. 94 overall) of the 2020 NFL Draft, the highest-drafted player out of the University of Cincinnati since Kelce was picked No. 61 overall by Kansas City in 2013.
- » Posted 240 catches for 3,274 yards (13.6 avg.) and 42 TDs at Folsom (Calif.) High School, including 114 receptions for 1,671 yards (14.7 avg.) and 24 TDs as a senior as he earned all-state honors from MaxPreps.

#### **CAREER HIGHLIGHTS**

- Selected by the Packers in the third round (No. 94 overall) of the 2020 NFL Draft, becoming the highest-drafted player from the University of Cincinnati since Chiefs TE Travis Kelce in 2013 (No. 61 overall).
- Became<sup>-</sup>just the fifth player from the University of Cincinnati to be drafted by Green Bay, joining Brandon Underwood (2009), Jay Bachman (1967), Ron Kostelnik (1961) and Fred Redeker (1947).
- » Posted 1,117 receiving yards at the University of Cincinnati,

joining Brent Celek (1,135 yards) as the only tight ends in school history to post 1,000-plus receiving yards. Registered 92 career receptions, the most in school history

- » Registered 92 career receptions, the most in school history by a tight end, with 77 of those catches coming in his final two seasons.
- Appeared in 46 games with 27 starts during his four seasons with the Bearcats and posted 12 TD receptions.
   Earned first-team All-American Athletic Conference honors
- Earned first-team All-American Athletic Conference honors as a senior in 2019 after leading the Bearcats with 39 receptions for 504 yards (12.9 avg.) and seven TDs.
- » His 504 receiving yards in 2019 were the second most in a season by a TE in school annals, trailing only Kelce's 722 yards in 2012.
- As a junior in 2018, earned second-team All-AAC recognition after ranking No. 2 on the Bearcats with 38 catches for 468 yards (12.3 avg.) and five TDs.
- » Posted 240 catches for 3,274 yards (13.6 avg.) and 42 TDs at Folsom (Calif.) High School, including 114 receptions for 1,671 yards (14.7 avg.) and 24 TDs as a senior as he earned all-state honors from MaxPreps.
- Helped his high school post a 30-1 record over his final two seasons, including a CIF Division I state title as a senior in 2014.
- » Earned his bachelor's degree and master's degree in sports administration.

2020 SEASON: Has played in one game and has one reception for 12 yards. ...At Minnesota (Sept. 13): Started and played 24 snaps in his NFL debut as the Packers opened the game with two tight ends. Became just the second rookie Green Bay TE since the 1970 AFL-NFL merger to start in the season opener (Richard Rodgers, 2014). Helped spring WR Allen Lazard for a 19-yard run late in the first quarter, taking out CB Mike Hughes and S Anthony Harris with a block. Posted his first career catch midway through the second quarter when he hauled in a 12-yarder from QB Aaron Rodgers...Vs. Detroit (Sept. 20): Inactive (ankie/shin).

#### JOSIAH DEGUARA'S NFL REGULAR SEASON RUSHING/RECEIVING STATISTICS

					REC	EIVING				RUS	SHING		
DATE	TEAM	GP	GS	NO.	YDS.	AVG.	LG	TD	NO.	YDS.	AVG.	LG	TD
2020	Packers	1	1	1	12	12.0	12	0	0	0	0.0	0	0
NFL T	OTALS	1	1	1	12	12.0	12	0	0	0	0.0	0	0

#### JOSIAH DEGUARA'S NFL REGULAR SEASON RETURN STATISTICS

			KICKOFF	RETURNS					PUNT RETI	JRNS		
DATE	TEAM	RET.	YDS.	AVG.	LG	TD	NO.	FC	YDS.	AVG.	LG	TD
2020	Packers	0	0	0.0	0	0	0	0	0	0.0	0	0
NFL TO	IFL TOTALS 0		0	0.0	0	0	0	0	0	0.0	0	0

#### SINGLE-GAME HIGHS: RUSHING/RECEIVING

Receptions	1 at Minnesota Vikings, Sep 13, 2020	Longest Receptions	12 at Minnesota Vikings, Sep 13, 2020
Receiving Yards	12 at Minnesota Vikings, Sep 13, 2020	All-purpose yards	12 at Minnesota Vikings, Sep 13, 2020

				REC	EIVING				RUS	SHING				
DATE	OPPONENT	P/S	NO.	YDS.	AVG.	LG	TD	NO.	YDS.	AVG.	LG	TD	W/L	SCORE
09/13	at Vikings	S	1	12	12.0	12	0	0	0	0.0	0	0	W	43-34
09/20	Lions					GAME	INACT	IVE/INJUF	ΙY				W	42-21
2020 T	OTALS	1-1	1	12	12.0	12	0	0	0	0.0	0	0	2-0	

		l	KICKOFF RETURNS				-	P	UNT RET	URNS				
DATE OPPONENT	P/S	RET	YDS	AVG	LG	TD	NO	FC	YDS	AVG	LG	TD	W/L	SCORE
09/13 at Vikings	S	0	0 0 0.0 0 0 0 0							0.0	0	0	W	43-34
09/20 Lions												W	42-21	
2020 TOTALS 1-1		0	0	0.0	0	0	0	0	0	0.0	0	0	2-0	



Ht: 6-0 | Wt: 247 | Born: May 2, 1998 | NFL Games Played/Started: 2/0 | Acquired: D2-20

#### AT A GLANCE ...

- » Was a three-time All-ACC first-team selection and finished his career as Boston College's all-time leader in rushing yards (4,238), rushing touchdowns (38) and all-purpose yards (4,618).
- » Registered 14 career 150-yard rushing games, the most by any ACC player over the last 20 seasons (Lamar Jackson, 13; Dalvin Cook, 12).
- » His four career 200-yard rushing games rank No. 4 in ACC history, while his 20 career 100-yard rushing games are tied for No. 7 in ACC annals and No. 2 in BC history.
   » Was one of only two FBS players (Wisconsin RB Jonathan Taylor)
- » Was one of only two FBS players (Wisconsin RB Jonathan Taylor) to finish in the top 15 in the country in rushing yards per game each of the last three seasons (2017-19).
- » Posted 1,000-plus yards rushing in each of his three seasons with the Eagles, becoming the first player in school history to register 1,000-plus yards in each of his first three seasons.
- » Earned third-team All-America recognition from *The Associated Press* in 2019 after setting career highs in rushing attempts (318) and rushing yards (1,685), and tying his career best with 14 rushing Tbs.
- » Attended Lawrence Academy in Groton, Mass., where he was named the 2015 NEPSAC Class B co-Player of the Year after leading his team to the ISL and Wayne Sanborn titles.

#### **CAREER HIGHLIGHTS**

- Selected by the Packers in the second round (No. 62 overall) of the 2020 NFL Draft, becoming the 16th Boston College player drafted by the Packers and the first since NT B.J. Raji was selected with the No. 9 overall pick in the 2009 NFL Draft
- » Became the first Boston College running back to be taken in the first two rounds of the draft since William Green was selected in the first round (No. 16 overall) in the 2002 NFL Draft by the Cleveland Browns.
- Was a three-time All-ACC first-team selection and finished his career as Boston College's all-time leader in rushing yards (4,238), rushing touchdowns (38) and all-purpose

#### yards (4,618).

- Was one of only two FBS players (Wisconsin RB Jonathan Taylor) to finish in the top 15 in the country in rushing yards per game each of the last three seasons (2017-19).
- Posted 1,000-plus yards rushing the cash of the last three seasons (2017-19).
   Posted 1,000-plus yards rushing in each of his three seasons with the Eagles, becoming the first player in school history to register 1,000-plus yards in each of his first three seasons.
- » Registered 14 career 150-yard rushing games, the most by any ACC player over the last 20 seasons (Lamar Jackson, 13; Dalvin Cook, 12).
- Despite playing just three seasons, finished his career ranked No. 4 in ACC history in rushing yards.
   Posted the fourth-best (1,685 yards in 2019) and the fifth-
- Posted the fourth-best (1,685 yards in 2019) and the fifthbest (1,589 in 2017) single-season rushing totals in school history.
- » As a junior in 2019, set career highs in rushing attempts (318) and rushing yards (1,685), and tied his career best with 14 rushing TDs on his way to earning third-team All-America honors from The Associated Press and first-team All-ACC recognition.
- Rushed for 1,108 yards and 10 TDs on 227 carries (4.9 avg.) as a sophomore in 2018 as he earned first-team All-ACC honors.
- Posted 1,589 rushing yards as a true freshman in 2017, the most by a freshman in school history and the second most by a freshman in ACC annals, on his way to being named the ACC Rookie of the Year and the ACC Offensive Rookie of the Year.
- Was named an FWAA Freshman All-American, the first Eagle to be named to the FWAA team since LB Luke Kuechly in 2009. Also earned a spot on the ESPN.com Freshman All-American team.
- » Majored in communications

2020 SEASON: Has appeared in both games and has 31 rushing yards on seven carries (4.4 avg.)...At Minnesota (Sept. 13): Carried the ball two times for 14 yards (7.0 avg.) in his NFL debut, appearing on five plays. First NFL carry came in the second quarter as he picked up 6 yards...Vs. Detroit (Sept. 20): Had 17 rushing yards on five carries (3.4 avg.), including a career-long 12-yard run on Green Bay's final possession.

#### AJ DILLON'S NFL REGULAR SEASON RUSHING/RECEIVING STATISTICS

							REC	EIVING					
DATE	TEAM	GP	GS	NO.	YDS.	AVG.	TD	NO.	YDS.	AVG.	LG	TD	
2020	Packers	2	0	7	31	4.4	12	0	0	0	0.0	0	0
NFL T	NFL TOTALS 2			7	31	4.4	12	0	0	0	0.0	0	0

#### AJ DILLON'S NFL REGULAR SEASON RETURN STATISTICS

			KICKOFF	RETURNS					PUNT RETI	JRNS		
DATE	TEAM	RET.	TD	NO.	FC	YDS.	AVG.	LG	TD			
2020	Packers	0	0	0.0	0	0	0	0	0	0.0	0	0
NFL T	OTALS	0	0.0	0	0	0	0	0	0.0	0	0	

#### SINGLE-GAME HIGHS: RUSHING/RECEIVING

Rush Attempts	5 vs. Detroit Lions, Sep 20, 2020	Longest Runs
Duching Voude	2 at Minnesota Vikings, Sep 13, 2020	
Rushing Yards	17 vs. Detroit Lions, Sep 20, 2020 14 at Minnesota Vikings, Sep 13, 2020	All-purpose yards

12 vs. Detroit Lions, Sep 20, 2020 8 at Minnesota Vikings, Sep 13, 2020 17 vs. Detroit Lions, Sep 20, 2020 14 at Minnesota Vikings, Sep 13, 2020

				RUSHING					REC	EIVING				
DATE	OPPONENT	P/S	NO.	YDS.	AVG.	LG	TD	NO.	YDS.	AVG.	LG	TD	W/L	SCORE
09/13	at Vikings	Р	2	14	7.0	8	0	0	0	0.0	0	0	W	43-34
09/20	Lions	Р	5	17	3.4	12	0	0	0	0.0	0	0	W	42-21
2020 T	OTALS	2-0	7	31	4.4	12	0	0	0	0.0	0	0	2-0	



Ht: 5-10 | Wt: 192 | Born: October 7, 1993 | NFL Games Played/Started: 37/0 | Acquired: W (JAX)-19

#### AT A GLANCE ...

- » Appeared in the final four regular-season games and both postseason contests for the Packers last season after being claimed off waivers from Jacksonville on Dec. 3.
- » Had four punt returns for 51 yards (12.8 avg.) vs. Washington (Dec. 8) in his Green Bay debut, the first time a Packer had four punt returns of 10-plus yards in a game since WR Derrick Mayes posted four at Minnesota on Dec. 1, 1997.
- Before joining the Packers, played in 31 regular-season games with the Houston Texans (2016-18) and the Jacksonville Jaguars (2019).
- » Appeared in 12 games as a rookie for Houston in 2016, finishing No. 3 in the AFC and No. 8 in the NFL with an average of 9.7 yards on punt returns (27 returns for 261 yards).
- » Finished his San Jose State career ranked No. 1 in school history in all-purpose yards (6,146), kickoff return yards (2,374) and kickoff return TDs (three) and No. 2 in rushing yards (2,803).
- » As a senior in 2015, ranked No. 11 in the country with a schoolrecord 1,601 rushing yards and No. 2 in the nation with a schoolrecord 2,637 all-purpose yards.

2020 SEASON: Has appeared in both games and has 38 rushing yards on three carries (12.7 avg.) and two receptions for 10 yards (5.0 avg.)...Has returned two punts for 0 yards and three kickoffs for 52 yards (17.3 avg.)...At Minnesota (Sept. 13): Posted a career-high 38 rushing yards on just three carries (12.7 avg.), highlighted by a career-long 21-yard run early the fourth quarter to the Minnesota 46. Also had a 6-yard reception, a kickoff return or 18 yards and a punt return for zero yards. ...**X. Detroit (Sept. 20)**: Recorded a 4-yard catch and two kickoff returns for 34 yards (17.0 avg.), before departing the game in the fourth quarter (concussion evaluation).

#### TYLER ERVIN'S NFL REGULAR SEASON RUSHING/RECEIVING STATISTICS

					RU	SHING				REC	EIVING		
DATE	TEAM	GP	GS	NO.	YDS.	AVG.	LG	TD	NO.	YDS.	AVG.	LG	TD
2016	Texans	12	0	1	3	3.0	3	0	3	18	6.0	9	0
2017	Texans	4	0	4	12	3.0	6	0	8	38	4.8	7	0
2018	Texans	9	0	0	0	0.0	0	0	3	35	11.7	19	0
2019	Jaguars	6	0	0	0	0.0	0	0	0	0	0.0	0	0
2019	Packers	4	0	1	10	10.0	10	0	2	11	5.5	6	0
2019	TOTAL	10	0	1	10	10.0	10	0	2	11	5.5	6	0
2020	Packers	2	0	3	38	12.7	21	0	2	10	5.0	6	0
NFL T	OTALS	0	9	63	7.0	21	0	18	112	6.2	19	0	

#### TYLER ERVIN'S NFL POSTSEASON RUSHING/RECEIVING STATISTICS

					RUS	SHING				REC	EIVING		
DATE	TEAM	GP	GS	NO.	YDS.	AVG.	LG	TD	NO.	YDS.	AVG.	LG	TD
2016	Texans	2	0	0	0	0.0	0	0	0	0	0.0	0	0
2019	Packers	2	0	2	25	12.5	18	0	1	7	7.0	7	0
NFL T	NFL TOTALS 4			2	25	12.5	18	0	1	7	7.0	7	0

#### **TYLER ERVIN'S NFL REGULAR SEASON RETURN STATISTICS**

			KICKOFI	F RETURNS	5		PUNT RETURNS								
DATE	TEAM	RET.	YDS.	AVG.	LG	TD	NO.	FC	YDS.	AVG.	LG	TD			
2016	Texans	14	263	18.8	33	0	27	23	261	9.7	57	0			
2017	Texans	5	93	18.6	24	0	8	4	60	7.5	21	0			
2018	Texans	10	253	25.3	36	0	21	7	175	8.3	27	0			
2019	Jaguars	5	107	21.4	25	0	5	0	9	1.8	6	0			
2019	Packers	6	160	26.7	45	0	11	10	106	9.6	18	0			
2019	TOTAL	11	267	24.3	45	0	16	10	115	7.2	18	0			
2020	Packers	3	52	17.3	19	0	2	3	0	0.0	0	0			
NFL T	OTALS	43	928	21.6	45	0	74	47	611	8.3	57	0			

#### TYLER ERVIN'S NFL POSTSEASON RETURN STATISTICS

			KICKOF	F RETURNS					PUNT RETI	IRNS		
DATE	TEAM	RET.	YDS.	AVG.	NO.	FC	YDS.	AVG.	LG	TD		
2016	Texans	1	14	14.0	<b>LG</b> 14	<b>TD</b> 0	4	2	23	5.8	16	0
2019	Packers	3	41	13.7	23	0	1	3	6	6.0	6	0
NFL T	NFL TOTALS 4			13.8	23	0	5	5	29	5.8	16	0

#### SINGLE-GAME HIGHS: RUSHING/RECEIVING

Rush Attempts	3 at Minnesota Vikings, Sep 13, 2020 3 vs. Jacksonville Jaguars, Sep 10, 2017	Kickoff Return Yards	156 at New England Patriots, Sep 09, 2018 89 at Detroit Lions, Dec 29, 2019
Rushing Yards	38 at Minnesota Vikings, Sep 13, 2020 10 at Detroit Lions, Dec 29, 2019	Longest Kickoff Return	45 vs. Chicago Bears, Dec 15, 2019 36 at New England Patriots, Sep 09, 2018
Longest Runs	21 at Minnesota Vikings, Sep 13, 2020 12 at Minnesota Vikings, Sep 13, 2020	Fair Catches	5 at New England Patriots, Sep 22, 2016 4 at Minnesota Vikings, Dec 23, 2019
Receptions	4 vs. Jacksonville Jaguars, Sep 10, 2017 3 at Cincinnati Bengals, Sep 14, 2017	Punt Return Yards	2 more at 4. 57 at Jacksonville Jaguars, Nov 13, 2016
Receiving Yards	19 at Jacksonville Jaguars, Oct 21, 2018 18 vs. Jacksonville Jaguars, Sep 10, 2017	Longest Punt Return	51 vs. Washington, Dec 08, 2019 57 at Jacksonville Jaguars, Nov 13, 2016
Longest Receptions	19 at Jacksonville Jaguars, Oct 21, 2018		27 vs. New York Giants, Sep 23, 2018
All-purpose yards	12 at New England Patriots, Sep 09, 2018 188 at New England Patriots, Sep 09, 2018 121 at Detroit Lions, Dec 29, 2019	Punt Returns	4 at Minnesota Vikings, Dec 23, 2019 4 vs. Washington, Dec 08, 2019 4 more at 4.
Kickoff Returns	5 at New England Patriots, Sep 09, 2018 4 at Detroit Lions, Dec 29, 2019	Special Teams Tackles	1 at New England Patriots, Sep 24, 2017 1 at Jacksonville Jaguars, Nov 13, 2016 3 more at 1.

Miscellaneous Tackles 1 at Minnesota Vikings, Dec 23, 2019

#### SINGLE-GAME HIGHS - POSTSEASON: RUSHING/RECEIVING

Rush Attempts Rushing Yards Longest Runs	2 vs. Seattle Seahawks, Jan 12, 2020 25 vs. Seattle Seahawks, Jan 12, 2020 18 vs. Seattle Seahawks, Jan 12, 2020	Kickoff Returns	2 at San Francisco 49ers, Jan 19, 2020 1 vs. Seattle Seahawks, Jan 12, 2020 1 more at 1.
	7 vs. Seattle Seahawks, Jan 12, 2020	Kickoff Return Yards	29 at San Francisco 49ers, Jan 19, 2020
Receptions	1 at San Francisco 49ers, Jan 19, 2020		14 vs. Oakland Raiders, Jan 07, 2017
Receiving Yards	7 at San Francisco 49ers, Jan 19, 2020	Longest Kickoff Return	23 at San Francisco 49ers, Jan 19, 2020
Longest Receptions	7 at San Francisco 49ers, Jan 19, 2020		14 vs. Oakland Raiders, Jan 07, 2017
All-purpose yards	43 vs. Seattle Seahawks, Jan 12, 2020	Fair Catches	2 at San Francisco 49ers, Jan 19, 2020
	37 vs. Oakland Raiders, Jan 07, 2017		1 vs. Seattle Seahawks, Jan 12, 2020 2 more at 1.
		Punt Return Yards	23 vs. Oakland Raiders, Jan 07, 2017
			6 vs. Seattle Seahawks, Jan 12, 2020
		Longest Punt Return	16 vs. Oakland Raiders, Jan 07, 2017
			7 vs. Oakland Raiders, Jan 07, 2017
		Punt Returns	4 vs. Oakland Raiders, Jan 07, 2017
			1 vs. Seattle Seahawks, Jan 12, 2020

#### 2020 GAME-BY-GAME REGULAR SEASON STATISTICS (PACKERS)

			RUSHING					RECEIVING					
DATE OPP	ONENT P/S	NO.	YDS.	AVG.	LG	TD	NO.	YDS.	AVG.	LG	TD	W/L	SCORE
09/13 at Vi	kings P	3	38	12.7	21	0	1	6	6.0	6	0	W	43-34
09/20 Lion	s P	0	0	0.0	0	0	1	4	4.0	4	0	W	42-21
2020 TOTAL	S 2-0	3	38	12.7	21	0	2	10	5.0	6	0	2-0	

			RUSHING					RECEIVING						
DATE	OPPONENT	P/S	NO.	YDS.	AVG.	LG	TD	NO.	YDS.	AVG.	LG	TD	W/L	SCORE
09/08	Chiefs	Р	0	0	0.0	0	0	0	0	0.0	0	0	L	26-40
09/15	at Texans	Р	0	0	0.0	0	0	0	0	0.0	0	0	L	12-13
09/19	Titans	Р	0	0	0.0	0	0	0	0	0.0	0	0	W	20-7
09/29	at Broncos	Р	0	0	0.0	0	0	0	0	0.0	0	0	W	26-24
10/06	at Panthers		INACTIVE									L	27-34	
10/13	Saints		INACTIVE									L	6-13	
10/20	at Bengals	Р	0	0	0.0	0	0	0	0	0.0	0	0	W	27-17
10/27	Jets	Р	0	0	0.0	0	0	0	0	0.0	0	0	W	29-15
11/03	Texans						INACT	IVE					L	3-26
11/17	at Colts		INACTIVE L 13									13-33		
11/24	at Titans		INACTIVE									20-42		
12/01	Buccaneers		NOT ON ROSTER									L	11-28	
12/08	Washington	Р	0	0	0.0	0	0	0	0	0.0	0	0	W	20-15
12/15	Bears	Р	0	0	0.0	0	0	0	0	0.0	0	0	W	21-13
12/23	at Vikings	Р	0	0	0.0	0	0	1	6	6.0	6	0	W	23-10
12/29	at Lions	Р	1	10	10.0	10	0	1	5	5.0	5	0	W	23-20
2019 T	OTALS	10-0	1	10	10.0	10	0	2	11	5.5	6	0	8-8	

			RU	SHING				REC	EIVING				
DATE OPPO	NENT P/S	NO.	YDS.	AVG.	LG	TD	NO.	YDS.	AVG.	LG	TD	W/L	SCORE
01/12 Seaha	wks P	2	25	12.5	18	0	0	0	0.0	0	0	W	28-23
01/19 at 49e	ers P	0	0	0.0	0	0	1	7	7.0	7	0	L	20-37
2019 TOTALS	2-0	2	25	12.5	18	0	1	7	7.0	7	0	1-1	



Ht: 6-4 | Wt: 257 | Born: July 28, 1999 | NFL Games Played/Started: 2/0 | Acquired: D7b-20

# AT A GLANCE ...

- » Was drafted by the Packers with the second of two selections in the seventh round (No. 242 overall), a pick obtained from Baltimore in 2018 in exchange for RB Ty Montgomery
- Appeared in 38 games with 24 starts at defensive end during his three seasons at Miami, recording 106 tackles (46 solo), 29 tackles for a loss, 121/2 sacks, four fumble recoveries, four forced fumbles and five passes defensed.
- » Played in 12 games with 11 starts as a junior in 2019 and posted 37 tackles (21 solo), nine tackles for a loss, five sacks and two forced fumbles.
- » Started all 13 games as a sophomore in 2018 and registered a career-high 60 tackles (20 solo), a career-best 17 tackles for a loss and a career-high 51/2 sacks.
- » Ranked No. 4 in the Atlantic Coast Conference and No. 2 on the team with the 17 tackles for a loss in 2018.
- » As a senior at Lake Worth (Fla.) Community High School, posted a school-record 18 sacks, 97 tackles and 59 tackles for a loss.
- Became just the second defensive player from the University of Miami (Fla.) to be drafted by the Packers, joining LB Bob McDougal (ninth round, 1947).

#### CAREER HIGHLIGHTS

Was drafted by the Packers with the second of two selections in the seventh round (No. 242 overall), a pick obtained from Baltimore in 2018 in exchange for RB Ty

- Montgomery. Became just the second defensive player from the University 22 of Miami (Fla.) to be drafted by the Packers, joining LB Bob
- of Miami (Fla.) to be drafted by the Packers, joining LB Bob McDougal (ninth round, 1947). Appeared in 38 games with 24 starts at defensive end during his three seasons at Miami, recording 106 tackles (46 solo), 29 tackles for a loss, 12½ sacks, four fumble recoveries, four forced fumbles and five passes defensed. Played in 12 games with 11 starts as a junior in 2019 and posted 37 tackles (21 solo), nine tackles for a loss, five sacks and two forced fumbles 33
- sacks and two forced fumbles.
- Started all 13 games as a sophomore in 2018 and registered a career-high 60 tackles (20 solo), a career-best 17 tackles for a loss and a career-high 5½ sacks
- Ranked No. 4 in the Atlantic Coast Conference and No. 2 on the team with the 17 tackles for a loss in 2018.
- Saw action in all 13 games for the Hurricanes as a true freshman in 2017, posting nine tackles (five solo), three tackles for a loss and two sacks.
- As a senior at Lake Worth (Fla.) Community High School, posted a school-record 18 sacks, 97 tackles and 59 tackles for a loss.
- 33 Majored in religious studies.

2020 SEASON: Has played in both contests but has not recorded a statistic...At Minnesota (Sept. 13): Played in first NFL game, seeing action on defense (six snaps) and special teams (two snaps) ... Vs. Detroit (Sept. 20): Saw action for two snaps on defense.

#### JONATHAN GARVIN'S NFL REGULAR SEASON DEFENSIVE STATISTICS

							Т	ACKL	ES			IN	ITERC	EPT	ION	S	0	. FU	MB			ST			MI	SC
DATE	TEAM	GP	GS	ΤK	S	A	TFL	YDS	SK	YDS	QBH	NO	YDS	LG	TD	PD	FF	FR	YDS	TK	S	Α	FF	FR	S	Α
2020	Packers	2	0	0	0	0	0	0	0.0	0.0	0	0	0	0	0	0	0	0	0	0	0	0	0	0	0	0
NFL T	OTALS	2	0	0	0	0	0	0	0.0	0.0	0	0	0	0	0	0	0	0	0	0	0	0	0	0	0	0

		T	ACKI	LES			IN.	TERC	EPT	ION	S	0.	FUM	B		S	T		MIS	C		
DATE OPPONENT	P/S	TK S A SK	YDS	TFL	YDS	QBH	NO	YDS	LG	TD F	PD	FF	FR Y	DS	TK	S A	FF	FR	S	Α	W/L	SCORE
09/13 at Vikings		0 0 0 0.0																				
09/20 Lions	Р	0 0 0 0.0	0.0	0	0	0	0	0	0	0	0	0	0	0	0	0 0	0	0	0	0	W	42-21
2020 TOTALS	2-0	0000.0	0.0	0	0	0	0	0	0	0	0	0	0	0	0	0 0	0	0	0	0	2-0	



 $\mathbf{C}$ 

Ht: 6-5 | Wt: 277 | Born: December 3, 1997 | NFL Games Played/Started: 18/0 | Acquired: D1a-19

# AT A GLANCE ...

- » Leads the team with four pressures in 2020 and ranks No. 2 on the team with 1.5 sacks.
- » Played in all 16 games as a rookie and finished No. 5 on the team with 19 OB pressures. Also registered 30 tackles (14 solo), two sacks, three tackles for a loss, a fumble recovery and seven QB hits.
- » Appeared in both 2019 playoff contests and registered two tackles (both assisted) and a QB pressure.
- » Earned first-team All-Big Ten recognition from the league's coaches as a sophomore and as a junior at the University of Michigan, also earning second-team honors from *The Associated Press* in both of those seasons.
- » Was part of Michigan defenses that ranked in the top five in the country in total defense in all three of his seasons with the Wolverines (No. 2 in 2018, No. 3 in 2017, No. 1 in 2016).
- Was name the 2015 All-USA Defensive Player of the Year by USA Today following his senior season at Paramus Catholic (N.J.) High School and was rated as the top prospect in the nation by Rivals.com, Scout.com and ESPN.

2020 SEASON: Has seen action in both games, registering six tackles (three solo), a team-best four pressures, 1.5 sacks (No. 2 on the team) and a tackle for a loss. Att Minnesota (Sept. 13): Posted two tackles (one solo) and two OB hits while playing 32 snaps on defense and one on special teams. Hit OB Kirk Cousins late in the second quarter and with just under 10 minutes to go in the fourth quarter, with both plays resulting in incompletions...Vs. Detroit (Sept. 20): Played 33 snaps on defense and one on special teams, recording four tackles (two solo), a team-high 1.5 sacks, a tackle for a loss and was tied for the team lead with two OB hits. In the third quarter, pressured OB Matt Stafford on a play that resulted in an interception returned 7 yards for a TD. Sacked Stafford in the fourth quarter to force a third-and-30 the Lions did not convert and Detroit punted on fourth down. With just over three minutes to play in the game, split a sack of Stafford with LB Preston Smith to force a fourth-and-16 the Lions did not convert.

## RASHAN GARY'S NFL REGULAR SEASON DEFENSIVE STATISTICS

							TA	CKLE	S			IN	TERC	EPT	ION	8	0.	FU	MB		_	ST	•		MI	SC
DATE	TEAM	GP	GS	ΤK	S	Α	TFL	YDS	SK	YDS	QBH	NO	YDS	LG	TD	PD	FF	FR	YDS	ΤК	S	Α	FF	FR	S	Α
2019	Packers	16	0	30	14	16	3	16	2.0	13.0	7	0	0	0	0	0	0	1	0	0	0	0	0	0	0	0
2020	Packers	2	0	6	3	3	1	10	1.5	12.5	4	0	0	0	0	0	0	0	0	0	0	0	0	0	0	0
NFL T	OTALS	18	0	36	17	19	4	26	3.5	25.5	11	0	0	0	0	0	0	1	0	0	0	0	0	0	0	0

### **RASHAN GARY'S NFL POSTSEASON DEFENSIVE STATISTICS**

								ACKL					TERC			•		•••	MB			ST			MI	SC
DATE	TEAM	GP	GS	TK	S	A	TFL	YDS	SK	YDS	QBH	NO	YDS	LG	TD	PD	FF	FR	YDS	TK	S	Α	FF	FR	S	Α
2019	Packers	2	0	2	0	2	0	0	0.0	0.0	0	0	0	0	0	0	0	0	0	0	0	0	0	0	0	0
NFL TO	DTALS	2	0	2	0	2	0	0	0.0	0.0	0	0	0	0	0	0	0	0	0	0	0	0	0	0	0	0

### SINGLE-GAME HIGHS: DEFENSIVE

Total Tackles	6 vs. Denver Broncos, Sep 22, 2019 4 vs. Detroit Lions, Sep 20, 2020 2 more at 4.
Sacks	1.5 vs. Detroit Lions, Sep 20, 2020 1.0 vs. Chicago Bears, Dec 15, 2019 1 more at 1.0.

Fumble Recoveries Tackles For Loss 1 vs. Denver Broncos, Sep 22, 2019 1 vs. Detroit Lions, Sep 20, 2020 1 vs. Chicago Bears, Dec 15, 2019 ...2 more at 1.

## SINGLE-GAME HIGHS - POSTSEASON: DEFENSIVE

Total Tackles

2 vs. Seattle Seahawks, Jan 12, 2020

					-	FACK	LES			IN	TERC	EPT	ION	S	0.	FUI	VIB		8	Т		MIS	SC		
DATE	OPPONENT	P/S	ТΚ	S A	SK	YDS	TFL	YDS	QBH	NO	YDS	LG	TD	PD	FF	FR	YDS	ΤK	S I	\ FF	FR	S	А	W/L	SCORE
09/13	at Vikings																								43-34
09/20	Lions	Р	4	2 2	1.5	12.5	1	10	2	0	0	0	0	0	0	0	0	0	0 0	) (	0	0	0	W	42-21
2020 T	OTALS	2-0	6	3 3	1.5	12.5	1	10	4	0	0	0	0	0	0	0	0	0	0 0	) (	0	0	0	2-0	

					T/	ACKLE	S			INT	TERCI	EPT	ION	S	0.	FUI	ИB		ST	i		MIS	C		
DATE	OPPONENT	P/S	TK	S	A SK	YDS	TFL	YDS (	(BH	NO	YDS	LG	TD	PD	FF	FR ۱	(DS	TK S	А	FF	FR	S	Α	W/L	SCORE
09/05	at Bears	Р	0	0	0.0	0.0	0	0	1	0	0	0	0	0	0	0	0	0 0	0	0	0	0	0	W	10-3
09/15	Vikings	Р	1	0	1 0.0	0.0	0	0	0	0	0	0	0	0	0	0	0	0 0	0	0	0	0	0	W	21-16
09/22	Broncos	Р	6	1	5 1.0	7.0	1	7	1	0	0	0	0	0	0	1	0	0 0	0	0	0	0	0	W	27-16
09/26	Eagles	Р	2	0	2 0.0	0.0	0	0	0	0	0	0	0	0	0	0	0	00	0	0	0	0	0	L	27-34
10/06	at Cowboys	Р	4	2	2 0.0	0.0	0	0	0	0	0	0	0	0	0	0	0	0 0	0	0	0	0	0	W	34-24
10/14	Lions	Р	0	0	0.0	0.0	0	0	0	0	0	0	0	0	0	0	0	0 0	0	0	0	0	0	W	23-22
10/20	Raiders	Р	4	1	3 0.0	0.0	0	0	0	0	0	0	0	0	0	0	0	00	0	0	0	0	0	W	42-24
10/27	at Chiefs	Р	1	1	0.0	0.0	0	0	1	0	0	0	0	0	0	0	0	0 0	0	0	0	0	0	W	31-24
11/03	at Chargers	Р	3	2	1 0.0	0.0	0	0	0	0	0	0	0	0	0	0	0	0 0	0	0	0	0	0	L	11-26
11/10	Panthers	Р	0	0	0 0.0	0.0	0	0	0	0	0	0	0	0	0	0	0	0 0	0	0	0	0	0	W	24-16
11/24	at 49ers	Р	0	0	0 0.0	0.0	0	0	0	0	0	0	0	0	0	0	0	0 0	0	0	0	0	0	L	8-37
12/01	at Giants	Р	1	1	0 0.0	0.0	0	0	1	0	0	0	0	0	0	0	0	0 0	0	0	0	0	0	W	31-13
12/08	Washington	Р	3	3	0 0.0	0.0	1	3	1	0	0	0	0	0	0	0	0	0 0	0	0	0	0	0	W	20-15
12/15	Bears	Р	3	3	0 1.0	6.0	1	6	1	0	0	0	0	0	0	0	0	0 0	0	0	0	0	0	W	21-13
12/23	at Vikings	Р	2	0	2 0.0	0.0	0	0	1	0	0	0	0	0	0	0	0	0 0	0	0	0	0	0	W	23-10
12/29	at Lions	Р	0	0	0 0.0	0.0	0	0	0	0	0	0	0	0	0	0	0	0 0	0	0	0	0	0	W	23-20
2019 T	OTALS	16-0	30	14	16 2.0	13.0	3	16	7	0	0	0	0	0	0	1	0	0 0	0	0	0	0	0	13-3	

		Т	ACKL	.ES		INT	FERCI	EPT	ONS		0. FL	IMB	ST		MIS	C		
DATE OPPONENT	P/S	TK S A SK	YDS '	TFL Y	DS QBH	NO	YDS	LG	rd p	DF	F FR	YDS	TK S A	FF FR	S	A	W/L	SCORE
01/12 Seahawks		2020.0																
01/19 at 49ers	Р	0000.0	0.0	0	0 0	0	0	0	0	0	0 0	0	000	0 0	0	0	L	20-37
2019 TOTALS	2-0	2020.0	0.0	0	0 0	0	0	0	0	0	0 0	0	000	0 0	0	0	1-1	



 $\bigcirc$ 

Ht: 5-11 | Wt: 197 | Born: February 2, 1995 | NFL Games Played/Started: 11/1 | Acquired: FA-18

# AT A GLANCE ...

- » Played in two games with one start last season and posted seven tackles (four solo) and a pass defensed before being placed on injured reserve (ankle) on Sept. 16, 2019. Was activated from injured reserve on Jan. 18, 2020, but was inactive for the NFC Championship Game.
- Played in eight games as a rookie before being placed on injured reserve (ankle) on Dec. 8, 2018. Registered three tackles (two solo), a sack and a pass defensed on defense as well as contributing on special tacms with five tackles, a forced fumble and a 26-yard carry on a fake punt.
- » Started 39 of 58 games played in five years for James Madison, amassing 292 tackles (161 solo) and five tackles for a loss. Posted 34 passes defensed as well as 14 interceptions for 258 return yards, both school records.
- » Was a first-team All-Colonial Athletic Association honoree as a fifth-year senior in 2017 after posting 82 tackles (44 solo), five interceptions, 12 passes defensed, a forced fumble and a fumble recovery.
- » Attended First Colonial (Virginia Beach, Va.) High School, where he lettered at RB, WR, CB and S for one season. Intercepted five passes on defense and had 900 yards of total offense and five TDs as a WR in his lone varsity season, earning first-team All-Beach District honors.

2020 SEASON: Has played in one game and has posted two tackles (both solo)...Was inactive for one contest (quadrice)...At Minnesota (Sept. 13): Inactive (quadrice)...Vs. Detroit (Sept. 20): Played on 21 snaps on defense and four snaps on special teams in his season debut, making two tackles (both solo) on defense.

## RAVEN GREENE'S NFL REGULAR SEASON DEFENSIVE STATISTICS

									_						_	_	_					_				
							_ T	ACKL	ES			IN	TERC	EPT	ION	S	0	. FU	MB			ST			MIS	SC
DATE	TEAM	GP	GS	TK	S	A	TFL	YDS	SK	YDS	QBH	NO	YDS	LG	TD	PD	FF	FR	YDS	TK	S	Α	FF	FR	S	Α
2018	Packers	8	0	3	2	1	1	12	1.0	12.0	1	0	0	0	0	1	0	0	0	2	2	0	1	0	0	0
2019	Packers	2	1	7	4	3	0	0	0.0	0.0	0	0	0	0	0	1	0	0	0	0	0	0	0	0	0	0
2020	Packers	1	0	2	2	0	0	0	0.0	0.0	0	0	0	0	0	0	0	0	0	0	0	0	0	0	0	0
NFL T	OTALS	11	1	12	8	4	1	12	1.0	12.0	1	0	0	0	0	2	0	0	0	2	2	0	1	0	0	0

#### SINGLE-GAME HIGHS: DEFENSIVE

Total Tackles	6 at Chicago Bears, Sep 05, 2019 2 vs. Detroit Lions, Sep 20, 2020 1 more at 2.	Tackles For Loss Special Teams Tackles	1 vs. Miami Dolphins, Nov 11, 2018 1 at Seattle Seahawks, Nov 15, 2018 1 vs. San Francisco 49ers, Oct 15, 2018
Sacks Passes Defensed	1.0 vs. Miami Dolphins, Nov 11, 2018 1 at Chicago Bears, Sep 05, 2019 1 vs. Miami Dolphins, Nov 11, 2018	Special Teams Forced Fumbles	1 vs. San Francisco 49ers, Oct 15, 2018

					T	ACKI	LES			IN	TERC	EPT	IONS		0. I	FUMB		8	T		MIS	SC		
DATE	OPPONENT	P/S	TK S	S A	SK	YDS	TFL	YDS	QBH	NO	YDS	LG	td Pi	DF	FF	R YDS	TK	(SA	\ FF	FR	S	A	W/L	SCORE
09/13	at Vikings										INAC												W	43-34
09/20	Lions	Ρ	2 2	20	0.0	0.0	0	0	0	0	0	0	0	0	0	0 0	0	00	) (	0	0	0	W	42-21
2020 T	OTALS	1-0	2 2	2 0	0.0	0.0	0	0	0	0	0	0	0	0	0	0 0	0	00	) ()	0	0	0	2-0	

					T	ACKL	ES			INT	ERCI	PTI	ONS	S	0.	FUN	IB		S	Г		MIS	SC		
DATE	OPPONENT	P/S	TK	S A	A SK	YDS <sup>-</sup>	tfl y	DS C	BH	NO	YDS	L <b>G</b> 1	TD F	PDF	FF	FR Y	DS	ΤK	S A	FF	FR	S	Α	W/L	SCORE
09/05	at Bears	S	6	4 2	2 0.0	0.0	0	0	0	0	0	0	0	1	0	0	0	0	00	0	0	0	0	W	10-3
09/15	Vikings	Р	1	0 1	0.0	0.0	0	0	0	0	0	0	0	0	0	0	0	0	0 0	0	0	0	0	W	21-16
09/22	Broncos									INJ	URED	RE	SER	VE										W	27-16
09/26	Eagles									INJ	URED	RE	SER	VE										L	27-34
10/06	at Cowboys									INJ	URED	RE	SER	VE										W	34-24
10/14	Lions									INJ	URED	RE	SER	VE										W	23-22
10/20	Raiders									INJ	URED	RE	SER	VE										W	42-24
10/27	at Chiefs									INJ	URED	RE	SER	VE										W	31-24
11/03	at Chargers									INJ	URED	RE	SER	VE										L	11-26
11/10	Panthers									INJ	URED	RE	SER	VE										W	24-16
11/24	at 49ers									INJ	URED	RE	SER	VE										L	8-37
12/01	at Giants									INJ	URED	RE	SER	VE										W	31-13
12/08	Washington									INJ	URED	RE	SER	VE										W	20-15
12/15	Bears									INJ	URED	RE	SER	VE										W	21-13
12/23	at Vikings									INJ	URED	RE	SER	VE										W	23-10
12/29	at Lions									INJ	URED	RE	SER	VE										W	23-20
2019 T	OTALS	2-1	7	4 3	3 0.0	0.0	0	0	0	0	0	0	0	1	0	0	0	0	0 0	0	0	0	0	13-3	

			1	FACKI	.ES			IN.	TERC	EPT	ION	S	0. F	UMB		ST		Μ	ISC		
DATE OPPONENT	P/S	TK S	A SK	YDS	TFL	YDS	QBH	NO	YDS	LG	TD I	PD I	FFF	R YDS	TK S	S A I	FF FF	1 3	S A	W/L	SCORE
01/12 Seahawks								INJ	URE	) Re	SEF	RVE								W	28-23
01/19 at 49ers									INA	CTI	/E									L	20-37
2019 TOTALS		0 0	0 0.0	0.0	0	0	0	0	0	0	0	0	0	0 0	0	) ()	0	) (	) ()	1-1	



Ht: 6-0 | Wt: 196 | Born: September 18, 1994 | NFL Games Played/Started: 6/0 | Acquired: D6a-19

# AT A GLANCE ...

- » Appeared in four games as a rookie in 2019, seeing time on special teams and defense.
- » Played in 42 games with 35 starts at the University of Toledo, totaling 114 tackles (85 solo), two interceptions, 29 passes defensed, a forced fumble and a fumble recovery.
- » As a senior in 2018, started all 13 games and set career highs in tackles (43), solo tackles (33) and passes defensed (13, tied for No. 1 in the Mid-American Conference).
- » Began his collegiate career as a walk-on, earning a scholarship after the 2015 season. Was awarded the team's Binder Memorial Award as the team's top walk-on in 2016, and was UT's 2018 nominee for the Burksworth Trophy, awarded annually to the best player in the nation who began his career as a walk-on.
- » Earned all-county and all-conference honors in his junior and senior seasons at Burlington Township (N.J.) High School.

2020 SEASON: Has played in both games and registered one special teams tackle...At Minnesota (Sept. 13): Appeared on 10 plays on special teams, notching the first assisted special teams tackle of his NFL career on kickoff coverage at the end of the third quarter...Vs. Detroit (Sept. 20): Played on five plays on defense and 12 on special teams.

### KA'DAR HOLLMAN'S NFL REGULAR SEASON DEFENSIVE STATISTICS

						_	Т	ACKL	ES			IN	ITERC	EPT	ION	<mark>\$</mark>	0.	FU	MB			ST	ī		MI	SC
DATE	TEAM	GP (	GS 1	ΓK	S	A	TFL	YDS	SK	YDS	QBH	NO	YDS	LG	TD	PD	FF	FR	YDS	TK	S	Α	FF	FR	S	Α
2019	Packers	4	0	0	0	0	0	0	0.0	0.0	0	0	0	0	0	0	0	0	0	0	0	0	0	0	0	0
2020	Packers	2	0	0	0	0	0	0	0.0	0.0	0	0	0	0	0	0	0	0	0	1	0	1	0	0	0	0
NFL T	OTALS	6	0	0	0	0	0	0	0.0	0.0	0	0	0	0	0	0	0	0	0	1	0	1	0	0	0	0

#### SINGLE-GAME HIGHS: DEFENSIVE

Special Teams Tackles

1 at Minnesota Vikings, Sep 13, 2020

### 2020 GAME-BY-GAME REGULAR SEASON STATISTICS (PACKERS)

					Ī	<b>FACK</b>	LES			IN	TERC	EPT	ION	S	0.	FU	MB			ST		MI	SC		
DATE	OPPONENT	P/S	ΤK	S A	SK	YDS	TFL	YDS	QBH	NO	YDS	LG	TD	PD	FF	FR	YDS	TK	S	A FF	FR	S	А	W/L	SCORE
09/13	at Vikings	Р	0	0 0	0.0	0.0	0	0	0	0	0	0	0	0	0	0	0	1	0	1 (	) ()	0	0	W	43-34
09/20	Lions	Р	0	0 0	0.0	0.0	0	0	0	0	0	0	0	0	0	0	0	0	0	0 0	) ()	0	0	W	42-21
2020 T	OTALS	2-0	0	0 0	0.0	0.0	0	0	0	0	0	0	0	0	0	0	0	1	0	1 (	) ()	0	0	2-0	

					T	ACKL	ES			INT	TERCI	PTI	ON	S	0.	FUN	ЛB		ST			MIS	C		
DATE	OPPONENT	P/S	TK	S A	SK	YDS 1	ifl yi	DS C	)BH	NO	YDS	LG	TD F	PD	FF	FR ۱	(DS	TK S	A	FF I	FR	S	Α	W/L	SCORE
09/05	at Bears								GA	ME	INAC	TIV	E/IN	JU	RY									W	10-3
09/15	Vikings								GA	ME	INAC	TIV	E/IN	JU	RY									W	21-16
09/22	Broncos										INA	CTI	/E											W	27-16
09/26	Eagles										INA	CTI	/E											L	27-34
10/06	at Cowboys	Р	0	0 0	0.0	0.0	0	0	0	0	0	0	0	0	0	0	0	00	0	0	0	0	0	W	34-24
10/14	Lions	Р	0	0 0	0.0	0.0	0	0	0	0	0	0	0	0	0	0	0	00	0	0	0	0	0	W	23-22
10/20	Raiders	Р	0	0 0	0.0	0.0	0	0	0	0	0	0	0	0	0	0	0	00	0	0	0	0	0	W	42-24
10/27	at Chiefs										INA	CTI	/E											W	31-24
11/03	at Chargers										INA	CTI	/E											L	11-26
11/10	Panthers										INA	CTI	/E											W	24-16
11/24	at 49ers										INA	CTI	/E											L	8-37
12/01	at Giants										INA	CTI	/E											W	31-13
12/08	Washington										INA	CTI	/E											W	20-15
12/15	Bears										INA	CTI	/E											W	21-13
12/23	at Vikings										INA	CTI	/E											W	23-10
12/29	at Lions	Р	0	0 0	0.0	0.0	0	0	0	0	0	0	0	0	0	0	0	00	0	0	0	0	0	W	23-20
2019 T	OTALS	4-0	0	0 0	0.0	0.0	0	0	0	0	0	0	0	0	0	0	0	0 0	0	0	0	0	0	13-3	

				1	FACKL	ES			IN	TERCI	EPTI	ONS	0	. FUI	NB		ST		M	ISC		
DATE	OPPONENT	P/S	TK S /	A SK	YDS 1	FFL	YDS	QBH	NO	YDS	LG 1	id Pi	) FF	FR \	(DS	TK S	S A	FF FI	3 8	A	W/L	SCORE
01/12	Seahawks									INA	CTIV	Έ									W	28-23
01/19	at 49ers									INA		-									L	20-37
2019 T	OTALS		000	0.0	0.0	0	0	0	0	0	0	0 (	0 0	0	0	0 0	) ()	0	0 0	0	1-1	





Ht: 6-0 | Wt: 196 | Born: April 3, 1996 | NFL Games Played/Started: 32/10 | Acquired: D2-18

# AT A GLANCE ...

- » Played in 14 regular-season games in 2019, posting four tackles (two solo) on defense and six tackles on special teams while also appearing in the NFC Championship Game and registering a tackle on special teams.
- » Played in all 16 games with 10 starts as a rookie in 2018 and posted 59 tackles (37 solo), a tackle for a loss, a OB pressure and 13 passes defensed (No. 2 on the team). Added three tackles on special teams and a recovery of a blocked punt for a TD.
- » Named a permanent team captain on defense for lowa in 2017 and was a consensus first-team All-American as well as first-team All-Big Ten by the league's coaches and media.
- » Set career highs as a junior in 2017 in games started (13), tackles (48), solo tackles (34), passes defensed (26, No. 1 in the nation), interception return yards (168, No. 2 in the nation) and forced fumbles (one), while his career-best eight interceptions led the nation and tied the single-season school record.
  » Along with football, lettered four times in basketball and three times
- » Along with football, lettered four times in basketball and three times in track and field at Lake Dallas High School in Corinth, Texas.

2020 SEASON: Played in both games, seeing time on defense and special teams...At Minnesota (Sept. 13): Saw action on two plays on defense and 14 plays on special teams, but did not record a statistic...Vs. Detroit (Sept. 20): Played five snaps on defense and 19 on special teams, recording one pass defensed and returning one punt for 6 yards. It was his third career punt return and first since 2018.

## JOSH JACKSON'S NFL REGULAR SEASON DEFENSIVE STATISTICS

							TA	CKLE	S			IN	TERC	EPT	ION	S	0	. FU	MB			ST			MI	SC
DATE	TEAM	GP	GS	TK	S	A	TFL	YDS	SK	YDS	QBH	NO	YDS	LG	TD	PD	FF	FR	YDS	TK	S	Α	FF	FR	S	Α
2018	Packers	16	10	59	37	22	1	1	0.0	0.0	0	0	0	0	0	13	0	0	0	4	4	0	0	1	0	0
2019	Packers	14	0	4	2	2	0	0	0.0	0.0	0	0	0	0	0	0	0	0	0	5	5	0	0	0	0	0
2020	Packers	2	0	0	0	0	0	0	0.0	0.0	0	0	0	0	0	1	0	0	0	0	0	0	0	0	0	0
NFL T	OTALS	32	10	63	39	24	1	1	0.0	0.0	0	0	0	0	0	14	0	0	0	9	9	0	0	1	0	0

### JOSH JACKSON'S NFL POSTSEASON DEFENSIVE STATISTICS

							T	ACKL	ES			IN	TERC	EPT	ION	S	0	. FU	MB			ST			MI	SC
DATE	TEAM	GP	GS <sup>-</sup>	TK	S	A	TFL	YDS	SK	YDS	QBH	NO	YDS	LG	TD	PD	FF	FR	YDS	ΤK	S	Α	FF	FR	S	Α
2019	Packers	1	0	0	0	0	0	0	0.0	0.0	0	0	0	0	0	0	0	0	0	1	1	0	0	0	0	0
NFL TO	DTALS	1	0	0	0	0	0	0	0.0	0.0	0	0	0	0	0	0	0	0	0	1	1	0	0	0	0	0

#### SINGLE-GAME HIGHS: DEFENSIVE

Total Tackles	9 at Minnesota Vikings, Nov 25, 2018 7 vs. Buffalo Bills, Sep 30, 2018
Passes Defensed	2 vs. Atlanta Falcons, Dec 09, 2018
	2 at New England Patriots, Nov 04, 2018 2 more at 2.
Tackles For Loss	1 vs. Chicago Bears, Sep 09, 2018

Special Teams Tackles

2 at San Francisco 49ers, Nov 24, 2019 1 at Minnesota Vikings, Dec 23, 2019 ...6 more at 1.

Special Teams Fumble Recoveries 1 at Chicago Bears, Dec 16, 2018

.

#### SINGLE-GAME HIGHS - POSTSEASON: DEFENSIVE

Special Teams Tackles

### 2020 GAME-BY-GAME REGULAR SEASON STATISTICS (PACKERS)

					1	FACK	LES			IN	TERC	EPT	ION	S	0.	FU	MB		5	T		MI	SC		
DATE	OPPONENT	P/S	ТΚ	S A	SK	YDS	TFL	YDS	QBH	NO	YDS	LG	TD F	PD	FF	FR	YDS	TK	S I	۱FF	FR	S	А	W/L	SCORE
09/13	at Vikings																								43-34
09/20	Lions	Р	0	0 0	0.0	0.0	0	0	0	0	0	0	0	1	0	0	0	0	0 (	) (	) ()	0	0	W	42-21
2020 T	OTALS	2-0	0	0 0	0.0	0.0	0	0	0	0	0	0	0	1	0	0	0	0	0 (	) (	) ()	0	0	2-0	

1 at San Francisco 49ers Jan 19, 2020

				1	FACKL	ES.			INT	FERCE	PT	ION	S	0.	FUI	ИB	5	ST		I	NIS	C		
DATE	OPPONENT	P/S	TK S	S A SK	YDS	TFL	YDS	QBH	NO	YDS	LG	TD	PD	FF	FR \	rds	TK S I	A FI	F	R	S	A	W/L	SCORE
09/05	at Bears	Р	0 (	0 0 0.0	0.0	0	0	0	0	0	0	0	0	0	0	0	00	0 (	)	D	0	0	W	10-3
09/15	Vikings	Р	0 (	0 0 0.0	0.0	0	0	0	0	0	0	0	0	0	0	0	00	0 (	)	D	0	0	W	21-16
09/22	Broncos	Р	2 (	0 2 0.0	0.0	0	0	0	0	0	0	0	0	0	0	0	00	0 (	)	D	0	0	W	27-16
09/26	Eagles	Р	0 (	0 0 0.0	0.0	0	0	0	0	0	0	0	0	0	0	0	00	0 (	)	D	0	0	L	27-34
10/06	at Cowboys	Р	0 (	0 0 0.0	0.0	0	0	0	0	0	0	0	0	0	0	0	00	0 (	)	D	0	0	W	34-24
10/14	Lions	Р	0 (	0 0 0.0	0.0	0	0	0	0	0	0	0	0	0	0	0	00	0 (	)	D	0	0	W	23-22
10/20	Raiders	Р	0 (	0 0 0.0	0.0	0	0	0	0	0	0	0	0	0	0	0	00	0 (	)	D	0	0	W	42-24
10/27	at Chiefs	Р	0 (	0 0 0.0	0.0	0	0	0	0	0	0	0	0	0	0	0	00	0 (	)	D	0	0	W	31-24
11/03	at Chargers									INA	CTI	/E											L	11-26
11/10	Panthers									INA	CTI	/E											W	24-16
11/24	at 49ers	Р	0 (	0 0 0.0	0.0	0	0	0	0	0	0	0	0	0	0	0	22	0 (	)	D	0	0	L	8-37
12/01	at Giants	Р	1 .	100.0	0.0	0	0	0	0	0	0	0	0	0	0	0	11	0 (	)	D	0	0	W	31-13
12/08	Washington	Р	1 .	1 0 0.0	0.0	0	0	0	0	0	0	0	0	0	0	0	00	0 (	)	D	0	0	W	20-15
12/15	Bears	Р	0 (	0 0 0.0	0.0	0	0	0	0	0	0	0	0	0	0	0	11	0 (	)	D	0	0	W	21-13
12/23	at Vikings	Р	0 (	0 0 0.0	0.0	0	0	0	0	0	0	0	0	0	0	0	11	0 (	)	D	0	0	W	23-10
12/29	at Lions	Р	0 (	0 0 0.0	0.0	0	0	0	0	0	0	0	0	0	0	0	00	0 (	)	D	0	0	W	23-20
2019 T	OTALS	14-0	4 2	220.0	0.0	0	0	0	0	0	0	0	0	0	0	0	55	0 (	)	D	0	0	13-3	

		1	ACKL	ES		INT	ERCE	PTI	ONS	0.	FUMB		<b>ST</b>		MIS	C		
DATE OPPONENT	P/S	TK S A SK	YDS 1	rfl yds	QBH	NO	YDS I	.G T	D PD	FF I	F <mark>r yds</mark>	TK S	A FF	FR	S	Α	W/L	SCORE
01/12 Seahawks							INAC										W	28-23
01/19 at 49ers	Р	0 0 0 0.0	0.0	0 0	0	0	0	0	0 0	0	0 0	11	0 0	0 (	0	0	L	20-37
2019 TOTALS	1-0	0000.0	0.0	0 0	0	0	0	0	0 0	0	0 0	11	0 0	0	0	0	1-1	



 $\bigcirc$ 

Ht: 6-5 | Wt: 311 | Born: December 26, 1995 | NFL Games Played/Started: 18/16 | Acquired: D2-19

# AT A GLANCE ...

- » Played in all 16 games and started the final 14 contests of the season at left guard as a rookie in 2019, taking over for injured G Lane Taylor in Week 3.
- » Was named to the PFWA All-Rookie team, only the second Packers guard to be selected since 1974 (Daryn Colledge, 2006).
- » Helped clear the way for RB Aaron Jones, who posted a career-high 1,084 rushing yards and a career-best 16 rushing TDs, which was tied for the NFL lead in 2019 and was the second most in team history behind only FB Jim Taylor (19 in 1962).
  » Selected by the Packers in the second runot (No. 44 overall) of the
- » Selected by the Packers in the second round (No. 44 overall) of the 2019 NFL Draft, becoming just the second Mississippi State offensive lineman since 2000 to be selected in the first two rounds of the draft (Packers T) Derek Sherrod, first round, 2011).
- Played in 49 career contests with 34 starts at Mississippi State, opening games at four different positions on the offensive line (26
- at C, five at LT, two at LG, one at RT). \* Earned first-team All-America honors from The Athletic as a senior
- and was the recipient of the Kent Hull Trophy, awarded annually to the top offensive lineman in the state of Mississippi.

2020 SEASON: Has started both games, opening one at LG and one at RT...Has helped the Packers rank No. 1 in the NFL in total offense (505.0 ypg), rushing offense (208.5 ypg), scoring (42.5 ppg), yards per play (7.11 avg.), yards per carry (6.22 avg.) and time of possession (38:01)...Part of a line that has allowed just one sack on the season (tied for No. 1 in the league), tied for the fewest in franchise history in the first two games...At Minnesota (Sept. 13): Started at RT for the first time in his career, appearing on the first 32 snaps of the game there before moving back to LG after an injury to Lucas Patrick (shoulder). Played the final 45 anaps of the game at LG, helping the Packers register their first zero-sack game against the Vikings since Oct. 24, 2010, and their first game in franchise history with 40-plus points, 500-plus yards, 30-plus first downs and no turnovers. Blocked for OB Aaron Rodgers as he connected on 32 of 44 passes for 364 yards and four TDs with no INTs for a 127.5 rating...Ws Detroit (Sept. 33): carted at LG and played all 73 snaps, helping clear holes for 18 carries (9.3 avg.) as Jones finished with a career-best 236 yards from scrimmage, the third most in a game in franchise history. With 25 yards rushing on 35 attempts (7.4 avg.), the toy yardage total by Green Bay since Dec. 28, 2003, vs. Denver (262 yards on 34 carries). Also was part of an diffense that racked most on a farmon.

## ELGTON JENKINS' NFL REGULAR SEASON STATISTICS

DATE	TEAM	GP	GS
2019	Packers	16	14
2020	Packers	2	2
NFL TO	TALS	18	16

ELG	ELGTON JENKINS' NFL POSTSEASON STATISTICS									
DATE	TEAM	GP	GS							
2019	Packers	2	2							
NFL TO	DTALS	2	2							

DATE OPPONENT	P/S	1	W/L	SCO
09/13 at Vikings	S		W	43-
09/20 Lions	S		W	42-
2020 TOTALS	2-2	:	2-0	



 $\bigcirc$ 

Ht: 5-9 | Wt: 208 | Born: December 2, 1994 | NFL Games Played/Started: 42/30 | Acquired: D5b-17

# AT A GLANCE ...

- » Has scored 23 total TDs since 2019, tied for No. 1 in the league. Was tied for the NFL lead in rushing TDs (16) in 2019, the second most in team history behind only FB Jim Taylor (19 in 1962), and was tied for the league lead with 19 total TDs, which tied for the second most in franchise annals behind only RB Ahman Green (20 in 2003).
- » Including playoffs, posted a team-record 23 TDs last season, topping Green's single-season franchise high of 22 TDs in 2003.
- Rushed for 28 TDs from 2017-19, the most ever by a Packer in his first three seasons in the NFL.
- » Is one of only five RBs in league history to post 2,000-plus rushing yards and 25-plus rushing TDs with an average of 5-plus yards per carry in their first three seasons (Paul Lowe, Gale Sayers, Jim Brown, Larry Johnson).
- » Is one of only two active NFL running backs (Browns RB Nick Chubb) with 450-plus career rushing attempts and an average of 5plus yards per carry (5.15 average on 484 attempts).
- » Ranked No. 1 in the league in yards per carry (5.47) in 2018, the first Packer to lead the league in the category since the NFL went to a 16-game schedule in 1978.
- » His average of 5.47 yards per carry in 2018 was the second-best single-season mark in franchise history among Packers with 100plus carries behind only RB Gerry Ellis (5.49 in 1985).
- » Finished his career at Texas-EI Paso ranked No. 1 in school history in rushing yards (4,114) and 100-yard rushing games (17), No. 2 in rushing touchdowns (33) and all-purpose yards (4,760), and No. 3 in rushing attempts (658) and points (240).

2020 SEASON: Has started both games and has posted a league-

high 234 rushing yards and three TDs (tied for No. 3 in NFL) on 34 carries (6.9 avg.)...Among players with 25-plus rushing attempts, ranks No. 1 in the league in yards per carry...Also has eight receptions for 78 yards (9.8 avg.) and a TD, giving him four total TDs on the season (tied for No. 1 in NFL)...Ranks No. 1 in the league in yards for a with 315-...Ranks No. 1 in the league in yards form scrimmage with 312...Ranks No. 1 in the league in yards form 437 rushing yards are the most by a Packer in the first two games of the season since Ahman Green had 247 in 2004, and his 312 yards from scrimmage are the most since Green recorded 331 in 2002...**At Minnesota (Sept. 13)**: Posted 66 rushing yards and a TD on 16 carries (4.1 avg.) along with four receptions for 10 yards (2.5 avg.). Scored form 5 yards out with 3:19 remaining in the game, giving him at least one rushing TD in each of his last four games and the Vikings in team history (Paul Hornung, Eijah Pitts, Eddie Lacy)... **Vs. Detroit (Sept. 20**): Thished with a career-high 236 yards form scrimmage, the third most in a game in team history behind only Billy Howton (257 on Oct. 21, 1956) and Don Hutson (237 on Nov. 21, 1943). Became the first player in franchise history to have two games with 225-plus yards from scrimmage (226 at Kansas City on Oct. 27, 2019). On the opening play from scrimmage in the second half, took it up the middle for a 75-yard TD run that was the longest by a Packer since Green's 90-yard TD run s. Dallas on Oct. 24, 2014. Became the first player in tam history bey into post 150-plus rushing yards, two-plus rushing TDs, 65-plus receiving 236 with yards in the screen's 1970 AFL-NFL merger to hit those marks in a single game (Delvin Williams, 1976; Franco Harris, 1979; Priest Holmes, 2002; Chris Johnson, 2009).

#### **REGULAR SEASON COMPARISON: RECEIVING - NEW ORLEANS SAINTS**

DATE OPP	W/L GP/GS	REC	YDS.	AVG.	TD	LG	TGTS	YAC
10/22/17 GB vs. NO	L S	3	7	2.3	0	4	5	13
TOTALS	0/1 1/1	3	7	2.3	0	4	5	13

#### **REGULAR SEASON COMPARISON: RUSHING - NEW ORLEANS SAINTS**

DATE OPP	W/L GP/GS	CAR	YDS.	AVG.	TD	LG
10/22/17 GB vs. NO	L S	17	131	7.7	1	46t
TOTALS	0/1 1/1	17	131	7.7	1	46T

#### AARON JONES' NFL REGULAR SEASON RUSHING/RECEIVING STATISTICS

	RUSHING RECEIVING												
DATE	TEAM	GP	GS	NO.	YDS.	AVG.	LG	TD	NO.	YDS.	AVG.	LG	TD
2017	Packers	12	4	81	448	5.5	46t	4	9	22	2.4	9	0
2018	Packers	12	8	133	728	5.5	67	8	26	206	7.9	24t	1
2019	Packers	16	16	236	1,084	4.6	56t	16	49	474	9.7	67t	3
2020	Packers	2	2	34	234	6.9	75t	3	8	78	9.8	30	1
NFL TO	DTALS	42	30	484	2,494	5.2	75t	31	92	780	8.5	67t	5

#### AARON JONES' NFL POSTSEASON RUSHING/RECEIVING STATISTICS

	RUSHING									REC	EIVING		
DATE	TEAM	GP	GS	NO.	YDS.	AVG.	LG	TD	NO.	YDS.	AVG.	LG	TD
2019	Packers	2	2	33	118	3.6	23	3	6	31	5.2	9t	1
NFL TOTALS 2 2				33	118	3.6	23	3	6	31	5.2	9t	1

## AARON JONES' NFL REGULAR SEASON RETURN STATISTICS

			KICKOFF	RETURNS					PUNT RETI	IRNS		
DATE	TEAM	RET.	YDS.	AVG.	LG	TD	NO.	FC	YDS.	AVG.	LG	TD
2017	Packers	0	0	0.0	0	0	0	0	0	0.0	0	0
2018	Packers	0	0	0.0	0	0	0	0	0	0.0	0	0
2019	Packers	0	0	0.0	0	0	0	0	0	0.0	0	0
2020	Packers	0	0	0.0	0	0	0	0	0	0.0	0	0
NFL TO	OTALS	0	0	0.0	0	0	0	0	0	0.0	0	0

# AARON JONES' NFL POSTSEASON RETURN STATISTICS

	KICKOFF RETURNS								PUNT RETU	JRNS		
DATE	TEAM	RET.	YDS.	AVG.	LG	TD	NO.	FC	YDS.	AVG.	LG	TD
2019	Packers	0	0	0.0	0	0	0	0	0	0.0	0	0
NFL TOTALS 0 0				0.0	0	0	0	0	0	0.0	0	0

#### SINGLE-GAME HIGHS: RUSHING/RECEIVING

Rush Attempts	25 at Detroit Lions, Dec 29, 2019 23 at Minnesota Vikings, Dec 23, 2019	Longest Receptions	67t at Kansas City Chiefs, Oct 27, 2019 50 at Kansas City Chiefs, Oct 27, 2019
	1 more at 23.	Receiving TDs	2 at Kansas City Chiefs, Oct 27, 2019
Rushing Yards	168 vs. Detroit Lions, Sep 20, 2020		1 vs. Detroit Lions, Sep 20, 2020
	154 at Minnesota Vikings, Dec 23, 2019		2 more at 1.
Longest Runs	75t vs. Detroit Lions, Sep 20, 2020	All-purpose yards	236 vs. Detroit Lions, Sep 20, 2020
	67 vs. Miami Dolphins, Nov 11, 2018		226 at Kansas City Chiefs, Oct 27, 2019
Rushing TDs	4 at Dallas Cowboys, Oct 06, 2019	Miscellaneous Tackles	1 at Minnesota Vikings, Dec 23, 2019
	3 vs. Carolina Panthers, Nov 10, 2019	Most TDs	4 at Dallas Cowboys, Oct 06, 2019
Receptions	7 at Kansas City Chiefs, Oct 27, 2019		3 vs. Detroit Lions, Sep 20, 2020
	7 at Dallas Cowboys, Oct 06, 2019		1 more at 3.
Receiving Yards	159 at Kansas City Chiefs, Oct 27, 2019		
	75 at Dallas Cowboys, Oct 06, 2019		

## SINGLE-GAME HIGHS - POSTSEASON: RUSHING/RECEIVING

Rush Attempts	21 vs. Seattle Seahawks, Jan 12, 2020 12 at San Francisco 49ers, Jan 19, 2020	Receiving Yards	27 at San Francisco 49ers, Jan 19, 2020 4 vs. Seattle Seahawks, Jan 12, 2020
Rushing Yards	62 vs. Seattle Seahawks, Jan 12, 2020 56 at San Francisco 49ers, Jan 19, 2020	Longest Receptions	9t at San Francisco 49ers, Jan 19, 2020 8 at San Francisco 49ers, Jan 19, 2020
Longest Runs	23 vs. Seattle Seahawks, Jan 12, 2020 11 at San Francisco 49ers, Jan 19, 2020	Receiving TDs All-purpose yards	1 at San Francisco 49ers, Jan 19, 2020 83 at San Francisco 49ers, Jan 19, 2020
Rushing TDs	2 vs. Seattle Seahawks, Jan 12, 2020 1 at San Francisco 49ers, Jan 19, 2020	Most TDs	66 vs. Seattle Seahawks, Jan 12, 2020 2 at San Francisco 49ers, Jan 19, 2020
Receptions	5 at San Francisco 49ers, Jan 19, 2020 1 vs. Seattle Seahawks, Jan 12, 2020		2 vs. Seattle Seahawks, Jan 12, 2020

## **100-YARD RECEIVING GAMES (1): REGULAR SEASON**

DATE	TEAM	NO.	YDS.	AVG.	LG	TD
10/27/19	at Chiefs	7	159	22.7	67t	2
100-YA	RD RUSHING GAI	MES (9): REGULAF	R SEASON			
DATE	TEAM	ATT.	YDS.	AVG.	LG	TD
10/08/17	at Cowboys	19	125	6.6	22	1
10/22/17	SAINTS	17	131	7.7	46t	1
11/11/18	DOLPHINS	15	145	9.7	67	2
09/15/19	VIKINGS	23	116	5.0	15	1
10/06/19	at Cowboys	19	107	5.6	18t	4
12/08/19	WASHINGTON	16	134	8.4	42	1
12/23/19	at Vikings	23	154	6.7	56t	2
12/29/19	at Lions	25	100	4.0	14	0
09/20/20	LIONS	18	168	9.3	75t	2

				RU	SHING				REC	EIVING				
DATE	OPPONENT	P/S	NO.	YDS.	AVG.	LG	TD	NO.	YDS.	AVG.	LG	TD	W/L	SCORE
09/13	at Vikings	S	16	66	4.1	15	1	4	10	2.5	6	0	W	43-34
09/20	Lions	S	18	168	9.3	75t	2	4	68	17.0	30	1	W	42-21
2020 T	OTALS	2-2	34	234	6.9	75t	3	8	78	9.8	30	1	2-0	

				RUS	SHING				REC	EIVING				
DATE	OPPONENT	P/S	NO.	YDS.	AVG.	LG	TD	NO.	YDS.	AVG.	LG	TD	W/L	SCORE
09/05	at Bears	S	13	39	3.0	9	0	1	0	0.0	0	0	W	10-3
09/15	Vikings	S	23	116	5.0	15	1	4	34	8.5	15	0	W	21-16
09/22	Broncos	S	10	19	1.9	7t	2	1	4	4.0	4	0	W	27-16
09/26	Eagles	S	13	21	1.6	7	1	6	37	6.2	14	0	L	27-34
10/06	at Cowboys	S	19	107	5.6	18t	4	7	75	10.7	22	0	W	34-24
10/14	Lions	S	11	47	4.3	9	0	4	13	3.3	9	0	W	23-22
10/20	Raiders	S	12	50	4.2	15	0	4	33	8.3	21t	1	W	42-24
10/27	at Chiefs	S	13	67	5.2	9	0	7	159	22.7	67t	2	W	31-24
11/03	at Chargers	S	8	30	3.8	7	0	1	-1	-1.0	-1	0	L	11-26
11/10	Panthers	S	13	93	7.2	28	3	0	0	0.0	0	0	W	24-16
11/24	at 49ers	S	13	38	2.9	11	0	0	0	0.0	0	0	L	8-37
12/01	at Giants	S	11	18	1.6	9	0	4	13	3.3	7	0	W	31-13
12/08	Washington	S	16	134	8.4	42	1	6	58	9.7	25	0	W	20-15
12/15	Bears	S	13	51	3.9	21t	2	0	0	0.0	0	0	W	21-13
12/23	at Vikings	S	23	154	6.7	56t	2	2	6	3.0	3	0	W	23-10
12/29	at Lions	S	25	100	4.0	14	0	2	43	21.5	31	0	W	23-20
2019 T	OTALS	16-16	236	1,084	4.6	56t	16	49	474	9.7	67t	3	13-3	

			RU	SHING				REC	EIVING				
DATE OPPONENT	P/S	NO.	YDS.	AVG.	LG	TD	NO.	YDS.	AVG.	LG	TD	W/L	SCORE
01/12 Seahawks	S	21	62	3.0	23	2	1	4	4.0	4	0	W	28-23
01/19 at 49ers	S	12	56	4.7	11	1	5	27	5.4	9t	1	L	20-37
2019 TOTALS	2-2	33	118	3.6	23	3	6	31	5.2	9t	1	1-1	



Ht: 6-3 | Wt: 288 | Born: September 26, 1996 | NFL Games Played/Started: 16/2 | Acquired: D5-19

# AT A GLANCE ...

- » Last name is pronounced kee-kee.
- » Played in 14 games as a rookie and posted 11 tackles (seven solo) and a QB pressure. Also saw action in both playoff contests and recorded three tackles (all solo), including a tackle for a loss.
- » Moved into the starting lineup early in his sophomore campaign and went on to start the final 35 games of his career. Did not miss a game at Texas A&M, appearing in all 52 contests from 2015-18.
- Started all 13 games for the Aggies as a senior in 2018 roll.
   Started all 13 games for the Aggies as a senior in 2018 and led the team with a career-high seven sacks. Ranked No. 2 on the team with a career-best 11 tackles for a loss.
- » Earned all-state honors as a senior at George Ranch High School in Richmond, Texas, after recording 60 tackles, 10 tackles for a loss and five sacks.

2020 SEASON: Has started both games and has recorded two tackles (both solo)...At Minnesota (Sept. 13): Made his first NFL start, appearing on 29 snaps on defense and three snaps on special teams...Vs. Detroit (Sept. 20): Started and played on 35 defensive snaps and three special teams snaps, making two tackles (both solo). Late in the first quarter, shed T yrell Crosby's block to drop RB Adrian Peterson for no gain. Stood up G Oday Aboushi early in the third quarter to again stop Peterson for no gain.

#### **KINGSLEY KEKE'S NFL REGULAR SEASON DEFENSIVE STATISTICS**

							T	ACKL	ES			IN	ITERC	EPT	ION	S	0	. FU	MB			<b>S</b> 1			MI	SC
DATE	TEAM	GP	GS	TK	S	Α	TFL	YDS	SK	YDS	QBH	NO	YDS	LG	TD	PD	FF	FR	YDS	ΤK	S	A	FF	FR	S	Α
2019	Packers	14	0	11	7	4	0	0	0.0	0.0	1	0	0	0	0	0	0	0	0	0	0	0	0	0	0	0
2020	Packers	2	2	2	2	0	0	0	0.0	0.0	0	0	0	0	0	0	0	0	0	0	0	0	0	0	0	0
NFL TO	DTALS	16	2	13	9	4	0	0	0.0	0.0	1	0	0	0	0	0	0	0	0	0	0	0	0	0	0	0

### **KINGSLEY KEKE'S NFL POSTSEASON DEFENSIVE STATISTICS**

					_	T	ACKL	ES			IN	ITERC	EPT	ION	S	0	. FU	MB			<b>S</b> 1			MI	SC
DATE TEAM	GP	GS	TK	S	A	TFL	YDS	SK	YDS	QBH	NO	YDS	LG	TD	PD	FF	FR	YDS	ΤK	S	A	FF	FR	S	Α
2019 Packers	2	0	3	3	0	1	1	0.0	0.0	0	0	0	0	0	0	0	0	0	0	0	0	0	0	0	0
NFL TOTALS	2	0	3	3	0	1	1	0.0	0.0	0	0	0	0	0	0	0	0	0	0	0	0	0	0	0	0

#### SINGLE-GAME HIGHS: DEFENSIVE

Total Tackles

4 at Los Angeles Chargers, Nov 03, 2019 2 vs. Detroit Lions, Sep 20, 2020 ...1 more at 2.

#### SINGLE-GAME HIGHS - POSTSEASON: DEFENSIVE

Total Tackles 3 at San Francisco 49ers, Jan 19, 2020

Tackles For Loss 1 at San F

1 at San Francisco 49ers, Jan 19, 2020

					1	ACK	LES			IN	TERC	EPT	ION	S	0.	FU	MB		5	T		MIS	SC		
DATE	OPPONENT	P/S	TK	S A	SK	YDS	TFL	YDS	QBH	NO	YDS	LG	TD F	PD	FF	FR	YDS	TK	S	A FF	FR	S	A	W/L	SCORE
09/13	at Vikings																								43-34
09/20	Lions	-															-								42-21
2020 T	OTALS	2-2	2	20	0.0	0.0	0	0	0	0	0	0	0	0	0	0	0	0	0	0 0	0	0	0	2-0	

				Т	ACKLI	ES		IN	ITERC	EPT	ION	S	0.	FUMB		ST			MIS	C		
DATE	OPPONENT	P/S	TK S	A SK	YDS 1	FL Y	DS QBI	I NC	YDS	LG	TD	PD	FF	FR YD	S	TK S A	FF I	FR	S	A	W/L	SCORE
09/05	at Bears								INA	CTI	VE										W	10-3
09/15	Vikings								INA	CTI	VE										W	21-16
09/22	Broncos	Р	00	0.0 0	0.0	0	0	) מ	) ()	0	0	0	0	0	0	000	0	0	0	0	W	27-16
09/26	Eagles	Р	00	0.0 0	0.0	0	0	ן מ	) ()	0	0	0	0	0	0	000	0	0	0	0	L	27-34
10/06	at Cowboys	Р	00	0.0 0	0.0	0	0	1 (	) ()	0	0	0	0	0	0	000	0	0	0	0	W	34-24
10/14	Lions	Р	00	0.0 0	0.0	0	0	) מ	) ()	0	0	0	0	0	0	000	0	0	0	0	W	23-22
10/20	Raiders	Р	22	0.0 0	0.0	0	0	ן מ	) ()	0	0	0	0	0	0	000	0	0	0	0	W	42-24
10/27	at Chiefs	Р	00	0.0 0	0.0	0	0	ן מ	) ()	0	0	0	0	0	0	000	0	0	0	0	W	31-24
11/03	at Chargers	Р	41	3 0.0	0.0	0	0	) מ	) ()	0	0	0	0	0	0	000	0	0	0	0	L	11-26
11/10	Panthers	Р	11	0.0 0	0.0	0	0	ן מ	) ()	0	0	0	0	0	0	000	0	0	0	0	W	24-16
11/24	at 49ers	Р	10	1 0.0	0.0	0	0	) (	) ()	0	0	0	0	0	0	000	0	0	0	0	L	8-37
12/01	at Giants	Р	11	0.0 0	0.0	0	0	ן מ	) ()	0	0	0	0	0	0	000	0	0	0	0	W	31-13
12/08	Washington	Р	11	0.0 0	0.0	0	0	ן מ	) ()	0	0	0	0	0	0	000	0	0	0	0	W	20-15
12/15	Bears	Р	00	0.0 0	0.0	0	0	ן מ	) ()	0	0	0	0	0	0	000	0	0	0	0	W	21-13
12/23	at Vikings	Р	00	0.0 0	0.0	0	0	) (	) ()	0	0	0	0	0	0	000	0	0	0	0	W	23-10
12/29	at Lions	Р	11	0.0 0	0.0	0	0	ן מ	) ()	0	0	0	0	0	0	000	0	0	0	0	W	23-20
2019 T	OTALS	14-0	11 7	4 0.0	0.0	0	0	1 (	) ()	0	0	0	0	0	0	000	0	0	0	0	13-3	

		T	ACKI	LES		IN	TERC	EPT	IONS		0. Fl	JMB		ST		MIS	SC		
DATE OPPONENT	P/S	TK S A SK	YDS	TFL YI	)S QBH	NO	YDS	LG	TD P	D	FF FR	YDS	TK S	A F	F FR	S	Α	W/L	SCORE
01/12 Seahawks		0 0 0 0.0																	
01/19 at 49ers	Р	3 3 0 0.0	0.0	1	1 0	0	0	0	0	0	0 0	) ()	00	0	0 0	0	0	L	20-37
2019 TOTALS	2-0	3300.0	0.0	1	1 0	0	0	0	0	0	0 0	) ()	0 0	0	0 0	0	0	1-1	



C

Ht: 6-3 | Wt: 200 | Born: May 5, 1995 | NFL Games Played/Started: 32/27 | Acquired: D2a-12

# AT A GLANCE ...

- » Appeared in 15 games with 14 starts in 2019 and posted career highs across the board with 59 tackles (45 solo), a sack, a teamleading five interceptions (tied for No. 4 in the NFL) and 18 passes defensed (No. 2 on the team).
- In 2018, started all six games he appeared in during a season shortened by groin and hamstring injuries. Recorded 22 tackles (16 solo), a tackle for a loss, an interception, a fumble recovery and a pass defensed.
- » Appeared in nine games with five starts as a rookie in 2017, registering 31 tackles (23 solo), a tackle for a loss and eight passes defensed before being placed on injured reserve (shoulder) on Dec. 6
- » Played in all 48 games with 35 starts in his four seasons at Washington and registered 165 tackles (107 solo), 8½ tackles for a loss, six interceptions, 28 passes defensed, two forced fumbles and two fumble recoveries. Earned honorable mention All-Pacific-12 recognition as a junior and senior.
- Started all 14 games at cornerback as a senior in 2016 as he helped the Huskies to their first conference title since 2000 and their first College Football Playoff berth.
- » Won the Tyee Sports Council Community Service Award at the team's postseason banquet and was an honorable mention Academic All-Pac-12 selection in 2016.

2020 SEASON: Started both games and is tied for No. 2 on the team in both tackles (nine) and solo tackles (seven)...At Minnesota (Sept. 13): Tied for No. 2 on the team with four solo tackles as part of a five-tackle performance and played in 51 of 52 defensive snaps, the third most on the defense and a game high for the secondary...Vs. Detroit (Sept. 20): Played in 53 snaps and tied for No. 2 on the team with four tackles (three solo).

## **REGULAR SEASON COMPARISON: DEFENSIVE - NEW ORLEANS SAINTS**

									TAC	KLES		Ν	AISC	
DATE OPP	W/L	GP/GS	TOT	SOLO	ASST	SACK	YDS.	INT	TFL	PD	QBH	TD	FF	FR
10/22/17 GB vs. NO	L	S	6	2	4	0.0	0	0	0	0	0	0	0	0
TOTALS	0/1	1/1	6	2	4	0.0	0	0	0	0	0	0	0	0

## KEVIN KING'S NFL REGULAR SEASON DEFENSIVE STATISTICS

							ТА	CKLE	0			IN	TEDC	СРТ	ION	0	0	EII	MB			ST			MI	22
								UNLE	<u>ہ</u>				TENG	CF I	IUN	<u>ه</u>	υ.	FU	IVID		_	0			IVII	36
DATE	TEAM	GP	GS	TK	S	Α	TFL	YDS	SK	YDS	QBH	NO	YDS	LG	TD	PD	FF	FR	YDS	ΤK	S	A	FF	FR	S	Α
2017	Packers	9	5	31	23	8	1	4	0.0	0.0	0	0	0	0	0	8	0	0	0	1	1	0	0	0	0	0
2018	Packers	6	6	22	16	6	1	2	0.0	0.0	0	1	0	0	0	3	0	1	0	1	1	0	0	0	0	0
2019	Packers	15	14	59	45	14	4	4	1.0	2.0	0	5	54	39	0	17	1	0	0	0	0	0	0	0	0	0
2020	Packers	2	2	9	7	2	0	0	0.0	0.0	0	0	0	0	0	0	0	0	0	0	0	0	0	0	0	0
NFL TO	DTALS	32	27	121	91	30	6	10	1.0	2.0	0	6	54	39	0	28	1	1	0	2	2	0	0	0	0	0

## **KEVIN KING'S NFL POSTSEASON DEFENSIVE STATISTICS**

							Т	ACKL	ES			IN	TERC	EPT	ION	S	0	. FU	MB			<b>S</b> 1	ī		MI	SC
DATE	TEAM	GP	GS	TK	S	A	TFL	YDS	SK	YDS	QBH	NO	YDS	LG	TD	PD	FF	FR	YDS	ΤK	S	A	FF	FR	S	Α
2019	Packers	2	2	7	5	2	0	0	0.0	0.0	0	0	0	0	0	3	0	0	0	0	0	0	0	0	0	0
NFL TO	TALS	2	2	7	5	2	0	0	0.0	0.0	0	0	0	0	0	3	0	0	0	0	0	0	0	0	0	0

## SINGLE-GAME HIGHS: DEFENSIVE

Total Tackles	8 vs. Denver Broncos, Sep 22, 2019	Tackles For Loss	1 at Minnesota Vikings, Dec 23, 2019
	8 at Detroit Lions, Oct 07, 2018		1 vs. Carolina Panthers, Nov 10, 2019
Sacks	1.0 at Chicago Bears, Sep 05, 2019		4 more at 1.
Passes Defensed	4 vs. Philadelphia Eagles, Sep 26, 2019	Interceptions	1 at Minnesota Vikings, Dec 23, 2019
	3 vs. Carolina Panthers, Nov 10, 2019		1 at New York Giants, Dec 01, 2019
Forced Fumbles	1 at Dallas Cowboys, Oct 06, 2019		4 more at 1.
Fumble Recoveries	1 vs. San Francisco 49ers, Oct 15, 2018	Interception Return Yards	39 at Minnesota Vikings, Dec 23, 2019
			15 at Dallas Cowboys, Oct 06, 2019
		Special Teams Tackles	1 vs. San Francisco 49ers, Oct 15, 2018
			1 vs. Chicago Bears, Sep 28, 2017

# SINGLE-GAME HIGHS - POSTSEASON: DEFENSIVE

Total Tackles	4 vs. Seattle Seahawks, Jan 12, 2020
	3 at San Francisco 49ers, Jan 19, 2020

# 2020 GAME-BY-GAME REGULAR SEASON STATISTICS (PACKERS)

		T	ACKL	.ES		IN.	TERCI	EPT	IONS	0	. FUME	3		ST		MIS	SC		
DATE OPPONENT		TK S A SK																	
09/13 at Vikings		5410.0																	
09/20 Lions	S	4 3 1 0.0	0.0	0	0 0	0	0	0	0 0	0 0	0	0	00	0 (	0 0	0	0	W	42-21
2020 TOTALS	2-2	9720.0	0.0	0	0 0	0	0	0	0 0	0	0	0	0 0	0 (	0 0	0	0	2-0	

# 2019 GAME-BY-GAME REGULAR SEASON STATISTICS (PACKERS)

						TA	CKLE	S			IN	TERC	EPT	ION	S	0.	FUI	MB		<b>S</b> 1	Ī		MIS	C		
DATE	OPPONENT	P/S	ТΚ	S	A S	K	YDS	TFL	YDS	QBH	NO	YDS	LG	TD	PD	FF	FR	YDS	TK	S A	FF	FR	S	A	W/L	SCORE
09/05	at Bears	Р	5	5	01	0	2.0	1	2	0	0	0	0	0	1	0	0	0	0	00	0	0	0	0	W	10-3
09/15	Vikings	S	2	0	20	0	0.0	0	0	0	1	0	0	0	0	0	0	0	0	00	0	0	0	0	W	21-16
09/22	Broncos	S	8	8	00	0	0.0	0	0	0	0	0	0	0	0	0	0	0	0	00	0	0	0	0	W	27-16
09/26	Eagles	S	1	1	00	0	0.0	0	0	0	0	0	0	0	4	0	0	0	0	00	0	0	0	0	L	27-34
10/06	at Cowboys	S	6	5	10	0	0.0	0	0	0	1	15	15	0	2	1	0	0	0	00	0	0	0	0	W	34-24
10/14	Lions	S	4	2	20	0	0.0	0	0	0	0	0	0	0	1	0	0	0	0	00	0	0	0	0	W	23-22
10/20	Raiders	S	5	1	40	0	0.0	0	0	0	1	0	0	0	1	0	0	0	0	00	0	0	0	0	W	42-24
10/27	at Chiefs	S	4	4	00	0	0.0	0	0	0	0	0	0	0	0	0	0	0	0	00	0	0	0	0	W	31-24
11/03	at Chargers	S	2	2	00	0	0.0	1	0	0	0	0	0	0	1	0	0	0	0	00	0	0	0	0	L	11-26
11/10	Panthers	S	6	5	10	0	0.0	1	1	0	0	0	0	0	3	0	0	0	0	00	0	0	0	0	W	24-16
11/24	at 49ers	S	4	3	10	0	0.0	0	0	0	0	0	0	0	0	0	0	0	0	00	0	0	0	0	L	8-37
12/01	at Giants	S	2	2	00	0	0.0	0	0	0	1	11	11	0	2	0	0	0	0	00	0	0	0	0	W	31-13
12/08	Washington									GAI	ME I	NAC	TIVE	/IN.	JUF	ł۲									W	20-15
12/15	Bears	S	2	2	00	0	0.0	0	0	0	0	-11	-11	0	0	0	0	0	0	00	0	0	0	0	W	21-13
12/23	at Vikings	S	5	3	20	0	0.0	1	1	0	1	39	39	0	1	0	0	0	0	00	0	0	0	0	W	23-10
12/29	at Lions	S	3	2	10	0	0.0	0	0	0	0	0	0	0	1	0	0	0	0	00	0	0	0	0	W	23-20
2019 T	OTALS	15-14	59	45	14 1	0	2.0	4	4	0	5	54	39	0	17	1	0	0	0	0 0	0	0	0	0	13-3	

		T	ACKL	.ES			INT	TERC	EPT	ION	S	0.	FUM	B	5	ST		MIS	C		
DATE OPPONENT	P/S	TK S A SK	YDS	TFL	YDS	QBH	NO	YDS	LG	TD	PD	FF I	FR YI	DS	TK S I	A FF	FR	S	Α	W/L	SCORE
01/12 Seahawks		4 4 0 0.0																			
01/19 at 49ers		3 1 2 0.0																			
2019 TOTALS	2-2	7520.0	0.0	0	0	0	0	0	0	0	3	0	0	0	00	0 0	0	0	0	1-1	



Ht: 6-2 | Wt: 235 | Born: August 31, 1992 | NFL Games Played/Started: 75/56 | Acquired: FA-20

# AT A GLANCE ...

- Played in 73 games with 54 starts for the Cleveland Browns over six seasons (2014-19) and registered 463 tackles (288 solo), 11½ sacks, two interceptions, 17 passes defensed, four forced fumbles and three fumble recoveries.
- » Voted a Browns defensive captain by teammates for three consecutive seasons (2017-19).
- Registered the most solo tackles (171) and the second-most tackles (281) in the NFL from 2016-17 (Seattle LB Bobby Wagner, 300), according to Sportradar.
- According to Sportradar, was the only player in the NFL to rank in the top five in the league in tackles in both 2016 and 2017.
   Started 38 consecutive games from the beginning of his
- Started 38 consecutive games from the beginning of his sophomore year to the end of his senior season at the University of Iowa and was named defensive captain for each of his final two seasons.

2020 SEASON: Has started both games and currently leads the Packers with 24 tackles (16 solo)... His 24 tackles ranks No. 2 in the NFL through Week 2 (league stats)...At Minnesota (Sept. 13): Logged his first start in a Green Bay uniform, leading the Packers with 12 tackles (six solo) while appearing on all 52 defensive plays. Also appeared on three plays on special teams...Vs. Detroit (Sept. 20): Started and played all 59 defensive snaps and five snaps on special teams, finishing with a team-high 12 tackles (10 solo). Marked his third career game with at least 10 solo tackles and first since notching 10 solo tackles at Pittsburgh (Jan. 1, 2017).

#### **REGULAR SEASON COMPARISON: DEFENSIVE - NEW ORLEANS SAINTS**

									TAC	KLES		Ν	MISC	
DATE OPP	W/L	GP/GS	TOT	SOLO	ASST	SACK	YDS.	INT	TFL	PD	QBH	TD	FF	FR
9/14/14 CLV vs. NO	W	S	4	1	3	0.0	0	0	0	0	0	0	0	0
TOTALS	1/0	1/1	4	1	3	0.0	0	0	0	0	0	0	0	0

### CHRISTIAN KIRKSEY'S NFL REGULAR SEASON DEFENSIVE STATISTICS

						TAC	CKLES	S			IN	TERC	ЕРТ	101	S	0.	FU	MB			ST			MIS	SC
DATE	TEAM	GP	IS T	( S	A	TFL	YDS	SK	YDS	QBH	NO	YDS	LG	TD	PD	_	FR	YDS	TK	S	A	FF	FR		A
2014	Browns	16	8 7	5 41	34	5	15	2.0	7.0	4	0	0	0	0	2	1	0	0	6	6	0	0	0	0	0
2015	Browns	16	5 5	3 34	19	5	20	3.5	13.0	5	0	0	0	0	1	1	1	0	10	6	4	0	0	0	0
2016	Browns	16	16 14	3 93	50	11	36	2.5	16.0	7	0	0	0	0	3	0	0	0	5	3	2	0	0	0	0
2017	Browns	16	16 13	3 86	52	6	19	3.5	13.5	6	0	0	0	0	5	2	1	0	0	0	0	0	0	0	0
2018	Browns	7	7 4	3 29	14	1	3	0.0	0.0	0	2	17	13	0	5	0	1	8	0	0	0	0	0	0	0
2019	Browns	2	2 1	I 6	5	2	3	0.0	0.0	0	0	0	0	0	0	0	0	0	0	0	0	0	0	0	0
2020	Packers	2	2 2	1 16	8	0	0	0.0	0.0	0	0	0	0	0	0	0	0	0	0	0	0	0	0	0	0
NFL TO	OTALS	75	56 48	7 305	182	30	96	11.5	49.5	22	2	17	13	0	16	4	3	8	21	15	6	0	0	0	0

#### SINGLE-GAME HIGHS: DEFENSIVE

...1 more at 1.

Total Tackles	17 vs. Tennessee Titans, Oct 22, 2017 16 vs. New England Patriots, Oct 09, 2016	Tackles For Loss	3 at Pittsburgh Steelers, Jan 01, 2017 2 vs. Tennessee Titans, Sep 08, 2019
Sacks	1.0 vs. Jacksonville Jaguars, Nov 19, 2017		1 more at 2.
	1.0 at Detroit Lions, Nov 12, 2017	Interceptions	1 at Tampa Bay Buccaneers, Oct 21, 2018
	8 more at 1.0.		1 vs. Los Angeles Chargers, Oct 14, 2018
Passes Defensed	2 vs. Los Angeles Chargers, Oct 14, 2018	Interception Return Yards	13 at Tampa Bay Buccaneers, Oct 21, 2018
	1 at Pittsburgh Steelers, Oct 28, 2018		4 vs. Los Angeles Chargers, Oct 14, 2018
	13 more at 1.	Special Teams Tackles	3 vs. Oakland Raiders, Sep 27, 2015
Forced Fumbles	1 vs. Jacksonville Jaguars, Nov 19, 2017		2 vs. Baltimore Ravens, Nov 30, 2015
	1 vs. Tennessee Titans, Oct 22, 2017		2 more at 2.
	2 more at 1.		
Fumble Recoveries	1 at Tampa Bay Buccaneers, Oct 21, 2018		

## 2020 GAME-BY-GAME REGULAR SEASON STATISTICS (PACKERS)

1 at Indianapolis Colts, Sep 24, 2017

						T/	ACKL	.ES			IN	TERC	EPT	ION	S	0.	FUI	MB		S	T		MIS	C		
DATE	OPPONENT	P/S	ТΚ	S	A	SK	YDS	TFL	YDS	QBH	NO	YDS	LG	TD	PD	FF	FR	YDS	TK	S A	FF	FR	S	Α	W/L	SCORE
09/13	at Vikings																								W	
09/20	Lions	S	12	10	2	0.0	0.0	0	0	0	0	0	0	0	0	0	0	0	0	0 0	0	0	0	0	W	42-21
2020 T	OTALS	2-2	24	16	8 (	0.0	0.0	0	0	0	0	0	0	0	0	0	0	0	0	0 0	0	0	0	0	2-0	

2010	SAILE-BI-OI											<u>`</u>		_										
					T	ACKL	ES			INT	ERCE	PTIC	DNS	0	). Fl	JMB		<b>S</b> 1	ſ		MIS	SC		
DATE	OPPONENT	P/S	TK	S A	SK	YDS 1	rfl y	DS	QBH	NO Y	(DS I	.G TI	D P	DFI	F FR	YDS	TK	S A	FF	FR	S	Α	W/L	SCORE
09/08	Titans	S	7	52	2 0.0	0.0	2	3	0	0	0	0	0	0 (	) (	0	0	00	0	0	0	0	L	13-43
09/16	at Jets	S	4	13	8 0.0	0.0	0	0	0	0	0	0	0	0 0	0 0	0	0	00	0	0	0	0	W	23-3
09/22	Rams									INJU	JRED	RES	ER۱	νE									L	13-20
09/29	at Ravens									INJU	JRED	RES	ER۱	νE									W	40-25
10/07	at 49ers									INJU	JRED	RES	ER۱	νE									L	3-31
10/13	Seahawks									INJU	JRED	RES	ER۱	νE									L	28-32
10/27	at Patriots									INJU	JRED	RES	ER۱	νE									L	13-27
11/03	at Broncos									INJU	JRED	RES	ER۱	νE									L	19-24
11/10	Bills									INJU	JRED	RES	ER۱	νE									W	19-16
11/14	Steelers									INJU	JRED	RES	ER۱	νE									W	21-7
11/24	Dolphins									INJU	JRED	RES	ER۱	νE									W	41-24
12/01	at Steelers									INJU	JRED	RES	ER۱	νE									L	13-20
12/08	Bengals									INJU	JRED	RES	ER۱	νE									W	27-19
12/15	at Cardinals									INJU	JRED	RES	ER۱	νE									L	24-38
12/22	Ravens									INJU	JRED	RES	ER۱	νE									L	15-31
12/29	at Bengals									INJU	JRED	RES	ER۱	νE									L	23-33
2019 T	OTALS	2-2	11	65	6 O.O	0.0	2	3	0	0	0	0	0	0 1	0 0	0	0	0 0	0	0	0	0	6-10	



Ht: 6-3 | Wt: 313 | Born: November 4, 1994 | NFL Games Played/Started: 30/16 | Acquired: FA-18

# AT A GLANCE ...

- » Appeared in all 16 games with 10 starts in 2019 and registered 36 tackles (19 solo), 1½ sacks, a forced fumble, a fumble recovery, a QB hit and three QB pressures. Also started both postseason contests and led the defensive line with seven tackles (four solo).
- » Started his rookis season on Green Bay's practice squad before being signed to the active roster on Oct. 6. Played in the final 12 games in 2018 with his five starts corning in the final six weeks of the season, posting 33 tackles (21 solo), a tackle for a loss, four QB pressures and two QB hits.
- » Played in 40 games over four seasons at Northwestern, starting the final 39 contests for the Wildcats. Racked up 101 tackles (46 solo), 18½ tackles for a loss, 3½ sacks, three passes defensed and two forced fumbles.
- » Started all 13 games at DT as a senior, serving as a captain and earning honorable mention All-Big Ten recognition as he helped the Wildcats rank No. 9 in the NCAA in run defense (107.7 ypg).

2020 SEASON: Has played in both games with one start, seeing time on defense and special teams...At Minnesota (Sept. 13): Played 23 snaps on defense and 10 snaps on special teams...Vs. Defroit (Sept. 20): Made his first start of the season, seeing action on 39 plays on defense and 11 plays on special teams.

### TYLER LANCASTER'S NFL REGULAR SEASON DEFENSIVE STATISTICS

				-	-	-	TA	CKLE	S			IN	TERC	EPT	ION	S	0	. FU	MB			ST			MI	SC
DATE	TEAM	GP	GS	TK	S	A	TFL	YDS	SK	YDS	QBH	NO	YDS	LG	TD	PD	FF	FR	YDS	TK	S	Α	FF	FR	S	Α
2018	Packers	12	5	33	21	12	2	4	0.0	0.0	2	0	0	0	0	0	0	0	0	0	0	0	0	0	0	0
2019	Packers	16	10	36	19	17	4	9	1.5	9.0	1	0	0	0	0	0	1	1	0	0	0	0	0	0	0	0
2020	Packers	2	1	0	0	0	0	0	0.0	0.0	0	0	0	0	0	0	0	0	0	0	0	0	0	0	0	0
NFL T	OTALS	30	16	69	40	29	6	13	1.5	9.0	3	0	0	0	0	0	1	1	0	0	0	0	0	0	0	0

#### TYLER LANCASTER'S NFL POSTSEASON DEFENSIVE STATISTICS

						_		ACKL					TERC						MB			ST			MI	SC
DATE	TEAM	GP	GS	ΤK	S	A	TFL	YDS	SK	YDS	QBH	NO	YDS	LG	TD	PD	FF	FR								
2019	Packers	2	2	7	4	3	0	0	0.0	0.0	0	0	0	0	0	0	0	0								
NFL TO	DTALS	2	2	7	4	3	0	0	0.0	0.0	0	0	0	0	0	0	0	0	0	0	0	0	0	0	0	0

#### SINGLE-GAME HIGHS: DEFENSIVE

Total Tackles	10 at Chicago Bears, Dec 16, 2018 8 vs. Denver Broncos, Sep 22, 2019
Sacks	1.0 vs. Carolina Panthers, Nov 10, 2019
Forced Fumbles	0.5 at Los Angeles Chargers, Nov 03, 2019 1 at Kansas City Chiefs, Oct 27, 2019

Fumble Recoveries Tackles For Loss

1 at Kansas City Chiefs, Oct 27, 2019 1 vs. Washington Redskins, Dec 08, 2019 1 vs. Carolina Panthers, Nov 10, 2019 ...4 more at 1.

#### SINGLE-GAME HIGHS - POSTSEASON: DEFENSIVE

Total Tackles

4 vs. Seattle Seahawks, Jan 12, 2020 3 at San Francisco 49ers, Jan 19, 2020

					1	ACK	LES			IN	TERC	EPT	IONS	3	0.	FUI	MB		8	T		MI	SC		
DATE	OPPONENT	P/S	TK	S A	SK	YDS	TFL	YDS	QBH	NO	YDS	LG	TD F	PD	FF	FR	YDS	TK	S A	\ FF	FR	S	A	W/L	SCORE
09/13	at Vikings	Р	0	00	0.0	0.0	0	0	0	0	0	0	0	0	0	0	0	0	0 0	) (	0 (	0	0	W	43-34
09/20	Lions																								42-21
2020 T	OTALS	2-1	0	0 0	0.0	0.0	0	0	0	0	0	0	0	0	0	0	0	0	0 0	) (	0	0	0	2-0	

					T/	ACKLI	ES			INT	ERC	EPT	ION	S	0.	FUM	B		\$1	i		MIS	C		
DATE	OPPONENT	P/S	TK	S	A SK	YDS	TFL	YDS Q	BH	NO	YDS	LG	TD	PD	FF	FR Y	DS	TK	S A	FF I	FR	S	A	W/L	SCORE
09/05	at Bears	Р	0	0	0.0	0.0	0	0	0	0	0	0	0	0	0	0	0	0	00	0	0	0	0	W	10-3
09/15	Vikings	Р	1	1	0 0.0	0.0	0	0	0	0	0	0	0	0	0	0	0	0	00	0	0	0	0	W	21-16
09/22	Broncos	S	8	4	4 0.0	0.0	1	0	0	0	0	0	0	0	0	0	0	0	00	0	0	0	0	W	27-16
09/26	Eagles	S	2	0	2 0.0	0.0	0	0	0	0	0	0	0	0	0	0	0	0	00	0	0	0	0	L	27-34
10/06	at Cowboys	S	2	1	1 0.0	0.0	0	0	0	0	0	0	0	0	0	0	0	0	00	0	0	0	0	W	34-24
10/14	Lions	S	2	0	2 0.0	0.0	0	0	0	0	0	0	0	0	0	0	0	0	00	0	0	0	0	W	23-22
10/20	Raiders	S	3	2	1 0.0	0.0	0	0	0	0	0	0	0	0	0	0	0	0	00	0	0	0	0	W	42-24
10/27	at Chiefs	Р	1	0	1 0.0	0.0	0	0	0	0	0	0	0	0	1	1	0	0	00	0	0	0	0	W	31-24
11/03	at Chargers	S	1	0	1 0.5	1.0	1	0	0	0	0	0	0	0	0	0	0	0	00	0	0	0	0	L	11-26
11/10	Panthers	S	2	1	1 1.0	8.0	1	8	1	0	0	0	0	0	0	0	0	0	00	0	0	0	0	W	24-16
11/24	at 49ers	S	0	0	0.0	0.0	0	0	0	0	0	0	0	0	0	0	0	0	00	0	0	0	0	L	8-37
12/01	at Giants	Р	2	1	1 0.0	0.0	0	0	0	0	0	0	0	0	0	0	0	0	00	0	0	0	0	W	31-13
12/08	Washington	S	7	4	3 0.0	0.0	1	1	0	0	0	0	0	0	0	0	0	0	00	0	0	0	0	W	20-15
12/15	Bears	Р	4	4	0.0	0.0	0	0	0	0	0	0	0	0	0	0	0	0	00	0	0	0	0	W	21-13
12/23	at Vikings	S	1	1	0 0.0	0.0	0	0	0	0	0	0	0	0	0	0	0	0	00	0	0	0	0	W	23-10
12/29	at Lions	Р	0	0	0.0	0.0	0	0	0	0	0	0	0	0	0	0	0	0	00	0	0	0	0	W	23-20
2019 T	OTALS	16-10	36	19	17 1.5	9.0	4	9	1	0	0	0	0	0	1	1	0	0	0 0	0	0	0	0	13-3	

		T	ACKI	LES		IN.	TERC	EPT	ION	S	0.	FUMB		S	Т		MIS	C		
DATE OPPONENT	P/S	TK S A SK	YDS	TFL Y	D <mark>S Q</mark> BH	NO	YDS	LG	TD I	PD	FF I	F <mark>r yds</mark>	TK	S A	FF	FR	S	Α	W/L	SCORE
01/12 Seahawks		4 2 2 0.0																		
01/19 at 49ers	S	3 2 1 0.0	0.0	0	0 0	0	0	0	0	0	0	0 0	0	0 0	0	0	0	0	L	20-37
2019 TOTALS	2-2	7430.0	0.0	0	0 0	0	0	0	0	0	0	0 0	0	0 0	0	0	0	0	1-1	



Ht: 6-5 | Wt: 227 | Born: December 11, 1995 | NFL Games Played/Started: 19/5 | Acquired: FA-18 (PS-Jax.)

# AT A GLANCE ...

- » Played in all 16 games with three starts in 2019 and caught 35 passes for 477 yards (13.6 avg.) and three TDs, with all of his receptions coming in the final 11 contests.
- » Ranked No. 2 on the team in receiving yards and was tied for No. 3 on the team with seven tackles on special teams last season.
- » Registered the first 100-yard receiving game of his career in a victory at the N.Y. Giants in Week 13, pacing the team with a career-high 103 yards and a TD on three receptions (34.3 avg.).
- » Entered the NFL as an undrafted free agent with the Jacksonville Jaguars in May 2018, spending the first 15 weeks of that season on Jacksonville's practice squad before being signed to Green Bay's active roster on Dec. 18, 2018.
- » Appeared in 48 games with 45 starts at Iowa State and finished his career as the school's all-time leader in receptions (241), receiving yards (3,360) and 100-yard receiving games (12).
- » Became the only player in school history to post 40-plus-receptions and 500-plus receiving yards in four consecutive seasons (2014-17).

**2020 SEASON:** Has started both games and has registered seven receptions for 108 yards (15.4 avg.) and a TD...Ranks No. 6 in the NFL in third-down receiving yards with 75 yards on three catches (25.0 avg.)...Also has a 19-yard carry...Al Minnesota (Sept. 13): Started and played 68 of 78 snaps, hauling in four passes for 63 yards (15.8 avg.) and a TD. Early in the fourth quarter, caught a pass down the middle for 38 yards down to the Minnesota 5 on third-and-7. Two plays later, caught a 4-yard TD pass from QB Aaron Rodgers with CB Mike Hughes in tight coverage. Added a 19-yard pickup on an end-around run late in the first quarter down to the Minnesota 25...VS. Detroit (Sept. 20): Started and played 61 of 73 snaps, posting three receptions for 45 yards (15.0 avg.), highlighted by a 25-yard gain on a crossing route in the third quarter.

...2 more at 1.

### ALLEN LAZARD'S NFL REGULAR SEASON RECEIVING STATISTICS

						RECEIVING		
DATE	TEAM	GP	GS	NO.	YDS.	AVG.	LG	TD
2018	Packers	1	0	1	7	7.0	7	0
2019	Packers	16	3	35	477	13.6	43	3
2020	Packers	2	2	7	108	15.4	38	1
NFL T	DTALS	19	5	43	592	13.8	43	4

## ALLEN LAZARD'S NFL POSTSEASON RECEIVING STATISTICS

						RECEIVING		
DATE	TEAM	GP	GS	NO.	YDS.	AVG.	LG	TD
2019	Packers	2	2	3	36	12.0	19	0
NFL T	OTALS	2	2	3	36	12.0	19	0

### SINGLE-GAME HIGHS: RUSHING/RECEIVING

Rush Attempts	1 at Minnesota Vikings, Sep 13, 2020	Longest Receptions	43 at New York Giants, Dec 01, 2019
nuon mitompio	1 at San Francisco 49ers, Nov 24, 2019	Longoot noooptiono	38 at Minnesota Vikings, Sep 13, 2020
Rushing Yards	21 at San Francisco 49ers, Nov 24, 2019	Receiving TDs	1 at Minnesota Vikings, Sep 13, 2020
	19 at Minnesota Vikings, Sep 13, 2020		1 at Detroit Lions, Dec 29, 2019
Longest Runs	21 at San Francisco 49ers, Nov 24, 2019		2 more at 1.
	19 at Minnesota Vikings, Sep 13, 2020	All-purpose yards	103 at New York Giants, Dec 01, 2019
Receptions	5 at Minnesota Vikings, Dec 23, 2019		82 at Minnesota Vikings, Sep 13, 2020
	5 at Kansas City Chiefs, Oct 27, 2019	Special Teams Tackles	2 at New York Giants, Dec 01, 2019
Receiving Yards	103 at New York Giants, Dec 01, 2019		1 vs. Carolina Panthers, Nov 10, 2019
	69 at Detroit Lions, Dec 29, 2019		3 more at 1.
		Most TDs	1 at Minnesota Vikings, Sep 13, 2020
			1 at Detroit Lions, Dec 29, 2019

#### SINGLE-GAME HIGHS - POSTSEASON: RUSHING/RECEIVING

Rush Attempts Rushing Yards	1 vs. Seattle Seahawks, Jan 12, 2020 5 vs. Seattle Seahawks, Jan 12, 2020	Receiving Yards Longest Receptions	36 at San Francisco 49ers, Jan 19, 2020 19 at San Francisco 49ers, Jan 19, 2020
Longest Runs	5 vs. Seattle Seahawks, Jan 12, 2020		13 at San Francisco 49ers, Jan 19, 2020
Receptions	3 at San Francisco 49ers, Jan 19, 2020	All-purpose yards	36 at San Francisco 49ers, Jan 19, 2020 5 vs. Seattle Seahawks, Jan 12, 2020
		Miscellaneous Tackles	1 at San Francisco 49ers Jan 19, 2020

### **100-YARD RECEIVING GAMES (1): REGULAR SEASON**

DATE	TEAM	NO.	YDS.	AVG.	LG	TD
12/01/19	at Giants	3	103	34.3	43	1

			REC	EIVING				RU	SHING				
DATE OPPONE	IT P/S	NO.	YDS.	AVG.	LG	TD	NO.	YDS.	AVG.	LG	TD	W/L	SCORE
09/13 at Vikings	S	4	63	15.8	38	1	1	19	19.0	19	0	W	43-34
09/20 Lions	S	3	45	15.0	25	0	0	0	0.0	0	0	W	42-21
2020 TOTALS	2-2	7	108	15.4	38	1	1	19	19.0	19	0	2-0	

## 2019 GAME-BY-GAME REGULAR SEASON STATISTICS (PACKERS)

				RE	CEIVING				
DATE	OPPONENT	P/S	NO.	YDS.	AVG.	LG	TD	W/L	SCORE
09/05	at Bears	Р	0	0	0.0	0	0	W	10-3
09/15	Vikings	Р	0	0	0.0	0	0	W	21-16
09/22	Broncos	Р	0	0	0.0	0	0	W	27-16
09/26	Eagles	Р	0	0	0.0	0	0	L	27-34
10/06	at Cowboys	Р	0	0	0.0	0	0	W	34-24
10/14	Lions	Р	4	65	16.3	35t	1	W	23-22
10/20	Raiders	S	3	42	14.0	26	0	W	42-24
10/27	at Chiefs	Р	5	42	8.4	14	0	W	31-24
11/03	at Chargers	Р	3	44	14.7	17	0	L	11-26
11/10	Panthers	Р	3	27	9.0	19	0	W	24-16
11/24	at 49ers	Р	1	7	7.0	7	0	L	8-37
12/01	at Giants	Р	3	103	34.3	43	1	W	31-13
12/08	Washington	Р	2	19	9.5	17	0	W	20-15
12/15	Bears	Р	2	14	7.0	10	0	W	21-13
12/23	at Vikings	S	5	45	9.0	15	0	W	23-10
12/29	at Lions	S	4	69	17.3	28t	1	W	23-20
2019 T	OTALS	16-3	35	477	13.6	43	3	13-3	

			REC	EIVING				
DATE OPPONENT	P/S	NO.	YDS.	AVG.	LG	TD	W/L	SCORE
01/12 Seahawks	S	0	0	0.0	0	0	W	28-23
01/19 at 49ers	S	3	36	12.0	19	0	L	20-37
2019 TOTALS	2-2	3	36	12.0	19	0	1-1	



 $\bigcirc$ 

Ht: 6-6 | Wt: 267 | Born: May 19, 1984 | NFL Games Played/Started: 204/174 | Acquired: FA-18

# AT A GLANCE ...

- » Is one of only nine tight ends in NFL history to play in 200-plus regular-season games and post 350-plus receptions.
- » Has played in 204 games since entering the NFL in 2006, the second most among tight ends over that span behind only Raiders TE Jason Witten (210).
- Appeared in 170 contests for the Jacksonville Jaguars during his 12 seasons with the team (2006-17), the third most in franchise history. Played in either 15 or 16 regular-season games in nine of his seasons in Jacksonville.
- Finished his career with the Jaguars ranked No. 3 in team history in receiving yards (4,502) and receptions (375) and No. 2 in receiving TDs (33), tops among tight ends in all three categories.
- » Was named to the Pro Bowl in 2010, the first tight end in team history to be honored, after posting career highs in receptions (58), receiving yards (700) and receiving TDs (10).
- » Ranked No. 1 among NFL tight ends with an average of 16.2 yards per catch in 2009, the top mark by an NFL tight end (min. 32 rec.) since Jaguars TE Ernest Wilford registered a 16.6-yard average in 2005.
- » Helped block for the top four single-season rushing-yardage totals in franchise history (2006-07, 2010, 2017). In 2017, helped the Jaguars lead the league in rushing (141.4 ypg) for the first time in franchise history.
- » Won the Mackey Award in 2005, given to the nation's top tight end, after catching 59 passes for 741 yards (12.6 avg.) and 10 TDs as a senior at UCLA. Is the only tight end in school history to be selected in the first round of the NFL Draft.

2020 SEASON: Has started both games and has one catch for 4 yards...Has helped clear holes for a rushing attack that ranks No. 1 in the NFL in yards per game (208.5) and yards per carry (6.9)...At Minnesota (Sept. 13): Started and played 32 snaps, helping clear holes for the Packers to rush for 158 yards on 32 carries (4.9 avg)...Vs. Detroit (Sept. 20): Started and played 33 snaps, helping the Packers rack up 259 rushing yards on 35 carries (7.4 avg.), the top yardage total for Green Bay since Dec. 28, 2003, vs. Denver (262 yards on 34 carries). Added a 4-yard reception.

## **REGULAR SEASON COMPARISON: RECEIVING - NEW ORLEANS SAINTS**

DATE	OPP	W/L	GP/GS	REC	YDS.	AVG.	TD	LG	TGTS	YAC
11/4/07	JAX @ NO	L	S	4	46	11.5	0	21	0	0
10/2/11	JAX vs. NO	L	S	3	38	12.7	0	18	7	5
12/27/1	5 JAX @ NO	L	S	1	13	13.0	0	13	1	7
TOTALS	1	0/3	3/3	8	97	12.1	0	21	8	12

### MARCEDES LEWIS' NFL REGULAR SEASON RUSHING/RECEIVING STATISTICS

					REC	EIVING				RUS	SHING		
DATE	TEAM	GP	GS	NO.	YDS.	AVG.	LG	TD	NO.	YDS.	AVG.	LG	TD
2006	Jaguars	15	3	13	126	9.7	31	1	0	0	0.0	0	0
2007	Jaguars	16	16	37	391	10.6	25	2	0	0	0.0	0	0
2008	Jaguars	16	16	41	489	11.9	30t	2	0	0	0.0	0	0
2009	Jaguars	15	15	32	518	16.2	47	2	0	0	0.0	0	0
2010	Jaguars	16	16	58	700	12.1	42t	10	0	0	0.0	0	0
2011	Jaguars	15	15	39	460	11.8	62	0	0	0	0.0	0	0
2012	Jaguars	16	15	52	540	10.4	26	4	0	0	0.0	0	0
2013	Jaguars	11	11	25	359	14.4	41	4	0	0	0.0	0	0
2014	Jaguars	8	8	18	206	11.4	63t	2	0	0	0.0	0	0
2015	Jaguars	16	16	16	226	14.1	45	0	0	0	0.0	0	0
2016	Jaguars	10	10	20	169	8.5	37	1	0	0	0.0	0	0
2017	Jaguars	16	16	24	318	13.3	37	5	0	0	0.0	0	0
2018	Packers	16	4	3	39	13.0	30	0	0	0	0.0	0	0
2019	Packers	16	11	15	156	10.4	25	1	0	0	0.0	0	0
2020	Packers	2	2	1	4	4.0	4	0	0	0	0.0	0	0
NFL T	OTALS	204	174	394	4,701	11.9	63t	34	0	0	0.0	0	0

# MARCEDES LEWIS' NFL POSTSEASON RUSHING/RECEIVING STATISTICS

					REC	FIVING				BUS	SHING		
DATE	TEAM	GP	GS	NO.	YDS.	AVG.	LG	TD	NO.	YDS.	AVG.	LG	TD
2007	Jaguars	2	2	6	90	15.0	34	0	0	0	0.0	0	0
2017	Jaguars	3	3	4	21	5.3	16	1	0	0	0.0	0	0
2019	Packers	2	2	2	14	7.0	11	0	0	0	0.0	0	0
NFL TO	DTALS	7	7	12	125	10.4	34	1	0	0	0.0	0	0

## MARCEDES LEWIS' NFL REGULAR SEASON RETURN STATISTICS

			KICKOF	F RETURNS	S				PUNT RET	URNS		
DATE	TEAM	RET.	YDS.	AVG.	LG	TD	NO.	FC	YDS.	AVG.	LG	TD
2006	Jaguars	0	0	0.0	0	0	0	0	0	0.0	0	0
2007	Jaguars	0	0	0.0	0	0	0	0	0	0.0	0	0
2008	Jaguars	0	0	0.0	0	0	0	0	0	0.0	0	0
2009	Jaguars	0	0	0.0	0	0	0	0	0	0.0	0	0
2010	Jaguars	0	0	0.0	0	0	0	0	0	0.0	0	0
2011	Jaguars	0	0	0.0	0	0	0	0	0	0.0	0	0
2012	Jaguars	0	0	0.0	0	0	0	0	0	0.0	0	0
2013	Jaguars	0	0	0.0	0	0	0	0	0	0.0	0	0
2014	Jaguars	0	0	0.0	0	0	0	0	0	0.0	0	0
2015	Jaguars	0	0	0.0	0	0	0	0	0	0.0	0	0
2016	Jaguars	0	0	0.0	0	0	0	0	0	0.0	0	0
2017	Jaguars	0	0	0.0	0	0	0	0	0	0.0	0	0
2018	Packers	0	0	0.0	0	0	0	0	0	0.0	0	0
2019	Packers	0	0	0.0	0	0	0	0	0	0.0	0	0
2020	Packers	0	0	0.0	0	0	0	0	0	0.0	0	0
NFL T	DTALS	0	0	0.0	0	0	0	0	0	0.0	0	0

# MARCEDES LEWIS' NFL POSTSEASON RETURN STATISTICS

			KICKOFF	RETURNS					PUNT RETI	JRNS		
DATE	TEAM	RET.	YDS.	AVG.	LG	TD	NO.	FC	YDS.	AVG.	LG	TD
2007	Jaguars	0	0	0.0	0	0	0	0	0	0.0	0	0
2017	Jaguars	0	0	0.0	0	0	0	0	0	0.0	0	0
2019	Packers	0	0	0.0	0	0	0	0	0	0.0	0	0
NFL TO	DTALS	0	0	0.0	0	0	0	0	0	0.0	0	0

#### SINGLE-GAME HIGHS: RUSHING/RECEIVING

Receptions	7 at Tennessee Titans, Dec 30, 2012 7 at Cleveland Browns, Nov 20, 2011	All-purpose yards	103 at Tennessee Titans, Dec 30, 2012 77 vs. Tampa Bay Buccaneers, Dec 11, 2011
Receiving Yards	103 at Tennessee Titans, Dec 30, 2012 77 vs. Tampa Bay Buccaneers, Dec 11, 2011	Miscellaneous Tackles	1 vs. Philadelphia Eagles, Sep 26, 2019 1 vs. Tennessee Titans, Dec 22, 2013
Longest Receptions	63t at Washington, Sep 14, 2014 62 vs. Tampa Bay Buccaneers, Dec 11, 2011	Most TDs	10 more at 1. 3 vs. Baltimore Ravens, Sep 24, 2017
Receiving TDs	3 vs. Baltimore Ravens, Sep 24, 2017 2 at Houston Texans, Nov 18, 2012 3 more at 2.		2 at Houston Texans, Nov 18, 2012 3 more at 2.
SINGLE-GAM	E HIGHS - POSTSEASON: RUSHIN	G/RECEIVING	

Receptions	4 at New England Patriots, Jan 12, 2008 3 vs. Buffalo Bills, Jan 07, 2018	Receiving TDs All-purpose yards	1 at New England Patriots, Jan 21, 2018 74 at New England Patriots, Jan 12, 2008
Receiving Yards	74 at New England Patriots, Jan 12, 2008		17 vs. Buffalo Bills, Jan 07, 2018
	17 vs. Buffalo Bills, Jan 07, 2018	Most TDs	1 at New England Patriots, Jan 21, 2018
Longest Receptions	34 at New England Patriots, Jan 12, 2008		
	23 at New England Patriots, Jan 12, 2008		

#### **100-YARD RECEIVING GAMES (1): REGULAR SEASON**

DATE	TEAM	NO.	YDS.	AVG.	LG	TD
12/30/12	at Titans	7	103	14.7	25	0

			REC	EIVING				RU	SHING				
DATE OPPONENT	P/S	NO.	YDS.	AVG.	LG	TD	NO.	YDS.	AVG.	LG	TD	W/L	SCORE
09/13 at Vikings	S	0	0	0.0	0	0	0	0	0.0	0	0	W	43-34
09/20 Lions	S	1	4	4.0	4	0	0	0	0.0	0	0	W	42-21
2020 TOTALS	2-2	1	4	4.0	4	0	0	0	0.0	0	0	2-0	

				REC	EIVING					HING				
DATE	OPPONENT	P/S	NO.	YDS.	AVG.	LG	TD	NO.	YDS.	AVG.	LG	TD	W/L	SCORE
09/05	at Bears	S	2	14	7.0	9	0	0	0	0.0	0	0	W	10-3
09/15	Vikings	S	0	0	0.0	0	0	0	0	0.0	0	0	W	21-16
09/22	Broncos	S	1	19	19.0	19	0	0	0	0.0	0	0	W	27-16
09/26	Eagles	Р	2	19	9.5	10	0	0	0	0.0	0	0	L	27-34
10/06	at Cowboys	Р	2	17	8.5	15	0	0	0	0.0	0	0	W	34-24
10/14	Lions	Р	2	50	25.0	25	0	0	0	0.0	0	0	W	23-22
10/20	Raiders	S	0	0	0.0	0	0	0	0	0.0	0	0	W	42-24
10/27	at Chiefs	S	1	11	11.0	11	0	0	0	0.0	0	0	W	31-24
11/03	at Chargers	Р	0	0	0.0	0	0	0	0	0.0	0	0	L	11-26
11/10	Panthers	S	0	0	0.0	0	0	0	0	0.0	0	0	W	24-16
11/24	at 49ers	S	0	0	0.0	0	0	0	0	0.0	0	0	L	8-37
12/01	at Giants	S	1	1	1.0	1t	1	0	0	0.0	0	0	W	31-13
12/08	Washington	S	1	5	5.0	5	0	0	0	0.0	0	0	W	20-15
12/15	Bears	S	1	6	6.0	6	0	0	0	0.0	0	0	W	21-13
12/23	at Vikings	S	1	2	2.0	2	0	0	0	0.0	0	0	W	23-10
12/29	at Lions	Р	1	12	12.0	12	0	0	0	0.0	0	0	W	23-20
2019 T	OTALS	16-11	15	156	10.4	25	1	0	0	0.0	0	0	13-3	

			REC	EIVING				RUS	SHING				
DATE OPPONENT	P/S	NO.	YDS.	AVG.	LG	TD	NO.	YDS.	AVG.	LG	TD	W/L	SCORE
01/12 Seahawks	S	0	0	0.0	0	0	0	0	0.0	0	0	W	28-23
01/19 at 49ers	S	2	14	7.0	11	0	0	0	0.0	0	0	L	20-37
2019 TOTALS	2-2	2	14	7.0	11	0	0	0	0.0	0	0	1-1	



 $\bigcirc$ 

Ht: 6-3 | Wt: 301 | Born: July 27, 1991 | NFL Games Played/Started: 88/88 | Acquired: D5a-14

# AT A GLANCE ...

- » Has started at center in all 88 contests he has played in since entering the league in 2014. Currently has a streak of 59 consecutive regular-season games started.
- » Has helped the offense average 4.49 yards per carry since entering the NFL in 2014, which ranks No. 4 in the league over that span.
- » Was the only player on offense to play every snap for the Packers in 2018, the third time in his career that he played 100 percent of the offensive snaps in a season (2014, 2017).
- Started all 16 games in 2018 and was named a Pro Bowl alternate for the first time in his career as he helped the Packers rank No. 2 in the NFL in yards per carry (5.01) and giveaways (15) and No. 1 in rushing first-down percentage (29.4).
- Started every game in 2014, becoming the first rookie center to open every game for the Packers since the league went to a 16game schedule in 1978.
- Was named to the PFWA's All-Rookie team in 2014, the first Green Bay center to be honored since its inception in 1974.
- » Became the first Green Bay rookie to start at center in the season opener since the 1970 AFL-NFL merger.
- » Was named first-team All-Big Ten by both the coaches and the media as a senior in 2013, helping Ohio State rank No. 5 in the nation in rushing (308.6 yards per game). Was part of a Buckeyes team that won 24 consecutive games from 2012-13.

2020 SEASON: Has started both games at C and has helped the Packers rank No. 1 in the NFL in total offense (505.0 ypg), rushing offense (208.5 ypg), scoring (42.5 ppg), yards per play (7.11 avg.), yards per carry (6.22 avg.) and time of possession (38:01)...Part of a line that has allowed just one sack on the season (tied for No. 1 in the league), tied for the fewest in franchise history in the first two games...At Minnesota (Sept. 13): Started at C and played all 78 snaps, helping the Packers register their first zero-sack game against the Vikings since Oct. 24, 2010, and their first game in franchise history with 40-plus points, 500-plus yards, 30-plus first downs and no turnovers. Blocked for OB Aaron Rodgers as he connected on 32 of 4 passes for 364 yards and four TDs with no INTs for a 127.5 rating...Vs. Detroit (Sept. 20): Started at C and played 65 of 73 snaps, missing the final eight plays due to injury (hand). Helped clear holes for RB Aaron Jones' career-high 166 rushing yards and two TDs on 18 carries (9.3 avg.) as Jones finished with a career-best 236 yards from scrimmage, the third most in a game in franchise history. Part of an offense that racked up 259 yards rushing on 35 attempts (7.4 avg.), the top yardage total by Green Bay since Dec. 28, 2003, vs. Denver (262 yards on 34 carries). Also was part of a line that allowed just one sack of Rodgers on the atternoon.

## COREY LINSLEY'S NFL REGULAR SEASON STATISTICS

DATE	TEAM	GP	GS
2014	Packers	16	16
2015	Packers	13	13
2016	Packers	9	9
2017	Packers	16	16
2018	Packers	16	16
2019	Packers	16	16
2020	Packers	2	2
NFL TO	DTALS	88	88

## COREY LINSLEY'S NFL POSTSEASON STATISTICS

DATE	TEAM	GP	GS
2014	Packers	2	2
2015	Packers	2	2
2016	Packers	3	3
2019	Packers	2	2
NFL TO	TALS	9	9

DATE OPP	ONENT P/S	1	W/L	S
09/13 at V	ikings S		W	4
09/20 Lior	s S		W	4
2020 TOTAL	.S 2-2		2-0	



Ht: 6-4 | Wt: 219 | Born: November 2, 1998 | Acquired: D1-20

# AT A GLANCE ...

- » Finished his career at Utah State ranked No. 2 in school history in passing yards (8,600), completions (689) and attempts (1,125), tied for No. 2 in TD passes (60), and No. 3 in completion percentage (61.2) despite playing just three seasons.
- » Set school career records for total offense (9,003 yards), 300-yard passing games (12) and completions of 80-plus yards (four)
- » Earned honorable mention All-Mountain West recognition as a junior in 2019 after setting a single-season school record with 293 completions and posting 3,402 passing yards, the second most in a season in school history.
- As a sophomore in 2018, set Utah State single-season records for TD passes (32), passing yards (3,567) and 300-yard passing games (seven)
- Became just the fifth Utah State player in school history to be selected in the first round of the NFL draft, joining Bill Munson (L.A. Rams, 1964, No. 7 overall) as the only QBs in school history to be picked in the first round.
- Became the ninth QB in franchise history and the fourth since the 1970 AFL-NFL merger to be selected in the first round by the Packers
- Was named the California Interscholastic Foundation (CIF) Division 1 Valley League Offensive Player of the Year by the Bakersfield Californian and earned all-area co-MVP honors as a senior in 2015 at Liberty High School in Bakersfield, Calif.

## CAREER HIGHLIGHTS

- Selected by the Packers in the first round (No. 26 overall) of the 2020 NFL Draft, a pick obtained from the Miami Dolphins in exchange for Green Bay's first-round pick (No. 30 overall) and its fourth-round selection (No. 136). Became just the fifth Utah State player in school history to be selected in the first round of the NFL draft, joining Bill Munson (L.A. Rams, 1964, No. 7 overall) as the only QBs in »

- school history to be picked in the first round. Became the ninth QB in franchise history and the fourth
- 22 since the 1970 AFL-NFL merger to be selected in the first round by the Packers.
- Tound by une rackers. Joined Utah's Alex Smith (No. 1 overall by San Francisco in 2005) and Wyoming's Josh Allen (No. 7 overall by Buffalo in 2018) as the only QBs in Mountain West Conference history to be selected in the first round. 33
- Thished his career at Utah State ranked No. 2 in school history in passing yards (8,600), completions (689) and attempts (1,125), tied for No. 2 in TD passes (60) and No. 3 in completion percentage (61.2) despite playing just three seasons
- » Set school career records for total offense (9,003 yards). 300-yard passing games (12) and completions of 80-plus yards (four).
- Earned honorable mention All-Mountain West recognition as a junior in 2019 after setting a single-season school record with 293 completions and posting 3,402 passing yards, the second most in a season in school history. As a sophomore in 2018, set Utah State single-season records for TD passes (32), passing yards (3,567) and 300-yard pascing name (seven)
- 33
- Appeared in 12 games (seven). Appeared in 12 games and started the final six contests of the season as a redshirt freshman, setting a single-season school record for passing yards (1,631) by a freshman. Was named the California Interscholastic Foundation (CIF)
- Division 1 Valley League Offensive Player of the Year by the Bakersfield Californian and earned all-area co-MVP honors as a senior in 2015 at Liberty High School in Bakersfield. Calif.
- As a senior at Liberty High, threw for 2,148 yards and 24 » TDs while rushing for 806 yards and eight TDs as he led the Lions to their first-ever Central Section Division I title.
- Earned his degree in human movement science.
- 2020 SEASON: Has been inactive (third QB) for both games.

							PA	SSIN	G					l I	RUSHI	NG			
DATE	OPPONENT	P/S	ATT	CMP	YDS	PCT	Y/A	Y/C	TD	INT	LG	SK/YD	RATE	ATT	YDS	LG	TD	W/L	SCORE
09/13	at Vikings								IN	IACTI	VE							W	43-34
09/20	Lions								IN	IACTI	VE							W	42-21
2020 T	OTALS	0-0	0	0	0	0.0	0.0	0.0	0	0	0	0/0	0.0	0	0	0	0	2-0	



 $(\mathbf{e})$ 

Ht: 6-6 | Wt: 296 | Born: June 9, 1994 | NFL Games Played/Started: 65/37 | Acquired: D4b-16

# AT A GLANCE ...

- » Has only missed one game in his first five seasons, appearing in 64 regular-season contests with 36 starts.
- » Started all 16 games for the first time in his career in 2019 and recorded a career-high 62 tackles (33 solo), his first career interception, and also started both playoff games.
- » Saw action in all 16 contests and made eight starts in 2018, setting career highs in solo tackles (39), sacks (three) and passes defensed (four) while also registering the first forced fumble of his career.
- » Played in all 16 games with 11 starts in 2017 and registered 34 tackles (22 solo), two sacks, seven tackles for a loss, a fumble recovery for a touchdown, two passes defensed, eight quarterback hits and six OB pressures.
- » Saw action in 15 games as a rookie in 2016 and registered 14 tackles (eight solo), two sacks, three tackles for a loss, nine QB pressures and three QB hits. Also appeared in all three postseason contests and recorded two tackles (one solo) and a QB pressure.
- » Played in 48 games with 33 starts for Northwestern and registered 134 tackles (83 solo), 31½ tackles for a loss, 12½ sacks, three interceptions (one returned for a TD), 21 passes defensed, three fumble recoveries and three forced fumbles.

2020 SEASON: Started both contests, recording two tackles (one solo)...At Minnesota (Sept. 13): Led the defensive line with 39 defensive snaps played while also appearing on eight plays on special teams...Vs. Detroit (Sept. 20): Started his 26th consecutive game (including the postseason) and played 44 snaps (most among Packers DL) and registered two tackles (one solo) while also playing 11 snaps on special teams.

### **REGULAR SEASON COMPARISON: DEFENSIVE - NEW ORLEANS SAINTS**

									TAC	KLES		Ν	AISC	
DATE OPP	W/L	GP/GS	TOT	SOLO	ASST	SACK	YDS.	INT	TFL	PD	QBH	TD	FF	FR
10/22/17 GB vs. NO	L	S	1	1	0	0.0	0	0	1	0	0	0	0	0
TOTALS	0/1	1/1	1	1	0	0.0	0	0	1	0	0	0	0	0

#### DEAN LOWRY'S NFL REGULAR SEASON DEFENSIVE STATISTICS

																							_	-		
							TAC	KLE	<u>s</u>			IN	TERC	EPT	101	S	0.	. FU	MB		_	ST	i		MI	SC
DATE	TEAM	GP	GS	TK	S	Α	TFL	YDS	SK	YDS	QBH	NO	YDS	LG	TD	PD	FF	FR	YDS	TK	S	Α	FF	FR	S	Α
2016	Packers	15	0	14	8	6	3	20	2.0	19.0	2	0	0	0	0	1	0	0	0	0	0	0	0	0	0	0
2017	Packers	16	11	34	22	12	5	28	2.0	21.0	5	0	0	0	0	2	0	1	62	0	0	0	0	0	0	0
2018	Packers	16	8	57	39	18	6	27	3.0	23.0	4	0	0	0	0	4	1	1	0	0	0	0	0	0	0	0
2019	Packers	16	16	62	33	29	5	2	0.0	0.0	9	1	7	7	0	2	0	1	0	0	0	0	0	0	0	0
2020	Packers	2	2	2	1	1	0	0	0.0	0.0	0	0	0	0	0	0	0	0	0	0	0	0	0	0	0	0
NFL T	DTALS	65	37	169	103	66	19	77	7.0	63.0	20	1	7	7	0	9	1	3	62	0	0	0	0	0	0	0

#### **DEAN LOWRY'S NFL POSTSEASON DEFENSIVE STATISTICS**

																									_	
							T	ACKL	ES			IN	TERC	EPT	ION	S	0.	. FU	MB			ST			MI	SC
DATE	TEAM	GP	GS	ΤK	S	A	TFL	YDS	SK	YDS	QBH	NO	YDS	LG	TD	PD	FF	FR	YDS	ΤK	S	A	FF	FR	S	Α
2016	Packers	3	0	2	1	1	0	0	0.0	0.0	0	0	0	0	0	0	0	0	0	0	0	0	0	0	0	0
2019	Packers	2	2	5	2	3	0	0	0.0	0.0	0	0	0	0	0	0	0	0	0	0	0	0	0	0	0	0
NFL T	OTALS	5	2	7	3	4	0	0	0.0	0.0	0	0	0	0	0	0	0	0	0	0	0	0	0	0	0	0

#### SINGLE-GAME HIGHS: DEFENSIVE

Total Tackles	9 vs. Denver Broncos, Sep 22, 2019
	7 at Minnesota Vikings, Dec 23, 2019
Sacks	1.0 vs. Arizona Cardinals, Dec 02, 2018
	1.0 at Minnesota Vikings, Nov 25, 2018 4 more at 1.0.
Passes Defensed	2 vs. Detroit Lions. Dec 30, 2018
	1 at Minnesota Vikings, Dec 23, 2019 6 more at 1.
Forced Fumbles	1 at Chicago Bears, Dec 16, 2018
i orocu i dilibica	1 at 0110ago Doars, D60 10, 2010

Fumble	Recoveries

Tackles For Loss

 Interceptions
 1 vs. Chicago Bears, Dec 15, 2019

 Interception Return Yards
 7 vs. Chicago Bears, Dec 15, 2019

1 vs. Minnesota Vikings, Sep 15, 2019 1 at Chicago Bears, Dec 16, 2018 ... 1 more at 1. 3 vs. Denver Broncos, Sep 22, 2019 2 at Minnesota Vikings, Nov 25, 2018 ... 1 more at 2. 1 vs. Chicago Bears, Dec 15, 2019 Vs. Chicago Bears, Dec 15, 2019

# SINGLE-GAME HIGHS - POSTSEASON: DEFENSIVE

Total Tackles	4 vs. Seattle Seahawks, Jan 12, 2020
	1 at San Francisco 49ers, Jan 19, 2020
	2 more at 1.

## 2020 GAME-BY-GAME REGULAR SEASON STATISTICS (PACKERS)

		T	ACKL	.ES			IN.	TERC	EPT	ION	S	0.	FUMB			ST		MIS	SC		
DATE OPPONENT	P/S	TK S A SK	YDS	TFL	YDS	QBH	NO	YDS	LG	TD F	PD	FF	FR YD	S '	TK S	A FF	FR	S	Α	W/L	SCORE
09/13 at Vikings	S	0 0 0 0.0	0.0	0	0	0	0	0	0	0	0	0	0	0	00	0 0	) ()	0	0	W	43-34
09/20 Lions	S	2 1 1 0.0	0.0	0	0	0	0	0	0	0	0	0	0	0	00	0 0	) ()	0	0	W	42-21
2020 TOTALS	2-2	2110.0	0.0	0	0	0	0	0	0	0	0	0	0	0	00	0 0	) ()	0	0	2-0	

# 2019 GAME-BY-GAME REGULAR SEASON STATISTICS (PACKERS)

					T/	ACKLI	ES			INT	ERC	EPT	ION	S	0.	FUMB		S	Г		MIS	C		
DATE	OPPONENT	P/S	TK	S	A SK	YDS	TFL	YDS QE	BH	NO	YDS	LG	TD	PD	FF	FR YDS	T	KSA	FF	FR	S	A	W/L	SCORE
09/05	at Bears	S	4	1	3 0.0	0.0	0	0	1	0	0	0	0	0	0	0 (	)	000	0	0	0	0	W	10-3
09/15	Vikings	S	3	1	2 0.0	0.0	1	2	1	0	0	0	0	0	0	1 (		000	0	0	0	0	W	21-16
09/22	Broncos	S	9	5	4 0.0	0.0	3	0	1	0	0	0	0	0	0	0 (		000	0	0	0	0	W	27-16
09/26	Eagles	S	3	3	0.0	0.0	0	0	2	0	0	0	0	0	0	0 (		000	0	0	0	0	L	27-34
10/06	at Cowboys	S	2	2	0 0.0	0.0	0	0	1	0	0	0	0	0	0	0 (		000	0	0	0	0	W	34-24
10/14	Lions	S	4	4	0.0 0	0.0	0	0	0	0	0	0	0	0	0	0 (		000	0	0	0	0	W	23-22
10/20	Raiders	S	2	2	0 0.0	0.0	0	0	0	0	0	0	0	0	0	0 (		000	0	0	0	0	W	42-24
10/27	at Chiefs	S	3	2	1 0.0	0.0	0	0	2	0	0	0	0	0	0	0 (		000	0	0	0	0	W	31-24
11/03	at Chargers	S	3	0	3 0.0	0.0	0	0	1	0	0	0	0	0	0	0 (		000	0	0	0	0	L	11-26
11/10	Panthers	S	5	3	2 0.0	0.0	0	0	0	0	0	0	0	0	0	0 (		000	0	0	0	0	W	24-16
11/24	at 49ers	S	2	1	1 0.0	0.0	0	0	0	0	0	0	0	0	0	0 (		000	0	0	0	0	L	8-37
12/01	at Giants	S	6	4	2 0.0	0.0	1	0	0	0	0	0	0	0	0	0 (		000	0	0	0	0	W	31-13
12/08	Washington	S	5	1	4 0.0	0.0	0	0	0	0	0	0	0	0	0	0 (		000	0	0	0	0	W	20-15
12/15	Bears	S	1	0	1 0.0	0.0	0	0	0	1	7	7	0	1	0	0 (		000	0	0	0	0	W	21-13
12/23	at Vikings	S	7	2	5 0.0	0.0	0	0	0	0	0	0	0	1	0	0 (	)	000	0	0	0	0	W	23-10
12/29	at Lions	S	3	2	1 0.0	0.0	0	0	0	0	0	0	0	0	0	0 (	)	000	0	0	0	0	W	23-20
2019 T	OTALS	16-16	62	33	29 0.0	0.0	5	2	9	1	7	7	0	2	0	1 (	)	000	0	0	0	0	13-3	

		T	ACKL	.ES			INT	ERCI	EPT	ION	S	0.	FUMB		S1			MIS	C		
DATE OPPONENT	P/S	TK S A SK	YDS	TFL	YDS (	QBH	NO	YDS	LG '	TD F	PD	FF I	FR YD	1	r <mark>k s a</mark>	FF I	FR	S	A	W/L	SCORE
01/12 Seahawks		4 2 2 0.0																			
01/19 at 49ers	S	1010.0	0.0	0	0	0	0	0	0	0	0	0	0		$0 \ 0 \ 0$	0	0	0	0	L	20-37
2019 TOTALS	2-2	5230.0	0.0	0	0	0	0	0	0	0	0	0	0		000	0	0	0	0	1-1	



AT A GLANCE ...

- » A third-year player out of Tulane University, was originally drafted by the New York Jets in the sixth round (No. 179 overall) of the 2018 NFL Draft.
- » Was traded on Aug. 31, 2019, to the Seattle Seahawks.
- » Spent part of last season on the practice squads of the Seahawks and Jacksonville Jaguars before being promoted to the Jaguars' active roster, where he went on to play in four games with one start.
- » As a rookie, played in 16 games with two starts for the Jets, recording 19 tackles (16 solo) and a pass defensed.

2020 SEASON: Signed with Green Bay on Sept. 7 and was inactive for the first two games...At Minnesota (Sept. 13): Inactive (healthy scratch)...Vs. Detroit (Sept. 20): Inactive (healthy scratch).

## PARRY NICKERSON'S NFL REGULAR SEASON DEFENSIVE STATISTICS

							T/	ACKLI	ES			IN	TERC	EPT	ION	S	0.	FU	MB			ST			MI	SC
DATE	TEAM	GP	GS	TK	S	Α	TFL	YDS	SK	YDS	QBH	NO	YDS	LG	TD	PD	FF	FR	YDS	ТΚ	S	Α	FF	FR	S	Α
2018	Jets	16	2	19	16	3	1	7	0.0	0.0	0	0	0	0	0	1	0	0	0	2	2	0	0	0	0	0
2019	Jaguars	4	1	3	2	1	0	0	0.0	0.0	0	0	0	0	0	0	0	0	0	3	2	1	0	0	0	0
NFL T	OTALS	20	3	22	18	4	1	7	0.0	0.0	0	0	0	0	0	1	0	0	0	5	4	1	0	0	0	0

## SINGLE-GAME HIGHS: DEFENSIVE

 Total Tackles
 6 vs. Minnesota Vikings, Oct 21, 2018

 6 vs. Denver Broncos, Oct 07, 2018

 Passes Defensed

 1 vs. Indianapolis Colts, Oct 14, 2018

Tackles For Loss Special Teams Tackles 1 vs. Minnesota Vikings, Oct 21, 2018 2 at Atlanta Falcons, Dec 22, 2019 1 at Oakland Raiders, Dec 15, 2019 ...2 more at 1.

### 2020 GAME-BY-GAME REGULAR SEASON STATISTICS (PACKERS)

	TACKLES INTERCEPTIONS O. FUMB ST MIS	SC	
DATE OPPONENT P/S	TK S A SK YDS TFL YDS QBH NO YDS LG TD PD FF FR YDS TK S A FF FR S	A W/L	SCORE
09/13 at Vikings	INACTIVE	W	43-34
09/20 Lions	INACTIVE	W	42-21
2020 TOTALS	0000.00.0000000000000000000000000000000	0 2-0	

# 2019 GAME-BY-GAME REGULAR SEASON STATISTICS (SEAHAWKS/JAGUARS)

				T	ACKLE	S		I	ITERC	EPT	ION	S	0.	FUMB		ST	-		MIS	C		
DATE	OPPONENT	P/S	TK S A	SK	YDS T	FL YD	S QBI	I NO	) YDS	LG	TD I	PD	FF I	RYD	S T	KSA	FF F	R	S	A	W/L	SCORE
09/08	Bengals							Ν	10T 0	NR	OSTE	R									W	21-20
09/15	at Steelers							Ρ	RACT	CE S	SQU	AD									W	28-26
09/22	Saints							Ρ	RACT	CE S	SQU	AD									L	27-33
09/29	at Cardinals							Ρ	RACT	CE S	SQU	AD									W	27-10
10/03	Rams							Ρ	RACT	CES	SQU	AD									W	30-29
10/13	at Browns							Ρ	RACT	CE S	SQU	AD									W	32-28
10/20	at Bengals								INA	CTI	VE										W	27-17
11/03	Texans							Ρ	RACT	CE S	SQU	AD									L	3-26
12/08	Chargers	Р	000	0.0	0.0	0	0 (	) (	) ()	0	0	0	0	0	0	000	0	0	0	0	L	10-45
12/15	at Raiders	Р	000	0.0	0.0	0	0 (	) (	) (	0	0	0	0	0	0	110	0	0	0	0	W	20-16
12/22	at Falcons	Р	000	0.0	0.0	0	0 (	) (	) (	0	0	0	0	0	0	211	0	0	0	0	L	12-24
12/29	Colts	S	321	0.0	0.0	0	0 (	) (	) (	0	0	0	0	0	0	000	0	0	0	0	W	38-20
2019 T	OTALS	4-1	321	0.0	0.0	0	0 (	וו	) (	0	0	0	0	0	0	321	0	0	0	0	8-4	



Ht: 6-7 | Wt: 314 | Born: January 2, 1996 | NFL Games Played/Started: 2/0 | Acquired: FA-19

## AT A GLANCE ...

- » Was inactive for three games for the Packers in 2019 before being placed on injured reserve (elbow) on Dec. 21. Was signed to the active roster from the practice squad on Nov. 26, 2019 after spending the first 11 weeks of the season on the practice squad.
- » Signed by Green Bay as an undrafted free agent on May 3, 2019.
   » Played in 45 games with 32 starts over four seasons (2015-18) at Virginia Tech, lining up as a starter at left tackle for two seasons (2016-17) before moving to right tackle for his senior season.

2020 SEASON: Has appeared in both games, seeing limited action on offense and special teams...At Minnesota (Sept. 13): Made his NFL debut, appearing on seven plays on special teams (field goals and extra points)...Vs. Detroit (Sept. 20): Saw his first NFL action from scrimmage, taking over at LT for David Bakhtiari for the final five plays of the game with the Packers leading, 42-21. Also appeared on six plays on special teams.

## YOSH NIJMAN'S NFL REGULAR SEASON STATISTICS

DATE	TEAM	GP	GS
2020	Packers	2	0
NFL TO	TALS	2	0

DATE	OPPONENT	P/S	W/L	SCORE
09/13	at Vikings	Р	W	43-34
09/20	Lions	Р	W	42-21
2020 1	OTALS	2-0	2-0	





Ht: 6-3 | Wt: 313 | Born: July 30, 1993 | NFL Games Played/Started: 42/8 | Acquired: FA-16

# AT A GLANCE ...

- » Matched his career-high with 14 games played last season, seeing significant time at center in relief of an injured Corey Linsley in Week 5 at Dallas (55 snaps) and in Week 17 at Detroit (68 snaps).
- » Made a career-best four starts in 2018, opening two games at left guard and two at right guard.
- Played in 12 games with two starts in 2017, opening at LG in Week 4 vs. Chicago and at RG in Week 17 at Detroit.
   Spent the entire 2016 season on Green Bay's practice squad. Was
- » Spent the entire 2016 season on Green Bay's practice squad. Was originally signed by the Packers as an undrafted free agent on June 1, 2016, after participating in Green Bay's rookie orientation camp that May on a tryout basis.
- » Appeared in 44 career games with 26 starts at Duke, closing out his career with 21 consecutive starts at LG.
- » Earned honorable mention All-Atlantic Coast Conference recognition from the Atlantic Coast Sports Media Association and the conference's coaches as a senior in 2015 after helping pave the way for an offense that averaged 192.9 rushing yards per game.

**2020 SEASON:** Has started both games, opening one at LG and one at RG...Has helped the Packers rank No. 1 in the NFL in total offense (505.0 ypg), rushing offense (208.5 ypg), scoring (42.5 ppg), yards per play (7.11 avg.), yards per carry (6.22 avg.) and time of possession (38:01)...Part of a line that has allowed just one sack on the season (tied for No. 1 in the league), tied for the fewest in franchise history in the first two games...At Minnesota (Sept. 13): Started at LG, appearing on the first 25 snaps of the game before departing in the second quarter due to a shoulder injury, and did not return. Helped the offense rack up 271 total yards in the first haf...**Vs. Detroit (Sept. 20)**: Started at RG and played all 73 snaps with the first 65 snaps at RG and the final eight at C in place of an injured Corey Linsley (hand). Helped clear holes for RB Aaron Jones: career-high 168 rushing yards and two TDs on 18 carries (9.3 avg.) as Jones finished with a carere-best 236 yards from scrimmage, the third most in a game in franchise history. Part of an offense that racked up 259 yards rushing on 35 attempts (7.4 avg.), the top yardage total by Green Bay since Dec. 28, 2003, vs. Denver (262 yards on 34 carries). Also was part of a line that allowed insu one sack of ROders on the atfernoon.

### LUCAS PATRICK'S NFL REGULAR SEASON STATISTICS

DATE	TEAM	GP	GS
2017	Packers	12	2
2018	Packers	14	4
2019	Packers	14	0
2020	Packers	2	2
NFL TO	TALS	42	8

LUC	AS PATRI	CK'S NFL	. POSI	ISEASON STATISTICS
DATE	TEAM	GP	GS	
2019	Packers	2	0	
NFL TO	DTALS	2	0	

OPPONENT	P/S	W/L	S
at Vikings	S	W	4
) Lions	S	W	4
) TOTALS	2-2	2-0	



 $\bigcirc$ 

Ht: 6-3 | Wt: 238 | Born: September 7, 1995 | Acquired: FA-19

2020 SEASON: Inactive for Weeks 1-2 (groin).

# AT A GLANCE ...

- » Spent the entire 2019 season on the Packers' practice squad after originally signing with Green Bay as an undrafted free agent on May 3, 2019.
- » Played in 41 games with 22 starts over four seasons at Arkansas (2014, 2016-18), seeing action at linebacker and at defensive end. Totaled 105 tackles (54 solo), 18½ tackles for a loss, 7½ sacks, 16 QB hurries, four forced fumbles, two fumble recoveries and two passes defensed.
- » Attended Dillard High School in Fort Lauderdale, Fla., where he registered 83 tackles, 34 tackles for a loss, 25 sacks and four forced fumbles as a senior in 2013. Saw time at cornerback, safety, LB and DE for the Panthers.
- » His cousin, Darius Butler, played defensive back in the NFL for nine seasons with the New England Patriots (2009-10), Carolina Panthers (2011) and Indianapolis Colts (2012-17).

## 2020 GAME-BY-GAME REGULAR SEASON STATISTICS (PACKERS)

	TACKLES	INTERCEPTIONS	O. FUMB	ST	MISC		
DATE OPPONENT P/S	TK S A SK YDS TFL YDS QBH	NO YDS LG TD PD	FF FR YDS	TK S A FF FR	S A	W/L	SCORE
09/13 at Vikings	G	AME INACTIVE/INJU	RY			W	43-34
09/20 Lions	G	AME INACTIVE/INJU	IRY			W	42-21
2020 TOTALS	0000.00.000000	0 0 0 0 0	0 0 0	000 0 0	0 0	2-0	

### 2019 GAME-BY-GAME REGULAR SEASON STATISTICS (PACKERS)

		TACKLES INTERCEPTIONS O. FUMB ST MIS	C	
DATE	OPPONENT P/S	TK S A SK YDS TFL YDS QBH NO YDS LG TD PD FF FR YDS TK S A FF FR S	A W/L	SCORE
09/05	at Bears	PRACTICE SQUAD	W	10-3
09/15	Vikings	PRACTICE SQUAD	W	21-16
09/22	Broncos	PRACTICE SQUAD	W	27-16
09/26	Eagles	PRACTICE SQUAD	L	27-34
10/06	at Cowboys	PRACTICE SQUAD	W	34-24
10/14	Lions	PRACTICE SQUAD	W	23-22
10/20	Raiders	PRACTICE SQUAD	W	42-24
10/27	at Chiefs	PRACTICE SQUAD	W	31-24
11/03	at Chargers	PRACTICE SQUAD	L	11-26
11/10	Panthers	PRACTICE SQUAD	W	24-16
11/24	at 49ers	PRACTICE SQUAD	L	8-37
12/01	at Giants	PRACTICE SQUAD	W	31-13
12/08	Washington	PRACTICE SQUAD	W	20-15
12/15	Bears	PRACTICE SQUAD	W	21-13
12/23	at Vikings	PRACTICE SQUAD	W	23-10
12/29	at Lions	PRACTICE SQUAD	W	23-20
2019 T	OTALS	0000.00.000000000000000000000000	0 13-3	

	TACKLES	INTERCEPTIONS	O. FUMB	ST	MISC		
DATE OPPONENT P/S	TK S A SK YDS TFL YDS QBH	NO YDS LG TD PD	FF FR YDS	TK S A FF FR	S A	W/L	SCORE
01/12 Seahawks		PRACTICE SQUAD				W	28-23
01/19 at 49ers		PRACTICE SQUAD				L	20-37
2019 TOTALS	0000.00.000000	0 0 0 0 0	000	00000	0 0	1-1	



Ht: 5-11 | Wt: 186 | Born: December 28, 1993 | NFL Games Played/Started: 20/4 | Acquired: FA-18

# AT A GLANCE ...

- » Set career highs in 2019 in games played (13), starts (four), total tackles (30), solo tackles (23) and passes defensed (one). Also tied for the team lead with a career-best nine tackles on special teams.
- » After being released by the Kansas City Chiefs following the 2018 training camp, spent Weeks 2-9 on the Packers' practice squad before being elevated to Green Bay's active roster, where he would go on to play in five games before being placed on injured reserve (shoulder) on Dec. 22, 2018.
  » Spent his entire rookie season (knee) and the first eight games of
- » Spent his entire rookie season (knee) and the first eight games of his second season (ankle) on injured reserve. After being released by the San Francisco 49ers on Oct. 31, 2017, was signed to the Kanasa City Chief's practice squad on Nov. 9, 2017, where he would finish the season.
- » Was selected by the San Francisco 49ers in the third round of the 2016 NFL Draft with the No. 68 overall pick.
- Played in 27 games with seven starts in three seasons (2013-15) at Mississippi State, totaling 99 tackles (69 solo), 5½ tackles for a loss, five INTs and 13 passes defensed. Missed the second half of his senior season with a knee injury.

2020 SEASON: Has played in both games, logging three tackles (all solo), one quarterback hit, one pass defensed and one special teams tackle... At Minnesota (Sept. 13): Appeared on 24 plays on defense and 18 plays on special teams, logging two tackles (both solo) on defense. Also posted one assisted special teams tackle...Vs. Detroit (Sept. 20): Played on 12 snaps on defense and 23 snaps on special teams, finishing with one solo tackle, one quarterback hit and one pass defensed.

#### WILL REDMOND'S NFL REGULAR SEASON DEFENSIVE STATISTICS

							T/	ACKLI	ES			INTERCEPTIONS						FU	MB			MISC				
DATE	TEAM	GP	GS	TK	S	A	TFL	YDS	SK	YDS	QBH	NO	YDS	LG	TD	PD	FF	FR	YDS	ΤK	S	Α	FF	FR	S	Α
2018	Packers	5	0	0	0	0	0	0	0.0	0.0	0	0	0	0	0	0	0	0	0	1	1	0	0	0	0	0
2019	Packers	13	4	30	23	7	1	2	0.0	0.0	0	0	0	0	0	1	0	0	0	8	6	2	0	0	0	0
2020	Packers	2	0	3	3	0	0	0	0.0	0.0	1	0	0	0	0	1	0	0	0	1	0	1	0	0	0	0
NFL T	OTALS	20	4	33	26	7	1	2	0.0	0.0	1	0	0	0	0	2	0	0	0	10	7	3	0	0	0	0

#### WILL REDMOND'S NFL POSTSEASON DEFENSIVE STATISTICS

				TACKLES								INTERCEPTIONS						. FU	MB			MI	SC			
DATE	TEAM	GP	GS	ΤK	S	A	TFL	YDS	SK	YDS	QBH	NO	YDS	LG	TD	PD	FF	FR	YDS	ΤK	S	Α	FF	FR	S	Α
2019	Packers	2	0	1	1	0	0	0	0.0	0.0	0	0	0	0	0	0	0	0	0	1	1	0	0	0	0	0
NFL T	OTALS	2	0	1	1	0	0	0	0.0	0.0	0	0	0	0	0	0	0	0	0	1	1	0	0	0	0	0

#### SINGLE-GAME HIGHS: DEFENSIVE

Total Tackles	8 vs. Oakland Raiders, Oct 20, 2019								
	8 vs. Philadelphia Eagles, Sep 26, 2019								
Passes Defensed	1 vs. Detroit Lions, Sep 20, 2020								
	1 vs. Detroit Lions, Oct 14, 2019								

## SINGLE-GAME HIGHS - POSTSEASON: DEFENSIVE

Total Tackles 1 at San Francisco 49ers, Jan 19, 2020

Tackles For Loss Special Teams Tackles

Special Teams Tackles

1 at Dallas Cowboys, Oct 06, 2019 3 at Los Angeles Chargers, Nov 03, 2019 3 at Dallas Cowboys, Oct 06, 2019

1 at San Francisco 49ers, Jan 19, 2020

		TACKLES					INTERCEPTIONS				;	O. FUMB			ST				MISC		l
DATE OPPONENT	P/S	TK S A SK	YDS	TFL	YDS	QBH	NO	YDS	LG	TD P	DI	FF F	R YDS	TK	S	A FF	FR	S	Α	W/L	SCORE
09/13 at Vikings		2200.0																			
09/20 Lions		1 1 0 0.0																			
2020 TOTALS	2-0	3300.0	0.0	0	0	1	0	0	0	0	1	0	0 0	1	0	1 (	) ()	0	0	2-0	

					T/	ACKL	ES.			INT	ERCI	PT	ION	S	0.	FUN	IB		<b>S</b> 1	Ī		MIS	C		
DATE	OPPONENT	P/S	TK	S A	SK	YDS	TFL	YDS (	QBH	NO	YDS	LG	TD	PD	FF	FR Y	'DS	TK S	S A	FF I	FR	S	Α	W/L	SCORE
09/05	at Bears	Р	0	0 0	0.0	0.0	0	0	0	0	0	0	0	0	0	0	0	0 0	0 (	0	0	0	0	W	10-3
09/15	Vikings	Р	0	0 0	0.0	0.0	0	0	0	0	0	0	0	0	0	0	0	0 0	0 (	0	0	0	0	W	21-16
09/22	Broncos	Р	4	22	0.0	0.0	0	0	0	0	0	0	0	0	0	0	0	0 0	0 (	0	0	0	0	W	27-16
09/26	Eagles	S	8	71	0.0	0.0	0	0	0	0	0	0	0	0	0	0	0	0 0	0 (	0	0	0	0	L	27-34
10/06	at Cowboys	Р	5	50	0.0	0.0	1	2	0	0	0	0	0	0	0	0	0	33	80	0	0	0	0	W	34-24
10/14	Lions	S	2	11	0.0	0.0	0	0	0	0	0	0	0	1	0	0	0	0 0	0 (	0	0	0	0	W	23-22
10/20	Raiders	S	8	62	0.0	0.0	0	0	0	0	0	0	0	0	0	0	0	0 0	0 (	0	0	0	0	W	42-24
10/27	at Chiefs	S	0	0 0	0.0	0.0	0	0	0	0	0	0	0	0	0	0	0	0 0	0 (	0	0	0	0	W	31-24
11/03	at Chargers	Р	3	21	0.0	0.0	0	0	0	0	0	0	0	0	0	0	0	32	21	0	0	0	0	L	11-26
11/10	Panthers	Р	0	0 0	0.0	0.0	0	0	0	0	0	0	0	0	0	0	0	0 0	0 (	0	0	0	0	W	24-16
11/24	at 49ers										INAC	TI	/Ε											L	8-37
12/01	at Giants								GA	ME	INAC	ΓIVI	E/IN	JU	RY									W	31-13
12/08	Washington	Р	0	0 0	0.0	0.0	0	0	0	0	0	0	0	0	0	0	0	2 1	1	0	0	0	0	W	20-15
12/15	Bears	Р	0	0 0	0.0	0.0	0	0	0	0	0	0	0	0	0	0	0	0 0	0 (	0	0	0	0	W	21-13
12/23	at Vikings	Р	0	0 0	0.0	0.0	0	0	0	0	0	0	0	0	0	0	0	0 0	0 (	0	0	0	0	W	23-10
12/29	at Lions								GA	ME	INAC	ΓIVI	E/IN	JU	RY									W	23-20
2019 T	OTALS	13-4	30	23 7	0.0	0.0	1	2	0	0	0	0	0	1	0	0	0	8 6	i 2	0	0	0	0	13-3	

		Т	ACKLE	ES		INT	FERC	EPT	IONS		0. FI	JMB		ST		MIS	C		
DATE OPPONENT	P/S	TK S A SK	YDS T	FL YDS	QBH	NO	YDS	LG	TD P	DF	FF FF	YDS	TK S	A FI	F FR	S	Α	W/L	SCORE
01/12 Seahawks		0 0 0 0.0																	
01/19 at 49ers	Р	1 1 0 0.0	0.0	0 0	0	0	0	0	0	0	0 0	) ()	11	0 (	0 0	0	0	L	20-37
2019 TOTALS	2-0	1100.0	0.0	0 0	0	0	0	0	0	0	0 (	) ()	11	0 (	0 0	0	0	1-1	



 $\bigcirc$ 

Ht: 6-2 | Wt: 225 | Born: December 2, 1983 | NFL Games Played/Started: 183/176 | Acquired: D1-05

# AT A GLANCE ...

- » Ranks No. 1 in NFL history (min. 1,500 attempts) in career passer rating (102.9), interception percentage (1.37) and TD/INT ratio (4.40, 370/84).
- » Has been selected to the Pro Bowl in eight of the last 11 seasons (2009, 2011-12, 2014-16, 2018-19).
- Set an NEL single-season record in 2018 with his interception percentage of 0.34 (two INTs on 597 attempts), besting the previous mark held by Chiefs QB Damon Huard (0.41 in 2006). Also set a league record in 2018 for consecutive passing attempts without an INT (402).
- » Has posted eight seasons (2009, 2011-12, 2014-16, 2018-19) with 500-plus passing attempts and fewer than 10 INTs, the most in NFL history ahead of Patriots QB Tom Brady (six) and Falcons QB Matt Ryan (three).
- Has been named the NFL's Most Valuable Player by *The Associated Press* twice in his career (2011, 2014), one of only eight players in league history to win the award multiple times.
- » Is one of only three QBs in NFL history with 40,000-plus passing yards and 3,000-plus rushing yards (Fran Tarkenton, John Elway).
- In 176 career regular-season starts (since 2008), has posted 61 games with 300-plus passing yards (No. 5 in the NFL over that span), 109 without an interception (No. 1, min. 15 attempts) and 92 with a 100-plus passer rating (No. 2).
- Set with a Tod-pius passer harm (No. 2). In the franchise record books, holds seven of the top eight singleseason marks for passer rating (2009-14, 2016), four of the top six for passing TDs (2011-12, 2014, 2016), and five of the top seven completion percentage (2010-14, 2016) and five of the top seven for passing yards (2009, 2011, 2016, 2016).
- » In 2011, set an NFL single-season record with a 122.5 passer rating and set franchise records for TD passes (45), passing yards (4,643), completion percentage (68.3), yards per attempt (9.25) and 300-yard games (eight, matched in 2014).

**2020 SEASON:** Has started both games and has completed 50 of 74 passes (67.6 pct.) for 604 yards and six TDs with no INTs (119.4 rating)...Ranks lied for No. 2 in the NFL in passing TDs, No. 6 in passing yards and No. 5 in passer rating...Is the first QB in franchise history to register 600-plus passing TOs and zero INTs in the first two games of the season...Has completed seven passes of 25-plus yards on the season...Has completed seven passes of 25-plus yards on the season...Has completed 32 of 44 passes (72.7 pct.) for 364 yards and four TDs with no INTs for a 127.5 rating, just the second time in his career that he posted 30-plus completions, 350-plus passing Yards, four-plus TDs and no INTs in a game (vs. Washington; Sept. 15, 2013). Became only the second NFL quarterback to hit those marks in a season opener since the 1970 AFL-NFL merger (Andrew Luck, 2016). Connected on four passes of 35-plus yards (dur TDs to VHS Davante Adams, Allen Lazard and Marquez Valdes-Scantling, just the second time since the NFL merger that the Packers have had a WR corps register 20-plus cathes for 300-plus passes for 33 yards and four TDs to VHS Davante Adams, Allen Lazard and Marquez Valdes-Scantling, post of Varb Set 20 yards and 50 plus yards and four plus TDs in a single game (vs. Denver; Oct. 2, 2011)...Vs. Detroit (Sept. 20): connected on 18 of 30 passes (for 09 tc, for 240 yards and four-plus yards and four-plus yards and four-plus to Na passes for 30-plus yards and four TDs to Na passes (for 30-plus yards and four-plus TDs in a single game (vs. Denver; Oct. 2, 2011)...Vs. Detroit (Sept. 20): Sony and sony for a 107.6 rating. Posted three completions of 25-plus yards on the afternoon (41-yarder to Valdes-Scantling, 30-yarder to RB Aaron Danes, 25-yarder to Lazard).

#### **REGULAR SEASON COMPARISON: PASSING - NEW ORLEANS SAINTS**

DATE OPP	W/L	GP/GS	C	ATT	YDS.	AVG.	TD	LG	INT	SK	SKYD	RTG
10/9/05 GB vs. NO	W	Р	1	1	0	0.0	0	0	0	0	0	79.2
11/24/08 GB @ NO	L	S	23	41	248	6.0	2	29	3	2	14	59.8
9/8/11 GB vs. NO	W	S	27	35	312	8.9	3	36	0	2	16	132.1
9/30/12 GB vs. NO	W	S	31	41	319	7.8	4	20	1	0	0	119.9
10/26/14 GB @ NO	L	S	28	39	418	10.7	1	70	2	3	19	93.8
TOTALS	3/2	5/4	110	157	1,297	8.3	10	70	6	7	49	

# AARON RODGERS' NFL REGULAR SEASON PASSING STATISTICS

DATE	TEAM	GP	GS	ATT.	CMP.	PCT.	YDS	AVG.	TD	INT.	LG	SK	LST	RATE
2005	Packers	3	0	16	9	56.3	65	4.1	0	1	16	3	28	39.8
2006	Packers	2	0	15	6	40.0	46	3.1	0	0	16	3	18	48.2
2007	Packers	2	0	28	20	71.4	218	7.8	1	0	43	3	24	106.0
2008	Packers	16	16	536	341	63.6	4,038	7.5	28	13	71t	34	231	93.8
2009	Packers	16	16	541	350	64.7	4,434	8.2	30	7	83t	50	306	103.2
2010	Packers	15	15	475	312	65.7	3,922	8.3	28	11	86t	31	193	101.2
2011	Packers	15	15	502	343	68.3	4,643	9.2	45	6	93t	36	219	122.5
2012	Packers	16	16	552	371	67.2	4,295	7.8	39	8	73	51	293	108.0
2013	Packers	9	9	290	193	66.6	2,536	8.7	17	6	83t	21	117	104.9
2014	Packers	16	16	520	341	65.6	4,381	8.4	38	5	80t	28	174	112.2
2015	Packers	16	16	572	347	60.7	3,821	6.7	31	8	65t	46	314	92.7
2016	Packers	16	16	610	401	65.7	4,428	7.3	40	7	66t	35	246	104.2
2017	Packers	7	7	238	154	64.7	1,675	7.0	16	6	72	22	168	97.2
2018	Packers	16	16	597	372	62.3	4,442	7.4	25	2	75t	49	353	97.6
2019	Packers	16	16	569	353	62.0	4,002	7.0	26	4	74t	36	284	95.4
2020	Packers	2	2	74	50	67.6	604	8.2	6	0	45t	1	11	119.4
TOTAL	.S	183	176	6,135	3,963	64.6	47,550	7.8	370	84	93t	449	2,979	102.6

AARON RODGERS' NFL POSTSEASON PASSING STATISTICS

DATE	TEAM	GP	GS	ATT.	CMP.	PCT.	YDS	AVG.	TD	INT.	LG	SK	LST	RATE
2007	Packers	1	0	0	0	0.0	0	0.0	0	0	0	0	0	0.0
2009	Packers	1	1	42	28	66.7	423	10.1	4	1	44	5	19	121.4
2010	Packers	4	4	132	90	68.2	1,094	8.3	9	2	38	8	53	109.8
2011	Packers	1	1	46	26	56.5	264	5.7	2	1	21	4	23	78.5
2012	Packers	2	2	72	49	68.1	531	7.4	3	1	44	4	33	97.6
2013	Packers	1	1	26	17	65.4	177	6.8	1	0	26	4	20	97.8
2014	Packers	2	2	69	43	62.3	494	7.2	4	2	46t	3	26	91.1
2015	Packers	2	2	80	45	56.3	471	5.9	4	1	60	2	15	84.9
2016	Packers	3	3	128	80	62.5	1,004	7.8	9	2	42t	10	79	103.8
2019	Packers	2	2	66	47	71.2	569	8.6	4	2	65	5	38	104.9
TOTAL	.S	19	18	661	425	64.3	5,027	7.6	40	12	65	45	306	100.0

AAR	ON RODG	ERS' NI	FL REG	ULAR SEASON RUSHING STATIST	rics	
DATE	TEAM	NO.	YDS.	AVG.	LG	TD
2005	Packers	2	7	3.5	8	0
2006	Packers	2	11	5.5	6	0
2007	Packers	7	29	4.1	13	0
2008	Packers	56	207	3.7	21	4
2009	Packers	58	316	5.4	35	5
2010	Packers	64	356	5.6	27	4
2011	Packers	60	257	4.3	25	3
2012	Packers	54	259	4.8	27t	2
2013	Packers	30	120	4.0	18	0
2014	Packers	43	269	6.3	19	2
2015	Packers	58	344	5.9	18	1
2016	Packers	67	369	5.5	23	4
2017	Packers	24	126	5.3	18	0
2018	Packers	43	269	6.3	23	2
2019	Packers	46	183	4.0	17	1
2020	Packers	3	14	4.7	8	0
TOTAL	.S	617	3,136	5.1	35	28

# AARON RODGERS' NFL POSTSEASON RUSHING STATISTICS

DATE	TEAM	NO.	YDS.	AVG.	LG	TD
2007	Packers	0	0	0.0	0	0
2009	Packers	3	13	4.3	13	1
2010	Packers	14	54	3.9	25	2
2011	Packers	7	66	9.4	16	0
2012	Packers	5	40	8.0	17	0
2013	Packers	2	11	5.5	9	0
2014	Packers	4	8	2.0	12	0
2015	Packers	3	20	6.7	19	0
2016	Packers	8	62	7.8	28	0
2019	Packers	6	14	2.3	14	0
TOTAL	.S	52	288	5.5	28	3

#### SINGLE-GAME HIGHS: QUARTERBACK

Pass Attempts	61 vs. Detroit Lions, Nov 15, 2015 56 vs. Chicago Bears, Oct 20, 2016	Passer Rating	158.3 vs. Oakland Raiders, Oct 20, 2019 155.4 at Cleveland Browns, Oct 25, 2009
Pass Completions	39 vs. Chicago Bears, Oct 20, 2016 37 at New York Jets, Dec 23, 2018	Rush Attempts	12 at Atlanta Falcons, Nov 28, 2010 10 at Detroit Lions, Jan 01, 2017
Yards Passing	480 vs. Washington, Sep 15, 2013 442 at New York Jets, Dec 23, 2018	Rushing Yards	60 at Atlanta Falcons, Oct 30, 2016 57 at Indianapolis Colts, Oct 07, 2012
TD Passes	1 more at 442. 6 vs. Chicago Bears, Nov 09, 2014	Longest Runs	35 vs. Minnesota Vikings, Nov 01, 2009 27t vs. Detroit Lions, Dec 09, 2012
Long Passes	6 at Houston Texans, Oct 14, 2012 93t vs. St. Louis Rams, Oct 16, 2011 86t vs. Miami Dolphins, Oct 17, 2010	Rushing TDs	1 more at 27. 2 at New York Jets, Dec 23, 2018 2 vs. Denver Broncos. Oct 02, 2011
Completion Percentage	86.4 vs. Carolina Panthers, Oct 19, 2014 82.8 at Minnesota Vikings, Oct 27, 2013		· · · · · · · · · · · · · · · · · · ·

#### SINGLE-GAME HIGHS - POSTSEASON: QUARTERBACK

Pass Attempts	46 vs. New York Giants, Jan 15, 2012	Passer Rating	136.8 at Atlanta Falcons, Jan 15, 2011
	45 at Atlanta Falcons, Jan 22, 2017		125.4 vs. Dallas Cowboys, Jan 11, 2015
Pass Completions	31 at San Francisco 49ers, Jan 19, 2020	Rush Attempts	7 vs. New York Giants, Jan 15, 2012
	31 at Atlanta Falcons, Jan 15, 2011		7 at Chicago Bears, Jan 23, 2011
Yards Passing	423 at Arizona Cardinals, Jan 10, 2010	Rushing Yards	66 vs. New York Giants, Jan 15, 2012
	366 at Atlanta Falcons, Jan 15, 2011		46 at Atlanta Falcons, Jan 22, 2017
TD Passes	4 vs. New York Giants, Jan 08, 2017	Longest Runs	28 at Atlanta Falcons, Jan 22, 2017
	4 at Arizona Cardinals, Jan 10, 2010		25 at Chicago Bears, Jan 23, 2011
Long Passes	65 at San Francisco 49ers, Jan 19, 2020	Rushing TDs	1 at Chicago Bears, Jan 23, 2011
	60 at Arizona Cardinals, Jan 16, 2016		1 at Atlanta Falcons, Jan 15, 2011
Completion Percentage	86.1 at Atlanta Falcons, Jan 15, 2011		1 more at 1.
	79.5 at San Francisco 49ers, Jan 19, 2020		

## **300-YARD PASSING GAMES (61): REGULAR SEASON**

300-TAI	KD PASSING G	SAMES (61): REGULAR	SEASUN			
DATE	TEAM	NO.	YDS.	AVG.	LG	TD
09/14/08	at Lions	24	328	13.7	62	3
10/05/08	FALCONS	25	313	12.5	44t	3
11/02/08	at Titans	22	314	14.3	52	1
12/28/08	LIONS	21	308	14.7	71t	3
10/05/09	at Vikings	26	384	14.8	62t	2
10/18/09	LIONS	29	358	12.3	47t	2
11/22/09	49ERS	32	344	10.8	64t	2
11/26/09	at Lions	28	348	12.4	68	3
12/20/09	at Steelers	26	383	14.7	83t	3
09/27/10	at Bears	34	316	9.3	28	1
10/17/10	DOLPHINS	18	313	17.4	86t	1
11/21/10	at Vikings	22	301	13.7	47	4
11/28/10	at Falcons	26	344	13.2	35	1
12/26/10	GIANTS	25	404	16.2	80t	4
09/08/11	SAINTS	27	312	11.6	36	3
09/18/11	at Panthers	19	308	16.2	84t	2
10/02/11	BRONCOS	29	408	14.1	61	4
10/09/11	at Falcons	26	396	15.2	70t	2
10/16/11	RAMS	18	316	17.6	93t	3
10/23/11	at Vikings	24	335	14.0	79t	3
11/24/11	at Lions	22	307	14.0	65t	2
12/04/11	at Giants	28	369	13.2	33	4
09/09/12	49ERS	30	303	10.1	49	2
09/30/12	SAINTS	31	303	10.1	49 20	4
10/14/12	at Texans	24	338	14.1	48t	4
10/14/12	at Rams	30	338	14.1	52	3
12/23/12	TITANS	27	342	12.7	34	3
						4
12/30/12	at Vikings	28	365	13.0	73	
09/08/13	at 49ers	21	333	15.9	38	3
09/15/13	WASHINGTON	34	480	14.1	57	4
10/13/13	at Ravens	17	315	18.5	64t	1
12/29/13	at Bears	25	318	12.7	48t	2
09/14/14	JETS	25	346	13.8	80t	3
09/28/14	at Bears	22	302	13.7	46	4
10/26/14	at Saints	28	418	14.9	70t	1
11/09/14	BEARS	18	315	17.5	73t	6
11/16/14	EAGLES	22	341	15.5	64	3
11/30/14	PATRIOTS	24	368	15.3	45t	2
12/08/14	FALCONS	24	327	13.6	60t	3
12/21/14	at Buccaneers	31	318	10.3	30	1
09/28/15	CHIEFS	24	333	13.9	52	5
11/08/15	at Panthers	25	369	14.8	53t	4
11/15/15	LIONS	35	333	9.5	32	2
10/20/16	BEARS	39	326	8.4	25	3
11/13/16	at Titans	31	371	12.0	46	2
11/20/16	at Washington	26	351	13.5	47	3
11/28/16	at Eagles	30	313	10.4	50	2
12/24/16	VIKINGS	28	347	12.4	48	4
01/01/17	at Lions	27	300	11.1	39	4
09/10/17	SEAHAWKS	28	311	11.1	32t	1
09/17/17	at Falcons	33	343	10.4	33t	2
09/24/17	BENGALS	28	313	11.2	72	3
10/07/18	at Lions	32	442	13.8	54	3
10/15/18	49ERS	25	425	17.0	60	2

11/15/18	at Seahawks	21	332	15.8	57	2
12/23/18	at Jets	37	442	11.9	49t	2
09/26/19	EAGLES	34	422	12.4	58	2
10/20/19	RAIDERS	25	429	17.2	74t	5
10/27/19	at Chiefs	23	305	13.3	67t	3
12/29/19	at Lions	27	323	12.0	33	2
09/13/20	at Vikings	32	364	11.4	45t	4

## 300-YARD PASSING GAMES (7): POSTSEASON

		• • •				
DATE	TEAM	NO.	YDS.	AVG.	LG	TD
01/10/10	at Cardinals	28	423	15.1	44	4
01/15/11	at Falcons	31	366	11.8	34	3
02/06/11	STEELERS	24	304	12.7	38	3
01/11/15	COWBOYS	24	316	13.2	46t	3
01/08/17	GIANTS	25	362	14.5	42t	4
01/15/17	at Cowboys	28	355	12.7	35	2
01/19/20	at 49ers	31	326	10.5	65	2
02/06/11 01/11/15 01/08/17 01/15/17	STEELERS COWBOYS GIANTS at Cowboys	24 24 25 28	304 316 362 355	12.7 13.2 14.5 12.7	38 46t 42t 35	

## 2020 GAME-BY-GAME REGULAR SEASON STATISTICS (PACKERS)

						P	ASSIN	G					F	RUSHI	NG			
DATE OPPONENT	P/S	ATT	CMP	YDS	PCT	Y/A	Y/C	TD	INT	LG	SK/YD	RATE	ATT	YDS	LG	TD	W/L	SCORE
09/13 at Vikings	S																	43-34
09/20 Lions	S	30	18	240	60.0	8.0	13.3	2	0	41	1/11	107.6	2	12	8	0	W	42-21
2020 TOTALS	2-2	74	50	604	67.6	8.2	12.1	6	0	45t	1/11	119.4	3	14	8	0	2-0	

# 2019 GAME-BY-GAME REGULAR SEASON STATISTICS (PACKERS)

							PA	SSING	1					R	USHI	NG			
DATE	OPPONENT	P/S	ATT	CMP	YDS	PCT	Y/A	Y/C	TD	INT	LG	SK/YD	RATE	ATT	YDS	LG	TD	W/L	SCORE
09/05	at Bears	S	30	18	203	60.0	6.8	11.3	1	0	47	5/37	91.4	3	8	10	0	W	10-3
09/15	Vikings	S	34	22	209	64.7	6.1	9.5	2	0	39	2/18	101.2	1	0	0	0	W	21-16
09/22	Broncos	S	29	17	235	58.6	8.1	13.8	1	0	40t	0/0	96.2	1	-1	-1	0	W	27-16
09/26	Eagles	S	53	34	422	64.2	8.0	12.4	2	1	58	1/8	93.4	5	46	14	0	L	27-34
10/06	at Cowboys	S	34	22	238	64.7	7.0	10.8	0	0	23	2/23	85.2	4	-1	3	0	W	34-24
10/14	Lions	S	39	24	283	61.5	7.3	11.8	2	1	46	1/6	90.0	3	10	12	0	W	23-22
10/20	Raiders	S	31	25	429	80.6	13.8	17.2	5	0	74t	1/8	158.3	2	6	3t	1	W	42-24
10/27	at Chiefs	S	33	23	305	69.7	9.2	13.3	3	0	67t	5/49	129.0	6	29	15	0	W	31-24
11/03	at Chargers	S	35	23	161	65.7	4.6	7.0	1	0	17	3/22	85.5	1	5	5	0	L	11-26
11/10	Panthers	S	29	17	233	58.6	8.0	13.7	0	0	48	2/8	84.4	1	7	7	0	W	24-16
11/24	at 49ers	S	33	20	104	60.6	3.2	5.2	1	0	15	5/38	75.8	3	13	5	0	L	8-37
12/01	at Giants	S	33	21	243	63.6	7.4	11.6	4	0	43	0/0	125.4	3	24	15	0	W	31-13
12/08	Washington	S	28	18	195	64.3	7.0	10.8	1	0	25	4/28	96.6	5	16	13	0	W	20-15
12/15	Bears	S	33	16	203	48.5	6.2	12.7	1	0	49	1/11	78.2	3	23	17	0	W	21-13
12/23	at Vikings	S	40	26	216	65.0	5.4	8.3	0	1	18	3/17	68.3	3	-3	-1	0	W	23-10
12/29	at Lions	S	55	27	323	49.1	5.9	12.0	2	1	33	1/11	72.0	2	1	2	0	W	23-20
2019 T	OTALS	16-16	569	353	4,002	62.0	7.0	11.3	26	4	74t	36/284	95.4	46	183	17	1	13-3	

						P	ASSIN	G					F	RUSHI	NG			
DATE OPPONENT	P/S	ATT	CMP	YDS	PCT	Y/A	Y/C	TD	INT	LG	SK/YD	RATE	ATT	YDS	LG	TD	W/L	SCORE
01/12 Seahawks	S	27	16	243	59.3	9.0	15.2	2	0	40t	2/8	113.7	5	14	14	0	W	28-23
01/19 at 49ers	S	39	31	326	79.5	8.4	10.5	2	2	65	3/30	97.2	1	0	0	0	L	20-37
2019 TOTALS	2-2	66	47	569	71.2	8.6	12.1	4	2	65	5/38	104.9	6	14	14	0	1-1	



Ht: 6-4 | Wt: 307 | Born: August 8, 1997 | NFL Games Played/Started: 2/0 | Acguired: D6a-20

# AT A GLANCE ....

- » Earned first-team All-Big Ten honors from the conference's coaches as both a junior and a senior, also taking home first-team recognition from the media as a senior in 2019.
- Was a two-time recipient (2018-19) of the Hugh R. Radar Award as the University of Michigan's top offensive lineman and was named to the watch list for the Outland Trophy in 2019.
- » Appeared in 32 career games with 25 starts for the Wolverines,
- Appeared in 32 states games with 23 statis to the wolvernes, opening 24 contests at left tackle and one at right tackle.
   Was drafted by the Packers with the first of three choices in the sixth round (No. 192 overall), the first offensive lineman selected by the team out of the University of Michigan since G Joe O'Donnell in 1963 (third round, No. 40 overall).
- Attended St. Joseph's Preparatory School in Philadelphia, Pa. where he helped the Hawks win two straight PIAA Class AAAA state titles
- » Father, Jon, was an All-Big Ten selection at Michigan in 1995 and went on to play 14 seasons in the NFL as an offensive tackle with the Houston Oilers/Tennessee Titans (1996-99), Philadelphia Eagles (2000-08) and San Diego Chargers (2009).

#### CAREER HIGHLIGHTS

- Selected by the Packers with the first of three choices in the sixth round (No. 192 overall), a pick that was acquired from the Las Vegas Raiders in 2019 for WR Trevor Davis.
- Became the first offensive lineman selected by the Packers out of the University of Michigan since G Joe O'Donnell in 1963 (third round, No. 40 overall).
- Appeared in 32 career games with 25 starts for the

Wolverines, opening 24 contests at left tackle and one at right tackle.

- 33 Earned first-team All-Big Ten honors from the conference's coaches as both a junior and a senior, also taking home first-
- Vacation of the media as a series ratio of the model of the model of the media as a series in 2019. Was a two-time recipient (2018-19) of the Hugh R. Radar Award as the University of Michigan's top offensive lineman and was named to the watch list for the Outland Trophy in 22 2019
- Started in a bowl game in each of his final three seasons with the Wolverines
- Helped protect QB Shea Patterson in 2019 as he threw for 3.061 yards and 23 TDs on the season, the second-most passing yards in a season in school history.
- As a junior in 2018, earned second-team All-Big Ten recognition from the media.
- Appeared in eight games with one start as a sophomore in 2017 after sitting out his redshirt freshman season in 2016
- due to injury. Attended St. Joseph's Preparatory School in Philadelphia, Pa., where he helped the Hawks win two straight PIAA Class AAAA state titles
- Earned his degree in sociology.

2020 SEASON: Has played in both games, seeing time on offense and special teams...At Minnesota (Sept. 13): Made his NFL debut, entering the game at RG early in the fourth quarter in place of an injured Lane Taylor (knee) and appearing on the final 15 snaps of the game. Also played seven snaps on special teams.. Vs. Detroit (Sept. 20): Played the final eight snaps of the game at RG with starter Lucas Patrick moving to C in place of an injured Corey Linsley (hand). Also appeared on six plays on special teams

### JON RUNYAN'S NFL REGULAR SEASON STATISTICS

DATE	TEAM	GP	GS
2020	Packers	2	0
	TALS	2	0

DATE	OPPONENT	P/S	W/L	SC
09/13	at Vikings	Р	W	43
09/20	Lions	Р	W	42
2020 TO	TALS	2-0	2-0	



 $\bigcirc$ 

Ht: 5-11 | Wt: 198 | Born: July 30, 1997 | NFL Games Played/Started: 16/16 | Acquired: D1b-19

# AT A GLANCE ...

- » Earned PFWA All-Rookie team honors in 2019 after starting all 14 games he appeared in and recording 61 tackles (41 solo), a tackle for a loss, a team-high two forced fumbles, two interceptions (tied for No. 2 on the team), seven passes defensed, a OB hit and two OB pressures.
- » Was the only NFL rookie to register multiple INTs and multiple forced fumbles in 2019 (according to Sportradar).
- » Became the first rookie safety to start for the Packers in Week 1 since Morgan Burnett in 2010.
- Earned All-Big Ten honors from media and coaches in each of his final two seasons at Maryland, being named honorable mention in 2017 and second team in 2018.
- » Started all 36 games over his final three seasons with the Terrapins.
- Became the first defensive player from Maryland to be chosen in the first round since LB Shawne Merriman was picked No. 12 overall by the San Diego Chargers in 2005.

2020 SEASON: Started both contests and is tied for No. 2 on the team with nine tackles (five solo)...At Minnesota (Sept. 13): Started the season opener for the second straight year and played in 46 defensive snaps and five on special teams, finishing tied for No. 3 on the team with five tackles (three solo)...Vs. Detroit (Sept. 20): Played in 54 of the 59 defensive snaps, posting four tackles (two solo).

1 at San Francisco 49ers, Jan 19, 2020

### DARNELL SAVAGE'S NFL REGULAR SEASON DEFENSIVE STATISTICS

						TA	CKLE	S			IN	TERC	EPT	ION	S	0.	FU	MB			ST	ſ		MI	SC
DATE	TEAM	GP (	S TR	S	Α	TFL	YDS	SK	YDS	QBH	NO	YDS	LG	TD	PD	FF	FR	YDS	ΤK	S	Α	FF	FR	S	Α
2019	Packers	14	14 61	41	20	1	2	0.0	0.0	1	2	37	28	0	7	2	0	0	0	0	0	0	0	0	0
2020	Packers	2	2 9	5	4	0	0	0.0	0.0	0	0	0	0	0	0	0	0	0	0	0	0	0	0	0	0
NFL T	OTALS	16	16 70	46	24	1	2	0.0	0.0	1	2	37	28	0	7	2	0	0	0	0	0	0	0	0	0

#### DARNELL SAVAGE'S NFL POSTSEASON DEFENSIVE STATISTICS

								ACKL					ITERC						MB			ST			MI	SC
DATE	TEAM	GP (	GS 1	ΓK	S	A	TFL	YDS	SK	YDS	QBH	NO	YDS	LG	TD	PD	FF	FR	YDS	TK	S	Α	FF	FR	S	Α
2019	Packers	2	2	12	9	3	1	4	0.0	0.0	0	0	0	0	0	0	0	0	0	0	0	0	0	0	0	0
NFL TO	TALS	2	2 1	12	9	3	1	4	0.0	0.0	0	0	0	0	0	0	0	0	0	0	0	0	0	0	0	0

#### SINGLE-GAME HIGHS: DEFENSIVE

Total Tackles	7 vs. Carolina Panthers, Nov 10, 2019 7 vs. Denver Broncos, Sep 22, 2019 1 more at 7.	Tackles For Loss Interceptions	1 at Detroit Lions, Dec 29, 2019 1 at New York Giants, Dec 01, 2019 1 vs. Denver Broncos, Sep 22, 2019
Passes Defensed	2 vs. Minnesota Vikings, Sep 15, 2019 1 vs. Chicago Bears, Dec 15, 2019 4 more at 1.	Interception Return Yards	28 at New York Giants, Dec 01, 2019 9 vs. Chicago Bears, Dec 15, 2019
Forced Fumbles	1 vs. Washington, Dec 08, 2019 1 vs. Minnesota Vikings, Sep 15, 2019		
SINGLE-GAM	IE HIGHS - POSTSEASON: DEFE	NSIVE	

Total Tackles 9 at San Francisco 49ers, Jan 19, 2020 Tackles For Loss 3 vs. Seattle Seahawks, Jan 12, 2020

					1	<b>FACK</b>	LES			IN	TERC	EPT	IONS		0.1	FUMB			ST		MI	SC		
DATE	OPPONENT	P/S	TK	S A	SK	YDS	TFL	YDS	QBH	NO	YDS	LG	TD P	D	FF F	R YDS	TK	S	A FF	FR	S	Α	W/L	SCORE
09/13	at Vikings	S	5	32	0.0	0.0	0	0	0	0	0	0	0	0	0	0 0	0	0	0 0	) ()	0	0	W	43-34
09/20	Lions	S	4	22	0.0	0.0	0	0	0	0	0	0	0	0	0	0 0	0	0	0 0	) ()	0	0	W	42-21
2020 T	OTALS	2-2	9	54	0.0	0.0	0	0	0	0	0	0	0	0	0	0 0	0	0	0 0	) ()	0	0	2-0	

					T/	ACKL	ES			INT	FERC	EPT	ION	S	0.	FUI	MB		<b>S</b> 1	i		MIS	SC		
DATE	OPPONENT	P/S	TK	S	A SK	YDS	TFL	YDS (	QBH	NO	YDS	LG	TD	PD	FF	FR \	YDS	ΤK	S A	FF	FR	S	А	W/L	SCORE
09/05	at Bears	S	3	3	0 0.0	0.0	0	0	1	0	0	0	0	1	0	0	0	0	00	0	0	0	0	W	10-3
09/15	Vikings	S	7	6	1 0.0	0.0	0	0	0	0	0	0	0	2	1	0	0	0	00	0	0	0	0	W	21-16
09/22	Broncos	S	7	5	2 0.0	0.0	0	0	0	1	0	0	0	1	0	0	0	0	00	0	0	0	0	W	27-16
09/26	Eagles	S	3	3	0 0.0	0.0	0	0	0	0	0	0	0	0	0	0	0	0	00	0	0	0	0	L	27-34
10/06	at Cowboys	S	4	0	4 0.0	0.0	0	0	0	0	0	0	0	0	0	0	0	0	00	0	0	0	0	W	34-24
10/14	Lions								GAI	NE I	NACT	TIVE	/IN	JUF	ł۲									W	23-22
10/20	Raiders								GAI	NE I	NACT	TIVE	/IN	JUF	۲Y									W	42-24
10/27	at Chiefs	S	5	5	0 0.0	0.0	0	0	0	0	0	0	0	0	0	0	0	0	00	0	0	0	0	W	31-24
11/03	at Chargers	S	4	3	1 0.0	0.0	0	0	0	0	0	0	0	0	0	0	0	0	00	0	0	0	0	L	11-26
11/10	Panthers	S	7	4	3 0.0	0.0	0	0	0	0	0	0	0	1	0	0	0	0	00	0	0	0	0	W	24-16
11/24	at 49ers	S	6	4	2 0.0	0.0	0	0	0	0	0	0	0	0	0	0	0	0	00	0	0	0	0	L	8-37
12/01	at Giants	S	3	2	1 0.0	0.0	0	0	0	1	28	28	0	1	0	0	0	0	00	0	0	0	0	W	31-13
12/08	Washington	S	1	1	0 0.0	0.0	0	0	0	0	0	0	0	0	1	0	0	0	00	0	0	0	0	W	20-15
12/15	Bears	S	3	2	1 0.0	0.0	0	0	0	0	9	9	0	1	0	0	0	0	00	0	0	0	0	W	21-13
12/23	at Vikings	S	3	1	2 0.0	0.0	0	0	0	0	0	0	0	0	0	0	0	0	00	0	0	0	0	W	23-10
12/29	at Lions	S	5	2	3 0.0	0.0	1	2	0	0	0	0	0	0	0	0	0	0	00	0	0	0	0	W	23-20
2019 T	OTALS	14-14	61	41	20 0.0	0.0	1	2	1	2	37	28	0	7	2	0	0	0	0 0	0	0	0	0	13-3	

		T	ACKL	.ES		IN.	TERC	EPT	IONS	3	0. F	UMB		ST			MIS	C		
DATE OPPONENT	P/S	TK S A SK	YDS	TFL YDS	QBH	NO	YDS	LG	TD F	D	FF FF	YDS	TK S	S A	FF I	FR	S	Α	W/L	SCORE
01/12 Seahawks		3 3 0 0.0																		
01/19 at 49ers	S	9630.0	0.0	1 4	l 0	0	0	0	0	0	0 (	) ()	0	0 0	0	0	0	0	L	20-37
2019 TOTALS	2-2	12 9 3 0.0	0.0	1 4	ļO	0	0	0	0	0	0 (	) ()	0 (	) ()	0	0	0	0	1-1	





Ht: 6-6 | Wt: 208 | Born: October 30, 1995 | NFL Games Played/Started: 34/0 | Acquired: D5b-18

# AT A GLANCE ...

- » Was tied for No. 9 in the NFL last season with 29 punts placed inside the 20, the most by a Packer since P Tim Masthay posted 30 in 2012.
- » Averaged 44.7 yards per punt as a rookie in 2018, the third-best single-season mark (min. 35 punts) in team history behind only Masthay (45.6 in 2011) and Craig Hentrich (45.0 in 1997).
- » Became the first punter in team history to register a punt of 58-plus yards in each of his first three NFL games and was the first NFL punter to do so since Redskins P Tress Way in 2014.
- » Holds University of Alabama records for career punting yards (11,074), attempts (243) and average yards per punt (45.6).
- (11,074), attempts (243) and average yards ber punt (45.6).
   » Selected to an All-America team in three of his four seasons at Alabama, earning first-team honors in 2014 and second-team recognition in 2016 and 2017.
- Ranked No. 3 in the nation and No. 2 in the SEC with an average of 47.2 yards per punt as a junior in 2016.
- » Was one of four punters chosen in the 2018 NFL Draft, marking the most selected in one draft since four were picked in 1999. Became the first punter drafted out of Alabama since the N.Y. Giants selected Bryne Diehl in 1995 in the seventh round (No. 225 overall).

**2020 SEASON:** Has appeared in both games and has posted a 42.0-yard average (gross and net) on four punts while dropping all four punts inside the 20...Through Week 2, is the only punter in the NFL to have placed 100 percent of his punts inside the 20 (min. one punt). **...At Minnesota (Sept. 13):** Punted one time for 40 yards, a third-quarter kick that was downed at the Minnesota 19...**Vs. Detroit (Sept. 20):** Placed all three of his punts inside the 20 while posting a 42.7-yard gross and net average.

## JK SCOTT'S NFL REGULAR SEASON PUNTING STATISTICS

						OPP.		NET					
DATE	TEAM	GP	NO.	YDS.	AVG.	RET.	YDS.	YDS.	AVG.	TB	IN20	LG	BK
2018	Packers	16	71	3,176	44.7	20	206	2,790	38.8	9	19	67	1
2019	Packers	16	77	3,386	44.0	26	233	3,073	39.9	4	29	66	0
2020	Packers	2	4	168	42.0	0	0	168	42.0	0	4	54	0
NFL T	DTALS	34	152	6,730	44.3	46	439	6,031	39.4	13	52	67	1

## JK SCOTT'S NFL POSTSEASON PUNTING STATISTICS

						OPP.		NET					
DATE	TEAM	GP	NO.	YDS.	AVG.	RET.	YDS.	YDS.	AVG.	тв	IN20	LG	вк
DATE	I CAIN	ur	NU.	103.	AVU.	nci.	103.	100.	AVG.	ID	INZU	Lu	DK
2019	Packers	2	8	345	43.1	2	36	309	38.6	0	2	62	0
NFL TO	DTALS	2	8	345	43.1	2	36	309	38.6	0	2	62	0

#### SINGLE-GAME HIGHS: PUNTER

Punts	9 at Chicago Bears, Sep 05, 2019 8 vs. Minnesota Vikinos. Sep 15, 2019	Longest Punts	67 at Seattle Seahawks, Nov 15, 2018 66 vs. Denver Broncos, Sep 22, 2019
Gross Punting Yards	428 at Chicago Bears, Sep 05, 2019	Inside the 20	5 at Chicago Bears, Sep 05, 2019
Gross Puntina Ava	381 vs. Minnesota Vikings, Sep 15, 2019 55.3 vs. Oakland Raiders, Oct 20, 2019		3 vs. Detroit Lions, Sep 20, 2020
GIUSS FUILING AVG	53.0 vs. Denver Broncos, Sep 22, 2019	Pass Attempts	1 at Washington, Sep 23, 2018
Net Punting Yards	392 at Chicago Bears, Sep 05, 2019	Special Teams Tac	
Net Punting Avg	336 vs. Minnesota Vikings, Sep 15, 2019 51.7 vs. Detroit Lions. Oct 14, 2019		1 at Chicago Bears, Dec 16, 2018
Net I untility Avg	47.3 vs. Denver Broncos, Sep 22, 2019		
SINGLE-GAME	HIGHS - POSTSEASON: PUNTER		
Punts	4 at San Francisco 49ers, Jan 19, 2020	Net Punting Avg	40.8 vs. Seattle Seahawks, Jan 12, 2020
	4 vs. Seattle Seahawks, Jan 12, 2020		36.5 at San Francisco 49ers, Jan 19, 2020
Gross Punting Yards	173 vs. Seattle Seahawks, Jan 12, 2020	Longest Punts	62 at San Francisco 49ers, Jan 19, 2020

DATE OPPONENT		NO.	YDS.	AVG.	OPP. Ret.	YDS.	NET Yds.	AVG	тв	IN20	LG	BK	W/L	SCORE
09/13 at Vikings	Р	1	40	40.0	0	0	40	40.0	0	1	40	0	W	43-34
09/20 Lions	Р	3	128	42.7	0	0	128	42.7	0	3	54	0	W	42-21
2020 TOTALS	2	4	168	42.0	0	0	168	42.0	0	4	54	0	2-0	

#### 2019 GAME-BY-GAME REGULAR SEASON STATISTICS (PACKERS)

						OPP.		NET						W/L/	
DATE	OPPONENT		NO.	YDS.	AVG.	RET.	YDS.	YDS.	AVG	TB	IN20	LG	BK	Т	SCORE
09/05	at Bears	Р	9	428	47.6	4	36	392	43.6	0	5	63	0	W	10-3
09/15	Vikings	Р	8	381	47.6	4	25	336	42.0	1	1	59	0	W	21-16
09/22	Broncos	Р	4	212	53.0	1	3	189	47.3	1	3	66	0	W	27-16
09/26	Eagles	Р	2	83	41.5	0	0	83	41.5	0	1	52	0	L	27-34
10/06	at Cowboys	Р	6	297	49.5	3	18	279	46.5	0	2	58	0	W	34-24
10/14	Lions	Р	3	155	51.7	0	0	155	51.7	0	1	53	0	W	23-22
10/20	Raiders	Р	3	166	55.3	2	47	119	39.7	0	1	57	0	W	42-24
10/27	at Chiefs	Р	3	106	35.3	1	18	88	29.3	0	1	43	0	W	31-24
11/03	at Chargers	Р	5	188	37.6	2	1	187	37.4	0	2	52	0	L	11-26
11/10	Panthers	Р	4	141	35.3	0	0	141	35.3	0	2	41	0	W	24-16
11/24	at 49ers	Р	6	223	37.2	3	14	209	34.8	0	0	41	0	L	8-37
12/01	at Giants	Р	3	140	46.7	1	12	128	42.7	0	2	47	0	W	31-13
12/08	Washington	Р	4	161	40.3	1	6	135	33.8	1	2	44	0	W	20-15
12/15	Bears	Р	7	250	35.7	2	19	231	33.0	0	2	43	0	W	21-13
12/23	at Vikings	Р	5	234	46.8	1	23	211	42.2	0	2	60	0	W	23-10
12/29	at Lions	Р	5	221	44.2	1	11	190	38.0	1	2	51	0	W	23-20
2019 T	OTALS	16	77	3,386	44.0	26	233	3,073	39.9	4	29	66	0	13-3	

						OPP.		NET						W/L/	
DATE	OPPONENT		NO.	YDS.	AVG.	RET.	YDS.	YDS.	AVG	TB	IN20	LG	BK	Т	SCORE
01/12	Seahawks	Р	4	173	43.3	1	10	163	40.8	0	0	55	0	W	28-23
01/19	at 49ers	Р	4	172	43.0	1	26	146	36.5	0	2	62	0	L	20-37
2019 T	OTALS	2	8	345	43.1	2	36	309	38.6	0	2	62	0	1-1	



Ht: 6-2 | Wt: 202 | Born: September 11, 1997 | NFL Games Played/Started: 1/0 | Acquired: D7a-20

## AT A GLANCE ...

- » Saw action in 46 games with 12 starts in four seasons at TCU and posted 88 tackles (58 solo), two tackles for a loss, a sack, two interceptions, a fumble recovery, two forced fumbles and 12 passes defensed
- » As a senior in 2019, started all 10 games he played in and ranked No. 4 on the team with 44 tackles (29 solo) and No. 3 with eight passes defensed.
- » Registered a 98-yard interception return for a touchdown at Oklahoma in 2019, 1 yard shy of the school record.
- Played in 11 games with two starts as a junior and totaled 38 tackles (25 solo), an INT and four passes defensed as part of a defense that led the Big 12 in total defense (338.2 ypg) for the second consecutive season.
- » Appeared in 25 games as a freshman and sophomore, contributing primarily on special teams.
- » Selected by the Packers in the seventh round (No. 236 overall) of the 2020 NFL Draft, marking the 19th player from TCU drafted by Green Bay and the second consecutive year that the Packers drafted a Horned Frogs player in the seventh round (LB Ty Summers, No. 226 overall).

#### CAREER HIGHLIGHTS

» Selected by the Packers in the seventh round (No. 236 overall) of the 2020 NFL Draft, marking the 19th player from

- 33
- TCU drafted by Green Bay and the second consecutive year that the Packers drafted a player from the school in the seventh round (LB Ty Summers, No. 226 overall). Prior to the last two years, the last time Green Bay drafted a Horned Frog defender was in 1986 (LB Gary Spann, 10th round, No. 263 overall). Saw action in 46 games with 12 starts in four seasons at TCU and posted 88 tackles (58 solo), two tackles for a loss, a sack, two interceptions, a fumble recovery, two forced fumbles and 12 passes 22 fumbles and 12 passes defensed.
- As a senior, started all 10 games he played in and ranked No. 4 on the team with 44 tackles (29 solo) and No. 3 with seven passes defensed.
- Registered a 98-yard interception return for a touchdown at Oklahoma in 2019, 1 yard shy of the school record.
- Played in 11 games with two starts as a junior and totaled 38 tackles (25 solo), an interception and four passes defensed as part of a defense that led the Big 12 in total defense
- (338.2 ypg) for the second consecutive season. Appeared in 25 games as a freshman and sophomore, contributing mostly on special teams.
- Earned first-team all-district honors and all-state honorable 33 mention as a junior and as a senior at Summit High School in Arlington, Texas.
- Maiored in communications

2020 SEASON: at Minnesota (Sept. 13): Played in first NFL game, seeing action on defense (three snaps) and special teams (six snaps).

#### **VERNON SCOTT'S NFL REGULAR SEASON DEFENSIVE STATISTICS**

							Т	ACKL	ES			IN	ITERC	EPT	ION	8	0.	. FU	МВ			ST			MI	SC
DATE	TEAM	GP	GS	TK	S	A	TFL	YDS	SK	YDS	QBH	NO	YDS	LG	TD	PD	FF	FR	YDS	TK	S	A	FF	FR	S	Α
2020	Packers	2	0	2	2	0	1	1	1.0	1.0	1	0	0	0	0	0	0	0	0	1	1	0	0	0	0	0
NFL T	DTALS	2	0	2	2	0	1	1	1.0	1.0	1	0	0	0	0	0	0	0	0	1	1	0	0	0	0	0

#### SINGLE-GAME HIGHS: DEFENSIVE

Total Tackles	2 vs. Detroit Lions, Sep 20, 2020	Tackles For Loss	1 vs. Detroit Lions, Sep 20, 2020
Sacks	1.0 vs. Detroit Lions, Sep 20, 2020	Special Teams Tackles	1 vs. Detroit Lions, Sep 20, 2020

				TAC	KLES			INTE	RCE	PTI	DNS	0.	FUMB		S	T	I	<b>AISC</b>		
DATE	OPPONENT	P/S	TK S A	SK YD	S TFL	. YDS	QBH	NO Y	DS L	.G T	d pd	FF	FR YD	S T	KSA	FF F	R	S A	W/L	SCORE
09/13	at Vikings							DII	d No	T Pl	AY								W	43-34
09/20	Lions							DII	d No	T Pl	AY								W	42-21
2020 T	OTALS		000	0.0 0.	0 0	0 0	0	0	0	0	0 0	0	0	0	000	0	0	0 0	2-0	





Ht: 6-5 | Wt: 265 | Born: November 17, 1992 | NFL Games Played/Started: 82/68 | Acquired: UFA-19 (WAS)

# AT A GLANCE ...

- » Was named a Pro Bowl alternate in 2019 in his first season with the Packers after ranking No. 8 in the NFL with a career-best 12 sacks and finishing No. 2 on the team with 29 QB hits and 43 QB pressures.
- In 2019, he joined LB Za'Darius Smith (13½) as the only duo in NFL history with 12-plus sacks each in their first season as teammates.
- Was the only player in the NFL with 25-plus sacks (36.5), five-plus INTs (five) and five-plus forced fumbles (five) from 2015-19.
- » Has never missed a game in his NFL career, appearing in all 81 regular-season contests since 2015.
- » Played in 64 games with 50 starts for the Washington Redskins (2015-18), including starts in all 48 games over his final three seasons with the team.
- » Played collegiately at Mississippi State from 2011-14. As a senior, earned first-team All-SEC honors from the league's coaches and became the first player in conference history to be named SEC Defensive Lineman of the Week for three consecutive weeks.

2020 SEASON: Started both games, recording three tackles (two solo), a half-sack, and a QB pressure...At Minnesota (Sept. 13): Played on 43 defensive snaps but did not record a statistic. Extended streak of never missing an NFL game in his career with his 81 regular-season games played since 2015, tied with Kansas City LB Damien Wilson and New Orleans LB Damario Davis for the most among NFL linebackers...Vs. Detroit (Sept. 20): Played 55 of the possible 59 defensive snaps and recorded three tackles (two solo), a half-sack and a QB hit. With just over three minutes to play in the game, split a sack of QB Matt Stafford with LB Rashan Gary to force a fourth-and-16 the Lions did not convert.

## **REGULAR SEASON COMPARISON: DEFENSIVE - NEW ORLEANS SAINTS**

									TAC	KLES		Ν	<b>AISC</b>	
DATE OPP	W/L	GP/GS	TOT	SOLO	ASST	SACK	YDS.	INT	TFL	PD	QBH	TD	FF	FR
11/15/15 WAS vs. NO	W	Р	1	0	1	0.0	0	0	0	0	0	0	0	0
11/19/17 WAS @ NO	L	S	4	3	1	0.0	0	0	1	0	1	0	0	0
10/8/18 WAS @ NO	L	S	4	2	2	0.0	0	0	0	0	0	0	0	0
TOTALS	1/2	3/2	9	5	4	0.0	0	0	1	0	1	0	0	0

### PRESTON SMITH'S NFL REGULAR SEASON DEFENSIVE STATISTICS

							TA	CKL	ES			IN.	TERC	EPT	10N	S	0.	FU	MB		S	г		MI	SC
DATE	TEAM	GP	GS	TK	S	A	TFL	YDS	SK	YDS	QBH	NO	YDS	LG	TD	PD	_			TK	S A	FF	FR		-
2015	Washington	16	2	30	20	10	6	39	8.0	77.0	10	0	0	0	0	4	2	1	0	5	4 1	1	0	0	0
2016	Washington	16	16	38	22	16	8	37	4.5	31.5	12	1	22	22	0	3	0	0	0	0	0 0	0	0	0	0
2017	Washington	16	16	42	31	11	10	48	8.0	40.5	21	2	26	18	0	3	1	1	12	0	0 0	0	0	0	0
2018	Washington	16	16	53	30	23	5	26	4.0	32.5	16	1	3	3	0	3	0	1	1	0	0 0	0	0	0	0
2019	Packers	16	16	75	42	33	11	69	12.0	88.0	29	1	5	5	0	3	1	0	0	0	0 0	0	0	0	0
2020	Packers	2	2	3	2	1	0	0	0.5	2.5	1	0	0	0	0	0	0	0	0	0	0 0	0	0	0	0
NFL T	DTALS	82	68	241	147	94	40	219	37.0	272.0	89	5	56	22	0	16	4	3	13	5	4 1	1	0	0	0

#### PRESTON SMITH'S NFL POSTSEASON DEFENSIVE STATISTICS

											_									_						
							T	ACKL	ES			IN	ITERC	EPT	ION	S	0.	FU	MB			ST			MI	SC
DATE	TEAM	GP	GS	ΤK	S	А	TFL	YDS	SK	YDS	QBH	NO	YDS	LG	TD	PD	FF	FR	YDS	ΤK	S	Α	FF	FR	S	Α
2015	Washington	1	0	3	2	1	1	5	1.0	5.0	1	0	0	0	0	0	0	0	0	0	0	0	0	0	0	0
2019	Packers	2	2	7	4	3	1	6	2.0	6.0	3	0	0	0	0	0	0	0	0	0	0	0	0	0	0	0
NFL T	DTALS	3	2	10	6	4	2	11	3.0	11.0	4	0	0	0	0	0	0	0	0	0	0	0	0	0	0	0

#### SINGLE-GAME HIGHS: DEFENSIVE

Total Tackles Sacks	9 vs. Carolina Panthers, Nov 10, 2019 9 at Los Angeles Chargers, Nov 03, 2019 3.0 vs. Denver Broncos, Sep 22, 2019	Tackles For Loss	2 vs. Carolina Panthers, Nov 10, 2019 2 vs. Detroit Lions, Oct 14, 2019 7 more at 2.
	3.0 at Philadelphia Eagles, Dec 26, 2015	Interceptions	1 vs. Minnesota Vikings, Sep 15, 2019
Passes Defensed	1 at Detroit Lions, Dec 29, 2019 1 vs. Minnesota Vikings, Sep 15, 2019		1 vs. Houston Texans, Nov 18, 2018 3 more at 1.
	14 more at 1.	Interception Return Yards	22 vs. Minnesota Vikings, Nov 13, 2016
Forced Fumbles	1 vs. Denver Broncos, Sep 22, 2019		18 vs. Arizona Cardinals, Dec 17, 2017
	1 vs. Denver Broncos, Dec 24, 2017	Special Teams Tackles	1 at Dallas Cowboys, Jan 03, 2016 1 vs. New York Giants, Nov 29, 2015
Fumble Recoveries	1 vs. Dallas Cowboys, Oct 21, 2018		
	1 vs. Arizona Cardinals, Dec 17, 2017 1 more at 1.	Special Teams Forced Fumbles	1 vs. Miami Dolphins, Sep 13, 2015

## SINGLE-GAME HIGHS - POSTSEASON: DEFENSIVE

Total Tackles	4 vs. Seattle Seahawks, Jan 12, 2020 3 at San Francisco 49ers, Jan 19, 2020	Tackles For Loss	1 vs. Seattle Seahawks, Jan 12, 2020 1 vs. Green Bay Packers, Jan 10, 2016
Sacks	1 more at 3. 2.0 vs. Seattle Seahawks, Jan 12, 2020 1.0 vs. Green Bay Packers, Jan 10, 2016	Safeties	1 vs. Green Bay Packers, Jan 10, 2016

#### 2020 GAME-BY-GAME REGULAR SEASON STATISTICS (PACKERS)

		T	ACKI	LES			INT	TERCI	EPT	IONS	3	0.	FUMB			<b>ST</b>			MIS	SC		
DATE OPPONENT	P/S	TK S A SK	YDS	TFL '	YDS QI	BH	NO	YDS	LG	TD F	D	FF	FR YDS	TI	KS	A	FF	R	S	Α	W/L	SCORE
09/13 at Vikings	S	0 0 0 0.0	0.0	0	0	0	0	0	0	0	0	0	0 0	1	0 0	0	0	0	0	0	W	43-34
09/20 Lions		3 2 1 0.5																				
2020 TOTALS	2-2	3210.5	2.5	0	0	1	0	0	0	0	0	0	0 0	1	0 0	0	0	0	0	0	2-0	

## 2019 GAME-BY-GAME REGULAR SEASON STATISTICS (PACKERS)

						TA	CKLE	S			INT	ERCI	PT	ION	S	0.	FUM	IB	5	Т		MIS	C		
DATE	OPPONENT	P/S	TK	S	А	SK	YDS	TFL	YDS (	<b>)</b> BH	NO 1	(DS	LG	TD I	PD	FF	FR Y	DS	TK S /	\ FF	FR	S	A	W/L	SCORE
09/05	at Bears	S	8	3	5	1.5	11.0	1	11	5	0	0	0	0	1	0	0	0	000	0 (	0	0	0	W	10-3
09/15	Vikings	S	4	3	1	0.0	0.0	0	0	3	1	5	5	0	1	0	0	0	000	0 (	0	0	0	W	21-16
09/22	Broncos	S	6	4	2	3.0	23.0	2	10	1	0	0	0	0	0	1	0	0	000	0 (	0	0	0	W	27-16
09/26	Eagles	S	3	1	2	0.0	0.0	0	0	3	0	0	0	0	0	0	0	0	000	0 (	0	0	0	L	27-34
10/06	at Cowboys	S	4	3	1	1.0	3.0	1	3	4	0	0	0	0	0	0	0	0	000	0 (	0	0	0	W	34-24
10/14	Lions	S	5	2	3	1.5	12.5	2	13	1	0	0	0	0	0	0	0	0	000	0 (	0	0	0	W	23-22
10/20	Raiders	S	2	1	1	0.0	0.0	0	0	1	0	0	0	0	0	0	0	0	000	0 (	0	0	0	W	42-24
10/27	at Chiefs	S	5	4	1	0.0	0.0	0	0	2	0	0	0	0	0	0	0	0	000	0 (	0	0	0	W	31-24
11/03	at Chargers	S	9	6	3	1.0	9.0	1	9	0	0	0	0	0	0	0	0	0	000	0 (	0	0	0	L	11-26
11/10	Panthers	S	9	7	2	2.0	18.0	2	18	2	0	0	0	0	0	0	0	0	000	0 (	0	0	0	W	24-16
11/24	at 49ers	S	4	2	2	0.5	4.5	0	0	0	0	0	0	0	0	0	0	0	000	0 (	0	0	0	L	8-37
12/01	at Giants	S	2	1	1	0.0	0.0	0	0	2	0	0	0	0	0	0	0	0	000	0 (	0	0	0	W	31-13
12/08	Washington	S	3	2	1	1.0	5.0	1	5	3	0	0	0	0	0	0	0	0	000	0 (	0	0	0	W	20-15
12/15	Bears	S	6	2	4	0.0	0.0	1	0	1	0	0	0	0	0	0	0	0	000	0 (	0	0	0	W	21-13
12/23	at Vikings	S	4	1	3	0.5	2.0	0	0	1	0	0	0	0	0	0	0	0	000	) ()	0	0	0	W	23-10
12/29	at Lions	S	1	0	1	0.0	0.0	0	0	0	0	0	0	0	1	0	0	0	000	0 (	0	0	0	W	23-20
2019 T	OTALS	16-16	75	42	33 -	12.0	88.0	11	69	29	1	5	5	0	3	1	0	0	000	) ()	0	0	0	13-3	

			TACK	LES			IN.	TERC	EPT	ION	S	0.	FUI	ИB		S	Т		MIS	SC		
DATE OPPONENT		TK S A S																				
01/12 Seahawks		4222.																				
01/19 at 49ers		3210.																				
2019 TOTALS	2-2	7432.	0 6.0	1	6	3	0	0	0	0	0	0	0	0	0	0 0	) (	0	0	0	1-1	



 $\bigcirc$ 

Ht: 6-4 | Wt: 272 | Born: September 8, 1992 | NFL Games Played/Started: 76/34 | Acquired: UFA-19 [BAL]

# AT A GLANCE ...

- » First name is pronounced zuh-DAIR-ee-us.
- » Leads the team with two sacks in 2020 (tied for No. 3 in the NFL). Registered a sack in each of the first two games for the first time in his career.
- » Made his first career Pro Bowl in his first season with the Packers, an injury replacement for Chicago Bears LB Khalil Mack.
- Posted the most sacks in franchise bistory by a player in his first season with the Packers, with his 13½ sacks ranking No. 6 in the NFL in 2019 and tying for No. 5 for a single season in team history.
- » Spent the first four seasons of his career in Baltimore, (2015-18), helping the Ravens rank in the top five in the league in overall defense (No. 3, 319.4 ypg), run defense (No. 2, 96.8 ypg) and scoring defense (No. 5, 20.5 ppg) over that span.
- » Of his 18½ sacks during his time in Baltimore, 12½ of them came on third down, the most on the Ravens from 2015-18.
- » Appeared in all 16 games with eight starts in 2018 and posted 45 tackles (26 solo) and a team-leading 8½ sacks for a Baltimore defense that finished No. 1 in the NFL in overall defense (292.9 ypg) and No. 2 in scoring defense (17.9 ppg).
- According to Sportradar, ranked No. 3 among NFL linebackers with 25 QB hits and was tied for No. 6 in total pressures (sacks/hurries/knockdowns) with 35 in 2018.
- » Started all 24 games in his two seasons at Kentucky, recording 120 tackles (50 solo), 14 tackles for a loss, 10½ sacks, three passes defensed and two fumble recoveries.

2020 SEASON: Started both contests and leads the team with two sacks (tied for No. 3 in the NFL) while also recording six tackles (five solo), two tackles for a loss (tied for the team lead) and three OB pressures (No. 2 on the team)...Marks the first time in his career he has registered a sack in each of the first two games of the season...At Minnesota (Sept. 13): Started and saw action on 43 snaps on defense, recording two tackles (both solo), a sack, a tackle for a loss and a OB hit. It marked the fourth year in a row he recorded a sack in each of the first two games of the season upder is one of three players (CHI DT Akiem Hicks and ARI LB Chandler Jones) to register a sack in Week 1 in each of the last four seasons (2017-20), Midway through the first quarter, sacked OB Kirk Cousins on third-and-eight for a loss of 7 yards, forcing a punt. The Packers ensuing drive started on the 6B 40-yard line and resulted in a TD to take an eight-point lead...Vs. Detroit (Sept. 20): Played the second-most snaps (56) on the defense, posting four tackles for force a third-and-16 from the Detroit 1-yard line, and then on third down, tackled RB Adrian Peterson after a 4-yard gain to force a punt. The Packers' ensuing drive resulted in a TD and put Green Bay up, 17-14.

### **REGULAR SEASON COMPARISON: DEFENSIVE - NEW ORLEANS SAINTS**

									TAC	KLES		Ν	<b>AISC</b>	
DATE OPP	W/L	GP/GS	TOT	SOLO	ASST	SACK	YDS.	INT	TFL	PD	QBH	TD	FF	FR
10/21/18 BLT vs. NO	L	Р	2	1	1	0.0	0	0	0	0	1	0	0	0
TOTALS	0/1	1/0	2	1	1	0.0	0	0	0	0	1	0	0	0

### ZA'DARIUS SMITH'S NFL REGULAR SEASON DEFENSIVE STATISTICS

							TA	CKLE	ES			IN	TERC	EPT	ION	S	0.	FU	MB		S	Г		MI	SC
DATE	TEAM	GP	GS	TK	S	A	TFL	YDS	SK	YDS	QBH	NO	YDS	LG	TD	PD	FF	FR	YDS	TK	S A	FF	FR	S	Α
2015	Ravens	15	0	30	20	10	7	28	5.5	24.5	7	0	0	0	0	1	0	0	0	0	0 0	0	0	0	0
2016	Ravens	13	4	20	10	10	4	16	1.0	9.0	4	0	0	0	0	1	1	0	0	0	0 0	0	0	0	0
2017	Ravens	14	4	24	15	9	3	16	3.5	22.0	16	0	0	0	0	1	1	0	0	0	0 0	0	0	0	0
2018	Ravens	16	8	45	26	19	10	56	8.5	61.0	25	0	0	0	0	2	1	0	0	0	0 0	0	0	0	0
2019	Packers	16	16	78	44	34	19	126	13.5	112.5	51	0	0	0	0	0	1	0	0	0	0 0	0	0	0	0
2020	Packers	2	2	6	5	1	2	17	2.0	17.0	3	0	0	0	0	0	0	0	0	0	0 0	0	0	0	0
NFL TO	DTALS	76	34	203	120	83	45	259	34.0	246.0	106	0	0	0	0	5	4	0	0	0	0 0	0	0	0	0

### ZA'DARIUS SMITH'S NFL POSTSEASON DEFENSIVE STATISTICS

							T	ACKL	ES			IN	ITERC	EPT	ION	S	0.	. FU	MB			ST			MI	SC
DATE	TEAM	GP	GS	ΤK	S	A	TFL	YDS	SK	YDS	QBH	NO	YDS	LG	TD	PD	FF	FR	YDS	ΤK	S	Α	FF	FR	S	Α
2018	Ravens	1	1	1	1	0	0	0	0.0	0.0	0	0	0	0	0	0	0	0	0	0	0	0	0	0	0	0
2019	Packers	2	2	9	5	4	1	4	2.0	4.0	3	0	0	0	0	0	0	0	0	0	0	0	0	0	0	0
NFL T	OTALS	3	3	10	6	4	1	4	2.0	4.0	3	0	0	0	0	0	0	0	0	0	0	0	0	0	0	0

### SINGLE-GAME HIGHS: DEFENSIVE

Total Tackles	10 at Los Angeles Chargers, Nov 03, 2019 8 at Minnesota Vikings, Dec 23, 2019
Sacks	3.5 at Minnesota Vikings, Dec 23, 2019 3.0 at Tennessee Titans, Oct 14, 2018
Passes Defensed	1 vs. Cincinnati Bengals, Nov 18, 2018 1 vs. Pittsburgh Steelers, Nov 04, 2018 3 more at 1.

Forced Fumbles	1 vs. Washington, Dec 08, 2019 1 at Tennessee Titans, Oct 14, 2018 2 more at 1.
Tackles For Loss	5 at Minnesota Vikings, Dec 23, 2019 3 at Tennessee Titans, Oct 14, 2018

## SINGLE-GAME HIGHS - POSTSEASON: DEFENSIVE

Total Tackles	6 at San Francisco 49ers, Jan 19, 2020
	3 vs. Seattle Seahawks, Jan 12, 2020
Sacks	2.0 vs. Seattle Seahawks, Jan 12, 2020

## 2020 GAME-BY-GAME REGULAR SEASON STATISTICS (PACKERS)

	T	ACKLES		IN.	TERCI	EPTI OI	<b>VS</b>	0.	FUMB		ST		MIS	C		
DATE OPPONENT P/S	TK S A SK	YDS TFL	YDS QBH	I NO	YDS	LG TD	PD	FF I	F <mark>r yds</mark>	TK S	A FF	FR	S	Α	W/L	SCORE
09/13 at Vikings S	2201.0	7.0 1	7 1	0	0	0 0	0	0	0 0	00	0 0	) ()	0	0	W	43-34
09/20 Lions S	4 3 1 1.0	10.0 1	10 2	2 0	0	0 0	0	0	0 0	00	0 0	0 (	0	0	W	42-21
2020 TOTALS 2-2	6512.0	17.0 2	17 3	8 0	0	0 0	0	0	0 0	0 0	0 0	0	0	0	2-0	

## 2019 GAME-BY-GAME REGULAR SEASON STATISTICS (PACKERS)

						TA	CKLES	3			INTE	RC	EPT	10N	S	0.	FUM	B	5	T		MIS	SC		
DATE	OPPONENT	P/S	TK	S	А	SK	YDS	TFL	YDS	QBH	NO Y	'DS I	LG	TDI	PD	FFI	FR YI	DS	TK S /	FF	FR	S	Α	W/L	SCORE
09/05	at Bears	S	5	4	1	1.0	1.0	1	1	6	0	0	0	0	0	0	0	0	000	) ()	0	0	0	W	10-3
09/15	Vikings	S	7	3	4	0.0	0.0	0	0	2	0	0	0	0	0	0	0	0	000	) ()	0	0	0	W	21-16
09/22	Broncos	S	5	2	3	2.0	22.0	2	22	2	0	0	0	0	0	0	0	0	000	) ()	0	0	0	W	27-16
09/26	Eagles	S	1	0	1	0.0	0.0	0	0	1	0	0	0	0	0	0	0	0	000	) ()	0	0	0	L	27-34
10/06	at Cowboys	S	4	3	1	2.0	19.0	2	19	6	0	0	0	0	0	0	0	0	000	) ()	0	0	0	W	34-24
10/14	Lions	S	7	3	4	1.0	5.0	1	5	3	0	0	0	0	0	0	0	0	000	) ()	0	0	0	W	23-22
10/20	Raiders	S	4	2	2	0.0	0.0	0	0	1	0	0	0	0	0	0	0	0	000	) ()	0	0	0	W	42-24
10/27	at Chiefs	S	3	2	1	2.0	18.0	2	18	3	0	0	0	0	0	0	0	0	000	) ()	0	0	0	W	31-24
11/03	at Chargers	S	10	5	5	0.5	1.0	1	0	2	0	0	0	0	0	0	0	0	000	) ()	0	0	0	L	11-26
11/10	Panthers	S	2	1	1	0.0	0.0	0	0	8	0	0	0	0	0	0	0	0	000	) ()	0	0	0	W	24-16
11/24	at 49ers	S	7	5	2	1.5	14.5	2	18	1	0	0	0	0	0	0	0	0	000	) ()	0	0	0	L	8-37
12/01	at Giants	S	4	2	2	0.0	0.0	1	8	6	0	0	0	0	0	0	0	0	000	) ()	0	0	0	W	31-13
12/08	Washington	S	5	4	1	0.0	0.0	1	1	2	0	0	0	0	0	1	0	0	000	) ()	0	0	0	W	20-15
12/15	Bears	S	3	1	2	0.0	0.0	0	0	2	0	0	0	0	0	0	0	0	000	) ()	0	0	0	W	21-13
12/23	at Vikings	S	8	6	2	3.5	32.0	5	34	2	0	0	0	0	0	0	0	0	000	) ()	0	0	0	W	23-10
12/29	at Lions	S	3	1	2	0.0	0.0	1	0	4	0	0	0	0	0	0	0	0	000	) ()	0	0	0	W	23-20
2019 T	OTALS	16-16	78	44	34 ·	13.5	112.5	19	126	51	0	0	0	0	0	1	0	0	00	0 0	0	0	0	13-3	

		T	ACKI	LES			INT	TERC	EPT	ION	S	0.	FUMB		S	T		MIS	SC		
DATE OPPONENT	P/S	TK S A SK	YDS	TFL	YDS	QBH	NO	YDS	LG	TD	PD	FF	FR YD	s	TK S A	FF	FR	S	А	W/L	SCORE
01/12 Seahawks		3 2 1 2.0																			
01/19 at 49ers	S	6330.0	0.0	0	0	0	0	0	0	0	0	0	0	)	000	0	0	0	0	L	20-37
2019 TOTALS	2-2	9542.0	4.0	1	4	3	0	0	0	0	0	0	0	ן	000	0	0	0	0	1-1	



AT A GLANCE ...

- » Appeared in six games with one start during the regular season in 2019 after spending the first eight games of the season on injured reserve (ankle).
- » Played in both playoff contests with one start and caught a 9-yard TD pass in the NFC Championship Game at San Francisco, becoming just the second noxike tight end in team history (Richard Rodgers) to catch a TD pass in the postseason. » Selected by the Packers in the third round (No. 75 overall) of the
- » Selected by the Packers in the third round (No. 75 overall) of the 2019 NFL Draft, becoming the highest-drafted tight end by Green Bay since Bubba Franks in 2000 (No. 14 overall).
- » Earned first-team All-America honors from *The Associated Press* in 2018 after setting Texas A&M records for a tight end with 10 receiving TDs and 832 receiving yards.
- » Finished No. 1 in the country among tight ends in receiving TDs and ranked No. 2 in receiving yards (832) and yards per catch (17.3 avg.) in 2018.

2020 SEASON: Has played in both games, seeing action on offense and special teams...At Minnesota (Sept. 13): Appeared on 12 snaps on offense and 13 on special teams...Vs. Detroit (Sept. 20): Played 16 snaps on offense and 16 on special teams. s.

#### JACE STERNBERGER'S NFL REGULAR SEASON RUSHING/RECEIVING STATISTICS

					REC	EIVING				RUS	SHING		
DATE	TEAM	GP	GS	NO.	YDS.	AVG.	LG	TD	NO.	YDS.	AVG.	LG	TD
2019	Packers	6	1	0	0	0.0	0	0	0	0	0.0	0	0
2020	Packers	2	0	0	0	0.0	0	0	0	0	0.0	0	0
NFL T	DTALS	8	1	0	0	0.0	0	0	0	0	0.0	0	0

#### JACE STERNBERGER'S NFL POSTSEASON RUSHING/RECEIVING STATISTICS

					REC	EIVING				RUS	SHING		
DATE	TEAM	GP	GS	NO.	YDS.	AVG.	LG	TD	NO.	YDS.	AVG.	LG	TD
2019	Packers	2	1	3	15	5.0	8t	1	0	0	0.0	0	0
NFL TO	OTALS	2	1	3	15	5.0	8t	1	0	0	0.0	0	0

#### SINGLE-GAME HIGHS: RUSHING/RECEIVING

Special Teams Tackles 1 vs. Carolina Panthers, Nov 10, 2019

#### SINGLE-GAME HIGHS - POSTSEASON: RUSHING/RECEIVING

Receptions	2 at San Francisco 49ers, Jan 19, 2020 1 vs. Seattle Seahawks, Jan 12, 2020	All-purpose yards	13 at San Francisco 49ers, Jan 19, 2020 2 vs. Seattle Seahawks, Jan 12, 2020
Receiving Yards	13 at San Francisco 49ers, Jan 19, 2020	Special Teams Tackles	1 vs. Seattle Seahawks, Jan 12, 2020
Longest Receptions	2 vs. Seattle Seahawks, Jan 12, 2020 8t at San Francisco 49ers, Jan 19, 2020	Most TDs	1 at San Francisco 49ers, Jan 19, 2020
Receiving TDs	5 at San Francisco 49ers, Jan 19, 2020 1 at San Francisco 49ers, Jan 19, 2020		

			REC	EIVING				RU	SHING				
DATE OPPONENT	P/S	NO.	YDS.	AVG.	LG	TD	NO.	YDS.	AVG.	LG	TD	W/L	SCORE
09/13 at Vikings	Р	0	0	0.0	0	0	0	0	0.0	0	0	W	43-34
09/20 Lions	Р	0	0	0.0	0	0	0	0	0.0	0	0	W	42-21
2020 TOTALS	2-0	0	0	0.0	0	0	0	0	0.0	0	0	2-0	

				RECE	IVING				RUS	HING				
DATE	OPPONENT	P/S	NO.	YDS.	AVG.	LG	TD	NO.	YDS.	AVG.	LG	TD	W/L	SCORE
09/05	at Bears			INJ	URED RE	SERVE	– DESIC	ANATED F	FOR RET	JRN			W	10-3
09/15	Vikings			INJ	URED RE	SERVE	- DESIG	NATED F	FOR RET	JRN			W	21-16
09/22	Broncos			INJ	URED RE	SERVE	- DESIG	NATED F	FOR RET	JRN			W	27-16
09/26	Eagles			INJ	URED RE	SERVE	- DESIG	NATED F	FOR RET	JRN			L	27-34
10/06	at Cowboys			INJ	URED RE	SERVE	- DESIG	NATED F	FOR RET	JRN			W	34-24
10/14	Lions			INJ	URED RE	SERVE	- DESIG	NATED F	FOR RET	JRN			W	23-22
10/20	Raiders			INJ	URED RE	SERVE	- DESIG	NATED F	FOR RET	JRN			W	42-24
10/27	at Chiefs			INJ	URED RE	SERVE	- DESIG	NATED F	FOR RET	JRN			W	31-24
11/03	at Chargers	Р	0	0	0.0	0	0	0	0	0.0	0	0	L	11-26
11/10	Panthers	Р	0	0	0.0	0	0	0	0	0.0	0	0	W	24-16
11/24	at 49ers						INACTIV	/Ε					L	8-37
12/01	at Giants	Р	0	0	0.0	0	0	0	0	0.0	0	0	W	31-13
12/08	Washington	S	0	0	0.0	0	0	0	0	0.0	0	0	W	20-15
12/15	Bears	Р	0	0	0.0	0	0	0	0	0.0	0	0	W	21-13
12/23	at Vikings						INACTIV	/Ε					W	23-10
12/29	at Lions	Р	0	0	0.0	0	0	0	0	0.0	0	0	W	23-20
2019 T	OTALS	6-1	0	0	0.0	0	0	0	0	0.0	0	0	13-3	

		RECE	EIVING				RUS	SHING				
DATE OPPONENT P/S	NO.	YDS.	AVG.	LG	TD	NO.	YDS.	AVG.	LG	TD	W/L	SCORE
01/12 Seahawks P	1	2	2.0	2	0	0	0	0.0	0	0	W	28-23
01/19 at 49ers S	2	13	6.5	8t	1	0	0	0.0	0	0	L	20-37
2019 TOTALS 2-1	3	15	5.0	8t	1	0	0	0.0	0	0	1-1	



Ht: 5-11 | Wt: 189 | Born: August 7, 1996 | NFL Games Played/Started: 23/2 | Acquired: FA-19

## AT A GLANCE ...

- » Played in all 16 regular-season games for the Packers in 2019, seeing time on defense and special teams, and started one of two playoff games he appeared in.
- In his first season with Green Bay, posted 26 tackles (17 solo), an interception, a forced fumble, a QB hit and eight passes defensed on defense while returning three kickoffs for 48 yards (16.0 avg.) and adding two tackles on special teams.
- Originally entered the NFL as an undrafted free agent with Philadelphia in 2018 and spent the first seven weeks of the 2018 season on the Eagles' practice squad before being promoted to the active roster on Oct. 26, where he would appear in five games with one start.
- » Played in every game for Georgia State from 2014-17, a schoolrecord 49 games, with 44 starts, and earned All-Sun Belt recognition in each of his last three seasons.

2020 SEASON: Has appeared in both games with one start and has recorded three tackles (two solo), two passes defensed and one interception, which he returned 7 yards for a score...At Minnesota (Sept. 13): Played 36 snaps on defense and 11 snaps on special teams...Posted three tackles (two solo) on defense...Vs. Detroit (Sept. 20): Made the second start of his career and first in a Packer uniform, appearing on 43 defensive snaps and 13 snaps on special teams...Registered one solo tackle, two passes defensed and returned an interception for his first career touchdown, intercepting QB Matthew Stafford's pass intended for WR Danny Amendola at the Detroit 7 and returning it for the score. Became the first Packer with a pick-six since CB Bashaud Breeland vs. Atlanta on Dec. 9, 2018.

#### **REGULAR SEASON COMPARISON: DEFENSIVE - NEW ORLEANS SAINTS**

									TAC	KLES		Ν	<b>AISC</b>	
DATE OPP	W/L	GP/GS	TOT	SOLO	ASST	SACK	YDS.	INT	TFL	PD	QBH	TD	FF	FR
11/18/18 PHI @ NO	L	Р	6	4	2	0.0	0	0	0	0	0	0	0	0
TOTALS	0/1	1/0	6	4	2	0.0	0	0	0	0	0	0	0	0

#### CHANDON SULLIVAN'S NFL REGULAR SEASON DEFENSIVE STATISTICS

				_	_	_	TA	CKLE	S			IN	TFRC	FPT	10N	S	0	FU	MB			ST			MI	sc
DATE	TEAM	GP	GS	ΓК	S	A	TFL	YDS	SK	YDS	QBH	NO	YDS	LG	TD	PD	FF	FR	YDS	TK	S	A	FF	FR	S	A
2018	Eagles	5	1	11	7	4	0	0	0.0	0.0	0	0	0	0	0	1	0	0	0	0	0	0	0	0	0	0
2019	Packers	16	0	26	17	9	0	0	0.0	0.0	1	1	7	7	0	8	1	0	0	2	1	1	0	0	0	0
2020	Packers	2	1	3	2	1	0	0	0.0	0.0	0	1	7	7t	1	2	0	0	0	0	0	0	0	0	0	0
NFL T	OTALS	23	2	40	26	14	0	0	0.0	0.0	1	2	14	7t	1	11	1	0	0	2	1	1	0	0	0	0

#### CHANDON SULLIVAN'S NFL POSTSEASON DEFENSIVE STATISTICS

							T	ACKL	ES			IN	ITERC	EPT	ION	S	0.	. FU	MB			ST			MI	SC
DATE	TEAM	GP	GS	ТΚ	S	Α	TFL	YDS	SK	YDS	QBH	NO	YDS	LG	TD	PD	FF	FR	YDS	ТΚ	S	Α	FF	FR	S	Α
2019	Packers	2	1	1	1	0	0	0	0.0	0.0	0	0	0	0	0	0	0	0	0	0	0	0	0	0	0	0
NFL T	DTALS	2	1	1	1	0	0	0	0.0	0.0	0	0	0	0	0	0	0	0	0	0	0	0	0	0	0	0

#### SINGLE-GAME HIGHS: DEFENSIVE

Total Tackles	6 at New Orleans Saints, Nov 18, 2018 4 at San Francisco 49ers, Nov 24, 2019	Interceptions	1 vs. Detroit Lions, Sep 20, 2020 1 at Dallas Cowboys, Oct 06, 2019
	2 more at 4.	Interception Return Yards	7 vs. Detroit Lions, Sep 20, 2020
Passes Defensed	2 vs. Detroit Lions, Sep 20, 2020		7 at Dallas Cowboys, Oct 06, 2019
	2 at Detroit Lions, Dec 29, 2019	Special Teams Tackles	1 at New York Giants, Dec 01, 2019
Forced Fumbles	1 vs. Chicago Bears, Dec 15, 2019		1 vs. Carolina Panthers, Nov 10, 2019

#### SINGLE-GAME HIGHS - POSTSEASON: DEFENSIVE

Total Tackles

#### 1 vs. Seattle Seahawks, Jan 12, 2020

			1	ACK	LES			IN.	TERC	EPT	ION	S	0.	FUI	MB		S	Т		MIS	C		
DATE OPPONENT	P/S	TK S	A SK	YDS	TFL	YDS	QBH	NO	YDS	LG	TD	PD	FF	FR	YDS	TK	S A	FF	FR	S	Α	W/L	SCORE
09/13 at Vikings																							43-34
09/20 Lions	S	11	0 0.0	0.0	0	0	0	1	7	7	1	2	0	0	0	0	0 0	0	0	0	0	W	42-21
2020 TOTALS	2-1	32	1 0.0	0.0	0	0	0	1	7	7t	1	2	0	0	0	0	0 0	0	0	0	0	2-0	

					T/	ACKL	ES			INT	ERCI	EPT	ION	S	0.	FUN	B		ST		M	ISC		
DATE	OPPONENT	P/S	TK	S A	SK	YDS	TFL	YDS (	QBH	NO	YDS	LG	TD	PD	FF	FR Y	DS	TK S	A FF	FR	S	S A	W/L	SCORE
09/05	at Bears	Р	0	0 0	0.0	0.0	0	0	0	0	0	0	0	0	0	0	0	00	0 0	0		) ()	W	10-3
09/15	Vikings	Р	0	0 0	0.0	0.0	0	0	0	0	0	0	0	0	0	0	0	00	0 0	0		) ()	W	21-16
09/22	Broncos	Р	0	0 0	0.0	0.0	0	0	0	0	0	0	0	0	0	0	0	00	0 0	0	0	) ()	W	27-16
09/26	Eagles	Р	0	0 0	0.0	0.0	0	0	0	0	0	0	0	0	0	0	0	00	0 0	0	0	0 (	L	27-34
10/06	at Cowboys	Р	3	2 1	0.0	0.0	0	0	0	1	7	7	0	1	0	0	0	00	0 0	0	0	0 (	W	34-24
10/14	Lions	Р	2	2 0	0.0	0.0	0	0	0	0	0	0	0	0	0	0	0	00	0 0	0	0	) (	W	23-22
10/20	Raiders	Р	2	20	0.0	0.0	0	0	0	0	0	0	0	0	0	0	0	00	0 0	0	0	0 (	W	42-24
10/27	at Chiefs	Р	0	0 0	0.0	0.0	0	0	0	0	0	0	0	1	0	0	0	00	0 0	0	0	) (	W	31-24
11/03	at Chargers	Р	4	13	0.0	0.0	0	0	0	0	0	0	0	0	0	0	0	00	0 0	0	0	0 (	L	11-26
11/10	Panthers	Р	0	0 0	0.0	0.0	0	0	0	0	0	0	0	0	0	0	0	10	1 (	0	0	) (	W	24-16
11/24	at 49ers	Р	4	22	0.0	0.0	0	0	0	0	0	0	0	0	0	0	0	00	0 0	0	0	0 (	L	8-37
12/01	at Giants	Р	3	21	0.0	0.0	0	0	0	0	0	0	0	1	0	0	0	11	0 0	0	0	) ()	W	31-13
12/08	Washington	Р	2	2 0	0.0	0.0	0	0	0	0	0	0	0	1	0	0	0	00	0 0	0	0	0 (	W	20-15
12/15	Bears	Р	3	21	0.0	0.0	0	0	1	0	0	0	0	1	1	0	0	00	0 0	0	0	0 (	W	21-13
12/23	at Vikings	Р	0	0 0	0.0	0.0	0	0	0	0	0	0	0	1	0	0	0	00	0 0	0	0 0	) (	W	23-10
12/29	at Lions	Р	3	21	0.0	0.0	0	0	0	0	0	0	0	2	0	0	0	00	0 0	0		) ()	W	23-20
2019 T	OTALS	16-0	26	17 9	0.0	0.0	0	0	1	1	7	7	0	8	1	0	0	21	1 (	0		) (	13-3	

			TACK	LES			INT	TERC	EPT	ION	S	0.	FUMB		S	Г		MIS	C		
DATE OPPONENT	P/S	TK S A SP	( YDS	TFL	YDS	QBH	NO	YDS	LG	TD I	PD	FF I	R YDS	ΤK	S A	FF	FR	S	Α	W/L	SCORE
01/12 Seahawks		1100.0																			
01/19 at 49ers	Р	0 0 0 0.0	0.0	0	0	0	0	0	0	0	0	0	0 0	0	00	0	0	0	0	L	20-37
2019 TOTALS	2-1	1100.0	0.0	0	0	0	0	0	0	0	0	0	0 0	0	0 0	0	0	0	0	1-1	



AT A GLANCE ...

- » Played in all 16 regular-season games on special teams as a rookie and registered seven tackles (tied for No. 3 on the team). Also appeared in both playoff contests on special teams and posted two tackles
- » Joined LB Rashan Gary and G Elgton Jenkins as the only Green Bay
- 3 JoiNed LB Hashari bary and be Euton Jetrikins as the only breen bay rockies to play all 16 games and both postseason contests in 2019.
   > Played in 51 games with 32 starts for TCU (2014-18) and recorded 319 tackles (166 solo), the second most by a Horned Frog in the first 18 seasons of the tenure of head coach Gary Patterson.
   > Talled 14 games with 10-plus tackles from 2015-18, ranking No. 3
- in the Big 12 over that time span (Kansas LB Joe Dineen, 22 and TCU LB Travin Howard, 17), according to sports-reference.com
- » Was a dual-threat quarterback and a safety at Reagan High School in San Antonio, Texas, earning unanimous All-District 26-5A honors as a senior.

2020 SEASON: Has played in both games, appearing on defense and special teams...At Minnesota (Sept. 13): Appeared on a team-high 19 snaps on special teams...Vs. Detroit (Sept. 20): Appeared on 23 snaps on special teams.

### TY SUMMERS' NFL REGULAR SEASON DEFENSIVE STATISTICS

						_	Т	ACKL	ES			IN	TERC	EPT	ION	S	0.	FU	MB			ST	i		MI	SC
DATE	TEAM	GP	GS	TK	S	A	TFL	YDS	SK	YDS	QBH	NO	YDS	LG	TD	PD	FF	FR	YDS	TK	S	Α	FF	FR	S	Α
2019	Packers	16	0	0	0	0	0	0	0.0	0.0	0	0	0	0	0	0	0	0	0	4	2	2	0	0	0	0
2020	Packers	2	0	0	0	0	0	0	0.0	0.0	0	0	0	0	0	0	0	0	0	0	0	0	0	0	0	0
NFL T	OTALS	18	0	0	0	0	0	0	0.0	0.0	0	0	0	0	0	0	0	0	0	4	2	2	0	0	0	0

#### TY SUMMERS' NFL POSTSEASON DEFENSIVE STATISTICS

							T	ACKL	ES			IN	TERC	EPT	ION	S	0	FU	MB			ST			MI	SC
DATE	TEAM	GP	GS	TK	S	A	TFL	YDS	SK	YDS	QBH	NO	YDS	LG	TD	PD	FF	FR	YDS	TK	S	A	FF	FR	S	Α
2019	Packers	2	0	0	0	0	0	0	0.0	0.0	0	0	0	0	0	0	0	0	0	2	0	2	0	0	0	0
NFL T	DTALS	2	0	0	0	0	0	0	0.0	0.0	0	0	0	0	0	0	0	0	0	2	0	2	0	0	0	0

#### SINGLE-GAME HIGHS: DEFENSIVE

Special Teams Tackles

1 vs. Chicago Bears, Dec 15, 2019 1 vs. Denver Broncos, Sep 22, 2019 ...2 more at 1.

#### SINGLE-GAME HIGHS - POSTSEASON: DEFENSIVE

**Special Teams Tackles** 2 vs. Seattle Seahawks, Jan 12, 2020

				T	ACKI	LES			IN.	TERC	EPT	ION	S	0.	FU	MB		8	T		MIS	SC		
DATE OPP	ONENT P/S	TK S	S A	SK	YDS	TFL	YDS	QBH	NO	YDS	LG	TD F	PD	FF	FR	YDS	TK	S A	\ FF	FR	S	A	W/L	SCORE
09/13 at Vi	kings P	0 (	00	0.0	0.0	0	0	0	0	0	0	0	0	0	0	0	0	0 0	) (	0	0	0	W	43-34
09/20 Lion	s P	0 (	0 0	0.0	0.0	0	0	0	0	0	0	0	0	0	0	0	0	0 0	) (	0	0	0	W	42-21
2020 TOTAL	S 2-0	0 (	0 0	0.0	0.0	0	0	0	0	0	0	0	0	0	0	0	0	0 0	) (	0	0	0	2-0	

				T	ACKL	ES			INT	FERCI	PT	ION	S	0.	FUI	ИB		<b>S</b> 1	ſ		MIS	C		
DATE	OPPONENT	P/S	TK S A	SK	YDS 1	TFL `	YDS (	QBH	NO	YDS	LG	TD	PD	FF	FR \	(DS	TK	S A	FF	FR	S	Α	W/L	SCORE
09/05	at Bears	Р	000	0.0	0.0	0	0	0	0	0	0	0	0	0	0	0	1	01	0	0	0	0	W	10-3
09/15	Vikings	Р	000	0.0	0.0	0	0	0	0	0	0	0	0	0	0	0	1	10	0	0	0	0	W	21-16
09/22	Broncos	Р	000	0.0	0.0	0	0	0	0	0	0	0	0	0	0	0	1	10	0	0	0	0	W	27-16
09/26	Eagles	Р	000	0.0	0.0	0	0	0	0	0	0	0	0	0	0	0	0	0 0	0	0	0	0	L	27-34
10/06	at Cowboys	Р	000	0.0	0.0	0	0	0	0	0	0	0	0	0	0	0	0	0 0	0	0	0	0	W	34-24
10/14	Lions	Р	000	0.0	0.0	0	0	0	0	0	0	0	0	0	0	0	0	0 0	0	0	0	0	W	23-22
10/20	Raiders	Р	000	0.0	0.0	0	0	0	0	0	0	0	0	0	0	0	0	0 0	0	0	0	0	W	42-24
10/27	at Chiefs	Р	000	0.0	0.0	0	0	0	0	0	0	0	0	0	0	0	0	0 0	0	0	0	0	W	31-24
11/03	at Chargers	Р	000	0.0	0.0	0	0	0	0	0	0	0	0	0	0	0	0	0 0	0	0	0	0	L	11-26
11/10	Panthers	Р	000	0.0	0.0	0	0	0	0	0	0	0	0	0	0	0	0	0 0	0	0	0	0	W	24-16
11/24	at 49ers	Р	000	0.0	0.0	0	0	0	0	0	0	0	0	0	0	0	0	0 0	0	0	0	0	L	8-37
12/01	at Giants	Р	000	0.0	0.0	0	0	0	0	0	0	0	0	0	0	0	0	0 0	0	0	0	0	W	31-13
12/08	Washington	Р	000	0.0	0.0	0	0	0	0	0	0	0	0	0	0	0	0	0 0	0	0	0	0	W	20-15
12/15	Bears	Р	000	0.0	0.0	0	0	0	0	0	0	0	0	0	0	0	1	01	0	0	0	0	W	21-13
12/23	at Vikings	Р	000	0.0	0.0	0	0	0	0	0	0	0	0	0	0	0	0	0 0	0	0	0	0	W	23-10
12/29	at Lions	Р	000	0.0	0.0	0	0	0	0	0	0	0	0	0	0	0	0	00	0	0	0	0	W	23-20
2019 T	OTALS	16-0	000	0.0	0.0	0	0	0	0	0	0	0	0	0	0	0	4	22	0	0	0	0	13-3	

		Т	ACKL	ES		INT	FERC	EPT	IONS		0. F	UMB		ST		MIS	C		
DATE OPPONENT	P/S	TK S A SK	YDS 1	TFL YI	)S QBH	NO	YDS	LG	TD P	D	FF FF	YDS	TK S	A FI	F FR	S	Α	W/L	SCORE
01/12 Seahawks		0 0 0 0.0																	
01/19 at 49ers	Р	0000.0	0.0	0	0 0	0	0	0	0	0	0 0	) ()	00	0 0	) ()	0	0	L	20-37
2019 TOTALS	2-0	0000.0	0.0	0	0 0	0	0	0	0	0	0 (	) ()	20	2 (	) ()	0	0	1-1	



## AT A GLANCE ...

- » Has opened games at three different spots on the offensive line during his seven-year career (46 at left guard, two at left tackle, two at right guard). Started all 45 games he played in during the 2016-18 seasons, the most by a Green Bay player over that span.
- In three seasons as a full-time starter (2016-18), helped the Packers rank No. 1 in the IVFL over that span with an average of 4.66 yards per carry, the best three-year mark by the team since 1961-63 (4.72 avg.)
- » Started all 15 games he appeared in during the 2017 season, opening 13 at LG and two at LT, the first starts of his career at LT.
- » Started a career-high 16 games at LG in 2016, one of three Green Bay linemen (David Bakhtiari, Bryan Bulaga) to open every game on the season.
- » Made his first career starts in 2015, opening at RG at Detroit in Week 13 in place of an injured T.J. Lang and at LG in Week 17 vs. Minnesota with Josh Sitton sliding to LT in place of an injured Bakhtiari.
- » A four-year letterman at Oklahoma State, he was a unanimous firstteam All-Big 12 selection at R6 by the conference's coaches as a senior in 2012 and also earned first-team all-conference recognition from The Associated Press.

2020 SEASON: Started one game before sustaining a significant knee injury...At Minnesota (Sept. 13): Started at RG and played 63 snaps before sustaining a significant knee injury midway through the fourth quarter. Helped the Packers register their first zero-sack game against the Vikings since Oct. 24, 2010, and their first game in franchise history with 40-plus points, 500-plus yards, 30-plus first downs and no turnovers. Blocked for QB Aaron Rodgers as he connected on 32 of 44 passes for 364 yards and four TDs with no INTs for a 127.5 rating...Vs. Detroit (Sept. 20): Inactive (knee).

## LANE TAYLOR'S NFL REGULAR SEASON STATISTICS

DATE	TEAM	GP	GS
2013	Packers	10	0
2014	Packers	16	0
2015	Packers	4	2
2016	Packers	16	16
2017	Packers	15	15
2018	Packers	15	14
2019	Packers	2	2
2020	Packers	1	1
NFL T	DTALS	79	50

## LANE TAYLOR'S NFL POSTSEASON STATISTICS

DATE	TEAM	GP	GS
2014	Packers	2	0
2015	Packers	2	0
2016	Packers	3	3
NFL TO	TALS	7	3

DATE	OPPONENT	P/S		W/L	SCORE
09/13	at Vikings	S		W	43-34
09/20	Lions		GAME INACTIVE/INJURY	W	42-21
2020 T	OTALS	1-1		2-0	



Ht: 6-1 | Wt: 220 | Born: December 21, 1995 | NFL Games Played/Started: 2/0 | Acquired: FA-19

# AT A GLANCE ...

- » Spent the entire 2019 season on the Packers' practice squad. Originally signed by Green Bay on July 7, 2019.
   » Entered the NFL as an undrafted free agent with the Tampa Bay
- » Entered the NFL as an undrafted free agent with the Tampa Bay Buccaneers on May 10, 2019.
   » Played in 45 games with 30 starts at Ferris State (2015-18) and
- Prayed in 45 games with 30 starts at rems state (2015-16) and posted 121 receptions for 2,091 yards (17.3 avg.) and 12 TDs, finishing his career ranked No. 7 in school history in receiving yards.

2020 SEASON: Has appeared in both games, seeing time on offense and special teams...At Minnesota (Sept. 13): Made his NFL debut, appearing on one play on offense and 14 on special teams...Vs. Detroit (Sept. 20): Appeared on 15 plays on offense and 15 on special teams.

#### MALIK TAYLOR'S NFL REGULAR SEASON RUSHING/RECEIVING STATISTICS

					REC	EIVING				RUS	SHING		
DATE	TEAM	GP	GS	NO.	YDS.	AVG.	LG	TD	NO.	YDS.	AVG.	LG	TD
2020	Packers	2	0	0	0	0.0	0	0	0	0	0.0	0	0
NFL T	DTALS	2	0	0	0	0.0	0	0	0	0	0.0	0	0

#### 2020 GAME-BY-GAME REGULAR SEASON STATISTICS (PACKERS)

				REC	EIVING				RU	SHING				
DATE (	OPPONENT	P/S	NO.	YDS.	AVG.	LG	TD	NO.	YDS.	AVG.	LG	TD	W/L	SCORE
09/13 a	at Vikings	Р	0	0	0.0	0	0	0	0	0.0	0	0	W	43-34
09/20 I	Lions	Р	0	0	0.0	0	0	0	0	0.0	0	0	W	42-21
2020 TO	TALS	2-0	0	0	0.0	0	0	0	0	0.0	0	0	2-0	

				KICKOFF	RETURI	<b>VS</b>			P	UNT RET	URNS				
DATE	OPPONENT	P/S	RET	YDS	AVG	LG	TD	NO	FC	YDS	AVG	LG	TD	W/L	SCORE
09/13	at Vikings	Р	0	0	0.0	0	0	0	0	0	0.0	0	0	W	43-34
09/20	Lions	Р	0	0	0.0	0	0	0	0	0	0.0	0	0	W	42-21
2020 T(	DTALS	2-0	0	0	0.0	0	0	0	0	0	0.0	0	0	2-0	



 $(\mathbf{C})$ 

Ht: 6-5 | Wt: 237 | Born: April 30, 1994 | NFL Games Played/Started: 29/3 | Acquired: FA-17

# AT A GLANCE ...

- » Appeared in 11 games with one start in 2019 and posted 10 receptions for 100 yards (10.0 avg.) and a TD.
   » Caught a 54-yard TD pass from QB Aaron Rodgers at Seattle in
- Caught a 54-yard TD pass from QB Aaron Rodgers at Seattle in 2018, becoming the first Packer to post a TD catch of 50-plus yards on his first career reception since WR Jessie Clark (75-yard TD catch) vs. Tampa Bay on Oct. 2, 1983.
- » Joined the Packers in December 2017 and spent the final four weeks that season on Green Bay's practice squad. Originally entered the NFL with the Detroit Lions in May 2017 as an undrafted free agent.
- » Played WR for his final three seasons at Indiana State, where he finished as the school's leader in career TD receptions (20), singleseason TD receptions (10, 2016) and most consecutive games with a reception (21, 2015-16).
- » Earned second-team All-Missouri Valley Football Conference honors as a senior in 2016 after leading the team in receptions (56), receiving yards (699) and receiving TDs (10).

2020 SEASON: Has played in both games with one start and has posted two receptions for 25 yards (12.5 avg.) and a TD...At Minnesota (Sept. 13): Played 48 snaps on offense and 10 on special teams, helping clear holes for the Packers to rush for 158 yards on 32 carries (4.9 avg.)...Vs. Detroit (Sept. 20): Started and played 44 snaps, posting two receptions for 25 yards (12.5 avg.), highlighted by an 11-yard TD reception with 14 seconds remaining in the first half. Also helped the Packers rack up 259 rushing yards on 35 carries (7.4 avg.), the top yardage total for Green Bay since Dec. 28, 2003, vs. Denver (262 yards on 34 carries).

## ROBERT TONYAN'S NFL REGULAR SEASON RUSHING/RECEIVING STATISTICS

					REC	EIVING				RUS	SHING		
DATE	TEAM	GP	GS	NO.	YDS.	AVG.	LG	TD	NO.	YDS.	AVG.	LG	TD
2018	Packers	16	1	4	77	19.3	54t	1	0	0	0.0	0	0
2019	Packers	11	1	10	100	10.0	28	1	0	0	0.0	0	0
2020	Packers	2	1	2	25	12.5	14	1	0	0	0.0	0	0
NFL T	DTALS	29	3	16	202	12.6	54t	3	0	0	0.0	0	0

### ROBERT TONYAN'S NFL POSTSEASON RUSHING/RECEIVING STATISTICS

					REC	EIVING				RUS	SHING		
DATE	TEAM	GP	GS	NO.	YDS.	AVG.	LG	TD	NO.	YDS.	AVG.	LG	TD
2019	Packers	2	0	0	0	0.0	0	0	0	0	0.0	0	0
NFL T	DTALS	2	0	0	0	0.0	0	0	0	0	0.0	0	0

### SINGLE-GAME HIGHS: RUSHING/RECEIVING

Receptions	2 vs. Detroit Lions, Sep 20, 2020 2 at Detroit Lions, Dec 29, 2019 1 more at 2.
Receiving Yards	54 at Seattle Seahawks, Nov 15, 2018
I consider the second second	28 at Chicago Bears, Sep 05, 2019
Longest Receptions	54t at Seattle Seahawks, Nov 15, 2018 28 at Chicago Bears, Sep 05, 2019
Receiving TDs	1 vs. Detroit Lions, Sep 20, 2020
	1 vs. Washington, Dec 08, 2019
	1 more at 1.

All-purpose yards Special Teams Tackles

Most TDs

54 at Seattle Seahawks, Nov 15, 2018 28 at Chicago Bears, Sep 05, 2019 1 at Chicago Bears, Dec 16, 2018 1 vs. Detroit Lions, Sep 20, 2020 1 vs. Washington, Dec 08, 2019 ...1 more at 1.

			REC	EIVING				RUS	SHING				
DATE OPPONENT	P/S	NO.	YDS.	AVG.	LG	TD	NO.	YDS.	AVG.	LG	TD	W/L	SCORE
09/13 at Vikings	Р	0	0	0.0	0	0	0	0	0.0	0	0	W	43-34
09/20 Lions	S	2	25	12.5	14	1	0	0	0.0	0	0	W	42-21
2020 TOTALS	2-1	2	25	12.5	14	1	0	0	0.0	0	0	2-0	

RECEIVING RUSHING														
				REC	EIVING				RUS	SHING				
DATE	OPPONENT	P/S	NO.	YDS.	AVG.	LG	TD	NO.	YDS.	AVG.	LG	TD	W/L	SCORE
09/05	at Bears	Р	1	28	28.0	28	0	0	0	0.0	0	0	W	10-3
09/15	Vikings	S	0	0	0.0	0	0	0	0	0.0	0	0	W	21-16
09/22	Broncos	Р	1	4	4.0	4	0	0	0	0.0	0	0	W	27-16
09/26	Eagles	Р	1	11	11.0	11	0	0	0	0.0	0	0	L	27-34
10/06	at Cowboys	Р	1	23	23.0	23	0	0	0	0.0	0	0	W	34-24
10/14	Lions					GAME	INACTI	VE/INJUR	Y				W	23-22
10/20	Raiders					GAME	INACTI	VE/INJUR	Y				W	42-24
10/27	at Chiefs					GAME	INACTI	VE/INJUR	Y				W	31-24
11/03	at Chargers					GAME	INACTI	VE/INJUR	Y				L	11-26
11/10	Panthers					GAME	INACTI	VE/INJUR	Y				W	24-16
11/24	at 49ers	Р	2	8	4.0	5	0	0	0	0.0	0	0	L	8-37
12/01	at Giants	Р	0	0	0.0	0	0	0	0	0.0	0	0	W	31-13
12/08	Washington	Р	1	12	12.0	12t	1	0	0	0.0	0	0	W	20-15
12/15	Bears	Р	1	5	5.0	5	0	0	0	0.0	0	0	W	21-13
12/23	at Vikings	Р	0	0	0.0	0	0	0	0	0.0	0	0	W	23-10
12/29	at Lions	Р	2	9	4.5	9	0	0	0	0.0	0	0	W	23-20
2019 T	OTALS	11-1	10	100	10.0	28	1	0	0	0.0	0	0	13-3	
							.1	-	-		-	-		

## 2019 GAME-BY-GAME POSTSEASON STATISTICS (PACKERS)

			REC	EIVING				RU	SHING				
DATE OPPONENT	P/S	NO.	YDS.	AVG.	LG	TD	NO.	YDS.	AVG.	LG	TD	W/L	SCORE
01/12 Seahawks	Р	0	0	0.0	0	0	0	0	0.0	0	0	W	28-23
01/19 at 49ers	Р	0	0	0.0	0	0	0	0	0.0	0	0	L	20-37
2019 TOTALS	2-0	0	0	0.0	0	0	0	0	0.0	0	0	1-1	

## 2020 GAME-BY-GAME REGULAR SEASON STATISTICS (PACKERS)

		l	KICKOFF	RETURI	NS			P	UNT RET	URNS				
DATE OPPONENT	P/S	RET	YDS	AVG	LG	TD	NO	FC	YDS	AVG	LG	TD	W/L	SCORE
09/13 at Vikings	Р	0	0	0.0	0	0	0	0	0	0.0	0	0	W	43-34
09/20 Lions	S	0	0	0.0	0	0	0	0	0	0.0	0	0	W	42-21
2020 TOTALS	2-1	0	0	0.0	0	0	0	0	0	0.0	0	0	2-0	

			l	KICKOFF	RETURI	NS			P	UNT RET	URNS				
DATE	OPPONENT	P/S	RET	YDS	AVG	LG	TD	NO	FC	YDS	AVG	LG	TD	W/L	SCORE
09/05	at Bears	Р	0	0	0.0	0	0	0	0	0	0.0	0	0	W	10-3
09/15	Vikings	S	0	0	0.0	0	0	0	0	0	0.0	0	0	W	21-16
09/22	Broncos	Р	0	0	0.0	0	0	0	0	0	0.0	0	0	W	27-16
09/26	Eagles	Р	0	0	0.0	0	0	0	0	0	0.0	0	0	L	27-34
10/06	at Cowboys	Р	0	0	0.0	0	0	0	0	0	0.0	0	0	W	34-24
10/14	Lions					GAN	IE INAC	CTIVE/IN	IJURY					W	23-22
10/20	Raiders					GAN	ie inac	CTIVE/IN	IJURY					W	42-24
10/27	at Chiefs					GAN	ie inac	CTIVE/IN	IJURY					W	31-24
11/03	at Chargers					GAN	ie inac	CTIVE/IN	IJURY					L	11-26
11/10	Panthers					GAN	IE INAC	CTIVE/IN	IJURY					W	24-16
11/24	at 49ers	Р	0	0	0.0	0	0	0	0	0	0.0	0	0	L	8-37
12/01	at Giants	Р	0	0	0.0	0	0	0	0	0	0.0	0	0	W	31-13
12/08	Washington	Р	0	0	0.0	0	0	0	0	0	0.0	0	0	W	20-15
12/15	Bears	Р	0	0	0.0	0	0	0	0	0	0.0	0	0	W	21-13
12/23	at Vikings	Р	0	0	0.0	0	0	0	0	0	0.0	0	0	W	23-10
12/29	at Lions	Р	0	0	0.0	0	0	0	0	0	0.0	0	0	W	23-20
2019 T	OTALS	11-1	0	0	0.0	0	0	0	0	0	0.0	0	0	13-3	





Ht: 6-5 | Wt: 310 | Born: October 17, 1991 | NFL Games Played/Started: 56/41 | Acquired: UFA-19 (DEN)

## AT A GLANCE ...

- » Has played in 56 games with 41 starts during his career and has started games at four different positions (28 at right guard, eight at left guard, four at right tackle, one at left tackle).
- » Started a career-high 16 games for Green Bay last season, opening every game at RG in his first season with the Packers. Appeared on 99.8 percent of the offensive snaps, the highest percentage on the team in 2019.
- a Appeared in 20 games with 11 starts for Denver from 2016-18, including 16 games played with 11 starts for the Broncos in 2018. Helped block for RB Phills Lindsay in 2018, who ranked No. 3 in the league in yards per carry (5.40), the third-best average among a carry (5.40). running backs in franchise history behind only Clinton Portis (5.52 in 2002, 5.49 in 2003).
- Played in 20 games with 14 starts for the Miami Dolphins from 2014-16, including a 2015 campaign that saw him start 12 games (all at RG).
- » Was selected by the Dolphins in the third round (No. 67 overall) of the 2014 NFL Draft, the highest-drafted offensive lineman out of North Dakota State.

2020 SEASON: Dressed but did not play in one game and was inactive for another...At Minnesota (Sept. 13): Inactive (knee), snapping a streak of 32 consecutive games played...Vs. Detroit (Sept. 20): Was active, but did not see any action (knee).

## **BILLY TURNER'S NFL REGULAR SEASON STATISTICS**

DATE	TEAM	GP	GS
2014	Dolphins	2	0
2015	Dolphins	13	12
2016	Dolphins	5	2
2016	Broncos	3	0
2016	TOTAL	8	2
2017	Broncos	1	0
2018	Broncos	16	11
2019	Packers	16	16
NFL T	DTALS	56	41

#### **BILLY TURNER'S NFL POSTSEASON STATISTICS**

DATE	TEAM	GP	GS
2019	Packers	2	2
NFL TO	TALS	2	2

DATE	OPPONENT	P/S		W/L	SCORE
09/13	at Vikings		GAME INACTIVE/INJURY	W	43-34
09/20	Lions		DID NOT PLAY (NON-INJURY)	W	42-21
2020 TC	TALS	0-0		2-0	

2010				
DATE	OPPONENT	P/S	W/L	SCORE
09/05	at Bears	S	W	10-3
09/15	Vikings	S	W	21-16
09/22	Broncos	S	W	27-16
09/26	Eagles	S	L	27-34
10/06	at Cowboys	S	W	34-24
10/14	Lions	S	W	23-22
10/20	Raiders	S	W	42-24
10/27	at Chiefs	S	W	31-24
11/03	at Chargers	S	L	11-26
11/10	Panthers	S	W	24-16
11/24	at 49ers	S	L	8-37
12/01	at Giants	S	W	31-13
12/08	Washington	S	W	20-15
12/15	Bears	S	W	21-13
12/23	at Vikings	S	W	23-10
12/29	at Lions	S	w	23-20
2019 T	OTALS	16-16	13-3	



Ht: 6-4 | Wt: 206 | Born: October 10, 1994 | NFL Games Played/Started: 34/20 | Acquired: D5c-18

## AT A GLANCE ...

- » First name is pronounced mar-KWEZ.
- » Has averaged 16.8 yards per catch since entering the league in 2018, No. 3 in the NFL over that span among players with 70-plus receptions.
- Has 11 receptions of 40-plus yards since 2018, tied for No. 3 in the NFL over that span.
- » Is one of only four players in franchise history (WRs Billy Howton, Boyd Dowler and James Lofton) to register 25-plus receptions and an average of 15-plus yards per catch in both of his first two NFL seasons.
- » Caught 26 passes for 452 yards and two TDs last season, an average of 17.4 yards per catch that ranked No. 8 in the NFL (min. 25 rec.).
- » Posted 38 catches for 581 yards and two TDs in 2018, an average of 15.3 yards per catch that was the top mark posted by a Green Bay rookie (min. 25 rec.) since Lofton (17.8 in 1978).
- Registered two 100-yard receiving games in 2018, tied for No. 2 in franchise history among rookies behind only Howton (six in 1952).
   Posted an average of 17.3 yards per catch on his 75 career
- Posted an average of 17.3 yards per catch on his 75 career receptions at South Florida, the top mark in school history (min. 70 receptions).

**2020 SEASON:** Has played in both games and ranks No. 2 on the team with 160 receiving yards and a TD on seven catches (22.9 arg.)... Among players with six-plus receptions, ranks No. 2 in the NFL in yards per catch... Has three receptions, ranks No. 2 in the season, tied with Seahawks WR DK Metcalf for No. 1 in the league... **At Minnesota (Sept. 13)**: Played 42 snaps and hauled in four passes for 96 yards (24.0 avg.) and a TD, his fourth career game with 95-plus yards receiving on four or fewer catches, the most in the NFL since 2018. Scored on a 45-yard TD catch with 14 seconds remaining in the first half, beating CB Cameron DantZer down the right sideline before hauling in the pass inside the 5 and taking it in for the score. On a third-and-5 late in the third quarter, got behind CB Mike Hughes to make a 39-yard grab to the Minnesota 2...**Vs. Detroit (Sept. 20)**: Appeared on 46 plays and caught three passes for 64 yards (21.3 avg.), highlighted by a 41-yard grab down the right sideline early in the fourth quarter with CB Jeff Okudah in coverage.

### MARQUEZ VALDES-SCANTLING'S NFL REGULAR SEASON RUSHING/RECEIVING STATISTICS

	RECEIVING									RUSHING					
DATE	TEAM	GP	GS	NO.	YDS.	AVG.	LG	TD	NO.	YDS.	AVG.	LG	TD		
2018	Packers	16	10	38	581	15.3	60	2	2	29	14.5	21	0		
2019	Packers	16	10	26	452	17.4	74t	2	2	9	4.5	9	0		
2020	Packers	2	0	7	160	22.9	45t	1	0	0	0.0	0	0		
NFL TO	DTALS	34	20	71	1,193	16.8	74t	5	4	38	9.5	21	0		

### MARQUEZ VALDES-SCANTLING'S NFL POSTSEASON RUSHING/RECEIVING STATISTICS

RECEIVING									RUS	SHING		
DATE TEAM	GP	GS	NO.	YDS.	AVG.	LG	TD	NO.	YDS.	AVG.	LG	TD
2019 Packers	2	0	1	8	8.0	8	0	0	0	0.0	0	0
NFL TOTALS	2	0	1	8	8.0	8	0	0	0	0.0	0	0

#### SINGLE-GAME HIGHS: RUSHING/RECEIVING

Rush Attempts	2 vs. Arizona Cardinals, Dec 02, 2018 1 vs. Detroit Lions, Oct 14, 2019	All-purpose yards	133 vs. Oakland Raiders, Oct 20, 2019 103 vs. San Francisco 49ers. Oct 15, 2018
	1 more at 1.	Kickoff Returns	1 vs. Chicago Bears, Sep 09, 2018
Rushing Yards	29 vs. Arizona Cardinals, Dec 02, 2018	Kickoff Return Yards	21 vs. Chicago Bears, Sep 09, 2018
	9 vs. Detroit Lions, Oct 14, 2019	Longest Kickoff Return	21 vs. Chicago Bears, Sep 09, 2018
Longest Runs	21 vs. Arizona Cardinals, Dec 02, 2018	Special Teams Tackles	2 at Washington, Sep 23, 2018
	9 vs. Detroit Lions, Oct 14, 2019	Miscellaneous Tackles	1 vs. Detroit Lions, Oct 14, 2019
Receptions	7 at Detroit Lions, Oct 07, 2018	Most TDs	1 at Minnesota Vikings, Sep 13, 2020
	6 vs. Denver Broncos, Sep 22, 2019		1 vs. Oakland Raiders, Oct 20, 2019
	1 more at 6.		3 more at 1.
Receiving Yards	133 vs. Oakland Raiders, Oct 20, 2019		
÷	103 vs. San Francisco 49ers, Oct 15, 2018		
Longest Receptions	74t vs. Oakland Raiders, Oct 20, 2019		
	60 vs. San Francisco 49ers. Oct 15, 2018		
Receiving TDs	1 at Minnesota Vikings, Sep 13, 2020		
	1 vs. Oakland Raiders, Oct 20, 2019		
SINCLECAM	LUCUE DOSTSEASON, DUSUING	DECEIVING	

#### SINGLE-GAME HIGHS - POSTSEASON: RUSHING/RECEIVING

Receptions	1 vs. Seattle Seahawks, Jan 12, 2020	Longest Receptions	8 vs. Seattle Seahawks, Jan 12, 2020
Receiving Yards	8 vs. Seattle Seahawks, Jan 12, 2020	All-purpose yards	8 vs. Seattle Seahawks, Jan 12, 2020

### **100-YARD RECEIVING GAMES (3): REGULAR SEASON**

DATE	TEAM	NO.	YDS.	AVG.	LG	TD
10/15/18	49ERS	3	103	34.3	60	0
11/04/18	at Patriots	3	101	33.7	51	0
10/20/19	RAIDERS	2	133	66.5	74t	1

### 2020 GAME-BY-GAME REGULAR SEASON STATISTICS (PACKERS)

			REC	EIVING			RUSHING						
DATE OPPONENT	P/S	NO.	YDS.	AVG.	LG	TD	NO.	YDS.	AVG.	LG	TD	W/L	SCORE
09/13 at Vikings	Р	4	96	24.0	45t	1	0	0	0.0	0	0	W	43-34
09/20 Lions	Р	3	64	21.3	41	0	0	0	0.0	0	0	W	42-21
2020 TOTALS	2-0	7	160	22.9	45t	1	0	0	0.0	0	0	2-0	

### 2019 GAME-BY-GAME REGULAR SEASON STATISTICS (PACKERS)

		RECEIVING						RUSHING						
DATE	OPPONENT	P/S	NO.	YDS.	AVG.	LG	TD	NO.	YDS.	AVG.	LG	TD	W/L	SCORE
09/05	at Bears	S	4	52	13.0	47	0	1	0	0.0	0	0	W	10-3
09/15	Vikings	S	3	19	6.3	14	0	0	0	0.0	0	0	W	21-16
09/22	Broncos	S	6	99	16.5	40t	1	0	0	0.0	0	0	W	27-16
09/26	Eagles	S	3	47	15.7	26	0	0	0	0.0	0	0	L	27-34
10/06	at Cowboys	S	1	18	18.0	18	0	0	0	0.0	0	0	W	34-24
10/14	Lions	S	2	48	24.0	46	0	1	9	9.0	9	0	W	23-22
10/20	Raiders	Р	2	133	66.5	74t	1	0	0	0.0	0	0	W	42-24
10/27	at Chiefs	S	1	4	4.0	4	0	0	0	0.0	0	0	W	31-24
11/03	at Chargers	S	0	0	0.0	0	0	0	0	0.0	0	0	L	11-26
11/10	Panthers	Р	0	0	0.0	0	0	0	0	0.0	0	0	W	24-16
11/24	at 49ers	Р	1	7	7.0	7	0	0	0	0.0	0	0	L	8-37
12/01	at Giants	Р	0	0	0.0	0	0	0	0	0.0	0	0	W	31-13
12/08	Washington	Р	0	0	0.0	0	0	0	0	0.0	0	0	W	20-15
12/15	Bears	S	0	0	0.0	0	0	0	0	0.0	0	0	W	21-13
12/23	at Vikings	Р	1	6	6.0	6	0	0	0	0.0	0	0	W	23-10
12/29	at Lions	S	2	19	9.5	11	0	0	0	0.0	0	0	W	23-20
2019 T	OTALS	16-10	26	452	17.4	74t	2	2	9	4.5	9	0	13-3	

#### 2019 GAME-BY-GAME POSTSEASON STATISTICS (PACKERS)

				REC	EIVING			RUSHING						
DATE	OPPONENT	P/S	NO.	YDS.	AVG.	LG	TD	NO.	YDS.	AVG.	LG	TD	W/L	SCORE
01/12	Seahawks	Р	1	8	8.0	8	0	0	0	0.0	0	0	W	28-23
01/19	at 49ers	Р	0	0	0.0	0	0	0	0	0.0	0	0	L	20-37
2019 T	OTALS	2-0	1	8	8.0	8	0	0	0	0.0	0	0	1-1	

		l	KICKOFF	RETURI	NS			P	UNT RET	URNS				
DATE OPPONENT	P/S	RET	YDS	AVG	LG	TD	NO	FC	YDS	AVG	LG	TD	W/L	SCORE
09/13 at Vikings	Р	0	0	0.0	0	0	0	0	0	0.0	0	0	W	43-34
09/20 Lions	Р	0	0	0.0	0	0	0	0	0	0.0	0	0	W	42-21
2020 TOTALS	2-0	0	0	0.0	0	0	0	0	0	0.0	0	0	2-0	

2013 GAME-BI-GAME RECOLAR GEROOR GIATIOTICO (FACRERO)															
			l I	KICKOFF	RETURI	VS		PUNT RETURNS							
DATE	OPPONENT	P/S	RET	YDS	AVG	LG	TD	NO	FC	YDS	AVG	LG	TD	W/L	SCORE
09/05	at Bears	S	0	0	0.0	0	0	0	0	0	0.0	0	0	W	10-3
09/15	Vikings	S	0	0	0.0	0	0	0	0	0	0.0	0	0	W	21-16
09/22	Broncos	S	0	0	0.0	0	0	0	0	0	0.0	0	0	W	27-16
09/26	Eagles	S	0	0	0.0	0	0	0	0	0	0.0	0	0	L	27-34
10/06	at Cowboys	S	0	0	0.0	0	0	0	0	0	0.0	0	0	W	34-24
10/14	Lions	S	0	0	0.0	0	0	0	0	0	0.0	0	0	W	23-22
10/20	Raiders	Р	0	0	0.0	0	0	0	0	0	0.0	0	0	W	42-24
10/27	at Chiefs	S	0	0	0.0	0	0	0	0	0	0.0	0	0	W	31-24
11/03	at Chargers	S	0	0	0.0	0	0	0	0	0	0.0	0	0	L	11-26
11/10	Panthers	Р	0	0	0.0	0	0	0	0	0	0.0	0	0	W	24-16
11/24	at 49ers	Р	0	0	0.0	0	0	0	0	0	0.0	0	0	L	8-37
12/01	at Giants	Р	0	0	0.0	0	0	0	0	0	0.0	0	0	W	31-13
12/08	Washington	Р	0	0	0.0	0	0	0	0	0	0.0	0	0	W	20-15
12/15	Bears	S	0	0	0.0	0	0	0	0	0	0.0	0	0	W	21-13
12/23	at Vikings	Р	0	0	0.0	0	0	0	0	0	0.0	0	0	W	23-10
12/29	at Lions	S	0	0	0.0	0	0	0	0	0	0.0	0	0	W	23-20
2019 T	OTALS	16-10	0	0	0.0	0	0	0	0	0	0.0	0	0	13-3	



C

Ht: 6-6 | Wt: 315 | Born: October 21, 1989 | NFL Games Played/Started: 104/88 | Acquired: FA-20

# AT A GLANCE ...

- » Was signed by the Green Bay Packers as a free agent on March 17, 2020.
- » Appeared in 102 games with 87 starts during his first seven years in the NFL, playing for the Baltimore Ravens for four seasons (2013-16) and the Detroit Lions for three seasons (2017-19).
- » Started all 40 games he appeared in at right tackle for the Lions over the last three seasons.
- » During his three seasons (2014-16) as a starter with the Ravens, helped Baltimore rank No. 3 in the league over that span in sacks allowed (76).
- » Entered the league as a fifth-round pick (No. 168 overall) with the Ravens in 2013.
- A native of West Allis, Wis., he appeared in 51 games with 37 starts at the University of Wisconsin, where he earned first-team All-Big Ten recognition and second-team All-America honors as a senior in 2012.
- » In his three seasons as a starter for the Badgers (2010-12), was a part of offenses that ranked in the top 15 in the nation in rushing all three years and in the top 10 in scoring in two of three seasons (2010-11).

2020 SEASON: Has appeared in both games with one start at RT...Has helped the Packers rank No. 1 in the NFL in total offense (208.5 ypg), scroing (42.5 ppg), yards per palay (7.11 avg.), yards per carry (6.22 avg.) and time of possession (38:01)...Part of a line that has allowed just one sack on the season (tied for No. 1 in the league), tied for the fewest in franchise history in the first two games...**Ai Minnesota** (Sept. 13): Played the final 46 snaps of the game at RT, taking over for Elgton Jenkins in the second quarter after Jenkins moved back to LG in place of an injured Lucas Patrick (Shoulder). Helped the Packers register their first zero-sack game against the Vikings since Oct. 24, 2010, and their first game in franchise history with 40-plus points, 500-plus (Stret downs and no turnovers. Blocked for CB Aaron Rodgers as he connected on 30 if 44 passes for 364 yards and four Tbs with no INTs for a 127.5 rating...Vs. Detroit (Sept. 30): Made his first start in a Green Bay uniform, opening at RT and appearing on all 73 smaps. Helped clear holes for RB Aaron Jones career-high 168 rushing yards and four Tbs with no INTs for a 2259 yards rushing on 35 attempts (7.4 avg.), as Jones finished with a sume in franchise history. Part of an offense that racked up 2259 yards rushing on 35 attempts (7.4 avg.), the top yardage total by Green Bay sunce Dec. 28, 2003, vs. Denver (262 yards on 34 carries).

### RICK WAGNER'S NFL REGULAR SEASON STATISTICS

DATE	TEAM	GP	GS
2013	Ravens	16	2
2014	Ravens	15	15
2015	Ravens	16	16
2016	Ravens	15	14
2017	Lions	13	13
2018	Lions	15	15
2019	Lions	12	12
2020	Packers	2	1
NFL T	DTALS	104	88

DATE OPPONENT	P/S	W/L	S
09/13 at Vikings	Р	W	4
09/20 Lions	S	W	4
2020 TOTALS	2-1	2-0	

## 2019 GAME-BY-GAME REGULAR SEASON STATISTICS (LIONS)

				W/L/	
DATE	OPPONENT	P/S		T	SCORE
09/08	at Cardinals	S		T	27-27+
09/15	Chargers	S		W	13-10
09/22	at Eagles	S		W	27-24
09/29	Chiefs	S		L	30-34
10/14	at Packers	S		L	22-23
10/20	Vikings	S		L	30-42
10/27	Giants	S		W	31-26
11/03	at Raiders	S		L	24-31
11/10	at Bears	S		L	13-20
11/17	Cowboys		INACTIVE	L	27-35
11/24	at Washington	S		L	16-19
11/28	Bears	S		L	20-24
12/08	at Vikings	S		L	7-20
12/15	Buccaneers		INACTIVE	L	17-38
12/22	at Broncos		INACTIVE	L	17-27
12/29	Packers		ON INACTIVE LIST	L	20-23
2019 TO		12-12		3-12- 1	

+ - Overtime



Ht: 6-0 | Wt: 213 | Born: April 3, 1995 | NFL Games Played/Started: 48/17 | Acquired: D4b-17

## AT A GLANCE ...

- » Is the only player in team history to register 400-plus rushing yards and 200-plus receiving yards in each of his first three seasons in the NFL (2017-19).
- » Was tied for No. 2 in the NFL among running backs with five receiving TDs last season, tied for the second most in team history in a season among RBs behind only Johnny (Blood) McNally (10 in 1931).
- Posted a TD reception in four consecutive games in 2019 (Weeks 6-9), tying Ahman Green for the longest single-season streak by a Green Bay RB in team history.
- » Rushed for a team-high 556 yards in 2017, the fourth most by a Green Bay rookie in team history, and four TDs on 153 carries (3.6 avg.).
- » After moving into the starting lineup in Week 11 as a rookie, posted 672 yards from scrimmage over that span (No. 11 in the NFL) and 455 rushing yards (No. 10). Registered 100-plus yards from scrimmane in four of the final six ames
- Finished his career at Brigham Young as the school's all-time leader in rushing yards (3,901), rushing attempts (726) and 100yard rushing gares (16).

2020 SEASON: Has played in both games and has rushed for 84 yards on 15 carries (5.6 avg.), with four receptions for 21 yards (5.3 avg.). At Minnesota (Sept. 13): Rushed for 21 yards on seven carries (3.0 avg.) and added four receptions for 21 yards (5.3 avg.). Caught a swing pass from OB Aaron Rodgers early in the first quarter, making LB Eric Wilson miss in the flat before taking it for a 15-yard gain...Vs. Detroit (Sept. 20): Posted 63 rushing yards on gate Gight Carries (7.9 avg.), the most rushing yards by a Green Bay RB on eight or fewer carries since DeShawn Wynn (7-106, vs. Detroit in 2008). Had a season-long 18-yard

### JAMAAL WILLIAMS' NFL REGULAR SEASON RUSHING/RECEIVING STATISTICS

					RUS	HING				REC	EIVING		
DATE	TEAM	GP	GS	NO.	YDS.	AVG.	LG	TD	NO.	YDS.	AVG.	LG	TD
2017	Packers	16	7	153	556	3.6	25	4	25	262	10.5	54t	2
2018	Packers	16	8	121	464	3.8	20	3	27	210	7.8	26	0
2019	Packers	14	2	107	460	4.3	45	1	39	253	6.5	17	5
2020	Packers	2	0	15	84	5.6	18	0	4	21	5.3	15	0
NFL T	DTALS	48	17	396	1,564	3.9	45	8	95	746	7.9	54t	7

## JAMAAL WILLIAMS' NFL POSTSEASON RUSHING/RECEIVING STATISTICS

					RUS		REC	EIVING					
DATE	TEAM	GP	GS	NO.	YDS.	AVG.	LG	TD	NO.	YDS.	AVG.	LG	TD
2019	Packers	2	0	4	9	2.3	4	0	3	10	3.3	9	0
NFL T	OTALS	2	0	4	9	2.3	3	10	3.3	9	0		

#### SINGLE-GAME HIGHS: RUSHING/RECEIVING

Rush Attempts	22 at Detroit Lions, Dec 31, 2017 21 vs. Tampa Bay Buccaneers, Dec 03, 2017	All-purpose yards	156 at New York Jets, Dec 23, 2018 145 vs. Detroit Lions. Oct 14, 2019
	1 more at 21.	Kickoff Returns	3 vs. Arizona Cardinals. Dec 02, 2018
Rushing Yards	113 vs. Tampa Bay Buccaneers, Dec 03, 2017 104 vs. Detroit Lions, Oct 14, 2019		1 vs. Detroit Lions, Oct 14, 2019 1 more at 1.
Longest Runs	45 vs. Detroit Lions, Oct 14, 2019	Kickoff Return Yards	72 vs. Arizona Cardinals, Dec 02, 2018
	25 vs. Tampa Bay Buccaneers, Dec 03, 2017		23 at Minnesota Vikings, Nov 25, 2018
Rushing TDs	1 at Kansas City Chiefs, Oct 27, 2019	Longest Kickoff Return	30 vs. Arizona Cardinals, Dec 02, 2018
	1 at New York Jets, Dec 23, 2018		23 at Minnesota Vikings, Nov 25, 2018
	6 more at 1.	Special Teams Tackles	1 vs. Chicago Bears, Dec 15, 2019
Receptions	7 at San Francisco 49ers, Nov 24, 2019		1 at New York Giants, Dec 01, 2019
	7 at Cleveland Browns, Dec 10, 2017		5 more at 1.
Receiving Yards	69 at Cleveland Browns, Dec 10, 2017	Miscellaneous Tackles	1 at Carolina Panthers, Dec 17, 2017
	69 at Pittsburgh Steelers, Nov 26, 2017	Most TDs	2 at Kansas City Chiefs, Oct 27, 2019
Longest Receptions	54t at Pittsburgh Steelers, Nov 26, 2017		2 at Cleveland Browns, Dec 10, 2017
	30t at Cleveland Browns, Dec 10, 2017		1 more at 2.
Receiving TDs	1 at Los Angeles Chargers, Nov 03, 2019		
	1 at Kansas City Chiefs, Oct 27, 2019		
	5 more at 1.		

### SINGLE-GAME HIGHS - POSTSEASON: RUSHING/RECEIVING

Rush Attempts	3 at San Francisco 49ers, Jan 19, 2020 1 vs. Seattle Seahawks, Jan 12, 2020	Receiving Yards	9 vs. Seattle Seahawks, Jan 12, 2020 1 at San Francisco 49ers, Jan 19, 2020
Rushing Yards	6 at San Francisco 49ers, Jan 19, 2020 3 vs. Seattle Seahawks, Jan 12, 2020	Longest Receptions	9 vs. Seattle Seahawks, Jan 12, 2020 2 at San Francisco 49ers, Jan 19, 2020
Longest Runs	4 at San Francisco 49ers, Jan 19, 2020 3 vs. Seattle Seahawks, Jan 12, 2020	All-purpose yards	12 vs. Seattle Seahawks, Jan 12, 2020 7 at San Francisco 49ers, Jan 19, 2020
Receptions	2 at San Francisco 49ers, Jan 19, 2020 1 vs. Seattle Seahawks, Jan 12, 2020		

#### **100-YARD RUSHING GAMES (2): REGULAR SEASON**

DATE	TEAM	ATT.	YDS.	AVG.	LG	TD
12/03/17	BUCCANEERS	21	113	5.4	25	1
10/14/19	LIONS	14	104	7.4	45	0

#### 2020 GAME-BY-GAME REGULAR SEASON STATISTICS (PACKERS)

			RU	SHING			RECEIVING						
DATE OPPONENT	P/S	NO.	YDS.	AVG.	LG	TD	NO.	YDS.	AVG.	LG	TD	W/L	SCORE
09/13 at Vikings	Р	7	21	3.0	5	0	4	21	5.3	15	0	W	43-34
09/20 Lions	Р	8	63	7.9	18	0	0	0	0.0	0	0	W	42-21
2020 TOTALS	2-0	15	84	5.6	18	0	4	21	5.3	15	0	2-0	

#### 2019 GAME-BY-GAME REGULAR SEASON STATISTICS (PACKERS)

			RUSHING RECEIVING											
DATE	OPPONENT	P/S	NO.	YDS.	AVG.	LG	TD	NO.	YDS.	AVG.	LG	TD	W/L	SCORE
09/05	at Bears	Р	5	0	0.0	5	0	2	15	7.5	10	0	W	10-3
09/15	Vikings	Р	9	28	3.1	10	0	3	13	4.3	15t	1	W	21-16
09/22	Broncos	Р	12	59	4.9	12	0	2	27	13.5	17	0	W	27-16
09/26	Eagles	S	0	0	0.0	0	0	1	0	0.0	0	0	L	27-34
10/06	at Cowboys					GAME	INACTI	VE/INJUF	RΥ				W	34-24
10/14	Lions	Р	14	104	7.4	45	0	4	32	8.0	16	1	W	23-22
10/20	Raiders	Р	3	5	1.7	3	0	4	26	6.5	9	1	W	42-24
10/27	at Chiefs	Р	7	22	3.1	14	1	3	14	4.7	7	1	W	31-24
11/03	at Chargers	S	2	10	5.0	5	0	6	39	6.5	10t	1	L	11-26
11/10	Panthers	Р	13	63	4.8	16	0	0	0	0.0	0	0	W	24-16
11/24	at 49ers	Р	11	45	4.1	12	0	7	35	5.0	15	0	L	8-37
12/01	at Giants	Р	10	41	4.1	9	0	4	26	6.5	10	0	W	31-13
12/08	Washington	Р	7	24	3.4	7	0	0	0	0.0	0	0	W	20-15
12/15	Bears	Р	8	26	3.3	6	0	1	7	7.0	7	0	W	21-13
12/23	at Vikings	Р	6	33	5.5	8	0	2	19	9.5	11	0	W	23-10
12/29	at Lions					GAME	INACTI	VE/INJUF	RΥ				W	23-20
2019 T	OTALS	14-2	107	460	4.3	45	1	39	253	6.5	17	5	13-3	

### 2019 GAME-BY-GAME POSTSEASON STATISTICS (PACKERS)

				RU	SHING			RECEIVING						
DATE	OPPONENT	P/S	NO.	YDS.	AVG.	LG	TD	NO.	YDS.	AVG.	LG	TD	W/L	SCORE
01/12	Seahawks	Р	1	3	3.0	3	0	1	9	9.0	9	0	W	28-23
01/19	at 49ers	Р	3	6	2.0	4	0	2	1	0.5	2	0	L	20-37
2019 T	OTALS	2-0	4	9	2.3	4	0	3	10	3.3	9	0	1-1	

			KICKOFF RETURNS						PUNT RETURNS					
DATE OPPON	ENT P/S	RET	YDS	AVG	LG	TD	NO	FC	YDS	AVG	LG	TD	W/L	SCORE
09/13 at Viking	js P	0	0	0.0	0	0	0	0	0	0.0	0	0	W	43-34
09/20 Lions	Р	0	0	0.0	0	0	0	0	0	0.0	0	0	W	42-21
2020 TOTALS	2-0	0	0	0.0	0	0	0	0	0	0.0	0	0	2-0	

			l l	KICKOFF	RETURI	IS			P	UNT RET	URNS				
DATE	OPPONENT	P/S	RET	YDS	AVG	LG	TD	NO	FC	YDS	AVG	LG	TD	W/L	SCORE
09/05	at Bears	Р	0	0	0.0	0	0	0	0	0	0.0	0	0	W	10-3
09/15	Vikings	Р	0	0	0.0	0	0	0	0	0	0.0	0	0	W	21-16
09/22	Broncos	Р	0	0	0.0	0	0	0	0	0	0.0	0	0	W	27-16
09/26	Eagles	S	0	0	0.0	0	0	0	0	0	0.0	0	0	L	27-34
10/06	at Cowboys					GAN	1e inào	CTIVE/IN	IJURY					W	34-24
10/14	Lions	Р	1	9	9.0	9	0	0	0	0	0.0	0	0	W	23-22
10/20	Raiders	Р	0	0	0.0	0	0	0	0	0	0.0	0	0	W	42-24
10/27	at Chiefs	Р	0	0	0.0	0	0	0	0	0	0.0	0	0	W	31-24
11/03	at Chargers	S	0	0	0.0	0	0	0	0	0	0.0	0	0	L	11-26
11/10	Panthers	Р	0	0	0.0	0	0	0	0	0	0.0	0	0	W	24-16
11/24	at 49ers	Р	0	0	0.0	0	0	0	0	0	0.0	0	0	L	8-37
12/01	at Giants	Р	0	0	0.0	0	0	0	0	0	0.0	0	0	W	31-13
12/08	Washington	Р	0	0	0.0	0	0	0	0	0	0.0	0	0	W	20-15
12/15	Bears	Р	0	0	0.0	0	0	0	0	0	0.0	0	0	W	21-13
12/23	at Vikings	Р	0	0	0.0	0	0	0	0	0	0.0	0	0	W	23-10
12/29	at Lions					GAN	1E INÁC	CTIVE/IN	JURY					W	23-20
2019 T	OTALS	14-2	1	9	9.0	9	0	0	0	0	0.0	0	0	13-3	