

CAROLINA PANTHERS

ΑT

NEW ORLEANS SAINTS

January 8, 2023 • 1:00 p.m. et New Orleans, La. • Caesars <u>Superdome</u>



THE MATCHUP

- The Carolina Panthers travel to New Orleans to take on divisional foe, the Saints, in the finale of the 2022 season.
- The Panthers enter the matchup with a record of 6-10 after falling to the Tampa Bay Buccaneers, 30-24, in Week 17.
- New Orleans enters Week 18 with a record of 7-9 after defeating the Philadelphia Eagles by a score of 20-10 in Week 17.
- The Panthers have faced the Saints more than any other franchise in team history (regular season and postseason combined). This will be the 57th meeting between the two teams. The Saints hold a lead in the all-time series 29-27.

SERIES

ALL-TIME SERIES

56 total matchups | New Orleans leads the series 29-27

LAST REGULAR SEASON GAME

9/25/22 | New Orleans 14 vs Carolina 22

SERIES RECORD AT VENUE

The Saints currently leads the series with a record of 15-13 with games played in New Orleans



NOTES FROM WEEK 17

- Linebacker Frankie Luvu had a career day against the Buccaneers, recording both a game-high and a career-high 13 total tackles, bringing his season total to 105 combined tackles, also a career-high. Luvu recorded 3 tackles for a loss, his ninth game this season with at least one tackle for loss and fourth in a row. He is currently tied with teammate Brian Burns for fourth in the NFL with 17 tackles for loss. Since Week 10, Luvu is the only player in the NFL to record 6.0 sacks and 40+ tackles. Luvu enters Week 18 needing just three more tackles for loss to tie Luke Kuechly (20) for the most recorded in a season in franchise history.
- Wide receiver DJ Moore led all Panthers receivers, hauling in six catches for 117 yards and a touchdown. His second-quarter 24-yard touchdown reception marked his seventh on the season (career-high) and third game in a row with a touchdown through the air. Since quarterback Sam Darnold took over in Week 12 against the Broncos, the pair have connected for a touchdown in four of five games. His 18.80 yards per reception over that time span ranks third in the NFL.
- Quarterback Sam Darnold tied a career-high, throwing for 341 yards against the Buccaneers while completing 24 of his 35 passes and tossing three touchdowns. Since taking over in Week 12, Darnold ranks third in the NFL with a 105.4 passer rating. Darnold has completed 77 of his 125 passing attempts (61.6%), while tossing seven touchdowns and only one interception.

BROADCAST INFORMATION



FOX

Jason Benetti - Play by Play Matt Millen - Color Megan Olivi - Sideline



RADIO FLAGSHIP WRFX 99.7 FM

Anish Shroff - Play by Play Jake Delhomme - Color Jim Szoke - Color Kristen Balhoni - Sideline

PANTHERS COMMUNICATIONS DEPARTMENT Bruce Speight Vice President - Communications Ryan Anderson Director of Communications Chris Brannon Communications Coordinator Dillon Love Communications Coordinator Mary English Moore Communications Intern Media Website: www.NFLOMG.com



WEEK 13 BYE DATES & TIMES (ET) SUBJECT TO CHANGE PURCHASE TICKETS AT PANTHERS COMUTICKETS





2022 TEAM STATISTICS

	PANTHE	2S	SAINTS
	. / - 4	OFFENSE	/
	312.7 (27th)	Total Yards Per Game	335.6 (19th)
	127.4 (12th)	Rushing Yards Per Game	115.0 (19th)
	4.61 (14th)	Rushing Yards Per Attempt	4.25 (21st)
	185.3 (28th)	Passing Net Yards Per Game	220.6 (16th)
	34 (t-10th)	Sacks Allowed	37 (t-14th)
	29.8 (31st)	Third Down Efficiency	40.8 (14th)
	21.06 (18th)	Points Per Game	20.19 (22nd)
		DEFENSE	
	353.1 (22nd)	Total Yards Allowed Per Game	321.8 (10th)
	121.4 (19th)	Rushing Yards Per Game	127.9 (t-21st)
	4.26 (11th)	Rushing Yards Per Attempt	4.54 (23rd)
ı	231.7 (23rd)	Passing Net Yards Per Game	193.9 (3rd)
	34 (23rd)	Sacks	46 (t-5th)
	16 (t-26th)	Takeaways	12 (32nd)
٠	41.7 (25th)	Third Down Efficiency	40.6 (22nd)
Į.	22.94 (22nd)	Points Allowed Per Game	20.94 (13th)

PREVIOUS RESULTS

PANTHERS (27-29) vs SAINTS Home: 14-14...Away: 13-15...Postseason: 0-1

Last 15 Matchups

12/6/15 at New Orleans	
10/16/16 at New Orleans L 38-41	
11/17/16 NEW ORLEANS	
9/24/17 NEW ORLEANS L 13-34	
12/3/17 at New Orleans L 21-31	
12/17/18 NEW ORLEANS	
12/30/18 at New Orleans	
1/7/18 at New Orleans (WC) L 26-31	
11/24/19 at New Orleans L 31-34	
12/29/19 NEW ORLEANS L 10-42	
10/25/20 at New Orleans L 24-27	
1/3/21 NEW ORLEANS	
9/19/21 NEW ORLEANS	
1/2/22 at New Orleans L 10-18	
9/25/22 NEW ORLEANS	
3/23/22 NEW ONLEANS 22-14	

PANTHERS BESTS vs SAINTS

Passing Yards. 335 - Kerry Collins (11/26/95) Passing TDs. 5 - 2x, last by Cam Newton (12/6/15) Passer Rating. 129.2 - 2x, last by Cam Newton (9/16/12) RUSHING

 Rushing Yards
 210 - DeAngelo Williams (12/30/12)

 Rushing TDs
 3 - Mike Tolbert (12/30/12)

 RECEIVING
 RECEIVING

 Receptions
 10 - 3x, last by Greg Olsen (12/7/14)

 Receiving Yards
 192 - Wuhsin Muhammad (9/13/98)

2.699

17

95.3

791

200

2022 NFC SOUTH STANDINGS

	Win	Loss	He	PF	PA	PDIT
Tampa Bay	8	8	0	296	328	-32
New Orleans	7	9	0	323	335	-12
Carolina	6	10	0	337	367	-30
Atlanta	6	10	0	335	369	-34

1,100

7

1

105.4

846

191

(77-125) 61.6



DARNOLD



FOREMAN



MOORE

FOREMAN

3.96 4.43 Yards Per Rush 5 Rushing TDs 872 Scrimmage Yards 1.278 RECEIVING 878 982 Receiving Yards 62 Receptions 67 14.16 Yards Per Reception 14.66 Receiving TDs 3 181 Yards After Catch 182

OFFENSIVE COMPARISON
PASSING

Passing Yards

Passing TDs

Interceptions

Passer Rating

RUSHING

Rushing Yards

Attempts

Completion % 67.1 (237-353)



DALTON



KAMARA



OLAVE



CONNECTIONS





A Louisiana native, Carolina selected Marshall with the 59th overrall pick in the 2021 draft. A three-year letterman at LSU, Marshall appeared in 32 contests games during his college career, making 20 starts over that span. He played a large role in the Tigers' 2019 prolific offense that brought a national champion-ship to Baton Rouge. Marshall had 106 career receptions for 1,594 yards and 23 touchdowns, tying for No. 4 in school history in career TD receptions. He is one of only six players in school history to record 1,500 receiving yards and 20 TDs.

REGIONAL CONNECTIONS

- Panthers WR Terrace Marshall Jr. is a native of Bossier City, LA and attended Parkway HS. Marshall went on to play his collegiate years at LSU from 2018-2020.
- Panthers offensive line coach James Campen played college football at Tulane University from 1982-1986.
- Panthers TE Stephen Sullivan is a native of Donaldsonville, LA and attended Donaldsonville HS. He went on to play at LSU from 2016-2019.
- Panthers S Xavier Woods is from Monroe, LA and went to West Monroe HS.
 He then went on to play college football at Louisiana Tech from 2013-2016.
- Saints OL James Hurst played college football at North Carolina from 2010-2013.
- Saints FB Adam Prentice played for South Carolina from 2017-2020.
- Saints DT Kentavius Street is a native of Greenville, SC and attended J.H.
 Rose HS. He went on to play at North Carolina State from 2014-2017.
- •Saints defensive tackle Shy Tuttle is a native of Welcome, NC and attended North Davidson High School.
- Saints area scout C.J. Leak played two years of college football at Wake
 Forest and was a high school All-American at Independence HS in Charlotte.

STAFF / COACHING CONNECTIONS

- Panthers offensive coordinator Ben McAdoo was the offensive quality control coach for the Saints in 2004.
- Panthers offensive line coach James Campen played for the New Orleans Saints from 1986-1988.
- Saints quarterback coach Ronald Curry was a two-sport athlete for the University of North Carolina from 1998-2001, playing both football and basketball for the Tar Heels. Curry also began his coaching career at Mooresville Christian Academy (Mooresville, NC) as the school's head coach from 2010-2012.
- Saints assistant head coach/defensive line Ryan Nielsen served on staff at North Carolina State from 2013-2016.
- Saints senior defensive assistant Peter Giunta was on staff at the New York Giants with Panthers quarterbacks coach Sean Ryan (2007-2014), tight ends coach Kevin Gilbride and defensive run game coordinator Al Holcomb (2009-2012).
- Saints special teams coordinator Darren Rizzi coached for the Miami Dolphins with Panthers senior offensive assistant/running backs coach Jeff Nixon (2011-2015.)

PRO CONNECTIONS

- Panthers CB Jaycee Horn is the son of former Saints WR Joe Horn who played for New Orleans from 2000-2006 and ranks third all-time in Saints history in receiving yards (7.614).
- Panthers S Xavier Woods, T Cameron Erving and Saints QB Andy Dalton played for the Dallas Cowbovs in 2020.
- Panthers LB Frankie Luvu, DE Henry Anderson, Saints LB Demario Davis and S Marcus Mave played together for the New York Jets in 2017.
- Panthers K Eddy Piñeiro and Saints RB David Johnson played together for the Arizona Cardinals from 2018-2019.
- Panthers T Larnel Coleman and Saints WR Kirk Merritt played together for the Miami Dolphins in 2021.
- Panthers S Sean Chandler and Saints CB Isaac Yiadom played together for the New York Giants in 2020.
- Saints OL James Hurst and Panthers C Bradley Bozeman played together for the Baltimore Ravens in 2018.
- Saints QB Andy Dalton and Panthers G Michael Jordan played together
- for the Cincinnati Bengals in 2019.

 Saints FS Tyrann Mathieu and Panthers RB D'Onta Foreman played for the Houston Texans in 2018.
- Saints DE Tanoh Kpassagnon, FS Tyrann Mathieu and Panthers LB Damien Wilson played together for the Kansas City Chiefs in 2020.
- Saints G Wyatt Davis and Panthers S Xavier Woods both played for the Minnesota Vikings in 2021.
- Saints DB Chris Harris and Panthers WR Andre Roberts played together for the LA Chargers in 2021.

COLLEGE CONNECTIONS

- Panthers DE Henry Anderson and Saints G/T Andrus Peat played together at Stanford in 2014.
- Panthers CB Jaycee Horn, WR Shi Smith and Saints FB Adam Prentice played together at South Carolina in 2020.
- Panthers LB Shaq Thompson, LB Cory Littleton and Saints RB Dwayne Washington played for Washinton in 2014.
- Panthers DT Marquan McCall and Saints T Landon Young played together at Kentucky from 2018-2019.
- Panthers DE Yetur Gross-Matos and Saints P Blake Gillikin played for Penn State in 2019.
- Saints QB Jameis Winston, CB P.J. Williams and Panthers T Cameron Erving played together at Florida State from 2013-2014.
- Saints CB Alontae Taylor and Panthers OL Cade Mays played together at Tennessee from 2020-2021.
- Saints DL Malcolm Roach and Panthers RB D'Onta Foreman played together at Texas in 2016.



THE HEAD COACHES





STEVE

1st season 16th season 8-19 (.296) 0-0 (.000) Years as HC w/ current team NFL Coaching Experience Regular Season Record as HC Postseason Record as HC



1st season 21st season 15-37 (.288) 0-0 (.000)



Steve Wilks was named Carolina's interim head coach on October 10, 2022 after serving as the defensive passing game coordinator/secondary coach for the first five games of the season. A native of Charlotte with over 25 seasons of coaching experience in the college and NFL ranks, including as head coach of the Arizona Cardinals in 2018, Wilks returned to a Panthers in 2022 after helping mold into one of the league's best during his previous stirt from 2012-17.

Wilks was a part of six teams that reached the NFL playoffs, including Super Bowl appearances with the Chicago Bears (Super Bowl XLI) and Carolina Panthers (Super Bowl 50). During his 14 seasons in the NFL, five players earned All-Pro recognition under his quidance

He comes home after a season as defensive coordinator at Missouri in 2021. He was previously the defensive coordinator for the Cleveland Browns in 2019, where the Browns' passing defense ranked seventh in the NFL allowing just 216.9 yards per game. Prior to Cleveland, Wilks spent the 2018 season as the head coach of the Arizona. The 2018 Cardinals ranked fourth in the NFL in passing yards allowed per game (210.0) as he helped mentor Patrick Peterson to a first-teram All-Pro-selection.

In his previous stint in Carolina (2012-17), he served as the team's defensive backs coach (2012-16) and defensive coordinator (2017), while also serving as assistant head coach to Ron Rivera from 2015-17. Carolina made four playoff appearances and won the 2015 NFC Championship. The Panthers' defense finished in the NFL's top 10 in total defense in five of Wilk's xis xeasons on staff, including finishing second in 2013 and seventh in 2017, his lone season as defensive coordinator.

In Carolina's record-breaking 2015 season, Wilks helped coach Josh Norman to a firstteam All-Pro selection as the Panthers ranked sixth in scoring defense (19.3) and 11th in passing yards per game (234.5). In 2017, Wilks was elevated to defensive coordinator and oversaw an improvement from 21st to seventh in total defense (317.1 ypg) for the Panthers. That 2017 defense also ranked third in rush defense (88.1 ypg) and 10th in scoring defense (20.4), as linebacker Luke Kuechly and defensive tackle Kawann Short earned All-Pro honors.

Prior to Carolina, Wilks spent three seasons with the San Diego Chargers (2009-11) and three seasons with the Chicago Bears (2006-08), coaching the defensive backs at both stops. Prior to his 14 years in the PITL, Wilks spent 11 seasons coaching at eight schools at the collegiate level, including a one-year stint as a head coach at Savannah State (1999), and at Power 5 programs Notre Dame (2004) and Washington (2005), where he coached the defensive backs. Wilks served as the Defensive Coordinator at Johnson C. Smith (1995-96), Savannah State (1997-98) and East Tennessee State (2002) and coached the defensive backs at Illinois State (2000), Appalachian State (2001) and Bowling Green (2003).

A native of Charlotte, N.C., Wilks was a defensive back at Appalachian State from 1987-91 where he helped the Mountaineers capture the Southern Conference Championship in 1987 and 1991. He attended training camp with the Seattle Seahawks in 1992 and played one season with the Charlotte Rage of the Arena Football League in 1993, playing defensive back and wide receiver. Wilks earned his bachelor's degree in communications from Appalachian State in 1991. He and his wife, Marcia, have two daughters, Marissa and Melanni, and a son. Steven James. Dennis Allen was hired as the 17th head coach in Saints history on Feb. 8, 2022. Now in his 27th year coaching and 21st in the NFL, Allen has spent 12 seasons in New Orleans in two stints, including the last six-and-a-half campaigns as the team's defensive coordinator.

Allen was promoted to head coach after spending the past six and a half seasons as the defensive coordinator of the Saints, a time of prosperity when the team has enjoyed five consecutive winning seasons and also captured four straight NFC South division titles from 2017-20.

During his tenure as an assistant under Payton in New Orleans (2006-10, 2015-21), Allen has been part of staffs that have qualified for the playoffs seven times, captured the NFC South division title six times, reached the NFC Championship game three times and won the Super Bowl XLIV championship.

Allen's defenses have ranked in the top 10 in yards per game and in the top five in opponent points per game each of the past two seasons. During his 16 seasons coaching a position, serving as a defensive coordinator and as a head coach, he has coached 10 players to a total of 21 Pro Bowl selections.

In 2021, Allen's defensive unit boasted two Pro Bowl selections (defensive end Cameron Jordan and cornerback Marshon Lattimore) and one Associated Press All-Pro selection (linebacker Demario Davis), ranked first in the NFL in opponent red zone touchdown percentage (43.5), second in opponent first downs (304) and opponent rushing first downs (84), fourth in in scoring defense (19.7 points per game), opponent net yards per play (5.08) and run defense (93.5 yards per game), seventh in total defense (318.2 net yards per game) and eighth in sacks (46). New Orleans' current streak of 22 regular/season postseason contests without allowing a 100-yard rusher is the longest in the NFL

Allen served as head coach of the Oakland Raiders from 2012-14 and as defensive coordinator of the Denver Broncos in 2011. Prior to his first stint in New Orleans from 2006-10, Allen was also an assistant in Atlanta from 2002-05.

Allen worked as the secondary coach for the University of Tulsa (2000-01) before heading to the NFL Prior to his stirnt at Tulsa, Allen was on the coaching staff for four years (1996-99) at his alma mater, Texas A&M, as a graduate assistant working primarily with the school's secondary.

A native of Hurst, Texas, Allen earned four letters for Texas A&M as a safety from 1992-95 and started the final 21 games of his career. Allen was signed as an undrafted free agent by the Buffalo Bills and competed in their training camp in 1996. He and his wife Alisson have a daughter, Layla, and a son, Garrison.

WILKS COACHING HISTORY

1995-96	Johnson C. Smith	Defensive Coordinator
1997-98	Savannah State	Defensive Coordinator
1999	Savannah State	Head Coach
2000	Illinois State	Defensive Backs
2001	Appalachian State	Defensive Backs
2002	East Tennessee State	Defensive Coordinator
2003	Bowling Green	Defensive Backs
2004	Notre Dame	Defensive Backs
2005	Washington Commanders	Secondary
2006-08	Chicago Bears	Defensive Backs
2009-11	San Diego Chargers	Defensive Backs
2012-14	Carolina Panthers	Defensive Backs
2015-17	Carolina Panthers	Assistant Head Coach/
		Defensive Backs
2018	Arizona Cardinals	Head Coach
2019	Cleveland Browns	Defensive Coordinator
2021	Missouri	Defensive Coordinator
2022	Carolina Panthers	Defensive Pass Game Coordinator/
		Secondary
2022	Carolina Panthers	Interim Head Coach

ALLEN COACHING HISTORY

1996-99	Texas A&M	Graduate Assistant
2000-01	Tulsa	Secondary
2002-03	Atlanta Falcons	Defensive Quality Control
2004-05	Atlanta Falcons	Defensive Assistant
2006-07	New Orleans Saints	Assistant Defensive Line
2008-10	New Orleans Saints	Secondary
2011	Denver Broncos	Defensive Coordinator
2012-14	Oakland Raiders	Head Coach
2015	New Orleans Saints	Defensive Assistant/Interim
		Defensive Coordinator
2016-2021	New Orleans Saints	Defensive Coordinator
2022	New Orleans Saints	Head Coach

LAST GAME'S RECAP



WHAT CAN MOORE DO FOR YOU

- WR DJ Moore had six catches for 117 yards and a touchdown, including a 47-yard reception. Moore has 18 receptions of 40-plus yards, the most by any Panthers in his first five seasons.
- Moore now has six career games with 100 or more receiving yards and a touchdown (3 in 2022).
- Moore has tallied a career-high seven touchdown catches this season, besting his previous high of four.



AIR SAM

- QB Sam Darnold threw for 341 yards and three touchdowns, tying his career high in passing yards (12/23/18 vs GB).
- Since being named the starter in Week 12, Darnold's 105.4 passing rating ranks third in the NFL behind Jared Goff (110.7) and Brock Purdy (106.4).
- Darnold was 1 of 4 players to throw for at least 300 yards and three touchdowns in Week 17 (Tom Brady, Jarrett Stidham, and Patrick Mahomes).

BREAKOUT SEASON

- LB Frankie Luvu had a game and career-high 13 tackles with a sack, bringing him to a career-best 105 tackles and 7.0 sacks this season. He joined Mark Fields (2002) as the only Panthers to record at least 100 tackles and at least 7.0 sacks in a season.
- Luvu is the only player in the NFL to record 7.0 sacks with 100 or more tackles this season. He's the first player to accomplish that feat since 2020 (Devin White & Jerome Baker).
- His 17 tackles for loss are tied for 4th in the league (with Brian Burns 17), behind Maxx Crosby 20, Daron Payne 18, and Nick Bosa 18.
- In the last 20 seasons, Luvu is now 1 of 6 players to have at least 100 tackles, 15 tackles for loss, and 7.0 sacks in one season.

BLOCKED FIELD GOAL

- DE Yetur Gross-Matos blocked a field goal in the third quarter, his league-leading second blocked field goal this season. Gross-Matos joins Vernon Butler (2016) and Julius Peppers (2006, 2007) as the only Panthers to block multiple field goals in the same season.
- Gross-Matos finished the game with 4 tackles and a sack. He now has 8.5 sack in his career.

HEKKER SHOW

• P Johnny Hekker landed three punts inside the 20-yard line, bringing him to a league-best 35 punts inside the 20 this year. Ties Todd Sauerbrun (35, 2001) for the most such punts in a season in franchise history.


ADDITIONAL PANTHERS' NOTES

- WR Shi Smith had a season-high 70 receiving yards and his 2nd touchdown of the season.
- LB Shaq Thompson registered his 5th game this season with 10 or more tackles (12 tackles), while continuing his career-high tackle season with 128.



HALL OF FAME INDUCTEE





SAM MILLS, THE LEGENDARY
CAROLINA PANTHERS LINEBACKER
AND ASSISTANT COACH, WHO LED
HIS TEAMS TO NEW HEIGHTS AND
THEN INSPIRED GENERATIONS IN HIS
ADOPTED HOMETOWN OF CHARLOTTE
TO EVEN GREATER ONES, WAS
INDUCTED INTO THE PRO FOOTBALL
HALL OF FAME ON SATURDAY, AUG.
6 AS PART OF THE HALL'S CLASS OF
2022.

- Played in 48 games with 48 starts from 1995-1997 as a Carolina Panther.
- Only player in team history to have his number retired and the first former player to be inducted into the Panthers' Hall of Honor.
- Posted 385 tackles, 10.0 sacks, 24 quarterback pressures, seven forced fumbles, six fumble recoveries, seven interceptions and 11 passes defensed.
- Led the Panthers in tackles in each of the team's first two seasons with 130 in 1995 and 138 in 1996.
- Propelled the Panthers to the first win in franchise history, intercepting a shovel pass by quarterback Bubby Brister and returning it 36 yards for a touchdown versus the New York Jets (10/15/95).
- In the first regular season game at Ericsson Stadium, stopped Falcons fullback Craig Heyward on fourth down to turn the game in Panthers favor and ignite Carolina to a 29-6 win versus Atlanta (9/1/96).
- Sealed Panthers 26-17 win over Dallas in the 1996 NFC Divisional Playoff (1/5/97) with an interception of Cowboys quarterback Troy Aikman with less than two minutes to play.
- Selected to the Pro Bowl following the 1996 season and earned AP All-Pro first-team honors in 1996.
- Coached seven seasons with the Panthers following his playing career, working as a defensive assistant in 1998 and serving as linebackers coach from 1999-2004.
- Gave famous "Keep Pounding" speech to the team the day before the Panthers played the Dallas Cowboys in the 2003 NFC Wild Card Game. Defensive tackle Brentson Buckner recalled, "Sam said that when he was diagnosed with cancer there were two things that could have happened. He could have quit and given up, or he could fight. He said he only knew one way and that was to fight, and he told us to make the same choice to go out there and fight." Safety Mike Minter remembered, "He said, `Guys, keep pounding. Keep pounding. Keep pounding. No matter what it looks like, keep pounding."

KEEP POUNDING GAME

In Week Four, the Panthers celebrated Mills' legacy at Bank of America Stadium in a special way.

The Panthers dedicated the Oct. 2 game against the Cardinals at Bank of America Stadium as their "Keep Pounding Game" to honor the former linebacker and coach for his impact on the Carolinas. The game was officially sponsored by Coca-Cola.

Mills' family & former teammates were in attendance that day along with representatives from the Hall, and his Hall of Fame bust was presented at halftime.

2022 DRAFT CLASS



IKEM EXWONV 6'4" // 320 NC STATE CHARLOTTE, NC.



Round 1 • 6TH overall

The Panthers' 2022 first round pick played three seasons at North Carolina State where he started 31 games and earned First Team AP All-America and All-ACC First Team as a senior in 2021. Allowing just three sacks as a senior, Ekwonu earned a PFF grade of 93.8 in run blocking which ranked second-best among qualified FBS offensive linemen.







Round 3 • 94TH overall (IR)

Corral played four seasons at Mississippi where he amassed 8,287 passing yards 57 passing touchdowns in his career. As a senior, he earned Second-Team All-SEC honors after throwing for 3,349 yards, 20 touchdown passes, and added 11 scores on the ground. Corral was one of just five FBS quarterbacks with 20+ passing touchdowns and 10+ rushing touchdowns in 2021.







Round 4 • 120TH overall (IR)

Smith played three seasons at Penn State from 2019-2021. Over his career, he totaled 132 tackles, including 19 tackles for loss and 4.0 sacks. Smith went on to earn Third Team All-Big Ten honors in 2021 after posting a career-best 81 tackles including nine tackles for loss. In 2020, he was named an All-Big Ten honorable mention after leading the team with eight tackles for loss.







Round 6 • 189TH overall

Barno was a three year lettermen at Virginia Tech after transferring to the Hokies from Butler Community College. In 2021, he led the Hokies with 28 quarterback pressures and finished the campaign with 35 total tackles. Barno earned All-ACC honorable mention in 2020 after finishing third in the FBS with 16 tackles for loss.







Round 6 • 199TH overall

The Knoxville native played the final two seasons of his career at Tennessee after transferring from Georgia. In 2021, he earned All-SEC Second Team honors after allowing just one sack and five pressures on 253 pass protection snaps. As a freshman at Georgia, he earned All-SEC Freshman honors after playing in 11 games.

REACHABLE MILESTONES

2.5 SACKS

DE Brian Burns (12.5) needs 2.5 more sacks this season to tie Kevin Greene (1998) and Greg Hardy (2013) for the franchise record for the most sacks (15.0) in a season.

15 TACKLES

S Jeremy Chinn needs 15 more tackles this season to reach 300 for his career. Chinn has played 41 career games and only Luke Kuechly and Jon Beason reached 300 career tackles before their 44th career game as a Panther.

1 INSIDE THE 20

P Johnny Hekker (35) needs one more punt inside the 20 to surpass Todd Sauerbrun (35, 2001) for the franchise record.

5 MORE FIELD GOALS

K Eddy Piñeiro (32) needs just five more field goals made this season to tie John Kasay (37, 1996) for the franchise record for most field goals made in a season.

1 MORE 100+

RB D'Onta Foreman has recorded five games this season of 100+ rushing yards. If Foreman eclipses the century mark in the season finale he will tie Christian McCaffrey (6, 2019) for the third most 100-yard rushing games in a season.

3 TACKLES FOR LOSS

LB Frankie Luvu (17) needs three more tackles for loss this season to tie Luke Kuechly's record for the most tackles for loss (20) by a linebacker in franchise history.

1 MORE BLOCK

As a team, the Panthers have blocked four total opponent kicking attempts (three FGs, one XP) which ranks second in franchise history. With one more blocked kick, the team can tie the franchise record set by the 2003 Panthers who blocked five opponent kicks.

DEFENSIVE NOTES • DE BRIAN BURNS



PANTHERS SACK LEADERS THROUGH FIRST 64 GAMES PLAYED Sacks Player Years 1 - Julius Peppers 44.5 2002-06 2 - Brian Burns 38.0 2019-22 3 - Greg Hardy 34.0 2010-13 4 - Charles Johnson 30.5 2007-11 5 - Mike Rucker 24.5 1999-02

- Defensive end Brian Burns has played in 64 career games. He ranks 2nd in franchise history in sacks through a player's first 64 games, only trailing Julius Peppers (44.5 sacks, 2002-06) with 38.0 sacks. Burns currently ranks seventh in the NFL with 12.5 sacks and tied for fourth with 17 tackles for loss.
- He recorded his fifth career multi-sack game in Week 16 after sacking Lions quarterback Jared Goff twice. Burns is tied for 10th league-wide among defensive linemen with 38.0 sacks since 2019 and needs just three more sacks to set the franchise record for sacks in a single season (15.0, Kevin Greene 1998, Greg Hardy 2013).
- In Week 12 against the Broncos, Burns earned NFC Defensive Player of the Week after recording two sacks, a forced fumble and a pass defense in the Panthers' 23-10 victory.
- In Week Four against the Cardinals, Burns tied a career-high with three tackles for loss, a mark he set last season in Week Seven against the Giants. Burns finished the game with four total tackles, and his 28.5 career sack.
- Burns is one of six players last season to record at least 50 tackles, 13 tackle for loss, 9.0 sacks and two forced fumbles.

SACK LEADERS // 2020-22

Player	Sacks	QB Hits	Strip Sacks
1 - Myles Garrett CLE	43.0	75	7
2 - T.J. Watt PIT	42.5	91	5
3 - Haason Reddick ARI/CAR/PH	39.5	57	12
4 - Matt Judon BAL/NE	34.0	73	1
5 - Trey Hendrickson NO/CIN	33.5	74	6
6 - Nick Bosa SF	33.0	80	5
7 - Aaron Donald LAR	31.0	64	6
8 - Brian Burns CAR	30.5	61	6
9 - Chris Jones KC	29.5	68	4
10 - Cameron Jordan NO	28.5	52	3
11 - Leonard Floyd LAR	28.0	56	2





Carolina's 2019 first-round pick, DE Brian Burns, was recently named a Pro Bowl Starter for the NFC in 2022. Now a two-time Pro Bowl starter, Burns ranks eighth with 21.5 sacks and fifth league-wide with 30 tackles for loss over the last two seasons.

AMONG THE 2019 DRAFT CLASS DE BRIAN BURNS RANKS:

	Sacks			QB Hits	
1	Nick Bosa SF	42.0	1	Nick Bosa SF	105
2	Brian Burns CAR	38.0	2	Maxx Crosby LV	91
3	Maxx Crosby LV	36.5	3	Brian Burns CAR	77
4	Montez Sweat WAS	29.0	4	Montez Sweat WAS	74
5	Quinnen Williams NYJ	27.5	5	Josh Allen JAX	68

5	Quinnen Williams NYJ	27.5	5	Josh Allen JAX	68
	TACKLES FOR LOSS			STRIP SACKS	
1	Maxx Crosby LV	62	1	Brian Burns CAR	7
2	Nick Bosa SF	55	2t	Montez Sweat WAS	6
3	Brian Burns CAR	42	2t	Nick Bosa SF	6
4t	Devin White TB	35	4	Josh Allen JAX	4
4t	Montez Sweat WAS	35	5t	Maxx Crosby LV	3
			5t	Justin Hollins DEN/LAR/GB	3
			5t	Armon Watts CHI	3
			5t	Rashan Gary GB	3
			5t	Charles Omenihu SF	3
			5ŧ	Ouinnon Williams NVI	2

• DT DERRICK BROWN • LB SHAQ THOMPSON • LB FRANKIE LUVU



BIG UCE

- Linebacker Frankie Luvu enters Week 18 ranked second on the team with a career best 105 tackles and tied for fourth in the NFL with 17 tackles for loss.
- After going his first four seasons in the NFL without posting 10+tackles in a game, Luvu has done it five times in 2022, recording 10 tackles against the Giants in Week Two, 11 tackles in Week Four against the Cardinals, 12 tackles against the Falcons in Week 10, 10 tackles in Week 11 against the Ravens and a career-high 13 tackles against the Buccaneers in Week 17.
- In 14 games played, Luvu has recorded a career-high in tackles (105), tackles for loss (17) and sacks (7.0). Since Week 10, he is the only player in the NFL with at least 6.0 sacks and 40-plus tackles.
- In Week Four against the Cardinals, Luvu tallied 11 total tackles while recording his first career interception which he returned for a 33-yard touchdown. Carolina is tied for third in the NFL with three defensive touchdowns. It is just the 10th time since 2000 that a team's had three defensive touchdowns through the first six games of the season.
- In Week Two against the Giants, Luvu recorded 10 tackles for the first time in his career, including a career-high four tackles for loss.



DB TO THE QB

- In Week Three against the New Orleans Saints, Brown recorded his first career interception, and the first by a Panthers defensive lineman since Efe Obada in Week Three of the 2018 season.
- In Week Five against the 49ers, Brown recorded two pass deflections and five tackles, including one tackle for loss. Brown's seven pass deflections this season is tied for the third most league-wide among defensive linemen.
- In Week Eight against the Falcons, Brown recorded a career-high 12 tackles and racked up half a sack. Brown is ranked sixth on the team and 13th in the NFL amongst defensive linemen with 60 total tackles. In just nine games, Brown matched his career-high for tackles in an entire season after posting 41 total tackles a season ago (34 in 2020).
- In Week 15 against Pittsburgh, he recorded five total tackles and a quarterback hit. His five tackles brought his season total to 56, surpassing Kawann Short's franchise record for most tackles by a defensive tackle in a season (55) set in 2015 and 2016.
- Derrick Brown appeared in 16 games in 2021, making 14 starts at DT along the Panthers' defensive front.
- Last season, Brown finished the season tied for fourth on the team with eight tackles for loss. Among his 2020 draft class, Brown ranks third in the category with 21 tackles for loss over since entering the league.
- Brown concluded the 2021 season with nine QB hits ranking third on the team.
- Brown finished 2021 with 41 total tackles, 22 QB pressures, and 3.0 sacks, and ranked third with nine QB hits.



SHAQ ATTACK

- Linebacker Shaq Thompson recorded 12 tackles in Week 17 against the Tampa Bay Buccaneers marking his 22nd career game with 10+ tackles in his career. Only Luke Kuechly (50), Thomas Davis (27) and Jon Beason (25) have more games with at least 10 tackles. Thompson leads the team in total tackles and ranks sixth in the NFC with 128 total tackles on the season.
- His 12 tackles in Week 15 against Pittsburgh put him over the century-mark for the fourth consecutive season. He trails just Luke Kuechly (eight straight) and Thomas Davis (five straight) for the most in franchise history.
- His 104 tackles in 2021 made him just one of eight players in franchise history to eclipse the 100-tackle mark in three consecutive seasons (114 in 2020, 109 in 2019).
- Thompson is the second-longest tenured player on the team (only trailing JJ Jansen) after being selected by Carolina in the first round of the 2015 Draft.







Derrick Brown was announced as Carolina's 2022 Walter Payton NFL Man of the Year nominee, presented by Nationwide. With giving back a primary focus since he was drafted by the Panthers in 2020, Brown has been involved with helping at-risk youth and families for over two years. His foundation has impacted over 3,000 children through community events and programming and over 4,000 families through holiday gifting and resource distributions through the challenges of the COVID-19 pandemic. This past summer, Brown held a free youth football camp for 200 youth football players in Gwinnett County, Georgia. He supported

15 at-risk youth with a back-to-school shopping spree that included sneakers, clothing, and school supplies. He also provided nine students at Lanier HS, his alma mater, with the Georgia Brown and Bill Rias Scholarship, totaling \$40,000.

OFFENSIVE NOTES • DJ MOORE



DI MOORE

- In Week 16 against the Detroit Lions, Moore recorded 83 receiving yards on five catches and a touchdown. Moore eclipsed 5,000 career receiving yards (5,074), becoming the fourth Panther in franchise history to do so (first to do so in five seasons). He is the 31st player in NFL history to reach the milestone within their first five seasons in the league.
- In Week Eight, WR DJ Moore eclipsed the 150-yard mark in receiving for the second time in his career, hauling in six catches for 152 yards and a touchdown. His 152 yards was just six yards short of a new career-high, having recorded 157 receiving yards in Week 11 of the 2018 season against the Detroit Lions. His 52-yard touchdown in the fourth quarter marked the second-longest touchdown reception of his career, after hauling in a 74-yard touchdown against the New Orleans Saints in Week Seven of the 2020 season.
- His 93 receptions in 2021 was a new career-best for a single season and ranked 12th league-wide. Moore's team-high and career-high 163 targets ranked 6th most in the NFL.
- Moore eclipsed the 1,000 receiving yard mark for the 2021 season in Week 16 against the Buccaneers, joining Panther greats Steve Smith and Greg Olsen as just the third player in franchise history to have three consecutive 1,000 receiving yard seasons. He is just one of four players league-wide to reach this milestone over the last three seasons (Tyler Lockett SEA, Stefon Diggs MIN/ BUF, Travis Kelice KC).
- Since Week 1 of the 2019 season, Moore has totaled 4,403 receiving yards, seventh most in the NFL over that span.
- \bullet From 2019-2021, Moore is the only WR in the NFL with 1,200+ yards from scrimmage in each season.



CAROLINA PANTHERS FRANCHISE LEADERS

RECEIVING YARDS

1 - Steve Smith	12,197
2 - Muhsin Muhammad	9,255
3 - Greg Olsen	6,463
4 - DJ Moore	5,191
5 - Wesley Walls	3,902
6 - Christian McCaffrey	3,065

RECEPTIONS

2.547

7 - Mark Carrier

MECEPTIONS	
1 - Steve Smith	836
2 - Muhsin Muhammad	696
3 - Greg Olsen	524
4 - Christian McCaffrey	390
5 - DJ Moore	363
6 - Wesley Walls	324
7 - Curtis Samuel	185

HALF A FOOTBALL FIELD

Since entering the league in 2018, Moore is tied for the second most receptions of 50+ yards league-wide.

1	A.J. Brown TEN/PHI	12
2t	DJ Moore CAR	12
2t	Tyreek Hill KC/MIA	12
4t	Cooper Kupp LAR	11
4t	Stefon Diggs MIN/BUF	11
4t	Mike Evans TB	11

MOORE IS THE ONLY WR IN THE NFL WITH 1,200+ YARDS FROM SCRIMMAGE IN EAGH OF THE PAST THREE SEASONS

2021 MAN OF THE YEAR





DJ Moore was Carolina's 2021 Walter Payton NFL Man of the Year nominee, presented by Nationwide. The annual league-wide award recognizes outstanding community service as well as excellence on the field.

Through the work of his Moore2Life Foundation, Moore supports at-risk youth and families in need through resource distribution, educational advancement, and mentorship-based programming. Growing up with a single mom in the heart of Philadelphia, Moore witnessed gun shots, sirens, and violence on a regular basis. Through the eyes of his young daughter, Ari, Moore intends to change that viewpoint and show the importance of giving back.

RECEIVING YARDAGE LEADERS SINCE 2019

INECEIVING I ARDAGE	LEADER	3 JINUE Z	OT9
Player	Rec. Yards	Receptions	Yards/Rec.
1 - Davante Adams GB/LV	5,367	416	12.90
2 - Stefon Diggs MIN/BUF	5,241	396	13.23
3 - Travis Kelce KC	5,070	398	12.74
4 - Tyreek Hill KC/MIA	5,062	373	13.57
5 - Cooper Kupp LAR	4,894	406	12.05
6 - Justin Jefferson MIN	4,787	320	14.96
7 - DJ Moore CAR	4,403	308	14.30
8 - A.J. Brown TEN/PHI	4,396	269	16.34



• QB SAM DARNOLD • RB D'ONTA FOREMAN • O-LINE •

14 DARNOLD

- QB Sam Darnold has made five starts in 2022, completing 77 of his 125 passing attempts (61.6%) for 1,100 yards. He has passed for seven touchdowns and just one interception, good for a 105.4 passer rating. Since taking over in Week 12, Darnold's 105.4 passer rating ranks third league-wide during that time span. In Week 17 against the Buccaneers, Darnold tied a career-high, throwing for 341 yards and three touchdowns.
- In Week 16 against the Lions, Darnold finished with 250 passing yards and a touchdown after completing 15 of his 22 passing attempts. He finished the game with a 121.4 passer rating, the third-highest of his career and highest recorded in his two seasons as a Panther.
- Darnold made 11 starts in 2021, finishing the season completing 243 of 406 passes for 2,527 yards and nine touchdowns. On the ground, he added 222 rushing yards and a career-high five rushing scores.
- In 2021, Darnold threw for 305 yards in Week Two against New Orleans (9/19/21) and 304 yards in Week Three at Houston (9/23/21), marking the first back-to-back 300-yard performances in his career. Darnold followed it up with 301 passing yards in Week Four at Dallas (10/3/21), becoming the first Panthers quarterback with three-consecutive 300-yard passing performances.
- Darnold finished the 2021 season tied for fourth leaguewide among quarterbacks with five rushing touchdowns.

33 POLEMAN

- Since Week Seven, RB D'Onta Foreman ranks third among NFL running backs with 809 rushing yards and ranks fourth with 179 rushing attempts. Trailing just Derrick Henry and Josh Jacobs, Foreman has totaled 678 yards after contact since Week Seven. He is the first NFL player to rush for 100+ yards in a game twice against the same opponent in a span of 12 days or less (regular season) since Buffalo's Cookie Gilchrist did so twice in seven days against the Jets in December of 1963.
- In Week 16 against the Lions, Foreman led the way for a franchise record-setting rushing day with a career-high 165 yards on 21 carries (7.9 avg) and a touchdown. The team rushed for a new franchise best 321 yards (previous high was 299 vs Tampa Bay, 12/8/08).
- Foreman has now eclipsed the century mark in rushing five times this season. His five 100-yard rushing games since Week Seven is tied for the second most in the NFL trailing just Derrick Henry (6). Foreman needs just one more game of 100+ rushing yards to tie Christian McCaffrey (6, 2019) for the third most games of 100 rushing yards in franchise history.
- In Week Eight against the Falcons, Foreman broke the 100-yard mark in back-to-back weeks for the first time in his career. He finished the game with 118 yards on 26 carries, good for four and a half yards per carry.
- Foreman is in his first season with the Carolina Panthers after spending time with the Tennesse Titans in 2020-21, and Houston Texans in 2017-18.

CONSISTENCY UP FRONT

- After having 13 different starting lineups along the offensive line a season ago, the Panthers have had just two different starting five combinations up front in 2022 (not including jumbo packages).
- This offseason, Carolina used both the draft and free agency to bolster their starting five by adding guard Austin Corbett, center Bradley Bozeman and left tackle Ikem Ekwonu.
- Since Week Seven, the offensive line has played a part in one of the league's most dominant rushing attacks. In that time span, Carolina ranks seventh league-wide in rushing attempts (318), fifth in rushing yards (1,497) and 10th in yards per rush (4.71).
- During that same time span, the Panthers are tied for the third fewest sacks allowed (15), rank ninth in sack percentage per passing attempt (5.4%) and 10th in average time to throw for a quarterback (2.88 seconds).
- In Week 16 against the Lions, the offensive line played an integral role in the offense rushing for a new franchise best 321 yards (previous high was 299 vs Tampa Bay, 12/8/08) and recording the most total net yards as an offense with 571 (previous high was 548 vs Miami, 11/13/17). The unit kept the pocket clean for Darnold, not allowing a single sack or quarterback hit.

SPECIAL TEAMS NOTES

10 HEKKER

- Punter Johnny Hekker is currently leads the league with 35 punts inside the 20. Hekker needs just one more puntsinside the 20 to surpass Todd Sauerbrun (35, 2001) for the franchise record. He currently ranks ninth all-time in league history with 325 punts inside the 20.
- Hekker currently ranks fourth league-wide averaging 43.91 net yards per punt.
- In his 10 seasons with the Rams, Hekker was a four-time First-team All-Pro (2013, 2015-17), two-time Secondteam All-Pro (2014, 2018), four-time Pro Bowler (2013, 2015-17) and named to the NFL 2010s All-Decade Team.
- Hekker holds multiple franchise records for the Rams including: net punt yards (31,294), yards per punt (46.70) and punts inside the 20 (300).
- In Week Two against the Giants, Hekker placed four of his five punts inside the 20 yard-line. The four punts resulted in starting field positions for the Giants of their own 11, 15, 10 and 9 yard-lines. His eight total punts inside the 20 in 2022, four in the second consecutive game, is the most in consecutive weeks since Michael Palardy (8) in Weeks Eight and Nine of 2017.
- In Week Seven against the Buccaneers, Hekker booted seven punts for 360 yards for an average of 51.4 yards per punt, including two downed inside the 20.

4

EDDY PINEIRO

- Kicker Eddy Piñeiro enters Week 18 ranked second league-wide with 32 field goals made (32 of 34 FG, 29 of 31 XP) and ranks sixth among NFL kickers with 125 points scored (32 for 34 field goals, 29 of 31 extra points).
- His 94.1 field goal percentage ranks first in the NFL (min. 25 fga).
- In Week Four against the Cardinals, Piñeiro connected on a career-long 54-yard field goal to end the first half. His previous career-long was a 53-yard field goal in Week Two of 2019 against the Denver Broncos as a member of the Chicago Bears.
- In Week 10 against the Falcons, Piñeiro finished the game a perfect four for four on his field goal attempts, including three from 40+ yards. His four field goals made ties a career-high after connecting on four as a member of the Chicago Bears in Week 17 of the 2019 season (12/29/19). Piñeiro is tied for eighth league-wide with 13 field goals made from 40+ yards (13 of 14).

44 JANSEN

LONGEST - TENTURED PANTHER

- Longsnapper JJ Jansen is the longest tenured Panther on the team and surpassed John Kasay's franchise previous record of 221 games played in Week 14 against Seattle. He now holds the record with 225 career games played in a Panther uniform.
- A cornerstone on special teams for the Panthers, Jansen has played in every game dating back to 2009 during his 14 year career as a Panther.
- Jansen was named to the Pro Bowl in 2013 after being successful on all 139 snaps. He contributed in helping kicker Graham Gano convert 24 of 27 field goal attempts, including a franchise-record six made field goals of 50 yards or more.
- In 2008, Jansen signed with the Green Bay Packers as an undrafted free agent and was later acquired by the Carolina Panthers in 2009 for a conditional pick in the 2011 Draft.

GAMES PLAYED AS A PANTHER

1 - JJ Jansen, LS	<i>225</i>
2 - John Kasay, K	221
3 - Steve Smith, WR	182
4 - Thomas Davis, LB	176
5 - Jordan Gross, OT	167

ADDITIONAL SPECIAL TEAMS NOTES

- Safety Sam Franklin enters Week 17 tied for eighth in the NFL with 13 special teams tackles. Safety Sean Chandler's 12 special teams tackles is tied for 15th.
- In Week Three against the Saints, DE Henry Anderson blocked a Wil Lutz kick, marking the team's first blocked kick since Bravvion Roy blocked an extra point against the Tampa Bay Buccaneers in Week 10 of 2020.
- Anderson now ranks tied for third league-wide among active players with five career blocked kicks.
- In Week 17 against the Buccaneers, DE Yetur Gross-Matos recored his second career blocked field goal, making the Panthers one of 12 teams in 2022 to block multiple attempts this season. The Panthers have blocked a league-leading four kicking attempts. Gross-Matos registered his first career blocked field goal in Week Five against the San Francisco 49ers.
- RB Raheem Blackshear recorded 200 kickoff return yards against the 49ers in Week Five, tying Michael Bates for second-most in a game in franchise history. He currently ranks sixth league-wide among rookies with 495 kick return yards.

PANTHERS COORDINATORS



BEN MCADOO

OFFENSIVE COORDINATOR

On January 24, 2022, Carolina agreed to terms with Ben McAdoo to become offensive coordinator.

McAdoo came to the Panthers with 15 years of experience in the NFL including a stint as the head coach of the New York Giants for two seasons (2016-17). Hired in 2016 as the Giants head coach, McAdoo led the team to an 11-5 record and a berth in the playoffs. It was New York's best regular season record since 2008 and best home record (7-1) in MetLife stadium history.

Initially hired as the Giants offensive coordinator in 2014, the unit improved from 28th to 10th in the NFL in offense in his first season

as Eli Manning produced a career-high 63.1 completion percentage and threw for 30 touchdown passes, the second highest total of his career. The Giants offense ranked eighth in the NFL in 2015.

McAdoo has spent his coaching career on the offensive side of the ball, coaching Super Bowl-winning quarterbacks Aaron Rodgers in addition to Manning.

He also made stops in New Orleans (2004), San Francisco (2005), Green Bay (2006-14), Jacksonsville (2020) and most recently served as a consultant for the Dallas Cowboys during the 2021 season.



AL HOCCOMB DEFENSIVE COORDINATOR

On October 10, 2022 Al Holcomb was promoted to defensive coordinator by interim head coach Steve Wilks. Holcomb served as the assistant head coach/defense the first five games of the season. Holcomb previously served as the defensive run game coordinator from 2020-21.

Last season, the Panthers recorded 84 tackles for loss which ranked 6th in the NFL. Linebackers Frankie Luvu and Jermaine Carter Jr. both accomplished career-highs in tackles.

In 2021, Holcomb worked closely with standout rookie Jeremy Chinn. Chinn garnered votes for the NFL Rookie of the Year award

and earned PFWA All-Rookie honors as the second-round draft pick led the NFL with the most tackles (116) by a rookie. He became the first player in the Super Bowl era with fumble recovery TDs on consecutive plays from scrimmage (at MIN 11/29/20) and became the first Panther with two NFL Rookie of the Month awards in one season (October and November).

Holcomb returned to Carolina in 2020 after a season as the defensive run game coordinator in Cleveland in 2019. He has over 25 years of coaching experience after coaching with the Panthers from 2013-17 and also spent time with the New York Giants (2009-12) and was defensive coordinator in Arizona in 2018.





PANTHERS COORDINATORS



CHRIS THE OR SPECIAL TEAMS COORDINATOR

On January 27, 2022, Carolina agreed to terms with Chris Tabor to become special teams coordinator.

Tabor came to the Panthers with 14 years of experience in the NFL including stints as the special teams coordinator of the Chicago Bears (2018-21) and Cleveland Browns (2011-17).

In 2021, returner Jakeem Grant earned All-Pro and Pro Bowl recognition after ranking third in the NFL with an 11.9-yard average in punt returns. His 97-yard return touchdown in Green Bay was the longest punt return score in Bears history.

Tabor has coached a return specialist to the Pro Bowl in each of the last four seasons in Chicago, as the Bears ranked fifth in yards per punt return (10.3) since 2018 and tied for sixth in the NFL with four special teams touchdowns. Chicago had top-10 finishes in total special teams EPA (expected points added) in both 2020 and 2021.

He began his NFL coaching career as an assistant special teams coach with the Bears in 2008.





PANTHERS IN THE COMMUNITY

JOY TO THE CAROLINAS

The Panthers teamed up with Coca-Cola Consolidated and the David & Nicole Tepper Foundation for the 4th annual Joy to the Carolinas, a special holiday experience for twenty-five hundred deserving children and family members from our community. Carowinds Winterfest provided the magical yuletide backdrop as families enjoyed an incredible holiday evening including entertainment, sharing time with Panthers players, amazing rides and more. In addition, families received toys, shoes, winter gear, a take home meal and other surprises.



THE SHAQ THOMPSON LEGACY PROVIDES DENTAL CARE FOR CHILDREN

The Shaq Thompson Legacy Fund partnered with Team Smile to host 200 students in the Charlotte Mecklenburg community to provide free dental care, hygiene education and hygiene supplies to children. Dental hygiene is a cause that Shaq Thompson continues to strongly support.



INSPIRE CHANGE/CHANGE-MAKER AWARD 2022

This past Sunday, the Carolina Panthers surprised Dr. Michael Marsicano with the team's 2022 Inspire Change Changemaker Award. Marsicano, President & CEO of Foundation for the Carolinas, has spent over 40 years in public service. Over the past several years, he has raised \$300 million to support racial equity initiatives, public housing efforts and led the charge for addressing key community strategies for upwad economic mobility for all citizens.



CHARLOTTE MECKLENBURG POLICE DEPARTMENT ANIMAL CARE AND CONTROL

Recently, Panthers Brian Burns and Marquan McCall visited the local animal rescue clinic and showed the importance of adoption as well as the joys of dog ownership. Both Burns and McCall are committed to helping dogs get adopted from the CMPD Animal Care & Control for My Cause My Cleats.



BANK OF AMERICA STADIUM







Located in the heart of uptown Charlotte, N.C., Bank of America Stadium is the premier destination for sports and entertainment in the Carolinas.

Opened in 1996, the stadium was once the home to just 10 professional football games per year. In 2022, the stadium played host to nearly 40 events. It is home to the NFL's Carolina Panthers and Charlotte's new Major League Soccer team, Charlotte FC. The stadium welcomes additional fans every year for many other exciting events, including the ACC Football Championship, college football kickoff and bowl games, international soccer matches, and concerts.

With the addition of the new sports and live entertainment options since David Tepper's purchase of the Panthers and Bank of America Stadium in 2018, the stadium has served as a primary driver for an increase in visits to Uptown Charlotte. In a six-day period in mid July 2022 (July 15-July 20) between two Garth Brooks concerts and the Charlotte FC/Chelsea FC match, Bank of America Stadium hosted more than 135,000 people.

The stadium has undergone extensive renovations over its lifetime. Most recently a privately-financed \$50 million project by Tepper Sports & Entertainment, completed in March 2022, that included the addition of a 211-foot-wide single LED screen along the stadium's Mint Street facade, an improved Lowe's East Gate leading to an upgraded main concourse with bars featuring 360-degree LED video boards, The Vault – a new premium club space, including field-level seating for events – soccer-specific locker rooms and a central player tunnel for Charlotte FC.

In addition to being a top sports and entertainment venue, Bank of America Stadium is a community asset. The stadium served as an early voting site in 2020 and 2022. In 2021, the stadium served as a mass vaccination site from January to May.

BIG EVENTS IN CHARLOTTE

Bank of America Stadium has served as a primary driver for an increase in visits to Uptown Charlotte. According to insights from Charlotte Center City Partners, Bank of America Stadium has hosted 10 of the top 11 events for uptown visits in 2022.

2022 UPTOWN VISITS

Event	Date	Vists to Uptown
1 - Garth Brooks Concert*	7/16/22	215,000
2 - Kenny Chesney Concert*	4/30/22	207,000
3 - Charlotte FC Inaugural Match*	3/5/22	205,000
4 - Def Leppard & Motley Crue Concert*	6/28/22	192,000
5 - Panthers vs. Browns*	9/11/22	187,000
6 - Garth Brooks Concert*	7/15/22	186,000
7 - Charlotte FC vs. Chelsea FC*	7/20/22	176,000
8 - Hornets vs. Heat / QC Classic Volleyball	2/5/22	174,000
9 - Charlotte FC vs. FC Cincinnati*	3/26/22	174,000
10 - Charlotte FC vs. Toronto FC*	8/27/22	173,000
11 - Billy Joel Concert*	4/23/22	173,000

*Indicates an event at Bank of America Stadium

UNOFFICIAL DEPTH CHART

		(As of January 3, 202	3)
WR	2 DJ Moore	OFFENSE 15 Laviska Shenault Jr.	17 Rashard Higgins
LT	79 Ikem Ekwonu	70 Brady Christensen	
LG	70 Brady Christensen	73 Michael Jordan	
C	56 Bradley Bozeman	64 Cade Mays	
RG	63 Austin Corbett	64 Cade Mays	
RT	72 Taylor Moton	75 Cameron Erving	
TE	82 Tommy Tremble	84 Stephen Sullivan	
TE	80 Ian Thomas	45 Giovanni Ricci	
WR	88 Terrace Marshall Jr.	12 Shi Smith	18 Andre Roberts
RB	33 D'Onta Foreman	30 Chuba Hubbard	20 Raheem Blackshear
QB	14 Sam Darnold	11 PJ Walker	
		DEFENSE	
DE	53 Brian Burns	98 Marquis Haynes	Sr.
DT	95 Derrick Brown	93 Bravvion Roy	
DT	99 Matt Ioannidis	78 Marquan McCall	•
DE	97 Yetur Gross-Matos	90 Amaré Barno	94 Henry Anderson
SAM	, oqpoo	55 Cory Littleton	
MIKE		52 Joel lyiegbuniwe	50 Chandler Wooten
WILL			
CB	24 CJ Henderson	27 T.J. Carrie	
CB	28 Keith Taylor Jr.	00 M	04.0
FS	21 Jeremy Chinn	38 Myles Hartsfield	34 Sean Chandler
SS	25 Xavier Woods	31 Juston Burris	42 Sam Franklin Jr.
		SPECIALISTS	
KR	20 Raheem Blackshear	15 Laviska Shenault Jr.	30 Chuba Hubbard
PR	18 Andre Roberts		
LS	44 JJ Jansen		
H	10 Johnny Hekker		
P	10 Johnny Hekker		
K	4 Eddy Piñeiro		
Laura	l Coleman	PRONUNCIATION GUIDE	
Austii	n Corbett	core-BIT Taylor Mo	uvuL00-voo tonMOAT-ton
Ikem D'Ont	Ekwonu E-kı a Foreman	dee-AHN-tay Brayvion	eiro pin-YERO Roy BRAY-vee-on
Yetur	Gross-Matosuis Haynes Sr	YEE-tore Laviska S	Shenault Jr luh-VISK-uh shuh-nault 1 SHY
Chub	a Huhĥard	CHFW-ha Stenhen	Sullivan stuh-FAHN pods ECK-zay-vee-er
Joel ly	oannidisjo-EL ee-	AY-boo-NEE-way	Juus Eun-zay-vee-ei

ALPHABETICAL ROSTER

NO.	NAME	PNS	a !i	WT	DOB	EXP	COLLEGE	HOMETOWN	HOW ACQ	GP	GS	DNP	IA
94	Anderson, Henry				8/3/1991	8	Stanford	Atlanta, Ga.	FA-22	10	0	0	1
90	Barno, Amaré	DE	6-	6 245	4/26/1999	R	Virginia Tech	Blythewood, S.C.	D6a-22	8	Õ	Ŏ	8
20	Blackshear, Raheem	RB			6/5/1998	R	Virginia Tech	Philadelphia, PA	FA-22	12	1	Ō	8
56	Bozeman, Bradley	C/G	6-	5 325	11/24/1994	5	Alabama	Roanoke, Ala.	UFA-22 BAL	16	10	Ō	ō
95	Brown, Derrick	DT	6-	5 320	4/15/1998	3	Auburn	Buford, Ga.	D1-20	16	16	0	
53	Burns, Brian	DE			4/23/1998	4	Florida State	Fort Lauderdale, Fla.	D1-19	16	16	0	0
31	Burris, Juston	S	6-	0 210	8/4/1993	7	North Carolina State	Raleigh, N.C.	UFA-20 CLE	5	3	1	6
27	Carrie, T.J.	CB	6-	0 208	7/28/1990	9	Ohio	Antioch, CA	FA '22	0	0	0	0
34	Chandler, Sean	S			4/27/1996	5	Temple	Camden, N.J.	FA-20	16	0	0	0
21	Chinn, Jeremy	S			2/26/1998	3	Southern Illinois	Fishers, Ind.	D2b-20	10	10	0	0
70	Christensen, Brady	T			9/27/1996	2	BYU	Bountiful, Utah	D3a-21	16	16	0	0
74	Coleman, Larnel	T			6/22/1998	2	Massachusetts	Malden, Mass.	FA-22	0	0	0	1
63	Corbett, Austin	G	6-	4 305	9/5/1995	5	Nevada	Sparks, Nev.	UFA-22 LAR	16	16	0	0
14	Darnold, Sam	QB			6/5/1997	5	Southern California	Capistrano Beach, CA	TR-21 NYJ	5	5	1	1
79	Ekwonu, Ikem	T			10/31/2000		North Carolina State	Charlotte, N.C.	D1-22	16	16	0	0
75	Erving, Cameron	T			8/23/1992	8	Florida State	Moultrie, Ga.	FA-21	10	0	6	0
33	Foreman, D'Onta	RB			4/24/1996	5	Texas	Texas City, Texas	UFA-22 TEN	16	8	0	0
42	Franklin Jr., Sam	S			2/2/1996	3	Temple	Crystal River, Fla.	FA-20	16	1	0	0
97	Gross-Matos, Yetur	DE	6-	5 265	2/26/1998	3	Penn State	Spotsylvania, Va.	D2a-20	16	16		0
38	Hartsfield, Myles				8/5/1997	3	Mississippi	Sayreville, N.J.	FA-20	14	10	0	2
98	Haynes Sr., Marquis	DE			12/16/1993	5	Mississippi	Jacksonville, Fla.	D4b-18	16	0	0	0
10	Hekker, Johnny	P	6-	5 225	2/8/1990	11	Oregon State	Bothell, Wash	UFA-22 LAR	16	0	0	0
24	Henderson, CJ	CB			9/30/1998	3	Florida	Miami, Fla.	TR-21 JAX	16	9	ō	0 8 2 3 0
17	Higgins, Rashard	WR			10/7/1994	7	Colorado State	Dallas, Texas	UFA-22 CLE	3	0	5	8
30	Hubbard, Chuba	RB			6/11/1999	2	Oklahoma State	Alberta, Canada	D4-21	14	2	0	2
99	loannidis, Matt	DT	6-	3 305	1/11/1994	7	Temple	Flemington, N.J.	FA-22 WAS	13	13	0	3
52	lyiegbuniwe, Joel	LB			10/12/1995	5	Western Kentucky	Bowling Green, Ky.	FA-22	1	0	0	0
44	Jansen, JJ	LS	6-3	2 235	1/20/1986	15	Notre Dame	Phoenix, Ariz.	TR-09 GB	16	0	0	0
73	Jordan, Michael	G			1/25/1998	4	Ohio State	Canton, Mich.	WV-21 CIN	16	0	0	0
55	Littleton, Cory	LB			11/18/1993	7	Washington	Spring Valley, Calif.	FA-22 LV	14	6	0	2
49	Luvu, Frankie	LB	6-	3 235	9/19/1996	5	Washington State	Tafuna, American Samoa	FA-21	14	13	0	0 2 2 2
88	Marshall Jr., Terrace				6/9/2000	2	Louisiana State	Bossier City, La.	D2-21	13	8	1	2
64	Mays, Cade	G			4/26/1999	R	Tennessee	Knoxville, Tenn	D6b-22	10	2	0	6
78	McCall, Marquan	DT			3/26/1999	R	Kentucky	Detroit, Mich.	FA-22	15	0	0	1
2	Moore, DJ	WR			4/14/1997	5	Maryland	Philadelphia, Pa.	D1-18	16	16	0	0
72	Moton, Taylor	Ţ			8/14/1994	6	Western Michigan	Okemos, Mich.	D2b-17	16	16	0	0
4	Piñeiro, Eddy	K			9/13/1995	4	Florida	Miami, FL	FA-22	16	0	0	0
45	Ricci, Giovanni				10/16/1996		Western Michigan	Loveland, Ohio	FA-20	14	3	0	2
18	Roberts, Andre				1/9/1988	13	The Citadel	Columbia, S.C.	FA-22 LAC	2	0	0	0
93	Roy, Bravvion	DT			10/18/1996	3	Baylor	Spring, Texas	D6-20	12	3	0	0
15	Shenault Jr., Laviska	WR			10/5/1998	3	Colorado	DeSoto, Texas	TR-22 JAX	12	4	0	4
12	Smith, Shi				10/26/1998		South Carolina	Union, S.C.	D6b-21	16	6	0	0
84	Sullivan, Stephen	TE			11/28/1996	1	Louisiana State	Donaldsonville, La.	FA-20	13	0	0	3 0
28	Taylor Jr., Keith	CB	6-	3 195	5/3/1999	2	Washington	Long Beach, Calif.	D5b-21	16	2	0	0
80	Thomas, lan	TE			6/6/1996	5	Indiana	Baltimore, Md.	D4a-18	16	16	0	0
7	Thompson, Shaq	LB			4/21/1994	8	Washington	Sacramento, Calif.	D1-15	16	16	0	0
82	Tremble, Tommy	TE			6/2/2000	2	Notre Dame	Peachtree Corners, Ga.	D3b-21	16	4	0	0
11	Walker, PJ				2/26/1995	3	Temple	Elizabeth, N.J.	FA-20	6	5	8	2
57	Wilson, Damien				5/28/1993	8	Minnesota	Gloster, Miss.	FA-22 JAX	16	5 14	0	U
25	Woods, Xavier				7/26/1995	6	Louisiana Tech	West Monroe, La.	UFA-22 MIN	14			2
50	Wooten, Chandler	LR	b-	3 232	4/25/1999	R	Auburn	Acworth, GA	FA-22	9	0	0	0
Injurac	i Reserve (7)						•						
9	Corral, Matt	ΛR	6-	2 205	1/31/1999	R	Mississippi	Ventura, Calif	D3-22	0	0	0	0
60	Elflein, Pat				7/6/1994	6	Ohio State	Pickerington, OH	FA-21	6	6	Ö	0
5	Gonzalez, Zane	K			5/7/1995	6	Arizona State	Deer Park, Texas	FA-21	0	0	0	0
8	Horn, Jaycee				11/26/1999		South Carolina	Alpharetta, Ga.	D1-21	13	13	0	3
26	Jackson, Donte				11/8/1995	5	Louisiana State	Metairie, La.	D2-18	9	9	1	0
40	Smith, Brandon	LB			4/12/2001	R	Penn State	Louisa, Va.	D4-22	12	1	0	1
23	Thomas-Oliver, Stantley				6/4/1998	3	Florida International	Punta Gorda, Fla.	D7-20	3	Ô	Ö	2
23	monias-onver, stanticy	OD	0-	0 130	0/4/1330	J	riorida international	i unta dorda, ria.	D7-20	J	U	U	_
Practio	ce Squad (16)						•						
77	Brown, Deonte	G	6-	4 335	1/15/1998	2	Alabama	Decatur, Ala.	FA-22	0	0	0	0
41	Brown, Spencer	RB			11/13/1998		Alabama-Birmingham	Warrior, Ala.	FA-22	2	0	0	0
3	Cheek, Davis	QB	6-	3 215	2/26/1999	R	Elon	Matthews, N.C.	FA-22	0	0	0	0
36	Harper, Madre	CB			10/13/1997	2	Southern Illinois	Arlington, Texas	FA-22	0	0	0	0
35	Heslop, Gavin	CB			11/13/1997	2	Stony Brook	Yonkers, N.Y.	FA-22	Ō	0	Ö	Ō
71	Hoskins, Phil	DT	6-	5 280	1/2/1997	2	Kentucky	Toledo, Ohio	FA-22	4	0	0	
91	Jones, Kobe	LB	6-	3 255	5/10/1998	1	Mississippi State	Starkville, Miss.	FA-22	0	0	0	3 0
46	Mosby, Arron	LB			4/13/1999	R	Fresno State	Sanger, Calif.	FA-22	3	0	Ö	5
6	Norman, Josh	CB			12/15/1987	11	Coastal Carolina	Greenwood, South Carolina	FA-22	1	0	0	5 0
29	Robinson, Kenny	S	6-	2 200	1/8/1999	3	West Virginia	Wilkinsburg, Pa.	FA-22	0	0	0	0
81	Saunders, C.J.	WR	5-1	0 190	9/15/1996	ī	Ohio State	Dublin, Ohio	FA-22	Ō	Ō	Ö	Ō
68	Tecklenburg, Sam	С			1/31/1997	2	Baylor	Plano, Texas	FA-22	0	0	0	1
86	Thompson, Colin	TE	6-	4 255	12/15/1993	3	Temple	Doylestown, Pa.	FA-22	0	0	0	0
85	Williams, Preston	WR	6-	5 220	3/27/1997	4	Colorado State	Lovejoy, Ga.	FA-22	0	0	0	0
92	Williams, Raequan	DT			2/14/1997	2	Michigan State	Chicago, IL	FA-22	0	0	0	0
83	Wright, Derek	WR	6-	1 195	8/13/1998	R	Utah State	Sterling, Utah	FA-22	0	0	1	0

NUMERICAL ROSTER

NO.	NAME	POS	HT WT	DOB	FΧΡ	COLLEGE	HOMETOWN	HOW ACQ	GP	GS	DNP	IA
2	Moore, DJ	WR	6-0 210	4/14/1997	5	Maryland	Philadelphia, Pa.	D1-18	16	16	0	0
4	Piñeiro, Eddy	K	5-11 190	9/13/1995	4	Florida	Miami, FL	FA-22	16	0	0	0
7 10	Thompson, Shaq Hekker, Johnny	LB P		4/21/1994 2/8/1990	8 11	Washington Oragon State	Sacramento, Calif. Bothell, Wash	D1-15 UFA-22 LAR	16 16	16 0	0	0
11	Walker, PJ	QB		2/26/1995	3	Oregon State Temple	Elizabeth, N.J.	FA-20	6	5	8	
12	Smith, Shi	WR		10/26/1998	2	South Carolina	Union, S.C.	D6b-21	16	6	Ö	2
14	Darnold, Sam	QB	6-3 225	6/5/1997	5	Southern California	Capistrano Beach, CA	TR-21 NYJ	5	5	1	1
15	Shenault Jr., Laviska	WR		10/5/1998	3	Colorado	DeSoto, Texas	TR-22 JAX	12	4	0	4 8
17 18	Higgins, Rashard Roberts, Andre	WR		10/7/1994 1/9/1988	7 13	Colorado State The Citadel	Dallas, Texas Columbia, S.C.	UFA-22 CLE FA-22 LAC	3 2	0	5 0	0
20	Blackshear, Raheem	RB		6/5/1998	R	Virginia Tech	Philadelphia, PA	FA-22 LAG	12	1	0	
21	Chinn, Jeremy	S		2/26/1998	3	Southern Illinois	Fishers, Ind.	D2b-20	10	10	0	2
24	Henderson, CJ	CB		9/30/1998	3	Florida	Miami, Fla.	TR-21 JAX	16	9	0	0
25 27	Woods, Xavier Carrie, T.J.	S CB		7/26/1995 7/28/1990	6 9	Louisiana Tech	West Monroe, La. Antioch, CA	UFA-22 MIN FA '22	14 0	14 0	0	2
28	Taylor Jr., Keith	CB		5/3/1999	2	Ohio Washington	Long Beach, Calif.	D5b-21	16	2	0	0
30	Hubbard, Chuba	RB		6/11/1999	2	Oklahoma State	Alberta, Canada	D4-21	14	2	Ö	
31	Burris, Juston	S		8/4/1993	7	North Carolina State	Raleigh, N.C.	UFA-20 CLE	5	2	1	2 6
33	Foreman, D'Onta	RB		4/24/1996	5	Texas	Texas City, Texas	UFA-22 TEN	16	8	0	0
34 38	Chandler, Sean Hartsfield, Myles	S		4/27/1996 8/5/1997	5 3	Temple Mississippi	Camden, N.J. Sayreville, N.J.	FA-20 FA-20	16 14	0 10	0	0 2 0
42	Franklin Jr., Sam	S		2/2/1996	3	Temple	Crystal River, Fla.	FA-20	16	1	0	Õ
44	Jansen, JJ	LS		1/20/1986	15	Notre Dame	Phoenix, Ariz.	TR-09 GB	16	0	Ō	0
45	Ricci, Giovanni	TE		10/16/1996	2	Western Michigan	Loveland, Ohio	FA-20	14	3	0	2
49	Luvu, Frankie	LB		9/19/1996	5	Washington State	Tafuna, American Samoa	FA-21	14	13	0	2
50 52	Wooten, Chandler lyiegbuniwe, Joel	LB LB		4/25/1999 10/12/1995	R 5	Auburn Western Kentucky	Acworth, GA Bowling Green, Ky.	FA-22 FA-22	9 1	0	0	0
53	Burns, Brian	DE		4/23/1998	4	Florida State	Fort Lauderdale, Fla.	D1-19	16	16	0	0
55	Littleton, Cory	LB		11/18/1993	7	Washington	Spring Valley, Calif.	FA-22 LV	14	6	Ö	2
56	Bozeman, Bradley	C/G		11/24/1994	5	Alabama	Roanoke, Ala.	UFA-22 BAL	16	10	0	
57	Wilson, Damien	LB	6-1 245	5/28/1993	8	Minnesota	Gloster, Miss.	FA-22 JAX	16	5	0	0
63 64	Corbett, Austin Mays, Cade	G G		9/5/1995 4/26/1999	5 R	Nevada Tennessee	Sparks, Nev. Knoxville, Tenn	UFA-22 LAR D6b-22	16 10	16 2	0	0
70	Christensen, Brady	T		9/27/1996	2	BYU	Bountiful, Utah	D3a-21	16	16	0	6 0
72	Moton, Taylor	T	6-5 325	8/14/1994	6	Western Michigan	Okemos, Mich.	D2b-17	16	16	0	0
73	Jordan, Michael	G		1/25/1998	4	Ohio State	Canton, Mich.	WV-21 CIN	16	0	0	0
74	Coleman, Larnel	Ţ		6/22/1998	2	Massachusetts	Malden, Mass.	FA-22	0 10	0	0	1
75 78	Erving, Cameron McCall, Marquan	DT		8/23/1992 3/26/1999	o R	Florida State Kentucky	Moultrie, Ga. Detroit, Mich.	FA-21 FA-22	15	0	6 0	1
79	Ekwonu, Ikem	T		10/31/2000	R	North Carolina State	Charlotte, N.C.	D1-22	16	16	Ö	0
80	Thomas, lan	TE	6-4 260	6/6/1996	5	Indiana	Baltimore, Md.	D4a-18	16	16	0	0
82	Tremble, Tommy	TE		6/2/2000	2	Notre Dame	Peachtree Corners, Ga.	D3b-21	16	4	0	0
84 88	Sullivan, Stephen Marshall Jr., Terrace	TE WR		11/28/1996 6/9/2000	1	Louisiana State Louisiana State	Donaldsonville, La. Bossier City, La.	FA-20 D2-21	13 13	0 8	0 1	3
90	Barno, Amaré	DF		4/26/1999	R	Virginia Tech	Blythewood, S.C.	D6a-22	8	0	0	
93	Roy, Bravvion	DT		10/18/1996	3	Baylor	Spring, Texas	D6-20	12	3	0	8
94	Anderson, Henry	DE		8/3/1991	8	Stanford	Atlanta, Ga.	FA-22	10	0	0	1
95	Brown, Derrick	DT		4/15/1998	3	Auburn	Buford, Ga.	D1-20	16	16	0	0
97 98	Gross-Matos, Yetur Haynes Sr., Marquis	DE DE		2/26/1998 12/16/1993	3 5	Penn State Mississippi	Spotsylvania, Va. Jacksonville, Fla.	D2a-20 D4b-18	16 16	16 0	0	0
99	loannidis, Matt	DT		1/11/1994	7	Temple	Flemington, N.J.	FA-22 WAS	13	13	0	3
	,				•						-	-
Injured	l Reserve (7)				_				_	_	_	_
5	Gonzalez, Zane	K		5/7/1995	6	Arizona State South Carolina	Deer Park, Texas	FA-21	0	0 13	0	0
9	Horn, Jaycee Corral, Matt	CB QB		11/26/1999 1/31/1999	2 R	Mississippi	Alpharetta, Ga. Ventura, Calif	D1-21 D3-22	13 0	0	0	3 0
23	Thomas-Oliver, Stantley			6/4/1998	3	Florida International	Punta Gorda, Fla.	D7-20	3	0	0	2
26	Jackson, Donte	CB	5-10 180	11/8/1995	5	Louisiana State	Metairie, La.	D2-18	9	9	1	2 0
40	Smith, Brandon	LB	6-3 240	4/12/2001	R	Penn State	Louisa, Va.	D4-22	12	1	0	1
60	Elflein, Pat	C/G	6-3 305	7/6/1994	6	Ohio State	Pickerington, OH	FA-21	6	6	0	0
Practio	ce Squad (16)					•						
3	Cheek, Davis	QB	6-3 215	2/26/1999	R	Elon	Matthews, N.C.	FA-22	0	0	0	0
6	Norman, Josh	CB		12/15/1987		Coastal Carolina	Greenwood, South Carolina	FA-22	1	0	0	0
29	Robinson, Kenny	S		1/8/1999	3	West Virginia	Wilkinsburg, Pa.	FA-22	0	0	0	0
35 36	Heslop, Gavin Harper, Madre	CB CB		11/13/1997 10/13/1997	2	Stony Brook Southern Illinois	Yonkers, N.Y. Arlington, Texas	FA-22 FA-22	0	0	0	0
41	Brown, Spencer	RB		11/13/1998	1	Alabama-Birmingham	Warrior, Ala.	FA-22 FA-22	2	0	0	0
46	Mosby, Arron	LB		4/13/1999	Ř	Fresno State	Sanger, Calif.	FA-22	3	Õ	Ö	5
68	Tecklenburg, Sam	С	6-4 310	1/31/1997	2	Baylor	Plano, Texas	FA-22	0	0	0	1
71	Hoskins, Phil	DT		1/2/1997	2	Kentucky	Toledo, Ohio	FA-22	4	0	0	3 0
77 81	Brown, Deonte	G		1/15/1998	2	Alabama Ohio Stato	Decatur, Ala.	FA-22 FA-22	0	0	0	0
83	Saunders, C.J. Wright, Derek	WR		9/15/1996 8/13/1998	I R	Ohio State Utah State	Dublin, Ohio Sterling, Utah	FA-22 FA-22	0	0	1	0
85	Williams, Preston	WR		3/27/1997	4	Colorado State	Lovejoy, Ga.	FA-22	0	0	0	0
86	Thompson, Colin	TE	6-4 255	12/15/1993	3	Temple	Doylestown, Pa.	FA-22	0	0	0	0
91	Jones, Kobe	LB		5/10/1998	1	Mississippi State	Starkville, Miss.	FA-22	0	0	0	0
92	Williams, Raequan	DT	0-4 305	2/14/1997	2	Michigan State	Chicago, IL	FA-22	0	U	0	U

POSITIONAL ROSTER

NO.	NAME	POS.	HT.	WT.	AGE I	EXP. COLLEGE	HOMETOWN	HOW ACQ.
						RBACKS (4)		
3	Cheek, Davis (PS) Corral, Matt (IR)	QB QB	6-3 6-2	215 205	23 23	R Elon R Mississippi	Matthews, N.C. Ventura, Calif	FA-22 D3-22
11	Walker, PJ	QB	5-11	210	27	3 Temple	Elizabeth, N.J.	FA-20
14	Darnold, Sam	QB	6-3	225	25	5 Southern California	Capistrano Beach, CA	TR-21 NYJ
20	Blackshear, Raheem	RB	5-9	190	RUNNINU 24	G BACKS (4) R Virginia Tech	Philadelphia, PA	FA-22
30	Hubbard, Chuba	RB	6-1	210	23	2 Oklahoma State	Alberta, Canada	D4-21
33 41	Foreman, D'Onta	RB RB	6-0 6-0	235 220	26 24	5 Texas	Texas City, Texas	UFA-22 TEN
41	Brown, Spencer (PS)	KD	0-0	220		1 Alabama-Birmingham CEIVERS (9)	Warrior, Ala.	FA-22
2	Moore, DJ	WR	6-0	210	25	5 Maryland	Philadelphia, Pa.	D1-18
12	Smith, Shi	WR WR	5-10	190	24	2 South Carolina	Union, S.C.	D6b-21
15 17	Shenault Jr., Laviska Higgins, Rashard	WR	6-1 6-1	220 198	24 28	3 Colorado 7 Colorado State	DeSoto, Texas Dallas, Texas	TR-22 JAX UFA-22 CLE
18	Roberts, Andre	WR WR	5-11	195	34	13 The Citadel	Columbia, S.C.	FA-22 LAC
81 83	Saunders, C.J. (PS) Wright, Derek (PS)	WR WR	5-10 6-1	190 195	26 24	1 Ohio State R Utah State	Dublin, Ohio Sterling, Utah	FA-22 FA-22
85	Williams, Preston (PS)	WR	6-5	220	25	4 Colorado State	Lovejoy, Ga.	FA-22
88	Marshall Jr., Terrace	WR	6-2	200	22	2 Louisiana State	Bossier City, La.	D2-21
45	Ricci, Giovanni	TE	6-3	240	26	ENDS (5) 2 Western Michigan	Loveland, Ohio	FA-20
80	Thomas, Ian	TE	6-4	260	26	5 Indiana	Baltimore, Md.	D4a-18
82 84	Tremble, Tommy Sullivan, Stephen	TE TE	6-4 6-5	250 245	22 26	2 Notre Dame 1 Louisiana State	Peachtree Corners, Ga. Donaldsonville, La.	D3b-21 FA-20
86	Thompson, Colin (PS)	TE	6-4	255	29	3 Temple	Doylestown, Pa.	FA-22
					OFFENSI	VE LINE (12)		
56	Bozeman, Bradley	C/G C/G	6-5	325 305	28	5 Alabama	Roanoke, Ala.	UFA-22 BAL
60 63	Elflein, Pat (IR) Corbett, Austin	G G	6-3 6-4	305	28 27	6 Ohio State 5 Nevada	Pickerington, OH Sparks, Nev.	FA-21 UFA-22 LAR
64	Mays, Cade		6-6	325	23	R Tennessee	Knoxville, Tenn	D6b-22
68 70	Tecklenburg, Sam (PS) Christensen, Brady	G C T	6-4 6-6	310 300	25 26	2 Baylor 2 BYU	Plano, Texas Bountiful, Utah	FA-22 D3a-21
72	Moton, Taylor	T	6-5	325	28	6 Western Michigan	Okemos, Mich.	D2b-17
73 74	Jordan, Michael Coleman, Larnel	G T	6-6 6-6	315 307	24 24	4 Ohio State 2 Massachusetts	Canton, Mich. Malden, Mass.	WV-21 CIN FA-22
75	Erving, Cameron	Ţ	6-5	315	30	8 Florida State	Moultrie, Ga.	FA-21
77 79	Brown, Deonte (PS) Ekwonu, Ikem	G T	6-4 6-4	335 320	24 22	2 Alabama R North Carolina State	Decatur, Ala. Charlotte, N.C.	FA-22 D1-22
					LINEBA	CKERS (9)		
7	Thompson, Shaq	LB	6-0	230	28	8 Washington	Sacramento, Calif.	D1-15
40 46	Smith, Brandon (IR) Mosby, Arron (PS)	LB LB	6-3 6-2	240 245	21 23	R Penn State R Fresno State	Louisa, Va. Sanger, Calif.	D4-22 FA-22
49	Luvu, Frankie	LB	6-3	235	26	5 Washington State	Tafuna, American Samoa	FA-21
50 52	Wooten, Chandler Iviegbuniwe, Joel	LB LB	6-3 6-1	232 235	23 27	R Auburn 5 Western Kentucky	Acworth, GA Bowling Green, Ky.	FA-22 FA-22
55	Littleton, Cory	LB	6-3	225	29	7 Washington	Spring Valley, Calif.	FA-22 LV
57 91	Wilson, Damien Jones, Kobe (PS)	LB LB	6-1 6-3	245 255	29 24	8 Minnesota 1 Mississippi State	Gloster, Miss. Starkville, Miss.	FA-22 JAX FA-22
31	Jones, Nobe (1 o)				DEFENSIV	E BACKS (16)	otarivine, miss.	THEE
6	Norman, Josh (PS)	CB	6-0	195	35	11 Coastal Carolina	Greenwood, South Carolina	FA-22
8 21	Horn, Jaycee (IR) Chinn, Jeremy	CB S	6-1 6-3	200 220	23 24	2 South Carolina 3 Southern Illinois	Alpharetta, Ga. Fishers, Ind.	D1-21 D2b-20
23	Thomas-Oliver, Stantley (IR)	CB	6-0	190	24	3 Florida International	Punta Gorda, Fla.	D7-20
24	Henderson, CJ	CB S	6-1 5-11	205 200	24 27	3 Florida	Miami, Fla.	TR-21 JAX
25 26	Woods, Xavier Jackson, Donte (IR)	CB	5-10	180	27	6 Louisiana Tech 5 Louisiana State	West Monroe, La. Metairie, La.	UFA-22 MIN D2-18
27	Carrie, T.J.	CB CB	6-0 6-3	208 195	32 23	9 Ohio 2 Washington	Antioch, CA Long Beach, Calif.	FA '22 D5h-21
28 29	Taylor Jr., Keith Robinson, Kenny (PS)	S	6-2	200	23	3 West Virginia	Wilkinsburg, Pa.	FA-22
31	Burris, Juston	S S	6-0 5-10	210 200	29 26	7 North Carolina State 5 Temple	Raleigh, N.C.	UFA-20 CLE
34 35	Chandler, Sean Heslop, Gavin (PS)	CB	6-0	197	25	2 Stony Brook	Camden, N.J. Yonkers, N.Y.	FA-20 FA-22
36 38	Harper, Madre (PS)	CB DB	6-1 5-11	195 210	25 25	2 Southern Illinois 3 Mississinni	Arlington, Texas	FA-22
38 42	Hartsfield, Myles Franklin Jr., Sam	S	6-3	210	26	3 Mississippi 3 Temple	Sayreville, N.J. Crystal River, Fla.	FA-20 FA-20
					DEFENSI	VE LINE (11)		
53	Burns, Brian	DE	6-5	250	24	4 Florida State	Fort Lauderdale, Fla.	D1-19
71 78	Hoskins, Phil (PS) McCall, Marquan	DT DT	6-5 6-3	280 345	26 23	2 Kentucky R Kentucky	Toledo, Ohio Detroit, Mich.	FA-22 FA-22
90	Barno, Amaré	DE	6-6	245	23	R Virginia Tech	Blythewood, S.C.	D6a-22
92 93	Williams, Raequan (PS) Roy, Bravvion	DT DT	6-4 6-1	305 330	25 26	2 Michigan State 3 Baylor	Chicago, IL Spring, Texas	FA-22 D6-20
94	Anderson, Henry	DE	6-6	300	31	8 Stanford	Atlanta, Ga.	FA-22
95 97	Brown, Derrick Gross-Matos, Yetur	DT DF	6-5 6-5	320 265	24 24	3 Auburn 3 Penn State	Buford, Ga. Spotsylvania, Va.	D1-20 D2a-20
98	Haynes Sr., Marquis	DE	6-2	235	29	5 Mississippi	Jacksonville, Fla.	D4b-18
99	Ioannidis, Matt	DT	6-3	305	28	7 Temple	Flemington, N.J.	FA-22 WAS
	D'7 ' . F.H	V	5-11	190	SPECIA 27	ALISTS (4)	Mr D	
4 5	Piñeiro, Eddy Gonzalez, Zane (IR)	K K	6-0	200	27	4 Florida 6 Arizona State	Miami, FL Deer Park, Texas	FA-22 FA-21
10	Hekker, Johnny	P LS	6-5 6-2	225 235	32 36	11 Oregon State	Bothell, Wash	UFA-22 LAR
44	Jansen, JJ	Lδ	0-2	233	30	15 Notre Dame	Phoenix, Ariz.	TR-09 GB

HOW BUILT

VEAD	DRAFTEES (19)	FREE AGENTS (19)	COLLEGE FREE AGENTS (5)	TRADES/WAIVERS (5)	PRACTICE SQUAD (0)	SUP. DRAFT (0)
YEAR 2009	DRAFILLS (19)	FREE AGENTS (19)	(3)	LS JJ Jansen (TR-09 GB)	PRACTICE SQUAD (U)	SUF. DRAFT (U)
2015	LB Shaq Thompson (1)			F2 11 Jalizeli (IV-02 GD)		
2017	T Taylor Moton (2)					
2018	WR DJ Moore (1)					
2010	DE Marquis Haynes Sr. (4) TE lan Thomas (4)					
2019	DE Brian Burns (1)					
2020	DT Derrick Brown (1) DE Yetur Gross-Matos (2) S Jeremy Chinn (2b) DT Bravvion Roy (6)	S Juston Burris (UFA-20 CLE) S Sean Chandler (FA-20) TE Stephen Sullivan (FA-20) QB PJ Walker (FA-20)	(FA-20)			
2021	WR Terrace Marshall Jr. (2) T Brady Christensen (3) TE Tommy Tremble (3) RB Chuba Hubbard (4) CB Keith Taylor Jr. (5b) WR Shi Smith (6b)	T Cameron Erving (FA-21) LB Frankie Luvu (FA-21) LB Damien Wilson (FA-22 JAX)		QB Sam Darnold (TR-21 NYJ) CB CJ Henderson (TR-21 JAX) G Michael Jordan (WV-21 CIN)		
2022	T Ikem Ekwonu (1) DE Amaré Barno (6) G Cade Mays (6b)	DE Henry Anderson (FA-22) (C/6 Bradley Bozeman (UFA-22 BAL) CB T.J. Carrie (FA '22) G Austin Corbett (UFA-22 LAR) RB D'Onta Foreman (UFA-22 LAR) P Johnny Hekker (UFA-22 LAR) WR Rashard Higgins (UFA-22 CLE) DT Matt loannidis (FA-22 WAS) LB Joel lyiegbuniwe (FA-22) LB Cory Littleton (FA-22 LV) K Eddy Piñeiro (FA-22) WR Andre Roberts		WR Laviska Shenault Jr. (TR-22 JAX)		

TRANSACTIONS

DATE	POS.	NAME	TRANSACTION	DATE	POS.	NAME	TRANSACTION
2-Jan	CB	Jaycee Horn	Placed on injured reserve	22-Sep	RB	Raheem Blackshear	Signed
31-Dec	WR	Andre Roberts	Activated from injured reserve	21-Sep	DL	Frank Herron	Signed to practice squad
26-Dec	CB	Josh Norman	Signed to practice squad	20-Sep	DT	Bravvion Roy	Placed on Injured reserve
23-Dec	CB	Justin Layne	Placed on reserve/did not report	13-Sep	TE	Josh Babicz	Signed to practice squad
21-Dec	CB	Justin Layne	Claimed off waivers	13-Sep	K	Taylor Bertolet	Released from practice squad
20-Dec	WR	Andre Roberts	Designated to return from IR	9-Sep	K	Taylor Bertolet	Signed to practice squad
20-Dec	CB	Tae Hayes	Released from practice squad	9-Sep	TE	Josh Babicz	Released from practice squad
17-Dec	LB	Brandon Smith	Placed on injured reserve	6-Sep	DT	Daviyon Nixon	Signed to practice squad
13-Dec	DT CB	Daviyon Nixon	Waived Signed to practice squad	6-Sep	DE S	Drew Jordan	Released from practice squad
13-Dec 13-Dec	RB	Tae Hayes Mate McCrary	Released from practice squad	5-Sep 5-Sep	DT	Marquise Blair Daviyon Nixon	Practice squad Waived
10-Dec	DE	Henry Anderson	Activated off reserve/non-football illness	5-Sep	DE	Henry Anderson	Signed
10 000	52	710111 7 71114010011	list	5-Sep	DE	Ra'Shuan Henry	Released from practice squad
10-Dec	CB	Tae Hayes	Waived	5-Sep	WR	Preston Williams	Practice squad
6-Dec	CB	T.J. Carrie	Signed to active roster	2-Sep	S	Kenny Robinson	Released from practice squad
5-Dec	QB	Baker Mayfield	Waived	1-Sep	QB	Jacob Eason	Practice squad
22-Nov	LB	Arron Mosby	Signed to practice squad	1-Sep	QB	Sam Darnold	Injured reserve
22-Nov	QB	D'Eriq King	Released from practice squad	1-Sep	WR	C.J. Saunders	Practice squad
21-Nov	S	Kenny Robinson	Signed to practice squad	1-Sep	K	Eddy Piñeiro	Signed
19-Nov	S	Jeremy Chinn	Activated from injured reserve	31-Aug	S	Kenny Robinson	Practice squad
19-Nov	LB	Arron Mosby	Waived	31-Aug	WR	Derek Wright	Practice squad
19-Nov	LB CB	Joel lyiebuniwe	Signed to active roster	31-Aug	C C	Sam Tecklenburg	Practice squad
15-Nov 15-Nov	S	T.J. Carrie	Signed to practice squad	31-Aug 31-Aug	CB	Tae Hayes	Practice squad
13-Nov 14-Nov	CB	Kenny Robinson Donte Jackson	Released from practice squad Placed on injured reserve	31-Aug	CB	Tae Hayes Madre Harper	Practice squad Practice squad
14-Nov	QB	D'Eriq King	Signed to practice squad	31-Aug	LB	Arron Mosby	Practice squad
14-Nov	WR	Emeka Emezie	Released from practice squad	31-Aug	TE	Josh Babicz	Practice squad
8-Nov	S	Jeremy Chinn	Designated to return from IR	31-Aug	WR	Ra'Shaun Henry	Practice squad
7-Nov	DB	Gavin Heslop	Signed to practice squad	31-Aug	S	Juston Burris	Practice squad
7-Nov	LB	Kobe Jones	Signed to practice squad	31-Aug	DE	Drew Jordan	Practice squad
7-Nov	WR	Emeka Emezie	Signed to practice squad	31-Aug	RB	John Lovett	Practice squad
7-Nov	DE	Delontae Scott	Released from practice squad	31-Aug	DE	Austin Larkin	Practice squad
7-Nov	S	Marquise Blair	Released from practice squad	31-Aug	0L	Deonte Brown	Practice squad
7-Nov	QB	Jacob Eason	Released from practice squad	31-Aug	TE	Colin Thompson	Practice squad
7-Nov	QB	Sam Darnold	Activated from injured reserve	30-Aug	S	Kenny Robinson	Waived
1-Nov	RB	Nate McCrary	Signed to practice squad	30-Aug	WR	Derek Wright	Waived
1-Nov	LB	Joel lyiebuniwe	Signed to practice squad	30-Aug	WR	Brandon Zylstra	Terminated vested veteran
1-Nov	CB	Gavin Heslop	Released from practice squad	30-Aug	LB	Isaiah Graham-Mobley	Waived
1-Nov 27-Oct	RB RB	John Lovett	Released from practice squad Signed to practice squad	30-Aug	WR C	Keith Kirkwood	Terminated vested veteran Waived
27-0ct 27-0ct	LB	John Lovett Joel lyiebuniwe	Released from practice squad	30-Aug 30-Aug	DT	Sam Tecklenburg Frank Herron	Waived
24-0ct	DT	Phil Hoskins	Signed to practice squad	30-Aug	RB	Spencer Brown	Waived
24-0ct	T.	Larnel Coleman	Signed to active roster	30-Aug	CB	Kalon Barnes	Waived
24-0ct	CB	Tae Hayes	Signed to active roster	30-Aug	CB	Tae Hayes	Wavied
24-0ct	DE	Henry Anderson	Placed on reserve/non-football illness list		DE	Daryl Johnson	Wavied
21-0ct	DT	Bravvion Roy	Activated from injured reserve	30-Aug	WR	C.J. Saunders	Waived
21-0ct	С	Pat Elflein	Placed on injured reserve	30-Aug	CB	Madre Harper	Waived
21-0ct	DT	Phil Hoskins	Waived	30-Aug	0L	Dennis Daley	Traded to Tennessee with 2024
20-0ct	RB	Christian McCaffrey	Traded to San Francisco 49ers				seventh-round pick for fifth-round
20-0ct	DE	Frank Herron	Released from practice squad	00.4			pick
20-0ct	LB	Joel lyiebuniwe	Signed to practice squad	30-Aug	LB	Arron Mosby	Waived
19-0ct 19-0ct	QB DT	Sam Darnold Bravvion Roy	Designated to return from IR Designated to return from IR	30-Aug 30-Aug	TE WR	Josh Babicz Ra'Shaun Henry	Waived Waived
19-0ct	CB	Gavin Heslop	Singed to practice squad	30-Aug	K	Zane Gonzalez	Injured reserve
18-0ct	LB	Chandler Wooten	Signed to active roster	30-Aug	LB	Julian Stanford	Injured reserve
18-0ct	RB	John Lovett	Released from practice squad	30-Aug	LB	Josh Watson	Waived
18-0ct	DE	Austin Larkin	Released from practice squad	30-Aug	WR	Laviska Shenault Jr.	Acquired Via Trade
18-0ct	TE	Josh Babicz	Released from practice squad	30-Aug	S	Juston Burris	Terminated vested veteran
18-0ct	LB	Delontae Scott	Signed to practice squad	30-Aug	0L	Mike Horton	Waived
18-0ct	DE	Raequan Williams	Signed to practice squad	30-Aug	WR	Charleston Rambo	Waived
18-0ct	RB	Spencer Brown	Signed to practice squad	30-Aug	DE	Drew Jordan	Waived
17-0ct	WR	Robbie Anderson	Traded to Arizona for future draft	30-Aug	RB	John Lovett	Wavied
			compensation	30-Aug	DE	Austin Larkin	Waived
15-0ct	LB	Arron Mosby	Signed to active roster	30-Aug	OL TE	Deonte Brown	Waived
15-0ct	CB	Stantley Thomas-Oliver III		30-Aug	TE	Colin Thompson	Waived
11-0ct	LB	Julian Stanford	Terminated vested veteran	25-Aug	CB	Duke Dawson	Waived Waived
5-0ct	S S	Justin Burris	Signed to active squad	23-Aug	TE	Jared Scott	
5-0ct 5-0ct	S	Kenny Robinson Jeremy Chinn	Signed to practice squad Placed on Injured reserve	23-Aug 22-Aug	CB LB	Duke Dawson Khalan Tolson	Injured reserve Waived
28-Sep	LB	Arron Mosby	Signed to practice squad	22-Aug 22-Aug	T	Austen Pleasants	Waived
27-Sep	DT	Daviyon Nixon	Signed to active roster	20-Aug	LB	Shaq Thompson	Activated from Active/PUP list
26-Sep	LB	Arron Mosby	Waived	17-Aug	LB	Josh Watson	Signed

TRANSACTIONS

DATE	POS.	NAME	TRANSACTION	DATE	POS.	NAME	TRANSACTION
17-Aug	TE	Rvan Izzo	Waived	10-Jan	DE	Frank Herron	TRANSACTION Signed to reserve/future contract
16-Aug	DE	Jacob Tuioti-Mariner	Waived	10-Jan	CB	Madre Harper	Signed to reserve/future contract
14-Aug	CB	Chris Westry	Waived	10-Jan	RB	Spencer Brown	Signed to reserve/future contract
14-Aug	LB	Kamal Martin	Waived	8-Jan	TE	Stephen Sullivan	Signed to the active roster from the
14-Aug	TE	Nate Becker	Waived				practice squad
14-Aug	RB	Darius Bradwell	Waived	8-Jan	WR	C.J. Saunders	Elevated as standard elevation
14-Aug	Ţ	Wyatt Miller	Waived	8-Jan	RB	Reggie Bonnafon	Elevated as standard elevation
11-Aug	TE	Ryan Izzo	Signed	8-Jan	WR	Keith Kirkwood	Elevated as COVID-19 replacement
11-Aug 11-Aug	CB DE	Devin Jones Jacob Tuioti-Mariner	Waived Placed on reserve/injured list	8-Jan 8-Jan	DE CB	Frank Herron Madre Harper	Elevated as COVID-19 replacement Elevated as COVID-19 replacement
5-Aug	CB	Tae Hayes	Signed	8-Jan	K	Dominik Eberle	Signed to practice squad
4-Aug	LS	Thomas Fletcher	Waived	8-Jan	CB	Jalen Julius	Released from practice squad
2-Aug	WR	Andrew Parchment	Waived	7-Jan	CB	Jaycee Horn	Reverted to reserve/injured list
2-Aug	CB	Devin Jones	Signed	6-Jan	WR	Shi Smith	Placed on reserve/COVID-19 list
1-Aug	CB	Jaycee Horn	Activated from Active/PUP list	6-Jan	CB	Stephon Gilmore	Placed on reserve/COVID-19 list
29-Jul	CB	Duke Dawson	Signed	5-Jan	DE	Yetur Gross-Matos	Placed on reserve/COVID-19 list
27-Jul 27-Jul	CB CB	Rashaan Melvin	Retired	5-Jan 5-Jan	T WR	Cameron Erving Terrace Marshall Jr.	Placed on reserve/injured list
27-Jul 26-Jul	LB	Jaycee Horn Shaq Thompson	Placed on Active/PUP list Placed on Active/PUP list	5-Jan	DT	Jacob Tuioti-Mariner	Placed on reserve/injured list Signed
12-Jul	QB	Baker Mayfield	Acquired Via Trade	5-Jan	RB	Reggie Bonnafon	Activated from practice squad/
12-Jul	QB	Davis Cheek	Waived	o Jun	ND.	Noggie Donnaron	COVID-19
6-Jun	WR	Talolo Limu-Jones	Waived	5-Jan	QB	PJ Walker	Activated from reserve/COVID-19 list
6-Jun	WR	Keith Kirkwood	Signed	5-Jan	TE	Tommy Tremble	Activated from reserve/COVID-19 list
1-Jun	DE	Drew Jordan	Signed	5-Jan	LB	Haason Reddick	Activated from reserve/COVID-19 list
24-May	DE	Joe Jackson	Waived	5-Jan	CB	Jalen Julius	Signed to practice squad
16-May	TE	Jared Scott	Signed	4-Jan	QB	Jordan Ta'amu	Released from practice squad
16-May 16-May	T CB	Wyatt Miller Troy Pride Jr.	Signed Waived	4-Jan 4-Jan	G K	Patrick Omameh Blake Haubeil	Released from practice squad Released from practice squad
14-May	S	Drew Hartlaub	Waived	3-Jan	DE	Darryl Johnson	Activated from reserve/COVID-19 list
11-May	DE	Azur Kamara	Waived	3-Jan	C	Sam Tecklenburg	Activated from reserve/COVID-19 list
10-May	T	Ikem Ekwonu	Agreed to terms	3-Jan	Ċ	Matt Paradis	Activated from reserve/COVID-19 list
10-May	0L	Cade Mays	Agreed to terms	1-Jan	DE	Austin Larkin	Elevated as standard elevation
6-May	CB	Kalon Barnes	Agreed to terms	1-Jan	TE	Colin Thompson	Elevated as COVID-19 replacement
4-May	K	Lirim Hajrullahu	Released	1-Jan	TE	Stephen Sullivan	Elevated as COVID-19 replacement
3-May	DE	Amaré Barno	Signed	1-Jan	G	Mike Horton	Elevated as COVID-19 replacement
3-May 28-Apr	WR DE	Andre Roberts Brian Burns	Signed Fifth-vear option exercised	1-Jan 1-Jan	DB RB	Madre Harper Spencer Brown	Elevated as COVID-19 replacement Elevated as COVID-19 replacement
30-Apr	CB	Kalon Barnes	Drafted 242nd overall	1-Jan	LB	Shaq Thompson	Activated from reserve/COVID-19 list
30-Apr	0L	Cade Mays	Drafted 199th overall	1-Jan	DE	Marguis Haynes	Activated from reserve/COVID-19 list
30-Apr	DE	Amaré Barno	Drafted 189th overall	1-Jan	DE	Brian Burns	Activated from reserve/COVID-19 list
30-Apr	LB	Brandon Smith	Drafted 120th overall	31-Dec	CB	Jaycee Horn	Placed on reserve/COVID-19 list
29-Apr	QB	Matt Corral	Drafted 94th overall	31-Dec	TE	Tommy Tremble	Placed on reserve/COVID-19 list
28-Apr	T	Ikem Ekwonu	Drafted 6th overall	31-Dec	S	Kenny Robinson	Activated from reserve/COVID-19 list
4-Apr	CB S	Chris Westry Sean Chandler	Signed	31-Dec 30-Dec	WR DT	Brandon Zylstra Frank Herron	Activated from reserve/COVID-19 list
4-Apr 25-Mar	S	Juston Burris	Re-signed Re-signed	30-060	υī	FIGUR HEITOIT	Placed on practice squad/COVID-19 list
23-Mar	CB	Rashaan Melvin	Re-signed	30-Dec	RB	Reggie Bonnafon	Placed on practice squad/COVID-19
22-Mar	LB	Cory Littleton	Signed				list
19-Mar	CB	Donte Jackson	Re-signed	30-Dec	DE	Darryl Johnson	Placed on reserve/COVID-19 list
18-Mar	WR	DJ Moore	Signed four-year contract extension	30-Dec	S	Kenny Robinson	Placed on reserve/COVID-19 list
18-Mar	G/C	Bradley Bozeman	Signed unrestricted free agent	30-Dec	CB	Rashaan Melvin	Activated from reserve/COVID-19 list
18-Mar	G	Austin Corbett	Signed unrestricted free agent	30-Dec	DB	Tae Hayes	Signed to practice squad
17-Mar 17-Mar	S RB	Xavier Woods D'Onta Foreman	Signed unrestricted free agent Signed unrestricted free agent	30-Dec 29-Dec	QB QB	Jordan Ta'amu PJ Walker	Signed to practice squad Placed on reserve/COVID-19 list
17-Mar	WR	Rashard Higgins	Signed unrestricted free agent	29-Dec	LB	Haason Reddick	Placed on reserve/COVID-19 list
16-Mar	DE	Morgan Fox	Released	29-Dec	G	Dennis Daley	Activated from reserve/COVID-19 list
16-Mar	WR	Brandon Zylstra	Re-signed	29-Dec	С	Pat Elflein	Activated from reserve/COVID-19 list
15-Mar	DE	Marquis Haynes Sr.	Re-signed	29-Dec	K	Blake Haubeil	Signed to practice squad
15-Mar	S	Sean Chandler	Re-signed	29-Dec	DE	Austin Larkin	Placed on reserve/COVID-19 list
14-Mar	CB	A.J. Bouye	Released	28-Dec	C	Sam Tecklenburg	Placed on reserve/COVID-19 list
9-Mar	K	Zane Gonzalez	Re-signed Re-signed	28-Dec	S	Sam Franklin	Activated from reserve/COVID-19 list Activated from reserve/COVID-19 list
25-Feb 18-Feb	TE LB	lan Thomas Frankie Luvu	Re-signed	28-Dec 28-Dec	DE QB	Azur Kamara Matt Barklev	Released
11-Feb	DE	Joe Jackson	Signed to reserve/future contract	27-Dec	DT	Daviyon Nixon	Placed on reserve/COVID-19 list
10-Feb	LS	JJ Jansen	Re-signed	27-Dec	DT	Phil Hoskins	Placed on reserve/COVID-19 list
15-Jan	RB	Darius Bradwell	Signed to reserve/future contract	27-Dec	DE	Marquis Haynes	Placed on reserve/COVID-19 list
11-Jan	0L	Austen Pleasants	Signed to reserve/future contract	27-Dec	DE	Brian Burns	Placed on reserve/COVID-19 list
11-Jan	DE	Austin Larkin	Signed to reserve/future contract	27-Dec	LB	Shaq Thompson	Placed on reserve/COVID-19 list
10-Jan	QB	PJ Walker	Signed to one-year contract extension		QB	Matt Barkley	Activated from reserve/COVID-19 list
10-Jan 10-Jan	RB TE	Giovanni Ricci	Signed to one-year contract extension Signed to reserve/future contract	27-Dec 26-Dec	K C	Alex Kessman Matt Paradis	Released from practice squad Placed on reserve/COVID-19 list
10-Jan 10-Jan	WR	Colin Thompson C.J. Saunders	Signed to reserve/future contract	26-Dec 26-Dec	WR	Brandon Zylstra	Placed on reserve/COVID-19 list
10-Jan	WR	Aaron Parker	Signed to reserve/future contract	25-Dec	QB	Sam Darnold	Activated from reserve/injured list
10-Jan	0L	Aaron Monteiro	Signed to reserve/future contract	25-Dec	DT	Derrick Brown	Activated from reserve/COVID-19 list
10-Jan	0L	Mike Horton	Signed to reserve/future contract	25-Dec	CB	Rashaan Melvin	Placed on reserve/COVID-19 list
				25-Dec	DE	Frank Herron	Elevated as standard elevation

TRANSACTIONS

DATE	POS.	NAME	TRANSACTION	DATE	POS.	NAME	TRANSACTION
23-Dec	DE	Austin Larkin	Placed on practice squad/COVID-19	30-0ct	CB	Stephon Gilmore	Activated from PUP list
23-Dec	G	Dennis Daley	Placed on reserve/COVID-19 list	30-0ct	DE	Darryl Johnson	Placed on reserve/injured list
23-Dec	C	Pat Elflein	Placed on reserve/COVID-19 list	30-0ct	Р	Lachlan Edwards	Elevated to active roster via
22-Dec	K	Alex Kessman	Signed to practice squad	00.0	WD.	W 201 W 1	standard COVID elevation
22-Dec	K	Zane Gonzalez	Placed on reserve/injured list	30-0ct	WR	Keith Kirkwood	Elevated to active roster via
22-Dec	K	Liram Hajrullahu	Signed	20.0**	WD	Willia Casad	standard COVID elevation
22-Dec	LB S	Azur Kamara	Placed on reserve/COVID-19 list Placed on reserve/COVID-19 list	29-0ct	WR	Willie Snead	Signed to practice squad
22-Dec 21-Dec	S RB	Sam Franklin		29-0ct	DE DT	Frank Herron	Placed on practice squad/injured
21-Dec 21-Dec	DE	Jacques Patrick	Released	28-0ct 27-0ct	S	Daviyon Nixon	Placed on reserve/injured list
21-Dec 21-Dec	CB	Azur Kamara A.J. Bouye	Claimed off waivers	27-0ct 27-0ct	WR	Juston Burris Devin Smith	Designated to return from IR
18-Dec	DT	Derrick Brown	Placed on reserve/injured list Placed on reserve/COVID-19 list	27-0ct 27-0ct	DE	Austin Larkin	Signed to practice squad Signed to practice squad
18-Dec	CB	Stantley Thomas-Oliver	Activated from reserve/injured list	25-0ct	P	Rvan Winslow	Released
18-Dec	WR	Willie Snead	Elevated as standard elevation	25-0ct	K	Dominik Eberle	Released
18-Dec	RB	Reggie Bonnafon	Elevated as Standard elevation	25-0ct	P	Lachlan Edwards	Signed to practice squad
17-Dec	QB	Matt Barkley	Placed on reserve/COVID-19 list	25-0ct	G	John Miller	Placed on reserve/injured list
16-Dec	TE	Colin Thompson	Signed to practice squad	23-0ct	WR	Aaron Parker	Elevated to active roster via
16-Dec	LB	Josh Watson	Released	20 001	••••	riai on riai ito	standard COVID elevation
15-Dec	CB	Stantley Thomas-Oliver	Designated to return from IR	23-0ct	WR	Keith Kirkwood	Elevated to active roster via
15-Dec	QB	Sam Darnold	Designated to return from IR	20 001	••••	Holarrantood	standard COVID elevation
14-Dec	TE	Colin Thompson	Released	23-0ct	RB	Ameer Abdullah	Signed
14-Dec	RB	Christian McCaffrey	Placed on reserve/COVID-19 list	19-0ct	Р	Ryan Winslow	Signed to active roster
14-Dec	T	Trent Scott	Activated from reserve/COVID-19 list	19-0ct	WR	Brandon Zylstra	Placed on reserve/injured list
11-Dec	T	Cameron Erving	Activated from reserve/injured list	19-0ct	RB	Reggie Bonnafon	Signed to practice squad
11-Dec	LB	Frankie Luvu	Activated from reserve/COVID-19 list	16-0ct	RB	Christian McCaffrey	Placed on reserve/injured list
11-Dec	OL	Patrick Omameh	Elevated to active roster via standard	16-0ct	G	Deonte Brown	Placed on reserve/injured list
			COVID elevation	16-0ct	G	Michael Jordan	Signed to active roster
11-Dec	RB	Reggie Bonnafon	Elevated to active roster via standard	16-0ct	RB	Spencer Brown	Elevated to active roster via
		55	COVID elevation				standard COVID elevation
7-Dec	RB	Jacques Patrick	Signed to practice squad	16-0ct	Р	Ryan Winslow	Elevated to active roster via
7-Dec	WR	Matt Cole	Released				standard COVID elevation
7-Dec	DE	Darryl Johnson	Activated from reserve/injured list	14-0ct	S	Doug Middleton	Released
6-Dec	OL	Trent Scott	Placed on reserve/COVID-19 list	14-0ct	S	Sheldrick Redwine	Signed to practice squad
6-Dec	T	Cameron Erving	Designated to return from IR	14-0ct	P	Joseph Charlton	Placed on reserve/injured list
4-Dec	LB	Frankie Luvu	Placed on reserve/COVID-19 list	14-0ct	S	Kenny Robinson	Signed to active roster
30-Nov	CB	Donte Jackson	Placed on reserve/injured list	14-0ct	Р	Ryan Winslow	Signed to practice squad
30-Nov	0L	Deonte Brown	Activated from reserve/injured list	12-0ct	T	Austen Pleasants	Signed to practice squad
29-Nov	RB	Christian McCaffrey	Placed on reserve/injured list	11-0ct	RB	Rodney Smith	Released from practice squad
27-Nov	OL	Austen Pleasants	Elevated to active roster via standard	9-0ct	RB	Rodney Smith	Elevated to active roster via
			COVID elevation		_		standard COVID elevation
27-Nov	WR	Matt Cole	Elevated to active roster via standard	9-0ct	S	Kenny Robinson	Elevated to active roster via
			COVID elevation				standard COVID elevation
23-Nov	DT	Josh Avery	Released	6-0ct	CB	Stephon Gilmore	Acquired via trade (NE)
20-Nov	G	John Miller	Activated from reserve/injured list	4-0ct	G	Michael Jordan	Released
20-Nov	CB DT	Stantley Thomas-Oliver	Placed on reserve/injured list	4-0ct	LB	Kamal Martin	Signed to active roster
16-Nov	DI P	Josh Avery	Signed to practice squad Released	4-0ct	WR CB	Matt Cole	Signed to practice squad
16-Nov 13-Nov	WR	Joseph Charlton		4-0ct	RB	Jalen Julius	Released from practice squad Elevated to active roster via
13-Nov	S	Brandon Zylstra Juston Burris	Activated from reserve/injured list Activated from reserve/injured list	2-0ct	KD	Rodney Smith	standard COVID elevation
13-Nov	G	Mike Horton	Elevated to active roster via standard	2 Oct	S	Kenny Robinson	Elevated to active roster via
13-1101	u	WIRE HOLLOTT	COVID elevation	2-001	3	Kellily Kubilisuli	standard COVID elevation
12-Nov	QB	Sam Darnold	Placed on reserve/injured list	28-Sep	S	Juston Burris	Placed on reserve/injured list
12-Nov	LB	Josh Watson	Signed to practice squad	28-Sep	C	Sam Tecklenburg	Signed to active roster
12-Nov	QB	James Morgan	Released	28-Sep	CB	Madre Harper	Signed to active roster
11-Nov	QB	Cam Newton	Signed	27-Sep	CB	Jaycee Horn	Placed on reserve/injured list
11-Nov	DE	Damontre Moore	Signed to practice squad	27-Sep	CB	Rashaan Melvin	Signed to active roster
10-Nov	G	Deonte Brown	Placed on reserve/injured list	27-Sep	G	Mike Horton	Signed to practice squad
10-Nov	QB	Matt Barkleu	Signed	27-Sep	TE	Dan Arnold	Traded to Jacksonville (C.J.
10-Nov	G	Patrick Omameh	Signed to practice squad				Henderson & 2022 5th-round)
9-Nov	T	Aaron Monteiro	Signed to practice squad	27-Sep	CB	C.J. Henderson	Acquired via trade (JAX)
9-Nov	QB	Josh Love	Released	23-Sep	С	Sam Tecklenburg	Elevated to active roster via
8-Nov	С	Matt Paradis	Placed on reserve/injured list				standard COVID elevation
8-Nov	T	Cam Erving	Placed on reserve/injured list	23-Sep	CB	Rashaan Melvin	Elevated to active roster via
8-Nov	LB	Clay Johnston	Released	•			standard COVID elevation
8-Nov	RB	Royce Freeman	Released	21-Sep	G	Pat Elflein	Placed on reserve/injured list
8-Nov	P	Lachlan Edwards	Signed to active roster	21-Sep	CB	A.J. Bouye	Activated from commissioner's
8-Nov	WR	Aaron Parker	Placed on practice squad/injured				suspended list to active roster
6-Nov	RB	Christian McCaffrey	Activated from reserve/injured list	18-Sep	С	Sam Tecklenburg	Elevated to active roster via
6-Nov	DB	Myles Hartsfield	Activated from reserve/injured list				standard COVID elevation
6-Nov	P	Lachlan Edwards	Elevated to active roster via standard	18-Sep	CB	Rashaan Melvin	Elevated to active roster via
			COVID elevation				standard COVID elevation
6-Nov	WR	Willie Snead	Elevated to active roster via standard		CB	Rashaan Melvin	Signed to practice squad
			COVID elevation	17-Sep	CB	John Brannon	Released from practice squad
2-Nov	WR	Devin Smith	Released	15-Sep	G	John Miller	Activated from reserve/COVID-19
2-Nov	QB	Josh Love	Signed to practice squad				list

GAME-BY-GAME STARTERS

							2022 RI	EGULAR SEASON							
								OFFENSE							
DATE	OPPONENT	LT .	LG	C	RG	RT	TE	TE	WR	WR	WR	RB	RB	FB	Q8
9/11	Cleveland	Ikem Ekwon	Brady Christense	Pat Elflein	Austin Corbet	Taylor Moto	Ian Thoma		Robbie Anderson	DJ Moore	Shi Smith	Christian McCaffre			Baker Mayfiel
		<u>u</u>			t	n	s					у			d
9/18	at N.Y. Giants	Ikem Ekwon	Brady Christense	Pat Elflein	Austin Corbet	Taylor Moto	Ian Thoma		Robbie Anderson	DJ Moore	Shi Smith	Christian McCaffre	-	-	Baker Mayfiel
		<u>u</u>			t	n	s					у			d
9/25	New Orleans	Ikem Ekwon	Brady Christense	Pat Elflein	Austin Corbet	Taylor Moto	Ian Thoma	Giovanni Ricci	Robbie Anderson	DJ Moore	-	Christian McCaffre	-		Baker Mayfiel
		ш			t	n	s					у			d
10/2	Arizona	Ikem Ekwon	Brady Christense	Pat Elflein	Austin Corbet	Taylor Moto	Ian Thoma		Robbie Anderson	DJ Moore	Shi Smith	Christian McCaffre	-	-	Baker Mayfiel
		Щ	n		t	n	s					у			d
10/9	San Francisco	Ikem Ekwon	Brady Christense	Pat Elflein	Austin Corbet	Taylor Moto	Ian Thoma	Tommy Tremble	DJ Moore	-	-	Christian McCaffre	-	-	Baker Mayfiel
		ш			t	n	s	/ Giovanni Ricci				у			d
10/16	at L.A. Rams	Ikem Ekwon	Brady Christense	Pat Elflein	Austin Corbet	Taylor Moto	Ian Thoma	-	Robbie Anderson	DJ Moore	Shi Smith	Christian McCaffre	-	-	PJ Walker
		ц	n		t	n	s					у			
10/23	Tampa Bay	Ikem Ekwon	Brady Christense	Bradley Bozema	Austin Corbet	Taylor Moto	Ian Thoma	-	DJ Moore	Terrace Marshall Jr	-	Chuba Hubbard	Raheem Blackshea	-	PJ Walker
		ш	n	n	t	n	s						1		
10/30	at Atlanta	Ikem Ekwon	Brady Christense	Bradley Bozema	Austin Corbet	Taylor Moto	Ian Thoma	Tommy Tremble	DJ Moore	Terrace Marshall Jr	-	D'Onta Foreman	-	-	PJ Walker
		ш		п	t	n	s			-					
11/6	at Cincinnati	Ikem Ekwon	Brady Christense	Bradley Bozema		Taylor Moto	Ian Thoma	, ,	DJ Moore	-	-	D'Onta Foreman	-	-	PJ Walker
		<u>u</u>	n	п	t	n	s	/ Giovanni Ricci							
11/10	Atlanta	Ikem Ekwon	Brady Christense	Bradley Bozema	Austin Corbet	Taylor Moto	Ian Thoma	-	DJ Moore	Terrace Marshall Jr	Laviska Shenault Jr	D'Onta Foreman	-	-	PJ Walker
		<u>u</u>	n	п	t	n	s			-					
11/20	at Baltimore	Ikem Ekwon	Brady Christense	Bradley Bozema		Taylor Moto	Ian Thoma		DJ Moore/	Terrace Marshall Jr	Shi Smith	D'Onta Foreman	-	-	Baker Mayfiel
		ш		п	t	n	s		Laviska Shenault Jr						d
11/27	Denver		Brady Christense	,		,		-	DJ Moore	Terrace Marshall Jr	-	D'Onta Foreman	-	Cade May	Sam Darnold
		<u>u</u>		п	t	n	s			-				<u>s</u>	
12/11	at Seattle		Brady Christense	,		,,,,,,,,,,,,,,,,,,,,,,,,,,,,,,,,,,,,,,,		-	DJ Moore	Terrace Marshall Jr	-	D'Onta Foreman	-	Cade May	Sam Darnold
		ш		п	t	n	s			-				<u>s</u>	
12/18	Pittsburgh	Ikem Ekwon	Brady Christense	,		,		Tommy Tremble	DJ Moore	Terrace Marshall Jr	-	D'Onta Foreman		-	Sam Darnold
		ш		п	t	n	s			-					
12/24	Detroit	Ikem Ekwon	Brady Christense	,		,		-	DJ Moore	Terrace Marshall Jr	Laviska Shenault Jr	Chuba Hubbard	-	-	Sam Darnold
		ц	n	п	t	n	s								
1/1	at Tampa Bay		Brady Christense	,		,		-	DJ Moore	Shi Smith	Laviska Shenault Jr	D'Onta Foreman	-	-	Sam Darnold
		<u>u</u>		п	t	n	s								
1/8	at New Orleans		-			-				-	-	-	-		

						2022 REGULAR	SEASON						
						DEFENSE							
DATE	OPPONENT					SAM	MIKE	WILL					
9/11	Cleveland	Yetur Gross-Matos	Matt loannidis	Derrick Brown	Brian Burns	Shaq Thompson	Damien Wilson	Frankie Luvu	Donte Jackson	Jaycee Horn		Xavier Woods	Jeremy Chinn
9/18	at N.Y. Giants	Yetur Gross-Matos	Matt loannidis	Derrick Brown	Brian Burns	Shaq Thompson		Frankie Luvu	Donte Jackson	Jaycee Horn	Myles Hartsfield	Xavier Woods	Jeremy Chinn
9/25	New Orleans	Yetur Gross-Matos	Derrick Brown	Matt Ioannidis	Brian Burns	Shaq Thompson	Damien Wilson	Frankie Luvu	Donte Jackson	Jaycee Horn		Xavier Woods	Jeremy Chinn
10/2	Arizona	Yetur Gross-Matos	Derrick Brown	Matt Ioannidis	Brian Burns	Shaq Thompson	Damien Wilson	Frankie Luvu	Donte Jackson	Jaycee Horn		Xavier Woods	Jeremy Chinn
10/9	San Francisco	Yetur Gross-Matos	Derrick Brown	Matt Ioannidis	Brian Burns	Shaq Thompson	Damien Wilson	Cory Littleton	Donte Jackson	Jaycee Horn		Juston Burris	Myles Hartsfield
10/16	at L.A. Rams	Yetur Gross-Matos	Derrick Brown	Matt Ioannidis	Brian Burns	Shaq Thompson		Cory Littleton	Donte Jackson	CJ Henderson	Myles Hartsfield	Xavier Woods	Juston Burris
10/23	Tampa Bay	Yetur Gross-Matos	Derrick Brown	Bravvion Roy	Brian Burns	Shaq Thompson	Damien Wilson	Frankie Luvu	Donte Jackson	CJ Henderson	-	Xavier Woods	Myles Hartsfield
10/30	at Atlanta	Yetur Gross-Matos	Derrick Brown	Matt Ioannidis	Brian Burns	Shaq Thompson		Cory Littleton	Donte Jackson	Jaycee Horn	Myles Hartsfield	Xavier Woods	Juston Burris
11/6	at Cincinnati	Yetur Gross-Matos	Derrick Brown	Matt Ioannidis	Brian Burns	Shaq Thompson		Frankie Luvu	CJ Henderson	Jaycee Horn	Keith Taylor Jr.	Xavier Woods	Myles Hartsfield
11/10	Atlanta	Yetur Gross-Matos	Derrick Brown	Matt Ioannidis	Brian Burns	Shaq Thompson	Cory Littleton	Frankie Luvu	Donte Jackson	Jaycee Horn		Xavier Woods	Myles Hartsfield
11/20	at Baltimore	Yetur Gross-Matos	Derrick Brown	Bravvion Roy	Brian Burns	Cory Littleton	Shaq Thompson	Frankie Luvu	CJ Henderson	Jaycee Horn	-	Xavier Woods	Jeremy Chinn
11/27	Denver	Yetur Gross-Matos	Derrick Brown	Bravvion Roy	Brian Burns	-	Shaq Thompson	Frankie Luvu	CJ Henderson	Jaycee Horn	Sam Franklin Jr.	Xavier Woods	Jeremy Chinn
12/11	at Seattle	Yetur Gross-Matos	Derrick Brown	Matt Ioannidis	Brian Burns	Brandon Smith	Shaq Thompson	Frankie Luvu	CJ Henderson	Jaycee Horn	-	Myles Hartsfield	Jeremy Chinn
12/18	Pittsburgh	Yetur Gross-Matos	Derrick Brown	Matt loannidis	Brian Burns	Shaq Thompson		Frankie Luvu	CJ Henderson	Jaycee Horn	Myles Hartsfield	Xavier Woods	Jeremy Chinn
12/24	Detroit	Yetur Gross-Matos	Derrick Brown	Matt Ioannidis	Brian Burns	-	Shaq Thompson	Frankie Luvu	CJ Henderson	Jaycee Horn	Myles Hartsfield	Xavier Woods	Jeremy Chinn
1/1	at Tampa Bay	Yetur Gross-Matos	Derrick Brown	Matt Ioannidis	Brian Burns	-	Shaq Thompson	Frankie Luvu	CJ Henderson	Keith Taylor Jr.		Xavier Woods	Jeremy Chinn
1/8	at New Orleans			-		-		-		-	-	-	

Rookies <u>underlined</u>.

PLAYER PARTICIPATION

	CLE	@ NYG	NO	ARI	2022 R SF	EGULAR @ Lar	SEASON TB	CAROLIN @ ATL	A PANTH	ERS PLA	YER PARI @ BAL	ICIPATI Den	ON @ Sea	PIT	DET	@ TB	@ NO				
PLAYERS	9/11 P	9/18	9/25	10/2	10/9 P	10/16	10/23	10/30	11/6	11/10	11/20	11/27	12/11 P	12/18 P	12/24 P	1/1 P	1/8	GP	GS	DNP	IN
Henry Anderson Robbie Anderson	WR	WR	WR	WR	P	P WR	N -	NFI -	NFI -	NFI -	NFI -	NFI -	- P	- P	- P	- P	-	10	0 5	0	1 0
Josh Babicz Amaré Barno	N	PS N	PS N	PS N	<i>PS</i>	PS N	- D	- D	- P	- D	- P	- P	- D	- N	- N	N	-	0	0	0	0 8 0 2 0
Taylor Bertolet	PS	- "	-	-	- P	-	-	- P	-	- r	- r	- P	- r	- "	- /V	- /V	-	0	0	0	- ô
Raheem Blackshear	- P	- P	N	N P	P	P	RB	P	P	P	P	P	P	P	P	P	-	12	1	0	2
Bradley Bozeman Deonte Brown			PS	PS	PS		PS PS	PS PS	PS PS	PS PS	PS PS	PS PS	PS	C PS	PS PS	PS PS	-	16 0	10 0	0	0
Derrick Brown	PS DT	PS DT	PS DT	DT	PS DT	PS DT	PS DT	PS DT	DŤ	DŤ	DT	PS DT	DT	DŤ	DŤ	PS DT	-	16	16	Ŏ	0
Spencer Brown Brian Burns	DE	DE	DE	DE	DE	DE	DE	DE	DE	DE	DE	DE	DE	DE	DE	PS DE	-	16	0 16	0	0
Juston Burris	PS P	PS P	PS P	PS P	S	SS	P	SS P	N P	N	N P	N P	P	N	DNP	N P	-	5	3	1	6
Sean Chandler Davis Cheek	P	P	P	P	P	P	P	P	P	P	P	P	P	P	P	P	-	16 0	0	0	0
Jeremy Chinn	FS LT	FS LT	FS LG	FS LT	IR	IR	IR	IR LT	IR	IR	S	FS LT	FS LG	FS LT	FS LT	PS FS LT	-	10	10	0	0
Brady Christensen	LT	LT	LG	LT	LT	LT	LT	LT	LG	LG	LG	LT	LG	LT	LT	LT	-	16	16	0	0
Larnel Coleman Austin Corbett	RG	RG	RG	RG	RG	RG	RG	RG	RG	RG	RG	RG	RG	RG	RG	RG	-	16	16	0	0
Matt Corral	IR IR	IR	IR IR	IR	IR	IR	IR	IR IR	IR	IR	IR DNP	IR	IR	IR	IR	IR	-	0	0	0	0
Sam Darnold Duke Dawson Jr.	IK -	IR -	IK -	IR -	IR -	IR	IR -	IK -	Active	N	DINP -	QB	QB	QB PS	QB	QB	-	0	5	0	0 0
Ikem Ekwonu	LT	LŢ	LT	LT	LT	LŢ	LT	LT	LT	LT	LT	LT	LT	LT	LT	LT	-	16	16	Ö	
Pat Elflein	DNP	C	DND	DND	DND	DNP	IR	IR P	IR P	IR P	IR D	IR P	IR D	IR D	IR D	IR P	-	10	6	0	0
Cameron Erving D'Onta Foreman	DNP P	P	DNP P	DNP P	C DNP P	DNP P	IR DNP P	RB	RB	RB	RB	RB	RB	RB	P	RB	-	10 16	8	ŏ	ŏ
Sam Franklin Jr. Zane Gonzalez	P IR	P IR	P IR	P IR	P IR	P IR	P IR	P IR	P IR	P IR	P IR	SS IR	P IR	IR	P IR	IR	-	16 0	0	0	0 0
Isaiah Graham-Mobley	IR	-	-	-	-	-	-	-	-	-	-	-	-	-	-	-	-	0	0	0	10
Yetur Gross-Matos	DE	DE	DE	DE	DE	DE	DE	DE	DE	DE	DE	DE	DE	DE	DE	DE	-	16	16	0	0
Madre Harper Myles Hartsfield	<i>PS</i>	SS	<i>PS</i>	PS	SS	FS	PS FS	PS FS	PS FS	FS	N PS	PS N	PS FS	FS	FS	<i>PS</i>	-	0 14	0 10	0	0 2 0
Tae Hayes Marquis Haynes Sr.	PS P	PS	PS	PS	PS P	P	P	P	P	DNP	DNP	P	Active	PS P	- D	_ D	-	5 16	0	2	Ö
Inhnny Hekker	P	P	P	P	P	P	P	P	P	P	P	P	P	P	P	P	-	16	0	0	0 0 0 0
CJ Henderson	P	P	P	P	P	ĊB	ĊB	P	CB	P	ĊB	ĊB	CB	ĊB	ĊB	CB	-	16	0 9 0	Ö	Ö
Ra'Shaun Henry Frank Herron	-	-	- DC	- DC	PS	- DC	- DC	PS	-	PS	-	-	-	-	-	-	-	0	0	0	0
Rashard Higgins	DNP	DNP	<i>PS</i>	<i>PS</i>	N	<i>PS</i>	PS DNP	N	N	N	N	DNP	N	DNP	N	N	-	3	0	5	0 8 3 2 3 0 0
Jaycee Horn Phil Hoskins	CB	CB N	CB N	CB	CB	N P	N Active	CB PS	CB PS	CB PS	CB	CB PS	CB PS	CB PS	CB PS	N PS	-	13	13	0	3
Chuba Hubbard	P	P	P	P	P	P	RB	N	N	P	P	P	P	P	RB	P	-	14	0	0	2
Matt Ioannidis	DT	DT	DT	DT	DT	DT	N	DT	DT	DT	N	N	DT	DT	DT	DT	-	13	13	Ŏ	3
Joel lyiegbuniwe Donte Jackson	CB	CB	CB	CB	CB	CB	CB	CB	DNP	CB	IR.	IR	IR.	IR	IR.	IR.	-	9	9	1	10
JJ Jansen	P	P	P	P	P	P	P	P	P	P	<i>IR</i> P	P	P	P	<i>IR</i> P	IR P	-	16	0	Ō	Ö
Kobe Jones Michael Jordan	- P	- P	- P	- P	- Р	- P	- P	- P	- P	- P	- P	- P	<i>PS</i>	- P	- Р	- P	-	0 16	0	0	0
D'Eriq King	-	-	-	-	÷	-	Ė	-	-	Ė	PS	-	-	-	-	-	-	0	0	Ŏ	0
Austin Larkin Cory Littleton	PS P	PS P	PS P	<i>PS</i>	SAM	PS SAM	- P	SAM	- P	SAM	SAM	N	N	- P	- P	SAM	-	0 14	6	0	0 2 0 2 2 2
John Lovett	PS	PS	PS	PS	PS	PS	-	PS	-	-	-	-	-	-	-	-	-	0	0	0	0
Frankie Luvu	DNP	WILL	WILL	WILL	N	N P	WILL	P WR	WILL	WILL	WILL	WILL	WILL	WILL	WILL	WILL	-	14	13	0	2
Terrace Marshall Jr. Baker Mayfield	QB	QB	QB	QB	QB	N	N	DNP	P	DNP	QB	DNP C	-	WR	-	-	-	7	6	3	2
Cade Mays Christian McCaffrey	// RB	N RB	N RB	// RB	N RB	N RB	P	P	P	P	P	C	RG	Р	P	P	-	10	2	0	6
Marquan McCall	N	P	P	P	P	P	P	P	P	P	P	P	P	P	P	P	-	6 15	0	0	1
Nate McCrary	-	-	-	-	-	-	-	-		PS	-	-	-	-	-	WR	-	0	0	0	0
DJ Moore Arron Mosby	WR //	WR P	WR N	WR	WR PS	WR P	WR P	WR N	WR //	WR N	WR Active	WR PS	WR PS	WR PS	WR PS	PS	-	16 3	16 0	0	1 0 0 5 0 3 0 0 2 0
Taylor Moton	RT PS	RT	ŘŤ	RT	RT	RT	ŔŤ	RT	RT	ŘŤ	RT	RT	RT	RT	RT	PS RT	-	16	16	Ö	Ö
Daviyon Nixon Josh Norman	PS	PS	P -	P -	P -	N	P -	N.	P	P -	DNP	P -	N	-	-	- P	-	7	0	1	3
Eddy Piñeiro	P	P	P	Р	Р	P	P	Р	P	P	P	P	P	P	P	P	-	16	Ö	Ö	ő
Giovanni Ricci Andre Roberts	P	IR IR	TE IR	IR	TE IP		IR IR	IR	TE IP	IR	N IR	IR	IR	IP.	ID.	P	-	14	3	0	2
Kenny Robinson	-	-	-	-	IR PS	IR PS	PS	PS	IR PS	PS	-	PS	PS	IR PS	IR PS	PS	-	0	0	0	ŏ
Bravvion Roy	P PS	P PS	IR PS	IR PS	IR PS	IR PS	DT PS	P PS	P PS	P PS	DT PS	DT PS	P PS	P PS	P PS	P PS	-	12	3	0	0
C.J. Saunders Delontae Scott	-	-	-	-	-	-	-	-		-	-	-	-	-	-	_	-	Õ	Ō	Ö	0
Delontae Scott Laviska Shenault Jr.	N	N	P	P	N	N	P	P	P P	WR	WR	P	P	P	WR	WR	-	12	4	Ö	4
Brandon Smith Shi Smith	WR	// WR	P	WR	P	WR	P	P	P	P	WR	P	WILL	<i>IR</i> P	<i>IR</i> P	/R WR	-	16	6	0	1 0
Julian Stanford	IR	IR	İR	IR	İR	-	-	-	1				-	-		-	-	0	0	Ŏ	0 0 3 0
Stephen Sullivan Keith Taylor Jr.	N P	P	P	P	N P	P	P	P	CB	P	P	P	P	P	P	CB	1	13	0	0	3 n
Sam Tecklenburg	<i>PS</i>	PS	PS	PS	PS	PS	PS	PS	PS	PS	PS	PS	PS	PS	PS	N	-	0	ō	Ő	11
Stantley Thomas-Oliver Ian Thomas	P TE	P TE	P TE	N TE	N TE	IR TE	IR TE	IR TE	IR TE	IR TE	IR TE	IR TE	IR TE	IR TE	IR TE	IR TE	-	3 16	0 16	0	2
Colin Thompson	PS	PS	PS	PS	PS	PS	PS	PS	PS	PS	PS	PS	PS	l PS	P.S	PS SAM	-	0	0	0	10
Shaq Thompson	SAM	SAM	SAM	SAM	SAM	SAM	SAM	SAM	SAM	SAM	SAM	SAM	SAM	SAM	SAM	SAM	-	16	16	0	Ŏ
Tommy Tremble PJ Walker	DNP	DNP	DNP	DNP	TE P	QB	QB	TE QB	TE QB	QB	N P	N P	DNP	DNP	DNP	DNP		16 6	5	8	0 0 0 2
Preston Williams	-	-	-	-	Ė	-	-	-	-	-	PS	-	-	-	-	-	-	0	Ō	Ŏ	0
Raequan Williams Damien Wilson	MIKE	- P	MIKE	MIKE	MIKE	- P	MIKE	- P	- P	- P	<i>PS</i>	- P	- P	- P	- P	- P	-	0 16	5	0	0
Xavier Woods	SS	SS	SS	SS	N	SS	SS	SS	SS	SS	SS	SS	N	SS	SS	SS	-	14	14	0	2
Chandler Wooten	PS PS	- PS	- PS	- PS	- DNP	PS	PS PS	P PS	P PS	P PS	P PS	P PS	P PS	P PS	P	P PS	-	9	0	0	0
Derek Wright Brandon Zylstra	-	-	-	-	-	-	-	-	-	-	-	-	-	-	PS	-	-	0	0	0	0
CAPS/Bold = Starter, DNP = Did no	t play, P =	Played, INA	= Inacti	re, IR = Ir	jured Res	erve, - = N	ot with tea	m													

2022 TEAM STATS

	/ON 6, LOST 10			MATT	RHULE (5.0	AMES) / ST	VE WILKS (11	RUSHING	NO.	YDS	AVG	LONG	
12 1 2 2 2 2 3 3 4 5 5					MIDEL (5	IAMES// STI			191	846	4.4		
18	/11	24.20		Clauslas									
The color of the									85		4.6		
22 1, 15-26		22 14					70,043						
1 15-72 San Francisco 72-221 D. Moore 10 S3 S3 S1 S1 S1 S1 S1 S1					ealls			S. Darnold					
Second Color									8				
3 W 21-3										53			
1													
1													
10 W 25-15								P. Walker					
1	Jb L				nnati								
11 W 30-24 Section													
11 W 30-24					lliore			OPPONENTS	456	1,942	4.3	52	
1				Denver et Ceett	la.			RECEIVING	TΔR	NO	YNS	AVG LONG	
20 1 24-30 1 24-30 1 24-30 1 24-30 26-20													
1	10 L				gii								
Sample					o Day								
To BUNNS	JI L				іа вау		09,296		40	22	296	13.5 38	
Name		2	022 TEAM	STATISTICS					31	26	264		
Table						CA							
Rushing Plassing 199 118 78 Andreson 27 13 206 15.8 75													
Peasure						10	9 118		27	13	206	15.8 75t	
Penally	Passing								16	14	171	12.2 45	
Third Down-Made/Art									12	10	93		
Third Down-Efficiency													
Fourth Down-Made/Att	Third Do	wn Efficiency							9				
A LET Flants Sport	Fourth D	own-Made/Att				12/2	1 8/17						
MALET MARIS	Fourth D	own Efficiency				57.1	6 47.1%						
May, Per Game Total Plays Ang, Per Play VARDS RUSHING Ang, Per Play VARDS RUSHING Ang, Per Game 127.4	AL NET YARDS								416	262			
Total Plays	Avg. Per	Game				312	7 353.1						
Ang. Per Play Ang. Per Play Ang. Per Play Ang. Per Game 2.039 1.442 2.1 Henderson 3 4.9 1.53 3.1 1.74 1.74 1.74 1.74 1.74 1.74 1.74 1.	Total Pla	iys									-,		
VARDS RUSHING	Avg. Per					5	4 5.4						
March Challes March Ma	YARDS RUSHING												
TOTAL NUMBERS 44,2	Avg. Per	Game											
VARDS PASSINE													
Avg. Per Game	Avg. Per	Rush				4	6 4.3						
TEM 10 189 18 54 18 18 18 54 18 18 18 54 18 18 18 54 18 18 18 54 18 18 18 18 18 18 18 1						2,96	4 3,707						
Subservirsing Such Competions	Avg. Per	Game											
Attempts/Completions Pct. of Completion Pct. of Completion Pct. of Completion Pct. of Completion Pct. of Completion Pct. of Completion Hal Intercepted Hal Int	Sacked/	Yards Lost											
Pet. of Completion Had Inferepted								OPPONENTS	11	111	10.1	41t	
Pet of Completion Had intercepted 59.3% 66.3% S. Damold 4 2 0 2 1 1 1 1 1 1 1 1 1	Attempts	s/Completions						FUMBLES	FUM	LST	FF	REC	
Had Intercepted 11	Pct. of Co	ompletion				59.3	66.3%					2	
MET PUNTING Average MET PUNTING Average MET PUNTING Average MET PUNTING Average MET PUNTING Average MET PUNTING Average MET PUNTING Average MET PUNTING Average MET PUNTING Average MET PUNTING Average MET PUNTING AVERAGE MET PUNTI	Had Inter	rcepted				1	1 10		4	1	0		
Met Punting Average						75/48	6 73/46.0		2	1	0	0	
NT RETURNAVING. 33/6.5 2 7/8.6 R. Blackshear 10/18.9 11/10.1 Tremble 1 1 0 0 0 RECEPTION RETURNAVING. 10/18.9 11/10.1 Tremble 1 1 0 0 0 0 0 0 0 0 0 0 0 0 0 0 0 0 0		ing Average								1			
SAUF REDEPTION RETURNAYNG. 1074.8 11/01 8 11/101 8 11/101 8 11/101 1 11/101 0 0 0 0 0 0 0 0 0	NT RETURN/AVG.					33/6	5 27/8.6			1	0	0	
TREPETION RETURNAVE. 10/18.9 11/10.1 1 0 0 0 0 0 0 0 0									1	1	0	0	
NAMITES/ARDS 102/442 103/851	ERCEPTION RETURN/A	AVG.							1	1	0	0	
MBLESPARLIUST S. S. Millium S. S. S. Millium S. S. Millium S. S. Millium S. S. S. Millium S. S. Millium S. S. S. Millium S. S. Millium S. S. S. S. S. S. S. S. S. S. S. S. S.						102/84	2 103/851						
PRINCHING Passing	MBLES/BALL LOST					26	8 15/6		2				
Passing Returns						3	5 43				ō		
Passing Pass	Rushing					1	6 17		Ō	ō		1	
Returns Return	Passing					1	6 24					•	
RAPONINCATTEMPTS 1. DI GADASATTEMPTS 1. DI GADASA	Returns						3 2					i	
POINT CONVERSIONANT.	RA POINTS/ATTEMPTS	;				29/3	1 35/39					i	
DADALSATTEMPTS 1	POINT CONVERSION	/ATT.				1.	4 1/4				ñ		
TIME OF POSSESSION Z8-11 31-49 S. Thompson 1 0 0 0 1								N. Faylor St.					
REENTRESPORTIONS 11 02 03 04 07 PIS M 47 107 56 127 0 337 POPENITS 34 119 70 141 3 367 POPENITS 35 119 70 141 3 367 POPENITS 36 127 0 337 POPENITS 36 127 0 337 POPENITS 37 3,357 POPENITS 38 1 19 70 141 3 367 PUNITING NO. YOS AVG NET TS IN LC NO. Y	. TIME OF POSSESSIO	IN				28:1	1 31:49			0		1	
Model	DE BA DEDIUDO	N1	02	U3	n	4	2TQ TI		26	8	0	16	
OBLENTS 34 119 70 141 3 367 FLS DUITING NO. YOS AVC NET B IN LG RING 10 NU PA KEF FE 201 S PIS 1. Helker 75 3,644 48.6 43.9 6 35 68 bloore 7 0 7 0 0 00 00 0 229/31 3724 0 0 12 12 12 14 8 43.9 8 35 68 brown 7 0 7 0 0 0 0 0 12 22 14 48.6 43.9 8 23 61 70 70 70 0 0 0 0 12 12 14 0 0 0 0 0 0 0 0 0 0 0 0 0 0 0 0	M												
Registration Regi	ONENTS			70									
neiro 0 0 0 0 29/31 2/24 0 0 125 TEAM 75 3.44 48.6 43.9 6 35 68 bore 7 0 7 0 0/0 0/0 0/0 0 42 20 67 POPONENTS 73 3.57 46.0 40.9 8 23 67 POPONENTS 73 3.0 40.4 40.9 8 23 67 POPONENTS 73 3.0 40.4 40.9 8 23 67 POPONENTS 73 3.0 40.4 40.9 8 23 67 POPONENTS 73 20.0 40.9 8 23 67 POPONENTS 73 20.0 40.9 8 23 67 POPONENTS 73 20.0 40.9 8 23 67 POPONENTS 73 20.0 40.9 8 23 67 POPONENTS 73 20.0 40.9 8 23 67 POPONENTS 73 20.0 40.9 8 23 67 POPONENTS 73 20.0 40.9 8 23 67 POPONENTS 73 20.0 40.9 8 23 67 POPONENTS 73 20.0 40.9 8 23 67 POPONENTS 73 20.0 40.9 8 23 67 POPONENTS 73 20.0 40.9 8 23 67 POPONENTS 73 20.0 40.9 8 23 67 POPONENTS 73 20.0 40.9 8 23 67 POPONENTS 73 20.0 40.9 8 23 67 POPONENTS 73 20.0 40.9 8 23 67 POPONENTS 73 20.0 40.9 8 23 67 POPONENTS 73			713			-							
Deprice 7		ID KŲ	P/A			ZPT	PIS						
Public Returns 5 5 0 0 0 0 0 0 1 0 32				- 23/31									
Backshear 3 3 0 0 00 0 0 0 0				0/0			42		13 3	,აი/ 46.0	40.9	8 23	ti/
Backstear					0/0			PUNT RETURNS	RET	FC	YDS	AVG LONG	
Recurring S	oreman								23		143	6.2 22	
emble 3 0 3 0 0 0 0 0 0 0 18 A Roberts 3 4 16 5 3 10 out of the property of th	oreman lackshear								6	0	55	9.2 21	
armold 2 2 0 0 0 00 00 0 12	oreman lackshear lcCaffrey	3 0							3	4			
ubbard 2 2 0 0 00 00 0 12 mith 2 1 1 0 00 00 0 0 12 mith 2 1 1 0 00 00 0 0 12 mith 2 1 1 0 00 00 0 0 12 mith 2 1 1 0 00 00 0 0 12 mith 2 1 1 0 0 1 00 00 0 0 12 mith 2 1 1 0 0 1 00 00 0 0 6 MINISTRUBUS 27 26 231 8.6 27 MINISTRUBUS NO. YOS AVE LONG laynes Sr. 1 0 0 1 00 00 0 0 6 8. Bleckshear 18 495 27.5 66 ackson 1 0 0 1 00 00 0 0 6 6. R. Bleckshear 18 495 27.5 66 ackson 1 0 0 1 00 00 0 0 6 6. R. Bleckshear 18 495 27.5 66 ackson 1 0 0 1 00 00 0 0 6 6. R. Bleckshear 18 495 27.5 66 ackson 1 0 0 1 00 00 0 0 6 6. R. Bleckshear 18 495 27.5 66 ackson 1 0 0 1 0 0 00 0 0 0 6 6. R. Bleckshear 18 495 27.5 66 ackson 1 0 0 1 0 0 00 0 0 6 6. R. Bleckshear 18 495 27.5 66 ackson 1 0 0 1 0 0 00 0 0 6 6. R. Bleckshear 18 495 27.5 66 ackson 1 0 0 1 0 0 00 0 0 0 6 6. R. Bleckshear 18 495 27.5 66 ackson 1 0 0 1 0 0 00 0 0 0 6 6. R. Bleckshear 18 495 27.5 66 ackson 1 0 0 1 0 0 00 0 0 0 6 6. R. Bleckshear 18 495 27.5 66 ackson 1 0 0 1 0 0 00 0 0 0 6 6. R. Bleckshear 18 495 27.5 66 ackson 1 0 0 1 0 0 0 0 0 0 0 0 6 6. R. Bleckshear 18 495 27.5 66 ackson 1 0 0 1 0 0 0 0 0 0 0 0 6 6. R. Bleckshear 18 495 27.5 66 ackson 1 0 0 0 1 0 0 0 0 0 0 0 6 6. R. Bleckshear 18 495 27.5 66 ackson 1 0 0 0 0 0 0 0 0 0 6 6. R. Bleckshear 18 495 27.5 66 ackson 1 0 0 0 0 0 0 0 0 0 6 6. R. Bleckshear 18 495 27.5 66 ackson 1 0 0 0 0 0 0 0 0 0 6 6. R. Bleckshear 18 495 27.5 66 ackson 1 0 0 0 0 0 0 0 0 0 6 6. R. Bleckshear 18 495 27.5 66 ackson 1 0 0 0 0 0 0 0 0 0 6 6. R. Bleckshear 18 495 27.5 66 ackson 1 0 0 0 0 0 0 0 0 0 0 6 6. R. Bleckshear 18 495 27.5 66 ackson 1 0 0 0 0 0 0 0 0 0 0 6 6. R. Bleckshear 18 495 27.5 66 ackson 1 0 0 0 0 0 0 0 0 0 0 0 6 6. R. Bleckshear 18 495 27.5 66 ackson 1 0 0 0 0 0 0 0 0 0 0 0 0 0 0 0 0 0 0	oreman lackshear lcCaffrey remble										0		
penaultr. 2 1 1 0 00 00 0 0 12 0PPONENTS 27 26 231 8.5 27 midstyn 20 2 0 00 00 00 0 12 0PPONENTS 27 26 231 8.5 27 midstyn 20 2 0 00 00 00 0 0 12 0PPONENTS 27 26 231 8.5 27 midstyn 20 2 0 00 00 00 0 0 10 0 0 0 0 0 0 0 0	oreman lackshear lcCaffrey emble arnold								33	13			
Hilling Herberg May 1 0 1 0 0 0 0 0 0 0 0 0 0 0 0 0 0 0 0	oreman lackshear lcCaffrey emble arnold ubbard	2 2	Ö			0			27	26	231	8.6 27	
laymes Sr. 1 0 0 1 0/0 0/0 0 0 6 R. Bleckshear 18 495 27.5 66 skebson 1 0 0 1 0/0 0/0 0 0 6 C. Hubband 5 5 104 20.8 36 nru 1 0 0 1 0/0 0/0 0 0 6 C. Hubband 5 5 104 20.8 36 nru 1 1 0 0 1 0/0 0/0 0 0 6 C. Hubband 5 5 104 20.8 36 skebson 1 1 0 0 0/0 0/0 0 0 6 C. Hubband 5 5 104 20.8 36 skebson 1 1 0 0 0/0 0/0 0 0 6 C. Hubband 5 1 1 1 0 0 0/0 0/0 0 0 6 C. Shenault Jr. 3 82 27.3 36 Reshall Jr. 1 0 1 0 0/0 0/0 0 0 6 C. Shenault Jr. 3 82 27.3 36 Reshall Jr. 1 1 0 0/0 0/0 0/0 0 0 6 C. Shenault Jr. 1 8 8.0 8 Reshall Jr. 1 1 0 0/0 0/0 0/0 0 0 6 Reshall Jr. 1 1 8 8.0 8 Reshall Jr. 1 1 1 8 8.0 8 Reshall Jr. 1 1 8 8.0 8 Reshall Jr. 1 1 8 8.0 8 Reshall Jr. 1 1 8 8.0 8 Reshall Jr. 1 8 Reshall	oreman lackshear lcCaffrey emble arnold ubbard nenault Jr.	2 2 2 2	0		0/0								
skston 1 0 0 1 0/0 0/0 0 0 0 6 C. Hubbard 5 104 20.8 36 wu 1 0 0 1 0/0 0/0 0 0 6 C. Hubbard 5 104 20.8 36 wu 1 1 0 0 1 0/0 0/0 0 0 6 C. Hubbard 5 104 20.8 36 wu 1 1 0 0 1 0/0 0/0 0 0 6 C. Hubbard 5 2 2/3 36 17.5 18 syfield 1 1 0 0 0/0 0/0 0 0 6 C. T. Tremble 1 8 8.0 8 8 0/0 0 0 0 0 0 0 0 0 0 0 0 0 0 0 0	oreman lackshear cCaffrey emble arnold ubbard enault Jr. mith	2 2 2 1 2 0	0 1 2	0 0/0		- 0						LONG	
Assistabil Jr. 1 0 0 1 0 0 0 0 0 0 0 6 L. Shenault Jr. 2 3 82 27.3 36 asshall Jr. 1 0 1 0 0 00 0 0 0 0 6 L. Shenault Jr. 2 3 5 17.5 18 asshall Jr. 1 0 0 0 0 0 0 0 0 0 6 A. Roberts 2 3 35 17.5 18 asshall Jr. 1 0 0 0 0 0 0 0 0 0 6 A. Roberts 2 3 35 17.5 18 asshall Jr. 1 0 0 0 0 0 0 0 0 0 6 A. Roberts 1 8 8 0 8 8 A. Shenault Jr. 2 4 2 35.79 24/31 1 0 357 5. Sullivan 1 5 5 0 5 0	oreman lackshear cCaffrey emble armold ubbard nenault Jr. mith nderson	2 2 2 1 2 0 1 0	0 1 2	0 0/0 0 0/0	0/0			R. Blackshear	18				
arshall Jr. 1 0 1 0 000 000 0 0 0 6 A Roberts 2 35 17.5 18 syfield 1 1 0 0 000 00 0 0 6 A Roberts 2 35 17.5 18 syfield 1 1 0 0 000 00 0 0 6 T. Tremble 1 8 8.0 8 8 0 8 8 0 5 5 16 16 3 2931 32734 1 0 337 S. Sullivan 1 5 5.0 5 5 00KENTS 43 17 24 2 35/39 24/31 1 0 367 TEAM 30 729 24.3 66 00 5 5 00KENTS 43 17 24 2 35/39 24/31 1 0 367 TEAM 30 729 24.3 66 00 5 00KENTS 43 17 24 2 35/39 24/31 1 0 367 TEAM 30 729 24.3 66 00 5 00KENTS 43 17 24 2 35/39 24/31 1 0 367 TEAM 30 729 24.3 66 00 5 00KENTS 43 17 24 2 35/39 24/31 1 0 367 TEAM 30 729 24.3 66 00 5 00KENTS 43 17 24 2 35/39 24/31 1 0 367 TEAM 30 729 24.3 66 00 5 00KENTS 43 17 24 2 35/39 24/31 1 0 367 TEAM 30 729 24.3 66 00 5 00KENTS 43 17 24 2 35/39 24/31 1 0 367 TEAM 30 729 24.3 66 00 5 00KENTS 43 17 24 2 35/39 24/31 1 0 367 TEAM 30 729 24.3 66 00 5 00KENTS 43 17 24 2 35/39 24/31 1 0 367 TEAM 30 729 24.3 66 00 5 00KENTS 43 17 24 2 35/39 24/31 1 0 367 TEAM 30 729 24.3 66 00 5 00KENTS 43 17 24 2 35/39 24/31 1 0 367 TEAM 30 729 24.3 66 00 5 00KENTS 43 17 24 2 35/39 24/31 1 0 367 TEAM 30 729 24/31 1 0 3	oreman lackshear icCaffrey emble arnold ubbard ubbard henault Jr. mith nderson laynes Sr.	2 2 2 1 2 0 1 0 1 0	0 1 2 1 0	0 0/0 0 0/0 1 0/0	0/0	0	- 0					36	
sylled 1 1 0 0 0/0 0/0 0 0 6 T. Tremble 1 8 8.0 8 M 35 16 16 3 29/31 32/34 1 0 337 NNENTS 43 17 24 2 35/39 24/31 1 0 337 TEAM 30 729 24.3 66 Conv.D. Foreman J. C. McCaffrey O. TM 1-4, 0PP 1-4 Incher: (34C) (31G, 32C, 38C) (45C, 48C, 34C) (45(1), 41/1, 43C, 37C, 34C) (42C) (-) (37C, 42C, 42C) (44C) (-) (-) (44C) (-) (-) (44C) (-) (-) (-) (-) (-) (-) (-) (-) (-) (-	oreman lackshear locCaffrey locCaffrey location	2 2 2 1 2 0 1 0 1 0	0 1 2 1 0	0 0/0 0 0/0 1 0/0 1 0/0	0/0 0/0 0/0	0	0 6						
M	oreman lackshear lackshear lacCaffrey remble arnold ubbard henault Jr. mith nderson laynes Sr. ackson	2 2 2 1 2 0 1 0 1 0 1 0	0 1 2 1 0 0	0 0/0 0 0/0 1 0/0 1 0/0 1 0/0	0/0 0/0 0/0 0/0	0 0 0	0 6	L. Shenault Jr.	3	82	27.3	36	
ONENTS 43 17 24 2 35/39 24/31 1 0 357 TEAM 30 729 24.3 66 L Conve. D. Foreman J. C. McGriffrey O. TM 1-4, OPP 1-4 30 728 24.3 50 Incidence (34G) (31G, 32G, 38G) (45G, 48G, 34G) (54G) (41WL, 43G, 37G, 34G) (42G) (-) (37G, 42G, 42G, 42G, 44G, 37G, 34G) (42G) (-) (37G, 42G, 44G, 44G, 44G, 37G, 34G) (42G, 44G, 34G, 34G, 44G, 44G, 34G, 44G, 4	oreman lackshear locCaffrey remble arnold lubbard henault Jr. mith nderson laynes Sr. ackson uvu	2 2 2 1 2 0 1 0 1 0 1 0 1 0 1 0	0 1 2 1 0 0 0	0 0/0 0 0/0 1 0/0 1 0/0 1 0/0 0 0/0	0/0 0/0 0/0 0/0 0/0	0 0 0	0 6 0 6	L. Shenault Jr. A. Roberts	3 2	82 35	27.3 17.5	36 18	
Conve. D. Foreman 1, C. McCaffrey 0, TM 1-4, OPP 1-4 OPPONENTS 33 738 22.4 50 minetro: (346) (316, 326, 386) (456, 486, 346) (456, 486, 346) (426) (-) (376, 426, 12.4) FIELD GOLLS 1-19 20-29 30-38 49-49 U) (-) (466, 496, 406, 376) (326) (426, 266, 366) (476, 326, 326) (296, 326, 526) (376, 406, 266) E. Pinietro 0/0 2/2 15/17 12/13 1/13 1/13 1/13 1/13 1/13 1/13 1/13	oreman lackshear lackshear lackshear lackaffrey emble arnold ubbard henault Jr. mith nderson laynes Sr. ackson uvu larshall Jr. layfield	2 2 2 2 2 1 2 0 1 0 1 0 1 0 1 0 1 1 0 1 1 1	0 1 2 1 0 0 0 1	0 0/0 0 0/0 1 0/0 1 0/0 1 0/0 0 0/0 0 0/0	0/0 0/0 0/0 0/0 0/0 0/0	0 0 0 0	D 6 D 6 D 6	L. Shenault Jr. A. Roberts T. Tremble	3 2 1	82 35 8	27.3 17.5 8.0	36 18 8	
Conv. D. Foreman 1, C. McCaffrey 0, TM 1-4, OPP 1-4 OPPONENTS 33 738 22.4 50 Inieiro: (34G) (31G, 32G, 38G) (45G, 48G, 34G) (54G) (41WL 43G, 37G, 34G) (42G) (-) (37G, 42G, 12G) (37G, 42G, 42G, 42G, 12G) (37G, 42G, 42G, 42G, 42G, 42G, 42G, 42G, 42	oreman lackshear lackshear lackshear lackcaffrey emble arnold ubbard henault Jr. minith henault Jr. minith haderson laynes Sr. aekson uvu arshall Jr. layfield	2 2 2 2 1 2 0 1 0 1 0 1 0 1 0 1 1 0 1 1 1 1	0 1 2 1 0 0 0 0 1 0	0 0/0 0 0/0 1 0/0 1 0/0 1 0/0 0 0/0 0 0/0 3 29/31	0/0 0/0 0/0 0/0 0/0 0/0 0/0 32/34	0 0 0 0 0	0 6 0 6 0 6 0 6 0 6	L. Shenault Jr. A. Roberts T. Tremble S. Sullivan	3 2 1 1	82 35 8 5	27.3 17.5 8.0 5.0	36 18 8 5	
Title 10 (14) (14) (14) (14) (14) (14) (14) (14)	preman lackshear Codfrey emble emble arnold ububard enault Jr. mith haderson aynes Sr. sockson uvu arshall Jr. ayfield	2 2 2 2 1 2 0 1 0 1 0 1 0 1 0 1 1 0 1 1 1 1	0 1 2 1 0 0 0 0 1 0	0 0/0 0 0/0 1 0/0 1 0/0 1 0/0 0 0/0 0 0/0 3 29/31	0/0 0/0 0/0 0/0 0/0 0/0 0/0 32/34	0 0 0 0 0	0 6 0 6 0 6 0 6 0 6	L. Shenault Jr. A. Roberts T. Tremble S. Sullivan TEAM	3 2 1 1 30	82 35 8 5 729	27.3 17.5 8.0 5.0 24.3	36 18 8 5	
1 (-) (466, 496, 376) (376) (426, 266, 366) (476, 326, 396) (296, 326, 526) (376, 406, E. Piñeiro 0.0 272 16/17 12/13	areman lackshear	2 2 2 1 2 0 1 0 1 0 1 0 1 0 1 1 0 1 1 35 16 43 17	0 1 2 1 0 0 0 0 1 0	0 0/0 0 0/0 1 0/0 1 0/0 1 0/0 0 0/0 0 0/0 3 29/31 2 35/39	0/0 0/0 0/0 0/0 0/0 0/0 0/0 32/34	0 0 0 0 0	0 6 0 6 0 6 0 6 0 6	L. Shenault Jr. A. Roberts T. Tremble S. Sullivan TEAM	3 2 1 1 30	82 35 8 5 729	27.3 17.5 8.0 5.0 24.3	36 18 8 5	
1/4/00) 00, 100, 100, 100, 100, 100, 100, 10	areman lackshear ackshear search (Caffrey emble armold ubbard ubbard enemalt fr. mith miderson laynes Sr. ckson vvu srshall fr. ayfield MONNTS CONNES (Conv. D. Foreman 1,	2 2 2 2 1 2 0 1 0 1 0 1 0 1 0 1 0 1 1 0 1 1 1 35 16 43 17 C. McCaffrey 0	0 1 2 1 0 0 0 0 1 0 0 1 0 0	0 0/0 0 0/0 1 0/0 1 0/0 1 0/0 0 0/0 0 0/0 3 29/31 2 35/39	0/0 0/0 0/0 0/0 0/0 0/0 0/0 32/34 24/31	0 0 0 0 0	0 6 0 6 0 6 0 6 0 6 0 337 0 367	L. Shenault Jr. A. Roberts T. Tremble S. Sullivan TEAM OPPONENTS	3 2 1 1 30 33	82 35 8 5 729 738	27.3 17.5 8.0 5.0 24.3 22.4	36 18 8 5 66 50	
1/26G, 34G, 36G, 58G) (36G, 33G, 52G, 56G) (30B, 48WR) (33G, 39G) (49G, 43B) (21G) (27G) PPONENTS 0/0 6/7 12/13 2/5 3,34G, 41G) (48WL) (33G) (32G, 37G) (27G, 56WL) (27G) (50G) (34G) (53SH, 22G, 26B)	oreman lackshear lcCaffrey emble emble armold ubbard henault Jr. mith inderson laynes Sr. sckson laynes Sr. sckson laynes Sr. sckson own onems to the common service in the common service to the comm	2 2 2 2 1 2 0 1 0 1 0 1 0 1 0 1 0 1 1 0 1 1 0 1 1 1 35 16 43 17 C. McCaffrey 0 (G. 386) (45G, 4	0 1 2 1 0 0 0 0 1 0 0 1 0 0 1 0 0 1 0 1	0 0/0 0 0/0 1 0/0 1 0/0 1 0/0 0 0/0 0 0/0 3 29/31 2 35/39 PP 1-4	0/0 0/0 0/0 0/0 0/0 0/0 0/0 32/34 24/31	0 0 0 0 0 1 1	0 6 0 6 0 6 0 6 0 6 0 337 0 367	L. Shenault Jr. A. Roberts T. Tremble S. Sullivan TEAM OPPONENTS FIELD GOALS	3 2 1 1 30 33	82 35 8 5 729 738	27.3 17.5 8.0 5.0 24.3 22.4	36 18 8 5 66 50 40-49	
G, 34G, 41G) (48WL) (33G) (32G, 37G) (27G, 56WL) (27G) (50G) (34G) (53SH, 22G, 26B)	oreman lackschear decAffrey emble mobile armold ubbard with a modern mod	2 2 2 2 1 2 0 1 0 1 0 1 0 1 0 1 0 1 1 0 1 1 0 1 1 1 35 16 43 17 C. McCaffrey 0 (G, 38G) (45G, 4, 37G) (32G) (4:	0 1 2 1 0 0 0 1 0 1 6 24 , TM 1-4, 0 8G, 34G) (5 2G, 26G, 36	0 0/0 0 0/0 1 0/0 1 0/0 1 0/0 0 0/0 0 0/0 3 29/31 2 35/39 PP 1-4 4G) (41WL, 43 G) (47G, 32G,	0/0 0/0 0/0 0/0 0/0 0/0 0/0 32/34 24/31 0G, 37G, 3 39G) (29G	0 0 0 0 1 1 1 4G) (42G) (-;	0 6 0 6 0 6 0 6 0 6 0 337 0 367	L. Shenault Jr. A. Roberts T. Tremble S. Sullivan TEAM OPPONENTS FIELD GOALS E. Piñeiro	3 2 1 1 30 33 1-19	82 35 8 5 729 738 20-29 2/2	27.3 17.5 8.0 5.0 24.3 22.4 30-39 16/17	36 18 8 5 66 50 40-49 12/13	
	oreman lackshear becaffrey emble amold dubbard with a mond with a mond of the	2 2 2 2 1 2 0 1 0 1 0 1 0 1 0 1 0 1 1 0 1 1 0 1 1 1 35 16 43 17 C. McCaffrey 0 (G, 38G) (45G, 4, 37G) (32G) (4:	0 1 2 1 0 0 0 1 0 1 6 24 , TM 1-4, 0 8G, 34G) (5 2G, 26G, 36	0 0/0 0 0/0 1 0/0 1 0/0 1 0/0 0 0/0 0 0/0 3 29/31 2 35/39 PP 1-4 4G) (41WL, 43 G) (47G, 32G,	0/0 0/0 0/0 0/0 0/0 0/0 0/0 32/34 24/31 0G, 37G, 3 39G) (29G	0 0 0 0 1 1 1 4G) (42G) (-;	0 6 0 6 0 6 0 6 0 6 0 337 0 367	L. Shenault Jr. A. Roberts T. Tremble S. Sullivan TEAM OPPONENTS FIELD GOALS E. Piñeiro TEAM	3 2 1 1 30 33 1-19 0/0 0/0	82 35 8 5 729 738 20-29 2/2 2/2	27.3 17.5 8.0 5.0 24.3 22.4 30-39 16/17	36 18 8 5 66 50 40-49 12/13	

PASSING	ATT	CMP	YDS	CMP%	YDS/ATT	TD	TD%	INT	INT%	LONG	SACK	LOST	RATING
B. Mayfield	206	119	1,313	57.8	6.4	6	2.9	6	2.9	75t	19	126	74.4
S. Darnold	125	77	1,100	61.6	8.8	7	5.6	1	0.8	52	8	67	105.4
P. Walker	106	63	731	59.4	6.9	3	2.8	3	2.8	62t	7	46	78.0
J. Eason	5	3	59	60.0	11.8	0	0.0	1	20.0	49	0	0	61.7
TEAM	442	262	3,203	59.3	7.2	16	3.6	11	2.5	75t	34	239	83.4
OPPONENTS	555	368	3,927	66.3	7.1	24	4.3	10	1.8	63t	34	220	93.7

2022 DEFENSIVE STATS

		2022 RE	GULAR SEA		INA PANTI H week 1:	HERS DEFENSIN	E STATS				
P03	S Player	TOTAL	TKL.	AST.	TFL	SACKS	PRES	FR	FF	INT.	PD
LB	S. Thompson	128	75	53	8	0.5	3	0	0	0	4
LB	F. Luvu	104	73	31	17	7.0	9	0	1	1	3
S	X. Woods	82	51	31	0	0.0	1	1	0	0	6
S	J. Chinn	67	49	18	2	1.0	1	0	0	0	5
DE	B. Burns	63	35	28	17	12.5	22	0	1	0	3
DT	D. Brown	60	29	31	5	1.0	10	0	0	1	7
CB	C. Henderson	54	47	7	2	0.0	0	0	0	2	6
DB	M. Hartsfield	54	41	13	2	0.0	1	0	1	0	1
CB	J. Horn	53	37	16	2	0.0	1	0	0	3	7
DE	Y. Gross-Matos	52	18	34	5	2.5	10	4	0	0	0
LB	C. Littleton	40	23	17	1	0.5	2	0	0	0	2
DT	M. Ioannidis	37	17	20	5	1.0	9	0	1	0	1
СВ	D. Jackson	35	32	3	1	0.0	0	0	0	2	3
LB	D. Wilson	32	18	14	4	2.0	2	0	1	0	0
СВ	K. Taylor Jr.	28	23	5	0	0.0	0	0	0	0	3
DE	M. Haynes Sr.	24	15	9	7	5.0	13	1	0	0	4
S	J. Burris	20	12	8	0	0.0	0	0	0	0	1
DE	H. Anderson	17	9	8	3	0.0	1	0	0	0	0
DT	M. McCall	13	5	8	2	0.0	1	0	0	0	0
DT	B. Roy	13	3	10	0	0.0	1	0	0	1	3
S	S. Franklin Jr.	7	6	1	1	0.0	0	0	1	0	0
S	S. Chandler	7	5	2	0	0.0	0	0	0	0	0
DT	D. Nixon	6	3	3	0	0.0	0	0	0	0	0
LB	B. Smith	5	4	1	0	0.0	0	0	0	0	0
СВ	T. Carrie	5	3	2	0	0.0	0	0	0	0	0
DE	A. Barno	4	4	0	1	1.0	1	0	0	0	0
СВ	T. Hayes	3	2	1	0	0.0	0	0	0	0	0
DT	P. Hoskins	2	1	1	0	0.0	0	0	0	0	0
LB	A. Mosby	1	1	0	0	0.0	0	0	0	0	0
	PANTHERS TOTALS	1,016	641	375	85	34.0	88	6	6	10	59
Ant Ann	OPP. TOTALS ist, TFL=Tackle for a Loss, Int.=Interception, FR=Fur	908	535	373	67	34.0	65	5	8	11	67

	2022 PANTHERS S	OF EUTA	Health	3
POS.	PLAYER	TKL.	AST.	COME
S	S. Franklin Jr.	9	4	13
S	S. Chandler	6	6	12
TE	G. Ricci	6	3	9
LB	D. Wilson	5	1	6
CB	T. Carrie	2	2	4
DE	M. Haynes Sr.	3	0	3
RB	C. Hubbard	3	0	3
LB	C. Littleton	3	0	3
CB	S. Thomas-Oliver	3	0	3
LB	B. Smith	2	1	3
DE	A. Barno	2	0	2
LB	J. lyiegbuniwe	1	1	2
LS	J. Jansen	1	1	2
TE	S. Sullivan	1	1	2
TE	T. Tremble	1	1	2
RB	R. Blackshear	1	0	1
CB	K. Taylor Jr.	1	0	1
FS	M. Blair	0	1	1
DB	M. Hartsfield	0	1	1
K	E. Piñeiro	0	1	1
TE	I. Thomas	0	1	1
LB	C. Wooten	0	1	1
	TOTALS	50	26	76

SACKS		INTERCEF	TIONS	TACKLES FO		PASSES DEF	ENSED	PRES	
PLAYER	NO.	PLAYER	NO.	PLAYER	NO.	PLAYER	NO.	PLAYER	NO.
B. Burns	12.5	J. Horn	3	B. Burns	17	D. Brown	7	B. Burns	22
F. Luvu	7.0	C. Henderson	2	F. Luvu	17	J. Horn	7	M. Haynes Sr.	13
M. Haynes Sr.	5.0	D. Jackson	2	S. Thompson	8	C. Henderson	6	D. Brown	10
Y. Gross-Matos	2.5	D. Brown	1	M. Haynes Sr.	7	X. Woods	6	Y. Gross-Matos	10
D. Wilson	2.0	F. Luvu	1	D. Brown	5	J. Chinn	5	M. loannidis	9
A. Barno	1.0	B. Roy	1	Y. Gross-Matos	5	M. Haynes Sr.	4	F. Luvu	9
D. Brown	1.0			M. Ioannidis	5	S. Thompson	4	S. Thompson	3
J. Chinn	1.0			D. Wilson	4	B. Burns	3	C. Littleton	2
M. Ioannidis	1.0			H. Anderson	3	D. Jackson	3	D. Wilson	2
C. Littleton	0.5			J. Chinn	2	F. Luvu	3	H. Anderson	1
S. Thompson	0.5			M. Hartsfield	2	B. Roy	3	A. Barno	1
				C. Henderson	2	K. Taylor Jr.	3	J. Chinn	1
				J. Horn	2	C. Littleton	2	M. Hartsfield	1
				M. McCall	2	J. Burris	1	J. Horn	1
				A. Barno	1	M. Hartsfield	1	M. McCall	1
				S. Franklin Jr.	1	M. loannidis	1	B. Roy	1
				D. Jackson	1			X. Woods	1
				C. Littleton	1				

GAME-BY-GAME OFFENSE

				2022	REGULA	IR SEAS	ON PA	NTHERS	GAME-	-BY-GA	ME OF	ENSE						
	09/11	09/18	09/25	10/02	10/09	10/16	10/23	10/30	11/06	11/10	11/20	11/27	12/11	12/18	12/24	01/01	01/08	
	CLE	@ NYG	NO	ARI	SF	@ LAR	ТВ	@ ATL	@ CIN	ATL	@ BAL	DEN	@ SEA	PIT	DET	@ TB	@ N0	Totals
FIRST DOWNS																		
Total	15	18	12	11	15	8	14	23	13	18	13	19	24	12 0	30	22		267
Rushing Passing	5 7	7 7	7 5	3 8	4 10	3 5	5 8	10 12	4 8	13 4	4 7	10 9	14 8	10	16 11	4 15		109 134
Penalty	3	4	0	0	1	0	1	1	1	1	2	0	2	2	3	3		24
THIRD DOWNS																		
Attempts	11	12	14	10	15	10	12	13	8	15	12	12	13	11	9	11		188
Converted Percentage	4 36.4	2 16.7	4 28.6	20.0	3 20.0	2 20.0	4 33.3	5 38.5	2 25.0	6 40.0	3 25.0	2 16.7	6 46.2	4 36.4	3 33.3	4 36.4		56 29.8
FOURTH DOWNS	30.4	10.7	20.0	20.0	20.0	20.0	33.3	30.3	20.0	40.0	20.0	10.7	40.2	30.4	33.3	30.4		20.0
Attempts	0	1	1	3	5	0	0	2	1	0	1	2	2	0	1	2		21
Converted	0	1	0	1	3	0	0	1	1	0	0	2	1	0	1	1		12
Percentage	0	100.0	0.0	33.3	60.0	0	0	50.0	100.0	0	0.0	100.0	50.0	0	100.0	50.0		57.1
TOT. OFFENSE Net Yards	261	275	293	220	308	203	343	478	228	333	205	349	328	209	570	400		5.003
Plays	50	54	59	51	65	44	50	73	48	64	54	65	72	43	65	61		918
Avg./Play	5.2	5.1	5.0	4.3	4.7	4.6	6.9	6.5	4.8	5.2	3.8	5.4	4.6	4.9	8.8	6.6		5.4
RUSHING	F 4	140	145	40	C.A	00	170	100	C.4	220	20	105	202	01	200	74		0.000
Net Yards Rush. Att.	54 19	146 23	145 31	40 13	64 17	93 21	173 27	169 36	64 18	232 47	36 17	185 46	223 46	21 16	320 43	74 22		2,039 442
Avg./Att.	2.8	6.3	4.7	3.1	3.8	4.4	6.4	4.7	3.6	4.9	2.1	4.0	4.8	1.3	7.4	3.4		4.6
PASSING																		
Net Yards	207	129	148	180	244	110	170	309	164	101	169	164	105	188	250	326		2,964
Attempts	27 16	29 14	25 12	36 22	42 25	21 13	22 16	36 19	30 17	16 10	33 21	19 11	24 14	23 14	22 15	37 23		442 262
Completions Intercepted	1	0	0	2	1	1	0	1	2	0	2	0	0	0	0	1		11
Gross Yards	235	145	170	197	275	119	177	317	164	108	196	164	120	225	250	341		3,203
Sacked	4.0 28	2.0	3.0 22	2.0 17	6.0	2.0 9	1.0 7	1.0	0.0	1.0 7	4.0 27	0.0	2.0 15	4.0	0.0	2.0		34.0 239
Yards Lost ADVANCES	28	16		1/	31	9		8	- 0				10	37	U	15		233
Rushes	19	23	31	13	17	21	27	36	18	47	17	46	46	16	43	22		442
Completions	16	14	12	22	25	13	16	19	17	10	21	11	14	14	15	23		262
Totals	35 12	37 11	43 13	35 11	42 11	34 10	43 10	55 13	35 11	57	38	57 12	60 11	30 8	58 11	45 14		704
Total Drives PENALTIES	12	11	13	11	11	10	10	13	11	11	11	12	11	- 8	11	14		180
Number	8	5	4	6	5	3	3	9	7	10	9	4	6	5	10	8		102
Yards	96	38	40	76	33	30	15	74	50	89	66	34	29	40	74	58		842
FUMBLES	_		_			_	_	_		_	_							
Number	5 0	3	0	2	2	0	0	0	1 1	0	2 1	2 1	1	1	1	6 2		26 8
Lost Punting	- 0		- 0							- 0								-
Yards	250	212	281	209	154	362	360	141	270	216	265	255	107	194	117	251		3,644
Punts	5	5	6	4	3	7	7	3	5	5	6	5	2	4	3	5		75
Net Avg.	44.2 50.0	42.4 42.4	44.0 46.8	49.3	48.7	43.9 51.7	42.0	40.7 47.0	43.6 54.0	38.6	43.3 44.2	51.0 51.0	43.5	47.3	32.3 39.0	46.2		43.9
Gross Avg. SCORING	30.0	42.4	40.0	52.3	51.3	31.7	51.4	47.0	34.0	43.2	44.2	31.0	53.5	48.5	39.0	50.2		48.6
Points	24	16	22	16	15	10	21	34	21	25	3	23	30	16	37	24		337
Q1	0	0	7	0	0	3	0	3	0	3	0	7	10	0	7	7		47
Q2	7 0	6 7	6 0	10 0	3 9	7 0	7 7	7 3	0 7	10 6	0 3	3 7	10 0	7 0	17 7	7 0		107 56
Q3 Q4	17	3	9	6	3	0	7	21	14	6	0	6	10	9	6	10		วช 127
OT TO	0	0	0	0	0	0	0	0	0	0	0	0	0	0	0	0		0
TD Rushing	2	0	0	0	1	0	1	3	1	2	0	1	2	0	3	0		16
TD Passing TD KO Returns	1 0	1	1	1	0	0	2	1	2	0	0	1	1	1	1	3 0		16 0
TD Punt Returns	0	0	0	0	0	0	0	0	0	0	0	0	0	0	0	0		0
TD Sp. Teams	0	0	0	0	0	0	0	0	0	0	0	0	0	0	0	0		0
TD Def. Returns	0 1	0	1	1 1	0 4	1	0	0 3	0	0 4	0 1	0 3	0 3	0	0 3	0 1		3 34
FG Attempts FG Made	1	3	3	1	3	1	0	2	0	4	1	3	3	3	3	1		32
Safety	Ō	0	0	0	0	0	0	0	0	0	0	0	0	0	0	0		0
2-Pt Attempts	0	0	1	1	1	0	0	1	0	0	0	0	0	0	0	0		4 1
2-Pt Made Time of Possession		0 24:03	0 30:10	0 21:25	0 29:42	0 22:55	0 29:24	1 31:31	0 20:39		0 26:46	0 37:03	0 39:16	0 23:49	0 35:13	0 26:50		454:32
01 1 0000001011		00	00.10		20.72	00	_U.L.T	01.01	20.00	J12	_0.70	27.00	55.10	20.70	55.10			

GAME-BY-GAME DEFENSE

				2022 F	REGULA	R SEAS	ON PA	NTHERS	GAME	-BY-GA	ME DEI	ENSE						
	09/11	09/18	09/25	10/02	10/09	10/16	10/23	10/30	11/06	11/10	11/20	11/27	12/11	12/18	12/24	01/01	01/08	
	CLE	@ NYG	NO	ARI	SF	@ LAR	TB	@ ATL	@ CIN	ATL	@ BAL	DEN	@ SEA	PIT	DET	@ TB	@ N0	Totals
FIRST DOWNS	OLL	iiiu	110	7411	- 01	Dill		7112	0111	7112	DAL	DEIT	OLIN		DEI	10	110	Totalo
Total	23	18	19	20	22	22	17	21	30	20	19	14	16	22	22	25		330
Rushing	11 7	8	4 14	8 10	9 12	5 16	3 14	7 14	19 10	6 11	10 9	4 8	2 13	13 9	3 15	6 17		118 187
Passing Penalty	5	2	14	2	1	10	0	0	10	3	0	2	13	0	4	2		25
THIRD DOWNS																		
Attempts	18	18	13	15	12	12	12	12	10	11	15	14	13	16	12	15		218
Converted	8	6	5	6	7	6	2	6	6	3	6	4	6	12	4	4		91
Percentage FOURTH DOWNS	44.4	33.3	38.5	40.0	58.3	50.0	16.7	50.0	60.0	27.3	40.0	28.6	46.2	75.0	33.3	26.7		41.7
Attempts	2	1	0	2	0	0	3	0	0	2	0	1	1	0	3	2		17
Converted	1	1	0	0	0	0	1	0	0	0	0	0	1	0	2	2		8
Percentage	50.0	100.0	0	0.0	0	0	33.3	0	0	0.0	0	0.0	100.0	0	66.7	100.0		47.1
TOT. OFFENSE	355	265	426	338	397	360	322	406	464	291	308	246	287	325	381	478		5,649
Net Yards Plays	74	70	64	70	61	63	66	67	72	60	66	57	53	68	61	73		1.045
Avg./Play	4.8	3.8	6.7	4.8	6.5	5.7	4.9	6.1	6.4	4.9	4.7	4.3	5.4	4.8	6.2	6.5		5.4
RUSHING																		
Net Yards	217	103	84	132	153	111	46	167	241	138	115	121	46	156	45	67		1,942
Rush. Att. Avg./Att.	39 5.6	33 3.1	22 3.8	37 3.6	29 5.3	29 3.8	16 2.9	37 4.5	39 6.2	25 5.5	30 3.8	19 6.4	14 3.3	45 3.5	17 2.6	25 2.7		456 4.3
PASSING	0.0		0.0	0.0				1.0				0.1		0.0				1.0
Net Yards	138	162	342	206	244	249	276	239	223	153	193	125	241	169	336	411		3,707
Attempts	34	34	41	32	30	33	49	28	31	30	33	35	36	22	42	45		555
Completions	18 0	22 0	25 2	23 1	18 0	26 1	32 0	20 2	25 0	19 1	24 1	19 0	21 2	17 0	25 0	34 0		368 10
Intercepted Gross Yards	147	176	353	207	253	253	290	253	228	186	209	142	264	179	355	432		3.927
Sacked	1.0	3.0	1.0	1.0	2.0	1.0	1.0	2.0	2.0	5.0	3.0	3.0	3.0	1.0	2.0	3.0		34.0
Yards Lost	9	14	11	1	9	4	14	14	5	33	16	17	23	10	19	21		220
ADVANCES	39	33	22	37	29	29	16	37	39	25	30	19	14	45	17	25		456
Rushes Completions	18	22	25	23	18	26	32	20	25	19	24	19	21	17	25	34		368
Totals	57	55	47	60	47	55	48	57	64	44	54	38	35	62	42	59		824
Total Drives	11	12	13	12	11	11	11	13	11	12	12	13	10	9	10	13		184
PENALTIES	9	8	7	7	9	7	4	7	5	4	10	4	3	7	4	8		103
Number Yards	71	62	58	61	50	49	30	64	35	37	93	44	35	81	30	51		851
FUMBLES																		
Number	1	0	3	2	2	0	1	1	1	0	0	2	0	0	1	1		15
Lost	0	0	1	0	1	0	0	0	0	0	0	2	0	0	1	1		6
PUNTING	187	253	285	170	75	240	279	210	120	174	251	367	177	136	206	227		3,357
Yards Punts	4	5	6	3	2	5	6	4	3	5	7	7	4	3	4	5		73
Net Avg.	39.3	43.2	40.5	40.7	37.5	45.6	39.8	41.0	38.3	34.8	33.4	46.1	40.3	38.7	48.8	44.2		40.9
Gross Ävg.	46.8	50.6	47.5	56.7	37.5	48.0	46.5	52.5	40.0	34.8	35.9	52.4	44.3	45.3	51.5	45.4		46.0
SCORING	26	19	14	26	37	24	3	37	42	15	13	10	24	24	22	30		367
Points Q1	0	6	0	26 0	7	0	0	0	7	0	0	0	0	7	23 7	0		367
Q2	17	0	Ö	3	10	7	Ö	14	28	3	3	3	14	7	Ó	10		119
Q3	3	7	0	7	7	10	0	7	7	6	0	0	3	7	6	0		70
Q4	6 0	6 0	14 0	16 0	13 0	7 0	3 0	13 3	0	6 0	10 0	7 0	7 0	3 0	10 0	20 0		141 3
OT TD Rushing	1	0	1	1	2	2	0	0	5	0	1	0	0	3	0	1		17
TD Passing	i	1	1	2	2	1	Ō	3	1	2	0	1	3	0	3	3		24
TD KO Returns	0	0	0	0	0	0	0	0	0	0	0	0	0	0	0	0		0
TD Punt Returns	0	0	0	0	0	0	0	0	0	0	0	0	0	0	0	0		0
TD Sp. Teams TD Def. Returns	0	0	0	0	1	0	0	1	0	0	0	0	0	0	0	0		2
FG Attempts	4	4	2	2	2	1	1	3	1	1	2	2	1	1	1	3		31
FG Made	4	4	0	2	1	1	1	3	0	1	2	1	1	1	1	1		24
Safety 2-Pt Attempts	0	0	0	1	0	0	0	0	0	0	0	0	0	0	0 1	0 2		0 4
2-Pt Made	0	0	0	0	0	0	0	0	0	0	0	0	0	0	0	1		1
Time of Possession	38:26	35:57	29:50	38:35	30:18	37:05	30:36	36:34	39:21	25:48	33:14	22:57	20:44	36:11	24:47	33:10		513:33

SCORING BREAKDOWN & TURNOVER SUMMARY

				(AS OF	JAN 3,	2023,	4:14 A	M PST)						202	2 : REGU	AR SEASON
					PAN	THERS					OPPO	NENT	S		POINT	OVERALL
DATE	OPPONENT	W/L/T	1ST	2ND	3RD	4TH	OT	TOTAL	1ST	2ND	3RD	4TH	OT	TOTAL	DIFF	RECORD
9/11	Cleveland	L	0	7	0	17		24	0	17	3	6		26	-2	0-1
9/18	at N.Y. Giants	L	0	6	7	3		16	6	0	7	6		19	-3	0-2
9/25	New Orleans	W	7	6	0	9		22	0	0	0	14		14	+8	1-2
10/2	Arizona	L	0	10	0	6		16	0	3	7	16		26	-10	1-3
10/9	San Francisco	L	0	3	9	3		15	7	10	7	13		37	-22	1-4
10/16	at L.A. Rams	L	3	7	0	0		10	0	7	10	7		24	-14	1-5
10/23	Tampa Bay	W	0	7	7	7		21	0	0	0	3		3	+18	2-5
10/30	at Atlanta	L	3	7	3	21	0	34	0	14	7	13	3	37	-3	2-6
11/6	at Cincinnati	L	0	0	7	14		21	7	28	7	0		42	-21	2-7
11/10	Atlanta	W	3	10	6	6		25	0	3	6	6		15	+10	3-7
11/20	at Baltimore	L	0	0	3	0		3	0	3	0	10		13	-10	3-8
11/27	Denver	W	7	3	7	6		23	0	3	0	7		10	+13	4-8
12/11	at Seattle	W	10	10	0	10		30	0	14	3	7		24	+6	5-8
12/18	Pittsburgh	L	0	7	0	9		16	7	7	7	3		24	-8	5-9
12/24	Detroit	W	7	17	7	6		37	7	0	6	10		23	+14	6-9
1/1	at Tampa Bay	L	7	7	0	10		24	0	10	0	20		30	-6	6-10
1/8	at New Orleans															
	2022 TOTALS	6-10	47	107	56	127	0	337	34	119	70	141	3	367	-30	6-10
	AVG/GAME		2.9	6.7	3.5	7.9	0.0	21.1	2.1	7.4	4.4	8.8	3.0	22.9	-1.9	

DATE	OPPONENT	CAR +/- ratio	CAR TAKES	POINTS OFF Takes	CAR GIVES	POINTS OFF GIVES	POINTS OFF To ratio
09/11	Cleveland	-1	0 (0 FUM, 0 INT)	0	1 (0 FUM, 1 INT)	7	-7
09/18	at N.Y. Giants	-2	0 (0 FUM, 0 INT)	0	2 (2 FUM, 0 INT)	6	-6
09/25	New Orleans	+3	3 (1 FUM, 2 INT)	10	0 (0 FUM, 0 INT)	0	+10
10/02	Arizona	-2	1 (0 FUM, 1 INT)	7	3 (1 FUM, 2 INT)	10	-3
10/09	San Francisco	0	1 (1 FUM, 0 INT)	0	1 (0 FUM, 1 INT)	7	-7
10/16	at L.A. Rams	0	1 (0 FUM, 1 INT)	7	1 (0 FUM, 1 INT)	0	+7
10/23	Tampa Bay	0	0 (0 FUM, 0 INT)	0	0 (0 FUM, 0 INT)	0	0
10/30	at Atlanta	+1	2 (0 FUM, 2 INT)	0	1 (0 FUM, 1 INT)	7	-7
11/06	at Cincinnati	-3	0 (0 FUM, 0 INT)	0	3 (1 FUM, 2 INT)	14	-14
11/10	Atlanta	+1	1 (0 FUM, 1 INT)	3	0 (0 FUM, 0 INT)	0	+3
11/20	at Baltimore	-2	1 (0 FUM, 1 INT)	0	3 (1 FUM, 2 INT)	7	-7
11/27	Denver	+1	2 (2 FUM, 0 INT)	3	1 (1 FUM, 0 INT)	3	0
12/11	at Seattle	+2	2 (0 FUM, 2 INT)	10	0 (0 FUM, 0 INT)	0	+10
12/18	Pittsburgh	0	0 (0 FUM, 0 INT)	0	0 (0 FUM, 0 INT)	0	0
12/24	Detroit	+1	1 (1 FUM, 0 INT)	7	0 (0 FUM, 0 INT)	0	+7
01/01	at Tampa Bay	-2	1 (1 FUM, 0 INT)	0	3 (2 FUM, 1 INT)	9	-9
01/08	at New Orleans						
	TOTALS	-3	16 (6 FUM, 10 INT)	47	19 (8 FUM, 11 INT)	70	-23

SCORING DRIVES

			PA	NTHERS 2	022 REGL	ILAR SEASON SCOR	ING DRIVES			
DAT			DRI VE STA	PLAY	YAR		FIRST DOWN			
E	OPPONENT	ACQUIRED	RT	S	DS	Q-TIME	S	SCORING PLAY	CAR	OPP
09/11	Cleveland	Kickoff Punt	CAR 25 CAR 25	6 11	75 75	Q2-2:49 Q3-4:44	3 5	C. McCaffrey: 1-yard run Q4: B. Mayfield: 7-yard run	7 14	14 20
		Kickoff	CAR 25	1	75	Q4-0:11	1	R. Anderson: 75-yard pass from B. Mayfield	21	23
09/18	at N.Y. Giants	Punt Kickoff	CAR 20 CAR 29	7	- 64 - 58	Q4-1:01 Q1-5:15	3	E. Piñeiro: 34-yard FG Q2: E. Piñeiro: 31-yard FG	3	23 6
03/10	at N.T. Glatits	Punt	NYG 48	10	34	Q2-4:23	3	E. Piñeiro: 32-yard FG	6	6
		Punt	CAR 33	3	67	Q3-1:00	4	D. Moore: 16-yard pass from B. Mayfield	13	6
09/25		Kickoff	CAR 25	5	55 40	Q4-1:45	2	E. Piñeiro: 38-yard FG	16	16 0
09/25	New Orleans	Punt Punt	CAR 33 CAR 18	10 10	52	Q1-5:10 Q2-5:36	3	Q2: E. Piñeiro: 45-yard FG E. Piñeiro: 48-yard FG	10 13	0
		Kickoff	CAR 33	2	67	Q4-0:25	1	L. Shenault Jr.: 67-yard pass from B. Mayfield	19	7
		Interception	NO 35	7	19	Q4-3:00	1	E. Piñeiro: 34-yard FG	22	7
10/02	Arizona	Punt Kickoff	CAR 35 CAR 26	5 9	29 74	Q2-0:21 Q4-2:50	1 3	E. Piñeiro: 54-yard FG C. McCaffrey: 13-yard pass from B. Mayfield	10 16	3 26
10/09	San Francisco	Kickoff	CAR 22	9	53	Q2-4:57	3	E. Piñeiro: 43-yard FG	3	10
		Kickoff	CAR 49	7	51	Q3-3:03	2	C. McCaffrey: 19-yard run	9	17
		Kickoff	50 yard	6	31	Q3-2:52	1	E. Piñeiro: 37-yard FG	12	24
		Kickoff	line CAR 25	12	59	Q4-5:40	3	E. Piñeiro: 34-yard FG	15	30
10/16	at L.A. Rams	Kickoff	CAR 25	12	51	Q1-6:22	3	E. Piñeiro: 42-yard FG	3	0
10/23	Tampa Bay	Punt	CAR 20	6	80	Q2-2:47	4	D. Moore: 20-yard pass from P. Walker	7	0
	-	Punt	CAR 23	3	77	Q3-0:49	2	C. Hubbard: 17-yard run	14	0
		Kickoff	CAR 25	7	75	Q4-4:05	3	T. Tremble: 29-yard pass from P. Walker	21	3
10/30	at Atlanta	Punt Kickoff	ATL 37 CAR 25	6 12	18 75	Q1-2:33 Q2-5:22	1 5	E. Piñeiro: 37-yard FG D. Foreman: 2-yard run	3 10	0 7
		Kickoff	CAR 25	9	51	Q3-3:27	2	E. Piñeiro: 42-yard FG	13	14
		Kickoff	CAR 25	10	75	Q3-4:54	4	Q4: D. Foreman: 1-yard run	21	21
		Kickoff Kickoff	CAR 40	7	60 75	Q4-4:27	3 2	D. Foreman: 12-yard run	28 34	24 34
11/06	at Cincinnati	Kickoff	CAR 25 CIN 37	8	37	Q4-0:24 Q3-4:08	3	D. Moore: 62-yard pass from P. Walker T. Tremble: 8-vard pass from B. Mavfield	7	35
11/00	at ollicilliati	Punt	CAR 14	10	86	Q4-5:01	5	T. Marshall Jr.: 21-yard pass from B. Mayfield	14	42
		Missed FG	CAR 38	10	62	Q4-2:18	4	R. Blackshear: 2-yard run	21	42
11/10	Atlanta	Punt	CAR 31	10	41	Q1-4:22	3	E. Piñeiro: 46-yard FG	3	0
		Punt Interception	ATL 43 ATL 45	2 7	43 14	Q2-0:52 Q2-2:24	1	L. Shenault Jr.: 41-yard run E. Piñeiro: 49-yard FG	10 13	0
		Kickoff	CAR 16	7	84	Q3-4:24	4	D. Foreman: 12-yard run	19	9
		Punt	CAR 24	11	54	Q4-5:25	4	E. Piñeiro: 40-yard FG	22	9
11/00		Downs	ATL 19	4	0	Q4-1:40	0	E. Piñeiro: 37-yard FG	25	15
11/20	at Baltimore Denver	Punt Punt	CAR 46 CAR 29	9	40 71	Q3-3:15 Q1-7:00	5	E. Piñeiro: 32-yard FG D. Moore: 5-yard pass from S. Darnold	7	3
11/2/	Deliver	Kickoff	CAR 25	10	51	Q2-5:29	3	E. Piñeiro: 42-yard FG	10	3
		Punt	CAR 28	10	72	Q3-6:13	5	S. Darnold: 2-yard run	17	3
		Punt Fumble	CAR 25 DEN 35	7	67 17	Q3-2:19 Q4-4:25	2	Q4: E. Piñeiro: 26-yard FG	20 23	3
12/11	at Seattle	Kickoff	CAR 28	13	43	Q1-7:55	3	E. Piñeiro: 36-yard FG E. Piñeiro: 47-yard FG	3	0
	at obattio	Interception	SEA 13	1	13	Q1-0:05	1	S. Smith: 13-yard pass from S. Darnold	10	0
		Punt	CAR 26	12	74	Q1-6:52	6	Q2: C. Hubbard: 2-yard run	17	0
		Interception Punt	SEA 39 CAR 26	8 10	25 74	Q2-4:09 Q4-5:26	2 5	E. Piñeiro: 32-yard FG R. Blackshear: 8-yard run	20 27	7 17
		Punt	CAR 35	9	44	Q4-3:20 Q4-4:21	3	E. Piñeiro: 39-yard FG	30	17
12/18	Pittsburgh	Kickoff	CAR 15	11	85	Q1-6:36	5	Q2: D. Moore: 5-yard pass from S. Darnold	7	7
		Kickoff	CAR 25	11	64	Q3-6:25	3	Q4: E. Piñeiro: 29-yard FG	10	21
		Punt Kickoff	CAR 27 CAR 37	7 5	59 29	Q4-4:06 Q4-0:45	3	E. Piñeiro: 32-yard FG E. Piñeiro: 52-yard FG	13 16	21 24
12/24	Detroit	Kickoff	CAR 22	5	78	Q1-3:03	4	R. Blackshear: 7-yard run	7	0
		Fumble	CAR 9	8	91	Q2-4:42	5	S. Darnold: 3-yard run	14	7
		Punt	CAR 8	11	92	Q2-6:26	6	D. Foreman: 4-yard run	21	7
		Punt Punt	CAR 14 CAR 26	7	68 74	Q2-0:59 Q3-3:34	4	E. Piñeiro: 37-yard FG D. Moore: 5-yard pass from S. Darnold	24 31	7 7
		Kickoff	CAR 31	10	47	Q3-4:56	3	Q4: E. Piñeiro: 40-yard FG	34	13
		Kickoff	50 yard	6	32	Q4-1:50	1	E. Piñeiro: 36-yard FG	37	20
01/01	-+ T B	V:-1#	line			01.001	-	T Toucht 17 and a 1 0 0 1		
01/01	at Tampa Bay	Kickoff Missed FG	CAR 25 CAR 43	6 8	75 57	Q1-3:21 Q2-4:09	5 3	T. Tremble: 17-yard pass from S. Darnold D. Moore: 24-yard pass from S. Darnold	7 14	0
		Blocked FG	CAR 9	7	91	Q3-3:47	5	Q4: S. Smith: 19-yard pass from S. Darnold	21	10
		Kickoff	CAR 25	8	44	Q4-0:59	4	E. Piñeiro: 49-yard FG	24	30
01/08	at New Orleans									
	AVG			7.8	56.5	3:39	3.0			
	TOTALS			501	3,61	233:53	194			

BIG PASS PLAYS (20+ YARDS)

			20	22 REG	GULAR SEASON -	BIG PASS PLA	YS (20-	+ YARDS)			
DATE	OPPONENT	QTR	PANTHERS PLAYER	YDS.	DOWN	RESULT	QTR	OPP. PLAYER	YDS.	DOWN	RESULT
09/11	Cleveland	2	Baker Mayfield -> Ian Thomas	50	1-10-CAR 48	Touchdown	2	Jacoby Brissett -> Kareem Hunt	24	3-13-CLE 37	Field Goal
		4	Baker Mayfield -> Robbie Anderson	75T	1-10-CAR 25	Touchdown					
		4	Baker Mayfield -> DJ Moore	26	1-10-CAR 20	Field Goal Field Goal					
00/10	at N.Y.	3	Baker Mayfield -> Christian McCaffrey	21	2-6-50	Touchdown	4	D : 11 D : 10:11 W	24	0.10.100.05	Field Goal
09/18	Giants		Baker Mayfield -> DJ Moore		1-10-CAR 33			Daniel Jones -> David Sills V		3-10-NYG 35	
09/25	New	3	Baker Mayfield -> Shi Smith	24	3-2-CAR 27	Punt	2	Jameis Winston -> Chris Olave	49	3-6-N0 33	Blocked FG,
	Orleans	4	Baker Mayfield -> Laviska Shenault Jr.	67T	2-10-CAR 33	Touchdown Punt	3	Jameis Winston -> Tre'Quan Smith	23	2-12-CAR 41 2-4-CAR 28	Downs Missed FG
		4	Baker Mayfield -> Laviska Shenault Jr.	23	3-14-CAR 10	Fullt	4	Jameis Winston -> Tre'Quan Smith Jameis Winston -> Chris Olave	38	2-4-GAR 28 1-10-NO 10	Touchdown
							4	Jameis Winston -> Tre'Quan Smith	48	1-10-NO 48	Touchdown Touchdown
10/02	Arizona	4	Baker Mayfield -> Christian McCaffrey	34	2-5-CAR 31	Touchdown	2	Kyler Murray -> Marquise Brown	21	1-10-ARI 35	Field Goal
							3	Kyler Murray -> Zach Ertz	23	1-10-ARI 22	Touchdown
							4	Kyler Murray -> Marquise Brown	23T	3-2-CAR 23	Touchdown
10/09	San	2	Baker Mayfield -> Robbie Anderson	32	2-11-CAR 21	Field Goal	1	Jimmy Garoppolo -> George Kittle	20	3-6-SF 29	Touchdown
	Francisco	3	Baker Mayfield -> Shi Smith	31	2-8-SF 48	Field Goal	1	Jimmy Garoppolo -> Tevin Coleman	30	3-4-SF 37	Field Goal
		4	Baker Mayfield -> DJ Moore	27	3-10-CAR 38	Field Goal	2	Jimmy Garoppolo -> Brandon Aiyuk	24	2-9-SF 26	Punt
		4	PJ Walker -> Shi Smith	22	1-10-SF 49	Downs	3	Jimmy Garoppolo -> Jauan Jennings	32	1-10-CAR 35	Touchdown
10/16	at L.A.	4	Jacob Eason -> Christian McCaffrey	49	2-9-CAR 34	Interception	2	Matthew Stafford -> Cooper Kupp	22	3-13-LAR 37	Touchdown
	Rams						3	Matthew Stafford -> Cooper Kupp Matthew Stafford -> Allen Robinson II	20 22	1-10-LAR 41 1-10-CAR 39	Touchdown
10/23	Tomno Bou	2	PJ Walker -> Terrace Marshall Jr.	20	3-5-CAR 30	Punt	2		20	2-10-TB 23	End Half
10/23	Tampa Bay	2	PJ Walker -> DJ Moore	21	1-10-CAR 20	Touchdown	3	Tom Brady -> Russell Gage Jr. Tom Brady -> Mike Evans	20	2-10-16 23 2-9-TB 41	Field Goal
		2	PJ Walker -> D'Onta Foreman	23	2-9-CAR 42	Touchdown	4	Tom Brady -> Cade Otton	35	1-10-TB 34	Downs
		2	PJ Walker -> DJ Moore	20T	1-10-TB 20	Touchdown					
		4	PJ Walker -> Tommy Tremble	29T	3-11-TB 29	Touchdown					
10/30	at Atlanta	2	PJ Walker -> Terrace Marshall Jr.	27	3-4-CAR 31	Touchdown	2	Marcus Mariota -> Kyle Pitts	26	1-10-CAR 42	Touchdown
		3	PJ Walker -> Stephen Sullivan	33	3-6-CAR 29	Field Goal	3	Marcus Mariota -> Tyler Allgeier	25T	1-10-CAR 25	Touchdown
		3	PJ Walker -> DJ Moore	29	3-5-CAR 30	Touchdown	4	Marcus Mariota -> Kyle Pitts	33	3-7-CAR 47	Field Goal
		4	PJ Walker -> DJ Moore	21	3-13-CAR 37	Touchdown	4	Marcus Mariota -> Damiere Byrd	47T	1-15-CAR 47	Touchdown
		4	PJ Walker -> Terrace Marshall Jr. PJ Walker -> DJ Moore	39 62T	2-18- 50 1-10-CAR 38	Touchdown Touchdown					
11/06	at Cincinn	4		27	2-7-CAR 17	Touchdown	1	Joe Burrow -> Joe Mixon	35	1-10-CIN 47	Touchdown
11/06	at Uncinn ati	4	Baker Mayfield -> Raheem Blackshear Baker Mayfield -> Terrace Marshall Jr.	21T	2-7-CAR 17 2-14-CIN 21	Touchdown	1	Joe Burrow -> Joe Mixon	33	1-10-GIN 47	Touchdown
	au	4	Baker Mayfield -> Shi Smith	20	2-7-CIN 22	Touchdown					
11/10	Atlanta	1	PJ Walker -> DJ Moore	20	2-11-CAR 40	Field Goal	3	Marcus Mariota -> Olamide Zaccheaus	28	1-10-ATL 25	Punt
		3	PJ Walker -> Terrace Marshall Jr.	43	2-7-CAR 19	Touchdown	4	Marcus Mariota -> Damiere Byrd	21	2-16-ATL 18	Touchdown
							4	Marcus Mariota -> KhaDarel Hodge	25T	1-10-CAR 25	Touchdown
11/20	at Baltimor	3	Baker Mayfield -> Terrace Marshall Jr.	24	3-9-CAR 47	Field Goal	1	Lamar Jackson -> Demarcus Robinson	23	1-15-BAL 32	Punt
	е	4	Baker Mayfield -> Terrace Marshall Jr.	34	1-10-CAR 31	Interception	2	Lamar Jackson -> Demarcus Robinson	31	1-10-CAR 45	Field Goal
							3	Lamar Jackson -> Demarcus Robinson	20	1-10-BAL 36	Punt
11/27	Denver	1	Sam Darnold -> DJ Moore	26	2-8-CAR 42	Touchdown	2	Russell Wilson -> Courtland Sutton	22	1-10-DEN 40	Missed FG
		3	Sam Darnold -> DJ Moore	20	2-9-DEN 35	Touchdown Field Goal					
		4	Sam Darnold -> DJ Moore	52	1-10-CAR 39	rieiu doai	-				Touchdown
12/11	at Seattle		NONE				2	Geno Smith -> Marquise Goodwin	38 23	3-5-SEA 38 1-10-SEA 25	Touchdown
							4	Geno Smith -> Tyler Lockett Geno Smith -> DK Metcalf	25	4-7-CAR 49	Touchdown
							4	Geno Smith -> Marquise Goodwin	24T	1-10-CAR 24	Touchdown
12/18	Pittsburgh	1	Sam Darnold -> Terrace Marshall Jr.	40	3-13-PIT 47	Touchdown	2	Mitch Trubisky -> George Pickens	38	3-4-PIT 44	Touchdown
	0-1	3	Sam Darnold -> Chuba Hubbard	45	2-12-CAR 23	Field Goal		,	-		
		4	Sam Darnold -> Shi Smith	24	1-10-CAR 45	Field Goal					
		4	Sam Darnold -> DJ Moore	26	3-7-CAR 40	Field Goal					
12/24	Detroit	2	Sam Darnold -> Terrace Marshall Jr.	36	2-10-CAR 8	Touchdown	1	Jared Goff -> DJ Chark	39	3-10-DET 40	Touchdown
		3	Sam Darnold -> DJ Moore	47	3-13-CAR 48	Touchdown	1	Jared Goff -> James Mitchell	22	2-7-DET 12	Fumble
		4	Sam Darnold -> Laviska Shenault Jr.	43	1-10-CAR 19	Punt	3 4	Jared Goff -> Kalif Raymond	56 26	3-1-DET 29 1-10-DET 48	Touchdown Downs
							4	Jared Goff -> Josh Reynolds Jared Goff -> DJ Chark	26 51	2-5-DET 18	Touchdown
01/01	at Tampa	1	Sam Darnold -> DJ Moore	26	1-10-CAR 25	Touchdown	1	Tom Brady -> Chris Godwin	24	3-10-TB 42	Fumble
01/01	Bay	2	Sam Darnold -> DJ Moore	24T	3-5-TB 24	Touchdown	1	Tom Brady -> Chris Godwin	21	1-10-TB 17	Punt
	,	3	Sam Darnold -> Giovanni Ricci	32	2-10-CAR 27	Interception	2	Tom Brady -> Mike Evans	63T	1-10-TB 17	Touchdown
		3	Sam Darnold -> DJ Moore	47	1-10-CAR 22	Touchdown	4	Tom Brady -> Mike Evans	57T	3-6-TB 43	Touchdown
		4	Sam Darnold -> Shi Smith	38	1-14-CAR 4	End Game	4	Tom Brady -> Russell Gage Jr.	21	2-12-TB 37	Touchdown
		4	Sam Darnold -> Terrace Marshall Jr.:1 -> Chuba Hubbard:24	25	2-15-CAR 37	End Game	4	Tom Brady -> Mike Evans	30T	1-10-CAR 30	Touchdown
01/08	at New	-			-			-	-		
OTALS	Orleans	40	1,574 (32.8), 7 TDS				40	1,435 (29.9), 8 TDS			
OTHES		46 -	1,017 (32.0), / 103				46 - I	1,400 (23.3), 0 103			

BIG RUN PLAYS (10+ YARDS)

				2022 R	EGULAR SEASON - B	IG RUN PLAYS (1	0+ YARD	S)			
DATE	OPPONENT	QTR	PANTHERS PLAYER	YDS.	DOWN	RESULT	QTR	OPP. PLAYER	YDS.	DOWN	RESULT
09/11	Cleveland		NONE				1	Nick Chubb	11	1-10-CLE 35	Downs
							2	Nick Chubb	25	3-2-CLE 46	Touchdown
							2	Kareem Hunt	24T	2-5-CAR 24	Touchdown
							3	Anthony Schwartz	15	1-10- 50	Field Goal
							3 4	Nick Chubb	20	1-10-CAR 35	Field Goal Field Goal
00/10	1 NV 0' 1	3	D.I. M. C.II	17	1 10 11/0 20	Touchdown	3	Nick Chubb	16	1-10-50	Touchdown
09/18	at N.Y. Giants	4	Baker Mayfield Christian McCaffrey	17 49	1-10-NYG 38 1-10-CAR 25	Field Goal	3	Saquon Barkley Saquon Barkley	16 15	1-10-NYG 41 1-10-NYG 9	Field Goal
		4	GIIIIStiali WCGalliey	43	1-10-GAN 23	rielu doar	4	Saquon Barkley	10	1-10-NYG 25	Field Goal
							4	Gary Brightwell	14	3-1-NYG 44	Field Goal
							4	Daniel Jones	11	3-6-NYG 40	End Game
09/25	New Orleans	1	Christian McCaffrey	14	1-10-CAR 27	Punt	1	Alvin Kamara	27	2-5-NO 16	Punt
		2	Chuba Hubbard	14	1-10-CAR 39	Field Goal					
		3	Christian McCaffrey	18	1-10-CAR 38	Downs					
10/02	Arizona	1	Christian McCaffrey	10	2-9-CAR 11	Punt	1	Eno Benjamin	15	2-5-CAR 34	Downs
		2	Christian McCaffrey	10	2-10-CAR 24	Interception	3 3	Darrel Williams	13	2-10-ARI 38	Field Goal
40.000			DJ Moore	11	2-2-CAR 42	Interception	1	Kyler Murray	10	1-15-ARI 46	Field Goal
10/09	San Francisco	3	Christian McCaffrey	19T	4-1-SF 19	Touchdown	2	Jeff Wilson Jr.	41 14	2-9-50	Touchdown Blocked FG
							3	Tevin Coleman Jeff Wilson Jr.	14	1-10-SF 46 1-10-SF 36	Touchdown
							4	Jeff Wilson Jr.	16	2-5-CAR 17	Touchdown
							4	Jeff Wilson Jr.	23	1-10-SF 26	Punt
10/16	at L.A. Rams	1	Christian McCaffrey	14	3-6-LAR 49	Field Goal	2	Darrell Henderson Jr.	16	3-15-CAR 31	Touchdown
10/10	at Est. Italio	1	Christian McCaffrey	17	2-2-CAR 33	Punt	2	Malcolm Brown	10	3-12-LAR 23	Punt
							3	Cooper Kupp	13	2-2-LAR 28	Touchdown
							3	Ben Skowronek	17T	1-10-CAR 17	Touchdown
10/23	Tampa Bay	3	D'Onta Foreman	60	2-10-CAR 23	Touchdown	1	Rachaad White	11	2-2-TB 30	Punt
		3	Chuba Hubbard	17T	1-10-TB 17	Touchdown					
		4	Chuba Hubbard	13	3-3-CAR 32	Touchdown					
		4	D'Onta Foreman	27	1-10-CAR 45	Touchdown					
10/30	at Atlanta	2	D'Onta Foreman	16	1-10-CAR 10	Interception End Half	1 1	Tyler Allgeier	13	1-10-ATL 12	Punt Punt
		4	PJ Walker D'Onta Foreman	20 11	2-10-CAR 38 2-3-ATL 18	Touchdown	4	Marcus Mariota Caleb Huntley	10 30	2-5-ATL 28 1-10-ATL 20	Field Goal
		4	D'Onta Foreman	12T	2-11-ATL 12	Touchdown	5	Marcus Mariota	30	3-1-ATL 46	Field Goal
11/06	at Cincinnati		NONE	121	Z II MIL IZ	100011001111	1	Joe Mixon	29	2-6-CAR 43	Touchdown
11/00	at Gilicilliati		NONE				2	Joe Mixon	13	2-4-CIN 47	Touchdown
							2	Joe Mixon	20	1-10-CAR 28	Touchdown
							2	Joe Mixon	17	1-10-CIN 15	Punt
							3	Samaje Perine	10	2-10-CIN 25	Touchdown
							3	Joe Mixon	14T	2-4-CAR 14	Touchdown
							4	Trenton Irwin	11	1-10-CIN 23	Missed FG Missed FG
						F: 110 1		Samaje Perine	29	1-10-CIN 34	
11/10	Atlanta	1	Raheem Blackshear D'Onta Foreman	12 14	1-10-ATL 40	Field Goal Punt	2 3	Avery Williams	12	1-10-CAR 34	Field Goal Punt
		2	D'Onta Foreman	10	2-11-CAR 8 2-6-CAR 38	Punt	3	Marcus Mariota Caleb Huntley	26 11	2-7-ATL 32 1-10-CAR 19	Touchdown
		2	Laviska Shenault Jr.	41T	2-8-ATL 41	Touchdown	4	Caleb Huntley	15	2-4-ATL 33	Downs
		3	D'Onta Foreman	12T	1-10-ATL 12	Touchdown	4	Marcus Mariota	14	3-3-ATL 10	Touchdown
		4	D'Onta Foreman	23	1-10-CAR 24	Field Goal					
11/20	at Baltimore	1	D'Onta Foreman	10	2-11-CAR 31	Punt	1	Lamar Jackson	10	3-2-BAL 37	Punt
							3	Justice Hill	11	1-10-BAL 25	Punt
							4	Kenyan Drake	29	1-10-CAR 31	Touchdown
11/27	Denver	1	D'Onta Foreman	15	1-10-DEN 32	Touchdown	1	Latavius Murray	11	2-3-DEN 32	Punt
		2	D'Onta Foreman	18	1-10-CAR 25	Field Goal	2 2	Kendall Hinton	13	1-10-CAR 27	Field Goal
		3	Chuba Hubbard	12	2-6-DEN 48	Touchdown Field Goal	4	Latavius Murray	52	1-10-DEN 25	Fumble
10/11	-1 011	1	D'Onta Foreman	10	2-6-CAR 29	Field Goal	2	0 0	12	0.10.040.45	Field Goal
12/11	at Seattle	3	Chuba Hubbard Sam Darnold	12 26	3-10-CAR 28	Downs	3 3	Geno Smith Travis Homer	13 16	2-10-CAR 45 1-10-CAR 32	Field Goal
		4	Chuba Hubbard	11	2-10- 50 1-10-CAR 26	Touchdown	,	ITAVIS HUITIEI	10	1-10-GMN 32	i ieiu doai
		4	Chuba Hubbard	12	3-2-CAR 45	Touchdown					
		4	Raheem Blackshear	16	2-10-SEA 43	Touchdown					
		4	D'Onta Foreman	11	1-10-CAR 35	Field Goal					
12/18	Pittsburgh		NONE				1	Najee Harris	10	2-7-PIT 48	Touchdown
							3	Steven Sims	22	3-1-PIT 40	Touchdown
12/24	Detroit	1	Chuba Hubbard	30	1-10-CAR 22	Touchdown	4	Jared Goff	14	1-10-CAR 26	Downs
		1	Chuba Hubbard	35	1-15-CAR 47	Touchdown					
		1 2	D'Onta Foreman	21	1-10-CAR 25	Punt Touchdown					
		2	D'Onta Foreman	38	1-10-CAR 27	Touchdown Touchdown					
		2	Sam Darnold D'Onta Foreman	13 21	1-10-DET 16 1-10-CAR 44	Touchdown					
		2	Chuba Hubbard	33	2-6-CAR 18	Field Goal					
		3	D'Onta Foreman	15	1-10-CAR 26	Touchdown					
		4	D'Onta Foreman	28	2-9-DET 49	Field Goal					
01/01	at Tampa Bay	4	Sam Darnold	11	2-10-CAR 49	Field Goal	3	Julio Jones	13	1-10-TB 20	Blocked FG
01/08	at New Orleans							==			
TOTALS		46 - 1	879 (19.1), 5 TDS				54 - 9	35 (17.3), 3 TDS			
								, 0			

DRIVE CHARTS

V	WEEK 1: PANTHERS 24, BROWNS 26												SEPTEMBER 11, 2022												
١,	✓ PANTHERS														® BROWNS										
#	# RECD LOST POSS OBTAINED BEGAN PLAYS YDS PEN NET 1ST ENDED GIVEN UP													RECD	LOST	POSS	OBTAINED	BEGAN	PLAYS	YDS	PEN	NET	1ST	ENDED	GIVEN UP
1	15:00	13:29	1:31	Kickoff	CAR 22	3	-1	0	-1	0	CAR 21	Punt	1	13:29	09:17	4:12	Punt	CLE 35	8	29	0	29	2	CAR 36	Downs
2	09:17	06:45	2:32	Downs	CAR 36	3	6	-10	-4	0	CAR 32	Punt	2	06:45	01:53	4:52	Punt	CLE 35	8	29	-5	24	2	CAR 41	Punt
3	01:53	14:52	2:01	Punt	CAR 5	5	0	3	3	1	CAR 8	Punt	3	14:52	13:54	0:58	Punt	CLE 44	3	2	0	2	0	CLE 46	Punt
4	13:54	12:26	1:28	Punt	CAR 8	5	12	0	12	1	CAR 20	Int	4	12:26	10:49	1:37	Int	CAR 42	3	8	34	42	2	CAR 1	TD
5	10:49	09:19	1:30	Kickoff	CAR 25	3	3	0	3	0	CAR 28	Punt	5	09:19	04:46	4:33	Punt	CLE 22	8	78	0	78	3	CAR 24	TD
6	04:46	01:57	2:49	Kickoff	CAR 25	6	75	0	75	3	CLE 1	TD	6	01:57	00:21	1:36	Kickoff	CLE 40	9	42	10	52	3	CAR 8	Field Goal
7	00:21	00:00	0:21	Kickoff	CAR 25	2	-1	0	-1	0	CAR 25	End Half	7	15:00	07:42	7:18	Kickoff	CLE 26	13	63	-5	58	4	CAR 16	Field Goal
8	07:42	04:24	3:18	Kickoff	CAR 18	4	-3	6	3	1	CAR 21	Punt	8	04:24	02:35	1:49	Punt	CLE 33	3	8	-5	3	0	CLE 36	Punt
9	02:35	12:51	4:44	Punt	CAR 25	11	75	0	75	5	CLE 7	TD	9	12:51	06:13	6:38	Kickoff	CLE 25	10	57	0	57	3	CAR 18	Field Goal
10	06:13	06:02	0:11	Kickoff	CAR 25	1	75	0	75	1	CAR 25	TD	10	06:02	02:14	3:48	Kickoff	CLE 25	7	19	0	19	2	CLE 44	Punt
11	02:14	01:13	1:01	Punt	CAR 20	7	49	15	64	3	CLE 16	Field Goal	11	01:13	00:08	1:05	Kickoff	CLE 25	6	20	15	35	2	CAR 40	Field Goal
12	00:08	00:00	0:08	Kickoff	CAR 25	1	-3	0	-3	0	CAR 25	End Game													

1	VEEK	2: P	ANT	HERS 1	16, GI <i>I</i>	ANTS	19)												S	EP'	ΓEN	IBER 1	8, 2022
	4 P	ANTI	IER:	S									U GIANTS											
#	RECD	LOST	POSS	OBTAINED	BEGAN	PLAYS	YDS	PEN	NET	1ST	ENDED	GIVEN UP	#	RECD	LOST	POSS	OBTAINED	BEGAN	PLAYS	YDS	PEN	NET	1ST ENDED	GIVEN UP
1	15:00	14:52	0:08	Kickoff		0	0	0	0	0		Fumble	1	14:52	12:50	2:02	Fumble	CAR 22	4	4	0	4	0 CAR 18	Field Goal
2	12:50	10:17	2:33	Kickoff	CAR 25	5	10	5	15	1	CAR 36	Fumble	2	10:17	02:30	7:47	Fumble	CAR 40	13	25	0	25	3 CAR 15	Field Goal
3	02:30	12:15	5:15	Kickoff	CAR 29	13	58	0	58	4	NYG 13	Field Goal	3	12:15	08:49	3:26	Kickoff	NYG 25	5	18	-10	8	1 NYG 33	Punt
4	08:49	06:04	2:45	Punt	CAR 20	6	28	-5	23	1	CAR 43	Punt	4	06:04	05:19	0:45	Punt	NYG 11	3	4	0	4	0 NYG 15	Punt
5	05:19	00:56	4:23	Punt	NYG 48	10	34	0	34	3	NYG 14	Field Goal	5	00:56	00:00	0:56	Kickoff	NYG 25	3	9	0	9	0 NYG 34	End Half
6	13:27	12:27	1:00	Punt	CAR 33	3	62	5	67	4	NYG 16	TD	6	15:00	13:27	1:33	Kickoff	NYG 25	3	-1	0	-1	0 NYG 24	Punt
7	09:19	06:39	2:40	Kickoff	CAR 39	5	15	0	15	1	NYG 46	Punt	7	12:27	09:19	3:08	Kickoff	NYG 25	8	75	0	75	5 CAR 16	TD
8	04:51	03:14	1:37	Punt	CAR 35	3	8	0	8	0	CAR 43	Punt	8	06:39	04:51	1:48	Punt	NYG 15	5	16	-5	11	1 NYG 26	Punt
9	01:24	00:55	0:29	Punt	CAR 41	3	0	0	0	0	CAR 41	Punt	9	03:14	01:24	1:50	Punt	NYG 10	3	0	0	0	0 NYG 10	Punt
10	12:31	10:46	1:45	Kickoff	CAR 25	5	55	0	55	2	NYG 20	Field Goal	10	00:55	12:31	3:24	Punt	NYG 9	9	45	13	58	3 CAR 33	Field Goal
13	03:34	02:06	1:28	Kickoff	CAR 25	4	5	7	12	2	CAR 37	Punt	11	10:46	03:34	7:12	Kickoff	NYG 25	11	47	-10	37	3 CAR 38	Field Goal
Т										_			12	02:06	00:00	2:06	Punt	NYG 25	7	23	5	28	2 CAR 46	End Game

١	VEEK	3: PANTHERS 22, S	SAINT	S 14	1						SEPTEMBER 25, 2									ER 25, 2022		
	4	PANTHERS									◆ SAINTS											
#	RECD	LOST POSS OBTAINED	BEGAN	PLAYS	YDS I	PEN	NET '	IST	ENDED	GIVEN UP	#	RECD	LOST	POSS	OBTAINED	BEGAN	PLAYS	YDS	PEN	NET	IST ENDED	GIVEN UP
1	15:00	12:37 2:23 Kickoff	CAR 27	4	15	0	15	1	CAR 42	Punt	1	12:37	07:21	5:16	Punt	NO 11	8	67	-20	47	2 CAR 42	Punt
2	07:21	06:26 0:55 Punt	CAR 20	3	4	0	4	0	CAR 24	Punt	2	06:26	05:32	0:54	Punt	NO 30	2	-3	15	12	1 NO 45	Fumble
3	04:26	14:16 5:10 Punt	CAR 33	10	40	0	40	3	NO 27	Field Goal	3	05:32	04:26	1:06	Kickoff	NO 25	3	4	0	4	0 NO 29	Punt
4	11:44	10:05 1:39 Punt	CAR 29	3	-4	-5	-9	0	CAR 20	Punt	4	14:16	11:44	2:32	Kickoff	NO 25	3	11	-10	1	0 NO 26	Punt
5	08:32	02:56 5:36 Punt	CAR 18	10	52	0	52	3	NO 30	Field Goal	5	10:05	08:32	1:33	Punt	NO 35	3	13	-10	3	0 NO 38	Punt
6	00:27	00:00 0:27 Blocked FG, Downs	CAR 24	2	-6	0	-6	0	CAR 14	End Half	6	02:56	00:27	2:29	Kickoff	NO 19	10	70	0	70	2 CAR 11	Blocked FG, Downs
7	07:16	05:06 2:10 Missed FG	CAR 38	5	24	0	24	1	NO 38	Downs	7	15:00	07:16	7:44	Kickoff	NO 8	14	62	0	62	5 CAR 30	Missed FG
8	03:49	00:59 2:50 Punt	CAR 19	6	37	0	37	1	NO 44	Punt	8	05:06	03:49	1:17	Downs	NO 38	3	4	0	4	0 NO 42	Punt
9	12:31	12:06 0:25 Kickoff	CAR 33	2	67	0	67	1	CAR 33	TD	9	00:59	12:31	3:28	Punt	NO 11	10	89	0	89	5 CAR 5	TD
1	11:19	08:19 3:00 Int	NO 35	7	19	0	19	1	NO 16	Field Goal	10	12:06	11:19	0:47	Kickoff	NO 25	3	11	0	11	1 NO 36	Int
1	06:50	03:28 3:22 Punt	CAR 14	6	37 -	-10	27	1	CAR 41	Punt	11	08:19	06:50	1:29	Kickoff	NO 25	3	6	-10	-4	0 NO 21	Punt
1:	02:22	00:17 2:05 Kickoff	CAR 46	3	9	0	9	0	NO 45	Punt	12	03:28	02:22	1:06	Punt	NO 10	3	90	0	90	3 CAR 4	TD
13	00:08	00:00 0:08 Int		1	-1	0	-1	0		End Game	13	00:17	00:08	0:09	Punt	NO 1	1	0	0	0	0 NO 1	Int

۷	NEEK 4: PANTHERS 16, CARDINALS 26																					OC.	TO	BER :	2, 2022	
	→ PANTHERS														© CARDINALS											
# RECD LOST POSS OBTAINED BEGAN PLAYS YDS PEN NET 1ST ENDED GIVEN UP																										
1	12:59	10:53	2:06	Punt	CAR 30	4	9	0	9	0	CAR 39	Downs	1	15:00	12:59	2:01	Kickoff	ARI 24	3	16	-10	6	0	ARI 30	Punt	
2	07:28	06:28	1:00	Downs	CAR 14	3	8	0	8	0	CAR 22	Punt	2	10:53	07:28	3:25	Downs	CAR 39	6	25	0	25	1	CAR 10	Downs	
3	04:55	14:51	5:04	Punt	CAR 10	8	35	0	35	3	CAR 45	Punt	3	06:28	04:55	1:33	Punt	ARI 34	3	4	0	4	0 .	ARI 38	Punt	
4	08:57	06:53	2:04	Downs	ARI 42	4	6	0	6	1	ARI 32	Fumble	4	14:51	12:13	2:38	Punt	ARI 16	5	15	0	15	1	ARI 31	Int	
5	03:34	01:05	2:29	Kickoff	CAR 24	7	34	0	34	2	ARI 42	Int	5	12:13	08:57	3:16	Kickoff	ARI 18	7	24	0	24	1	ARI 42	Downs	
6	00:21	00:00	0:21	Punt	CAR 35	5	29	0	29	1	ARI 36	Field Goal	6	06:53	03:34	3:19	Fumble	ARI 35	8	45	5	50	2	CAR 15	Field Goal	
7	15:00	12:50	2:10	Kickoff	CAR 25	3	-4	0	-4	0	CAR 21	Punt	7	01:05	00:21	0:44	Int	ARI 18	3	8	0	8	0	ARI 26	Punt	
8	07:42	05:48	1:54	Kickoff	CAR 25	4	16	-5	11	1	CAR 36	Punt	8	12:50	07:42	5:08	Punt	ARI 11	9	62	27	89	5	CAR 2	TD	
9	11:22	11:08	0:14	Kickoff	CAR 25	1	0	0	0	0	CAR 25	Int	9	05:48	11:22	9:26	Punt	ARI 22	15	83	-26	57	6	CAR 21	Field Goal	
10	10:26	09:13	1:13	Kickoff	CAR 22	4	9	0	9	0	CAR 31	Downs	10	11:08	10:26	0:42	Int	CAR 5	2	5	0	5	1	CAR 4	TD	
11	07:37	04:47	2:50	Kickoff	CAR 26	9	74	0	74	3	ARI 13	TD	11	09:13	07:37	1:36	Downs	CAR 31	3	31	0	31	1	CAR 23	TD	
											12	04:47	00:00	4:47	Kickoff	CAR 49	8	20	0	20	2	CAR 28	End Game			

DRIVE CHARTS

٧	VEEK	5: P	ANT	HERS 1	5, 49E	RS 3	37															00	TO	BER	9, 2022
	4 P															S									
#	RECD	LOST	POSS	OBTAINED	BEGAN	PLAYS	YDS	PEN	NET	1ST	ENDED	GIVEN UP	#	RECD	LOST	POSS	OBTAINED	BEGAN	PLAYS	YDS	PEN	NET	1ST	ENDED	GIVEN UP
1	11:40	09:54	1:46	Kickoff	CAR 16	3	9	0	9	0	CAR 25	Punt	1	15:00	11:40	3:20	Kickoff	SF 25	7	75	0	75	3	CAR 9	TD
2	07:09	02:10	4:59	Fumble	CAR 44	10	33	0	33	2	SF 23	Missed FG	2	09:54	07:09	2:45	Punt	SF 15	6	30	0	30	2	SF 38	Fumble
3	12:56	07:59	4:57	Kickoff	CAR 22	9	63	-10	53	3	SF 25	Field Goal	3	02:10	12:56	4:14	Missed FG	SF 31	8	43	-5	38	2	CAR 31	Field Goal
4	05:33	04:03	1:30	Punt	CAR 7	3	6	0	6	0	CAR 13	Punt	4	07:59	05:33	2:26	Kickoff	SF 25	5	30	0	30	1	CAR 45	Punt
5	01:43	00:43	1:00	Blocked FG	CAR 22	4	18	-10	8	1	CAR 30	Int	5	04:03	01:43	2:20	Punt	SF 46	7	29	0	29	2	CAR 25	Blocked FG
6	00:43	00:04	0:39	Kickoff	CAR 31	3	4	5	9	0	CAR 40	Punt	6	00:04	00:00	0:04	Punt	SF 15	1	-1	0	-1	0	SF 15	End Half
7	15:00	11:57	3:03	Kickoff	CAR 49	7	51	0	51	2	SF 19	TD	7	11:57	06:32	5:25	Kickoff	SF 25	10	72	3	75	5	CAR 4	TD
8	06:32	03:40	2:52	Kickoff		6	31	0	31	1	SF 19	Field Goal	8	03:40	12:31	6:09	Kickoff	SF 25	12	75	0	75	5	CAR 1	TD
9	12:31	06:51	5:40	Kickoff	CAR 25	12	55	4	59	3	SF 16	Field Goal	9	06:51	04:29	2:22	Kickoff	SF 26	4	42	-15	27	1	CAR 47	Punt
10	04:29	04:06	0:23	Punt	CAR 10	4	-7	0	-7	0	CAR 10	Downs	10	04:06	03:15	0:51	Downs	CAR 3	2	3	0	3	1	CAR 5	TD
11	03:15	00:22	2:53	Kickoff	CAR 25	8	45	0	45	3	SF 30	Downs	11	00:22	00:00	0:22	Downs	SF 30	1	-1	0	-1	0	SF 30	End Game

٧	VEEK	6: P	ANT	HERS	10, RA	MS 2	24														0	CT	OBER 1	6, 2022
	♠ P	ANTI	IER	S										🔑 R	AMS									
#	RECD	LOST	POSS	OBTAINED	BEGAN	PLAYS	YDS	PEN	NET	181	ENDED	GIVEN UP	#	RECD	LOST	POSS	OBTAINED	BEGAN	PLAYS	YDS	PEN	NET	1ST ENDED	GIVEN UP
1	15:00	08:38	6:22	Kickoff	CAR 25	12	61	-10	51	3	LAR 24	Field Goal	1	08:38	04:57	3:41	Kickoff	LAR 35	5	15	-10	5	1 LAR 40	Punt
2	04:57	00:14	4:43	Punt	CAR 13	7	44	-5	39	2	LAR 48	Punt	2	00:14	13:41	1:33	Punt	LAR 7	3	9	0	9	0 LAR 16	Punt
3	13:41	11:32	2:09	Punt	CAR 24	3	4	0	4	0	CAR 28	Punt	3	11:32	03:34	7:58	Punt	LAR 27	13	88	-15	73	6 CAR 5	TD
4	03:34	02:35	0:59	Kickoff	CAR 25	3	9	0	9	0	CAR 34	Punt	4	02:35	01:58	0:37	Punt	LAR 20	2	3	0	3	0 LAR 23	Int
5	00:16	00:00	0:16	Punt	CAR 35	1	-1	0	-1	0	CAR 35	End Half	5	01:58	00:16	1:42	Kickoff	LAR 25	3	13	-5	8	0 LAR 33	Punt
6	12:24	11:23	1:01	Punt	CAR 37	3	4	0	4	0	CAR 41	Punt	6	15:00	12:24	2:36	Kickoff	LAR 25	3	1	-5	-4	0 LAR 21	Punt
7	04:37	03:01	1:36	Kickoff	CAR 25	3	7	0	7	0	CAR 32	Punt	7	11:23	04:37	6:46	Punt	LAR 10	12	72	15	87	5 CAR 3	Field Goal
8	00:11	13:32	1:39	Kickoff	CAR 20	3	5	0	5	0	CAR 25	Punt	8	03:01	00:11	2:50	Punt	LAR 20	5	80	0	80	4 CAR 17	TD
9	08:15	06:04	2:11	Kickoff	CAR 25	4	10	0	10	1	CAR 35	Punt	9	13:32	08:15	5:17	Punt	LAR 39	10	61	0	61	5 CAR 2	TD
10	04:19	02:20	1:59	Punt	CAR 33	6	60	0	60	2	LAR 7	Int	10	06:04	04:19	1:45	Punt	LAR 14	3	11	-5	6	0 LAR 20	Punt
_										_			11	02:20	00:00	2:20	Int	LAR 20	5	7	0	7	1 LAR 29	End Game

W	EEK	7: P	NTI	HERS 2	1, BUC	CCAN	IEE	RS	3												0	CT	OE	BER 2	3, 2022
,	₽ P	ANTI	IER:	S									1	🧡 B	UCC	ANE	ERS								
#	RECD	LOST	POSS	OBTAINED	BEGAN	PLAYS	YDS	PEN	NET	1ST	ENDED	GIVEN UP	#	RECD	LOST	POSS	OBTAINED	BEGAN	PLAYS	YDS	PEN	NET	1ST	ENDED	GIVEN UP
1	12:45	10:59	1:46	Punt	CAR 10	3	9	0	9	0	CAR 19	Punt	1	15:00	12:45	2:15	Kickoff	TB 25	5	10	0	10	1	TB 35	Punt
2	06:45	04:20	2:25	Punt	CAR 20	3	9	0	9	0	CAR 29	Punt	2	10:59	06:45	4:14	Punt	TB 27	7	33	0	33	2	CAR 40	Punt
3	14:48	07:48	7:00	Punt	CAR 10	11	54	-5	49	3	TB 41	Punt	3	04:20	14:48	4:32	Punt	TB 22	7	36	-5	31	2	CAR 47	Punt
4	03:16	00:29	2:47	Punt	CAR 20	6	80	0	80	4	TB 20	TD	4	07:48	03:16	4:32	Punt	TB 20	8	18	0	18	2	TB 38	Punt
5	15:00	13:53	1:07	Kickoff	CAR 25	3	6	0	6	0	CAR 31	Punt	5	00:29	00:00	0:29	Kickoff	TB 23	4	30	0	30	2	TB 43	End Half
6	11:36	09:42	1:54	Punt	CAR 20	3	2	0	2	0	CAR 22	Punt	6	13:53	11:36	2:17	Punt	TB 28	5	20	0	20	1	TB 48	Punt
7	06:19	05:01	1:18	Downs	CAR 25	3	7	-5	2	0	CAR 27	Punt	7	09:42	06:19	3:23	Punt	TB 30	7	45	0	45	2	CAR 25	Downs
8	04:00	03:11	0:49	Punt	CAR 23	3	77	0	77	2	TB 17	TD	8	05:01	04:00	1:01	Punt	TB 17	3	7	0	7	0	TB 24	Punt
9	13:38	09:33	4:05	Kickoff	CAR 25	7	75	0	75	3	TB 29	TD	9	03:11	13:38	4:33	Kickoff	TB 25	14	72	-5	67	4	CAR 8	Field Goal
10	07:15	01:02	6:13	Downs	CAR 28	8	24	10	34	2	TB 38	Punt	10	09:33	07:15	2:18	Kickoff	TB 34	5	43	-5	38	1	CAR 28	Downs
_													11	01:02	00:00	1:02	Punt	TB 13	2	8	0	8	0	TB 20	End Game

٧	/EEK	8: P	ANT	HERS:	34, FA	LCO	NS	37													00	CTC	BER 30	o, 2022
	₽	ANTI	IER	S										F	ALC	ONS								
#	RECD	LOST	POSS	OBTAINED	BEGAN	PLAYS	YDS	PEN	NET	1ST	ENDED	GIVEN UP	#	RECD	LOST	POSS	OBTAINED	BEGAN	PLAYS	YDS	PEN	NET	1ST ENDED	GIVEN UP
1	14:46	12:28	2:18	Int	CAR 20	5	9	15	24	1	CAR 44	Punt	1	15:00	14:46	0:14	Kickoff	ATL 25	2	0	0	0	0 ATL 25	Int
2	09:23	06:50	2:33	Punt	ATL 37	6	18	0	18	1	ATL 19	Field Goal	2	12:28	09:23	3:05	Punt	ATL 12	4	0	0	0	1 ATL 12	Punt
3	02:14	01:15	0:59	Punt	CAR 19	3	5	0	5	0	CAR 24	Punt	3	06:50	02:14	4:36	Kickoff	ATL 8	7	33	0	33	2 ATL 41	Punt
4	10:13	04:51	5:22	Kickoff	CAR 25	12	79	-4	75	5	ATL 2	TD	4	01:15	10:13	6:02	Punt	ATL 31	10	74	-5	69	5 CAR 2	TD
5	01:41	00:41	1:00	Punt	CAR 10	4	27	0	27	2	CAR 37	Int	5	04:51	01:41	3:10	Kickoff	ATL 14	5	17	0	17	1 ATL 31	Punt
6	00:41	00:00	0:41	Kickoff	CAR 25	4	33	0	33	2	CAR 38	End Half	6	11:33	09:26	2:07	Kickoff	ATL 25	3	-2	0	-2	0 ATL 23	Punt
7	15:00	11:33	3:27	Kickoff	CAR 25	9	51	0	51	2	ATL 24	Field Goal	7	06:25	01:40	4:45	Punt	ATL 38	8	62	0	62	4 CAR 25	TD
8	09:26	06:25	3:01	Punt	CAR 17	5	27	-15	12	1	CAR 29	Punt	8	11:46	07:33	4:13	Kickoff	ATL 20	8	68	0	68	2 CAR 12	Field Goal
9	01:40	11:46	4:54	Kickoff	CAR 25	10	75	0	75	4	ATL 1	TD	9	03:06	02:14	0:52	Kickoff	ATL 25	4	80	-5	75	3 CAR 47	TD
10	07:33	03:06	4:27	Kickoff	CAR 40	7	80	-20	60	3	ATL 12	TD	10	01:39	00:36	1:03	Downs	CAR 18	4	7	-5	2	0 CAR 16	Field Goal
11	02:14	01:39	0:35	Kickoff	CAR 25	4	-7	0	-7	0	CAR 18	Downs	11	00:12	00:00	0:12	Kickoff	ATL 25	2	-1	0	-1	0 ATL 25	End Half
12	00:36	00:12	0:24	Kickoff	CAR 25	3	75	0	75	2	CAR 38	TD	12	10:00	07:44	2:16	Kickoff	ATL 14	5	13	0	13	1 ATL 27	Int
13	07:44	05:54	1:50	Int	ATL 20	4	6	0	6	0	ATL 14	Missed FG	13	05:54	01:55	3:59	Missed FG	ATL 22	8	55	0	55	2 CAR 23	Field Goal

DRIVE CHARTS

٧	VEEK	9: P	ANT	HERS 2	1, BEN	GALS	\$ 42	2													N	OVE	M	BER	6, 2022
	∕ ₹ P	ANTI	IER:	S									7	🗷 B	ENG.	ALS									
#	RECD	LOST	POSS	OBTAINED	BEGAN	PLAYS	YDS	PEN	NET	1ST	ENDED	GIVEN UP	#	RECD	LOST	POSS	OBTAINED	BEGAN	PLAYS	YDS	PEN	NET	1ST	ENDED	GIVEN UP
1	09:42	07:37	2:05	Kickoff	CAR 25	3	6	0	6	0	CAR 31	Punt	1	15:00	09:42	5:18	Kickoff	CIN 10	9	90	0	90	5	CAR 2	TD
2	06:37	05:27	1:10	Punt	CAR 26	3	2	0	2	0	CAR 28	Punt	2	07:37	06:37	1:00	Punt	CIN 30	3	6	0	6	0	CIN 36	Punt
3	14:37	12:38	1:59	Kickoff	CAR 25	3	7	-5	2	0	CAR 27	Punt	3	05:27	14:37	5:50	Punt	CIN 29	10	76	-5	71	5	CAR 1	TD
4	07:29	06:36	0:53	Kickoff	CAR 21	2	4	0	4	0	CAR 25	Int	4	12:38	07:29	5:09	Punt	CIN 41	9	54	5	59	5	CAR 3	TD
5	03:45	02:02	1:43	Kickoff	CAR 25	4	10	5	15	1	CAR 40	Punt	5	06:36	03:45	2:51	Int	CAR 42	5	42	0	42	3	CAR 1	TD
6	01:31	01:09	0:22	Punt	CAR 11	2	3	0	3	0	CAR 14	Int	6	02:02	01:31	0:31	Punt	CIN 15	4	25	0	25	1	CIN 40	Punt
7	00:04	00:00	0:04	Kickoff		0	0	0	0	0		Fumble	7	01:09	00:04	1:05	Int	CAR 23	5	18	5	23	2	CAR 12	TD
8	15:00	10:52	4:08	Kickoff	CIN 37	8	42	-5	37	3	CIN 8	TD	8	10:52	04:38	6:14	Kickoff	CIN 25	11	80	-5	75	5	CAR 14	TD
9	04:38	03:42	0:56	Kickoff	CAR 25	3	6	0	6	0	CAR 31	Punt	9	03:42	12:48	5:54	Punt	CIN 19	9	29	0	29	2	CIN 48	Punt
10	12:48	07:47	5:01	Punt	CAR 14	10	86	0	86	5	CIN 21	TD	10	07:47	03:47	4:00	Kickoff	CIN 23	6	47	0	47	2	CAR 30	Missed FG
11	03:47	01:29	2:18	Missed FG	CAR 38	10	62	0	62	4	CIN 2	TD	11	01:29	00:00	1:29	Kickoff	CIN 16	2	-3	0	-3	0	CIN 15	End Game

٧	WEEK 10: PANTHERS 25, FALCONS 15																				NO.	VEN	IBER 1	0, 2022
	₽ P	ANTI	IER	S										₹ F	ALC	INS								
#	RECD	LOST	POSS	OBTAINED	BEGAN	PLAYS	YDS	PEN	NET	181	ENDED	GIVEN UP	#	RECD	LOST	POSS	OBTAINED	BEGAN	PLAYS	YDS	PEN	NET	1ST ENDED	GIVEN UP
1	11:21	06:59	4:22	Punt	CAR 31	10	41	0	41	3	ATL 28	Field Goal	1	15:00	11:21	3:39	Kickoff	ATL 17	6	9	0	9	1 ATL 26	Punt
2	02:39	07:43	9:56	Punt	CAR 9	15	61	-5	56	5	ATL 35	Punt	2	06:59	02:39	4:20	Kickoff	ATL 34	8	33	-9	24	2 CAR 42	Punt
3	05:26	04:34	0:52	Punt	ATL 43	2	43	0	43	1	ATL 41	TD	3	07:43	05:26	2:17	Punt	ATL 3	3	9	0	9	0 ATL 12	Punt
4	04:11	01:47	2:24	Int	ATL 45	7	14	0	14	1	ATL 31	Field Goal	4	04:34	04:11	0:23	Kickoff	ATL 25	2	0	0	0	0 ATL 25	Int
5	15:00	14:13	0:47	Kickoff	CAR 25	3	6	-12	-6	0	CAR 19	Punt	5	01:47	00:00	1:47	Kickoff	ATL 25	8	45	15	60	4 CAR 15	Field Goal
6	10:46	09:01	1:45	Punt	CAR 2	3	7	-1	6	0	CAR 8	Punt	6	14:13	10:46	3:27	Punt	ATL 29	5	38	-8	30	2 CAR 41	Punt
7	06:15	01:51	4:24	Kickoff	CAR 16	7	94	-10	84	4	ATL 12	TD	7	09:01	06:15	2:46	Punt	CAR 42	6	31	11	42	4 CAR 7	TD
8	14:47	09:22	5:25	Punt	CAR 24	11	54	0	54	4	ATL 22	Field Goal	8	01:51	14:47	2:04	Kickoff	ATL 25	4	23	0	23	1 ATL 48	Punt
9	07:32	05:18	2:14	Downs	ATL 40	3	0	0	0	0	ATL 40	Punt	9	09:22	07:32	1:50	Kickoff	ATL 27	6	13	0	13	1 ATL 48	Downs
10	02:56	02:33	0:23	Kickoff	CAR 25	3	3	0	3	0	CAR 28	Punt	10	05:18	02:56	2:22	Punt	ATL 3	8	97	0	97	5 CAR 25	TD
11	01:50	00:10	1:40	Downs	ATL 19	4	10	-10	0	0	ATL 19	Field Goal	11	02:33	01:50	0:43	Punt	ATL 34	4	-15	0	-15	0 ATL 26	Downs
													12	00:10	00:00	0:10	Kickoff	ATL 20	1	8	0	8	0 ATL 20	End Game

N	/EEK	11:1	PAN	THERS	3, RA	VEN	S 1	3													101	/EN	1B	ER 20	0, 2022
,	♠ P	ANTI	IER:	S										🗪 R	AVE	IS									
#	RECD	LOST	POSS	OBTAINED	BEGAN	PLAYS	YDS	PEN	NET	1ST	ENDED	GIVEN UP	#	RECD	LOST	POSS	OBTAINED	BEGAN	PLAYS	YDS	PEN	NET	IST E	ENDED	GIVEN UP
1	12:30	07:30	5:00	Punt	CAR 20	7	19	5	24	2	CAR 44	Punt	1	15:00	12:30	2:30	Kickoff	BAL 25	5	37	-5	32	2 (CAR 43	Punt
2	05:18	03:45	1:33	Punt	CAR 25	3	5	0	5	0	CAR 30	Punt	2	07:30	05:18	2:12	Punt	BAL 17	3	-4	0	-4	0 1	BAL 13	Punt
3	14:52	12:35	2:17	Punt	CAR 17	3	6	0	6	0	CAR 23	Punt	3	03:45	14:52	3:53	Punt	BAL 29	6	26	0	26	1 (CAR 45	Punt
4	09:19	03:38	5:41	Int	CAR 35	8	33	-20	13	2	CAR 48	Punt	4	12:35	09:19	3:16	Punt	BAL 49	6	22	0	22	2 (CAR 29	Int
5	15:00	13:41	1:19	Kickoff	CAR 31	3	4	0	4	0	CAR 35	Punt	5	03:38	00:00	3:38	Punt	BAL 10	15	76	0	76	5 (CAR 14	Field Goal
6	11:22	08:07	3:15	Punt	CAR 46	9	28	12	40	2	BAL 14	Field Goal	6	13:41	11:22	2:19	Punt	BAL 6	3	1	0	1	0 1	BAL 7	Punt
7	03:53	00:27	3:26	Punt	CAR 6	6	33	5	38	3	CAR 44	Punt	7	08:07	03:53	4:14	Kickoff	BAL 25	8	49	-15	34	3 (CAR 41	Punt
8	08:27	08:14	0:13	Kickoff	CAR 25	2	4	0	4	0	CAR 25	Fumble	8	00:27	08:27	7:00	Punt	BAL 14	12	72	-5	67	4 (CAR 19	Field Goal
9	07:16	05:26	1:50	Kickoff	CAR 40	4	-5	0	-5	0	CAR 43	Downs	9	08:14	07:16	0:58	Fumble	CAR 31	2	30	1	31	2 (CAR 1	TD
10	04:31	03:28	1:03	Punt	CAR 13	4	23	5	28	2	CAR 41	Int	10	05:26	04:31	0:55	Downs	CAR 35	4	5	-10	-5	0 (CAR 40	Punt
11	01:52	00:43	1:09	Punt	CAR 19	6	55	-5	50	2	BAL 31	Int	11	03:28	01:52	1:36	Int	CAR 41	3	-5	5	0	0 (CAR 41	Punt
													12	00:43	00:00	0:43	Int	BAL 44	1	-1	0	-1	0 1	BAL 44	End Game

W	EEK	12: 1	PAN	THERS	23, B	RON	CO	S 1	10											N	07	EΜ	BI	ER 27	, 2022
	∢ P	ANTI	HER	S										♣	RON	CO	S								
	RECD		POSS	OBTAINED	BEGAN					181	ENDED	GIVEN UP		RECD	LOST	POSS	OBTAINED	BEGAN	PLAYS					ENDED	GIVEN UP
1	15:00	12:40	2:20	Kickoff	CAR 25	4	19	0	19	1	CAR 44	Punt	1	12:40	11:05	1:35	Punt	DEN 5	3	-1	0	-1	0	DEN 4	Punt
2	11:05	09:33	1:32	Punt	DEN 41	3	2	-10	-8	0	DEN 49	Punt	2	09:33	07:30	2:03	Punt	DEN 12	3	9	0	9	0	DEN 21	Punt
3	07:30	00:30	7:00	Punt	CAR 29	11	71	0	71	5	DEN 5	TD	3	00:30	12:46	2:44	Kickoff	DEN 25	5	13	0	13	1	DEN 38	Punt
4	10:11	04:42	5:29	Kickoff	CAR 25	10	51	0	51	3	DEN 24	Field Goal	4	12:46	10:11	2:35	Muffed Punt	CAR 27	5	18	0	18	1	CAR 9	Field Goal
5	03:56	01:48	2:08	Fumble	CAR 21	3	18	-10	8	0	CAR 29	Punt	5	04:42	03:56	0:46	Kickoff	DEN 25	3	52	0	52	1	CAR 23	Fumble
6	00:54	00:30	0:24	Punt	CAR 17	3	2	0	2	0	CAR 19	Punt	6	01:48	00:54	0:54	Punt	DEN 15	5	15	0	15	1	DEN 30	Punt
7	13:34	07:21	6:13	Punt	CAR 28	10	72	0	72	5	DEN 2	TD	7	00:30	00:00	0:30	Punt	DEN 29	5	33	0	33	2	CAR 38	Missed FG
8	04:12	01:54	2:18	Punt	CAR 15	3	8	0	8	0	CAR 23	Punt	8	15:00	13:34	1:26	Kickoff	DEN 25	3	8	0	8	0	DEN 33	Punt
9	00:52	13:33	2:19	Punt	CAR 25	7	67	0	67	2	DEN 8	Field Goal	9	07:21	04:12	3:09	Kickoff	DEN 28	6	22	-15	7	1	DEN 35	Punt
10	13:24	08:59	4:25	Fumble	DEN 35	7	17	0	17	1	DEN 18	Field Goal	10	01:54	00:52	1:02	Punt	DEN 9	3	9	0	9	0	DEN 18	Punt
11	02:55	00:00	2:55	Downs	DEN 43	7	22	0	22	2	DEN 20	End Game	11	13:33	13:24	0:09	Kickoff		0	0	0	0	0		Fumble
12	02:55	00:00	2:55	Downs	DEN 43	7	22	0	22	2	DEN 20	End Game	12	08:59	03:19	5:40	Kickoff	DEN 23	14	68	9	77	7	CAR 1	TD
													13	03:19	02:55	0:24	Onside Kick	DEN 43	4	0	0	0	0	DEN 43	Downs

DRIVE CHARTS

W	/EEK	14: 1	PAN	THERS	30, S	EAH	٩W	KS	24											[E	EN	ИB	ER 11	, 2022
,	₽	ANTI	IER	S										⇒ S	EAH/	WK	S								
#	RECD	LOST	POSS	OBTAINED	BEGAN	PLAYS	YDS	PEN	NET	181	ENDED	GIVEN UP	#	RECD	LOST	POSS	OBTAINED	BEGAN	PLAYS	YDS	PEN	NET	1ST I	ENDED	GIVEN UP
1	15:00	07:05	7:55	Kickoff	CAR 28	13	53	-10	43	3	SEA 29	Field Goal	1	07:05	06:49	0:16	Kickoff	SEA 25	1	0	0	0	0 :	SEA 25	Int
2	06:49	06:44	0:05	Int	SEA 13	1	13	0	13	1	SEA 13	TD	2	06:44	04:27	2:17	Kickoff	SEA 25	5	7	5	12	1	SEA 37	Punt
3	04:27	12:35	6:52	Punt	CAR 26	12	74	0	74	6	SEA 2	TD	3	12:35	09:26	3:09	Kickoff	SEA 33	7	67	0	67	3	CAR 4	TD
4	09:26	07:57	1:29	Kickoff	CAR 25	3	-7	0	-7	0	CAR 18	Punt	4	07:57	06:18	1:39	Punt	SEA 42	3	6	-5	1	0	SEA 43	Int
5	06:18	02:09	4:09	Int	SEA 39	8	14	11	25	2	SEA 14	Field Goal	5	02:09	00:16	1:53	Kickoff	CAR 46	9	46	0	46	3	CAR 12	TD
6	00:16	00:00	0:16	Kickoff	CAR 25	1	0	0	0	0	CAR 25	End Half	6	15:00	10:00	5:00	Kickoff	SEA 40	9	51	0	51	3	CAR 9	Field Goal
7	10:00	08:13	1:47	Kickoff	CAR 25	3	8	0	8	0	CAR 33	Punt	7	08:13	07:14	0:59	Punt	SEA 20	3	0	0	0	0	SEA 20	Punt
8	07:14	00:34	6:40	Punt	CAR 31	14	66	0	66	4	SEA 3	Downs	8	00:34	12:23	3:11	Downs	SEA 4	8	33	0	33	3	SEA 37	Punt
9	12:23	06:57	5:26	Punt	CAR 26	10	74	0	74	5	SEA 8	TD	9	06:57	06:17	0:40	Kickoff	SEA 25	3	2	0	2	0 :	SEA 27	Punt
10	06:17	01:56	4:21	Punt	CAR 35	9	34	10	44	3	SEA 21	Field Goal	10	01:56	00:16	1:40	Kickoff	SEA 25	6	75	0	75	3	CAR 24	TD
11	00:16	00:00	0:16	Kickoff	SEA 41	1	-1	0	-1	0	SEA 41	End Game													

١	VEEK	15:	PAN	ITHER:	S 16, S	TEEL	LER	S 2	24											I	DEC	EN	BE	R 18	3, 2022
	4	PANT	HER	IS										€ :	STEE	LER:	S								
#	RECD	LOST	POSS	OBTAINED	BEGAN	PLAYS	YDS	PEN	NET	1ST	ENDED	GIVEN UP	#	RECD	LOST	POSS	OBTAINED	BEGAN	PLAYS	YDS	PEN	NET 1	ST E	NDED	GIVEN UP
1	15:00	12:54	2:06	Kickoff	CAR 25	3	8	0	8	0	CAR 33	Punt	1	12:54	05:48	7:06	Punt	PIT 33	12	67	0	67	6 C	CAR 7	TD
2	05:48	14:12	6:36	Kickoff	CAR 15	11	90	-5	85	5	PIT 5	TD	2	14:12	08:20	5:52	Kickoff	PIT 25	10	75	0	75	4 C	CAR 2	TD
3	08:20	06:20	2:00	Kickoff	CAR 25	3	7	-5	2	0	CAR 27	Punt	3	06:20	04:42	1:38	Punt	PIT 30	3	5	0	5	0 P	PIT 35	Punt
4	04:42	03:36	1:06	Punt	CAR 27	3	-9	0	-9	0	CAR 18	Punt	4	03:36	01:27	2:09	Punt	PIT 33	5	23	0	23	1 C	CAR 44	Punt
5	01:27	00:42	0:45	Punt	CAR 20	3	8	0	8	0	CAR 28	Punt	5	00:42	00:00	0:42	Punt	PIT 9	1	8	0	8	0 P	PIT 9	End Half
6	03:17	11:52	6:25	Kickoff	CAR 25	11	49	15	64	3	PIT 11	Field Goal	6	15:00	03:17	11:43	Kickoff	PIT 9	21	106	-15	91	8 C	CAR 1	TD
7	10:21	06:15	4:06	Punt	CAR 27	7	27	32	59	3	PIT 14	Field Goal	7	11:52	10:21	1:31	Kickoff	PIT 25	3	-6	0	-6	0 P	PIT 19	Punt
8	01:04	00:19	0:45	Kickoff	CAR 37	5	29	0	29	1	PIT 34	Field Goal	8	06:15	01:04	5:11	Kickoff	PIT 25	13	48	-5	43	3 C	CAR 32	Field Goal
													9	00:19	00:00	0:19	Kickoff	CAR 43	1	-1	0	-1	0 C	CAR 43	End Game

N	VEEK	16: 1	PAN	THERS	37, L	IONS	23	3													DE	CEN	ИB	ER 24	4, 2022
	₽ P	ANTI	HER	S										v≥ L	IONS										
#	RECD	LOST	POSS	OBTAINED	BEGAN	PLAYS	YDS	PEN	NET	1ST	ENDED	GIVEN UP	#	RECD	LOST	POSS	OBTAINED	BEGAN	PLAYS	YDS	PEN	NET	1ST	ENDED	GIVEN UP
1	15:00	11:57	3:03	Kickoff	CAR 22	5	83	-5	78	4	DET 7	TD	1	11:57	08:38	3:19	Kickoff	DET 40	8	60	0	60	3	CAR 3	TD
2	08:38	06:07	2:31	Kickoff	CAR 25	4	30	-5	25	1		Punt	2	06:07	14:17	6:50	Punt	DET 9	13	79	3	82	6	CAR 8	Fumble
3	14:17	09:35	4:42	Fumble	CAR 9	8	91	0	91	5	DET 3	TD	3	09:35	08:34	1:01	Kickoff	DET 28	3	4	0	4	0	DET 32	Punt
4	08:34	02:08	6:26	Punt	CAR 8	11	87	5	92	6	DET 4	TD	4	02:08	00:59	1:09	Kickoff	DET 25	3	9	0	9	0	DET 34	Punt
5	00:59	00:00	0:59	Punt	CAR 14	7	73	-5	68	4	DET 18	Field Goal	5	15:00	12:46	2:14	Kickoff	DET 30	3	-3	0	-3	0	DET 27	Punt
6	12:46	09:12	3:34	Punt	CAR 26	7	74	0	74	4	DET 5	TD	6	09:12	08:05	1:07	Kickoff	DET 21	3	-9	0	-9	0	DET 12	Punt
7	08:05	06:21	1:44	Punt	CAR 45	3	3	0	3	0	CAR 48	Punt	7	06:21	03:09	3:12	Punt	DET 20	7	80	0	80	2	CAR 7	TD
8	03:09	13:13	4:56	Kickoff	CAR 31	10	32	15	47	3	DET 22	Field Goal	8	13:13	10:28	2:45	Kickoff	DET 48	6	45	0	45	2	CAR 7	Downs
9	10:28	05:36	4:52	Downs	CAR 7	6	61	-5	56	2	DET 37	Punt	9	05:36	03:46	1:50	Punt	DET 13	8	83	4	87	5	CAR 1	TD
10	03:46	01:56	1:50	Kickoff		6	37	-5	32	1	DET 18	Field Goal	10	01:56	00:36	1:20	Kickoff	DET 22	8	32	30	62	4	CAR 16	Field Goal
11	00.36	00.00	0.36	Kickoff	DET 38	1	1	Λ	- 1	Λ	DET 38	End Camo													

W	EEK	17:	PAN	THERS:	24, BL	ICC/	\NE	ER	es :	30												JA	NL	JARY	1, 2023
	∢ P	ANT	HER	S									7	🧡 B	UCC	ANE	ERS								
#				OBTAINED	BEGAN			PEN			ENDED						OBTAINED	BEGAN						ENDED	GIVEN UP
1	15:00	11:39	3:21	Kickoff	CAR 25	6	69	6	75	5	TB 17	TD	1	11:39	09:06	2:33	Kickoff	TB 25	5	46	-5	41	2	TB 42	Fumble
2	09:06	07:05	2:01	Fumble	CAR 33	3	9	0	9	0	CAR 42	Punt	2	07:05	04:23	2:42	Punt	TB 17	4	18	0	18	1	TB 35	Punt
3	04:23	03:21	1:02	Punt	CAR 24	3	0	0	0	0	CAR 24	Punt	3	03:21	12:00	6:21	Punt	TB 19	14	46	0	46	4	CAR 35	Missed FG
4	12:00	07:51	4:09	Missed FG	CAR 43	8	57	0	57	3	TB 24	TD	4	07:51	05:34	2:17	Kickoff	TB 25	3	2	-10	-8	0	TB 17	Punt
5	05:34	03:02	2:32	Punt	CAR 33	3	9	0	9	0	CAR 42	Punt	5	03:02	02:10	0:52	Punt	TB 20	4	80	0	80	2	TB 37	TD
6	02:10	01:57	0:13	Kickoff	CAR 25	2	-5	0	-5	0	CAR 27	Fumble	6	01:57	01:09	0:48	Fumble	CAR 13	4	9	0	9	0	CAR 4	Field Goal
7	01:09	00:00	1:09	Kickoff	CAR 38	4	-8	0	-8	0	CAR 30	Downs	7	15:00	12:54	2:06	Kickoff	TB 25	5	12	0	12	1	TB 37	Punt
8	12:54	10:49	2:05	Punt	CAR 16	5	43	0	43	2	TB 41	Int	8	10:49	03:37	7:12	Int	TB 2	15	90	0	90	6	CAR 8	Blocked FG
9	03:37	14:50	3:47	Blocked FG	CAR 9	7	96	-5	91	5	TB 19	TD	9	14:50	13:49	1:01	Kickoff	TB 25	3	61	14	75	2	TB 43	TD
10	13:49	09:53	3:56	Kickoff	CAR 25	6	17	-5	12	1	CAR 37	Punt	10	09:53	06:47	3:06	Punt	TB 8	8	92	0	92	5	CAR 30	TD
11	06:47	05:45	1:02	Kickoff	CAR 25	3	6	0	6	0	CAR 31	Punt	11	05:45	02:32	3:13	Punt	TB 29	6	11	-5	6	1	TB 35	Punt
12	02:32	02:24	0:08	Punt	CAR 13	1	-7	0	-7	0	CAR 13	Fumble	12	02:24	01:58	0:26	Fumble	CAR 6	2	6	0	6	1	CAR 1	TD
13	01:58	00:59	0:59	Kickoff	CAR 25	8	44	0	44	4	TB 31	Field Goal	13	00:59	00:26	0:33	Kickoff	CAR 44	3	5	-10	-5	0	CAR 49	Punt
14	00:26	00:00	0:26	Punt	CAR 8	3	60	-9	51	2	CAR 37	End Game													



Jacoby Brissett TOTAL

FIELD GOALS

Cade York TOTAL

WEEK 1

Cleveland Browns 26, Carolina Panthers 24 72,205 A Bank of America Stadium A Sep 11, 2022

PASSING

74.0

Baker Mayfield



Cleveland Browns	0	17	3	6 —	- 26
Carolina Panthers	N	7	Λ	17 —	- 24

TEAM	QTR	TIME	SCORING PLAY	CLE	CAR
Browns	2	10:49	K.Hunt 1 yd. pass from J.Brissett (C.York kick) (3-42, 1:37)	7	0
Browns	2	04:46	K.Hunt 24 yd. run (C.York kick) (8-78, 4:33)	14	0
Panthers	2	01:57	C.McCaffrey 1 yd. run (E.Pineiro kick) (6-75, 2:49)	14	7
Browns	2	00:21	C. York 26 yd. Field Goal (9-52, 1:36)	17	7
Browns	3	07:42	C. York 34 yd. Field Goal (13-58, 7:18)	20	7
Panthers	4	12:51	B.Mayfield 7 yd. run (E.Pineiro kick) (11-75, 4:44)	20	14
Browns	4	06:13	C. York 36 yd. Field Goal (10-57, 6:38)	23	14
Panthers	4	06:02	R.Anderson 75 yd. pass from B.Mayfield (E.Pineiro kick) (1-75, 0:11)	23	21
Panthers	4	01:13	E.Pineiro 34 yd. Field Goal (7-64, 1:01)	23	24
Browns	4	00:08	C. York 58 yd. Field Goal (6-35, 1:05)	26	24

1/9 1/9 1 24 1 24

		IND BROWNS			
Utt	ENS		DEFE		
		D. Bell	DE		J. Clowney
WR		A. Cooper	DE	95	M. Garrett
WR	11	D. Peoples-Jones	DT	99	
C		E. Pocic	DT	96	J. Elliott
TE	85	D. Njoku	CB	20	G. Newsome II
QB	7	J. Brissett	CB		D. Ward
RB	24	N. Chubb	S	22	G. Delpit
			S	33	R. Harrison Jr.
			S	43	J. Johnson III
		IA PANTHERS			
	ENS		DEFE		
LT		I. Ekwonu	DE		Y. Gross-Matos
LG		B. Christensen	DT	99	
С		P. Elflein	DT	95	D. Brown
RG		A. Corbett	DE		B. Burns
		T. Moton	SAM	7	S. Thompson
TE		I. Thomas	MIKE		
	3		WILL	49	F. Luvu
		D. Moore	CB		D. Jackson
		S. Smith	CB	8	
RB	22	C. McCaffrey	S	25	X. Woods
ΛD	c	P Moufield	c	21	I Chinn

CLEVELAND BROWNS

34 18 147 34 18 147

FGM/FGA PERCENT

100.0

100.0

CAROLINA PANTHERS

27 16 235 27 16 235

ATT CP YDS SK/YD TD

4/28 4/28

1 75t 1 **75**T

7t

LG TD

75t 21

50

12

75T

Ô

0

2

1

0 26

0

0

INT

0

3.3 7.0

1.2

3.0 2.8

AVG

20.4

6.0 14.3

26.5

12.0

1.0 14.7

3 0.0 0.0 0.0 0.0

SCK YDS 0.0

RUSHING	ATT	YDS	AVG	LG	TD	RUSHING	ATT	YDS
Nick Chubb	22	141	6.4	25	0	Christian McCaffrey	10	33
Kareem Hunt	11	46	4.2	24t	1	DJ Moore	1	7
Anthony Schwartz	2	20	10.0	15	0	Baker Mayfield	5	(
Jacoby Brissett	4	10	2.5	4	0	D'Onta Foreman	2	5
TOTAL	39	217	5.6	25	1	Chuba Hubbard	1	3
						TOTAL	19	54
RECEIVING	NO	YDS	AVG	LG	TD	RECEIVING	NO	YDS
Donovan Peoples-Jones	6	60	10.0	15	0	Robbie Anderson	5	102
Kareem Hunt	4	24	6.0	24	1	Christian McCaffrey	4	24
Amari Cooper	3	17	5.7	9	0	DJ Moore	3	43
Harrison Bryant	2	18	9.0	10	0	Ian Thomas	2	53
Anthony Schwartz	1	19	19.0	19	0	Shi Smith	1	12
David Njoku	1	7	7.0	7	0	Tommy Tremble	1	1
Nick Chubb	1	2	2.0	2	0	TOTAL	16	235
TOTAL	18	147	8.2	24	1			
TOP DEFENSE	TOT	SOLO	AST SCK	YDS	INT	TOP DEFENSE	TOT	SOLO
John Johnson III	7	4	3 0.5	4.0	0	Xavier Woods	10	2
Martin Emerson Jr.	5	4	1 0.0	0.0	0	Brian Burns	8	5
Jeremiah Owusu- Koramoah	5	3	2 0.0	0.0	0	Jeremy Chinn	7	5

26G, 340

RESULTS	FIELD GOALS	FGM/FGA	PERCENT	RESULTS
G, 36G, 58G	Eddy Piñeiro	1-1	100.0	34G
	TOTÁL	1-1	100.0	

Team Statistics	Browns	Panthers
First Downs	23	15
3rd-Down Eff. (Made/Att/Pct)	8/18/44%	4/11/36%
4th-Down Eff. (Made/Att/Pct)	1/2/50%	0/0/0%
Total Net Yards	355	261
Total Plays	74	50
Yards Per Play	4.8	5.2
Rushes/Net Yards	39/217	19/54
Net Passing	138	207
Pass Attempts/Completions	34/18	27/16
Had Intercepted	0	1
Sacked/Yards Lost	1/9	4/28
Punts/Average	4/46.8	5/50.0
Penalties/Yards	9/71	8/96
Fumbles/Lost	1/0	5/0
Possession Time	38-26	21.34



WEEK 2

Carolina Panthers 16, New York Giants 19 73.843 MetLife Stadium Sep 18, 2022



Carolina Panthers 0 16 7 New York Giants 6 0

SCO	DRING	DRIVES	

TEAM	QTR	TIME	SCORING PLAY	CAR	NYG
Giants	1	12:50	G.Gano 36 yd. Field Goal (4-4, 2:02)	0	3
Giants	1	02:30	G.Gano 33 yd. Field Goal (13-25, 7:47)	0	6
Panthers	2	12:15	E.Pineiro 31 yd. Field Goal (13-58, 5:15)	3	6
Panthers	2	00:56	E.Pineiro 32 yd. Field Goal (10-34, 4:23)	6	6
Panthers	3	12:27	D.Moore 16 yd. pass from B.Mayfield (E.Pineiro kick) (3-67, 1:00)	13	6
Giants	3	09:19	D.Bellinger 16 yd. pass from D.Jones (G.Gano kick) (8-75, 3:08)	13	13
Giants	4	12:31	G.Gano 52 yd. Field Goal (9-58, 3:24)	13	16
Panthers	4	10:46	E.Pineiro 38 yd. Field Goal (5-55, 1:45)	16	16
Giants	4	03:34	G.Gano 56 yd. Field Goal (11-37, 7:12)	16	19
			•		

	_					
			RK GIANTS			
		ENSI		DEFEN	SE	
_	WR	3	S. Shepard	DL	97	D. Lawrence II
e	WR	13	D. Sills V	DL	99	
-	WR	89	K. Toney	DL		N. Williams
	LT	78	A. Thomas	DE		J. Ward
	LG	68	B. Bredeson	MLB	48	T. Crowder
	C		J. Feliciano	LCB	22	
	RG	64	M. Glowinski	RCB		C. Flott
	RT	73	E. Neal	Nickel	30	D. Holmes
	QB	8	D. Jones	SS	20	J. Love
	FB	85	C. Myarick	FS	29	X. McKinney
	RB	26	S. Barkley	FS	24	D. Belton
	CAR	OLIN	A PANTHERS			
	OFF	ENSI		DEFEN		
	LT	79	I. Ekwonu	DE	97	Y. Gross-Matos
	LG	70	B. Christensen	DT	99	M. loannidis
	C	60	P. Elflein	DT	95	D. Brown
	RG	63	A. Corbett	DE	53	B. Burns
	RT	72	T. Moton	SAM	7	S. Thompson
	TE	80	I. Thomas	WILL	49	F. Luvu
	WR	3	R. Anderson	CB	26	D. Jackson
	WR	2	D. Moore	CB	8	J. Horn
			S. Smith	CB		M. Hartsfield
	RB	22	C. McCaffrey	S	25	X. Woods
	QB	6	B. Mayfield	S	21	J. Chinn

CAROLINA PANTHERS

NEW YORK GIANTS

PASSING	ATT	CP	YDS	SK/YD	TD	LG	INT	RTG	PASSING	ATT	CP	YDS	SK/YD	TD	LG	INT	RTG
Baker Mayfield	29	14	145	2/16	1	29	0	74.6	Daniel Jones	34	22	176	3/14	1	24	0	87.4
TOTAL	29	14	145	2/16	- 1	29	0	74.6	TOTAL	34	22	176	3/14	-1	24	0	87.4

RUSHING	ATT	YDS	AVG	LG	TD
Christian McCaffrey	15	102	6.8	49	0
Baker Mayfield	6	35	5.8	17	0
D'Onta Foreman	2	9	4.5	7	0
TOTAL	23	146	6.3	49	0

RECEIVING	NO	YDS	AVG	LG	TD
Christian McCaffrey	4	26	6.5	10	0
DJ Moore	3	43	14.3	29	1
Robbie Anderson	3	32	10.7	19	0
Giovanni Ricci	1	16	16.0	16	0
Stephen Sullivan	1	13	13.0	13	0
Ian Thomas	1	13	13.0	13	0
Shi Smith	1	2	2.0	2	0
TOTAL	14	145	10.4	29	1

TOP DEFENSE	TOT	SOLO	AST	SCK	YDS	INT
Xavier Woods	11	6	5	0.0	0.0	0
Frankie Luvu	10	10	0	0.0	0.0	0
Shag Thompson	10	6	4	0.0	0.0	0

FIELD GOALS	FGM/FGA	PERCENT	RESULTS
Eddy Piñeiro	3-3	100.0	31G, 32G, 38G
TOTÁL	3-3	100.0	

Daniel Jones	34	22	176	3/14	- 1	24	0	87.4
TOTAL	34	22	176	3/14	- 1	24	0	87.4
RUSHING	A	۱	YDS		AVG		_G	TD
Saquon Barkley		21	72		3.4		16	0
Daniel Jones		10	21		2.1		11	0
Gary Brightwell		1	14		14.0		L4	0
Matt Breida		1	-4		-4.0		-4	0

TOTAL	33	103	3.1	16	0
RECEIVING	NO	YDS	AVG	LG	TD
Sterling Shepard	6	34	5.7	12	0
Richie James	5	51	10.2	15	0
David Sills V	3	37	12.3	24	0
Saguon Barkley	3	16	5.3	9	0
Tanner Hudson	2	22	11.0	15	0
Kadarius Toney	2	0	0.0	2	0
Daniel Bellinger	1	16	16.0	16t	1
TOTAL	22	176	8.0	24	- 1

TOP DEFENSE	TOT	SOLO	AST	SCK	YDS	INT
Julian Love	7	7	0	1.0	9.0	0
Xavier McKinney	5	3	2	0.0	0.0	0
Devter Lawrence II	5	2	3	0.0	0.0	Λ

FIELD GOALS	FGM/FGA PERCENT	RESULTS
Graham Gano	4-4 100.0	36G, 33G, 52G, 56G
TOTAL	A_A 100 0	

Team Statistics	Panthers	Giants
First Downs	18	18
3rd-Down Eff. (Made/Att/Pct)	2/12/17%	6/18/33%
4th-Down Eff. (Made/Att/Pct)	1/1/100%	1/1/100%
Total Net Yards	275	265
Total Plays	54	70
Yards Per Play	5.1	3.8
Rushes/Net Yards	23/146	33/103
Net Passing	129	162
Pass Attempts/Completions	29/14	34/22
Had Intercepted	0	0
Sacked/Yards Lost	2/16	3/14
Punts/Average	5/42.4	5/50.6
Penalties/Yards	5/38	8/62
Fumbles/Lost	3/2	0/0
Possession Time	24:03	35:57



PASSING

WEEK 3

New Orleans Saints 14, Carolina Panthers 22 70,496 🦧 Bank of America Stadium 🦧 Sep 25, 2022



New Orleans Saints	0	0	0	14 —	14
Carolina Panthers	7	6	Ω	9 —	22

CC	וחח	INO.	חח	IVEC	•
ას	UK	ING	UK	IVES	•

TEAM	QTR	TIME	SCORING PLAY	NO	CAR
Panthers	1	05:32	M.Haynes 44 yd. fumble return (E.Pineiro kick)	0	7
Panthers	2	14:16	E.Pineiro 45 yd. Field Goal (10-40, 5:10)	0	10
Panthers	2	02:56	E.Pineiro 48 yd. Field Goal (10-52, 5:36)	0	13
Saints	4	12:31	M.Ingram 5 yd. run (W.Lutz kick) (10-89, 3:28)	7	13
Panthers	4	12:06	L.Shenault 67 yd. pass from B.Mayfield (run failed) (2-67, 0:25)	7	19
Panthers	4	08:19	E.Pineiro 34 yd. Field Goal (7-19, 3:00)	7	22
Saints	4	02:22	M.Callaway 4 yd. pass from J.Winston (W.Lutz kick) (3-90, 1:06)	14	22

ATT CP YDS SK/YD TD LG INT RTG

	ENSE		DEFE		
WR	10	T. Smith	DT	93	D. Onyemata
WR	13	M. Thomas	DT	99	S. Tuttle
C	78	E. McCoy			
C	51	C. Ruiz			
TE		J. Johnson			
TE	82				
QB		J. Winston			
RB	41	A. Kamara			
		A PANTHERS			
	ENSE		DEFE		
LT	79	I. Ekwonu	DE	97	Y. Gross-Matos
LG	70	B. Christensen	DT	95	D. Brown
C		P. Elflein	DT	99	M. Ioannidis
RG	63	A. Corbett	DE	53	B. Burns
RT	72	T. Moton	SAM	7	S. Thompson
TE		I. Thomas	MIKE	57	D. Wilson
TE	45	G. Ricci	WILL	49	F. Luvu
WR	3	R. Anderson	CB	26	D. Jackson
WR	2		CB	8	J. Horn
RB	22	C. McCaffrey	S	25	X. Woods
QB	6	B. Mavfield	S	21	I. Chinn

NEW ORLEANS SAINTS

CAROLINA PANTHERS

Jameis Winston	41	25	353	1/11	1	49	2	76.6
TOTAL	41	25	353	1/11	- 1	49	2	76.6
RUSHING		ATT	YD	S	AVG	- 1	LG	TD
Alvin Kamara		15	6	1	4.1		27	0
Mark Ingram II		5	1	8	3.6		7	1
Jameis Winston		2		5	2.5		5	0
TOTAL		22	8	4	3.8		27	- 1
RECEIVING		NO	YD:	S	AVG	- 1	LG	TD
Chris Olave		9	14	7	16.3	_	49	0

RECEIVING	NO	YDS	AVG	LG	TD
Chris Olave	9	147	16.3	49	0
Michael Thomas	5	49	9.8	16	0
Tre'Quan Smith	4	105	26.3	48	0
Jarvis Landry	2	22	11.0	13	0
Alvin Kamara	2	12	6.0	6	0
Adam Trautman	1	9	9.0	9	0
Nick Vannett	1	5	5.0	5	0
Marquez Callaway	1	4	4.0	4t	1
TOTAL	25	353	14.1	49	1

TOP DEFENSE	TOT	SOLO	AST	SCK	YDS	INT
Pete Werner	10	6	4	0.0	0.0	0
Shy Tuttle	7	5	2	0.0	0.0	0
P.J. Williams	6	2	4	0.0	0.0	0

FIELD GOALS	FGM/FGA	PERCENT	RESULTS
Wil Lutz	0-2	0.0	30B, 48WR
TOTAL	0.2	0.0	

PASSING	AII	UP	TU3	21V I I	Iυ	4.5	IINII	KIL
Baker Mayfield	25	12	170	3/22	1	67t	0	83.8
TOTAL	25	12	170	3/22	1	67T	0	83.8

RUSHING	AII	YDS	AVG	LG	UU
Christian McCaffrey	25	108	4.3	18	0
Chuba Hubbard	3	25	8.3	14	0
DJ Moore	2	13	6.5	9	0
Baker Mayfield	1	-1	-1.0	-1	0
TOTAL	31	145	4.7	18	0

RECEIVING	NO	YDS	AVG	LG	ΤD
Laviska Shenault Jr.	2	90	45.0	67t	1
Shi Smith	2	22	11.0	24	0
Ian Thomas	2	13	6.5	9	0
Christian McCaffrey	2	7	3.5	8	0
Giovanni Ricci	1	15	15.0	15	0
Robbie Anderson	1	14	14.0	14	0
Tommy Tremble	1	7	7.0	7	0
DJ Moore	1	2	2.0	2	0
TOTAL	12	170	14.2	67T	1

TOP DEFENSE	TOT	SOLO	AST	SCK	YDS	INT
Jeremy Chinn	8	6	2	1.0	11.0	0
CJ Henderson	6	6	0	0.0	0.0	0
Frankie Luvu	5	4	1	0.0	0.0	0

FIELD GOALS	FGM/FGA	PERCENT	RESULTS
Eddy Piñeiro	3-3	100.0	45G, 48G, 34G
TOTAL	2.2	100 0	

Team Statistics	Saints	Panthers
First Downs	19	12
3rd-Down Eff. (Made/Att/Pct)	5/13/38%	4/14/29%
4th-Down Eff. (Made/Att/Pct)	0/0/0%	0/1/0%
Total Net Yards	426	293
Total Plays	64	59
Yards Per Play	6.7	5.0
Rushes/Net Yards	22/84	31/145
Net Passing	342	148
Pass Attempts/Completions	41/25	25/12
Had Intercepted	2	0
Sacked/Yards Lost	1/11	3/22
Punts/Average	6/47.5	6/46.8
Penalties/Yards	7/58	4/40
Fumbles/Lost	3/1	0/0
Possession Time	29:50	30:10



Budda Baker

FIELD GOALS

Matt Prater

TOTAL

WEEK 4

Arizona Cardinals 26. Carolina Panthers 16 69.810 A Bank of America Stadium Oct 2, 2022



Arizona Cardinals 0 26 3 7 16 Carolina Panthers 0 10 6

SCORING DRIVES

TEAM	QTR	TIME	SCORING PLAY	ARI	CAR
Panthers	2	12:13	F.Luvu 33 yd. interception return (E.Pineiro kick)	0	7
Cardinals	2	03:34	M.Prater 33 yd. Field Goal (8-50, 3:19)	3	7
Panthers	2	00:00	E.Pineiro 54 yd. Field Goal (5-29, 0:21)	3	10
Cardinals	3	07:42	Z.Ertz 2 yd. pass from K.Murray (M.Prater kick) (9-89, 5:08)	10	10
Cardinals	4	11:22	M.Prater 39 yd. Field Goal (15-57, 9:26)	13	10
Cardinals	4	10:26	K.Murray 4 yd. run (M.Prater kick) (2-5, 0:42)	20	10
Cardinals	4	07:37	M.Brown 23 yd. pass from K.Murray (pass failed) (3-31, 1:36)	26	10
Panthers	4	04:47	C.McCaffrey 13 yd. pass from B.Mayfield (pass failed) (9-74, 2:50)	26	16

ARD	ZONY	CARDINALS			
	ENSE		DEFE	NSE	
WR	4	R. Moore	DE	99	J. Watt
WR	2	M. Brown	NT	91	M. Dogbe
LT		D. Humphries	DT	94	
LG		J. Pugh	ILB	56	
C	61	R. Hudson	ILB	25	Z. Collins
RG	76	W. Hernandez	ILB	9	
		K. Beachum	OLB	44	
		T. McBride	CB	7	
TE	86	Z. Ertz	CB	20	
QB	1	K. Murray	S	34	J. Thompson
RB	6	J. Conner	S	3	B. Baker
		A PANTHERS			
	ENSE		DEFE	NSE	
LT	79	I. Ekwonu	DE	97	Y. Gross-Matos
LG		B. Christensen	DT	95	
C		P. Elflein	DT	99	
RG		A. Corbett	DE	53	
RT	72	T. Moton	SAM		S. Thompson
TE	80	I. Thomas	MIKE		
WR		R. Anderson	WILL	49	
		D. Moore	CB	26	
		S. Smith	CB	8	
RB		C. McCaffrey	S		X. Woods
QB	6	B. Mavfield	S	21	I. Chinn

1.0

PERCENT

100 0

100.0

54G

ARIZONA CARDINALS

FGM/FGA

2-2 2-2

CAROLINA PANTHERS

FGM/FGA

PASSING	ATT	CP		K/YD 1		LG II	TV	RTG	PASSING	ATT	CP	YDS	SK/YD	TD	LG	INT	RTG
Kyler Murray	32	23	207	1/1		23t	1	96.7	Baker Mayfield	36	22	197	2/17	1	34	2	61.9
TOTAL	32	23	207	1/1	2 2	23T	1	96.7	TOTAL	36	22	197	2/17	1	34	2	61.9
RUSHING		ATT	YDS	A	/G	LG		TD	RUSHING		ATT	YD	c	AVG		LG	TD
James Conner		15	55		.7	8		بال			8	2		3.4		10	0
		5	36		.2	15		0	Christian McCaffrey DJ Moore		0	1		11.0		11	
Eno Benjamin		12	26		.2	10		0	D'Onta Foreman		1		2	2.0		2	0
Kyler Murray								I			1						U
Darrel Williams		4	19		.8	13		Ü	Baker Mayfield		2		0	0.0		0	0
Rondale Moore		1	-4		.0	-4		U	Laviska Shenault Jr.		10		0	0.0		U	0
TOTAL		37	132	3	.6	15		- 1	TOTAL		13	4	U	3.1		11	0
RECEIVING		NO	YDS	AV		LG		TD	RECEIVING		NO	YD:		AVG		LG	TD
Marquise Brown		6	88	14		23t		1	Christian McCaffrey		9	8:		9.0		34	1
Zach Ertz		6	47	7.		23		1	DJ Moore		6	50		8.3		16	0
Trey McBride		3	24	8		11		0	Tommy Tremble		3	34		11.3		16	0
James Conner		3	22	7.	3	14		0	Robbie Anderson		3	26	ŝ	8.7		13	0
Rondale Moore		3	11	3.	7	7		0	Ian Thomas		1	(õ	6.0		6	0
Eno Benjamin		1	9	9.	0	9		0	TOTAL		22	197	7	9.0		34	- 1
Greg Dortch		1	6	6	0	6		0									
TOTAL		23	207	9.	0	23T		2									
TOP DEFENSE	TO	I	SOLO	AST	SCK	YD	S	INT	TOP DEFENSE	T()T	SOLO	AST	SC	K	YDS	INT
Zaven Collins		8	6	2	0.0	0.		0	Frankie Luvu		.1	6	5	0.		0.0	1
Zach Allen		6	3	3	1.0	9.	0	0	Shaq Thompson		8	3	5	0.	0	0.0	0

Brian Burns

FIELD GOALS

Eddy Piñeiro TOTAL

Team Statistics	Cardinals	Panthers
First Downs	20	11
3rd-Down Eff. (Made/Att/Pct)	6/15/40%	2/10/20%
4th-Down Eff. (Made/Att/Pct)	0/2/0%	1/3/33%
Total Net Yards	338	220
Total Plays	70	51
Yards Per Play	4.8	4.3
Rushes/Net Yards	37/132	13/40
Net Passing	206	180
Pass Attempts/Completions	32/23	36/22
Had Intercepted	1	2
Sacked/Yards Lost	1/1	2/17
Punts/Average	3/56.7	4/52.3
Penalties/Yards	7/61	6/76
Fumbles/Lost	2/0	2/1
Possession Time	38:35	21:25

RESULTS

33G, 39G

0.0 0.0 0

PERCENT

100.0

100.0



WEEK 5

San Francisco 49ers 37, Carolina Panthers 15 72,321 🐙 Bank of America Stadium 🐙 Oct 9, 2022



San Francisco 49ers 7	10	7	13 —	37
Carolina Panthers 0	3	9	3 —	15

			SOUNING DIVITES		
TEAM	QTR	TIME	SCORING PLAY	SF	CAR
49ers	1	11:40	T.Coleman 9 yd. pass from J.Garoppolo (R.Gould kick) (7-75, 3:20)	7	0
49ers	2	12:56	R.Gould 49 yd. Field Goal (8-38, 4:14)	10	0
Panthers	2	07:59	E.Pineiro 43 yd. Field Goal (9-53, 4:57)	10	3
49ers	2	00:43	E.Moseley 41 yd. interception return (R.Gould kick)	17	3
Panthers	3	11:57	C.McCaffrey 19 yd. run (run failed) (7-51, 3:03)	17	9
49ers	3	06:32	D.Samuel 4 yd. pass from J.Garoppolo (R.Gould kick) (10-75, 5:25)	24	9
Panthers	3	03:40	E.Pineiro 37 yd. Field Goal (6-31, 2:52)	24	12
49ers	4	12:31	J.Wilson 1 yd. run (kick failed, wl) (12-75, 6:09)	30	12
Panthers	4	06:51	E.Pineiro 34 yd. Field Goal (12-59, 5:40)	30	15

CCUDING UDINES

		SAN	FRA	NCISCO 49ERS			
		OFF	ENSE		DEFE	ISE	
		WR	11	B. Aiyuk	DB	1	J. Ward
SF	CAR	TE	85	G. Kittle			
7	0	TE	89	C. Woerner			
		RB	22	J. Wilson Jr.			
10	0	QB	10	J. Garoppolo			
10	3	FB	44	K. Juszczyk			
				A PANTHERS			
17	3	OFF	ENSE		DEFE	ISE	
17	9	LT	79	I. Ekwonu	DE	97	Y. Gross-Matos
24	9	LG	70	B. Christensen	DT	95	D. Brown
		C	60	P. Elflein	DT	99	M. Ioannidis
24	12	RG	63	A. Corbett	DE	53	B. Burns
30	12	RT	72	T. Moton	SAM	7	S. Thompson
		TE	80	I. Thomas	MIKE	57	D. Wilson
30	15	TE	82	T. Tremble	WILL	55	C. Littleton
37	15	TE	45	G. Ricci	CB	26	D. Jackson
31	10	WR	2	D. Moore	CB	8	J. Horn
		RB	22	C. McCaffrey	S	31	J. Burris
		QB	6	B. Mayfield	S	38	M. Hartsfield

SAN FRANCISCO 49ERS

49ers 4 03:15 T.Coleman 5 yd. run (M.Wishnowsky kick) (2-3, 0:51)

CAROLINA PANTHERS

PASSING	ATT	CP	YDS	SK/YD	TD	LG	INT	RTG	PASSING
Jimmy Garoppolo	30	18	253	2/9	2	32	0	109.4	Baker Mayfield
TOTAĹ	30	18	253	2/9	2	32	0	109.4	PJ Walker
									TOTAL

PASSING	ATT	CP	YUS	SK/YD	TD	LU	INT	RHG
Baker Mayfield	36	20	215	4/16	0	32	1	61.7
PJ Walker	6	5	60	2/15	0	22	0	108.3
TOTAL	42	25	275	6/31	0	32	1	69.0

NUSHING	AII	103	AVG	4.	
Jeff Wilson Jr.	17	120	7.1	41	1
Tevin Coleman	8	23	2.9	14	1
Deebo Samuel	2	12	6.0	9	0
Jimmy Garoppolo	1	-1	-1.0	-1	0
Brock Purdy	1	-1	-1.0	-1	0
TOTAL	29	153	5.3	41	2

ATT	YDS	AVG	LG	TD
14	54	3.9	19t	1
1	8	8.0	8	0
2	2	1.0	5	0
17	64	3.8	19T	- 1
	14 1 2	14 54 1 8 2 2	14 54 3.9 1 8 8.0 2 2 1.0	14 54 3.9 19t 1 8 8.0 8 2 2 1.0 5

RECEIVING	NO	YDS	AVG	LG	TD
George Kittle	5	47	9.4	20	0
Brandon Aiyuk	3	58	19.3	24	0
Tevin Coleman	3	44	14.7	30	1
Jauan Jennings	2	45	22.5	32	0
Kyle Juszczyk	2	27	13.5	18	0
Deebo Samuel	2	20	10.0	16	1
Jeff Wilson Jr.	1	12	12.0	12	0
TOTAL	18	253	14.1	32	2

RECEIVING	NO	YDS	AVG	LG	TD
Christian McCaffrey	7	50	7.1	12	0
Shi Smith	4	69	17.3	31	0
DJ Moore	4	59	14.8	27	0
Terrace Marshall Jr.	4	30	7.5	12	0
Giovanni Ricci	3	27	9.0	12	0
Ian Thomas	2	8	4.0	6	0
Robbie Anderson	1	32	32.0	32	0
TOTAL	25	275	11 0	32	n

TOP DEFENSE	TOT	SOLO	AST	SCK	YDS	INT
Dre Greenlaw	11	4	7	0.0	0.0	0
Fred Warner	9	7	2	1.0	2.0	0
Deommodore Lenoir	8	4	4	0.0	0.0	0

TOP DEFENSE	TOT	SOLO	AST	SCK	YDS	INT
Damien Wilson	9	7	2	1.0	3.0	0
Juston Burris	8	6	2	0.0	0.0	0
Cory Littleton	7	4	3	0.0	0.0	0

FIELD GOALS	FGM/FGA	PERCENT	RESULTS
Robbie Gould	1-2	50.0	49G, 43B
TOTAL	1.0	E0.0	

FIELD GOALS	FGM/FGA PERCENT	RESULTS
Eddy Piñeiro	3-4 75.0	41WL, 43G, 37G, 34G
TOTAL	3-4 75 0	

Team Statistics	49ers	Panthers
First Downs	22	15
3rd-Down Eff. (Made/Att/Pct)	7/12/58%	3/15/20%
4th-Down Eff. (Made/Att/Pct)	0/0/0%	3/5/60%
Total Net Yards	397	308
Total Plays	61	65
Yards Per Play	6.5	4.7
Rushes/Net Yards	29/153	17/64
Net Passing	244	244
Pass Attempts/Completions	30/18	42/25
Had Intercepted	0	1
Sacked/Yards Lost	2/9	6/31
Punts/Average	2/37.5	3/51.3
Penalties/Yards	9/50	5/33
Fumbles/Lost	2/1	2/0
Possession Time	30:18	29:42



WEEK 6

Carolina Panthers 10, Los Angeles Rams 24 71,482 SoFi Stadium Oct 16, 2022



Carolina Panthers	3	7	0	0 —	10
Los Angeles Rams	0	7	10	7 —	24

SCORING DRIVES

TEAM	QTR	TIME	SCORING PLAY	CAR	LAR
Panthers	1	08:38	E.Pineiro 42 yd. Field Goal (12-51, 6:22)	3	0
Rams	2	03:34	Al.Robinson 5 yd. pass from M.Stafford (M.Gay kick) (13-73, 7:58)	3	7
Panthers	2	01:58	D.Jackson 30 yd. interception return (E.Pineiro kick)	10	7
Rams	3	04:37	M.Gay 21 yd. Field Goal (12-87, 6:46)	10	10
Rams	3	00:11	B.Skowronek 17 yd. run (M.Gay kick) (5-80, 2:50)	10	17
Rams	4	08:15	D.Henderson 2 yd. run (M.Gay kick) (10-61, 5:17)	10	24

		ELES RAMS			
	ENSE		DEFE	NSE	
WR	19	B. Powell	OLB	54	L. Floyd
WR	1	A. Robinson II			
	10	C. Kupp			
TE		T. Higbee			
QB	9	M. Stafford			
RB		D. Henderson Jr.			
		A PANTHERS			
OFF	ENSE		DEFE		
LT	79	I. Ekwonu	DE	97	Y. Gross-Matos
LG	70	B. Christensen	DT	95	D. Brown
C	60	P. Elflein	DT	99	M. loannidis
RG	63	A. Corbett	DE	53	B. Burns
RT		T. Moton	SAM	7	S. Thompson
TE	80	I. Thomas	WILL	55	C. Littleton
	3	R. Anderson	CB		D. Jackson
WR	2	D. Moore	CB		C. Henderson
WR	12	S. Smith	CB	38	M. Hartsfield
RB	22	C. McCaffrey	S	25	X. Woods
ΛD	11	D Wallian	0	21	I Donneis

CAROLINA PANTHERS

LOS ANGELES RAMS

PASSING	ATT	CP	YDS	SK/YD	TD	LG	INT	RTG
PJ Walker	16	10	60	2/9	0	16	0	69.8
Jacob Eason	5	3	59	0/0	0	49	1	61.7
TOTAL	21	13	119	2/9	0	49	- 1	57.4

RUSHING	ATT	YDS	AVG	LG	TD
Christian McCaffrey	13	69	5.3	17	0
D'Onta Foreman	5	19	3.8	8	0
Chuba Hubbard	2	6	3.0	4	0
PJ Walker	1	-1	-1.0	-1	0
TOTAL	21	93	4.4	17	0

RECEIVING	NO	YDS	AVG	LG	TD
Christian McCaffrey	7	89	12.7	49	0
DJ Moore	3	7	2.3	5	0
Ian Thomas	2	22	11.0	16	0
Chuba Hubbard	1	1	1.0	1	0
TOTAL	13	119	9.2	49	0

TOP DEFENSE	TOT	SOLO	AST	SCK	YDS	INT
Cory Littleton	10	6	4	0.5	2.0	0
Myles Hartsfield	8	6	2	0.0	0.0	0
Derrick Brown	7	3	4	0.5	2.0	0

FIELD GOALS	FGM/FGA	PERCENT	RESULTS
Eddy Piñeiro	1-1	100.0	42G
ΤΠΤΔΙ	1-1	100 0	

PASSING	ATT	CP	YDS	SK/YD	TD	LG	INT	RTG
Matthew Stafford	33	26	253	1/4	1	22	1	96.1
TOTAL	33	26	253	1/4	- 1	22	- 1	96.1

RUSHING	ATT	YDS	AVG	LG	TD
Darrell Henderson Jr.	12	43	3.6	16	1
Cooper Kupp	2	17	8.5	13	0
Ben Skowronek	1	17	17.0	17t	1
Malcolm Brown	7	15	2.1	10	0
Brandon Powell	3	13	4.3	5	0
TuTu Atwell	1	9	9.0	9	0
Ronnie Rivers	1	0	0.0	0	0
Matthew Stafford	2	-3	-1.5	-1	0
TOTAL	29	111	3.8	17T	2

RECEIVING	NO	YDS	AVG	LG	TD
Cooper Kupp	7	80	11.4	22	0
Allen Robinson II	5	63	12.6	22	1
Ben Skowronek	5	40	8.0	19	0
Brandon Powell	4	27	6.8	16	0
Darrell Henderson Jr.	2	9	4.5	7	0
Ronnie Rivers	1	14	14.0	14	0
Malcolm Brown	1	13	13.0	13	0
Tyler Higbee	1	7	7.0	7	0
TOTAL	26	253	9.7	22	- 1

TOP DEFENSE	TOT	SOLO	AST	SCK	YDS	INT
Ernest Jones	7	5	2	0.0	0.0	0
Bobby Wagner	7	4	3	0.0	0.0	0
A'Shawn Robinson	6	3	3	0.0	0.0	0

FIELD GOALS	FGM/FGA	PERCENT	RESULTS
Matt Gay	1-1	100.0	21G
ΤΠΤΔΙ	1-1	100 0	

Team Statistics	Panthers	Rams
First Downs	8	22
3rd-Down Eff. (Made/Att/Pct)	2/10/20%	6/12/50%
4th-Down Eff. (Made/Att/Pct)	0/0/0%	0/0/0%
Total Net Yards	203	360
Total Plays	44	63
Yards Per Play	4.6	5.7
Rushes/Net Yards	21/93	29/111
Net Passing	110	249
Pass Attempts/Completions	21/13	33/26
Had Intercepted	1	1
Sacked/Yards Lost	2/9	1/4
Punts/Average	7/51.7	5/48.0
Penalties/Yards	3/30	7/49
Fumbles/Lost	0/0	0/0
Possession Time	22:55	37:05



WEEK 7

Tampa Bay Buccaneers 3, Carolina Panthers 21 71,941 🦧 Bank of America Stadium 🦧 Oct 23, 2022



Tampa Bay Buccaneers	0	0	0	3 —	3
Carolina Panthers	0	7	7	7 —	21

SCORING DRIVES

TEAM	QTR	TIME	SCORING PLAY	TB	CAR
Panthers	2	00:29	D.Moore 20 yd. pass from P.Walker (E.Pineiro kick) (6-80, 2:47)	0	7
Panthers	3	03:11	C.Hubbard 17 yd. run (E.Pineiro kick) (3-77, 0:49)	0	14
Buccaneers	4	13:38	R.Succop 27 yd. Field Goal (14-67, 4:33)	3	14
Panthers	4	09:33	T.Tremble 29 yd. pass from P.Walker (E.Pineiro kick) (7-75, 4:05)	3	21

	TAM	PA E	BAY BUCCANEERS			
	OFF	ENS	E	DEFE	NSE	
			R. Gage Jr.	0LB	58	S. Barrett
R	WR	13	M. Evans	0LB	9	J. Tryon-Shoyinka
	WR	14	C. Godwin	DL	56	R. Nuñez-Roches
	TE	41	K. Kieft	NT	50	V. Vea
			T. Brady	CB		J. Dean
1	RB	7	L. Fournette	CB		Z. McCollum
				S	32	M. Edwards
				c	22	K Noal

			S	31	A. Winfield Jr.
CAR	OLIN	IA PANTHERS			
OFF	ENS	E	DEFE		
LT	79	I. Ekwonu	DE	97	Y. Gross-Matos
LG	70	B. Christensen	DT	95	D. Brown
С	56	B. Bozeman	DT	93	B. Roy
RG	63	A. Corbett	DE	53	B. Burns
RT	72	T. Moton	SAM	7	S. Thompson
TE	80	I. Thomas	MIKE	57	D. Wilson
WR	2	D. Moore	WILL	49	F. Luvu
WR	88	T. Marshall Jr.	CB	26	D. Jackson
RB	30	C. Hubbard	CB	24	C. Henderson
RB	20	R. Blackshear	S	25	X. Woods
QB	11	P. Walker	S	38	M. Hartsfield

TAMPA BAY BUCCANEERS

8

8.0

8.0

1.0

0

0

PASSING	AII	GΡ	LD2	2IVIU	IИ	Lta	101	KIU
Tom Brady	49	32	290	1/14	0	35	0	81.2
TOTAL	49	32	290	1/14	0	35	0	81.2
DUCHING			VD		AMO		10	7.0

Rachaad White	6	24	4.0	11	0
Leonard Fournette	8	19	2.4	9	0
Chris Godwin	1	2	2.0	2	0
Tom Brady	1	1	1.0	1	0
TOTAL	16	46	2.9	11	0
RECEIVING	NO	YDS	AVG	LG	TD
Mike Evans	9	96	10.7	20	0
Chris Godwin	7	43	6.1	10	0
Cade Otton	4	64	16.0	35	0
Russell Gage Jr.	4	39	9.8	20	0
Leonard Fournette	2	7	3.5	7	0
Scotty Miller	2	6	3.0	4	0
Ko Kieft	1	18	18.0	18	0

TUTAL	32	290		9.1	35	U
TOP DEFENSE	TOT	SOLO	AST	SCK	YDS	INT
Lavonte David	8	5	3	0.0	0.0	0
Mike Edwards	6	4	2	0.0	0.0	0
Vita Vea	5	2	3	1.0	7.0	0

Kyle Rudolph

Rachaad White

Jaelon Darden

FIELD GOALS	FGM/FGA	PERCENT	RESULTS
Ryan Succop	1-1	100.0	27G
TÓTAL	1-1	100.0	

CAROLINA PANTHERS

PASSING	ATT	CP	YDS	SK/YD	TD	LG	INT	RTG
PJ Walker	22	16	177	1/7	2	29t	0	126.5
TOTAL	22	16	177	1/7	2	29T	0	126.5

RUSHING	ATT	YDS	AVG	LG	TD
D'Onta Foreman	15	118	7.9	60	0
Chuba Hubbard	9	63	7.0	17t	1
DJ Moore	1	-3	-3.0	-3	0
Raheem Blackshear	2	-5	-2.5	-1	0
TOTAL	27	173	6.4	60	1

RECEIVING	NO	YDS	AVG	LG	TD
DJ Moore	7	69	9.9	21	1
Terrace Marshall Jr.	2	31	15.5	20	0
D'Onta Foreman	2	27	13.5	23	0
Chuba Hubbard	2	10	5.0	7	0
Tommy Tremble	1	29	29.0	29t	1
Laviska Shenault Jr.	1	8	8.0	8	0
Ian Thomas	1	3	3.0	3	0
TOTAL	16	177	11.1	29T	2

TOP DEFENSE	TOT	SOLO	AST	SCK	YDS	INT
Donte Jackson	10	10	0	0.0	0.0	0
Myles Hartsfield	7	5	2	0.0	0.0	0
Shag Thompson	7	5	2	0.0	0.0	0

FIELD GOALS		PERCENT	RESULTS
<u> </u>	No Field Goals		

Team Statistics	Buccaneers	Panthers
First Downs	17	14
3rd-Down Eff. (Made/Att/Pct)	2/12/17%	4/12/33%
4th-Down Eff. (Made/Att/Pct)	1/3/33%	0/0/0%
Total Net Yards	322	343
Total Plays	66	50
Yards Per Play	4.9	6.9
Rushes/Net Yards	16/46	27/173
Net Passing	276	170
Pass Attempts/Completions	49/32	22/16
Had Intercepted	0	0
Sacked/Yards Lost	1/14	1/7
Punts/Average	6/46.5	7/51.4
Penalties/Yards	4/30	3/15
Fumbles/Lost	1/0	0/0
Possession Time	30:36	29:24



WEEK 8

Carolina Panthers 34, Atlanta Falcons 37 (OT) 68,996 Mercedes-Benz Stadium Oct 30, 2022



Carolina Panthers 3	7	3	21	0 —	34
Atlanta Falcons 0	14	7	13	3 —	37

			SCORING DRIVES			ATLANTA FALCONS	
			SCOVING DVIACS			OFFENSE	DEFENSE
	_				_	WR 14 D. Byrd	CB 34 D. Hall
TEAM	QTR	TIME	SCORING PLAY	CAR	ATL	WR 17 O. Zaccheaus	SS 21 D. Marlowe
Panthers	1	06:50	E.Pineiro 37 yd. Field Goal (6-18, 2:33)	3	0	WR 5 D. London TF 8 K. Pitts	SS 27 R. Grant
Falcons	2	10:13	K.Pitts 2 yd. pass from M.Mariota (Y.Koo kick) (10-69, 6:02)	3	7	LG 63 C. Lindstrom	
Panthers	2	04:51	D.Foreman 2 yd. run (E.Pineiro kick) (12-75, 5:22)	10	7	RT 70 J. Matthews	
Falcons	2	00:41	L.Carter 28 vd. interception return (Y.Koo kick)	10	14	RT 76 K. McGary QB 1 M. Mariota	
Panthers	3	11:33	E.Pineiro 42 yd. Field Goal (9-51, 3:27)	13	14	RB 25 T. Allgeier	
Falcons	3	01:40	T.Allgeier 25 yd. pass from M.Mariota (Y.Koo kick) (8-62, 4:45)	13	21	CAROLINA PANTHERS OFFENSE	DEFENSE
Panthers	4	11:46	D.Foreman 1 yd. run (D.Foreman run) (10-75, 4:54)	21	21	LT 79 I. Ekwonu	DE 97 Y. Gross-Matos
Falcons	4	07:33	Y.Koo 30 yd. Field Goal (8-68, 4:13)	21	24	LG 70 B. Christensen C 56 B. Bozeman	DT 95 D. Brown DT 99 M. Joannidis
Panthers	4	03:06	D.Foreman 12 vd. run (E.Pineiro kick) (7-60, 4:27)	28	24	RG 63 A. Corbett	DE 53 B. Burns
Falcons	4	02:14	D.Byrd 47 yd. pass from M.Mariota (Y.Koo kick) (4-75, 0:52)	28	31	RT 72 T. Moton TE 80 I. Thomas	SAM 7 S. Thompson WILL 55 C. Littleton
Falcons	4		Y.Koo 34 yd. Field Goal (4-2, 1:03)	28	34	TE 82 T. Tremble	CB 26 D. Jackson
Panthers	4		D.Moore 62 yd. pass from P.Walker (kick failed, wl) (3-75, 0:24)	34	34	WR 2 D. Moore	CB 8 J. Horn
Falcons	OT.		Y.Koo 41 vd. Field Goal (8-55, 3:59)	34	37	WR 88 T. Marshall Jr. RB 33 D. Foreman	CB 38 M. Hartsfield S 25 X. Woods
. 0.00110		00	7. 1. 1. 1. 1. 1. 1. 1. 1. 1. 1. 1. 1. 1.	٠.		QB 11 P. Walker	S 31 J. Burris

Falcons 4 02:14 D.B	yrd 47 yd. pas	s from M.N	Mariota (Y.	Koo kick) (4-75, 0:52)	28 31	TE 80	I. Mot		SAM / WILL 55	S. Thomps C. Littletor	on.
Falcons 4 00:36 Y.K.	oo 34 yd. Field	Goal (4-2.	1:03)			28 34		T. Tren			D. Jackson	
	loore 62 yd. pa			rk failed v	vI) (3-75 O-	24) 34 34	WR 2	D. Mod	ore	CB 8	J. Horn	
	oo 41 vd. Field			on ranca, r	11) (0 70, 0.	34 37			shall Jr.		M. Hartsfie	eld
I alculis OI O1.55 I.N	00 41 yu. 11 c 10	duai (o-J	3, 3:33)			34 37		D. Fore			X. Woods	
							QD 11	i . wai	nci	3 3.	J. Duilla	
CA	ROLINA I	PANTHI	ERS				ATLA	NTA	FALCO	NS		
PASSING	ATT CP	YDS SK/		LG INT	RTG	PASSING	ATT		YDS SK/		LG INT	RTG
PJ Walker	36 19			62t 1	80.4	Marcus Mariota	28				47t 2	
TOTAL	36 19	317 1	1/8 1	62T 1	80.4	TOTAL	28	20	253 2/	/14 3	47T 2	105.2
RUSHING	ATT	YDS	AVG	LG	TD	RUSHING		ATT	YDS	AVG	LG	TD
D'Onta Foreman	26	118	4.5	16	3	Caleb Huntley		16	91	5.7	30	0
Spencer Brown	6	27	4.5	7	0	Marcus Mariota		6	43	7.2	30	0
PJ Walker	1	20	20.0	20	0	Tyler Allgeier		14	39	2.8	13	0
DJ Moore	1	3	3.0	3	0	Olamide Zaccheaus		1	-6	-6.0	-6	0
Raheem Blackshear	2	1	0.5	3	0	TOTAL		37	167	4.5	30	0
TOTAL	36	169	4.7	20	3							
RECEIVING	NO	YDS	AVG	LG	TD	RECEIVING		NO	YDS	AVG	LG	TD
DJ Moore	6	152	25.3	62t	1	Kyle Pitts		5	80	16.0	33	1
Laviska Shenault Jr.	5	26	5.2	13	0	Drake London		4	31	7.8	17	0
Terrace Marshall Jr.	4	87	21.8	39	0	Damiere Byrd		3	67	22.3	47t	1
Tommy Tremble	2	17	8.5	9	0	Tyler Allgeier		3	46	15.3	25t	1
Stephen Sullivan	1	33	33.0	33	0	Avery Williams		2	7	3.5	8	0
Ian Thomas	1	2	2.0	2	0	Olamide Zaccheaus		1	10	10.0	10	0
TOTAL	19	317	16.7	62T	1	Parker Hesse		1	9	9.0	9	0
						Bryan Edwards		1	3	3.0	3	0
						TOTAL		20	253	12.7	47T	3
TOP DEFENSE	TOT	SOLO A	ST SCK	YDS	INT	TOP DEFENSE	T	OT	SOLO /	AST SC	K YDS	INT
Shag Thompson	13	8	5 0.0	0.0	0	Mykal Walker		11	8	3 0.	0.0	0
Derrick Brown	12	5	7 0.5	0.5	0	Ráshaan Evans		9	4	5 1.		0
Myles Hartsfield	7	6	1 0.0	0.0	0	Ta'Quon Graham		7	4	3 0.	0.0	0
FIELD GOALS	FGM/FG	A PER	CENT	RE	SULTS	FIELD GOALS		FGM/F	GA PE	ERCENT	RE	SULTS
Eddy Piñeiro	2-		66.7	37G, 42G,	32WL	Younghoe Koo			3-3	100.0	30G, 34	G, 410
TOTÁL	2-	-3	66.0			TOTAL		. ;	3-3	100.0		

Team Statistics	Panthers	Falcons
First Downs	23	21
3rd-Down Eff. (Made/Att/Pct)	5/13/38%	6/12/50%
4th-Down Eff. (Made/Att/Pct)	1/2/50%	0/0/0%
Total Net Yards	478	406
Total Plays	73	67
Yards Per Play	6.5	6.1
Rushes/Net Yards	36/169	37/167
Net Passing	309	239
Pass Attempts/Completions	36/19	28/20
Had Intercepted	1	2
Sacked/Yards Lost	1/8	2/14
Punts/Average	3/47.0	4/52.5
Penalties/Yards	9/74	7/64
Fumbles/Lost	0/0	1/0
Possession Time	31:31	36:34



WEEK 9

Carolina Panthers 21, Cincinnati Bengals 42 66,160 Paycor Stadium Nov 6, 2022



Carolina Panthers	. 0	0	7	14 —	- 21
Cincinnati Bengals	7	28	7	0 —	- 42

SCORING DRIVES

TEAM	OTR	TIME	SCORING PLAY	CAR	CIN
Bengals	1		J.Mixon 2 yd. run (E.McPherson kick) (9-90, 5:18)	0	7
Bengals	2	14:37	J.Burrow 1 yd. run (E.McPherson kick) (10-71, 5:50)	0	14
Bengals	2	07:29	J.Mixon 3 yd. run (E.McPherson kick) (9-59, 5:09)	0	21
Bengals	2	03:45	J.Mixon 1 yd. run (E.McPherson kick) (5-42, 2:51)	0	28
Bengals	2	00:04	J.Mixon 12 yd. pass from J.Burrow (E.McPherson kick) (5-23, 1:05)	0	35
Panthers	3	10:52	T.Tremble 8 yd. pass from B.Mayfield (E.Pineiro kick) (8-37, 4:08)	7	35
Bengals	3	04:38	J.Mixon 14 yd. run (E.McPherson kick) (11-75, 6:14)	7	42
Panthers	4	07:47	T.Marshall 21 yd. pass from B.Mayfield (E.Pineiro kick) (10-86, 5:01)	14	42
Panthers	4	01:29	R.Blackshear 2 yd. run (E.Pineiro kick) (10-62, 2:18)	21	42

NFF	ENSE		DEFE	NSE.	
WR	83	T. Bovd	DT	95	7. Carter
WR	85	T. Higgins	DT	92	
WR		T. Taylor	LB	57	
C		T. Karras	LB	55	
TE	88	H. Hurst	CB	29	C. Taylor-Britt
QB	9	J. Burrow	CB	20	E. Apple
HB	28	J. Mixon	S		J. Bates III
			S	24	V. Bell
		A PANTHERS			
OFF	ENSE		DEFE		
LT	79	I. Ekwonu	DE	97	Y. Gross-Matos
LG		B. Christensen	DT	95	
С		B. Bozeman	DT	99	
RG		A. Corbett	DE	53	
RT		T. Moton	SAM		
TE		I. Thomas	WILL	49	
TE		T. Tremble	CB	24	
TE		G. Ricci	CB	8	J. Horn
			CB	28	K. Taylor Jr.
RB	33		S	25	
QB	11	P. Walker	S	38	M. Hartsfield

CAROLINA PANTHERS

CINCINNATI BENGALS

PASSING	ATT	CP	YDS	SK/YD	TD	LG	INT	RTG
Baker Mayfield	20	14	155	0/0	2	27	0	126.0
PJ Walker	10	3	9	0/0	0	5	2	0.0
TOTAL	30	17	164	0/0	2	27	2	66.5

RUSHING	ATT	YDS	AVG	LG	TD
D'Onta Foreman	7	23	3.3	6	0
Spencer Brown	3	16	5.3	7	0
Raheem Blackshear	5	13	2.6	5	1
Laviska Shenault Jr.	2	6	3.0	4	0
PJ Walker	1	6	6.0	6	0
TOTAL	18	64	3.6	7	1

RECEIVING	NO	YDS	AVG	LG	TD
Raheem Blackshear	4	40	10.0	27	0
Terrace Marshall Jr.	3	53	17.7	21t	1
DJ Moore	2	24	12.0	14	0
Tommy Tremble	2	11	5.5	8t	1
Spencer Brown	2	10	5.0	9	0
D'Onta Foreman	2	-2	-1.0	2	0
Shi Smith	1	20	20.0	20	0
Giovanni Ricci	1	8	8.0	8	0
TOTAL	17	164	9.6	27	2

TOP DEFENSE	TOT	SOLO	AST	SCK	YDS	INT
Shaq Thompson	10	4	6	0.0	0.0	0
CJ Henderson	8	6	2	0.0	0.0	0
Myles Hartsfield	7	6	1	0.0	0.0	0

FIELD GOALS		PERCENT	RESULTS
	No Field Goals		

								RTG
Joe Burrow	28	22	206	1/5	1	35	0	109.2
Brandon Allen	3	3	22	1/0	0	13	0	97.2
TOTAL	31	25	228	2/5	1	35	0	108.1
Brandon Allen	31	3 25	LL	1/0	_	13	0	

ATT	YDS	AVG	LG	TD
22	153	7.0	29	4
6	51	8.5	29	0
3	18	6.0	9	0
1	11	11.0	11	0
4	9	2.3	4	1
3	-1	-0.3	2	0
39	241	6.2	29	5
	6 3 1 4 3	22 153 6 51 3 18 1 11 4 9 3 -1	22 153 7.0 6 51 8.5 3 18 6.0 1 11 11.0 4 9 2.3 3 -1 -0.3	22 153 70 29 6 51 8.5 29 3 18 6.0 9 1 11 11.0 11 4 9 2.3 4 3 -1 -0.3 2

RECEIVING	NO	YDS	AVG	LG	TD
Tee Higgins	7	60	8.6	17	0
Tyler Boyd	5	44	8.8	15	0
Hayden Hurst	5	35	7.0	13	0
Joe Mixon	4	58	14.5	35	1
Trent Taylor	2	14	7.0	9	0
Trenton Írwin	1	14	14.0	14	0
Samaje Perine	1	3	3.0	3	0
TOTAL	25	228	9.1	35	1

TOP DEFENSE	TOT	SOLO	AST	SCK	YDS	INT
Markus Bailey	6	4	2	0.0	0.0	0
Akeem Davis-Gaither	6	4	2	0.0	0.0	0
Logan Wilson	4	4	0	0.0	0.0	0

FIELD GOALS	FGM/FGA	PERCENT	RESULTS
Evan McPherson	0-1	0.0	48WL
ΤΠΤΔΙ	N-1	0.0	

Team Statistics	Panthers	Bengals
First Downs	13	30
3rd-Down Eff. (Made/Att/Pct)	2/8/25%	6/10/60%
4th-Down Eff. (Made/Att/Pct)	1/1/100%	0/0/0%
Total Net Yards	228	464
Total Plays	48	72
Yards Per Play	4.8	6.4
Rushes/Net Yards	18/64	39/241
Net Passing	164	223
Pass Attempts/Completions	30/17	31/25
Had Intercepted	2	0
Sacked/Yards Lost	0/0	2/5
Punts/Average	5/54.0	3/40.0
Penalties/Yards	7/50	5/35
Fumbles/Lost	1/1	1/0
Possession Time	20:39	39:21



WEEK 10

Atlanta Falcons 15. Carolina Panthers 25 72.029 A Bank of America Stadium A Nov 10, 2022

PASSING

PJ Walker



Atlanta Falcons	0	3	6	6 —	15
Carolina Panthers	3	10	6	6 —	25

SCORING DRIVES

TEAM	QTR	TIME	SCORING PLAY	ATL	CAR
Panthers	1	06:59	E.Pineiro 46 yd. Field Goal (10-41, 4:22)	0	3
Panthers	2	04:34	L.Shenault 41 yd. run (E.Pineiro kick) (2-43, 0:52)	0	10
Panthers	2	01:47	E.Pineiro 49 yd. Field Goal (7-14, 2:24)	0	13
Falcons	2	00:00	Y.Koo 33 yd. Field Goal (8-60, 1:47)	3	13
Falcons	3	06:15	D.London 7 yd. pass from M.Mariota (kick failed, wr) (6-42, 2:46)	9	13
Panthers	3	01:51	D.Foreman 12 yd. run (kick failed, wr) (7-84, 4:24)	9	19
Panthers	4	09:22	E.Pineiro 40 yd. Field Goal (11-54, 5:25)	9	22
Falcons	4	02:56	K.Hodge 25 yd. pass from M.Mariota (kick blocked) (8-97, 2:22)	15	22
Panthers	4	00:10	E.Pineiro 37 yd. Field Goal (4-0, 1:40)	15	25
			•		

		FALCONS			
	ENSE		DEFE		
WR	17		CB	34	D. Hall
WR	5	D. London	CB	26	I. Oliver
TE	8	K. Pitts	SS	27	R. Grant
LT	40	K. Smith	SS	32	J. Hawkins
LG		C. Lindstrom			
		J. Matthews			
RT	76	K. McGary			
QB	1	M. Mariota			
RB	84	C. Patterson			
		A PANTHERS			
	ENSE		DEFE		
LT	79	I. Ekwonu	DE	97	Y. Gross-Matos
LG	70	B. Christensen	DT	95	D. Brown
C	56	B. Bozeman	DT	99	M. Ioannidis
RG		A. Corbett	DE	53	
RT		T. Moton	SAM	7	S. Thompson
TE	80	I. Thomas	MIKE	55	C. Littleton
WR	2	D. Moore	WILL	49	F. Luvu
WR		T. Marshall Jr.	CB	26	D. Jackson
WR	15	L. Shenault Jr.	CB	8	J. Horn
RB	33	D. Foreman	S	25	X. Woods
QB	11	P. Walker	S	38	M. Hartsfield

16 10 108 1/7 0 43 0 82.3 16 10 108 1/7 0 43 0 82.3

ATLANTA FALCONS

CAROLINA PANTHERS

PASSING	ATT	CP	YDS	SK/YD	TD	LG	INT	RTG
Marcus Mariota	30	19	186	5/33	2	28	1	89.0
TOTAL	30	19	186	5/33	2	28	- 1	89.0
RUSHING	ı	lΠ	YD	S	AVG		LG	TD
Marcus Mariota		3	4	3	14.3		26	0
Caleb Huntley		5	3	2	6.4		15	0
Avery Williams		4	2	5	6.3		12	0
Tyler Allgeier		8	2	0	2.5		6	0
Cordarrelle Patterson		5	1	8	3.6		9	0
TOTAL		25	13	8	5.5		26	0
RECEIVING	ı	10	YDS	;	AVG		LG	TD
Droke Landon			20)	7.0		1.4	- 1

RUSHING	ATT	YDS	AVG	LG	TD
D'Onta Foreman	31	130	4.2	23	1
Laviska Shenault Jr.	2	42	21.0	41t	1
Raheem Blackshear	6	32	5.3	12	0
Chuba Hubbard	5	14	2.8	5	0
PJ Walker	3	14	4.7	8	0
TOTAL	47	232	4.9	41T	2

RECEIVING	NO	YDS	AVG	LG	TD
Drake London	5	38	7.6	14	1
Damiere Byrd	3	58	19.3	21	0
Tyler Allgeier	3	-17	-5.7	-5	0
KhaDarel Hodge	2	37	18.5	25t	1
Dlamide Zaccheaus	2	34	17.0	28	0
(yle Pitts	2	28	14.0	18	0
MyCole Pruitt	1	6	6.0	6	0
Cordarrelle Patterson	1	2	2.0	2	0
TOTAL	19	186	9.8	28	2

RECEIVING	NO	YDS	AVG	LG	TD
DJ Moore	4	29	7.3	20	0
Laviska Shenault Jr.	3	17	5.7	8	0
Terrace Marshall Jr.	1	43	43.0	43	0
Shi Smith	1	17	17.0	17	0
Giovanni Ricci	1	2	2.0	2	0
TOTAL	10	108	10.8	43	0

TOP DEFENSE	TOT	SOLO	AST	SCK	YDS	INT
Rashaan Evans	10	6	4	0.0	0.0	0
Mykal Walker	8	5	3	0.0	0.0	0
Richie Grant	8	3	5	0.0	0.0	0

TOP DEFENSE	TOT	SULU	AST	SCK	YDS	INT
Frankie Luvu	12	8	4	2.0	11.0	0
Xavier Woods	8	6	2	0.0	0.0	0
Shaq Thompson	8	5	3	0.0	0.0	0

FIELD GOALS	FGM/FGA	PERCENT	RESULTS
Younghoe Koo	1-1	100.0	33G
TOTAL	1-1	100.0	

FIELD GOALS	FGM/FGA PERCENT	RESULTS
Eddy Piñeiro	4-4 100.0	46G, 49G, 40G, 37G
TOTAL	A_A 100 0	

Team Statistics	Falcons	Panthers
First Downs	20	18
3rd-Down Eff. (Made/Att/Pct)	3/11/27%	6/15/40%
4th-Down Eff. (Made/Att/Pct)	0/2/0%	0/0/0%
Total Net Yards	291	333
Total Plays	60	64
Yards Per Play	4.9	5.2
Rushes/Net Yards	25/138	47/232
Net Passing	153	101
Pass Attempts/Completions	30/19	16/10
Had Intercepted	1	0
Sacked/Yards Lost	5/33	1/7
Punts/Average	5/34.8	5/43.2
Penalties/Yards	4/37	10/89
Fumbles/Lost	0/0	0/0
Possession Time	25:48	34:12



Baker Mayfield

WEEK 11

Carolina Panthers 3. Baltimore Ravens 13 70.677 M®T Bank Stadium W Nov 20, 2022

PASSING

Lamar Jackson



Carolina Panthers 0 3 0 Baltimore Ravens 0 3 Λ 10

SCORING DRIVES

TEAM	QTR	TIME	SCORING PLAY	CAR	BAL
Ravens	2	00:00	J.Tucker 32 yd. Field Goal (15-76, 3:38)	0	3
Panthers	3	08:07	E.Pineiro 32 yd. Field Goal (9-40, 3:15)	3	3
Ravens	4	08:27	J.Tucker 37 yd. Field Goal (12-67, 7:00)	3	6
Ravens	4	07:16	L.Jackson 1 yd. run (J.Tucker kick) (2-31, 0:58)	3	13

		RE RAVENS			
OFF	ENSE		DEFEN	SE	
WR	10	D. Robinson	DT	92	J. Madubuike
WR	13	D. Duvernay	NT	96	B. Washington
	79	R. Stanley	DE	93	C. Campbell
	72	B. Powers	RUSH	4	J. Pierre-Paul
С		T. Linderbaum	MLB	18	R. Smith
RG	70	K. Zeitler	WLB	6	P. Queen
RT	78		SAM	40	
TE		M. Andrews	CB	24	
	8	L. Jackson	SS		C. Clark
FB	42	P. Ricard	FS	26	
	17		CB	44	M. Humphrey
		A PANTHERS			
	ENSE		DEFEN		
LT	79	I. Ekwonu	DE	97	
LG	70	B. Christensen	DT	95	D. Brown
	56	B. Bozeman	DT	93	B. Roy
RG	56 63	B. Bozeman A. Corbett	DT DE	93 53	B. Roy B. Burns
RG RT	56 63 72	B. Bozeman A. Corbett T. Moton	DT DE SAM	93 53 55	B. Roy B. Burns C. Littleton
RG RT TE	56 63 72 80	B. Bozeman A. Corbett T. Moton I. Thomas	DT DE SAM MIKE	93 53 55 7	B. Roy B. Burns C. Littleton S. Thompson
RG RT TE WR	56 63 72 80 2	B. Bozeman A. Corbett T. Moton I. Thomas D. Moore	DT DE SAM MIKE WILL	93 53 55 7 49	B. Roy B. Burns C. Littleton S. Thompson F. Luvu
RG RT TE WR WR	56 63 72 80 2 15	B. Bozeman A. Corbett T. Moton I. Thomas D. Moore L. Shenault Jr.	DT DE SAM MIKE WILL CB	93 53 55 7 49 24	B. Roy B. Burns C. Littleton S. Thompson F. Luvu C. Henderson
RG RT TE WR WR WR	56 63 72 80 2 15 88	B. Bozeman A. Corbett T. Moton I. Thomas D. Moore L. Shenault Jr. T. Marshall Jr.	DT DE SAM MIKE WILL CB CB	93 53 55 7 49 24 8	B. Roy B. Burns C. Littleton S. Thompson F. Luvu C. Henderson J. Horn
RG RT TE WR WR WR	56 63 72 80 2 15 88 12	B. Bozeman A. Corbett T. Moton I. Thomas D. Moore L. Shenault Jr. T. Marshall Jr. S. Smith	DT DE SAM MIKE WILL CB CB S	93 53 55 7 49 24 8 25	B. Roy B. Burns C. Littleton S. Thompson F. Luvu C. Henderson J. Horn X. Woods
RT TE WR WR WR	56 63 72 80 2 15 88	B. Bozeman A. Corbett T. Moton I. Thomas D. Moore L. Shenault Jr. T. Marshall Jr.	DT DE SAM MIKE WILL CB CB	93 53 55 7 49 24 8	B. Roy B. Burns C. Littleton S. Thompson F. Luvu C. Henderson J. Horn

ATT CP YDS SK/YD TD LG INT RTG

CAROLINA PANTHERS

BALTIMORE RAVENS

TOTAL	33 2	1 196	4/27 0	34 2	54.6	TOTAL
RUSHING	ATT	YDS	AVG	LG	TD	RUSHING
D'Onta Foreman	11	24	2.2	10	0	Kenyan Drake
Baker Mayfield	2	12	6.0	8	0	Lamar Jackso
Chuba Hubbard	4	0	0.0	2	0	Justice Hill
TOTAL	17	36	2.1	10	0	Devin Duverna
						Patrick Ricard
						TOTAL

ATT CP YDS SK/YD TD LG INT RTG

33 21 196 4/27 0 34 2 54.6

RUSHING	ATT	YDS	AVG	LG	TD
Kenyan Drake	10	46	4.6	29	0
Lamar Jackson	11	31	2.8	10	1
ustice Hill	7	30	4.3	11	0
evin Duvernay	1	4	4.0	4	0
Patrick Ricard	1	4	4.0	4	0
TOTAL	30	115	3.8	29	1

RECEIVING	NO	YDS	AVG	LG	TD
Shi Smith	4	26	6.5	10	0
Laviska Shenault Jr.	4	7	1.8	5	0
Terrace Marshall Jr.	3	76	25.3	34	0
DJ Moore	3	24	8.0	12	0
Ian Thomas	3	24	8.0	12	0
Chuba Hubbard	2	25	12.5	15	0
Raheem Blackshear	2	14	7.0	10	0
TOTAL	21	196	9.3	34	0

RECEIVING	NO	YDS	AVG	LG	TD
Demarcus Robinson	9	128	14.2	31	0
Mark Andrews	6	63	10.5	16	0
Justice Hill	3	8	2.7	7	0
Kenyan Drake	2	7	3.5	5	0
Devin Duvernay	1	3	3.0	3	0
Josh Oliver	1	2	2.0	2	0
Isaiah Likely	1	1	1.0	1	0
Mike Davis	1	-3	-3.0	-3	0
TOTAL	24	209	8.7	31	0

TOP DEFENSE	TOT	SOLO	AST	SCK	YDS	INT
CJ Henderson	10	10	0	0.0	0.0	0
Frankie Luvu	10	6	4	1.0	1.0	0
Jeremy Chinn	9	7	2	0.0	0.0	0

TOP DEFENSE	TOT	SOLO	AST	SCK	YDS	INT
Patrick Queen	12	9	3	0.5	4.5	0
Roquan Smith	7	6	1	1.0	1.0	0
Marcus Peters	5	4	1	0.0	0.0	0

FIELD GOALS	FGM/FGA	PERCENT	RESULTS
Eddy Piñeiro	1-1	100.0	32G
TOTAL	1-1	100.0	

FIELD GOALS	FGM/FGA	PERCENT	RESULTS
Justin Tucker	2-2	100.0	32G, 37G
TOTAL	2-2	100.0	

Team Statistics	Panthers	Ravens
First Downs	13	19
3rd-Down Eff. (Made/Att/Pct)	3/12/25%	6/15/40%
4th-Down Eff. (Made/Att/Pct)	0/1/0%	0/0/0%
Total Net Yards	205	308
Total Plays	54	66
Yards Per Play	3.8	4.7
Rushes/Net Yards	17/36	30/115
Net Passing	169	193
Pass Attempts/Completions	33/21	33/24
Had Intercepted	2	1
Sacked/Yards Lost	4/27	3/16
Punts/Average	6/44.2	7/35.9
Penalties/Yards	9/66	10/93
Fumbles/Lost	2/1	0/0
Possession Time	26:46	33:14



WEEK 12

Denver Broncos 10, Carolina Panthers 23 70,644 Bank of America Stadium Nov 27, 2022

> Sam Darnold TOTAL



Denver Broncos	0	3	0	7 —	10
Carolina Panthers	7	3	7	6 —	23

SCO		

TEAM	QTR	TIME	SCORING PLAY	DEN	CAR
Panthers	1	00:30	D.Moore 5 yd. pass from S.Darnold (E.Pineiro kick) (11-71, 7:00)	0	7
Broncos	2	10:11	B.McManus 27 yd. Field Goal (5-18, 2:35)	3	7
Panthers	2	04:42	E.Pineiro 42 yd. Field Goal (10-51, 5:29)	3	10
Panthers	3	07:21	S.Darnold 2 yd. run (E.Pineiro kick) (10-72, 6:13)	3	17
Panthers	4	13:33	E.Pineiro 26 yd. Field Goal (7-67, 2:19)	3	20
Panthers	4	08:59	E.Pineiro 36 yd. Field Goal (7-17, 4:25)	3	23
Broncos	4	03:19	B.Johnson 1 yd. pass from R.Wilson (B.McManus kick) (14-77, 5:40)	10	23

ATT CP YDS SK/YD TD LG INT RTG

	UF IX	VER	BRUNGUS			
		ENSE		DEFE		
_	TE	82	E. Saubert	DE	93	D. Jones
١R	WR	9	K. Hinton	DT	97	D. Jones
7	WR	14	C. Sutton	ILB		J. Jewell
			M. Washington	ILB	49	A. Singleton
/		3	R. Wilson			
0	RB	28	L. Murray			
7	CAR	OLIN	A PANTHERS			
	OFF	ENSE		DEFE		
0	LT	79	I. Ekwonu	DE	97	Y. Gross-Matos
3	LG		B. Christensen	DT	95	D. Brown
	C		B. Bozeman	DT	93	B. Roy
3	RG		A. Corbett	DE	53	
	RT		T. Moton	MIKE		S. Thompson
	TE		I. Thomas	WILL	49	F. Luvu
	WR	2	D. Moore	CB		C. Henderson
	WR		T. Marshall Jr.	CB	8	J. Horn
	RB		D. Foreman	CB		S. Franklin Jr.
	FB	64	C. Mays	S		X. Woods
	QB	14	S. Darnold	S	21	J. Chinn

0/0 1 52 0 103.8 0/0 1 52 0 103.8

DENVER BRONCOS

CAROLINA PANTHERS

2 2 1 19 NO 6 5 2 2 1 1 1 1 19	YDS 75 35 11 10 6 5 3 -3 142	6.4 12.5 7.6 5.6 6.0 3.0 -3.0	E L	62 22 4 9 9 6 5 3	0 0 0 0 1 0 0 0
2 1 19 NO 6 5 2 2 1 1 1	7DS 75 35 11 10 6 5 3	AVC 12.5 7.0 5.5 5.0 6.0 5.0 3.0	E L	22 4 9 9 6 5 3	0 0 0 1 0 0
2 1 19 NO 6 5 2	7DS 75 35 11 10 6 5	AVC 12.5 7.0 5.5 5.0 6.0 5.0	E L	6 9 9 6 5	0 0 0 0 1 0 0
2 1 19 NO 6 5 2	7DS 75 35 11 10 6	AV0 12.5 7.0 5.5 5.0 6.0 5.0	1	9 9 6	10 0 0 0 1 0
2 1 19 NO 6 5 2	7DS 75 35 11 10 6	AVO 12.5 7.0 5.5 5.0	5 2) 1	. G 22 .4 9 9	0 0 0 1 0
2 1 19 NO 6 5 2	YDS 75 35 11	AVO 12.5 7.0 5.5	2 L	G 22 14	ID 0 0
2 1 19 NO 6 5	YDS 75 35	AVO 12.5 7.0	5 2 0 1	. G 22	TD 0
2 1 19 NO	YDS 75	AVI 12.5	E L	. G	TD
2 1 19	YDS	AVE	; L	.G	TD
2 1 19					_
2	121	6.4	4 5	52	0
2				- 0	n
	121			1	
	/	3. 1.		7	0
1	8	4.0		6	0
	13			13	0
13	92			2	0
ATT	YDS			G	ΔĎ
		3/17	1 22	0	73.8
19	142	3/17	1 22	0	73.7
	10			19 142 3/17 1 22 19 142 3/17 1 22	

RUSHING	ATT	YDS	AVG	LG	TD
D'Onta Foreman	24	113	4.7	18	0
Chuba Hubbard	17	65	3.8	12	0
Sam Darnold	3	3	1.0	2t	1
Sean Chandler	1	2	2.0	2	0
Laviska Shenault Jr.	1	2	2.0	2	0
TOTAL	46	185	4.0	18	1

RECEIVING	NO	YDS	AVG	LG	TD
DJ Moore	4	103	25.8	52	1
Ian Thomas	2	21	10.5	15	0
Laviska Shenault Jr.	2	19	9.5	14	0
Raheem Blackshear	1	11	11.0	11	0
Terrace Marshall Jr.	1	8	8.0	8	0
Tommy Tremble	1	2	2.0	2	0
TOTAL	11	164	14.9	52	1

TOP DEFENSE	TOT	SOLO	AST	SCK	YDS	INT
Justin Simmons	9	4	5	0.0	0.0	0
Josey Jewell	8	7	1	0.0	0.0	0
Alex Singleton	7	4	3	0.0	0.0	0

TOP DEFENSE	TOT	SOLO	AST	SCK	YDS	INT
Frankie Luvu	8	7	1	0.0	0.0	0
Shaq Thompson	6	5	1	0.0	0.0	0
Jaycee Horn	6	4	2	0.0	0.0	0

FIELD GOALS	FGM/FGA	PERCENT	RESULTS
Brandon McManus	1-2	50.0	27G, 56WL
TOTAL	1_2	50.0	

FIELD GOALS	FGM/FGA	PERCENT	RESULTS
Eddy Piñeiro	3-3	100.0	42G, 26G, 36G
TOTAL	3-3	100 0	

Team Statistics	Broncos	Panthers
First Downs	14	19
3rd-Down Eff. (Made/Att/Pct)	4/14/29%	2/12/17%
4th-Down Eff. (Made/Att/Pct)	0/1/0%	2/2/100%
Total Net Yards	246	349
Total Plays	57	65
Yards Per Play	4.3	5.4
Rushes/Net Yards	19/121	46/185
Net Passing	125	164
Pass Attempts/Completions	35/19	19/11
Had Intercepted	0	0
Sacked/Yards Lost	3/17	0/0
Punts/Average	7/52.4	5/51.0
Penalties/Yards	4/44	4/34
Fumbles/Lost	2/2	2/1
Possession Time	22:57	37:03



WEEK 14

Geno Smith

Carolina Panthers 30, Seattle Seahawks 24 68.672 A Lumen Field A Dec 11, 2022



Carolina Panthers 10 30 10 10 Seattle Seahawks 0 24 14 3 7

SCORING DRIVES

TEAM	QTR	TIME	SCORING PLAY	CAR	SEA
Panthers	1	07:05	E.Pineiro 47 yd. Field Goal (13-43, 7:55)	3	0
Panthers	1	06:44	S.Smith 13 yd. pass from S.Darnold (E.Pineiro kick) (1-13, 0:05)	10	0
Panthers	2	12:35	C.Hubbard 2 yd. run (E.Pineiro kick) (12-74, 6:52)	17	0
Seahawks	2	09:26	T.Lockett 4 yd. pass from G.Smith (J.Myers kick) (7-67, 3:09)	17	7
Panthers	2	02:09	E.Pineiro 32 yd. Field Goal (8-25, 4:09)	20	7
Seahawks	2	00:16	D.Metcalf 12 yd. pass from G.Smith (J.Myers kick) (9-46, 1:53)	20	14
Seahawks	3	10:00	J.Myers 27 yd. Field Goal (9-51, 5:00)	20	17
Panthers	4	06:57	R.Blackshear 8 yd. run (E.Pineiro kick) (10-74, 5:26)	27	17
Panthers	4	01:56	E.Pineiro 39 yd. Field Goal (9-44, 4:21)	30	17
Seahawks	4		M.Goodwin 24 yd. pass from G.Smith (J.Myers kick) (6-75, 1:40)	30	24

		SEAHAWKS			
	ENSE		DEFE		
WR		D. Metcalf	OLB	10	U. Nwosu
LT	67	C. Cross	DE	77	Q. Jefferson
LG	68	D. Lewis	NT	99	A. Woods
C	63	A. Blythe	DE	97	P. Ford
RG	66	G. Jackson	OLB	51	B. Irvin
	72		ILB	56	J. Brooks
TE	89	W. Dissly	ILB	57	C. Barton
TE	87	N. Fant	LCB	30	M. Jackson
WR	16	T. Lockett	RCB	27	T. Woolen
QB	7	G. Smith	SS	26	R. Neal
RB	25	T. Homer	FS	6	Q. Diggs
CAR	OLIN	A PANTHERS			
OFF	ENSE		DEFE	NSE	
LT	79	I. Ekwonu	DE	97	Y. Gross-Matos
LG	70	B. Christensen	DT	95	D. Brown
C	56	B. Bozeman	DT	99	M. loannidis
RG	63	A. Corbett	DE	53	B. Burns
RT	72	T. Moton	SAM	40	B. Smith
TE	80	I. Thomas	MIKE	7	S. Thompson
WR	2	D. Moore	WILL	49	F. Luvu
WR	88	T. Marshall Jr.	CB	24	C. Henderson
RB	33		CB	8	J. Horn
FB	64	C. Mays	S	38	M. Hartsfield
QB	14	S. Darnold	S	21	J. Chinn

36 21 264 3/23 3 38 2 85.9 36 21 264 3/23 3 38 2 85.9

CAROLINA PANTHERS

SEATTLE SEAHAWKS

RECEIVING	1	10	YDS		AVG	I	.G	TD
TOTAL		46	223		4.8	2	26	2
DJ Moore		2	6		3.0		5	0
Laviska Shenault Jr.		1	7		7.0		7	0
Sam Darnold		4	30		7.5	2	26	0
Raheem Blackshear		4	32		8.0	1	6	1
Chuba Hubbard		14	74		5.3	1	2	1
D'Onta Foreman		21	74		3.5]	1	0
RUSHING	ı	lΠ	YDS		AVG		.G	TD
							-	
TOTAL	24	14	120	2/15	- 1	18	0	85.4

RUSHING	ATT	YDS	AVG	LG	TD
Travis Homer	9	26	2.9	16	0
Geno Smith	3	20	6.7	13	0
Tony Jones Jr.	1	2	2.0	2	0
Marquise Goodwin	1	-2	-2.0	-2	0
TOTAL	14	46	3.3	16	0

RECEIVING	NO	YDS	AVG	LG	TD
Laviska Shenault Jr.	4	31	7.8	11	(
Chuba Hubbard	3	25	8.3	17	0
Shi Smith	2	17	8.5	13t	1
lan Thomas	2	11	5.5	8	0
Terrace Marshall Jr.	1	18	18.0	18	0
Raheem Blackshear	1	17	17.0	17	0
D'Onta Foreman	1	1	1.0	1	(
TOTAL	14	120	8.6	18	1

RECEIVING	NO	YDS	AVG	LG	TD
Marquise Goodwin	5	95	19.0	38	1
DK Metcalf	5	71	14.2	25	1
Tyler Lockett	5	60	12.0	23	1
Will Dissly	2	20	10.0	12	0
Travis Homer	2	8	4.0	6	0
Colby Parkinson	1	10	10.0	10	0
Tony Jones Jr.	1	0	0.0	0	0
TOTAL	21	264	12.6	38	3

TOP DEFENSE	TOT	SOLO	AST	SCK	YDS	INT
Shaq Thompson	9	6	3	0.5	3.0	0
Jaycee Horn	6	5	1	0.0	0.0	1
Jeremy Chinn	5	3	2	0.0	0.0	0

TOP DEFENSE	TOT	SOLO	AST	SCK	YDS	INT
Cody Barton	14	6	8	0.0	0.0	0
Ryan Neal	11	6	5	0.0	0.0	0
Jordyn Brooks	10	5	5	0.0	0.0	0

FIELD GOALS	FGM/FGA	PERCENT	RESULTS
Eddy Piñeiro	3-3	100.0	47G, 32G, 39G
TOTAL	2.2	100 0	

FIELD GOALS	FGM/FGA	PERCENT	RESULTS
Jason Myers	1-1	100.0	27G
ΤΠΤΔΙ	1-1	100 0	

Team Statistics	Panthers	Seahawks
First Downs	24	16
3rd-Down Eff. (Made/Att/Pct)	6/13/46%	6/13/46%
4th-Down Eff. (Made/Att/Pct)	1/2/50%	1/1/100%
Total Net Yards	328	287
Total Plays	72	53
Yards Per Play	4.6	5.4
Rushes/Net Yards	46/223	14/46
Net Passing	105	241
Pass Attempts/Completions	24/14	36/21
Had Intercepted	0	2
Sacked/Yards Lost	2/15	3/23
Punts/Average	2/53.5	4/44.3
Penalties/Yards	6/29	3/35
Fumbles/Lost	1/0	0/0
Possession Time	39:16	20:44



PASSING Mitch Trubisky

WEEK 15

Pittsburgh Steelers 24, Carolina Panthers 16 73,548 A Bank of America Stadium A Dec 18, 2022

PASSING

Sam Darnold



Pittsburgh Steelers	7	7	7	3 —	24
Carolina Panthers	0	7	0	9 —	16

SCORING DRIVES

TEAM	QTR	TIME	SCORING PLAY	PIT	CAR
Steelers	1	05:48	N.Harris 7 yd. run (C.Boswell kick) (12-67, 7:06)	7	0
Panthers	2	14:12	D.Moore 5 yd. pass from S.Darnold (E.Pineiro kick) (11-85, 6:36)	7	7
Steelers	2	08:20	J.Warren 2 yd. run (C.Boswell kick) (10-75, 5:52)	14	7
Steelers	3	03:17	M.Trubisky 1 yd. run (C.Boswell kick) (21-91,11:43)	21	7
Panthers	4	11:52	E.Pineiro 29 yd. Field Goal (11-64, 6:25)	21	10
Panthers	4	06:15	E.Pineiro 32 yd. Field Goal (7-59, 4:06)	21	13
Steelers	4	01:04	C.Boswell 50 yd. Field Goal (13-43, 5:11)	24	13
Panthers	4	00:19	E.Pineiro 52 yd. Field Goal (5-29, 0:45)	24	16
			·		

NFF	ENSE		DEFEN	ISF	
		G. Pickens	DT	97	C. Heyward
LT	65	D. Moore Jr.	NT	57	M. Adams Sr.
LG	69	K. Dotson	DL	99	L. Ogunjobi
C	61	M. Cole	LOLB		T. Watt
RG	78	J. Daniels	LILB	55	D. Bush
		C. Okorafor	RILB		R. Spillane
TE	81	Z. Gentry	ROLB		A. Highsmith
RB		N. Harris	LCB	29	
QB		M. Trubisky	FS		
WR	89	G. Olszewski	SS		T. Edmunds
WR		D. Johnson	RCB	20	C. Sutton
		A PANTHERS			
	ENSE		DEFEN		
LT		I. Ekwonu	DE		Y. Gross-Matos
LG		B. Christensen	DT	95	
C		B. Bozeman	DT	99	
RG		A. Corbett	DE	53	
		T. Moton	SAM	7	
TE	80	I. Thomas	WILL	49	
TE		T. Tremble	CB	24	
WR			CB	8	
WR		T. Marshall Jr.	CB	38	M. Hartsfield
RB	33	D. Foreman	S	25	
QB	14	S. Darnold	S	21	I. Chinn

ATT CP YDS SK/YD TD LG INT

23 14 225 4/37 1 45 0 108.1

PITTSBURGH STEELERS

ATT CP YDS SK/YD TD LG INT

22 17 179 1/10 0 38 22 17 179 1/10 0 38

CAROLINA PANTHERS

RUSHING	ATT	YDS	AVG	LG	TD
Najee Harris	24	86	3.6	10	- 1
Jaylen Warren	11	38	3.5	9	1
Steven Sims	2	19	9.5	22	0
Mitch Trubisky	6	9	1.5	4	1
Diontae Johnson	1	2	2.0	2	0
Derek Watt	1	2	2.0	2	0
TOTAL	45	156	3.5	22	3
RECEIVING	NO	YDS	AVG	LG	TD
Diontae Johnson	10	98	9.8	19	0
George Pickens	2	53	26.5	38	0
lavlen Warren	1	11	11.0	11	Ω

TUTAL	23	14	223	4/3/	- 1	40	U	100.1
RUSHING		\TT	YD	S	AVG		LG	TD
Chuba Hubbard		4	1	0	2.5		3	0
D'Onta Foreman		10		9	0.9		5	0
Sam Darnold		2		2	1.0		3	0
ΤΠΤΔΙ		16	2	1	1.3		5	n

RECEIVING	NO	YDS	AVG	LG	TD
Diontae Johnson	10	98	9.8	19	(
George Pickens	2	53	26.5	38	0
Jaylen Warren	1	11	11.0	11	(
Steven Sims	1	10	10.0	10	0
Zach Gentry	1	4	4.0	4	0
Gunner Olszewski	1	3	3.0	3	0
Miles Boykin	1	0	0.0	0	(
TOTAL	17	179	10.5	38	(

RECEIVING	NO	YDS	AVG	LG	TD
DJ Moore	5	73	14.6	26	1
Chuba Hubbard	3	57	19.0	45	0
Terrace Marshall Jr.	3	51	17.0	40	0
Tommy Tremble	2	20	10.0	17	0
Shi Smith	1	24	24.0	24	0
TOTAL	14	225	16.1	45	1

TOT	SOLO	AST	SCK	YDS	INT
7	6	1	0.0	0.0	0
5	4	1	0.0	0.0	0
5	3	2	0.0	0.0	0
	TOT 7 5 5	7 6 5 4	7 6 1 5 4 1	7 6 1 0.0 5 4 1 0.0	7 6 1 0.0 0.0 5 4 1 0.0 0.0

TOP DEFENSE	TOT	SOLO	AST	SCK	YDS	INII
Jeremy Chinn	14	11	3	0.0	0.0	0
Shaq Thompson	12	7	5	0.0	0.0	0
Keith Taylor Jr.	8	6	2	0.0	0.0	0

FIELD GOALS	FGM/FGA	PERCENT	RESULTS
Chris Boswell	1-1	100.0	50G
TOTAL	1.1	100.0	

FIELD GOALS	FGM/FGA	PERCENT	RESULTS
Eddy Piñeiro	3-3	100.0	29G, 32G, 52G
TOTÁL	3-3	100.0	

Team Statistics	Steelers	Panthers
First Downs	22	12
3rd-Down Eff. (Made/Att/Pct)	12/16/75%	4/11/36%
4th-Down Eff. (Made/Att/Pct)	0/0/0%	0/0/0%
Total Net Yards	325	209
Total Plays	68	43
Yards Per Play	4.8	4.9
Rushes/Net Yards	45/156	16/21
Net Passing	169	188
Pass Attempts/Completions	22/17	23/14
Had Intercepted	0	0
Sacked/Yards Lost	1/10	4/37
Punts/Average	3/45.3	4/48.5
Penalties/Yards	7/81	5/40
Fumbles/Lost	0/0	1/0
Possession Time	36-11	23.49



WEEK 16

Detroit Lions 23, Carolina Panthers 37 69,173 🐠 Bank of America Stadium 🐠 Dec 24, 2022



DETROIT LIONS OFFENSE

Detroit Lions	7	0	6	10 —	23
Carolina Panthers	7	17	7	6 —	37

CC	מח	ING	מח	W	ce.
ას	UΚ	ING	UK	V	<u> </u>

		OCCINITA DINIVEO			UFFENSE	DEFENSE	
					WR 4 D. Chark		A. Hutchinson
TEAM	QTR	TIME SCORING PLAY	DET	CAR	WR 14 A. St. Brown		I. Buggs
Panthers	1	11:57 R.Blackshear 7 yd. run (E.Pineiro kick) (5-78, 3:03)	0	7	WR 8 J. Reynolds LT 68 T. Decker		A. McNeill J. Cominsky
Lions	1	08:38 S.Zvistra 3 vd. pass from J.Goff (M.Badglev kick) (8-60, 3:19)	7	7	LG 73 J. Jackson		M. Rodriguez
Panthers	2	09:35 S.Darnold 3 yd. run (E.Pineiro kick) (8-91, 4:42)	7	14	C 77 F. Ragnow		A. Anzalone
Panthers	2	02:08 D.Foreman 4 yd. run (E.Pineiro kick) (11-92, 6:26)	7	21	RG 63 E. Brown RT 58 P. Sewell	CB 39 CB 1	J. Jacobs J. Okudah
Panthers	2	00:00 E.Pineiro 37 yd. Field Goal (7-68, 0:59)	7	24	TE 89 B. Wright	CB 25	W. Harris
Panthers		09:12 D.Moore 5 vd. pass from S.Darnold (E.Pineiro kick) (7-74, 3:34)	7	31	QB 16 J. Goff RB 32 D. Swift		K. Joseph I. Melifonwu
Lions	3	03:09 S.Zvlstra 7 vd. pass from J.Goff (run failed) (7-80, 3:12)	13	31	CAROLINA PANTHERS		i. Micinonwa
Panthers	4	13:13 E.Pineiro 40 vd. Field Goal (10-47, 4:56)	13	34	OFFENSE	DEFENSE	V 0 M 1
Lions		03:46 S.Zylstra 1 yd. pass from J.Goff (M.Badgley kick) (8-87, 1:50)		34	LT 79 I. Ekwonu IG 70 B. Christensen		Y. Gross-Matos D. Brown
Panthers		01:56 E.Pineiro 36 yd. Field Goal (6-32, 1:50)		37	C 56 B. Bozeman	DT 99	M. loannidis
			23	37	RG 63 A. Corbett		B. Burns
Lions	4	00:36 M.Badgley 34 yd. Field Goal (8-62, 1:20)	23	31	RT 72 T. Moton		S. Thompson
					TE 80 I. Thomas WR 2 D. Moore		F. Luvu C. Henderson
					WR 88 T. Marshall Jr.		J. Horn
					WR 15 L. Shenault Jr.		M. Hartsfield

	.zyiotiu 1 yu. pt			sicy mor	, (0 07, 1.00)		7 C	56 B.B	nzeman	DŤ	99	M. loannidi	ic
	.Pineiro 36 yd. F						P.C	63 A.C	orbett	DE		B. Burns	13
Lions 4 00:36 M	l.Badgley 34 yd.	. Field Goal (8	-62, 1:20)		23 37	RT	72 T. M	oton	MIKE	7	S. Thompso	on
							TE	80 I. Th		WILL		F. Luvu	
									loore	CB		C. Henders	on
							WR WR		arshall Jr. henault Jr.	CB CB	8 .	J. Horn M. Hartsfie	dd.
							RB	30 C. H		S	25	w. Hartsile X. Woods	:iu
								14 S. D		Š		J. Chinn	
	DETROIT	T LIONS					CAR	OLIN/	A PANT	HERS	;		
PASSING	ATT CP	YDS SK/YD	TD L	G INT	RTG	PASSING		ATT C	P YDS S	SK/YD	TD L	LG INT	RTG
Jared Goff	42 25	355 2/19	3 5	6 0	110.7	Sam Darnold		22 1	.5 250	0/0	1 /	17 0	121.4
TOTAL	42 25	355 2/19	3 5	6 0	110.7	TOTAL		22 1	5 250	0/0	1 4	47 O	121.4
RUSHING	ATT	YDS	AVG	LG	TD	RUSHING		AT			AVG	LG	TD
Jared Goff	3	15	5.0	14	0	D'Onta Foreman		21			7.9	38	1
D'Andre Swift	4	12	3.0	4	0	Chuba Hubbard		12	2 125	. 1	0.4	35	0
Jamaal Williams	7	11	1.6	4	0	Sam Darnold		6			3.2	13	1
Kalif Raymond	1	8	8.0	8	0	DJ Moore		1	. 8	j	8.0	8	0
Amon-Ra St. Brown	1	0	0.0	0	0	Raheem Blackshear		3			1.0	7t	1
Justin Jackson	1	-1	-1.0	-1	0	TOTAL		43	320		7.4	38	3
TOTAL	17	45	2.6	14	0								
RECEIVING	NO	YDS	AVG	LG	TD	RECEIVING		NO	YDS		AVG	LG	TD
Amon-Ra St. Brown	7	76	10.9	19	0	DJ Moore		5			6.6	47	1
Shane Zylstra	5	26	5.2	10	3	Laviska Shenault Jr.		3			7.7	43	Ō
DJ Chark	4	108	27.0	51	0	Terrace Marshall Jr.		2	55		7.5	36	0
James Mitchell	2	31	15.5	22	0	Tommy Tremble		2			9.0	18	0
Josh Reynolds	2	31	15.5	26	0	Shi Smith		1			7.0	17	Ö
Jamaal Williams	2	3	1.5	3	0	Raheem Blackshear		1	12	1	2.0	12	0
Kalif Raymond	1	56	56.0	56	0	Ian Thomas		1	12	1	2.0	12	0
D'Andre Swift	1	13	13.0	13	0	TOTAL		15	250	1	6.7	47	1
Brock Wright	1	11	11.0	- 11	0								
TOTAL	25	355	14.2	56	3								
TOP DEFENSE	TOT	SOLO AST	SCK	YDS	INT	TOP DEFENSE		TOT	SOLO	AST	SCK	YDS	INT
lfeatu Melifonwu	8	6 2		0.0	0	Jeremy Chinn		6	5	1	0.0		0
Kerby Joseph	7	4 3		0.0	ő	Jaycee Horn		6	5	i	0.0		0
Jeff Okudah	6	4 2		0.0	Ö	Shaq Thompson		6	5	i	0.0		Ö
FIELD GOALS	FGM.	/FGA _P	ERCENT	.D	ESULTS	FIELD GOALS		FGM	1/FGA	PERCEN	T	.D	ESULTS
Michael Badgley	T GIV	1-1	100.0	- 10	34G	Eddy Piñeiro		1 011	3-3	100.		37G, 40	
TOTAL		1-1	100.0		J-10	TOTAL			3-3	100.		57 d, 40	, Jud
IUIAL		1-1	100.0			TOTAL			0-0	100.	U		

FIELD GOALS	FGM/FGA	PERCENT	RESULTS
Eddy Piñeiro	3-3	100.0	37G, 40G, 36G
TOTAL	3-3	100 0	

Team Statistics	Lions	Panthers 4 8 1
First Downs	22	30
3rd-Down Eff. (Made/Att/Pct)	4/12/33%	3/9/33%
4th-Down Eff. (Made/Att/Pct)	2/3/67%	1/1/100%
Total Net Yards	381	570
Total Plays	61	65
Yards Per Play	6.2	8.8
Rushes/Net Yards	17/45	43/320
Net Passing	336	250
Pass Attempts/Completions	42/25	22/15
Had Intercepted	0	0
Sacked/Yards Lost	2/19	0/0
Punts/Average	4/51.5	3/39.0
Penalties/Yards	4/30	10/74
Fumbles/Lost	1/1	1/0
Possession Time	24:47	35:13



PASSING

Sam Darnold

WEEK 17

PASSING Tom Brady

Carolina Panthers 24, Tampa Bay Buccaneers 30 69,298 Raymond James Stadium Jan 1, 2023



Carolina Panthers 7	7	0	10 —	- 24
Tampa Bay Buccaneers 0	10	0	20 —	- 30

CC	ומח	NС	ומח	VES
36	UKI	Πu	UKI	AE9

	_				_
TEAM	QTR	TIME	SCORING PLAY	CAR	TB
Panthers	1	11:39	T.Tremble 17 yd. pass from S.Darnold (E.Pineiro kick) (6-75, 3:21)	7	0
Panthers	2	07:51	D.Moore 24 yd. pass from S.Darnold (E.Pineiro kick) (8-57, 4:09)	14	0
Buccaneers	2	02:10	M.Evans 63 yd. pass from T.Brady (R.Succop kick) (4-80, 0:52)	14	7
Buccaneers	2	01:09	R.Succop 22 yd. Field Goal (4-9, 0:48)	14	10
Panthers	4	14:50	S.Smith 19 yd. pass from S.Darnold (E.Pineiro kick) (7-91, 3:47)	21	10
Buccaneers	4	13:49	M.Evans 57 yd. pass from T.Brady (pass failed) (3-75, 1:01)	21	16
Buccaneers	4	06:47	M.Evans 30 yd. pass from T.Brady (T.Brady-C.Godwin pass) (8-92, 3:06)	21	24
Buccaneers	4	01:47	T.Brady 1 yd. run (kick failed, wr) (2-6, 0:26)	21	30
Panthers	4	00:59	E.Pineiro 49 yd. Field Goal (8-44, 0:59)	24	30

ATT CP YDS SK/YD TD LG INT RTG 37 23 341 2/15 3 47 1 108.1

	TAM	PAI	BAY BUCCANEERS			
	OFF	ENS		DEFE	NSE	
	WR		M. Evans	OLB		A. Nelson
В	TE	41	K. Kieft	0LB	9	J. Tryon-Shoyinka
B	TE		C. Otton	DL		W. Gholston
0	QB	12	T. Brady	DL		A. Hicks
0	RB	29	R. White	NT		V. Vea
7				CB		J. Dean
10				CB	23	S. Murphy-Bunting
				S	32	
10				S	31	A. Winfield Jr.
16	CAR	OLII	NA PANTHERS			
		ENS	E	DEFE		
24	LT	ENS 79	E I. Ekwonu	DE	97	Y. Gross-Matos
	LT LG	79 70	I. Ekwonu B. Christensen	DE DT	97 95	D. Brown
24	LT LG C	79 70 56	I. Ekwonu B. Christensen B. Bozeman	DE DT DT	97 95 99	D. Brown M. Ioannidis
24 30	LT LG C RG	79 70 56 63	I. Ekwonu B. Christensen B. Bozeman A. Corbett	DE DT DT DE	97 95 99 53	D. Brown M. Ioannidis B. Burns
24 30	LT LG C RG RT	79 70 56 63 72	I. Ekwonu B. Christensen B. Bozeman A. Corbett T. Moton	DE DT DT DE MIKE	97 95 99 53 7	D. Brown M. Ioannidis B. Burns S. Thompson
24 30	LT LG C RG RT TE	79 70 56 63 72 80	I. Ekwonu B. Christensen B. Bozeman A. Corbett T. Moton I. Thomas	DE DT DT DE MIKE WILL	97 95 99 53 7 49	D. Brown M. Ioannidis B. Burns S. Thompson F. Luvu
	LT LG C RG RT TE WR	79 70 56 63 72 80 2	I. Ekwonu B. Christensen B. Bozeman A. Corbett T. Moton I. Thomas D. Moore	DE DT DT DE MIKE WILL CB	97 95 99 53 7 49 24	D. Brown M. Ioannidis B. Burns S. Thompson F. Luvu C. Henderson
24 30	LT LG C RG RT TE WR WR	79 70 56 63 72 80 2 12	I. Ekwonu B. Christensen B. Bozeman A. Corbett T. Moton I. Thomas D. Moore S. Smith	DE DT DT DE MIKE WILL CB CB	97 95 99 53 7 49 24 28	D. Brown M. Ioannidis B. Burns S. Thompson F. Luvu C. Henderson K. Taylor Jr.
24 30	LT LG C RG RT TE WR WR	79 70 56 63 72 80 2 12	E. Ekwonu B. Christensen B. Bozeman A. Corbett T. Moton I. Thomas D. Moore S. Smith L. Shenault Jr.	DE DT DT DE MIKE WILL CB CB S	97 95 99 53 7 49 24 28 25	D. Brown M. Ioannidis B. Burns S. Thompson F. Luvu C. Henderson K. Taylor Jr. X. Woods
24 30	LT LG C RG RT TE WR WR	79 70 56 63 72 80 2 12 15 33	I. Ekwonu B. Christensen B. Bozeman A. Corbett T. Moton I. Thomas D. Moore S. Smith	DE DT DT DE MIKE WILL CB CB	97 95 99 53 7 49 24 28 25	D. Brown M. Ioannidis B. Burns S. Thompson F. Luvu C. Henderson K. Taylor Jr.

45 34 432 3/21 3 63t 0 127.3 45 34 432 3/21 3 63T 0 127.3

CAROLINA PANTHERS

TAMPA BAY BUCCANEERS

TOTAL	37	23	341	2/15	3	47	1	108.1
RUSHING	ı	Ш	YDS		AVG		G	TD
D'Onta Foreman		13	35	;	2.7		7	0
Sam Darnold		5	20)	4.0		11	0
Chuba Hubbard		3	12	2	4.0		7	0
Laviska Shenault Jr.		1	7	1	7.0		7	0
TOTAL		22	74	ļ	3.4		11	0
RECEIVING		10	YDS		AVG		LG	TD
DJ Moore		6	117		19.5		47	1
Shi Smith		4	70		17.5		38	1
Chuba Hubbard		3	53		17.7		24	0
Tommy Tremble		3	33		11.0	1	7t	1
Terrace Marshall Jr.		2	15		7.5		14	0
Laviska Shenault Jr.		2	13		6.5		7	0
Giovanni Ricci		1	32		32.0		32	0
lan Thomas		1	9		9.0		9	0
Raheem Blackshear		1	-1		-1.0		-1	0
TOTAL	- :	23	341		14.8		47	3
TOP DEFENSE	TO		SOLO	AST	SC	K '	/DS	INT

RUSHING	ATT	YDS	AVG	LG	TD
Leonard Fournette	10	28	2.8	7	0
Rachaad White	11	22	2.0	7	0
Julio Jones	1	13	13.0	13	0
Tom Brady	3	4	1.3	2	1
TOTAL	25	67	2.7	13	1

RECEIVING	NO	YDS	AVG	LG	TD
Mike Evans	10	207	20.7	63t	3
Chris Godwin	9	120	13.3	24	0
Rachaad White	5	26	5.2	11	0
Leonard Fournette	4	19	4.8	11	0
Russell Gage Jr.	3	33	11.0	21	0
Cade Otton	2	17	8.5	12	0
Julio Jones	1	10	10.0	10	0
TOTAL	34	432	12.7	63T	3

TOP DEFENSE	TOT	SOLO	AST	SCK	YDS	INT
Frankie Luvu	13	10	3	1.0	7.0	0
Jeremy Chinn	12	8	4	0.0	0.0	0
Shaq Thompson	12	5	7	0.0	0.0	0

TOP DEFENSE	TOT	SOLO	AST	SCK	YDS	INT
Lavonte David	8	6	2	0.0	0.0	0
Joe Tryon-Shoyinka	7	7	0	0.0	0.0	0
Devin White	7	4	3	0.0	0.0	0

FIELD GOALS	FGM/FGA	PERCENT	RESULTS
Eddy Piñeiro	1-1	100.0	49G
TOTAL	1.1	100 0	

FIELD GOALS	FGM/FGA	PERCENT	RESULTS
Ryan Succop	1-3	33.3	53SH, 22G, 26B
TOTAL	1-3	33.0	

Team Statistics	Panthers	Buccaneers
First Downs	22	25
3rd-Down Eff. (Made/Att/Pct)	4/11/36%	4/15/27%
4th-Down Eff. (Made/Att/Pct)	1/2/50%	2/2/100%
Total Net Yards	400	478
Total Plays	61	73
Yards Per Play	6.6	6.5
Rushes/Net Yards	22/74	25/67
Net Passing	326	411
Pass Attempts/Completions	37/23	45/34
Had Intercepted	1	0
Sacked/Yards Lost	2/15	3/21
Punts/Average	5/50.2	5/45.4
Penalties/Yards	8/58	8/51
Fumbles/Lost	6/2	1/1
Possession Time	26:50	33:10

ALL-TIME STATISTICAL LEADERS



—— ALL-TIME CAREER SCORERS ——

SCORING	YEARS	TD	TDr	TDp	TDrt	F	G - A	TT	PA	T - A	TT	2pt	S	PTS
Kasay, John	1995-2010	0	0	0	0	351	-	424	429	-	438	0	0	1482
Gano, Graham	2012-2019	0	0	0	0	165	-	193	247	-	260	0	0	742
Smith, Steve	2001-2013	75	2	67	6	0	-	0	0	-	0	2	0	454
Newton, Cam	2011-19, 2021	63	63	0	0	0	-	0	0	-	0	2	0	382
Stewart, Jonathan	2008-2017	58	51	7	0	0	-	0	0	-	0	0	0	348
Williams, DeAngelo	2006-2014	53	46	7	0	0	-	0	0	-	0	2	0	322
Muhammad, Muhsin	1996-04;08-09	50	0	50	0	0	-	0	0	-	0	2	0	304
McCaffrey, Christian	2017-2022	50	32	18	0	0	-	0	0	-	0	1	0	302
Walls, Wesley	1996-2002	44	0	44	0	0	-	0	0	-	0	0	0	264
Olsen, Greg	2011-2019	39	0	39	0	0	-	0	0	-	0	2	0	238
Slye, Joey	2019-2020	0	0	0	0	54	-	66	64	-	71	0	0	226
Funchess, Devin	2015-2018	21	0	21	0	0	-	0	0	-	0	1	0	128
Moore, DJ	2018-2022	21	0	21	0	0	-	0	0	-	0	1	0	128
Davis, Stephen	2003-2005	20	20	0	0	0	-	0	0	-	0	0	0	120
Ginn Jr., Ted	2013, 15-16	19	0	19	0	0	-	0	0	-	0	0	0	114
Samuel, Curtis	2017-2020	19	5	14	0	0	-	0	0	-	0	0	0	114
Tolbert, Mike	2012-2016	19	13	6	0	0	-	0	0	-	0	0	0	114
Mare, Olindo	2011	0	0	0	0	22	-	28	44	-	45	0	0	110
Benjamin, Kelvin	2014-2017	18	0	18	0	0	-	0	0	-	0	0	0	108
Pineiro, Eddy	2022	0	0	0	0	32	-	34	29	-	31	0	0	104
Biakabutuka, Tshimanga	1996-2001	17	14	3	0	0	-	0	0	-	0	0	0	102
Nedney, Joe	2000	0	0	0	0	26	-	28	20	-	20	0	0	98
Foster, DeShaun	2002-2007	14	10	4	0	0	-	0	0	-	0	0	0	84
Gonzalez, Zane	2021-2022	0	0	0	0	20	-	22	22	-	23	0	0	82
Carrier, Mark	1995-1998	13	0	13	0	0	-	0	0	-	0	0	0	78
LaFell, Brandon	2010-2013	13	0	13	0	0	-	0	0	-	0	0	0	78
Lane, Fred	1997-1999	13	13	0	0	0	-	0	0	-	0	0	0	78
Jeffers, Patrick	1999-2001	12	0	12	0	0	-	0	0	-	0	0	0	72
Ismail, Raghib	1996-1998	11	1	10	0	0	-	0	0	-	0	0	0	66
Graham, Shayne	2002	0	0	0	0	13	-	18	21	-	21	0	0	60
Anderson, Robbie	2020 - 2022	9	0	9	0	0	-	0	0	-	0	1	0	56
Goings, Nick	2001-2008	9	6	3	0	0	-	0	0	-	0	1	0	56
Johnson, Anthony	1995-1999	9	7	2	0	0	-	0	0	-	0	1	0	56
Floyd, William	1998-2000	9	7	2	0	0	-	0	0	-	0	0	0	54
Green, Willie	1995-1996	9	0	9	0	0	-	0	0	-	0	0	0	54
Hoover, Brad	2000-2009	9	3	6	0	0	-	0	0	-	0	0	0	54
King, Jeff	2006-2010	9	0	9	0	0	-	0	0	-	0	0	0	54
Mangum, Kris	1997-2006	9	0	9	0	0	-	0	0	-	0	0	0	54

—— ALL-TIME CAREER SCORERS ——

SCORING	YEARS	TD	TDr	TDp	TDrt	FG	G - A	Т	P/	AT - <i>I</i>	ATT	2pt	S	PTS
Hubbard, Chuba	2021 - 2022	8	7	1	0	0	-	0	0	-	0	0	0	48
Brown, Corey	2014-2016	8	0	7	1	0	-	0	0	-	0	0	0	48
Carter, Drew	2004-2007	8	0	8	0	0	-	0	0	-	0	0	0	48
Davis, Mike	2019-2020	8	7	1	0	0	-	0	0	-	0	0	0	48
Proehl, Ricky	2003-2005	8	0	8	0	0	-	0	0	-	0	0	0	48
Cunningham, Richie	1999-2000	0	0	0	0	8	-	10	22	-	23	0	0	46
Colbert, Keary	2004-2007	7	0	7	0	0	-	0	0	-	0	1	0	44
Medlock, Justin	2012	0	0	0	0	7	-	10	23	-	23	0	0	44
Darnold, Sam	2021 - 2022	7	7	0	0	0		0	0	-	0	0	0	42
Hayes, Donald	1998-2001	7	0	7	0	0	-	0	0	-	0	0	0	42
Smith, Lamar	2002	7	7	0	0	0	-	0	0	-	0	0	0	42
Dickson, Ed	2014-2017	6	0	5	1	0	-	0	0	-	0	0	0	36
Weinke, Chris	2001-2006	6	6	0	0	0	-	0	0	-	0	0	0	36
Tremble, Tommy	2021 - 2022	5	1	4	0	0	-	0	0	-	0	1	0	32
Foreman D'Onta	2022	5	5	0	0	0	-	0	0	-	0	1	0	32
Artis-Payne, Cameron	2015-2018	5	5	0	0	0	-	0	0	-	0	0	0	30
Bates, Michael	1996-2000	5	0	0	5	0	-	0	0	-	0	0	0	30
Bridgewater, Teddy	2020	5	5	0	0	0	-	0	0	-	0	0	0	30
Brown, Dee	2002	5	4	1	0	0	-	0	0	-	0	0	0	30
Delhomme, Jake	2003-2009	5	5	0	0	0	-	0	0	-	0	0	0	30
Johnson, Keyshawn	2006	5	1	4	0	0	-	0	0	-	0	0	0	30
Munnerlyn, Captain	2009-13;17-18	5	0	0	5	0	-	0	0	-	0	0	0	30
Rosario, Dante	2007-2010	5	0	5	0	0	-	0	0	-	0	0	0	30
Collins, Kerry	1995-1998	4	4	0	0	0	-	0	0	-	0	2	0	28
Cotchery, Jerricho	2014-2015	4	0	4	0	0	-	0	0	-	0	1	0	26
Thomas, Ian	2018-2022	4	0	4	0	0	-	0	0	-	0	0	0	24
Byrd, Isaac	2000-2002	4	0	4	0	0	-	0	0	-	0	0	0	24
Carruth, Rae	1997-1999	4	0	4	0	0	-	0	0	-	0	0	0	24
Griffith, Howard	1995-1996	4	2	2	0	0	-	0	0	-	0	0	0	24
Minter, Mike	1997-2006	4	0	0	4	0	-	0	0	-	0	0	0	24
Moore, Derrick	1995	4	4	0	0	0	-	0	0	-	0	0	0	24
Shockey, Jeremy	2011	4	0	4	0	0	-	0	0	-	0	0	0	24
Whittaker, Fozzy	2014-2018	4	2	2	0	0	-	0	0	-	0	0	0	24
Catanzaro, Chandler	2018	0	0	0	0	5	-	5	7	-	8	0	0	22
Beuerlein, Steve	1996-2000	3	3	0	0	0	-	0	0	-	0	1	0	20
Blackshear, Raheem	2022	3	3	0	0	0	-	0	0	-	0	0	0	18
Allen, Kyle	2018-2019	3	3	0	0	0	-	0	0	-	0	0	0	18
Armah, Alex	2017-2020	3	3	0	0	0	-	0	0	-	0	0	0	18
Byrd, Damiere	2016-2018	3	0	2	1	0	-	0	0	-	0	0	0	18

— ALL-TIME CAREER SCORERS —

SCORING	YEARS	TD	TDr	TDp	TDrt	F	G - AT	Т	P	AT - A	TT	2pt	S	PTS
Gamble, Chris	2004-2012	3	0	0	3	0	-	0	0	-	0	0	0	18
Gettis, David	2010-13	3	0	3	0	0	-	0	0	-	0	0	0	18
Goodson, Mike	2009-2011	3	3	0	0	0	-	0	0	-	0	0	0	18
Greene, Scott	1996-1997	3	1	2	0	0	-	0	0	-	0	0	0	18
Hetherington, Chris	1999-2001	3	2	1	0	0	-	0	0	-	0	0	0	18
Huntley, Richard	2001	3	2	1	0	0	-	0	0	-	0	0	0	18
Metzelaars, Pete	1995	3	0	3	0	0	-	0	0	-	0	0	0	18
Peppers, Julius	2002-09; 17-18	3	0	0	3	0	-	0	0	-	0	0	0	18
Hajrullahu, Lirim	2021	0	0	0	0	4	-	5	3	-	3	0	0	15
Kuechly, Luke	2012-2019	2	0	0	2	0	-	0	0	-	0	0	1	14
Seidman, Mike	2003-2006	2	0	2	0	0	-	0	0	-	0	1	0	14
Smith, Shi	2021-2022	2	0	2	0	0	-	0	0	-	0	0	0	12
Shenault Jr., Laviska	2022	2	1	1	0	0	-	0	0	-	0	0	0	12
Zylstra, Brandson	2019-21	2	0	1	1	0	-	0	0	-	0	0	0	12
Bonnafon, Reggie	2019-2020	1	1	1	0	0	-	0	0	-	0	0	0	12
Coleman, Kurt	2015-2017	2	0	0	2	0	-	0	0	-	0	0	0	12
Chinn, Jeremy	2020-2022	2	0	0	2	0	-	0	0	-	0	0	0	12
Crawford, Casey	2000-2001	2	0	1	1	0	-	0	0	-	0	0	0	12
Davis, Eric	1996-2000	2	0	0	2	0	-	0	0	-	0	0	0	12
Evans, Doug	1998-2001	2	0	0	2	0	-	0	0	-	0	0	0	12
Fauria, Christian	2007	2	0	2	0	0	-	0	0	-	0	0	0	12
Gaines, Michael	2004-2006	2	2	0	0	0	-	0	0	-	0	0	0	12
Guliford, Eric	1995	2	0	1	1	0	-	0	0	-	0	0	0	12
Kinchen, Brian	1999-2000	2	0	2	0	0	-	0	0	-	0	0	0	12
Manning, Jr., Ricky	2003-2005	2	0	0	2	0	-	0	0	-	0	0	0	12
Marshall, Richard	2006-2010	2	0	0	2	0	-	0	0	-	0	0	0	12
Mills, Sam	1995-1997	2	0	0	2	0	-	0	0	-	0	0	0	12
Murphy, Louis	2012	2	0	1	1	0	-	0	0	-	0	0	0	12
Norman, Josh	2011-2015	2	0	0	2	0	-	0	0	-	0	0	0	12
Pilares, Kealoha	2011-2012	2	0	1	1	0	-	0	0	-	0	0	0	12
Smith, Torrey	2018	2	0	2	0	0	-	0	0	-	0	0	0	12
Wiggins, Jermaine	2002	2	0	2	0	0	-	0	0	-	0	0	0	12
Chandler, Jeff	2004	0	0	0	0	0	-	2	8	-	8	0	0	8
Christian, Bob	1995-1996	1	0	1	0	0	-	0	0	-	0	2	0	8
Davis, Thomas	2005-2018	0	0	0	1	0	-	0	0	-	0	0	1	8
Stone, Dwight	1995-1998	1	0	0	1	0	-	0	0	-	0	0	1	8
Wright, Jarius	2018-2019	1	0	1	0	0	-	0	0	-	0	0	0	8
Santoso, Ryan	2021	0	0	0	0	2	-	2	1	-	2	0	0	7
Sauerbrun, Todd	2001-2004	0	0	0	0	1	-	1	4	-	4	0	0	7
Mashall Jr. Terrace	2021-2022	1	0	1	0	0	-	0	0	-	0	0	0	6

ALL-TIME CAREER SCORERS

SCORING	YEARS	TD	TDr	TDp	TDrt	F	G - A	TT	PA	T - A	TT	2pt	S	PTS
Mayfield, Baker	2022	1	1	0	0	0	-	0	0	-	0	0	0	6
Luvu, Frankie	2021-2002	1	0	0	1	0	-	0	0	-	0	0	0	6
Haynes Sr., Marquis	2018-22	1	0	0	1	0	-	0	0	-	0	0	0	6
Abdullah, Ameer	2021	1	0	1	0	0	-	0	0	-	0	0	0	6
Robinson, Kenny	2021	0	0	0	1	0	-	0	0	-	0	0	0	6
Anderson, C.J.	2018	1	0	1	0	0	-	0	0	-	0	0	0	6
Anderson, Rashard	2000-2001	1	0	0	1	0	-	0	0	-	0	0	0	6
Avant, Jason	2014	1	0	1	0	0	-	0	0	-	0	0	0	6
Barnidge, Gary	2008-12	1	0	1	0	0	-	0	0	-	0	0	0	6
Beebe, Don	1995	1	0	1	0	0	-	0	0	-	0	0	0	6
Bennett, Brandon	2004	1	1	0	0	0	-	0	0	-	0	0	0	6
Bersin, Brenton	2014-2017	1	0	1	0	0	-	0	0	-	0	0	0	6
Boston, Tre	2014-16;19-20	1	0	0	1	0	-	0	0	-	0	0	0	6
Brockel, Richie	2011-2015	1	1	0	0	0	-	0	0	-	0	0	0	6
Broughton, Luther	1997-1998	1	0	1	0	0	-	0	0	-	0	0	0	6
Burns, Brian	2019-2022	1	1	0	0	0	-	0	0	-	0	0	0	6
Clay, Kaelin	2017	1	0	0	1	0	-	0	0	-	0	0	0	6
Florence, Drayton	2013	1	0	0	1	0	-	0	0	-	0	0	0	6
Gardner, Rod	2005	1	0	1	0	0	-	0	0	-	0	0	0	6
Godfrey, Charles	2008-2014	1	0	0	1	0	-	0	0	-	0	0	0	6
Greene, Kevin	1996; 98-99	1	0	0	1	0	-	0	0	-	0	0	0	6
Harper, Roman	2014-2015	1	0	0	1	0	-	0	0	-	0	0	0	6
Hitchcock, Jimmy	2000-2001	1	0	0	1	0	-	0	0	-	0	0	0	6
Hixon, Domenik	2013	1	0	1	0	0	-	0	0	-	0	0	0	6
Jarrett, Dwayne	2007-2010	1	0	1	0	0	-	0	0	-	0	0	0	6
Jones, Colin	2012-2019	1	0	0	1	0	-	0	0	-	0	0	0	6
King, Shawn	1996-1998	1	0	0	1	0	-	0	0	-	0	0	0	6
Kragen, Greg	1995-1997	1	0	0	1	0	-	0	0	-	0	0	0	6
Lucas, Ken	2005-2008	1	0	0	1	0	-	0	0	-	0	0	0	6
Manhertz, Chris	2017-2020	1	0	1	0	0	-	0	0	-	0	0	0	6
McKyer, Tim	1995	1	0	0	1	0	-	0	0	-	0	0	0	6
Mills, Ernie	1997	1	0	1	0	0	-	0	0	-	0	0	0	6
Moorehead, Kindal	2003-07	1	0	0	1	0	-	0	0	-	0	0	0	6
Naanee, Legedu	2011	1	0	1	0	0	-	0	0	-	0	0	0	6
Ogbonnaya, Chris	2014	1	1	0	0	0	-	0	0	-	0	0	0	6
Oliver, Winslow	1996-1998	1	0	0	1	0	-	0	0	-	0	0	0	6
Philyaw, Dino	1995-1996	1	1	0	0	0	-	0	0	-	0	0	0	6

ALL-TIME CAREER SCORERS -

SCORING	YEARS	TD	TDr	TDp	TDrt	FG - ATT		TT	PA	T - A	TT	2pt	S	PTS
Robertson, Jamal	2004-2005	1	1	0	0	0	-	0	0	-	0	0	0	6
Shepard, Russell	2017	1	0	1	0	0	-	0	0	-	0	0	0	6
Smart, Rod	2002-2005	1	0	0	1	0	-	0	0	-	0	0	0	6
Smith, Rodney	2020	1	1	0	0	0	-	0	0	-	0	0	0	6
Thompson, Colin	2020-2022	1	0	1	0	0	-	0	0	-	0	0	0	6
Thompson, Shaq	2015-2022	1	0	0	1	0	-	0	0	-	0	0	0	6
Uwaezuoke, Iheanyi	2000	1	0	0	1	0	-	0	0	-	0	0	0	6
Vaughan, Josh	2010-2011	1	1	0	0	0	-	0	0	-	0	0	0	6
Wallace, Al	2002-2006	1	0	0	1	0	-	0	0	-	0	0	0	6
Wesley, Dante	2002-05;07-09	1	0	0	1	0	-	0	0	-	0	0	0	6
White, Melvin	2013-2014	1	0	0	1	0	-	0	0	-	0	0	0	6
Witherspoon, Will	2002-2005	1	0	0	1	0	-	0	0	-	0	0	0	6
Workman, Vince	1995	1	1	0	0	0	-	0	0	-	0	0	0	6
Hardy, Greg	2010-2014	0	0	0	0	0	-	0	0	-	0	0	2	4
Hilbert, Jon	2002	0	0	0	0	0	-	2	3	-	3	0	0	3
Marshall Jr., Terrace	2021 - 2022	0	0	0	0	0	-	0	0	-	0	0	1	2
Addison, Mario	2012-2019	0	0	0	0	0	-	0	0	-	0	0	1	2
Applewhite, Antwan	2011-2012	0	0	0	0	0	-	0	0	-	0	0	1	2
Jackson, Donte	2018-2022	0	0	0	0	0	-	0	0	-	0	1	0	2
Irvin, Bruce	2019	0	0	0	0	0	-	0	0	-	0	0	1	2
Onatolu, Kenny	2012	0	0	0	0	0	-	0	0	-	0	0	1	2
Rasby, Walter	1995-1997	0	0	0	0	0	-	0	0	-	0	1	0	2
Rucker, Mike	1999-2007	0	0	0	0	0	-	0	0	-	0	0	1	2
Thomas, Hollis	2009	0	0	0	0	0	-	0	0	-	0	0	1	2
		1041	399	566	79	710	-	850	947	-	983	28	12	9400

ALL-TIME CAREER PASSERS

PLAYER	YEARS	ATT	CMP	PCT	YDS	TD	INT	SACK	YDS LOST	Rtg	300yd
Newton, Cam	2011-19,21	4,106	2,440	59.4%	29,725	186	113	301	2,281	85.4	20
Delhomme, Jake	2003-2009	2,669	1,580	59.2%	19,258	120	89	154	1,158	82.6	11
Beuerlein, Steve	1996-2000	1,723	1,041	60.4%	12,690	86	50	191	1,109	87.7	8
Collins, Kerry	1995-1998	1,340	694	51.8%	8,306	47	54	79	515	66.0	5
Weinke, Chris	2001-2006	687	373	54.3%	3,800	14	26	42	267	61.4	2
Bridgewater, Teddy	2020	492	340	69.1%	3,733	15	11	31	195	92.1	3
Darnold, Sam	2021 -2022	531	320	60.3%	3,627	16	14	43	271	79.8	4
Allen, Kyle	2018-2019	520	323	62.1%	3,588	19	16	46	397	82.0	3
Peete, Rodney	2002-2004	392	228	58.2%	2,652	15	14	34	212	76.6	3
Moore, Matt	2007-2010	392	227	57.9%	2,640	16	17	28	208	73.9	1
Clausen, Jimmy	2010-2012	299	157	52.5%	1,558	3	9	33	223	58.4	0
Walker, PJ	2020-2022	212	121	57.1%	1,401	5	11	16	115	63.4	0
Mayfield, Baker	2022	206	119	57.8%	1,313	6	6	19	126	74.3	0
Anderson, Derek	2011-2017	168	111	66.1%	1,265	7	5	4	17	90.0	0
Testaverde, Vinny	2007	172	94	54.7%	952	5	6	9	46	65.8	0
Carr, David	2007	136	73	53.7%	635	3	5	13	74	58.3	0
Reich, Frank	1995	84	37	44.0%	441	2	2	12	100	58.7	1
Heinicke, Taylor	2018	57	35	61.4%	320	1	3	2	17	60.6	0
Grier, Will	2019-2020	52	28	53.8%	228	0	4	6	44	33.2	0
St. Pierre, Brian	2010	28	13	46.4%	173	1	2	3	23	48.7	0
Fasani, Randy	2002	44	15	34.1%	171	0	4	7	60	8.8	0

ALL-TIME CAREER PASSERS -

PLAYER	YEARS	ATT	СМР	PCT	YDS	TD	INT	SACK	YDS Lost	Rtg	300yd
Lytle, Matt	2001	30	17	56.7%	133	1	3	3	24	39.3	0
Lewis, Jeff	1999-2000	35	18	51.4%	131	0	1	8	57	48.6	0
Trudeau, Jack	1995	17	11	64.7%	100	0	3	2	8	40.9	0
Eason, Jacob	2022	5	3	60.0%	59	0	1	0	0	61.7	0
Basanez, Brett	2006-2008	11	6	54.5%	56	0	1	0	0	30.9	0
McCaffrey, Christian	2017-2022	3	1	33.3%	50	1	0	0	0	121.5	0
Pike, Tony	2010	12	6	50.0%	47	0	0	1	10	60.1	0
Guliford, Eric	1995	2	1	50.0%	46	0	1	0	0	56.3	0
Gilbert, Garrett	2018	3	2	66.7%	40	0	0	1	5	109.7	0
Craig, Dameyune	2001	8	4	50.0%	34	0	0	2	15	61.5	0
Charlton, Joseph	2020	1	1	100.0%	28	0	0	0	0	118.8	0
Naanee, Legedu	2011	1	1	100.0%	27	0	0	0	0	118.8	0
Palardy, Michael	2017-2019	2	1	50.0%	12	0	0	0	0	68.8	0
Edwards, Armanti	2010-2013	3	2	66.7%	11	0	0	0	0	72.9	0
McCown, Josh	2008-2009	6	1	16.7%	2	0	0	1	6	39.6	0
Zylstra, Brandon	2019-21	1	0	0.0%	0	0	0	0	0	39.6	0
Bono, Steve	1999	1	0	0.0%	0	0	0	0	0	39.6	0
Brown, Dee	2001-2002	1	0	0.0%	0	0	1	0	0	0.0	0
Floyd, William	1998-2000	1	0	0.0%	0	0	1	0	0	0.0	0
Foster, DeShaun	2002-2005	1	0	0.0%	0	0	0	0	0	39.6	0
Huntley, Richard	2001	1	0	0.0%	0	0	0	1	0	39.6	0
Johnson, Keyshawn	2006	1	0	0.0%	0	0	1	0	0	0.0	0
LaFell, Brandon	2010-2013	1	0	0.0%	0	0	0	0	0	39.6	0
Moore, DJ	2018-2022	1	0	0.0%	0	0	0	0	0	39.6	0
Proehl, Ricky	2003-2004	1	0	0.0%	0	0	0	0	0	39.6	0
Sauerbrun, Todd	2001-2004	1	0	0.0%	0	0	0	0	0	39.6	0
Smith, Steve	2001-2013	1	0	0.0%	0	0	0	0	0	39.6	0
Walter, Ken	1997-2000	2	0	0.0%	0	0	0	0	0	39.6	0
Workman, Vince	1995	1	0	0.0%	0	0	0	0	0	39.6	0
TOTAL		14,459	8,441	58.4%	99,193	569	473	1092	7,583	78.8	61

— ALL-TIME CAREER RUSHERS —

PLAYER	YEARS	RSH	YDS	AVG	LONG	TDs	100-YD GAMES
Stewart, Jonathan	2008-2017	1,699	7,318	4.3	69t	51	16
Williams, DeAngelo	2006-2014	1,432	6,846	4.8	77	46	18
Newton, Cam	2011-19, 2021	981	5,036	5.1	72t	63	3
McCaffrey, Christian	2017-2022	853	3,911	4.6	84t	32	12
Foster, DeShaun	2002-2007	851	3,336	3.9	71	10	7
Biakabutuka, Tshimanga	1996-2001	611	2,530	4.1	67t	14	7
Davis, Stephen	2003-2005	522	2,085	4.0	40	20	7
Lane, Fred	1997-1999	502	2,001	4.0	50	13	6
Johnson, Anthony	1995-1999	482	1,795	3.7	29	7	6
Goings, Nick	2001-2008	400	1,470	3.7	57t	6	5
Hubbard, Chuba	2021 - 2022	242	1,003	4.1	35	7	2
Tolbert, Mike	2012-2016	289	992	3.4	29	13	0
Hoover, Brad	2000-2009	284	961	3.4	35	3	1
D'Onta Foreman	2022	186	827	4.4	60	5	5
Moore, Derrick	1995	195	740	3.8	53t	4	2
Smith, Lamar	2002	209	737	3.5	59	7	1
Huntley, Richard	2001	165	665	4.0	25	2	1
Davis, Mike	2019-2020	167	644	3.9	25	6	0
Whittaker, Fozzy	2014-2018	121	536	4.4	25	2	1
Goodson, Mike	2009-2011	125	501	4.0	45	3	2
Artis-Payne, Cameron	2015-2018	118	491	4.2	43	5	0
Samuel, Curtis	2017-2020	72	478	6.6	45	5	0
Smith, Steve	2001-2013	57	387	6.8	39	2	0
Brown, Dee	2002	102	360	3.5	24	4	1
Moore, DJ	2018-2022	39	335	8.6	32	0	0
Beuerlein, Steve	1996-2000	109	305	2.8	20	3	0
Darnold, Sam	2021 - 2022	68	296	4.4	30	7	0
Bridgewater, Teddy	2020	53	279	5.3	18t	5	0
Delhomme, Jake	2003-2009	152	260	1.7	13	5	0
Collins, Kerry	1995-1998	107	217	2.0	21	4	0
Griffith, Howard	1995-1996	77	204	2.6	15	2	0
Bonnafon, Reggie	2019-2021	29	189	6.5	59t	1	0
Ginn Jr., Ted	2013, 15-16	22	187	8.5	43	0	0
Oliver, Winslow	1996-1998	48	183	3.8	16	0	0

—— ALL-TIME CAREER RUSHERS ——

PLAYER	YEARS	RSH	YDS	AVG	LONG	TDs	100-YD GAMES
Floyd, William	1998-2000	79	182	2.3	16	7	0
Christian, Bob	1995-1996	41	158	3.9	17	0	0
Greene, Scott	1996-1997	45	157	3.5	10t	1	0
Smith, Rodney	2020 - 2021	41	156	3.8	13	1	0
Ismail, Raghib	1996-1998	15	154	10.3	36	1	0
Weinke, Chris	2001-2006	54	148	2.7	23	6	0
Brown, Corey	2014-2016	16	139	8.7	28	0	0
Sutton, Tyrell	2009-2010	25	139	5.6	32	0	0
Workman, Vince	1995	35	139	4.0	14	1	0
Abdullah, Ameer	2021	44	136	3.1	15	0	0
Allen, Kyle	2018-2019	37	125	3.4	17	3	0
LaFell, Brandon	2010-2013	6	110	18.3	60	0	0
Anderson, C.J.	2018	22	105	4.8	22	0	0
Fasani, Randy	2002	18	95	5.3	19	0	0
Thomas, Blair	1995	22	90	4.1	13	0	0
Hetherington, Chris	1999-2001	30	84	2.8	14	2	0
Reaves, Darrin	2014	31	78	2.5	9	0	0
Freeman, Royce	2021	21	77	3.7	13	0	0
Blackshear, Raheem	2022	22	76	3.5	16	2	0
Shenault Jr. Laviska	2022	8	64	8.0	41t	1	0
Muhammad, Muhsin	1996-2004	11	64	5.8	20	0	0
Baldwin, Randy	1995	23	61	2.7	9	0	0
Smart, Rod	2002-2005	27	61	2.3	6	0	0
Carr, David	2007	17	59	3.5	15	0	0
Clausen, Jimmy	2010-2012	23	57	2.5	11	0	0
Harris, Joey	2004	15	53	3.5	19	0	0
Mayfield,Baker	2022	16	52	3.3	17	1	0
Anderson, Robbie	2020-2022	7	51	7.3	30	0	0
Walker, PJ	2020-2022	18	50	2.4	20	0	0
Ogbonnaya, Chris	2014	14	50	3.6	9	1	0
Brown, Spencer	2021-22	9	43	4.5	7	0	0
Robertson, Jamal	2004-2005	14	41	2.9	11	1	0

ALL-TIME CAREER RUSHERS

PLAYER	YEARS	RSH	YDS	AVG	LONG	TDs	100-YD GAMES
Philyaw, Dino	1996	12	38	3.2	8	1	0
Lewis, Jeff	1999-2000	12	37	3.1	19	0	0
Armah, Alex	2017-2020	21	35	1.7	4	3	0
Cannon, Trenton	2020	10	33	3.3	13	0	0
Wright, Jarius	2018-2019	3	32	10.7	34	0	0
Heinicke, Taylor	2018	5	31	6.2	19	0	0
Vaughan, Josh	2010-2011	10	31	3.1	9	1	0
Chinn, Jeremy	2020-2022	2	29	1.0	28	0	0
Carruth, Rae	1996-1999	7	27	3.9	6	0	0
Clay, Kaelin	2017	2	27	13.5	29	0	0
Moore, Matt	2007-2010	20	27	1.4	8	0	0
Bates, Michael	1996-2000	8	25	3.1	12	0	0
Craig, Dameyune	1999-2001	5	24	4.8	13	0	0
Stevens, Tommy	2020	4	24	6.0	10	0	0
Shelton, Eric	2005-2006	8	23	2.9	9	0	0
Anderson, Derek	2011-2017	25	22	0.9	8	0	0
Fiammetta, Tony	2009-2010	7	22	3.1	11	0	0
Grier, Will	2019	7	22	3.1	11	0	0
Testaverde, Vinny	2007	9	22	2.4	16	0	0
Metcalf, Eric	1999	2	20	10.0	17	0	0
Montgomery, Joe	2002	7	20	2.9	5	0	0
Shepard, Russell	2017	2	19	9.5	11	0	0
Carter, Drew	2004-2007	2	18	9.0	11	0	0
Bennett, Brandon	2004	6	17	2.8	11	1	0
Cadet, Travaris	2018	11	17	1.5	5	0	0
Pilares, Kealoha	2011-2012	1	17	17.0	5	0	0
Cotchery, Jerricho	2014-2015	1	16	16.0	16	0	0
Jeffers, Patrick	1999-2001	2	16	8.0	23	0	0
Chandler, Sean	2021 - 2022	2	16	8.0	14	0	0
Adams, Joe	2012	3	13	4.3	5	0	0
Brockel, Richie	2011-2015	4	13	3.3	7t	1	0
Peete, Rodney	2002-2004	23	13	0.6	10	0	0
Byrd, Damiere	2016-2018	1	12	12.0	12	0	0

—— ALL-TIME CAREER RUSHERS ———

PLAYER	YEARS	RSH	YDS	AVG	LONG	TDs	100-YD GAMES
Edwards, Armanti	2010-2013	2	12	6.0	7	0	0
Tremble, Tommy	2021 - 2022	3	11	3.7	7	0	0
Hoard, Leroy	1996	5	11	2.2	5	0	0
Jarrett, Dwayne	2007-2010	1	11	11.0	11	0	0
Felton, Jerome	2011	3	10	3.3	4	0	0
Scarlett, Jordan	2019	4	9	2.3	6	0	0
Stone, Dwight	1995-1998	2	9	4.5	6	0	0
Lytle, Matt	2001	2	8	4.0	4	0	0
Barner, Kenjon	2013	6	7	1.2	2	0	0
Colbert, Kerry	2004-2007	1	6	6.0	6	0	0
Jones, Colin	2012-2019	1	5	5.0	5	0	0
Senn, Jordan	2010-2013	1	5	5.0	5	0	0
Smith, Armond	2012-2013	7	5	0.7	5	0	0
Johnson, Keyshawn	2006	1	4	4.0	4	1	0
Haynes, Alex	2007	3	3	1.0	3	0	0
Murphy, Louis	2012	1	3	3.0	3	0	0
Reich, Frank	1995	1	3	3.0	3	0	0
Basanez, Brett	2006	1	2	2.0	2	0	0
Hartsfield, Myles	2020-2022	2	2	1.0	2	0	0
Gettis, David	2010-2012	3	2	0.7	19	0	0
Guliford, Eric	1995	2	2	1.0	1	0	0
Avant, Jason	2014	1	1	1.0	1	0	0
Green, Willie	1995-1996	1	1	1.0	1	0	0
Proehl, Ricky	2003-2005	2	1	0.5	9	0	0
Zylstra, Brandon	2019-2021	1	1	1.0	1	0	0
Baker, Jason	2005-2011	1	0	0.0	0	0	0
Poole, Tauren	2014	1	0	0.0	0	0	0
Sauerbrun, Todd	2001-2004	1	0	0.0	0	0	0
Nortman, Brad	2012-2015	1	-1	-1.0	-1	0	0
Webb, Joe	2014-2016	1	-1	-1.0	-1	0	0
Bono, Steve	1999	2	-2	-1.0	-1	0	0
Byrd, Isaac	2000-2002	2	-2	-1.0	-2	0	0
Presley, De'Andre	2014	1	-2	-2.0	-2	0	0

—— ALL-TIME CAREER RUSHERS ———

PLAYER	YEARS	RSH	YDS	AVG	LONG	TDs	100-YD GAMES
Rosario, Dante	2007-2010	1	-2	-2.0	-2	0	0
Smith, Shi	2021 - 2022	1	-3	-3.0	-3	0	0
McCown, Josh	2008	4	-3	-0.8	0	0	0
Carrier, Mark	1995-1998	3	-4	-1.3	4	0	0
Hankton, Karl	2000-2006	2	-4	-2.0	2	0	0
Nakamura, Haruki	2012	1	-4	-4.0	-4	0	0
Walter, Ken	1997-2000	5	-5	-1.0	-5	0	0
TOTAL		12,503	52,018	4.2	77	393	103

PLAYER	YEARS	REC	YDS	AVG	LONG	TDs	100-YD GAMES
Smith, Steve	2001-2013	836	12,197	14.6	80t	67	43
Muhammad, Muhsin	1996-04; 2008-09	696	9,255	13.3	72t	50	27
Olsen, Greg	2011-2019	524	6,463	12.3	78t	39	11
Moore, DJ	2018-2022	363	5,191	14.3	82	21	15
Walls, Wesley	1996-2002	324	3,902	12.0	54	44	3
McCaffrey, Christian	2017-2022	390	3,292	8.4	49	18	5
Carrier, Mark	1995-1998	176	2,547	14.5	66t	13	5
Benjamin, Kelvin	2014-2017	168	2,424	14.4	51	18	5
LaFell, Brandon	2010-2013	167	2,385	14.3	91t	13	2
Funchess, Devin	2015-2018	161	2,233	13.9	52	21	2
Samuel, Curtis	2017-2020	185	2,087	11.3	53t	14	3
Ginn Jr., Ted	2013, 2015-2016	134	2,047	15.3	88t	19	2
Hayes, Donald	1998-2001	132	1,855	14.1	56t	7	2
Anderson, Robbie	2020-2022	161	1,821	11.3	75t	9	4
Ismail, Raghib	1996-1998	117	1,657	14.2	62	10	5
Williams, DeAngelo	2006-2014	178	1,621	9.1	72t	7	1
Green, Willie	1995-1996	93	1,496	16.1	89t	9	5
Colbert, Keary	2004-2007	109	1,424	13.1	63	7	2
Mangum, Kris	1997-2006	151	1,424	9.4	35	9	0
Proehl, Ricky	2003-2005	86	1,327	15.4	69	8	2
Stewart, Jonathan	2008-2017	162	1,295	8.0	55t	7	1
Jeffers, Patrick	1999-2001	77	1,209	15.7	88t	12	5
Cotchery, Jerricho	2014-2015	87	1,065	12.2	59	4	0
Hoover, Brad	2000-2009	145	1,046	7.2	34	6	0
Brown, Corey	2014-2016	79	1,019	12.9	47t	7	0
Foster, DeShaun	2002-2007	126	996	7.9	47	4	0
Carter, Drew	2004-2007	71	977	13.8	49	8	2
Thomas, Ian	2018-2022	108	972	9.0	50	4	0
King, Jeff	2006-2010	112	923	8.2	31	9	0
Byrd, Isaac	2000-2002	73	897	12.3	42	4	0
Rosario, Dante	2007-2010	82	894	10.9	54	5	0
Goings, Nick	2001-2008	110	880	8.0	37	3	0
Johnson, Anthony	1995-1999	103	816	7.9	55	2	0
Johnson, Keyshawn	2006	70	815	11.6	40	4	1
Dickson, Ed	2014-2017	67	807	12.0	64	5	1

PLAYER	YEARS	REC	YDS	AVG	LONG	TDs	100-YD GAMES
Carruth, Rae	1997-1999	62	804	13.0	52	4	2
Biakabutuka, Tshimanga	1996-2001	77	789	10.2	47	3	0
Tolbert, Mike	2012-2016	94	771	8.2	40	6	0
Wright, Jarius	2018-2019	71	743	10.5	33	1	0
Marshall, Terrace	2021 -2022	43	605	14.1	43	1	0
Gettis, David	2010-2012	37	508	13.7	88	3	1
Naanee, Legedu	2011	44	467	10.6	28	1	0
Shockey, Jeremy	2011	37	455	12.3	29	4	0
Guliford, Eric	1995	29	444	15.3	49	1	0
Jarrett, Dwayne	2007-2010	35	428	12.2	30t	1	0
Floyd, William	1998-2000	62	416	6.7	25	2	0
Bersin, Brenton	2014-2017	32	415	13.0	30	1	0
Smith, Shi	2021 - 2022	28	400	14.3	63	2	0
Whittaker, Fozzy	2014-2018	47	397	8.4	28t	2	0
Zylstra, Brandon	2019-2021	29	391	13.5	55	1	0
Davis, Mike	2019-2020	59	373	6.3	23	2	0
Tremble, Tommy	2021 -2022	38	352	9.3	30	4	0
Hubbard, Chuba	2021 - 2022	38	344	9.1	45	1	0
Murphy, Louis	2012	25	336	13.4	55	1	0
Gaines, Michael	2004-2006	31	335	10.8	38	2	0
Goodson, Mike	2009-2011	43	329	7.7	32	0	0
Barnidge, Gary	2008-2012	18	320	17.8	55	1	0
Griffith, Howard	1995-1996	38	286	7.5	21	2	0
Greene, Scott	1996-1997	42	284	6.8	25	2	0
Lane, Fred	1997-1999	43	275	6.4	23	0	0
Hankton, Karl	2000-2006	20	267	13.4	31	0	0
Shenault Jr., Laviska	2022	26	264	10.2	67	1	0
Christian, Bob	1995-1996	29	255	8.8	23	1	0
Abdullah, Ameer	2021	31	241	7.8	18	1	0
Hetherington, Chris	1999-2001	37	240	6.5	19	1	0
Davis, Stephen	2003-2005	21	236	11.2	25	0	0
Shepard, Russell	2017	17	202	11.9	40t	1	0
Avant, Jason	2014	21	201	9.6	22	1	0
Oliver, Winslow	1996-1998	21	191	9.1	29	0	0

PLAYER	YEARS	REC	YDS	AVG	LONG	TDs	100-YD GAMES
Smith, Torrey	2018	17	190	11.2	35	2	0
Hackett, DJ	2008	13	181	13.9	37	0	0
Metzelaars, Pete	1995	20	171	8.6	27	3	0
Smith, Lamar	2002	20	167	8.4	58	0	0
Broughton, Luther	1997-1998; 2001	8	164	20.5	68t	1	0
Seidman, Mike	2003-2006	18	158	8.8	27	2	0
Beebe, Don	1995	14	152	10.9	24	1	0
Manhertz, Chris	2016-2020	12	142	11.8	50t	1	0
Metcalf, Eric	1999	11	133	12.1	33	0	0
Sutton, Tyrell	2009-2010	18	132	7.3	14	0	0
Byrd, Damiere	2016-2018	12	129	10.8	21	2	0
Mills, Ernie	1997	11	127	11.5	37	1	0
Wiggins, Jermaine	2002-2003	16	125	7.8	23	2	0
Edwards, Armanti	2010-2013	5	121	24.2	82	0	0
Smith, Rodney	2020-2021	14	107	7.6	19	0	0
Clowney, David	2010	6	102	17.0	31	0	0
Huntley, Richard	2001	21	101	4.8	23	1	0
Ricci, Gio	2021-2022	8	100	12.5	32	0	0
Blackshear, Raheem	2022	10	93	9.3	27	0	0
Bonnafon, Reggie	2019-2021	10	87	8.7	32	1	0
Artis-Payne, Cameron	2015-2018	10	86	8.6	20	0	0
Brown, Dee	2002	17	86	5.1	15	1	0
Arnold, Dan	2021	7	84	12.0	19	0	0
Gardner, Rod	2005	9	84	9.3	15	1	0
Workman, Vince	1995	13	74	5.7	14	0	0
Cooper, Pharoh	2020	5	73	14.6	32	0	0
Hogan, Chris	2019	8	67	8.4	13	0	0
Moore, Kenny	2008-2009	6	59	9.8	22	0	0
Clay, Kaelin	2017	5	57	11.4	15	0	0
Crawford, Casey	2000-2001	5	57	11.4	16	1	0
Erickson, Alex	2021	3	55	18.3	25	0	0
Hixon, Domenik	2013	7	55	7.9	14t	1	0
Kinchen, Brian	1999-2000	6	52	8.7	26t	2	0
White, DeAndrew	2019	4	51	12.8	18	0	0

PLAYER	YEARS	REC	YDS	AVG	LONG	TDs	100-YD
Rasby, Walter	1995-1997	6	48	8.0	15	0	0
Sullivan, Stephen	2021-2022	2	46	23.0	13	0	0
Uwaezuoke, Iheanyi	2000	4	46	11.5	21	0	0
Williams, Brandon	2013-2015	4	44	11.0	16	0	0
Pilares, Kealoha	2011-2012	2	42	21.0	36t	1	0
Bates, Michael	1996-2000	6	40	6.7	23	0	0
Fauria, Christian	2007	5	39	7.8	16	2	0
Biddle, Taye	2006	3	37	12.3	22	0	0
Robinson, Ryne	2007-2008	4	35	8.8	12	0	0
Fiammetta, Tony	2009-2010	5	34	6.8	11	0	0
Newton, Cam	2011-19, 21	1	33	33.0	27	0	0
Campbell, Matt	1995-2000	3	32	10.7	12	0	0
Jones, Mark	2008	2	32	16.0	19	0	0
Roberts, Seth	2020	4	31	7.8	12	0	0
Reaves, Darrin	2014	5	31	6.2	16	0	0
Hartsock, Ben	2011-2013	2	30	15.0	25	0	0
Foreman, D'Onta	2022	5	26	5.2	23	0	0
Brockel, Richie	2011-2015	4	25	6.3	12	0	0
Anderson, C.J.	2018	1	24	24.0	24	1	0
Felton, Jerome	2011	2	24	12.0	17	0	0
Thomas, Blair	1995	3	24	8.0	14	0	0
Tillman, Lawyer	1995	2	22	11.0	12	0	0
Kirkwood, Keith	2020-2021	4	29	7.3	13	0	0
Armah, Alex	2017-2020	8	29	3.6	14	0	0
Webb, Joe	2014-2016	2	19	9.5	16	0	0
Stone, Dwight	1995-1998	2	18	9.0	11	0	0
Cannon, Trenton	2020	3	16	5.3	19	0	0
Smart, Rod	2002-2005	4	16	4.0	5	0	0
Freeman, Royce	2021	3	15	5.0	8	0	0
Dyson, Kevin	2003	2	15	7.5	9	0	0
Haynes, Alex	2007	3	14	4.7	6	0	0
Moore, Derrick	1995	4	12	3.0	5	0	0
Saunders, C.J.	2021	2	11	5.5	8	0	0
Brown, Spencer	2021-2022	2	10	5.0	9	0	0
Barner, Kenjon	2013, 2018	3	10	3.3	5	0	0
Simonson, Scott	2015-2017	1	10	10.0	10	0	0

-ALL-TIME CAREER RECEIVERS-

PLAYER	YEARS	REC	YDS	AVG	LONG	TDs	100-YD
Adams, Joe	2012	1	7	7.0	7	0	0
Snead, Willie	2021	1	6	6.0	6	0	0
Martin, Charly	2009-2010	1	6	6.0	6	0	0
Shelton, Eric	2006	1	6	6.0	6	0	0
Cadet, Travaris	2018	1	5	5.0	5	0	0
Ajirotutu, Seyi	2011	1	4	4.0	4	0	0
Craig, Dameyune	1999-2001	2	4	2.0	4	0	0
Dennis, Mark	1995-1996	1	3	3.0	3	0	0
Gross, Jordan	2003-13	0	1	0.0	1	0	0
Collins, Kerry	1995-1998	1	-11	-11.0	-11	0	0
TOTAL		8,445	99,245	11.8	91t	568	157

ALL-TIME INTERCEPTIONS

PLAYER	YEARS	INTS	YDS	AVG	LG	TDs
Gamble, Chris	2004-2012	27	326	12.1	61t	2
Davis, Eric	1996-2000	25	226	9.0	56t	2
Kuechly, Luke	2012-2019	18	153	8.5	32t	1
Minter, Mike	1997-2006	17	421	24.8	62	4
Marshall, Richard	2006-2010	14	315	22.5	73	2
Jackson, Donte	2018-2022	14	186	13.3	66	0
Evans, Doug	1998-2001	14	162	11.6	49	1
Lucas, Ken	2005-2008	13	158	12.2	43	0
Davis, Thomas	2005-2018	13	79	6.1	31	0
Godfrey, Charles	2008-2014	11	179	16.3	38	1
Coleman, Kurt	2015-2017	11	146	13.3	37	2
Grant, Deon	2000-2003	11	137	12.5	43	0
Beason, Jon	2007-2013	9	107	11.9	44	0
Manning, Ricky	2003-2005	9	99	11.0	30	1
Munnerlyn, Captain	2009-13; 2017-18	8	232	29.0	74t	5
Bradberry, James	2016-2019	8	53	6.6	29	0
Boston, Tre	2014-16; 2019-20	7	133	19.0	84t	1
Cota, Chad	1995-1997	7	91	13.0	35	0
Norman, Josh	2012-2015	7	172	24.6	46t	2
Maxie, Brett	1995-1996	7	94	13.4	49	0
Witherspoon, Will	2002-2005	7	93	13.3	35	1
Mills, Sam	1995-1997	7	86	12.3	36t	1
Martin, Sherrod	2009-2012	7	85	12.1	34	0
Hitchcock, Jimmy	2000-2001	6	181	30.2	88t	1
Peppers, Julius	2002-09; 2017-18	6	177	29.5	97	2
Terrell, Pat	1995-1997	6	39	6.5	21	0
Morgan, Dan	2001-2007	5	56	11.2	22	0
Adams, Mike	2017-2018	5	53	10.6	40	0
Harris, Chris	2007-2009	5	49	9.8	30	0
Poole, Tyrone	1995-1997	5	43	8.6	35	0
Howard, Reggie	2001-2003	5	37	7.4	16	0

ALL-TIME INTERCEPTIONS -

PLAYER	YEARS	INTS	YDS	AVG	LG	TDs
Wallace, Al	2002-2006	4	96	24.0	53	0
Brady, Jeff	1998	4	85	21.3	43	0
Branch, Colin	2003-2006	4	79	19.8	76	0
Mitchell, Mike	2013	4	63	15.8	38	0
Horn, Jaycee	2021 - 2022	4	62	15.5	31	0
Harper, Roman	2014-2015	4	43	10.8	31t	1
McKyer, Tim	1995	3	99	33.0	96t	1
McCree, Marlon	2005	3	73	24.3	46	0
White, Melvin	2013-2014	3	32	10.7	23	0
Cook, Toi	1996-1997	3	28	9.3	22	0
Worley, Daryl	2016-2017	3	22	7.3	22	0
Cooper, Deke	2002; 2007	3	19	6.3	19	0
Jones, Colin	2012-2019	3	15	5.0	10	0
Anderson, James	2006-2012	3	6	2.0	5	0
Lester, Robert	2013-2014	3	5	1.7	5	0
Cason, Antoine	2014	2	81	40.5	80	0
Cockrell, Ross	2018-2019	2	70	35.0	37	0
Thompson, Shaq	2015-2022	3	51	17.0	29	0
Henderson, CJ	2021-22	2	74	37.0	54	0
Fields, Mark	2002-2004	2	51	25.5	30	0
Florence, Drayton	2013	2	40	20.0	38t	1
Nakamura, Haruki	2012	2	39	19.5	21	0
Buckner, Brentson	2001-2005	2	37	18.5	29	0
Alexander, Brent	1998-1999	2	18	9.0	18	0
Greene, Kevin	1996,98-99	2	18	9.0	18	0
Burris, Juston	2020-2022	2	17	8.5	17	0
Wells, Dean	1999-2001	2	15	7.5	14	0
Gilmore, Stephon	2021	2	13	6.5	13	0
McDaniel, Emmanuel	2002	2	13	6.5	13	0
Cousin, Terry	2002	2	4	2.0	4	0
Gilbert, Sean	1998-2002	2	4	2.0	4	0

ALL-TIME INTERCEPTIONS -

PLAYER	YEARS	INTS	YDS	AVG	LG	TDs
Benwikere, Bené	2014-2016	2	1	0.5	1	0
Williams, Shaun	2006	2	1	0.5	1	0
Chinn, Jeremy	2020 - 2022	2	0	0.0	0	0
Tillman, Charles	2015	2	0	0.0	0	0
Stanford, R.J.	2010-2011	1	53	53.0	53	0
Smith, Rod	1995-96,97-98	1	43	43.0	43	0
Lofton, Steve	1995-96,98-99	1	42	42.0	42	0
Reid, Eric	2018-2019	1	39	39.0	39	0
DeCoud, Thomas	2014	1	35	35.0	35	0
Luvu, Frankie	2021-2022	1	33	33.0	33	1
McDowell, Bubba	1995	1	33	33.0	33	0
Kragen, Greg	1995-1997	1	29	29.0	29	0
Edwards, Dwan	2012-2015	1	27	27.0	27	0
Richardson, Damien	1998-2004	1	27	27.0	27	0
McClain, Robert	2010; 15-16	1	24	24.0	24	0
Veland, Tony	1998	1	24	24.0	24	0
Allen, Brian	2002-2004	1	21	21.0	21	0
Senn, Jordan	2009-2013	1	21	21.0	21	0
Nelson, Jonathan	2011	1	20	20.0	20	0
Williams, Teddy	2015-2017	1	19	19.0	19	0
Moorehead, Kindal	2003-2007	1	17	17.0	17	1
Barrow, Micheal	1997-1999	1	10	10.0	10	0
Burton, Shane	2002-2003	1	10	10.0	10	0
Hawkins, Artrell	2004	1	9	9.0	9	0
Kesier, Thomas	2011-2012	1	9	9.0	9	0
Klein, A.J.	2013-2015	1	8	8.0	8	0
Morton, Christian	2006	1	8	8.0	8	0
Ealy, Kony	2014-2016	1	7	7.0	7	0
McGill, Lenny	1998	1	6	6.0	6	0
Johnson, Ed	2010	1	5	5.0	5	0
Manuel, Marquand	2007	1	4	4.0	4	0
Roy, Bravvion	2020 - 2022	1	3	3.0	3	0

ALL-TIME INTERCEPTIONS -

PLAYER	YEARS	INTS	YDS	AVG	LG	TDs
Lloyd, Greg	1998	1	3	3.0	3	0
King, Shawn	1995-1998	1	1	1.0	1	0
Lathon, Lamar	1995-1998	1	1	1.0	1	0
Brown, Derrick	2020-2022	1	0	0.0	0	0
Anderson, Rashard	2000-2001	1	0	0.0	0	0
Brown, Everette	2009-2010	1	0	0.0	0	0
Diggs, Na'il	2006-2009	1	0	0.0	0	0
Elliott, Javien	2019	1	0	0.0	0	0
Navies, Hannibal	2000-2002	1	0	0.0	0	0
Obada, Efe	2018-2019	1	0	0.0	0	0
Pieri, Damon	1995-1997	1	0	0.0	0	0
Robinson, Eugene	2000	1	0	0.0	0	0
Rucker, Mike	1999-2007	1	0	0.0	0	0
Thomas, Josh	2011-13	1	0	0.0	0	0
Towns, Lester	2000-2003	1	0	0.0	0	0
Whitehead, Tahir	2020	1	0	0.0	0	0
Williams, Jay	2000-2002	1	0	0.0	0	0
Woodall, Lee	2000	1	0	0.0	0	0
Pugh, Jordan	2010-2011	1	-2	-2.0	-2	0
TOTAL		425	5,875	13.8	97	32

BY PANTHERS	DAGGING	BY OPPONENT
341 yards, Sam Darnold @ Tampa Bay, 01/01/23	PASSING 300 YARDS PASSING	355 yards, Jared Goff vs. Detroit, 12/24/22
432 yards, Cam Newton vs. Green Bay, 09/18/11	400 YARDS PASSING	432 yards, Tom Brady @ Tampa Bay, 01/01/23
* Never Has Happened *	500 YARDS PASSING	503 yards, Matt Ryan @ Atlanta, 10/02/16
326 yards, Sam Darnold @ Tampa Bay, 01/01/23	300 NET YARDS PASSING	336 yards, Jared Goff vs. Detroit, 12/24/22
404 yards, Cam Newton vs. Green Bay, 09/18/11	400 NET YARDS PASSING	411 yards, Tom Brady @ Tampa Bay, 01/01/23
3 tds, Sam Darnold: (17, 24, 19) @ Tampa Bay, 01/01/23	THREE TOUCHDOWN PASSES	3 tds, Tom Brady: (63, 57, 30) @ Tampa Bay, 01/01/23
4 tds, Kyle Allen: (5, 52, 3, 3) @ Arizona, 09/22/19	FOUR TOUCHDOWN PASSES	4 tds, Dak Prescott: (18, 35, 6, 23) @ Dallas, 10/03/21
5 tds, Cam Newton: (3, 37, 14, 20, 14) @ N.Y. Giants, 12/20/15	FIVE TOUCHDOWN PASSES	5 tds, Ben Roethlisberger: (75, 53, 12, 8, 6) @ Pittsburgh, 11/08/18
* Never Has Happened *	SIX TOUCHDOWN PASSES	* Never Has Happened *
* Never Has Happened *	SEVEN TOUCHDOWN PASSES	* Never Has Happened *
2 ints, James Bradberry @ Tampa Bay, 10/13/19	TWO INTERCEPTION GAME	2 ints, J.C. Jackson vs. New England, 11/07/21
3 ints, Deon Grant @ Minnesota, 09/22/02	THREE INTERCEPTION GAME	3 ints, Andrew Adams @ Tampa Bay, 12/02/18
* Never Has Happened *	FOUR OR MORE INTERCEPTION GAME	* Never Has Happened *
42 att., Sam Darnold @ Tampa Bay, 01/09/22	40+ PASS ATTEMPTS	45 att., Tom Brady @ Tampa Bay, 01/01/23
50 att., Kyle Allen vs. Atlanta, 11/17/19	50+ PASS ATTEMPTS	54 att., Jameis Winston @ Tampa Bay, 10/13/19
30 comp, Teddy Bridgewater vs. Denver, 12/13/20	30+ Completions	34 comp, Tom Brady @ Tampa Bay, 01/01/23
* Never Has Happened *	40+ PASSING COMPLETIONS	* Never Has Happened *
52 yards, Sam Darnold: (15:00) 75-C.Erving reported in as eligible. 14-S.Darnold pass deep right to 2-D.Moore ran ob at DEN 9 for 52 yards. vs. Denver, 11/27/22	PASS PLAY OF 50-OR-MORE YARDS	63 yards, Tom Brady: (2:18) (No Huddle, Shotgun) 12- T.Brady pass deep right to 13-M.Evans for 63 yards, TOUCHDOWN. @ Tampa Bay, 01/01/23
82 yards, Cam Newton: (12:09) (Shotgun) 1-C.Newton pass short left to 12-0.Moore to DET 12 for 82 yards (23-0.Slay). DET-23-D.Slay was injured during the play. @ Detroit, 11/18/18	PASS PLAY OF 80-OR-MORE YARDS	93 yards, Matt Ryan: (6-45) (Shotgun) 2-M.Ryan pass deep left to 17-0.Zaccheaus for 93 yards, TOUCHDOWN [33- T.Boston]. @ Atlanta, 12/08/19
2 ints, Baker Mayfield @ Baltimore, 11/20/22	TWO INTERCEPTIONS THROWN	2 ints, Geno Smith @ Seattle, 12/11/22
3 ints, Sam Darnold vs. New England, 11/07/21	THREE INTERCEPTIONS THROWN	3 ints, Aaron Rodgers vs. Green Bay, 12/17/17
4 ints, Kyle Allen vs. Atlanta, 11/17/19	FOUR INTERCEPTIONS THROWN	4 ints, Andy Dalton vs. Cincinnati, 09/23/18
* Never Has Happened *	FIVE INTERCEPTIONS THROWN	5 ints, Jameis Winston @ Tampa Bay, 10/13/19
* Never Has Happened *	SIX INTERCEPTIONS THROWN	6 ints, Chris Chandler vs. St. Louis, 12/12/04
Sam Darnold @ Tampa Bay, 01/01/23	100-POINT PASSER RATING	Tom Brady @ Tampa Bay, 01/01/23
	RUSHING	
210 yards, DeAngelo Williams @ New Orleans, 12/30/12	200 YARDS RUSHING	205 yards, Matt Forte @ Chicago, 10/02/11
165 yards, D'Onta Foreman vs. Detroit, 12/24/22	150 YARDS RUSHING	153 yards, Joe Mixon @ Cincinnati, 11/06/22
165 yards/125 yards, D'Onta Foreman/Chuba Hubbard vs. Detroit, 12/24/22	100 YARDS RUSHING	153 yards, Joe Mixon @ Cincinnati, 11/06/22
165 yards/125 yards, D'Onta Foreman/Chuba Hubbard vs. Detroit, 12/24/22	TWO 100-YARD RUSHERS	147 yards/118 yards, Le'Veon Bell/LeGarrette Blount vs. Pittsburgh, 09/21/14
* Never Has Happened *	FIVE TOUCHDOWNS RUSHING	* Never Has Happened *
4 tds, DeAngelo Williams: (13, 5, 1, 30) @ N.Y. Giants, 12/21/08	FOUR TOUCHDOWNS RUSHING	4 tds, Joe Mixon: (2, 3, 1, 14) @ Cincinnati, 11/06/22
3 tds, D'Onta Foreman: (2, 1, 12) @ Atlanta, 10/30/22	THREE TOUCHDOWNS RUSHING	3 tds, Josh Jacobs: (1, 7, 6) vs. Las Vegas, 09/13/20
2 tds, Sam Darnold: (1, 11) @ Dallas, 10/03/21	TWO TOUCHDOWNS RUSHING	2 tds, Myles Gaskin: (3, 3) @ Miami, 11/28/21
Jonathan Stewart: (2, 4)/DeAngelo Williams: (16, 36) vs. Tampa Bay, 12/08/08	TWO PLAYERS WITH TWO TD RUSHING	* Never Has Happened *
Raheem Blackshear: (7)/D'Onta Foreman: (4)/Sam Darnold: (3) vs. Detroit, 12/24/22	THREE PLAYERS WITH ONE TD RUSHING	Jaylen Warren: (2)/Najee Harris: (7)/Mitch Trubisky: (1) vs. Pittsburgh, 12/18/22
31 att., D'Onta Foreman vs. Atlanta, 11/10/22	30+ RUSHING ATTEMPTS	30 att., Jacquizz Rodgers vs. Tampa Bay, 10/10/16

45 att., Carolina 37, Detroit 23 vs. Detroit, 1274/02 50 + RUSHING ATTEMPTS (TEAM) 1218 52 att., Carolina 30, Atlanta, 1274/06 50 + RUSHING ATTEMPTS (TEAM) 1218 7 Never has Happened * 400 VARDS RUSHING (TEAM) 301 yards, NY. Glants 34, Carolina 26 of Policy 120 yards, Carolina 37, Detroit 23 vs. Detroit, 200 VARDS RUSHING (TEAM) 301 yards, NY. Glants 34, Carolina 21 of Policy 120 yards, Carolina 30, Seattle 24 of Seattle, 200 VARDS RUSHING (TEAM) 224 yards, Carolina 30, Seattle 24 of Seattle, 200 VARDS RUSHING (TEAM) 224 yards, Corolina 30, Seattle 24 of Seattle, 200 VARDS RUSHING (TEAM) 224 yards, Corolina 30, Seattle 24 of Seattle, 200 VARDS RUSHING (TEAM) 225 yards, Dotto Foreman, 6350 33-Difference night Bay, 1070/27 84 yards, Dotto Foreman, 6350 33-Difference night Bay, 1070/27 84 yards, Dotto Foreman, 6350 33-Difference night Bay, 1070/27 84 yards, Corolina 30, Seattle 24 of Seattle, 200 VARDS RUSHING (TEAM) 224 yards, Stree Smith vs. Minnesota, 10/30/05 87 yards, Make Evans of Seattle, 200 VARDS RECEIVING 220 yards, Stree Smith vs. Minnesota, 10/30/05 88 yards, Stree Smith vs. Minnesota, 10/30/05 88 yards, Corolina 30, Make Evans of Tampa Bay, 10/10/12 118 yards/101 yards, Curits Samuel/DI Moore vs. Nov Orleans, 10/40/21 128 yards, Di Moore of Tampa Bay, 10/10/12 128 yards, Di Moore of Tampa Bay, 10/10/12 129 yards, Stree Smith vs. Minnesota, 10/30/21 130 yards RECEIVING 201 yards, Make Evans of Tampa Bay, 10/10/12 131 yards/101 yards, Di Moore of Malanta, 10/30/21 132 yards, Di Moore of Allanta, 10/30/22 133 yards, Policy Street Has Happened * *Never has Happened * *Never has Happened * *Never has Happened * *Never has Happened * *Never has Happened * *Never has Happened * *Never has Happened * *Never has Happened * *Never has Happened * *Never has Happened * *Never has Happened * *Never has Happened * *Never has Happened * *Never has Happened * *Never has Happened * *Never has Happened * *Never has Happened * *Never has Happened * *Never has Happened * *			
22 att., Carolina 3 Q, Atlanta, 12/24/06 *Never Has Happener* *A00 YARDS RUSHING (TEAM) *Never Has Happener* 300 YARDS RUSHING (TEAM) 301 YARDS, NY, Gianta 34, Canalina 21 G Cinnita, 12/24/22 223 yards, Carolina 30, Seattle 24 G Seattle, 12/01/22/22 223 yards, Carolina 30, Seattle 24 G Seattle, 12/01/22/22 223 yards, Carolina 30, Seattle 24 G Seattle, 12/01/22/22 224 yards, Carolina 30, Seattle 24 G Seattle, 12/01/22/22 225 yards, Carolina 30, Seattle 24 G Seattle, 12/01/22/22 227 yards, Carolina 30, Seattle 24 G Seattle, 12/01/22/22 228 yards, Carolina 30, Seattle 24 G Seattle, 12/01/22/22 229 yards, Carolina 30, Seattle 24 G Seattle, 12/01/24/22 229 yards, Carolina 30, Seattle 24 G Seattle, 12/01/24/22 229 yards, Carolina 30, Seattle 24 G Seattle, 12/01/24/22 229 yards, Carolina 30, Seattle 24 G Seattle, 12/01/24/22 229 yards, Carolina 30, Seattle 24 G Seattle, 12/01/24/24 249 yards, Carolina 30, Seattle 24 G Seattle, 12/01/24/24 249 yards, Carolina 31, Seattle 24 G Seattle, 12/01/24/24 249 yards, Seattle 24 G Seattle, 12/01/24/24 240 yards, Seattle 24 G Seattle, 12/01/24/24 240 yards, Seattle 24 G Seattle, 12/01/24/24/24 240 yards, Seattle 24 G Seattle, 12/01/24/24 24 24 240 yards, Seattle 24 G Seattle, 12/01/24/24/24/24/24/24/24/24/24/24/24/24/24/	* Never Has Happened *	40+ RUSHING ATTEMPTS	* Never Has Happened *
Never Has Happened * **A00 YARDS RUSHING (TEAM) **Never Has Happened ** **300 yards, Carolina 37, Detrnit 23 vs. Detrnit, 300 YARDS RUSHING (TEAM) **S01 yards, N.Y. Giants 36, Garolina 28 de P. Ediz/Ard22** 223 yards, Carolina 30, Seattle 24 de Seattle, 200 YARDS RUSHING (TEAM) **241 yards, Cincimanti 42, Carolina 21 de Cincima 1106 de Dyards, D'Onta Foreman, G55) 33.0 Foreman night table in 18 17 to 69 yards (37-2 Modolina), vs. Tampa Boy, 01/02/22** 84 yards, Christian McCaffrey, Lealin 22 c. McCaffrey the part of 24 yards, Christian McCaffrey, Lealin 22 c. McCaffrey the part of 24 yards, Christian McCaffrey, Lealin 22 c. McCaffrey the part of 24 yards, Diction 110, 100 for 19 **RECEIVING** 201 yards, Sieve Smith vs. Minnesota, 10/30/05 **200 YARDS RECEIVING** 201 yards, Sieve Smith vs. Minnesota, 10/30/05 **200 YARDS RECEIVING** 201 yards, Sieve Smith vs. Minnesota, 10/30/05 **200 YARDS RECEIVING** 201 yards, Sieve Smith vs. Minnesota, 10/30/05 **200 YARDS RECEIVING** 201 yards, Sieve Smith vs. Minnesota, 10/30/05 **200 YARDS RECEIVING** 201 yards, Sieve Smith vs. Minnesota, 10/30/05 **200 YARDS RECEIVING** 202 yards, Sieve Smith vs. Minnesota, 10/30/05 **100 YARDS RECEIVING** 203 yards, Sieve Smith vs. Minnesota, 10/30/05 **100 YARDS RECEIVING** 204 yards, Chris Godwin de Tampa Bay, 01/01. 215 yards, Di Moore de Tampa Bay, 01/01/05 **100 YARDS RECEIVING** 216 yards, Sieve Smith vs. Minnesota, 10/30/21 **100 YARDS RECEIVING** 217 yards, Di Moore de Tampa Bay, 01/01 **100 YARDS RECEIVING** 218 yards, Di Moore de Atlanta, 10/30/22 **100 YARDS RECEIVING** 219 yards, Sieve Smith vs. Minnesota, 10/30/02 **100 YARDS RECEIVING** 219 yards, Di Moore de Atlanta, 10/30/02 **100 YARDS RECEIVING** 219 yards, Di Moore de Atlanta, 10/30/02 **100 YARDS RECEIVING** 210 yards, Sieve Smith vs. Minnesota, 10/30/05 **100 YARDS RECEIVING** 210 yards, Di Moore de Atlanta, 10/30/02 **100 YARDS RECEIVING** 210 yards, Di Moore de Atlanta, 10/30/02 **100 YARDS RECEIVING** 210 yards, Di Moore de Atlanta, 1	43 att., Carolina 37, Detroit 23 vs. Detroit, 12/24/22	40-49 RUSHING ATTEMPTS (TEAM)	45 att., Pittsburgh 24, Carolina 16 vs. Pittsburgh, 12/18/22
220 yards, Carolina 37, Detroit 23 vs. Defroit, 12/24/22 yards, Carolina 30, Seattle 24 © Seattle, 12/12/22 yards, Carolina 30, Seattle 24 © Seattle, 12/11/22 22 yards, Carolina 30, Seattle 24 © Seattle, 12/11/22 22 yards, Carolina 30, Seattle 24 © Seattle, 12/11/22 22 yards, Carolina 30, Seattle 24 © Seattle, 12/11/22 22 yards, Carolina 30, Seattle 24 © Seattle, 12/11/22 22 yards, Carolina 30, Seattle 24 © Seattle, 12/11/22 3	52 att., Carolina 10, Atlanta 3 @ Atlanta, 12/24/06	50+ RUSHING ATTEMPTS (TEAM)	* Never Has Happened *
222 yards	* Never Has Happened *	400 YARDS RUSHING (TEAM)	* Never Has Happened *
12/11/22 22/04/15/15/15/15/15/15/15/15/15/15/15/15/15/		300 YARDS RUSHING (TEAM)	301 yards, N.Y. Giants 34, Carolina 28 @ N.Y. Giants, 12/21/08
RUN OF 50-74 YARDS middle ran ob at CAR 23 to 50 yards (P.3 Thompson) RUN OF 50-74 YARDS middle ran ob at CAR 23 to 50 yards, P.3 Thompson Power, 11/27. 84 yards, Christian McCaffrey (1401) 22-c McCaffrey in the company of the co		200 YARDS RUSHING (TEAM)	241 yards, Cincinnati 42, Carolina 21 @ Cincinnati, 11/06/22
RECEIVING	tackle to TB 17 for 60 yards (27-Z.McCollum). vs. Tampa	RUN OF 50-74 YARDS	52 yards, Latavius Murray: (4.42) 28-L.Murray up the middle ran ob at CAR 23 for 52 yards (7-S.Thompson). vs. Denver, 11/27/22
201 yards, Steve Smith vs. Minnesota, 10/30/05 200 YARDS RECEIVING 207 yards, Mike Evans @ Tampa Bay, 0.1/01/23 100 YARDS RECEIVING 120 yards, Chris Godwin @ Tampa Bay, 0.1/01/23 118 yards/101 yards. Curits Samuel/DJ Moore vs. TWO 100-YARD RECEIVERS 207 yards/120 yards, Mike Evans: (3, 20) @ Tampa Bay, 0.1/01/22 12 tds, DJ Moore: (6, 8) @ Dallas, 10/03/21 17W0 TOUCHDOWN RECEPTIONS 2 tds, Mike Evans: (3, 20) @ Tampa Bay, 0.1/09 3 tds, Steve Smith: (7, 12, 74) vs. Houston, 09/16/07 17HREE TOUCHDOWN RECEPTIONS 3 tds, Mike Evans: (3, 57, 30) @ Tampa Bay, 0.1/09 3 tds, Steve Smith: (7, 12, 74) vs. Houston, 09/16/07 17HREE TOUCHDOWN RECEPTIONS 3 tds, Mike Evans: (3, 57, 30) @ Tampa Bay, 0.1/09 18** Never Has Happened *	left guard for 84 yards, TOUCHDOWN. vs. Jacksonville,	RUN OF 75+ YARDS	98 yards, Ronald Jones II: (7:53) 27-R.Jones up the middle for 98 yards, TOUCHDOWN. vs. Tampa Bay, 11/15/20
117 yards, DJ Moore @ Tampa Bay, 0.1/01/23 100 YARDS RECEIVING 120 yards, Chris Godwin @ Tampa Bay, 0.1/01.		RECEIVING	
118 yards/101 yards, Curtis Samuel/DJ Moore vs. New Orleans, O1/03/21 21 dts, DJ Moore: (6, 8) @ Dallas, 10/03/21 21 dts, DJ Moore: (6, 8) @ Dallas, 10/03/21 31 dts, Steve Smith: (7, 12, 74) vs. Houston, 09/16/07 THREE TOUCHDOWN RECEPTIONS 2 tds, Mike Evans: (3, 20; @ Tampa Bay, 01/01/23) 31 dts, Steve Smith: (7, 12, 74) vs. Houston, 09/16/07 THREE TOUCHDOWN RECEPTIONS 3 tds, Mike Evans: (6, 5, 7, 30) @ Tampa Bay, 01/01/23 *Never Has Happened * FIVE TOUCHDOWN RECEPTIONS *Never Has Happened * FIVE TOUCHDOWN RECEPTIONS *Never Has Happened * FIVE TOUCHDOWN RECEPTIONS OJ. Howard: (4, 3)/Adam Humphries: (6, 30) vs. Tam Orleans, 01/02/02 150 YARDS RECEIVING 10 , Christian McCaffrey @ Arizona, 11/14/21 10 or MORE RECEPTIONS 10 , Mike Evans: @ Tampa Bay, 01/01/23 110 - 149 YARDS RECEIVING 120 yards, Mike Evans: @ Tampa Bay, 01/01/23 117 yards, DJ Moore @ Atlanta, 10/30/22 150 YARDS RECEIVING 120 yards, Chris Godwin @ Tampa Bay, 01/01/23 119 yards, Steve Smith vs. Minnesota, 10/30/02 201 yards, Steve Smith vs. Minnesota, 10/30/05 202-299 YARDS RECEIVING 207 yards, Mike Evans: @ Tampa Bay, 01/01/27 75 yards, Steve Smith vs. Minnesota, 10/30/05 203 yards, Steve Smith vs. Minnesota, 10/30/05 204-299 YARDS RECEIVING 207 yards, Mike Evans: @ Tampa Bay, 01/01/27 275 yards, DJ Moore (15:00) 75-C Erving reported in as eligible. 14-5 Damoid pass deep right to 2-0 Moore can ab at Eligible. 14-5 Damoid pass deep right to 2-0 Moore can ab at Eligible. 14-5 Damoid pass deep right to 2-0 Moore can ab at Eligible. 14-5 Damoid pass deep right to 2-0 Moore can ab at Eligible. 14-5 Damoid pass deep right to 2-0 Moore can ab at Eligible. 14-5 Damoid pass deep right to 2-0 Moore can ab at Eligible. 14-5 Damoid pass deep right to 2-0 Moore can ab at Eligible. 14-5 Damoid pass deep right to 3-0 Moore (500) 75-C Erving reported in as eligible. 14-5 Damoid pass deep right to 2-0 Moore can ab at Eligible. 14-5 Damoid pass deep right to 3-0 Moore (500) 75-C Erving reported in as eligible. 14-5 Damoid pass deep right to 3-0 Moore (500) 75-C Ervi	201 yards, Steve Smith vs. Minnesota, 10/30/05	200 YARDS RECEIVING	207 yards, Mike Evans @ Tampa Bay, 01/01/23
Tampa Bay, 01/01. 2 tds, DI Moore: (6, 8) @ Dallas, 10/03/21 3 tds, Steve Smith: (7, 12, 74) vs. Houston, 09/16/07 THREE TOUCHDOWN RECEPTIONS 3 tds, Mike Evans: (3, 20) @ Tampa Bay, 01/01. *Never Has Happened * ** FOUR TOUCHDOWN RECEPTIONS *Never Has Happened * ** FOUR TOUCHDOWN RECEPTIONS *Never Has Happened * ** Never Has Happened * ** FIVE TOUCHDOWN RECEPTIONS *Never Has Happened * *Never Has Happened * ** *Never Has Happened * *TWO PLAYERS WITH TWO TD RECEPTIONS *Never Has Happened * *Never Has Ha	117 yards, DJ Moore @ Tampa Bay, 01/01/23	100 YARDS RECEIVING	120 yards, Chris Godwin @ Tampa Bay, 01/01/23
THREE TOUCHDOWN RECEPTIONS * Never Has Happened * * 100 - 149 YARDS RECEIVING 100 - 149 YARDS RECEIVING 1152 yards, DJ Moore @ Atlanta, 10/30/22 1160 - 149 YARDS RECEIVING 120 yards, Chris Godwin @ Tampa Bay, 01/01. 152 yards, DJ Moore @ Atlanta, 10/30/05 * Never Has Happened * 300 + YARDS RECEIVING 300 yards, Julio Jones @ Atlanta, 10/30/05 * Never Has Happened * 300 + YARDS RECEIVING 300 yards, Julio Jones @ Atlanta, 10/30/05 * Never Has Happened * 300 + YARDS RECEIVING 300 yards, Julio Jones @ Atlanta, 10/30/05 * Never Has Happened * 300 + YARDS RECEIVING 300 yards, Julio Jones @ Atlanta, 10/30/35 * Never Has Happened * 300 + YARDS RECEIVING 300 yards, Julio Jones @ Atlanta, 10/30/35 * Never Has Happened * 50 - YARD RECEIVING 30 yards, Olamide Zacheaus (6.45) (Shotgun) 2-M. Passed ellipsible 14-3 Emendique Passed ellipsible 14-3 Emendique Passed ellipsible 14-3 Emendique Passed ellipsible 14-3 Emendique Passed ellipsible 14-3 Emendique Passed ellipsible 14-3 Emendique Passed ellipsible 14-3 Emendique Passed ellipsible 14-3 Emendique Passed ellipsible 14-3 Emendique Passed ellipsible 14-3 Emendique Passed ellipsible 14-3 Emendique Passed ellipsible Passed ellipsible Passed ellipsible Passed ellipsible Passed ellipsible Passed ellip		TWO 100-YARD RECEIVERS	207 yards/120 yards, Mike Evans/Chris Godwin @ Tampa Bay, 01/01/23
* Never Has Happened * FOUR TOUCHDOWN RECEPTIONS * Never Has Happened * FOUR TOUCHDOWN RECEPTIONS * Never Has Happened * FOUR TOUCHDOWN RECEPTIONS * Never Has Happened * FOUR TOUCHDOWN RECEPTIONS * Never Has Happened * FOUR TOUCHDOWN RECEPTIONS * Never Has Happened * TWO PLAYERS WITH TWO TD RECEPTIONS * O.J. Howard: (4, 3)/Adam Humphries: (6, 30) vs. Tampen Sey, 11/04. 152 yards, DJ Moore @ Atlanta, 10/30/22 150 YARDS RECEIVING 207 yards, Mike Evans @ Tampa Bay, 01/01. 117 yards, DJ Moore @ Tampa Bay, 01/01/23 100-149 YARDS RECEIVING 120 yards, Chris Godwin @ Tampa Bay, 01/01. 152 yards, DJ Moore @ Atlanta, 10/30/22 150-199 YARDS RECEIVING 159 yards, Travis Kelce @ Kansas City, 11/08. 201 yards, Steve Smith vs. Minnesota, 10/30/05 200-299 YARDS RECEIVING 207 yards, Mike Evans @ Tampa Bay, 01/01. * Never Has Happened * 300+ YARDS RECEIVING 207 yards, Mike Evans @ Tampa Bay, 01/01. * Never Has Happened * 300+ YARDS RECEIVING 300 yards, Julio Jones @ Atlanta, 10/02. * Never Has Happened * 300+ YARDS RECEIVING 300 yards, Julio Jones @ Atlanta, 10/02. * Never Has Happened * 300+ YARDS RECEIVING 300 yards, Julio Jones @ Atlanta, 10/02. * Never Has Happened * 300+ YARDS RECEIVING 300 yards, Mike Evans. @ Tampa Bay, 01/01. * Never Has Happened * 300+ YARD RECEIVING 300 yards, Julio Jones @ Atlanta, 10/02. * Never Has Happened * 300+ YARDS RECEIVING 300 yards, Mike Evans. @ Tampa Bay, 01/01. * Never Has Happened * 300+ YARD RECEIVING 300 yards, Julio Jones @ Atlanta, 10/02. * Never Has Happened * 300+ YARD RECEIVING 300 yards, Olimide Zaccheaus. (6.45) (Shotgun) 2-M. Pass deep left to 17-0 Zaccheaus for 53 yards, Toucheaus. (6.45) (Shotgun) 2-M. Pass deep left to 17-0 Zaccheaus for 53 yards, Toucheaus. (6.45) (Shotgun) 2-M. Pass deep left to 17-0 Zaccheaus for 53 yards, Toucheaus. (6.45) (Shotgun) 2-M. Pass deep left to 17-0 Zaccheaus for 53 yards, Toucheaus. (6.45) (Shotgun) 2-M. Pass deep left to 17-0 Zaccheaus for 53 yards, Toucheaus. (6.45) (Shotgun) 2-M. Pass deep left to 17-0 Zaccheaus for 53 yards, T	2 tds, DJ Moore: (6, 8) @ Dallas, 10/03/21	TWO TOUCHDOWN RECEPTIONS	2 tds, Mike Evans: (3, 20) @ Tampa Bay, 01/09/22
*Never Has Happened * FIVE TOUCHDOWN RECEPTIONS *Never Has Happened * TWO PLAYERS WITH TWO TO RECEPTIONS O.J. Howard: (4, 3/Adam Humphries: (6, 30 vs. Tam Bay, 11/04. 152 yards, DJ Moore @ Atlanta, 10/30/22 150 YARDS RECEIVING 207 yards, Mike Evans @ Tampa Bay, 01/01. 117 yards, DJ Moore @ Tampa Bay, 01/01/23 100-149 YARDS RECEIVING 120 yards, Chris Godwin @ Tampa Bay, 01/01. 152 yards, DJ Moore @ Atlanta, 10/30/22 150-199 YARDS RECEIVING 120 yards, Chris Godwin @ Tampa Bay, 01/01. 152 yards, DJ Moore @ Atlanta, 10/30/22 150-199 YARDS RECEIVING 159 yards, Travis Kelce @ Kansas City, 11/08. 201 yards, Steve Smith vs. Minnesota, 10/30/05 200-299 YARDS RECEIVING 207 yards, Mike Evans @ Tampa Bay, 01/01. *Never Has Happened * 300-YARDS RECEIVING 300 yards, Julio Jones @ Atlanta, 10/02 *Yards, Robbie Anderson: (6-13) 6-B Mayfield pass deep middle to 3-R Anderson for 75 yards, Touchdown, vs. Cleveland, 09/11/22 ** 52 yards, DJ Moore: (15:00) 75-C Etving reported in as eligible. 14-3 Dances on for 75 yards, Touchdown, vs. DEN 9 for 52 yards, vs. Denver, 11/27/22 ** COMBINED YARDS 118 yards/317 yards, D'Ota Foreman/PJ Walker @ Atlanta, 10/30/22 ** 100-YARD RECEIVER AND 300-YARD PASSER 137 yards, DJ Moore/Sam Darnold @ 100-YARD RECEIVER AND 300-YARD PASSER 207/120 yards/432 yards, Mike Evans. Classing Minnesota, 10/17. 117 yards/367 yards, DJ Moore/Sam Darnold @ 100-YARD RECEIVER AND 300-YARD PASSER 207/120 yards/432 yards, Mike Evans. Classing Minnesota, 10/17. 118 yards/310 yards, D'Ota Foreman/PJ Moore vs. Denver, 11/27/22 ** 100-YARD RUSHER AND 100-YARD RECEIVER S/300-YARD PASSER 137 yards/373 yards, Dalvin Cook/Kirk Cousing Minnesota, 10/17. 117 yards/367 yards, DJ Moore/Robbie Anderson/Teddy Bridgewater @ Tampa Bay, 01/01. 118 yards/317 yards/152 yards, Di Moore/Robbie Anderson/Teddy Bridgewater @ Tampa Bay, 01/01. 118 yards/317 yards/152 yards, Di Moore & Malanta, 10/30/22 ** 100-YARD RUSHER, 300-YARD PASSER 137 yards/152 yards, Dalvin Cook/Kadam Thielen vs. Minnesota, 10/17. 118 yards/317 yards/152 yards,	3 tds, Steve Smith: (7, 12, 74) vs. Houston, 09/16/07	THREE TOUCHDOWN RECEPTIONS	3 tds, Mike Evans: (63, 57, 30) @ Tampa Bay, 01/01/23
Wesley Walls: 137, 15)/Patrick Jeffers: (40, 32) vs. New Orleans, 01/02/00 TWO PLAYERS WITH TWO TO RECEPTIONS O.J. Howard: (4, 3/Adam Humphries: (5, 30) vs. Tam Bay, 11/04, 152 yards, DJ Moore @ Atlanta, 10/30/22 150 YARDS RECEIVING 207 yards, Mike Evans @ Tampa Bay, 01/01. 117 yards, DJ Moore @ Tampa Bay, 01/01. 117 yards, DJ Moore @ Atlanta, 10/30/22 150 199 YARDS RECEIVING 120 yards, Chris Godwin @ Tampa Bay, 01/01. 152 yards, DJ Moore @ Atlanta, 10/30/02 150 yards, Steve Smith vs. Minnesota, 10/30/05 Never Has Happened * 300+ YARDS RECEIVING 300 yards, Julio Jones @ Atlanta, 10/30/05 Never Has Happened * 300+ YARDS RECEIVING 300 yards, Julio Jones @ Atlanta, 10/30/35 Never Has Happened * 70-YARD RECEIVING 300 yards, Julio Jones @ Atlanta, 10/30/35 Never Has Happened * 50-YARD RECEIVING 300 yards, Julio Jones @ Atlanta, 10/30/35 Never Has Happened * 50-YARD RECEIVING 300 yards, Julio Jones @ Atlanta, 10/30/35 Never Has Happened * 50-YARD RECEIVING 300 yards, Julio Jones @ Atlanta, 10/30/35 Never Has Happened * 50-YARD RECEIVING 300 yards, Julio Jones @ Atlanta, 10/30/35 Never Has Happened * 50-YARD RECEIVING 300 yards, Julio Jones @ Atlanta, 10/30/35 Never Has Happened * 50-YARD RECEIVING 300 yards, Julio Jones @ Atlanta, 10/30/35 Syards, DJ Moore (15:00) 75-C.Eving reported in as eligible 14-5. Darnold pass deep right to 2-9 Moore ran ob at DEM Syards, 10/10-10/10/20 COMBINED YARDS 118 yards/317 yards, D'Onta Foreman/PJ Walker @ 100-YARD RECEIVER AND 300-YARD PASSER 137 yards/373 yards, Dalvin Cook/Kirk Cousins Minnesota, 10/17. 117 yards/341 yards, D Moore/Sobbie Anderson/Teddy Bridgewater @ Tampa Bay, 01/01. 118 yards/367 yards, D Moore/Robbie Anderson/Teddy Bridgewater @ Tampa Bay, 01/01. 118 yards/317 yards/152 yards, Mirke Evans/Ci Godwin/Tom Brady @ Tampa Bay, 01/01. 118 yards/317 yards/152 yards, Mirke Evans/Ci Godwin/Tom Brady @ Tampa Bay, 01/01. 118 yards/317 yards/152 yards, Divinc Cook/Adam Thielen vs. Minnesota, 10/17. 118 yards/317 yards/152 yards, Divinc C	* Never Has Happened *	FOUR TOUCHDOWN RECEPTIONS	* Never Has Happened *
152 yards, DJ Moore @ Atlanta, 10/30/22 150 YARDS RECEIVING 207 yards, Mike Evans @ Tampa Bay, 01/01.	* Never Has Happened *	FIVE TOUCHDOWN RECEPTIONS	* Never Has Happened *
10 , Christian McCaffrey @ Arizona, 11/14/21 10 OR MORE RECEPTIONS 10 , Mike Evans @ Tampa Bay, 01/01. 117 yards, DJ Moore @ Tampa Bay, 01/01/23 100-149 YARDS RECEIVING 120 yards, Chris Godwin @ Tampa Bay, 01/01. 152 yards, DJ Moore @ Atlanta, 10/30/22 150-199 YARDS RECEIVING 159 yards, Travis Kelce @ Kansas City, 11/08. 201 yards, Steve Smith vs. Minnesota, 10/30/05 200-299 YARDS RECEIVING 207 yards, Mike Evans @ Tampa Bay, 01/01. *Never Has Happened * 300+ YARDS RECEIVING 300 yards, Julio Jones @ Atlanta, 10/02 Yards, Mike Evans @ Tampa Bay, 01/01. *Never Has Happened * 300+ YARDS RECEIVING 300 yards, Julio Jones @ Atlanta, 10/02 23 yards, Olamide Zacheaus (6.45) (Shotgun) - 2ME pass deep left to 17-0 Zaccheaus for 75 yards, FOUCHDOWN. vs. Cleveland, 09/11/22 52 yards, DJ Moore: (15-00) 75-C Erving reported in as elliptible. 14-S. Darmold pass deep right to 2-D. Moore ran ob at DEB 9 for 52 yards. Vs. Denver, 11/27/722 COMBINED YARDS 118 yards/317 yards, D'Onta Foreman/PJ Walker @ 100-YARD RECEIVER AND 300-YARD PASSER 117 yards/373 yards, Dalvin Cook/Kirk Cousins Minnesota, 10/17. 117 yards/103 yards, D'Onta Foreman/DJ Moore vs. Denver, 11/27/22 100-YARD RUSHER AND 100-YARD RECEIVER 137 yards/373 yards, Dalvin Cook/Adam Thielen Minnesota, 10/17. 120/109 yards/367 yards, DJ Moore/Robbie Anderson/Feddy Bridgewater @ Tampa Bay, 01/01. 100 yards/122/108 yards, Fozzy Whittaker/Greg 100-YARD RUSHER, 300-YARD PASSER 100-YARD RUSHER, 300-YARD PASSER 100-YARD RUSHER, 300-YARD PASSER 118 yards/317 yards/152 yards, Mike Evans. 100-YARD RUSHER, 300-YARD PASSER, 100-YARD PASSER 118 yards/317 yards/152 yards, Mike Evans. 118 yards/317 yards/324 yards, Mike Evans. 118 yards/317 yards/3152 yards, D'Onta Foreman/PJ Malker 100-YARD RUSHER, 300-YARD PASSER, 100-YARD PASSER 118 yards/317 yards/3152 yards, Divina Foreman/PJ Malker 100-YARD RUSHER, 300-YARD PASSER, 100-YARD PASSER, 100-YARD RECEIVERS 118 yards/317 yards/3152 yards, Divina Foreman/PJ Malker 100-YARD RUSHER, 300-YARD PASSER, 100-YARD PASSER, 100-YARD RUSHER, 300		TWO PLAYERS WITH TWO TD RECEPTIONS	O.J. Howard: (4, 3)/Adam Humphries: (5, 30) vs. Tampa Bay, 11/04/18
117 yards, DJ Moore @ Tampa Bay, 01/01.23 100-149 YARDS RECEIVING 159 yards, Chris Godwin @ Tampa Bay, 01/01. 152 yards, DJ Moore @ Atlanta, 10/30/22 150-199 YARDS RECEIVING 159 yards, Travis Kelce @ Kansas City, 11/08. 201 yards, Steve Smith vs. Minnesota, 10/30/05 200-299 YARDS RECEIVING 207 yards, Mike Evans @ Tampa Bay, 01/01. *Never Has Happened * 300+ YARDS RECEIVING 300 yards, Julio Jones @ Atlanta, 10/02. 75 yards, Robbie Anderson: (6-13) 6-8 Mayfield pass deep middle to 3-8 Anderson for 75 yards, TOUCHDOWN. vs. Cleveland, 09/11/22 70-YARD RECEPTION 30 yards, Olamide Zaccheaus: (6-45) (Shotqua) 2-MR pass deep left to 17-0-Zaccheaus for 93 yards, DUCHDO (33-T8oston). @ Atlanta, 10/30 (33-T8oston). @ Atlanta, 10/30 138-14-S. Darnold pass deep right to 2-D. Moore ran ob at DEN 9 for 52 yards. vs. Denver, 11/27/22 COMBINED YARDS 118 yards/317 yards, D'Onta Foreman/PJ Walker @ Atlanta, 10/30/22 100-YARD RECEIVER AND 300-YARD PASSER 137 yards/373 yards, Dalvin Cook/Kirk Cousins Minnesota, 10/17. 117 yards/341 yards, D'Onta Foreman/DJ Moore vs. Denver, 11/27/22 100-YARD RECEIVER AND 300-YARD PASSER 207/120 yards/432 yards, Mike Evans/Cl Godwin/Tom Brady @ Tampa Bay, 01/01. 113 yards/103 yards, D'Onta Foreman/DJ Moore vs. Denver, 11/27/22 100-YARD RECEIVER AND 100-YARD RECEIVER 100-YARD RECEIVER AND 100-YARD PASSER 207/120 yards/432 yards, Mike Evans/Cl Godwin/Tom Brady @ Tampa Bay, 01/01. 119 yards/122/108 yards, Fozzy Whittaker/Greg 100-YARD RUSHER AND 100-YARD PASSER 118 yards/111/122 yards, Marshall Faulk/Iss. Disen/Kelvin Benjamin vs. San Francisco, 09/18/16 118 yards/317 yards/152 yards, D'Onta Foreman/PJ Malker 100-YARD RUSHER, 300-YARD PASSER, 100-YARD RECEIVER 118 yards/317 yards/333 yards/126 yards, Dalvin Cook/Adam Thielen vs. Minnesota, 10/17. 100-YARD RUSHER, 300-YARD PASSER, 100-YARD RECEIVER 118 yards/317 yards/333 yards/126 yards, Dalvin Cook/Adam Thielen vs. Minnesota, 10/17. 100-YARD RUSHER, 300-YARD PASSER, 100-YARD Adam Thielen vs. Minnesota, 10/17.	152 yards, DJ Moore @ Atlanta, 10/30/22	150 YARDS RECEIVING	207 yards, Mike Evans @ Tampa Bay, 01/01/23
152 yards, DJ Moore @ Atlanta, 10/30/22 150-199 YARDS RECEIVING 159 yards, Steve Smith vs. Minnesota, 10/30/05 200-299 YARDS RECEIVING 207 yards, Mike Evans @ Tampa Bay, 01/01. *Never Has Happened * 300+ YARDS RECEIVING 300-40 yards, Julio Jones @ Atlanta, 10/02 50 yards, Robbie Anderson: (6.13) 6-8 Mayfield pass deep middle to 3-8 Adaderson for 75 yards, TOUCHDOWN. vs. Cleveland, 99/11/22 70-YARD RECEPTION 70-YARD PASSER 70-YARD PASSER 70-YARD PASSER 70-YARD PASSER 70-YARD PASSER 70-YARD PASSER 70-YARD PASSER 70-YARD PASSER 70-YARD PASSER 70-YARD PASSER 70-YARD PASSER 70-YARD PASSER 70-YARD PASSER 700-YARD RECEIVER AND 300-YARD PASSER 700-YARD RECEIVER AND 300-YARD PASSER 700-YARD RECEIVER AND 100-YARD RECEIVER 700-YARD PASSER 700-Y	10 , Christian McCaffrey @ Arizona, 11/14/21	10 OR MORE RECEPTIONS	10 , Mike Evans @ Tampa Bay, 01/01/23
201 yards, Steve Smith vs. Minnesota, 10/30/05 200-299 YARDS RECEIVING 207 yards, Mike Evans @ Tampa Bay, 01/01. * Never Has Happened * 300+ YARDS RECEIVING 300 yards, Julio Jones @ Atlanta, 10/02 * Never Has Happened * 300 yards, Julio Jones @ Atlanta, 10/02. * Never Has Happened * 300 yards, Julio Jones @ Atlanta, 10/02. * Never Has Happened * 300 yards, Julio Jones @ Atlanta, 10/02. * Never Has Happened * 300 yards, Julio Jones @ Atlanta, 10/02. * Never Has Happened * 300 yards, Julio Jones @ Atlanta, 10/02. * Never Has Happened * 300 yards, Julio Jones @ Atlanta, 10/02. * Never Has Happened * 300 yards, Julio Jones @ Atlanta, 10/02. * Never Has Happened * 300 yards, Julio Jones @ Atlanta, 10/02. * Never Has Happened * 300 yards, Julio Jones @ Atlanta, 10/02. * Never Has Happened * 300 yards, Julio Jones @ Atlanta, 10/02. * Never Has Happened * 300 yards, Julio Jones @ Atlanta, 10/02. * Never Has Happened * 300 yards, Julio Jones @ Atlanta, 10/02. * Never Has Happened * 300 yards, Julio Jones @ Atlanta, 10/02. * Never Has Happened * 300 yards, Julio Jones @ Atlanta, 10/02. * Never Has Happened * 300 yards, Julio Jones @ Atlanta, 10/00. 300 yards, Julio Jones @ Atlanta, 10/00. \$ 100-YARD RECEPTION \$ 100-YARD RECEPTION \$ 137 yards, Mike Evans (13-58) (No Huddle, Shotgun) T. Brady pass deep left to 17-0.7accheaus (13-58) (No Huddle, Shotgun) T. Brady pass deep left to 13-M. Evans for 57 yards, Mike Evans (13-02. * Nounch Hall yards/317 yards, Dalvin Cook/Kirk Cousins Minnesota, 10/17. * 100-YARD RUSHER AND 300-YARD PASSER 137 yards/373 yards, Dalvin Cook/Kirk Cousins Minnesota, 10/17. 130-YARD RUSHER AND 100-YARD RECEIVER 137 yards/373 yards, Dalvin Cook/Adam Thielen Vs. Minnesota, 10/17. 100-YARD RUSHER/WO 100-YARD PASSER 100-YARD RUSHER/WO 100-YARD PASSER 100-YARD RUSHER/WO 100-YARD PASSER 100-YARD RUSHER/WO 100-YARD RECEIVERS 118 yards/311/12/22 yards, Marshall Faulk/iss Bruce/Az-Zahir Hakim vs. St. Louis, 12/05. 100-YARD RUSHER/WO 100-YARD PASSER, 100-YARD P	117 yards, DJ Moore @ Tampa Bay, 01/01/23	100-149 YARDS RECEIVING	120 yards, Chris Godwin @ Tampa Bay, 01/01/23
*Never Has Happened * 300+ YARDS RECEIVING 300 yards, Julio Jones @ Atlanta, 10/02. 75 yards, Robbie Anderson: (6.13) 6-B.Mayfield pass deep middle to 3-R.Anderson for 75 yards, TOUCHDOWN. vs. 100-YARD RECEPTION 70-YARD PASSER 137 yards/373 yards, Dalvin Cook/Kirk Cousins Minnesota, 10/17. 137 yards/373 yards, Dalvin Cook/Kirk Cousins Minnesota, 10/17. 139 yards/103 yards, D'Onta Foreman/DJ Moore vs. 100-YARD RECEIVER AND 300-YARD PASSER 137 yards/373 yards, Dalvin Cook/Adam Thielen Minnesota, 10/17. 139 yards/367 yards, Dilvin Cook/Adam Thielen Minnesota, 10/17. 120/109 yards/367 yards, Dilvin Cook/Adam Thielen Minnesota, 10/17. 100-YARD RUSHER/WO 100-YARD PASSER 118 yards/111/122 yards, Marshall Faulk/iss Bruce/Az-Zahir Hakim vs. St. Louis; 12/05. 100-YARD RUSHER/WO 100-YARD PASSER, 100-YARD 118 yards/317 yards/373 yards/373 yards/126 yards, Dalvin Cook/Minnesota, 10/17. 100-YARD RUSHER/WO 100-YARD PASSER,	152 yards, DJ Moore @ Atlanta, 10/30/22	150-199 YARDS RECEIVING	159 yards, Travis Kelce @ Kansas City, 11/08/20
70-YARD RECEPTION 93 yards, Olamide Zaccheaus. (6.45) (Shotgun) 2-M.R pass deep left to 17-0.Zaccheaus for 93 yards, TOUCHDOWN. vs. 70-YARD RECEPTION 93 yards, Olamide Zaccheaus. (6.45) (Shotgun) 2-M.R pass deep left to 17-0.Zaccheaus for 93 yards, TOUCHDOWN. vs. (33-1.Boston). @ Atlanta, 12/08. 25 yards. DJ Moore (15:00) 75-C.Erving reported in as eligible. 14-S Darmold pass deep right to 2-0.Moore ran ob at 250-YARD RECEPTION 57 yards, Mike Evans: (13:58) (No Huddle, Shotgun) 2-M.R pass deep right to 2-0.Moore ran ob at 100-YARD RECEPTION 18 yards/317 yards, D'Onta Foreman/PJ Walker @ 100-YARD RUSHER AND 300-YARD PASSER 137 yards/373 yards, Dalvin Cook/Kirk Cousins Minnesota, 10/17. 117 yards/341 yards, DJ Moore/Sam Darnold @ 100-YARD RECEIVER AND 300-YARD PASSER 137 yards/373 yards, Dalvin Cook/Kirk Cousins Minnesota, 10/17. 113 yards/103 yards, D'Onta Foreman/DJ Moore vs. 100-YARD RUSHER AND 100-YARD RECEIVER 100-YARD RUSHER AND 100-YARD RECEIVER 137 yards/126 yards, Dalvin Cook/Adam Thielen ws. Minnesota, 10/17. 117 yards/125 yards, Mike Evans/Cl Godwin/Tom Brady @ Tampa Bay, 01/01. 118 yards/127/108 yards/367 yards, Di Moore/Robbie Moore/Robb	201 yards, Steve Smith vs. Minnesota, 10/30/05	200-299 YARDS RECEIVING	207 yards, Mike Evans @ Tampa Bay, 01/01/23
pass deep left to 17-0 Zaccheaus for 93 yards, TOUCHDC Cleveland, 09/11/22 Source, DJ Moore (15:00) 75-C.Erving reported in as beligible, 14-S.Damold pass deep right to 2-0.Moore ran ob at 50-YARD RECEPTION Source, 11/27/22 COMBINED YARDS 118 yards/317 yards, D'Onta Foreman/PJ Walker © 100-YARD RUSHER AND 300-YARD PASSER 137 yards/373 yards, Dalvin Cook/Kirk Cousins Minnesota, 10/17. 117 yards/341 yards, DJ Moore/Sam Darnold © 100-YARD RECEIVER AND 300-YARD PASSER 137 yards/373 yards, Dalvin Cook/Kirk Cousins Minnesota, 10/17. 117 yards/310 yards, Di Moore/Sam Darnold © 100-YARD RUSHER AND 100-YARD RECEIVER 137 yards/322 yards, Dalvin Cook/Adam Thielen Minnesota, 10/17. 120/109 yards/367 yards, DJ Moore/Robbie Anderson/Teddy Bridgewater © Tampa Bay, 01/01. 100-YARD RECEIVERS/300-YARD PASSER 138 yards/373 yards, Dalvin Cook/Adam Thielen Minnesota, 10/17. 118 yards/122/108 yards, Mike Evans/Cl Godwin/Tom Brady © Tampa Bay, 01/01. 120/109 yards/367 yards, DJ Moore/Robbie Minnesota, 10/17. 120/109 yards/367 yards, Fozzy Whittaker/Greg Dlsen/Kelvin Benjamin vs. San Francisco, 09/18/16 100-YARD RUSHER/WO 100-YARD RECEIVERS 100-YARD RUSHER/WO 100-YARD RECEIVERS 118 yards/111/122 yards, Marshall Faulk/Iss Bruce/Az-Zahir Hakim vs. St. Louis, 12/05. 118 yards/317 yards/152 yards, D'Onta Foreman/PJ Malker 100-YARD RUSHER, 300-YARD PASSER, 100-YARD RECEIVERS 118 yards/373 yards/126 yards, Dalvin Cook/Nooled Adam Thielen vs. Minnesota, 10/17. 100-YARD RECEIVER 119 yards/373 yards/126 yards, Dalvin Cook/Nooled Adam Thielen vs. Minnesota, 10/17. 100-YARD RECEIVER	* Never Has Happened *	300+ YARDS RECEIVING	300 yards, Julio Jones @ Atlanta, 10/02/16
So-YARD RECEPTION T.Brady pass deep right to 13-M.Evans for 57 yard DEN 9 for 52 yards. vs. Denver, 11/27/22 COMBINED YARDS	middle to 3-R.Anderson for 75 yards, TOUCHDOWN. vs.	70-YARD RECEPTION	93 yards, Olamide Zaccheaus: (6:45) (Shotgun) 2-M.Ryan pass deep left to 17-0.Zaccheaus for 93 yards, TOUCHDOWN [33-T.Boston]. @ Atlanta, 12/08/19
118 yards/317 yards, D'Onta Foreman/PJ Walker @ 100-YARD RUSHER AND 300-YARD PASSER 137 yards/373 yards, Dalvin Cook/Kirk Cousins Minnesota, 10/17. 117 yards/341 yards, DJ Moore/Sam Darnold @ 100-YARD RECEIVER AND 300-YARD PASSER 207/120 yards/432 yards, Mike Evans/Cl Godwin/Tom Brady @ Tampa Bay, 01/01. 133 yards/103 yards, D'Onta Foreman/DJ Moore vs. Denver, 11/27/22 100-YARD RUSHER AND 100-YARD RECEIVER 137 yards/126 yards, Dalvin Cook/Adam Thielen Passer Minnesota, 10/17. 120/109 yards/367 yards, D Moore/Robbie Anderson/Teddy Bridgewater @ Tampa Bay, 01/01. 100-YARD RECEIVERS/300-YARD PASSER 0Gdwin/Tom Brady @ Tampa Bay, 01/01. 100 yards/122/108 yards, Fozzy Whittaker/Greg 100-YARD RUSHER/TWO 100-YARD RECEIVERS 118 yards/111/122 yards, Marshall Faulk/Iss Disen/Kelvin Benjamin vs. San Francisco, 09/18/16 100-YARD RUSHER, 300-YARD PASSER, 100-YARD Bruce/Az-Zahir Hakim vs. St. Louis, 12/05. 118 yards/317 yards/152 yards, D'Onta Foreman/PJ Walker RECEIVER DEFENSE	eligible. 14-S.Darnold pass deep right to 2-D.Moore ran ob at	50-YARD RECEPTION	57 yards, Mike Evans: (13:58) (No Huddle, Shotgun) 12- T.Brady pass deep right to 13-M.Evans for 57 yards, TOUCHDOWN. @ Tampa Bay, 01/01/23
Atlanta, 10/30/22 Minnesota, 10/17. 117 yards/341 yards, DJ Moore/Sam Darnold @ 100-YARD RECEIVER AND 300-YARD PASSER Godwin/Tom Brady @ Tampa Bay, 01/01/23 100-YARD RECEIVER AND 300-YARD PASSER Godwin/Tom Brady @ Tampa Bay, 01/01. 137 yards/103 yards, D'Onta Foreman/DJ Moore vs. 100-YARD RUSHER AND 100-YARD RECEIVER 137 yards/126 yards, Dalvin Cook/Adam Thielen Denver, 11/27/22 100-YARD RUSHER AND 100-YARD RECEIVER 100-YARD PASSER Godwin/Tom Brady @ Tampa Bay, 01/01. 207/120 yards/432 yards, Mike Evans/Cl Godwin/Tom Brady @ Tampa Bay, 01/01. 207/120 yards/432 yards, Mike Evans/Cl Godwin/Tom Brady @ Tampa Bay, 01/01. 100 yards/122/108 yards, Fozzy Whittaker/Greg 100-YARD RUSHER/TWO 100-YARD RECEIVERS Bruce/Az-Zahir Hakim vs. St. Louis, 12/05. 118 yards/317 yards/152 yards, D'Onta Foreman/PJ Walker 100-YARD RECEIVER 300-YARD PASSER, 100-YARD 137 yards/373 yards/126 yards, Dalvin Cook/Malm Thielen vs. Minnesota, 10/17. DEFENSE		COMBINED YARDS	
Tampa Bay, 01/01/23 100-YARD RUSHER AND 100-YARD RECEIVER 137 yards/126 yards, Dalvin Cook/Adam Thielen Minnesota, 10/17. 120/109 yards/367 yards, DJ Moore/Robbie Anderson/Teddy Bridgewater @ Tampa Bay, 01/01. 100 yards/122/108 yards, DJ Moore/Robbie Anderson/Teddy Bridgewater @ Tampa Bay, 01/01. 100 yards/122/108 yards, Fozzy Whittaker/Greg Olsen/Kelvin Benjamin vs. San Francisco, 09/18/16 118 yards/317 yards/152 yards, D'Onta Foreman/PJ Walker Walker DI Moore @ Atlanta, 10/30/22 DEFENSE 137 yards/126 yards, Dalvin Cook/Adam Thielen Minnesota, 10/17. 137 yards/126 yards, Dalvin Cook/Adam Thielen Winnesota, 10/17.		100-YARD RUSHER AND 300-YARD PASSER	137 yards/373 yards, Dalvin Cook/Kirk Cousins vs. Minnesota, 10/17/21
Denver, 11/27/22 Minnesota, 10/17. 120/109 yards/367 yards, DJ Moore/Robbie Anderson/Teddy Bridgewater @ Tampa Bay, 09/20/20 100 yards/122/108 yards, Fozzy Whittaker/Greg 0lsen/Kelvin Benjamin vs. San Francisco, 09/18/16 118 yards/317 yards/152 yards, D'Onta Foreman/PJ Walker DJ Moore @ Atlanta, 10/30/22 RECEIVER 100-YARD RUSHER/TWO 100-YARD RECEIVERS 118 yards/111/122 yards, Marshall Faulk/Iss Bruce/Rz-Zahir Hakim vs. St. Louis, 12/05. 137 yards/373 yards/126 yards, Dalvin Cook/P Cous Adam Thielen vs. Minnesota, 10/17.		100-YARD RECEIVER AND 300-YARD PASSER	207/120 yards/432 yards, Mike Evans/Chris Godwin/Tom Brady @ Tampa Bay, 01/01/23
Anderson/Teddy Bridgewater @ Tampa Bay, 09/20/20 100/2		100-YARD RUSHER AND 100-YARD RECEIVER	137 yards/126 yards, Dalvin Cook/Adam Thielen vs. Minnesota, 10/17/21
Olsen/Kelvin Benjamin vs. San Francisco, 09/18/16 118 yards/317 yards/152 yards, D'Onta Foreman/PJ Walker DJ Moore @ Atlanta, 10/30/22 DEFENSE Brüce/Az-Zahir Hákim vs. St. Louis, 12/05. Brüce/Az	Anderson/Teddy Bridgewater @ Tampa Bay,	TWO 100-YARD RECEIVERS/300-YARD PASSER	207/120 yards/432 yards, Mike Evans/Chris Godwin/Tom Brady @ Tampa Bay, 01/01/23
Walker Cous DJ Moore @ Atlanta, 10/30/22 RECEIVER Adam Thielen vs. Minnesota, 10/17. DEFENSE		100-YARD RUSHER/TWO 100-YARD RECEIVERS	118 yards/111/122 yards, Marshall Faulk/Isaac Bruce/Az-Zahir Hakim vs. St. Louis, 12/05/99
	Walker		137 yards/373 yards/126 yards, Dalvin Cook/Kirk Cousins Adam Thielen vs. Minnesota, 10/17/21
0.00		DEFENSE	
Carolina 20, Detroit 0 vs. Detroit, 11/22/20 SHUTOUT Atlanta 41, Carolina 0 vs. Atlanta , 11/24.	Carolina 20, Detroit 0 vs. Detroit, 11/22/20	SHUTOUT	Atlanta 41, Carolina 0 vs. Atlanta, 11/24/02

30 yards, Donte Jackson: (2:08) (No Huddle, Shotgun) 9- M.Stafford pass short left intended for 10-C.Kupp INTERCEPTED by 26-D.Jackson at LA 30.26-D.Jackson for 30 yards, TOUCHDOWN. @ L.A. Rams, 10/16/22	INTERCEPTED PASS RETURNED FOR A TOUCHDOWN	28 yards, Lorenzo Carter: (:51) (Shotgun) 11-P.Walker pass short middle intended for 33-D.Foreman INTERCEPTED by 9- L.Carter at CAR 28. 9-L.Carter for 28 yards, T0UCHD0WN, @ Altanta, 10/30/22
44 yards, Marquis Haynes Sr.: (5:44) 41-A.Kamara right tackle to NO 43 for -2 yards (49-F.Luvu), FUMBLES (49-F.Luvu), touched at NO 42, RECOVERED by CAR-98-M.Haynes at NO 44, 98-M.Haynes for 44 yards, TOUCHDOWN, Penalty on NO-81-N Yannett, Offensive Holding, declined. vs. New Orleans, 09/25/22	FUMBLE RETURNED FOR A TOUCHDOWN	75 yards, Eddie Jackson: (9:15) (Shotgun) 1-C.Newton FUMBLES (Aborted) at CHI 27, RECOVERED by CHI-39-E.Jackson at CHI 25, 39-E.Jackson for 75 yards, TOUCHDOWN. @ Chicago, 10/22/17
(2:35) (Shotgun) 1-J.Hurts FUMBLES (Aborted) at PHI 11, ball out of bounds in End Zone, SAFETY. vs. Philadelphia, 10/10/21	SAFETY SCORED	(14:56) (Shotgun) 14-S.Darnold pass incomplete short middle [99-L.Williams]. PENALTY on CAR-14-S.Darnold, Intentional Grounding, 3 yards, enforced in End Zone, SAFETY. @ N.Y. Giants, 10/24/21
* Never Has Happened *	SIX+ SACK GAME	* Never Has Happened *
* Never Has Happened *	FIVE SACK GAME	* Never Has Happened *
4.0 sk, Greg Hardy @ Atlanta, 12/29/13	FOUR SACK GAME	4.5 sk, Mario Williams @ Buffalo, 09/15/13
3.0 sk, Mario Addison @ Arizona, 09/22/19	THREE SACK GAME	3.5 sk, Cameron Jordan @ New Orleans, 01/02/22
2.0 sk, Brian Burns vs. Detroit, 12/24/22	TWO SACK GAME	2.0 sk, Myles Garrett vs. Cleveland, 09/11/22
* Never Has Happened *	FOUR INTERCEPTIONS	* Never Has Happened *
3 ints, Deon Grant @ Minnesota, 09/22/02	THREE INTERCEPTIONS	3 ints, Andrew Adams @ Tampa Bay, 12/02/18
2 ints, James Bradberry @ Tampa Bay, 10/13/19	TWO INTERCEPTIONS	2 ints, J.C. Jackson vs. New England, 11/07/21
Dan Morgan: (9, 11)/Ricky Manning: (30, 16) vs. St. Louis, 12/12/04	TWO INTERCEPTIONS BY TEAMMATES	Darrelle Revis: (67, 0)/Kerry Rhodes: (11, 6) @ N.Y. Jets, 11/29/09
2 fr, Jeremy Chinn @ Minnesota, 11/29/20	TWO OPPONENT FUMBLE RECOVERIES	2 fr, Lavonte David vs. Tampa Bay, 01/03/16
21 yards, Pittsburgh 24, Carolina 16 vs. Pittsburgh, 12/18/22	LESS THAN 25 RUSHING YARDS	24 yards, Carolina 30, Arizona 20 vs. Arizona, 10/30/16
21 yards, Pittsburgh 24, Carolina 16 vs. Pittsburgh, 12/18/22	LESS THAN 50 RUSHING YARDS	45 yards, Carolina 37, Detroit 23 vs. Detroit, 12/24/22
67 yards, Tampa Bay 30, Carolina 24 @ Tampa Bay, 01/01/23	LESS THAN 100 RUSHING YARDS	74 yards, Tampa Bay 30, Carolina 24 @ Tampa Bay, 01/01/23
45 yards, Pittsburgh 27, Carolina 3 @ Pittsburgh, 12/23/10	LESS THAN 50 NET PASSING YARDS	46 yards, Carolina 10, San Francisco 9 @ San Francisco, 11/10/13
90 yards, New Orleans 18, Carolina 10 @ New Orleans, 01/02/22	LESS THAN 100 NET PASSING YARDS	80 yards, Carolina 26, New Orleans 7 vs. New Orleans, 09/19/21
125 yards, Carolina 23, Denver 10 vs. Denver, 11/27/22	LESS THAN 150 NET PASSING YARDS	105 yards, Carolina 30, Seattle 24 @ Seattle, 12/11/22
128 yards, Carolina 26, New Orleans 7 vs. New Orleans, 09/19/21	LESS THAN 150 YARDS NET OFFENSE	119 yards, Pittsburgh 27, Carolina 3 @ Pittsburgh, 12/23/10
169 yards, Carolina 34, Arizona 10 @ Arizona, 11/14/21	LESS THAN 200 YARDS NET OFFENSE	178 yards, New Orleans 18, Carolina 10 @ New Orleans, 01/02/22
287 yards, Carolina 30, Seattle 24 @ Seattle, 12/11/22	LESS THAN 300 YARDS NET OFFENSE	209 yards, Pittsburgh 24, Carolina 16 vs. Pittsburgh, 12/18/22
3 to, Carolina 22, New Orleans 14 vs. New Orleans, 09/25/22	FORCED THREE+ TURNOVERS	3 to, Tampa Bay 30, Carolina 24 @ Tampa Bay, 01/01/23
4 to, Tampa Bay 31, Carolina 17 @ Tampa Bay, 09/20/20	FORCED FOUR TURNOVERS	4 to, Carolina 20, Washington 13 @ Washington, 12/27/20
5 to, New Orleans 33, Carolina 7 vs. New Orleans, 01/03/21	FORCED FIVE+ TURNOVERS	7 to, Carolina 37, Tampa Bay 26 @ Tampa Bay, 10/13/19
	SPECIAL TEAMS	
103 yards, Damiere Byrd: 7-P.Murray kicks 68 yards from TB 35 to CAR -3. 18-D.Byrd for 103 yards, TOUCHDOWN. vs. Tampa Bay, 12/24/17	KICKOFF RETURNED FOR A TOUCHDOWN	99 yards, Andre Roberts: 9-G.Gano kicks 64 yards from CAR 35 to WAS 1. 12-A.Roberts for 99 yards, TOUCHDOWN. vs. Washington, 11/22/15
60 yards, Kaelin Clay: (10-09) 4-LEdwards punts 37 yards to CAR 40, Center-42-T.Hennessy. 12-K.Clay for 60 yards, TOUCHDOWN. @ N.Y. Jets, 11/26/17	PUNT RETURNED FOR A TOUCHDOWN	83 yards, Diontae Spencer. (10:39) 3-J.Charlton punts 56 yards to DEN 17, Center-44-J.Jansen. 11-D.Spencer for 83 yards, TOUCHDOWN. vs. Denver, 12/13/20
* Never Has Happened *	BLOCKED FIELD GOAL RETURNED FOR A TOUCHDOWN	* Never Has Happened *
4 yards, Kenny Robinson: Kenny Robinson: (6:56) 3-J.Berry punt is BLOCKED by 49-F.Luvu, Center-42-A.DePaola, RECOVERED by CAR-K.Robinson at MIN 4. K.Robinson for 4 yards, TOUCHDOWN. Minnesota, 10/17/21	BLOCKED PUNT RETURNED FOR A TOUCHDOWN	Duke Riley: (9:18) 10-LEdwards punt is BLOCKED by 45- D.Riley, Center-44-JJansen, RECOVERED by MIA-27-J.Coleman at CAR 2. 27-J.Coleman for 2 yards, TOUCHDOWN. @ Miami, 11/28/21

50 yards, Zane Gonzalez: (8:40) 5-Z.Gonzalez 50 yard field goal is BLOCKED (96-C.Granderson), Center-44-J.Jansen, Holder-3-J.Charlton, RECOVERED by NO-53-Z Baun at NO 29. 53-Z Baun to CAR 38 for 33 yards (70-B.Christensen). vs. New Orleans, 09/19/21	BLOCKED FIELD GOAL	26 yards, Ryan Succop: (3-43) 3-R.Succop 26 yard field goal is BLOCKED (97-Y.Gross-Matos), Center-97-Z.Triner, Holder-5-J.Camarda, RECOVERED by CAR-95-D.Brown at CAR 9.
Lachlan Edwards: (9:18) 10-LEdwards punt is BLOCKED by 45-D.Riley, Center-44-JJansen, RECOVERED by MIA-27-J.Coleman at CAR 2: 27-J.Coleman for 2 yards, TOUCHDOWN. @ Miami, 11/28/21	BLOCKED PUNT	Jordan Berry: (6:56) 3-J.Berry punt is BLOCKED by 49-F.Luvu, Center-42-A DePaola, RECOVERED by CAR-27-K.Robinson at MIN 4. 27-K.Robinson for 4 yards, TOUCHDOWN. vs. Minnesota, 10/17/21
Younghoe Koo [CJ Henderson blocked]: 7-Y.Koo extra point is Blocked (24-C.Henderson), Center-48-L.McCullough, Holder-13-B.Pinion. vs. Atlanta, 11/10/22	POINT AFTER TOUCHDOWN ATTEMPT BLOCKED	Joey Slye [Isaac Rochell blocked]: 4-J.Slye extra point is Blocked (98-LRochell), Center-44-J.Jansen, Holder-3-J.Charlton. DEFENSIVE TWO-POINT ATTEMPT. 24-N.Adderley recovered the blocked kick. ATTEMPT FAILS. @ L.A. Chargers, 09/27/20
52 yards, Eddy Piñeiro: (;23) 4-E.Pineiro 52 yard field goal is G00D, Center-44-J.Jansen, Holder-10-J.Hekker. VS. Pittsburgh, 12/18/22	MADE FIELD GOAL OF 50 YARDS OR LONGER	50 yards, Chris Boswell: (1:09) 9-C.Boswell 50 yard field goal is GOOD, Center-46-C.Kuntz, Holder-6-P.Harvin. VS. Pittsburgh, 12/18/22
63 yards, Graham Gano: (-06) 9-G.Gano 63 yard field goal is GOOD, Center-44-J.Jansen, Holder-5-M.Palardy. vs. N.Y. Giants, 10/07/18	60+ YARD FIELD GOAL	* Never Has Happened *
6 fg, John Kasay: (30, 50, 46, 25, 21, 21) @ New Orleans, $12/05/04$	SIX FIELD GOALS	* Never Has Happened *
5 fg, Joey Slye: (29, 24, 30, 22, 31) @ L.A. Chargers, $09/27/20$	FIVE FIELD GOALS	5 fg, Matt Bryant: (30, 42, 30, 56, 33) @ Atlanta, 12/31/17
4 fg, Eddy Piñeiro: (46, 49, 40, 37) vs. Atlanta, 11/10/22	FOUR FIELD GOALS	4 fg, Graham Gano: (36, 33, 52, 56) @ N.Y. Giants, 09/18/22
3 fg, Eddy Piñeiro: (37, 40, 36) vs. Detroit, 12/24/22	THREE FIELD GOALS	3 fg, Younghoe Koo: (30, 34, 41) @ Atlanta, 10/30/22
Eddy Piñeiro: 4-E.Pineiro extra point is No Good, Wide Right, Center-44-J.Jansen, Holder-10-J.Hekker. vs. Atlanta, 11/10/22	MISSED POINT AFTER TOUCHDOWN ATTEMPT	Ryan Succop: 3-R.Succop extra point is No Good, Wide Right, Center-97-Z.Triner, Holder-5-J.Camarda. @ Tampa Bay, 01/01/23
* Never Has Happened *	NO PUNTS	Tampa Bay 46, Carolina 23 vs. Tampa Bay, 11/15/20
11 punts, Todd Sauerbrun vs. Chicago, 12/22/02	PUNTED 10+ TIMES	11 punts, Shane Lechler @ Oakland, 11/09/08
63 yds, Johnny Hekker vs. Pittsburgh, 12/18/22	60-69 YARD PUNT	60 yds, Bradley Pinion @ Atlanta, 10/30/22
76 yds, Andy Lee @ Denver, 09/08/16	70+ YARD PUNT	79 yds, Tress Way vs. Washington, 12/01/19
* Never Has Happened *	80+ YARD PUNT	* Never Has Happened *
21 yards, Raheem Blackshear vs. Denver, 11/27/22	20 YARD PUNT RETURN	27 yards, Trent Taylor @ Cincinnati, 11/06/22
60t yards, Kaelin Clay @ N.Y. Jets, 11/26/17	50-69 YARD PUNT RETURN	59 yards, Tommylee Lewis @ New Orleans, 10/16/16
79t yards, Corey Brown vs. Chicago, 10/05/14	70-89 YARD PUNT RETURN	83t yards, Diontae Spencer vs. Denver, 12/13/20
* Never Has Happened *	90+ YARD PUNT RETURN	94t yards, Tramon Williams @ Green Bay, 11/18/07
66 yards, Raheem Blackshear @ Cincinnati, 11/06/22	50-69 YARD KICKOFF RETURN	50 yards, Godwin Igwebuike @ Seattle, 12/11/22
76 yards, Kealoha Pilares @ Indianapolis, 11/27/11	70-89 YARD KICKOFF RETURN	78 yards, Marcus Sherels vs. Minnesota, 10/30/11
98 yards, Trenton Cannon vs. Tampa Bay, 11/15/20	90+ YARD KICKOFF RETURN	99t yards, Andre Roberts vs. Washington, 11/22/15
Jermaine Carter Jr.: (Onside Kick formation) 5-M.Palardy kicks onside 13 yards from CAR 35 to CAR 48. RECOVERED by CAR-56-J.Carter. vs. Washington, 12/01/19	SUCCESSFUL ONSIDE KICK	P.J. Locke: (Onside Kick formation) 8-B.McManus kicks onside 8 yards from DEN 35 to DEN 43, impetus ends at DEN 44. RECOVERED by DEN-6-P.Locke. vs. Denver, 11/27/22
	TEAM/MISCELLANEOUS	
* Never Has Happened *	600 TOTAL YARDS OF OFFENSE	617 yards, New Orleans 617, Carolina 301 @ New Orleans, 01/01/12
570 yards, Carolina 570, Detroit 381 vs. Detroit, 12/24/22	500 TOTAL YARDS OF OFFENSE	571 yards, Minnesota 571, Carolina 306 vs. Minnesota, 10/17/21
400 yards, Tampa Bay 478, Carolina 400 @ Tampa Bay, 01/01/23	400 TOTAL YARDS OF OFFENSE	478 yards, Tampa Bay 478, Carolina 400 @ Tampa Bay, 01/01/23
ST: (12:16) J.McCown sacked at NYJ 36 for -9 yards (W.Horton). FUMBLES (W.Horton) I. Whorton), touched at NYJ 36, RECOVERED by CARP-L Kuechly at NYJ 34. L.Kuechly for 34 yards, TOUCHDOWN.DEF. (10:07) T.Moton reported in as eligible. C.Newton left end for I yard, TOUCHDOWN.DEF. (1:17) (Shotgum), J.Stewart right tackle for 2 yards, TOUCHDOWN.OFF. (10:09) L.Edwards punts 37 yards to CAR 40, Center-T.Hennessy. K.Clay for 60 yards, TOUCHDOWN. N.Y. Jets, 11/26/17	TOUCHDOWN ON OFFENSE, DEFENSE AND SPECIAL TEAMS	ST: (7.42) (Shotgun) L McCoy up the middle for 1 yard, TOUCHDOWN.ST: (11.37) (No Huddle, Shotgun) M.Sanchez pass short left to J.Matthews for 13 yards, TOUCHDOWN.ST: (11.50) (No Huddle, Shotgun) M.Sanchez pass short right to J.Matthews for 18 yards, TOUCHDOWN.ST: (11.31) D.Sproles left end for 8 yards, TOUCHDOWN.DFT: (21.51) (Shotgun) C.Mevotno pass short right intended for J.Avant INTERCEPTED by B.Fletcher at CAR 34. B.Fletcher for 34 yards, TOUCHDOWN.CFF: (3.46) B. Nortman punts 55 yards to PHI 35, Center-J.Jansen. D.Sproles for 65 yards, TOUCHDOWN. @ Philadelphia, 11/10/14

D'Onta Foreman: TWO-POINT CONVERSION ATTEMPT. 33- D.Foreman rushes right guard. ATTEMPT SUCCEEDS. @ Atlanta, 10/30/22	MADE TWO-POINT CONVERSION	Tom Brady: TWO-POINT CONVERSION ATTEMPT. 12-T.Brady pass to 14-C.Godwin is complete. ATTEMPT SUCCEEDS. @ Tampa Bay, 01/01/23
Christian McCaffrey: TWO-POINT CONVERSION ATTEMPT. 22-C.McCaffrey rushes right guard. ATTEMPT FAILS. vs. San Francisco, 10/09/22	FAILED TWO-POINT CONVERSION	Tom Brady: (Pass formation) TWO-POINT CONVERSION ATTEMPT. 12-T.Brady pass to 14-C.Godwin is incomplete. ATTEMPT FAILS. @ Tampa Bay, 01/01/23
Carolina 52, Cincinnati 31 vs. Cincinnati, 12/08/02	50 POINTS	San Francisco 51, Carolina 13 @ San Francisco, 10/27/19
Carolina 42, Tampa Bay 28 vs. Tampa Bay, 11/04/18	40 POINTS	Cincinnati 42, Carolina 21 @ Cincinnati, 11/06/22
Carolina 29, Indianapolis 26 vs. Indianapolis, 11/02/15	OVERTIME WIN	Atlanta 37, Carolina 34 @ Atlanta, 10/30/22
Atlanta 37, Carolina 34 @ Atlanta, 10/30/22	OVERTIME LOSS	Carolina 29, Indianapolis 26 vs. Indianapolis, 11/02/15
Cincinnati 37, Carolina 37 @ Cincinnati, 10/12/14	OVERTIME TIE	Cincinnati 37, Carolina 37 @ Cincinnati, 10/12/14
Cincinnati 37, Carolina 37 @ Cincinnati, 10/12/14	TIE GAME	Cincinnati 37, Carolina 37 @ Cincinnati, 10/12/14
* Never Has Happened *	SCORELESS GAME	* Never Has Happened *
Carolina 21, Atlanta 0 vs. Atlanta, 12/13/15	20 FIRST-QUARTER POINTS	Pittsburgh 21, Carolina 7 @ Pittsburgh, 11/08/18
Carolina 21, Tampa Bay 14 vs. Tampa Bay, 11/04/18	20 SECOND-QUARTER POINTS	Cincinnati 28, Carolina 0 @ Cincinnati, 11/06/22
Carolina 21, Miami 7 vs. Miami, 11/13/17	20 THIRD-QUARTER POINTS	Dallas 20, Carolina 0 @ Dallas, 10/03/21
Carolina 21, Atlanta 13 @ Atlanta, 10/30/22	20 FOURTH-QUARTER POINTS	Tampa Bay 20, Carolina 10 @ Tampa Bay, 01/01/23
35 (first half), Carolina 42, Tampa Bay 28 vs. Tampa Bay, 11/04/18	30 ONE-HALF POINTS	35 (first half), Cincinnati 42, Carolina 21 @ Cincinnati, 11/06/22
Baltimore 13, Carolina 3 @ Baltimore, 11/20/22	ZERO POINTS SCORED IN FIRST HALF	Carolina 21, Tampa Bay 3 vs. Tampa Bay, 10/23/22
21 (Q4), Atlanta 37, Carolina 34 @ Atlanta, 10/30/22	SCORED 20+ POINTS IN ONE QUARTER	20 (Q4), Tampa Bay 30, Carolina 24 @ Tampa Bay, 01/01/23
(6, 9, 9, 7 Points), New Orleans 34, Carolina 31 @ New Orleans, 11/24/19	SCORE TOUCHDOWN IN EACH QUARTER	(7, 10, 7, 13 Points), San Francisco 37, Carolina 15 vs. San Francisco, 10/09/22
Carolina 20, Detroit 0 vs. Detroit, 11/22/20	SHUTOUT AT HOME	Atlanta 41, Carolina 0 vs. Atlanta, 11/24/02
* Never Has Happened *	SHUTOUT ON THE ROAD	Atlanta 30, Carolina 0 @ Atlanta, 10/20/02
Carolina 29, Indianapolis 26 vs. Indianapolis, 11/02/15	OVERTIME WIN AT HOME	Minnesota 34, Carolina 28 vs. Minnesota, 10/17/21
Carolina 23, New Orleans 20 @ New Orleans, 10/26/03	OVERTIME WIN ON THE ROAD	Atlanta 37, Carolina 34 @ Atlanta, 10/30/22
10 pen, Carolina 37, Detroit 23 vs. Detroit, 12/24/22	10 PENALTIES	10 pen, Baltimore 13, Carolina 3 @ Baltimore, 11/20/22
* Never Has Happened *	NO PENALTIES	0 pen, Indianapolis 38, Carolina 6 @ Indianapolis, 12/22/19
0 to, Carolina 37, Detroit 23 vs. Detroit, 12/24/22	NO TURNOVERS	0 to, Pittsburgh 24, Carolina 16 vs. Pittsburgh, 12/18/22
3 td, Tampa Bay 30, Carolina 24 (11:44) S.Darnold pass deep right to T.Tremble for 17 yards, TOUCHDOWN. (7:57) (Shotgun) S.Darnold pass deep left to D.Moore for 24 yards, TOUCHDOWN. (14:56) (Shotgun) S.Darnold pass deep middle to S.Smith for 19 yards, TOUCHDOWN. @ Tampa Bay, 01/01/23	THREE TOTAL TOUCHDOWNS	3 td, Carolina 37, Detroit 23 (8:43) J.Goff pass short right to S.Zylstra for 3 yards, TOUCHDOWN. (3:16) (Shotgun) J.Goff pass short right to S.Zylstra for 7 yards, TOUCHDOWN. (3:50) (Shotgun) D.Skipper reported in as eligible. J.Goff pass short left to S.Zylstra for 1 yard, TOUCHDOWN. vs. Detroit, 12/24/22
4 td, Carolina 37, Detroit 23 (12:02) (Shotgun) R.Blackshear right end for 7 yards, TOUCHDOWN. (9:40) (Shotgun) S.Darnold left end for 3 yards, TOUCHDOWN. (2:12) D.Foreman up the middle for 4 yards, TOUCHDOWN. (9:19) (No Huddle, Shotgun) S.Darnold pass short left to D.Moore for 5 yards, TOUCHDOWN. vs. Detroit, 12/24/22	FOUR TOTAL TOUCHDOWNS	4 td, Tampa Bay 30, Carolina 24 (2:18) (No Huddle, Shotgun) T.Brady pass deep right to M.Evans for 63 yards, TOUCHDOWN. (13:58) (No Huddle, Shotgun) T.Brady pass deep right to M.Evans for 57 yards, TOUCHDOWN. (6:53) (No Huddle, Shotgun) T.Brady pass deep right to M.Evans for 30 yards, TOUCHDOWN. (2:00) L.Goedeke reported in as eligible. T.Brady up the middle for 1 yard, TOUCHDOWN. @ Tampa Bay, 01/01/23
Baltimore 13, Carolina 3 @ Baltimore, 11/20/22	GAME WITHOUT TOUCHDOWNS	Carolina 21, Tampa Bay 3 vs. Tampa Bay, 10/23/22
41:47 TOP, Carolina 10, Atlanta 3 @ Atlanta, 12/24/06	OVER 40:00 TIME OF POSSESSION (NON-OT)	40:08 TOP, Atlanta 30, Carolina 0 @ Atlanta, 10/20/02
vs. Detroit, 12/24/22	NO SACKS/NO INTERCEPTIONS ALLOWED	vs. Tampa Bay, 12/26/21
Carolina 34, Arizona 10 @ Arizona, 11/14/21	WON GAME BY 20+ POINTS	Cincinnati 42, Carolina 21 @ Cincinnati, 11/06/22
3 tds, D'Onta Foreman: (2-Rushing, 1-Rushing, 12-Rushing) @ Atlanta, 10/30/22	THREE TOUCHDOWNS BY A PLAYER	3 tds, Mike Evans: (63-Pass Reception, 57-Pass Reception, 30-Pass Reception) @ Tampa Bay, 01/01/23



4 tds, DeAngelo Williams: (13-Rushing, 5-Rushing, 1-Rushing, 30-Rushing) @ N.Y. Giants, 12/21/08

FOUR TOUCHDOWNS BY A PLAYER

4 tds, Tevin Coleman: (19-Rushing, 10-Pass Reception, 48-Rushing, 1-Rushing) @ San Francisco, 10/27/19

UPDATED PLAYER BIOS





HENRY ANDERSON'S NFL REGULAR SEASON DEFENSIVE STATISTICS

							TAC	KLES				I	NTERC	EPT	IONS	}		0. F	UMB				ST			MIS	C
DATE	TEAM	GF	GS	TK	S	Α	TFL	YDS	SK	YDS	QBH	NO	YDS	LG	TD	PD	FF	FR	TD	YDS	TK	S	A	FF	FR	S	A
2015	Colts	Ç	9	31	19	12	5	8	1.0	1.0	4	0	0	0	0	2	0	0	0	0	0	0	0	0	0	0	0
2016	Colts	11	2	12	9	3	0	0	0.0	0.0	5	0	0	0	0	2	0	1	0	0	0	0	0	0	0	0	0
2017	Colts	Ç	8	22	15	7	4	20	2.0	8.0	7	0	0	0	0	0	1	0	0	0	0	0	0	0	0	0	0
2018	Jets	16	3	35	22	13	7	58	7.0	59.5	16	0	0	0	0	4	0	0	0	0	0	0	0	0	0	0	0
2019	Jets	13	13	25	14	11	3	16	1.0	3.0	9	0	0	0	0	0	0	0	0	0	0	0	0	0	0	0	0
2020	Jets	16	8	42	19	23	4	6	0.5	4.5	3	0	0	0	0	0	0	0	0	0	0	0	0	0	0	0	0
2021	Patriots	1	. 0	3	3	0	0	0	0.0	0.0	0	0	0	0	0	0	0	0	0	0	0	0	0	0	0	0	0
2022	Panthers	10	0	17	9	8	3	4	0.0	0.0	1	0	0	0	0	0	0	0	0	0	0	0	0	0	0	0	0
NFL TO	TALS	88	43	187	110	77	26	112	11.5	76.0	45	0	0	0	0	8	1	1	0	0	0	0	0	0	0	0	0

				TACKLES INTERCEPTIONS O. FUMB										ST MISC														
DATE	OPPONENT	P/S	TK	S	Α	SK	YDS	TFL	YDS	QBH	NO	YDS	LG	TD	PD	FF	FR	TD	YDS	TK	S	Α	FF	FR	S	A	W/L	SCORE
09/11	Browns	Р	2	2	0	0.0	0.0	2	2	0	0	0	0	0	0	0	0	0	0	0	0	0	0	0	0	0	L	24-26
09/18	at Giants	P	3	2	1	0.0	0.0	0	0	1	0	0	0	0	0	0	0	0	0	0	0	0	0	0	0	0	L	16-19
09/25	Saints	P	2	1	1	0.0	0.0	0	0	0	0	0	0	0	0	0	0	0	0	0	0	0	0	0	0	0	W	22-14
10/02	Cardinals	P	0	0	0 0.0 0.0 0 0 0 0 0 0 0 0 0 0 0 0 0 0 0									L	16-26													
10/09	49ers	Р	2	0	2	0.0	0.0	0	0	0	0	0	0	0	0	0	0	0	0	0	0	0	0	0	0	0	L	15-37
10/16	at Rams	Р	3	1	2	0.0	0.0	0	0	0	0	0	0	0	0	0	0	0	0	0	0	0	0	0	0	0	L	10-24
10/23	Buccaneers											ON I	NAC	TIVE	LIS	T											W	21-3
10/30	at Falcons										NON	-F00T	BAL	L ILL	NES	S (N	FI)										L	34-37+
11/06	at Bengals										NON	-FOOT	BAL	L ILL	NES	S (N	FI)										L	21-42
11/10	Falcons										NON-	-F00T	BAL	L ILL	NES	S (N	FI)										W	25-15
11/20	at Ravens										NON	-F00T	BAL	L ILL	NES	S (N	FI)										L	3-13
11/27	Broncos										NON-	-F00T	BAL	L ILL	NES	S (N	FI)										W	23-10
12/11	at Seahawks										NON	-FOOT	BAL	L ILL	NES	S (N	FI)										W	30-24
12/18	Steelers	Р	1	0	1	0.0	0.0	0	0	0	0	0	0	0	0	0	0	0	0	0	0	0	0	0	0	0	L	16-24
12/24	Lions	Р	1	1	0	0.0	0.0	0	0	0	0	0	0	0	0	0	0	0	0	0	0	0	0	0	0	0	W	37-23
01/01	at Buccaneers	Р	3	2	1	0.0	0.0	1	2	0	0	0	0	0	0	0	0	0	0	0	0	0	0	0	0	0	L	24-30
2022 TO	TALS	9-0	17	9	8	0.0	0.0	3	4	1	0	0	0	0	0	0	0	0	0	0	0	0	0	0	0	0	6-10	

^{+ -} Overtime



AMARÉ BARNO'S NFL REGULAR SEASON DEFENSIVE STATISTICS

							T	ACKLE	S				NTERC	EPT	ONS			0. F	UMB				ST			MIS	C
DATE	TEAM	GP	GS	TK	S	Α	TFL	YDS	SK	YDS	QBH	NO	YDS	LG	TD	PD	FF	FR	TD	YDS	TK	S	A	FF	FR	S	Α
2022	Panthers	8	0	4	4	0	1	2	1.0	0.0	1	0	0	0	0	0	0	0	0	0	2	2	0	0	0	0	0
NFL TO	TALS	8	0	4	4	0	1	2	1.0	0.0	1	0	0	0	0	0	0	0	0	0	2	2	0	0	0	0	0

						ACKLES			IN	ITERCI	PΤ	ONS		(D. FU	MB				ST			MIS	C		
DATE	OPPONENT	P/S	TK	S	A SK	YDS T	L YDS	QBH	NO	YDS	LG	TD I	PD	FF	FR	TD '	YDS	TK	S	Α	FF	FR	S	A	W/L	SCORE
09/11	Browns									ON II	VAC	TIVE I	IST												L	24-26
09/18	at Giants									ON II	VAC	TIVE I	IST												L	16-19
09/25	Saints									ON II	VAC	TIVE I	IST												W	22-14
10/02	Cardinals									ON II	VAC	TIVE I	IST												L	16-26
10/09	49ers	Р	0	0 (0.0	0.0	0 (0	0	0	0	0	0	0	0	0	0	0	0	0	0	0	0	0	L	15-37
10/16	at Rams									ON II	VAC	TIVE I	IST												L	10-24
10/23	Buccaneers	Р	0	0 (0.0	0.0	0 (0	0	0	0	0	0	0	0	0	0	0	0	0	0	0	0	0	W	21-3
10/30	at Falcons	Р	0	0 (0.0	0.0	0 (0	0	0	0	0	0	0	0	0	0	2	2	0	0	0	0	0	L	34-37+
11/06	at Bengals	Р	3	3 (0 1.0	0.0	0 (1	0	0	0	0	0	0	0	0	0	0	0	0	0	0	0	0	L	21-42
11/10	Falcons	Р	0	0 (0.0	0.0	0 0	0	0	0	0	0	0	0	0	0	0	0	0	0	0	0	0	0	W	25-15
11/20	at Ravens	Р	1	1 (0.0	0.0	1 2	. 0	0	0	0	0	0	0	0	0	0	0	0	0	0	0	0	0	L	3-13
11/27	Broncos	Р	0	0 (0.0	0.0	0 (0	0	0	0	0	0	0	0	0	0	0	0	0	0	0	0	0	W	23-10
12/11	at Seahawks	Р	0	0 (0.0	0.0	0 (0	0	0	0	0	0	0	0	0	0	0	0	0	0	0	0	0	W	30-24
12/18	Steelers									ON II	VAC	TIVE I	IST												L	16-24
12/24	Lions									ON II	VAC	TIVE I	IST												W	37-23
01/01	at Buccaneers									ON II	VAC	TIVE I	IST												L	24-30
2022 TO	TALS	8-0	4	4 (0 1.0	0.0	1 2	1	0	0	0	0	0	0	0	0	0	2	2	0	0	0	0	0	6-10	

^{+ -} Overtime







EXPERIENCE (YEARS)

NFL

R

PANTHERS

BIRTHDATE

ACQUIRED FA-22

RAHEEM BLACKSHEAR'S NFL REGULAR SEASON RUSHING/RECEIVING STATISTICS

					RU	SHING				REC	EIVING		
DATE	TEAM	GP	GS	NO.	YDS.	AVG.	LG	TD	NO.	YDS.	AVG.	LG	TD
2022	Panthers	12	1	22	76	3.5	16	3	10	93	9.3	27	0
NFL TO	TALS	12	1	22	76	3.5	16	3	10	93	9.3	27	0

RAHEEM BLACKSHEAR'S NFL REGULAR SEASON RETURN STATISTICS

			KICKO	FF RETURNS					PUNT RE	TURNS		
DATE	TEAM	RET.	YDS.	AVG.	LG	TD	NO.	FC	YDS.	AVG.	LG	TD
2022	Panthers	18	495	27.5	66	0	6	0	55	9.2	21	0
NFL TO	TALS	18	495	27.5	66	0	6	0	55	9.2	21	0

				RU:	SHING				REC	EIVING				
DATE	OPPONENT	P/S	NO.	YDS.	AVG.	LG	TD	NO.	YDS.	AVG.	LG	TD	W/L	SCORE
09/11	Browns					N	OT ON RO	STER					L	24-26
09/18	at Giants					N	OT ON RO	STER					L	16-19
09/25	Saints					10	INACTIVE	LIST					W	22-14
10/02	Cardinals					10	I INACTIVE	LIST					L	16-26
10/09	49ers	Р	0	0	0.0	0	0	0	0	0.0	0	0	L	15-37
10/16	at Rams	P	0	0	0.0	0	0	0	0	0.0	0	0	L	10-24
10/23	Buccaneers	S	2	-5	-2.5	-1	0	0	0	0.0	0	0	W	21-3
10/30	at Falcons	Р	2	1	0.5	3	0	0	0	0.0	0	0	L	34-37+
11/06	at Bengals	Р	5	13	2.6	5	1	4	40	10.0	27	0	L	21-42
11/10	Falcons	Р	6	32	5.3	12	0	0	0	0.0	0	0	W	25-15
11/20	at Ravens	Р	0	0	0.0	0	0	2	14	7.0	10	0	L	3-13
11/27	Broncos	Р	0	0	0.0	0	0	1	11	11.0	11	0	W	23-10
12/11	at Seahawks	Р	4	32	8.0	16	1	1	17	17.0	17	0	W	30-24
12/18	Steelers	P	0	0	0.0	0	0	0	0	0.0	0	0	L	16-24
12/24	Lions	Р	3	3	1.0	7t	1	1	12	12.0	12	0	W	37-23
01/01	at Buccaneers	Р	0	0	0.0	0	0	1	-1	-1.0	-1	0	L	24-30
2022 TO	ITALS	12-1	22	76	3.5	16	3	10	93	9.3	27	0	6-10	

^{+ -} Overtime



56

C/G

EXPERIENCE (YEARS)

NFL PANTHERS

11.24.94

UFA-22 BAL

BRADLEY BOZEMAN'S NFL REGULAR SEASON STATISTICS

DATE	TEAM	GP	GS
2018	Ravens	14	1
2019	Ravens	16	16
2020	Ravens	16	16
2021	Ravens	16	16
2022	Panthers	16	10
NFL TO	ALS	78	59

DATE	OPPONENT	P/S	W/L	SCORE
09/11	Browns	Р	L	24-26
09/18	at Giants	Р	L	16-19
09/25	Saints	Р	W	22-14
10/02	Cardinals	Р	L	16-26
10/09	49ers	Р	L	15-37
10/16	at Rams	Р	L	10-24
10/23	Buccaneers	S	W	21-3
10/30	at Falcons	S	L	34-37+
11/06	at Bengals	S	L	21-42
11/10	Falcons	S	W	25-15
11/20	at Ravens	S	L	3-13
11/27	Broncos	S	W	23-10
12/11	at Seahawks	S	W	30-24
12/18	Steelers	S	L	16-24
12/24	Lions	S	W	37-23
01/01	at Buccaneers	S	L	24-30
2022 TO	ITALS	16-10	6-10	
+ - Overti	ime			



DEONTE BROWN'S NFL REGULAR SEASON STATISTICS

DATE	TEAM	GP	G	S
2021	Panthers	3		0
2022	Panthers	0		0
NFL TO	TALS	3		0

DATE	OPPONENT	P/S		W/L	SCORE
09/11	Browns		PRACTICE SQUAD	L	24-26
09/18	at Giants		PRACTICE SQUAD	L	16-19
09/25	Saints		PRACTICE SQUAD	W	22-14
10/02	Cardinals		PRACTICE SQUAD	L	16-26
10/09	49ers		PRACTICE SQUAD	L	15-37
10/16	at Rams		PRACTICE SQUAD	L	10-24
10/23	Buccaneers		PRACTICE SQUAD	W	21-3
10/30	at Falcons		PRACTICE SQUAD	L	34-37+
11/06	at Bengals		PRACTICE SQUAD	L	21-42
11/10	Falcons		PRACTICE SQUAD	W	25-15
11/20	at Ravens		PRACTICE SQUAD	L	3-13
11/27	Broncos		PRACTICE SQUAD	W	23-10
12/11	at Seahawks		PRACTICE SQUAD	W	30-24
12/18	Steelers		PRACTICE SQUAD	L	16-24
12/24	Lions		PRACTICE SQUAD	W	37-23
01/01	at Buccaneers		PRACTICE SQUAD	L	24-30
2022 TO	TALS ()-0		6-10	
+ - Overt	ime		'		



DERRICK BROWN'S NFL REGULAR SEASON DEFENSIVE STATISTICS

			TACKLES GP GS TK S A TFL YDS SK YDS									NTERC	EPT	ONS			0. F	UMB				ST			MIS	C	
DATE	TEAM	GP	GS	TK	S	Α	TFL	YDS	SK	YDS	QBH	NO	YDS	LG	TD	PD	FF	FR	TD	YDS	ΤK	S	Α	FF	FR	S	Α
2020	Panthers	16	15	34	21	13	8	41	2.0	15.0	12	0	0	0	0	4	0	0	0	0	0	0	0	0	0	0	0
2021	Panthers	16	14	41	27	14	8	35	3.0	28.0	9	0	0	0	0	4	0	0	0	0	0	0	0	0	0	0	0
2022	Panthers	16	16	60	29	31	5	5	1.0	2.5	10	1	0	0	0	7	0	0	0	0	0	0	0	0	0	0	0
NFL TO	TALS	48	45	135	77	58	21	81	6.0	45.5	31	1	0	0	0	15	0	0	0	0	0	0	0	0	0	0	0

						TA	CKLES	;			IN	TERCI	PΤ	IONS		(). Fl	JMB				ST			MIS	C		
DATE	OPPONENT	P/S	TK	S	A	SK	YDS	TFL '	YDS	QBH	NO	YDS	LG	TD	PD	FF	FR	TD	YDS	TK	S	A	FF	FR	S	A	W/L	SCORE
09/11	Browns	S	5	1	4	0.0	0.0	0	0	0	0	0	0	0	0	0	0	0	0	0	0	0	0	0	0	0	L	24-26
09/18	at Giants	S	4	1	3	0.0	0.0	0	0	1	0	0	0	0	1	0	0	0	0	0	0	0	0	0	0	0	L	16-19
09/25	Saints	S	2	2	0	0.0	0.0	0	0	0	1	0	0	0	2	0	0	0	0	0	0	0	0	0	0	0	W	22-14
10/02	Cardinals	S	1	1	0	0.0	0.0	0	0	0	0	0	0	0	1	0	0	0	0	0	0	0	0	0	0	0	L	16-26
10/09	49ers	S	5	3	2	0.0	0.0	1	0	0	0	0	0	0	2	0	0	0	0	0	0	0	0	0	0	0	L	15-37
10/16	at Rams	S	7	3	4	0.5	2.0	0	0	2	0	0	0	0	0	0	0	0	0	0	0	0	0	0	0	0	L	10-24
10/23	Buccaneers	S	4	3	1	0.0	0.0	0	0	1	0	0	0	0	0	0	0	0	0	0	0	0	0	0	0	0	W	21-3
10/30	at Falcons	S	12	5	7	0.5	0.5	1	1	1	0	0	0	0	0	0	0	0	0	0	0	0	0	0	0	0	L	34-37+
11/06	at Bengals	S	2	0	2	0.0	0.0	0	0	0	0	0	0	0	0	0	0	0	0	0	0	0	0	0	0	0	L	21-42
11/10	Falcons	S	6	2	4	0.0	0.0	2	3	0	0	0	0	0	0	0	0	0	0	0	0	0	0	0	0	0	W	25-15
11/20	at Ravens	S	1	1	0	0.0	0.0	1	1	0	0	0	0	0	0	0	0	0	0	0	0	0	0	0	0	0	L	3-13
11/27	Broncos	S	1	1	0	0.0	0.0	0	0	1	0	0	0	0	0	0	0	0	0	0	0	0	0	0	0	0	W	23-10
12/11	at Seahawks	S	1	1	0	0.0	0.0	0	0	0	0	0	0	0	0	0	0	0	0	0	0	0	0	0	0	0	W	30-24
12/18	Steelers	S	5	3	2	0.0	0.0	0	0	1	0	0	0	0	0	0	0	0	0	0	0	0	0	0	0	0	L	16-24
12/24	Lions	S	1	0	1	0.0	0.0	0	0	1	0	0	0	0	1	0	0	0	0	0	0	0	0	0	0	0	W	37-23
01/01	at Buccaneers	S	3	2	1	0.0	0.0	0	0	2	0	0	0	0	0	0	0	0	0	0	0	0	0	0	0	0	L	24-30
2022 TO		16-16	60	29	31	1.0	2.5	5	5	10	1	0	0	0	7	0	0	0	0	0	0	0	0	0	0	0	6-10	

^{+ -} Overtime



SPENCER BROWN'S NFL REGULAR SEASON RUSHING/RECEIVING STATISTICS

					RU	SHING				REC	EIVING		
DATE	TEAM	GP	GS	NO.	YDS.	AVG.	LG	TD	NO.	YDS.	AVG.	LG	TD
2021	Panthers	1	0	0	0	0.0	0	0	0	0	0.0	0	0
2022	Panthers	2	0	9	43	4.8	7	0	2	10	5.0	9	0
NFL TO	TALS	3	0	9	43	4.8	7	0	2	10	5.0	9	0

SPENCER BROWN'S NFL REGULAR SEASON RETURN STATISTICS

			KICKOFF	RETURNS					PUNT RETUR	RNS		
DATE	TEAM	RET.	YDS.	AVG.	LG	TD	NO.	FC	YDS.	AVG.	LG	TD
2021	Panthers	0	0	0.0	0	0	0	0	0	0.0	0	0
2022	Panthers	0	0	0.0	0	0	0	0	0	0.0	0	0
NFL TO	TALS	0	0	0.0	0	0	0	0	0	0.0	0	0

				RUS	SHING				RECE	IVING				
DATE	OPPONENT	P/S	NO.	YDS.	AVG.	LG	TD	NO.	YDS.	AVG.	LG	TD	W/L	SCORE
09/11	Browns					NO	T ON ANY 1	EAM					L	24-26
09/18	at Giants					NO	T ON ANY 1	EAM					L	16-19
09/25	Saints					NO	T ON ANY 1	EAM					W	22-14
10/02	Cardinals					NO	T ON ANY 1	EAM					L	16-26
10/09	49ers					NO	T ON ANY 1	EAM					L	15-37
10/16	at Rams					NO	T ON ANY 1	EAM					L	10-24
10/23	Buccaneers					PR	ACTICE SQ	UAD					W	21-3
10/30	at Falcons					PR	ACTICE SQ	UAD					L	34-37+
11/06	at Bengals					PR	ACTICE SQ	UAD					L	21-42
11/10	Falcons					PR	ACTICE SQ	UAD					W	25-15
11/20	at Ravens					PR	ACTICE SQ	UAD					L	3-13
11/27	Broncos					PR	ACTICE SQ	UAD					W	23-10
12/11	at Seahawks					PR	ACTICE SQ	UAD					W	30-24
12/18	Steelers					PR	ACTICE SQ	UAD					L	16-24
12/24	Lions					PR	ACTICE SQ	UAD					W	37-23
01/01	at Buccaneers					PR	ACTICE SQ	UAD					L	24-30
2022 TO	ITALS	0-0	0	0	0.0	0	0	0	0	0.0	0	0	6-10	

^{+ -} Overtime



BRIAN BURNS' NFL REGULAR SEASON DEFENSIVE STATISTICS

							TA	CKLES					NTERO	EPT	ONS			0. F	UMB				ST		
DATE	TEAM	GP	GS	TK	S	A	TFL	YDS	SK	YDS	QBH	NO	YDS	LG	TD	PD	FF	FR	TD	YDS	TK	S	Α	FF	FR
2019	Panthers	16	5	23	17	6	5	28	7.5	34.0	16	0	0	0	0	0	1	1	1	56	2	2	0	0	0
2020	Panthers	15	14	58	35	23	8	51	9.0	78.0	21	0	0	0	0	4	3	0	0	0	0	0	0	0	0
2021	Panthers	17	16	51	31	20	13	61	9.0	78.0	18	0	0	0	0	4	2	0	0	0	0	0	0	0	0
2022	Panthers	16	16	63	35	28	17	98	12.5	83.0	22	0	0	0	0	3	1	0	0	0	0	0	0	0	0
NFL TO	TALS	64	51	195	118	77	43	238	38.0	273.0	77	0	0	0	0	11	7	1	1	56	2	2	0	0	0

						TA	CKLES				INT	TERC	EPT	IONS	3		O. Fl	JMB				Τ			MIS	C		
DATE	OPPONENT	P/S	TK	S	Α	SK	YDS	TFL	YDS	QBH	NO	YDS	LG	TD	PD	FF	FR	TD	YDS	TK	S	A F	F	FR	S	A	W/L	SCORE
09/11	Browns	S	8	5	3	0.0	0.0	0	0	0	0	0	0	0	0	0	0	0	0	0	0	0	0	0	0	0	L	24-26
09/18	at Giants	S	4	4	0	2.0	9.0	2	9	4	0	0	0	0	0	0	0	0	0	0	0	0	0	0	0	0	L	16-19
09/25	Saints	S	0	0	0	0.0	0.0	0	0	1	0	0	0	0	0	0	0	0	0	0	0	0	0	0	0	0	W	22-14
10/02	Cardinals	S	7	4	3	1.0	1.0	3	7	0	0	0	0	0	0	0	0	0	0	0	0	0	0	0	0	0	L	16-26
10/09	49ers	S	2	1	1	1.0	6.0	1	6	1	0	0	0	0	1	0	0	0	0	0	0	0	0	0	0	0	L	15-37
10/16	at Rams	S	3	1	2	0.0	0.0	0	0	0	0	0	0	0	0	0	0	0	0	0	0	0	0	0	0	0	L	10-24
10/23	Buccaneers	S	5	3	2	1.0	14.0	2	20	1	0	0	0	0	0	0	0	0	0	0	0	0	0	0	0	0	W	21-3
10/30	at Falcons	S	7	3	4	0.0	0.0	0	0	2	0	0	0	0	0	0	0	0	0	0	0	0	0	0	0	0	L	34-37+
11/06	at Bengals	S	2	1	1	1.0	5.0	1	5	1	0	0	0	0	0	0	0	0	0	0	0	0	0	0	0	0	L	21-42
11/10	Falcons	S	7	2	5	1.0	8.0	1	8	3	0	0	0	0	0	0	0	0	0	0	0 (0	0	0	0	0	W	25-15
11/20	at Ravens	S	5	2	3	1.0	7.0	2	10	1	0	0	0	0	0	0	0	0	0	0	0	0	0	0	0	0	L	3-13
11/27	Broncos	S	3	2	1	2.0	11.0	1	11	3	0	0	0	0	1	1	0	0	0	0	0	0	0	0	0	0	W	23-10
12/11	at Seahawks	S	2	0	2	0.5	3.0	0	0	1	0	0	0	0	0	0	0	0	0	0	0	0	0	0	0	0	W	30-24
12/18	Steelers	S	3	3	0	0.0	0.0	1	3	0	0	0	0	0	0	0	0	0	0	0	0	0	0	0	0	0	L	16-24
12/24	Lions	S	2	2	0	2.0	19.0	2	19	3	0	0	0	0	1	0	0	0	0	0	0	0	0	0	0	0	W	37-23
01/01	at Buccaneers	S	3	2	1	0.0	0.0	1	0	1	0	0	0	0	0	0	0	0	0	0	0	0	0	0	0	0	L	24-30
2022 TO	ITALS	16-16	63	35	28	12.5	83.0	17	98	22	0	0	0	0	3	1	0	0	0	0	0	0	0	0	0	0	6-10	

^{+ -} Overtime





EXPERIENCE (YEARS)

NFL

PANTHERS 3

BIRTHDATE 8.4.93

ACQUIRED **NEY-SO CTE**

JUSTON BURRIS' NFL REGULAR SEASON DEFENSIVE STATISTICS

							TAC	KLES					NTERC	EPTI	ONS			O. Fl	JMB				ST		
DATE	TEAM	GP	GS	TK	S	Α	TFL	YDS	SK	YDS	QBH	NO	YDS	LG	TD	PD	FF	FR	TD	YDS	TK	S	Α	FF	FR
2016	Jets	16	1	10	9	1	0	0	0.0	0.0	0	1	0	0	0	5	0	0	0	0	6	4	2	0	0
2017	Jets	14	1	18	18	0	1	4	0.0	0.0	0	1	48	48	0	2	1	1	0	0	3	1	2	0	0
2018	Jets	4	0	0	0	0	0	0	0.0	0.0	0	0	0	0	0	0	0	0	0	0	0	0	0	0	0
2018	Browns	4	0	0	0	0	0	0	0.0	0.0	0	0	0	0	0	0	0	0	0	0	2	2	0	0	0
2018	TOTAL	8	0	0	0	0	0	0	0.0	0.0	0	0	0	0	0	0	0	0	0	0	2	2	0	0	0
2019	Raiders	0	0	0	0	0	0	0	0.0	0.0	0	0	0	0	0	0	0	0	0	0	0	0	0	0	0
2019	Browns	14	9	30	24	6	2	1	1.0	14.0	2	2	42	27	0	7	1	0	0	0	2	2	0	0	0
2019	TOTAL	14	9	30	24	6	2	1	1.0	14.0	2	2	42	27	0	7	1	0	0	0	2	2	0	0	0
2020	Panthers	13	12	53	34	19	3	4	0.0	0.0	1	1	0	0	0	4	0	0	0	0	0	0	0	0	0
2021	Panthers	10	8	23	17	6	1	3	0.0	0.0	0	1	17	17	0	1	0	0	0	0	0	0	0	0	0
2022	Panthers	5	3	20	12	8	0	0	0.0	0.0	0	0	0	0	0	1	0	0	0	0	0	0	0	0	0
NFL TO	ALS	80	34	154	114	40	7	12	1.0	14.0	3	6	107	48	0	20	2	1	0	0	13	9	4	0	0

CRAHTHAY CONTENTATE MOZARS-RAINERS (PANTHERS)

	4111112 21				_		•																			_		
						T/	CKLES	S			I	NTERC	EPT	IONS			0. Fl	JMB				ST			MIS	C		
DATE	OPPONENT	P/S	TK	\$	S A	SK	YDS	TFL	YDS	QBH	NO	YDS	LG	TD	PD	FF	FR	TD	YDS	TK	S	Α	FF	FR	S	Α	W/L	SCORE
09/11	Browns											PRAC	TIC	E SQ	UAD												L	24-26
09/18	at Giants											PRAC	TIC	E SQ	UAD												L	16-19
09/25	Saints											PRAC	TIC	E SQ	UAD												W	22-14
10/02	Cardinals											PRAC	TIC	E SQ	UAD												L	16-26
10/09	49ers	S	8	6	3 2	0.0	0.0	0	0	0	0	0	0	0	1	0	0	0	0	0	0	0	0	0	0	0	L	15-37
10/16	at Rams	S	4	2	2 2	0.0	0.0	0	0	0	0	0	0	0	0	0	0	0	0	0	0	0	0	0	0	0	L	10-24
10/23	Buccaneers	P	3	(3	0.0	0.0	0	0	0	0	0	0	0	0	0	0	0	0	0	0	0	0	0	0	0	W	21-3
10/30	at Falcons	S	3	2	2 1	0.0	0.0	0	0	0	0	0	0	0	0	0	0	0	0	0	0	0	0	0	0	0	L	34-37+
11/06	at Bengals											ON IN	IACT	IVE	LIST												L	21-42
11/10	Falcons											II	NAC	TIVE													W	25-15
11/20	at Ravens											ON IN	IACT	IVE	LIST												L	3-13
11/27	Broncos											ON IN	IACT	IVE	LIST												W	23-10
12/11	at Seahawks	P	2	2	2 0	0.0	0.0	0	0	0	0	0	0	0	0	0	0	0	0	0	0	0	0	0	0	0	W	30-24
12/18	Steelers											ON IN	IACT	IVE	LIST												L	16-24
12/24	Lions										DID I	NOT PI	AY	(NON	I-INJ	IURY	()										W	37-23
01/01	at Buccaneer	S										ON IN	IACT	IVE	LIST												L	24-30
2022 TO	ITALS	5-3	20	12	2 8	0.0	0.0	0	0	0	0	0	0	0	1	0	0	0	0	0	0	0	0	0	0	0	6-10	

^{+ -} Overtime



T.J. CARRIE'S NFL REGULAR SEASON DEFENSIVE STATISTICS

							TAC	KLES				I	NTERO	CEPTI	ONS			0. F	UMB				ST			MIS	C
DATE	TEAM	GP	GS	TK	S	Α	TFL	YDS	SK	YDS	QBH	NO	YDS	LG	TD	PD	FF	FR	TD	YDS	TK	S	A	FF	FR	S	Α
2014	Raiders	13	4	44	37	7	2	2	0.0	0.0	1	1	28	28	0	9	1	1	0	0	0	0	0	0	1	0	0
2015	Raiders	15	14	52	42	10	0	0	0.0	0.0	0	1	2	2	0	9	1	0	0	0	0	0	0	0	0	0	0
2016	Raiders	16	3	22	19	3	0	0	0.0	0.0	0	1	14	14	0	4	0	1	0	0	3	3	0	1	0	0	0
2017	Raiders	16	16	84	70	14	3	2	0.0	0.0	1	0	0	0	0	9	0	2	0	0	0	0	0	0	0	0	0
2018	Browns	16	8	73	57	16	3	14	1.0	9.0	1	1	0	0	0	8	2	1	0	0	1	1	0	0	0	0	0
2019	Browns	16	6	52	40	12	4	14	1.0	3.0	2	1	0	0	0	4	1	1	0	4	0	0	0	0	0	0	0
2020	Colts	15	2	27	21	6	1	2	0.0	0.0	0	2	47	47t	1	8	0	1	0	25	5	4	1	0	0	0	0
2021	Colts	11	1	21	20	1	0	0	0.0	0.0	0	0	0	0	0	1	0	0	0	14	2	1	1	0	1	0	0
2022	Ravens	1	0	0	0	0	0	0	0.0	0.0	0	0	0	0	0	0	0	0	0	0	0	0	0	0	0	0	0
2022	Vikings	0	0	0	0	0	0	0	0.0	0.0	0	0	0	0	0	0	0	0	0	0	0	0	0	0	0	0	0
2022	TOTAL	1	0	0	0	0	0	0	0.0	0.0	0	0	0	0	0	0	0	0	0	0	0	0	0	0	0	0	0
NFL TO1	TALS	119	54	375	306	69	13	34	2.0	12.0	5	7	91	47T	1	52	5	7	0	43	11	9	2	1	2	0	0

2022 GAME-BY-GAME REGULAR-SEASON STATISTICS (RAVENS/VIKINGS)

	ditime bi	OHINE ILE	0				•		•••	•			,				•											
						TACK	LES				IN	TERO	EPT	IONS			0. F	UME	3			ST			MIS	SC		
DATE	OPPONENT	P/S	TK	S	A S	K YD:	TFI	YDS	QB	3H	NO	YDS	LG	TD	PD	FF	FR	TD	YDS	T	S	A	FF	FR	S	A	W/L	SCORE
09/18	Dolphins											PR/	CTIC	CE SC	UAI)											L	38-42
09/25	at Patriots											PR/	CTIC	CE SC	UAI)											W	37-26
										V	Vent	from	Rav	ens	to V	ikin	gs.											
11/13	at Bills											D	ID N	OT PL	ΑY												W	33-30+
										V	Vent	from	Vik	ings	to R	ave	ns.											
11/20	Panthers											PR/	CTIC	CE SC	UAI)											W	13-3
2022 TO	ITALS		0	0	0 0	0 0.0) () 0		0	0	0	0	0	0	0	0	0	0	(0	0	0	0	0	0	3-1	

^{+ -} Overtime





34

S

CAMDEN, N

NFL PANTHERS

5 3

4.27.96

FA-20

SEAN CHANDLER'S NFL REGULAR SEASON DEFENSIVE STATISTICS

							TAC	CKLES				I.	NTERC	EPT	ONS			0. F	UMB				ST			MIS	C
DATE	TEAM	GP	GS	TK	S	A	TFL	YDS	SK	YDS	QBH	NO	YDS	LG	TD	PD	FF	FR	TD	YDS	ΤK	S	Α	FF	FR	S	Α
2018	Giants	16	0	16	14	2	1	1	1.0	1.0	2	0	0	0	0	1	0	1	0	0	2	2	0	0	0	0	0
2019	Giants	13	0	4	1	3	0	0	0.0	0.0	0	0	0	0	0	0	0	1	0	0	3	2	1	0	0	0	0
2020	Giants	3	0	1	1	0	0	0	0.0	0.0	0	0	0	0	0	0	0	0	0	0	0	0	0	0	0	0	0
2020	Panthers	0	0	0	0	0	0	0	0.0	0.0	0	0	0	0	0	0	0	0	0	0	0	0	0	0	0	0	0
2020	TOTAL	3	0	1	1	0	0	0	0.0	0.0	0	0	0	0	0	0	0	0	0	0	0	0	0	0	0	0	0
2021	Panthers	15	7	42	25	17	0	0	0.0	0.0	1	0	0	0	0	1	0	0	0	0	6	2	4	1	0	0	0
2022	Panthers	16	0	7	5	2	0	0	0.0	0.0	0	0	0	0	0	0	0	0	0	0	12	6	6	0	0	0	0
NFL TO	TALS	63	7	70	46	24	1	1	1.0	1.0	3	0	0	0	0	2	0	2	0	0	23	12	11	1	0	0	0

						Ţ	ACKLE:	S			IN	TERC	EPT	IONS		ı	0. FI	UMB				ST			MIS	C		
DATE	OPPONENT	P/S	TK	S	Α	SK	YDS '	TFL	YDS	QBH	NO	YDS	LG	TD	PD	FF	FR	TD	YDS	TK	S	A	FF	FR	S	A	W/L	SCORE
09/11	Browns	Р	0	0	0	0.0	0.0	0	0	0	0	0	0	0	0	0	0	0	0	2	0	2	0	0	0	0	L	24-26
09/18	at Giants	Р	0	0	0	0.0	0.0	0	0	0	0	0	0	0	0	0	0	0	0	0	0	0	0	0	0	0	L	16-19
09/25	Saints	Р	0	0	0	0.0	0.0	0	0	0	0	0	0	0	0	0	0	0	0	0	0	0	0	0	0	0	W	22-14
10/02	Cardinals	Р	2	2	0	0.0	0.0	0	0	0	0	0	0	0	0	0	0	0	0	3	1	2	0	0	0	0	L	16-26
10/09	49ers	Р	1	1	0	0.0	0.0	0	0	0	0	0	0	0	0	0	0	0	0	1	0	1	0	0	0	0	L	15-37
10/16	at Rams	Р	0	0	0	0.0	0.0	0	0	0	0	0	0	0	0	0	0	0	0	0	0	0	0	0	0	0	L	10-24
10/23	Buccaneers	Р	0	0	0	0.0	0.0	0	0	0	0	0	0	0	0	0	0	0	0	2	2	0	0	0	0	0	W	21-3
10/30	at Falcons	Р	1	0	1	0.0	0.0	0	0	0	0	0	0	0	0	0	0	0	0	0	0	0	0	0	0	0	L	34-37+
11/06	at Bengals	Р	3	2	1	0.0	0.0	0	0	0	0	0	0	0	0	0	0	0	0	0	0	0	0	0	0	0	L	21-42
11/10	Falcons	Р	0	0	0	0.0	0.0	0	0	0	0	0	0	0	0	0	0	0	0	2	1	1	0	0	0	0	W	25-15
11/20	at Ravens	Р	0	0	0	0.0	0.0	0	0	0	0	0	0	0	0	0	0	0	0	0	0	0	0	0	0	0	L	3-13
11/27	Broncos	Р	0	0	0	0.0	0.0	0	0	0	0	0	0	0	0	0	0	0	0	1	1	0	0	0	0	0	W	23-10
12/11	at Seahawks	Р	0	0	0	0.0	0.0	0	0	0	0	0	0	0	0	0	0	0	0	0	0	0	0	0	0	0	W	30-24
12/18	Steelers	Р	0	0	0	0.0	0.0	0	0	0	0	0	0	0	0	0	0	0	0	1	1	0	0	0	0	0	L	16-24
12/24	Lions	Р	0	0	0	0.0	0.0	0	0	0	0	0	0	0	0	0	0	0	0	0	0	0	0	0	0	0	W	37-23
01/01	at Buccaneers	Р	0	0	0	0.0	0.0	0	0	0	0	0	0	0	0	0	0	0	0	0	0	0	0	0	0	0	L	24-30
2022 TO	TALS	16-0	7	5	2	0.0	0.0	0	0	0	0	0	0	0	0	0	0	0	0	12	6	6	0	0	0	0	6-10	

^{+ -} Overtime



DAVIS CHEEK'S NFL REGULAR SEASON PASSING STATISTICS

DATE	TEAM	GP	GS	ATT.	CMP.	PCT.	YDS	AVG.	TD	INT.	LG	SK	LST	RATE
2022	Panthers	0	0	0	0	0.0	0	0.0	0	0	0	0	0	0.0
TOTALS	;	0	0	0	0	0.0	0	0.0	0	0	0	0	0	0.0

DAVIS CHEEK'S NFL REGULAR SEASON RUSHING STATISTICS

DATE	TEAM	NO.	YDS.	AVG.	LG	TD
2022	Panthers	0	0	0.0	0	0
TOTALS	;	0	0	0.0	0	0

DAVIS CHEEK'S NFL REGULAR SEASON PASSING/RUSHING STATISTICS

	PASSING															RU:	SHING		
DATE	TEAM	GP	GS	ATT.	CMP.	PCT.	YDS	AVG.	TD	INT.	LG	SK	LST	RATE	NO.	YDS.	AVG.	LG	TD
2022	Panthers	0	0	0	0	0.0	0	0.0	0	0	0	0	0	0.0	0	0	0.0	0	0
TOTALS		0	0	0	0	0.0	0	0.0	0	0	0	0	0	0.0	0	0	0.0	0	0

							P/	SSING							RUSHII	NG			
DATE	OPPONENT	P/S	ATT	CMP	YDS	PCT	Y/A	Y/C	TD	INT	LG	SK/YD	RATE	ATT	YDS	LG	TD	W/L	SCORE
12/11	at Seahawks								PRAC ¹	TICE SO	QUAD							W	30-24
12/18	Steelers	teelers PRACTICE SQUAD									L	16-24							
12/24	Lions	PRACTICE SQUAD								W	37-23								
01/01	01/01 at Buccaneers PRACTICE SQUAD							L	24-30										
2022 TO	2022 TOTALS 0-0 0 0 0 0.0 0.0 0.0 0 0 0/0 0.0 0 0 0					2-2													

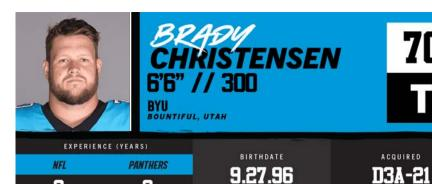


JEREMY CHINN'S NFL REGULAR SEASON DEFENSIVE STATISTICS

	TACKLES DATE TEAM GP GS TK S A TFL YDS SK YDS						I	NTERC	EPT	IONS			0. F	UMB				ST			MIS	C					
DATE	TEAM	GP	GS	TK	S	Α	TFL	YDS	SK	YDS	QBH	NO	YDS	LG	TD	PD	FF	FR	TD	YDS	TK	S	A	FF	FR	S	Α
2020	Panthers	15	15	116	68	48	2	3	1.0	11.0	5	1	0	0	0	5	2	2	2	45	1	0	1	0	0	0	0
2021	Panthers	16	16	106	74	32	6	13	1.0	7.0	5	1	0	0	0	5	1	1	0	18	1	1	0	0	0	0	0
2022	Panthers	10	10	67	49	18	2	11	1.0	11.0	1	0	0	0	0	5	0	0	0	0	0	0	0	0	0	0	0
NFL TO	TALS	41	41	289	191	98	10	27	3.0	29.0	11	2	0	0	0	15	3	3	2	63	2	1	1	0	0	0	0

ESEE GAME BY GAME REGIERA SEASON STATISTICS (FARTHERS)																												
						TA	CKLES	5			IN	TERC	EPT	IONS		(). Fl	UMB			9	T			MIS	C		
DATE	OPPONENT	P/S	TK	S	A	SK	YDS	TFL	YDS	QBH	NO	YDS	LG	TD I	PD	FF	FR	TD	YDS	ΤK	S	A F	F	R	S	A	W/L	SCORE
09/11	Browns	S	7	5	2	0.0	0.0	0	0	0	0	0	0	0	0	0	0	0	0	0	0))	0	0	0	L	24-26
09/18	at Giants	S	5	3	2	0.0	0.0	0	0	0	0	0	0	0	0	0	0	0	0	0	0))	0	0	0	L	16-19
09/25	Saints	S	8	6	2	1.0	11.0	1	11	1	0	0	0	0	2	0	0	0	0	0	0))	0	0	0	W	22-14
10/02	Cardinals	S	0	0	0	0.0	0.0	0	0	0	0	0	0	0	0	0	0	0	0	0	0))	0	0	0	L	16-26
10/09	49ers										11	WUR	ED R	ESER	RVE												L	15-37
10/16	at Rams										11	WUR	ED R	ESER	٧E												L	10-24
10/23	Buccaneers										11	WUR	ED R	ESER	RVE												W	21-3
10/30	at Falcons										11	WUR	ED R	ESER	٧E												L	34-37+
11/06	at Bengals										11	WUR	ED R	ESER	RVE												L	21-42
11/10	Falcons										11	WUR	ED R	ESER	RVE												W	25-15
11/20	at Ravens	S	9	7	2	0.0	0.0	0	0	0	0	0	0	0	0	0	0	0	0	0	0))	0	0	0	L	3-13
11/27	Broncos	S	1	1	0	0.0	0.0	0	0	0	0	0	0	0	0	0	0	0	0	0	0))	0	0	0	W	23-10
12/11	at Seahawks	S	5	3	2	0.0	0.0	1	0	0	0	0	0	0	1	0	0	0	0	0	0))	0	0	0	W	30-24
12/18	Steelers	S	14	11	3	0.0	0.0	0	0	0	0	0	0	0	1	0	0	0	0	0	0))	0	0	0	L	16-24
12/24	Lions	S	6	5	1	0.0	0.0	0	0	0	0	0	0	0	1	0	0	0	0	0	0))	0	0	0	W	37-23
01/01	at Buccaneer	s S	12	8	4	0.0	0.0	0	0	0	0	0	0	0	0	0	0	0	0	0	0))	0	0	0	L	24-30
2022 TO	TALS	10-10	67	49	18	1.0	11.0	2	11	1	0	0	0	0	5	0	0	0	0	0	0))	0	0	0	6-10	

^{+ -} Overtime



BRADY CHRISTENSEN'S NFL REGULAR SEASON STATISTICS

DATE	TEAM	GP	GS
2021	Panthers	16	6
2022	Panthers	16	16
NFL TO	TALS	32	22

DATE	OPPONENT	P/S	W/L	SCORE
09/11	Browns	S		24-26
		-	L	
09/18	at Giants	S	L	16-19
09/25	Saints	S	W	22-14
10/02	Cardinals	S	L	16-26
10/09	49ers	S	L	15-37
10/16	at Rams	S	L	10-24
10/23	Buccaneers	S	W	21-3
10/30	at Falcons	S	L	34-37+
11/06	at Bengals	S	L	21-42
11/10	Falcons	S	W	25-15
11/20	at Ravens	S	L	3-13
11/27	Broncos	S	W	23-10
12/11	at Seahawks	S	W	30-24
12/18	Steelers	S	L	16-24
12/24	Lions	S	W	37-23
01/01	at Buccaneers	S	L	24-30
2022 TO	TALS	16-16	6-10	
+ - Overt	ime	,		



LARNEL COLEMAN'S NFL REGULAR SEASON STATISTICS

DATE	TEAM	GP	GS
2021	Dolphins	0	0
2022	Dolphins	1	0
2022	Panthers	0	0
2022	TOTAL	1	0
NFL TO1	TALS	1	0

DATE	OPPONENT P/S		W/L	SCORE
09/11	Patriots	INJURED RESERVE	W	20-7
09/18	at Ravens	INJURED RESERVE	W	42-38
09/25	Bills	INJURED RESERVE	W	21-19
09/29	at Bengals	DID NOT PLAY (NON-INJURY)	L	15-27
10/09	at Jets	INJURED RESERVE	L	17-40
10/16	Vikings	PRACTICE SQUAD	L	16-24
10/23	Steelers	PRACTICE SQUAD	W	16-10
10/30	at Lions	PRACTICE SQUAD	W	31-27
11/06	at Bears	PRACTICE SQUAD	W	35-32
11/13	Browns	PRACTICE SQUAD	W	39-17
		Went from Dolphins to Panthers .		
11/20	at Ravens	ON INACTIVE LIST	L	3-13
		Went from Panthers to Dolphins .		
11/27	Texans	PRACTICE SQUAD	W	30-15
12/04	at 49ers	PRACTICE SQUAD	L	17-33
12/11	at Chargers	PRACTICE SQUAD	L	17-23
12/17	at Bills	PRACTICE SQUAD	L	29-32
12/25	Packers	PRACTICE SQUAD	L	20-26
01/01	at Patriots	PRACTICE SQUAD	L	21-23
2022 TO	OTALS 0-0		8-9	



AUSTIN CORBETT'S NFL REGULAR SEASON STATISTICS

DATE	TEAM	GP	GS	
2018	Browns	11	1	
2019	Browns	3	0	
2019	Rams	8	7	
2019	TOTAL	11	7	
2020	Rams	16	16	
2021	Rams	17	17	
2022	Panthers	16	16	
NFL TOT	TALS	71	57	

DATE	OPPONENT	P/S	W/L	SCORE
09/11	Browns	S	L	24-26
09/18	at Giants	S	L	16-19
09/25	Saints	S	W	22-14
10/02	Cardinals	S	L	16-26
10/09	49ers	S	L	15-37
10/16	at Rams	S	L	10-24
10/23	Buccaneers	S	W	21-3
10/30	at Falcons	S	L	34-37+
11/06	at Bengals	S	L	21-42
11/10	Falcons	S	W	25-15
11/20	at Ravens	S	L	3-13
11/27	Broncos	S	W	23-10
12/11	at Seahawks	S	W	30-24
12/18	Steelers	S	L	16-24
12/24	Lions	S	W	37-23
01/01	at Buccaneers	S	L	24-30
2022 TO	ITALS	16-16	6-10	
+ - Overti		.5 10	1 5 10	



MATT CORRAL'S NFL REGULAR SEASON PASSING STATISTICS

DATE	TEAM	GP	GS	ATT.	CMP.	PCT.	YDS	AVG.	TD	INT.	LG	SK	LST	RATE
2022	Panthers	0	0	0	0	0.0	0	0.0	0	0	0	0	0	0.0
TOTALS	:	n	n	n	n	0.0	Π	0.0	n	n	Π	Π	Λ	0.0

MATT CORRAL'S NFL REGULAR SEASON RUSHING STATISTICS

DATE	TEAM	NO.	YDS.	AVG.	LG	TD
2022	Panthers	0	0	0.0	0	0
TOTALS		0	0	0.0	0	0

MATT CORRAL'S NFL REGULAR SEASON PASSING/RUSHING STATISTICS

	PASSING													RU:	SHING	G				
DATE	TEAM	GP	GS	ATT.	CMP.	PCT.	YDS	AVG.	TD	INT.	LG	SK	LST	RATE	NO.	YDS.	AVG.	LG	TD	
2022	Panthers	0	0	0	0	0.0	0	0.0	0	0	0	0	0	0.0	0	0	0.0	0	0	
TOTALS		0	0	0	0	0.0	0	0.0	0	0	0	0	0	0.0	0	0	0.0	0	0	

	PASSING RUSHING																	
DATE	OPPONENT	P/S	ATT	CMP	YDS	PCT	Y/A	Y/C	TD	INT LG	SK/YD	RATE	ATT	YDS	LG	TD	W/L	SCORE
09/11	Browns							II	NJURE	D RESERVE							L	24-26
09/18	at Giants							II	NJURE	D RESERVE							L	16-19
09/25	Saints							II	NJURE	D RESERVE							W	22-14
10/02	Cardinals							II	NJURE	D RESERVE							L	16-26
10/09	49ers							II	NJURE	D RESERVE							L	15-37
10/16	at Rams							II	NJURE	D RESERVE							L	10-24
10/23	Buccaneers							II	NJURE	D RESERVE							W	21-3
10/30	at Falcons							II	NJURE	D RESERVE							L	34-37+
11/06	at Bengals							II	NJURE	D RESERVE							L	21-42
11/10	Falcons							II	NJURE	D RESERVE							W	25-15
11/20	at Ravens							II	NJURE	D RESERVE							L	3-13
11/27	Broncos							II	NJURE	D RESERVE							W	23-10
12/11	at Seahawks							II	NJURE	D RESERVE							W	30-24
12/18	Steelers							II	NJURE	D RESERVE							L	16-24
12/24	Lions							II	NJURE	D RESERVE							W	37-23
01/01	at Buccaneers							II	NJURE	D RESERVE							L	24-30
2022 TO	ITALS	0-0	0	0	0	0.0	0.0	0.0	0	0 0	0/0	0.0	0	0	0	0	6-10	

^{+ -} Overtime





14

QB

EXPERIENCE (YEARS)

NFL

5 2

6.5.97

TR-21 NYJ

SAM DARNOLD'S NFL REGULAR SEASON PASSING/RUSHING STATISTICS

PANTHERS

					PASSING										RUSHING				
DATE	TEAM	GP	GS	ATT.	CMP.	PCT.	YDS	AVG.	TD	INT.	LG	SK	LST	RATE	NO.	YDS.	AVG.	LG	TD
2018	Jets	13	13	414	239	57.7	2,865	6.9	17	15	76t	30	204	77.6	44	138	3.1	28	1
2019	Jets	13	13	441	273	61.9	3,024	6.9	19	13	92t	33	212	84.3	33	62	1.9	24	2
2020	Jets	12	12	364	217	59.6	2,208	6.1	9	11	69t	35	234	72.7	37	217	5.9	46t	2
2021	Panthers	12	11	406	243	59.9	2,527	6.2	9	13	63	35	204	71.9	48	222	4.6	30	5
2022	Panthers	5	5	125	77	61.6	1,100	8.8	7	1	52	8	67	105.4	20	74	3.7	26	2
TOTALS		55	54	1,750	1,049	59.9	11,724	6.7	61	53	92T	141	921	79.0	182	713	3.9	46T	12

2022 GAME-BY-GAME REGULAR-SEASON STATISTICS (PANTHERS)

	PASSING RUSHING																		
DATE	OPPONENT	P/S	ATT	CMP	YDS	PCT	Y/A	Y/C	TD	INT	LG	SK/YD	RATE	ATT	YDS	LG	TD	W/L	SCORE
09/11	Browns							INJ	URED	RESE	RVE							L	24-26
09/18	at Giants							INJ	URED	RESE	RVE							L	16-19
09/25	Saints							IN	URED	RESE	RVE							W	22-14
10/02	Cardinals							INJ	URED	RESE	RVE							L	16-26
10/09	49ers							INJ	URED	RESE	RVE							L	15-37
10/16	at Rams							INJ	URED	RESE	RVE							L	10-24
10/23	Buccaneers							INJ	URED	RESE	RVE							W	21-3
10/30	at Falcons							IN	URED	RESE	RVE							L	34-37+
11/06	at Bengals								DID N	OT PL/	١Y							L	21-42
11/10	Falcons								INA	CTIVE								W	25-15
11/20	at Ravens						1	DID NO	r Play	(NON	I-INJU	RY)						L	3-13
11/27	Broncos	S	19	11	164	57.9	8.6	14.9	1	0	52	0/0	103.8	3	3	2t	1	W	23-10
12/11	at Seahawks	S	24	14	120	58.3	5.0	8.6	1	0	18	2/15	85.4	4	30	26	0	W	30-24
12/18	Steelers	S	23	14	225	60.9	9.8	16.1	1	0	45	4/37	108.1	2	2	3	0	L	16-24
12/24	Lions	S	22	15	250	68.2	11.4	16.7	1	0	47	0/0	121.4	6	19	13	1	W	37-23
01/01	at Buccaneers	S	37	23	341	62.2	9.2	14.8	3	1	47	2/15	108.1	5	20	11	0	L	24-30
2022 TO	ITALS	5-5	125	77	1,100	61.6	8.8	14.3	7	1	52	8/67	105.4	20	74	26	2	6-10	
+ - Overt	ime																		

300-YARD PASSING GAMES (8): REGULAR SEASON

DATE	TEAM	NO.	YDS.	AVG.	LG	TD
09/16/18	DOLPHINS	25	334	13.4	44	1
12/23/18	PACKERS	24	341	14.2	33t	3
10/13/19	COWBOYS	23	338	14.7	92t	2
11/24/19	RAIDERS	20	315	15.8	69	2
09/19/21	SAINTS	26	305	11.7	32	2
09/23/21	at Texans	23	304	13.2	30	0
10/03/21	at Cowboys	26	301	11.6	55	2
01/01/23	at Buccaneers	23	341	14.8	47	3



IKEM EKWONU'S NFL REGULAR SEASON STATISTICS

DATE	OPPONENT	P/S	W/L	SCORE
09/11	Browns	S	L	24-26
09/18	at Giants	S	L	16-19
09/25	Saints	S	W	22-14
10/02	Cardinals	S	L	16-26
10/09	49ers	S	L	15-37
10/16	at Rams	S	L	10-24
10/23	Buccaneers	S	W	21-3
10/30	at Falcons	S	L	34-37+
11/06	at Bengals	S	L	21-42
11/10	Falcons	S	W	25-15
11/20	at Ravens	S	L	3-13
11/27	Broncos	S	W	23-10
12/11	at Seahawks	S	W	30-24
12/18	Steelers	S	L	16-24
12/24	Lions	S	W	37-23
01/01	at Buccaneers	S	L	24-30
2022 TO	ITALS	16-16	6-10	
+ - Overt	ime	,		



PAT ELFLEIN'S NFL REGULAR SEASON STATISTICS

DATE	TEAM	GP	GS
2017	Vikings	14	14
2018	Vikings	14	13
2019	Vikings	15	15
2020	Vikings	1	1
2021	Panthers	9	9
2022	Panthers	6	6
NFL TOT	TALS	59	58

DATE	OPPONENT	P/S		W/L	SCORE
09/11	Browns	S		L	24-26
09/18	at Giants	S		L	16-19
09/25	Saints	S		W	22-14
10/02	Cardinals	S		L	16-26
10/09	49ers	S		L	15-37
10/16	at Rams	S		L	10-24
10/23	Buccaneers		INJURED RESERVE	W	21-3
10/30	at Falcons		INJURED RESERVE	L	34-37+
11/06	at Bengals		INJURED RESERVE	L	21-42
11/10	Falcons		INJURED RESERVE	W	25-15
11/20	at Ravens		INJURED RESERVE	L	3-13
11/27	Broncos		INJURED RESERVE	W	23-10
12/11	at Seahawks		INJURED RESERVE	W	30-24
12/18	Steelers		INJURED RESERVE	L	16-24
12/24	Lions		INJURED RESERVE	W	37-23
01/01	at Buccaneers		INJURED RESERVE	L	24-30
2022 TO	ITALS	6-6		6-10	



CAMERON ERVING'S NFL REGULAR SEASON STATISTICS

DATE	TEAM	GP	GS
2015	Browns	16	4
2016	Browns	13	13
2017	Chiefs	13	4
2018	Chiefs	14	13
2019	Chiefs	13	8
2020	Cowboys	6	5
2021	Panthers	9	9
2022	Panthers	10	0
NFL TOT	ALS	94	56

DATE	OPPONENT	P/S		W/L	SCORE
09/11	Browns		DID NOT PLAY (NON-INJURY)	L	24-26
09/18	at Giants	Р		L	16-19
09/25	Saints		DID NOT PLAY (NON-INJURY)	W	22-14
10/02	Cardinals		DID NOT PLAY (NON-INJURY)	L	16-26
10/09	49ers		DID NOT PLAY (NON-INJURY)	L	15-37
10/16	at Rams		DID NOT PLAY (NON-INJURY)	L	10-24
10/23	Buccaneers		DID NOT PLAY (NON-INJURY)	W	21-3
10/30	at Falcons	Р		L	34-37+
11/06	at Bengals	P		L	21-42
11/10	Falcons	Р		W	25-15
11/20	at Ravens	P		L	3-13
11/27	Broncos	P		W	23-10
12/11	at Seahawks	Р		W	30-24
12/18	Steelers	P		L	16-24
12/24	Lions	Р		W	37-23
01/01	at Buccaneers	Р		L	24-30
2022 TO	ITALS	10-0		6-10	





33

EXP	ERI	EN	CE (YEA	RS)

NFL PANTHERS
5 1

4.24.96

UFA-22 TEN

D'ONTA FOREMAN'S NFL REGULAR SEASON RUSHING/RECEIVING STATISTICS

					R	USHING				R	ECEIVING		
DATE	TEAM	GP	GS	NO.	YDS.	AVG.	LG	TD	NO.	YDS.	AVG.	LG	TD
2017	Texans	10	1	78	327	4.2	39	2	6	83	13.8	34	0
2018	Texans	1	0	7	-1	-0.1	2	0	2	28	14.0	20t	1
2020	Titans	6	0	22	95	4.3	15	0	1	5	5.0	5t	1
2021	Falcons	0	0	0	0	0.0	0	0	0	0	0.0	0	0
2021	Titans	9	3	133	566	4.3	35	3	9	123	13.7	39	0
2021	TOTAL	9	3	133	566	4.3	35	3	9	123	13.7	39	0
2022	Panthers	16	8	191	846	4.4	60	5	5	26	5.2	23	0
NFL TO	TALS	42	12	431	1,833	4.3	60	10	23	265	11.5	39	2

D'ONTA FOREMAN'S NFL REGULAR SEASON RETURN STATISTICS

			KICKO	OFF RETURNS					PUNT RET	TURNS		
DATE	TEAM	RET.	YDS.	AVG.	LG	TD	NO.	FC	YDS.	AVG.	LG	TD
2017	Texans	1	12	12.0	12	0	0	0	0	0.0	0	0
2018	Texans	0	0	0.0	0	0	0	0	0	0.0	0	0
2020	Titans	0	0	0.0	0	0	0	0	0	0.0	0	0
2021	Falcons	0	0	0.0	0	0	0	0	0	0.0	0	0
2021	Titans	0	0	0.0	0	0	0	0	0	0.0	0	0
2021	TOTAL	0	0	0.0	0	0	0	0	0	0.0	0	0
2022	Panthers	0	0	0.0	0	0	0	0	0	0.0	0	0
NFL TO	TALS	1	12	12.0	12	0	0	0	0	0.0	0	0

100-YARD RUSHING GAMES (8): REGULAR SEASON

DATE	TEAM	ATT.	YDS.	AVG.	LG	TD
11/28/21	at Patriots	19	109	5.7	30	0
12/19/21	at Steelers	22	108	4.9	20	0
01/02/22	DOLPHINS	26	132	5.1	35	1
10/23/22	BUCCANEERS	15	118	7.9	60	0
10/30/22	at Falcons	26	118	4.5	16	3
11/10/22	FALCONS	31	130	4.2	23	1
11/27/22	BRONCOS	24	113	4.7	18	0
12/24/22	LIONS	21	165	7.9	38	1

				RU:	SHING				REC	EIVING				
DATE	OPPONENT	P/S	NO.	YDS.	AVG.	LG	TD	NO.	YDS.	AVG.	LG	TD	W/L	SCORE
09/11	Browns	Р	2	5	2.5	4	0	0	0	0.0	0	0	L	24-26
09/18	at Giants	Р	2	9	4.5	7	0	0	0	0.0	0	0	L	16-19
09/25	Saints	Р	0	0	0.0	0	0	0	0	0.0	0	0	W	22-14
10/02	Cardinals	Р	1	2	2.0	2	0	0	0	0.0	0	0	L	16-26
10/09	49ers	Р	2	2	1.0	5	0	0	0	0.0	0	0	L	15-37
10/16	at Rams	Р	5	19	3.8	8	0	0	0	0.0	0	0	L	10-24
10/23	Buccaneers	Р	15	118	7.9	60	0	2	27	13.5	23	0	W	21-3
10/30	at Falcons	S	26	118	4.5	16	3	0	0	0.0	0	0	L	34-37+
11/06	at Bengals	S	7	23	3.3	6	0	2	-2	-1.0	2	0	L	21-42
11/10	Falcons	S	31	130	4.2	23	1	0	0	0.0	0	0	W	25-15
11/20	at Ravens	S	11	24	2.2	10	0	0	0	0.0	0	0	L	3-13
11/27	Broncos	S	24	113	4.7	18	0	0	0	0.0	0	0	W	23-10
12/11	at Seahawks	S	21	74	3.5	11	0	1	1	1.0	1	0	W	30-24
12/18	Steelers	S	10	9	0.9	5	0	0	0	0.0	0	0	L	16-24
12/24	Lions	Р	21	165	7.9	38	1	0	0	0.0	0	0	W	37-23
01/01	at Buccaneers	S	13	35	2.7	7	0	0	0	0.0	0	0	L	24-30
2022 TO	ITALS	16-8	191	846	4.4	60	5	5	26	5.2	23	0	6-10	

^{+ -} Overtime





42

S

EXPERIENCE (YEARS)

NFL PANTHERS

2.2.96

FA-20

SAM FRANKLIN JR.'S NFL REGULAR SEASON DEFENSIVE STATISTICS

							TA	CKLES					NTERC	EPT	IONS			0. F	JMB				ST			MIS	C
DATE	TEAM	GP	GS	TK	S	Α	TFL	YDS	SK	YDS	QBH	NO	YDS	LG	TD	PD	FF	FR	TD	YDS	TK	S	A	FF	FR	S	Α
2020	Panthers	14	4	22	15	7	1	5	1.0	5.0	1	0	0	0	0	1	0	0	0	0	1	0	1	0	0	0	0
2021	Panthers	16	0	15	13	2	1	1	0.0	0.0	1	0	0	0	0	1	0	0	0	0	9	6	3	0	0	0	0
2022	Panthers	16	1	7	6	1	1	3	0.0	0.0	0	0	0	0	0	0	1	0	0	0	13	9	4	0	0	0	0
NFL TO	TALS	46	5	44	34	10	3	9	1.0	5.0	2	0	0	0	0	2	1	0	0	0	23	15	8	0	0	0	0

			TACKLES					INTERCEPTIONS						O. FUMB					ST								
DATE	OPPONENT	P/S	TK	S	A SK	YDS	TFL	YDS	QBH	NO	YDS	LG	TD	PD	FF	FR	TD	YDS	TK	S	Α	FF	FR	S	Α	W/L	SCORE
09/11	Browns	Р	0	0	0.0	0.0	0	0	0	0	0	0	0	0	0	0	0	0	2	2	0	0	0	0	0	L	24-26
09/18	at Giants	Р	0	0	0.0	0.0	0	0	0	0	0	0	0	0	0	0	0	0	0	0	0	0	0	0	0	L	16-19
09/25	Saints	Р	0	0	0.0	0.0	0	0	0	0	0	0	0	0	0	0	0	0	1	0	1	0	0	0	0	W	22-14
10/02	Cardinals	Р	0	0	0.0	0.0	0	0	0	0	0	0	0	0	0	0	0	0	0	0	0	0	0	0	0	L	16-26
10/09	49ers	Р	0	0	0.0	0.0	0	0	0	0	0	0	0	0	0	0	0	0	2	2	0	0	0	0	0	L	15-37
10/16	at Rams	Р	0	0	0.0	0.0	0	0	0	0	0	0	0	0	0	0	0	0	0	0	0	0	0	0	0	L	10-24
10/23	Buccaneers	Р	0	0	0.0	0.0	0	0	0	0	0	0	0	0	0	0	0	0	1	1	0	0	0	0	0	W	21-3
10/30	at Falcons	Р	0	0	0.0	0.0	0	0	0	0	0	0	0	0	0	0	0	0	1	1	0	0	0	0	0	L	34-37+
11/06	at Bengals	Р	0	0	0.0	0.0	0	0	0	0	0	0	0	0	0	0	0	0	1	1	0	0	0	0	0	L	21-42
11/10	Falcons	Р	0	0	0.0	0.0	0	0	0	0	0	0	0	0	0	0	0	0	2	1	1	0	0	0	0	W	25-15
11/20	at Ravens	Р	3	3	0.0	0.0	0	0	0	0	0	0	0	0	0	0	0	0	1	1	0	0	0	0	0	L	3-13
11/27	Broncos	S	3	2	1 0.0	0.0	1	3	0	0	0	0	0	0	0	0	0	0	2	0	2	0	0	0	0	W	23-10
12/11	at Seahawks	Р	0	0	0.0	0.0	0	0	0	0	0	0	0	0	0	0	0	0	0	0	0	0	0	0	0	W	30-24
12/18	Steelers	Р	0	0	0.0	0.0	0	0	0	0	0	0	0	0	0	0	0	0	0	0	0	0	0	0	0	L	16-24
12/24	Lions	Р	0	0	0.0	0.0	0	0	0	0	0	0	0	0	0	0	0	0	0	0	0	0	0	0	0	W	37-23
01/01	at Buccaneers	Р	1	1	0.0	0.0	0	0	0	0	0	0	0	0	1	0	0	0	0	0	0	0	0	0	0	L	24-30
2022 TO		16-1	7	6	1 0.0	0.0	1	3	0	0	0	0	0	0	1	0	0	0	13	9	4	0	0	0	0	6-10	

^{+ -} Overtime



ZANE GONZALEZ'S NFL REGULAR SEASON KICKING STATISTICS

DATE	TEAM	GP	FGM	FGA	PCT.	LG	ХР	XPA	PCT.	BLK	PTS
2017	Browns	16	15	20	75.0	54	25	26	96.2	0	70
2018	Browns	2	2	5	40.0	39	3	5	60.0	1	9
2018	Cardinals	5	7	9	77.8	55	5	6	83.3	0	26
2018	TOTAL	7	9	14	64.3	55	8	11	72.7	1	35
2019	Cardinals	16	31	35	88.6	54	34	35	97.1	1	127
2020	Cardinals	12	16	22	72.7	56	38	39	97.4	0	86
2021	Lions	0	0	0	0.0	0	0	0	0.0	0	0
2021	Panthers	13	20	22	90.9	57	22	23	95.7	1	82
2021	TOTAL	13	20	22	90.9	57	22	23	95.7	1	82
2022	Panthers	0	0	0	0.0	0	0	0	0.0	0	0
NFL TO	TALS	64	91	113	80.5	57	127	134	94.8	3	400

ZANE GONZALEZ'S NFL REGULAR SEASON FIELD-GOAL ACCURACY STATISTICS

DATE	TEAM	1-19	PCT.	20-29	PCT.	30-39	PCT.	40-49	PCT.	50+	PCT.
2017	Browns	0-0	0.0	5-5	100.0	4-6	66.7	4-6	66.7	2-3	66.7
2018	Browns	0-0	0.0	0-0	0.0	2-2	100.0	0-2	0.0	0-1	0.0
2018	Cardinals	0-0	0.0	1-1	100.0	2-2	100.0	2-2	100.0	2-4	50.0
2018	TOTAL	0-0	0.0	1-1	100.0	4-4	100.0	2-4	50.0	2-5	40.0
2019	Cardinals	0-0	0.0	12-12	100.0	12-13	92.3	5-8	62.5	2-2	100.0
2020	Cardinals	0-0	0.0	4-4	100.0	2-2	100.0	8-13	61.5	2-3	66.7
2021	Lions	0-0	0.0	0-0	0.0	0-0	0.0	0-0	0.0	0-0	0.0
2021	Panthers	0-0	0.0	6-6	100.0	1-1	100.0	10-10	100.0	3-5	60.0
2021	TOTAL	0-0	0.0	6-6	100.0	1-1	100.0	10-10	100.0	3-5	60.0
2022	Panthers	0-0	0.0	0-0	0.0	0-0	0.0	0-0	0.0	0-0	0.0
NFL TO	TALS	0-0	0.0	28-28	100.0	23-26	88.5	29-41	70.7	11-18	61.1

			FIELD GOAL	LS			EXTR	A POINTS				
DATE	OPPONENT	FGM	FGA	PCT	LG	ΧP	XPA	PCT	BLK	PTS	W/L	SCORE
09/11	Browns				INJURED	RESERVE					L	24-26
09/18	at Giants				INJURED	RESERVE					L	16-19
09/25	Saints				INJURED	RESERVE					W	22-14
10/02	Cardinals				INJURED	RESERVE					L	16-26
10/09	49ers				INJURED	RESERVE					L	15-37
10/16	at Rams				INJURED	RESERVE					L	10-24
10/23	Buccaneers				INJURED	RESERVE					W	21-3
10/30	at Falcons				INJURED	RESERVE					L	34-37+
11/06	at Bengals				INJURED	RESERVE					L	21-42
11/10	Falcons				INJURED	RESERVE					W	25-15
11/20	at Ravens				INJURED	RESERVE					L	3-13
11/27	Broncos				INJURED	RESERVE					W	23-10
12/11	at Seahawks				INJURED	RESERVE					W	30-24
12/18	Steelers				INJURED	RESERVE					L	16-24
12/24	Lions				INJURED	RESERVE					W	37-23
01/01	at Buccaneers				INJURED	RESERVE					L	24-30
2022 TO	TALS 0	0	0	0.0	0	0	0	0.0	0	0	6-10	

^{+ -} Overtime



YETUR GROSS-MATOS' NFL REGULAR SEASON DEFENSIVE STATISTICS

					TACKLES K S A TFL YDS SK YDS (NTERC	EPT	ONS			0. F	UMB				ST			MIS	C
DATE	TEAM	GI	GS	TK	S	Α	TFL	YDS	SK	YDS	QBH	NO	YDS	LG	TD	PD	FF	FR	TD	YDS	TK	S	Α	FF	FR	S	Α
2020	Panthers	12	? 7	24	9	15	2	6	2.5	7.5	6	0	0	0	0	0	1	0	0	0	0	0	0	0	0	0	0
2021	Panthers	14	1 2	28	18	10	5	23	3.5	20.5	4	0	0	0	0	1	1	0	0	0	0	0	0	0	0	0	0
2022	Panthers	10	16	52	18	34	5	17	2.5	14.5	10	0	0	0	0	0	0	4	0	-2	0	0	0	0	0	0	0
NFL TO	TALS	4:	25	104	45	59	12	46	8.5	42.5	20	0	0	0	0	1	2	4	0	-2	0	0	0	0	0	0	0

						TA	CKLES	;			IN	TERC	EPT	IONS		0	. Fl	JMB				ST			MIS	C		
DATE	OPPONENT	P/S	TK	S	A	SK	YDS	TFL	YDS	QBH	NO	YDS	LG	TD	PD	FF	FR	TD	YDS	TK	S	Α	FF	FR	S	A	W/L	SCORE
09/11	Browns	S	2	1	1	0.0	0.0	0	0	1	0	0	0	0	0	0	0	0	0	0	0	0	0	0	0	0	L	24-26
09/18	at Giants	S	3	1	2	0.0	0.0	0	0	0	0	0	0	0	0	0	0	0	0	0	0	0	0	0	0	0	L	16-19
09/25	Saints	S	2	0	2	0.0	0.0	0	0	0	0	0	0	0	0	0	0	0	0	0	0	0	0	0	0	0	W	22-14
10/02	Cardinals	S	2	0	2	0.0	0.0	0	0	0	0	0	0	0	0	0	0	0	0	0	0	0	0	0	0	0	L	16-26
10/09	49ers	S	4	2	2	0.0	0.0	1	1	0	0	0	0	0	0	0	2	0	-2	0	0	0	0	0	0	0	L	15-37
10/16	at Rams	S	4	2	2	0.0	0.0	0	0	0	0	0	0	0	0	0	0	0	0	0	0	0	0	0	0	0	L	10-24
10/23	Buccaneers	S	2	1	1	0.0	0.0	1	0	1	0	0	0	0	0	0	0	0	0	0	0	0	0	0	0	0	W	21-3
10/30	at Falcons	S	6	2	4	0.5	0.5	0	0	2	0	0	0	0	0	0	0	0	0	0	0	0	0	0	0	0	L	34-37+
11/06	at Bengals	S	4	3	1	0.0	0.0	1	2	0	0	0	0	0	0	0	0	0	0	0	0	0	0	0	0	0	L	21-42
11/10	Falcons	S	3	0	3	0.0	0.0	0	0	1	0	0	0	0	0	0	0	0	0	0	0	0	0	0	0	0	W	25-15
11/20	at Ravens	S	3	2	1	1.0	8.0	1	8	1	0	0	0	0	0	0	0	0	0	0	0	0	0	0	0	0	L	3-13
11/27	Broncos	S	0	0	0	0.0	0.0	0	0	2	0	0	0	0	0	0	1	0	0	0	0	0	0	0	0	0	W	23-10
12/11	at Seahawks	S	3	1	2	0.0	0.0	0	0	0	0	0	0	0	0	0	0	0	0	0	0	0	0	0	0	0	W	30-24
12/18	Steelers	S	5	0	5	0.0	0.0	0	0	0	0	0	0	0	0	0	0	0	0	0	0	0	0	0	0	0	L	16-24
12/24	Lions	S	5	2	3	0.0	0.0	0	0	1	0	0	0	0	0	0	1	0	0	0	0	0	0	0	0	0	W	37-23
01/01	at Buccaneers	S	4	1	3	1.0	6.0	1	6	1	0	0	0	0	0	0	0	0	0	0	0	0	0	0	0	0	L	24-30
2022 TO	TALS	16-16	52	18	34	2.5	14.5	5	17	10	0	0	0	0	0	0	4	0	-2	0	0	0	0	0	0	0	6-10	

^{+ -} Overtime





36

CB

EXPERIENCE (YEARS)

NFL PANTHERS

10.13.97

FA-22

MADRE HARPER'S NFL REGULAR SEASON DEFENSIVE STATISTICS

							Ţ	ACKLE	S			I	NTERO	EPT	ONS			O. Fl	JMB				ST			MIS	C
DATE	TEAM	GP	GS	TK	S	A	TFL	YDS	SK	YDS	QBH	NO	YDS	LG	TD	PD	FF	FR	TD	YDS	TK	S	A	FF	FR	S	Α
2020	Raiders	0	0	0	0	0	0	0	0.0	0.0	0	0	0	0	0	0	0	0	0	0	0	0	0	0	0	0	0
2020	Giants	1	0	2	2	0	0	0	0.0	0.0	0	0	0	0	0	0	0	0	0	0	3	3	0	0	1	0	0
2020	TOTAL	1	0	2	2	0	0	0	0.0	0.0	0	0	0	0	0	0	0	0	0	0	3	3	0	0	1	0	0
2021	Raiders	0	0	0	0	0	0	0	0.0	0.0	0	0	0	0	0	0	0	0	0	0	0	0	0	0	0	0	0
2021	Panthers	3	0	0	0	0	0	0	0.0	0.0	0	0	0	0	0	0	0	0	0	0	0	0	0	0	0	0	0
2021	TOTAL	3	0	0	0	0	0	0	0.0	0.0	0	0	0	0	0	0	0	0	0	0	0	0	0	0	0	0	0
2022	Panthers	0	0	0	0	0	0	0	0.0	0.0	0	0	0	0	0	0	0	0	0	0	0	0	0	0	0	0	0
NFL TO	TALS	4	0	2	2	0	0	0	0.0	0.0	0	0	0	0	0	0	0	0	0	0	3	3	0	0	1	0	0

				T	ACKLES			IN	TERCEPTI	ONS	ı	O. FUI	1B			ST		MIS	SC		
DATE	OPPONENT P/S	TK	SA	SK	YDS TF	L YDS	QBH	NO	YDS LG	TD PD	FF	FR T	D YDS	S TK	S	A F	F FR	S	A	W/L	SCORE
09/11	Browns								PRACTIC	e squai)									L	24-26
09/18	at Giants								PRACTIC	E SQUAI)									L	16-19
09/25	Saints								PRACTIC	E SQUAI)									W	22-14
10/02	Cardinals								PRACTIC	E SQUAI)									L	16-26
10/09	49ers								PRACTIC	E SQUAI)									L	15-37
10/16	at Rams								PRACTIC	e squai)									L	10-24
10/23	Buccaneers								PRACTIC	E SQUAI)									W	21-3
10/30	at Falcons								PRACTIC	e squai)									L	34-37+
11/06	at Bengals								PRACTIC	E SQUAI)									L	21-42
11/10	Falcons								PRACTIC	E SQUAI)									W	25-15
11/20	at Ravens								PRACTIC	E SQUAI)									L	3-13
11/27	Broncos								PRACTIC	e squai)									W	23-10
12/11	at Seahawks								PRACTIC	E SQUAI)									W	30-24
12/18	Steelers								PRACTIC	E SQUAI)									L	16-24
12/24	Lions								PRACTIC	E SQUAI)									W	37-23
01/01	at Buccaneers								PRACTIC	E SQUAI)									L	24-30
2022 TO	TALS	0	0 0	0.0	0.0	0 0	0	0	0 0	0 0	0	0	0 (0 0	0	0	0 0	0	0	6-10	

^{+ -} Overtime



MYLES HARTSFIELD'S NFL REGULAR SEASON DEFENSIVE STATISTICS

							TAC	KLES				П	NTERO	EPT	IONS			0. F	UMB				ST			MIS	C
DATE	TEAM	GP	GS	TK	S	Α	TFL	YDS	SK	YDS	QBH	NO	YDS	LG	TD	PD	FF	FR	TD	YDS	TK	S	A	FF	FR	S	Α
2020	Panthers	16	0	13	8	5	1	2	0.0	0.0	0	0	0	0	0	1	0	1	0	0	1	1	0	0	1	0	0
2021	Panthers	10	9	44	29	15	2	4	1.0	2.0	1	0	0	0	0	4	0	0	0	0	1	1	0	0	0	0	0
2022	Panthers	14	10	54	41	13	2	1	0.0	0.0	1	0	0	0	0	1	1	0	0	0	1	0	1	0	0	0	0
NFL TO	TALS	40	19	111	78	33	5	7	1.0	2.0	2	0	0	0	0	6	1	1	0	0	3	2	1	0	1	0	0

										00 (• • • • •																
						TA	CKLES	S			IN	ITERC	EPT	IONS			O. Fl	JMB			S	T		MIS	C		
DATE	OPPONENT	P/S	TK	S	Α	SK	YDS	TFL	YDS	QBH	NO	YDS	LG	TD	PD	FF	FR	TD	YDS	TK	S	\ FF	FR	S	A	W/L	SCORE
09/11	Browns	Р	1	0	1	0.0	0.0	0	0	0	0	0	0	0	1	0	0	0	0	1	0 1	l 0	0	0	0	L	24-26
09/18	at Giants	S	2	1	1	0.0	0.0	0	0	0	0	0	0	0	0	0	0	0	0	0	0 (0 (0	0	0	L	16-19
09/25	Saints	Р	3	3	0	0.0	0.0	0	0	0	0	0	0	0	0	0	0	0	0	0	0 (0 (0	0	0	W	22-14
10/02	Cardinals	Р	6	6	0	0.0	0.0	0	0	0	0	0	0	0	0	1	0	0	0	0	0 (0 (0	0	0	L	16-26
10/09	49ers	S	4	3	1	0.0	0.0	0	0	0	0	0	0	0	0	0	0	0	0	0	0 (0 (0	0	0	L	15-37
10/16	at Rams	S	8	6	2	0.0	0.0	1	1	0	0	0	0	0	0	0	0	0	0	0	0 (0 (0	0	0	L	10-24
10/23	Buccaneers	S	7	5	2	0.0	0.0	0	0	0	0	0	0	0	0	0	0	0	0	0	0 (0 (0	0	0	W	21-3
10/30	at Falcons	S	7	6	1	0.0	0.0	1	0	0	0	0	0	0	0	0	0	0	0	0	0 (0 (0	0	0	L	34-37+
11/06	at Bengals	S	7	6	1	0.0	0.0	0	0	0	0	0	0	0	0	0	0	0	0	0	0 (0 (0	0	0	L	21-42
11/10	Falcons	S	1	0	1	0.0	0.0	0	0	1	0	0	0	0	0	0	0	0	0	0	0 (0 (0	0	0	W	25-15
11/20	at Ravens											ON IN	ACT	IVE L	IST											L	3-13
11/27	Broncos											ON IN	ACT	IVE L	IST											W	23-10
12/11	at Seahawks	S	1	0	1	0.0	0.0	0	0	0	0	0	0	0	0	0	0	0	0	0	0 (0 (0	0	0	W	30-24
12/18	Steelers	S	1	0	1	0.0	0.0	0	0	0	0	0	0	0	0	0	0	0	0	0	0 (0 (0	0	0	L	16-24
12/24	Lions	S	4	4	0	0.0	0.0	0	0	0	0	0	0	0	0	0	0	0	0	0	0 (0 (0	0	0	W	37-23
01/01	at Buccaneer	s P	2	1	1	0.0	0.0	0	0	0	0	0	0	0	0	0	0	0	0	0	0 (0 (0	0	0	L	24-30
2022 TO	TALS	14-10	54	41	13	0.0	0.0	2	1	1	0	0	0	0	1	1	0	0	0	1	0 1	0	0	0	0	6-10	

^{+ -} Overtime



MARQUIS HAYNES SR.'S NFL REGULAR SEASON DEFENSIVE STATISTICS

							TA	CKLES					NTERO	EPTI	ONS			0. F	UMB				ST		
DATE	TEAM	GP	GS	TK	S	A	TFL	YDS	SK	YDS	QBH	NO	YDS	LG	TD	PD	FF	FR	TD	YDS	TK	S	Α	FF	FR
2018	Panthers	4	0	2	1	1	0	0	0.0	0.0	0	0	0	0	0	0	0	0	0	0	2	0	2	0	0
2019	Panthers	11	0	10	4	6	1	7	1.0	7.0	2	0	0	0	0	0	0	1	0	15	2	1	1	0	0
2020	Panthers	15	0	18	15	3	4	23	4.0	19.0	5	0	0	0	0	1	1	2	0	1	0	0	0	0	0
2021	Panthers	17	0	20	9	11	3	29	3.0	29.0	5	0	0	0	0	1	0	0	0	0	0	0	0	0	0
2022	Panthers	16	0	24	15	9	7	45	5.0	41.0	13	0	0	0	0	4	0	1	1	44	3	3	0	0	0
NFL TO	TALS	63	0	74	44	30	15	104	13.0	96.0	25	0	0	0	0	6	1	4	1	60	7	4	3	0	0

						T/	CKLE	S			IN	TERC	EPT	IONS			O. Fl	JMB				ST			MIS	C		
DATE	OPPONENT	P/S	TK	S	Α	SK	YDS	TFL	YDS	QBH	NO	YDS	LG	TD	PD	FF	FR	TD	YDS	TK	S	A I	i i	FR	S	A	W/L	SCORE
09/11	Browns	Р	3	1	2	0.0	0.0	1	2	0	0	0	0	0	0	0	0	0	0	0	0	0	0	0	0	0	L	24-26
09/18	at Giants	Р	4	1	3	0.0	0.0	0	0	1	0	0	0	0	0	0	0	0	0	0	0	0	0	0	0	0	L	16-19
09/25	Saints	Р	2	1	1	0.0	0.0	0	0	1	0	0	0	0	0	0	1	1	44	0	0	0	0	0	0	0	W	22-14
10/02	Cardinals	Р	2	1	1	0.0	0.0	0	0	0	0	0	0	0	0	0	0	0	0	0	0	0	0	0	0	0	L	16-26
10/09	49ers	Р	0	0	0	0.0	0.0	0	0	2	0	0	0	0	0	0	0	0	0	0	0	0	0	0	0	0	L	15-37
10/16	at Rams	Р	0	0	0	0.0	0.0	0	0	0	0	0	0	0	0	0	0	0	0	0	0	0	0	0	0	0	L	10-24
10/23	Buccaneers	Р	1	1	0	0.0	0.0	0	0	0	0	0	0	0	0	0	0	0	0	1	1	0	0	0	0	0	W	21-3
10/30	at Falcons	Р	0	0	0	0.0	0.0	0	0	1	0	0	0	0	0	0	0	0	0	0	0	0	0	0	0	0	L	34-37+
11/06	at Bengals	Р	1	1	0	0.0	0.0	0	0	0	0	0	0	0	1	0	0	0	0	0	0	0	0	0	0	0	L	21-42
11/10	Falcons	Р	3	2	1	2.0	14.0	2	14	2	0	0	0	0	0	0	0	0	0	0	0	0	0	0	0	0	W	25-15
11/20	at Ravens	Р	1	1	0	0.0	0.0	0	0	0	0	0	0	0	0	0	0	0	0	0	0	0	0	0	0	0	L	3-13
11/27	Broncos	Р	2	2	0	1.0	6.0	1	6	2	0	0	0	0	2	0	0	0	0	0	0	0	0	0	0	0	W	23-10
12/11	at Seahawks	Р	1	1	0	1.0	13.0	1	13	1	0	0	0	0	0	0	0	0	0	1	1	0	0	0	0	0	W	30-24
12/18	Steelers	Р	0	0	0	0.0	0.0	0	0	0	0	0	0	0	0	0	0	0	0	0	0	0	0	0	0	0	L	16-24
12/24	Lions	Р	0	0	0	0.0	0.0	0	0	2	0	0	0	0	1	0	0	0	0	1	1	0	0	0	0	0	W	37-23
01/01	at Buccaneers	Р	4	3	1	1.0	8.0	2	10	1	0	0	0	0	0	0	0	0	0	0	0	0	0	0	0	0	L	24-30
2022 TO	TALS	16-0	24	15	9	5.0	41.0	7	45	13	0	0	0	0	4	0	1	1	44	3	3	0	0	0	0	0	6-10	

^{+ -} Overtime





EXPERIENCE (YEARS)

NFL 11

PANTHERS

BIRTHDATE 06.8.5

ACQUIRED I SS-A7U

JOHNNY HEKKER'S NFL REGULAR SEASON PUNTING STATISTICS

						OPP.		NET					
DATE	TEAM	GP	NO.	YDS.	AVG.	RET.	YDS.	YDS.	AVG.	TB	IN20	LG	BK
2012	Rams	16	82	3,756	45.8	41	402	3,274	39.9	4	22	68	0
2013	Rams	16	78	3,609	46.3	27	79	3,450	44.2	4	19	64	0
2014	Rams	16	80	3,721	46.5	23	192	3,429	42.3	5	33	61	1
2015	Rams	16	96	4,601	47.9	35	289	4,192	43.7	6	41	68	0
2016	Rams	16	98	4,680	47.8	32	152	4,508	46.0	1	51	78	0
2017	Rams	16	65	3,113	47.9	25	152	2,881	44.3	4	30	70	0
2018	Rams	16	43	1,992	46.3	11	104	1,848	43.0	2	21	68	0
2019	Rams	16	66	3,128	47.4	23	190	2,838	42.4	5	22	71	1
2020	Rams	16	68	3,099	45.6	23	297	2,702	39.2	5	28	63	1
2021	Rams	17	51	2,252	44.2	9	60	2,172	42.6	1	23	59	0
2022	Panthers	16	75	3,644	48.6	27	231	3,293	43.9	6	35	68	0
NFL TO	TALS	177	802	37,595	46.9	276	2,148	34,587	43.0	43	325	78	3

						OPP.		NET							
DATE	OPPONENT		NO.	YDS.	AVG.	RET.	YDS.	YDS.	AVG	TB	IN20	LG	BK	W/L	SCORE
09/11	Browns	Р	5	250	50.0	5	29	221	44.2	0	0	61	0	L	24-26
09/18	at Giants	Р	5	212	42.4	0	0	212	42.4	0	4	50	0	L	16-19
09/25	Saints	Р	6	281	46.8	2	17	264	44.0	0	4	59	0	W	22-14
10/02	Cardinals	Р	4	209	52.3	3	12	197	49.3	0	1	57	0	L	16-26
10/09	49ers	Р	3	154	51.3	2	8	146	48.7	0	2	67	0	L	15-37
10/16	at Rams	Р	7	362	51.7	1	15	307	43.9	2	3	68	0	L	10-24
10/23	Buccaneers	Р	7	360	51.4	4	46	294	42.0	1	2	62	0	W	21-3
10/30	at Falcons	Р	3	141	47.0	1	19	122	40.7	0	1	52	0	L	34-37+
11/06	at Bengals	Р	5	270	54.0	3	52	218	43.6	0	2	63	0	L	21-42
11/10	Falcons	Р	5	216	43.2	2	23	193	38.6	0	2	52	0	W	25-15
11/20	at Ravens	Р	6	265	44.2	2	5	260	43.3	0	4	53	0	L	3-13
11/27	Broncos	Р	5	255	51.0	1	0	255	51.0	0	4	59	0	W	23-10
12/11	at Seahawks	Р	2	107	53.5	0	0	87	43.5	1	0	67	0	W	30-24
12/18	Steelers	Р	4	194	48.5	1	5	189	47.3	0	1	63	0	L	16-24
12/24	Lions	Р	3	117	39.0	0	0	97	32.3	1	2	52	0	W	37-23
01/01	at Buccaneers	Р	5	251	50.2	0	0	231	46.2	1	3	58	0	L	24-30
2022 TO	ITALS	16	75	3,644	48.6	27	231	3,293	43.9	6	35	68	0	6-10	
+ - Overti	ime	,													

JOHNNY HEKKER'S NFL REGULAR SEASON PASSING STATISTICS

DATE	TEAM	GP	GS	ATT.	CMP.	PCT.	YDS	AVG.	TD	INT.	LG	SK	LST	RATE
2012	Rams	16	0	3	3	100.0	42	14.0	1	0	21	0	0	158.3
2013	Rams	16	0	1	0	0.0	0	0.0	0	0	0	0	0	39.6
2014	Rams	16	0	2	2	100.0	37	18.5	0	0	19	0	0	118.8
2015	Rams	16	0	4	1	25.0	20	5.0	0	0	20	0	0	47.9
2016	Rams	16	0	2	1	50.0	4	2.0	0	0	4	0	0	56.3
2017	Rams	16	0	3	2	66.7	34	11.3	0	0	28	0	0	104.9
2018	Rams	16	0	4	2	50.0	19	4.8	0	0	12	0	0	63.5
2019	Rams	16	0	3	2	66.7	28	9.3	0	1	23	0	0	56.9
2020	Rams	16	0	0	0	0.0	0	0.0	0	0	0	0	0	0.0
2021	Rams	17	0	1	1	100.0	2	2.0	0	0	2	0	0	79.2
2022	Panthers	16	0	0	0	0.0	0	0.0	0	0	0	0	0	0.0
TOTALS		177	0	23	14	60.9	186	8.1	1	1	28	0	0	82.9

JOHNNY HEKKER'S NFL REGULAR SEASON RUSHING STATISTICS

DATE	TEAM	NO.	YDS.	AVG.	LG	TD
2012	Rams	1	-9	-9.0	0	0
2013	Rams	0	0	0.0	0	0
2014	Rams	0	0	0.0	0	0
2015	Rams	0	0	0.0	0	0
2016	Rams	0	0	0.0	0	0
2017	Rams	0	0	0.0	0	0
2018	Rams	1	3	3.0	3	0
2019	Rams	0	0	0.0	0	0
2020	Rams	0	0	0.0	0	0
2021	Rams	1	0	0.0	0	0
2022	Panthers	0	0	0.0	0	0
TOTALS		3	-6	-2.0	3	0

JOHNNY HEKKER'S NFL REGULAR SEASON PASSING/RUSHING STATISTICS

								PASS	ING							RUS	SHING		
DATE	TEAM	GP	GS	ATT.	CMP.	PCT.	YDS	AVG.	TD	INT.	LG	SK	LST	RATE	NO.	YDS.	AVG.	LG	TD
2012	Rams	16	0	3	3	100.0	42	14.0	1	0	21	0	0	158.3	1	-9	-9.0	0	0
2013	Rams	16	0	1	0	0.0	0	0.0	0	0	0	0	0	39.6	0	0	0.0	0	0
2014	Rams	16	0	2	2	100.0	37	18.5	0	0	19	0	0	118.8	0	0	0.0	0	0
2015	Rams	16	0	4	1	25.0	20	5.0	0	0	20	0	0	47.9	0	0	0.0	0	0
2016	Rams	16	0	2	1	50.0	4	2.0	0	0	4	0	0	56.3	0	0	0.0	0	0
2017	Rams	16	0	3	2	66.7	34	11.3	0	0	28	0	0	104.9	0	0	0.0	0	0
2018	Rams	16	0	4	2	50.0	19	4.8	0	0	12	0	0	63.5	1	3	3.0	3	0
2019	Rams	16	0	3	2	66.7	28	9.3	0	1	23	0	0	56.9	0	0	0.0	0	0
2020	Rams	16	0	0	0	0.0	0	0.0	0	0	0	0	0	0.0	0	0	0.0	0	0
2021	Rams	17	0	1	1	100.0	2	2.0	0	0	2	0	0	79.2	1	0	0.0	0	0
2022	Panthers	16	0	0	0	0.0	0	0.0	0	0	0	0	0	0.0	0	0	0.0	0	0
TOTALS		177	0	23	14	60.9	186	8.1	1	1	28	0	0	82.9	3	-6	-2.0	3	0

							PA	SSING							RUSHIN	IG			
DATE	OPPONENT	P/S	ATT	CMP	YDS	PCT	Y/A	Y/C	TD	INT	LG	SK/YD	RATE	ATT	YDS	LG	TD	W/L	SCORE
09/11	Browns	Р	0	0	0	0.0	0.0	0.0	0	0	0	0/0	0.0	0	0	0	0	L	24-26
09/18	at Giants	P	0	0	0	0.0	0.0	0.0	0	0	0	0/0	0.0	0	0	0	0	L	16-19
09/25	Saints	Р	0	0	0	0.0	0.0	0.0	0	0	0	0/0	0.0	0	0	0	0	W	22-14
10/02	Cardinals	P	0	0	0	0.0	0.0	0.0	0	0	0	0/0	0.0	0	0	0	0	L	16-26
10/09	49ers	Р	0	0	0	0.0	0.0	0.0	0	0	0	0/0	0.0	0	0	0	0	L	15-37
10/16	at Rams	Р	0	0	0	0.0	0.0	0.0	0	0	0	0/0	0.0	0	0	0	0	L	10-24
10/23	Buccaneers	Р	0	0	0	0.0	0.0	0.0	0	0	0	0/0	0.0	0	0	0	0	W	21-3
10/30	at Falcons	P	0	0	0	0.0	0.0	0.0	0	0	0	0/0	0.0	0	0	0	0	L	34-37+
11/06	at Bengals	Р	0	0	0	0.0	0.0	0.0	0	0	0	0/0	0.0	0	0	0	0	L	21-42
11/10	Falcons	P	0	0	0	0.0	0.0	0.0	0	0	0	0/0	0.0	0	0	0	0	W	25-15
11/20	at Ravens	Р	0	0	0	0.0	0.0	0.0	0	0	0	0/0	0.0	0	0	0	0	L	3-13
11/27	Broncos	P	0	0	0	0.0	0.0	0.0	0	0	0	0/0	0.0	0	0	0	0	W	23-10
12/11	at Seahawks	Р	0	0	0	0.0	0.0	0.0	0	0	0	0/0	0.0	0	0	0	0	W	30-24
12/18	Steelers	Р	0	0	0	0.0	0.0	0.0	0	0	0	0/0	0.0	0	0	0	0	L	16-24
12/24	Lions	Р	0	0	0	0.0	0.0	0.0	0	0	0	0/0	0.0	0	0	0	0	W	37-23
01/01	at Buccaneers	Р	0	0	0	0.0	0.0	0.0	0	0	0	0/0	0.0	0	0	0	0	L	24-30
2022 TO	ITALS	16-0	0	0	0	0.0	0.0	0.0	0	0	0	0/0	0.0	0	0	0	0	6-10	

^{+ -} Overtime



NFL

3

9.30.98

ACQUIRED TR-21 JAX

CJ HENDERSON'S NFL REGULAR SEASON DEFENSIVE STATISTICS

							TAC	(LES				I	NTERC	EPT	ONS	;		0. F	UMB				ST			MIS	C
DATE	TEAM	GP	GS	TK	S	Α	TFL	YDS	SK	YDS	QBH	NO	YDS	LG	TD	PD	FF	FR	TD	YDS	ΤK	S	A	FF	FR	S	A
2020	Jaguars	8	8	36	27	9	0	0	0.0	0.0	0	1	22	22	0	6	1	0	0	0	0	0	0	0	0	0	0
2021	Jaguars	2	2	8	6	2	1	0	0.0	0.0	0	0	0	0	0	0	0	0	0	0	0	0	0	0	0	0	0
2021	Panthers	11	5	31	25	6	0	0	0.0	0.0	0	0	0	0	0	2	0	0	0	0	0	0	0	0	0	0	0
2021	TOTAL	13	7	39	31	8	1	0	0.0	0.0	0	0	0	0	0	2	0	0	0	0	0	0	0	0	0	0	0
2022	Panthers	16	9	54	47	7	2	3	0.0	0.0	0	2	74	54	0	6	0	0	0	0	0	0	0	0	1	0	0
NFL TO	TALS	37	24	129	105	24	3	3	0.0	0.0	0	3	96	54	0	14	1	0	0	0	0	0	0	0	1	0	0

2022 CAME-RY-GAME RECIII AR-SEASON STATISTICS (PANTHERS)

LULL	UAME DI	UMME INEU	ULN	IIN	JI	יטח.	JN J	IN	IIII	103	(I A	MIII	LN	IJ,														
						II.	CKLE	S			IN	ITERC	EPT	IONS			0. Fl	JMB				ST			MIS	C		
DATE	OPPONENT	P/S	TK	8	A	SK	YDS	TFL	YDS	QBH	NO	YDS	LG	TD	PD	FF	FR	TD	YDS	TK	S	A F	F F	R	S	A	W/L/T	SCORE
09/11	Browns	Р	3	2	1	0.0	0.0	0	0	0	0	0	0	0	1	0	0	0	0	0	0	0	0	0	0	0	L	24-26
09/18	at Giants	Р	3	2	1	0.0	0.0	0	0	0	0	0	0	0	0	0	0	0	0	0	0	0	0	0	0	0	L	16-19
09/25	Saints	Р	6	6	0	0.0	0.0	0	0	0	0	0	0	0	0	0	0	0	0	0	0	0	0	0	0	0	W	22-14
10/02	Cardinals	Р	4	4	0	0.0	0.0	1	2	0	0	0	0	0	0	0	0	0	0	0	0	0	0	0	0	0	L	16-26
10/09	49ers	Р	0	(0 (0.0	0.0	0	0	0	0	0	0	0	0	0	0	0	0	0	0	0	0	0	0	0	L	15-37
10/16	at Rams	S	5	4	1	0.0	0.0	0	0	0	0	0	0	0	0	0	0	0	0	0	0	0	0	0	0	0	L	10-24
10/23	Buccaneers	S	4	3	1	0.0	0.0	0	0	0	0	0	0	0	0	0	0	0	0	0	0	0	0	0	0	0	W	21-3
10/30	at Falcons	Р	0	(0 (0.0	0.0	0	0	0	1	54	54	0	2	0	0	0	0	0	0	0	0	0	0	0	L	34-37+
11/06	at Bengals	S	8	6	2	0.0	0.0	0	0	0	0	0	0	0	0	0	0	0	0	0	0	0	0	0	0	0	L	21-42
11/10	Falcons	Р	1	1	. 0	0.0	0.0	0	0	0	0	0	0	0	0	0	0	0	0	0	0	0	0	0	0	0	W	25-15
11/20	at Ravens	S	10	10	0 (0.0	0.0	1	1	0	0	0	0	0	0	0	0	0	0	0	0	0	0	0	0	0	L	3-13
11/27	Broncos	S	4	4	0	0.0	0.0	0	0	0	0	0	0	0	0	0	0	0	0	0	0	0	0	0	0	0	W	23-10
12/11	at Seahawks	S	2	1	. 1	0.0	0.0	0	0	0	1	20	20	0	2	0	0	0	0	0	0	0	0	0	0	0	W	30-24
12/18	Steelers	S	0	(0 (0.0	0.0	0	0	0	0	0	0	0	0	0	0	0	0	0	0	0	0	0	0	0	L	16-24
12/24	Lions	S	0	(0 (0.0	0.0	0	0	0	0	0	0	0	0	0	0	0	0	0	0	0	0	1	0	0	W	37-23
01/01	at Buccaneer	s S	4	4	0	0.0	0.0	0	0	0	0	0	0	0	1	0	0	0	0	0	0	0	0	0	0	0	L	24-30
2022 TO	TALS	16-9	54	47	7	0.0	0.0	2	3	0	2	74	54	0	6	0	0	0	0	0	0	0	0	1	0	0	6-10	

^{+ -} Overtime



GAVIN HESLOP'S NFL REGULAR SEASON DEFENSIVE STATISTICS

							T/	ACKLE	S				NTERC	EPT	IONS			0. F	UMB				ST			MIS	C
DATE	TEAM	GP	GS	ΤK	S	A	TFL	YDS	SK	YDS	QBH	NO	YDS	LG	TD	PD	FF	FR	TD	YDS	TK	S	A	FF	FR	S	Α
2020	Seahawks	0	0	0	0	0	0	0	0.0	0.0	0	0	0	0	0	0	0	0	0	0	0	0	0	0	0	0	0
2021	Seahawks	3	0	0	0	0	0	0	0.0	0.0	0	0	0	0	0	0	0	0	0	0	1	1	0	0	0	0	0
NFL TO	TALS	3	0	0	0	0	0	0	0.0	0.0	0	0	0	0	0	0	0	0	0	0	1	1	0	0	0	0	0

						U:	CKL	S					NTE	RCE	31	ONS			0. F	UMI	3				ST			М	SC		
DATE	OPPONENT P/S	T	K	S	1	K	YDS	TFL	YDS	QB	Н	NO) YE	DS L	.G	TD I	PD	FF	FR	TD	YD	S	TK	S	A	FF	FR	S	Α	W/L	SCORE
09/11	at Titans												1	NOT (ON	ROS1	ER													W	21-20
09/18	Panthers												1	NOT (NC	ROS1	ER													W	19-16
09/26	Cowboys												1	NOT (ON	ROS1	ER													L	16-23
10/02	Bears												1	NOT (NC	ROS1	ER													W	20-12
10/09	at Packers												1	NOT (ON	ROS1	ER													W	27-22
10/16	Ravens												1	NOT (NC	ROS1	ER													W	24-20
10/23	at Jaguars												1	NOT (ON	ROS1	ER													W	23-17
10/30	at Seahawks												1	NOT (NC	ROS1	ER													L	13-27
11/13	Texans												1	NOT (ON	ROS1	ER													W	24-16
11/20	Lions												1	NOT (NC	ROS1	ER													L	18-31
11/24	at Cowboys												1	NOT (NC	ROS1	ER													L	20-28
12/04	Commanders												1	NOT (NC	ROS1	ER													T	20-20
12/11	Eagles												1	NOT (ON	ROS1	ER													L	22-48
12/18	at Commanders												1	NOT (NC	ROS1	ER													W	20-12
12/24	at Vikings												1	NOT (NC	ROS1	ER													L	24-27
01/01	Colts												1	NOT (NC	ROS1	ER													W	38-10
2022 TO	TALS	()	0 (0.	.0	0.0	0	0	1	0	0)	0	0	0	0	0	0	0		0	0	0	0	0	0	0	0	9-6-1	





17 WR

EXPERIENCE (YEARS)

NFL

PANTHERS

10.7.94

UFA-22 CLE

RASHARD HIGGINS' NFL REGULAR SEASON RUSHING/RECEIVING STATISTICS

					RE	CEIVING				R	RUSHING		
DATE	TEAM	GP	GS	NO.	YDS.	AVG.	LG	TD	NO.	YDS.	AVG.	LG	TD
2016	Browns	16	0	6	77	12.8	19	0	0	0	0.0	0	0
2017	Browns	15	4	27	312	11.6	56t	2	1	4	4.0	4	0
2018	Browns	13	1	39	572	14.7	40	4	0	0	0.0	0	0
2019	Browns	10	1	4	55	13.8	35	1	0	0	0.0	0	0
2020	Browns	13	6	37	599	16.2	43	4	0	0	0.0	0	0
2021	Browns	15	4	24	275	11.5	21	1	0	0	0.0	0	0
2022	Panthers	3	0	0	0	0.0	0	0	0	0	0.0	0	0
NFL TO	TALS	85	16	137	1,890	13.8	56T	12	1	4	4.0	4	0

RASHARD HIGGINS' NFL REGULAR SEASON RETURN STATISTICS

			KICKO	FF RETURNS					PUNT RET	TURNS		
DATE	TEAM	RET.	YDS.	AVG.	LG	TD	NO.	FC	YDS.	AVG.	LG	TD
2016	Browns	0	0	0.0	0	0	0	0	0	0.0	0	0
2017	Browns	0	0	0.0	0	0	0	0	0	0.0	0	0
2018	Browns	0	0	0.0	0	0	0	0	0	0.0	0	0
2019	Browns	1	8	8.0	8	0	0	0	0	0.0	0	0
2020	Browns	0	0	0.0	0	0	0	0	0	0.0	0	0
2021	Browns	0	0	0.0	0	0	0	0	0	0.0	0	0
2022	Panthers	0	0	0.0	0	0	0	0	0	0.0	0	0
NFL TO	TALS	1	8	8.0	8	0	0	0	0	0.0	0	0

100-YARD RECEIVING GAMES (1): REGULAR SEASON

DATE	TEAM	NO.	YDS.	AVG.	LG	TD
10/25/20	at Bengals	6	110	18.3	30	0

				RECI	EIVING				RUS	SHING				
DATE	OPPONENT	P/S	NO.	YDS.	AVG.	LG	TD	NO.	YDS.	AVG.	LG	TD	W/L	SCORE
09/11	Browns					DID NO	T PLAY (NO	N-INJURY)					L	24-26
09/18	at Giants					DID NO	T PLAY (NO	N-INJURY)					L	16-19
09/25	Saints	Р	0	0	0.0	0	0	0	0	0.0	0	0	W	22-14
10/02	Cardinals	Р	0	0	0.0	0	0	0	0	0.0	0	0	L	16-26
10/09	49ers					10	N INACTIVE	LIST					L	15-37
10/16	at Rams	Р	0	0	0.0	0	0	0	0	0.0	0	0	L	10-24
10/23	Buccaneers					DID NO	T PLAY (NO	N-INJURY)					W	21-3
10/30	at Falcons					10	N INACTIVE	LIST					L	34-37+
11/06	at Bengals					10	N INACTIVE	LIST					L	21-42
11/10	Falcons						INACTIV	E					W	25-15
11/20	at Ravens					10	N INACTIVE	LIST					L	3-13
11/27	Broncos					DID NO	T PLAY (NO	N-INJURY)					W	23-10
12/11	at Seahawks					10	N INACTIVE	LIST					W	30-24
12/18	Steelers					DID NO	T PLAY (NO	N-INJURY)					L	16-24
12/24	Lions					10	N INACTIVE	LIST					W	37-23
01/01	at Buccaneers					10	N INACTIVE	LIST					L	24-30
2022 TO	TALS	3-0	0	0	0.0	0	0	0	0	0.0	0	0	6-10	

^{+ -} Overtime



JAYCEE HORN'S NFL REGULAR SEASON DEFENSIVE STATISTICS

							TA	CKLES					NTERO	EPT	IONS			0. F	UMB				ST			MIS	C
DATE	TEAM	GP	GS	TK	S	Α	TFL	YDS	SK	YDS	QBH	NO	YDS	LG	TD	PD	FF	FR	TD	YDS	TK	S	A	FF	FR	S	Α
2021	Panthers	3	3	5	3	2	0	0	0.0	0.0	0	1	13	13	0	1	0	0	0	0	0	0	0	0	0	0	0
2022	Panthers	13	13	53	37	16	2	2	0.0	0.0	1	3	49	31	0	7	0	0	0	0	0	0	0	0	0	0	0
NFL TO	TALS	16	16	58	40	18	2	2	0.0	0.0	1	4	62	31	0	8	0	0	0	0	0	0	0	0	0	0	0

						TA	CKLES	S			IN	TERC	EPT	IONS			0. FI	UMB			5	T			MISO	C		
DATE	OPPONENT	P/S	TK	S	A	SK	YDS	TFL	YDS	QBH	NO	YDS	LG	TD	PD	FF	FR	TD	YDS	TK	S	\ FI	F	R	S	Α	W/L	SCORE
09/11	Browns	S	5	4	1	0.0	0.0	0	0	0	0	0	0	0	0	0	0	0	0	0	0 () () (0	0	0	L	24-26
09/18	at Giants	S	3	2	1	0.0	0.0	0	0	0	0	0	0	0	0	0	0	0	0	0	0 () () (0	0	0	L	16-19
09/25	Saints	S	2	1	1	0.0	0.0	0	0	1	1	0	0	0	3	0	0	0	0	0	0 () () (0	0	0	W	22-14
10/02	Cardinals	S	6	2	4	0.0	0.0	0	0	0	0	0	0	0	1	0	0	0	0	0	0 () () (0	0	0	L	16-26
10/09	49ers	S	1	1	0	0.0	0.0	0	0	0	0	0	0	0	0	0	0	0	0	0	0 () () (0	0	0	L	15-37
10/16	at Rams										(ON IN	ACTI	VE L	IST												L	10-24
10/23	Buccaneers										(ON IN	ACTI	VE L	IST												W	21-3
10/30	at Falcons	S	2	1	1	0.0	0.0	1	1	0	0	0	0	0	0	0	0	0	0	0	0 () () (0	0	0	L	34-37+
11/06	at Bengals	S	6	5	1	0.0	0.0	0	0	0	0	0	0	0	0	0	0	0	0	0	0 () () (0	0	0	L	21-42
11/10	Falcons	S	3	1	2	0.0	0.0	0	0	0	1	18	18	0	1	0	0	0	0	0	0 () () (0	0	0	W	25-15
11/20	at Ravens	S	4	4	0	0.0	0.0	1	1	0	0	0	0	0	0	0	0	0	0	0	0 () () (0	0	0	L	3-13
11/27	Broncos	S	6	4	2	0.0	0.0	0	0	0	0	0	0	0	0	0	0	0	0	0	0 () () (0	0	0	W	23-10
12/11	at Seahawks	S	6	5	1	0.0	0.0	0	0	0	1	31	31	0	2	0	0	0	0	0	0 () () (0	0	0	W	30-24
12/18	Steelers	S	3	2	1	0.0	0.0	0	0	0	0	0	0	0	0	0	0	0	0	0	0 () () (0	0	0	L	16-24
12/24	Lions	S	6	5	1	0.0	0.0	0	0	0	0	0	0	0	0	0	0	0	0	0	0 () () (0	0	0	W	37-23
01/01	at Buccaneers										II	NJUR	ED R	ESE	RVE												L	24-30
2022 TO	TALS	13-13	53	37	16	0.0	0.0	2	2	1	3	49	31	0	7	0	0	0	0	0	0 () (1	0	0	0	6-10	

^{+ -} Overtime



PHIL HOSKINS' NFL REGULAR SEASON DEFENSIVE STATISTICS

							T/	ACKLE	S			I	NTERC	EPT	IONS			0. F	UMB				ST			MIS	C
DATE	TEAM	GP	GS	TK	S	A	TFL	YDS	SK	YDS	QBH	NO	YDS	LG	TD	PD	FF	FR	TD	YDS	TK	S	A	FF	FR	S	Α
2021	Panthers	3	0	4	3	1	1	8	1.0	8.0	1	0	0	0	0	0	0	0	0	0	0	0	0	0	0	0	0
2022	Panthers	4	0	2	1	1	0	0	0.0	0.0	0	0	0	0	0	0	0	0	0	0	0	0	0	0	0	0	0
NFL TO	TALS	7	0	6	4	2	1	8	1.0	8.0	1	0	0	0	0	0	0	0	0	0	0	0	0	0	0	0	0

						T	ACKLE	S			П	NTERCI	EPTI	ONS		ı	0. F	UMB	}			ST			ΜI	SC		
DATE	OPPONENT	P/S	TK	S	A	SK	YDS	TFL	YDS	QBH	NO	YDS	LG	TD	PD	FF	FR	TD	YDS	TK	S	Α	FF	FR	S	A	W/L	SCORE
09/11	Browns	Р	2	1	1	0.0	0.0	0	0	0	0	0	0	0	0	0	0	0	0	0	0	0	0	0	0	0	L	24-26
09/18	at Giants											ON II	NAC'	TIVE	LIS	Γ											L	16-19
09/25	Saints											ON II	NAC'	TIVE	LIST	Γ											W	22-14
10/02	Cardinals											ON II	NAC	TIVE	LIS	Γ											L	16-26
10/09	49ers	Р	0	0	0	0.0	0.0	0	0	0	0	0	0	0	0	0	0	0	0	0	0	0	0	0	0	0	L	15-37
10/16	at Rams	Р	0	0	0	0.0	0.0	0	0	0	0	0	0	0	0	0	0	0	0	0	0	0	0	0	0	0	L	10-24
10/23	Buccaneers											DIE	ON C	T PL	AY												W	21-3
10/30	at Falcons											PRAG	CTIC	E SQ	UAE)											L	34-37+
11/06	at Bengals											PRAG	CTIC	E SQ	UAD)											L	21-42
11/10	Falcons											PRAG	CTIC	E SQ	UAD)											W	25-15
11/20	at Ravens											PRAG	CTIC	E SQ	UAD)											L	3-13
11/27	Broncos											PRAG	CTIC	E SQ	UAD)											W	23-10
12/11	at Seahawks											PRAG	CTIC	E SQ	UAD)											W	30-24
12/18	Steelers											PRAG	CTIC	E SQ	UAD)											L	16-24
12/24	Lions											PRAG	CTIC	E SQ	UAD)											W	37-23
01/01	at Buccaneers											PRAG	CTIC	E SQ	UAE)											L	24-30
2022 TO	TALS	3-0	2	1	1	0.0	0.0	0	0	0	0	0	0	0	0	0	0	0	0	0	0	0	0	0	0	0	6-10	

^{+ -} Overtime





30 RR

EXP	ERI	ENCE	E (YE	ARS)

NFL PANTHERS

6.11.99

ACQUIRED

D4-21

CHUBA HUBBARD'S NFL REGULAR SEASON RUSHING/RECEIVING STATISTICS

					RUS	HING				REC	EIVING		
DATE	TEAM	GP	GS	NO.	YDS.	AVG.	LG	TD	NO.	YDS.	AVG.	LG	TD
2021	Panthers	17	10	172	612	3.6	26	5	25	174	7.0	33	1
2022	Panthers	14	2	74	397	5.4	35	2	14	171	12.2	45	0
NFL TO	TALS	31	12	246	1,009	4.1	35	7	39	345	8.8	45	1

CHUBA HUBBARD'S NFL REGULAR SEASON RETURN STATISTICS

			KICKOFI	RETURNS					PUNT RETUR	RNS		
DATE	TEAM	RET.	YDS.	AVG.	LG	TD	NO.	FC	YDS.	AVG.	LG	TD
2021	Panthers	1	21	21.0	21	0	0	0	0	0.0	0	0
2022	Panthers	5	104	20.8	36	0	0	0	0	0.0	0	0
NFL TO	TALS	6	125	20.8	36	0	0	0	0	0.0	0	0

100-YARD RUSHING GAMES (2): REGULAR SEASON

DATE	TEAM	ATT.	YDS.	AVG.	LG	TD
10/10/21	EAGLES	24	101	4.2	26	0
12/24/22	LIONS	12	125	10.4	35	0

2022 GAME-BY-GAME REGULAR-SEASON STATISTICS (PANTHERS)

				RU	SHING				REC	EIVING				
DATE	OPPONENT	P/S	NO.	YDS.	AVG.	LG	TD	NO.	YDS.	AVG.	LG	TD	W/L	SCORE
09/11	Browns	Р	1	3	3.0	3	0	0	0	0.0	0	0	L	24-26
09/18	at Giants	Р	0	0	0.0	0	0	0	0	0.0	0	0	L	16-19
09/25	Saints	Р	3	25	8.3	14	0	0	0	0.0	0	0	W	22-14
10/02	Cardinals	Р	0	0	0.0	0	0	0	0	0.0	0	0	L	16-26
10/09	49ers	Р	0	0	0.0	0	0	0	0	0.0	0	0	L	15-37
10/16	at Rams	Р	2	6	3.0	4	0	1	1	1.0	1	0	L	10-24
10/23	Buccaneers	S	9	63	7.0	17t	1	2	10	5.0	7	0	W	21-3
10/30	at Falcons					10	INACTIV	E LIST					L	34-37+
11/06	at Bengals					010	INACTIV	E LIST					L	21-42
11/10	Falcons	Р	5	14	2.8	5	0	0	0	0.0	0	0	W	25-15
11/20	at Ravens	Р	4	0	0.0	2	0	2	25	12.5	15	0	L	3-13
11/27	Broncos	Р	17	65	3.8	12	0	0	0	0.0	0	0	W	23-10
12/11	at Seahawks	Р	14	74	5.3	12	1	3	25	8.3	17	0	W	30-24
12/18	Steelers	Р	4	10	2.5	3	0	3	57	19.0	45	0	L	16-24
12/24	Lions	S	12	125	10.4	35	0	0	0	0.0	0	0	W	37-23
01/01	at Buccaneers	Р	3	12	4.0	7	0	3	53	17.7	24	0	L	24-30
2022 TO	ITALS	14-2	74	397	5.4	35	2	14	171	12.2	45	0	6-10	

+ - Overtime





99 DT

EXPERIENCE (YEARS)

NFL

1

1.11.94

FA-22 WAS

MATT IOANNIDIS' NFL REGULAR SEASON DEFENSIVE STATISTICS

PANTHERS

							TA	CKLES	;			I	NTERC	EPTI	ONS			0. F	UMB				ST			MIS	C
DATE	TEAM	GP	GS	TK	S	Α	TFL	YDS	SK	YDS	QBH	NO	YDS	LG	TD	PD	FF	FR	TD	YDS	ΤK	S	Α	FF	FR	S	A
2016	Redskins	10	0	8	6	2	0	0	0.0	0.0	0	0	0	0	0	0	0	0	0	0	0	0	0	0	0	0	0
2017	Redskins	14	10	27	13	14	3	21	4.5	33.5	17	0	0	0	0	0	1	0	0	0	0	0	0	0	0	0	0
2018	Redskins	14	9	31	23	8	6	32	7.5	40.0	11	0	0	0	0	0	1	1	0	0	0	0	0	0	0	0	0
2019	Redskins	16	15	64	42	22	11	48	8.5	48.0	16	0	0	0	0	1	0	0	0	0	0	0	0	0	0	0	0
2020	Football Team	3	0	7	5	2	2	4	1.5	8.5	4	0	0	0	0	0	0	0	0	0	0	0	0	0	0	0	0
2021	Football Team	16	6	38	16	22	3	13	2.5	10.5	11	0	0	0	0	0	0	0	0	0	0	0	0	0	0	0	0
2022	Panthers	13	13	37	17	20	5	13	1.0	5.0	9	0	0	0	0	1	1	0	0	0	0	0	0	0	0	0	0
NFL TO	TALS	86	53	212	122	90	30	131	25.5	145.5	68	0	0	0	0	2	3	1	0	0	0	0	0	0	0	0	0

						TA	CKLES	S			IN	TERC	EPT	IONS			0. F	UMB	}			ST			MIS	C		
DATE	OPPONENT	P/S	TK	S	A	SK	YDS	TFL	YDS	QBH	NO	YDS	LG	TD	PD	FF	FR	TD	YDS	TK	S	A	FF	FR	S	A	W/L	SCORE
09/11	Browns	S	4	0	4	0.0	0.0	0	0	1	0	0	0	0	0	0	0	0	0	0	0	0	0	0	0	0	L	24-26
09/18	at Giants	S	2	1	1	1.0	5.0	1	5	1	0	0	0	0	0	0	0	0	0	0	0	0	0	0	0	0	L	16-19
09/25	Saints	S	1	1	0	0.0	0.0	1	1	0	0	0	0	0	0	0	0	0	0	0	0	0	0	0	0	0	W	22-14
10/02	Cardinals	S	4	2	2	0.0	0.0	0	0	1	0	0	0	0	0	0	0	0	0	0	0	0	0	0	0	0	L	16-26
10/09	49ers	S	0	0	0	0.0	0.0	0	0	1	0	0	0	0	0	0	0	0	0	0	0	0	0	0	0	0	L	15-37
10/16	at Rams	S	4	0	4	0.0	0.0	0	0	0	0	0	0	0	0	0	0	0	0	0	0	0	0	0	0	0	L	10-24
10/23	Buccaneers										-	ON IN	ACTI	IVE L	IST												W	21-3
10/30	at Falcons	S	4	3	1	0.0	0.0	0	0	1	0	0	0	0	0	1	0	0	0	0	0	0	0	0	0	0	L	34-37+
11/06	at Bengals	S	1	0	1	0.0	0.0	0	0	1	0	0	0	0	0	0	0	0	0	0	0	0	0	0	0	0	L	21-42
11/10	Falcons	S	3	2	1	0.0	0.0	1	6	2	0	0	0	0	0	0	0	0	0	0	0	0	0	0	0	0	W	25-15
11/20	at Ravens										-	ON IN	ACTI	IVE L	IST												L	3-13
11/27	Broncos											ON IN	ACTI	IVE L	IST												W	23-10
12/11	at Seahawks	S	1	1	0	0.0	0.0	0	0	0	0	0	0	0	0	0	0	0	0	0	0	0	0	0	0	0	W	30-24
12/18	Steelers	S	6	4	2	0.0	0.0	1	1	0	0	0	0	0	1	0	0	0	0	0	0	0	0	0	0	0	L	16-24
12/24	Lions	S	4	2	2	0.0	0.0	1	0	0	0	0	0	0	0	0	0	0	0	0	0	0	0	0	0	0	W	37-23
01/01	at Buccaneers	S	3	1	2	0.0	0.0	0	0	1	0	0	0	0	0	0	0	0	0	0	0	0	0	0	0	0	L	24-30
2022 TO		13-13	37	17	20	1.0	5.0	5	13	9	0	0	0	0	1	1	0	0	0	0	0	0	0	0	0	0	6-10	

^{+ -} Overtime



JOEL IYIEGBUNIWE'S NFL REGULAR SEASON DEFENSIVE STATISTICS

							T	ACKLE	S			I	NTERC	EPT	IONS			0. F	UMB				ST			MIS	C
DATE	TEAM	GP	GS	TK	S	A	TFL	YDS	SK	YDS	QBH	NO	YDS	LG	TD	PD	FF	FR	TD	YDS	TK	S	A	FF	FR	S	Α
2018	Bears	16	0	3	3	0	1	6	0.0	0.0	0	0	0	0	0	0	0	0	0	0	6	6	0	0	0	0	0
2019	Bears	15	0	0	0	0	0	0	0.0	0.0	0	0	0	0	0	0	0	0	0	0	4	3	1	0	0	0	0
2020	Bears	16	0	2	2	0	0	0	0.0	0.0	0	0	0	0	0	0	0	0	0	0	10	7	3	0	0	0	0
2021	Bears	11	0	0	0	0	0	0	0.0	0.0	0	0	0	0	0	0	0	0	0	0	4	4	0	1	0	0	0
2022	Seahawks	1	0	0	0	0	0	0	0.0	0.0	0	0	0	0	0	0	0	0	0	0	0	0	0	0	0	0	0
2022	Panthers	1	0	0	0	0	0	0	0.0	0.0	0	0	0	0	0	0	0	0	0	0	2	1	1	0	0	0	0
2022	TOTAL	2	0	0	0	0	0	0	0.0	0.0	0	0	0	0	0	0	0	0	0	0	2	1	1	0	0	0	0
NFL TO	TALS	60	0	5	5	0	1	6	0.0	0.0	0	0	0	0	0	0	0	0	0	0	26	21	5	1	0	0	0

						Ţ	ACKL	ES				INTER	CEPT	IONS		0. F	UMB				ST			MI	SC		
DATE	OPPONENT	P/S	TK	S	Α	SK	YDS	TFL	YDS	QBH	N	O YDS	LG	TD PD	F	FR	TD	YDS	П	S	A	FF	FR	S	A	W/L	SCORE
09/12	Broncos											NO	OT ON	ROSTE	?											W	17-16
09/18	at 49ers											NO	OT ON	ROSTE	?											L	7-27
09/25	Falcons											NO	OT ON	ROSTE	?											L	23-27
10/02	at Lions											NO	OT ON	ROSTE	?											W	48-45
10/09	at Saints											NO	OT ON	ROSTE	?											L	32-39
10/16	Cardinals											NO	OT ON	ROSTE	?											W	19-9
10/23	at Chargers											NO	OT ON	ROSTE	?											W	37-23
10/30	Giants											NO	OT ON	ROSTE	?											W	27-13
11/06	at Cardinals											NO	OT ON	ROSTE	?											W	31-21
11/13	at Buccaneers											NO	OT ON	ROSTE	?											L	16-21
										We	ent	from S		wks to	,												
11/20	at Ravens	Р	0	0	0	0.0	0.0	0	0	0		0 0	-	0 0	_		0	0	1	. 1	0	0	0	0	0	L	3-13
										We	ent			ers to S		awks											
11/27	Raiders											NO	OT ON	ROSTE	?											L	34-40+
12/04	at Rams											NO	OT ON	ROSTE	?											W	27-23
12/11	Panthers	P	0	0	0	0.0	0.0	0	0	0		0 0	0 (0 0	(0 (0	0	(0	0	0	0	0	0	L	24-30
12/15	49ers											NO	OT ON	ROSTE	?											L	13-21
12/24	at Chiefs											NO	OT ON	ROSTE	?											L	10-24
2022 TO	TALS	2-0	0	0	0	0.0	0.0	0	0	0		0 0	0	0 0	(0 (0	0	1	1	0	0	0	0	0	7-9	

^{+ -} Overtime



DONTE JACKSON'S NFL REGULAR SEASON DEFENSIVE STATISTICS

							TAC	KLES					NTERO	CEPTI	ONS			0. FI	JMB				ST		
DATE	TEAM	GP	GS	TK	S	Α	TFL	YDS	SK	YDS	QBH	NO	YDS	LG	TD	PD	FF	FR	TD	YDS	TK	S	Α	FF	FR
2018	Panthers	16	16	73	62	11	4	15	1.0	8.0	1	4	0	0	0	9	1	0	0	0	1	1	0	0	0
2019	Panthers	13	10	40	32	8	1	2	0.0	0.0	0	3	25	25	0	8	0	1	0	0	0	0	0	0	1
2020	Panthers	14	13	34	22	12	1	1	0.0	0.0	0	3	110	66	0	11	0	0	0	0	0	0	0	0	0
2021	Panthers	12	12	61	50	11	3	5	0.0	0.0	0	2	21	21	0	10	1	0	0	0	0	0	0	0	0
2022	Panthers	9	9	35	32	3	1	2	0.0	0.0	0	2	30	30t	1	3	0	0	0	0	0	0	0	0	0
NFL TO	TALS	64	60	243	198	45	10	25	1.0	8.0	1	14	186	66	1	41	2	1	0	0	1	1	0	0	1

			-		-	-																						
						T/	CKLE	S				NTERC	EΡΠ	ONS			O. Fl	UMB				ST			MIS	C		
DATE	OPPONENT	P/S	TK	S	A	SK	YDS	TFL	YDS	QBH	NO	YDS	LG	TD	PD	FF	FR	TD	YDS	TK	S	Α	FF	FR	S	A	W/L	SCORE
09/11	Browns	S	4	4	0	0.0	0.0	0	0	0	0	0	0	0	0	0	0	0	0	0	0	0	0	0	0	0	L	24-26
09/18	at Giants	S	2	2	0	0.0	0.0	1	2	0	0	0	0	0	0	0	0	0	0	0	0	0	0	0	0	0	L	16-19
09/25	Saints	S	3	3	0	0.0	0.0	0	0	0	0	0	0	0	0	0	0	0	0	0	0	0	0	0	0	0	W	22-14
10/02	Cardinals	S	3	3	0	0.0	0.0	0	0	0	0	0	0	0	0	0	0	0	0	0	0	0	0	0	0	0	L	16-26
10/09	49ers	S	4	3	1	0.0	0.0	0	0	0	0	0	0	0	0	0	0	0	0	0	0	0	0	0	0	0	L	15-37
10/16	at Rams	S	2	2	0	0.0	0.0	0	0	0	1	30	30	1	1	0	0	0	0	0	0	0	0	0	0	0	L	10-24
10/23	Buccaneers	S	10	10	0	0.0	0.0	0	0	0	0	0	0	0	0	0	0	0	0	0	0	0	0	0	0	0	W	21-3
10/30	at Falcons	S	4	3	1	0.0	0.0	0	0	0	1	0	0	0	1	0	0	0	0	0	0	0	0	0	0	0	L	34-37+
11/06	at Bengals										DID	NOT P	LAY (NON	-INJ	URY;)										L	21-42
11/10	Falcons	S	3	2	1	0.0	0.0	0	0	0	0	0	0	0	1	0	0	0	0	0	0	0	0	0	0	0	W	25-15
11/20	at Ravens											INJUR	ED R	ESEI	RVE												L	3-13
11/27	Broncos											INJUR	ED F	ESEI	RVE												W	23-10
12/11	at Seahawks											INJUR	ED F	ESEI	RVE												W	30-24
12/18	Steelers											INJUR	ED F	ESEI	RVE												L	16-24
12/24	Lions											INJUR	ED F	ESEI	RVE												W	37-23
01/01	at Buccaneers											INJUR	ED F	ESEI	RVE												L	24-30
2022 TO	ITALS	9-9	35	32	3	0.0	0.0	- 1	2	0	2	30	30T	1	3	0	0	0	0	0	0	0	0	0	0	0	6-10	

^{+ -} Overtime



JJ JANSEN'S NFL REGULAR SEASON STATISTICS

DATE	TEAM	GP
2009	Panthers	16
2010	Panthers	16
2011	Panthers	16
2012	Panthers	16
2013	Panthers	16
2014	Panthers	16
2015	Panthers	16
2016	Panthers	16
2017	Panthers	16
2018	Panthers	16
2019	Panthers	16
2020	Panthers	16
2021	Panthers	17
2022	Panthers	16
NFL TOT	ALS	225

DATE	OPPONENT		W/L	SCORE
09/11	Browns	Р	L	24-26
09/18	at Giants	Р	L	16-19
09/25	Saints	P	W	22-14
10/02	Cardinals	Р	L	16-26
10/09	49ers	Р	L	15-37
10/16	at Rams	Р	L	10-24
10/23	Buccaneers	P	W	21-3
10/30	at Falcons	Р	L	34-37+
11/06	at Bengals	P	L	21-42
11/10	Falcons	Р	W	25-15
11/20	at Ravens	P	L	3-13
11/27	Broncos	Р	W	23-10
12/11	at Seahawks	Р	W	30-24
12/18	Steelers	P	L	16-24
12/24	Lions	P	W	37-23
01/01	at Buccaneers	Р	L	24-30
2022 TO	TALS	16	6-10	
+ - Overti	me			



KOBE JONES' NFL REGULAR SEASON DEFENSIVE STATISTICS

							T/	ACKLE	S				NTERO	EPT	ONS			0. F	UMB				ST			MIS	C
DATE	TEAM	GP	GS	TK	S	Α	TFL	YDS	SK	YDS	QBH	NO	YDS	LG	TD	PD	FF	FR	TD	YDS	TK	S	A	FF	FR	S	Α
2021	Falcons	0	0	0	0	0	0	0	0.0	0.0	0	0	0	0	0	0	0	0	0	0	0	0	0	0	0	0	0
2022	Packers	1	0	0	0	0	0	0	0.0	0.0	0	0	0	0	0	0	0	0	0	0	0	0	0	0	0	0	0
2022	Panthers	0	0	0	0	0	0	0	0.0	0.0	0	0	0	0	0	0	0	0	0	0	0	0	0	0	0	0	0
2022	TOTAL	1	0	0	0	0	0	0	0.0	0.0	0	0	0	0	0	0	0	0	0	0	0	0	0	0	0	0	0
NFL TO	TALS	1	0	0	0	0	0	0	0.0	0.0	0	0	0	0	0	0	0	0	0	0	0	0	0	0	0	0	0

					Ī	ACKLES				IN'	TERCE	TIONS		0.	FUN	ΙB			ST			MIS	C		
DATE	OPPONENT	P/S	TK	S	SK	YDS T	L YE	s q	ВН	NO	YDS L	G TD I	D F	FF F	R T	O YD	S T	K S	Α	FF	FR	S	Α	W/L	SCORE
09/11	at Vikings										PRAC1	ICE SQI	JAD											L	7-23
09/18	Bears										PRAC1	ICE SQI	JAD											W	27-10
09/25	at Buccaneers										PRAC1	ICE SQI	JAD											W	14-12
10/02	Patriots										PRAC1	ICE SQI	JAD											W	27-24+
10/09	Giants										PRAC1	ICE SQI	JAD											L	22-27
10/16	Jets										PRAC1	ICE SQI	JAD											L	10-27
10/23	at Commanders										PRAC1	ICE SQI	JAD											L	21-23
10/30	at Bills										PRAC1	ICE SQI	JAD											L	17-27
11/06	at Lions										NOT (N ROST	ER											L	9-15
11/13	Cowboys										NOT (N ROST	ER											W	31-28+
11/17	Titans										NOT (N ROST	ER											L	17-27
11/27	at Eagles										NOT (N ROST	ER											L	33-40
12/04	at Bears										NOT (N ROST	ER											W	28-19
									We	ent fr	om Pa	ckers to	Par	ıther	S.										
12/11	at Seahawks											ICE SQI												W	30-24
									We	ent fr		ithers t		cker	S.										
12/19	Rams											IN ROST												W	24-12
12/25	at Dolphins										NOT (N ROST	ER											W	26-20
2022 TO	TALS		0	0 0	0.0	0.0	0	0	0	0	0	0 0	0	0	0	0	0	0 0	0	0	0	0	0	8-8	

^{+ -} Overtime





73

G

EXPERIENCE (YEARS)

NFL PANTHERS
4 2

1.25.98

WV-21 CIN

MICHAEL JORDAN'S NFL REGULAR SEASON STATISTICS

DATE	TEAM	GP	GS
2019	Bengals	13	9
2020	Bengals	14	10
2021	Panthers	12	11
2022	Panthers	16	0
NFL TOT	ALS	55	30

DATE	OPPONENT	P/S	W/L	SCORE
09/11	Browns	Р	L	24-26
09/18	at Giants	Р	L	16-19
09/25	Saints	P	W	22-14
10/02	Cardinals	Р	L	16-26
10/09	49ers	P	L	15-37
10/16	at Rams	Р	L	10-24
10/23	Buccaneers	Р	W	21-3
10/30	at Falcons	Р	L	34-37+
11/06	at Bengals	Р	L	21-42
11/10	Falcons	Р	W	25-15
11/20	at Ravens	Р	L	3-13
11/27	Broncos	Р	W	23-10
12/11	at Seahawks	Р	W	30-24
12/18	Steelers	Р	L	16-24
12/24	Lions	Р	W	37-23
01/01	at Buccaneers	Р	L	24-30
2022 TO	TALS	16-0	6-10	
+ - Overti	me			





EXPERIENCE (YEARS)

NFL

PANTHERS

BIRTHDATE 11.18.93

ACQUIRED FA-22 LV

CORY LITTLETON'S NFL REGULAR SEASON DEFENSIVE STATISTICS

							TAC	(LES				II	NTERC	EPT	IONS	;		0. F	JMB				ST			MIS	C
DATE	TEAM	GP	GS	TK	S	Α	TFL	YDS	SK	YDS	QBH	NO	YDS	LG	TD	PD	FF	FR	TD	YDS	TK	S	Α	FF	FR	S	Α
2016	Rams	16	1	10	5	5	0	0	0.0	0.0	0	0	0	0	0	0	0	0	0	0	10	10	0	0	0	0	0
2017	Rams	16	4	31	19	12	2	7	1.0	6.0	3	1	2	2	0	4	1	0	0	0	5	4	1	0	0	0	0
2018	Rams	16	16	125	90	35	9	50	4.0	43.0	4	3	48	22	1	13	0	0	0	0	0	0	0	0	0	0	0
2019	Rams	16	16	134	78	56	6	42	3.5	25.0	5	2	32	26	0	9	2	4	0	16	0	0	0	0	0	0	0
2020	Raiders	14	14	79	54	25	4	2	0.0	0.0	0	0	0	0	0	0	0	0	0	0	3	2	1	0	0	0	0
2021	Raiders	17	13	95	50	45	2	7	0.5	0.5	2	0	0	0	0	4	0	1	0	0	3	1	2	0	0	0	0
2022	Panthers	14	6	40	23	17	1	4	0.5	2.0	2	0	0	0	0	2	0	0	0	0	3	3	0	0	0	0	0
NFL TO	TALS	109	70	514	319	195	24	112	9.5	76.5	16	6	82	26	1	32	3	5	0	16	24	20	4	0	0	0	0

						TA	CKLES	3			IN	TERC	EPT	IONS			0. FI	JMB	}			ST			MIS	C		
DATE	OPPONENT	P/S	TK	S	A	SK	YDS	TFL	YDS	QBH	NO	YDS	LG	TD	PD	FF	FR	TD	YDS	TK	S	Α	FF	FR	S	Α	W/L	SCORE
09/11	Browns	Р	2	1	1	0.0	0.0	0	0	0	0	0	0	0	1	0	0	0	0	0	0	0	0	0	0	0	L	24-26
09/18	at Giants	P	2	1	1	0.0	0.0	0	0	0	0	0	0	0	0	0	0	0	0	0	0	0	0	0	0	0	L	16-19
09/25	Saints	Р	3	2	1	0.0	0.0	0	0	0	0	0	0	0	0	0	0	0	0	1	1	0	0	0	0	0	W	22-14
10/02	Cardinals	Р	3	1	2	0.0	0.0	0	0	0	0	0	0	0	0	0	0	0	0	0	0	0	0	0	0	0	L	16-26
10/09	49ers	S	7	4	3	0.0	0.0	0	0	0	0	0	0	0	0	0	0	0	0	0	0	0	0	0	0	0	L	15-37
10/16	at Rams	S	10	6	4	0.5	2.0	0	0	1	0	0	0	0	0	0	0	0	0	0	0	0	0	0	0	0	L	10-24
10/23	Buccaneers	Р	2	1	1	0.0	0.0	0	0	0	0	0	0	0	1	0	0	0	0	0	0	0	0	0	0	0	W	21-3
10/30	at Falcons	S	1	1	0	0.0	0.0	0	0	0	0	0	0	0	0	0	0	0	0	0	0	0	0	0	0	0	L	34-37+
11/06	at Bengals	Р	1	1	0	0.0	0.0	0	0	0	0	0	0	0	0	0	0	0	0	0	0	0	0	0	0	0	L	21-42
11/10	Falcons	S	3	1	2	0.0	0.0	0	0	0	0	0	0	0	0	0	0	0	0	1	1	0	0	0	0	0	W	25-15
11/20	at Ravens	S	1	1	0	0.0	0.0	1	4	0	0	0	0	0	0	0	0	0	0	0	0	0	0	0	0	0	L	3-13
11/27	Broncos											ON IN	ACTI	IVE L	IST												W	23-10
12/11	at Seahawks										-	ON IN	ACTI	IVE L	IST												W	30-24
12/18	Steelers	Р	3	2	1	0.0	0.0	0	0	0	0	0	0	0	0	0	0	0	0	0	0	0	0	0	0	0	L	16-24
12/24	Lions	Р	1	1	0	0.0	0.0	0	0	0	0	0	0	0	0	0	0	0	0	1	1	0	0	0	0	0	W	37-23
01/01	at Buccaneers	S	1	0	1	0.0	0.0	0	0	1	0	0	0	0	0	0	0	0	0	0	0	0	0	0	0	0	L	24-30
2022 TO	ITALS	14-6	40	23	17	0.5	2.0	1	4	2	0	0	0	0	2	0	0	0	0	3	3	0	0	0	0	0	6-10	

^{+ -} Overtime



FRANKIE LUVU'S NFL REGULAR SEASON DEFENSIVE STATISTICS

							TAC	CKLES				I	NTERO	CEPTI	ONS			0. F	UMB				ST			MIS	C
DATE	TEAM	GP	GS	TK	S	Α	TFL	YDS	SK	YDS	QBH	NO	YDS	LG	TD	PD	FF	FR	TD	YDS	TK	S	Α	FF	FR	S	A
2018	Jets	14	1	22	17	5	5	18	3.0	7.0	11	0	0	0	0	1	0	0	0	0	0	0	0	0	0	0	0
2019	Jets	13	0	5	4	1	1	9	1.0	9.0	2	0	0	0	0	0	0	0	0	0	7	6	1	0	0	0	0
2020	Jets	13	3	21	16	5	3	39	2.0	15.0	3	0	0	0	0	1	1	0	0	0	4	1	3	0	0	0	0
2021	Panthers	16	4	34	18	16	8	19	1.5	10.0	5	0	0	0	0	1	0	3	0	35	9	8	1	1	0	0	0
2022	Panthers	14	13	104	73	31	17	75	7.0	46.0	9	1	33	33t	1	3	1	0	0	0	0	0	0	0	0	0	0
NFL TO	TALS	70	21	186	128	58	34	160	14.5	87.0	30	1	33	33T	1	6	2	3	0	35	20	15	5	1	0	0	0

	GITTINE DI	ONINE REG	-						3 I K				.NJ														
						TA	CKLES				I	ITERO	EPTI	ONS			0. FL	JMB			S	T		MI	SC		
DATE	OPPONENT	P/S	TK	S	A	SK	YDS	TFL	YDS	QBH	NO	YDS	LG	TD	PD	FF	FR	TD	YDS	TK	SA	FF	FR	S	Α	W/L	SCORE
09/11	Browns	S	6	5	1	0.0	0.0	0	0	1	0	0	0	0	0	0	0	0	0	0	0 0	0	0	0	0	L	24-26
09/18	at Giants	S	10	10	0	0.0	0.0	4	13	0	0	0	0	0	1	0	0	0	0	0	0 0	0	0	0	0	L	16-19
09/25	Saints	S	5	4	1	0.0	0.0	0	0	0	0	0	0	0	0	1	0	0	0	0	0 0	0	0	0	0	W	22-14
10/02	Cardinals	S	11	6	5	0.0	0.0	1	3	0	1	33	33	1	1	0	0	0	0	0	0 0	0	0	0	0	L	16-26
10/09	49ers										(N IN	ACTIV	E LI	ST											L	15-37
10/16	at Rams										(N IN	ACTIV	E LI	ST											L	10-24
10/23	Buccaneers	S	4	1	3	0.0	0.0	0	0	0	0	0	0	0	0	0	0	0	0	0	0 0	0	0	0	0	W	21-3
10/30	at Falcons	Р	5	4	1	1.0	13.0	2	14	1	0	0	0	0	0	0	0	0	0	0	0 0	0	0	0	0	L	34-37+
11/06	at Bengals	S	3	1	2	0.0	0.0	0	0	0	0	0	0	0	0	0	0	0	0	0	0 0	0	0	0	0	L	21-42
11/10	Falcons	S	12	8	4	2.0	11.0	2	11	1	0	0	0	0	0	0	0	0	0	0	0 0	0	0	0	0	W	25-15
11/20	at Ravens	S	10	6	4	1.0	1.0	1	1	1	0	0	0	0	0	0	0	0	0	0	0 0	0	0	0	0	L	3-13
11/27	Broncos	S	8	7	1	0.0	0.0	0	0	1	0	0	0	0	0	0	0	0	0	0	0 0	0	0	0	0	W	23-10
12/11	at Seahawks	S	4	4	0	1.0	4.0	2	6	2	0	0	0	0	1	0	0	0	0	0	0 0	0	0	0	0	W	30-24
12/18	Steelers	S	8	3	5	1.0	10.0	1	10	1	0	0	0	0	0	0	0	0	0	0	0 0	0	0	0	0	L	16-24
12/24	Lions	S	5	4	1	0.0	0.0	1	4	0	0	0	0	0	0	0	0	0	0	0	0 0	0	0	0	0	W	37-23
01/01	at Buccaneers	s S	13	10	3	1.0	7.0	3	13	1	0	0	0	0	0	0	0	0	0	0	0 0	0	0	0	0	L	24-30
2022 TO	ITALS	14-13	104	73	31	7.0	46.0	17	75	9	1	33	33T	1	3	1	0	0	0	0	0 0	0	0	0	0	6-10	

^{+ -} Overtime







EXPERIENCE (YEARS)

NFL

PANTHERS

2

6.9.00

ACQUIRED

102-21

TERRACE MARSHALL JR.'S NFL REGULAR SEASON RUSHING/RECEIVING STATISTICS

					REC	EIVING				RU:	SHING		
DATE	TEAM	GP	GS	NO.	YDS.	AVG.	LG	TD	NO.	YDS.	AVG.	LG	TD
2021	Panthers	13	3	17	138	8.1	23	0	0	0	0.0	0	0
2022	Panthers	13	8	26	467	18.0	43	1	0	0	0.0	0	0
NFL TO	TALS	26	11	43	605	14.1	43	1	0	0	0.0	0	0

				REC	EIVING				RUS	HING				
DATE	OPPONENT	P/S	NO.	YDS.	AVG.	LG	TD	NO.	YDS.	AVG.	LG	TD	W/L	SCORE
09/11	Browns					DID NOT	PLAY (NO	N-INJURY)					L	24-26
09/18	at Giants	Р	0	0	0.0	0	0	0	0	0.0	0	0	L	16-19
09/25	Saints					ON	INACTIVE	LIST					W	22-14
10/02	Cardinals					ON	INACTIVE	LIST					L	16-26
10/09	49ers	Р	4	30	7.5	12	0	0	0	0.0	0	0	L	15-37
10/16	at Rams	Р	0	0	0.0	0	0	0	0	0.0	0	0	L	10-24
10/23	Buccaneers	S	2	31	15.5	20	0	0	0	0.0	0	0	W	21-3
10/30	at Falcons	S	4	87	21.8	39	0	0	0	0.0	0	0	L	34-37+
11/06	at Bengals	Р	3	53	17.7	21t	1	0	0	0.0	0	0	L	21-42
11/10	Falcons	S	1	43	43.0	43	0	0	0	0.0	0	0	W	25-15
11/20	at Ravens	S	3	76	25.3	34	0	0	0	0.0	0	0	L	3-13
11/27	Broncos	S	1	8	8.0	8	0	0	0	0.0	0	0	W	23-10
12/11	at Seahawks	S	1	18	18.0	18	0	0	0	0.0	0	0	W	30-24
12/18	Steelers	S	3	51	17.0	40	0	0	0	0.0	0	0	L	16-24
12/24	Lions	S	2	55	27.5	36	0	0	0	0.0	0	0	W	37-23
01/01	at Buccaneers	Р	2	15	7.5	14	0	0	0	0.0	0	0	L	24-30
2022 TO		13-8	26	467	18.0	43	1	0	0	0.0	0	0	6-10	

^{+ -} Overtime



CADE MAYS' NFL REGULAR SEASON STATISTICS

DATE	TEAM	GP GS
2022	Panthers	10 2
NFL TOTA	TALS	10 2

DATE	OPPONENT	P/S		W/L	SCORE
09/11	Browns		ON INACTIVE LIST	L	24-26
09/18	at Giants		ON INACTIVE LIST	L	16-19
09/25	Saints		ON INACTIVE LIST	W	22-14
10/02	Cardinals		ON INACTIVE LIST	L	16-26
10/09	49ers		ON INACTIVE LIST	L	15-37
10/16	at Rams		ON INACTIVE LIST	L	10-24
10/23	Buccaneers	Р		W	21-3
10/30	at Falcons	Р		L	34-37+
11/06	at Bengals	Р		L	21-42
11/10	Falcons	Р		W	25-15
11/20	at Ravens	P		L	3-13
11/27	Broncos	S		W	23-10
12/11	at Seahawks	S		W	30-24
12/18	Steelers	Р		L	16-24
12/24	Lions	Р		W	37-23
01/01	at Buccaneers	Р		L	24-30
2022 TO	ITALS	10-2		6-10	
+ - Overt	ime				



MARQUAN MCCALL 6'3" // 345 KENTUCKY **78**

NFL PANTHERS

R R

3.26.99

FA-22

MARQUAN MCCALL'S NFL REGULAR SEASON DEFENSIVE STATISTICS

							T/	ACKLE	S				NTERC	EPT	IONS			0. F	UMB				ST			MIS	C
DATE	TEAM	GP	GS	TK	S	A	TFL	YDS	SK	YDS	QBH	NO	YDS	LG	TD	PD	FF	FR	TD	YDS	TK	S	Α	FF	FR	S	Α
2022	Panthers	15	0	13	5	8	2	5	0.0	0.0	1	0	0	0	0	0	0	0	0	0	0	0	0	0	0	0	0
NFL TO	TALS	15	0	13	5	8	2	5	0.0	0.0	1	0	0	0	0	0	0	0	0	0	0	0	0	0	0	0	0

						T	ACKLE	S			IN'	ERCI	PΤ	ONS			0. FU	JMB				ST			MIS	C		
DATE	OPPONENT	P/S	TK	S	Α	SK	YDS	TFL	YDS	QBH	NO	YDS	LG	TD	PD	FF	FR	TD	YDS	TK	S	Α	FF	FR	S	A	W/L	SCORE
09/11	Browns											II NO	VAC	TIVE	LIS	Γ											L	24-26
09/18	at Giants	Р	3	2	1	0.0	0.0	1	4	0	0	0	0	0	0	0	0	0	0	0	0	0	0	0	0	0	L	16-19
09/25	Saints	Р	1	1	0	0.0	0.0	1	1	1	0	0	0	0	0	0	0	0	0	0	0	0	0	0	0	0	W	22-14
10/02	Cardinals	Р	1	0	1	0.0	0.0	0	0	0	0	0	0	0	0	0	0	0	0	0	0	0	0	0	0	0	L	16-26
10/09	49ers	Р	1	0	1	0.0	0.0	0	0	0	0	0	0	0	0	0	0	0	0	0	0	0	0	0	0	0	L	15-37
10/16	at Rams	Р	0	0	0	0.0	0.0	0	0	0	0	0	0	0	0	0	0	0	0	0	0	0	0	0	0	0	L	10-24
10/23	Buccaneers	Р	1	0	1	0.0	0.0	0	0	0	0	0	0	0	0	0	0	0	0	0	0	0	0	0	0	0	W	21-3
10/30	at Falcons	Р	0	0	0	0.0	0.0	0	0	0	0	0	0	0	0	0	0	0	0	0	0	0	0	0	0	0	L	34-37+
11/06	at Bengals	Р	2	0	2	0.0	0.0	0	0	0	0	0	0	0	0	0	0	0	0	0	0	0	0	0	0	0	L	21-42
11/10	Falcons	Р	0	0	0	0.0	0.0	0	0	0	0	0	0	0	0	0	0	0	0	0	0	0	0	0	0	0	W	25-15
11/20	at Ravens	Р	0	0	0	0.0	0.0	0	0	0	0	0	0	0	0	0	0	0	0	0	0	0	0	0	0	0	L	3-13
11/27	Broncos	Р	1	0	1	0.0	0.0	0	0	0	0	0	0	0	0	0	0	0	0	0	0	0	0	0	0	0	W	23-10
12/11	at Seahawks	Р	0	0	0	0.0	0.0	0	0	0	0	0	0	0	0	0	0	0	0	0	0	0	0	0	0	0	W	30-24
12/18	Steelers	Р	1	1	0	0.0	0.0	0	0	0	0	0	0	0	0	0	0	0	0	0	0	0	0	0	0	0	L	16-24
12/24	Lions	Р	1	0	1	0.0	0.0	0	0	0	0	0	0	0	0	0	0	0	0	0	0	0	0	0	0	0	W	37-23
01/01	at Buccaneers	Р	1	1	0	0.0	0.0	0	0	0	0	0	0	0	0	0	0	0	0	0	0	0	0	0	0	0	L	24-30
2022 TO	TALS	15-0	13	5	8	0.0	0.0	2	5	1	0	0	0	0	0	0	0	0	0	0	0	0	0	0	0	0	6-10	

^{+ -} Overtime







EXPERIENCE (YEARS)

NFL **PANTHERS** 5

BIRTHDATE 4.14.97

ACQUIRED D1-18

DJ MOORE'S NFL REGULAR SEASON RUSHING/RECEIVING STATISTICS

					REC	CEIVING				R	USHING		
DATE	TEAM	GP	GS	NO.	YDS.	AVG.	LG	TD	NO.	YDS.	AVG.	LG	TD
2018	Panthers	16	10	55	788	14.3	82	2	13	172	13.2	32	0
2019	Panthers	15	15	87	1,175	13.5	52t	4	6	40	6.7	13	0
2020	Panthers	15	14	66	1,193	18.1	74t	4	2	22	11.0	21	0
2021	Panthers	17	17	93	1,157	12.4	64	4	8	48	6.0	14	0
2022	Panthers	16	16	62	878	14.2	62t	7	10	53	5.3	11	0
NFL TO	TALS	79	72	363	5,191	14.3	82	21	39	335	8.6	32	0

DJ MOORE'S NFL REGULAR SEASON RETURN STATISTICS

			KICKO	FF RETURNS					PUNT RE	TURNS		
DATE	TEAM	RET.	YDS.	AVG.	LG	TD	NO.	FC	YDS.	AVG.	LG	TD
2018	Panthers	5	119	23.8	32	0	6	5	32	5.3	15	0
2019	Panthers	0	0	0.0	0	0	5	4	41	8.2	16	0
2020	Panthers	0	0	0.0	0	0	0	0	0	0.0	0	0
2021	Panthers	1	13	13.0	13	0	1	0	9	9.0	9	0
2022	Panthers	0	0	0.0	0	0	0	0	0	0.0	0	0
NFL TO	TALS	6	132	22.0	32	0	12	9	82	6.8	16	0


100-YARD RECEIVING GAMES (15): REGULAR SEASON

DATE	TEAM	NO.	YDS.	AVG.	LG	TD
11/18/18	at Lions	7	157	22.4	82	1
11/03/19	TITANS	7	101	14.4	32	0
11/10/19	at Packers	9	120	13.3	38	0
11/24/19	at Saints	6	126	21.0	52	2
12/15/19	SEAHAWKS	8	113	14.1	22	0
09/20/20	at Buccaneers	8	120	15.0	30	0
11/22/20	LIONS	7	127	18.1	52	0
12/19/20	at Packers	6	131	21.8	40	0
01/03/21	SAINTS	5	101	20.2	44	0
09/23/21	at Texans	8	126	15.8	29	0
10/03/21	at Cowboys	8	113	14.1	39	2
11/28/21	at Dolphins	4	103	25.8	64	0
10/30/22	at Falcons	6	152	25.3	62t	1
11/27/22	BRONCOS	4	103	25.8	52	1
01/01/23	at Buccaneers	6	117	19.5	47	1

				REC	EIVING				RU:	SHING				
DATE	OPPONENT	P/S	NO.	YDS.	AVG.	LG	TD	NO.	YDS.	AVG.	LG	TD	W/L	SCORE
09/11	Browns	S	3	43	14.3	26	0	1	7	7.0	7	0	L	24-26
09/18	at Giants	S	3	43	14.3	29	1	0	0	0.0	0	0	L	16-19
09/25	Saints	S	1	2	2.0	2	0	2	13	6.5	9	0	W	22-14
10/02	Cardinals	S	6	50	8.3	16	0	1	11	11.0	11	0	L	16-26
10/09	49ers	S	4	59	14.8	27	0	1	8	8.0	8	0	L	15-37
10/16	at Rams	S	3	7	2.3	5	0	0	0	0.0	0	0	L	10-24
10/23	Buccaneers	S	7	69	9.9	21	1	1	-3	-3.0	-3	0	W	21-3
10/30	at Falcons	S	6	152	25.3	62t	1	1	3	3.0	3	0	L	34-37+
11/06	at Bengals	S	2	24	12.0	14	0	0	0	0.0	0	0	L	21-42
11/10	Falcons	S	4	29	7.3	20	0	0	0	0.0	0	0	W	25-15
11/20	at Ravens	S	3	24	8.0	12	0	0	0	0.0	0	0	L	3-13
11/27	Broncos	S	4	103	25.8	52	1	0	0	0.0	0	0	W	23-10
12/11	at Seahawks	S	0	0	0.0	0	0	2	6	3.0	5	0	W	30-24
12/18	Steelers	S	5	73	14.6	26	1	0	0	0.0	0	0	L	16-24
12/24	Lions	S	5	83	16.6	47	1	1	8	8.0	8	0	W	37-23
01/01	at Buccaneers	S	6	117	19.5	47	1	0	0	0.0	0	0	L	24-30
2022 TO	TALS	16-16	62	878	14.2	62T	7	10	53	5.3	11	0	6-10	

^{+ -} Overtime





46

LB

EXPERIENCE (YEARS)

NFL PANTHERS

R

P

4.13.99

FA-22

ARRON MOSBY'S NFL REGULAR SEASON DEFENSIVE STATISTICS

							Ţ	ACKLE	S				NTERO	EPT	IONS			0. F	UMB				ST			MIS	C
DATE	TEAM	GP	GS	TK	S	Α	TFL	YDS	SK	YDS	QBH	NO	YDS	LG	TD	PD	FF	FR	TD	YDS	ΤK	S	A	FF	FR	S	Α
2022	Panthers	3	0	1	1	0	0	0	0.0	0.0	0	0	0	0	0	0	0	0	0	0	0	0	0	0	0	0	0
NFL TO	TALS	3	0	1	1	0	0	0	0.0	0.0	0	0	0	0	0	0	0	0	0	0	0	0	0	0	0	0	0

						T/	ACKLE	S			I	NTERC	EPTI	ONS			0. FI	JMB				ST			MI	SC		
DATE	OPPONENT	P/S	TK	S	Α	SK	YDS	TFL	YDS	QBH	NO	YDS	LG	TD	PD	FF	FR	TD	YDS	TK	S	Α	FF	FR	S	A	W/L	SCORE
09/11	Browns											PRAG	CTIC	E SQ	UAD	1											L	24-26
09/18	at Giants											PRAG	CTIC	E SQ	UAD	1											L	16-19
09/25	Saints											ON II	VAC1	IVE	LIST												W	22-14
10/09	49ers											PRAG	CTIC	E SQ	UAD	1											L	15-37
10/16	at Rams	Р	1	1	0	0.0	0.0	0	0	0	0	0	0	0	0	0	0	0	0	0	0	0	0	0	0	0	L	10-24
10/23	Buccaneers	Р	0	0	0	0.0	0.0	0	0	0	0	0	0	0	0	0	0	0	0	0	0	0	0	0	0	0	W	21-3
10/30	at Falcons											ON II	VAC1	IVE	LIST												L	34-37+
11/06	at Bengals											ON II	VAC1	IVE	LIST												L	21-42
11/10	Falcons											- 1	NAC	TIVE													W	25-15
11/20	at Ravens											DIE	NO	T PL	ΑY												L	3-13
11/27	Broncos											PRAG	CTIC	E SQ	UAD	ı											W	23-10
12/11	at Seahawks											PRAG	CTIC	E SQ	UAD	1											W	30-24
12/18	Steelers											PRAG	CTIC	E SQ	UAD	1											L	16-24
12/24	Lions											PRAG	CTIC	E SQ	UAD												W	37-23
01/01	at Buccaneers											PRAG	CTIC	E SQ	UAD	1											L	24-30
2022 TO	ITALS	2-0	1	1	0	0.0	0.0	0	0	0	0	0	0	0	0	0	0	0	0	0	0	0	0	0	0	0	6-9	
+ - Overti	ime																											



TAYLOR MOTON'S NFL REGULAR SEASON STATISTICS

DATE	TEAM	GP	GS
2017	Panthers	16	0
2018	Panthers	16	16
2019	Panthers	16	16
2020	Panthers	16	16
2021	Panthers	17	17
2022	Panthers	16	16
NFL TOT	ALS	97	81

DATE	OPPONENT	P/S	W/L	SCORE
09/11	Browns	S	L	24-26
09/18	at Giants	S	L	16-19
09/25	Saints	S	W	22-14
10/02	Cardinals	S	L	16-26
10/09	49ers	S	L	15-37
10/16	at Rams	S	L	10-24
10/23	Buccaneers	S	W	21-3
10/30	at Falcons	S	L	34-37-
11/06	at Bengals	S	L	21-42
11/10	Falcons	S	W	25-15
11/20	at Ravens	S	L	3-13
11/27	Broncos	S	W	23-10
12/11	at Seahawks	S	W	30-24
12/18	Steelers	S	L	16-24
12/24	Lions	S	W	37-23
01/01	at Buccaneers	S	L	24-30
2022 TC	ITALS	16-16	6-10	



JOSH NORMAN'S NFL REGULAR SEASON DEFENSIVE STATISTICS

							TACE	(LES					NTERO	CEPTI	ONS			0. F	UMB				ST			MIS	C
DATE	TEAM	GP	GS	TK	S	Α	TFL	YDS	SK	YDS	QBH	NO	YDS	LG	TD	PD	FF	FR	TD	YDS	TK	S	Α	FF	FR	S	A
2012	Panthers	16	12	71	50	21	0	0	0.0	0.0	0	1	2	2	0	7	0	0	0	0	2	2	0	0	0	0	0
2013	Panthers	7	0	4	3	1	1	1	0.0	0.0	0	0	0	0	0	0	0	0	0	0	0	0	0	0	0	0	0
2014	Panthers	14	10	47	35	12	0	0	0.0	0.0	0	2	60	33	0	11	1	0	0	0	1	1	0	0	1	0	0
2015	Panthers	16	16	56	48	8	3	11	0.0	0.0	0	4	110	46t	2	19	3	2	0	12	0	0	0	0	0	0	0
2016	Redskins	16	16	67	52	15	2	6	0.0	0.0	1	3	38	35	0	19	2	0	0	0	0	0	0	0	0	0	0
2017	Redskins	14	14	64	47	17	0	0	0.0	0.0	0	0	0	0	0	9	2	1	0	0	0	0	0	0	0	0	0
2018	Redskins	16	16	64	40	24	1	3	0.0	0.0	0	3	79	40	0	9	3	1	0	0	0	0	0	0	0	0	0
2019	Redskins	12	8	40	33	7	1	3	1.0	0.0	0	1	2	2	0	6	1	0	0	0	0	0	0	0	0	0	0
2020	Bills	9	3	24	21	3	2	3	0.0	0.0	0	1	16	16t	1	4	1	2	0	7	0	0	0	0	0	0	0
2021	49ers	15	14	49	36	13	3	5	0.0	0.0	0	1	40	40	0	5	7	0	0	0	0	0	0	0	0	0	0
2022	49ers	0	0	0	0	0	0	0	0.0	0.0	0	0	0	0	0	0	0	0	0	0	0	0	0	0	0	0	0
2022	Panthers	1	0	0	0	0	0	0	0.0	0.0	0	0	0	0	0	0	0	0	0	0	0	0	0	0	0	0	0
2022	TOTAL	1	0	0	0	0	0	0	0.0	0.0	0	0	0	0	0	0	0	0	0	0	0	0	0	0	0	0	0
NFL TOT	TALS	136	109	486	365	121	13	32	1.0	0.0	1	16	347	46T	3	89	20	6	0	19	3	3	0	0	1	0	0

					Ţ	ACKLE	S			I	NTERCEP	TIONS		O. FUI	ИB			ST		MIS	SC		
DATE	OPPONENT P/S	TK	S	Α	SK	YDS	TFL	YDS	QBH	NO	YDS LG	TD PD	FF	FR T	D YDS	S TK	S	A F	FFR	S	A	W/L	SCORE
09/11	at Bears										NOT OI	N ROSTER	}									L	10-19
09/18	Seahawks										NOT OF	N ROSTER	}									W	27-7
09/25	at Broncos										NOT OF	N ROSTER	?									L	10-11
10/03	Rams										NOT OF	N ROSTER	}									W	24-9
10/09	at Panthers										NOT OF	N ROSTER	}									W	37-15
10/16	at Falcons										NOT OF	N ROSTER	?									L	14-28
10/23	Chiefs										NOT OF	N ROSTER	}									L	23-44
10/30	at Rams										NOT ON	N ROSTER	}									W	31-14
11/13	Chargers										NOT OI	N ROSTER	}									W	22-16
11/21	at Cardinals										NOT ON	N ROSTER	}									W	38-10
11/27	Saints										NOT OI	N ROSTER	}									W	13-0
12/04	Dolphins										NOT ON	N ROSTER	}									W	33-17
12/11	Buccaneers										NOT ON	ROSTER	}									W	35-7
12/15	at Seahawks										NOT ON	N ROSTER	}									W	21-13
12/24	Commanders										NOT ON	ROSTER	}									W	37-20
										Wen	t from 49	ers to Pa	nthe	rs.									
01/01	at Buccaneers										PRACTI	CE SQUA	D									L	24-30
2022 TO	ITALS	0	0	0	0.0	0.0	0	0	0	0	0 0	0 0	0	0	0 (0 0	0	0) (0	0	11-5	



EDDY PIÑEIRO'S NFL REGULAR SEASON KICKING STATISTICS

DATE	TEAM	GP	FGM	FGA	PCT.	LG	ΧР	XPA	PCT.	BLK	PTS
2018	Raiders	0	0	0	0.0	0	0	0	0.0	0	0
2019	Bears	16	23	28	82.1	53	27	29	93.1	0	96
2020	Bears	0	0	0	0.0	0	0	0	0.0	0	0
2021	Football Team	0	0	0	0.0	0	0	0	0.0	0	0
2022	Panthers	16	32	34	94.1	54	29	31	93.5	0	125
NFL TO	TALS	32	55	62	88.7	54	56	60	93.3	0	221

EDDY PIÑEIRO'S NFL REGULAR SEASON FIELD-GOAL ACCURACY STATISTICS

DATE	TEAM	1-19	PCT.	20-29	PCT.	30-39	PCT.	40-49	PCT.	50+	PCT.
2018	Raiders	0-0	0.0	0-0	0.0	0-0	0.0	0-0	0.0	0-0	0.0
2019	Bears	1-1	100.0	8-8	100.0	9-10	90.0	3-7	42.9	2-2	100.0
2020	Bears	0-0	0.0	0-0	0.0	0-0	0.0	0-0	0.0	0-0	0.0
2021	Football Team	0-0	0.0	0-0	0.0	0-0	0.0	0-0	0.0	0-0	0.0
2022	Panthers	0-0	0.0	2-2	100.0	16-17	94.1	12-13	92.3	2-2	100.0
NFL TO	TALS	1-1	100.0	10-10	100.0	25-27	92.6	15-20	75.0	4-4	100.0

				FIELD GOA	ILS			EXT	RA POINTS				
DATE	OPPONENT		FGM	FGA	PCT	LG	XP	XPA	PCT	BLK	PTS	W/L	SCORE
09/11	Browns	Р	1	1	100.0	34	3	3	100.0	0	6	L	24-26
09/18	at Giants	Р	3	3	100.0	38	1	1	100.0	0	10	L	16-19
09/25	Saints	Р	3	3	100.0	48	1	1	100.0	0	10	W	22-14
10/02	Cardinals	Р	1	1	100.0	54	1	1	100.0	0	4	L	16-26
10/09	49ers	Р	3	4	75.0	43	0	0	0.0	0	9	L	15-37
10/16	at Rams	Р	1	1	100.0	42	1	1	100.0	0	4	L	10-24
10/23	Buccaneers	Р	0	0	0.0	0	3	3	100.0	0	3	W	21-3
10/30	at Falcons	Р	2	3	66.7	42	2	3	66.7	0	8	L	34-37+
11/06	at Bengals	Р	0	0	0.0	0	3	3	100.0	0	3	L	21-42
11/10	Falcons	Р	4	4	100.0	49	1	2	50.0	0	13	W	25-15
11/20	at Ravens	Р	1	1	100.0	32	0	0	0.0	0	3	L	3-13
11/27	Broncos	Р	3	3	100.0	42	2	2	100.0	0	11	W	23-10
12/11	at Seahawks	Р	3	3	100.0	47	3	3	100.0	0	12	W	30-24
12/18	Steelers	Р	3	3	100.0	52	1	1	100.0	0	10	L	16-24
12/24	Lions	Р	3	3	100.0	40	4	4	100.0	0	13	W	37-23
01/01	at Buccaneers	Р	1	1	100.0	49	3	3	100.0	0	6	L	24-30
2022 TO	TALS	16	32	34	94.1	54	29	31	93.5	0	125	6-10	

^{+ -} Overtime



GIOVANNI RICCI'S NFL REGULAR SEASON RUSHING/RECEIVING STATISTICS

					RE	CEIVING				R	USHING		
DATE	TEAM	GP	GS	NO.	YDS.	AVG.	LG	TD	NO.	YDS.	AVG.	LG	TD
2020	Panthers	0	0	0	0	0.0	0	0	0	0	0.0	0	0
2021	Panthers	16	1	0	0	0.0	0	0	0	0	0.0	0	0
2022	Panthers	14	3	8	100	12.5	32	0	0	0	0.0	0	0
NFL TO	TALS	30	4	8	100	12.5	32	0	0	0	0.0	0	0

				REC	EIVING				RUS	SHING				
DATE	OPPONENT	P/S	NO.	YDS.	AVG.	LG	TD	NO.	YDS.	AVG.	LG	TD	W/L	SCORE
09/11	Browns	Р	0	0	0.0	0	0	0	0	0.0	0	0	L	24-26
09/18	at Giants	Р	1	16	16.0	16	0	0	0	0.0	0	0	L	16-19
09/25	Saints	S	1	15	15.0	15	0	0	0	0.0	0	0	W	22-14
10/02	Cardinals	P	0	0	0.0	0	0	0	0	0.0	0	0	L	16-26
10/09	49ers	S	3	27	9.0	12	0	0	0	0.0	0	0	L	15-37
10/16	at Rams	Р	0	0	0.0	0	0	0	0	0.0	0	0	L	10-24
10/23	Buccaneers	Р	0	0	0.0	0	0	0	0	0.0	0	0	W	21-3
10/30	at Falcons	Р	0	0	0.0	0	0	0	0	0.0	0	0	L	34-37+
11/06	at Bengals	S	1	8	8.0	8	0	0	0	0.0	0	0	L	21-42
11/10	Falcons	Р	1	2	2.0	2	0	0	0	0.0	0	0	W	25-15
11/20	at Ravens					010	INACTIVE	E LIST					L	3-13
11/27	Broncos					10	INACTIVE	E LIST					W	23-10
12/11	at Seahawks	Р	0	0	0.0	0	0	0	0	0.0	0	0	W	30-24
12/18	Steelers	P	0	0	0.0	0	0	0	0	0.0	0	0	L	16-24
12/24	Lions	Р	0	0	0.0	0	0	0	0	0.0	0	0	W	37-23
01/01	at Buccaneers	Р	1	32	32.0	32	0	0	0	0.0	0	0	L	24-30
2022 TO	ITALS	14-3	8	100	12.5	32	0	0	0	0.0	0	0	6-10	

^{+ -} Overtime





EXPERIENCE (YEARS)

NFL

PANTHERS

13 13 BIRTHDATE

ACQUIRED LY-SS LYC

ANDRE ROBERTS' NFL REGULAR SEASON RUSHING/RECEIVING STATISTICS

					REC	EIVING				RUS	SHING		
DATE	TEAM	GP	GS	NO.	YDS.	AVG.	LG	TD	NO.	YDS.	AVG.	LG	TD
2010	Cardinals	15	2	24	307	12.8	74t	2	0	0	0.0	0	0
2011	Cardinals	16	16	51	586	11.5	45	2	3	27	9.0	12	0
2012	Cardinals	15	15	64	759	11.9	46t	5	4	29	7.3	15	0
2013	Cardinals	16	2	43	471	11.0	34t	2	0	0	0.0	0	0
2014	Redskins	16	4	36	453	12.6	61	2	2	21	10.5	19	0
2015	Redskins	9	0	11	135	12.3	38	0	0	0	0.0	0	0
2016	Lions	16	1	14	188	13.4	44	1	0	0	0.0	0	0
2017	Falcons	16	0	1	12	12.0	12	0	0	0	0.0	0	0
2018	Jets	16	1	10	79	7.9	20	1	2	20	10.0	18	0
2019	Bills	13	0	3	20	6.7	7	0	1	7	7.0	7	0
2020	Bills	15	0	4	34	8.5	16	0	1	-3	-3.0	-3	0
2021	Texans	6	0	1	35	35.0	35	0	0	0	0.0	0	0
2021	Chargers	10	0	0	0	0.0	0	0	3	19	6.3	9	0
2021	TOTAL	16	0	1	35	35.0	35	0	3	19	6.3	9	0
2022	Panthers	2	0	0	0	0.0	0	0	0	0	0.0	0	0
NFL TO	TALS	181	41	262	3,079	11.8	74T	15	16	120	7.5	19	0

ANDRE ROBERTS' NFL REGULAR SEASON RETURN STATISTICS

	KICKOFF RETURNS							PUNT RETURNS						
DATE	TEAM	RET.	YDS.	AVG.	LG	TD	NO.	FC	YDS.	AVG.	LG	TD		
2010	Cardinals	14	326	23.3	47	0	35	8	263	7.5	25	0		
2011	Cardinals	2	33	16.5	21	0	2	0	-3	-1.5	0	0		
2012	Cardinals	0	0	0.0	0	0	3	0	15	5.0	10	0		
2013	Cardinals	0	0	0.0	0	0	0	0	0	0.0	0	0		
2014	Redskins	30	710	23.7	45	0	28	25	208	7.4	37	0		
2015	Redskins	7	231	33.0	99t	1	0	0	0	0.0	0	0		
2016	Lions	33	747	22.6	42	0	20	16	246	12.3	85t	2		
2017	Falcons	38	860	22.6	61	0	27	21	201	7.4	27	0		
2018	Jets	40	1,174	29.4	99t	1	23	27	324	14.1	78t	1		
2019	Bills	25	664	26.6	66	0	28	15	223	8.0	22	0		
2020	Bills	32	961	30.0	60	0	29	12	286	9.9	38	0		
2021	Texans	18	386	21.4	38	0	8	2	33	4.1	11	0		
2021	Chargers	19	624	32.8	101t	1	12	9	66	5.5	15	0		
2021	TOTAL	37	1,010	27.3	101t	1	20	11	99	5.0	15	0		
2022	Panthers	2	35	17.5	18	0	3	4	16	5.3	10	0		
NFL TO	TALS	260	6,751	26.0	101T	3	218	139	1,878	8.6	85T	3		

100-YARD RECEIVING GAMES (4): REGULAR SEASON

DATE	TEAM	NO.	YDS.	AVG.	LG	TD
12/25/10	COWBOYS	5	110	22.0	74t	1
12/04/11	COWBOYS	6	111	18.5	40	0
09/30/12	DOLPHINS	6	118	19.7	46t	2

10/21/12 at Vikings 7 103 14.7 21 1

			RECEIVING					RUSHING						
DATE	OPPONENT	P/S	NO.	YDS.	AVG.	LG	TD	NO.	YDS.	AVG.	LG	TD	W/L	SCORE
09/11	Browns	Р	0	0	0.0	0	0	0	0	0.0	0	0	L	24-26
09/18	at Giants			INJURED RESERVE L									16-19	
09/25	Saints			INJURED RESERVE W 22-1								22-14		
10/02	Cardinals			INJURED RESERVE L 16-26									16-26	
10/09	49ers			INJURED RESERVE L 15-37									15-37	
10/16	at Rams			INJURED RESERVE L 10-24								10-24		
10/23	Buccaneers			INJURED RESERVE W 21-3								21-3		
10/30	at Falcons			INJURED RESERVE L 34-3								34-37+		
11/06	at Bengals			INJURED RESERVE L 21-4								21-42		
11/10	Falcons			INJURED RESERVE W 25-							25-15			
11/20	at Ravens			INJURED RESERVE L 3-:							3-13			
11/27	Broncos			INJURED RESERVE W 23							23-10			
12/11	at Seahawks			INJURED RESERVE W 30-24								30-24		
12/18	Steelers		INJURED RESERVE L 16-24								16-24			
12/24	Lions		INJURED RESERVE W 37-							37-23				
01/01	at Buccaneers		INJURED RESERVE L 24-							24-30				
2022 TOTALS		1-0	0	0	0.0	0	0	0	0	0.0	0	0	6-10	

^{+ -} Overtime





29

S

EXPERIENCE (YEARS)

NFL PANTHERS

1.8.99

FA-22

KENNY ROBINSON'S NFL REGULAR SEASON DEFENSIVE STATISTICS

							TA	CKLES	;				NTERO	EPT	IONS			0. F	UMB				ST			MIS	C
DATE	TEAM	GP	GS	TK	S	A	TFL	YDS	SK	YDS	QBH	NO	YDS	LG	TD	PD	FF	FR	TD	YDS	TK	S	Α	FF	FR	S	Α
2020	Panthers	9	0	0	0	0	0	0	0.0	0.0	0	0	0	0	0	0	0	0	0	0	1	0	1	0	0	0	0
2021	Panthers	10	1	14	10	4	0	0	0.0	0.0	0	0	0	0	0	0	0	0	0	0	3	2	1	0	0	0	0
2022	Panthers	0	0	0	0	0	0	0	0.0	0.0	0	0	0	0	0	0	0	0	0	0	0	0	0	0	0	0	0
NFL TO	TALS	19	1	14	10	4	0	0	0.0	0.0	0	0	0	0	0	0	0	0	0	0	4	2	2	0	0	0	0

						TAC	LES					INT	ER	CEPI	TION	IS		0	. FU	MB				ST			MIS	SC		
DATE	OPPONENT P/S	TI	KŞ	S A	SK	YD	S TE	L١	YDS	QBH	I	1 ON	YDS	S LG	ΤÜ	PI	F	F	R	TD '	YDS	TK	S	A	FF	FR	S	A	W/L	SCORE
10/09	49ers												PR	ACTI	CE S	SQU	\D												L	15-37
10/16	at Rams												PR	ACTI	CE S	SQUA	٨D												L	10-24
10/23	Buccaneers												PR	ACTI	CE S	SQU	۱D												W	21-3
10/30	at Falcons												PR	ACTI	CE S	SQU	۱D												L	34-37+
11/06	at Bengals												PR	ACTI	CE S	SQUA	٨D												L	21-42
11/10	Falcons												PR	ACTI	CE S	SQU	۱D												W	25-15
11/27	Broncos												PR	ACTI	CE S	SQUA	٨D												W	23-10
12/11	at Seahawks												PR	ACTI	CE S	SQU	۱D												W	30-24
12/18	Steelers												PR	ACTI	CE S	SQU	۱D												L	16-24
12/24	Lions												PR	ACTI	CE S	SQU	٨D												W	37-23
01/01	at Buccaneers												PR	ACTI	CE S	SQU	۱D												L	24-30
2022 TO	TALS	(0 (0 0	0.0	0.	0	0	0	0	ı	0	0) (() ()	0	0	0	0	0	0	0	0	0	0	0	5-6	
+ - Overti	ime																													



BRAVVION ROY'S NFL REGULAR SEASON DEFENSIVE STATISTICS

							TA	CKLES				I	NTERO	EPT	IONS			0. F	UMB				ST			MIS	C
DATE	TEAM	GP	GS	ΤK	S	Α	TFL	YDS	SK	YDS	QBH	NO	YDS	LG	TD	PD	FF	FR	TD	YDS	TK	S	A	FF	FR	S	Α
2020	Panthers	15	9	29	13	16	2	7	1.0	6.0	5	0	0	0	0	0	0	0	0	0	0	0	0	0	0	0	0
2021	Panthers	17	2	30	13	17	1	1	0.0	0.0	2	0	0	0	0	2	0	0	0	0	0	0	0	0	0	0	0
2022	Panthers	12	3	13	3	10	0	0	0.0	0.0	1	1	3	3	0	3	0	0	0	0	0	0	0	0	0	0	0
NFL TO	TALS	44	14	72	29	43	3	8	1.0	6.0	8	1	3	3	0	5	0	0	0	0	0	0	0	0	0	0	0

		411111111111111111111111111111111111111		••••	•		•																					
						T/	ACKLE	S			IN	TERC	EPT	IONS			D. Fl	JMB				ìΤ			MIS	C		
DATE	OPPONENT	P/S	TK	S	A	SK	YDS	TFL	YDS	QBH	NO	YDS	LG	TD	PD	FF	FR	TD	YDS	TK	S	A I	F	FR	S	A	W/L	SCORE
09/11	Browns	Р	1	1	0	0.0	0.0	0	0	0	0	0	0	0	0	0	0	0	0	0	0	0	0	0	0	0	L	24-26
09/18	at Giants	P	1	0	1	0.0	0.0	0	0	1	0	0	0	0	0	0	0	0	0	0	0	0	0	0	0	0	L	16-19
09/25	Saints											INJUR	ED I	RESE	RVE												W	22-14
10/02	Cardinals											INJUR	ED I	RESE	RVE												L	16-26
10/09	49ers											INJUR	ED I	RESE	RVE												L	15-37
10/16	at Rams											INJUR	ED I	RESE	RVE												L	10-24
10/23	Buccaneers	S	0	0	0	0.0	0.0	0	0	0	0	0	0	0	0	0	0	0	0	0	0	0	0	0	0	0	W	21-3
10/30	at Falcons	Р	0	0	0	0.0	0.0	0	0	0	0	0	0	0	0	0	0	0	0	0	0	0	0	0	0	0	L	34-37+
11/06	at Bengals	Р	4	0	4	0.0	0.0	0	0	0	0	0	0	0	1	0	0	0	0	0	0	0	0	0	0	0	L	21-42
11/10	Falcons	P	1	0	1	0.0	0.0	0	0	0	0	0	0	0	0	0	0	0	0	0	0	0	0	0	0	0	W	25-15
11/20	at Ravens	S	1	1	0	0.0	0.0	0	0	0	1	3	3	0	1	0	0	0	0	0	0	0	0	0	0	0	L	3-13
11/27	Broncos	S	0	0	0	0.0	0.0	0	0	0	0	0	0	0	0	0	0	0	0	0	0	0	0	0	0	0	W	23-10
12/11	at Seahawks	Р	2	1	1	0.0	0.0	0	0	0	0	0	0	0	0	0	0	0	0	0	0	0	0	0	0	0	W	30-24
12/18	Steelers	Р	1	0	1	0.0	0.0	0	0	0	0	0	0	0	0	0	0	0	0	0	0	0	0	0	0	0	L	16-24
12/24	Lions	Р	2	0	2	0.0	0.0	0	0	0	0	0	0	0	1	0	0	0	0	0	0	0	0	0	0	0	W	37-23
01/01	at Buccaneer	s P	0	0	0	0.0	0.0	0	0	0	0	0	0	0	0	0	0	0	0	0	0	0	0	0	0	0	L	24-30
2022 TO	TALS	12-3	13	3	10	0.0	0.0	0	0	1	1	3	3	0	3	0	0	0	0	0	0	0	0	0	0	0	6-10	

^{+ -} Overtime



C.J. SAUNDERS' NFL REGULAR SEASON RUSHING/RECEIVING STATISTICS

					REC	EIVING				RU:	SHING		
DATE	TEAM	GP	GS	NO.	YDS.	AVG.	LG	TD	NO.	YDS.	AVG.	LG	TD
2021	Panthers	2	0	2	11	5.5	8	0	0	0	0.0	0	0
2022	Panthers	0	0	0	0	0.0	0	0	0	0	0.0	0	0
NFL TO	TALS	2	0	2	11	5.5	8	0	0	0	0.0	0	0

C.J. SAUNDERS' NFL REGULAR SEASON RETURN STATISTICS

			KICKOF	F RETURNS					PUNT RE	TURNS		
DATE	TEAM	RET.	YDS.	AVG.	LG	TD	NO.	FC	YDS.	AVG.	LG	TD
2021	Panthers	0	0	0.0	0	0	0	0	0	0.0	0	0
2022	Panthers	0	0	0.0	0	0	0	0	0	0.0	0	0
NFL TO	TALS	0	0	0.0	0	0	0	0	0	0.0	0	0

				RECI	EIVING				RUS	HING				
DATE	OPPONENT	P/S	NO.	YDS.	AVG.	LG	TD	NO.	YDS.	AVG.	LG	TD	W/L	SCORE
09/11	Browns					PR	ACTICE SO	QUAD					L	24-26
09/18	at Giants					PR	ACTICE SO	QUAD					L	16-19
09/25	Saints					PR	ACTICE SO	QUAD					W	22-14
10/02	Cardinals					PR	ACTICE SO	QUAD					L	16-26
10/09	49ers					PR	ACTICE SO	QUAD					L	15-37
10/16	at Rams					PR	ACTICE SO	QUAD					L	10-24
10/23	Buccaneers					PR	ACTICE SO	QUAD					W	21-3
10/30	at Falcons					PR	ACTICE SO	QUAD					L	34-37+
11/06	at Bengals					PR	ACTICE SO	QUAD					L	21-42
11/10	Falcons					PR	ACTICE SO	QUAD					W	25-15
11/20	at Ravens					PR	ACTICE SO	QUAD					L	3-13
11/27	Broncos					PR	ACTICE SO	QUAD					W	23-10
12/11	at Seahawks					PR	ACTICE SO	QUAD					W	30-24
12/18	Steelers					PR	ACTICE SO	QUAD					L	16-24
12/24	Lions					PR	ACTICE SO	QUAD					W	37-23
01/01	at Buccaneers					PR	ACTICE SO	QUAD					L	24-30
2022 TO	ITALS	0-0	0	0	0.0	0	0	0	0	0.0	0	0	6-10	

^{+ -} Overtime







EXPERIENCE (YEARS)

NFL PANTHERS

BIRTHDATE 10.5.98 TR-22 JAX

LAVISKA SHENAULT JR.'S NFL REGULAR SEASON RUSHING/RECEIVING STATISTICS

					REC	EIVING				RU	SHING		
DATE	TEAM	GP	GS	NO.	YDS.	AVG.	LG	TD	NO.	YDS.	AVG.	LG	TD
2020	Jaguars	14	12	58	600	10.3	36	5	18	91	5.1	17	0
2021	Jaguars	16	10	63	619	9.8	58	0	11	41	3.7	11	0
2022	Panthers	12	4	26	264	10.2	67t	1	8	64	8.0	41t	1
NFL TO	TALS	42	26	147	1,483	10.1	67T	6	37	196	5.3	41T	1

LAVISKA SHENAULT JR.'S NFL REGULAR SEASON RETURN STATISTICS

			KICKOF	F RETURNS					PUNT RET	URNS		
DATE	TEAM	RET.	YDS.	AVG.	LG	TD	NO.	FC	YDS.	AVG.	LG	TD
2020	Jaguars	0	0	0.0	0	0	0	0	0	0.0	0	0
2021	Jaguars	0	0	0.0	0	0	0	0	0	0.0	0	0
2022	Panthers	3	82	27.3	36	0	0	0	0	0.0	0	0
NFL TO	TALS	3	82	27.3	36	0	0	0	0	0.0	0	0

				REC	EIVING				RU	SHING				
DATE	OPPONENT	P/S	NO.	YDS.	AVG.	LG	TD	NO.	YDS.	AVG.	LG	TD	W/L	SCORE
09/11	Browns					010	INACTIVE	E LIST					L	24-26
09/18	at Giants					01	INACTIVE	E LIST					L	16-19
09/25	Saints	Р	2	90	45.0	67t	1	0	0	0.0	0	0	W	22-14
10/02	Cardinals	P	0	0	0.0	0	0	1	0	0.0	0	0	L	16-26
10/09	49ers					01	INACTIVE	E LIST					L	15-37
10/16	at Rams					10	INACTIVE	E LIST					L	10-24
10/23	Buccaneers	Р	1	8	8.0	8	0	0	0	0.0	0	0	W	21-3
10/30	at Falcons	Р	5	26	5.2	13	0	0	0	0.0	0	0	L	34-37+
11/06	at Bengals	Р	0	0	0.0	0	0	2	6	3.0	4	0	L	21-42
11/10	Falcons	S	3	17	5.7	8	0	2	42	21.0	41t	1	W	25-15
11/20	at Ravens	S	4	7	1.8	5	0	0	0	0.0	0	0	L	3-13
11/27	Broncos	P	2	19	9.5	14	0	1	2	2.0	2	0	W	23-10
12/11	at Seahawks	Р	4	31	7.8	11	0	1	7	7.0	7	0	W	30-24
12/18	Steelers	Р	0	0	0.0	0	0	0	0	0.0	0	0	L	16-24
12/24	Lions	S	3	53	17.7	43	0	0	0	0.0	0	0	W	37-23
01/01	at Buccaneers	S	2	13	6.5	7	0	1	7	7.0	7	0	L	24-30
2022 TO	ITALS	12-4	26	264	10.2	67T	1	8	64	8.0	41T	1	6-10	

^{+ -} Overtime



BRANDON SMITH'S NFL REGULAR SEASON DEFENSIVE STATISTICS

							T	ACKLE	S				NTERO	EPT	IONS			0. F	UMB				ST			MIS	C
DATE	TEAM	GP	GS	TK	S	Α	TFL	YDS	SK	YDS	QBH	NO	YDS	LG	TD	PD	FF	FR	TD	YDS	TK	S	A	FF	FR	S	Α
2022	Panthers	12	1	5	4	1	0	0	0.0	0.0	0	0	0	0	0	0	0	0	0	0	3	2	1	0	0	0	0
NFL TO	TALS	12	1	5	4	1	0	0	0.0	0.0	0	0	0	0	0	0	0	0	0	0	3	2	1	0	0	0	0

					1	ACKLE	S			IN'	TERC	EPT	ONS			O. Fl	JMB				ST			MIS	C		
DATE	OPPONENT	P/S	TK	S	A SK	YDS	TFL	YDS	QBH	NO	YDS	LG	TD	PD	FF	FR	TD	YDS	TK	S	A	FF	FR	S	Α	W/L	SCORE
09/11	Browns	Р	0	0	0.0	0.0	0	0	0	0	0	0	0	0	0	0	0	0	0	0	0	0	0	0	0	L	24-26
09/18	at Giants										ON II	NAC	TIVE	LIS	Γ											L	16-19
09/25	Saints	Р	0	0	0.0	0.0	0	0	0	0	0	0	0	0	0	0	0	0	0	0	0	0	0	0	0	W	22-14
10/02	Cardinals	P	0	0	0.0	0.0	0	0	0	0	0	0	0	0	0	0	0	0	0	0	0	0	0	0	0	L	16-26
10/09	49ers	Р	0	0	0.0	0.0	0	0	0	0	0	0	0	0	0	0	0	0	1	0	1	0	0	0	0	L	15-37
10/16	at Rams	Р	0	0	0.0	0.0	0	0	0	0	0	0	0	0	0	0	0	0	0	0	0	0	0	0	0	L	10-24
10/23	Buccaneers	Р	0	0	0.0	0.0	0	0	0	0	0	0	0	0	0	0	0	0	0	0	0	0	0	0	0	W	21-3
10/30	at Falcons	Р	0	0	0.0	0.0	0	0	0	0	0	0	0	0	0	0	0	0	0	0	0	0	0	0	0	L	34-37+
11/06	at Bengals	Р	0	0	0.0	0.0	0	0	0	0	0	0	0	0	0	0	0	0	2	2	0	0	0	0	0	L	21-42
11/10	Falcons	Р	0	0	0.0	0.0	0	0	0	0	0	0	0	0	0	0	0	0	0	0	0	0	0	0	0	W	25-15
11/20	at Ravens	Р	3	2	1 0.0	0.0	0	0	0	0	0	0	0	0	0	0	0	0	0	0	0	0	0	0	0	L	3-13
11/27	Broncos	Р	1	1	0.0	0.0	0	0	0	0	0	0	0	0	0	0	0	0	0	0	0	0	0	0	0	W	23-10
12/11	at Seahawks	S	1	1	0.0	0.0	0	0	0	0	0	0	0	0	0	0	0	0	0	0	0	0	0	0	0	W	30-24
12/18	Steelers										INJUF	RED	RESE	ERV	Ε											L	16-24
12/24	Lions										INJUF	RED	RESE	ERV	Ε											W	37-23
01/01	at Buccaneers										INJUF	RED	RESE	ERV	Ε											L	24-30
2022 TO	TALS	12-1	5	4	1 0.0	0.0	0	0	0	0	0	0	0	0	0	0	0	0	3	2	1	0	0	0	0	6-10	

^{+ -} Overtime



SHI SMITH'S NFL REGULAR SEASON RUSHING/RECEIVING STATISTICS

					REC	EIVING				RU:	SHING		
DATE	TEAM	GP	GS	NO.	YDS.	AVG.	LG	TD	NO.	YDS.	AVG.	LG	TD
2021	Panthers	6	0	6	104	17.3	63	0	1	-3	-3.0	-3	0
2022	Panthers	16	6	22	296	13.5	38	2	0	0	0.0	0	0
NFL TO	TALS	22	6	28	400	14.3	63	2	1	-3	-3.0	0	0

SHI SMITH'S NFL REGULAR SEASON RETURN STATISTICS

			KICKO	FF RETURNS					PUNT RE	TURNS		
DATE	TEAM	RET.	YDS.	AVG.	LG	TD	NO.	FC	YDS.	AVG.	LG	TD
2021	Panthers	1	24	24.0	24	0	0	0	0	0.0	0	0
2022	Panthers	0	0	0.0	0	0	23	9	143	6.2	22	0
NFL TO	TALS	1	24	24.0	24	0	23	9	143	6.2	22	0

				REC	EIVING				RUS	HING				
DATE	OPPONENT	P/S	NO.	YDS.	AVG.	LG	TD	NO.	YDS.	AVG.	LG	TD	W/L	SCORE
09/11	Browns	S	1	12	12.0	12	0	0	0	0.0	0	0	L	24-26
09/18	at Giants	S	1	2	2.0	2	0	0	0	0.0	0	0	L	16-19
09/25	Saints	Р	2	22	11.0	24	0	0	0	0.0	0	0	W	22-14
10/02	Cardinals	S	0	0	0.0	0	0	0	0	0.0	0	0	L	16-26
10/09	49ers	Р	4	69	17.3	31	0	0	0	0.0	0	0	L	15-37
10/16	at Rams	S	0	0	0.0	0	0	0	0	0.0	0	0	L	10-24
10/23	Buccaneers	Р	0	0	0.0	0	0	0	0	0.0	0	0	W	21-3
10/30	at Falcons	P	0	0	0.0	0	0	0	0	0.0	0	0	L	34-37+
11/06	at Bengals	Р	1	20	20.0	20	0	0	0	0.0	0	0	L	21-42
11/10	Falcons	P	1	17	17.0	17	0	0	0	0.0	0	0	W	25-15
11/20	at Ravens	S	4	26	6.5	10	0	0	0	0.0	0	0	L	3-13
11/27	Broncos	Р	0	0	0.0	0	0	0	0	0.0	0	0	W	23-10
12/11	at Seahawks	Р	2	17	8.5	13t	1	0	0	0.0	0	0	W	30-24
12/18	Steelers	Р	1	24	24.0	24	0	0	0	0.0	0	0	L	16-24
12/24	Lions	Р	1	17	17.0	17	0	0	0	0.0	0	0	W	37-23
01/01	at Buccaneers	S	4	70	17.5	38	1	0	0	0.0	0	0	L	24-30
2022 TO	TALS	16-6	22	296	13.5	38	2	0	0	0.0	0	0	6-10	

^{+ -} Overtime



STEPHEN SULLIVAN'S NFL REGULAR SEASON RUSHING/RECEIVING STATISTICS

					REC	EIVING				RU:	SHING		
DATE	TEAM	GP	GS	NO.	YDS.	AVG.	LG	TD	NO.	YDS.	AVG.	LG	TD
2020	Seahawks	1	0	0	0	0.0	0	0	0	0	0.0	0	0
2021	Panthers	3	0	0	0	0.0	0	0	0	0	0.0	0	0
2022	Panthers	13	0	2	46	23.0	33	0	0	0	0.0	0	0
NFL TO	TALS	17	0	2	46	23.0	33	0	0	0	0.0	0	0

				REC	EIVING				RUS	HING				
DATE	OPPONENT	P/S	NO.	YDS.	AVG.	LG	TD	NO.	YDS.	AVG.	LG	TD	W/L	SCORE
09/11	Browns					ON	INACTIV	E LIST					L	24-26
09/18	at Giants	Р	1	13	13.0	13	0	0	0	0.0	0	0	L	16-19
09/25	Saints	Р	0	0	0.0	0	0	0	0	0.0	0	0	W	22-14
10/02	Cardinals	Р	0	0	0.0	0	0	0	0	0.0	0	0	L	16-26
10/09	49ers					ON	INACTIV	E LIST					L	15-37
10/16	at Rams	Р	0	0	0.0	0	0	0	0	0.0	0	0	L	10-24
10/23	Buccaneers	Р	0	0	0.0	0	0	0	0	0.0	0	0	W	21-3
10/30	at Falcons	Р	1	33	33.0	33	0	0	0	0.0	0	0	L	34-37+
11/06	at Bengals					ON	INACTIV	E LIST					L	21-42
11/10	Falcons	Р	0	0	0.0	0	0	0	0	0.0	0	0	W	25-15
11/20	at Ravens	Р	0	0	0.0	0	0	0	0	0.0	0	0	L	3-13
11/27	Broncos	Р	0	0	0.0	0	0	0	0	0.0	0	0	W	23-10
12/11	at Seahawks	Р	0	0	0.0	0	0	0	0	0.0	0	0	W	30-24
12/18	Steelers	Р	0	0	0.0	0	0	0	0	0.0	0	0	L	16-24
12/24	Lions	Р	0	0	0.0	0	0	0	0	0.0	0	0	W	37-23
01/01	at Buccaneers	Р	0	0	0.0	0	0	0	0	0.0	0	0	L	24-30
2022 TO	ITALS	13-0	2	46	23.0	33	0	0	0	0.0	0	0	6-10	

^{+ -} Overtime

2022 GAME-BY-GAME REGULAR-SEASON STATISTICS (PANTHERS)

						T	ACKLE	S			IN	TERC	EPTI	ONS			0. Fl	JMB				ST			MIS	C		
DATE	OPPONENT	P/S	TK	S	A	SK	YDS	TFL	YDS	QBH	NO	YDS	LG	TD	PD	FF	FR	TD	YDS	TK	S	A	FF	FR	S	A	W/L	SCORE
09/11	Browns											ON II	NAC'	TIVE	LIS1	Ī											L	24-26
09/18	at Giants	Р	0	0	0	0.0	0.0	0	0	0	0	0	0	0	0	0	0	0	0	0	0	0	0	0	0	0	L	16-19
09/25	Saints	Р	0	0	0	0.0	0.0	0	0	0	0	0	0	0	0	0	0	0	0	0	0	0	0	0	0	0	W	22-14
10/02	Cardinals	Р	0	0	0	0.0	0.0	0	0	0	0	0	0	0	0	0	0	0	0	0	0	0	0	0	0	0	L	16-26
10/09	49ers											ON II	NAC'	TIVE	LIST	Ī											L	15-37
10/16	at Rams	Р	0	0	0	0.0	0.0	0	0	0	0	0	0	0	0	0	0	0	0	1	1	0	0	0	0	0	L	10-24
10/23	Buccaneers	Р	0	0	0	0.0	0.0	0	0	0	0	0	0	0	0	0	0	0	0	0	0	0	0	0	0	0	W	21-3
10/30	at Falcons	Р	0	0	0	0.0	0.0	0	0	0	0	0	0	0	0	0	0	0	0	0	0	0	0	0	0	0	L	34-37+
11/06	at Bengals											ON II	NAC	TIVE	LIST	Ī											L	21-42
11/10	Falcons	Р	0	0	0	0.0	0.0	0	0	0	0	0	0	0	0	0	0	0	0	0	0	0	0	0	0	0	W	25-15
11/20	at Ravens	Р	0	0	0	0.0	0.0	0	0	0	0	0	0	0	0	0	0	0	0	0	0	0	0	0	0	0	L	3-13
11/27	Broncos	Р	0	0	0	0.0	0.0	0	0	0	0	0	0	0	0	0	0	0	0	0	0	0	0	0	0	0	W	23-10
12/11	at Seahawks	Р	0	0	0	0.0	0.0	0	0	0	0	0	0	0	0	0	0	0	0	0	0	0	0	0	0	0	W	30-24
12/18	Steelers	Р	0	0	0	0.0	0.0	0	0	0	0	0	0	0	0	0	1	0	0	0	0	0	0	0	0	0	L	16-24
12/24	Lions	Р	0	0	0	0.0	0.0	0	0	0	0	0	0	0	0	0	0	0	0	1	0	1	0	0	0	0	W	37-23
01/01	at Buccaneers	Р	0	0	0	0.0	0.0	0	0	0	0	0	0	0	0	0	0	0	0	0	0	0	0	0	1	0	L	24-30
2022 TO	TALS	13-0	0	0	0	0.0	0.0	0	0	0	0	0	0	0	0	0	1	0	0	2	1	1	0	0	1	0	6-10	

+ - Overtime

STEPHEN SULLIVAN'S NFL REGULAR SEASON PASSING STATISTICS

DATE	TEAM	GP	GS	ATT.	CMP.	PCT.	YDS	AVG.	TD	INT.	LG	SK	LST	RATE
2020	Seahawks	1	0	0	0	0.0	0	0.0	0	0	0	0	0	0.0
2021	Panthers	3	0	0	0	0.0	0	0.0	0	0	0	0	0	0.0
2022	Panthers	13	0	0	0	0.0	0	0.0	0	0	0	0	0	0.0
TOTALS	:	17	0	0	0	0.0	0	0.0	0	0	0	0	0	0.0

STEPHEN SULLIVAN'S NFL REGULAR SEASON RUSHING STATISTICS

DATE	TEAM	NO.	YDS.	AVG.	LG	TD
2020	Seahawks	0	0	0.0	0	0
2021	Panthers	0	0	0.0	0	0
2022	Panthers	0	0	0.0	0	0
TOTALS		0	0	0.0	0	0

STEPHEN SULLIVAN'S NFL REGULAR SEASON PASSING/RUSHING STATISTICS

								PASS	ING							RU:	SHING		
DATE	TEAM	GP	GS	ATT.	CMP.	PCT.	YDS	AVG.	TD	INT.	LG	SK	LST	RATE	NO.	YDS.	AVG.	LG	TD
2020	Seahawks	1	0	0	0	0.0	0	0.0	0	0	0	0	0	0.0	0	0	0.0	0	0
2021	Panthers	3	0	0	0	0.0	0	0.0	0	0	0	0	0	0.0	0	0	0.0	0	0
2022	Panthers	13	0	0	0	0.0	0	0.0	0	0	0	0	0	0.0	0	0	0.0	0	0
TOTALS		17	0	0	0	0.0	0	0.0	0	0	0	0	0	0.0	0	0	0.0	0	0

2022 GAME-BY-GAME REGULAR-SEASON STATISTICS (PANTHERS)

							PA	SSING							RUSHIN	IG			
DATE	OPPONENT	P/S	ATT	CMP	YDS	PCT	Y/A	Y/C	TD	INT	LG	SK/YD	RATE	ATT	YDS	LG	TD	W/L	SCORE
09/11	Browns								ON INA	ACTIVE	LIST							L	24-26
09/18	at Giants	P	0	0	0	0.0	0.0	0.0	0	0	0	0/0	0.0	0	0	0	0	L	16-19
09/25	Saints	P	0	0	0	0.0	0.0	0.0	0	0	0	0/0	0.0	0	0	0	0	W	22-14
10/02	Cardinals	P	0	0	0	0.0	0.0	0.0	0	0	0	0/0	0.0	0	0	0	0	L	16-26
10/09	49ers								ON INA	ACTIVE	LIST							L	15-37
10/16	at Rams	Р	0	0	0	0.0	0.0	0.0	0	0	0	0/0	0.0	0	0	0	0	L	10-24
10/23	Buccaneers	Р	0	0	0	0.0	0.0	0.0	0	0	0	0/0	0.0	0	0	0	0	W	21-3
10/30	at Falcons	Р	0	0	0	0.0	0.0	0.0	0	0	0	0/0	0.0	0	0	0	0	L	34-37+
11/06	at Bengals								ON INA	ACTIVE	LIST							L	21-42
11/10	Falcons	P	0	0	0	0.0	0.0	0.0	0	0	0	0/0	0.0	0	0	0	0	W	25-15
11/20	at Ravens	Р	0	0	0	0.0	0.0	0.0	0	0	0	0/0	0.0	0	0	0	0	L	3-13
11/27	Broncos	P	0	0	0	0.0	0.0	0.0	0	0	0	0/0	0.0	0	0	0	0	W	23-10
12/11	at Seahawks	P	0	0	0	0.0	0.0	0.0	0	0	0	0/0	0.0	0	0	0	0	W	30-24
12/18	Steelers	P	0	0	0	0.0	0.0	0.0	0	0	0	0/0	0.0	0	0	0	0	L	16-24
12/24	Lions	Р	0	0	0	0.0	0.0	0.0	0	0	0	0/0	0.0	0	0	0	0	W	37-23
01/01	at Buccaneers	Р	0	0	0	0.0	0.0	0.0	0	0	0	0/0	0.0	0	0	0	0	L	24-30
2022 TO	ITALS	13-0	0	0	0	0.0	0.0	0.0	0	0	0	0/0	0.0	0	0	0	0	6-10	

+ - Overtime

STEPHEN SULLIVAN'S NFL REGULAR SEASON PUNTING STATISTICS

DATE	TEAM	GP	NO.	YDS.	AVG.	OPP. Ret.	YDS.	NET YDS.	AVG.	ТВ	IN20	LG	вк
2020	Seahawks	1	0	0	0.0	0	0	0	0.0	0	0	0	0
2021	Panthers	3	0	0	0.0	0	0	0	0.0	0		0	0
2022	Panthers	13	0	0	0.0	0	0	0	0.0	0		0	0
NFL TO	TALS	17	0	0	0.0	0	0	0	0.0	0			

2022 GAME-BY-GAME REGULAR-SEASON STATISTICS (PANTHERS)

						OPP.		NET							
DATE	OPPONENT		NO.	YDS.	AVG.	RET.	YDS.	YDS.	AVG	TB	IN20	LG	BK	W/L	SCORE
09/11	Browns						ON INACT	IVE LIST						L	24-26
09/18	at Giants	Р	0	0	0.0	0	0	0	0.0	0	0	0	0	L	16-19
09/25	Saints	P	0	0	0.0	0	0	0	0.0	0	0	0	0	W	22-14
10/02	Cardinals	Р	0	0	0.0	0	0	0	0.0	0	0	0	0	L	16-26
10/09	49ers						ON INACT	IVE LIST						L	15-37
10/16	at Rams	Р	0	0	0.0	0	0	0	0.0	0	0	0	0	L	10-24
10/23	Buccaneers	Р	0	0	0.0	0	0	0	0.0	0	0	0	0	W	21-3
10/30	at Falcons	Р	0	0	0.0	0	0	0	0.0	0	0	0	0	L	34-37+
11/06	at Bengals						ON INACT	IVE LIST						L	21-42
11/10	Falcons	Р	0	0	0.0	0	0	0	0.0	0	0	0	0	W	25-15
11/20	at Ravens	Р	0	0	0.0	0	0	0	0.0	0	0	0	0	L	3-13
11/27	Broncos	Р	0	0	0.0	0	0	0	0.0	0	0	0	0	W	23-10
12/11	at Seahawks	Р	0	0	0.0	0	0	0	0.0	0	0	0	0	W	30-24
12/18	Steelers	Р	0	0	0.0	0	0	0	0.0	0	0	0	0	L	16-24
12/24	Lions	Р	0	0	0.0	0	0	0	0.0	0	0	0	0	W	37-23
01/01	at Buccaneers	Р	0	0	0.0	0	0	0	0.0	0	0	0	0	L	24-30
2022 TO	TALS	13	0	0	0.0	0	0	0	0.0	0	0	0	0	6-10	
+ - Overt	ime														

STEPHEN SULLIVAN'S NFL REGULAR SEASON KICKING STATISTICS

DATE	TEAM	GP	FGM	FGA	PCT.	LG	ХP	XPA	PCT.	BLK	PTS
2020	Seahawks	1	0	0	0.0	0	0	0	0.0	0	0
2021	Panthers	3	0	0	0.0	0	0	0	0.0	0	0
2022	Panthers	13	0	0	0.0	0	0	0	0.0	0	0
NFL TO	TALS	17	0	0	0.0	0	0	0	0.0	0	0

2022 GAME-BY-GAME REGULAR-SEASON STATISTICS (PANTHERS)

				FIELD GOAL	S			EXTR	A POINTS				
DATE	OPPONENT		FGM	FGA	PCT	LG	ΧP	XPA	PCT	BLK	PTS	W/L	SCORE
09/11	Browns					ON INA	CTIVE LIST					L	24-26
09/18	at Giants	Р	0	0	0.0	0	0	0	0.0	0	0	L	16-19
09/25	Saints	Р	0	0	0.0	0	0	0	0.0	0	0	W	22-14
10/02	Cardinals	P	0	0	0.0	0	0	0	0.0	0	0	L	16-26
10/09	49ers					ON INA	CTIVE LIST					L	15-37
10/16	at Rams	Р	0	0	0.0	0	0	0	0.0	0	0	L	10-24
10/23	Buccaneers	Р	0	0	0.0	0	0	0	0.0	0	0	W	21-3
10/30	at Falcons	Р	0	0	0.0	0	0	0	0.0	0	0	L	34-37+
11/06	at Bengals					ON INA	CTIVE LIST					L	21-42
11/10	Falcons	Р	0	0	0.0	0	0	0	0.0	0	0	W	25-15
11/20	at Ravens	Р	0	0	0.0	0	0	0	0.0	0	0	L	3-13
11/27	Broncos	Р	0	0	0.0	0	0	0	0.0	0	0	W	23-10
12/11	at Seahawks	Р	0	0	0.0	0	0	0	0.0	0	0	W	30-24
12/18	Steelers	Р	0	0	0.0	0	0	0	0.0	0	0	L	16-24
12/24	Lions	Р	0	0	0.0	0	0	0	0.0	0	0	W	37-23
01/01	at Buccaneers	Р	0	0	0.0	0	0	0	0.0	0	0	L	24-30
2022 TO	TALS	13	0	0	0.0	0	0	0	0.0	0	0	6-10	

^{+ -} Overtime

STEPHEN SULLIVAN'S NFL REGULAR SEASON STATISTICS

DATE	TEAM	GP	GS
2020	Seahawks	1	0
2021	Panthers	3	0
2022	Panthers	13	0
NFL TO	TALS	17	0

ATE (OPPONENT	P/S		W/L	SCORE
9/11 E	Browns		ON INACTIVE LIST	L	24-26
9/18 a	at Giants	Р		L	16-19
9/25	Saints	Р		W	22-14
0/02	Cardinals	Р		L	16-26
0/09	49ers		ON INACTIVE LIST	L	15-37
0/16 a	at Rams	Р		L	10-24
0/23 E	Buccaneers	Р		W	21-3
0/30 a	at Falcons	Р		L	34-37+
1/06 a	at Bengals		ON INACTIVE LIST	L	21-42
1/10 F	Falcons	Р		W	25-15
1/20 a	at Ravens	Р		L	3-13
1/27 E	Broncos	P		W	23-10
2/11 a	at Seahawks	Р		W	30-24
2/18	Steelers	Р		L	16-24
2/24 L	Lions	Р		W	37-23
1/01 a	at Buccaneer:	s P		L	24-30
022 TOTA	ALS	13-0		6-10	
	ALS				· · ·





28

CB

EXPERIENCE (YEARS)

NFL PANTHERS

5.3.99

DSB-21

KEITH TAYLOR JR.'S NFL REGULAR SEASON DEFENSIVE STATISTICS

							TA	CKLES					NTERO	EPT	IONS			0. F	UMB				ST			MIS	C
DATE	TEAM	GP	GS	TK	S	Α	TFL	YDS	SK	YDS	QBH	NO	YDS	LG	TD	PD	FF	FR	TD	YDS	TK	S	A	FF	FR	S	Α
2021	Panthers	17	3	37	30	7	1	5	0.0	0.0	0	0	0	0	0	3	1	0	0	0	1	1	0	0	0	0	0
2022	Panthers	16	2	28	23	5	0	0	0.0	0.0	0	0	0	0	0	3	0	0	0	0	1	1	0	0	2	0	0
NFL TO	TALS	33	5	65	53	12	1	5	0.0	0.0	0	0	0	0	0	6	1	0	0	0	2	2	0	0	2	0	0

						TA	CKLES	S			IN	ITERC	EPT	IONS		ı	0. FL	JMB				ST			MIS	C		
DATE	OPPONENT	P/S	TK	S	A	SK	YDS	TFL	YDS	QBH	NO	YDS	LG	TD	PD	FF	FR	TD	YDS	TK	S	A	FF	FR	S	A	W/L/T	SCORE
09/11	Browns	Р	0	0	0	0.0	0.0	0	0	0	0	0	0	0	0	0	0	0	0	0	0	0	0	0	0	0	L	24-26
09/18	at Giants	Р	0	0	0	0.0	0.0	0	0	0	0	0	0	0	0	0	0	0	0	0	0	0	0	0	0	0	L	16-19
09/25	Saints	Р	1	1	0	0.0	0.0	0	0	0	0	0	0	0	0	0	0	0	0	0	0	0	0	0	0	0	W	22-14
10/02	Cardinals	Р	0	0	0	0.0	0.0	0	0	0	0	0	0	0	0	0	0	0	0	0	0	0	0	1	0	0	L	16-26
10/09	49ers	Р	0	0	0	0.0	0.0	0	0	0	0	0	0	0	0	0	0	0	0	0	0	0	0	0	0	0	L	15-37
10/16	at Rams	Р	6	5	1	0.0	0.0	0	0	0	0	0	0	0	0	0	0	0	0	0	0	0	0	0	0	0	L	10-24
10/23	Buccaneers	Р	2	2	0	0.0	0.0	0	0	0	0	0	0	0	0	0	0	0	0	0	0	0	0	0	0	0	W	21-3
10/30	at Falcons	Р	1	1	0	0.0	0.0	0	0	0	0	0	0	0	2	0	0	0	0	0	0	0	0	0	0	0	L	34-37+
11/06	at Bengals	S	4	4	0	0.0	0.0	0	0	0	0	0	0	0	1	0	0	0	0	0	0	0	0	0	0	0	L	21-42
11/10	Falcons	Р	0	0	0	0.0	0.0	0	0	0	0	0	0	0	0	0	0	0	0	1	1	0	0	0	0	0	W	25-15
11/20	at Ravens	Р	1	1	0	0.0	0.0	0	0	0	0	0	0	0	0	0	0	0	0	0	0	0	0	0	0	0	L	3-13
11/27	Broncos	Р	1	1	0	0.0	0.0	0	0	0	0	0	0	0	0	0	0	0	0	0	0	0	0	0	0	0	W	23-10
12/11	at Seahawks	Р	0	0	0	0.0	0.0	0	0	0	0	0	0	0	0	0	0	0	0	0	0	0	0	1	0	0	W	30-24
12/18	Steelers	Р	8	6	2	0.0	0.0	0	0	0	0	0	0	0	0	0	0	0	0	0	0	0	0	0	0	0	L	16-24
12/24	Lions	P	1	1	0	0.0	0.0	0	0	0	0	0	0	0	0	0	0	0	0	0	0	0	0	0	0	0	W	37-23
01/01	at Buccaneers	S	3	1	2	0.0	0.0	0	0	0	0	0	0	0	0	0	0	0	0	0	0	0	0	0	0	0	L	24-30
2022 TO	TALS	16-2	28	23	5	0.0	0.0	0	0	0	0	0	0	0	3	0	0	0	0	1	1	0	0	2	0	0	6-10	

^{+ -} Overtime







C

EXPERIENCE (YEARS)

NFL PANTHERS

1.31.97

FA-22

SAM TECKLENBURG'S NFL REGULAR SEASON STATISTICS

DATE	TEAM	GP	GS
2020	Panthers	2	0
2021	Panthers	15	1
2022	Panthers	0	0
NFL TO	TALS	17	1

DATE	OPPONENT P.		W/L	SCORE
09/11	Browns	PRACTICE SQUAD	L	24-26
09/18	at Giants	PRACTICE SQUAD	L	16-19
09/25	Saints	PRACTICE SQUAD	W	22-14
10/02	Cardinals	PRACTICE SQUAD	L	16-26
10/09	49ers	PRACTICE SQUAD	L	15-37
10/16	at Rams	PRACTICE SQUAD	L	10-24
10/23	Buccaneers	PRACTICE SQUAD	W	21-3
10/30	at Falcons	PRACTICE SQUAD	L	34-37+
11/06	at Bengals	PRACTICE SQUAD	L	21-42
11/10	Falcons	PRACTICE SQUAD	W	25-15
11/20	at Ravens	PRACTICE SQUAD	L	3-13
11/27	Broncos	PRACTICE SQUAD	W	23-10
12/11	at Seahawks	PRACTICE SQUAD	W	30-24
12/18	Steelers	PRACTICE SQUAD	L	16-24
12/24	Lions	PRACTICE SQUAD	W	37-23
01/01	at Buccaneers	PRACTICE SQUAD	L	24-30
2022 TO	ITALS 0-		6-10	
+ - Overti	ime	·	'	





BALTIMORE, MD.

80

EXPERIENCE (YEARS)

NFL PANTHERS

6.6.96

D4A-18

IAN THOMAS' NFL REGULAR SEASON RUSHING/RECEIVING STATISTICS

					REC	EIVING				RU:	SHING		
DATE	TEAM	GP	GS	NO.	YDS.	AVG.	LG	TD	NO.	YDS.	AVG.	LG	TD
2018	Panthers	16	6	36	333	9.3	31	2	0	0	0.0	0	0
2019	Panthers	16	3	16	136	8.5	19	1	0	0	0.0	0	0
2020	Panthers	16	8	20	145	7.3	21	1	0	0	0.0	0	0
2021	Panthers	17	13	18	188	10.4	41	0	0	0	0.0	0	0
2022	Panthers	16	16	21	197	9.4	50	0	0	0	0.0	0	0
NFL TO	TALS	81	46	111	999	9.0	50	4	0	0	0.0	0	0

				REC	EIVING				RUS	SHING				
DATE	OPPONENT	P/S	NO.	YDS.	AVG.	LG	TD	NO.	YDS.	AVG.	LG	TD	W/L	SCORE
09/11	Browns	S	2	53	26.5	50	0	0	0	0.0	0	0	L	24-26
09/18	at Giants	S	1	13	13.0	13	0	0	0	0.0	0	0	L	16-19
09/25	Saints	S	2	13	6.5	9	0	0	0	0.0	0	0	W	22-14
10/02	Cardinals	S	1	6	6.0	6	0	0	0	0.0	0	0	L	16-26
10/09	49ers	S	2	8	4.0	6	0	0	0	0.0	0	0	L	15-37
10/16	at Rams	S	2	22	11.0	16	0	0	0	0.0	0	0	L	10-24
10/23	Buccaneers	S	1	3	3.0	3	0	0	0	0.0	0	0	W	21-3
10/30	at Falcons	S	1	2	2.0	2	0	0	0	0.0	0	0	L	34-37+
11/06	at Bengals	S	0	0	0.0	0	0	0	0	0.0	0	0	L	21-42
11/10	Falcons	S	0	0	0.0	0	0	0	0	0.0	0	0	W	25-15
11/20	at Ravens	S	3	24	8.0	12	0	0	0	0.0	0	0	L	3-13
11/27	Broncos	S	2	21	10.5	15	0	0	0	0.0	0	0	W	23-10
12/11	at Seahawks	S	2	11	5.5	8	0	0	0	0.0	0	0	W	30-24
12/18	Steelers	S	0	0	0.0	0	0	0	0	0.0	0	0	L	16-24
12/24	Lions	S	1	12	12.0	12	0	0	0	0.0	0	0	W	37-23
01/01	at Buccaneers	S	1	9	9.0	9	0	0	0	0.0	0	0	L	24-30
2022 TO	ITALS	16-16	21	197	9.4	50	0	0	0	0.0	0	0	6-10	

^{+ -} Overtime





FLORIDA INTERNATIONAL PUNTA GORDA, FLA. CB

EXPERIENCE (YEARS)

NFL PANTHERS

6.4.98

107-20

STANTLEY THOMAS-OLIVER'S NFL REGULAR SEASON DEFENSIVE STATISTICS

							T/	ACKLE	S				NTERC	EPT	IONS			O. Fl	JMB				ST			MIS	C
DATE	TEAM	GP	GS	ΤK	S	A	TFL	YDS	SK	YDS	QBH	NO	YDS	LG	TD	PD	FF	FR	TD	YDS	TK	S	A	FF	FR	S	Α
2020	Panthers	10	0	7	6	1	0	0	0.0	0.0	0	0	0	0	0	0	0	0	0	0	0	0	0	0	0	0	0
2021	Panthers	12	0	1	0	1	0	0	0.0	0.0	0	0	0	0	0	0	0	0	0	0	6	3	3	0	0	0	0
2022	Panthers	3	0	0	0	0	0	0	0.0	0.0	0	0	0	0	0	0	0	0	0	0	3	3	0	0	0	0	0
NFL TO	TALS	25	0	8	6	2	0	0	0.0	0.0	0	0	0	0	0	0	0	0	0	0	9	6	3	0	0	0	0

					Ţ	ACKLE	S			IN	TERC	ŧΡΊ	ONS			O. Fl	JMB				ST			MIS	C		
DATE	OPPONENT	P/S	TK	S	SK	YDS	TFL	YDS	QBH	NO	YDS	LG	TD I	PD	FF	FR	TD	YDS	TK	S	Α	FF	FR	S	A	W/L	SCORE
09/11	Browns	Р	0	0 (0.0	0.0	0	0	0	0	0	0	0	0	0	0	0	0	1	1	0	0	0	0	0	L	24-26
09/18	at Giants	Р	0	0 (0.0	0.0	0	0	0	0	0	0	0	0	0	0	0	0	0	0	0	0	0	0	0	L	16-19
09/25	Saints	Р	0	0 (0.0	0.0	0	0	0	0	0	0	0	0	0	0	0	0	2	2	0	0	0	0	0	W	22-14
10/02	Cardinals										ON I	NAC'	TIVE	LIS	T											L	16-26
10/09	49ers										ON I	NAC'	TIVE	LIS'	T											L	15-37
10/16	at Rams										INJU	RED	RESE	R۷	Έ											L	10-24
10/23	Buccaneers										INJU	RED	RESE	ERV	Έ											W	21-3
10/30	at Falcons										INJU	RED	RESE	R۷	Έ											L	34-37+
11/06	at Bengals										INJU	RED	RESE	ERV	Έ											L	21-42
11/10	Falcons										INJU	RED	RESE	R۷	Έ											W	25-15
11/20	at Ravens										INJU	RED	RESE	ERV	Έ											L	3-13
11/27	Broncos										INJU	RED	RESE	R۷	Έ											W	23-10
12/11	at Seahawks										INJU	RED	RESE	R۷	Έ											W	30-24
12/18	Steelers										INJU	RED	RESE	R۷	Έ											L	16-24
12/24	Lions										INJU	RED	RESE	ERV	Έ											W	37-23
01/01	at Buccaneers										INJU	RED	RESE	R۷	Έ											L	24-30
2022 TO	TALS	3-0	0	0 (0.0	0.0	0	0	0	0	0	0	0	0	0	0	0	0	3	3	0	0	0	0	0	6-10	

^{+ -} Overtime





86 113

EXPERIENCE (YEARS)

NFL

PANTHERS

BIRTHDATE 12.15.93 FA-22

COLIN THOMPSON'S NFL REGULAR SEASON RUSHING/RECEIVING STATISTICS

DOYLESTOWN, PA.

					RECI				RU:	SHING			
DATE	TEAM	GP	GS	NO.	YDS.	AVG.	LG	TD	NO.	YDS.	AVG.	LG	TD
2017	Giants	0	0	0	0	0.0	0	0	0	0	0.0	0	0
2018	Bears	0	0	0	0	0.0	0	0	0	0	0.0	0	0
2020	Panthers	15	4	1	7	7.0	7t	1	0	0	0.0	0	0
2021	Panthers	11	2	0	0	0.0	0	0	0	0	0.0	0	0
2022	Panthers	0	0	0	0	0.0	0	0	0	0	0.0	0	0
NFL TO	TALS	26	6	1	7	7.0	7T	1	0	0	0.0	0	0

				REC	EIVING				RUS	SHING				
DATE	OPPONENT	P/S	NO.	YDS.	AVG.	LG	TD	NO.	YDS.	AVG.	LG	TD	W/L	SCORE
09/11	Browns					PF	RACTICE S	QUAD					L	24-26
09/18	at Giants					PF	RACTICE S	QUAD					L	16-19
09/25	Saints					PF	RACTICE S	QUAD					W	22-14
10/02	Cardinals					PF	RACTICE S	QUAD					L	16-26
10/09	49ers					PF	RACTICE S	QUAD					L	15-37
10/16	at Rams					PF	RACTICE S	QUAD					L	10-24
10/23	Buccaneers		PRACTICE SQUAD										W	21-3
10/30	at Falcons		PRACTICE SQUAD										L	34-37+
11/06	at Bengals					PF	RACTICE S	QUAD					L	21-42
11/10	Falcons					PF	RACTICE S	QUAD					W	25-15
11/20	at Ravens					PF	RACTICE S	QUAD					L	3-13
11/27	Broncos					PF	RACTICE S	QUAD					W	23-10
12/11	at Seahawks					PF	RACTICE S	QUAD					W	30-24
12/18	Steelers					PF	RACTICE S	QUAD					L	16-24
12/24	Lions					PF	RACTICE S	QUAD					W	37-23
01/01	at Buccaneers	caneers PRACTICE SQUAD											L	24-30
2022 TO	ITALS	0-0	0	0	0.0	0	0	0	0	0.0	0	0	6-10	

^{+ -} Overtime



SHAQ THOMPSON'S NFL REGULAR SEASON DEFENSIVE STATISTICS

																							_		_
							TAC	KLES					NTERO	EPT	ONS			0. Fl	JMB				ST		
DATE	TEAM	GP	GS	TK	S	Α	TFL	YDS	SK	YDS	QBH	NO	YDS	LG	TD	PD	FF	FR	TD	YDS	TK	S	Α	FF	FR
2015	Panthers	14	10	48	30	18	3	5	1.0	0.0	2	0	0	0	0	2	0	0	0	0	2	2	0	0	0
2016	Panthers	14	12	55	39	16	4	12	0.0	0.0	2	1	12	12	0	5	0	2	1	9	1	0	1	0	0
2017	Panthers	14	14	57	37	20	6	31	2.0	15.0	6	0	0	0	0	1	0	0	0	0	4	4	0	1	0
2018	Panthers	14	11	76	47	29	4	21	3.5	23.0	6	0	0	0	0	1	1	0	0	0	4	4	0	0	0
2019	Panthers	14	14	109	75	34	11	38	3.0	18.0	4	0	0	0	0	3	0	0	0	0	0	0	0	0	0
2020	Panthers	16	15	114	64	50	6	20	0.0	0.0	2	0	0	0	0	5	2	1	0	0	0	0	0	0	0
2021	Panthers	14	13	104	65	39	9	25	2.0	18.0	6	2	39	29	0	5	0	0	0	0	0	0	0	0	0
2022	Panthers	16	16	128	75	53	8	13	0.5	3.0	3	0	0	0	0	4	0	0	0	0	0	0	0	0	1
NFL TO	TALS	116	105	691	432	259	51	165	12.0	77.0	31	3	51	29	0	26	3	3	1	9	11	10	1	1	1

TACKLES INTERCEPTIONS O. FUMB ST MISC															_	_			_		_	_					
																								MIS			
DATE	OPPONENT	P/S	TK	S	Α	SK	YDS	TFL	YDS	QBH	NO	YDS	LG	TD	PD	FF	FR	TD	YDS	TK	S	\ FF	FR	S	A	W/L/T	SCORE
09/11	Browns	S	6	2	4	0.0	0.0	0	0	1	0	0	0	0	0	0	0	0	0	0	0 (0 (0	0	0	L	24-26
09/18	at Giants	S	10	6	4	0.0	0.0	0	0	0	0	0	0	0	0	0	0	0	0	0	0 (0 (0	0	0	L	16-19
09/25	Saints	S	4	4	0	0.0	0.0	0	0	0	0	0	0	0	1	0	0	0	0	0	0 (0 (0	0	0	W	22-14
10/02	Cardinals	S	8	3	5	0.0	0.0	0	0	0	0	0	0	0	0	0	0	0	0	0	0 (0 (0	0	0	L	16-26
10/09	49ers	S	6	3	3	0.0	0.0	0	0	0	0	0	0	0	0	0	0	0	0	0	0 (0 (1	0	0	L	15-37
10/16	at Rams	S	5	5	0	0.0	0.0	2	4	0	0	0	0	0	2	0	0	0	0	0	0 (0 (0	0	0	L	10-24
10/23	Buccaneers	S	7	5	2	0.0	0.0	0	0	0	0	0	0	0	0	0	0	0	0	0	0 (0 (0	0	0	W	21-3
10/30	at Falcons	S	13	8	5	0.0	0.0	1	6	0	0	0	0	0	0	0	0	0	0	0	0 (0 (0	0	0	L	34-37+
11/06	at Bengals	S	10	4	6	0.0	0.0	0	0	0	0	0	0	0	0	0	0	0	0	0	0 (0 (0	0	0	L	21-42
11/10	Falcons	S	8	5	3	0.0	0.0	3	0	0	0	0	0	0	1	0	0	0	0	0	0 (0 (0	0	0	W	25-15
11/20	at Ravens	S	6	2	4	0.0	0.0	1	3	0	0	0	0	0	0	0	0	0	0	0	0 (0 (0	0	0	L	3-13
11/27	Broncos	S	6	5	1	0.0	0.0	0	0	1	0	0	0	0	0	0	0	0	0	0	0 (0 (0	0	0	W	23-10
12/11	at Seahawks	S	9	6	3	0.5	3.0	0	0	1	0	0	0	0	0	0	0	0	0	0	0 (0 (0	0	0	W	30-24
12/18	Steelers	S	12	7	5	0.0	0.0	1	0	0	0	0	0	0	0	0	0	0	0	0	0 (0 (0	0	0	L	16-24
12/24	Lions	S	6	5	1	0.0	0.0	0	0	0	0	0	0	0	0	0	0	0	0	0	0 (0 (0	0	0	W	37-23
01/01	at Buccaneers	S	12	5	7	0.0	0.0	0	0	0	0	0	0	0	0	0	0	0	0	0	0 (0 (0	0	0	L	24-30
2022 TO	ITALS	16-16	128	75	53	0.5	3.0	8	13	3	0	0	0	0	4	0	0	0	0	0	0 (0 0	1	0	0	6-10	

^{+ -} Overtime



5



PEACHTREE CORNERS, GA.

28 E11

EXPERIENCE (YEARS)

NFL PANTHERS

5

6.2.00

ncquired

138-21

TOMMY TREMBLE'S NFL REGULAR SEASON RUSHING/RECEIVING STATISTICS


					REC	CEIVING				RU:	SHING		
DATE	TEAM	GP	GS	NO.	YDS.	AVG.	LG	TD	NO.	YDS.	AVG.	LG	TD
2021	Panthers	16	11	20	180	9.0	30	1	3	11	3.7	7t	1
2022	Panthers	16	4	18	172	9.6	29t	3	0	0	0.0	0	0
NFL TO	TALS	32	15	38	352	9.3	30	4	3	11	3.7	7T	1

TOMMY TREMBLE'S NFL REGULAR SEASON RETURN STATISTICS

			KICKO	FF RETURNS					PUNT RET	TURNS		
DATE	TEAM	RET.	YDS.	AVG.	LG	TD	NO.	FC	YDS.	AVG.	LG	TD
2021	Panthers	1	21	21.0	21	0	0	0	0	0.0	0	0
2022	Panthers	1	8	8.0	8	0	0	0	0	0.0	0	0
NFL TO	TALS	2	29	14.5	21	0	0	0	0	0.0	0	0

				REC	EIVING				RUS	SHING				
DATE	OPPONENT	P/S	NO.	YDS.	AVG.	LG	TD	NO.	YDS.	AVG.	LG	TD	W/L	SCORE
09/11	Browns	Р	1	1	1.0	1	0	0	0	0.0	0	0	L	24-26
09/18	at Giants	P	0	0	0.0	0	0	0	0	0.0	0	0	L	16-19
09/25	Saints	P	1	7	7.0	7	0	0	0	0.0	0	0	W	22-14
10/02	Cardinals	P	3	34	11.3	16	0	0	0	0.0	0	0	L	16-26
10/09	49ers	S	0	0	0.0	0	0	0	0	0.0	0	0	L	15-37
10/16	at Rams	P	0	0	0.0	0	0	0	0	0.0	0	0	L	10-24
10/23	Buccaneers	Р	1	29	29.0	29t	1	0	0	0.0	0	0	W	21-3
10/30	at Falcons	S	2	17	8.5	9	0	0	0	0.0	0	0	L	34-37+
11/06	at Bengals	S	2	11	5.5	8t	1	0	0	0.0	0	0	L	21-42
11/10	Falcons	P	0	0	0.0	0	0	0	0	0.0	0	0	W	25-15
11/20	at Ravens	Р	0	0	0.0	0	0	0	0	0.0	0	0	L	3-13
11/27	Broncos	P	1	2	2.0	2	0	0	0	0.0	0	0	W	23-10
12/11	at Seahawks	P	0	0	0.0	0	0	0	0	0.0	0	0	W	30-24
12/18	Steelers	S	2	20	10.0	17	0	0	0	0.0	0	0	L	16-24
12/24	Lions	Р	2	18	9.0	18	0	0	0	0.0	0	0	W	37-23
01/01	at Buccaneers	Р	3	33	11.0	17t	1	0	0	0.0	0	0	L	24-30
2022 TO	ITALS	16-4	18	172	9.6	29T	3	0	0	0.0	0	0	6-10	

^{+ -} Overtime





FY	PF	RIF	NC	F /	VF	129 A

PANTHERS NFL 3 3

BIRTHDATE

ACQUIRED FA-20

PJ WALKER'S NFL REGULAR SEASON PASSING/RUSHING STATISTICS

								PASS	ING							RU:	SHING		
DATE	TEAM	GP	GS	ATT.	CMP.	PCT.	YDS	AVG.	TD	INT.	LG	SK	LST	RATE	NO.	YDS.	AVG.	LG	TD
2017	Colts	0	0	0	0	0.0	0	0.0	0	0	0	0	0	0.0	0	0	0.0	0	0
2018	Colts	0	0	0	0	0.0	0	0.0	0	0	0	0	0	0.0	0	0	0.0	0	0
2019	Colts	0	0	0	0	0.0	0	0.0	0	0	0	0	0	0.0	0	0	0.0	0	0
2020	Panthers	4	1	56	32	57.1	368	6.6	1	5	52	4	31	45.8	5	-2	-0.4	2	0
2021	Panthers	5	1	66	36	54.5	362	5.5	1	3	24	7	47	56.5	7	13	1.9	13	0
2022	Panthers	6	5	106	63	59.4	731	6.9	3	3	62t	7	46	78.0	6	39	6.5	20	0
TOTALS		15	7	228	131	57.5	1,461	6.4	5	11	62T	18	124	63.9	18	50	2.8	20	0

2022 CAME-RY-CAME DECILI AD-CEACON STATISTICS (DANTHEDS)

DACCING DISCUME REQUERY. SENSON STATISTICS (LANTHERS)																			
							P	ASSING							RUSHI	NG			
DATE	OPPONENT	P/S	ATT	CMP	YDS	PCT	Y/A	Y/C	TD	INT	LG	SK/YD	RATE	ATT	YDS	LG	TD	W/L	SCORE
09/11	Browns							DID NO)T PL <i>F</i>	Y (NO	N-INJU	RY)						L	24-26
09/18	at Giants							DID NO)T PL <i>F</i>	Y (NO	N-INJU	RY)						L	16-19
09/25	Saints							DID NO	T PLA	Y (NO	N-INJU	RY)						W	22-14
10/02	Cardinals							DID NO)T PL <i>F</i>	Y (NO	N-INJU	RY)						L	16-26
10/09	49ers	Р	6	5	60	83.3	10.0	12.0	0	0	22	2/15	108.3	0	0	0	0	L	15-37
10/16	at Rams	S	16	10	60	62.5	3.8	6.0	0	0	16	2/9	69.8	1	-1	-1	0	L	10-24
10/23	Buccaneers	S	22	16	177	72.7	8.0	11.1	2	0	29t	1/7	126.5	0	0	0	0	W	21-3
10/30	at Falcons	S	36	19	317	52.8	8.8	16.7	1	1	62t	1/8	80.4	1	20	20	0	L	34-37+
11/06	at Bengals	S	10	3	9	30.0	0.9	3.0	0	2	5	0/0	0.0	1	6	6	0	L	21-42
11/10	Falcons	S	16	10	108	62.5	6.8	10.8	0	0	43	1/7	82.3	3	14	8	0	W	25-15
11/20	at Ravens							C	N INA	CTIVE	LIST							L	3-13
11/27	Broncos							C	N INA	CTIVE	LIST							W	23-10
12/11	at Seahawks							DID NO	T PLA	Y (NO	N-INJU	RY)						W	30-24
12/18	Steelers							DID NO)T PL <i>F</i>	Y (NO	N-INJU	RY)						L	16-24
12/24	Lions							DID NO	T PL	Y (NO	N-INJU	RY)						W	37-23
01/01	at Buccaneers							DID NO)T PLA	Y (NO	N-INJU	RY)						L	24-30
2022 TO	ITALS	6-5	106	63	731	59.4	6.9	11.6	3	3	62T	7/46	78.0	6	39	20	0	6-10	

^{+ -} Overtime







EXPERIE	NCE (YEARS)
NFL	PANTHERS
4	1

3.27.97

FA-22

PRESTON WILLIAMS' NFL REGULAR SEASON RUSHING/RECEIVING STATISTICS

					RE	CEIVING				R	USHING		
DATE	TEAM	GP	GS	NO.	YDS.	AVG.	LG	TD	NO.	YDS.	AVG.	LG	TD
2019	Dolphins	8	7	32	428	13.4	35	3	0	0	0.0	0	0
2020	Dolphins	7	6	18	288	16.0	47	4	0	0	0.0	0	0
2021	Dolphins	8	3	6	71	11.8	34	0	1	7	7.0	7	0
2022	Dolphins	0	0	0	0	0.0	0	0	0	0	0.0	0	0
2022	Panthers	0	0	0	0	0.0	0	0	0	0	0.0	0	0
2022	TOTAL	0	0	0	0	0.0	0	0	0	0	0.0	0	0
NFL TO	TALS	23	16	56	787	14.1	47	7	1	7	7.0	7	0

PRESTON WILLIAMS' NFL REGULAR SEASON RETURN STATISTICS

			KICKO	FF RETURNS					PUNT RE	TURNS		
DATE	TEAM	RET.	YDS.	AVG.	LG	TD	NO.	FC	YDS.	AVG.	LG	TD
2019	Dolphins	0	0	0.0	0	0	10	5	115	11.5	21	0
2020	Dolphins	0	0	0.0	0	0	0	0	0	0.0	0	0
2021	Dolphins	0	0	0.0	0	0	0	0	0	0.0	0	0
2022	Dolphins	0	0	0.0	0	0	0	0	0	0.0	0	0
2022	Panthers	0	0	0.0	0	0	0	0	0	0.0	0	0
2022	TOTAL	0	0	0.0	0	0	0	0	0	0.0	0	0
NFL TO	TALS	0	0	0.0	0	0	10	5	115	11.5	21	0

100-YARD RECEIVING GAMES (1): REGULAR SEASON

DATE	TEAM	NO.	YDS.	AVG.	LG	TD
10/11/20	at 49ers	4	106	26.5	47	1

				REC	EIVING				RUS	SHING				
DATE	OPPONENT	P/S	NO.	YDS.	AVG.	LG	TD	NO.	YDS.	AVG.	LG	TD	W/L	SCORE
11/20	at Ravens					PF	RACTICE S	SQUAD					L	3-13
2022 T	DTALS	0-0	0	0	0.0	0	0	0	0	0.0	0	0	0-1	



RAEQUAN WILLIAMS' NFL REGULAR SEASON DEFENSIVE STATISTICS

							T/	ACKLE	S				NTERC	EPT	ONS			0. F	UMB				ST			MIS	C
DATE	TEAM	GP	GS	ΤK	S	A	TFL	YDS	SK	YDS	QBH	NO	YDS	LG	TD	PD	FF	FR	TD	YDS	TK	S	A	FF	FR	S	Α
2020	Eagles	6	0	5	3	2	1	5	1.0	5.0	1	0	0	0	0	0	0	0	0	0	0	0	0	0	0	0	0
2021	Eagles	1	1	2	1	1	0	0	0.0	0.0	0	0	0	0	0	0	0	0	0	0	0	0	0	0	0	0	0
2022	Jaguars	0	0	0	0	0	0	0	0.0	0.0	0	0	0	0	0	0	0	0	0	0	0	0	0	0	0	0	0
2022	Panthers	0	0	0	0	0	0	0	0.0	0.0	0	0	0	0	0	0	0	0	0	0	0	0	0	0	0	0	0
2022	TOTAL	0	0	0	0	0	0	0	0.0	0.0	0	0	0	0	0	0	0	0	0	0	0	0	0	0	0	0	0
NFL TO	TALS	7	1	7	4	3	1	5	1.0	5.0	1	0	0	0	0	0	0	0	0	0	0	0	0	0	0	0	0

						ACKL	ES				INTERO	EPT	IONS			0. F	UMB				ST			MIS	C		
DATE	OPPONENT	P/S	TK	S	A SK	YDS	TFL	YDS	QBH	NC	YDS	LG	TD	PD	FF	FR	TD	YDS	Πí	S	A	FF	FR	S	A	W/L	SCORE
09/11	at Commanders										INJU	RED	RES	ERV	Ε											L	22-28
									٧	Vent	t from .	lagu	ars t	o P a	inth	ers.											
11/20	at Ravens										PR <i>A</i>	CTIC	CE SC	QUAE)											L	3-13
2022 TO	ITALS		0	0 1	0.0	0.0	0	0	0	(0 0	0	0	0	0	0	0	0	0	0 (0	0	0	0	0	0-2	



DAMIEN WILSON'S NFL REGULAR SEASON DEFENSIVE STATISTICS

							TACK	LES				II	NTERC	EPT	IONS			0. FI	JMB				ST			MIS	C
DATE	TEAM	GP	GS	TK	S	A	TFL	YDS	SK	YDS	QBH	NO	YDS	LG	TD	PD	FF	FR	TD	YDS	TK	S	A	FF	FR	S	A
2015	Cowboys	16	0	7	4	3	1	1	0.0	0.0	0	0	0	0	0	0	0	0	0	0	8	6	2	0	0	0	0
2016	Cowboys	16	6	30	23	7	4	10	0.5	4.0	2	0	0	0	0	1	0	0	0	0	4	4	0	0	0	0	0
2017	Cowboys	16	9	29	17	12	1	1	1.0	1.0	4	0	0	0	0	1	0	0	0	0	6	4	2	0	0	0	0
2018	Cowboys	16	7	32	25	7	2	7	1.0	13.0	5	0	0	0	0	0	1	0	0	0	5	3	2	0	0	0	0
2019	Chiefs	16	16	81	52	29	3	12	1.5	9.5	4	0	0	0	0	1	1	0	0	0	0	0	0	0	0	0	0
2020	Chiefs	13	13	70	43	27	3	4	0.0	0.0	0	0	0	0	0	1	1	0	0	0	3	3	0	0	0	0	0
2021	Jaguars	17	17	104	57	47	5	21	3.0	28.0	5	1	1	1	0	5	1	0	0	0	2	2	0	0	0	0	0
2022	Panthers	16	5	32	18	14	4	13	2.0	12.0	2	0	0	0	0	0	1	0	0	0	6	5	1	0	0	0	0
NFL TO	TALS	126	73	385	239	146	23	69	9.0	67.5	22	1	1	1	0	9	5	0	0	0	34	27	7	0	0	0	0

						TA	CKLES	5			IN	TERC	EPT	IONS			0. FI	UMB			9	T		İ	MISC			
DATE	OPPONENT	P/S	TK	S	A	SK	YDS	TFL	YDS	QBH	NO	YDS	LG	TD	PD	FF	FR	TD	YDS	TK	S	۱F	F	R	S	A	W/L	SCORE
09/11	Browns	S	4	2	2	1.0	9.0	1	9	1	0	0	0	0	0	0	0	0	0	0	0))	0	0	0	L	24-26
09/18	at Giants	P	2	1	1	0.0	0.0	0	0	0	0	0	0	0	0	0	0	0	0	0	0))	0	0	0	L	16-19
09/25	Saints	S	2	1	1	0.0	0.0	0	0	0	0	0	0	0	0	0	0	0	0	0	0))	0	0	0	W	22-14
10/02	Cardinals	S	4	1	3	0.0	0.0	0	0	0	0	0	0	0	0	0	0	0	0	0	0))	0	0	0	L	16-26
10/09	49ers	S	9	7	2	1.0	3.0	3	4	1	0	0	0	0	0	1	0	0	0	0	0))	0	0	0	L	15-37
10/16	at Rams	P	2	1	1	0.0	0.0	0	0	0	0	0	0	0	0	0	0	0	0	0	0))	0	0	0	L	10-24
10/23	Buccaneers	S	3	1	2	0.0	0.0	0	0	0	0	0	0	0	0	0	0	0	0	0	0))	0	0	0	W	21-3
10/30	at Falcons	P	2	1	1	0.0	0.0	0	0	0	0	0	0	0	0	0	0	0	0	0	0))	0	0	0	L	34-37+
11/06	at Bengals	P	3	3	0	0.0	0.0	0	0	0	0	0	0	0	0	0	0	0	0	1	1))	0	0	0	L	21-42
11/10	Falcons	P	0	0	0	0.0	0.0	0	0	0	0	0	0	0	0	0	0	0	0	1	1))	0	0	0	W	25-15
11/20	at Ravens	P	0	0	0	0.0	0.0	0	0	0	0	0	0	0	0	0	0	0	0	0	0))	0	0	0	L	3-13
11/27	Broncos	P	0	0	0	0.0	0.0	0	0	0	0	0	0	0	0	0	0	0	0	2	1	l)	0	0	0	W	23-10
12/11	at Seahawks	Р	0	0	0	0.0	0.0	0	0	0	0	0	0	0	0	0	0	0	0	1	1))	0	0	0	W	30-24
12/18	Steelers	Р	0	0	0	0.0	0.0	0	0	0	0	0	0	0	0	0	0	0	0	0	0))	0	0	0	L	16-24
12/24	Lions	Р	1	0	1	0.0	0.0	0	0	0	0	0	0	0	0	0	0	0	0	1	1))	0	0	0	W	37-23
01/01	at Buccaneers	P	0	0	0	0.0	0.0	0	0	0	0	0	0	0	0	0	0	0	0	0	0))	0	0	0	L	24-30
2022 TO	TALS	16-5	32	18	14	2.0	12.0	4	13	2	0	0	0	0	0	1	0	0	0	6	5	ı)	0	0	0	6-10	

^{+ -} Overtime



XAVIER WOODS' NFL REGULAR SEASON DEFENSIVE STATISTICS

							TACK	LES				I	NTERO	EPT	IONS			0. F	UMB				ST			MIS	C
DATE	TEAM	GP	GS	TK	S	Α	TFL	YDS	SK	YDS	QBH	NO	YDS	LG	TD	PD	FF	FR	TD	YDS	ΤK	S	A	FF	FR	S	A
2017	Cowboys	16	4	40	31	9	1	2	0.0	0.0	4	1	7	7	0	3	0	0	0	6	2	2	0	0	1	0	0
2018	Cowboys	14	14	56	39	17	0	0	0.0	0.0	0	2	15	15	0	9	1	0	0	0	0	0	0	0	0	0	0
2019	Cowboys	15	15	75	51	24	1	3	0.0	0.0	0	2	38	29	0	5	2	1	0	9	2	1	1	0	0	0	0
2020	Cowboys	15	15	72	48	24	2	0	0.0	0.0	2	0	0	0	0	1	0	0	0	0	0	0	0	0	0	0	0
2021	Vikings	17	17	107	71	36	1	1	1.0	3.0	1	3	54	27	0	10	2	0	0	0	1	1	0	0	0	0	0
2022	Panthers	14	14	82	51	31	0	0	0.0	0.0	1	0	0	0	0	6	0	1	0	0	0	0	0	0	0	0	0
NFL TO	TALS	91	79	432	291	141	5	6	1.0	3.0	8	8	114	29	0	34	5	2	0	15	5	4	1	0	1	0	0

CREATHAND SOLUTIONS OF THE PROPERTY OF THE PRO

	ONTINE DI	ONINE ILEO	9211		961	100			ып	00 (um	-114	,														
						TA	CKLES	S			IN	TERC	EPT	IONS). Fl	JMB			-	ST			MISO	:		
DATE	OPPONENT	P/S	TK	S	Α	SK	YDS	TFL	YDS	QBH	NO	YDS	LG	TD	PD	FF	FR	TD	YDS	ΤK	S	A F	FF	R	S	A	W/L	SCORE
09/11	Browns	S	10	2	8	0.0	0.0	0	0	0	0	0	0	0	1	0	0	0	0	0	0	0	0	0	0	0	L	24-26
09/18	at Giants	S	11	6	5	0.0	0.0	0	0	0	0	0	0	0	0	0	0	0	0	0	0	0	0	0	0	0	L	16-19
09/25	Saints	S	2	1	1	0.0	0.0	0	0	1	0	0	0	0	0	0	0	0	0	0	0	0	0	0	0	0	W	22-14
10/02	Cardinals	S	7	4	3	0.0	0.0	0	0	0	0	0	0	0	0	0	0	0	0	0	0	0	0	0	0	0	L	16-26
10/09	49ers										(ON IN	ACT	IVE L	IST												L	15-37
10/16	at Rams	S	2	2	0	0.0	0.0	0	0	0	0	0	0	0	0	0	0	0	0	0	0	0	0	0	0	0	L	10-24
10/23	Buccaneers	S	4	4	0	0.0	0.0	0	0	0	0	0	0	0	0	0	0	0	0	0	0	0	0	0	0	0	W	21-3
10/30	at Falcons	S	5	5	0	0.0	0.0	0	0	0	0	0	0	0	1	0	0	0	0	0	0	0	0	0	0	0	L	34-37+
11/06	at Bengals	S	7	4	3	0.0	0.0	0	0	0	0	0	0	0	0	0	0	0	0	0	0	0	0	0	0	0	L	21-42
11/10	Falcons	S	8	6	2	0.0	0.0	0	0	0	0	0	0	0	1	0	0	0	0	0	0	0	0	0	0	0	W	25-15
11/20	at Ravens	S	5	4	1	0.0	0.0	0	0	0	0	0	0	0	0	0	0	0	0	0	0	0	0	0	0	0	L	3-13
11/27	Broncos	S	5	3	2	0.0	0.0	0	0	0	0	0	0	0	1	0	0	0	0	0	0	0	0	0	0	0	W	23-10
12/11	at Seahawks										(ON IN	ACT	IVE L	IST												W	30-24
12/18	Steelers	S	6	4	2	0.0	0.0	0	0	0	0	0	0	0	0	0	0	0	0	0	0	0	0	0	0	0	L	16-24
12/24	Lions	S	3	3	0	0.0	0.0	0	0	0	0	0	0	0	2	0	0	0	0	0	0	0	0	0	0	0	W	37-23
01/01	at Buccaneers	s S	7	3	4	0.0	0.0	0	0	0	0	0	0	0	0	0	1	0	0	0	0	0	0	0	0	0	L	24-30
2022 TO	TALS	14-14	82	51	31	0.0	0.0	0	0	1	0	0	0	0	6	0	1	0	0	0	0	0	0	0	0	0	6-10	

^{+ -} Overtime



CHANDLER WOOTEN'S NFL REGULAR SEASON DEFENSIVE STATISTICS

							T/	ACKLE	S				NTERC	EPT	ONS			O. Fl	JMB				ST			MIS	C
DATE	TEAM	GP	GS	ΤK	S	A	TFL	YDS	SK	YDS	QBH	NO	YDS	LG	TD	PD	FF	FR	TD	YDS	TK	S	A	FF	FR	S	Α
2022	Cardinals	0	0	0	0	0	0	0	0.0	0.0	0	0	0	0	0	0	0	0	0	0	0	0	0	0	0	0	0
2022	Panthers	9	0	0	0	0	0	0	0.0	0.0	0	0	0	0	0	0	0	0	0	0	1	0	1	1	0	0	0
2022	TOTAL	9	0	0	0	0	0	0	0.0	0.0	0	0	0	0	0	0	0	0	0	0	1	0	1	1	0	0	0
NFL TO	TALS	9	0	0	0	0	0	0	0.0	0.0	0	0	0	0	0	0	0	0	0	0	1	0	1	1	0	0	0

					Ţ	ACKLE	S			IN	TERC	ĒΡΠ	ONS		(). Fl	IMB				ST			MIS	C		
DATE	OPPONENT	P/S	TK	S	SK	YDS	TFL Y	/DS	QBH	NO '	YDS	LG	TD	PD	FF	FR	TD	YDS	TK	S	A	FF	FR	S	A	W/L	SCORE
09/11	Chiefs										PRAG	CTIC	E SQ	UAD)											L	21-44
09/18	at Raiders										PRAG	CTIC	E SQ	UAD)											W	29-23+
09/25	Rams										PRAG	CTIC	E SQ	UAD)											L	12-20
10/02	at Panthers										PRAG	CTIC	E SQ	UAD)											W	26-16
10/09	Eagles										PRAG	CTIC	E SQ	UAD)											L	17-20
10/16	at Seahawks										PRAG	CTIC	E SQ	UAD)											L	9-19
									We	nt fro	om Ca	ardir	als	to P	anth	ers.											
10/23	Buccaneers										- 1	INAC	TIVE													W	21-3
10/30	at Falcons	P	0	0 (0.0	0.0	0	0	0	0	0	0	0	0	0	0	0	0	0	0	0	0	0	0	0	L	34-37+
11/06	at Bengals	Р	0	0 (0.0	0.0	0	0	0	0	0	0	0	0	0	0	0	0	1	0	1	1	0	0	0	L	21-42
11/10	Falcons	Р	0	0 (0.0	0.0	0	0	0	0	0	0	0	0	0	0	0	0	0	0	0	0	0	0	0	W	25-15
11/20	at Ravens	Р	0	0 (0.0	0.0	0	0	0	0	0	0	0	0	0	0	0	0	0	0	0	0	0	0	0	L	3-13
11/27	Broncos	Р	0	0 (0.0	0.0	0	0	0	0	0	0	0	0	0	0	0	0	0	0	0	0	0	0	0	W	23-10
12/11	at Seahawks	Р	0	0 (0.0	0.0	0	0	0	0	0	0	0	0	0	0	0	0	0	0	0	0	0	0	0	W	30-24
12/18	Steelers	Р	0	0 (0.0	0.0	0	0	0	0	0	0	0	0	0	0	0	0	0	0	0	0	0	0	0	L	16-24
12/24	Lions	Р	0	0 (0.0	0.0	0	0	0	0	0	0	0	0	0	0	0	0	0	0	0	0	0	0	0	W	37-23
01/01	at Buccaneers	Р	0	0 (0.0	0.0	0	0	0	0	0	0	0	0	0	0	0	0	0	0	0	0	0	0	0	L	24-30
2022 TO	TALS	9-0	0	0 0	0.0	0.0	0	0	0	0	0	0	0	0	0	0	0	0	1	0	1	1	0	0	0	7-9	
+ - Overt	ime																										



DEREK WRIGHT'S NFL REGULAR SEASON RUSHING/RECEIVING STATISTICS

					RI	CEIVING				F	RUSHING		
DATE	TEAM	GP	GS	NO.	YDS.	AVG.	LG	TD	NO.	YDS.	AVG.	LG	TD
2022	Panthers	0	0	0	0	0.0	0	0	0	0	0.0	0	0
NFL TO	TALS	0	0	0	0	0.0	0	0	0	0	0.0	0	0

DEREK WRIGHT'S NFL REGULAR SEASON RETURN STATISTICS

			KICKOFF RETURNS					PUNT RETURNS						
DATE	TEAM	RET.	YDS.	AVG.	LG	TD	NO.	FC	YDS.	AVG.	LG	TD		
2022	Panthers	0	0	0.0	0	0	0	0	0	0.0	0	0		
NFL TOTALS		0	0	0.0	0	0	0	0	0	0.0	0	0		

			RECEIVING					RUSHING						
DATE	OPPONENT	P/S	NO.	YDS.	AVG.	LG	TD	NO.	YDS.	AVG.	LG	TD	W/L	SCORE
09/11	Browns		PRACTICE SQUAD								L	24-26		
09/18	at Giants		PRACTICE SQUAD							L	16-19			
09/25	Saints			PRACTICE SQUAD W							W	22-14		
10/02	Cardinals			PRACTICE SQUAD L							16-26			
10/09	49ers			PRACTICE SQUAD L							15-37			
10/16	at Rams			PRACTICE SQUAD L 1							10-24			
10/23	Buccaneers			PRACTICE SQUAD W							W	21-3		
10/30	at Falcons		PRACTICE SQUAD							L	34-37+			
11/06	at Bengals		PRACTICE SQUAD								L	21-42		
11/10	Falcons			PRACTICE SQUAD W							25-15			
11/20	at Ravens		PRACTICE SQUAD						L	3-13				
11/27	Broncos		PRACTICE SQUAD						W	23-10				
12/11	at Seahawks		PRACTICE SQUAD						W	30-24				
12/18	Steelers		PRACTICE SQUAD							L	16-24			
12/24	Lions		PRACTICE SQUAD							W	37-23			
01/01	at Buccaneers		PRACTICE SQUAD						L	24-30				
2022 TOTALS		0-0	0	0	0.0	0	0	0	0	0.0	0	0	6-10	

^{+ -} Overtime