



## **NEW ORLEANS SAINTS (2-4)** VS. **ARIZONA CARDINALS (2-4)** State Farm Stadium | October 20, 2022 | 5:15 PM



## THIS WEEK'S PREVIEW

The Cardinals host the New Or-leans Saints on Thursday Night Football this week in the first of four scheduled primetime games for Arizona this season.

The Cardinals are looking for their first win on Thursday night since 2016 while facing a New Orleans team coming into the contest having lost three of its last four on Arizona's home field.

The first-ever primetime matchup between the Cardinals and Saints,

this week's game also marks the 31<sup>st</sup> all-time regular season meeting in a series that dates back to 1967. The winner of this one will gain an upper hand in the series, which is currently tied at 15 wins apiece.

Last week the Cardinals defense kept the high-scoring Seahawks - who had scored 80 points in their previous two games - to just 19 points and a single TD. Now Arizona faces another potent offense in New Orleans, which enters Thursdard the basis of the state of the day's tilt having scored 65 points (and 7 TDs) in its last two outings.

Despite facing the Rams, Eagles and Seahawks of late, Arizona's defense has proven to be up to the task. The Cards enter this contest having held each of the last four opponents to 20 points or fewer. That is the longest such streak in the NFL. In that same span, the Saints offense has averaged 26.0 points per game.

One factor that could play to the Cardinals advantage in this primetime showdown is turnovers. Arizona has been among the best in the NFL at protecting the ball (just 5 total turnovers through 6 games) while New Orleans enters the contest having committed 13 turnovers, tied with the Rams for the most in the NFL this season.

After facing the Saints on Thursday night, the Cardinals will travel to Minnesota in Week 8 where they will face the NFC North-leading Vikings. New Orleans will return home to host the Las Vegas Raiders.

## GAME RELEASE INDEX

Page Contents

- 2 Cardinals-Seahawks Matchup Notes
- 3 By The Numbers / What To Look For in Week 7 / NFL Schedule
- Arizona in Primetime / Hard Knocks / MNF in Mexico City 4
- 5-7 Season Highlights / M. Brown / J. Watt / Z. Allen / Z. Collins Michael Bidwill / Violet Bidwill / Steve Keim
- 8 9
- State Farm Stadium / Bill Bidwill Into Ring of Honor / BetMGM Sportsbook 10 2021 Season Highlights
- 11-13 Kyler Murray Highlights
- **DeAndre Hopkins** Highlights 14-15
- Zach Ertz Highlights 16
- 17 A.J. Green Highlights
- 18 James Conner / Marguise Brown / Rondale Moore
- 19-20 J.J. Watt Highlights
- B. Baker / J. Thompson / M. Golden / I. Simmons / Z. Allen / B. Murphy 21
- Special Teams Highlights / Matt Prater / Andy Lee 22
- 23-60 2022 Statistics / Rosters / Depth Chart / 2022 NFL Standings

# ARIZONA CARDINALS - 2022 SCHEDULE

Regular Season			
Opponent	Location	AZ Time	
KANSAS CITY	State Farm Stadium	L, 21-44	
@ Las Vegas	Allegiant Stadium	W, 29-23 (OT	
L.A. RAMŠ	State Farm Stadium	L, 12-20	
@ Carolina	Bank of America Stadium	W, 26-16	
PHILADELPHIA	State Farm Stadium	L, 17-20	
@ Seattle	Lumen Field	L, 9-19	
NEW ORLEANS#	State Farm Stadium	5:15 PM	
@ Minnesota*	U.S. Bank Stadium	10:00 AM	
SEATTLE*	State Farm Stadium	2:05 PM	
@ L.A. Rams*	SoFi Stadium	2:25 PM	
SAN FRANCISCO <sup>^</sup>	Estadio Azteca (Mexico City)	6:15 PM	
L.A. CHARGERS* -BYE-	State Farm Stadium	2:05 PM	
NEW ENGLAND^	State Farm Stadium	6:15 PM	
@ Denver*	Empower Field at Mile High	2:05 PM	
TAMPA BAY>	State Farm Stadium	6:20 PM	
@ Atlanta*	Mercedes-Benz Stadium	11:00 AM	
	Levi's Stadium	TBD	
	Opponent KANSAS CITY @ Las Vegas L.A. RAMS @ Carolina PHILADELPHIA @ Seattle NEW ORLEANS# @ Minnesota* SEATTLE* @ L.A. Rams* SAN FRANCISCO^ L.A. CHARGERS* -BYE- NEW ENGLAND^ @ Denver* TAMPA BAY> @ Atlanta*	OpponentLocationKANSAS CITYState Farm Stadium@ Las VegasAllegiant StadiumL.A. RAMSState Farm Stadium@ CarolinaBank of America Stadium@ Minnesota*L.S. Bank Stadium@ Minnesota*U.S. Bank Stadium@ L.A. Rams*SoFi Stadium@ L.A. Rams*SoFi Stadium@ L.A. Rams*SoFi StadiumSAN FRANCISCO^Estadio Azteca (Mexico City)L.A. CHARGERS*State Farm Stadium-BYE-NEW ENGLAND^NEW ENGLANDAState Farm Stadium@ Denver*Empower Field at Mile HighTAMPA BAY>State Farm Stadium@ Atlanta*Mercedes-Benz Stadium	

# Prime Video Thursday Night Football ^ ESPN Monday Night Football

- > NBC Sunday Night Football
- Subject to flexible scheduling decisions

## THIS WEEK'S HIGHLIGHTS

• The Saints make their fourth all-time visit to State Farm Stadium to take on the Cardinals on Thursday Night Football.

 This will be the first time Arizona faces a Saints team without QB Drew Brees since 2004.

 Thursday night's game will be the Cardinals first this season with WR DeAndre Hopkins. A five-time Pro Bowler and three-time 1st-team All-Pro, Hopkins scored eight TDs in 10 games played for Arizona last season. The Cardinals were 8-2 in games Hopkins played in 2021.

- Three Arizona defenders posted their first career sack last week in Seattle. Rookie LBs Cameron Thomas and Myjai Sanders each recorded a sack while second-year LB Zaven Collins posted his first two career sacks.
- With his 100-yard rushing performance at Seattle last Sunday, QB Kyler Murray eclipsed 2,000 career rushing yards. He now joins Josh Allen, Russell Wilson and Cam Newton as the only players in NFL history with 12,000+ passing yards and 2,000+ rushing yards in their first four seasons.
- Dating back to Week 3, Arizona's defense has allowed just one passing TD in four games. That is tied with the Rams and Broncos for the fewest in the NFL during that span.
- Last week in Seattle, LB Zaven Collins had the best game of his young career. He recorded his first two career sacks, established career highs in tack-les (9), tackles for loss (2) and QB hits (2) while also adding a pass defensed.

## BROADCAST INFORMATION

National Broadcast: Prime Video / Play-By-Play: Al Michaels Analyst: Kirk Herbstreit Sideline: Kaylee Hartung

National Radio: Westwood One Radio / Play-By-Play: Kevin Kugler Analyst: Ryan Leaf



Cardinals Radio: Arizona Sports 98.7 FM / Play-Blay: Dave Pasch Analyst: Ron Wolfley Sideline: Paul Calvisi

Cardinals Spanish Radio: KHOV 105.1 FM / Play-By-Play: Luis Hernandez Analyst: Jose Romero

## CARDINALS-SAINTS CONNECTIONS

#### SAINTS CONNECTIONS

Cardinals S **Chris Banjo** (*pictured right*) played 37 games for the Saints from 2016-18, totaling 22 tackles, 3 INTs, 4 passes defensed and a forced fumble. He also appeared in four postseason games with New Orleans.

CARDINALS CONNECTIONS Saints Director of Player Engagement Fred McAfee played 16 seasons (1991-06) as a RB in the NFL, including in 1994 when he appeared in seven games for the Cardinals.

NEW ORLEANS/LOUISIANA CONNECTIONS Cardinals RB Darrel Williams played four seasons at LSU (2014-17) where he rushed for 1,651 yards and 19 TDs with 38 receptions for 462 yards. In 2017, Williams was named one of LSU's two recipients of the Charles McClendon MVP award along with LB Devin White.

Cardinals Defensive Coordinator **Vance Joseph** is a native of Marrero, LA and attended Archbishop Shaw High School, which is located about nine miles from the Mercedes-Benz Superdome. His brother, **Mickey**, served as the wide receivers coach at LSU from 2017-21 following a stint as RBs coach at Louisiana Tech in 2016.

Cardinals Area Scout Darius Vinnett is a St. Rose. LA native.

ARIZONA CONNECTIONS Saints DE Cameron Jordan is from Chandler, AZ and earned All-State hon-ors as a senior at Chandler High School in 2006. That season, he totaled 85 tackles and 17.5 sacks and use named the Firster Diverse Diver tackles and 17.5 sacks and was named the Fiesta Region Defensive Player of Jordan was also a state discus champion as senior.

Saints DB **J.T. Gray** played at Coolidge (AZ) High School and was selected to Arizona's Division IV Section II first team as a DB and second-team as a RB in 2012. He also ran track for Coolidge and qualified for the state meet in the 100-meter dash, 200-meter run, high jump and long jump.

Saints T **Andrus Peat** graduated from Corona del Sol High School in Tempe where he was an All-American in football and played for the state champion basketball team as a senior. His father, **Todd Peat**, played in the NFL for six years, including three seasons with the Cardinals from 1987-89.

Saints Defensive Assistant **Sterling Moore** played for the Arizona Hotshots of the Alliance of American Football for one season in 2019.

Saints Strength and Conditioning Coach **Matt Clapp** is a Phoenix, AZ native, and served on the strength staff at Arizona (2013-14) and for the Arizona Rattlers (2013).

Saints Director of Rehabilitation Jonathan Gress spent four seasons (2010-14) at Arizona as an assistant athletic trainer/physical therapist.

PRO/COLLEGE CONNECTIONS Saints Offensive Line Coach Doug Marrone (2002-05) was a coach for the Jets when Cardinals Head Coach Kliff Kingsbury was a player in 2005.

Kingsbury (2004) and Saints Pass Rush Specialist Coach Brian Young (2004-08) played together for one season in New Orleans.

Cardinals Asst. Head Coach/Special Teams Coordinator Jeff Rodgers and Saints Head Coach Dennis Allen coached together for one season in 2011 with the Broncos.

Saints Senior Defensive Assistant Peter Giunta coached Cardinals Defensive Coordinator Vance Joseph for a season in 1995 with the Jets when he served as the defensive backs coach and Joseph was a player.

Saints QB Andy Dalton and Cardinals WR A.J. Green were teammates for nine seasons (2011-10) with the Cincinnati Bengals. Both Green (1<sup>st</sup> round) and Dalton (2<sup>nd</sup> round) were selected by the Bengals in the 2011 NFL Draft. They combined for 10 Pro Bowl appearances during their time in Cincinnati, with both being selected in 2011, 2014 and 2016. They were instrumental in the Bengals making five consecutive (2011-15) trips to the postseason.

Cardinals RB **Darrel Williams** (2018-21) and LB **Ben Niemann** (2018-21) played with Saints S **Tyrann Mathieu** (2020-21), S **Daniel Sorensen** (2014-21), and DE **Tanoh Kpassagnon** (2017-20) with the Chiefs.

Cardinals DL J.J. Watt (2011-20) and WR DeAndre Hopkins played with S Tyrann Mathieu in Houston in 2018.

Saints RB Dwayne Washington (2013-15) played at Washington with Cardinals S Budda Baker (2014-16) and LB Ezekiel Turner.

Cardinals OL Kelvin Beachum played with Saints LB Demario Davis and S Marcus Maye with the Jets in 2017.

Saints WR Jarvis Landry (2014-17) was coached by Cardinals Associate Head Coach/WRs Shawn Jefferson (2016-18) for two seasons in Miami.

Cardinals OL **Billy Price** (2013-17) played with Saints CB **Marshon Lattimore** (2014-16), CB **Bradley Roby** (2011-13), WR **Michael Thomas** (2012-15), TE **Nick Vannett** (2011-15), OL **Wyatt Davis** (2017-20), and LB **Peter Werner** (2017-20) at Ohio State.


Saints S Marcus Maye (2012-16) played with Cardinals OL D.J. Humphries (2012-14) and OL Max Garcia (2012-14) at Florida.

## SAINTS FACE A FORMER QB

Following his record-breaking tenure as a QB at Texas Tech, Kliff Kingsbury was drafted by New England in the sixth round (201<sup>st</sup> overall) of the 2003 NFL Draft.

Following a rookie season spent on injured reserve, Kingsbury went on to sign with the Saints in 2004 and spent the year on the team's practice squad.

In 2005 with New Orleans, Kingsbury completed 10-of-21 pass attempts during preseason action before being released and signing with the Jets.



## SAINT MATHIEU RETURNS

Saints S Tyrann Mathieu played 66 games for the Cardinals during his five seasons (2013-17) in Arizona. On Thursday Night, Arizona will face its former All-Pro safety for the first time when the Cardinals host the Saints this week on Thursday Night Football.

Drafted by Arizona in the third round (69<sup>th</sup> overall) of the 2013 NFL Draft, Mathieu played in 66 games (57 starts) with Arizona, totaling 308 tackles, 11 INTs, 41 passes defensed, 28 tackles for loss, 4.0 sacks, 4 forced fumbles and a fumble recovery.

Mathieu had his best season with Arizona in 2015 when he earned 1st-team All-Pro and Pro Bowl honors after totaling 89 tackles, 11 tackles for loss, 5 INTs, a career-high 17 passes defensed and a forced fumble.

He was named NFL Defensive Rookie of the Month (October of '13), NFC Defensive Player of the Month (November of '15) and NFC Defensive Player of the Week (Week 3 of '15) during his time in Arizona.

## LAWRENCE HAS DEEP LOUISIANA TIES

Cardinals DL Rashard Lawrence is a native of Monroe, LA and went on to star at LSU, helping the Tigers win the National Championship in 2019.

Lawrence was a three-time permanent team cap-tain at LSU (2017-19) who played in 44 games (34 starts) in four years with the Tigers.

CONTINUING AN LSU FAMILY TRADITION Rashard's uncle is former LSU standout Oliver Lawrence, who played linebacker for the Tigers from 1985-89. Oliver finished his career with 180 tackles, 14 tackles for loss and 16 sacks and was a member of LSU's 1986 and 1988 SEC title teams.



Lawrence's father, Ronald, was also a football standout. He was the star QB at Carroll High, who played a season with his twin brother, Donald, at what is now Louisiana-Monroe, before transferring to play at Grambling.

#### **BLUE CHIP RECRUIT COMING OUT OF LOUISIANA**

One of the top defenders in high school football as a senior at Neville (Monroe, LA) High School, Lawrence was five-star recruit who was the nation's No. 21 ranked player according to Scout and the No. 1 player in Louisiana per ESPN. He was also invited to play in the 2016 Under Armour Game after totaling 91 tackles, 15 tackles for loss and 8.0 sacks in his final prep season. Lawrence helped lead Neville to back-to-back 4A state titles in 2014 and 2015.

## 2022 SEASON RANKINGS (PRIOR TO MNF)

Statistic Points Scored/Game Points Allowed/Game TDs Scored TDs Allowed Rushing TDs Passing TDs Return TDs Rushing TDs Allowed Passing TDs Allowed Return TDs Allowed Sacked/Yards Lost Fumbles/Lost Field Goals Made Total Yards/Game Opp. Total Yards/Game Rushing Yards/Game Passing Yards/Game	AZ 19.0 23.7 13 15 5 6 2 6 2 6 8 1 14/115 9/1 8/9 346.0 337.3 119.3 103.8 226.7	t-2 t-24 16 12 15 t-7 17	NO 23.5 26.3 16 16 8 8 0 5 9 2 15/96 12/7 9/13 382.3 342.8 151.5 120.8 230.8	Rank           t-12           28           t-7           t-22           t-3           t-19           t-14           t-20           t-14           t-20           t-17           7           20           16
		17		

## BY THE NUMBERS

Cardinals record in their last four home games vs. the Saints.

Primetime games for Arizona in 2022. The Cardinals four scheduled prime-time games are tied for the most in a season in franchise history. Arizona also entered the 2016 season with four scheduled primetime games.

### 66

Games that Saints S Tyrann Mathieu played for the Cardinals in his five seasons (2013-17) with the team. Mathieu was drafted by Arizona in the third round (69th overall) of the 2013 NFL Draft out of LSU. On Thursday night, the Cardinals will face Mathieu for the first time (regular season or postseason).

8-2 Cardinals record in the 10 games WR DeAndre Hopkins played last season.

TD catches for Hopkins in 10 games last season. Hopkins has 10 TD receptions in his last 15 games played dating back to 2020.

#### 4.0

Combined sacks for LBs Zaven Collins (2.0), Cameron Thomas (1.0) and Myjai Sanders (1.0) in last week's game at Seattle. None of the three had a sack in their career entering the contest.

#### g

Tackles for Collins last week in Seattle, a new career high. He became the first Cardinals player since Markus Golden in 2016 (10 tackles, 2.0 sacks vs. San Francisco on 10/6) to have 9+ tackles and 2.0+ sacks in a game.

Sacks for the Cardinals defense last week at Seattle, a season high. Four different Arizona defenders (Zaven Collins, Markus Golden, Cameron Thomas and Myjai Sanders) had at least 1.0 sack in the contest.

## 140

Sacks for the Cardinals defense dating back to the beginning of 2019. Under defensive coordinator Vance Joseph (2019-22), the Cardinals rank eighth in the NFL in total sacks during that span.

### 19

Points allowed by the Cardinals in Seattle last week. It marked Arizona's fourth consecutive game allowing 20 points or fewer. That is the longest active streak in the NFL.

Passing TDs allowed by the Cardinals defense in the last four games. That is tied with the Rams and Broncos for the fewest in the NFL since Week 3.

Receptions for WR Marquise Brown this season. He is ranks fifth in the NFL in receptions in 2022 while also ranking seventh in the NFL in receiving yards (485). Brown has never finished a season in the top-10 in either category.

**2,019** Career rushing yards for QB Kyler Murray, who had 100 yards on 10 carries last week in Seattle. Murray has joined Josh Allen, Russell Wilson and Cam Newton as the only players in NFL history with 12,000+ passing yards and 2,000+ rushing yards in their first four seasons.

Total number of 100-yard rushing games for Cardinals QBs in franchise history. Murray (106 vs. Miami in 2020; 100 at Seattle in 2022) is responsible for two of those three performances.

## 35

Receptions for TE Zach Ertz this season. Among NFL TEs, only KC's Travis Kelce (41) and BAL's Mark Andrews (39) have more catches than Ertz in 2022.

#### 2005

Year that S Chris Banjo - prior to last week - last scored a TD. Banjo scored his first TD at the college or NFL level with his fumble recovery in the end zone in Seattle last Sunday. He had last scored a TD on an INT return during his sophomore year at Fort Bend Kempner (Sugar Land, TX) High School.

Games this season in which Brown has at least six receptions. He had 10 such performances in three seasons (46 games) with the Ravens.

#### 59

Turnovers for the Cardinals in 55 games under head coach Kliff Kingsbury. Dat-ing back to 2019, only two teams have fewer: Packers (45) and Saints (56).

## 19

Fumbles lost by the Cardinals under Kingsbury. That is the fewest in the NFL dating back to 2019. No other team in the league has fewer than 23 fumbles lost during that span.

## 34.0

Sacks for LB Markus Golden as a member of the Cardinals. He sits in 12<sup>th</sup> place on the franchise all-time list, needing just 4.0 more to enter the top-10.

## WHAT TO LOOK FOR IN WEEK 7

### WITH A WIN THIS WEEK...

• The Cardinals would take a 16-15 advantage in their all-time regular season series against the Saints.

• Arizona would improve to 4-1 in its last five home games vs. New Orleans.

• The Cardinals would earn their first win on Thursday Night Football since 2016.

## **MILESTONES WITHIN REACH**

TE Zach Ertz • With 1 reception, Ertz would have at least one catch in 113 consecutive games. That would extend the fourth-longest active streak in the NFL.

## WR DeAndre Hopkins

With 1 reception, Hopkins would have at least one catch in 137 consecutive games. That would extend the longest active streak in the NFL.

• With 11 catches, Hopkins would have 800 career receptions. At 30 years, 135 days old he would be the second-youngest player in NFL history to reach the milestone behind only Larry Fitzgerald (30 years, 57 days).

 With 1 TD reception, Hopkins would have three TD receptions in three career games vs. New Órleańs.

<u>QB Kyler Murray</u> • With 2 TDs (passing or rushing), Murray would have 100 career TDs.

• With a passer rating of 120.0+, Murray would have 10 such performances in his career. That would tie Neil Lomax (10 times in 108 games) for the most games with a passer rating of 120.0+ in franchise history.

## WR Marguise Brown

• With 7 receptions, Brown would join DeAndre Hopkins (57 in 2020) and J.T. Smith (54 in 1989) as the only players in franchise history with 50+ receptions through the first seven games of a season.

### DL J.J. Watt

• With 1.0 sack, Watt would have 4.5 sacks in his last eight regular season games.

• With 1.0 sack, Watt would have 4.0 sacks in four career games vs. the Saints.

• With 2.0 sacks, Watt would have 5.5 sacks in his last eight regular season games.

## **DL Zach Allen**

• With 1.0 sack, Allen would have 3.0 sacks in 2022. That would leave him just 1.0 sack shy of tying his career high for a single season (4.0 in 2021).

<u>LB Markus Golden</u>
 With 1.0 sack, Golden would have 46.5 sacks for his career, including 35.0 as a member of the Cardinals.

## WEEK 7 AROUND THE NFL

Teams on Bye: Bills, Rams, Vikings, Eagles

# Thursday, October 20 New Orleans Saints at Arizona Cardinals - 5:15 PM (Prime Video)

## Sunday, October 23

Sunday, October 23 Cleveland Browns at Baltimore Ravens - 10:00 AM (CBS) Tampa Bay Buccaneers at Carolina Panthers - 10:00 AM (FOX) Atlanta Falcons at Cincinnati Bengals - 10:00 AM (FOX) Detroit Lions at Dallas Cowboys - 10:00 AM (CBS) New York Giants at Jacksonville Jaguars - 10:00 AM (FOX) Indianapolis Colts at Tennessee Titans - 10:00 AM (CBS) Green Bay Packers at Washington Commanders - 10:00 AM (FOX) New York Jets at Denver Broncos - 1:05 AM (CBS) Houston Texans at Las Vegas Raiders - 1:05 PM (CBS) Seattle Seahawks at Los Angeles Chargers - 1:25 PM (FOX) Kansas City Chiefs at San Francisco 49ers - 1:25 PM (FOX) Pittsburgh Steelers at Miami Dolphins - 5:20 PM (NBC)

Monday, October 24 Chicago Bears at New England Patriots - 5:15 PM (ESPN, ESPN2)

## **KEEPING UP WITH THE CARDINALS**

The Cardinals 2022 media guide can be found at the team's media site on NFL Online Media Guide (www.NFLOMG.com).

The all-encompassing media resource is up-dated continuously and will include the following:

- Traditional media guide information Player bios that feature career and seasons
- stats updated in real-time.
- Official league statistics from NFL GSIS
- Tweet-ready charts and stat grids that update in real time
- Customizable in-game reports
- Final game books and statistics
- Records and milestones tracked live Postgame quotes



## CARDS ON THE NATIONAL STAGE: PRIMETIME GAMES AND HARD KNOCKS ON THE HORIZON

prime

## CARDS MAKE REGULAR SEASON PRIMETIME DEBUT

NFL

The Cardinals four-game primetime slate in 2022 begins this week when the team hosts the New Orleans Saints on Thursday Night Football

Thursday's game will be the 31st all-time regular season matchup between the Cardi-nals and Saints - and the first to take place in primetime.

Of Arizona's four primetime games this season, three will take place at State Farm Stadium. That matches the most-ever primetime home games for the Cardinals in a regular season (also in 1995, 1999, 2015, 2016 and 2021).

#### Arizona in Primetime in 2022 Week Opponent

#### Game (Broadcast) New Orleans

11\* San Francisco

14 New England

Thursday Night Football (Prime Video) Monday Night Football (ESPN) Monday Night Football (ESPN) Sunday Night Football (NBC)

16 +Tampa Bay

\*Mexico City +Christmas Night

Arizona enters this week's game looking for its fourth win on Thursday Night Football and its first since 2016.

#### THURSDAY NIGHT FOOTBALL ON PRIME VIDEO - WHAT TO KNOW

HOW TO WATCH: In addition to being available on Prime Video and the Prime Video Twitch channel, the Cardinals-Saints game will also be available through the NFL mobile app via NFL+, and through your local affiliate in the home and away team markets. In Arizona, the game can be seen locally on FOX-10 (KSAZ-TV).

BROADCAST TEAMS: Along with the main broadcast featuring play-by-play announcer Al Michaels, analyst Kirk Herbstreit, and sideline reporter Kaylee Hartung, there will be a full Spanish commentary broadcast for a Spanishspeaking audience. That crew features play-by-play announcer Miguel Gurwitz, former Cardinals offensive lineman Rolando Cantú as an analyst, and sideline reporter Mayra Gomez.

PRE-GAME, HALFTIME AND POST-GAME: Charissa Thompson will host the Thursday Night Football pre- and post-game show. She is joined by Ryan Fitz-patrick, Richard Sherman, Tony Gonzalez, Andrew Whitworth, Taylor Rooks and **Michael Smith**. The pre-game show for the Cardinals-Saints matchup this Thursday will begin at 4:00 PM Arizona time.

#### **ARIZONA IN PRIMETIME**

• The Cardinals four scheduled primetime games are tied for the most in franchise history. Arizona also entered the 2016 season with four scheduled primetime games (Week 1, Weeks 5-7).

• Arizona is scheduled to play on Thursday Night, Sunday Night and Monday Night Football in the same season for just the fourth time in franchise history (2014, 2015, 2016).

 The 2022 season marks just the fourth time in franchise history – and first time since 1985 - the Cardinals will play multiple games on Monday Night Football. Arizona had two MNF games in 1985, 1977 and 1971.

• RB James Conner thrived under the bright lights in 2021 - his first season with the Cardinals. In the two primetime games he appeared in, Conner had four rushing TDs.

## ALTERNATE HELMETS RETURN FOR THURSDAY NIGHT

For the second - and final - time during the regular season, the Cardinals will wear their alternate helmets for Thursday night's matchup against the New Orleans Saints.

#### Arizona's alternate helmet will be paired with its Color Rush uniform.

The alternate helmet has a shiny, gloss black shell with red flecks as well as a black facemask. It features iridescent of the team's Cardinal head logo as well as front and back bumpers displaying "ARIZONA" in black type.

Thursday night's game will mark the third time this season in which the Cardinals have worn their alternate helmets. They debuted in the nationally televised preseason matchup vs. Baltimore and Arizona brought them back for their Week 5 game against the Eagles.



## HARD KNOCKS IN SEASON: ARIZONA CARDINALS

In May it was announced that the second half of the Cardinals upcoming 2022 season will be featured on television's most acclaimed sports reality franchise Hard Knocks, which last year expanded its programming platform with the introduction of a multi-episode, in-season edition.



HBO Sports and NFL Films will team up to bring fans Hard Knocks In Season: The Arizona Cardinals this fall for an all-access primetime docuseries

on the franchise.

The first epsiode will premiere on Wednesday, November 9. Additional episodes will premiere each Wednesday through the end of the Cardinals season.

The 18-time Emmy-winning weekly series will deliver its signature all access coverage to document an NFL franchise in-season and in real time, following the Cardinals as the team navigates the challenges of an NFL season and battles to return to the post-season. The series will be available on HBO and to stream on HBO Max during the 2022 NFL season beginning in November.

Hard Knocks In Season debuted last fall with the engaging and eventful drama of the Indianapolis Colts' 2021 regular season journey.

"Last season Hard Knocks made an unprecedented leap, documenting an NFL regular season in real time for the first time ever with the Indianapolis Colts," said Keith Cossrow, NFL Films Vice President and Senior Coordinating Producer. "This season, we are eager to build on that success and go even further with one of the most exciting teams in the NFL."

This will mark the Cardinals first appearance as part of the Hard Knocks franchise, which originally launched in 2001

## **UP NEXT IN PRIMETIME: MEXICO CITY**

After this week's Thursday Night Football matchup vs. New Orleans, the Cardinals will next play in primetime in Week 11 vs. San Francisco. On November 21, the Cardinals will take

Estadio Azteca which was the NFL's first regular season game held outside the United States.

The Cardinals earned a 31-14 win over the 49ers in that game in front of a then-record crowd of 103,467.

The Cards have a long history with international games and have participated in many global "firsts" for the league:

• The franchise played in the first NFL regular season game held outside the United States when they defeated the San Francisco 49ers 31-14 at Estadio Azteca in Mexico City on October 2, 2005.

• The team also played the first NFL game outside of North America on August 16, 1976 against the Chargers in Tokyo's Korakuen Stadium. The Cardinals won, 20-10.

• The first American football contest played on British soil was between the Cardinals and Vikings in London's Wembley Stadium on August 6, 1983.

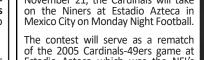
## COMPLETE LIST OF CARDINALS INTERNATIONAL GAMES

Date	Opponent	Location	Result
8/5/59	Toronto Argonauts	Exhibition Stadium (Toronto)	W, 55–26
8/2/61	Toronto Argonauts	Exhibition Stadium (Toronto)	W, 36-7
8/16/76	San Diego Chargers	Korakuen Stadium (Tokyo)	W, 20-10
8/6/83	Minnesota Vikings	Wembley Stadium (London)	L, 10-28
10/2/05	San Francisco 49ers	Estadio Azteca (Mexico City)	W, 31-14
10/22/17	Los Angeles Rams	Twickenham Stadium (London)	L, 0-33

OL Will Hernandez has family ties to Mexico City. His parents, Robert Hernandez and Angelica Lemus, moved to the United States from Mexico prior to his birth. His grandparents hail from Mexico City. Hernandez's father was a professional soccer player in Mexico.

"This is a huge and special game for me," Hernandez said after the match-up was announced. "My dad's whole side of the family still lives in Mexico City. To be able to play a game at Estadio Azteca is huge. That is one of the most historic stadiums in Mexico. I am very excited to get to play in front of my people, where I am from and where my family grew up.





## **DEFENSE CLAMPING DOWN OF LATE**

Arizona's defense has been one of the NFL's best in the last month. The Cardinals have allowed 20 points or fewer in each of the last four games, the longest active streak in the NFL.

Dating back to Week 3, the Cardinals defense ranks:

, ,			
Statistic	Total	<u>Rnk</u> t-1 <sup>st</sup>	
Passing TDs Allowed	1	t-1 <sup>st</sup>	
First Downs Allowed/Game	17.3	3 <sup>rd</sup>	
Goal-to-Go Efficiency (TD %)	40.0	3 <sup>rd</sup>	A RAY
Offensive TDs Allowed/Game	1.50	t-3 <sup>rd</sup> 4 <sup>th</sup>	
Red Zone Efficiency (TD %)	38.5	4 <sup>th</sup>	A CARLAN
Tackles for Loss	21	5 <sup>th</sup>	Ce un
Net Yards Allowed/Game	303.0	6 <sup>th</sup>	
Offensive Points Allowed/Game	17.0	7 <sup>th</sup>	
3rd Down Percentage	33.3	t-7 <sup>th</sup>	
Total Points Allowed/Game	18.8	10 <sup>th</sup>	
Yards Allowed/Play	5.18	10 <sup>th</sup>	

## ALLEN CONTINUES HIS RAPID ASCENT

Following a promising 2021 campaign, fourthyear DL Zach Allen is having a breakout season for the Cardinals in 2022.

Through six games, Allen has totaled 25 tack-les, 2.0 sacks, a career-high five passes defensed, nine QB hits and four tackles for loss.

In Week 5 vs. Philadelphia, Allen finished with eight tackles, a sack, two tackles for loss, two QB hits and a pass defensed.

Against the Panthers in Week 4, Allen had six tackles, a sack, a career-high three passes defensed, two QB hits and a tackle for loss.

In Weeks 4-5, Allen had a sack in consecutive games for the third time in his career - with all of those instances coming since last season:

Games 4-5 in 2022 Games 12-13 in 2021 Games 5 & 8 in 2021

ALLEN JOINS JALEN RAMSEY - AND OTHER FACTS ABOUT HIS RECENT PLAY <u>Allen and Rams All-Pro CB Jalen Ramsey are the only players in the NFL this</u> season with 2.0+ sacks and 5+ passes defensed

Allen's performance the last three weeks is a continuation of his ascension dating back to last season. A look at his first 21 career games compared to his last 17:

## Allen Comparison

First 21 Career Games		Games
<u>Statistic</u>	<u>1<sup>st</sup> 21</u>	Last 17
Sacks	2.0	6.0
QB Hits	10	20
Passes Defensed	3	9
Tackles for Loss	6	9
Fumble Recoveries	1	2

• Thru 6 games in 2022, has a career-high 5 passes defensed

• Of his 30 career QB hits, over half (16) have come in his last 11 games played

• Has 6 passes defensed in last 8 games, compared to 6 in his first 30 games

• Prior to Allen in Week 4, the last Cardinals D-Lineman to have 3+ passes

defensed in a game was Ándre Wadsworth (3) on 9/19/99 vs. Miami.

## ALLEN AND WATT MAKE A DYNAMIC DUO

DL Zach Allen and DL J.J. Watt have excelled playing alongside each other this season. In five games together in 2022, they have combined for 32 tackles, 4.5 sacks, eight tackles for loss, 11 QB hits and eight passes defensed.

Allen (5) and Watt (3) are among the 11 D-Linemen in the NFL this season with at least three passes defensed.

2022 NFL Leaders - Passes Defensed (D-Line) Rnk Player (Team) 1 Derrick Brown (Car) PD 6

5

5

3

3

3 3

3

3

3

- 2t Zach Allen (AZ) 2t Teair Tart (Ten) 4t J.J. Watt (AZ) 4t B.J. Hill (Cin) 4t D.J. Jonès (Den) 4t Daron Payne (Was) 4t DeMarvin Leal (Pit)
- 4t Jeffery Simmon's (Ten)
- 4t Jonathan Allen (Was)
- 4t Chris Jones (KC)



## COLLINS MAKING SIGNIFICANT IMPACT IN YEAR TWO

Second-year LB Zaven Collins - the Cardinals first round pick (16th overall) in the 2021 NFL Draft - has started all six games this season and has made massive strides in his second year.

## Through six games, Collins ranks second on the team with 41 tackles (27 solo) while adding 2.0 sacks, four tackles for loss, a forced fumble and a pass defensed.

A look at what he has accomplished in six games this season vs. his stats in 17 games as a rookie:

2022	2021
6	17
6	6
41	25
27	13
2.0	0.0
4	1
1	0
1	4
	6 6 41 27 2.0 4



Last week in Seattle, Collins had the best game of his young career. He record-ed his first two career sacks, established career highs in tackles (9), tackles for loss (2) and QB hits (2) while also adding a pass defensed.

## WATT BRINGS THE PRESSURE

After missing the season-opener, DL J.J. Watt returned for Week 2 and <u>in his</u> five games played this season he has nine tackles, 2.5 sacks, four tackles for loss, four QB pressures and three passes defensed.

His return has made a big impact. Watt is one of just eight defenders in the NFL this season with 2.0+ sacks, 3+ passes defensed and 4+ tackles for loss. He is the only player among the group who has played in fewer than six games.

Players w/ 2.0 Sacks, 3+ PD & 4+ TFL (2022)

Player (Team)	Gms	Sacks	PD	TFL
J.J. Watt (AZ)	5	2.5	3	4
Zach Allen (ÁZ)	6	2.0	5	4
Jonathan Allen (KC)	6	3.5	3	7
Devin White (TB)	6	3.0	4	5
Chris Jones (KC)	6	3.0	3	5
Daron Payne (Was)	6	3.5	3	5
T.J. Edwards (Phi)	6	2.0	3	4
Jalen Ramsey (LÁR)	6	2.0	5	4



 In his first regular season game since Week 7 of 2021, Watt tallied two tackles, a sack, a tackle for loss, a QB hit and pass defensed vs. the Raiders in Week 2.

• He followed that performance with another sack in Week 3 vs. the Rams. His sacks vs. the Raiders and Rams gave him a sack in back-to-back games for the first time since Games 4-5 of the 2019 season.

 In Week 4 at Carolina, Watt finished with three tackles and two passes de-fensed, one of which was a deflection that led to the INT by LB Dennis Gardeck in the fourth quarter.

## **EXCITING YOUNG TALENT ON THE OUTSIDE**

The Cardinals drafted a pair of LBs in the 3<sup>rd</sup> round of the 2022 NFL Draft, taking San Diego State's Cameron Thomas at 87<sup>th</sup> overall and Cincinnati's Myjai Sanders at 100<sup>th</sup> overall.

In last week's game at Seattle, both rookies re-corded their first career sack. Thomas took down Seahawks QB Geno Smith in the first quarter while Sanders posted his sack in the third quarter.

AMONG THE BEST IN THE COLLEGE RANKS Both Thomas (2021) and Sanders (2020) were semi-finalists for the Bednarik Award as the best defensive player in college football.

As a junior in 2021, Thomas was named the Mountain West Defensive Player of the Year after posting 71 tackles, 20.5 tackles for loss, 11.5 sacks and 21 QB hurries. His 20.5 tackles for loss tied the Mountain West single-season record. According to ProFootball-Focus.com, in 2021 Thomas ranked 2<sup>nd</sup> among all FBS edge defenders with 77 total QB pressures.

A two-time 1<sup>st</sup>-team American Athletic Conference selection (2020-21), Sanders finished the 2021 season with 62 total pressures, which led the AAC.



## **BROWN REMAINS AMONG NFL RECEIVING LEADERS**



ARIZONA TRADES FOR ANDERSON



Murphy is being honored for his game-winning TD in OT, the longest OT fumble return TD in NFL history (59 yards).



Arizona State players drafted by the Cardinals.

## ELEVATING A FRANCHISE

The 2022 season marks the 16<sup>th</sup> with owner **Michael Bidwill** steering the organization. His leadership during that time has been instrumental in transforming the franchise both on and off the field.

Highlights of Bidwill's tenure: • Michael continues a tradition of Bidwill ownership of the Cardinals that dates back to his grandfather, Hall of Famer Charles Bidwill, who purchased the team in 1933.

• Of the franchise's seven all-time postseason wins, five have come during Michael's tenure leading the organization. Arizona has played in 10 postseason contests over the last 15 seasons, after having appeared in just seven total playoff games prior.

• Arizona has appeared in the NFC Championship Game twice since 2008 including a victory in the 2008 conference title game that led to the franchise's first-ever Super Bowl appearance (Super Bowl XLIII).

 With an 11-6 record in 2021, the Cardinals reached 11+ wins in a season for the sixth time in franchise history. Three of those six 11-win campaigns came with Michael leading the team: 13 in 2015, 11 in 2014, 11 in 2021.

• Among Bidwill's most substantial accomplishments with the Cardinals is the creation of State Farm Stadium. The world-class venue has proved a critical turning point for the franchise, an economic engine for the state of Arizona, and a crucial resource in the battle against the COVID-19 pandemic.

• At the conclusion of the 2022 season, State Farm Stadium will host Super Bowl LVII – the third Super Bowl held at the venue since it opened in 2006. State Farm Stadium also hosted Super Bowls XLII (following 2007 season) and XLIX (following 2014 season).

• In addition to his role in helping Arizona land three Super Bowls, Michael was also instrumental in getting the 2015 Pro Bowl moved to State Farm Stadium; played a week before Super Bowl XLIX, the two events combined to deliver a record economic impact of \$720 million to the region.

• Since State Farm Stadium opened in 2006, the Cardinals have sold out 157 games at the venue (which is every non-pandemic game played there).

• During the 2022 season, the Cardinals will make their first-ever appearance on Hard Knocks, television's most acclaimed sports reality franchise. Arizona will be the second team to be featured on Hard Knocks In Season, which will document the second half of the Cardinals season in real time.

• In January of 2016, the National Football Foundation (NFF) and College Hall of Fame inducted Bidwill and Governor Doug Ducey into the NFF Leadership Hall of Fame.

### Cardinals Under Michael Bidwill (2007-Present)

caramais onder michael blawin (2007-	resency
Statistic	Totals
Overall Record (RS + Post)	128-127-2
Overall Win Pct.	.502
Postseason Record	5-5
Regular Season Home Record	68-53-2
Postseason Home Record	4-0
Overall Home Record (RS + Post)	72-53-2
Seasons with .500 Record or Better	10
Seasons with 10+ Wins	5
Postseason Berths	5
Best Regular Season Record	13-3
Division Titles	3
Conference Championship Games	3 2
Super Bowl Appearances	1
Super bown Appearances	T

## AN INFLUENTIAL OWNER

Within the National Football League, Bidwill's considerable influence is illustrated by his appointment to a number of notable league committees, including his inclusion on the prestigious Management Council Executive Committee.

In 2021, the league announced that Bidwill would replace Bengals owner Mike Brown on the Management Council Executive Committee that deals with the NFLPA on labor

issues. The full list of league committees that Bidwill serves or has served on while running the Cardinals:

- Management Council Executive Committee
- Compensation Committee
- Legislative Committee
- Stadium Security & Fan Behavior (Chairman)
- Business Ventures Committee
- Conduct Committee (Chairman)
- NFL Foundation
- Diversity, Equity & Inclusion Committee Social Justice Working Group
- Health & Safety Advisory Committee



## REMEMBERING VIOLET BIDWILL

The 2022 season marks the 75<sup>th</sup> anniversary of the Cardinals historic 1947 season. It was a year in which Violet Bidwill made league history and one that ultimately ended in the team winning an NFL Championship over the Philadelphia Eagles.

The Cardinals suffered a big loss when team owner **Charles W. Bidwill** - having just recently assembled his "Dream Backfield" with the unprecedented signing of All-American running back Charley Trippi - passed away in April. He had run the franchise since purchasing it in 1933 and was credited with pulling the team - and on a larger scale the NFL - through the Great Depression.

## THE NFL'S FIRST FEMALE OWNER

With the passing of Charles, his wife, Violet Bidwill - while raising the couple's two teen-age sons Stormy (18) and William (16) - took



over as team owner. It was a historic moment, as she became the first female owner in NFL history and one of the first females to serve as a primary owner in professional sports.

"She was a wonderful person and was in a tough situation with losing her hus-band at a young age," Violet's grandson, current Cardinals owner **Michael Bid-will**, said. "She decided she would take over the family businesses."

"Things worked out well," then-team president Ray Benningsen said of the front office under Violet. "I ran the business end of it, (head coach) Jimmy (Conzelman) ran the team on the field and we both appreciated Vi's (Violet) counsel. I'll tell you one thing. She knew her football and she was a shrewd businesswoman.

"She didn't suffer fools, and she was right there in the meetings with the rest of the owners and held her own," said Michael Bidwill.

Violet Bidwill's first year of ownership saw the franchise win the NFL Champion-ship after defeating the Philadelphia Eagles 28-21 in the Championship Game.

## **KEIM HAS BUILT SOME OF THE BEST**

After 14 seasons working within the Cardinals personnel department, Steve Keim was elevated to GM on January 8, 2013.

## AMONG THE NFL'S BEST IN 2021

In 2021, the Cardinals posted an 11-6 record and secured their first playoff berth since 2015.

#### In addition to winning 11 games during the regular season, the Cardinals also ranked in the top 10 in both offensive points scored and defensive points allowed per game.

## KEIM TRADES FOR THE NFL'S BEST

Among the trades negotiated by Keim during his tenure as GM:

- --QB Carson Palmer from Oakland in 2013
- --LB Chandler Jones from New England in 2016
- --WR DeAndre Hopkins from Houston in 2020
- --OL Rodney Hudson from Las Vegas in 2021
- --TE Zach Ertz from Philadelphia in 2021

--WR Marguise Brown from Baltimore in 2022

CARDINALS HIGHLIGHTS IN KEIM'S TENURE

• The 2021 season marked the fourth time in his tenure the Cardinals have won 10+ games. That includes the 2015 season when Arizona won a franchise record 13 games and earned its first-ever postseason bye.

During Keim's tenure, Arizona has established franchise records for wins in a season (13 in 2015), points in a season (489 in 2015), led the NFL in total offense for the first time in team history (#1 in 2015) and led the NFL in sacks for the second time ever (48.0 in 2016).

• Arizona has featured a top-10 defense four times and a top-10 offense four times dating back to Keim's first season as GM. The Cardinals had a top-10 defense in three consecutive seasons (2015-17) for the first time since the 1970 merger. In 2021, Arizona ranked 10<sup>th</sup> in the NFL in offensive points scored (435) and eighth in defensive points allowed (349).

• Selected QB Kyler Murray with the #1 overall pick in the 2019 NFL Draft. Murray was named the 2019 NFL Offensive Rookie of the Year and followed up with Pro Bowl selections in each of the last two years (2020-21), becoming the first QB in team history to earn multiple Pro Bowls in his first three seasons.

 The 2021 free agency period was one of Keim's busiest as GM. The players the Cardinals acquired have a combined 20 Pro Bowl selections and 11 All-Pro nods. Arizona brought in five different Pro Bowlers in the offseason: DL J.J. Watt, WR A.J. Green, OL Rodney Hudson, K Matt Prater and RB James Conner. Conner was selected to the Pro Bowl in 2021.

• Named Sporting News 2014 NFL Executive of the Year and earned backto-back NFL Executive of the Year honors from Pro Football Talk (2013-14).



8

## **17TH SEASON AT STATE FARM STADIUM**

#### The Cardinals are in their 17<sup>th</sup> season at State Farm Stadium.

A LOOK AT THE CARDINALS OPPONENTS AT STATE FARM STADIUM IN 2022

Of the Cardinals eight home games at State Farm Stadium this season, seven come vs. teams that posted a winning record in 2021 and five will happen vs. teams that made the playoffs last season.

 The eight teams posted a combined 44-25 (.638) record on the road last season.

• Arizona will host three pri-

metime games at State Farm Stadium this season. The first comes this week when the Cardinals host the Saints on Thursday Night Football.

vs. Saints on Thursday Night Football (Week 7)

vs. Patriots on Monday Night Football (Week 14)

vs. Buccaneers on Sunday Night Football (Week 16 on Christmas night)

## Cardinals Remaining Home Games at State Farm Stadium (2022)

Week	Opponent	2021 Highlights
7	New Orleans	9-8 record; finished 2 <sup>nd</sup> in NFC South
9	Seattle	7-10 record
12	L.A. Chargers	9-8 record; finished 3 <sup>rd</sup> in AFC West
14	New England	10-7 record; earned playoff berth
16	Tampa Bay	13-4 record; made Divisional Round of playoffs

#### A CATALYST FOR THE CARDINALS SUCCESS

State Farm Stadium has been a catalyst for the Cardinals success since it opened in 2006. Below is a look at the Cardinals results in their first 16+ years at State Farm Stadium compared to 18 seasons at Sun Devil Stadium.

Overall Comparison <u>Statistic</u> Sellouts Regular Season Home Record Home Win % Postseason Record Postseason Home Record Seasons with Winning Record Postseason Berths Division Titles Conference Championship Campo	16+ seasons at <u>State Farm Stadium</u> 157 (excluding 2020) 71-58-2 .552 5-4 4-0 6 5 3 2	
Division Titles Conference Championship Games	3 2	0
Super Bowl Appearances	1	0

#### **IT GETS LOUD IN THERE**

The home crowd at State Farm Stadium has given the Cardinals one of the best home-field advantages in the NFL. Dating back to the inaugural year at State Farm Stadium in 2006, Cardinals opponents have accumulated 199 accepted false start penalties in the regular season. That is the most for any home team in the NFL during that span

NFL Leaders - Opponent False Start Penalties (2006-)

<u>Rnk</u>	Home Team	FS	<u>Stadium</u>
1	Cardinals	199	State Farm Stadium
2	Titans	190	Nissan Stadium
3	Seahawks	186	Lumen Field
4	Eagles	175	Lincoln Financial Field
5	Falcons	170	Mercedes Benz Stadium

## BETMGM SPORTSBOOK OPENS AT STATE FARM STADIUM

In September, the Cardinals and BetMGM debuted the first sportsbook at an NFL stadium. The BetMGM Sportsbook at State Farm Stadium is a two-story, 17,000-square-foot entertainment destination featuring state-of-the-art sports wagering amenities, concert-hosting facilities, a gourmet grille and bar and a variety of screens to watch games.

"We are proud and thrilled to be the NFL's first team to offer its fans this type of unprecedented amenity and innovative experience," Cardinals owner Michael Bidwill said at the opening. "The Bet-MGM Sportsbook at



State Farm Stadium gives us a chance to engage current and potential fans on a year-round basis in a fun, entertaining and responsible way.

Located on The Great Lawn, the BetMGM Sportsbook at State Farm Stadium operates on both event and non-event days, offering guests a massive 265-square-foot video wall, 38 TVs and indoor-and-outdoor dining options.

Throughout the year, the BetMGM Sportsbook at State Farm Stadium also will serve as an outdoor music and comedy concert amphitheater, hosting events for audiences gathered on The Great Lawn.



#### Valley Will Host 4th Super Bowl in February

The final game of the 2022 NFL season will take place in Arizona when State Farm Stadium plays host to Super Bowl LVII on Sunday, February 12, 2023.

It will be the fourth Super Bowl played in the state of Arizona and the third time the nation's most popular sporting event will be played at State Farm Stadium. The Cardinals home venue last staged the mega event when it hosted Super Bowl XLIX following the 2014 season.

Arizona joins South Florida, New Orleans, Los Angeles and Tampa Bay as the only sites selected to host the Super Bowl at least four times.

Dat

Feb

Feb Jan

## Past Super Bowls in Arizona <u>Sι</u> Χι

XI XX

Iper Bowl	Site
IX (49)	State Farm
_II (À2)	State Farm
(X (30)	Sun Devil S

(49)	State Farm S
(42)	State Farm S
(30)	Sun Devil St

JILC
State Farm Stadium
State Farm Stadium
Sun Devil Stadium

<u>e</u>	Kesult
. 1, 2015	Patriots 2
. 3, 2008	Giants 17
28 1996	Cowhovs

SUPER

28, Seahawks 24 , Patriots 14 27, Steelers 17

BOW

**ECONOMIC IMPACT:** The last time the game was staged in Arizona, it produced a record economic impact for the state. A 2015 study by the Seidman Research Institute, W.P. Carey School of Business at Arizona State University determined that Super Bowl XLIX, the 2015 Pro Bowl and related events produced a gross economic impact of \$719.4 million for the region. That was the largest economic impact of any special event ever held in Arizona. In addition to the games played in Glendale, more than 1 million people visited Verizon Super Bowl Central in downtown Phoenix and more than 500,000 people enjoyed events in downtown Scottsdale.

In a span of just over 26 months in 2015-17, State Farm Stadium hosted a Pro Bowl, Super Bowl, College Football National Championship Game and the NCAA Men's Final Four.

It was an unprecedented stretch for a stadium that generated \$1.3 billion in economic impact for the state during that 26-month span.

## "MR. B" ENTERS RING OF HONOR

In a halftime ceremony during the season-opener vs. the Chiefs, the Cardinals in-ducted former owner **Bill Bidwill** into the team's Ring of Honor.

Bidwill, who passed away in October of 2019 at the age of 88, had a life-long association with the Cardinals which spanned eight decades. After his father, Hall of Fame owner Charles W. Bidwill, Sr. purchased the team, Bill worked as a ball boy when he was a child. Upon graduating from Georgetown University and serving proudly in the United States Navy, Bidwill took on a full-time role with the Cardinals in 1960

While well-known for his understated

nature and a preference for staying out of the spotlight, "Mr. B" was recognized often for his contributions and ac-complishments as Cardinals owner. In 2017, he was enshrined in the Arizona Sports Hall of Fame which honors those who have made significant contribu-tions to the state's athletics community. In 2010, Bidwill was inducted into the Sports Faith Hall of Fame in Lake Forest, IL. At its December 2010 commence-ment exercises, Northern Arizona University awarded Bidwill an honorary doctor of humane letters degree for "his contributions to the university, his community and his profession."

During his time as owner, Bidwill was also at the forefront of diversity in employment practices, which was evidenced by the hiring of the NFL's first Afri-can American female executive (Adele Harris), first African American contract negotiator (Bob Wallace) and first African American head coach/GM tandem (Dennis Green and Rod Graves). In 2015, the team established the Bill Bidwill Coaching Fellowship to increase diversity and provide opportunities to gain NFL coaching experience. At the 2010 annual NFL Combine in Indianapolis, Bidwill was honored with the Paul "Tank" Younger Award from the Fritz Pol-lard Alliance, whose purpose is to promote diversity and equality of job op-portunity in the NFL.

Bidwill became the 19th individual inducted into the Cardinals Ring of Honor. Created in 2006 to coincide with the opening of State Farm Stadium, the Ring of Honor also includes Charles W. Bidwill, Sr. (Owner), Jimmy Conzelman (Coach), T Dan Dierdorf, HB John "Paddy" Driscoll, HB/DB Marshall Gold-berg, WR Roy Green, QB Jim Hart, CB Dick "Night Train" Lane, HB Ollie Mat-son, HB Ernie Nevers, QB Carson Palmer, S Pat Tillman, HB Charley Trippi, QB Kurt Warner, CB Roger Wehrli, CB Aeneas Williams, S Adrian Wilson and S Larry Wilson



CARDS COMING OFF 11-WIN SEASON IN '21	A REMARKABLE TURNAROUND IN
The Cardinals finished the 2021 regular season with an 11-6 record.         It marked just the sixth time in franchise history Arizona won at least 11 games in a season, with half of those coming during Michael Bidwill's 15 seasons (2007-21) running the team.         Kliff Kingsbury became the fifth coach in franchise history to win 11+ games in a season.         Franchise Record – Wins (Season)         Rnk       Wins         Year	When he took over the Cardinals in 2019, head coach Kliff Kingsbury inherited a team with the league's worst record and one of the NFL's least-productive offenses. The Cardinals had an NFL-low three wins and were ranked last in nearly every offensive category in 2018. In 2021, Arizona secured a playoff spot, posted 11 wins in the regular season and ranked in the top-10 in total offense, passing offense and rushing offense. A look at the Cardinals offense in 2018 - the year prior to Kingsbury's arrival - compared to where it ranked in 2021.
1132015*Bruce Arians2t112021*Kliff Kingsbury2t112014*Bruce Arians2t111975Don Coryell2t111975Don Coryell2t111925Norm Barry*During Michael Bidwill's tenure running teamHISTORIC WINNING-STREAK TO START 2021Arizona started the 2021 season 7-0, tying the franchise record for wins to open a season (also had 7 in 1974).Franchise Record Longest Winning Streak to Open SeasonRnkYear Year Wins 1t1t1974319224t196654t4t19235Information streak to be winning a streak of a mu kind langer	$\begin{array}{c c} \mbox{Cardinals Offensive Rankings} \\ \mbox{Statistic} \\ \mbox{Games w/30+ Points} \\ \mbox{Rushing TDs} \\ \mbox{Fewest Turnovers} \\ \mbox{Cardinals Offensive Rankings} \\ \mbox{Fewest Turnovers} \\ \mbox{Cardinals Offensive Rankings} \\ \mbox{Games w/40+ Points} \\ \mbox{t-}27^{th} (9) \\ \mbox{t-}27^{th} (28) \\ \mbox{dames w/400+ Yds & 30+ Pts} \\ \mbox{Games w/4+ TDs} \\ \mbox{cardinals Cardinals Offensive Rankings} \\ \mbox{Games w/4+ TDs} \\ \mbox{dames dames dames} \\ \mbox{dames dames dames} \\ \mbox{dames dames} \\ \mbox{dames dames} \\ \mbox{dames dames} \\ \mbox{dames} \\ dam$
In franchise history, there were just three winning streaks of any kind longer than the Cardinals seven-game winning streak to open the '21 campaign. A look at the longest winning streaks in franchise history:Franchise History - Longest Winning StreaksRnkYear(s)Wins Games11948-49112201593192583192584t202174t197476ames 1-7	UPPING THE WIN TOTAL IN EACH OF HIS FIRST T Arizona increased its win total by at least two games in seasons under head coach Kliff Kingsbury: 3 in 2018 the year before his arrival 5 in 2019 (+2) 8 in 2020 (+3) 11 in 2021 (+3)

## COMPLEMENTARY FOOTBALL WINS

Much of the Cardinals success in 2021 was the result of the team playing complementary football.

Arizona ranked 10 <sup>th</sup> in the NFL in offensive points scored (435) and eighth in defensive points allowed (349) in 2021.					
	NFL Leaders sive Points Scored Team Tampa Bay Buffalo Dallas L.A. Chargers L.A. Rams Kansas City Cincinnati New England Green Bay Arizona	Pts 498 476 468 460 453 452 446 441 437 <b>435</b>			
2021	NFL Leaders sive Points Allowe Team New England Buffalo Denver New Orleans L.A. Rams Tampa Bay Dallas Arizona Kansas City Tennessee		9		
same and T whicl	ardinals scored 30 game six times la ampa Bay were t the team did bot Cardinals scored 3	ist season, tie he only teams <u>h.</u>	d for the mo s in the NFL	<u>st in the NFL. A</u> in 2021 that he	Arizona, Buffalo ad six games in

he second-highest total in the NFL behind only Tampa Bay (10). Arizona allowed 20 points or fewer eight times, tied for eighth in the NFL.

## THE DESERT

Cardinals Offensive Rankings <u>Statistic</u>	2018 (Final) <u>Rnk (Total)</u>	2021 (Final) <u>Rnk (Total)</u>
Games w/30+ Points	32 <sup>nd</sup> (0)	t-2 <sup>nd</sup> (9)
Rushing TDs	t-27 <sup>th</sup> (9)	t-3 <sup>rd</sup> (23) 4 <sup>th</sup> (15)
Fewest Turnovers	27 <sup>th</sup> (28)	4 <sup>th</sup> (15)
Games w/ 400+ Yds & 30+ Pts	t-30 <sup>th</sup> (0)	t-5 <sup>th</sup> (5)
Games w/4+ TDs	t-29 <sup>th</sup> (1)	t-5 <sup>th</sup> (8)
Scoring Efficiency	32 <sup>nd</sup> (19.3)	$t-5^{th}$ (8) $6^{th}$ (44.7)
Games w/ 25+ Points	t-31 <sup>st</sup> (1)	+_6 <sup>th</sup> (10)
Big Plays (25+ Yards)	30 <sup>th</sup> (23)	t-6 <sup>th</sup> (44)
Wins	32 <sup>nd</sup> (3)	t-/" (11)
Big Plays Passing (25+ Yards)	30 <sup>th</sup> (20)	8 <sup>th</sup> (39)
Total Yards/Game	32 <sup>nd</sup> (241.6)	8 <sup>th</sup> (373.6)
First Downs/Game	32 <sup>nd</sup> (239)	8 <sup>th</sup> (21.6)
Touchdowns	31 <sup>st</sup> (27)	t-8 <sup>th</sup> (52)
Scoring Drives	32 <sup>nd</sup> (36)	t-8 <sup>th</sup> (80)
Passing Yards/Game	32 <sup>nd</sup> (157.7)	10 <sup>th</sup> (251.5)
Rushing Yards/Game	32 <sup>nd</sup> (83.9)	10 <sup>th</sup> (122.1)
Rushing Yards/Game Offensive Points Scored	32 <sup>nd</sup> (203)	10 <sup>th</sup> (435)

THREE YEARS n each of the first three

## HISTORICALLY-BALANCED ATTACK

Arizona finished the 2021 regular sea-son with 6,352 total net yards, the second-high total in franchise history.

Franchise Record Total Net Yards (Season)			
Rnk	Year	Yards	
1	2015	6,533	
2	2021	6,352	
3	1984	6,345	
3	2020	6,153	
5	2016	5,868	

The Cardinals had 4,276 net passing yards and 2,076 rushing yards in 2021.

It marked just the second time in franchise history (1984) that Arizona had 4,000+ net passing yards and 2,000+ rushing yards in a season.

Arizona ranked in the top-10 in total offense (#8), rushing offense (#10) and passing offense (#10) in 2021. Arizona, Buffalo and Dallas were the only teams in the NFL last season that ranked in the top-10 in all three categories in 2021.

			SIVE NFL LEADERS	
	1 NFL Leaders - To			
<b>Rnk</b> 1 2 3 4 5 6 7 <b>8</b> 9 10	<u>Team</u>	<u>Y/G</u> 407.0		The second second
1	Dallas			Name of
14	Tampa Bay	405.9		A
3	Kansas City L.A. Chargers	396.8 390.2	S	
1	Buffalo	381.9		
6	Baltimore	378.6		
ĬŽ	San Francisco	375.7		
8	Arizona	373.6		
9	L.A. Rams	372.1		
10	Green Bay	365.6		1 all has
Rus	hing Offense		Passing Offense	
	hing Offense <u>Team</u>	<u>Y/G</u>	Passing Offense <u>Rnk Team</u>	Y/G
		<u>Y/G</u> 159.7	<u>Rnk</u> <u>Team</u> 1 Tampa Bay	<u>Y/G</u> 307.6
		149.4	<u>Rnk</u> <u>Team</u> 1 Tampa Bay 2t Dallas	<u>Y/G</u> 307.6 282.4
		149.4 145.8	RnkTeam1Tampa Bay2tDallas2tL.A. Chargers	282.4 282.4
		149.4 145.8 145.4	RnkTeam1Tampa Bay2tDallas2tL.A. Chargers	282.4 282.4 281.8
		149.4 145.8 145.4 141.4	RnkTeam1Tampa Bay2tDallas2tL.A. Chargers	282.4 282.4 281.8 273.1
		149.4 145.8 145.4 141.4 129.9	RnkTeam1Tampa Bay2tDallas2tL.A. Chargers	282.4 282.4 281.8 273.1 268.6
		149.4 145.8 145.4 141.4 129.9 127.4	RnkTeam1Tampa Bay2tDallas2tL.A. Chargers4Kansas City5L.A. Rams6Las Vegas7Cincinnati	282.4 282.4 281.8 273.1 268.6 259.0
		149.4 145.8 145.4 141.4 129.9 127.4 126.5	RnkTeam1Tampa Bay2tDallas2tL.A. Chargers4Kansas City5L.A. Rams6Las Vegas7Cincinnati	282.4 282.4 281.8 273.1 268.6 259.0 253.8
Rus <u>Rnk</u> 1 2 3 4 5 6 7 8 9 <b>10</b>		149.4 145.8 145.4 141.4 129.9 127.4	RnkTeam1Tampa Bay2tDallas2tL.A. Chargers4Kansas City5L.A. Rams6Las Vegas7Cincinnati	282.4 282.4 281.8 273.1 268.6 259.0



## KYLER MURRAY - AT A GLANCE

•Selected #1 overall by the Cardinals in the 2019 NFL Draft. Signed the largest contract in franchise history when he agreed to an extension in July of 2022 that will keep him under contract through the end of the 2028 season.



• For the second straight season, earned Pro Bowl honors in 2021. 1<sup>st</sup> QB in franchise history named to Pro Bowl twice within his first three NFL seasons and joined Aaron Rodgers, Patrick Mahomes and Rus-sell Wilson as only NFL QBs named to each of the last two Pro Bowls.

2019 AP NFL Offensive Rookie of the Year.

• In his career (52 games), has completed 1,221-of-1,833 pass attempts (66.6%) for 12,943 yards and 76 TDs while rushing for 2,019 yards and 22 TDs on 352 carries (5.7 avg.).

**NFL HISTORY** 

Only player in NFL history with 70+ passing TDs and 20+ rushing TDs in his first three seasons.

•One of just four players in NFL history (Josh Allen, Russell Wilson and Cam Newton) with 12,000+ passing yards and 2,000+ rushing yards in his first four seasons.

• First player in NFL history with 3,500+ passing yards and 400+ rushing in each of his first three seasons.

• His 66.86 completion percentage was the best in NFL history in a player's first three seasons (min. 1,000 attempts).

Fourth-youngest player in NFL history (24 years, 120 days) to reach 10,000 career passing yards.

 His five games with 3+ pass TDs and 1+ rush TDs were the most in NFL history in a player's first three seasons.

• Joins Peyton Manning (2) and Aaron Rodgers (2) as the only players in NFL history with multiple games of 400+ passing yards, 3+ passing TDs and 1+ rushing TD.

• Only player in NFL history with 7,500+ passing yards, 45+ TD passes and 15+ TD runs in his first two NFL seasons.

• Only player in NFL history with 6,000+ passing yards and 1,100+ rushing yards in his first 25 career games.

• In 2020, set an NFL record for the most games (9) with a passing and rushing TD in a single season. Has 15 such performances in 51 career games, surpassing Jim Hart for the team record (11 in 199 games).

• Only player in NFL history with both a passing and rushing TD in five consecutive games (Games 5-9) in 2020.

• In Week 7 of the 2020 season vs. Seattle, became the first player in NFL history to throw for 350+ yards and 3+ TDs while also rushing for 50+ yards and a TD in a single game.

 $\bullet$  Just the 6th different QB in NFL history with 3,500+ passing yards and 500+ rushing yards in a season (2019) – and just the second rookie (Cam Newton, 2011).

• Between Weeks 4-10 of the 2019 season, set an NFL rookie record with 211 consecutive pass attempts without an INT.

## **CARDINALS HISTORY**

• Only player in franchise history to have 3,500+ passing yards in three consecutive seasons.

• Only player in franchise history with 12,000+ passing yards and 2,000+ rushing yards in their career.

• Already owns the franchise record for rushing TDs by a QB (22) and career games with both a passing and rushing TD (15).

• Tied Kurt Warner (5 in 2009) for the most games with a passer rating of 120.0+ in a single season in 2021.

• Established a single-season franchise record with a 67.2 completion percentage (375-of-558) in 2020 which he topped in 2021 with a 69.2 completion percentage (333-of-481).

 Set a single-season franchise record for rushing TDs (11) and rushing yards (819) by a QB in 2020.

• Has been named NFC "Offensive Player of the Week" five times, tying Kurt Warner for the most in franchise history. In 2020 became the first player in team history to earn the honor three times in a single season.

 First Cardinals rookie QB to start a season opener since Lamar McHan in 1954. Selected #1 overall by the Cardinals in the 2019 NFL Draft, the fifth player ever taken by Arizona #1 overall and first since 1958.

## A TALENT UNLIKE ANY OTHER

QB Kyler Murray was named to his second consecutive Pro Bowl in 2021 after completing 333-of-481 pass attempts (69.2%) for 3,787 yards, 24 TDs, 10 INTs and a 100.6 passer rating. He also rushed for 423 yards and five TDs.

A look at where Murray's totals ranked among NFL QBs in 2021 despite having missed three games due to injury:

Murray's NFL Rankings in 2021		
Statistic	Total	Rnk
Completion%	69.2	2 <sup>nd</sup>
Pass Yards/Attempt	7.87	4 <sup>th</sup>
Games w/ 120+ Rating	5	t-4 <sup>th</sup>
Rushing TDs (QBs)	5	t-4 <sup>rd</sup>
Games w/ 70+ Comp%	7	t-6 <sup>th</sup> 8 <sup>th</sup>
Passer Rating	100.6	
Passing Yards/Game	270.5	8 <sup>th</sup>
Games w/ 100+ Rating	8	t-8 <sup>th</sup>
Completions of 25+ Yds	33	t-9 <sup>th</sup>
Offensive TDs (Pass/Rush)	29	10 <sup>th</sup>



As good as Murray was in 2021, it is the combined numbers he put up in his first three seasons that has him in the NFL record books.

Through three seasons, the former #1 overall pick completed 1,057-of-1,581 pass attempts (66.9%) for 11,480 yards, 70 TDs, 34 INTs and a 93.9 passer rat-ing. He also rushed for 1,786 yards and 20 TDs on 314 carries (5.7 avg.).

1<sup>st</sup> player in NFL history with:

70+ TD passes and 20+ TD runs in 1st 3 seasons 3,500+ passing yards and 400+ rushing yards in each of his 1<sup>st</sup> 3 seasons 17+ games with a 70+ completion percentage in 1<sup>st</sup> 3 seasons

#### st player in Cardinals history with:

3,500+ passing yards in 3 consecutive seasons 20+ TD passes in each of his 1<sup>st</sup> 3 seasons 2,500+ passing yards in each of his 1\*\* 3 NFL seasons 60+ TD passes and 20+ TD runs in 1\*\* 41 career games

2<sup>nd</sup> player in NFL history with: 11,000+ passing yards and 1,700+ rushing yards in 1<sup>st</sup> 3 seasons Joined Cam Newton (2011-13)

20+ pass TDs and 4+ rushing TDs in each of his 1<sup>st</sup> 3 seasons Joined Dak Prescott (2016-18)

2<sup>nd</sup> player in Cardinals history with: Multiple games with 4+ TD passes in a single season (2021) Joined Carson Palmer (2015) as only players to accomplish the feat

Passer rating of 100.0+ for an entire season (2021) Joined Carson Palmer (2015) as only players to accomplish the feat

## **90 TDS IN FIRST THREE SEASONS**

## Murray accounted for 90 total TDs (70 passing; 20 rushing) in his first three NFL seasons.

He became the first player in NFL history with 70+ passing TDs and 20+ rushing TDs in his first three seasons.

Murray's 70 TD passes were 26 more than any other player in franchise history in their first three NFL seasons.

Franchise Record – TD Passes in 1st 3 NFL Seasons RnkPlayer (Years)1Kyler Murray (2019-21) <u>TDs</u> 70

- 2
- Charley Johnson (1961-63) Jake Plummer (1997-99)
- 3 4 Paul Christman (1945-47)
  - 5 Jim Hart (1966-68)

34 Murray's 20 rushing TDs marked the fourth-best total in franchise history in a player's first three NFL seasons - regardless of position.

44

41

35

### Franchise Record – Rushing TDs in 1st 3 Seasons

Rnk	Player (Years)	TD	Gms
1	RB Ottis Anderson (1979-81)	26	48
2	RB David Johnson (2015-17)	24	33
3	RB Tim Hightower (2008-10)	23	48
4	OB Kyler Murray (2019-21)	20	46

QB Kyler Murray (2019-21) 20 RB Beanie Wells (2009-11) 5 19 43

Only two QBs in NFL history had more rushing TDs in their first three seasons than Murray.

NFL History - Rushing TDs by QB in 1st 3 Seasons

	instory - nusriing ros by QD	11 T2C 2 2C
Rnk	Player (Years)	TDs
1	Cam Newton (2011-13)	28
2	Josh Allen (2018-20)	25
2 3	Kyler Murray (2019-21)	20
4	Lamar Jackson (2018-20)	19
5	Dak Prescott (2016-18)	18







## **DEANDRE HOPKINS - AT A GLANCE**

 Five-time Pro Bowl (2015; 2017-20) and fourtime All-Pro selection. Named 1st-team All-Pro in three straight seasons (2017-19) and 2<sup>nd</sup>-team All-Pro in 2020 in his first season with Arizona.

• Has surpassed 100 receptions four times in his career, has six seasons of 1,000+ receiving yards, three seasons with 10+ TDs and has posted 100+ receiving yards in a game 37 times in the regular season.

• In 2019, had 104 receptions for 1,165 yards and seven TDs while being named to the Pro Bowl for the third consecutive year and being named 1st-team All-Pro for the third straight season.

• Including postseason, Hopkins missed four times as many games in 2021 (8) as he had in his entire career entering the season (2).

## NFL LEADER

• Since entering the NFL in 2013, ranks first in receptions (789), second in receiving yards (10,581) and fourth in TD receptions (68).

• Dating back to 2017, his 6,094 receiving yards ranks sixth in the NFL, his 325 receiving 1<sup>st</sup> downs rank fourth, his 711 total targets rank fifth, his 472 receptions rank sixth and his 45 TD receptions are tied for sixth in the NFL.

• Has at least one reception in all 136 career games played during the regular season. That represents the longest active streak in the NFL and is tied for the 4<sup>th</sup>-longest in the Super Bowl era to begin a career.

• Has finished a season ranked in the NFL's top-3 in receptions four times and receiving yards three times.

• Was the only NFL player to have 100+ receptions every season between 2018-20.

• Is the only active NFL player with at least 100 receptions, 1,500 receiving yards and 11 TD receptions in multiple seasons (2015; 2018).

### **NFL HISTORY**

• Has 789 career receptions, the most in NFL history by a player prior to his 30<sup>th</sup> birthday. Hopkins turned 30 on June 6, 2022.

 In the 2020 finale against the Rams, surpassed 10,000 career receiving yards. At 28 years, 211 days old, he became the youngest player in NFL history to reach 10,000 career receiving yards.

 One of four players in history with 750+ receptions, 10,500+ receiving yards and 65+ TDs in his first nine seasons.

## FRANCHISE HISTORY

 Established a single-season franchise record with a career-high-tying 115 receptions during his first season with the Cardinals in 2020.

• Has hauled in three game-winning TD receptions in two seasons with Arizona (2020-21), including a 43-yard "Hail Murray" game-winner vs. Buffalo in Week 10 of 2020 that won the 2021 ESPY for "Best Play."

• In his Cardinals debut (@ SF in '20), established a franchise record for the most receptions in a season-opener with 14 catches for 151 yards.

## WHERE HE RANKS SINCE 2013

A look at where Hopkins ranks since entering the league in 2013.

#### NFL Leaders – Receptions (2013-) Rnk Player (Current Team) 1 DeAndre Hopkins (AZ) **789** 777 2 Antonio Brown (FA) 3 750 Julio Jones (TB) 4 Travis Kelce (KC) 745 5 Keenan Allen (LAC) NFL Leaders – Receiving Yards (2013-)RnkPlayer (Current Team)Yds1Julio Jones (TB)11,22DeAndre Hopkins (AZ)10,5

3 Antonio Brown (FA) Mike Evans (TB) Travis Kelce (KC) 4 5







## **RECORD 789 CATCHES BEFORE TURNING 30**

In the Week 5 win vs. San Francisco last season, Hopkins <u>reached</u> 770 <u>receptions in</u> his career, the most in NFL history prior to a player's 30<sup>th</sup> birthday. The previous NFL mark was held by former Cardinals WR Larry <u>Fitzgerald (764).</u>

Hopkins - who turned 30 on June 6, 2022 continued to add to his record. He finished the 2021 season with 789 career receptions.

NFL History – Receptions Prior to Turning 30 Rec

- Rnk
   Player (Years)

   1
   DeAndre Hopkins (2012-21)
- 1 2 3
- Larry Fitzgerald (2004-12) Antonio Brown (2010-17)
- 45 Keenan Allen (2013-21)
- Brandon Marshall (2006-13)

Hopkins is just 11 receptions shy of 800 catches in his career. When he reaches the mark, he will become one of the youngest players in NFL history to achieve the career milestone.

789

764

733

730

712

## NFL History - Youngest Players to Reach 800 Career Receptions

RnkPlayer1Larry Fitzgerald Antonio Brown 2 3

Brandon Marshall

4

5

- Jason Witten Andre Johnson
- Age 30 years, 57 days 30 years, 138 days 30 years, 238 days 31 years, 165 days 31 years, 195 days

## **HISTORIC START TO HOPKINS' CAREER**

Despite missing seven games last season, Hopkins finished the 2021 campaign with 42 receptions for 572 yards and eight TDs. Those totals added to the historic numbers in his first nine NFL seasons.

# Only four players in NFL history had more recep-tions in their first nine NFL seasons.

#### NFL History – Receptions in 1<sup>st</sup> 9 Seasons <u>Rec</u>

- RnkPlayer (Years)1Marvin Harrison (1996-04)
- 2 Antonio Brown (2010-18)
- 3 Torry Holt (1999-07)
- Julio Jones (2011-19)
- 4 5 DeAndre Hopkins (2013-21)
- Hopkins is one of just four players in NFL history

with 750+ receptions, 10,500+ yards and 65+ TDs in their first nine seasons.

700+ Receptions; 10,000+ Receiving Yards; 65+ TD Catches (1<sup>st</sup> 9 Seasons) <u>Rnk Player (Years)</u> <u>Rec</u> <u>Yds</u> <u>TDs</u> <u>TDs</u> 98

11,185

11,207

11,864

10,581

74

71

68

9/5/02

9/9/07

136

135

1/1/12

1/3/16

845

837

805


797

789

- Rnk Player (Years) 1 Marvin Harrison (1996-04) Rec 845
- 2
- 3
- DeAndre Hopkins (2013-21) 4

TE Jeremy Shockey WR Calvin Johnson

## **136 STRAIGHT WITH A RECEPTION**



NYG, NO, Car

Det



4t

6

- Antonio Brown (2010-18) 837 Torry Holt (1999-07) 805 789



## **HOPKINS - INSIDE THE NUMBERS**

CAREER RECEPTION	ON/RECEIVING YARDAGE SPLITS

	HOPKINS	<b>&gt;</b> - I	NSIDE IHE	NUMBERS
Rec E Rec 89 82 77 41 34 32 25 25 25 24 23 22 21 20 20 20 17 17 16 16 16 15 14 13 10 9 9 7 7 5	CAREER RI By Opponent (32) Opponent (32) Deponent Tennessee Jacksonville Indianapolis San Francisco New England Kansas City LA Rams Baltimore Seattle Philadelphia Denver Buffalo NY Giants NY Jets Cincinnati Las Vegas Carolina Dallas Washington Atlanta Cleveland LA Chargers Miami Detroit New Orleans Tampa Bay Arizona Pittsburgh Minnesota Houston Chicago Green Bay		ON/RECEIVING YAF (ds By Opponent (3 <u>Opponent</u> Tennessee Indianapolis Jacksonville New England San Francisco NY Jets Seattle Kansas City Philadelphia LA Rams Buffalo NY Giants Baltimore Dallas Denver Atlanta Cleveland Washington Cincinnati LA Chargers Las Vegas Detroit Pittsburgh Miami New Orleans Arizona Carolina Green Bay Tampa Bay Minnesota Chicago Houston	
<b>By O</b> <u>TDs</u> 97 66 54 33 22 22 22 22 11 11 11 11 11 11	pponent (24) <u>Opponent</u> Tennessee Kansas City Indianapolis Jacksonville NY Jets Buffalo Cleveland San Francisco Washington Chicago Denver Miami Minnesota New Orleans Philadelphia Seattle Arizona Cincinnati Green Bay Houston LA Rams Las Vegas Pittsburgh Tampa Bay	By Qi TDs 25 14 7 6 5 4 2 2 1 1 1	R TOUCHDOWN SPI uarterback (11) Quarterback Deshaun Watson Kyler Murray T.J. Yates Ryan Fitzpatrick Brian Hoyer Brock Osweiler Ryan Mallett Tom Savage Case Keenum Matt Schaub Brandon Weeden istance Distance 30 or more yards 4-9 yards 20-29 yards 10-19 yards 3 or fewer yards	By Season           TDs         Season           13         2017           11         2018           11         2015           8         2021           7         2019           6         2020           6         2014           4         2016           2         2013           By Day           TDs         Day           58         Sunda           4         Mond           4         Thurss           2         Saturce           TDs         Quarter           TDs         Quart           4         Thurss           2         Saturce           H         18           24         4 <sup>th</sup> 18         2 <sup>nd</sup> 14         3 <sup>rd</sup> 11         1 <sup>st</sup>

## AN EXPLOSIVE TALENT

Hopkins has posted some explosive performances in his NFL career. He has nine career games with 150+ receiving yards, 12 games with 10+ receptions and 12 games with multiple TD catches.

	Hopkins Career Games w/2	10+ Kec	eptior	15	
I	Opponent	Rec	Yds		
I	9/13/20 @ San Francisco	14	151		-
I	12/30/18 vs. Jacksonville	12	147		
I	10/27/19 vs. Oakland	11	109		0
I	12/10/17 vs. San Francisco	11	149		
I	10/8/15 vs. Indianapolis	11	169		
I	10/25/20 vs. Seattle	10	103		1
I	9/27/20 vs. Detroit	10	137		1
I	12/15/18 @ NY Jets	10	170		- N
I	11/4/18 @ Denver	10	105		
I	9/30/18 @ Indianapolis	10	169		
I	10/1/17 vs. Tennessee	10	107		
					_
I	10/18/15 @ Jacksonville	10	148		
	, , .			g Yards	
	Hopkins Career Games w/2	150+ Re	eceivin		
	Hopkins Career Games w/2 Opponent	150+ Re Yds	eceivin Rec	Avg	
	Hopkins Career Games w/2 Opponent 11/30/14 vs. Tennessee	1 <b>50+ Re</b> <u>Yds</u> 238	eceivin Rec	<b>Avg</b> 26.4	
	Hopkins Career Games w/2 Opponent 11/30/14 vs. Tennessee 10/29/17 @ Seattle	1 <b>50+ Re</b> <u>Yds</u> 238 224	eceivin Rec 9 8	<u>Avg</u> 26.4 28.0	
	Hopkins Career Games w/: Opponent 11/30/14 vs. Tennessee 10/29/17 @ Seattle 12/15/18 @ NY Jets	<b>150+ Re</b> <u>Yds</u> 238 224 170	eceivin Rec 9 8 10	<b>Avg</b> 26.4 28.0 17.0	
	Hopkins Career Games w/2 Opponent 11/30/14 vs. Tennessee 10/29/17 @ Seattle 12/15/18 @ NY Jets 12/20/20 vs. Philadelphia	<b>150+ Re</b> <u>Yds</u> 238 224 170 <b>169</b>	eceivin Rec 9 8 10 9	Avg 26.4 28.0 17.0 <b>18.8</b>	
	Hopkins Career Games w/: Opponent 11/30/14 vs. Tennessee 10/29/17 @ Seattle 12/15/18 @ NY Jets 12/20/20 vs. Philadelphia 10/8/15 vs. Indianapolis	<b>150+ Re</b> <u>Yds</u> 238 224 170 <b>169</b> 169	eceivin <u>Rec</u> 9 8 10 <b>9</b> 11	Avg 26.4 28.0 17.0 <b>18.8</b> 15.4	
	Hopkins Career Games w/3 Opponent 11/30/14 vs. Tennessee 10/29/17 @ Seattle 12/15/18 @ NY Jets 12/20/20 vs. Philadelphia 10/8/15 vs. Indianapolis 9/30/18 @ Indianapolis	<b>150+ Re</b> Yds 238 224 170 <b>169</b> 169 169 169	eceivin <u>Rec</u> 9 8 10 9 11 10	Avg 26.4 28.0 17.0 <b>18.8</b> 15.4 16.9	
	Hopkins Career Games w/3 Opponent 11/30/14 vs. Tennessee 10/29/17 @ Seattle 12/15/18 @ NY Jets 12/20/20 vs. Philadelphia 10/8/15 vs. Indianapolis 9/30/18 @ Indianapolis 10/4/15 @ Atlanta	<b>150+ Re</b> <b>Yds</b> 238 224 170 <b>169</b> 169 169 169 157	<b>Rec</b> 9 8 10 <b>9</b> 11 10 9	Avg 26.4 28.0 17.0 <b>18.8</b> 15.4 16.9 17.4	
	Hopkins Career Games w/3 Opponent 11/30/14 vs. Tennessee 10/29/17 @ Seattle 12/15/18 @ NY Jets 12/20/20 vs. Philadelphia 10/8/15 vs. Indianapolis 9/30/18 @ Indianapolis	<b>150+ Re</b> <b>Yds</b> 238 224 170 <b>169</b> 169 169 169 157	eceivin <u>Rec</u> 9 8 10 9 11 10	Avg 26.4 28.0 17.0 <b>18.8</b> 15.4 16.9	



Injuries were the only thing stopping **Hop-**kins from scoring in 2021. <u>The ninth-year</u> pro recorded eight TD receptions in just 10 games played, marking the fourth-best single-season total of his career.

Hopkins Career Highs – TD Receptions					
Rnk	Year	TDs	<u>Team</u>	Gms	
1	2017	13	Houston	15	
2t	2018	11	Houston	16	
2t	2015	11	Houston	16	
4	2021	8	Arizona	10	
5	2019	7	Houston	15	

Through Week 14, Hopkins was tied for fourth in the NFL in TD receptions despite having already missed three games. Не was the only player in the top-five that had played in fewer than 12 games. Hopkins missed final four regular season games due to a knee injury.

2021 NFL Leaders - Receiving TDs (Through Week 14)

	INIL LCOUCIS INCUCIVING	1031	IIIIOugii WCC
Rnk	Player (Team)	TD `	Gms Played
1	Cooper Kupp (LAR)	11	12
2t	Mikė Evans (TB)	10	12
2t	Adam Thielen (Min)	10	12
4t	DeAndre Hopkins (AZ)	8	9
4t	Ja'Marr Chase (Cin)	8	12
4t	Tyreek Hill (KC)	8	12
4t	D.K. Metcalf (Sea)	8	12

### **CATCHING MORE THAN ONE IN 2021**

Hopkins had at least one TD reception in six of 10 games played last season. He had multiple TD catches in two games, equaling the total from his previous two years (2019-20, 31 games) combined.

Hopkins had two TD receptions in Week 1 at Tennessee and also posted a pair of TD catches in Week 6 at Cleveland. Just once in his career (3 in 2015) has Hopkins had more games with multiple TD catches than he had in 10 games played in 2021.

## THREE GAME-WINNERS SO FAR IN ARIZONA

Hopkins has six career game-winning TD receptions in the 4th quarter/OT, including three with Arizona.

He has as many game-winners in his last 18 games played with the Cardinals (3) as he had in 110 games with the Texans.

His "Hail Murray" grab against the Bills in 2020 - which won the 2021 ESPY for "Best Play" - was the only one to come with under a minute remaining on the clock.

Career Game-Winning TD Catches (4th Qtr/OT)					
<b>Opponent</b>	Qtr	Dist	Time Remaining		
10/10/21 vs. SF	4	9	5:13		
12/20/20 vs. Phi	4	20	7:24		
11/15/20 vs. Buf	4	43	0:02		
11/21/19 vs. Ind	4	4	12:34		
11/16/15 @ Cin	4	22	14:20		
9/15/13 vs. Ten	OT	3	10:32		



## YOUNGEST EVER TO 10,000 RECEIVING YARDS

28 years, 211 days

28 years, 314 days

29 years, 44 days

In the Cardinals 2020 regular season finale against the Rams, Hopkins surpassed 10,000 receiving yards for his career. At 28 years, 211 days old he become the youngest player in NFL history to reach the milestone.

#### NFL History - Youngest to Reach 10,000 Receiving Yards Rnk Player (Years) Age

- DeAndre Hopkins (2013-20)
- 2 Randy Moss (1998-05)
- 3 Larry Fitzgerald (2004-12) 4 Calvin Johnson (2007-14)
- 5 Julio Jones (2011-18)

Hopkins became just the seventh player in NFL history with 10,000+ receiving yards in his first eight seasons.

Players w/ 1	0,000+ Receiv	ving Yards in 1st	t 8 Seasons
Rnk Player	(Years)	Yds	5

NIIK	ridyel (ledis)	TUS
1	Julio Jones (2011-18)	10,731
2	Torry Holt (1999-06)	10,675
3	Calvin Johnson (2007-14)	10,405
4	Jerry Rice (1985-92)+	10,273
5	Randy Moss (1998-05)+	10,147

Randy Moss (1998-05)+	10.147
Marvin Harrison (1996-03)+	10.072
DeAndre Hopkins (2013-20)	10.009

DeAndre Hopkins (2013-20) +Hall of Fame Inductee

6

**,** <u>Day</u> Sunday

Monday Thursday

Saturday

Quarter 4<sup>th</sup>



29 years, 59 days 29 years, 276 days

## ZACH ERTZ - AT A GLANCE

• Selected by Philadelphia in the 2<sup>nd</sup> round (35<sup>th</sup> overall) of the 2013 NFL Draft and acquired by Arizona in a trade with the Eagles in Week 6 of the 2021 season.

> • A three-time Pro Bowl selection (2017-19), has appeared in 140 games (102 starts) dur-ing the regular season with 670 receptions for 7,140 yards and 43 TDs. Also has 12 games with 100+ receiving yards.

 In eight career playoff games (6 starts), has 36 receptions for 381 yards and two TDs.

• Caught game-winning TD in Super Bowl LII that gave the Eagles a 38-33 lead with just over two minutes left in regulation.

### NFL LEADER

• Among TEs dating back to his first season in 2013, ranks 2<sup>nd</sup> in receptions (670), 2<sup>nd</sup> in receiving yards (7,140), 4<sup>th</sup> in TD receptions (43), and 4<sup>th</sup> in 100-yard receiving games (12).

## **NFL HISTORY**

 His 670 receptions rank 8<sup>th</sup> in NFL history among TEs. His 635 receptions between 2013-21 represent the fourth-highest total in history by a TE in his first nine seasons behind Travis Kelce (704), Jason Witten (696) and Tony Gonzalez (648).

 In NFL history, the only TEs to reach 650 receptions in fewer games than Ertz (137) were Travis Kelce (117) and Jason Witten (133).

 Set the NFL single-season record for receptions by a TE with 116 catches in 2018, surpassing the mark of Jason Witten (110 in 2012).

• Playing his first game with Arizona in Week 7 vs. Houston, caught a 47-yard TD reception. Combined with his five-yard TD catch in Week 6 in his final game with Philly, became the first player in NFL history with a TD reception in back-to-back games in a season for two different teams.

• The 2021 season was his sixth with 70+ receptions. Joined Tony Gonzalez (14), Jason Witten (9), Travis Kelce (7) and Antonio Gates (6) as the only TEs in NFL history with at least six seasons of 70+ receptions.

• The 2021 season was his seventh with 700+ receiving yards. Joined Tony Gonzalez (14), Jason Witten (12), Antonio Gates (10), Shannon Sharpe (9) and Travis Kelce (8) as the only TEs in NFL history with at least seven seasons of 700+ receiving yards.

## FRANCHISE HISTORY

 In 11 games with the Cardinals in 2021, caught 56 passes for 574 yards and three TDs. His 56 catches tied the franchise single-season record for receptions by a TE and his 574 receiving yards represent the ninth-best total by a TE in team history.

## **TOUCHDOWNS FEED MORE**

The Ertz Family Foundation (Zach and Julie Ertz) and The Athletes' Corner have teamed up again to fight hunger through the on-field performance of the Cardinals. The two foundations are running back their Score More n' Feed More initiative to help provide meals to Arizona food banks for every TD the Cardinals score this season.



Last year, the Score More n' Feed More initiative helped provide a total of 150,000 meals to food banks in Arizona. <u>This year, Zach and</u> Julie are personally raising the bar, by pledg-

ing to help provide 500,000 meals to food banks via the Score More n' Feed More initiative.

Score More n' Feed More launched in Week 3 and will last the duration of the 2022 season.

"Julie and I are proud to provide 500,000 meals this season with The Athletes' Corner," Ertz said of the initiative. "We are passionate about doing all we can to support the children and families who are affected by food insecurity in our home state of Arizona, and we are excited to support as many people as possible.

The 2022 season is the third in which the Ertz Family Foundation has partnered with The Athletes' Corner to help fight hunger. In the first two years of the pro-gram, the partnership resulted in a total of 1.4 million meals being provided to families in need with the help of Feeding America.

The Ertz Family Foundation and The Athletes' Corner have a goal to help provide over 1 million meals this season through the initiative.

## 43 TDS SO FAR

**Ertz**'s two-yard TD catch in the third quarter at Carolina in Week 4 was the 43<sup>rd</sup> of his career. Only two active tight ends have more.

#### Active NFL Leaders – TD Receptions by TE Rnk Player (Team) Travis Kelce (KC) <u>TD</u> 64

2	Kyle Rudolph (TB)
3	Zach Ertz (AZ)

4	Marcedes Lewis (GB)
5	Mark Andrews (Bal)

## ERTZ MAKES BIG FIRST IMPRESSION IN AZ

49 43

38

34

After the Cards acquired Ertz in October last year, the Pro Bowl TE made a memorable first impression in Arizona despite playing in just 11 games

Ertz caught 56 passes for 574 yards and three TDs in 11 games with Arizona last season. His 56 catches tied the franchise single-season record for receptions by a TE (56).

Franchise Record – Receptions by TE (Season)

кпк	Player (Year)	Kec	Gms
1t	Zach Ertz (2021)	56	11
1t	Jackie Smith (1967)	56	14
3	Freddie Jones (200	3) 55	16
4	Jackie Smith (1968)		14
5	Jackie Smith (1964)	47	14

He also became the first Cardinals TE since Freddie Jones (517) in 2003 to have 500+ receiving yards in a season.

	chise Record - Player (Year) Jackie Smith Jackie Smith Jackie Smith Jackie Smith Jackie Smith Jackie Smith	(1967) (1966) (1968) (1970) (1964) (1965)	<u>Yds</u> 1,205 810 789 687 657 648	<u>Gms</u> 14 14 14 14 14 14 14
6 7 8	Jackie Smith Doug Marsh Jackie Smith	(1984)	648 608 600	14 16 14
9 10	Zach Ertz (20 Jay Novacek	21)	<b>574</b> 569	<b>11</b> 16

## SIGNIFICANT ACHIEVEMENTS IN SEASON #9


Ertz finished the 2021 regular season with 74 recep-tions for 763 yards and five TDs in 17 games with the

He had 56 receptions for 574 yards with Arizona and 18 receptions for 189 yards with Philadelphia.

His 74 receptions ranked fourth among NFL TEs in 2021.

- 2021 NFL Leaders Receptions (TE) Rec 107
- <u>Rnk</u> 1 2 3 **4** 5 Player (Team) Mark Andrews (Bal) Travis Kelce (KC) 92 78 **74** 73
  - Dalton Schultz (Dal) Zach Ertz (AZ/Phi) Mike Gesicki (Mia)

## SIX SEASONS WITH 70+ RECEPTIONS



- 12345

Ertz (7) joins Gates (8), Kelce (8), Witten (8) and Gonzalez (7) as the only TEs in NFL history with 700+ receiving yards at least seven times in their first nine seasons.





## A.J. GREEN - AT A GLANCE

 Seven-time Pro Bowl selection (2011-17) and two-time 2<sup>nd</sup>-team All-Pro honoree (2012-13). First WR in NFL history to be named to the Pro Bowl in each of his first seven seasons.

Has appeared in 148 games (137 starts) with 713 receptions for 10,334 yards and 68 TDs during the regular season. One of three active NFL players – DeAndre Hopkins and Julio Jones – with 700+ receptions and 10,000+ receiving yards.

 Has 35 career games with 100+ receiving yards and six 1,000-yard receiving seasons.

• Since entering the league in 2011, ranks 4<sup>th</sup> in the NFL in receiving yards, 7<sup>th</sup> in receptions, t-7<sup>th</sup> in TD receptions, 4<sup>th</sup> in 100-yard receiving games and 7<sup>th</sup> in receiving yards per game.

Joins teammate DeAndre Hopkins (6), Travis Kelce (6), Brandin Cooks (6), Julio Jones (7), Antonio Brown (7) and Mike Evans (8) as the only players in the NFL with at least six seasons of 1,000+ receiving yards dating back to 2011.

 In 2021, playing in his 11<sup>th</sup> NFL season at the age of 33 years old, Green's 15.7-yard receiving average was the second-highest of his career (16.3 as a rookie in 2011 at 23 years old).

• Had 10 games of 150+ receiving yards in his first 10 seasons in the league. Only nine other players in NFL history, including six Hall of Famers, had at least 10 games of 150+ receiving yards in their first 10 career seasons.

• Has five career games of 180+ receiving yards. Only Antonio Brown (8) has more such performances over the past 11 seasons (2011-21).

 Has ranked in the top-10 in the NFL in receptions twice (2012-13), receiving yards three times (2012-13, 2015), receiving TDs four times (2012-13, 2015, 2017) and receiving yards per game four times (2012-13, 2015-16).

• Of Green's 68 career TD receptions, 18 covered at least 40 yards and 13 went for 50+ yards. His 13 TD catches of 50+ yards trail only DeSean Jackson (21) and Tyreek Hill (14) dating back to 2011.

## WHERE GREEN RANKS SINCE 2011

Since entering the league as a first-round selection (4th overall) in the 2011 NFL Draft, **Green** ranks 4<sup>th</sup> in the NFL in receiving yards, t-7<sup>th</sup> in TD catches, 7<sup>th</sup> in receptions and 4<sup>th</sup> in 100-yard receiving games.

NFL Leaders – Receiving Yards (2011-)	
Rnk         Player (Current Team)         Yds           1         Julio Jones (TB)         13,406           2         Antonio Brown (FA)         12,124           3         DeAndre Hopkins (AZ)         10,581           4         A.J. Green (AZ)         10,334           5         T.Y. Hilton (FA)         9,691	
NFL Leaders – Receptions (2011-)RnkPlayer (Current Team)Rec1Antonio Brown (FA)9122Julio Jones (TB)8833Larry Fitzgerald8194DeAndre Hopkins (AZ)7895Travis Kelce (KC)7456Keenan Allen (LAC)7347A.J. Green (AZ)713	
NFL Leaders – TD Receptions (2011-)RnkPlayer (Current Team)TDs1Antonio Brown (FA)832Rob Gronkowski823Jimmy Graham (FA)804tMike Evans (TB)784tDevante Adams (LV)786Dez Bryant (FA)697tA.J. Green (AZ)687tDeAndre Hopkins (AZ)68	
NFL Leaders – 100-Yard Receiving Games (201RnkPlayer (Current Team)Gms1Julio Jones (TB)592Antonio Brown (FA)463DeAndre Hopkins (AZ)374A.J. Green (AZ)355T.Y. Hilton (FA)34	.1-)

## **GREEN MUCH BETTER THAN AVERAGE IN 2021**

In his first season with the Cardinals in 2021, WR A.J. Green had 54 receptions for 848 yards (15.7 avg.) and three TDs.

He easily exceeded his totals from his final season with the Bengals in 2020 when he had 47 catches for 523 yards (11.1 avg.) and two TDs.

Among players with at least 50 receptions in 2021, Green's 15.7 receiving average ranked fifth in the NFL.

2021 NFL Leaders - Receiving Avg. (Min. 50 Receptions) <u>Rnk Player (Team) Avg Yds Rec</u>

1	Deebo Samuel (SF)	18.2	//	1,405	
2	Ja'Marr Chase (Cin)	18.0	81	1,455	
3	Tyler Lockett (Sea)	16.1	73	1,175	
4	Van Jefferson (LAR)	16.0	50	802	
5	A.J. Green (AZ)	<b>15.7</b>	<b>54</b>	<mark>848</mark>	

Playing in his 11<sup>th</sup> NFL season at the age of 33 years old, Green's 15.7-yard receiving average was the second-highest of his career. He established his career high of 16.3 yards per reception in his rookie season when he was 23 years old.

Green had 11 receptions of 25+ yards during the regular season. Only three times in his career - in his first three NFL seasons: 14 in 2011; 12 in 2012; 12 in 2013 - did Green have more receptions of 25+ yards.

## **INSIDE THE NUMBERS**

### CAREER RECEPTION/RECEIVING YARDAGE SPLITS Opponent (31)

	y Opponent (31)	Rec Yds	By Opponer
Rec	Opponent	Yds	Opponent
90	Pittsburgh	1,218	Pittsburgh
77	Cleveland	1,143	Cleveland
53	Baltimore	886	Baltimore
36	Miami	478	Miami
35	Denver	446	Buffalo
34	Houston	444	Houston
29	Indianapolis	414	Denver
24	LA Rams	372	Jacksonville
22	Kansas City	371	Indianapoli
22	LA Chargers	345	LA Rams
22	Tennessee	345	Washingto
22	Washington	344	Tennessee
21	Buffalo	303	Kansas City
21	Jacksonville	300	Detroit
20	Seattle	295	NY Jets
19	Green Bay	264	LA Charger
16	Dallas	249	Seattle
16	Detroit	240	Chicago
16	New England	230	Dallas
<b>1</b> 5	Chicago	230	New Engla
<b>1</b> 5	NY Jets	207	Green Bay
14	NY Giants	190	Las Vegas
14	Philadelphia	171	Minnesota
12	Minnesota	153	NY Giants
11	Las Vegas	133	Tampa Bay
	Tampa Bay	127	New Orlea
6	Arizona	113	Philadelphi
9 6 6	New Orleans	104	Arizona
6	San Francisco	79	San Francis
õ	Carolina	78	Atlanta
4	Atlanta	62	Carolina
		-	ea. e.ma

timore ami falo uston nver ksonville ianapolis Rams shington nessee isas Citv troit Jets Chargers ttle cago las w England en Bay Vegas าnesota Giants npa Bay **w Orleans** ladelphia zona Francisco



CAREER TOUCHDOWN SPLITS		CAREER	TOUCHDOWN	SPLITS
-------------------------	--	--------	-----------	--------

	CAREER TOOCHDOWN SPEITS						
By Or 98884433332222222211111111111111111111111	Deponent (26) Deponent Baltimore Cleveland Pittsburgh Denver Indianapolis Jacksonville LA Rams Minnesota Buffalo		Andy Dalton <b>Guarterback</b> Andy Dalton Kyler Murray A.J. McCarron Joe Burrow Mohamed Sanu Brandon Allen Bruce Gradkowski	By Se TDs 11 11 10 8 7 6 6	Season 2013 2012 2015 2017 2011 2018 2014		
2222222211	Chicago Green Bay LA Chargers Miami NY Giants Tampa Bay Washington Atlanta Dallas	<b>By Di</b> <u>TDs</u> 22 19 19 5 3	stance Distance 30 or more yards 4-9 yards 10-19 yards 20-29 yards 3 or fewer yards	6 6 4 3 2 <b>By Da</b> <u>TDs</u> 59 <b>5</b> 4	2016 2021 2020 <b>Day</b> Sunday <b>Thursday</b> Monday		
1 1 1 1 1 1	Detroit Kansas City New England <b>New Orleans</b> NY Jets Philadelphia Seattle Tennessee	<b>By Qu</b> <u>TDs</u> 22 18 17 11	uarter <u>Quarter</u> 1 <sup>st</sup> 4 <sup>th</sup> 2 <sup>nd</sup> 3 <sup>rd</sup>		,		

CONNER IN PRO BOWL FORM IN 2021	AZ ACQUIRED DEEP THREAT IN HOLLYWOOD		
Signed to a one-year contract as a free agent, RB James Conner had perhaps the best season of his NFL career en route to his second career Pro Bowl selection in 2021.In his first season with the Cardinals, Con- ner totaled 1,127 scrimmage yards (752 rushing, 375 receiving) and 18 TDs (15 rushi ing; 3 receiving).Conner in 2021 • 1,127 scrimmage yards was a team-high • 752 rushing yards was a team-high • 18 total TDs were a team & career-high • 15 rushing TDs were a team & career-high • season total in franchise history.Franchise Record - Touchdowns (Season)	On the first day of the 2022 NFL Draft, the Cardinals sent their first-round pick (#23 overall) to the Baltimore Ravens in exchange for WR Marquise "Hollywood" Brown and the Ravens '22 third-round pick (#100 overall). Baltimore's first round pick (25 <sup>th</sup> overall) in the 2019 NFL Draft, <u>Brown has 238</u> receptions for 2,846 yards and 24 TDs in 52 games (47 starts) in his career. The 25- year old set career highs with 91 recep- tions for 1,008 yards last season while starting all 16 games in which he played. Has also played in three postseason games and totaled 18 receptions for 322 yards. Since he entered the league in 2019, only on player in the NFL has more TD receptions of 20-4 yards than Brown (13). Only three have more TD catches		
RnkPlayer (Year)TDsRush/Rec1David Johnson (2016)2016/42James Conner (2021)1815/33John David Crow (1962)1714/34tSonny Randle (1960)150/154tMal Kutner (1948)151/14His 18 TDs also ranked third in the NFL in 2021.2021 NFL Leaders – Scrimmage TDsRnk Player (Team)TDsThe B Jonathan Taylor (Ind)20R B James Conner (AZ)184t RB Joe Mixon (Cin)16Conner's 15 rushing TDs in 2021 marked the second-highest single-seasontotal in franchise history.Franchise Record – Rushing TDs (Season)RnkPlayer (Year)TDs1David Johnson (2016)162James Conner (2021)153John David Crow (1962)144Ernie Nevers (1929)125tKyler Murray (2020)115tKnk Player (Team)TD1David Johnson (Cind)15MacArthur Lane (1970)11His 15 rushing TDs also tied for second in the NFL in 2021.2021 NFL Leaders – Rushing TDsTD1Jonathan Taylor (Ind)182t2tJames Conner (AZ)152tJamien Ha	and 40+ yards than Brown (7).NFL Leaders TD Catches of 20+ Yds (2019-22) Rnk 1 Tyreek Hill (Mia)TDs TD TD Tyreek Hill (Mia)TDs TD TD TT2tMike Evans (TB)13 21Tyreek Hill (Mia)13 22 212tMike Evans (TB)13 2121 21 21A.J. Brown (Phi)8 22 21 212tMike Evans (TB)13 21 2121 21 21 21A.J. Brown (Phi)8 22 21 21 2121 21 21 21 21A.J. Brown (Phi)8 22 21 21 21 21 21 217 21 21 21 21 21 21 217 21 21 21 		
5       Austin Ekeler (LAC)       12 <b>19 TDS IN FIRST 16 GAMES WITH CARDINALS</b> In the Cardinals 2022 opener vs. the Chiefs, Conner scored Arizona's first TD of the season on a two-yard run. It gave him 19 total TDs in his first 16 regular season games with the Cardinals. In NFL history, only four players - all Hall of Famers - had more TDs in their first 16 games with a team.         NFL Record – Total TDs in 1st 16 Games w/ a Team         Rnk Player (Team)       TDs         1       RB Gale Sayers (Chi)         2       1965-66	yards and 10 TDs. That season, Brown led the nation in receptions of 40+ yards (11), 50+ yards (7) and 60+ yards (4) and Murray won the Heisman Trophy. They were both selected in the first round of the 2019 NFL Draft - Murray #1 overall to Arizona and Brown #25 overall to Baltimore. Even though they were not playing together, the two continued to work out together in the offseason. "In college you go through more with your quarterback than in the NFL," Brown said of the tight bond. "Me and Kyler, we got in together, we were on the 'B' squad against the starting defense (at Oklahoma) to all the way to both of us playing."		
2 WR Randy Moss (NE) 23 2007 3t RB Jim Brown (Cle) 20 1957-58 3t RB Eric Dickerson (LAR) 20 1983-84 5t RB James Conner (AZ) 19 2021-22 5t HB Bill Paschal (NYG) 19 1943-44 Conner's 19 TDs are six more than any other player in Cards history in their first 16 games with the team. Franchise Record – Total TDs in 1 <sup>st</sup> 16 Games w/ Team Rnk Player (Years) TDs 1 RB James Conner (2021-22) 19 2 RB David Johnson (2015) 13 3 HB Ernie Nevers (1929-30) 13 4 RB Donny Anderson (1972-73) 12 5 RB Kenyan Drake (2019-20) 12 5t WR Bob Shaw (1950) 12 Conner had <u>16 rushing TDs</u> in his first 16 regular season games with the Cardinals. In NFL history, only four players had more in their first 16 games with a team. NFL Record – Rushing TDs in 1 <sup>st</sup> 16 Games w/ a Team Rnk Player (Team) TDs Years 1t RB Jim Brown (Cle) 18 1957-58 1t RB Jim Brown (Cle) 17 1943-44 3t HB Bill Paschal (NYG) 17 1943-44 3t RB James Conner (AZ) 16 2002	MOORE BACK IN THE LINEUP         Despite playing just 14 games in a limited role as a rookie last season, WR Ron- dale Moore totaled 973 all-purpose yards: 435 receiv- ing; 76 rushing; 171 punt return; 291 kickoff return. That tied for eighth among NFL rookies in 2021.         NFL Rookie Leaders – All-Purpose Yards (2021) Rnk Plaver (Team)         1       RB Najee Harris (Pit)       1,667         2       WR Ja'Marr Chase (Cin)       1,476         3       RB Najee Harris (Pit)       1,667         4       WR Jaylen Waddle (Mia)       1,211         5       RB Khalil Herbert (Chi)       1,179         6       RB Eli Mitchell (SF)       1,002         7       TE Kyle Pitts (Ati)       1,026         8t       WR Amon-Ra St. Brown (Det)       973         Despite his success last season - including a franchise single-game rookie record 11 catches at Seattle in Week 11 and scoring the Cardinals longest TD of the year in Week 2 vs. Minnesota (77-yard TD catch) - much is being expected of the second-year pro in 2022.         After missing the first three games this season due to injury, Moore has 16 receptions for 128 yards in three games played in 2022. That total includes 13 receptions for 117 yards in the last two games against the Eagles (7 catches for 68 yards) and Seahawks (6 catches for 49 yards).		

## J.J. WATT - AT A GLANCE

• After spending his first 10 seasons with the Texans - who selected Watt in the first round (11<sup>th</sup> overall) in the 2011 NFL Draft - signed a two-year contract with the Cardinals on 3/2/21 as a free agent.

 $\bullet$  A five-time 1st-team All-Pro and five-time Pro Bowl selection, was also named the 2017 Walter Payton NFL Man of the Year.

• Has been named NFL Defensive Player of the Year three times (2012, '14-15), tied with Rams DT Aaron Donald and Giants LB Lawrence Taylor for the most in NFL history.

• In 140 career games, has totaled 104.5 sacks, 26 forced fumbles, 16 fumble recoveries, 296 QB hits, 181 tackles for loss, 556 tackles (425 solo), two INTs. Also has 6.0 sacks, 10 tackles for loss, 6 passes defensed and an INT in eight playoff contests.

• Has scored seven career TDs (6 regular season, 1 postseason): 3 career receiving TDs, 3 INT return TDs and a fumble return TD.

## NFL LEADER

• His 181 tackles for loss, 296 QB hits, 48 games with multiple tackles for loss and 26 games with 2.0+ sacks lead the NFL since he entered the league in 2011.

• Has 104.5 career sacks. Since entering the NFL in 2011, only Von Miller (121.5), Cameron Jordan (110.5) and Chandler Jones (107.5) have more.

• Led the NFL in sacks with 20.5 in 2012 and 17.5 in 2015 and finished second in the league with 20.5 in 2014 and 16.0 in 2018.

• Has 66 passes defensed in his career. Among active NFL defensive linemen, only Kansas City's Carlos Dunlap (70) has more.

• Played 1,016 total snaps in 2020, which led all NFL defensive linemen. Has played 1,000+ snaps in a season six times.

## **NFL HISTORY**

• Only player in NFL history to have multiple seasons of 20.0 or more sacks (2012, '14) and joins Hall of Famer Reggie White as the only players in NFL history to post three or more seasons with at least 17.5 sacks (2012, '14-15).

• Ranks fifth in NFL history (min. 75 games played) in sacks per game (.746), trailing only brother T.J. Watt (.936), Reggie White (.853), De-Marcus Ware (.778) and Aaron Donald (.767).

• Became just the fourth player in NFL history to record at least 100.0 career sacks in his first 120 games (Reggie White, Bruce Smith, De-Marcus Ware).

• In the 17 years (2006-22) Pro Football Reference has tracked QB hits, owns the NFL's four highest single-season totals: 51 in 2014, 50 in 2015, 46 in 2013 and 43 in 2012.

• His six AFC Defensive Player of the Month awards are tied for the most by any defensive player in NFL history (Bruce Smith) while his seven AFC Defensive Player of the Week awards rank second (Aaron Donald-8) for the most among any active players in the league.

## **OFF THE FIELD**

• Wife, Kealia, plays for the Chicago Red Stars of the NWSL and his brothers, Derek (FB) and T.J. (LB), play for the Pittsburgh Steelers.

• In response to the devastation in Houston as the result of Hurricane Harvey in 2017, organized what would become the largest crowd-sourced fundraiser in history. Originally set a goal of \$200,000 but within 19 days, more than 200,000 individuals collectively donated \$37 million to the cause. Contributions continued, and the final tally reached \$41.6 million.

## INSIDE WATT'S SACK TOTALS

In Week 2 at Las Vegas, Watt took down Raiders QB Derek Carr in the first quarter. Carr became the 42<sup>nd</sup> different QB Watt has sacked in his career.

In Week 3, Watt took down QB Matthew Stafford for his first career sack against the Rams.

#### In Week 5 vs. Philadelphia, Eagles QB Jalen Hurts became the 43<sup>rd</sup> different QB Watt has sacked in his career. Sacks By Quarterback (43)

Sacks By Quarterback (43)			
Sacks	Quarterback		
11.0	Andrew Luck		
10.5	Blake Bortles		
6.5	Zach Mettenberger		
5.0	Jake Locker		
4.5	Alex Smith		
4.0	Ryan Fitzpatrick		
4.0	Eli Manning		
4.0	Matthew Stafford		
3.5	Blaine Gabbert		
3.5	Ryan Tannehill		
3.0	Drew Brees		
3.0	Matt Hasselbeck		
3.0	Philip Rivers		
2.5	Peyton Manning		
2.5	Mark Sanchez		
2.0	Sam Darnold		
2.0	Joe Flacco		
2.0	Chad Henne		
2.0	Lamar Jackson		
2.0	Matt McGloin		
2.0	Aaron Rodgers		
2.0	Matt Ryan		
1.5	Marcus Mariota		
1.0	Josh Allen		
1.0	Kyle Allen		
1.0	Derek Carr		
1.0	Andy Dalton		
1.0	Robert Griffin III		
1.0	Brian Hoyer		
1.0	Case Keenum		
1.0	Jake Luton		
1.0	Baker Mayfield		
1.0	Colt McCoy		
1.0	Cam Newton		
1.0	Dan Orlovsky		
1.0	Brock Osweiler		
1.0	Carson Palmer		
1.0	Christian Ponder		
1.0	Dak Prescott		
1.0	Ben Roethlisberger		
0.5	Jalen Hurts		
0.5	Josh Freeman		
0.5	Russell Wilson		



## WATT AND 104.5 AND COUNTING

Watt has 104.5 sacks in his career. Only three active players have more.

Active NFL Leaders – Career Sacks				
Rnk	Player (1st Year)	Sacks		
1	Von Miller (2011)	121.5		
2	Cameron Jordan (2011)	110.5		
3	Chandler Jones (2012)	107.5		
2 3 4	J.J. Watt (2011)	104.5		
5	Justin Houston (2011)	104.0		

Watt recorded career sack #104 in the Cardinals game vs. the Rams in Week 3 - while playing in his 137th career game. He became just the 10<sup>th</sup> player in NFL history with at least 104.0 sacks in his first 137 career games.

NFL History - Sacks Thru 1<sup>st</sup> 137 Career Games

Rnk	Player	Sacks	Seasons
1	Reggie White+	137.0	1985-93
2	DeMarcus Ware	116.0	2005-13
3	Bruce Smith+	116.0	1985-94
4	Jared Allen	114.0	2004-12
5	Von Miller	109.0	2011-21
6	Lawrence Taylor+	108.5	1982-90
7t	Chandler Jones	106.5	2012-21
7t	Leslie O'Neal	106.5	1986-96
7t	Derrick Thomas+	106.5	1989-97
10	J.J. Watt	104.0	2011-22
+Hall	of Fame Inductee		



A SCORING THREAT ON DEFENSE	PRESSURE GOES FAR BEYOND SACKS
One of the NFL's top pass rushers, Watt has also proved to be a scoring threat, both on offense and defense. Includ- ing postseason, Watt has scored seven TDs in his career (6 regular season, 1 postseason).He has three career receiving TDs, three INT return TDs and a fumble return TD.Image: Colspan="2">Image: Colspan="2">Colspan="2">Image: Colspan="2">Image: Colspan="2">Image: Colspan="2" Total colspan="2" To	In addition to his 104.5 career sacks, Watt also has 296 QB hits since entering the league in 2011. That is far and away the highest total in the NFL during that span ac- cording to ProFootballReference.com.         NFL Leaders - QB Hits (2011-22)         Rnk Player (Team)       QBH         1 J.J. Watt (AZ)       296         2 Carlos Dunlap (KC)       242         3 Von Miller (Buf)       241         4 Aaron Donald (LAR)       232         5 Cameron Jordan (NO)       212         In the 17 years (2006-22) the site has tracked         QB hits, Watt owns the NFL's four highest single-season totals.         NFL Single-Season Leaders - QB Hits (2006-20)         Rnk Player (CBH)       2014         2 J.J. Watt       50         3 J.J. Watt       50         2 J.J. Watt       50         3 J.J. Watt       43         4 J.J. Watt       43         2015       3         3 J.J. Watt       43         2012       51         4 Aaron Donald       41         2014       2015         3 J.J. Watt       43         2012       51
MAKING PLAYS ON THE BALL	5t     T.J. Watt     41     2020       Watt has 181 tackles for loss in his career, leading all active NFL defenders.
Throughout his career, Watt has shown a remarkable ability to both force and recover fumbles. Since his rookie season in 2011, he has 26 forced fumbles and 16 fumble recoveries in the regular season.         In the past 12 seasons (2011-22), Watt's 16 fumble recoveries rank second among active players while only two active defenders have more forced fumbles.         Active NFL Leaders – Fumble Recoveries         Rnk       Player (Team)       FR         1       Lavonte David (TB)       17         2       J.J. Watt (AZ)       16         3       Justin Houston (Bal)       14         4       Fletcher Cox (Phi)       13         5       Calais Campbell (Bal)       12         Active NFL Leaders – Forced Fumbles       FF         1       Chandler Jones (LV)       33         2       Robert Quinn (Chi)       31         3t       J.J. Watt (AZ)       26         3t       Yon Miller (Buf)       26         XNOCKING IT DOWN AT THE LINE       Watt also has 66 passes defensed in his career. Among active NFL defensive linemen, only Kansas City's Carlos Dunlap (70) has more.         Active NFL Leaders - Passes Defensed (D-Linemen)       FF         1       Carlos Dunlap (KC)       70         2       J.J. Watt (AZ)       66	Active NFL Leaders - Tackles for Loss         Rnk       Player (Team)       TFL         1       J.J. Watt (AZ)       181         2       Calais Campbell (Bal)       163         3       Von Miller (Buf)       162         4       Aaron Donald (LAR)       156         5       Cameron Jordan (NO)       142         In the last 12 seasons (2011-22), a player has recorded at least 28 tackles for loss in a season five times. Watt accounts for three of those five seasons.         NFL Players w/ 28+ Tackles For Loss in a Season (2011-22)       Rnk         Rnk       Player (Year)       TFL         1       J.J. Watt (2012)       39         2t       J.J. Watt (2014)       29         2t       J.J. Watt (2015)       29         2t       J.J. Watt (2012)       28         A CONSTANT SOURCE OF PRESSURE         Both by the season, and by the game, Watt's sacks have come in bunches. He is the only active player in the NFL with at least three seasons of 17.0+ sacks.         Active NFL Leaders – Seasons w/ 17+ Sacks       TH.         1       J.J. Watt (AZ)       3         2       2017 (17.0), 2019 (19.0)       2         2t       Chandler Jones (LV)       2         2       3
3t       Cameron Jordan (NO)       56         3t       Calais Campbell (Bal)       56         5       Cameron Heyward (Pit)       44         A WATT OF ACCOMPLISHMENTS         In his first 11 NFL seasons, Watt accumulated 547 tackles, 102.0 sacks, 26 forced fumbles, 16 fumble recoveries, 292 QB hits, 177 tackles for loss, 63 passes defensed	4t       T.J. Watt (Pit)       1       2021 (22.5)         4t       Shaquil Barrett (TB)       1       2019 (19.5)         4t       Aaron Donald (LAR)       1       2018 (20.5)         4t       Justin Houston (Bal)       1       2014 (22.0)         4t       Von Miller (Buf)       1       2012 (18.5)         4t       Aldon Smith (FA)       1       2012 (19.5)         Watt has 31 career multi-sack (1.5+) performances, the most among all active NFL defenders.       Active NFL Leaders – Games w/ Multiple Sacks (1.5+)
and two INTs during the regular season. His list of accomplishments is long. Those accolades include being one of just three players in league history to be named AP NFL Defensive Player of the Year at least three times. There have been eight players in league history that have earned multiple DPOY Awards. Six are en- shrined in the Pro Football Hall of Fame. The other two are Watt and Rams DT Aaron Donald. Players w/ Multiple AP NFL DPOY Awards Player DPOY Years J.J. Watt 3 2012, 2014-15 Aaron Donald 3 2017-18, 2020 Lawrence Taylor+ 3 1981-82, 1986 Reggie White+ 2 1987, 1998 Ray Lewis+ 2 2000, 2003 Joe Greene+ 2 1972, 1974 Mike Singletary+ 2 1985, 1988 Bruce Smith+ 2 1990, 1996	RnkPlayer (Current Team)Gaines1J.J. Watt (A2)312Von Miller (Buf)283Chandler Jones (LV)264tJustin Houston (Bal)254tJason Pierre-Paul (Bal)254tCameron Jordan (NO)25Watt has had at least 2.0 sacks in a game 26times in his career. That total also leads all activeNFL defenders.Active NFL Leaders - Games w/2.0+ Sacks1J.J. Watt (A2)262tChandler Jones (LV)222tCameron Jordan (NO)222tVon Miller (Buf)222tVon Miller (Buf)225Jason Pierre-Paul (Bal)216Justin Houston (Bal)20
Hall of Fame Inductee WATT'S CAREER SNAPSHOT NFL Defensive Player of the Year (3x): 2012, 2014, 2015 Walter Payton NFL Man of the Year: 2017 Pro Bowl (5x): 2012, 2013, 2014, 2015, 2018 1 <sup>st</sup> -Team All-Pro (5x): 2012, 2013, 2014, 2015, 2018 NFL Sack Leader (2x): 2012 (20.5), 2015 (17.5) AFC Defensive Player of the Month: 6 times AFC Defensive Player of the Week: 7 times 20	Watt has six career games with 3.0+ sacks. Among active players, only Justin Houston (8) has more games with 3.0+ sacks than Watt (6).         Active NFL Leaders – Games w/3.0+ Sacks         Rnk       Player (Current Team)         1       Justin Houston (Bal)         2t       J.J. Watt (AZ)         6         2t       Aaron Donald (LAR)         6         2t       T.J. Watt (Pit)

## THE NFL STANDARD AT SAFETY

"The auv is a human eraser. He makes a ton of tackles, he brings energy, he brings juice, he's physical. He's our leader and our heart and soul on defense." – GM Steve Keim

<u>S Budda Baker had another outstanding year in</u> 2021 on his way to his fourth career Pro Bowl se-lection. The All-Pro totaled 98 tackles, 2.0 sacks, six tackles for loss, a career-high three INTs, three QB hits, seven passes defensed and a forced fum-ble in the regular economic ble in the regular season.

SETTING THE STANDARD AT DEFENSIVE BACK Over the last four seasons (2019-22), Baker leads all NFL DBs in total (408) and solo (284) tackles and leads by a wide margin.

NFL Leaders - Total Tackles by a DB (2019-22) <u>GP</u>

- Rnk
   Player (Team)

   1
   S Budda Baker (AZ)
   Tackles Solo 408 284 S Logan Ryan (TB) 331 222 2 S Jordan Poyer (Buf) 3t 329 229
- S Vonn Bell (Cin) 219 3t 328 S Harrison Smith (Min) 322 229 5

INTERCEPTIONS COMING AT A QUICKER PACE NOW

Baker finished the 2021 regular season with a career-high three INTs. Prior to 2021, his career high for INTs in a season was 2 in 2020.

54

51

52

51

51

After going without an INT in his first 50 career games, Baker has five in his last 34 games played.

Of Baker's five career INTs, three have come against division opponents (2 vs. San Francisco and 1 vs. Seattle).

## **THOMPSON'S BIG ASCENT IN 2021**

S Jalen Thompson - selected in the fifth round of the 2019 NFL Supplemental Draft out of Washington State - had a Pro Bowl caliber season in 2021. He established career highs in tackles (120), solo tackles (78), INTs (3), passes defensed (7) and tackles for loss (3).

He was one of just five players - and three defensive backs - in the NFL with 100+ tackles, 3+ INTs and 5+ passes defensed during the regular season.



## ARIZONA'S OWN INTERCEPTION LEADER

CB Byron Murphy Jr. - a native of Scottsdale and a product of Saguaro High School - was one of the Cardinals top defenders in 2021.

In 16 regular season games, he totaled 64 tack-les, 4 INTs (one returned for a TD), 12 passes defensed, a forced fumble and a fumble recovery.

Murphy's 4 INTs and 12 passes defensed both set ca-reer-highs. He had one INT and 18 passes defensed in his first two NFL seasons combined (31 games).

Murphy was one of just 11 players in the NFL with 12+ passes defensed and 4+ INTs in 2021.

NFL Players with 4+ INTs and 12+ PD (2021)Player (Team)PDINTJ.C. Jackson (NE)238

	20	0
Trevon Diggs (Dal)	21	11
James Bradberry (NYG)	17	4
Xavien Howard (Mia)	16	5
Jalen Ramsey (LÀR)	16	4
Pat Surtain II (Den)	14	4
Kevin Byard (Ten)	13	5
Rasul Douglas (GB)	13	5
Kenny Moore (Ind)	13	4
Byron Murphy Jr. (AZ)	12	4
Justin Simmons (Den)	12	5



## **GOLDEN GETS A SACK IN SEATTLE**

LB Markus Golden recorded his first sack of the season when he took down Seahawks QB Geno Smith last week in Seattle.

Golden now has 45.5 sacks for his career, including 34.0 as a member of the Cardinals. He sits alone in 12<sup>th</sup> place on the franchise all-time sacks list, needing just 4.0 more to break into the top-10

<u>Golden has 10.0 in his last 17 games played during the regular season. He also has</u> <u>9.0 sacks in his last 11 road games.</u>

Franchise History – Sacks (Career)				
<u>Rnk</u>	Player (Years)	Sacks	100 A	
1	Chandler Jones (2016-21)	71.5		
2	Freddie Joe Nunn (1985-93)	66.5		
3	Calais Campbell (2008-16)	56.5		
4	Simeon Rice (1996-2000)	51.5	5	
5	Curtis Greer (1982-88)	50.5		
6	Ken Harvey (1988-93)	47.5		
7	Eric Swann (1991-99)	45.5		
8	Darnell Dockett (2004-13)	40.5		
9	Bertrand Berry (2004-09)	40.0		
10	Al Baker (1983-86)	37.5	100	
11	David Galloway (1982-89)	36.0	No.	
12	Markus Golden (2015-18: 20-22)	34.0	desire in the	



## **GARDECK'S PRODUCTIVE START IN 2022**

LB Dennis Gardeck is another defender making his presence felt this season.

The former rookie free agent has collected 12 tackles, a sack, an INT, three QB hits, a tackle for loss, a pass defensed and a forced fumble through six games. In addition to his work on defense, Gardeck also leads the team with six tackles on special teams.

## In Week 4 at Carolina, Gardeck recorded his first career INT and also posted his eighth career sack. He is one of just eight players in the NFL this season to have a sack and INT in the same aame.

Players w/ Sack and Interception in a Game (2022) <u>Player (Team)</u> LB Dennis Gardeck (AZ Opponent 10/2 @ Car Sack DL Jonathan Allen (Was) 10/13 @ Chi 1.0 9/25 @ Chi 9/18 vs. Atl S Jalen Pitre (Hou) 1.0 CB Decobie Durant (LAR) 1.0 DE Jerry Hughes (Hou) DE Travon Walker (Jax) 2.0 1.0 LB T.J. Watt (Pit)





## GARDECK AMONG UNDRAFTED SACK LEADERS

Gardeck recorded his eighth career sack in the Cardinals Week 4 win at Carolina. Among players who entered the NFL undrafted, Gardeck's 8.0 sacks are the second-most in Cardinals history.

### Franchise History – Career Sacks by Undrafted Player

<u>Rnk</u>	Player (Years)	<u>Sacks</u>
1	LB Ronald McKinnon (1996-04)	12.0
2	LB Dennis Gardeck (2018-22)	8.0
3	LB Paris Lenon (2010-12)	7.0
4	DE Fred Wakefield (2001-06)	6.5
5	DE Olsen Pierre (2017-18)	5.5

DE Boogie Basham (Buf)

## **SIMMONS' BREAKOUT SEASON IN 2021**

Following a standout season in 2021, third-year LB Isaiah Simmons - the Cardinals first round (8<sup>th</sup> overall) pick in the 2020 NFL Draft - is expected to make another big leap this season.

## A rare athlete for his position, Simmons is one of the fastest players on the team - having run a 4.39 40yard dash at the 2020 NFL Combine.

He will continue to be used all over the field in 2022. seeing action at LB, nickel and safety according to defensive coordinator Vance Joseph.

"He's a big man who can tackle, run and chase, he can blitz, he could play that edge," Jospeh said at the start of training camp. "But also he's covered guys in the slot like CeeDee Lamb and those guys and he likes it. That's different from most linebackers."

In 2021 Simmons proved to be the versatile defensive weapon the Cardinals hoped he would be. <u>He finished the regular season</u> with 103 tackles, 7 passes defensed, an INT, 4 forced fumbles, 4 tackles for loss, 4 QB hits and 1.5 sacks.

Simmons become the first Cardinals defender since Tim McDonald in 1988 to have 100+ tackles and 4+ forced fumbles in a season.

He also joined Colts All-Pro LB Darius Leonard as the only players in the NFL last season with 100+ tackles, 4+ forced fumbles and 7+ passes defensed.

PRATER KICKS PAST 1,600 POINTS	LEE STILL KICKING (WELL) IN SEASON #19
After connecting on all four of his FG attempts in Week 3 vs. the Rams, K Matt Prater became just the 24th player in NFL history - and one of just three active players - with at least 1,600 career points.Active NFL Leaders - Career PointsActive NFL Leaders - Career PointsIn Robbie Gould (SF)1. Robbie Gould (SF)2. Mason Crosby (GB)1. Robbie Gould (SF)2. Mason Crosby (GB)3. Matt Prater (A2)1. A10During his first season with the Cardinals, Prater accumulated 137 points (30 FG, 47 PAT) in 2021. That tied for the second-highest single-season total in franchise history.Franchise Record - Points (Season)Rnk Player (Year)Points (Type)1. Neil Rackers (2005)140 (40 FG, 20 PAT)2t. Chandler Catanzaro (2015)137 (30 FG, 47 PAT)2t. Chandler Catanzaro (2015)127 (31 FG, 34 PAT)4t. Jay Feely (2013)127 (30 FG, 37 PAT)The 2021 season marked Prater's 11th with 100+ points in his career. It was	K Andy Lee is in his sixth season with the Cardinals - and his 19 <sup>th</sup> season in the NFL - in 2022. Among all active players, only Tampa Bay QB Tom Brady (23'd' NFL season in 2022) has played more seasons than Lee.         Active Players with Most Seasons Played (2022 Included)         Rnk       Player (Team)       Seasons       1 <sup>st</sup> Year         1       QB Tom Brady (TB)       23       2000         2t       P Andy Lee (AZ)       19       2004         2t       OL Jason Peters (Dal)       19       2004         2t       QB Aaron Rodgers (GB)       18       2005         4t       K Robbie Gould (SF)       18       2005         On August 11, Lee turned 40 years old. He joins Brady (45) and Jason Peters (40) as the only active NFL players currently playing in their 40s.         Lee finished in the top-10 in punting average in 15 of his first 18 NFL seasons.         That includes ranking 7 <sup>th</sup> (2017), 1 <sup>st</sup> (2018), 2 <sup>nd</sup> (2019) and 3 <sup>rd</sup> (2021) during his five seasons with the Cardinals.         Lee's 46.6-yard career punting average is tied for the ninth-best total in NFL history.         NFL History – Career Punting Average (Career)       Avg.         1       Shane Lechler (2000-17)       47.5         2       Nichael Dirkson (2018).**       47.5
also his seventh consecutive season (2015-21) scoring 100+ points. ONE OF THE BEST EVER FROM LONG DISTANCE Prater tied his career high and established a Car- dinals single-season record with seven made FGs of 50+ yards in 2021. Franchise Record – FGs of 50+ Yards (Season) Rnk Player (Year) 50+ 1 Matt Prater (2021) 7 2 Neil Rackers (2005) 6 3 Neil Rackers (2004) 5 4t Phil Dawson (2017) 4 4t Greg Davis (1993) 4 Now in his 17 <sup>th</sup> season, Prater is the NFL's all- time leader with 66 career FGs of 50+ yards. NFL History - Field Goals Made of 50+ Yards Rnk Player Made Att. Pct.	2t       Cameron Johnston (2018-)*       47.1         3t       Tress Way (2014-)*       47.1         3t       Tress Way (2014-)*       46.8         6t       Marquette King (2013-18)       46.7         6t       Brandon Fields (2007-15)       46.7         6t       Logan Cooke (2018-)*       46.6         9t       Andy Lee (2004-)*       46.6         9t       Thomas Morstead (2009-)*       46.6         *Active Player       Iside the 20-yard line rank fourth in NFL history.         NFL History – Punts Inside the 20 (Career)       Rnk         Rnk       Player (Seasons)       In20         1       Jeff Feagles (1988-2009)       554         2       Dustin Colquitt (2005-21)       483         3       Shane Lechler (2000-17)       462         5       Sam Koch (2006-21)       453         *Active Player       453
1Matt Prater668974.22Sebastian Janikowski5810555.23Jason Hanson529355.94Justin Tucker527173.25Adam Vinatieri457262.5Prater has made 66-of-89 FG attempts from 50+ yards in his career. His 74.2%success rate is the second-best in NFL history.NFL History - Field Goal Percentage From 50+ YardsRnkPlayerPct.MadeAtt.1Stephen Gostkowski74.4322Matt Prater74.266893Justin Tucker73.252714Harrison Butker72.42129	Lee's success has not diminished with age. He has been one of the NFL's top punters since joining the Cardinals in 2017. During that time (2017-22) Lee's 47.5-yard punting average is tied for the best in the NFL.NFL Leaders – Punting Average (2017-22)Rnk Player (Team)Punts Avg.1t Andy Lee (AZ)3 Tress Way (Was)4094 Brett Kern (FA)31147.255 Cameron Johnston (Hou)31747.1
PRATER (REALLY) GOOD FROM 60+         In Week 2 vs. Minnesota last season - in just his second game with the Cardinals - Prater set a franchise record with a 62-yard FG.         Franchise Record - Longest Field Goal         Rnk       Player       Dist       Opponent         1       Matt Prater       62       9/19/21 vs. Minnesota         2       Jay Feely       61       10/14/12 vs. Buffalo         3       Chandler Catanzaro       60       9/25/16 at Buffalo         4t       Zane Gonzalez       57       9/13/20 at San Francisco         4t       Phil Dawson       57       11/26/17 vs. Jacksonville         There have been just 14 made FGs of at least 62 yards. Prater - who owns the proceed langest FG in NET bittop: (64 words) have use of these Us jains Prett Mathematical sectors and the jains Prett Mathematical sectors and present sectors and present Mathematical sectors and present Mathematical sectors and present Mathematical sectors and present sectors	Lee's five full seasons in Arizona have resulted in the four highest single-season punting aver- ages in franchise history. His 49.0-yard punt- ing average in 2021 broke his own franchise record set in 2018 - when he led the NFL with a 48.6-yard average.         Franchise Record – Punting Average (Season) Rnk Player (Season) Avg. 1 Andy Lee (2011) 49.0 2 Andy Lee (2012) 49.0 2 Andy Lee (2013) 48.6 3 Andy Lee (2019) 47.8 4 Andy Lee (2017) 47.3 5 Ben Graham (2009) 47.0 It also marked the third-best average in the NFL last season.
Second-Jongest Point Vict Instant Indexher (3) as the only kickers in league history with multiple FGs of 62 yards or longer.NFL History - Longest Made Field GoalRnkPlayer (Team)DistOpponent1Justin Tucker (Bal)669/26/21 at Detroit2Matt Prater (Den)6412/8/13 vs. Tennessee3tBrett Maher (Dal)6310/20/19 vs. Philadelphia3tGraham Gano (Car)6310/7/18 vs. NY Giants3tDavid Akers (SF)639/12/11 at Denver3tJason Elam (Den)6310/25/98 vs. Jacksonville3tTom Dempsey (NO)6311/8/70 vs. Detroit9tHarrison Butker (KC)6210/16/22 vs. Buffalo9tHarrison Butker (KC)6210/13/19 at NY. Jets9tBrett Maher (Dal)6212/29/18 vs. Philadelphia9tStephen Gostkowski (NE)6211/19/17 at Oakland9tMatt Bryant (TB)6210/22/06 vs. Philadelphia9tMatt Bryant (TB)6210/22/06 vs. Philadelphia	NFL Leaders - Punting Avg. (2021)           Rnk         Player (Team)         Gross           1         A.J. Cole (LV)         50.0           2         Jack Fox (Det)         49.2           3         Andy Lee (AZ)         49.0           4t         Bryan Anger (Dal)         48.4           4t         Tress Way (Was)         48.4           Alook at where Lee's punting averages have ranked in the NFL during his five full seasons with Arizona:         Lee NFL Rank for Punting Average (2017-21)           Year         Avg.         NFL Rank           2021         49.0         3rd           2020         44.8         22 <sup>nd</sup> 2019         47.8         2 <sup>nd</sup> 2018         48.6         1 <sup>st</sup> 2017         47.3         7 <sup>th</sup>

# **CARDINALS PLAYER NOTES (OFFENSE)**

## **QUARTERBACKS**

**Colt McCoy** – Has thrown for 7,195 yards and 33 TDs while completing 674-of-1,088 passes (61.9%) in 52 games (33 starts) for Cleveland (2010-12), San Francisco (2013), Washington (2014-19), Giants (2020) and Arizona (2021)

**Trace McSorley** – Baltimore's 2019 sixth-round pick (197th overall) out of Penn State, has appeared in four NFL games.

**Kyler Murray** – Won the 2018 Heisman Trophy, was selected 9th overall in the 2018 MLB Draft, 1st overall in the 2019 NFL Draft, earned 2019 AP NFL Offensive Rookie of the Year honors and selected to consecutive Pro Bowls in 2020-21.

## **RUNNING BACKS**

**Eno Benjamin** – Has appeared in 15 games for Arizona after being selected by the Cardinals in the seventh round (222nd overall) of the 2020 NFL Draft out of Arizona State where he totaled 2,867 rushing yards and 27 TDs in 35 games (25 starts).

**James Conner** – Two-time Pro Bowler who signed with Arizona in 2021 after four seasons (2017-20) with Pittsburgh, where he played 50 games (33 starts). Was tied for second in the NFL in rushing TDs (15) and ranked third in total TDs (18) in his first season with the Cardinals.

**Keaontay Ingram** – Cardinals sixth-round pick (201st overall) in the 2022 NFL Draft out of USC. Rushed for 2,722 yards and 16 TDs on 495 carries in 42 games at Texas and USC.

**Darrel Williams** – Played in 51 games in four seasons (2018-21) with Kansas City as an undrafted free agent out of LSU, rushing for 912 yards and 10 TDs on 237 carries and adding 83 receptions for 762 yards and four TDs. Member of Chiefs team that won Super Bowl LIV. Signed with Arizona in the offseason.

## TIGHT ENDS

**Stephen Anderson** – Entered the NFL as an undrafted free agent with the Texans and was signed by Arizona this summer after spending the last three seasons with the Chargers.

**Zach Ertz** – Ten-year NFL veteran, three-time Pro Bowler (2017-19) and first-team All-Pro (2018). Became 2nd-youngest TE to surpass 7,000 career receiving yards on October 2. Was acquired by the Cardinals in a Week 6 trade last season.

**Trey McBride** – Cardinals 2nd round pick (55th overall) in the 2022 NFL draft out of Colorado State. Winner of the 2021 John Mackey Award as nation's top tight end and named the Mountain West 2021-22 Male Athlete of the Year.

## WIDE RECEIVERS

**Robbie Anderson** – Originally an undrafted rookie free agent, has layed in 101 games (84 starts) with the Panthers (2020-22) and Jets (2016-19) and has 368 receptions for 4,880 yards and 29 TDs in his career.

**Marquise Brown** – Reunites with college teammate Kyler Murray. In their lone season starting together at Oklahoma in 2018, Brown hauled in 75 receptions for 1,318 yards and 10 TDs, leading the nation in 40+(11), 50+(7) and 60+(4) plays. Was acquired by the Cardinals in a trade from Baltimore.

**Greg Dortch** – Originally signed with the Jets as an undrafted rookie free agent in 2019 and has appeared in 13 games (two starts) for the Panthers (2019) and Cardinals (2021-2022).

**A.J. Green** – Seven-time Pro Bowl selection (2011-17) and two-time second-team All-Pro honoree (2012-13). First receiver in NFL history to be named to the Pro Bowl in each of his first seven seasons.

**DeAndre Hopkins** – Five-time Pro Bowler (2015; 2017-20) and four-time All-Pro (2017-20) is 11 receptions away from becoming the second-youngest player in NFL history (Larry Fitzgerald) to reach 800 career receptions.

**Rondale Moore** – Selected by the Cardinals in the secondround (49th overall) of the 2021 NFL Draft out of Purdue. Last season finished sixth among NFL rookies with 973 allpurpose yards.

## OFFENSIVE LINE

**Kelvin Beachum** – Selected by Pittsburgh in the seventh round (248th overall) of the 2012 NFL Draft and has started 136 of 141 games played with the Steelers (2012-15), Jaguars (2016), Jets (2017-19) and Cardinals (2020-22).

**Max Garcia** – Has played 98 games (52 starts) with Denver (2015-18) and Arizona (2019-2022). Was claimed off New York Giants practice squad on Sept. 10.

**Sean Harlow** – Atlanta's fourth round (136th overall) selection of the 2017 NFL Draft and has appeared in 21 games (eight starts) for the Falcons (2019) and Cardinals (2021-2022).

**Will Hernandez** – New York Giants 2018 second round (34th overall) draft choice, started 62 of the 68 games he has appeared in for the Giants and Cardinals. SIgned with Arizona as a free agent in March 2022.

**Rodney Hudson** – A 12-year NFL veteran, three-time Pro Bowler (2016-17,'19) and 2019 second-team All-Pro selection was acquired by the Cardinals in a trade with the Las Vegas Raiders in March of 2021.

**D.J. Humphries** – Cardinals first-round pick (24th overall) in the 2015 NFL Draft out of Florida, has started all 81 NFL games played, including all 71 at LT since 2019.

**Josh Jones** – Arizona's 2020 third-round pick (72nd overall) out of Houston where he started all 45 games he played at LT in four seasons (2016-19) for the Cougars. Has played 34 games (12 starts) for the Cardinals during his first three NFL seasons.

**Billy Price** – Cincinnati's first-round pick (21st overall) in the 2018 NFL Draft out of Ohio State, started 34 of 59 games with the Bengals and Giants during his first four seasons.

**Justin Pugh** – Has started 119-of-120 games played with the Giants (2013-17) and Cardinals (2018-22) since entering the league as a first-round pick (19th overall) in the 2013 NFL Draft. His 116 starts have come at left guard (73), right tackle (38), right guard (7) and left tackle (1).

**Lecitus Smith** – Arizona's second pick in the sixth-round (215th overall) of the 2022 NFL Draft out of Virginia Tech, where he appeared in 45 games at guard and left tackle. Was originally recruited to play tight end.



## SPECIALISTS

**Aaron Brewer** – Entered the league with the Broncos as a rookie free agent and has played 152 regular season and eight playoff games with Denver (2012-15) and Arizona (2016-22).

**Andy Lee** – The four-time All-Pro joined Arizona in 2017 after playing for the 49ers (2004-14), Browns (2015) and Panthers (2016). Ranks third in NFL history in career punting yards (66,327).

**Matt Prater** – Two-time Pro Bowler (2013, '16) and NFL record-holder for FGs of 50+ yards (66). Joined Arizona in 2021 after 14 seasons with the Lions, Broncos and Falcons.

## **DEFENSIVE LINE**

**Zach Allen** – Cardinals third-round pick (65th overall) in the 2019 NFL Draft out of Boston College. Posted a career-year in 2021 with 48 tackles, 4.0 sacks, 14 QB hits and tied for the NFL lead with three fumble recoveries.

**Michael Dogbe** – Selected by Arizona with its second pick in the seventh round (249th overall) of the 2019 NFL Draft out of Temple. Has appeared in 33 games (three starts) in his NFL career.

**Leki Fotu** – Cardinals first pick in the fourth round (114th overall) of the 2020 NFL Draft. Has appeared in 34 games (four starts) for the Cardinals during his first three NFL seasons. Family hails from the island of Tonga.

**Rashard Lawrence** – Arizona's second pick in the fourthround (131st overall) of the 2020 NFL Draft out of LSU, where he was a three-time team captain including for LSU's 2019 National Championshp team.

**Jonathan Ledbetter** – Originally sigend with Miami as an undrafted free agent in 2019, has played in five NFL games with the Dolphins and Cardinals.

**J.J. Watt** – Five-time first-team All-Pro, five-time Pro Bowl selection, three-time NFL Defensive Player of the Year and 2017 Walter Payton NFL Man of the Year. Signed a two-year contract with Arizona in 2021 after 10 years in Houston.

## **LINEBACKERS**

**Zaven Collins** – Selected by the Cardinals in the first round (16th overall) of the 2021 NFL Draft out of Tulsa where he received the Bronko Nagurski Trophy, the Chuck Bednarik Award and the Lombardi Award.

**Victor Dimukeje** – Selected by Arizona with their first pick of the sixth round (210th overall) of the 2021 NFL Draft out of Duke. Earned All-ACC honors as a junior and senior and named a semifinalist for the 2020 Lott IMPACT Trophy.

**Dennis Gardeck** – Named a Pro Bowl alternate on special teams in 2019 and selected as a team captain each of the last three seasons (2020-22). Signed by Arizona as a rookie free agent out of Sioux Falls in 2018 and has played 64 games in five seasons.

**Markus Golden** – Arizona's 2015 second-round pick (58th overall) out of Missouri has appeared in 100 games for the Cardinals (2015-18; 2020-22) and Giants (2019-20). Led the Arizona defense with 11.0 total sacks during the 2021 season.

**Jesse Luketa** – Selected by the Cardinals in the seventh round (256th overall) of the 2022 NFL Draft out of Penn State. A native of Ottawa, Ontario, played four seasons (2018-21) at Penn State and appeared in 46 games.

**Ben Niemann** – Undrafted free agent out of Iowa, signed with Kansas City in 2018 and appeared in 68 games with the Chiefs (2018-21) and Cardinals (2022) and was a member of the Super Bowl LIV championship team.

**Myjai Sanders** – Selected by Arizona with its second pick in the third round (100th overall) of the 2022 NFL Draft out of Cincinnati. Finished 2021 leading the AAC with 62 total QB pressures and was a two-time first-team AAC selection (2020-21).

**Isaiah Simmons** – Named to the 2020 PFWAAll-Rookie team after being selected eighth by the Cardinals out of Clemson. One of two NFL players with 100+ tackles, 4+ forced fumbles and 7+ passes defensed last season.

**Cameron Thomas** – Arizona's first pick in the third-round (87th overall) of the 2022 NFL Draft out of San Diego State. Last season he led the conference with 11.5 sacks, 21 QB hurries and tied the conference record with 20.5 tackles for loss.

**Ezekiel Turner** – Signed with Arizona as an undrafted rookie free agent out of Washington in 2018. Has blocked two punts and has 45 special teams tackles in 52 career games.

**Tanner Vallejo** – Buffalo's 2017 sixth-round (195th overall) pick out of Boise State has played 71 games with Buffalo (2017), Cleveland (2018), Washington (2019) and Arizona (2019-22).

## DEFENSIVE BACKS

**Budda Baker** – Arizona's 2017 second-round pick (36th overall) out of Washington is a four-time Pro Bowler (2017, '19-21), three-time team captain (2020-22) and a 2020 first-team All-Pro honors.

Antonio Hamilton – Seven-year NFL veteran has appeared in 75 games (4 starts) with the Raiders (2016-17), Giants (2018-19), Chiefs (2020) and Cardinals (2021-22).

**Christian Matthew** – Arizona's first pick in the seventh-round (244th overall) of the 2022 NFL Draft out of Valdosta State becoming the sixth player to be drafted in school history.

**Trayvon Mullen Jr.** – Las Vegas' second round (40th overall) selection of the 2019 NFL Draft and has appeared in 39 games (31 starts) since entering the NFL. Was teammates with Isaiah Simmons at Clemson.

**Byron Murphy Jr.** –Scottsdale native and Arizona's 2019 second-round pick (33rd overall) out of Washington. Has recorded 215 tackles, five INTs and 32 passes defensed in 53 games (45 starts) during his first four NFL seasons.

**Jalen Thompson** – Selected by Arizona in the fifth-round of the 2019 NFL Supplemental Draft out of Washington State. Signed a three-year contract extension in September 2022.

**Marco Wilson** – Selected by Arizona in the fourth-round (136th overall) of the 2021 NFL Draft out of Florida. Has started 19 of 20 games played so far in his NFL career.







 Kansas City Chiefs
 14
 9
 14
 7
 44

 Arizona Cardinals
 0
 7
 0
 14
 21

The Cardinals opened the 2022 regular season against the Kansas City Chiefs at State Farm Stadium. The contest reunited AZ head coach Kliff Kingsbury with KC quarterback Patrick Mahomes, whom he recruited to Texas Tech and coached for three seasons there. On this particular afternoon, it was the pupil who led his team to victory with an impressive passing effort. The 2018 league MVP threw for 360 yards and 5 touchdowns with no INTs in steering the Chiefs to a 44-21 win. Kansas City jumped out early with TDs on their first three drives and never looked back. Playing without several regular starters – including DE JJ Watt, WR DeAndre Hopkins, G Justin Pugh – the Cards battled and late in the first half had opportunities to make it a one score game but could not take advantage of them. The victory gave the Chiefs their eight consecutive season with a week 1 win while the Cardinals fell in the regular season opener for the first time in four seasons under Kingsbury and QB Kyler Murray.

Kansas City received the opening kickoff and proceeded to move 75 yards in 11 plays as Mahomes capped the drive with a 9-yard TD pass to TE Travis Kelce. The next Chiefs drive was equally effective, covering 86 yards in 7 plays. It ended on a Mahomes shovel pass to RB Clyde Edwards-Helaire for a 3-yard score that made it 14-0 late in the opening quarter. The Cards desperately needed a scoring drive and Murray delivered. He completed 4 of 5 pass attempts on the ensuing series, the biggest of which was a 24-yarder to WR Greg Dortch that moved it to the KC35. Shortly thereafter, Kyler scampered 21 yards up the middle to the 2, setting up James Conner's TD run that cut the lead in half at 14-7 two minutes into the second quarter. The next drive saw the Chiefs move 71 yards in 10 plays before facing a 4th-n-2 at the 4; KC went for it and Edwards-Helaire's 4-yard completion from Mahomes made it 20-7 after the PAT failed. With 1:05 to go in the half, the Chiefs continued to lead by 13 and took over at their own 20. On the first play from scrimmage, Mahomes connected with WR Juju Smith-Schuster before LB Dennis Gardeck forced a fumble that CB Byron Murphy recovered at the KC43 with :58 left. AZ soon faced a 4th-n-2 at the 43 with turned it over on downs when Murray's pass attempt was incomplete. The Chiefs quickly moved into position for a 54-yard FG try from Harrison Butker, who returned to action after exiting the game via cart in the first quarter. The kick was good and Kansas City took a 23-7 lead into the halftime locker room.

Kansas City's opening possession of the second half also resulted in a TD, this one a 1-yard pass from Mahomes to TE Jody Fortson. The Chiefs increased their lead to 37-7 late in the third on Mahomes' fifth TD pass of the day, this one a 2-yarder to WR Mecole Hardman. Early in the fourth, Murray's 2-yard TD pass to new Cardinals WR – and Murray's former Oklahoma teammate – Marquise Brown was followed by a successful two-point toss to TE Zach Ertz that made it 37-15. After a TD run by Chiefs RB Isiah Pacheco capped the next KC possession, Ertz's 6-yard TD catch from Murray provided the game's final score with 5:11 remaining.

#### **SCORING DRIVES**

TEAM	QTR	TIME	SCORING PLAY	KC	ARI	Firs
Chiefs	1	09:37	T.Kelce 9 yd. pass from P.Mahomes (H.Butker kick) (11-75, 5:23)	7	0	3rd-
Chiefs	1	03:20	C.Edwards-Helaire 3 yd. pass from P.Mahomes (J.Reid kick) (7-86, 4:23)	14	0	4th-
Cardinals	2	13:05	J.Conner 2 yd. run (M.Prater kick) (11-75, 5:15)	14	7	Tota
Chiefs	2	07:32	C.Edwards-Helaire 4 yd. pass from P.Mahomes (kick failed, wr) (11-75, 5:33)	20	7	
Chiefs	2	00:02	H.Butker 54 yd. Field Goal (6-30, 0:33)	23	7	Tota
Chiefs	3	09:55	J.Fortson 1 yd. pass from P.Mahomes (H.Butker kick) (4-75, 2:12)	30	7	Yard
Chiefs	3	03:56	M.Hardman 2 yd. pass from P.Mahomes (H.Butker kick) (8-66, 4:53)	37	7	Rus
Cardinals	4	12:52	M.Brown 6 yd. pass from K.Murray (K.Murray-Z.Ertz pass) (14-75, 6:04)	37	15	Net
Chiefs	4	07:39	I.Pacheco 3 yd. run (H.Butker kick) (9-66, 5:13)	44	15	Pase
Cardinals	4	05:11	Z.Ertz 6 yd. pass from K.Murray (pass failed) (6-48, 2:28)	44	21	Had

	Team Statistics	Chiefs	Cardinals
ARI	First Downs	33	18
0	3rd-Down Eff. (Made/Att/Pct)	5/8/63%	3/12/25%
0	4th-Down Eff. (Made/Att/Pct)	1/1/100%	3/4/75%
7 7	Total Net Yards	488	282
7	Total Plays	66	63
7	Yards Per Play	7.4	4.5
7	Rushes/Net Yards	27/128	22/103
15	Net Passing	360	179
15	Pass Attempts/Completions	39/30	38/24
21	Had Intercepted	0	0
	Sacked/Yards Lost	0/0	3/26
	Punts/Average	2/54.0	5/51.0
	Penalties/Yards	3/25	5/49
	Fumbles/Lost	5/1	3/0
	Possession Time	34:42	25:18

K	ANSAS	CI.	тү сн	IIEFS	5					ARIZON	A C	ARDI	NALS	5			
PASSING	ATT	СР	YDS	SK/YD	TD	LG	INT	RTG	PASSING	ATT	СР	YDS	SK/YD	TD	LG	INT	RTG
Patrick Mahomes	39	30	360	0/0	5	35	0	144.2	Kyler Murray	34	22	193	2/18	2	26	0	99.3
TOTAL	39	30	360	0/0	5	35	0	144.2	Trace McSorley	4	2	12	1/8	0	10	0	56.2
									TOTAL	38	24	205	3/26	2	26	0	94.7
RUSHING	ļ	ΛTT	YDS		AVG		LG	TD	RUSHING		ATT	YDS		AVG		LG	TD
Isiah Pacheco		12	62		5.2		22	1	Kyler Murray		5	29		5.8		21	0
Clyde Edwards-Helaire		7	42		6.0		18	0	Eno Benjamin		4	28		7.0		16	0
Jerick McKinnon		4	22		5.5		18	0	James Conner		10	26		2.6		8	1
Patrick Mahomes		3	5		1.7		4	0	Trace McSorley		3	20		6.7		14	0
Marquez Valdes-Scantling		1	-3		-3.0		-3	0	TOTAL		22	103		4.7		21	1
TOTAL		27	128		4.7		22	1									
RECEIVING	1	10	YDS		AVG		LG	TD	RECEIVING		NO	YDS		AVG		LG	TD
Travis Kelce		8	121		15.1		35	1	Greg Dortch		7	63		9.0		24	0
JuJu Smith-Schuster		6	79		13.2		20	0	James Conner		5	29		5.8		11	0
Marquez Valdes-Scantling		4	44		11.0		17	0	Marquise Brown		4	43		10.8		26	1
Clyde Edwards-Helaire		3	32		10.7		25	2	Eno Benjamin		3	33		11.0		22	0
Jerick McKinnon		3	27		9.0		18	0	Zach Ertz		2	14		7.0		8	1
Mecole Hardman		3	16		5.3		8	1	A.J. Green		2	13		6.5		8	0
Skyy Moore		1	30		30.0		30	0	Andy Isabella		1	10		10.0		10	0
Noah Gray		1	10		10.0		10	0	TOTAL		24	205		8.5		26	2
Jody Fortson		1	1		1.0		1t	1									
TOTAL	1	30	360		12.0		35	5									
TOP DEFENSE	тот		SOLO	AST	SC	K	YDS	INT	TOP DEFENSE	то	т	SOLO	AST	SCI	<	YDS	INT
Nick Bolton	10		8	2	0.	.0	0.0	0	Budda Baker	1	3	7	6	0.0	C	0.0	0
L'Jarius Sneed	8		8	0	1.	.0	7.0	0	Jalen Thompson		9	9	0	0.0	)	0.0	0
Rashad Fenton	5		4	1	0.	.0	0.0	0	Zaven Collins		7	4	3	0.0	D	0.0	0
FIELD GOALS		FGI	M/FGA		PERCEN	т		RESULTS	FIELD GOALS		FGI	1/FGA		PERCENT	r	F	RESULTS
Harrison Butker			1-1		100.	0		54G		1	No Field	Goals					
TOTAL			1-1		100.	0											



# WEEK 2 Arizona Cardinals 29, Las Vegas Raiders 23 (OT) 61,707 Allegiant Stadium Sep 18, 2022



12/120

0/0

36:22

10/68 2/1

29:47

 Arizona Cardinals
 0
 0
 7
 16
 6
 29

 Las Vegas Raiders
 7
 13
 3
 0
 0
 23

The Cardinals made their first-ever appearance at Allegiant Field for a week 2 showdown with the Raiders and it was one for the ages. Vegas jumped out to a 20-0 halftime lead and led 23-7 after 3 quarters. But the gritty Cardinals battled back. And QB Kyler Murray engineered one of the greatest and most improbable comebacks in franchise history. Arizona would score the game's final 22 points, send the contest to overtime with a TD and 2-point conversion as regulation expired, and win it in the extra period with the longest OT return of a fumble in NFL history. It was the franchise's biggest comeback since 1999 and 5th largest ever; it was also the greatest comeback ever against the Raiders.

While the game ended in thrilling fashion for Arizona, its beginning was inauspicious. The Raiders took the opening kickoff, moved 75 yards in 15 plays and Derek Carr's 1-yard TD pass to WR Davante Adams made it 7-0. The next Vegas drive reached the AZ12 in 8 plays before Daniel Carlson's 32-yard FG made it 10-0. The Raiders increased it to 17-0 on their next possession when Carr capped a 7-play, 59-yard drive with his 3-yard scoring pass to TE Darren Waller. With just over 2 minutes to go in the first half, the Cards faced a 3rd-n-2 at the LV42 when Murray's pass attempt to Hollywood Brown was intercepted by CB Amik Robertson. The return set Vegas up it its own 27 with 1:51 to go. That was enough time to move into position for a 55-yard Carlson FG as the half expired that made it 20-0 at intermission. In their history, the Cardinals were 0-88-1 in games they trailed by 20+ points at halftime.

The AZ comeback began on its 2nd offensive series of the 3rd quarter. Murray completed 5 of 7 passes for 66 yards and ended the 79-yard drive with a scoring pass to WR Greg Dortch, a 5-yarder that was his first NFL TD catch. A 47-yard pass interference penalty on the ensuing Vegas possession led to a 25-yard Carlson FG that made it 23-7 late in the 3rd quarter. Two minutes into the 4th, the Cards trailed by 16 but were at the LV11 when they went for it on 4th-n-1. It ended there, though, as Murray's pass was just beyond the reach of TE Zach Ertz. However, 3 straight incompletions led to a punt and more 4th and down 16. They went for it and converted when Brown made a spectacular 1-handed grab at the 1. A play later. RB Darrel Williams punched it in and the Cards went for 2. What happened on that try was unforgettable and vintage Murray; the 08 kept the pass play alive for 20 seconds, snaking around in the backfield for almost 85 total yards before finally outracing the defense to the pylon for a successful conversion. After another Vegas punt, the Cards tothe vegas the 4th-n-1 at the 6 when a defensive holding foul kept the drive going. It set up a 11s-n-goal at the 3 but after 3 incompletions it was 4th-n-4 at the 6 when a defensive holding foul kept the drive going. It set up a 15-n-goal at the 3 but after 3 incompletions it was 4th-n-4 at the Game to 0T and a delay penalty pushed the try back to the 7. It didn't matter. Murray fired a dart to WR AJ Green in the back of the end zone and the game was tied.

AZ won the OT coin toss and advanced to the LV37. They went for it on 4th-n-1 from there but Brown could not hold onto a Murray pass down the left side and the Raiders took over. On the edge of FG range, they faced 2nd-n-10 at the AZ39 when Carr hit WR Hunter Renfrow with a short pass but LB Isaiah Simmons dislodged the ball with a devastating hit. CB Byron Murphy scooped the loose ball and returned it 59 yards down the sideline to clinch the amazing comeback victory.

			SCORING DRIVES			Team Statistics	Cardinals	Raiders
TEAM	QTR	TIME	SCORING PLAY	ARI	LV	First Downs	28	20
Raiders	1	05:22	D.Adams 1 yd. pass from D.Carr (D.Carlson kick) (15-75, 9:38)	0	7	3rd-Down Eff. (Made/Att/Pct)	3/13/23%	6/11/55%
Raiders	2	11:40	D.Carlson 32 yd. Field Goal (9-66, 4:41)	0	10	4th-Down Eff. (Made/Att/Pct)	3/5/60%	0/0/0%
Raiders	2	07:00	D.Waller 3 yd. pass from D.Carr (D.Carlson kick) (7-59, 2:02)	0	17	· · · · ·	, ,	, ,
Raiders	2	00:00	D.Carlson 55 vd. Field Goal (9-36, 1:51)	0	20	Total Net Yards	413	324
Cardinals	3	06:03	G.Dortch 5 yd. pass from K.Murray (M.Prater kick) (11-79, 5:27)	7	20	Total Plays	78	61
Raiders	3	01:38	D.Carlson 25 vd. Field Goal (8-68, 4:25)	7	23	Yards Per Play	5.3	5.3
Cardinals	4	08:13	D.Williams 1 yd. run (K.Murray run) (9-54, 3:54)	15	23	Rushes/Net Yards	28/143	21/80
Cardinals	4	00:00	K.Murray 3 vd. run (18-73, 4:43)	21	23	Net Passing	270	244
Cardinals	0T	03:51	B.Murphy 59 yd. fumble return	29	23	Pass Attempts/Completions	49/31	39/25
						Had Intercepted	1	0
						Sacked/Yards Lost	1/7	1/8
						Punts/Average	3/45.3	3/53.7

A	<u>RIZONA</u>	<u>C</u> /	<u>ARDII</u>	<b>IAL</b>	<u>S</u>					LAS VE	<u>GAS</u>	RAI	DERS				
PASSING	ATT	СР	YDS	SK/YD	TD	LG	INT	RTG	PASSING	ATT	СР	YDS	SK/YD	TD	LG	INT	RTG
Kyler Murray	49	31	277	1/7	1	29	1	76.7	Derek Carr	39	25	252	1/8	2	23	0	99.5
TOTAL	49	31	277	1/7	1	29	1	76.7	TOTAL	39	25	252	1/8	2	23	0	99.5
RUSHING	AT	т	YDS		AVG		LG	TD	RUSHING		ATT	YDS	;	AVG		LG	TD
Darrel Williams		8	59		7.4		30	1	Josh Jacobs		19	69	)	3.6		13	0
Eno Benjamin		8	31		3.9		7	0	Derek Carr		1	ç	)	9.0		9	0
Kyler Murray		5	28		5.6		10	1	Zamir White		1	2	2	2.0		2	0
James Conner		7	25		3.6		6	0	TOTAL		21	80	)	3.8		13	0
TOTAL	2	8	143		5.1		30	2									
RECEIVING	NO	)	YDS		AVG		LG	TD	RECEIVING		NO	YDS		AVG		LG	TD
Zach Ertz	8	3	75		9.4		16	0	Hunter Renfrow		7	59		8.4		20	0
Marquise Brown	(	5	68		11.3		24	0	Darren Waller		6	50		8.3		19	1
Greg Dortch	4	4	55		13.8		29	1	Mack Hollins		5	66		13.2		23	0
Eno Benjamin	3	3	20		6.7		9	0	Foster Moreau		3	30		10.0		19	0
A.J. Green	1	3	16		5.3		10	0	Davante Adams		2	12		6.0		11	1
James Conner	2	2	26		13.0		21	0	Ameer Abdullah		1	23		23.0		23	0
Andre Baccellia	2	2	12		6.0		11	0	Josh Jacobs		1	12		12.0		12	0
Darrel Williams	2	2	3		1.5		2	0	TOTAL		25	252		10.1		23	2
Stephen Anderson	1	1	2		2.0		2	0									
TOTAL	31	L	277		8.9		29	1									
TOP DEFENSE	тот		SOLO	AST	SCH	< .	YDS	INT	TOP DEFENSE	то	т	SOLO	AST	SCI	<	YDS	INT
Jalen Thompson	10		7	3	0.0	)	0.0	0	Divine Deablo	1	6	6	10	0.0	C	0.0	0
Zaven Collins	8		5	3	0.0	)	0.0	0	Jayon Brown	1	2	8	4	0.0	C	0.0	0
Budda Baker	6		5	1	0.0	)	0.0	0	Nate Hobbs	1	1	9	2	0.0	C	0.0	0
FIELD GOALS		FGM	/FGA		PERCENT	r	F	RESULTS	FIELD GOALS		FGM/	FGA	PER	CENT		F	RESULTS
	No	Field (	Goals						Daniel Carlson			3-3		100.0		32G, 5	5G, 25G

Penalties/Yards

Possession Time

Fumbles/Lost







Los Angeles Rams ..... 10 20 3 7 0 Arizona Cardinals ..... 0 6 3 3 12

In a match-up of 1-1 teams, the defending Super Bowl champion Rams came to State Farm Stadium and jumped out to an early 13-0 lead, thanks to a pair of field goals and a TD. The Cardinals would respond with the game's next three scores. They were lengthy drives of 19, 17 and 16 plays that produced FGs rather than TDs but it still got AZ to within 4 points late in the third guarter. However, LA's second TD of the day made it 20-9 and the Cards would only be able to close to within 8 before running out of time. QB Kyler Murray set career highs in completions (37) and attempts (58) and his favorite target was Marquise Brown. The WR racked up 140 yards on a career-best 14 receptions, a total that tied the 2nd most in franchise history.

The Rams forced a punt on the Cardinals' game opening drive and LA's Michael Hoecht got a hand on it to set the visitors up at the AZ35. Arizona's defense rose to the challenge and limited the Rams to a 22-yard Matt Gay FG that made it 3-0. Following a 3-n-out from the AZ offense, the Rams took over their own 42. Six plays later they had it at the AZ20 when WR Cooper Kupp went in motion, took a handoff from QB Matthew Stafford and raced around the left end for 20 yards and a TD that made it 10-0. Gay's 40-yard FG capped LA's next drive and put the Rams up 13-0 early in the 2And quarter. With 11:21 left in the Alf, AZ took over at its own 30 and down 13-0. The Cards would move 65 yards in 19 plays, converting a pair of 4th downs on a much-needed drive. It would reach the 5 but no further and Matt Prater's 23-yard FG made it 13-3 with 1:51 before halftime. After forcing another 3-n-out by the LA offense, the Cards took over at their own 28 with :48 left in the first half. Murray moved them 47 yards, the biggest chunk of which came on a 30-yard completion to WR Greg Dortch on the last play before Prater's 45-yard FG made it 13-65 at intermission.

Arizona opened the 2nd half by forcing a 3-n-out that included a JJ Watt sack of Stafford. The Cards offense then took over at its own 11 and soon faced a 4th-n-1 at the 20; they went for it and RB James Antoin opened the 2nd had by forcing a 3-n-but that included a 33 wat sack of scalable. The Cards of bether took over at its own 11 and soon faced a 41-n-1 at the 20 by they were for it and the Sames Conner converted. The drive would reach the LA31 and Prater's 31 straight FG – this one from 49 – made it a 4-point game with 5:10 to go in the 3rd quarter. On the ensuing LA possession, the Rams soon faced a 3rd-n-11 from their own 24 when Stafford escaped a sack from LB Zaven Collins and hit Cupp for 11 and the first down. A screen to TE Tyler Higbee picked up 26 yards and Cam Akers' 14-yard TD run ended the drive to put LA up 20-9 with 16 minutes to play. With 11:30 remaining, the Cards had reached the LA26 where they went for it on 4th-n-4 but Murray's pass attempt to Brown was batted away. Up 11 with 7 minutes to go, the Rams advanced to AZ1 and poised to put the game away; however, S Budda Baker forced an Akers fumble that Jalen Thompson recovered to keep it a 2-possesion game. Murray would move AZ to the LA13 in 16 plays – the longest of which was 14 yards – and Prater's 31-yard FG with 1:07 pulled the Cards to within 8. They would need an onside kick recovery to keep their hopes alive but the Rams dashed them by successfully corralling the kick.

LAR

3 10

13

13

13

13

20

20

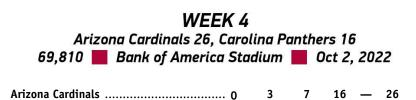
			SCORING DRIVES
TEAM	QTR	TIME	SCORING PLAY
Rams	1	09:45	M.Gay 22 yd. Field Goal (8-31, 3:49)
Rams	1	04:00	C.Kupp 20 yd. run (M.Gay kick) (7-58, 4:50)
Rams	2	13:23	M.Gay 40 yd. Field Goal (6-58, 3:08)
Cardinals	2	01:51	M.Prater 23 yd. Field Goal (19-65, 9:30)
Cardinals	2	00:02	M.Prater 43 yd. Field Goal (8-47, 0:46)
Cardinals	3	05:10	M.Prater 49 yd. Field Goal (16-58, 7:47)
Rams	3	01:00	C.Akers 14 yd. run (M.Gay kick) (8-75, 4:10)
Cardinals	4	01:07	M.Prater 31 yd. Field Goal (17-84, 5:32)

	Team Statistics	Rams	Cardinals
ARI	First Downs	15	23
0	3rd-Down Eff. (Made/Att/Pct)	3/8/38%	6/18/33%
0	4th-Down Eff. (Made/Att/Pct)	0/0/0%	4/5/80%
0 3	Total Net Yards	339	365
5	Total Plays	46	81
9	Yards Per Play	7.4	4.5
9	Rushes/Net Yards	20/100	21/70
12	Net Passing	239	295
	Pass Attempts/Completions	25/18	58/37
	Had Intercepted	. 0	, 0
	Sacked/Yards Lost	1/10	2/19
	Punts/Average	3/45.0	4/40.0
	Penalties/Yards	6/35	6/50
	Fumbles/Lost	1/1	1/0
	Possession Time	26:04	33:56

PASSING	ATT	CP	LES R	SK/YD	TD	LG	INT	RTG
Matthew Stafford	25	18	249	1/10	0	32	0	103.6
TOTAL	25	18	249	1/10	0	32	0	103.6
				,				
RUSHING		ATT	YDS		AVG		LG	T
Cam Akers		12	61		5.1		14t	1
Cooper Kupp		1	20		20.0		20t	1
Darrell Henderson Jr.		4	17		4.3		7	(
Matthew Stafford		3	2		0.7		4	(
TOTAL		20	100		5.0		20T	2
RECEIVING		NO	YDS		AVG		LG	т
Ben Skowronek		4	66		16.5		32	(
Tyler Higbee		4	61		15.3		26	(
Cooper Kupp		4	44		11.0		14	(
Brandon Powell		3	27		9.0		16	(
Allen Robinson		2	23		11.5		15	(
Kendall Blanton		1	28		28.0		28	(
TOTAL		18	249		13.8		32	(
TOP DEFENSE	TO	-	SOLO	AST	SCI	,	YDS	INT
Derion Kendrick		9	50L0 9		0.0	-	0.0	
		9 9	9	0 3	0.0		0.0	(
Bobby Wagner			-					(
Jalen Ramsey		8	8	0	0.0	J	0.0	(
FIELD GOALS		FGI	M/FGA		PERCENT			RESULTS
Matt Gay			2-2		100.0			22G, 400
TOTAL			2-2		100.0			

	ARIZON	A C	ARDI	NALS					
PASSING	ATT	СР	YDS	SK/YD	TD	LG	INT	RTG	
Kyler Murray	58	37	314	2/19	0	30	0	77.8	
TOTAL	58	37	314	2/19	0	30	0	77.8	
RUSHING		ATT	YDS		AVG	L	.G	TD	
James Conner		13	39		3.0	1	10	0	
Eno Benjamin		5	16		3.2		9	0	
Kyler Murray		2	8		4.0		6	0	
Darrel Williams		1	7		7.0		7	0	
TOTAL		21	70		3.3	1	10	0	
RECEIVING	1	0/	YDS		AVG	L	.G	TD	
Marquise Brown		14	140		10.0	2	20	0	
Greg Dortch		9	80		8.9	3	30	0	
Zach Ertz		6	45		7.5	1	12	0	
James Conner		3	18	6.0		7		0	
Andre Baccellia		2	13		6.5	1	10	0	
Eno Benjamin		2	7		3.5		6	0	
Andy Isabella		1	11		11.0	1.0 11			
TOTAL		37	314		8.5	3	0	0	
TOP DEFENSE	тот		SOLO	AST	SCK		YDS	INT	
Budda Baker	8		5	3	0.0		0.0	0	
Jalen Thompson	7		5	2	0.0		0.0	0	
Zaven Collins	4		4	0	0.0		0.0	0	
FIELD GOALS		FGM/F	GA	PERCEN	г	RESULTS			
Matt Prater		4-4			0	23G, 43G, 49G, 31G			
TOTAL		4	-4	100.0	)				







3/56.7

7/61

2/0

38:35

4/52.3

6/76

2/1

21:25

Carolina Panthers ..... 0 The Cardinals traveled to Carolina for a week 4 match-up of teams desperately trying to even their record at 2-2. Arizona had not won a regular season game there since 2002 and the Panthers had won 6 straight in the series. Through two quarters, it looked like they were on their way to making it 7 and took a 10-3 lead into halftime. But the Cards ran off 23 points in the second half as Kyler Murray threw two Tos and ran for another. The AZ defense, meanwhile, was exceptional throughout; it created three takeaways and generally harassed Panthers QB Baker Mayfield all afternoon while limiting RB Christian McCaffrey to 27 rushing yards on 8 attempts. Leading that effort was DE Zach Allen who had a career-day; he finished with 6 tackles, a sack, three knockdowns, two QB hits and a tackle for loss. All of it added up to a 26-16 win that continued Arizona's success on the road with 10 wins in its last 11 opportunities.

10

6

0

16

On their first possession of the game, the Panthers were stopped on a 3rd-n-1 Mayfield QB sneak and went for it on 4th-n-inches from their own 39; led by LB Zaven Collins, the Cards D stopped McCaffrey and the offense took over. The Cards reached the Carolina 10 where they faced a 4th-n-1 themselves but WR Rondale Moore was tackled behind the line of scrimmage and the threat was extinguished. The game remained scoreless into the 2nd quarter before the Panthers defense created its first points. On 3rd-n-6 from the AZ31, LB Frankie Luvi intercepted a Murray pass intended for Hollywood Brown and returned it 33 yards for a 10. The next series saw the Cards of for it again on 4th-n-1 - this time from their own 42 – but turned it over on downs when the snap went over Murray's head. That gave it back to the Panthers at the AZ42 with 9:02 to go before halftime but they would soon return it. A fumbled exchange between Mayfield and WR Rashard Higgins was recovered by Arizona LB Ben Niemann at the AZ35. The Cards offense then went 50 yards in 8 plays and pull to within 7-3 on Matt Prater's 33-yard FG with 3:34 left in the 2nd quarter. S Jalen Thompson's INT gave the offense the AZ18 with 1:05 to go in the half. After a 3-n-out, Carolina took over at its own 35 with :21 left and advanced to the AZ36 on 4 completions before Eddy Pineiro's 54-yard FG as the half expired made it 10-3.

Carolina got the ball to start the 2nd half but on its 3rd play from scrimmage, Allen's 9-yard sack of Mayfield forced a punt. The Cards would then tie the game with a 9-play, 89-yard TD drive. Key plays were a 22-yard reception by TE Zach Ertz and a 37-yard defensive pass interference penalty drawn by WR Marquise Brown. Ertz ended it with a TD pass from Murray on 3rd-n-goal from the 2. After again forcing a Panther punt, the Cards embarked on another long drive, this one consuming 9:26 and extending into the 4th quarter. Matt Prater capped it with his 39-yard FG that gave AZ its first lead at 13-10. On the next play from scrimmage, DE J.J. Watt deflected a Mayfield pass into the air where LB Dennis Gardeck caught it and returned his first career INT 24 yards to the Carolina 5. A play later, Murray ran it in around the right side for a 4-yard TD that made it 20-10 with 10:26 left in the game. Carolina's ensuing series ended when Allen knocked down another Mayfield pass, this time on 4th-n-1 at the CAR 31. Two plays later on 3rd-n-3 from the 23, Murray hit Brown with an over-the-shoulder throw and the WR artfully tapped his toes just inside the end zone. The connection put AZ up 26-10 with 7:37 to play and the game's only other score came on a Mayfield-to-McCaffrey TD pass of 13 yards.

			SCORING DRIVES			Team Statistics	Cardinals	Panthers
TEAM	QTR	TIME	SCORING PLAY	ARI	CAR	First Downs	20	11
Panthers	2	12:13	F.Luvu 33 yd. interception return (E.Pineiro kick)	0	7	3rd-Down Eff. (Made/Att/Pct)	6/15/40%	2/10/20%
Cardinals	2	03:34	M.Prater 33 yd. Field Goal (8-50, 3:19)	3	7	4th-Down Eff. (Made/Att/Pct)	0/2/0%	, ,
Panthers	2	00:00	E.Pineiro 54 yd. Field Goal (5-29, 0:21)	3	10	Total Net Yards	338	220
Cardinals	3	07:42	Z.Ertz 2 yd. pass from K.Murray (M.Prater kick) (9-89, 5:08)	10	10			
Cardinals	4	11:22	M.Prater 39 yd. Field Goal (15-57, 9:26)	13	10	Total Plays	70	51
Cardinals	4	10:26	K.Murray 4 yd. run (M.Prater kick) (2-5, 0:42)	20	10	Yards Per Play	4.8	4.3
Cardinals	4	07:37	M.Brown 23 yd. pass from K.Murray (pass failed) (3-31, 1:36)	26	10	Rushes/Net Yards	37/132	13/40
Panthers	4	04:47	C.McCaffrey 13 vd. pass from B.Mayfield (pass failed) (9-74, 2:50)	26	16	Net Passing	206	180
						Pass Attempts/Completions	32/23	36/22
						Had Intercepted	1	2
						Sacked/Yards Lost	1/1	2/17

PASSING	ATT	CP	YDS	SK/YD	TD	LG I	NT RT
Kyler Murray	32	23	207	1/1	2	23t	1 96.
TOTAL	32	23	207	1/1	2	23T	1 96.
RUSHING		ATT		S	AVG	LG	т
ames Conner		15	5	5	3.7	8	
Eno Benjamin		5	3	6	7.2	15	
Kyler Murray		12	2	6	2.2	10	
Darrel Williams		4 19		9	4.8	13	
Rondale Moore		1	-	4	-4.0	-4	
TOTAL		37	13	2	3.6	15	
RECEIVING		NO	YDS	5	AVG	LG	т
Marquise Brown		6	88	3	14.7	23t	
Zach Ertz		6		,	7.8	23	
Trey McBride		3	24		8.0		
James Conner		3	22	22 7.3		14	
Rondale Moore		3	11	L	3.7		
Eno Benjamin		1	ç	)	9.0	9	
Greg Dortch		1	6	5	6.0	6	
TOTAL		23	207	'	9.0	23T	
TOP DEFENSE	то	г	SOLO	AST	SCK	YD	S IN
Zaven Collins		8	6	2	0.0	0.	0
Zach Allen		5	3	3	1.0	9.	0
Budda Baker	1	5	2	3	0.0	0.	0
FIELD GOALS		FGI	M/FGA		PERCENT		RESULT
Matt Prater			2-2		100.0		33G, 39
TOTAL			2-2		100.0		

	CAROL	INA	PANT	HER	S			
PASSING	AT		YDS	SK/YD	TD	LG	INT	RTG
Baker Mayfield	3	5 22	197	2/17	1	34	2	61.9
TOTAL	30	5 22	197	2/17	1	34	2	61.9
RUSHING		ATT	YDS		AVG		LG	TD
Christian McCaffrey		8	27		3.4		10	0
DJ Moore		1	11		11.0		11	0
D'Onta Foreman		1	2		2.0		2	0
Baker Mayfield		2	0		0.0		0	0
Laviska Shenault Jr.		1	0		0.0		0	0
TOTAL		13	40	3.1			11	0
RECEIVING		NO	YDS		AVG		LG	TD
Christian McCaffrey		9	81		9.0		34	1
DJ Moore		6	50		8.3		16	0
Tommy Tremble		3	34		11.3		16	0
Robbie Anderson		3	26			8.7		0
Ian Thomas		1	6		6.0		6	0
TOTAL		22	197		9.0		34	1
TOP DEFENSE		101	SOLO	ACT	664		YDS	INT
		TOT		AST	SCK			
Frankie Luvu		11	6	5	0.0		0.0	1
Shaq Thompson Brian Burns		8 7	3 4	5	5 0.0		0.0 1.0	0
Brian Burns		/	4	3	1.0		1.0	0
FIELD GOALS		FG	GM/FGA		PERCENT			RESULTS
Eddy Pi⊠eiro					100.0			
TOTAL		1-1 10						

Punts/Average

Fumbles/Lost

Penalties/Yards

Possession Time

Sacked/Yards Lost

Punts/Average

Penalties/Yards

Possession Time

Fumbles/Lost







2/21

3/30

1/0

34:39

4/47.0

1/11

4/49.0

2/15

0/0

25:21

 Philadelphia Eagles
 7
 7
 3
 3
 20

 Arizona Cardinals
 0
 10
 0
 7
 17

In week 5, the NFL's only remaining undefeated team came to State Farm Stadium when the 2-2 Cardinals hosted the 4-0 Philadelphia Eagles. The visitors took an early 14-0 but the Cards battled back to tie it at 17 in the 4th. After Philly went up 3 on a go-ahead FG with 1:45 to play, Arizona had a chance to send the game into 0T but a 43-yard FG try in the closing seconds was wide right. The Cardinals defense was exceptional holding Philadelphia to a season-low 20 points and just 6 in the second half. Marquise Brown led the Cards with 78 receiving yards on 8 catches with a TD.

The Eagles drew first blood with a TD on their opening offensive possession. Completions of 14 & 10 yards to TE Dallas Goedert were followed by two to WR AJ Brown (15 & 11) that kept the 11-play, 64-yard drive going. QB Jalen Hurts capped it with his 1-yard QB keeper and Philly led 7-0. On the next play from scrimmage, Kyler Murray's pass down the deep middle intended for Brown was intercepted by SC J Gardner-Johnson, setting the Eagles up at their own 35. However, they would not capitalize as Arizona's defense sent them 3-n-out. Late in the opening quarter, Philly faced a 3rd-n-12 at its own 11 but Hurts found DeVonta Smith for 22 to the 33. A 20-yard connection between those 2 followed and the 16-play, 87-yard drive ultimately concluded with another 1-yard TD sneak. AZ seemed to seize some momentum on the opening play of the next Philly drive when S Jalen Thompson picked a Hurts pass across the middle but replay overturned it. The Cards still sent the Eagles 3-n-out and following the punt took over at their own 43 for their best field position of the day. A 13-yard James Conner run moved it to the 44 and was followed by a 14-yard Brown catch to the PHI32. On 3rd-n-2 from the 25, Murray found Brown in the middle of the field and the speedy WR slipped a tackle before racing into the end zone. AZ forced another Eagles punt and took over at its own 1 but ran a fake instead; the snap went to the up-back, RB Darrell Williams, who ran for 7 and picked up the first down. The very lengthy drive (16 plays, 91 yards) took 9:38 off the clock and Matt Amendola's 20-yard FG as the half expired trimmed Philly's lead to 14-10. Amendola was signed during the week as a replacement for the team's regular kicker, Matt Prater (hip).

Philly increased its lead to 17-10 on the opening drive of the 3rd quarter when Cameron Dicker's 42-yard FG capped a 10-play, 51-yard drive. After the teams traded punts, AZ took over at its own 10 in the final minute of the 3rd quarter. Injuries to starting RB James Conner as well as back-ups Darrell Williams and Jonathan Ward, left Eno Benjamin as the Cardinals only available RB. Thanks largely to Murray completing all 6 of his pass attempts on the drive (for 58 yards), AZ reached the PHI11 in 11 plays; from there Benjamin ran it in to tie the game with 9:43 to go in the game. Hurts then led the Eagles into AZ territory and with 4:28 left, they faced 3rd-n-12 at the Cards 36; they picked it up thanks to a 16-yard Hurts-to-Goedert completion. The drive would reach the AZ5 and Dicker's 23-yard FG put Philly up 20-17. After the kickoff, the Cards took over at their own 25 with 1:45 to go and no timeouts. A 15-yard Murray run and 4 completions covered 31 yards, taking the Cards to the PHI24 with :36 left. A Murray burst up the middle appeared to gain 10+ yards on 2nd-n-10 and the Cards stopped the clock with a spike with :22 left. However, officials spotted it as just a 9-yard gain and after the spike it was 4th-n-1 at the 25. AZ sent out the FG unit to tie it but Amendola's 43-yard attempt sailed right.

			SCORING DRIVES			Team Statistics	Eagles	Cardinals
TEAM	QTR	TIME	SCORING PLAY	PHI	ARI	First Downs	24	23
Eagles	1	08:02	J.Hurts 1 yd. run (C.Dicker kick) (11-64, 4:13)	7	0	3rd-Down Eff. (Made/Att/Pct)	6/13/46%	8/14/57%
Eagles	2	10:11	J.Hurts 1 yd. run (C.Dicker kick) (16-87, 7:20)	14	0	4th-Down Eff. (Made/Att/Pct)	1/1/100%	1/1/100%
Cardinals	2	05:24	M.Brown 25 yd. pass from K.Murray (M.Ammendola kick) (6-57, 2:16)	14	7	Total Net Yards	357	363
Cardinals	2	00:00	M.Ammendola 20 yd. Field Goal (16-91, 3:22)	14	10			
Eagles	3	09:57	C.Dicker 42 vd. Field Goal (10-51, 5:03)	17	10	Total Plays	71	69
Cardinals	4	09:43	E.Benjamin 11 yd. run (M.Ammendola kick) (12-90, 5:37)	17	17	Yards Per Play	5.0	5.3
Eagles	4	01:45	C.Dicker 23 vd. Field Goal (17-70, 7:58)	20	17	Rushes/Net Yards	33/139	26/124
			( , , , , , , , , , , , , , , , , , , ,			Net Passing	218	239
						Pass Attempts/Completions	36/26	42/28
						Had Intercepted	0	1

PASSING         ATT         CP         YDS         SK/YD         TD         LG         INT         RTG         PASSING         ATT         CP         YDS         SK/YD         TD         LG         INT         RTG         PASSING         ATT         CP         YDS         SK/YD         TD         LG         INT         RTG         PASSING         ATT         CP         YDS         SK/YD         TD         LG         INT           Jalen Hurts         36         26         239         2/21         0         31         0         89.9         TOTAL         42         28         250         1/11         1         28         1           TOTAL         36         26         239         2/21         0         31         0         89.9         TOTAL         42         28         250         1/11         1         28         1           TOTAL         36         26         239         2/21         0         31         0         89.9         TOTAL         42         28         250         1/11         1         28         1           Jalen Hurts         15         61         4.1         17         2         James Conner <th></th>	
TOTAL       36       26       239       2/21       0       31       0       89.9       TOTAL       42       28       250       1/11       1       28       1         RUSHING       ATT       YDS       AVG       LG       TD       RUSHING       ATT       YDS       AVG       LG       Description       30       25       6.1       17       17       2       James Conner       9       55       6.1       17       17       17       2       James Conner       9       55       6.1       17       17       17       2       James Conner       9       55       6.1       17       18       15       58       3.9       12       0       Kyler Murray       4       42       10.5       15       15       15       11       11       11       28       1       11       11       10       Eno Benjamin       8       25       3.1       111       11 </th <th>RTG</th>	RTG
RUSHING         ATT         YDS         AVG         LG         TD         RUSHING         ATT         YDS         AVG         LG           Jalen Hurts         15         61         4.1         17         2         James Conner         9         55         6.1         17           Miles Sanders         15         58         3.9         12         0         Kyler Murray         4         42         10.5         15           Kenneth Gainwell         3         20         6.7         11         0         Eno Benjamin         8         25         3.1         11tt           TOTAL         33         139         4.2         17         2         Darrel Williams         3         9         3.0         7           RCELIVING         N0         YDS         AVG         LG         TD         RECELVING         NO         YDS         AVG         LG	80.5
Jalen Hurts     15     61     4.1     17     2     James Conner     9     55     6.1     17       Miles Sanders     15     58     3.9     12     0     Kyler Murray     4     42     10.5     15       Kenneth Gainwell     3     20     6.7     11     0     Eno Benjamin     8     25     3.1     11t       TOTAL     33     139     4.2     17     2     Darrel Williams     3     9     3.0     7       Rondale Moore     2     -7     -3.5     -2     -2     104     4.8     17       RECEIVING     NO     YDS     AVG     LG     TD     RECEIVING     NO     YDS     AVG     LG	80.5
Miles Sanders         15         58         3.9         12         0         Kyler Murray         4         42         10.5         15           Kenneth Gainwell         3         20         6.7         11         0         Eno Benjamin         8         25         3.1         11t           TOTAL         33         139         4.2         17         2         Darrel Williams         3         9         3.0         7           RECEIVING         NO         YDS         AVG         LG         TD         RECEIVING         NO         YDS         AVG         LG         LG	TD
Kenneth Gainwell         3         20         6.7         11         0         Eno Benjamin         8         25         3.1         11t           TOTAL         33         139         4.2         17         2         Darrel Williams         3         9         3.0         7           Receiving         2         -7         -3.5         -2         -7         -3.5         -2           RECEIVING         NO         YDS         AVG         LG         TD         RECEIVING         NO         YDS         AVG         LG	0
TOTAL         33         139         4.2         17         2         Darrel Williams         3         9         3.0         7           Rondale Moore         2         -7         -3.5         -2           TOTAL         26         124         4.8         17           RECEIVING         NO         YDS         AVG         LG         TD         RECEIVING         NO         YDS         AVG         LG	0
Rondale Moore         2         -7         -3.5         -2           TOTAL         26         124         4.8         17           RECEIVING         NO         YDS         AVG         LG         TD         RECEIVING         NO         YDS         AVG         LG	1
TOTAL         26         124         4.8         17           RECEIVING         NO         YDS         AVG         LG         TD         RECEIVING         NO         YDS         AVG         LG	0
RECEIVING NO YDS AVG LG TD RECEIVING NO YDS AVG LG	0
	1
Del/ante Smith 10 07 07 07 00 0 Marguine Drawn 0 70 00 054	TD
DeVonta Smith 10 87 8.7 22 0 Marquise Brown 8 78 9.8 25t	1
Dallas Goedert 8 95 11.9 31 0 Rondale Moore 7 68 9.7 28	0
A.J. Brown 3 32 10.7 15 0 Zach Ertz 6 48 8.0 11	0
Quez Watkins 3 19 6.3 7 0 Eno Benjamin 3 28 9.3 16	0
Miles Sanders 2 6 3.0 8 0 A.J. Green 3 20 6.7 9	0
TOTAL 26 239 9.2 31 0 James Conner 1 8 8.0 8	0
TOTAL 28 250 8.9 28	1
TOP DEFENSE TOT SOLO AST SCK YDS INT TOP DEFENSE TOT SOLO AST SCK YDS	INT
Chauncey Gardner-Johnson 10 10 0 0.0 0.0 1 Isaiah Simmons 13 8 5 0.0 0.0	0
Darius Slay 9 7 2 0.0 0.0 0 Byron Murphy Jr. 9 7 2 0.5 5.0	0
T.J. Edwards         8         5         3         0.0         0         Marco Wilson         8         7         1         0.0         0.0	0
FIELD GOALS FGM/FGA PERCENT RESULTS FIELD GOALS FGM/FGA PERCENT	RESULTS
	)G, 43WR
TOTAL 2-2 100.0 TOTAL 1-2 50.0	







0

5/37

6/44

2/1

29:16

6/48.8

6/51

4/40.5

6/53

3/1

30:44

On a warm, sunny week 6 afternoon in Seattle, the Cardinals faced the Seahawks in a match-up of 2-3 teams that were playing for a share of the division lead. Each team would produce just one touchdown but Seattle complemented theirs with 4 Jason Meyers FGs while the Cardinals turned it over on downs 3 times when going for it on 4th-n-short situations inside the SEA 30. After losing 3 RBs to injury the week before, the Cardinals offense started the game without C Rodney Hudson and soon lost G Justin Pugh to injury. Arizona's defense was again exceptional, limiting Seattle to 19 points and just one touchdown. But that one TD and the 4 FGs were enough for Seattle to secure a 19-9 win on this day to secure the win.

Arizona opened the game by taking the opening kickoff and marching deep into Seattle territory thanks to a pair of big gains on 3rd down. The first came when Kyler Murray converted a 3rd-n-4 from the AZ25 with his 42-yard run to the SEA33. Then on 3rd-6 from the SEA26, a 23-yard catch-and-run by WR Rondale Moore took it to the 3. That set-up Matt Amendola's 23-yard FG that gave Arizona a 3-0 lead and its first opening quarter points of the season. Seattle responded with a FG drive of its own and Jason Myers' 39-yard kick tied the game with 6:41 left in the first quarter; 47 of the drive's 54 yards came on consecutive Kenneth Walker runs of 17 and 34 yards. On the first play of the 2nd quarter, the Cards went for it on 4th-n-4 from the SEA20 but turned it over on downs when Murray's pass was incomplete. Midway thru the 2nd quarter, Seattle marched to the AZ7 and faced a 3rd-n-2. DT Rashard Lawrence tackled Walker in the backfield for a 2-yard loss and Myers' 27-yard FG put the Seahawks up 6-3. With 0:55 left in the first half, Seattle took over at its own 32 with one timeout. A 22-yard Marquise Goodwin reception on the drive's first play was followed by Smith's 24-yard scramble to the AZ22 . The Seahawks would reach the 15 but no further and Myers' 3rd FG of the game – this one a 34-yarder – made it 9-3 at intermission.

After forcing a Seattle 3-n-out to open the 3rd quarter, Arizona again advanced deep into Seahawks territory. The biggest plays were a 14-yard Moore reception and a 15-yard Murray run. The Cards faced 4thn-2 at the 27 and again went for it but under pressure, Murray was forced into an incompletion. Seattle took over from there and received the benefit of a roughing the passer call as well as a defensive holding flag that wiped out a 3rd down stop. Myers' 4th FG of the day (32 yards) would end the drive and put the Seahawks up 12-3 with 4:11 left in the 3rd quarter. On the first play of the next drive, Murray hit Zach Ertz for a 21-yard gain to the SEA43. On 3rd-n-6 from the SEA39, Murray scrambled for the first down but fumbled at the end of the run and Seattle recovered at its own 19. AZ's defense sent the Seahawks 3-n-out, including a sack by rookie LB Myjai Sanders that backed it up to the 10 and forced a Seattle punt from its own end zone. On a frenetic play, LB Ezekiel Turner hit punter Michael Dickson forcing a fumble that S Chris Banjo recovered for a TD. After the PAT kick failed, the Cards trailed 12-9 in the final minute of the 3rd quarter. The Seahawks responded by moving 75 yards in 7 plays and capped it with their first and only TD of the day, an 11-yard Walker run around the left end. Trailing by 10 early in the 4th, the Cards would again advance deep into Seattle territory and again went for it on a 4th-n-short; this time it was 4th-n-2 at the 23 and SEA ended the threat with a sack. The AZ defense would force 3-n-outs on the next two Seattle possessions but the offense could not take advantage and the game ended in a 19-9 Seahawks win.

			SCORING DRIVES			Team Statistics	Cardinals S	Seahawks
TEAM	QTR	TIME	SCORING PLAY	ARI	SEA	First Downs	15	19
Cardinals	1	10:20	M.Ammendola 23 yd. Field Goal (10-76, 4:40)	3	0	3rd-Down Eff. (Made/Att/Pct)	4/16/25%	4/14/29%
Seahawks	1	06:41	J.Myers 39 yd. Field Goal (8-54, 3:39)	3	3	4th-Down Eff. (Made/Att/Pct)	1/5/20%	0/1/0%
Seahawks	2	06:05	J.Myers 27 yd. Field Goal (10-51, 4:44)	3	6	Total Net Yards	, ,	, ,
Seahawks	2	00:00	J.Myers 34 yd. Field Goal (7-53, 0:55)	3	9		315	296
Seahawks	3	04:11	J.Myers 32 yd. Field Goal (9-58, 5:00)	3	12	Total Plays	71	66
Cardinals	3	00:54	C.Banjo fumble recovery in end zone (kick failed, wl)	9	12	Yards Per Play	4.4	4.5
Seahawks	4	13:24	K.Walker 11 vd. run (J.Mvers kick) (7-75, 2:30)	9	19	Rushes/Net Yards	28/144	30/136
			······································			Net Passing	171	160
						Pass Attempts/Completions	37/23	31/20

PASSING	ATT	CP YD	)S	SK/YD	TD	LG	INT	RTG
Geno Smith	31	20 19	97	5/37	0	22	0	82.3
TOTAL	31	20 19	7	5/37	0	22	0	82.3
RUSHING	ATT		YDS	S AVG			LG	
Kenneth Walker III	21		97		4.6		34	1
Geno Smith	6		48		8.0		24	(
DeeJay Dallas	2		1		0.5		2	(
Michael Dickson	1		-10		-10.0		-10	(
TOTAL	30		136		4.5		34	:
RECEIVING	NO		YDS		AVG		LG	т
Noah Fant	6		45		7.5		15	(
Dee Eskridge	3		39		13.0		16	(
DK Metcalf	2		34		17.0		17	(
Marquise Goodwin	2		26		13.0		22	(
Tyler Lockett	2		17		8.5		10	(
Kenneth Walker III	2		13		6.5		7	(
Colby Parkinson	2		11	5.5			7	(
Will Dissly	1		12		12.0		12	(
TOTAL	20		197		9.9		22	(
TOP DEFENSE	тот	SOLO	)	AST	SCK		YDS	IN.
Jordyn Brooks	11	é	5	5	0.0		0.0	(
Coby Bryant	8	5	5	3	0.0		0.0	(
Ryan Neal	7	ť	5	1	1.0		6.0	(
FIELD GOALS	FG	M/FGA		PERCEN	т		F	ESULTS
Jason Myers		4-4		100.	.0	39	G, 27G, 3	4G, 320
TOTAL		4-4		100.	0			

Had Intercepted

Punts/Average

Penalties/Yards

Possession Time

Fumbles/Lost

Sacked/Yards Lost

	ARIZONA CARDINALS												
PASSING	ATT	СР	YDS	SK/YD	TD	LG	INT	RTG					
Kyler Murray	37	23	222	6/51	0	32	1	67.6					
TOTAL	37	23	222	6/51	0	32	1	67.6					
RUSHING		ATT	YDS		AVG	LG		TD					
Kyler Murray		10			10.0		42	0					
Eno Benjamin		15	37		2.5		6	0					
Keaontay Ingram		3	7		2.3		7	0					
TOTAL		28			5.1		42	0					
RECEIVING		NO	YDS		AVG		LG	TD					
Zach Ertz		7	70		10.0		32	0					
Rondale Moore		6	49		8.2		26	0					
Marguise Brown		5	68		13.6		26	0					
Eno Benjamin		3	28		9.3		12	0					
A.J. Green		2	7		3.5	5		0					
TOTAL		23	222		9.7		32	0					
TOP DEFENSE	TOT		SOLO	AST	SCK		YDS	INT					
Zaven Collins	g		5	4	2.0		18.0	0					
Markus Golden	8		4	4	1.0		6.0	0					
Jalen Thompson	7		5	2	0.0		0.0	0					
FIELD GOALS		FGI	M/FGA		PERCENT			RESULTS					
Matt Ammendola			1-1		100.0	0.0		23G					
TOTAL			1-1		100.0								

CARDINALS 2022 TEAM STATS

00/11	L	1_44		v	ancas City			C.	2 607
09/11	-	1-44	<b>T</b> )		ansas City				3,697
09/18	-	.9-23 (O	1)		t Las Vega	S			L,707
09/25		.2-20			A. Rams				3,243
10/02		26-16			t Carolina				9,810
10/09		.7-20			hiladelphia	Э			3,919
10/16	Lg	)-19			t Seattle			68	3,867
		20	22 TEA	M STAT	ISTICS		ARI	0	PP.
FIRST DOWNS							127		122
Rushing							45		38
Passing							76		76
Penalty							6		8
, Third Dov	wn-Made/A	tt				30	/88	26	/64
Third Dov	vn Efficiend	v					1%		.6%
Fourth Do	own-Made	'Att				12	/22		3/6
Fourth Do	own Efficiei	ncy					.5%		.0%
TOTAL NET YARDS		,				2,0	076	2,	024
Avg. Per (	Game					34	6.0	33	7.3
Total Play							432		361
Avg. Per I							4.8		5.6
NET YARDS RUSHI							716		623
Avg. Per (							9.3		)3.8
Total Rus							162		144
Avg. Per I	Rush						4.4		4.3
NET YARDS PASSIN						1,3	360	1,	401
Avg. Per (	Game						6.7	23	3.5
Sacked/Y						14/3	115	11	/93
Gross Yar	ds						475		494
Attempts	/Completic	ns				256/		206/	141
Pct. of Co							.8%		.4%
Had Inter	•						4		2
PUNTS/AVERAGE						23/4	6.9	22/4	9.7
Net Punti	ing Average					3	8.8	4	4.8
PUNT RETURN/AV	G.					13/	5.3	15/	9.7
KICKOFF RETURN/	AVG.					9/2	3.8	7/1	.9.7
INTERCEPTION RET	rurn/avg					2/1	2.0	4/1	.0.0
PENALTIES/YARDS						38/3	348	34/	278
FUMBLES/BALL LO	ST					1	9/1	1	3/5
TOUCHDOWNS							13		15
Rushing							5		6
Passing							6		8
Returns							2		1
EXTRA POINTS/AT	TEMPTS						6/7	13	/14
	ERSION/A1	т.				:	3/5		0/1
TWO POINT CONV	MPTS					:	8/9	13	/13
						31	:09	28	:51
	SESSION				Q3	Q	4	ОТ	РТ
FIELD GOALS/ATTE AVG. TIME OF POS SCORE BY PERIODS		Q1		Q2				6	11
FIELD GOALS/ATTE AVG. TIME OF POS SCORE BY PERIODS		<b>Q1</b> 3		<b>2</b> 2 26	23	5	6	•	
FIELD GOALS/ATTE AVG. TIME OF POS SCORE BY PERIODS TEAM						5) 2:		0	14
FIELD GOALS/ATTE AVG. TIME OF POS SCORE BY PERIODS TEAM OPPONENTS SCORING	S TD	3 41 RU	РА	26 48 <b>RT</b>	23 30 <b>K-PAT</b>	2: FG	3 2PT	0 S	PT
FIELD GOALS/ATTE AVG. TIME OF POS SCORE BY PERIODS TEAM OPPONENTS SCORING M. Prater	5 TD 0	3 41 <b>RU</b> 0	<b>PA</b> 0	26 48 <b>RT</b> 0	23 30 <b>K-PAT</b> 4/4	2: <b>FG</b> 6/6	3 <b>2PT</b> 0	0 <b>S</b> 0	<b>РТ</b> 2
FIELD GOALS/ATTE AVG. TIME OF POS SCORE BY PERIODS TEAM OPPONENTS SCORING M. Prater	5 TD 0 3	3 41 <b>RU</b> 0 0	<b>PA</b> 0 3	26 48 <b>RT</b> 0 0	23 30 <b>K-PAT</b> 4/4 0/0	2: FG 6/6 0/0	3 2PT 0 0	0 <b>S</b> 0 0	<b>РТ</b> 2
FIELD GOALS/ATTE AVG. TIME OF POS SCORE BY PERIODS TEAM OPPONENTS SCORING M. Prater M. Brown	5 TD 0 3 2	3 41 <b>RU</b> 0 0 0	<b>PA</b> 0 3 2	26 48 <b>RT</b> 0 0 0	23 30 <b>K-PAT</b> 4/4 0/0 0/0	2: FG 6/6 0/0 0/0	3 2PT 0 0 1	0 <b>S</b> 0 0 0	<b>РТ</b> 2 1
FIELD GOALS/ATTE AVG. TIME OF POS SCORE BY PERIODS TEAM OPPONENTS SCORING M. Prater M. Brown Z. Ertz K. Murray	5 TD 0 3 2 2	3 41 <b>RU</b> 0 0 0 2	<b>PA</b> 0 3 2 0	26 48 <b>RT</b> 0 0 0 0 0	23 30 <b>K-PAT</b> 4/4 0/0 0/0 0/0	2: FG 6/6 0/0	3 2PT 0 0 1 1	0 5 0 0 0 0	PT 2 1
FIELD GOALS/ATTE AVG. TIME OF POS SCORE BY PERIODS TEAM OPPONENTS SCORING M. Prater M. Brown Z. Ertz K. Murray	5 TD 0 3 2 2 2 0	3 41 <b>RU</b> 0 0 0 2 0	PA 0 3 2 0 0	26 48 <b>RT</b> 0 0 0 0 0 0	23 30 <b>K-PAT</b> 4/4 0/0 0/0 0/0 2/3	2: FG 6/6 0/0 0/0	3 2PT 0 0 1 1 1 0	0 5 0 0 0 0 0	PT 2 1 1
FIELD GOALS/ATTE AVG. TIME OF POS SCORE BY PERIODS TEAM OPPONENTS SCORING M. Prater M. Brown Z. Ertz K. Murray M. Ammendola C. Banjo	5 TD 0 3 2 2 0 1	3 41 <b>RU</b> 0 0 0 2 0 0	PA 0 3 2 0 0 0	26 48 <b>RT</b> 0 0 0 0 0 0 0 1	23 30 <b>K-PAT</b> 4/4 0/0 0/0 0/0	2: FG 6/6 0/0 0/0 0/0	3 2PT 0 0 1 1 0 0 0	0 5 0 0 0 0 0 0 0	PT 2 1 1
FIELD GOALS/ATTE AVG. TIME OF POS SCORE BY PERIODS TEAM OPPONENTS SCORING M. Prater M. Brown Z. Ertz K. Murray M. Ammendola C. Banjo	5 TD 0 3 2 2 0 1 1 1	3 41 <b>RU</b> 0 0 0 2 0 0 0 1	PA 0 3 2 0 0 0 0	26 48 <b>RT</b> 0 0 0 0 0 0 0 1 0	23 30 <b>K-PAT</b> 4/4 0/0 0/0 0/0 2/3 0/0 0/0	2: FG 6/6 0/0 0/0 0/0 2/3	3 2PT 0 0 1 1 1 0 0 0 0	0 5 0 0 0 0 0 0 0 0	PT 2 1 1 1
FIELD GOALS/ATTE AVG. TIME OF POS SCORE BY PERIODS TEAM OPPONENTS SCORING M. Prater M. Brown Z. Ertz K. Murray M. Ammendola C. Banjo E. Benjamin	5 TD 0 3 2 2 0 1 1 1	3 41 <b>RU</b> 0 0 0 2 0 0 1 1	PA 0 3 2 0 0 0 0 0	26 48 <b>RT</b> 0 0 0 0 0 0 0 1 0 0	23 30 <b>K-PAT</b> 4/4 0/0 0/0 0/0 2/3 0/0 0/0 0/0 0/0	2: FG 0/0 0/0 0/0 2/3 0/0 0/0 0/0 0/0	3 2PT 0 0 1 1 0 0 0 0 0	0 5 0 0 0 0 0 0 0 0 0	PT 2 1 1
FIELD GOALS/ATTE AVG. TIME OF POS SCORE BY PERIODS TEAM OPPONENTS SCORING M. Prater M. Brown Z. Ertz K. Murray M. Ammendola C. Banjo E. Benjamin J. Conner	5 TD 0 3 2 2 0 1 1 1 1 1	3 41 0 0 0 2 0 0 0 1 1 1 0	PA 0 3 2 0 0 0 0 0 0 1	26 48 <b>RT</b> 0 0 0 0 0 0 1 0 0 0 0	23 30 <b>K-PAT</b> 4/4 0/0 0/0 0/0 2/3 0/0 0/0	2: FG 0/0 0/0 0/0 2/3 0/0 0/0	3 2PT 0 0 1 1 1 0 0 0 0 0 0	0 5 0 0 0 0 0 0 0 0 0 0 0	PT 2 1 1 1
SCORE BY PERIODS TEAM OPPONENTS SCORING M. Prater M. Brown Z. Ertz K. Murray M. Ammendola C. Banjo E. Benjamin J. Conner G. Dortch B. Murphy Jr.	5 TD 0 3 2 2 0 1 1 1 1 1 1 1	3 41 <b>RU</b> 0 0 0 2 0 0 1 1 0 0	PA 0 3 2 0 0 0 0 0 0 0 1 0	26 48 <b>RT</b> 0 0 0 0 0 1 0 0 0 0 1	23 30 <b>K-PAT</b> 4/4 0/0 0/0 0/0 0/0 0/0 0/0 0/0 0/0	2: FG 0/0 0/0 0/0 2/3 0/0 0/0 0/0 0/0	3 2PT 0 0 1 1 1 0 0 0 0 0 0 0 0	0 5 0 0 0 0 0 0 0 0 0 0 0 0 0	PT. 2 1 1 1 1
FIELD GOALS/ATTE AVG. TIME OF POS SCORE BY PERIODS TEAM OPPONENTS SCORING M. Prater M. Brown Z. Ertz K. Murray M. Ammendola C. Banjo E. Benjamin J. Conner G. Dortch	5 TD 0 3 2 2 0 1 1 1 1 1 1 1 1	3 41 <b>RU</b> 0 0 0 2 0 0 1 1 1 0 0 1	PA 0 3 2 0 0 0 0 0 0 1 0 0	26 48 0 0 0 0 0 1 0 0 0 1 0 0 1 0 0	23 30 K-PAT 4/4 0/0 0/0 0/0 2/3 0/0 0/0 0/0 0/0 0/0	2: FG 0/0 0/0 2/3 0/0 0/0 0/0 0/0 0/0	3 2PT 0 0 1 1 1 0 0 0 0 0 0	0 5 0 0 0 0 0 0 0 0 0 0 0 0 0	14 PT. 2 1 1 1 1
FIELD GOALS/ATTE AVG. TIME OF POS SCORE BY PERIODS TEAM OPPONENTS SCORING M. Prater M. Brown Z. Ertz K. Murray M. Ammendola C. Banjo E. Benjamin J. Conner G. Dortch B. Murphy Jr.	5 TD 0 3 2 2 0 1 1 1 1 1 1 1	3 41 <b>RU</b> 0 0 0 2 0 0 1 1 0 0	PA 0 3 2 0 0 0 0 0 0 0 1 0	26 48 <b>RT</b> 0 0 0 0 0 1 0 0 0 0 1	23 30 <b>K-PAT</b> 4/4 0/0 0/0 0/0 0/0 0/0 0/0 0/0 0/0	23 FG 0/0 0/0 2/3 0/0 0/0 0/0 0/0 0/0 0/0	3 2PT 0 0 1 1 1 0 0 0 0 0 0 0 0	0 5 0 0 0 0 0 0 0 0 0 0 0 0 0	PT 22 14 14

RUSHING	NO.		YDS	А	VG	LON	G	TD
K. Murray	38		233	e	5.1	42		2
J. Conner	54		200	3	3.7	17		1
E. Benjamin	45		173	3	3.8	16		1
D. Williams	16		94	5	5.9	30		1
T. McSorley	3		20	6	5.7	14		0
K. Ingram	3		7	2	2.3	7		0
R. Moore	3		-11	-:	3.7	-2		0
TEAM	162		716	4	1.4	42		5
OPPONENTS	144		623	4	1.3	34		6
RECEIVING	TAR	NC	).	YDS	AVG	i I	ONG	TD
M. Brown	64	43	3	485	11.0	)	26	3
Z. Ertz	51	35	5	299	8.0		32	2
G. Dortch	24	21	L	204	9.0		30	1
R. Moore	23	16	5	128	8.0		28	0
A. Green	22	10	)	56	5.0		10	0
E. Benjamin	20	15	5	125	8.0		22	0
J. Conner	19	14	Ļ	103	7.0		21	0
A. Baccellia	6	4		25	6.0		11	0
A. Isabella	5	2		21	10.0	)	11	0
D. Williams	5	2		3	1.0		2	0
T. McBride	3	3		24	8.0		11	0
S. Anderson	1	1		2	2.0		2	0
TEAM	243	16		1,475	8.9		32	6
OPPONENTS	203	14	1	1,494	10.6	5	35	8
INTERCEPTIONS	NO.		YDS		VG	LON	G	TD
J. Thompson	2		-1		0.5	0		0
D. Gardeck	1		24		4.0	24		0
TEAM	3		23		7.7	24		0
OPPONENTS	4		40		0.0	33		1
FUMBLES	FUM		LST		FF	REC		TD
K. Murray	4		1		0	3		0
S. Harlow	1		0		0	0		0
T. McSorley	0		0		0	1		0
M. Brown	1		0		0	0		0
R. Hudson	2		0		0	0		0
K. Beachum	0 1		0 0		0 0	1 1		0
J. Conner TEAM	9		1		0	6		0
OPPONENTS	13		5		0	4		0
PUNTING		VDC					10	В
A. Lee	NO. 23	<b>YDS</b> 1,079	<b>AVG</b> 46.9	NET 38.8	<b>TB</b> 2	<u>IN</u> 4	LG 62	0
TEAM	23	1,079	46.9	38.8	2	4	62	0
OPPONENTS	22	1,094	49.7	44.8	2	5	66	0
PUNT RETURNS	RET	FC		YDS	AVG		ONG	TD
G. Dortch	13	2		69	5.3		18	0
TEAM	13	2		69	5.3		18	0
OPPONENTS	15	3		146	9.7		22	0
KICKOFF RETURNS	NO.		YDS	А	VG	LON	G	TD
E. Benjamin	7		170		4.3	44		0
G. Dortch	2		44	2	2.0	25		0
TEAM	9		214	2	3.8	44		0
OPPONENTS	7		138	1	9.7	31		0
FIELD GOALS	1-19	2	0-29	30	)-39	40-4	9	50+
M. Prater	0/0		1/1		3/3	2/2		0/0
M. Ammendola	0/0		2/2	0/0		0/1		0/0
TEAM	0/0		3/3		3/3	2/3		0/0
OPPONENTS	0/0		4/4	4	1/4	2/2		3/3

2-Pt Conv: Z. Ertz 1, A. Green 1, K. Murray 1, TM 3-5, OPP 0-1

SACKS: J. Watt 2.5, Z. Collins 2.0, Z. Allen 2.0, M. Sanders 1.0, M. Golden 1.0, C. Thomas 1.0, D. Gardeck 1.0, B. Murphy Jr. 0.5, TM 11.0, OPP 14.0 FUM/LOST: K. Murray 4/1, R. Hudson 2/0, S. Harlow 1/0, J. Conner 1/0, M. Brown 1/0, TM 9/1, OPP 13/5

PASSING	ATT	СМР	YDS	CMP%	YDS/ATT	TD	TD%	INT	INT%	LONG	SACK	LOST	RATING
K. Murray	252	164	1,463	65.1	5.8	6	2.4	4	1.6	32	13	107	81.8
T. McSorley	4	2	12	50.0	3.0	0	0.0	0	0.0	10	1	8	56.3
TEAM	256	166	1,475	64.8	5.8	6	2.3	4	1.6	32	14.0	115	81.4
OPPONENTS	206	141	1,494	68.4	7.3	8	3.9	2	1.0	35	11.0	93	98.2



# **CARDINALS 2022 DEFENSIVE STATS**

POS.	PLAYER	TKL.	AST.	СОМВ	TFL	SACKS/SK. YDS.	QH	FR	FF	INT./YDS.	PD
S	Baker, Budda	27	18	45	0	0.0/0.0	2	0	1	0/0	0
LB	Collins, Zaven	27	14	41	4	2.0/18.0	2	0	1	0/0	1
S	Thompson, Jalen	31	9	40	0	0.0/0.0	1	1	0	1/0	4
CB	Wilson, Marco	18	8	26	1	0.0/0.0	0	0	1	0/0	3
DL	Allen, Zach	11	14	25	4	2.0/20.0	9	0	0	0/0	5
СВ	Murphy Jr., Byron	18	6	24	3	0.5/5.0	1	2	0	0/0	2
LB	Simmons, Isaiah	17	7	24	0	0.0/0.0	1	0	1	0/0	2
LB	Golden, Markus	8	8	16	3	1.0/6.0	6	0	0	0/0	0
LB	Vigil, Nick	7	6	13	1	0.0/0.0	0	0	0	0/0	1
LB	Gardeck, Dennis	9	3	12	1	1.0/8.0	3	0	1	1/24	1
DL	Dogbe, Michael	6	6	12	0	0.0/0.0	0	0	0	0/0	0
LB	Niemann, Ben	5	5	10	1	0.0/0.0	0	1	0	0/0	0
DL	Lawrence, Rashard	7	2	9	3	0.0/0.0	0	0	1	0/0	0
DL	Watt, J.J.	6	3	9	4	2.5/23.0	4	0	0	0/0	3
DL	Fotu, Leki	3	6	9	0	0.0/0.0	0	0	0	0/0	0
LB	Thomas, Cameron	1	7	8	1	1.0/6.0	1	0	0	0/0	0
LB	Dimukeje, Victor	6	1	7	0	0.0/0.0	1	0	0	0/0	0
CB	Whittaker, Jace	5	2	7	0	0.0/0.0	0	0	0	0/0	1
LB	Vallejo, Tanner	3	3	6	0	0.0/0.0	0	0	0	0/0	1
LB	Kennard, Devon	1	2	3	0	0.0/0.0	1	0	0	0/0	0
LB	Turner, Ezekiel	2	0	2	0	0.0/0.0	0	0	1	0/0	0
DL	Ledbetter, Jonathan	1	1	2	0	0.0/0.0	0	0	0	0/0	0
CB	Mullen Jr., Trayvon	1	1	2	0	0.0/0.0	0	0	0	0/0	0
CB	Matthew, Christian	0	2	2	0	0.0/0.0	0	0	0	0/0	0
S	Banjo, Chris	1	0	1	0	0.0/0.0	0	1	0	0/0	0
LB	Sanders, Myjai	1	0	1	1	1.0/7.0	1	0	0	0/0	0
	TOTALS	222	134	356	27	11.0/93.0	33	5	7	2/24	24

POS.	PLAYER	TKL.	AST.	COMB.	
LB	Gardeck, Dennis	6	0	6	INT (0)
TE	Anderson, Stephen	4	2	6	FR (2)
LB	Turner, Ezekiel	2	2	4	(
СВ	Hamilton, Antonio	3	0	3	r
LB	Dimukeje, Victor	2	1	3	٦
LS	Brewer, Aaron	2	0	2	
LB	Vallejo, Tanner	1	1	2	(
RB	Benjamin, Eno	1	0	1	Safety (0)
CB	Mullen Jr., Trayvon	1	0	1	Surcey (C)
RB	Ward, Jonathan	1	0	1	FR (1)
S	Banjo, Chris	0	1	1	(
СВ	Matthew, Christian	0	1	1	
LB	Niemann, Ben	0	1	1	
	TOTALS	23	9	32	

## **DEFENSIVE SCORES**

(4:05) (Shotgun) D.Carr pass short left to H.Renfrow to ARZ 38 for 1 yard (I.Simmons). FUMBLES (I.Simmons), touched at ARZ 39, RECOVERED by ARZ-B.Murphy at ARZ 41. B.Murphy for 59 yards. The Replay Official reviewed the runner broke the plane ruling, and the play was Upheld. The ruling on the field stands. *@* LV (09/18/22)

(:59) (Punt formation) M.Dickson up the middle to SEA -4 for -14 yards (E.Turner). FUMBLES (E.Turner), RECOVERED by ARZ-C.Banjo at SEA -4. @ SEA (10/16/22)

## SPECIAL TEAMS BIG PLAYS

(:59) (Punt formation) M.Dickson up the middle to SEA -4 for -14 yards (E.Turner). FUMBLES (E.Turner), RECOVERED by ARZ-C.Banjo at SEA -4. @ SEA (10/16/22)

# CARDINALS GAME-BY-GAME OFFENSE

		2	2022 RE	GULAR	SEASON	CARDI	NALS G	GAME-	BY-GA	ME OF	FENS	E						
	09/11	09/18	09/25	10/02	10/09	10/16												
	vs. KC	@ LV	vs. LAR	@ CAR	vs. PHI	@ SEA	vs. NO	@ MIN	vs. SEA	@ LAR	vs. SF	vs. LAC	vs. NE	@ DEN	vs. TB	@ ATL	@ SF	Totals
FIRST DOWNS																		
Total	18 6	28 11	23 8	20 8	23 7	15 5												127 45
Rushing Passing	12	13	8 15	8 10	, 16	10												76
Penalty	0	4	0	2	0	0												6
THIRD DOWNS																		
Attempts	12	13	18	15	14	16												88
Converted Percentage	3 25.0%	3 23.1%	6 33 3%	6 40.0%	8 57.1%	4 25.0%												30 34.1%
FOURTH DOWNS	23.070	23.170	55.570	40.070	57.170	23.070												0
Attempts	4	5	5	2	1	5												22
Converted	3	3	4	0	1	1												12
Percentage	75.0%	60.0%	80.0%	0.0%	100.0%	20.0%												54.5%
TOT. OFFENSE Net Yards	282	413	365	338	363	315												2,076
Plays	63	78	81	70	69	71												432
Avg./Play	4.5	5.3	4.5	4.8	5.3	4.4												4.8
RUSHING																		
Net Yards	103 22	143 28	70 21	132 37	124 26	144												716 162
Rush. Att. Avg./Att.	22 4.7	28 5.1	3.3	37	26 4.8	28 5.1												4.4
PASSING	,	5.1	5.5	5.0	1.0	5.1												
Net Yards	179	270	295	206	239	171												1,360
Attempts	38	49	58	32	42	37												256
Completions	24 0	31 1	37 0	23 1	28 1	23 1												166 4
Intercepted Gross Yards	205	277	314	207	250	222												4 1,475
Sacked	3.0	1.0	2.0	1.0	1.0	6.0												14.0
Yards Lost	26	7	19	1	11	51												115
ADVANCES	22	20	24	27	26	20												100
Rushes Completions	22 24	28 31	21 37	37 23	26 28	28 23												162 166
Totals	46	59	58	60	54	51												328
Total Drives	11	9	9	12	9	11												61
PENALTIES	_		_	_	_													
Number Yards	5 49	12 120	6 50	7 61	2 15	6 53												38 348
FUMBLES	49	120	30	01	15	55												340
Number	3	0	1	2	0	3												9
Lost	0	0	0	0	0	1												1
PUNTING																		
Yards	255 5	136	160 4	170	196 4	162												1,079 23
Punts Net Avg.	5 42.2	3 38.7	4 29.0	3 40.7	4 43.5	4 38.5												25 38.8
Gross Avg.	51.0	45.3	40.0	56.7	49.0	40.5												46.9
SCORING																		
Points	21	29	12	26	17	9												114
Q1	0 7	0 0	0 6	0 3	0 10	3 0												3 26
Q2 Q3	Ó	7	3	7	0	6												23
Q4	14	16	3	16	7	0												56
ОТ	0	6	0	0	0	0												6
TD Rushing	1 2	2 1	0 0	1 2	1 1	0 0												5 6
TD Passing TD KO Returns	2	0	0	2	0	0												0
TD Punt Returns	0	0	0	0	0	0												0
TD Sp. Teams	0	0	0	0	0	1												1
TD Def. Returns	0 0	1 0	0	0	0	0												1 9
FG Attempts FG Made	0	0	4 4	2 2	2 1	1 1												8
Safety	0	0	0	0	0	0												0
2-Pt Attempts	2	2	0	1	0	0												5
2-Pt Made	1 25.10	2	0	0	0	0												3
Time of Possession	25:18	36:22	55:56	38:35	25:21	30:44												31:42

5



# CARDINALS GAME-BY-GAME DEFENSE

2022 REGULAR SEASON CARDINALS GAME-BY-GAME DEFENSE																		
	09/11	09/18	09/25	10/02	10/09	10/16												
	vs. KC	@ LV	vs. LAR	@ CAR	vs. PHI	@ SEA	vs. NO	@ MIN	vs. SEA	@ LAR	vs. SF	vs. LAC	vs. NE	@ DEN	vs. TB	@ ATL	@ SF	Totals
FIRST DOWNS	Re	2.4	L/ (I (	Criti		32/1	NO	IVIII V	32/1	L/ (I (	51	L/ (C		DEN	10	///	51	Totals
Total	33	20	15	11	24	19												122
Rushing	7	4	5	3	12	7												38
Passing	22 4	14	10 0	8 0	12 0	10												76
Penalty	4	2	U	0	0	2												8
THIRD DOWNS	8	11	8	10	13	14												64
Attempts Converted	° 5	6	о 3	2	6	4												26
Percentage	62.5%			20.0%	46.2%	28.6%												40.6%
FOURTH DOWNS																		
Attempts	1	0	0	3	1	1												6
Converted	1	0	0	1	1	0												3
Percentage	100.0%	0	0	33.3%	100.0%	0.0%												50.0%
TOT. OFFENSE																		
Net Yards	488	324	339	220	357	296												2,024
Plays	66	61	46	51	71	66												361
Avg./Play	7.4	5.3	7.4	4.3	5.0	4.5												5.6
RUSHING	128	80	100	40	139	136												623
Net Yards Rush. Att.	128 27	80 21	20	40 13	33	136 30												623 144
Avg./Att.	4.7	3.8	5.0	3.1	55 4.2	4.5												4.3
PASSING	T. /	5.0	5.0	5.1														
Net Yards	360	244	239	180	218	160												1,401
Attempts	39	39	25	36	36	31												206
Completions	30	25	18	22	26	20												141
Intercepted	0	0	0	2	0	0												2
Gross Yards	360	252	249	197	239	197												1,494
Sacked	0.0 0	1.0 8	1.0 10	2.0 17	2.0 21	5.0 37												11.0 93
Yards Lost ADVANCES	0	0	10	17	21	57												55
Rushes	27	21	20	13	33	30												144
Completions	30	25	18	22	26	20												141
Totals	57	46	38	35	59	50												285
Total Drives	10	9	10	11	9	12												61
PENALTIES																		
Number	3	10	6	6	3	6												34
Yards	25	68	35	76	30	44												278
FUMBLES	_	-		-		2												42
Number	5 1	2 1	1 1	2 1	1 0	2 1												13 5
Lost	1	1	T	1	0	T												3
<u>PUNTING</u> Yards	108	161	135	209	188	293												1,094
Punts	2	3	3	4	4	6												22
Net Avg.	44.5	46.7	41.0	49.3	44.5	43.0												44.8
Gross Avg.	54.0	53.7	45.0	52.3	47.0	48.8												49.7
SCORING																		
Points	44	23	20	16	20	19												142
Q1	14	7	10	0	7	3												41
Q2	9 14	13 3	3 7	10 0	7 3	6 3												48 30
Q3 Q4	14 7	3 0	0	6	3	3 7												23
OT	0	0	0	0	0	0												0
TD Rushing	1	0	2	0	2	1												6
TD Passing	5	2	0	1	0	0												8
TD KO Returns	0	0	0	0	0	0												0
TD Punt Returns	0 0	0 0	0 0	0 0	0 0	0 0												0
TD Sp. Teams TD Def. Returns	0	0	0	0	0	0												0 1
FG Attempts	1	3	2	1	2	4												13
FG Made	1	3	2	1	2	4												13
Safety	0	0	0	0	0	0												0
2-Pt Attempts	0	0	0	1	0	0												1
2-Pt Made	0	0	0	0	0	0												0 29:18
Time of Possession	34:42	29.47	20.04	21:25	34:39	29:16												29.10

# THE LAST TIME - REGULAR SEASON

## RUSHING

200 Yards Rushing

By Cardinals: 228, Beanie Wells at St. Louis, Nov. 27, 2011 (27 att., 1 TD) By Opponent: 228, Clinton Portis at Denver, Dec. 29, 2002 (24 att., 2 TD)

#### 150 Yards Rushing

By Cardinals: 164, Kenyan Drake at Dallas, Oct. 19, 2020 (20 att., 2 TD) By Opponent: 190, Rashaad Penny vs. Seattle, Jan. 9, 2022 (23 att., 1 TD)

### 100 Yards Rushing

By Cardinals: 100, Kyler Murray at Seattle Oct. 16, 2022 (10 att., 0 TD) By Opponent: 190, Rashaad Penny vs. Seattle, Jan. 9, 2022 (23 att., 1 TD)

### Two 100-Yard Rushers

By Cardinals: 126 yards, Ottis Anderson/102 yards, Wayne Morris at New Orleans, Oct. 5, 1980

By Opponent: 128 yards, Marshawn Lynch/108 yards, Robert Turbin at Seattle, Dec. 9, 2012

#### Four Rushing Touchdowns

By Cardinals: Kenyan Drake vs. Cleveland, Dec. 15, 2019 (5, 1, 1, 17 yards) By Opponent: Shaun Alexander at Seattle, Sep. 25, 2005 (25, 1, 1, 1 yards)

#### **Three Rushing Touchdowns**

By Cardinals: Kenyan Drake (4) vs. Cleveland, Dec. 15, 2019 (5, 1, 1, 17 yards) By Opponent: Todd Gurley at LA Rams, Sep. 16, 2018 (11, 1, 2 yards)

### **Two Rushing Touchdowns**

By Cardinals: James Conner vs. LA Rams, Dec. 13, 2021 (1, 8 yards) By Opponent: Jalen Hurts vs. Philadelphia, Oct. 9, 2022 (1, 1 yards)

## PASSING

500 Yards Passing By Cardinals: 522, Boomer Esiason at Washington, Nov. 10, 1996-OT (35 comp., 59 att.)

By Opponent: Never happened

## 400 Yards Passing

By Cardinals: 400, Kyler Murray vs. Minnesota, Sep. 19, 2021 (29 comp., 36 att.) By Opponent: 424, Jared Goff vs. LA Rams, Dec. 1, 2019 (32 comp., 43 att.)

#### 300 Yards Passing

By Cardinals: 314, Kyler Murray vs. LA Rams, Sep. 25, 2022 (37 comp., 58 att.) By Opponent: 360, Patrick Mahomes vs. Kansas City, Sep. 11, 2022 (30 comp., 39 att.)

#### Six Touchdown Passes

By Cardinals: Charley Johnson vs. New Orleans, Nov. 2, 1969 (32, 14, 28, 31, 26, 14 yards)

By Opponent: Brett Favre at NY Jets, Sep. 28, 2008 (12, 34, 2, 17, 40, 24 yards)

#### **Five Touchdown Passes**

By Cardinals: Kurt Warner at Chicago, Nov. 8, 2009 (11, 6, 17, 15, 4 yards) By Opponent: Patrick Mahomes vs. Kansas City, Sep. 11, 2022 (9, 3, 4, 1, 2 yards)

#### Four Touchdown Passes

By Cardinals: Kyler Murray at Cleveland, Oct. 17, 2021 (21, 13, 9, 14 yards) By Opponent: Patrick Mahomes vs. Kansas City, Sep. 11, 2022 (9, 3, 4, 1, 2 yards)

#### **Three Touchdown Passes**

By Cardinals: Kyler Murray vs. Houston, Oct. 24, 2021 (1, 5, 47 yards) By Opponent: Patrick Mahomes vs. Kansas City, Sep. 11, 2022 (9, 3, 4, 1, 2 yards)

#### RECEIVING

**200 Yards Receiving** By Cardinals: 217, Anquan Boldin at Detroit, Sep. 7, 2003 (10 rec., 2 TD) By Opponent: 200, Tyler Lockett vs. Seattle, Oct. 25, 2020 (15 rec., 3 TD)

## 150 Yards Receiving

By Cardinals: 169, DeAndre Hopkins vs. Philadelphia, Dec. 20, 2020 (9 rec., 1 TD) By Opponent: 200, Tyler Lockett vs. Seattle, Oct. 25, 2020 (15 rec., 3 TD)

#### 100 Yards Receiving

By Cardinals: 140, Marquise Brown vs. LA Rams, Sep. 25, 2022 (14 rec.) By Opponent: 121, Travis Kelce vs. Kansas City, Sep. 11, 2022 (8 rec., 1 TD)

#### **Two 100-Yard Receivers**

By Cardinals: 112, A.J. Green (5 rec.), 104, Christian Kirk (7 rec.) at Jacksonville, Sep. 26, 2021

By Opponent: 172, Robert Woods (13 rec.), 107, Tyler Higbee (7 rec., 1 TD) vs. LA Rams, Dec. 1, 2019

## Four Receiving Touchdowns

By Cardinals: Roy Green vs. Seattle, Nov. 13, 1983 (15, 23, 7, 63 yards) By Opponent: Earnest Gray vs. NY Giants, Sep. 7, 1980 (10, 37, 42, 20 yards)

### Three Receiving Touchdowns

By Cardinals: Christian Kirk at Tampa Bay, Nov. 10, 2019 (33, 69, 15 yards) By Opponent: Tyler Lockett vs. Seattle, Oct. 25, 2020 (3, 47, 3 yards)

#### Two Receiving Touchdowns

By Cardinals: Antoine Wesley at Dallas, Jan. 2, 2022 (1, 19 yards) By Opponent: Clyde Edwards-Helaire, Sep. 11, 2022 (3, 4 yards)

#### 10 or More Receptions in a Game

By Cardinals: Marquise Brown (14 for 140 yards) vs. LA Rams, Sep. 25, 2022 By Opponent: DeVonta Smith (10 for 87 yards) vs. Philadelphia, Oct. 9, 2022

## COMBOS

## 100-Yard Rusher/100-Yard Receiver

By Cardinals: Kenyan Drake, 100 rushing yards/DeAndre Hopkins, 127 receiving yards vs. Buffalo, Nov. 15, 2020

By Opponent: Latavius Murray, 102 rushing yards/Michael Thomas, 112 receiving yards at New Orleans, Oct. 27, 2019

### 100-Yard Rusher/Two 100-Yard Receivers

By Cardinals: Johnny Johnson, 103 rushing yards/Ernie Jones, 117 receiving yards/Roy Green, 120 receiving yards vs. Green Bay, Nov. 18, 1990 By Opponent: Marshawn Lynch, 113 rushing yards/Luke Willson, 139 receiving yards/Doug Baldwin, 113 receiving yards vs. Seattle, Dec. 21, 2014

### 100-Yard Rusher/100-Yard Receiver/300-Yard Passer

By Cardinals: Chris Johnson, 109 rushing yards/Michael Floyd, 106 receiving yards/Carson Palmer 374 passing yards at Cleveland, Nov. 1, 2015 By Opponent: Latavius Murray, 102 rushing yards/Michael Thomas, 112 receiving yards/Drew Brees, 373 passing yards at New Orleans, Oct. 27, 2019

### Two 100-Yard Receivers/300-Yard Passer

By Cardinals: A.J. Green, 112; Christian Kirk, 104; Kyler Murray, 316, at Jacksonville, Sep. 26, 2021 By Opponent: Robert Woods, 172; Tyler Higbee, 107; Jared Goff, 424 vs. LA Rams, Dec. 1, 2019

## SCORING

Four Total Touchdowns By Cardinals: Kenyan Drake vs. Cleveland, Dec. 15, 2019 (4 rush) By Opponent: Brian Westbrook at Philadelphia, Nov. 27, 2008 (2 rush, 2 rec.)

#### **Three Total Touchdowns**

By Cardinals: James Conner at San Francisco, Nov. 7, 2021 (2 rush, 1 rec.) By Opponent: Tyler Lockett vs. Seattle, Oct. 25, 2020 (3 rec.)

### **Two-Point Conversion**

By Cardinals: A.J. Green reception at Las Vegas, Sept. 18, 2022 By Opponent: Cedrick Wilson reception at Dallas, Jan. 2, 2022

#### **Multiple Two-Point Conversions**

By Cardinals: Kyler Murray run; A.J. Green reception at Las Vegas, Sept. 18, 2022 By Opponent: Todd Gurley run (2x); Malcom Brown reception vs. LA Rams Sep. 16, 2018

#### Safety

By Cardinals: Intentional grounding by Jalen Hurts in end zone vs. Philadelphia, Dec. 20, 2020

By Opponent: Intentional grounding by Kyler Murray in end zone vs. Indianapolis, Dec. 25, 2021

#### KICKING Six Field Goals

By Cardinals: Neil Rackers vs. San Francisco, Oct. 2, 2005 (40, 45, 48, 23, 43, 24 yards) By Opponent: Never happened

#### **Five Field Goals**

By Cardinals: Phil Dawson at Washington, Dec. 17, 2017 (40, 35, 19, 34, 32 yards) By Opponent: Robbie Gould vs. San Francisco, Oct. 1, 2017 (49, 39, 47, 48, 23 yards)

#### Four Field Goals

By Cardinals: Matt Prater vs. LA Rams, Sep. 25, 2022 (23, 43, 49, 31 yards) By Opponent: Jason Myers at Seattle, Oct. 16, 2021 (39, 27, 34, 32 yards)

### Three Field Goals

By Cardinals: Matt Prater vs. LA Rams, Sep. 25, 2022 (23, 43, 49, 31 yards) By Opponent: Jason Myers at Seattle, Oct. 16, 2022 (39, 27, 34, 32 yards)

El	
Missed	P

# THE LAST TIME - REGULAR SEASON

Missed Point-After-Touchdown By Cardinals: Matt Ammendola at Seattle, Oct. 16, 2022 (wide left) By Opponent: Justin Reid vs. Kansas City, Sep. 11, 2022 (wide right)	<b>Two Opponent Fumble Recoveries</b> By Cardinals: Jordan Hicks at San Francisco, Nov. 7, 2021 By Opponent: J.J. Watt vs. Houston, Nov. 10, 2013								
Blocked Punt By Cardinals: Ezekiel Turner vs. Philadelphia, Dec. 20, 2020 (Cameron Johnston punt) By Opponent: Michael Thomas at NY Giants, Oct. 20, 2019 (Andy Lee Punt)	TEAM SCORING         50 Points Scored By Team         By Cardinals: St. Louis 56 at Minnesota 14, Oct. 6, 1963         By Opponent: Arizona 0 at Seattle 58, Dec. 9, 2012								
Blocked Punt Return For Touchdown By Cardinals: Dennis Gardeck (Cameron Malveaux block) at Seattle, Dec. 30, 2018, 0 yards (Michael Dickson punt) By Opponent: Elijhaa Penny (Michael Thomas block) at NY Giants, Oct. 20, 2019, 0 yards (Andy Lee punt)	<ul> <li>40 Points Scored By Team</li> <li>By Cardinals: Arizona 44, at LA Rams 6, Jan. 1, 2017</li> <li>By Opponent: Arizona 21, vs. Kansas City 44, Sep. 11, 2022</li> <li>20 First-Quarter Points</li> <li>By Cardinals: 21 vs. San Francisco, Sep. 10, 2006</li> </ul>								
Blocked Field Goal Attempt By Cardinals: Rodney Gunter at Seattle, Dec. 24, 2016 (Steven Hauschka 45-yard attempt) By Opponent: A'Shawn Robinson at LA Rams, Jan. 3, 2021 (Mike Nugent 37-yard attempt)	By Opponent: 21 vs. Denver, Oct. 18, 2018 <b>20 Second-Quarter Points</b> By Cardinals: 21 at Dallas, Oct. 19, 2020 By Opponent: 20 vs. Philadelphia, Dec. 20, 2020								
Blocked Field Goal Attempt For Touchdown By Cardinals: Justin Bethel (Adrian Wilson block) vs. Chicago, Dec. 23, 2012, 82 yards (Olindo Mare kick) By Opponent: Mike Bass (Verlon Biggs block) at Washington, Sep. 24, 1972, 32 yards (Jim Bakken kick)	<ul> <li>20 Third-Quarter Points</li> <li>By Cardinals: 21 vs. Green Bay, Dec. 27, 2015</li> <li>By Opponent: 21 at San Francisco, Jan. 2, 2011</li> <li>20 Fourth-Quarter Points</li> <li>By Cardinals: 20 at Seattle, Dec. 24, 2016</li> </ul>								
RETURNS Punt Return For Touchdown By Cardinals: Ted Ginn, Jr. at NY Giants, Sep. 14, 2014, 71 yards (Steve Weatherford punt) By Opponent: Diontae Johnson vs. Pittsburgh, Dec. 8, 2019, 85 yards (Andy Lee punt)	By Opponent: 21 vs. LA Rams, Dec. 6, 2020 <b>30 One-Half Points</b> By Cardinals: 31 in first half vs. San Francisco, Sep. 27, 2015 By Opponent: 35 in first half vs. Denver, Oct. 18, 2018								
Kickoff Return For Touchdown By Cardinals: David Johnson at Chicago, Sep. 20, 2015, 108 yards (Robbie Gould	Score Touchdown In Each Quarter By Cardinals: at Cleveland, Oct. 17, 2021 (7, 16, 7, 7 points) By Opponent: vs. Kansas City, Sep. 11 2022 (14, 9, 14, 7 points)								
kickoff) By Opponent: Tyler Lockettt at Seattle, Dec. 31, 2017, 99 yards (Phil Dawson kickoff)	OFFENSE 500 Yards Total Offense By Cardinals: 503 vs. Minnesota, Sep. 19, 2021								
Interception Return For Touchdown By Cardinals: Byron Murphy Jr. at Jacksonville, Sep. 26, 2021 (29 yards, Trevor Lawrence pass) By Opponent: Frankie Luvu at Carolina, Oct. 2, 2022 (33 yards, Kyler Murray pass)	By Opponent: 572 vs. Seattle, Oct. 25, 2020 No Sacks/No Interceptions Allowed By Cardinals: vs. Indianapolis, Dec. 25, 2021 By Opponent via Kanaga City San 11, 2022								
<b>Fumble Return For Touchdown</b> By Cardinals: Chris Banjo at Seattle, Oct. 16, 2022 (fumble recovery in end zone on punt attempt, Matt Dickson fumble) By Opponent: Shaq Lawson vs. Miami, Nov. 8, 2020, 36 yards (Kyler Murray fumble)	By Opponent: vs. Kansas City, Sep. 11, 2022 DEFENSE Shutout By Cardinals: Arizona 23, vs. NY Giants 0, Dec. 24, 2017 (State Farm Stadium) By Opponent: Arizona 0, at LA Rams 34, Sep. 16, 2018 (Los Angeles Memorial Coliseum)								
DEFENSE									
Four Interceptions By Cardinals: Kwamie Lassiter vs. San Diego, Dec. 27, 1998 By Opponent: Never happened	Shutout At Home By Cardinals: Arizona 23, vs. NY Giants 0, Dec. 24, 2017 (State Farm Stadium) By Opponent: Arizona 0, vs. Seattle 38, Sep. 14, 2003 (Sun Devil Stadium)								
<b>Three Interceptions</b> By Cardinals: Antrel Rolle at Cincinnati, Nov. 18, 2007 By Opponent: Marcus Trufant at Seattle, Dec. 9, 2007	Shutout On The Road By Cardinals: Arizona 38, at Dallas 0, Nov. 16, 1970 (Cotton Bowl) By Opponent: Arizona 0, at LA Rams 34, Sep. 16, 2018 (Los Angeles Memorial Coliseum)								
<b>Two Interceptions</b> By Cardinals: Byron Murphy Jr. at Jacksonville, Sep. 26, 2021 By Opponent: Joe Haden vs. Pittsburgh, Dec. 8, 2019	MISCELLANEOUS Overtime Win At Home By Cardinals: vs. Seattle, Oct. 25, 2020, 37-34 (State Farm Stadium)								
Two Interceptions By Teammates By Cardinals: At Washington, Oct. 16, 1994 (Aeneas Williams and James Williams) By Opponent: At Seattle, Dec. 9, 2012 (Richard Sherman and Bobby Wagner)	By Opponent: Oct. 14, 2012 vs. Buffalo, 19-16 (State Farm Stadium) Overtime Win On The Road By Cardinals: Sep. 18, 2022 at Las Vegas, 29-23 (Allegiant Stadium)								
<b>Four Quarterback Sacks</b> By Cardinals: Chandler Jones (5.0) at Tennessee, Sep. 12, 2021 By Opponent: Cameron Wake (4.5) vs. Miami, Sep. 30, 2012	By Opponent: Nov. 7, 2010 at Minnesota, 27-24 (Metrodome) 10 Or More Penalties								
<b>Three Quarterback Sacks</b> By Cardinals: Markus Golden at San Francisco, Nov. 7, 2021 By Opponent: Aaron Donald vs. LA Rams, Dec. 13, 2021	By Cardinals: 12, at Las Vegas, Sep. 18, 2022 (120 yards) By Opponent: 10, at Las Vegas, Sep. 18, 2022 (68 yards) <b>Tie Game</b>								
Two Quarterback Sacks By Teammates By Cardinals: at Cleveland, Oct. 17, 2021 (Markus Golden 2.0, Jordan Hicks 2.0)	By Cardinals: Sep. 8, 2019 vs. Detroit, 27–27 Over 40:00 Time of Possession (Non-OT)								
By Opponent: vs. Carolina, Sep. 22, 2019 (Mario Addison 3.0, Christian Miller 2.0)	By Cardinals: 40:22 at Seattle, Nov. 21, 2021 By Opponent: 40:12 at San Francisco, Oct. 7, 2018								

Season Record 2-4	At Home	0-3 When won coin toss	1-1
In NFC West Games 0-2		<u>2-1</u> When lost coin toss	1-3
In NFC East Games 0-1	Outdoors	1-1 When scored first	0-1
In NFC North Games 0-0	Indoors	<u>1-3</u> When opp. scores first	2-3
In NFC South Games <u>1-0</u>	On Natural Gras		
In September <u>1-2</u>		When Cards out-rushed opponent	
In October <u>1-2</u>		When Cards out-passed opponent	2-3
In November 0-0			
In December 0-0		While wearing white jersey/white pants	1-1
In January <u>0-0</u>		While wearing white jersey/red pants	
		While wearing red jersey/white pants	0-1
With roof open at State Farm Stadium		While wearing red jersey/red pants	
With roof closed at State Farm Stadiu	m <u>0-3</u>	While wearing black jersey/white-black pants	0-1
When Yielding 20 Points or Less		When Tied at Halftime	<u>0-0</u>
When Scoring 20 Points or More		When Led at the End of 3 <sup>rd</sup> Quarter	0-0
When Led at Halftime		When Trailed at the End of 3 <sup>rd</sup> Quarter	
When Trailed at Halftime	2-4	When Tied at the End of 3 <sup>rd</sup> Quarter	<u>1-0</u>
When Arizona had a 100-yd rusher		When Arizona had a 300-yard passer	
When opp. had a 100-yd rusher		When opponent had a 300-yard passer	0-1
When Arizona had a 100-yd receiver		When Arizona won turnover margin	<u>1-2</u>
When opp. had a 100-yd receiver	0-1	When opponent won turnover margin	0-2

**Booth Initiated Reviews** 

...

Date	Орр	Explanation	Result
9-11	vs. KC	Reviewed the pass completion ruling for ARZ WR Greg Dortch-(Incomplete)	Reversed
9-18	@ LV	Reviewed the runner broke the plane ruling for ARZ WR Marquise Brown-(Short of goal line)	Reversed
		Reviewed the pass completion ruling for ARZ WR A.J. Green-(Incomplete)	Reversed
		Reviewed the pass completion ruling for ARZ WR A.J. Green	Upheld
		Reviewed the runner broke the plane ruling for ARZ CB Byron Murphy Jr.	Upheld
10-9	vs. PHI	Reviewed the interception ruling for ARZ S Jalen Thompson-(Incomplete)	Reversed
10-16	@ SEA	Reviewed the incomplete pass ruling for SEA TE Noah Fant	Upheld

		Arizona Instant Replay Challenges (0-0)	
Date	Орр	Explanation	Result
		Opponent Instant Replay Challenges (0-0)	
Date	qqQ	Explanation	Result
		Overtime Scoring Plays (1-0)	
Date	Орр	Play	
9-18	@ LV	CB Byron Murphy Jr. 59-yard fumble return for a touchdown	
		Arizona Defensive Touchdowns	
Date	Opp	Play	
9-18	@ LV	CB Byron Murphy Jr. 59-yard fumble return for a touchdown	
10-16	@ SEA	S Chris Banjo recovers fumble by SEA P Michael Dickson in endzone for a touchdown	
	•		
		Arizona Datum Tauakdauma	
Data	0	Arizona Return Touchdowns	
Date	Opp	Play	

S



#### CARDINALS MISCELLANEOUS STATS

		Arizona Two-Point Conversion Attempts (3-5)
Date	Орр	Play
9-11	vs. KC	Pass attempt from QB Kyler Murray to TE Zach Ertz is successful
		Pass attempt from QB Kyler Murray to WR A.J. Green is incomplete
9-18	@ LV	Run by Kyler Murray is successful
	-	Pass attempt from QB Kyler Murray to WR A.J. Green is successful
10-2	@ CAR	QB Kyler Murray is sacked
	0	

		Arizona Onside Kick Attempts/Recoveries (0-1)
Date	Орр	Play
9-25	vs. LAR	K Matt Prater onside kick is recovered by LAR TE Tyler Higbee

#### CARDINALS SCORING DRIVES

DATE	OPPONENT	ACQUIRED	DRIVE START	PLAYS	YARDS	Q	TIME	FIRST DOWNS	SCORING PLAY	ARI	ОРР
09/11	Kansas City	Kickoff	ARI 25	11	75	Q1	5:15	6	Q2: J. Conner: 2-yard run	7	14
		Kickoff	ARI 25	14	75	Q3	6:04	5	Q4: M. Brown: 6-yard pass from K.	15	37
		Kickoff	KC 48	6	48	Q4	2:28	3	Murray Z. Ertz: 6-yard pass from K. Murray	21	44
09/18	at Las Vegas	Punt	ARI 21	11	79	Q3	5:27	5	G. Dortch: 5-yard pass from K.	7	20
	-	Punt	ARI 46	9	54	Q4	3:54	4	Murray	15	23
		Punt	ARI 27	18	73	Q4	4:43	8	D. Williams: 1-yard run K. Murray: 3-yard run	23	23
09/25	L.A. Rams	Punt	ARI 30	19	65	Q2	9:30	5	M. Prater: 23-yard FG	3	13
		Punt	ARI 28	8	47	Q2	0:46	3	M. Prater: 43-yard FG	6	13
		Punt	ARI 11	16	58	Q3	7:47	4	M. Prater: 49-yard FG	9	13
		Fumble	ARI 3	17	84	Q4	5:32	6	M. Prater: 31-yard FG	12	20
10/02	at Carolina	Fumble	ARI 35	8	50	Q2	3:19	2	M. Prater: 33-yard FG	3	7
		Punt	ARI 11	9	89	Q3	5:08	5	Z. Ertz: 2-yard pass from K. Murray	10	10
		Punt	ARI 22	15	57	Q3	9:26	6	Q4: M. Prater: 39-yard FG	13	10
		Interception	CAR 5	2	5	Q4	0:42	1	K. Murray: 4-yard run	20	10
		Downs	CAR 31	3	31	Q4	1:36	1	M. Brown: 23-yard pass from K. Murray	26	10
10/09	Philadelphia	Punt	ARI 43	6	57	Q2	2:16	3	M. Brown: 25-yard pass from K.	7	14
10,05	- maacipina	Punt	ARI 7	16	91	Q2	3:22	5	Murray	10	14
		Punt	ARI 10	12	90	Q3	5:37	6	M. Ammendola: 20-yard FG	17	17
		. unit	/ 10		50	<b>_</b> 0	0.07	Ŭ	Q4: E. Benjamin: 11-yard run		
10/16	at Seattle	Kickoff	ARI 19	10	76	Q1	4:40	2	M. Ammendola: 23-yard FG	3	0
10/20	New Orleans										
10/30	at Minnesota										
11/06	Seattle								-		
11/13	at L.A. Rams										
11/21	San Francisco										
11/27	L.A. Chargers										
12/12	New England										
12/18	at Denver										
12/25	Tampa Bay										
01/01	at Atlanta										
01/08	at San Francisco										
	AVG			11.1	63.4		4:36	4.2			


CARDINALS 2022 REGULAR SEASON SCORING DRIVES



#### CARDINALS DEFENSIVE SUMMARIES

OP TACKEIPS PLAYER         NO. B. Baker         SACKS INTS         INTS         PRCEO FUMBLES PLAYER         RECOVEREO FUMBLES D. Gardeck         RECOVEREO FUMBLES INTS           1. Thompson M. Degbe 5         3         1         1         1         1           2. Collins         7         1         1         1         1           M. Degbe 5         5         1         1         1         1         1           M. Degbe 5         5         5         1         1         1         1         1           M. Degbe 5         5         5         1         1         1         1         1         1         1           M. Degbe 5         5         5         1         0         1				CARE	SEPTEMBER 1 DINALS VS. KANS L 44-2	AS CITY CI	HIEFS		
B. Baker 13	TOP TACKLERS		SACKS		INTS		FORCED FUMBLES	<b>RECOVERED FUMBLES</b>	
Thompson         9         No.         Flavemence         1         No.         Revence         1           M. Ogbb         5         SEPTEMBER 18, 2022         CARDINALS @ LAS VEGA SRADERS         Recovered Fumbles         Recovered Fumbles           PLAYER         NO.	PLAYER	NO.	PLAYER	NO.	PLAYER	NO.	PLAYER NO.	PLAYER NO	
Z. Collins         7         M. Wilson         1           M. Dogbe         5	B. Baker	13					D. Gardeck 1	B. Murphy Jr. 1	
M. Dogbe         5         September 18, 2022         Forced Fumbles         Recovered Fumbles           PLAYER         NO.         PLAYER	J. Thompson	9					R. Lawrence 1		
M. Oogbe 5 M. Wilson 5 M. Wilson 5 SerteMeter 18, 2022 CARDINALS QL AS VEGAS RAIDERS W 29-23 (OT) PLAYER NO. J. Thompson 10 J. Watt 1.0 SEPTEMBER 18, 2022 CARDINALS VS. LOS ANGELES RANS L. Collins 1 I. Simmons 11 S. Murphy Jr. 1 September 25, 2022 CARDINALS VS. LOS ANGELES RANS L. 20-12 TOP TACKLERS PLAYER NO. B. Baker 8 J. Watt 1.0 SEPTEMBER 25, 2022 CARDINALS VS. LOS ANGELES RANS L. 20-12 TOP TACKLERS PLAYER NO. B. Baker 8 J. Watt 1.0 J. Thompson 7 2. Collins 4 Z. Allen 3 N. Vigil 5 D. Gardeck 4 Z. Allen 3 N. October 8 B. Baker 5 J. Cardinal 4 Z. Allen 3 N. Golden 4 B. Nurphy Jr. 4 J. Thompson 1 J. Thompson 7 J. Thompson 7 SACKS NO. PLAYER NO. PLAYER NO. PLAYER NO. PLAYER NO. PLAYER NO. PLAYER NO. PLAYER NO. PLAYER NO. PLAYER NO. J. Thompson 1 J. Thomp		7					M. Wilson 1		
M. Wilson       5       South and a second s		5							
SEPTEMBER 13, 2022 (CARDINALS @ LAS VEGAS RAIDERS W 29-23 (OT)           FLAYER         NO. J. Thompson         FLAYER         NO. J. Watt         ILAYER         NO. J. September 25, 2022 CARDINALS VS. LOS ANGELES RAMS           SEPTEMBER 25, 2022 CARDINALS VS. LOS ANGELES RAMS           CARDINALS VS. LOS ANGELES RAMS           LOS ANGELES RAMS </td <td>-</td> <td>5</td> <td></td> <td></td> <td></td> <td></td> <td></td> <td></td>	-	5							
PLAYER         NO.         PLAYER         NO. <t< td=""><td></td><td></td><td></td><td>CAR</td><td>DINALS @ LAS V W 29-23 (</td><td>EGAS RAII</td><td></td><td></td></t<>				CAR	DINALS @ LAS V W 29-23 (	EGAS RAII			
J. Thompson         10         J. Watt         1.0         I.         Z. Collins         1         B. Murphy Jr.         1           Z. Collins         8         8         1         1. Simmons         1         1. Simmons         1           J. Toop TackLers         5         5         5         5         5         5         5         1         1. Simmons         1 <t< td=""><td></td><td></td><td></td><td></td><td>-</td><td></td><td></td><td></td></t<>					-				
Z. Collins       8       Interview       Interview       Interview       Interview         B. Baker       6       N. Yigil       5       SEPTEMBER 25, 2022       CARDINALS VS. LOS ANGELES RAMS       Interview       Interview       PLAYER       NO,       PLAYER       NO,       PLAYER       NO,       B. Baker       8       N. Watil       1.0       Interview       PLAYER       NO,       B. Baker       1.       Interview       NO,       Interview       PLAYER       NO,       Interview       NO,       Interview       PLAYER       NO,       Interview       NO,       Interview       NO,       Interview       NO,       Interview       NO,       Interview       NO,       Interview       Interview       NO,       Interview       Interview       NO,       Interview       NO,       Interview		-		-	PLAYER	NO.			
B Bater         6 N. Vigil         No.         Forces         Force	J. Thompson		J. Watt	1.0				B. Murphy Jr. 1	
N. Vigiti D. Gardeck         5         CA         Second September 25, 2022 CARDINALS VS. LOS ANGELES RAMS LOS ANGELES RAMS         FORCED FUMBLES         RECOVERED FUMBLES           PLAYER         NO. B. Baker         8         SACKS         INTS         PLAYER         NO. B. Baker         PLAYER         NO. D. Baker         PLAYER         NO. B. Baker         PLAYER         NO. D. Gardeck							I. Simmons 1		
D. Gardeck         4         SEPTEMBER 25, 2022 L 20-12         FORCED FUMBLES         RECOVERED FUMBLES           TOP TACKLERS         SACKS         INTS         FORCED FUMBLES         RECOVERED FUMBLES           PLAYER         NO. B. Baker         PLAYER         NO. J. Watt         PLAYER         NO. J. Watt         PLAYER         NO. B. Baker         FORCED FUMBLES         PLAYER         NO. D. Baker         RECOVERED FUMBLES           B. Murphy Jr.         4         0	B. Baker								
SEPTEMBER 25, 2022 CARDINALS VS. LOS ANGELES RAMS         CARDINALS VS. LOS ANGELES RAMS         TOP TACKLERS       RECOVERED FUMBLES         PLAYER       NO.       PLAYER       NO.       PLAYER       NO.       RECOVERED FUMBLES         J. Thompson       7       Z. Collins       4       Into       PLAYER       NO.       B. Baker       1. Thompson       1         COTOBER 2, 2022 CARDINALS @ CAROLINA PANTHERS         OCTOBER 2, 2022 CARDINALS @ CAROLINA PANTHERS         VEXTER       RECOVERD FUMBLES         PLAYER       NO.       RECOVERD FUMBLES         PLAYER       NO.       RECOVERD FUMBLES         CARDINALS @ CAROLINA PANTHERS         OCTOBER 2, 2022 CARDINALS @ CAROLINA PANTHERS         VEXTER       NO.       PLAYER       NO.         CARDINALS @ CAROLINA PANTHERS         VEXTER       NO.       PLAYER       NO.         VEXTER       NO.       PLAYER       NO.       RECOVERD FUMBLES          NO.	N. Vigil	5							
CARDINALS VS. LOS ANGELES RAMS L 20-12         TOP TACKLERS       SACKS       INTS       FORCED FUMBLES       RECOVERED FUMBLES         PLAYER       NO.       PLAYER       NO.       PLAYER       NO.       PLAYER       NO.         B. Baker       8       1.0       1.7       Baker       1       J. Thompson       1         J. Thompson       7       J. Watt       1.0       Baker       1       J. Thompson       1         Z. Collins       4       SACKS       COTOBER 2, 2022       CARDLINALS @ CAROLINA PANTHERS       RECOVERED FUMBLES         PLAYER       NO.       PLAYER       NO.       PLAYER       NO.         SACKS       INTS       FORCED FUMBLES       RECOVERED FUMBLES         PLAYER       NO.       PLAYER       NO.       PLAYER       NO.         Z. Collins       8       Z. Allen       1.0       D. Gardeck       1       B. Niemann       1         Z. Collins       3       CAROLINALS VS. PHILADELPHIA EAGLES       L 20-17       RECOVERED FUMBLES       PLAYER       NO.         S. Allen       10       Gardeck       1.0       INTS       FORCED FUMBLES       PLAYER       NO.         I. Simmons       13	D. Gardeck	4							
PLAYER         NO.         NO.         NO.         NO.         NO.         NO.<				CAR	DINALS VS. LOS	ANGELES R	AMS		
B. Baker         8         J. Watt         1.0         B. Baker         1         I. Thompson         1           J. Thompson         7         2. Collins         4         1         1         B. Baker         1         J. Thompson         1           Z. Collins         4         1	TOP TACKLERS		SACKS		INTS		FORCED FUMBLES		
I. Thompson         7         I. Note         I. Note <thi. note<="" th="">         I. Note         I</thi.>	PLAYER	NO.	PLAYER	NO.	PLAYER	NO.	PLAYER NO.	PLAYER NO	
Z. Collins     4     A     A     A     A       B. Murphy Jr.     4     A     A     A     A       Z. Allen     3     OCTOBER 2, 2022     CARDINALS @ CAROLINA PANTHERS     PLAYER       V 26-16       FORCED FUMBLES       PLAYER     NO.       Z. Collins     8     Z. Allen     1.0     D. Gardeck     1       Z. Allen     6     D. Gardeck     1.0     D. Gardeck     1       J. Thompson     1     J. Thompson     1     B. Niemann     1       B. Baker     5     OCTOBER 9, 2022     CARDINALS VS. PHILADELPHIA EAGLES     B. Niemann     1       CARDINALS VS. PHILADELPHIA EAGLES       L 20-17     TOP TACKLERS     PLAYER     NO.     PLAYER     NO.       PLAYER     NO.     PLAYER     NO.     PLAYER     NO.       Societa     1.0     D. Gardeck     1.0     PLAYER     NO.       PLAYER     NO.     PLAYER     NO.     PLAYER     NO.       Societa     1.0     Societa     NO.     PLAYER     NO.       Societa     1.0     Societa     Societa     PLAYER     NO.       Socinden     1.0     Societa     Societa </td <td>B. Baker</td> <td>8</td> <td>J. Watt</td> <td>1.0</td> <td></td> <td></td> <td>B. Baker 1</td> <td>J. Thompson 1</td>	B. Baker	8	J. Watt	1.0			B. Baker 1	J. Thompson 1	
B. Murphy Jr.       4       4       4       4         Z. Allen       3       0CTOBER 2, 2022 CARDINALS @ CAROLINA PANTHERS W 26-16       0CTOBER 2, 2022 CARDINALS @ CAROLINA PANTHERS W 26-16         PLAYER       NO.       B. Niemann       1       Immoson       1	J. Thompson	7							
Z. Allen       3       OCTOBER 2, 2022 CARDINALS @ CAROLINA PANTHERS W 26-16       RECOVERED FUMBLES         PLAYER       NO.       PLAYER </td <td>Z. Collins</td> <td>4</td> <td></td> <td></td> <td></td> <td></td> <td></td> <td></td>	Z. Collins	4							
Z. Allen       3       OCTOBER 2, 2022 CARDLINALS @ CARQLINA PANTHERS W 26-16       RECOVERED FUMBLES         PLAYER       NO.       PLAYER<	B. Murphy Jr.	4							
CARDINALS @ CAROLINA PANTHERS W 26-16         TOP TACKLERS       SACKS       INTS       FORCED FUMBLES       RECOVERED FUMBLES         PLAYER       NO.       PLAYER       NO.       D. Gardeck       1       B. Saker       1       B. Saker       1       D. Gardeck       1       J. Thompson       1       B. Niemann       1       B. Niemann       1       D. Gardeck       1       J. Thompson       1       B. Niemann       1       D. Gardeck		3							
PLAYER         NO.         PLAYER         NO.         PLAYER         NO.         PLAYER         NO.         PLAYER         NO.         PLAYER         NO.           Z. Collins         8         Z. Allen         1.0         D. Gardeck         1         B. Niemann         1           Z. Allen         6         D. Gardeck         1.0         J. Thompson         1         Herein         B. Niemann         1           B. Baker         5         M. Golden         4         Intromoson         1         Intromoson				CARE	DINALS @ CAROL	INA PANT.	HERS		
Z. Collins       8       Z. Allen       1.0       D. Gardeck       1.0       J. Gardeck       1.0       J. Thompson       1         Z. Allen       6       D. Gardeck       1.0       J. Thompson       1       Image: Second S	TOP TACKLERS		SACKS		INTS		FORCED FUMBLES	<b>RECOVERED FUMBLES</b>	
Z. Allen       6       D. Gardeck       1.0       J. Thompson       1         B. Baker       5       M. Golden       4       4       4         B. Niemann       3       0       0       0       0         OCTOBER 9, 2022 CARDINALS VS. PHILADELPHIA EAGLES L 20-17         TOP TACKLERS       SACKS       INTS       FORCED FUMBLES       PLAYER       NO.         J. Simmons       13       Z. Allen       1.0       8       NO.       PLAYER       NO.       NO.       PLAYER       NO.       NO.       PLAYER       NO.       PLAYER       NO.       NO.       PLAYER       NO.	PLAYER	NO.	PLAYER	NO.	PLAYER	NO.	PLAYER NO.	PLAYER NO	
B. Baker       5       Interpret       Interpret         M. Golden       4       4       4       4         B. Niemann       3       0       0       4         B. Niemann       3       0       0       0         OCTOBER 9, 2022 CARDINALS VS. PHILADELPHIA EAGLES L 20-17         TOP TACKLERS       SACKS       INTS       FORCED FUMBLES       RECOVERED FUMBLES         PLAYER       NO.       PLAYER       NO.       PLAYER       NO.       PLAYER       NO.         I. Simmons       13       Z. Allen       1.0       PLAYER       NO.       PLAYER       NO.         B. Murphy Jr.       9       B. Murphy Jr.       0.5       1       1       1       1         M. Wilson       8       B. Baker       7       0       1       1       1       1         OCTOBER 16, 2022 CARDINALS @ SEATTLE SEAHAWKS L 19-9         FORCED FUMBLES         PLAYER       NO.         PLAYER       NO.         PLAYER       NO.         SACKS       INTS       FORCED FUMBLES         PLAYER       NO.       PLAYER       NO.	Z. Collins	8	Z. Allen	1.0	D. Gardeck	1		B. Niemann 1	
M. Golden 4 B. Niemann 3 W. Golden 4 B. Niemann 3 CARDINALS VS. PHILADELPHIA EAGLES L 20-17 TOP TACKLERS SACKS INTS FORCED FUMBLES RECOVERED FUMBLES PLAYER NO. I. Simmons 13 J. Watt 0.5 M. Wilson 8 B. Baker 7 TOP TACKLERS SACKS OCTOBER 16, 2022 CARDINALS @ SEATTLE SEAHAWKS L 19-9 TOP TACKLERS SACKS INTS FORCED FUMBLES PLAYER NO. PLAYER NO. PLAYER NO. PLAYER NO. PLAYER NO. PLAYER NO. PLAYER NO. PLAYER NO. CCTOBER 16, 2022 CARDINALS @ SEATTLE SEAHAWKS L 19-9 TOP TACKLERS SACKS INTS FORCED FUMBLES PLAYER NO. PLAYER NO. C. Collins 9 X. Collins 2.0 M. Golden 8 M. Golden 1.0	Z. Allen	6	D. Gardeck	1.0	J. Thompson	1			
B. Niemann 3 OCTOBER 9, 2022 CARDINALS VS. PHILADELPHIA EAGLES L 20-17 TOP TACKLERS SACKS INTS FORCED FUMBLES PLAYER NO. I. Simmons 13 Z. Allen 1.0 B. Murphy Jr. 9 B. Murphy Jr. 0.5 Z. Allen 8 J. Watt 0.5 M. Wilson 8 B. Baker 7 COCTOBER 16, 2022 CARDINALS @ SEATTLE SEAHAWKS L 19-9 TOP TACKLERS SACKS INTS FORCED FUMBLES PLAYER NO. Z. Collins 9 Z. Collins 2.0 M. Golden 8	B. Baker	5							
B. Niemann       3       OCTOBER 9, 2022 CARDINALS VS. PHILADELPHIA EAGLES L 20-17       Recovered FUMBLes         TOP TACKLERS       SACKS       INTS       FORCED FUMBLES       Recovered FUMBLES         PLAYER       NO.       PLAYER       NO.       PLAYER       NO.         I. Simmons       13       Z. Allen       1.0       PLAYER       NO.         B. Murphy Jr.       9       B. Murphy Jr.       0.5       INTS       PLAYER       NO.         Z. Allen       8       J. Watt       0.5       INTS       INTS       FORCED FUMBLES         M. Wilson       8       B. Baker       7       OCTOBER 16, 2022 CARDINALS @ SEATTLE SEAHAWKS L 19-9       INTS       FORCED FUMBLES         TOP TACKLERS       SACKS       INTS       FORCED FUMBLES       RECOVERED FUMBLES         PLAYER       NO.       PLAYER       NO.       PLAYER       NO.         TOP TACKLERS       SACKS       INTS       FORCED FUMBLES       RECOVERED FUMBLES         PLAYER       NO.       Z. Collins       2.0       E. Turner       1       C. Banjo       1         M. Golden       8       M. Golden       1.0       E. Turner       1       C. Banjo       1	M. Golden	4							
OCTOBER 9, 2022 CARDINALS VS. PHILADELPHIA EAGLES L 20-17TOP TACKLERSSACKSINTSFORCED FUMBLESRECOVERED FUMBLESPLAYERNO.PLAYERNO.PLAYERNO.PLAYERNO.1. Simmons13Z. Allen1.0PLAYERNO.PLAYERNO.PLAYERNO.B. Murphy Jr.9B. Murphy Jr.0.5Image: Colored FUMBLESPLAYERNO.M. Wilson8J. Watt0.5Image: Colored FUMBLESImage: Colored FUMBLESB. Baker7Image: Colored FUMBLESOCTOBER 16, 2022 CCARDINALS @ SEATTLE SEAHAWKS L 19-9Image: Colored FUMBLESTOP TACKLERSSACKSINTSFORCED FUMBLESRECOVERED FUMBLESPLAYERNO.PLAYERNO.PLAYERNO.Z. Collins9Z. Collins2.0E. Turner1M. Golden8M. Golden1.0Image: Collins1		3							
PLAYER         NO.         PLAYER         NO.         PLAYER         NO.         PLAYER         NO.         PLAYER         NO.         PLAYER         NO.           I. Simmons         13         Z. Allen         1.0         - <td></td> <td></td> <td>ca cyc</td> <td>CARDI</td> <td>NALS VS. PHILA L 20-1</td> <td>DELPHIA E</td> <td>_</td> <td></td>			ca cyc	CARDI	NALS VS. PHILA L 20-1	DELPHIA E	_		
I. Simmons       13       Z. Allen       1.0									
B. Murphy Jr.       9       B. Murphy Jr.       0.5         Z. Allen       8       J. Watt       0.5         M. Wilson       8       J. Watt       0.5         B. Baker       7       7         OCTOBER 16, 2022 CARDINALS @ SEATTLE SEAHAWKS L 19-9         TOP TACKLERS       SACKS       INTS       FORCED FUMBLES       RECOVERED FUMBLES         PLAYER       NO.       PLAYER       NO.       PLAYER       NO.       PLAYER       NO.         Z. Collins       9       Z. Collins       2.0       E. Turner       1       C. Banjo       1         M. Golden       8       M. Golden       1.0       10       1       1       1					PLATER	NO.	PLATER NO.	PLATER NO	
Z. Allen8J. Watt0.5Image: Constraint of the second seco		-							
M. Wilson 8 B. Baker 7 7 CCTOBER 16, 2022 CARDINALS @ SEATTLE SEAHAWKS L 19-9 <u>TOP TACKLERS SACKS INTS FORCED FUMBLES RECOVERED FUMBLES</u> PLAYER NO. PLAYER NO. PLAYER NO. PLAYER NO. Z. Collins 9 M. Golden 8 M. Golden 1.0									
B. Baker7OCTOBER 16, 2022 CARDINALS @ SEATTLE SEAHAWKS L 19-9TOP TACKLERSSACKSINTSFORCED FUMBLESRECOVERED FUMBLESPLAYERNO.PLAYERNO.PLAYERNO.PLAYERNO.Z. Collins9Z. Collins2.0E. Turner1C. Banjo1M. Golden8M. Golden1.0			J. Watt	0.5					
<th colsect<="" td="" th<=""><td></td><td></td><td></td><td></td><td></td><td></td><td></td><td></td></th>	<td></td> <td></td> <td></td> <td></td> <td></td> <td></td> <td></td> <td></td>								
CARDINALS @ SEATTLE SEAHAWKS L 19-9TOP TACKLERSSACKSINTSFORCED FUMBLESRECOVERED FUMBLESPLAYERNO.PLAYERNO.PLAYERNO.PLAYERNO.Z. Collins9Z. Collins2.0E. Turner1C. Banjo1M. Golden8M. Golden1.0	B. Baker	7							
PLAYERNO.PLAYERNO.PLAYERNO.PLAYERNO.PLAYERNO.Z. Collins9Z. Collins2.0E. Turner1C. Banjo1M. Golden8M. Golden1.011111			_	CAR	DINALS @ SEAT	LE SEAHA	WKS	_	
Z. Collins9Z. Collins2.0E. Turner1C. Banjo1M. Golden8M. Golden1.0									
M. Golden 8 M. Golden 1.0				-	PLAYER	NO.			
	Z. Collins	9	Z. Collins				E. Turner 1	C. Banjo 1	
	M. Golden	8	M. Golden	1.0					
J. Inompson / M. Sanders I.U	J. Thompson	7	M. Sanders	1.0					
B. Baker 6 C. Thomas 1.0	B. Baker	6	C. Thomas	1.0					
M. Wilson 6	M. Wilson	6							

#### CARDINALS TURNOVER ANALYSIS



DATE	OPPONENT	2022 REGULAR SEASON - OFFENSIVE GIVEAWA TAKEAWAY	QTR.	SCORE	YD-LINE	RESULT
09/11	Kansas City	None				
09/18	at Las Vegas	K. Murray INT (A. Robertson)	2	0-17	LV-20	FG
09/25	L.A. Rams	None				
10/02	at Carolina	K. Murray INT (F. Luvu)	2	0-7	ARZ-33	TD
10/09	Philadelphia	K. Murray INT (C. Gardner-Johnson)	1	0-7	PHI-35	Punt
10/16	at Seattle	K. Murray fumble (C. Bryant FF; T. Woolen FR) K. Murray INT (T. Woolen)	3 4	3-12 9-19	SEA-19 SEA-25	Fumble Punt
10/20	New Orleans					
10/30	at Minnesota					
11/06	Seattle					
11/13	at L.A. Rams					
11/21	San Francisco					
11/27	L.A. Chargers					
12/12	New England					
12/18	at Denver					
12/25	Tampa Bay					
01/01	at Atlanta					
01/08	at San Francisco					

		2022 REGULAR SEASON - SPECIAL TEAMS/MISC TAKEAWA	YS			
DATE	OPPONENT	TAKEAWAY	QTR.	SCORE	YD-LINE	RESULT
10/16	at Seattle	C. Banjo FR (E. Turner FF)	3	9-12	SEA-(-4)	TD

	2022 REGULAR SEASON - TURNOVERS											
Offense:	5 Giveaways 10 Points (1 TD, 1 FG)	Ratio										
Defense:	6 Takeaways 19 Points (2 TD, 2 FG)	+2 (7 takeaways, 5 giveaways)										
Special Teams:	0 Giveaways 0 Points (0 TD, 0 FG)	Points Off Turnovers Ratio										
	1 Takeaway 6 Points (1 TD, 0 FG)	+15 (25 scored, 10 allowed)										



#### CARDINALS BIG PLAYS

			RUSHES				RECEPTIONS				RETURNS		
DATE	OPPONENT			QTR	RESULT		PLAYER	QTR	RESULT		PLAYER	QTR	RESULT
09/11	Kansas City	10	Kyler Murray	1	Punt	24	Greg Dortch	1	TD	44	Eno Benjamin (KR)	4	TD
		21	Kyler Murray	2	TD	26	Marquise Brown	2	Punt				
		16	Eno Benjamin	3	TD	22	Eno Benjamin	4	TD				
		14	Trace McSorley	4	Game								
09/18	at Las Vegas	10	Kyler Murray	3	TD	21	James Conner	2	INT	59t	Byron Murphy Jr. (FR)	5	Fumble
		30	Darrel Williams	4	Downs	29	Greg Dortch	3	TD				
						24	Marquise Brown	4	TD				
09/25	L.A. Rams	10	James Conner	4	FG	20	Marquise Brown	2	FG				
						30	Greg Dortch	2	FG				
10/02	at Carolina	15	Eno Benjamin	1	Downs	21	Marguise Brown	2	FG				
		13	Darrel Williams	3'	FG	23	Zach Ertz	3	TD				
		10	Kyler Murray	3	FG	23t	Marguise Brown	4	TD				
10/09	Philadelphia	13	James Conner	2	TD	25t	Marguise Brown	2	TD				
- 4		17	James Conner	2	FG	28	Rondale Moore	4	TD				
		13	Kyler Murray	4'	TD								
		11t	Eno Benjamin	4'	TD								
		15	Kyler Murray	4	Miss FG								
10/16	at Seattle	42	Kyler Murray	1	FG	26	Rondale Moore	1	FG				
10,10	acocatile	15	Kyler Murray	3	Downs	24	Marguise Brown	2	Punt				
		15	Kyler Murray	4	INT	32	Zach Ertz	3	Fumble				
			kyler maray			26	Marquise Brown	4	Downs				
10/20	New Orleans												
10/20	at Minnesota												
11/06	Seattle												
11/13	at L.A. Rams												
11/21	San Francisco												
11/27	L.A. Chargers												
12/12	New England												
12/18	at Denver												
12/25	Tampa Bay												
01/01	at Atlanta												
01/08	at San Francisco												
' rocult	within the same drive												

' - result within the same drive

OPPONENT BIG PLAYS



			RUSHES				RECEPTIONS				RETURNS		
DATE OPPO			PLAYER	QTR	RESULT		PLAYER	QTR	RESULT	GAIN	PLAYER	QTR	RESULT
09/11 Kansa		18	Clyde Edwards-Helaire	1	TD	25	Clyde Edwards-Helaire	1'	TD				
		18	Jerick McKinnon	3	TD	20	JuJu Smith-Schuster	1'	TD				
		11	Isiah Pacheco	4'	TD	35	Travis Kelce	3'	TD				
		19	Isiah Pacheco	4'	TD	30	Skyy Moore	3'	TD				
		22	Isiah Pacheco	4	Punt	26	Travis Kelce	3	TD				
09/18 at Las	s Vegas	13	Josh Jacobs	1	TD	20	Mack Hollins	1'	TD				
						23	Mack Hollins	1'	TD				
						20	Hunter Renfrow	2'	TD				
						23	Ameer Abdullah	2	TD				
09/25 L.A. F	Rams 2	20t	Cooper Kupp	1	TD	28	Kendall Blanton	1'	FG	31	Brandon Powell (KR)	2	Half
		14	Cam Akers	3'	TD	26	Ben Skowronek	1'	FG				
	:	14t	Cam Akers	3'	TD	26	Tyler Higbee	3	TD				
		12	Cam Akers	4	Fumble	32	Ben Skowronek	4	Fumble				
10/02 at Ca	rolina	10	Christian McCaffrey	1	Punt	34	Christian McCaffrey	4	TD	33t	Frankie Luvu (INT)	2	INT
		10	Christian McCaffrey	2'	INT						( )		
		11	DJ Moore	2	INT								
10/09 Phila	delphia	17	Jalen Hurts	2'	TD	22	DeVonta Smith	1'	TD				
-,		10	Jalen Hurts	2'	TD	20	DeVonta Smith	1'	TD				
		12	Miles Sanders	3'	FG	31	Dallas Goedert	3	Punt				
		13	Jalen Hurts	3'	FG								
		11	Kenneth Gainwell	4	FG								
10/16 at Se	attle	17	Kenneth Walker III	1'	FG	22	Marguise Goodwin	2	FG				
10,10 4030		34	Kenneth Walker III	1'	FG								
		24	Geno Smith	2	FG								
		21	Kenneth Walker III	3	FG								
		11t	Kenneth Walker III	4	TD								
10/20 New													
10/30 at Mi													
11/06 Seatt													
11/13 at L.A													
11/13 at L.P													
11/21 Jan 11/27 L.A. C													
12/12 New													
12/12 New 12/18 at De	<u> </u>					-				_			
			· · · · · · · · · · · · · · · · · · ·										
12/25 Tamp													
01/01 at At													
01/08 at Sa	n Francisco												



#### CARDINALS SCORING AND TAKEAWAY CHART

					CAR	DINALS					OPPO	ONENTS			POINT	OVERALL
DATE	OPPONENT	W/L/T	1ST	2ND	3RD	4TH	ОТ	TOTAL	1ST	2ND	3RD	4TH	ОТ	TOTAL	DIFF	RECORD
9/11	Kansas City	L	0	7	0	14		21	14	9	14	7		44	-23	0-1
9/18	at Las Vegas	w	0	0	7	16	6	29	7	13	3	0	0	23	+6	1-1
9/25	L.A. Rams	L	0	6	3	3		12	10	3	7	0		20	-8	1-2
10/2	at Carolina	w	0	3	7	16		26	0	10	0	6		16	+10	2-2
10/9	Philadelphia	L	0	10	0	7		17	7	7	3	3		20	-3	2-3
10/16	at Seattle	L	3	0	6	0		9	3	6	3	7		19	-10	2-4
10/20	New Orleans															
10/30	at Minnesota															
11/6	Seattle															
11/13	at L.A. Rams															
11/21	San Francisco															
11/27	L.A. Chargers															
12/12	New England															
12/18	at Denver															
12/25	Tampa Bay															
1/1	at Atlanta															
1/8	at San Francisco															
	2022 TOTALS	2-4	3	26	23	56	6	114	41	48	30	23	0	142	-28	2-4
	AVG/GAME		0.5	4.3	3.8	9.3	6.0	19.0	6.8	8.0	5.0	3.8	0.0	23.7	-4.7	

			2022 REGULAR SE	ASON TAKEAWAY/GIV	EAWAY CHART		
		ARI +/-	ARI	POINTS OFF	ARI	POINTS OFF	POINTS OFF
DATE	OPPONENT	RATIO	TAKEAWAYS	TAKEAWAYS	GIVEAWAYS	GIVEAWAYS	TO RATIO
09/11	Kansas City	+1	1 (1 FUM, 0 INT)	0	0 (0 FUM, 0 INT)	0	0
09/18	at Las Vegas	0	1 (1 FUM, 0 INT)	6	1 (0 FUM, 1 INT)	3	+3
09/25	L.A. Rams	+1	1 (1 FUM, 0 INT)	3	0 (0 FUM, 0 INT)	0	+3
10/02	at Carolina	+2	3 (1 FUM, 2 INT)	10	1 (0 FUM, 1 INT)	7	+3
10/09	Philadelphia	-1	0 (0 FUM, 0 INT)	0	1 (0 FUM, 1 INT)	0	0
10/16	at Seattle	-1	1 (1 FUM, 0 INT)	6	2 (1 FUM, 1 INT)	0	+6
10/20	New Orleans						
10/30	at Minnesota						
11/06	Seattle						
11/13	at L.A. Rams						
11/21	San Francisco						
11/27	L.A. Chargers						
12/12	New England						
12/18	at Denver						
12/25	Tampa Bay						
01/01	at Atlanta						
01/08	at San Francisco						
	TOTALS	+2	7 (5 FUM, 2 INT)	25	5 (1 FUM, 4 INT)	10	+15

#### POSSESSION BREAKDOWN

DATE	OPPONENT	STARTING QB	POSS	TD	PAT	2-PT	M-2PT	FG	FGA	FGM	BK-FG	PUNT	INT	FUM	SAF	DWNS	HF	GM	PTS	TD%	SCORE%	PTS/POSS
9/11	Kansas City	K. Murray	11	3	2	2	1	0	0	0	0	5	0	0	0	1	1	1	21	27.3	27.3	1.91
9/18	at Las Vegas	K. Murray	9	3	3	2	2	0	0	0	0	3	1	0	0	2	0	0	23	33.3	33.3	2.56
9/25	L.A. Rams	K. Murray	9	0	0	0	0	4	4	0	0	4	0	0	0	1	0	0	12	0.0	44.4	1.33
10/2	at Carolina	K. Murray	12	3	2	1	0	2	2	0	0	3	1	0	0	2	0	1	26	25.0	41.7	2.17
10/9	Philadelphia	K. Murray	9	2	2	0	0	1	2	1	0	4	1	0	0	0	0	0	17	22.2	33.3	1.89
10/16	at Seattle	K. Murray	11	0	0	0	0	1	1	0	0	4	1	1	0	3	0	1	3	0.0	9.1	0.27
10/20	New Orleans																					
10/30	at Minnesota																					
11/6	Seattle																					
11/13	at L.A. Rams																					
11/21	San Francisco																					
11/27	L.A. Chargers																					
12/12	New England																					
12/18	at Denver																					
12/25	Tampa Bay																					
1/1	at Atlanta																					
1/8	at San Francisco																					
	2022 TOTALS		61	11	9	5	3	8	9	1	0	23	4	1	0	9	1	3	102	<b>18.0</b>	31.1	1.67

DATE	OPPONENT	STARTING QB	POSS	TD	PAT	2-PT	M-2PT	FG	FGA	FGM	BK-FG	PUNT	INT	FUM	SAF	DWNS	HF	GM	PTS	TD%	SCORE%	PTS/POSS
9/11	Kansas City	P. Mahomes	10	6	5	0	0	1	1	0	0	2	0	1	0	0	0	0	44	60.0	70.0	4.40
9/18	at Las Vegas	D. Carr	9	2	2	0	0	3	3	0	0	3	0	1	0	0	0	0	23	22.2	55.6	2.56
9/25	L.A. Rams	M. Stafford	10	2	2	0	0	2	2	0	0	3	0	1	0	0	1	1	20	20.0	40.0	2.00
10/2	at Carolina	B. Mayfield	11	1	1	1	0	1	1	0	0	4	2	1	0	2	0	0	9	9.1	18.2	0.82
10/9	Philadelphia	J. Hurts	9	2	2	0	0	2	2	0	0	4	0	0	0	0	0	1	20	22.2	44.4	2.22
10/16	at Seattle	G. Smith	12	1	1	0	0	4	4	0	0	6	0	1	0	0	0	0	19	8.3	41.7	1.58
10/20	New Orleans																					
10/30	at Minnesota																					
11/6	Seattle																					
11/13	at L.A. Rams																					
11/21	San Francisco																					
11/27	L.A. Chargers																					
12/12	New England																					
12/18	at Denver																					
12/25	Tampa Bay																					
1/1	at Atlanta																					
1/8	at San Francisco																					
	2022 TOTALS		61	14	13	1	0	13	13	0	0	22	2	5	0	2	1	2	135	23.0	44.3	2.21

JJ

# E

### THIRD DOWN EFFICIENCY ANALYSIS

				CARDINALS 20	22 REGULAR	SEASON THIRE	DOWN EFFIC	ENCY				
					CA	RDINALS						
Date	Opponent	3rd & 1	3rd & 2	3rd & 3	3rd & 4	3rd & 5	3rd & 6	3rd & 7	3rd & 8	3rd & 9	3rd & 10+	Total
09/11	Kansas City	1/2	0/0	0/1	0/1	1/4	0/1	0/0	0/0	1/1	0/2	3/12
09/18	at Las Vegas	1/3	0/1	0/1	0/2	1/2	1/1	0/0	0/0	0/1	0/2	3/13
09/25	L.A. Rams	1/3	2/3	1/1	0/1	0/1	0/0	0/0	0/1	0/1	2/7	6/18
10/02	at Carolina	3/3	2/3	1/1	0/1	0/1	0/3	0/0	0/0	0/1	0/2	6/15
10/09	Philadelphia	2/3	0/0	2/2	0/1	1/1	1/1	0/1	1/1	0/1	1/3	8/14
10/16	at Seattle	0/0	0/0	0/2	1/1	0/1	2/5	1/1	0/1	0/0	0/5	4/16
10/20	New Orleans											
10/30	at Minnesota											
11/06	Seattle											
11/13	at L.A. Rams											
11/21	San Francisco											
11/27	L.A. Chargers											
12/12	New England											
12/18	at Denver											
12/25	Tampa Bay											
01/01	at Atlanta											
01/08	at San Francisco											
	TOTALS	8 / 14	4 / 7	4 / 8	1/7	3 / 10	4 / 11	1/2	1/3	1/5	3 / 21	30 / 88
		57.1%	57.1%	50.0%	14.3%	30.0%	36.4%	50.0%	33.3%	20.0%	14.3%	34.1%
		3RD 8	a 1-3: 16 / 29 =	55.2%	3RD 8	& 4-6: 8 / 28 =	28.6%		3RD & 7-10+:	6 / 31 = 19.4%	6	

OPPONENT 2022 REGULAR SEASON THIRD DOWN EFFICIENCY
OPPONENT

					OP	PONENT						
Date	Opponent	3rd & 1	3rd & 2	3rd & 3	3rd & 4	3rd & 5	3rd & 6	3rd & 7	3rd & 8	3rd & 9	3rd & 10+	Total
09/11	Kansas City	0/0	2/2	0/1	0/1	0/0	1/1	1/1	0/0	0/0	1/2	5/8
09/18	at Las Vegas	1/1	0/0	1/1	0/0	0/1	1/1	0/1	0/0	0/1	3/5	6/11
09/25	L.A. Rams	1/1	0/0	1/1	0/1	0/1	0/0	0/1	0/0	0/0	1/3	3/8
10/02	at Carolina	1/2	0/1	0/0	0/0	0/2	0/0	1/2	0/0	0/0	0/3	2/10
10/09	Philadelphia	3/4	0/1	1/1	0/0	0/1	0/0	0/1	0/1	0/0	2/4	6/13
10/16	at Seattle	1/2	0/1	0/0	1/1	1/1	1/2	0/1	0/1	0/0	0/5	4/14
10/20	New Orleans											
10/30	at Minnesota											
11/06	Seattle											
11/13	at L.A. Rams											
11/21	San Francisco											
11/27	L.A. Chargers											
12/12	New England											
12/18	at Denver											
12/25	Tampa Bay											
01/01	at Atlanta											
01/08	at San Francisco											
	TOTALS	7 / 10	2/5	3/4	1/3	1/6	3/4	2/7	0/2	0/1	7 / 22	26 / 64
		70.0%	40.0%	75.0%	33.3%	<b>16.7%</b>	75.0%	28.6%	0.0%	0.0%	31.8%	40.6%
		3RD &	a 1-3: 12 / 19 =	63.2%	3RD 8	k 4-6: 5 / 13 =	38.5%		3RD & 7-10+:	9 / 32 = 28.1%	6	

#### **RED ZONE BREAKDOWN**

								CARD	INALS									
						Miss			Blk/					Drive Ends	;		Score	
Date	Opponent	Pos	TD	PAT	2-Pt.	PAT	FG	FGA	MFG	INT	Fum	Dwns	Half	Game	Pts	TD%	Pct.	Pts/Poss
09/11	Kansas City	3	3	1	1	0	0	0	0	0	0	0	0	0	21	100.0	100.0	7.0
09/18	at Las Vegas	4	3	1	2	0	0	0	0	0	0	1	0	0	23	75.0	75.0	5.8
09/25	L.A. Rams	2	0	0	0	0	2	2	0	0	0	0	0	0	6	0.0	100.0	3.0
10/02	at Carolina	5	2	2	0	0	2	2	0	0	0	1	0	0	20	40.0	80.0	4.0
10/09	Philadelphia	2	1	1	0	0	1	1	0	0	0	0	0	0	10	50.0	100.0	5.0
10/16	at Seattle	2	0	0	0	0	1	1	0	0	0	1	0	0	3	0.0	50.0	1.5
10/20	New Orleans																	
10/30	at Minnesota																	
11/06	Seattle																	
11/13	at L.A. Rams																	
11/21	San Francisco																	
11/27	L.A. Chargers																	
12/12	New England																	
12/18	at Denver																	
12/25	Tampa Bay																	
01/01	at Atlanta																	
01/08	at San Francisco																	
	TOTALS	18	9	5	3	0	6	6	0	0	0	3	0	0	83	50.0	83.3	4.6

								OPPC	DNENT									
						Miss			Blk/					Drive Ends			Score	
Date	Opponent	Pos	TD	PAT	2-Pt.	PAT	FG	FGA	MFG	INT	Fum	Dwns	Half	Game	Pts	TD%	Pct.	Pts/Poss
09/11	Kansas City	6	6	5	0	1	0	0	0	0	0	0	0	0	41	100.0	100.0	6.8
09/18	at Las Vegas	4	2	2	0	0	2	2	0	0	0	0	0	0	20	50.0	100.0	5.0
09/25	L.A. Rams	3	1	1	0	0	1	1	0	0	1	0	0	0	10	33.3	66.7	3.3
10/02	at Carolina	1	1	0	0	0	0	0	0	0	0	0	0	0	6	100.0	100.0	6.0
10/09	Philadelphia	4	2	2	0	0	2	2	0	0	0	0	0	0	20	50.0	100.0	5.0
10/16	at Seattle	5	1	1	0	0	4	4	0	0	0	0	0	0	19	20.0	100.0	3.8
10/20	New Orleans																	
10/30	at Minnesota																	
11/06	Seattle																	
11/13	at L.A. Rams																	
11/21	San Francisco																	
11/27	L.A. Chargers																	
12/12	New England																	
12/18	at Denver																	
12/25	Tampa Bay																	
01/01	at Atlanta																	
01/08	at San Francisco																	
	TOTALS	23	13	11	0	1	9	9	0	0	1	0	0	0	116	56.5	95.7	5.0

## CARDINALS HIGHS AND LOWS

			OFFENSIVE			
HIGH	DATE	OPPONENT	CATEGORY	OPPONENT	DATE	LOW
29	9/18	at Las Vegas	Points	at Seattle	10/16	9
16	9/18	at Las Vegas	Points in a Quarter	vs. Kansas City	9/11	Ő
10	10/2	at Carolina		at Las Vegas	9/18	Ū
	10/2			vs. L.A. Rams	9/25	
				at Carolina	10/2	
				vs. Philadelphia	10/9	
				at Seattle	10/16	
23	9/18	at Las Vegas	Points in a Half	at Las Vegas	9/18	0
	10/2	at Carolina			-,	-
4	9/18	at Las Vegas	Total Touchdowns	vs. L.A. Rams	9/25	0
81	9/25	vs. L.A. Rams	Total Plays	vs. Kansas City	9/11	63
413	9/18	at Las Vegas	Total Net Yards	vs. Kansas City	9/11	282
28	9/18	at Las Vegas	Total First Downs	at Seattle	10/16	15
11	9/18	at Las Vegas	First Downs Rushing	at Seattle	10/16	5
16	10/9	vs. Philadelphia	First Downs Passing	at Carolina	10/2	10
	-		-	at Seattle	10/16	
4	9/18	at Las Vegas	First Down Penalties	vs. Kansas City	9/11	0
		_		vs. L.A. Rams	9/25	
				vs. Philadelphia	10/9	
				at Seattle	10/16	
57.1%	10/9	vs. Philadelphia	Third Down Efficiency	at Las Vegas	9/18	23.1%
5.3	9/18	at Las Vegas	Average Yards Per Play	at Seattle	10/16	4.4
	10/9	vs. Philadelphia	- · ·			
144	10/16	at Seattle	Total Net Yards Rushing	vs. L.A. Rams	9/25	70
37	10/2	at Carolina	Rushing Attempts	vs. L.A. Rams	9/25	21
5.1	9/18	at Las Vegas	Rushing Average Yards	vs. L.A. Rams	9/25	3.3
	10/16	at Seattle				
2	9/18	at Las Vegas	Rushing Touchdowns	vs. L.A. Rams	9/25	0
				at Seattle	10/16	
295	9/25	vs. L.A. Rams	Total Net Yards Passing	at Seattle	10/16	171
58	9/25	vs. L.A. Rams	Passing Attempts	at Carolina	10/2	32
37	9/25	vs. L.A. Rams	Passing Completions	at Carolina	10/2	23
				at Seattle	10/16	
2	9/11	vs. Kansas City	Passing Touchdowns	vs. L.A. Rams	9/25	0
	10/2	at Carolina		at Seattle	10/16	
6.2	10/2	at Carolina	Passing Yards Average	at Seattle	10/16	4
1	9/18	at Las Vegas	Passes Thrown for Interception	vs. Kansas City	9/11	0
	10/2	at Carolina		vs. L.A. Rams	9/25	
	10/9	vs. Philadelphia				
	10/16	at Seattle				
6	10/16	at Seattle	Times Sacked	at Las Vegas	9/18	1
				at Carolina	10/2	
-				vs. Philadelphia	10/9	-
6	10/16	at Seattle	QB Sacks	at Las Vegas	9/18	1
				at Carolina	10/2	
	10/10		Conde Vacuale Land	vs. Philadelphia	10/9	
51	10/16	at Seattle	Sack Yards Lost	at Carolina	10/2	1
5	9/11	vs. Kansas City	Total Punts	at Las Vegas	9/18	3
255	9/11	via Kanaga Citu	Total Punt Yards	at Carolina	10/2 9/18	136
		vs. Kansas City	Punt Gross Average Yards	at Las Vegas		40
56.7 43.5	10/2 10/9	at Carolina vs. Philadelphia	Punt Net Average Yards	vs. L.A. Rams vs. L.A. Rams	9/25 9/25	29
45.5	9/25	vs. L.A. Rams	Punt Returns	vs. Kansas City	9/25	1
5	10/2	at Carolina	Tunt neturns	vs. Philadelphia	10/9	1
	10/2	at Seattle		vs. i maacipma	10/5	
21	9/18	at Las Vegas	Punt Return Yards	vs. Kansas City	9/11	-1
10.5	9/18	at Las Vegas	Punt Return Yards Average	vs. Kansas City	9/11	-1.0
2	9/11	vs. Kansas City	Kickoff Returns	vs. L.A. Rams	9/25	-1.0
۲	9/18	at Las Vegas			5,25	~
	10/2	at Carolina				
	10/16	at Seattle				
68	9/11	vs. Kansas City	Kickoff Return Yards	vs. L.A. Rams	9/25	0
12	9/18	at Las Vegas	Total Penalties	vs. Philadelphia	10/9	2
120	9/18	at Las Vegas	Penalty Yards	vs. Philadelphia	10/9	15
3	9/11	vs. Kansas City	Total Fumbles	at Las Vegas	9/18	0
	10/16	at Seattle		vs. Philadelphia	10/9	
1	10/16	at Seattle	Fumbles Lost	vs. Kansas City	9/11	0
				at Las Vegas	9/18	
				vs. L.A. Rams	9/25	
				at Carolina	10/2	
				vs. Philadelphia	10/9	
38:35	10/2	at Carolina	Time of Possession	vs. Kansas City	9/11	25:18
2	10/16	at Seattle	Turnovers	vs. Kansas City	9/11	0
				vs. L.A. Rams	9/25	

CARDINALS HIGHS AND LOWS

HIGH	DATE	0000015117	DEFENSIVE	0000000	DATE	
	DATE	OPPONENT	CATEGORY	OPPONENT	DATE	LOW
44	9/11	vs. Kansas City	Points	at Carolina	10/2	16
14	9/11	vs. Kansas City	Points in a Quarter	at Las Vegas	9/18	0
				vs. L.A. Rams	9/25	
				at Carolina	10/2	
23	9/11	vs. Kansas City	Points in a Half	at Las Vegas	9/18	3
6	9/11	vs. Kansas City	Total Touchdowns	at Seattle	10/16	1
71	10/9	vs. Philadelphia	Total Plays	vs. L.A. Rams	9/25	46
488	9/11	vs. Kansas City	Total Net Yards	at Carolina	10/2	220
33	9/11	vs. Kansas City	Total First Downs	at Carolina	10/2	11
12	10/9	vs. Philadelphia	First Downs Rushing	at Carolina	10/2	3
22	9/11	vs. Kansas City	First Downs Passing	at Carolina	10/2	8
4		vs. Kansas City	First Down Penalties	vs. L.A. Rams	9/25	0
4	9/11	VS. Kalisas City	First Down Fenalties			0
				at Carolina	10/2	
62 50(	0/11	K C'I	Third David Efficiency	vs. Philadelphia	10/9	20.00/
62.5%	9/11	vs. Kansas City	Third Down Efficiency	at Carolina	10/2	20.0%
7.4	9/11	vs. Kansas City	Average Yards Per Play	at Carolina	10/2	4.3
	9/25	vs. L.A. Rams				
139	10/9	vs. Philadelphia	Total Net Yards Rushing	at Carolina	10/2	40
33	10/9	vs. Philadelphia	Rushing Attempts	at Carolina	10/2	13
5	9/25	vs. L.A. Rams	Rushing Average Yards	at Carolina	10/2	3.1
2	9/25	vs. L.A. Rams	Rushing Touchdowns	at Las Vegas	9/18	0
-	10/9	vs. Philadelphia		at Carolina	10/2	
360	9/11	vs. Kansas City	Total Net Yards Passing	at Seattle	10/16	160
			Passing Attempts			
39	9/11	vs. Kansas City	Passing Attempts	vs. L.A. Rams	9/25	25
	9/18	at Las Vegas			0 /07	
30	9/11	vs. Kansas City	Passing Completions	vs. L.A. Rams	9/25	18
5	9/11	vs. Kansas City	Passing Touchdowns	vs. L.A. Rams	9/25	0
				vs. Philadelphia	10/9	
				at Seattle	10/16	
9.2	9/11	vs. Kansas City	Passing Yards Average	at Seattle	10/16	4.4
	9/25	vs. L.A. Rams	<b>U U</b>			
2	10/2	at Carolina	Passes Thrown for Interception	vs. Kansas City	9/11	0
2	10/2	ut caronna		at Las Vegas	9/18	l .
				vs. L.A. Rams	9/25	
				vs. Philadelphia	10/9	
_				at Seattle	10/16	
5	10/16	at Seattle	Times Sacked	vs. Kansas City	9/11	0
5	10/16	at Seattle	QB Sacks	vs. Kansas City	9/11	0
37	10/16	at Seattle	Sack Yards Lost	vs. Kansas City	9/11	0
6	10/16		Tatal Durate			
0	10/16	at Seattle	Total Punts	vs. Kansas City	9/11	2
		at Seattle at Seattle	Total Punts Total Punt Yards			
293	10/16	at Seattle	Total Punt Yards	vs. Kansas City	9/11	108
293 54	10/16 9/11	at Seattle vs. Kansas City	Total Punt Yards Punt Gross Average Yards	vs. Kansas City vs. L.A. Rams	9/11 9/25	108 45
293 54 49.3	10/16 9/11 10/2	at Seattle vs. Kansas City at Carolina	Total Punt Yards Punt Gross Average Yards Punt Net Average Yards	vs. Kansas City vs. L.A. Rams vs. L.A. Rams	9/11 9/25 9/25	108 45 41
293 54 49.3 5	10/16 9/11 10/2 9/11	at Seattle vs. Kansas City at Carolina vs. Kansas City	Total Punt Yards Punt Gross Average Yards Punt Net Average Yards Punt Returns	vs. Kansas City vs. L.A. Rams vs. L.A. Rams at Las Vegas	9/11 9/25 9/25 9/18	108 45 41 0
293 54 49.3	10/16 9/11 10/2 9/11 9/11	at Seattle vs. Kansas City at Carolina vs. Kansas City vs. Kansas City	Total Punt Yards Punt Gross Average Yards Punt Net Average Yards	vs. Kansas City vs. L.A. Rams vs. L.A. Rams	9/11 9/25 9/25	108 45 41
293 54 49.3 5 44	10/16 9/11 10/2 9/11 9/11 9/25	at Seattle vs. Kansas City at Carolina vs. Kansas City vs. Kansas City vs. L.A. Rams	Total Punt Yards Punt Gross Average Yards Punt Net Average Yards Punt Returns Punt Return Yards	vs. Kansas City vs. L.A. Rams vs. L.A. Rams at Las Vegas at Las Vegas	9/11 9/25 9/25 9/18 9/18	108 45 41 0 0
293 54 49.3 5 44 14.0	10/16 9/11 10/2 9/11 9/11 9/25 10/2	at Seattle vs. Kansas City at Carolina vs. Kansas City vs. Kansas City vs. L.A. Rams at Carolina	Total Punt Yards Punt Gross Average Yards Punt Net Average Yards Punt Returns Punt Return Yards Punt Return Yards Average	vs. Kansas City vs. L.A. Rams vs. L.A. Rams at Las Vegas at Las Vegas at Las Vegas	9/11 9/25 9/25 9/18 9/18 9/18	108 45 41 0 0
293 54 49.3 5 44	10/16 9/11 10/2 9/11 9/11 9/25	at Seattle vs. Kansas City at Carolina vs. Kansas City vs. Kansas City vs. L.A. Rams	Total Punt Yards Punt Gross Average Yards Punt Net Average Yards Punt Returns Punt Return Yards	vs. Kansas City vs. L.A. Rams vs. L.A. Rams at Las Vegas at Las Vegas at Las Vegas at Las Vegas	9/11 9/25 9/25 9/18 9/18 9/18 9/18	108 45 41 0 0
293 54 49.3 5 44 14.0	10/16 9/11 10/2 9/11 9/11 9/25 10/2	at Seattle vs. Kansas City at Carolina vs. Kansas City vs. Kansas City vs. L.A. Rams at Carolina	Total Punt Yards Punt Gross Average Yards Punt Net Average Yards Punt Returns Punt Return Yards Punt Return Yards Average	vs. Kansas City vs. L.A. Rams vs. L.A. Rams at Las Vegas at Las Vegas at Las Vegas	9/11 9/25 9/25 9/18 9/18 9/18 9/18 9/18 10/9	108 45 41 0 0
293 54 49.3 5 44 14.0 4	10/16 9/11 10/2 9/11 9/11 9/25 10/2 10/2	at Seattle vs. Kansas City at Carolina vs. Kansas City vs. Kansas City vs. L.A. Rams at Carolina	Total Punt Yards Punt Gross Average Yards Punt Net Average Yards Punt Returns Punt Return Yards Punt Return Yards Average Kickoff Returns	vs. Kansas City vs. L.A. Rams vs. L.A. Rams at Las Vegas at Las Vegas at Las Vegas at Las Vegas	9/11 9/25 9/25 9/18 9/18 9/18 9/18 10/9 10/16	108 45 41 0 0
293 54 49.3 5 44 14.0 4	10/16 9/11 10/2 9/11 9/11 9/25 10/2 10/2	at Seattle vs. Kansas City at Carolina vs. Kansas City vs. Kansas City vs. L.A. Rams at Carolina at Carolina	Total Punt Yards Punt Gross Average Yards Punt Net Average Yards Punt Returns Punt Return Yards Punt Return Yards Average Kickoff Returns	vs. Kansas City vs. L.A. Rams vs. L.A. Rams at Las Vegas at Las Vegas at Las Vegas at Las Vegas ys. Philadelphia at Seattle	9/11 9/25 9/25 9/18 9/18 9/18 9/18 10/9 10/16	108 45 41 0 0
293 54 49.3 5 44 14.0	10/16 9/11 10/2 9/11 9/11 9/25 10/2	at Seattle vs. Kansas City at Carolina vs. Kansas City vs. Kansas City vs. L.A. Rams at Carolina	Total Punt Yards Punt Gross Average Yards Punt Net Average Yards Punt Returns Punt Return Yards Punt Return Yards Average	vs. Kansas City vs. L.A. Rams vs. L.A. Rams at Las Vegas at Las Vegas at Las Vegas st. Las Vegas vs. Philadelphia at Seattle at Las Vegas	9/11 9/25 9/25 9/18 9/18 9/18 9/18 10/9 10/16 9/18	108 45 41 0 0
293 54 49.3 5 44 14.0 4	10/16 9/11 10/2 9/11 9/11 9/25 10/2 10/2	at Seattle vs. Kansas City at Carolina vs. Kansas City vs. Kansas City vs. L.A. Rams at Carolina at Carolina	Total Punt Yards Punt Gross Average Yards Punt Net Average Yards Punt Returns Punt Return Yards Punt Return Yards Average Kickoff Returns	vs. Kansas City vs. L.A. Rams vs. L.A. Rams at Las Vegas at Las Vegas at Las Vegas vs. Philadelphia at Seattle at Las Vegas vs. Philadelphia	9/11 9/25 9/25 9/18 9/18 9/18 10/9 10/16 9/18 10/9	108 45 41 0 0
293 54 49.3 5 44 14.0 4 62	10/16 9/11 10/2 9/11 9/11 9/25 10/2 10/2 10/2	at Seattle vs. Kansas City at Carolina vs. Kansas City vs. Kansas City vs. L.A. Rams at Carolina at Carolina at Carolina	Total Punt Yards Punt Gross Average Yards Punt Net Average Yards Punt Returns Punt Return Yards Punt Return Yards Average Kickoff Returns Kickoff Return Yards	vs. Kansas City vs. L.A. Rams vs. L.A. Rams at Las Vegas at Las Vegas at Las Vegas vs. Philadelphia at Seattle at Las Vegas vs. Philadelphia at Seattle	9/11 9/25 9/25 9/18 9/18 9/18 10/9 10/16 9/18 10/9 10/16	108 45 41 0 0 0
293 54 49.3 5 44 14.0 4	10/16 9/11 10/2 9/11 9/11 9/25 10/2 10/2	at Seattle vs. Kansas City at Carolina vs. Kansas City vs. Kansas City vs. L.A. Rams at Carolina at Carolina	Total Punt Yards Punt Gross Average Yards Punt Net Average Yards Punt Returns Punt Return Yards Punt Return Yards Average Kickoff Returns	vs. Kansas City vs. L.A. Rams vs. L.A. Rams at Las Vegas at Las Vegas at Las Vegas vs. Philadelphia at Seattle at Las Vegas vs. Philadelphia at Seattle vs. Philadelphia at Seattle vs. Kansas City	9/11 9/25 9/25 9/18 9/18 9/18 9/18 10/9 10/16 9/18 10/9 10/16 9/11	108 45 41 0 0
293 54 49.3 5 44 14.0 4 62 10	10/16 9/11 10/2 9/11 9/11 9/25 10/2 10/2 10/2 9/18	at Seattle vs. Kansas City at Carolina vs. Kansas City vs. Kansas City vs. L.A. Rams at Carolina at Carolina at Carolina at Las Vegas	Total Punt Yards Punt Gross Average Yards Punt Net Average Yards Punt Returns Punt Return Yards Punt Return Yards Average Kickoff Returns Kickoff Return Yards Total Penalties	vs. Kansas City vs. L.A. Rams vs. L.A. Rams at Las Vegas at Las Vegas at Las Vegas vs. Philadelphia at Seattle at Las Vegas vs. Philadelphia at Seattle vs. Philadelphia at Seattle vs. Kansas City vs. Philadelphia	9/11 9/25 9/25 9/18 9/18 9/18 9/18 10/9 10/16 9/18 10/9 10/16 9/11 10/9	108 45 41 0 0 0 0 0 3
293 54 49.3 5 44 14.0 4 62 10 76	10/16 9/11 10/2 9/11 9/11 9/25 10/2 10/2 10/2 10/2 9/18 10/2	at Seattle vs. Kansas City at Carolina vs. Kansas City vs. Kansas City vs. L.A. Rams at Carolina at Carolina at Carolina at Las Vegas at Carolina	Total Punt Yards Punt Gross Average Yards Punt Net Average Yards Punt Returns Punt Return Yards Punt Return Yards Average Kickoff Returns Kickoff Return Yards Total Penalties Penalty Yards	vs. Kansas City vs. L.A. Rams vs. L.A. Rams at Las Vegas at Las Vegas at Las Vegas vs. Philadelphia at Seattle at Las Vegas vs. Philadelphia at Seattle vs. Kansas City vs. Kansas City	9/11 9/25 9/25 9/18 9/18 9/18 9/18 10/9 10/16 9/18 10/9 10/16 9/11 10/9 9/11	108 45 41 0 0 0 0 0 3 3 25
293 54 49.3 5 44 14.0 4 62 10	10/16 9/11 10/2 9/11 9/11 9/25 10/2 10/2 10/2 9/18	at Seattle vs. Kansas City at Carolina vs. Kansas City vs. Kansas City vs. L.A. Rams at Carolina at Carolina at Carolina at Las Vegas	Total Punt Yards Punt Gross Average Yards Punt Net Average Yards Punt Returns Punt Return Yards Punt Return Yards Average Kickoff Returns Kickoff Return Yards Total Penalties	vs. Kansas City vs. L.A. Rams vs. L.A. Rams at Las Vegas at Las Vegas at Las Vegas vs. Philadelphia at Seattle at Las Vegas vs. Philadelphia at Seattle vs. Kansas City vs. Philadelphia vs. Ransas City vs. L.A. Rams	9/11 9/25 9/25 9/18 9/18 9/18 9/18 10/9 10/16 9/18 10/9 10/16 9/11 10/9 9/11 10/9	108 45 41 0 0 0 0 0 3
293 54 49.3 5 44 14.0 4 62 10 76 5	10/16 9/11 10/2 9/11 9/11 9/15 10/2 10/2 10/2 9/18 10/2 9/11	at Seattle vs. Kansas City at Carolina vs. Kansas City vs. Kansas City vs. L.A. Rams at Carolina at Carolina at Carolina at Las Vegas at Carolina vs. Kansas City	Total Punt Yards Punt Gross Average Yards Punt Net Average Yards Punt Returns Punt Return Yards Punt Return Yards Average Kickoff Returns Kickoff Return Yards Total Penalties Penalty Yards Total Fumbles	vs. Kansas City vs. L.A. Rams vs. L.A. Rams at Las Vegas at Las Vegas at Las Vegas vs. Philadelphia at Seattle at Las Vegas vs. Philadelphia at Seattle vs. Kansas City vs. Philadelphia vs. Kansas City vs. La. Rams vs. Philadelphia	9/11 9/25 9/25 9/18 9/18 9/18 9/18 10/9 10/16 9/18 10/9 10/16 9/11 10/9 9/11 9/25 10/9	108 45 41 0 0 0 0 0 3 25 1
293 54 49.3 5 44 14.0 4 62 10 76	10/16 9/11 10/2 9/11 9/11 9/25 10/2 10/2 10/2 9/18 10/2 9/11 9/11	at Seattle vs. Kansas City at Carolina vs. Kansas City vs. Kansas City vs. L.A. Rams at Carolina at Carolina at Carolina at Las Vegas at Carolina	Total Punt Yards Punt Gross Average Yards Punt Net Average Yards Punt Returns Punt Return Yards Punt Return Yards Average Kickoff Returns Kickoff Return Yards Total Penalties Penalty Yards	vs. Kansas City vs. L.A. Rams vs. L.A. Rams at Las Vegas at Las Vegas at Las Vegas vs. Philadelphia at Seattle at Las Vegas vs. Philadelphia at Seattle vs. Kansas City vs. Philadelphia vs. Ransas City vs. L.A. Rams	9/11 9/25 9/25 9/18 9/18 9/18 9/18 10/9 10/16 9/18 10/9 10/16 9/11 10/9 9/11 10/9	108 45 41 0 0 0 0 0 3 3 25
293 54 49.3 5 44 14.0 4 62 10 76 5	10/16 9/11 10/2 9/11 9/11 9/25 10/2 10/2 10/2 9/18 10/2 9/11 9/11	at Seattle vs. Kansas City at Carolina vs. Kansas City vs. Kansas City vs. L.A. Rams at Carolina at Carolina at Carolina at Las Vegas at Carolina vs. Kansas City vs. Kansas City	Total Punt Yards Punt Gross Average Yards Punt Net Average Yards Punt Returns Punt Return Yards Punt Return Yards Average Kickoff Returns Kickoff Return Yards Total Penalties Penalty Yards Total Fumbles	vs. Kansas City vs. L.A. Rams vs. L.A. Rams at Las Vegas at Las Vegas at Las Vegas vs. Philadelphia at Seattle at Las Vegas vs. Philadelphia at Seattle vs. Kansas City vs. Philadelphia vs. Kansas City vs. La. Rams vs. Philadelphia	9/11 9/25 9/25 9/18 9/18 9/18 9/18 10/9 10/16 9/18 10/9 10/16 9/11 10/9 9/11 9/25 10/9	108 45 41 0 0 0 0 0 3 25 1
293 54 49.3 5 44 14.0 4 62 10 76 5	10/16 9/11 10/2 9/11 9/11 9/25 10/2 10/2 10/2 9/18 10/2 9/11 9/11 9/11 9/18	at Seattle vs. Kansas City at Carolina vs. Kansas City vs. Kansas City vs. L.A. Rams at Carolina at Carolina at Carolina at Las Vegas at Carolina vs. Kansas City vs. Kansas City at Las Vegas	Total Punt Yards Punt Gross Average Yards Punt Net Average Yards Punt Returns Punt Return Yards Punt Return Yards Average Kickoff Returns Kickoff Return Yards Total Penalties Penalty Yards Total Fumbles	vs. Kansas City vs. L.A. Rams vs. L.A. Rams at Las Vegas at Las Vegas at Las Vegas vs. Philadelphia at Seattle at Las Vegas vs. Philadelphia at Seattle vs. Kansas City vs. Philadelphia vs. Kansas City vs. La. Rams vs. Philadelphia	9/11 9/25 9/25 9/18 9/18 9/18 9/18 10/9 10/16 9/18 10/9 10/16 9/11 10/9 9/11 9/25 10/9	108 45 41 0 0 0 0 0 3 25 1
293 54 49.3 5 44 14.0 4 62 10 76 5	10/16 9/11 10/2 9/11 9/11 9/25 10/2 10/2 10/2 9/18 10/2 9/11 9/11 9/11 9/15	at Seattle vs. Kansas City at Carolina vs. Kansas City vs. Kansas City vs. L.A. Rams at Carolina at Carolina at Carolina at Las Vegas at Carolina vs. Kansas City vs. Kansas City at Las Vegas vs. L.A. Rams	Total Punt Yards Punt Gross Average Yards Punt Net Average Yards Punt Returns Punt Return Yards Punt Return Yards Average Kickoff Returns Kickoff Return Yards Total Penalties Penalty Yards Total Fumbles	vs. Kansas City vs. L.A. Rams vs. L.A. Rams at Las Vegas at Las Vegas at Las Vegas vs. Philadelphia at Seattle at Las Vegas vs. Philadelphia at Seattle vs. Kansas City vs. Philadelphia vs. Kansas City vs. La. Rams vs. Philadelphia	9/11 9/25 9/25 9/18 9/18 9/18 9/18 10/9 10/16 9/18 10/9 10/16 9/11 10/9 9/11 9/25 10/9	108 45 41 0 0 0 0 0 3 25 1
293 54 49.3 5 44 14.0 4 62 10 76 5	10/16 9/11 10/2 9/11 9/11 9/25 10/2 10/2 10/2 9/18 10/2 9/11 9/11 9/11 9/18 9/25 10/2	at Seattle vs. Kansas City at Carolina vs. Kansas City vs. Kansas City vs. L.A. Rams at Carolina at Carolina at Carolina at Las Vegas at Carolina vs. Kansas City vs. Kansas City at Las Vegas vs. L.A. Rams at Carolina	Total Punt Yards Punt Gross Average Yards Punt Net Average Yards Punt Returns Punt Return Yards Punt Return Yards Average Kickoff Returns Kickoff Return Yards Total Penalties Penalty Yards Total Fumbles	vs. Kansas City vs. L.A. Rams vs. L.A. Rams at Las Vegas at Las Vegas at Las Vegas vs. Philadelphia at Seattle at Las Vegas vs. Philadelphia at Seattle vs. Kansas City vs. Philadelphia vs. Kansas City vs. La. Rams vs. Philadelphia	9/11 9/25 9/25 9/18 9/18 9/18 9/18 10/9 10/16 9/18 10/9 10/16 9/11 10/9 9/11 9/25 10/9	108 45 41 0 0 0 0 0 3 25 1
293 54 49.3 5 44 14.0 4 62 10 76 5	10/16 9/11 10/2 9/11 9/11 9/25 10/2 10/2 10/2 9/18 10/2 9/11 9/11 9/11 9/15	at Seattle vs. Kansas City at Carolina vs. Kansas City vs. Kansas City vs. L.A. Rams at Carolina at Carolina at Carolina at Las Vegas at Carolina vs. Kansas City vs. Kansas City at Las Vegas vs. L.A. Rams	Total Punt Yards Punt Gross Average Yards Punt Net Average Yards Punt Returns Punt Return Yards Punt Return Yards Average Kickoff Returns Kickoff Return Yards Total Penalties Penalty Yards Total Fumbles	vs. Kansas City vs. L.A. Rams vs. L.A. Rams at Las Vegas at Las Vegas at Las Vegas vs. Philadelphia at Seattle at Las Vegas vs. Philadelphia at Seattle vs. Kansas City vs. Philadelphia vs. Kansas City vs. La. Rams vs. Philadelphia	9/11 9/25 9/25 9/18 9/18 9/18 9/18 10/9 10/16 9/18 10/9 10/16 9/11 10/9 9/11 9/25 10/9	108 45 41 0 0 0 0 0 3 25 1

J

2022 REGULAR SEASON CARDINALS IN	IDIVIDUAL SINGLE-GAN	<b>NE HIGHS</b>	OPPONEN	DATE
Touchdowns	1	Eno Benjamin	vs. Eagles	10/09
		Marquise Brown	vs. Eagles	10/09
		Marquise Brown	at Panthers	10/02
		Zach Ertz	at Panthers	10/02
		Kyler Murray	at Panthers	10/02
		Greg Dortch	at Raiders	09/18
		Kyler Murray	at Raiders	09/18
		Darrel Williams	at Raiders	09/18
		Marquise Brown	vs. Chiefs	09/11
		James Conner	vs. Chiefs	09/11
		Zach Ertz	vs. Chiefs	09/11
Passes Attempted	58	Kyler Murray	vs. Rams	09/25
Passes Completed	37	Kyler Murray	vs. Rams	09/25
Completion Percentage	71.8	Kyler Murray	at Panthers	10/02
Passing Yards	314	Kyler Murray	vs. Rams	09/25
Yards Per Attempt	6.5	Kyler Murray	at Panthers	10/02
Touchdown Passes	2	Kyler Murray	at Panthers	10/02
		Kyler Murray	vs. Chiefs	09/11
Pass Receptions	14	Marguise Brown	vs. Rams	09/25
Receiving Yards	140	Marguise Brown	vs. Rams	09/25
Touchdown Receptions	1	Marquise Brown	vs. Eagles	10/09
•		Marguise Brown	at Panthers	10/02
		Zach Ertz	at Panthers	10/02
		Greg Dortch	at Raiders	09/18
		Marguise Brown	vs. Chiefs	09/11
		Zach Ertz	vs. Chiefs	09/11
Rushing Yards	100	Kyler Murray	at Seahawks	10/16
Rushing Attempts	15	Eno Benjamin	at Seahawks	10/16
Attempts	15	James Conner	at Panthers	10/10
Rushing Average	10.0	Kyler Murray	at Pantners at Seahawks	10/02
Rushing Touchdowns	10.0			
Rushing Touchuowns	1	Eno Benjamin	vs. Eagles	10/09
		Kyler Murray	at Panthers	10/02
		Kyler Murray	at Raiders	09/18
		Darrel Williams	at Raiders	09/18
		James Conner	vs. Chiefs	09/11
Yards From Scrimmage	140	Marquise Brown	vs. Rams	09/25
Combined Net Yards	140	Marquise Brown	vs. Rams	09/25
Interceptions Made	1	Jalen Thompson	vs. Eagles	10/09
		Dennis Gardeck	at Panthers	10/02
		Jalen Thompson	at Panthers	10/02
Interceptions Thrown	1	Kyler Murray	at Seahawks	10/16
		Kyler Murray	vs. Eagles	10/09
		Kyler Murray	at Panthers	10/02
		Kyler Murray	at Raiders	09/18
INT Return Yards	24	Dennis Gardeck	at Panthers	10/02
Tackles	13	Isaiah Simmons	vs. Eagles	10/09
		Budda Baker	vs. Chiefs	09/11
Sacks	2.0	Zaven Collins	at Seahawks	10/16
Punts	5	Andy Lee	vs. Chiefs	09/11
Punts Inside the 20	2	Andy Lee	vs. Eagles	10/09
Punting Average	56.7	Andy Lee	at Panthers	10/02
Punt Returns	3	Greg Dortch	at Seahawks	10/02
r unt Neturns	5	Greg Dortch	at Panthers	10/02
		Greg Dortch	vs. Rams	09/25
Punt Return Yards	21	Greg Dortch	at Raiders	09/25
Kickoff Returns	21			
	۷	Greg Dortch	at Seahawks	10/16
		Eno Benjamin	at Panthers	10/02
		Eno Benjamin	at Raiders	09/18
Kielesff Detune Vand-	<u> </u>	Eno Benjamin	vs. Chiefs	09/11
Kickoff Return Yards	68	Eno Benjamin	vs. Chiefs	09/11
Field Goals Attempted	4	Matt Prater	vs. Rams	09/25
Field Goals Made	4	Matt Prater	vs. Rams	09/25
2022 REGULAR SEASON ARIZONA CAR	DINALS LONGEST DI AM	/C		
			OPPONEN	
Run From Scrimmage	42	Kyler Murray	at Seahawks	10/16
Touchdown Run	11	Eno Benjamin	vs. Eagles	10/09
Passing Long	32	Kyler Murray	at Seahawks	10/16
Touchdown Pass Long	25	Kyler Murray	vs. Eagles	10/09
Pass Reception	32	Zach Ertz	at Seahawks	10/16
Touchdown Reception	25	Marquise Brown	vs. Eagles	10/09
Interception Return	24	Dennis Gardeck	at Panthers	10/02
Longest Opponent's Fumble Return	59	Byron Murphy Jr.	at Raiders	09/18
Punt Return	18	Greg Dortch	at Raiders	09/18
Kickoff Return	44	Eno Benjamin	vs. Chiefs	09/11
Punt	62	Andy Lee	at Panthers	10/02
Field Goal	49	Matt Prater	vs. Rams	09/25
Field Goal Attempt	49	Matt Prater	vs. Rams	09/25
	49		vs. nams	03/23

## OPPONENT SUPERLATIVES

<b>2022 REGULAR SEASC</b>	ON OPPONENTS INDIV	VIDUAL SINGLE-GAME HIGHS	<b>OPPONEN</b>	<b>F DATE</b>
Touchdowns	2	Jalen Hurts	vs. Eagles	10/09
		Clyde Edwards-Helaire	vs. Chiefs	09/11
Passes Attempted	39	Derek Carr	at Raiders	09/18
		Patrick Mahomes	vs. Chiefs	09/11
Passes Completed	30	Patrick Mahomes	vs. Chiefs	09/11
Completion Percentage	76.9	Patrick Mahomes	vs. Chiefs	09/11
Passing Yards	360	Patrick Mahomes	vs. Chiefs	09/11
Yards Per Attempt	10.0	Matthew Stafford	vs. Rams	09/25
Touchdown Passes	5	Patrick Mahomes	vs. Chiefs	09/11
Pass Receptions	10	DeVonta Smith	vs. Eagles	10/09
Receiving Yards	121	Travis Kelce	vs. Chiefs	09/11
Touchdown Receptions	2	Clyde Edwards-Helaire	vs. Chiefs	09/11
Rushing Yards	97	Kenneth Walker III	at Seahawks	10/16
Rushing Attempts	21	Kenneth Walker III	at Seahawks	10/16
Rushing Average	8.0	Geno Smith	at Seahawks	10/16
Rushing Touchdowns	2	Jalen Hurts	vs. Eagles	10/09
Yards From Scrimmage	121	Travis Kelce	vs. Chiefs	09/11
Combined Net Yards	121	Travis Kelce	vs. Chiefs	09/11
Interceptions Made	1	Tariq Woolen	at Seahawks	10/16
		Chauncey Gardner-Johnson	vs. Eagles	10/09
		Frankie Luvu	at Panthers	10/02
		Amik Robertson	at Raiders	09/18
Interceptions Thrown	2	Baker Mayfield	at Panthers	10/02
INT Return Yards	33	Frankie Luvu	at Panthers	10/02
Tackles	16	Divine Deablo	at Raiders	09/18
Sacks	1.0	Poona Ford	at Seahawks	10/16
		Shelby Harris	at Seahawks	10/16
		Quinton Jefferson	at Seahawks	10/16
		Ryan Neal	at Seahawks	10/16
		Uchenna Nwosu	at Seahawks	10/16
		Darrell Taylor	at Seahawks	10/16
		Haason Reddick	vs. Eagles	10/09
		Brian Burns	at Panthers	10/02
		Aaron Donald	vs. Rams	09/25
		Terrell Lewis	vs. Rams	09/25
		Maxx Crosby	at Raiders	09/18
		Carlos Dunlap II	vs. Chiefs	09/11
		L'Jarius Sneed	vs. Chiefs	09/11
		Tershawn Wharton	vs. Chiefs	09/11
Punts	6	Michael Dickson	at Seahawks	10/16
Punts Inside the 20	3	Arryn Siposs	vs. Eagles	10/09
Punting Average	54.0	Tommy Townsend	vs. Chiefs	09/11
Punt Returns	4	Skyy Moore	vs. Chiefs	09/11
Punt Return Yards	43	Brandon Powell	vs. Rams	09/25
Kickoff Returns	2	Chuba Hubbard	at Panthers	10/02
Kickoff Return Yards	31	Brandon Powell	vs. Rams	09/25
Field Goals Attempted	4	Jason Myers	at Seahawks	10/16
Field Goals Made	4	Jason Myers	at Seahawks	10/16
				,

#### **2022 REGULAR SEASON OPPONENTS LONGEST PLAYS**

Run From Scrimmage	34	Kenneth Walker III at Seahawks	10/16
Touchdown Run	20	Cooper Kupp vs. Rams	09/25
Passing Long	35	Patrick Mahomes vs. Chiefs	09/11
Touchdown Pass Long	13	Baker Mayfield at Panthers	10/02
Pass Reception	35	Travis Kelce vs. Chiefs	09/11
Touchdown Reception	13	Christian McCaffrey at Panthers	10/02
Interception Return	33	Frankie Luvu at Panthers	10/02
Longest INT Return for TD	33	Frankie Luvu at Panthers	10/02
Punt Return	22	Brandon Powell vs. Rams	09/25
Punt	66	AJ Cole at Raiders	09/18
Field Goal	55	Daniel Carlson at Raiders	09/18
Field Goal Attempt	55	Daniel Carlson at Raiders	09/18

**OPPONENT DATE** 

JJ

#### CARDINALS TRANSACTIONS

D4	TE	POS	. NAME	TRANSACTION
1/	16	CB	Breon Borders	Released
1/	17	DL	Zach Kerr	Elevated to the active roster from the practice squad as a standard elevation
1/	17	CB	Kevin Peterson	Elevated to the active roster from the practice squad as a
1/	17	LB	Ezekiel Turner	standard elevation Activated from the injured reserve/designated for return list
1/		DL	J.J. Watt	Activated from the injured reserve/designated for return list
1/		G	Eric Smith	Signed a reserve/future contract
1/ 1/		S TE	Javon Hagan Bernhard Seikovits	Signed a reserve/future contract Signed a reserve/future contract
1/	19	ILB	Joe Walker	Signed a reserve/future contract
<u>1/</u> 1/		<u>WR</u> CB	Andre Baccellia Breon Borders	Signed a reserve/future contract Signed a reserve/future contract
1/		CB	Nate Brooks	Signed a reserve/future contract
1/		DE	Matt Dickerson	Signed a reserve/future contract
1/ 1/		G G	Danny Isidora Koda Martin	Signed a reserve/future contract Signed a reserve/future contract
1/	19	RB	Jaylen Samuels	Signed a reserve/future contract
1/ 1/		TE CB	David Wells Jace Whittaker	Signed a reserve/future contract
1/		TE	Deon Yelder	Signed a reserve/future contract Signed a reserve/future contract
1/		P	Nolan Cooney	Signed a reserve/future contract
2/5 3/5		DE RB	Jonathan Ledbetter Jonathan Ward	Signed a reserve/future contract Signed to a one-year contract
3/	9	ILB	Jordan Hicks	Released
3/			Antoine Wesley	Signed to a one-year contract
<u>3/</u> 3/		<u>TE</u> QB	Zach Ertz Colt McCoy	Signed to a three-year contract Signed to a two-year contract
3/	14	RB	James Conner	Signed to a three-year contract
3/		OLB DE	Dennis Gardeck Michael Dogbe	Signed to a three-year contract
3/		CB	Jeff Gladney	Signed to a one-year contract Signed to a two-year contract
3/	16	TE	Maxx Williams	Signed to a one-year contract
3/ 3/		LS P	Aaron Brewer Andy Lee	Signed to a one-year contract Signed to a one-year contract
3/		ILB	Ezekiel Turner	Signed to a one-year contract
3/	22		Nick Vigil	Signed to a one-year contract
3/3 4/4		G TE	Will Hernandez Stephen Anderson	Signed to a one-year contract Signed to a one-year contract
4/	14	ŴR		Signed to a one-year contract
4/		OL	Haggai Ndubuisi	Signed to a three-year contract
<u>4/</u> 4/		CB	Ron'Dell Carter Antonio Hamilton	Awarded waiver claim (Houston) Re-signed to a one-year contract
4/			Marquise Brown	Acquired from the Ravens along with a third-round selection in the 2022 NFL Draft for a first-round selection in
				the 2022 NFL Draft
5/2		S		Re-signed to a one-year contract
5/ 5/		RB LB	Keaontay Ingram Jesse Luketa	Signed to a four-year contract Signed to a four-year contract
5/	12	OL	Lecitus Smith	Signed to a four-year contract
5/ 5/		DL LB	Kingsley Keke Jessie Lemonier	Signed to a one-year contract Awarded waiver claim (Detroit)
5/		ÖL	Marquis Hayes	Signed to a four-year contract
5/	17	CB	Christian Matthew	Signed to a four-year contract
5/ 5/		TE DE	Trey McBride Myjai Sanders	Signed to a four-year contract Signed to a four-year contract
5/	31	RB	Jaylen Samuels	Released
5/		RB	Darrel Williams	Signed to a one-year contract
<u>6/</u>		CB LB	Josh Jackson Ben Niemann	Signed to a one-year contract Signed to a one-year contract
7/		QB	Kyler Murray	Signed to a five-year contract extension
7/: 7/:		TE WR	Maxx Williams Victor Bolden Jr.	Placed on PUP
7/		WR	Marquise Brown	Signed a one-year contract Placed on NFI
7/		DL	Matt Dickerson	Released
7/: 7/:		TE DL	David Wells Antwaun Woods	Released Signed to a one-year contract
7/3	29	DL	Christian Ringo	Signed to a one-year contract
8/2		WR OL	Christian Blake Rashaad Coward	Released
8/3 8/3			Marquise Brown	Signed to a one-year contract Activated from NFI
8/4	4	TE	Maxx Williams	Activated from PUP
8/- 8/-		OL WR	Eric Smith Marcell Ateman	Released Signed to a one-year contract
8/	9	CB	Nate Brooks	Released
8/		CB	Cortez Davis Breon Borders	Signed to a one-year contract Released
8/ 8/		CB DL	Kingsley Keke	Released
8/	14	OL	Greg Long	Released
8/ 8/		OL RB	Haggai Ndubuisi Ronnie Rivers	Released Released
8/	17	LB	Jessie Lemonier	Released
8/	18	TE	Josh Hokit	Signed a one-year contract
<u>8/</u> 8/		TE OL	Deon Yelder Greg Long	Released Re-signed
8/	22	WR	Marcell Ateman	Released
8/3	22	OL	Cody Ford	Acquired from the Bills in exchange for a 2023 fifth round draft choice
8/		CB	Darrell Baker Jr.	Waived/Injured
<u>8/3</u> 8/3		P CB	Nolan Cooney Cortez Davis	Released Released
8/3 8/3		TE	Josh Hokit	Released
8/	29	CB	Josh Jackson	Released
8/: 8/:		OL LB	Koda Martin Joe Walker	Released Released
8/		CB	Trayvon Mullen Jr.	Acquired from Raiders in exchange for an undisclosed 2023
8/3	30	OL	Marquis Hayes	draft pick Placed on Injured Reserve
8/	30	TE	Stephen Anderson	Released
8/ 8/		WR WR	Andre Baccellia Victor Bolden Jr.	Released Released
<u>8/</u> 8/		LS	Aaron Brewer	Released
8/3	30	OL	Rashaad Coward	Released
8/3 8/3		OL DL	Danny Isidora Manny Jones	Released Released
8/		LB	Devon Kennard	Released

8/30		Jontre Kirklin	Released
8/30	LB	Jesse Luketa	Released
8/30	QB	Trace McSorley	Released
8/30	WR	JaVonta Payton	Released
<u>8/30</u>	TE	Bernhard Seikovits	Released
8/30	CB	Jace Whittaker	Released
8/30	S	James Wiggins	Released
8/30	DL	Antwaun Woods	Released
8/30	LB	Chandler Wooten	Released
<u>8/30</u>	OL	Justin Murray	Reached injury settlement
8/30	DL	Christian Ringo	Reached injury settlement
8/30	OL	Josh Miles	Waived/Injured
8/30 8/30	TE	Chris Pierce Jr. DeAndre Hopkins	Waived/Injured
8/31	CB	Christian Matthew	Placed on Reserve/Suspended List Released
8/31		Andre Baccellia	Signed to practice squad
8/31		Victor Bolden Jr.	Signed to practice squad
8/31	OL	Rashaad Coward	Signed to practice squad
8/31	DL	Danny Isidora	Signed to practice squad
8/31	DL	Manny Jones	Signed to practice squad
8/31	WR	Jontre Kirklin	Signed to practice squad
8/31	LB	Jesse Luketa	Signed to practice squad
8/31	QB	Trace McSorley	Signed to practice squad
8/31	CB	Jace Whittaker	Signed to practice squad
<u>8/31</u> 8/31	DL	Antwaun Woods	Signed to practice squad
8/31	LB	Chandler Wooten	Signed to practice squad
	TE	Bernhard Seikovits	International Player Practice Squad Exemption
8/31	CB	Javelin Guidry	Claimed off waivers (NYJ)
8/31	TE	Chris Pierce Jr.	Placed on Injured Reserve
<u>8/31</u>	OL	Josh Miles	Placed on Injured Reserve Re-signed to roster
9/1	TE	Stephen Anderson	
9/1	CB	Christian Matthew	Re-signed to roster
9/1	LS	Aaron Brewer	Re-signed to roster
9/1	CB	Antonio Hamilton	Placed on non-football injury
<u>9/1</u>	S	Charles Washington	Placed on Injured Reserve
9/1	W/R	Antoine Wesley	
9/1	LB	Devon Kennard	Signed to practice squad
9/1	S	Steven Parker	Signed to practice squad
9/1	S	Josh Thomas	Signed to practice squad
<u>9/1</u>	OL	Badara Traore	Signed to practice squad
9/2	TE	Chris Pierce Jr.	
9/2	S	Jalen Thompson	Signed to a three-year contract extension
9/2	DT	Andrew Brown	Signed to practice squad
9/7	QB	Colt McCoy	Placed on Injured Reserve
<u>9/7</u> 9/7		Trace McSorley Jontre Kirklin	Signed to active roster Released
9/7 9/10	CB LB	Corey Ballentine	Signed to practice squad
9/10	CB	Devon Kennard Jace Whittaker	Elevated from practice squad to active roster Elevated from practice squad to active roster
<u>9/10</u>	CB	Javelin Guidry	Released
9/10	WR	Andre Baccellia	Signed from practice squad to active roster
9/10	OL	Cody Ford	Placed on Injured Reserve
9/10	OL	Max Garcia	Signed from NYG's practice squad to active roster
9/14	WR	Victor Bolden Jr.	Placed on PS-Injured Reserve
<u>9/14</u>	OL	Rashaad Coward	Placed on PS-Injured Reserve Signed to practice squad
9/14	WR	Jeff Cotton Jr.	
9/14		JaVonta Payton	Signed to practice squad
9/14		Koda Martin	Signed to practice squad
9/15	WR	JaVonta Payton	Released
<u>9/15</u> 9/17	LB	Javon Wims Devon Kennard	Signed to practice squad Elevated from practice squad to active roster
9/17	CB	Jace Whittaker	Elevated from practice squad to active roster
9/20	WR	Andre Baccellia	Released
9/20	LB	Devon Kennard	Signed to active roster
<u>9/20</u> 9/20	OL OL	Koda Martin	Signed to practice squad Released
9/20	CB	Corey Ballentine	Released
9/20	WR	Jeff Cotton Jr.	Released
9/20 9/21	S	Steven Parker Andre Baccellia	Released
9/24	WR	Andre Baccellia	Signed to practice squad Elevated from practice squad to active roster
9/24	CB	Jace Whittaker	Elevated from practice squad to active roster
9/27	LB	Jesse Luketa	Signed to the active roster
9/27	S	Deionte Thompson	Released
9/29	S	Chris Banjo	Signed to practice squad
10/1	WR	Andre Baccellia	Elevated from practice squad to active roster
10/1	S	Chris Banjo	Elevated from practice squad to active roster
10/4	OL	Billy Price	Signed from LV's practice squad to active roster
10/4	WR	Andy Isabella	Released
10/4	QB	Jarrett Guarantano	Released
10/4 10/5	K	Matt Ammendola	Signed to practice squad
10/5	OL OL		Signed to practice squad Placed on practice squad/injured reserve
10/7	TE	Maxx Williams	Released Placed on Injured Reserve
10/8	LEO	Nick Vigil	
10/8	CB	Antonio Hamilton Andre Baccellia	Activated from the designated to return list Signed to the active roster
10/8 10/8	Κ	Matt Ammendola	Elevated from practice squad to active roster
10/8	S	Chris Banjo	Elevated from practice squad to active roster
10/10	TE	Maxx Williams	Signed to practice squad
10/10	WR	C.J. Board Andre Baccellia	Released
10/11	OL	Danny Isidora	Released
10/12		Matt Ammendola	Signed to active roster from practice squad
10/12		Chris Banjo	Signed to active roster from practice squad
10/12	RB	Jonathan Ward	Placed on Injured Reserve
10/12		Corey Clement	Signed to practice squad
10/12	RB	Ty'Son Williams	Signed to practice squad
10/12	WR	Laquon Treadwell Andre Baccellia	Signed to practice squad Signed to practice squad
10/15	LB	Devon Kennard	Released
10/15	QB	Colt McCoy	Activated from injured reserve list
		Robbie Anderson	Acquired from Panthers in exchange for undisclosed draft picks
10/17		Matt Ammendola DeAndre Hopkins	Released Activated from Reserve/Suspended list
10/1/	vvn		

#### CARDINALS PARTICIPATION

					20	22 REGUL	AR SEASO	N ARIZON	A CARDIN	NALS PLAY	ER PARTIC										
	1	2	3	4	5	6	7	8	9	10	11	12	13	14	15	16	17		20	22	
PLAYERS	KC 9/11	@ LV 9/18	LAR 9/25	@ CAR 10/2	PHI 10/9	@ SEA 10/16	NO 10/20	@ MIN 10/30	SEA 11/6	@ LAR 11/13	SF 11/21	LAC 11/27	NE 12/12	@ DEN 12/18	TB 12/25	@ ATL 1/1	@ SF 1/8	GP	GS	DNP	IN
Zach Allen	DT	DT	DT	DT	DT	DT		-			,	-				-,-	-	6	6	0	0
Matt Ammendola	-	-	-	-	Р	Р	-	-	-	-	-	-	-	-	-	-	-	2	0	0	0
Stephen Anderson Andre Baccellia	P	P P	P	P	P	P PS	-	-	-	-	-	-	-	-	-	-	-	6 5	0 0	0 0	0 0
Budda Baker	S	S	S	S	S	s	-	-	-	-	-		-	-	-	-	-	6	6	0	0
Corey Ballentine	PS	PS	-	-	-	-	-	-	-	-	-	-	-	-	-	-	-	0	0	0	0
Chris Banjo	-	-	-	P	DB	P	-	-	-	-	-	-	-	-	-	-	-	3	1	0	0
Kelvin Beachum Eno Benjamin	RT P	RT P	RT P	RT P	RT P	RT RB	-		-	-	-		-	-	-	-	-	6 6	6 1	0 0	0 0
Stanley Berryhill	-	-	PS	PS	PS	PS	-	-	-	-	-	-	-	-	-	-	-	0	Ō	0	0
C.J. Board	-	-	PS	PS	PS	-	-	-	-	-	-	-	-	-	-	-	-	0	0	0	0
Victor Bolden Jr.	PS	PS/IR	- P	-	- P	-	-	-	-	-	-	-	-	-	-	-	-	0	0 0	0 0	0 0
Aaron Brewer Andrew Brown	P -	P PS	PS	P PS	PS	P PS	-	-	-	-	-	-	-	-	-	-	-	6 0	0	0	0
Zaven Collins	ILB	ILB	ILB	ILB	ILB	ILB	-	-	-	-	-	-	-	-	-	-	-	6	6	0	0
James Conner	RB	RB	RB	RB	RB	IAJ	-	-	-	-	-	-	-	-	-	-	-	5	5	0	1
Jeff Cotton Jr. Tae Daley	- IR	PS	-	-	-	-	-	-	-	-			-	-		-	-	0 0	0 0	0 0	0 0
Victor Dimukeje	P	Р	Р	Р	P	Р	-	-	-	-	-	-	-	-	-	-	-	6	ō	0	0
Michael Dogbe	DE	Р	Р	DE	Р	Р	-	-	-	-	-	-	-	-	-	-	-	6	2	0	0
Greg Dortch	WR TE	WR TE	P TE	Р	Р	P TE	-	-	-	-	-	-	-	-	-	-	-	6	2	0 0	0 0
Zach Ertz Leki Fotu	P	P	P	TE P	TE NT	P	-	-	-	-	-	-	-	-	-	-	-	6 6	6 1	0	0
Max Garcia	P	P	P	P	IAJ	P	-	-	-	-	-	-	-	-	-	-	-	5	0	0	1
Dennis Gardeck	P	OLB	P	P	P	OLB	-	-	-	-	-	-	-	-	-	-	-	6	2	0	0
Markus Golden A.J. Green	OLB WR	OLB WR	OLB WR	OLB IAJ	OLB P	OLB P	-	-	-	-	-	-	-	-	-	-	-	6 5	6 3	0 0	0 1
Jarrett Guarantano	PS	PS	PS	PS	-	-	-	-	-	-	-	-	-	-	-	-	-	0	0	0	0
Nate Hairston	-	-	PS	PS	PS	PS	-	-	-	-	-	-	-	-	-	-	-	0	0	0	0
Antonio Hamilton	NFIN	NFIN	NFIN	NFIN	P	P	-	-	-	-	-	-	-	-	-	-	-	2	0	0	0
Sean Harlow Marquis Hayes	C IR	P IR	P IR	P IR	C IR	C IR	-	-	-	-	-	-	-	-	-	-	-	6 0	3 0	0 0	0 0
Will Hernandez	RG	RG	RG	RG	RG	RG	-	-	-	-	-	-	-	-	-	-	-	6	6	0	0
DeAndre Hopkins	SUS	SUS	SUS	SUS	SUS	SUS	-	-	-	-	-	-	-	-	-	-	-	0	0	0	0
Rodney Hudson	C LT	C LT	C LT	C LT	IAJ LT	IAJ LT	-	-	-	-	-	-	-	-	-	-	-	4	4	0	2
D.J. Humphries Keaontay Ingram	IA	IA	IA	IA	IA	P	-	-	-	-	-	-	-	-	-	-	-	6 1	6 0	0	5
Andy Isabella	Р	GXGD	Р	Р	-	-	-	-	-	-	-	-	-	-	-	-	-	3	0	0	1
Danny Isidora	PS	PS	PS	PS	PS	-	-	-	-	-	-	-	-	-	-	-	-	0	0	0	0
Josh Jones Manny Jones	P PS	P PS	P PS	P PS	P PS	P PS							-					6 0	0	0	0
Devon Kennard	P	P	P	P	OLB	-	-	-	-	-	-	-	-	-	-	-	-	5	1	0	0
Rashard Lawrence	NT	NT	NT	IAJ	IAJ	NT	-	-	-	-	-	-	-	-	-	-	-	4	4	0	2
Jonathan Ledbetter Andy Lee	P	IA P	IA P	P	P	P P	-	-	-	-	-	-	-	-	-	-	-	4 6	0 0	0 0	2 0
Jesse Luketa	PS	PS	PS	IA	IA	Р	-		-	-			-			-	-	1	0	0	2
Koda Martin	-	PS	-	-	PS	PS	-	-	-	-	-	-	-	-	-	-	-	0	0	0	0
Christian Matthew	Р	Р	IA	P	Р	Р	-	-	-	-	-	-	-	-	-	-	-	5	0	0	1
Trey McBride Colt McCoy	IA IR	P IR	TE IR	TE IR	TE IR	TE DNP	-		-	-			-	-	-	-	-	5 0	4 0	0 1	1 0
Trace McSorley	P	DNP	DNP	DNP	DNP	IA	-	-	-	-	-	-	-	-	-	-	-	1	0	4	1
Josh Miles	IR	IR	IR	IR	IR	IR	-	-	-	-	-	-	-	-	-	-	-	0	0	0	0
Rondale Moore Trayvon Mullen Jr.	IAJ IAJ	IAJ IAJ	IAJ	WR P	WR	WR	-	-	-	-	-	-	-	-	-	-	-	3	3	0 0	3 4
Byron Murphy Jr.	CB	CB	Р СВ	СВ	IAJ CB	IAJ CB	-	-	-	-	-	-	-	-	-	-	-	2 6	0 6	0	4
Kyler Murray	QB	QB	QB	QB	QB	QB	-	-	-	-	-	-	-	-	-	-	-	6	6	0	0
Ben Niemann	P	Р	Р	ILB	Р	Р	-	-	-	-	-	-	-	-	-	-	-	6	1	0	0
Steven Parker Matt Prater	PS P	PS P	- P	- P	- IAJ	- IAJ	-		-	-			-	-	-	-	-	0 4	0 0	0 0	0 2
Billy Price	-	-	-	-	DNP	DNP	-	-	-	-	-	-	-	-	-	-	-	0	0	2	0
Justin Pugh	IAJ	LG	LG	LG	LG	LG	-	-	-	-	-	-	-	-	-	-	-	5	5	0	1
Myjai Sanders Bernhard Seikovits	IA IPP	IA IPP	IA IPP	IA IPP	P IPP	P IPP	-	-	-	-	-	-	-	-	-	-	-	2 0	0 0	0 0	4 0
Isaiah Simmons	ILB	P	P	ILB	P	P	-	-	-	-	-	-	-	-	-	-	-	6	2	0	0
Lachavious Simmons	-	-	PS	PS	PS/IR	PS/IR	-	-	-	-	-	-	-	-	-	-	-	0	0	0	0
Lecitus Smith	Р	IA	IA	IA	Р	IA	-	-	-	-	-	-	-	-	-	-	-	2	0	0	4
Cameron Thomas Josh Thomas	P PS	P PS	P PS	P PS	P PS	P PS	-	-	-	-	-	-	-	-	-	-	-	6 0	0 0	0 0	0 0
Deionte Thompson	P	P	P	-	-	-	-	-	-	-	-	-	-	-	-	-	-	3	0	0	0
Jalen Thompson	S	S	S	S	S	S	-	-	-	-	-	-	-	-	-	-	-	6	6	0	0
Badara Traore Ezekiel Turner	PS P	PS P	PS	PS	PS P	PS P	-	-	-	-	-	-	-	-	-	-	-	0	0	0	0
Tanner Vallejo	P	ILB	IAJ P	IAJ P	ILB	ILB	-	-	-	-	-	-	-	-	-	-	-	4 6	0 3	0 0	2 0
Nick Vigil	LB	Р	ILB	Р	IR	IR	-	-	-	-	-	-	-	-	-	-	-	4	2	0	0
Jonathan Ward	P (2)	P	P	Р	P	IR	-	-	-	-	-	-	-	-	-	-	-	5	0	0	0
Charles Washington J.J. Watt	IR IAJ	IR DE	IR DE	IR DE	IR DE	IR DE	-	-	-	-	-	-	-	-	-	-	-	0 5	0 5	0 0	0 1
Antoine Wesley	IR	IR	IR	IR	IR	IR	-	-	-	-	-	-	-	-	-	-	-	0	0	0	0
Jace Whittaker	Р	Р	DB	PS	PS	PS	-	-	-	-	-	-	-	-	-	-	-	3	1	0	0
James Wiggins	PS	-	-	-	-	-	-	-	-	-	-	-	-	-	-	-	-	0	0	0	0
Darrel Williams Maxx Williams	P	P P	P P	P	P PS	IAJ PS	-	-	-	-	-	-	-	-	-	-	-	5 4	0 0	0 0	1 0
Marco Wilson	CB	СВ	СВ	СВ	P	CB	-	-	-	-	-	-	-	-	-	-	-	4 6	5	0	0
Javon Wims	-	PS	PS	PS	PS	Р	-	-	-	-	-	-	-	-	-	-	-	1	0	0	0
Antwaun Woods	PS PS	PS PS	PS PS	PS PS	PS PS	PS PS	-	-	-	-	-	-	-	-	-	-	-	0	0	0	0
Chandler Wooten	<i>r</i> 3	73	۳3	73	73	43	-	-	-	-	-	-	-	-	-	-	-	U	U	U	

#### LEGEND:

Position-Started, P=Played, IA=On Inactive List, IAJ=Inactive/Injured, GXGD=Game Inactive, DNP=Did Not Play, PS=Practice Squad, IR=Injured Reserve, IPP=International Player Pathway/PS Exemption, SUS=Reserve/Suspension, NFIN=Non-Football Injury, PS/IR=Practice Squad/Injured Reserve, -=With Other Team/Not on Roster



#### CARDINALS STARTERS AND INACTIVES

				OFFENS	E					
DATE	OPPONENT	WR	LT	LG	С	RG	RT	TE	QB	RB
9/11	Kansas City	A. Green/ G. Dortch/ M. Brown	D. Humphries	S. Harlow	R. Hudson	W. Hernandez	K. Beachum	Z. Ertz	K. Murray	J. Conner
9/18	at Las Vegas	A. Green/ G. Dortch/ M. Brown	D. Humphries	J. Pugh	R. Hudson	W. Hernandez	K. Beachum	Z. Ertz	K. Murray	J. Conner
9/25	L.A. Rams	A. Green/ M. Brown	D. Humphries	J. Pugh	R. Hudson	W. Hernandez	K. Beachum	T. McBride/ Z. Ertz	K. Murray	J. Conner
10/2	at Carolina	R. Moore/ M. Brown	D. Humphries	J. Pugh	R. Hudson	W. Hernandez	K. Beachum	T. McBride/ Z. Ertz	K. Murray	J. Conner
10/9	Philadelphia	R. Moore/ M. Brown	D. Humphries	J. Pugh	S. Harlow	W. Hernandez	K. Beachum	T. McBride/ Z. Ertz	K. Murray	J. Conner
10/16	at Seattle	R. Moore/ M. Brown	D. Humphries	J. Pugh	S. Harlow	W. Hernandez	K. Beachum	T. McBride/ Z. Ertz	K. Murray	E. Benjamin
10/20	New Orleans									
10/30	at Minnesota									
11/6	Seattle									
11/13	at L.A. Rams									
11/21	San Francisco									
11/27	L.A. Chargers									
12/12	New England									
12/18	at Denver									
12/25	Tampa Bay									
1/1	at Atlanta									
1/8	at San Francisco									

						DEFENSE				
DATE	OPPONENT	DE	NT	DT	ILB	ILB	OLB	СВ	S	DB
9/11	Kansas City	M. Dogbe	R. Lawrence	Z. Allen	N. Vigil	Z. Collins/ I. Simmons	M. Golden	B. Murphy Jr./ M. Wilson	J. Thompson/ B. Baker	
9/18	at Las Vegas	J. Watt	R. Lawrence	Z. Allen	T. Vallejo	Z. Collins	M. Golden/ D. Gardeck	B. Murphy Jr./ M. Wilson	J. Thompson/ B. Baker	
9/25	L.A. Rams	J. Watt	R. Lawrence	Z. Allen	N. Vigil	Z. Collins	M. Golden	B. Murphy Jr./ M. Wilson	J. Thompson/ B. Baker	J. Whittaker
10/2	at Carolina	J. Watt	M. Dogbe	Z. Allen	B. Niemann	Z. Collins/ I. Simmons	M. Golden	B. Murphy Jr./ M. Wilson	J. Thompson/ B. Baker	
10/9	Philadelphia	J. Watt	L. Fotu	Z. Allen	T. Vallejo	Z. Collins	M. Golden/ D. Kennard	B. Murphy Jr.	J. Thompson/ B. Baker	C. Banjo
10/16	at Seattle	J. Watt	R. Lawrence	Z. Allen	T. Vallejo	Z. Collins	M. Golden/ D. Gardeck	B. Murphy Jr./ M. Wilson	J. Thompson/ B. Baker	
10/20	New Orleans									
10/30	at Minnesota									
11/6	Seattle									
11/13	at L.A. Rams									
11/21	San Francisco									
11/27	L.A. Chargers									
12/12	New England									
12/18	at Denver									
12/25	Tampa Bay									
1/1	at Atlanta									
1/8	at San Francisco									

DATE	OPPONENT	1	2	3	4	5	6	7
09/11	Kansas City	RB Keaontay Ingram	TE Trey McBride	WR Rondale Moore	CB Trayvon Mullen Jr.	OL Justin Pugh	LB Myjai Sanders	DL J.J. Watt
09/18	at Las Vegas	RB Keaontay Ingram	WR Andy Isabella	DL Jonathan Ledbetter	WR Rondale Moore	CB Trayvon Mullen Jr.	LB Myjai Sanders	OL Lecitus Smith
09/25	L.A. Rams	RB Keaontay Ingram	DL Jonathan Ledbetter	CB Christian Matthew	WR Rondale Moore	LB Myjai Sanders	OL Lecitus Smith	LB Ezekiel Turner
10/02	at Carolina	WR A.J. Green	RB Keaontay Ingram	DL Rashard Lawrence	LB Jesse Luketa	LB Myjai Sanders	OL Lecitus Smith	LB Ezekiel Turner
10/09	Philadelphia	OL Max Garcia	OL Rodney Hudson	RB Keaontay Ingram	DL Rashard Lawrence	LB Jesse Luketa	CB Trayvon Mullen Jr.	K Matt Prater
10/16	at Seattle	RB James Conner	OL Rodney Hudson	QB Trace McSorley	CB Trayvon Mullen Jr.	K Matt Prater	OL Lecitus Smith	RB Darrel Williams
10/20	New Orleans							
10/30	at Minnesota							
11/06	Seattle							
11/13	at L.A. Rams							
11/21	San Francisco							
11/27	L.A. Chargers							
12/12	New England							
12/18	at Denver							
12/25	Tampa Bay							
01/01	at Atlanta							
01/08	at San Francisco							

#### CARDINALS ROSTER BY POSITION

NO.	NAME	POS.	нт.	WT.	AGE	EXP.	COLLEGE	HOMETOWN	HOW ACQ.
					QUA	RTERB	ACKS (3)		
1	Murray, Kyler	QB	5-10	207	25	4	Oklahoma	Allen, TX	D1-19
12	McCoy, Colt	QB	6-1	212	36	13	Texas	Hobbs, NM	UFA-21 (NYG)
19	McSorley, Trace	QB	6-0	202	27	3	Penn State	Ashburn, VA	FA-21
15	meeoney, mee	~				-	ACKS (4)		
6	Conner, James	RB	6-1	233	27	6	Pittsburgh	Erie, PA	UFA-21 (Pit)
24	Williams, Darrel	RB	5-11	219	27	5	LSU	Marrero, La.	FA-22
26	Benjamin, Eno	RB	5-9	207	23	2	Arizona State	Wylie, TX	D7-20
30	Ingram, Keaontay	RB	6-0	221	22	R	USC	Carthage, TX	D6-22
	<b>C</b> , ,				WIDE	RECEI	VERS (6)	0.1	
##	Anderson, Robbie	WR	6-3	190	29	7	Temple	Fort Lauderdale, Fla.	TR-22 CAR
2	Brown, Marquise	WR	5-9	180	25	4	Oklahoma	Hollywood, FL	TR-22 (Bal)
4	Moore, Rondale	WR	5-7	181	22	2	Purdue	New Albany, IN	D2-21
10	Hopkins, DeAndre	WR	6-1	212	30	10	Clemson	Central, SC	TR-20 (Hou)
18	Green, A.J.	WR	6-4	210	34	12	Georgia	Summerville, SC	UFA-21 (Cin)
83	Dortch, Greg	WR	5-7	175	24	3	Wake Forest	Richmond, VA	FA-21
					TIG	HT EN		,	
85	McBride, Trey	TE	6-4	246	22	R	Colorado State	Fort Morgan, CO	D2-22
86	Ertz, Zach	TE	6-5	250	31	10	Stanford	Danville, CA	TR-21 (Phi)
89	Anderson, Stephen	TE	6-3	230	29	5	California	San Jose, CA	UFA-22 (LAC)
00							-INE (10)		0 == (=:)
53	Price, Billy	OL	6-4	310	28	5	Ohio State	Austintown, Ohio	FA-22
55	Smith, Lecitus	OL	6-3	314	24	R	Virginia Tech	Fitzgerald, GA	D6-22
61	Hudson, Rodney	OL	6-2	315	33	12	Florida State	Mobile, AL	TR-21 (LV)
64	Harlow, Sean	OL	6-4	303	27	2	Oregon State	San Clemente, CA	FA-21
67		OL	6-5	311	32	10		,	
	Pugh, Justin	OL	6-3	308	33	10	Syracuse	Holland, PA	UFA-18 (NYG)
68	Beachum, Kelvin	OL	6-5	308	28	7	SMU	Mexia, TX	FA-20
74	Humphries, D.J.	OL			30		Florida	Union, SC	D1-15
75	Garcia, Max		6-4	309		8	Florida	Norcross, GA	FA-22
76	Hernandez, Will	OL	6-3	332	27	5	UTEP	Las Vegas, NV	UFA-22 (NYG)
79	Jones, Josh	OL	6-7	310	25	3 BACKE	Houston RS (11)	Richmond, TX	D3-20
0	Circura Inciah	ID	6 1	220					D1 20
9	Simmons, Isaiah	LB	6-4	238	24	3	Clemson	Olathe, KS	D1-20
25	Collins, Zaven	LB	6-4	260	23	2	Tulsa	Hominy, OK	D1-21
41	Sanders, Myjai	LB	6-5	248	24	R	Cincinnati	Jacksonville, FL	D3-22
43	Luketa, Jesse	LB	6-3	253	23	R	Penn State	Ottawa, Ontario	D7-22
44	Golden, Markus	LB	6-3	260	31	8	Missouri	St. Louis, MO	TR-20 (NYG)
45	Gardeck, Dennis	LB	6-0	232	28	5	Sioux Falls	Lake in the Hills, IL	FA-18
47	Turner, Ezekiel	LB	6-2	214	26	5	Washington	Pasadena, MD	FA-18
51	Vallejo, Tanner	LB	6-1	230	27	6	Boise State	Penn Valley, CA	FA-19
52	Dimukeje, Victor	LB	6-2	262	22	2	Duke	Baltimore, MD	D6a-21
56	Niemann, Ben	LB	6-2	235	27	5	lowa	Sycamore, IL	FA-22
97	Thomas, Cameron	LB	6-4	267	22	R	San Diego State	Carlsbad, CA	D3-22
						ISIVE B	ACKS (8)		
3	Baker, Budda	S	5-10	195	26	6	Washington	Bellevue, WA	D2-17
7	Murphy Jr., Byron	CB	5-11	190	24	4	Washington	Scottsdale, AZ	D2a-19
20	Wilson, Marco	CB	6-0	191	23	2	Florida	Fort Lauderdale, FL	D4-21
21	Mullen Jr., Trayvon	CB	6-2	200	25	4	Clemson	Fort Lauderdale, Fla.	TR - 22 (LV)
31	Banjo, Chris	S	5-10	207	32	10	SMU	Sugar Land, TX	FA-22
33	Hamilton, Antonio	CB	6-0	195	29	7	South Carolina State	Johnston, SC	FA-21
34	Thompson, Jalen	S	5-11	190	24	4	Washington State	Downey, CA	SD5-19
35	Matthew, Christian	CB	6-2	195	25	R	Valdosta State	Columbus, GA	D7-22
							LINE (6)		
90	Lawrence, Rashard	DL	6-2	308	24	3	LSU	Monroe, LA	D4b-20
91	Dogbe, Michael	DL	6-3	280	26	4	Temple	Morris Plains, NJ	D7b-19
93	Ledbetter, Jonathan	DL	6-4	282	25	1	Georgia	Tucker, GA	FA-21
93 94	Allen, Zach	DL	6-5	285	25	4	Boston College	New Canaan, CT	D3-19
94 95		DL	6-5	335	23	3	Utah		D3-19 D4a-20
95 99	Fotu, Leki Watt	DL	6-5	288	33	12	Wisconsin	West Valley City, UT Pewaukee, WI	FA-21
22	Watt, J.J.		0-0	200				rewaunde, WI	FA-21
-	Drator Matt	К	5-10	201	38	16		Ectoro El	
5	Prater, Matt	P	6-1	185	38 40	10	Central Florida	Estero, FL	UFA-21 (Det)
14 46	Lee, Andy Brower, Aaron	LS	6-1 6-5	232	40 32	19	Pittsburgh	Westminster, SC	FA-17
46	Brewer, Aaron	LS	0-3	232	52	11	San Diego State	Fullerton, CA	FA-16

## CARDINALS HOW THEY WERE BUILT

19100.1.9.Implying (1)1910S. Jakon Drawer (PA-13)I. S. Jakon Drawer (PA-13)1910J. South Draw (1/A-13)I. S. Jakon Drawer (PA-13)1911J. Bernis Gröck (FA-13)J. Sakon Tramer (1/A 13)1911J. Sakon Tramer (1/A 13)J.	YEAR	DRAFTEES (22)	FREE AGENTS (22)	TRADES (7)	PRACTICE SQUAD (2)	SUP. DRAFT (1)
Joine Control         Control           2010         Badda Baker (2)         How (Lead CA)           2011         Lisben Rody (E)         Lisben Rody (E)           2012         Lisben Rody (E)         Lisben Rody (E)           2014         Disker Murray (1)         Bismer Valleje (FA:19)         Saleet Turner (FA:18)           2015         Disker Murray (1)         Bismer Valleje (FA:19)         Saleet Turner (FA:18)           2016         Disker Murray (1)         Bismer Valleje (FA:19)         Saleet Turner (FA:18)           2016         Disker Murray (1)         Bismer Valleje (FA:19)         Saleet Thompson (SDS:18)           2016         Disker Murray (1)         OK Kelvin Beachum (FA:20)         Markus Golden (TF: 20 Mog)         Saleet Thompson (SDS:18)           2016         Disker Fora (6)         OK Kelvin Beachum (FA:20)         Markus Golden (TF: 20 Mog)         Lister Fora (6)           2016         Disker Fora (6)         Markus Golden (TF: 20 Mog)         Saleet Fora (6)         Lister Fora (6)           2016         Markus Golden (TF: 20 Mog)         Disker Fora (6)         Disker Fora (6)         Lister Fora (6)           2016         Markus Golden (TF: 20 Mog)         Disker Fora (6)         Disker Fora (6)         Disker Fora (6)           2016         Gisker Muray (1) <td< th=""><th>2015</th><th>OL D.J. Humphries (1)</th><th></th><th></th><th></th><th></th></td<>	2015	OL D.J. Humphries (1)				
2018       IB Jennis Gardek (#A.18)	2016		LS Aaron Brewer (FA-16)			
<ul> <li>Austin Rule (AL-18) (AL-1</li></ul>	2017	S Budda Baker (2)	P Andy Lee (FA-17)			
Ideata Turner (A-18)       Salen Tunnya (Marya	2018		LB Dennis Gardeck (FA-18)			
249       Rikyerkuray(1)       Baner Vallejo (A-19)       Salen Thompson (SoS 24)         10       Rikyerkuray(1)       Salen Thompson (SoS 24)         10       Total Allen (3)       Salen Thompson (SoS 24)         10       Mikale Dage (7)       Mikale More (8)       Mikale Sole (78-20 M/s)         2700       Alsaka Mimors (1)       Salen Thompson (SoS 24)       Mikale Rippins (Tik-20 M/s)         10       Kik ford (4)       Mikale Rippins (Tik-20 M/s)       Salen Thompson (SoS 24)         10       Kik ford (4)       Mikale Rippins (Tik-20 M/s)       Salen Thompson (SoS 24)         10       Kik ford (4)       Mikale Rippins (Tik-20 M/s)       Salen Thompson (SoS 24)         10       Riskand Rippins (Tik-20 M/s)       Salen Thompson (SoS 24)       Salen Thompson (SoS 24)         10       Riskand Rippins (Tik-20 M/s)       Salen Thompson (SoS 24)       Salen Thompson (SoS 24)         10       Riskand Rippins (Tik-20 M/s)       Salen Thompson (SoS 24)       Salen Thompson (SoS 24)         10       Riskand Rippins (Tik-20 M/s)       Salen Thompson (SoS 24)       Salen Thompson (SoS 24)         10       Riskand Rippins (Tik-20 M/s)       Salen Thompson (Tik-20 M/s)       Salen Thompson (SoS 24)         10       Salen Thompson (Fix-20 M/s)       Salen Thompson (Fix-20 M/s)       Salen Thompson (Fix-20			OL Justin Pugh (UFA-18 NYG)			
Ale Alen Alen (3) C Bayna Murphyl.r. (2) D. Zach Alen (3) D. Lach Alen (3) D. Michael Dogbe (7) C Bashad Lawrence (A) OL look 10 ones (3) OL Leki Fotu (1) D. Leki Fotu (1) D. Leki Fotu (2) D. Leki Fotu (3) D. Leki Fotu (3) D. Leki Fotu (4) D. Leki Fotu (4) D. Rashard Lawrence (A) C Bashard Lawrence (A) C Bashard Lawrence (A) D. Leki Fotu (4) D. Leki Fotu (1) D. Rashard Lawrence (A) C Bashard Lawrence (C) C Bashard Lawrence			LB Ezekiel Turner (FA-18)			
Richarden       Schwarden         Johanden       Schwarden         Albahannen       Schwarden         Albahannen       Schwarden         Johanden       Schwarden	2019	QB Kyler Murray (1)	LB Tanner Vallejo (FA-19)			S Jalen Thompson (SD5-19)
BiAdha Boging()         200       Biadai Simons (M)       BiAdvin Beachum (FA: 20)         Bi Jachan Simons (M)       Machan Beachum (FA: 20)       Machan Beachum (FA: 20)         Bi Jachan Cancer (M)       Bi Jachan Cancer (M)       Machan Beachum (FA: 20)         Bi Zaven Collins (M)       Bi James Conner (MA: 20)       Di Cacher (TA: 21 M)         Yaren Adam Machan (M)       Machan (Machan (M))       Machan (M)         Bi Xaron Collins (M)       Machan (M)       Machan (M)         Yaren Adam Machan (M)       Machan (M)       Machan (M)         Bi Xaron Collins (M)       Machan (M)       Machan (M)         Bi Xaron Colins (M)       Machan (M)       <		CB Byron Murphy Jr. (2)				
2929       LB Isaiah Simmons (1)       OL Kelvin Beachum (FA-20)       LB Markus Golden (TR-20 NVG)         OL Josh Jones (3)       WR DeAndre Hopkins (TR-20 Hou)       WR DeAndre Hopkins (TR-20 Hou)         DL Leki Fotu (4)       U. Kelvin Beachum (FA-20)       WR DeAndre Hopkins (TR-20 Hou)         DR Bashard Lawrence (4)       U. Kelvin Beachum (FA-21)       VER Carl (TR-21 Phi)         P201       BZ oven Collins (1)       RB James Conner (UFA-21 Phi)       TZ zch Frz (TR-21 Phi)         VR Rondale Moore (2)       WR Greg Dortch (FA-21)       OL Rodrey Hudson (TR-21 LV)       Secondary (1)         CB Marco Wilson (4)       WR A.J. Green (UFA-21 Cn)       U. Rodrey Hudson (TR-21 LV)       Secondary (1)         LB Victor Dimukeje (6a)       CB Antonio Hamilton (FA-21)       OL Sean Harlow (FA-21)       Secondary (1)         OL Sean Harlow (FA-21)       OL Sean Harlow (FA-21)       OL Sean Harlow (FA-21)       Secondary (1)         OL Sean Harlow (FA-21)       OL Sean Harlow (FA-21)       GB Cott McCoy (UFA-21 NYC)       Secondary (1)         GB Cott McCoy (UFA-21 NYC)       IS Tarey McSride (2)       TS tarey McSride (2)       Secondary (1)         JL J. Watt (FA-21)       IL J. Watt (FA-21)       IL J. Watt (FA-21)       IL J. Watt (FA-21)         JL Sean Harlow (FFA-21)       IL J. Watt (FA-21)       IL J. Watt (FA-21)       IL J. Watt (FA-21)     <		DL Zach Allen (3)				
OL Josh Jones (3) WR DeAndre Hopkins (TR-20 Hou) DL Leki Fotu (4) BL Sashard Lawrence (4) Re Eno Benjamin (7) E320 B2304 B23040 Collins (1) R8 James Conner (UFA-21 Pit) CB Marco Wilson (4) WR Greg Dorth (FA-21) OL Rodney Hudson (TR-21 LV) CB Marco Wilson (4) UR Sashard Lawrence (UFA-21 CII) CB Marco Wilson (4) UR SA Li Green (UFA-21 CII) CB Marco Wilson (4) CB Antonio Hamilton (FA-21) Li Storto Dimukeje (6a) GB Antonio Hamilton (FA-21) JU Continue (FA-21) OL San Harlow (FA-21) JU Sashard Lawrence (4) UR Sashard Lawrence (4) VER AL Green (UFA-21 CII) CB Marco Wilson (4) UR Sashard (FA-21) JU Sashard Lawrence (4) UR Sashard Lawrence (4) VER AL Green (UFA-21 CII) JU Sashard (FA-21) JU Sashard (F		DL Michael Dogbe (7)				
Dickisforu(i)       Dickisforu(i)         Dickisforu(i)       Raine Conner (UFA-21 M)         Var Rondale Moore(2)       Raines Conner (UFA-21 M)         Var Rondale Moore(2)       Raines Conner (UFA-21 M)         Gi Marco Wilson (A)       RA-Green (UFA-21 M)         La Vator Dimukeje (sé)       Gi Antorio Hamilton (FA-21)         La Vator Dimukeje (sé)       Gi Antorio Hamilton (FA-21)         La Vator Dimukeje (sé)       Gi Antorio (UFA-21 M)         La Vator Dimukeje (sé)       Gi Antorio (UFA-21 M)         La Vator Dimukeje (sé)       Gi Antorio (HA-21)         Jacamathicon (FA-21)       La Vatorio (UFA-21 M)         La Vator Marcon (UFA-21 M)       Jacamathicon (FA-21)         Jacamathicon (FA-21)       Jacamathicon (FA-21)	2020	LB Isaiah Simmons (1)	OL Kelvin Beachum (FA-20)	LB Markus Golden (TR-20 NYG)		
DL Rashard Lawrence (4)       DL Rashard Lawrence (4)         RB to De Benjamin (7)       RE to De Benjamin (7)         P201       Jazven Collins (1)       Blames Conner (UFA-21 Pil)         VR Rondale Moore (2)       WG Geg Dortch (FA-21)       OL Rodney Hudson (TR-21 LV)         GB Marco Wilson (A)       WR-J. Green (UFA-21 Cin)       Jazven Cyllins (1)         LB Victor Dimukeje (6a)       GB Antonio Hamilton (FA-21)       Jazven Cyllins (1)         OL Sean Harlow (FA-21)       OL Sean Harlow (FA-21)       Jazven Cyllins (1)         DL Jonathan Ledbetter (FA-21)       OL Jonathan Ledbetter (FA-21)       Jazven Cyllins (1)         GB Colt McCoy (UFA-21 NYG)       OL Sond McCoy (UFA-21 NYG)       Jazven Cyllins (1)         GB Trace McSordey (FA-21)       OL Orathan Ledbetter (FA-21)       Jazven Cyllins (1)         Jazven (Jazven Cyllins (1)       GB Crist McCoy (UFA-21 NYG)       Jazven Cyllins (1)         Jazven (Jazven Cyllins (1)       GB Crist McSordey (FA-21)       Jazven Cyllins (1)         Jazven (Jazven Cyllins (1)       Jazven Cyllins (1)       Jazven Cyllins (1)         Jazven (Jazven Cyllins (1)       Texter (Jazven Cyllins (1)       Jazven Cyllins (1)         Jazven (Jazven Cyllins (1)       Texter (1)       Margues Brown (TR-22 AN)       Margues Cyllins (1)         Jazven (Jazven Cylins (1)       Strins (1)		OL Josh Jones (3)		WR DeAndre Hopkins (TR-20 Hou)		
R Ene Benjamin (7)         P3       B Zaven Collins (1)       R James Conner (UFA-21) (2)         VR Rondale Moore (2)       W Greg Dortch (FA-21) (2)       U Rodrey Hudson (TR-21 LV)         G Marco Wilson (4)       W RA.J. Green (UFA-21 CH) (2)       U Rodrey Hudson (TR-21 LV)         L B Victor Dimukeje (6a)       G Atonio Hamilton (FA-21) (2)       U Sam Harlow (FA-21) (2)         L B Victor Dimukeje (6a)       G L Sam Harlow (FA-21) (2)       U Sam Harlow (FA-21) (2)         L B Colt MCCoy (UFA-21 NC)       E Son tharlow (FA-21) (2)       U Sam Harlow (FA-21) (2)         L B Colt MCCoy (UFA-21 NC)       E Starter (UFA-21 DE) (2)       U Sam Harlow (FA-21) (2)         L B Tarey McBride (2)       I Starter (UFA-21 DE) (2)       U Sam Harlow (FA-21) (2)         L B Tarey McBride (2)       Starter (UFA-21 DE) (2)       U Sam Harlow (FA-21) (2)         L B Tarey McBride (2)       Starter (UFA-21 DE) (2)       U Sam Harlow (2)         L B Mayia Sanders (3)       Starter (UFA-21 DE) (2)       U Sam Harlow (2)         L B Mayia Sanders (3)       Starter (UFA-21) (2)       U Sam Harlow (2)         L B Mayia Sanders (3)       Starter (UFA-22) (2)       M Rarquise Brown (TR-22 DA) (2)         L B Mayia Sanders (3)       B Bearnet (GFA-22) (2)       M Rarquise Brown (TR-22 DA) (2)         L B Reaontay Ingram (6)       B Bearnet (GFA-22) (2)		DL Leki Fotu (4)				
<ul> <li>B Zaven Collins (1)</li> <li>MB James Conner (UFA-21 Pit)</li> <li>T Zach Ertz (TR-21 Phi)</li> <li>WR Rondale Moore (2)</li> <li>WR Greg Dortch (FA-21)</li> <li>CB Marco Wilson (4)</li> <li>MR A.J. Green (UFA-21 Cin)</li> <li>UR A.J. Green (UFA-21 Cin)</li> <li>G Bartonio Hamilton (FA-21)</li> <li>L Svictor Dimukeje (6a)</li> <li>G B.Antonio Hamilton (FA-21)</li> <li>D Lonathan Ledbetter (FA-21)</li> <li>D Lonathan Ledbetter (FA-21)</li> <li>B Colt McCoy (UFA-21 NYG)</li> <li>QB Tace McSorley (FA-21)</li> <li>C Matt Prater (UFA-21 Det)</li> <li>D LJ.J. Watt (FA-21)</li> <li>L Matt Prater (UFA-21 Det)</li> <li>D LJ.J. Watt (FA-21)</li> <li>S Chris Banjo (FA-22)</li> <li>MR Robele Anderson (TR-22 CAR)</li> <li>O Max Garcia (FA-22)</li> <li>B Myjai Sanders (3)</li> <li>O L Will Hernandez (UFA-22 NYG)</li> <li>B Ben Niemann (FA-22)</li> <li>G Brayon Mullen Jr. (TR - 22 LV)</li> <li>G Bareno Thomas (3)</li> <li>D LWII Hernandez (UFA-22 NYG)</li> <li>B Ben Niemann (FA-22)</li> <li>C Brayon Mullen Jr. (TR - 22 LV)</li> <li>G Liectus Smith (6)</li> <li>B Darrel Williams (FA-22)</li> </ul>		DL Rashard Lawrence (4)				
VR Rondale Moore (2) VR Rondale Moore (2) VR Rondale Moore (2) VR Arge Dortch (FA-21) OL Rodney Hudson (TR-21 LV) GB Marco Wilson (4) VR A.J. Green (UFA-21 Cin) UR J. Green (UFA-21) OL Sean Harlow (FA-21) OL Sean Harlow (FA-21) OL Sean Harlow (FA-21) OL Jonathan Ledbetter (FA-21) OL Jonathan Ledbetter (FA-21) OB Cott McCoy (UFA-21 NYG) OB Tace McSorley (FA-21) OB Tace McSorley (FA-21) DL Jonathan Ledbetter (FA-21) DL Jonathan Ledbetter (FA-21) DL Jonathan Ledbetter (FA-21) OB Cott McCoy (UFA-21 NYG) DL Jonathan Ledbetter (FA-21) DL Jonathan Ledbetter (FA-22) WR Mater (FA-22) WR Mater (FA-22) WR Mater (FA-22) WR Mater (FA-22) DL Jonathan Ledbetter (FA-22) DL Jona		RB Eno Benjamin (7)				
CB Marco Wilson (4) WR A.J. Green (UFA-21 Cin) LB Victor Dimukeje (6a) (2B Antonio Hamilton (FA-21) OL Sean Harilow (FA-21) DL Jonathan Ledbetter (FA-21) QB Colt McCoy (UFA-21 NYG) QB Colt McCoy (UFA-21) QB Tarce McSorley (FA-21) QB Tarce McSorley (FA-21) QB Tarce McSorley (FA-21) DL J Watt (FA-22) NR Robibie Anderson (TR-22 CAP) OL Max Garcia (FA-22) IB Myjai Sanders (3) S Chris Banjo (FA-22) NG NBMP (TR-22 LM) IB Mayia Sanders (3) Chris Banjo (FA-22) RB Keaontay Ingram (6) BB en Niemann (FA-22) DL Lecitus Smith (6) RB Darrel Williams (FA-22)	2021	LB Zaven Collins (1)	RB James Conner (UFA-21 Pit)	TE Zach Ertz (TR-21 Phi)		
<ul> <li>B Victor Dimukeje (a)</li> <li>G Antonio Hamilton (FA-21)</li> <li>D. Sean Harlow (FA-21)</li> <li>D. Jonathan Ledbetter (FA-21)</li> <li>G Clo McCory (UFA-21 NG)</li> <li>G Clo Tacce McSorley (FA-21)</li> <li>G Tarce McSorley (FA-21)</li> <li>Tarce McSorley (FA-21)</li> <li>D. Jourter (UFA-21 Det)</li> <li>Tarce McBride (2)</li> <li>T Tery McBride (2)</li> <li>S Chris Banjo (FA-22)</li> <li>M Robie Anderson (TR-22 AM)</li> <li>M Robies Anderson (TR-22 AM)</li> <li>M Robies Anderson (TR-22 AM)</li> <li>M Robies Anderson (TR-22 AM)</li> <li>M Banja Sanders (3)</li> <li>M Singio (FA-22)</li> <li>M Rarquise Brown (TR-22 AM)</li> <li>M Banjer (M-22) MC</li> <li>M Banjer (M-22) MC</li> <li>M Banjer (M-22) MC</li> <li>M Banjer (M-22) MC</li> <li>M Banjer (M-22)</li> <li>M Banjer (FA-22)</li> <li>M Banjer (FA-22)</li></ul>		WR Rondale Moore (2)	WR Greg Dortch (FA-21)	OL Rodney Hudson (TR-21 LV)		
<ul> <li>N. Sean Harlow (FA-21)</li> <li>D. Jonathan Ledbetter (FA-21)</li> <li>D. Jonathan Ledbetter (FA-21)</li> <li>D. Go th McCoy (UFA-21 NYG)</li> <li>D. Ga Tace McSorley (FA-21)</li> <li>D. Tare McSorley (FA-21)</li> <li>D. J. Watt (FA-21)</li> <li>D. Marquise Brown (TR-22 AB)</li> <li>O. Max Garcia (FA-22)</li> <li>D. Bargon Thomas (3)</li> <li>D. Will Hernandez (UFA-22 NYG)</li> <li>D. Kargon Mullen Jr. (TR-22 LW)</li> <li>J. Ben Niemann (FA-22)</li> <li>D. Ben Niemann (FA-22)</li> <li>D. Lectus Smith (6)</li> <li>B. Darle Williams (FA-22)</li> <li>D. Experimentation (FA-22)</li> <li>D. Lactus Smith (6)</li> </ul>		CB Marco Wilson (4)	WR A.J. Green (UFA-21 Cin)			
<ul> <li>PL Jonathan Ledbetter (FA-21)</li> <li>PL Olorathan Ledbetter (FA-21)</li> <li>PL Olor Coy (UFA-21 NYG)</li> <li>PL Tere McSorley (FA-21)</li> <li>PL Tere McSorley (FA-21)</li> <li>PE Tere McBride (20</li> <li>PE Stephen Anderson (UFA-22 Led)</li> <li>VR Robie Anderson (TR-22 CAR)</li> <li>PL Max Garcia (FA-22)</li> <li>PL Mayiai Sanders (3)</li> <li>PC Stephen Anderson (UFA-22 NYG)</li> <li>PC Terey McBride (20</li> <li>PC Terey McBride (20</li></ul>		LB Victor Dimukeje (6a)	CB Antonio Hamilton (FA-21)			
<ul> <li>Babaran Carabana Caraban</li> <li>Carabana Carabana Carabanaa Carabana Carabana Carabana Carabana Carabana Carabana Carab</li></ul>			OL Sean Harlow (FA-21)			
QB Trace McSorley (FA-21)       RdK Prater (UFA-21 Det)         K Matt Prater (UFA-21 Det)       D1.J. Watt (FA-21)         D1.J. Watt (FA-21)       D1.J. Watt (FA-21)         Vert (FA-21)       D1.J. Watt (FA-21)         B Kaparder (J)       S Chris Banjo (FA-22)         WR Marquise Brown (TR-22 DAR)       OL Max García (FA-22)         LB Myjai Sanders (3)       OL Will Hernandez (UFA-22 NYG)         B Kaponta Jnomas (3)       OL Will Hernandez (UFA-22 NYG)         B Reaontay Ingram (6)       BB en Niemann (FA-22)         GL Lecitus Smith (6)       BB Darrel Williams (FA-22)			DL Jonathan Ledbetter (FA-21)			
K Matt Prater (UFA-21 Det) DLJJ. Watt (FA-21) 7022 TE Trey McBride (2) TE Stephen Anderson (UFA-22 LAC) WR Robbie Anderson (TR-22 CAR) OL Max Garcia (FA-22) LB Myjai Sanders (3) Chris Banjo (FA-22) WR Robbie Anderson (TR-22 Bal) OL Billy Price (FA-22) LB Cameron Thomas (3) OL Will Hernandez (UFA-22 NYG) CB Trayvon Mullen Jr. (TR - 22 LV) RB Keaontay Ingram (6) LB Ben Niemann (FA-22) OL Lecitus Smith (6) RB Darrel Williams (FA-22)			QB Colt McCoy (UFA-21 NYG)			
2022       TE Trey McBride (2)       TE Stephen Anderson (UFA-22 LAC)       VR Robbie Anderson (TR-22 CAR)       OL Max Garcia (FA-22)         2024       LB Myjai Sanders (3)       SChris Banjo (FA-22)       WR Marquise Brown (TR-22 LM)       OL Billy Price (FA-22)         2025       LB Cameron Thomas (3)       OL Will Hernandez (UFA-22 NYG)       Be Trayvon Mullen Jr. (TR-22 LM)       DE Billy Price (FA-22)         2026       RB Keaontay Ingram (6)       Be n Niemann (FA-22)       De Trayvon Mullen Jr. (TR-22 LM)       Te step trayvon Mullen Jr. (TR-22 LM)         2027       Di Lecitus Smith (6)       Be Joren (FA-22)       De Trayvon Mullen Jr. (TR-22 LM)       Te step trayvon Mullen Jr. (TR-22 LM)			QB Trace McSorley (FA-21)			
2022TE Trey McBride (2)TE Stephen Anderson (UFA-22 LAC)WR Robbie Anderson (TR-22 CAR)OL Max Garcia (FA-22)LB Myjai Sanders (3)S Chris Banjo (FA-22)WR Marquise Brown (TR-22 Bal)OL Billy Price (FA-22)LB Cameron Thomas (3)OL Will Hernandez (UFA-22 NYG)CB Trayvon Mullen Jr. (TR - 22 LV)FRB Keaontay Ingram (6)LB Ben Niemann (FA-22)FFOL Lecitus Smith (6)RB Darrel Williams (FA-22)FF						
LB Myjai Sanders (3)S Chris Banjo (FA-22)WR Marquise Brown (TR-22 Bal)OL Billy Price (FA-22)LB Cameron Thomas (3)OL Will Hernandez (UFA-22 NYG)CB Trayvon Mullen Jr. (TR - 22 LV)RB Keaontay Ingram (6)LB Ben Niemann (FA-22)OL Lecitus Smith (6)RB Darrel Williams (FA-22)						
LB Cameron Thomas (3)OL Will Hernandez (UFA-22 NYG)CB Trayvon Mullen Jr. (TR - 22 LV)RB Keaontay Ingram (6)LB Ben Niemann (FA-22)OL Lecitus Smith (6)RB Darrel Williams (FA-22)	2022					
RB Keaontay Ingram (6)LB Ben Niemann (FA-22)OL Lecitus Smith (6)RB Darrel Williams (FA-22)					OL Billy Price (FA-22)	
OL Lecitus Smith (6) RB Darrel Williams (FA-22)				CB Trayvon Mullen Jr. (TR - 22 LV)		
			KB Darrei Williams (FA-22)			
LB Jesse Luketa (7b)						

	(As of October 17, 2022)										
	As Prepared by Team's Media Relations Department OFFENSE										
WR	10 DeAndre Hopkins	## Robbie Anderson									
LT	74 D.J. Humphries	79 Josh Jones									
LG	67 Justin Pugh	75 Max Garcia 54 Lecitus Smith									
С	61 Rodney Hudson	64 Sean Harlow 53 Billy Price									
RG	76 Will Hernandez	75 Max Garcia									
RT	68 Kelvin Beachum	79 Josh Jones									
TE	86 Zach Ertz	85 Trey McBride 89 Stephen Anderson									
WR	2 Marquise Brown	83 Greg Dortch									
WR	18 A.J. Green	r- 4 Rondale Moore									
QB	1 Kyler Murray	12 Colt McCoy 19 Trace McSorley									
RB	6 James Conner	26 Eno Benjamin -or- 24 Darrel Williams <u>30 Keaontay Ingra</u>	<u>.m</u>								
		DEFENSE									
DE	99 J.J. Watt	91 Michael Dogbe									
NT	90 Rashard Lawrence	95 Leki Fotu									
DT	94 Zach Allen	93 Jonathan Ledbetter									
OLB	45 Dennis Gardeck	52 Victor Dimukeje <u>41 Myjai Sanders</u>									
ILB	9 Isaiah Simmons	47 Ezekiel Turner -or- 51 Tanner Vallejo									
ILB	25 Zaven Collins	56 Ben Niemann									
OLB	44 Markus Golden	<u>97 Cameron Thomas</u> <u>43 Jesse Luketa</u>									
СВ	7 Byron Murphy Jr.	21 Trayvon Mullen Jr.									
СВ	20 Marco Wilson	33 Antonio Hamilton <u>35 Christian Matthew</u>									
S	34 Jalen Thompson	31 Chris Banjo									
S	3 Budda Baker										
		SPECIALISTS									
К	5 Matt Prater										
Ρ	14 Andy Lee										
LS	46 Aaron Brewer										
н	14 Andy Lee										
KR	26 Eno Benjamin	83 Greg Dortch									
PR	83 Greg Dortch	4 Rondale Moore									
PRONUNCIATION GUIDE											
Micha Leki Fo	el Dogbe otu	dee-moo-KAY-gee Myjai Sanders DOG-bee Lecitus Smith LECK-ee / FOH-too Tanner Vallejo loo-KETT-uh	luh-SEET-us								

NOTE: Rookies are underlined

3

# C

## CARDINALS ALPHABETICAL ROSTER

NO.	NAME	POS	HT	WT	DOB	EXP	COLLEGE	HOMETOWN	HOW ACQ
94	Allen, Zach	DL	6-5	285	8/20/1997	4	Boston College	New Canaan, CT	D3-19
##	Anderson, Robbie	WR	6-3	190	5/9/1993	7	Temple	Fort Lauderdale, Fla.	TR-22 CAR
89	Anderson, Stephen	TE	6-3	230	1/30/1993	5	California	San Jose, CA	UFA-22 (LAC)
3	Baker, Budda	S	5-10	195	1/10/1996	6	Washington	Bellevue, WA	D2-17
31	Banjo, Chris	S	5-10	207	2/26/1990	10	SMU SMU	Sugar Land, TX	FA-22
68 26	Beachum, Kelvin Benjamin, Eno	OL RB	6-3 5-9	308 207	6/8/1989 4/13/1999	11 2	Arizona State	Mexia, TX Wylie, TX	FA-20 D7-20
20 46	Brewer, Aaron	LS	5-9 6-5	232	7/5/1990	11	San Diego State	Fullerton, CA	FA-16
2	Brown, Marquise	WR	5-9	180	6/4/1997	4	Oklahoma	Hollywood, FL	TR-22 (Bal)
25	Collins, Zaven	LB	6-4	260	5/19/1999	2	Tulsa	Hominy, OK	D1-21
6	Conner, James	RB	6-1	233	5/5/1995	6	Pittsburgh	Erie, PA	UFA-21 (Pit)
52	Dimukeje, Victor	LB	6-2	262	11/18/1999	2	Duke	Baltimore, MD	D6a-21
91	Dogbe, Michael	DL	6-3	280	5/5/1996	4	Temple	Morris Plains, NJ	D7b-19
83	Dortch, Greg	WR	5-7	175	5/29/1998	3	Wake Forest	Richmond, VA	FA-21
86	Ertz, Zach	TE	6-5	250	11/10/1990	10	Stanford	Danville, CA	TR-21 (Phi)
95	Fotu, Leki	DL	6-5	335	8/23/1998	3	Utah	West Valley City, UT	D4a-20
75	Garcia, Max	OL	6-4	309	11/9/1991	8	Florida	Norcross, GA	FA-22
45	Gardeck, Dennis	LB	6-0	232	8/9/1994	5	Sioux Falls	Lake in the Hills, IL	FA-18
44	Golden, Markus	LB	6-3	260	3/13/1991	8	Missouri	St. Louis, MO	TR-20 (NYG)
18	Green, A.J.	WR	6-4	210	7/31/1988	12	Georgia	Summerville, SC	UFA-21 (Cin)
33	Hamilton, Antonio	CB	6-0	195	1/24/1993	7	South Carolina State	Johnston, SC	FA-21
64	Harlow, Sean	OL	6-4	303	3/28/1995	2	Oregon State	San Clemente, CA	FA-21
76	Hernandez, Will	OL	6-3	332	9/2/1995	5	UTEP	Las Vegas, NV	UFA-22 (NYG)
10	Hopkins, DeAndre	WR	6-1	212	6/6/1992	10	Clemson	Central, SC	TR-20 (Hou)
61	Hudson, Rodney	OL	6-2	315	7/12/1989	12	Florida State	Mobile, AL	TR-21 (LV)
74	Humphries, D.J.	OL	6-5	307	12/28/1993	7	Florida	Union, SC	D1-15
30	Ingram, Keaontay	RB	6-0	221	10/26/1999	R	USC	Carthage, TX	D6-22
79	Jones, Josh	OL	6-7	310	6/21/1997	3	Houston	Richmond, TX	D3-20
90	Lawrence, Rashard	DL	6-2	308	8/27/1998	3	LSU	Monroe, LA	D4b-20
93	Ledbetter, Jonathan	DL	6-4	282	9/12/1997	1	Georgia	Tucker, GA	FA-21
14	Lee, Andy	Р	6-1	185	8/11/1982	19	Pittsburgh	Westminster, SC	FA-17
43	Luketa, Jesse	LB	6-3	253	1/15/1999	R	Penn State	Ottawa, Ontario	D7-22
35	Matthew, Christian	CB	6-2	195	10/26/1996	R	Valdosta State	Columbus, GA	D7-22
85	McBride, Trey	TE	6-4	246	11/22/1999	R	Colorado State	Fort Morgan, CO	D2-22
12	McCoy, Colt	QB	6-1	212	9/5/1986	13	Texas	Hobbs, NM	UFA-21 (NYG)
19	McSorley, Trace	QB	6-0	202	8/23/1995	3	Penn State	Ashburn, VA	FA-21
4	Moore, Rondale	WR	5-7	181	6/9/2000	2	Purdue	New Albany, IN	D2-21
21	Mullen Jr., Trayvon	CB	6-2	200	9/20/1997	4	Clemson	Fort Lauderdale, Fla.	TR - 22 (LV)
7	Murphy Jr., Byron	CB	5-11	190	1/18/1998	4	Washington	Scottsdale, AZ	D2a-19
1	Murray, Kyler	QB	5-10	207	8/7/1997	4	Oklahoma	Allen, TX	D1-19
56	Niemann, Ben	LB	6-2	235	7/27/1995	5	lowa	Sycamore, IL	FA-22
5	Prater, Matt	K	5-10	201	8/10/1984	16	Central Florida	Estero, FL	UFA-21 (Det)
53	Price, Billy	OL	6-4	310	10/11/1994	5	Ohio State	Austintown, Ohio	FA-22
67	Pugh, Justin	OL LB	6-5 6-5	311	8/15/1990	10	Syracuse	Holland, PA	UFA-18 (NYG) D3-22
<u>41</u> 9	Sanders, Myjai	LB	6-4	248 238	7/12/1998	<u>R</u> 3	Cincinnati	Jacksonville, FL	D3-22 D1-20
9 54	Simmons, Isaiah Smith, Lecitus	OL	6-4 6-3	238 314	7/26/1998 7/13/1998	R	Clemson Virginia Tech	Olathe, KS Fitzgerald, GA	D1-20 D6-22
54 97	Thomas, Cameron	LB	6-3 6-4	267	7/1/2000	R	San Diego State	Carlsbad, CA	D3-22 D3-22
34	Thompson, Jalen	S	5-11	190	7/18/1998	4	Washington State	Downey, CA	SD5-19
34 47	Turner, Ezekiel	LB	6-2	214	6/9/1996	5	Washington	Pasadena, MD	FA-18
51	Vallejo, Tanner	LB	6-1	230	12/16/1994	6	Boise State	Penn Valley, CA	FA-19
99	Watt, J.J.	DL	6-5	288	3/22/1989	12	Wisconsin	Pewaukee, WI	FA-21
24	Williams, Darrel	RB	5-11	219	4/15/1995	5	LSU	Marrero, La.	FA-22
20	Wilson, Marco	CB	6-0	191	3/3/1999	2	Florida	Fort Lauderdale, FL	D4-21
		00	00	101	5,5,2555	-			0.11
-	Reserve (8)					-			
48	Daley, Tae	S	6-1	201	10/8/1998	R	Virginia Tech	Warner Robins, GA	FA-22
72	Ford, Cody	OL	6-3	329	12/28/1996	4	Oklahoma	Pineville, LA	TR-22 (Buf)
78 66	Hayes, Marquis	OL	6-5	318	2/14/1999 1/4/1996	R	Oklahoma Morgan State	St. Louis, MO	D7-22
66 59	Miles, Josh Vigil, Nick	OL LB	6-5 6-2	325 235	8/20/1993	3 7	Morgan State Utah State	Baltimore, MD Plain City, UT	D7a-19 UFA-22 (Min)
<u>59</u> 29	Ward, Jonathan	RB	6-2	235	9/30/1993	3	Central Michigan	Kankakee, IL	UFA-22 (WIIII) FA-20
29 28	Ward, Jonathan Washington, Charles	кв S	6-0 5-10	202 192	3/10/1993	3 6	Fresno State	Inglewood, CA	WV-19 (Det)
28 13	Wesley, Antoine	WR	5-10 6-4	206	10/22/1997	2	Texas Tech	Cibolo, TX	FA-21
		••••	54	200	10/22/1001	2	. CAUS I CON		171 21
	Squad (16)								
82	Baccellia, Andre	WR	5-10	175	1/7/1997	1	Washington	Thousand Oaks, CA	FA-21
38	Berryhill, Stanley	WR	5-9	182	6/9/1998	R	Arizona	Tucson, Ariz.	FA - '22
71	Brown, Andrew	DL	6-3	290	12/30/1995	5	Virginia	Chesapeake, Va.	FA-'22
23	Clement, Corey	RB	5-10	227	11/2/1994	6	Wisconsin	Glassboro, NJ	FA '22
27	Hairston, Nate	CB	6-0	185	6/30/1994	5	Temple Calanada Stata	Frederick, MD	FA '22
96 60	Jones, Manny Martin, Kada	DL	6-4	290	6/6/1999	R	Colorado State	Cartersville, GA	UDFA-22
60 22	Martin, Koda	OL	6-6	304	8/21/1995	1	Syracuse	Manvel, TX	FA-20
32	Thomas, Josh	S	6-0	205	11/19/1996	2	Appalachian State	Montgomery, AL	
70 17	Traore, Badara	OL	6-7	327	3/12/1997	3 7	LSU	Boston, Mass.	UDFA-20
<u>17</u> 39	Treadwell, Laquon	WR	6-2 5-11	215	6/14/1995	2	Mississippi	Chicago, III.	PS (JAX)-'21
	Whittaker, Jace	CB	5-11 6-4	185	7/16/1995		Arizona Minnesota	Oceanside, CA	FA-20
87 22	Williams, Maxx Williams, Ty'Son	TE	6-4 6-0	252	4/12/1994	8 3	Minnesota BYU	Waconia, MN	UFA-19 (Bal) FA-22
	Williams, Ty'Son	RB	6-0 6-4	220	9/20/1996			Sumter, SC	
84 92	Wims, Javon Woods, Antwaun	WR DL	6-4 6-1	222 307	9/11/1994 1/3/1993	5 7	Georgia USC	Carol City, Fla. Los Angeles, CA	FA-'22 FA-22
<u>92</u> 50	Wooten, Chandler	LB	6-3	232	4/25/1999	/ R	Auburn	Acworth, GA	UDFA-22
			0-5	232	4/23/1339	ĸ	Aubum	Acworth, GA	UDFA-22
	tional Player Pathway/PS Exemption								
80	Seikovits, Bernhard	TE	6-5	262	7/24/1997	1	No College	Vienna, Austria	FA-21
Practice	e Squad/Injured Reserve (1)								
73	Simmons, Lachavious	OL	6-5	319	9/12/1996	3	Tennessee State	Selma, Ala.	FA-22
	,				-, ,====	5			

#### CARDINALS NUMERICAL ROSTER

NO.	NAME	POS	нт	WT	DOB	EXP	COLLEGE	HOW ACQ					
##	Robbie Anderson	WR	6-3	190	5/9/1993	7	Temple	TR-22 CAR					
1	Kyler Murray	QB	5-10	207	8/7/1997	4	Oklahoma	D1-19					
2	Marquise Brown	WR	5-9	180	6/4/1997	4	Oklahoma	TR-22 (Bal)					
3	Budda Baker	S	5-10	195	1/10/1996	6	Washington	D2-17					
4	Rondale Moore	WR	5-7	181	6/9/2000	2	Purdue	D2-21					
5	Matt Prater	К	5-10	201	8/10/1984	16	Central Florida	UFA-21 (Det)					
6	James Conner	RB	6-1	233	5/5/1995	6	Pittsburgh	UFA-21 (Pit)					
7	Byron Murphy Jr.	CB	5-11	190	1/18/1998	4	Washington	D2a-19					
9	Isaiah Simmons	LB	6-4	238	7/26/1998	3	Clemson	D1-20					
10	DeAndre Hopkins	WR	6-1	212	6/6/1992	10	Clemson	TR-20 (Hou)					
12	Colt McCoy	QB	6-1	212	9/5/1986	13	Texas	UFA-21 (NYG)					
14	Andy Lee	P	6-1	185	8/11/1982	19	Pittsburgh	FA-17					
18	A.J. Green	WR	6-4	210	7/31/1988	12	Georgia	UFA-21 (Cin)					
19	Trace McSorley	QB	6-0	202	8/23/1995	3	Penn State	FA-21					
20	Marco Wilson	CB	6-0	191	3/3/1999	2	Florida	D4-21					
20	Trayvon Mullen Jr.	CB	6-2	200	9/20/1997	4	Clemson	TR - 22 (LV)					
21	Darrel Williams	RB	5-11	200	4/15/1995	4 5	LSU	FA-22 (LV)					
24 25	Zaven Collins	LB	5-11 6-4	219	4/15/1995 5/19/1999	2	Tulsa	D1-21					
25 26	Eno Benjamin	RB	6-4 5-9	200	4/13/1999	2	Arizona State	D1-21 D7-20					
	,	RB	5-9 6-0		10/26/1999		USC	D7-20 D6-22					
30	Keaontay Ingram	кв S		221		R 10	SMU						
31	Chris Banjo	-	5-10	207	2/26/1990	10		FA-22					
33	Antonio Hamilton	CB	6-0	195	1/24/1993	7	South Carolina State	FA-21					
34	Jalen Thompson	S	5-11	190	7/18/1998	4	Washington State	SD5-19					
35	Christian Matthew	CB	6-2	195	10/26/1996	R	Valdosta State	D7-22					
41	Myjai Sanders	LB	6-5	248	7/12/1998	R	Cincinnati	D3-22					
43	Jesse Luketa	LB	6-3	253	1/15/1999	R	Penn State	D7-22					
44	Markus Golden	LB	6-3	260	3/13/1991	8	Missouri	TR-20 (NYG)					
45	Dennis Gardeck	LB	6-0	232	8/9/1994	5	Sioux Falls	FA-18					
46	Aaron Brewer	LS	6-5	232	7/5/1990	11	San Diego State	FA-16					
47	Ezekiel Turner	LB	6-2	214	6/9/1996	5	Washington	FA-18					
51	Tanner Vallejo	LB	6-1	230	12/16/1994	6	Boise State	FA-19					
52	Victor Dimukeje	LB	6-2	262	11/18/1999	2	Duke	D6a-21					
53	Billy Price	OL	6-4	310	10/11/1994	5	Ohio State	FA-22					
54	Lecitus Smith	OL	6-3	314	7/13/1998	R	Virginia Tech	D6-22					
56	Ben Niemann	LB	6-2	235	7/27/1995	5	lowa	FA-22					
61	Rodney Hudson	OL	6-2	315	7/12/1989	12	Florida State	TR-21 (LV)					
64	Sean Harlow	OL	6-4	303	3/28/1995	2	Oregon State	FA-21					
67	Justin Pugh	OL	6-5	311	8/15/1990	10	Syracuse	UFA-18 (NYG)					
68	Kelvin Beachum	OL	6-3	308	6/8/1989	11	SMU	FA-20					
74	D.J. Humphries	OL	6-5	307	12/28/1993	7	Florida	D1-15					
75	Max Garcia	OL	6-4	309	11/9/1991	8	Florida	FA-22					
76	Will Hernandez	OL	6-3	332	9/2/1995	5	UTEP	UFA-22 (NYG)					
79	Josh Jones	OL	6-7	310	6/21/1997	3	Houston	D3-20					
83	Greg Dortch	WR	5-7	175	5/29/1998	3	Wake Forest	FA-21					
85	Trey McBride	TE	6-4	246	11/22/1999	R	Colorado State	D2-22					
86	Zach Ertz	TE	6-5	250	11/10/1990	10	Stanford	TR-21 (Phi)					
89	Stephen Anderson	TE	6-3	230	1/30/1993	5	California	UFA-22 (LAC)					
90	Rashard Lawrence	DL	6-2	308	8/27/1998	3	LSU	D4b-20					
91	Michael Dogbe	DL	6-3	280	5/5/1996	4	Temple	D7b-19					
93	Jonathan Ledbetter	DL	6-4	282	9/12/1997	1	Georgia	FA-21					
94	Zach Allen	DL	6-5	285	8/20/1997	4	Boston College	D3-19					
95	Leki Fotu	DL	6-5	335	8/23/1998	3	Utah	D4a-20					
97	Cameron Thomas	LB	6-4	267	7/1/2000	R	San Diego State	D3-22					
99	J.J. Watt	DL	6-5	288	3/22/1989	12	Wisconsin	FA-21					
	HING STAFF			_00	0,, 1000			==					

#### COACHING STAFF

#### HEAD COACH: Kliff Kingsbury

ASSISTANTS:

Assistants: Jeff Rodgers (Asst. Head Coach/Special Teams Coordinator), Shawn Jefferson (Associate Head Coach/Wide Receivers), Vance Joseph (Defensive Coordinator), Sean Kugler (Run Game Coordinator/Offensive Line), Cam Turner (Co-Pass Game Coordinator/Quarterbacks), Spencer Whipple (Co-Pass Game Coordinator), Kenny Bell (Chief of Staff/Offensive Asst.), Mike Bercovici (Offensive Asst.), Ronald Booker (Defensive Asst.), Charlie Bullen (Outside Linebackers), Matt Burke (Defensive Line), Bill Davis (Linebackers), Devin Fitzsimmons (Asst. Special Teams), Rob Grosso (Defensive Quality Control), Steve Heiden (Tight Ends), Rusty McKinney (Defensive Asst.), Buddy Morris (Strength & Conditioning), Brian Natkin (Asst. Offensive Line), Mark Naylor (Asst. Strength and Conditioning), Marcus Robertson (Defensive Backs), James Saxon (Running Backs), Connor Senger (Bill Bidwill Fellowship/QBs), Greg Williams (Cornerbacks)

	Wk 18	NYG	at PHI	at WSH	DAL	Wk 18	at CHI	DE	MIN	at GB	Wk 18	at ATL	TB	CAR	at NO	Wk 18	ARI	at SE	LAR	at SF	Wk 18	NE	at MIA	N۲	at BU	Wk 18	at Cl	BAL	at PIT	CLE	Wk 18	at JA	NOH	TEN	at IND	Wk 18	at LV	at DEN	LAC	×
	Wk 17 1		IND	at TEN a	CLE	Wk 17 V	at GB	MIN	at DET	CHI	Wk 17 V	CAR 8	ARI	at PHI	at TB	Wk 17 V	at LV	at LAC	ΝΥJ	at ATL		at CIN	at SEA a	at NE	MIA	Wk 17 V	PIT		at WSH	at BAL	2		at NYG	at HOU	JAX ä	Wk 17 \	DEN		at KC	SF
	Wk 16		at MIN	IHI	at SF	Wk 16	ЛYG	at MIA	BUF	at CAR	Wk 16	at ARI	at BAL	at CLE	DET	Wk 16	WSH	DEN	at KC	TB	Wk 16	at CHI	JAX	GB	CIN	Wk 16	ATL		NO	LV			LAC	at NYJ	at TEN	Wk 16	SEA	at IND	at LAR	at PIT
	Wk 15	at CHI	at WSH	at JAX	NΥG	Wk 15	IND	LAR	IHI	at NYJ	Wk 15	CIN	at NO	ATL	PIT	Wk 15	at SEA	at GB	SF	at DEN	Wk 15	MIA	DET	at BUF	at LV	Wk 15	at CLE	at TB	BAL	at CAR	Wk 15	at LAC	at MIN	DAL	KC	Wk 15	at HOU	TEN	ARI	NE
	Wk 14	at NYG	IHI	NOH	ВҮЕ	Wk 14	at DET	ВҮЕ	ВҮЕ	MIN	Wk 14	at SF	ВҮЕ	ВҮЕ	at SEA	Wk 14	TB	۲۷	CAR	NE	Wk 14	۲YJ	at BUF	at LAC	at ARI	Wk 14	at PIT	CLE	at CIN	BAL	Wk 14	XAL	ВҮЕ	at TEN	at DAL	Wk 14	at DEN	MIA	ΥC	at LAR
	Wk 13	TEN	WSH	IND	at NYG	Wk 13	ΓλN	at CHI	GB	JAX	Wk 13	NO	PIT	at TB	BYE	Wk 13	MIA	SEA	at LAR	BYE	Wk 13	at NE	at MIN	at SF	BUF	Wk 13	DEN	KC	at HOU	at ATL	Wk 13	at PHI	at DAL	at DET	CLE	Wk 13	at CIN	at LV	at BAL	LAC
	WK 12	GB	at DAL	NΥG	ATL	Wk 12	NE	at PHI	at NYJ	BUF	Wk 12	at CLE	at WSH	at SF	DEN	Wk 12	NO	at KC	۲۷	LAC	Wk 12	at DET	CHI	NOH	at MIN	Wk 12	at JAX	at TEN	TB	at IND	Wk 12	CIN	ЪIТ	BAL	at MIA	Wk 12	LAR	at ARI	at CAR	at SEA
LE	Wk 11	at IND	DET	at MIN	at HOU	Wk 11	DAL	TEN	at ATL	at NYG	Wk 11	вуе	CHI	LAR	at BAL	Wk 11	at ARI	at NO	ВҮЕ	SF	Wk 11	CLE	at NE	ВҮЕ	ΓλΝ	Wk 11	CAR	at PIT	at BUF	CIN	Wk 11	at GB	PHI	ВҮЕ	WSH	Wk 11	at LAC	КC	Z	at DEN
<b>STANDINGS AND SCHEDULE</b>	Wk 10		ПОН	at GB	at PHI	Wk 10	H at BUF	. DAL	DET	at CHI	Wk 10	SEA	at CAR	at PIT	ATL	Wk 10	LAC	ARI	at TB	at LAR	Wk 10	MIN		CLE	ВҮЕ	Wk 10		BYE	at MIA	NO			at LV	at KC	at NYG	Wk 10	JAX		σ	DNI
	8 Wk 9	10	A BYE	BΥE	NIM C	3 Wk 9	at WSH	F at DET	L MIA	GB	3 Wk 9	LAR	LAC	BAL	L at CIN	3 Wk 9	R BYE	at TB	at ARI	N SEA		at NYJ		T at CHI	DNI [	3 Wk 9	at NO		ВҮЕ	II BYE			at NE	۲	ΡΗΙ	3 Wk 9	TEN	10		0 at JAX
	/ Wk 8		K at SEA	сH	at IND	/ Wk 8	ARI	H at BUF	E at DAL	L MIA	v Wk 8	R BAL	N CAR		at ATL		at LAR	SF	C NYG	at MIN				at DET		/ Wk 8		10	L CIN	A at PHI		10	N WSH	DEN	TEN	' Wk 8	BYE			at NO
	5 Wk 7		at JAX	II DET	<u>II</u> GB	5 Wk 7	<u>A</u> BYE	at WSH	l at NE	at DAL	5 Wk 7	T at CAR	at CIN	at ARI	R TB	5 Wk 7	L KC	BYE	at LAC	A NO		<u>e</u> Bye	B at DEN	PIT	E CHI	5 Wk 7			at BAL	at MIA			at TEN	D NYG	at LV	5 Wk 7	at SF			ПОН
STAN	5 Wk 6		<u>BAL</u>	R at PHI	at CHI	5 Wk 6	at MIA	ΓΛΝ	N WSH	E BYE	5 Wk 6	at PIT	8 <u>SF</u>	CIN	at LAR	5 Wk 6	R at ATL	CAR	0 <u>ARI</u>	at SEA	5 Wk 6	at KC	at GB	NIM (/	at CLE	5 Wk 6		ю	NE	JF <u>TB</u>			<u>N JAX</u>	J at IND	<u>X</u> BYE	5 Wk 6	BUF		ð	C BYE
2022 NFL	Wk	at A	at GB	H at LAR	AL TEN	4 Wk!		NYG	G at MIN	v at NE	4 Wk 5	ATL	at TB	V SEA	SF	4 Wk 5	at CAR	F DAL	ET at NO	<u>NR</u> PHI	4 Wk!		T MIA	N at NYJ	B <u>DET</u>	4 Wk 5		10	rl lac	I at BUF			l at DEN	HOH IF	at JAX	Wk				▲ at KC
2022	3 Wk 4		CHI	<u>G WSH</u>	at DAL	3 Wk 4	at NO	<u>B</u>	J at NYG	IN SEA	3 Wk 4	KC	<u>A CLE</u>	AR MIN	ARI	3 Wk 4	IN LAR	RI at SF	at DET	at CAR	3 Wk 4		at PIT	E at CIN	- at GB	3 Wk 4	<u>E</u> BUF		at ATL	E NYJ		101	TEN	<u>C</u> at PHI	HI LAC	3 Wk 4	D at TB	10		DEN
	2 Wk 3			at NYG	ET PHI	2 Wk 3	H DET	l at TB	B HOU	<u>H</u> at MIN	2 Wk 3	<u>o</u> GB	VR at SEA	at CAR	UC NO		A at DEN	at ARI	F ATL	<u>v</u> lar		at MIA		<u>AL BUF</u>	I <u>T</u> BAL	2 Wk 3		101	PIT	at CLE	_		X X	at LAC	IN at CHI	2 Wk 3	at IND			at TEN
	1 Wk 2		EN CAR	CIN	<u>x</u> at DET	1 Wk 2	at PHI	IN CHI	at GB	I WSH	1 Wk 2	AL at NO	) at LAR	<u>T</u> L TB	E at NYG	1 Wk 2	HI SEA	F <u>ATL</u>	<u>N</u> at SF	at LV	1 Wk 2	<u>AR TEN</u>	L at CLE	at BAL	IA at PIT	1 Wk 2		ð	<u>ar</u> nyj	IN NE			DU at JAX	SH IND	) at DEN	1 Wk 2	RI LAC		-	AC ARI
	Conf Wk 1		3-1 at TEN	3-2 TB	1-3 JAX	Conf Wk 1	4-1 GB	2-2 at MIN	1-4 <u>SF</u>	1-3 PHI	Conf Wk 1	3-1 at DAL	2-3 NO	2-3 at ATL	1-4 CLE	Conf Wk 1	3-2 at CHI	3-2 BUF	2-3 DEN	1-3 KC	Conf Wk 1	4-1 at LAR	3-2 BAL	3-2 NE	2-2 at MIA	Conf Wk 1	3-2 at NYJ	2-2 PIT	1-3 at CAR	1-4 at CIN		2-1 NYG	3-2-1 at HOU	2-2 at WSH	1-2-1 IND	Conf Wk 1	2-2 at ARI			1-3 at LAC
	Div		0-1	2-1	0-2 1	Div C	3-0 2	1-1	0-2	0-1	Div C	2-0	0-2	1-2 2	1-0	Div C	2-0	1-1	1-1	0-2	Div C	0-1 2	1-0	2-1 3	0-1 2	Div C	1-0	0-2	1-0	1-1 1		1-0	1-2-1 3-	1-2 2	1-0-1 1-	Div C	2-0 2	1-1		1-2
		0 0	1 0	2 0	4 0	ΓŢ	1	3 0	4 0	4 0	Г	3 0	3 0	4 0	5	L L	3 0	3 0	3 0	4 0	г Ч	1 0	2 0	3 0	3 0	L J	3 0	3 0	4 0	4 0	L J	2 0	2 1	4 0	3 1	L T	2 0	2 0	3 3	4 0
	AST W		ants 5	3S 4	gton 2	JRTH W	sota 5	Bay 3	go 2	oit 1	UTH W	Bay 3	ita 3	leans 2	ina 1	/EST W	ncisco 3	ms 3	tle 3	na 2	AST W	alo 5	ets 4	ni 3	gland 3	DRTH W	iore 3	nati 3	and 2	urgh 2	UTH W	ssee 3	polis 3	ville 2	on 1	EST W	City 4	rgers 3	'er 2	igas 1
	NFC EAST	Philadelphia	NY Giants	Dallas	Washington	NFC NORTH	Minnesota	Green Bay	Chicago	Detroit	NFC SOUTH	Tampa Bay	Atlanta	New Orleans	Carolina	NFC WEST	San Francisco	LA Rams	Seattle	Arizona	AFC EAS	Buffalo	NY Jets	Miami	New England	AFC NORTH	Baltimore	Cincinnati	Cleveland	Pittsburgh	AFC SOUTH	Tennessee	Indianapolis	Jacksonville	Houston	AFC WEST	Kansas City	LA Chargers	Denver	Las Vegas

Bolded and Underlined Opponent - win Italics - Tie \*Clinched Playoff Berth \*\*Clinched Division Title \*\*\*Clinched First-Round Bye