

NEWORLEANS ALEANS ANS 2023

NEW ORLEANS SAINTS WEEKLY MEDIA INFORMATION GUIDE

DETROIT LIONS vs. NEW ORLEANS SAINTS DECEMBER 3, 2023 @ CAESARS SUPERDOME

GAME INFORMATION. ROSTERS. DEPTH CHART STATISTICS. MINIBIOS

The number of the construction of the construc



GAME RELEASE

DETROIT LIONS (8-3) VS.

NEW ORLEANS SAINTS (5-6)

GAME #12

SUNDAY, DECEMBER 3, 2023 – 12:00 P.M. (CST)

CAESARS SUPERDOME – NEW ORLEANS, LA.

TV: FOX (WVUE FOX 8 locally) - Joe Davis (play-by-play), Daryl Johnston (color analyst) and Pam Oliver (sideline)

NATIONAL RADIO: ESPN Radio – Steve Levy (play-by-play), Harry Douglas (color analyst) and Kimberly Martin (sideline)

LOCAL RADIO: WWL (870 AM and 105.3 FM) – Mike Hoss (play-by-play), Deuce McAllister (color analyst) and Jeff Nowak (sideline)

SPANISH LANGUAGE RADIO: *KGLA* (830 AM and 105.7 FM) – Mario Jerez (play-by-play), Juan Carlos Ramos (color analyst) and Victor Quinonez (sideline)



THE MATCHUP

The New Orleans Saints begin a crucial three-game stretch of home contests when they host the Detroit Lions at the Caesars Superdome on Dec. 3 at 12:00 p.m. CT . The game will be regionally televised on FOX.

The Saints will be looking to even up their record at 6-6, where they share the same 5-6 mark in the NFC South with the Atlanta Falcons, who they dropped a 24-15 decision to on Sunday at Mercedes-Benz Stadium, giving the Falcons the initial division edge, with the two clubs set to face off a second time in the Week 18 season finale.

New Orleans was surging at the right time in Sunday's contest late in the third quarter, moving to within two points at 14-12 following a 45-yard field goal by K Blake Grupe. The Saints then took the momentum on an 18-yard interception return by S Tyrann Mathieu, his second of the game. But after gaining 35 yards on two plays and facing a first-and-ten situation from the Atlanta 10-yard line, Saints QB Taysom Hill had a fumble stripped by Falcons S Jessie Bates that was recovered by DT Albert Huggins at the eight yard line. Atlanta then engineered a nine-play, 95-yard touchdown drive to give them a 21-12 edge.

New Orleans holds a 13-12-1 regular season edge in the all-time series with the Lions having won the last two meetings. 14 contests have been decided by a touchdown or less. The Saints are 9-5 in home contests against the Lions. Detroit, which sits atop the NFC North at 8-3, had a three-game winning streak snapped on Thanksgiving with a 29-22 loss to the Green Bay Packers at Ford Field.

New Orleans will look to take advantage of their first three-game stretch inside of the Caesars Superdome since the 2014 campaign to try to take control of the NFC South and improve on their 2-2 home record. Overall, four of their last six contests are at home.

Detroit ranks tenth in the NFL in defense, fifth against the run and 20th against the pass. The Lions are second overall in offense (sixth rushing and third passing). New Orleans is ranked 12th in the NFL in total offense (11th in passing, 19th in rushing) and 11th in defense (23rd vs. the run, seventh against the pass).

Around The NFC South: The Atlanta Falcons (5-6) travel to the New York Jets (4-7) and the Carolina Panthers (1-10), New Orleans' Week 14 opponent, travel to the Tampa Bay Buccaneers (4-7).

THE COACHES

Dennis Allen was hired as the 17th head coach in New Orleans Saints history on February 8, 2022. Now in his 28th year coaching and 21st in the NFL, Allen has spent 13 seasons in New Orleans in two separate stints, including the six-and-a half campaigns (2015-21) as the team's defensive coordinator prior to being promoted to head coach. He succeeded Sean Payton, who coached the team for 16 seasons, including the 2009 campaign, when Allen was secondary coach and ended with the Super Bowl XLIV championship. When Allen took control of a Black and Gold defense in Week 11 of the 2015 season that was ranked 32nd both in opponent net yards per game and opponent points per game, he methodically molded a unit that has finished in the top 10 in both categories each of the last three years. From 2017 to the present, New Orleans is the only defense in the NFL to rank in the top five in the National Football League in both opponent rushing yards per game and sacks.

In his first year as head coach of the Saints, Allen guided New Orleans through the challenge of significant injuries at several positions to win three of their last four games after a Week 14 bye and give up 20 or fewer points in the final eight contests of the season, ten points apiece in the final three.

Carrying over to the 2023 season, a stingy Saints defense is ranked second in the NFL with 14 interceptions with New Orleans currently tied for the best record in the NFC South heading into Sunday's pivotal NFC matchup against Detroit.

Before rejoining the Saints coaching staff in 2015, Allen served as head coach of the Oakland Raiders from 2012-14 and as defensive coordinator of the Denver Broncos in 2011. Prior to his first stint in New Orleans from 2006-10, Allen was also an assistant with the Atlanta Falcons from 2002-05, where he received his NFL coaching start.

Over the course of his coaching career in New Orleans, Allen has coached linebacker Demario Davis and defensive end Cameron Jordan to career seasons. Davis has led the team in tackles in every campaign since signing with the club as an unrestricted free agent in 2018 and has garnered *AP* All-Pro honors four straight times. Since Allen returned to New Orleans in 2015, Jordan's 88.5 sacks rank third in the NFL.

Allen played safety at Texas A&M from 1992-95, where he started the final 21 games of his college career before being signed as an undrafted free agent by the Buffalo Bills in 1996. Prior to entering the National Football League coaching ranks in 2002, Allen served as a graduate assistant at his alma mater from 1996-99 and as secondary coach at the University of Tulsa from 2000-2001. He earned a bachelor of business administration degree and a

master's in kinesiology from Texas A&M.

Raised in Hurst, Texas, Allen and his wife, Alisson, have a daughter, Layla and a son, Garrison.

Dan Campbell was named the Lions' 28th head coach on January 21, 2021. Campbell is in his third season with the Lions after leading Detroit to its first winning season since 2017 last year and has them in first place in the NFC North at 8-3 in 2023. Campbell is in his 23rd year in the NFL, his 12th as a coach after 11 as a player. He previously served as the assistant head coach/tight ends coach for the New Orleans Saints, a position he held from 2016-20. During the span of his coaching tenure with New Orleans, the club captured four NFC South titles, ranked first in the NFL in points scored (2,361), touchdowns (277) and net yardage (31,147), and posted the third-most wins (56) in the league.

In 2015, Campbell became the Miami Dolphins' interim head coach, taking over a 1-3 team and guiding the club to a 5-7 finish. Under Campbell, Miami improved eight spots in the NFL's rushing rankings and saw five players selected to the Pro Bowl. Campbell initially joined the Dolphins in 2010 as a coaching intern before overseeing the tight ends for five seasons (2011-15).

Born April 13, 1976 in Clifton, Texas. He and his wife, Holly, have a son, Cody, and a daughter, Piper. He earned a bachelor's degree in agricultural development from Texas A&M.

<u>NEW ORLEANS - DETROIT</u> <u>STATISTICAL COMPARISON</u>

2023 NFL Rankings

<u>Saints</u>	<u>Lions</u>
5-6	8-3
20.8 (18t)	26.7 (7)
20.2 (8)	23.5 (24t)
347.1 (12)	405.5 (2)
104.4 (19)	136.9 (6)
242.7 (11)	268.5 (3)
320.3 (12)	318.8 (10)
124.0 (23)	91.3 (5)
196.3 (7)	227.5 (20)
21.4 (21)	22.2 (16)
14.4 (4)	10.5 (10)
+6 (6)	-5 (22t)
70	62
642	578
71	56
533	488
	5-6 20.8 (18t) 20.2 (8) 347.1 (12) 104.4 (19) 242.7 (11) 320.3 (12) 124.0 (23) 196.3 (7) 21.4 (21) 14.4 (4) +6 (6) 70 642 71

SAINTS-LIONS CONNECTIONS

New Orleans running back **Jamaal Williams** played for the Lions from 2021-22...New Orleans Head Coach Dennis Allen played at Texas A&M with Detroit Head Coach Dan Campbell in 1995 and with Lions Defensive Coordinator Aaron Glenn from 1992-93. Allen also tutored Glenn when he served as secondary coach of the Saints in 2008 and Glenn played cornerback. Campbell served as Assistant Head Coach/Tight Ends of the Saints and Glenn coached the Saints secondary from 2016-20. Campbell went to training camp with the Saints in 2009 and spent the season on Injured Reserve. Assistant Head Coach/ Special Teams Coordinator Darren Rizzi served on the same Miami Dolphins coaching staff from 2010-15. Rizzi also serve on the same Dolphins staff with Lions Special Teams Coordinator **Dave Fipp**, Offensive Coordinator **Ben** Johnson and defensive assistant/outside linebackers David Corrao. Allen served as Lions Senior Defensive Assistant **John Fox**'s defensive coordinator in Denver in 2011, when Fox was head coach. Saints Senior Offensive Assistant Bob Bicknell served on the same Philadelphia Eagles coaching staff with Fipp from 2013-15...Saints **center/guard Cesar Ruiz** played at Michigan from 2017-19. Ruiz and Detroit defensive lineman Aidan Hutchinson and wide receiver **Donovan Peoples-Jones** were college teammates...New Orleans Assistant Offensive Line Coach Kevin Carberry was on the Lions practice squad in 2005...Lions safety C.J. Gardner-Johnson was a fourth round draft pick of the Saints in 2019 and played for New Orleans from 2019-21. Saints safety Marcus Maye and Gardner-Johnson were college teammates at Florida in 2016. Maye and Lions wide receiver Kalif Raymond were teammates with the New York Jets in 2017...Saints Secondary Coach Marcus Robertson served on the Lions coaching staff from 2012-13. Robertson and Lions Tight Ends Coach Steve Heiden served on the same Arizona Cardinals staff from 2019-22...Saints Defensive Coordinator Joe Woods served as a graduate assistant at Eastern Michigan in 1993, as defensive backs coach at Grand Valley State from 1994-96 and as defensive backs coach at Western Michigan from 2001-03...Saints linebacker Nephi Sewell and Detroit tackle Penei Sewell are brothers...Lions Linebacker Alex Anzalone was a third round draft pick of the Saints in 2017 and played for New Orleans from 2017-20...New Orleans Passing Game Coordinator/ Quarterbacks Coach Ronald Curry and Detroit Assistant Head Coach/Running Backs Scottie Montgomery were teammates with the Oakland Raiders in 2003. Curry spent the 2009 offseason with the Lions...Detroit quarterback Teddy Bridgewater played for New Orleans from 2018-19...New Orleans cornerback Isaac Yiadom and Lions cornerback Will Harris were teammates at Boston College...Detroit Quarterbacks Coach Mark Brunell served as Drew Brees' backup in New Orleans from 2008-09...Lions Assistant Quarterbacks Coach J.T. Barrett was on the

Saints practice squad from 2018-19... Saints wide receiver Chris Olave and linebacker Pete Werner played with Lions guard Jonah Jackson at Ohio State...Saints running back Alvin Kamara, Detroit linebacker Jalen Reeves-Mavbin and cornerback Cameron Sutton were teammates at Tennessee...Detroit safety Tracy Walker starred at Louisiana-Lafayette...New Orleans cornerback Marshon Lattimore, wide receiver Michael Thomas and Detroit tackle Taylor Decker were teammates at Ohio State...Lions Senior Offensive Assistant Jim Hostler received his NFL start as a Saints assistant from 2001-02. Hostler served on the same New York Jets staff with Saints Offensive Line Coach **Doug Marrone** from 2003-04 and served on Marrone's staff in Buffalo in 2014. When Marrone was head coach of the Jacksonville Jaguars in 2020, Lions running back Craig Reynolds played for him...Saints tight end Jimmy Graham and Lions running back David Montgomery were teammates with Chicago from 2020-21...Saints defensive end Isaiah Foskey and Lions linebacker Julian Okwara and tight end Brock Wright were teammates at Notre Dame....Saints wide receiver Lynn Bowden, tackle Landon Young and Detroit defensive back Josh Paschal were teammates at Kentucky...New Orleans center/guard Erik McCoy and Detroit wide receiver Josh Reynolds were teammates at Texas A&M...New Orleans safety Tyrann Mathieu and Detroit Linebackers Coach Kelvin Sheppard were teammates at LSU in 2010. Before starting his NFL coaching career, Sheppard served as director of player development at LSU in 2020...Lions Defensive Line Coach John Scott Jr. served on the Louisiana-Lafayette coaching staff from 2003-04...Saints Director of Football Operations Derek Stamnos worked in the operations department of the Lions from 2014-19...Detroit defensive tackle Isaiah Buggs prepped at Ruston (La.) HS and played at Mississippi Gulf Coast Junior College.

NEW ORLEANS-DETROIT INDIVIDUAL SUPERLATIVES

A look at the top individual performances for Saints players against Detroit in the 27 meetings (26 regular season and one postseason) between the two clubs:

RUSHING YARDAGE vs. LIONS (100+yards)

- RB Mario Bates 29 carries for 162 yards and two TDs, @ Louisiana Superdome, Sept. 21, 1996.
- RB Mike Bell 28 carries for 143 yards, @ Louisiana Superdome, Sept. 13, 2009.
- RB Derek Brown 25 carries for 125 yards, @ Louisiana Superdome, Sept. 19, 1993.
- RB Mark Ingram 25 carries for 114 yards, @ Mercedes-Benz Superdome, Oct. 15, 2017.

CONTINUED FROM PREVIOUS PAGE-SUPERLATIVES VS. DETROIT

PASSING YARDAGE vs. LIONS (300+yards)

- QB Drew Brees 33 of 43 for 466 yards, three TD passes, NFC Wild Card playoff @ Mercedes-Benz Superdome, Jan. 7, 2012.
- QB Drew Brees 26 of 34 for 358 yards, six TD passes @ Lousiana Superdome, Sept. 13, 2009.
- QB Drew Brees 30 of 40 for 351 yards, two TD passes @ Ford Field, Dec. 21, 2008.
- QB Drew Brees 28 of 45 for 342 yards, two TD passes @ Ford Field, Oct. 19, 2014.
- QB Drew Brees 26 of 36 for 342 yards, three TD passes @ Mercedes-Benz Superdome, Dec. 4, 2011.
- QB Drew Brees 34 of 52 for 341 yards, three TD passes @ Mercedes-Benz Superdome, Dec. 21, 2015.
- QB Drew Brees 31 of 44 for 326 yards @ Mercedes-Benz Superdome, Dec. 4, 2016.
- QB Archie Manning 25 of 36 for 314 yards, one TD pass @ Silverdome, Oct. 12, 1980.

RECEIVING YARDAGE vs. LIONS (100+ yards)

- WR Brandin Cooks 10 receptions for 124 yards, one TD @ Mercedes-Benz Superdome, Dec. 21, 2015.
- WR Marques Colston Seven receptions for 120 yards, NFC Wild Card playoff @ Mercedes-Benz Superdome, Jan. 7, 2012.
- WR Robert Meachem Three receptions for 119 yards, one TD @ Mercedes-Benz Superdome, Dec. 4, 2011.
- WR Marques Colston Six receptions for 111 yards, @ Ford Field, Oct. 19, 2014.
- WR Robert Meachem Four receptions for 111 yards, one TD, NFC Wild Card playoff @ Mercedes-Benz Superdome, Jan. 7, 2012.
- WR Wes Chandler Six receptions for 106 yards, one TD @ Silverdome, Oct. 12, 1980.
- WR Devery Henderson Five receptions for 103 yards, one TD @ Louisiana Superdome, Sept. 13, 2009.
- WR Kenny Stills Five receptions for 103 yards, one TD @ Ford Field, Oct. 19, 2014.

<u>NEW ORLEANS-DETROIT SERIES</u> FAST FACTS (REGULAR SEASON)

Saints' Largest Margin of Victory: 35 points, Saints won 42-7 on 12/21/08 at Ford Field.

Lions' Largest Margin of Victory: 17 points, Lions won 27-10 on 10/28/90 at Sliverdome.

Current Series Streak: Saints won last two contests, 10/15/17-present.

Saints' Longest Win Streak: Three games, 10/4/92–9/21/97 and 12/21/08-12/4/11.

Lions' Longest Win Streak: Three games, 9/3/00–12/24/05 and 10/19/14-12/4/16.

Most Points by Saints in a Game: 52 points, Saints won 52-38 on 10/15/17 at Mercedes-Benz Superdome.

Most Points by Lions in a Game: 38 points, Lions lost 52-38 on 10/15/15 at Mercedes-Benz Superdome.

Most Combined Points (Both Teams): 90 points, Saints won 52-38 on 10/15/17 at Mercedes-Benz Superdome.

Fewest Points by Saints in a Game: Ten points, Lions won 27-10 on 10/28/90 at Louisiana Superdome and 14-10 Lions win on 9/3/00 at Louisiana Superdome.

Fewest Points by Lions in a Game: Three points. Saints won 14-3 on 9/19/13 at Louisiana Superdome.

Fewest Combined Points (Both Teams): 17 points, Saints won 14-3 on 9/19/93 at Louisiana Superdome.

SERIES HISTORY

The Saints have a 13-12-1 regular season record against Detroit. This will be their first matchup against the Lions since a 35-29 win at Ford Field on October 4, 2020. New Orleans will be seeking their third consecutive win over Detroit. The first game ended in a 20-20 tie on Nov. 24, 1968 at Detroit's Tiger Stadium. The two clubs split all 10 meetings from 1970-89. 14 contests have been decided by a touchdown or less. The Saints are 9-5 in home contests:

Date	Score	Site	Att.
11/24/68	T, 20-20	@ Tiger Stadium	46,152
11/8/70	W, 19-17	Tulane Stadium	66,910
11/19/72	L, 14-27	@ Tiger Stadium	53,752
10/14/73	W, 20-13	Tulane Stadium	57,810

CONT. FROM PREVIOUS PAGE - SERIES HISTORY

Date	Score	Site	Att.
11/3/74	L, 14-19	@ Tiger Stadium	43,256
11/14/76	W, 17-16	Superdome	42,048
9/25/77	L, 19-23	@ Silverdome	51,458
10/21/79	W, 17-7	Superdome	57,428
10/12/80	L, 13-24	@ Silverdome	78,147
9/18/88	W, 22-14	@ Silverdome	32,943
12/3/89	L, 14-21	@ Silverdome	38,550
10/28/90	L, 10-27	Superdome	64,368
10/4/92	W, 13-7	@ Silverdome	66,971
9/19/93	W, 14-3	Superdome	69,039
9/21/97	W, 35-17	Superdome	50,016
9/3/00	L, 10-14	Superdome	64,900
9/29/02	L, 21-26	@ Ford Field	60,023
12/24/05	L, 12-13	Alamodome	63,747
12/21/08	W, 42-7	@ Ford Field	49,309
9/13/09	W, 45-27	' Superdome	69,719
12/4/11	W, 31-17	' Superdome	73,042
1/7/12*	W, 45-28	Superdome	73,038
10/19/14	L, 23-24	@ Ford Field	62,371
12/21/15	L, 27-35	Superdome	73,0 17
12/4/16	L, 13-28	Superdome	73,137
10/15/17	W, 52-38	Superdome	73,117
10/4/20	W, 35-29	@ Ford Field	
****		**	

^{*}NFC Wild Card Playoff

TRANSACTIONS (Aug. 2 — Sept. 12)

AUGUST

- **2 –** Signed G **Tommy Kraemer**. Awarded G **Chuck Filiaga** off waivers (Green Bay). Placed LB **Andrew Dowell** on Injured Reserve.
- 3 Placed T Scott Lashley on Injured Reserve.
- **4 –** Signed DE **Cameron Jordan** to two-year extension.
- **6 –** Signed WR **Jontre Kirklin** and placed RB **Eno Benjamin** on Injured Reserve.
- 9 Signed TE J.P. Holtz. Waived/injured G Koda Martin.

- 10 Placed G Koda Martin on Injured Reserve.
- **11 –** Signed LB **Jaylon Smith** and terminated contract of WR **Keke Coutee**.
- **13 –** Reached an injury settlement with G **Koda Martin**.
- **15 –** Signed RB **Darrel Williams** and terminated contract of WR **James Washington**.
- **22 –** Reached an injury settlement with T **Scott Lashley**. Waived WR **Bryan Edwards**.
- 29 Waived S Johnathan Abram, LB Nick Anderson, WRs Kawaan Baker, Lynn Bowden Jr., Shaq Davis and Jontre Kirklin, FB Jake Bargas, DL Jerron Cage, TE Lucas Krull, DE Niko Lalos, DT Prince Emili, OLs Mark Evans II and Lewis Kidd, G Chuck Filiaga, DB Adrian Frye, P Blake Gillikin, DT Jack Heflin, DB Anthony Johnson, GTommy Kraemer, LB Ellis Merriweather, S Smoke Monday, LB Anthony Orji, DE Kyle Phillips, OLs Alex Pihlstrom and Calvin Throckmorton and DB Troy Pride. Terminated contracts of LB Ryan Connelly, TEs J.P. Holtz and Jesse James, T Storm Norton, CB Bradley Roby, LB Jaylon Smith, LB Ty Summers and RB Darrel Williams. Traded K Wil Lutz to Denver in exchange for a 2024 seventh round pick. Placed QB Jake Haener on Reserve/Suspended By Commissioner.
- 30 Signed to practice squad; S Johnathan Abram, WR Lynn Bowden, LB Ryan Connely, WR Shaq Davis, OL Mark Evans DL Jack Heflin, DB Anthony Johnson, WR Jontre Kirklin, G Tommy Kraemer, DE Niko Lalos, RB Ellis Merriweather, T Storm Norton, LB Anfernee Orji, DE Kyle Phillips and LBs Jaylon Smith. and Ty Summers.
- **31** Terminated the practice squad contracts of RB **Ellis Merriweather** and LB **Ty Summers** and signed RBs **Tony Jones Jr.** and **Jordan Mims** to the practice squad.

SEPTEMBER

- **4** Terminated practice squad contract of OL **Mark Evans II** and signed TE **Tommy Hudson** to the practice squad.
- **6** Placed QB **Jake Haener** on Reserve/Suspended By Commissioner.
- **9** Placed WR **Tre'Quan Smith** on Injured Reserve. Standard elevations of practice squad LB **Ryan Connelly** and RB **Tony Jones Jr**. Signed G/C **Cesar Ruiz** to a four-year contract extension.
- 12 Signed WR Lynn Bowden Jr. and DE Kyle Phillips to active roster from practice squad, signed DB Faion Hicks, TE Michael Jacobson and LBs Terrell Lewis and Ty Summers to practice squad, terminated practice squad contract of WR Jontre Kirklin, placed LB Ryan Connelly on practice squad injured Reserve and placed DE Payton Turner on Injured Reserve.

TRANSACTIONS (Sept. 18 — Nov. 25)

SEPTEMBER

- **18** Standard elevations of practice squad LB **Ty Summers** and RB **Tony Jones Jr**.
- 19 Waived RB Kirk Merritt.
- **20** Signed RB **Tony Jones Jr.** to the active roster from the practice squad, signed DB **Cameron Dantzler Sr.** to the practice squad and placed S **Marcus Maye** on Reserve/ Suspended by Commissioner.
- **21** S LB **Ty Summers** to the active roster from the practice squad and signed RB **Kirk Merritt** to the practice squad.
- **23** Placed RB **Jamaal Williams** on Injured Reserve, elevated S **Johnathan Abram** and DB **Camron Dantzler Sr.** to the active roster. Signed DE **Carl Granderson** to a four-year contract extension.
- **25** RB **Alvin Kamara** reinstated from Reserve/Suspended by Commissioner.
- 27 Released WR Tre'Quan Smith from Injured Reserve. T Storm Norton terminated practice squad contract (signed to Atlanta active roster). Terminated practice squad contract of RB Kirk Merritt. Signed QB Jake Luton from Carolina practice squad to active roster. Signed S Daniel Sorensen and OL Mark Evans to the practice squad.
- **30** Elevated S **Johnathan Abram** and DB **Camron Dant**z**ler Sr.** to the active roster.

OCTOBER

- 2 Terminated practice squad contract of LB **Terrell Le**wis.
- **4** Signed T **Cameron Erving** to the practice squad.
- 7 Waived RB **Tony Jones Jr.**. Standard elevations of practice squad S **Johnathan Abram** and **Daniel Sorensen**. Signed practice squad G **Tommy Kraemer** to active roster.
- 9 Terminated the practice squad contract of S Anthony Johnson, placed WR Shaq Davis on Practice Squad Injured Reserve and waived G Tommy Kraemer. Activated S Marcus Maye from Reserve/Suspended by Commissioner.
- **11** Signed TE **J.P. Holtz**, WR **Jontre Kirklin** and G **To**mmy **Kraemer** to practice squad.
- **14** Placed FB **Adam Prentice** on Injured Reserve. Standard elevations of practice squad TE **J.P. Holtz** and **Daniel Sorensen**. Signed practice squad RB **Jordan Mims** to

active roster.

- **16** Waived QB **Jake Luton**. Reinstated QB **Jake Haener** from Reserve/Suspended By Commissioner.
- **19** Signed G **Tommy Kraemer** to the active roster from the practice squad, standard practice squad elevations of T **Cameron Erving** and LB **Jaylon Smith**, waived RB **Jordan Mims** and activated RB **Jamaal Williams** from Injured Reserve.
- 20 Waived G Tommy Kraemer.
- 23 Signed RB Jordan Mims to the practice squad.
- **24** Signed G **Tommy Kraemer** to the practice squad. Activated LB **Ryan Connelly** from Practice Squad Injured Reserve. Terminated practice squad contract of TE **J.P. Holtz**.

NOVEMBER

- 2 LB **Jaylon Smith** terminated practice squad contract (signed to Las Vegas active roster). Signed LB **Cory Little-ton** to the practice squad. Placed LB **Ryan Connelly** on practice squad Injured Reserve.
- **4** Elevated LB **Cory Littleton** to the active roster.
- **6** Signed DE **Jordan Willis** to the practice squad.
- **8** LB **Cory Littleton** terminated practice squad contract (signed to Houston active roster).
- **11** Activated FB **Adam Prentice** from Injured Reserve. Waived WR **Keith Kirkwood**.
- **14** Waived FB **Adam Prentice**. Re-signed WR **Keith Kirk-wood**. Terminated practice squad contract of DE **Jordan Willis**.
- **16** Signed FB **Adam Prentice** and DE **Jason Pierre-Paul** to practice squad.
- **21** Signed WR **Marquez Callaway** to the practice squad, signed DB **Cameron Dantzler** to the active roster from the practice squad and placed WR **Michael Thomas** on Injured Reserve.
- 25 Elevated DE Jason Pierre-Paul and FB Adam Prentice to the active roster from the practice squad (standard elevations) and placed CB Marshon Lattimore on Injured Reserve.

HOW DO YOU SAY IT

SAINTS PRONUNCIATION GUIDE

PLAYERS

СВ	Paulson Adebo (uh-DEE-boh)
DB	Ugo Amadi (ooh-go uh-MAH-dee)
LB	Zack Baun (BONN)
WR	Lynn Bowden (BOH-den)
DT	Bryan Bresee (bruh-ZEE)
LB	Demario Davis (duh-MAR-ee-oh)
DE	Isaiah Foskey (FAW-skee)
K	Blake Grupe (GROOP-ee)
RB	Alvin Kamara (kuh-Mare-Uh)
DE	Tanoh Kpassagnon (tawn-oh pass-N-yo)
S	Tyrann Mathieu (ty-REN MATH-you)
TE	Foster Moreau (muhROH)
WR	Chris Olave (oh-LAH-vay)
Т	Andrus Peat (ann-druss pete)
Т	Ryan Ramczyk (RAM-check)
DT	Khalen Saunders (KAWL-en)
LB	Nephi Sewell (KNEE-fy soo-ul)
CB	Alontae Taylor (Alon-tay)
WR	Rashid Shaheed (rah-SHEED)
TE	Isaac Yiadom (YEAH-dum)

COACHES

Senior Offensive Asst. Bob **Bicknell** (bick-NELL). Senior Defensive Asst. Peter **Giunta** (GEN-ta)

HONORS

NFC SPECIAL TEAMS PLAYER OF THE WEEK

WEEK 5: K Blake Grupe

New Orleans Saints 34, New England Patriots 0 @ Gillette Stadium, Oct. 8, 2023

Finished two-for-two on field goal attempts with a career-long of 54 yards and a 53-yarder and went a perfect 4-for-4 on PAT attempts. Also had five kickoffs sail through the end zone for touchbacks. Grupe was the first Saints kicker to boot two field goals of at least 50 yards in a contest since John Carney (at St. Louis, 9/26/04), only the fifth Saints player to do so overall and only the sixth occurrence.

NFC DEFENSIVE PLAYER OF THE WEEK

WEEK 9: CB Paulson Adebo

New Orleans Saints 24, Chicago Bears 17 @ Caesars Stadium, Nov. 5, 2023

Finished with seven tackles (five solo), two interceptions, three passes defensed, a forced fumble and a fumble recovery. Adebo's two interceptions marked a single-game career best, bringing his total to four interceptions on season, also marking a career-high. Contest marked the first time in his career that Adebo has recorded an interception in back to back weeks. Adebo also set a new career mark in passes defensed in a season with 11 total after nine weeks of action. Adebo's efforts in the secondary helped lead the defense to force five turnovers for the first time since 2020 regular season finale at Carolina, where the Black and Gold had a five-interception performance.

SCHEDULE/RESULTS

Date	Opponent	Result/Time/Network
Sept. 1	0 TENNESSEE TITANS	W, 16-15
Sept. 18	3 @ Carolina Panthers	W, 20-17
Sept. 23	3 @ Green Bay Packers	L, 17-18
Oct. 1	TAMPA BAY BUCCAN	EERS L, 9-26
Oct. 8	@ New England Patriot	s W, 34-0
Oct. 15	@ Houston Texans	L, 13-20
Oct. 19	JACKSONVILLE JAGU	JARS L, 24-31
Oct. 29	@ Indianapolis Colts	W, 38-27
Nov. 5	CHICAGO BEARS	W, 24-17
Nov. 12	@ Minnesota Vikings	L, 19-27
Nov. 19	BYE	
Nov. 26	@ Atlanta Falcons	L, 15-24
Dec. 3	DETROIT LIONS	Noon/FOX
Dec. 10	CAROLINA PANTHER	S Noon/FOX
Dec. 17	NEW YORK GIANTS	Noon/FOX
Dec. 21	@ Los Angeles Rams	7:15/Amazon
Dec. 31	@ Tampa Bay Buccane	eers NOON/FOX
Jan. 6-7	7* ATLANTA FALCONS	TBD

FAMILY TIES

Numerous Saints players, coaches and administrators are not the only members of their families to make a name for themselves in pro football. 23 Saints roster players on the active roster, coaches or front office staff have relatives who have played, coached or served in the front office in the NFL.

Head Coach Dennis Allen - Late father, Grady Allen, played linebacker for the Atlanta Falcons from 1968-72.

Offensive Coordinator Pete Carmichael - Late father, Pete, served as an NFL assistant from 1994-2003 following a long college coaching career, with the Jacksonville Jaguars (1994-99), Cleveland Browns (2000) and Chicago Bears (2002-03).

Senior Offensive Assistant Bob Bicknell - Father, Jack spent 13 seasons as a head coach in NFL Europe. Brother, Jack Jr. served as an assistant with the New York Giants, Kansas City Chiefs, Pittsburgh Steelers and Miami Dolphins.

Offensive Assistant D.J. Williams - Father, Doug, is a veteran of Washington's front office, who won Super Bowl XXII as their starting quarterback, the pinnacle of a storied 12-year pro football career, which includes him being in the Buccaneers Ring of Honor, also working in the Tampa Bay front office.

VP/Assistant General Manager-College Personnel Jeff Ireland – Stepson of Kansas City Chiefs Hall of Fame line-backer/center E.J. Holub. Grandson of Eagles running back and Bears personnel exec. Jim Parmer.

National Scout Terry Wooden - Brother, JoJo, is Director of Player Personnel for the Los Angeles Chargers.

Quarterback Derek Carr - Older brother, Derek, was the No. 1 overall pick in 2002 by the Houston Texans and played 11 years with Houston, Carolina, the New York Giants and San Francisco. Uncle, Lon Boyett, played tight end for Tampa Bay, the Raiders and San Francisco.

Linebacker Demario Davis - Late cousin Steve McNair was a former standout quarterback for the Houston Oilers/ Tennessee Titans (1995-2005) and Ravens (2006-07).

Quarterback Taysom Hill - Brother-in-law, David Nixon played linebacker for the Raiders (2009), Houston Texans (2010) and St. Louis Rams (2010-11).

Defensive Back Jordan Howden - Cousin, Saldin Martin, played with the New York Giants, New York Jets and San Francisco 49ers.

Linebacker D'Marco Jackson - Cousin, Maurice Morris played running back for the Seattle Seahawks (2002-08) and the Detroit Lions (2009-11).

Defensive End Cameron Jordan - Father, Steve, had a prolific 13-year career at tight end for the Vikings, with six Pro Bowl selections, being inducted into their Ring of Honor.

Tight End Juwan Johnson - Brother George, played defensive end for eight years in the NFL with the Tampa Bay Buccaneers, Minnesota Vikings, Detroit Lions and Saints.

Center/Guard Erik McCoy - Cousin, Jorvoski Lane, played fullback for four years in the NFL with the Miami Dolphins and Tampa Bay Buccaneers.

Guard/Tackle Andrus Peat - Father, Todd, played six NFL seasons with the Phoenix/Arizona Cardinals and the Raiders.

Linebacker Nephi Sewell - One brother, Penei, was the No. 7 overall pick in the 2021 NFL Draft of the Detroit Lions, this week's opponent. A second brother, Noah, was a fifth round draft pick of the Chicago Bears, who the Saints played on November 5.

Linebacker Pete Werner - Father, Greg, played nine games for the New York Jets in 1989 and went to training camp with the Philadelphia Eagles in 1990.

Running Back Jamaal Williams - Cousin, Victor Butler, played linebacker for the Dallas Cowboys (2009-12), Saints (2013) and Indianapolis Colts (2014).

Senior Scouting Consultant Scott Campbell - Late father, Marion, played for the 49ers (1954-55) and Eagles (1956-61) as one of the league's last two-way players along the line as a two-time Pro Bowl selection and first-team All-Pro (1960), was a defensive assistant with the Patriots (1962-63), the Minnesota Vikings (1964-66), Los Angeles Rams (1967-68), Eagles (1977-82) and Atlanta Falcons (1969-74) and former head coach of the Eagles (1983-85) and Falcons (1987-89).

Area Scout Joey Vitt - The son of longtime NFL Coach Joe Vitt, who served as assistant head coach/linebackers with the Saints from 2006-16 and is currently assistant head coach of the Denver Broncos.

Area Scout Matt Phillips - The son of longtime Chicago Bears front office member and former team president, Ted Phillips.

VP/Player Development Fred McAfee - The cousin of former Los Angeles Rams running back Marcus Dupree.

2023 PRACTICE SQUAD

The following players make up the New Orleans Saints practice squad:

Player	Pos.	School	Ex
Johnathan Abram	S	Mississippi State	
Niko Lalos	DE	Dartmouth	
Faion Hicks	DB	Wisconsin	
Michael Jacobson	TE	Iowa State	
Tommy Hudson	TE	Arizona State	
Jack Heflin	DL	Iowa	
Jontre Kirklin	WR	LSU	
Daniel Sorensen	S	Brigham Young	
Tommy Kraemer	G	Notre Dame	
Mark Evans	T	Arkansas-Pine Bluff	
Marquez Callaway	WR	Tennessee	
Anthony Orji	LB	Vanderbilt	
Jason Pierre-Paul	DE	South Florida	
Jordan Mims	RB	Fresno State	
Adam Prentice	FB	South Carolina	

ROSTER FACTS AND FIGURES

Oldest Saints player: TE Jimmy Graham, 37, 11/24/86

Youngest Saint: RB Kendre Miller, 21, 6/11/02

Most Seasons as a Saint: DE Cameron Jordan - 13

Most NFL seasons: Jordan and Graham - 13

Most consecutive starts: LB Demario Davis, 30

Consecutive games played: LS Zach Wood, 109

Most playoff experience: Jordan and S Tyrann

Mathieu, 11 games

Heaviest Saint: T Landon Young, 321

Tallest Saint: Graham and Young, 6-7

Shortest Saint: K Blake Grupe, 5-7.

Former first round draft picks: 7 – Jordan, DT Bryan Bresee, Olave, T Trevor Penning, T Ryan Ramczyk, C/G

Cesar Ruiz and QB Jameis Winston.

Pro Bowlers: 8 – Graham, DB J.T. Gray (special teams), LB Demario Davis, Jordan, RB Alvin Kamara, G/T Andrus

Peat, Mathieu and Winston.

Colleges with the most Saints: 15 schools with two players apiece.

Rookies and first-year players: 9

Players with three years or less NFL experience: 20

xp. Players age 25 or younger: 19

Players age 30 or older: 10

Players drafted by New Orleans: 21

MY HOMETOWN

Saints players come from 25 states, Australia and Canada. Of the players on the team's roster, California (quarterback Derek Carr, defensive end Isaiah Foskey, defensive end Carl Granderson, defensive back Jordan Howden, wide receiver Chris Olave, quarterback Jake Haener, wide receiver/return specialist Rashid Shaheed and running back

Jamaal Williams) claims the most with nine.

COACHES IN THE NFL

R

Seven members of the 2023 New Orleans Saints coaching staff have prior playing experience in the National Football League.

Offensive Line Coach **Doug Marrone** - Played for the Miami Dolphins in 1987 and appeared in four games for the Saints in 1989.

Passing Game Coordinator/Quarterbacks Coach **Ronald Curry** - A seventh round draft pick (235th overall) of the Oakland Raiders in 2002 out of the University of North Carolina and played for Oakland from 2002-08, appearing in 76 games with 32 starts, registering 193 receptions for 2,347 yards with 13 touchdowns.

Assistant Offensive Line Coach **Kevin Carberry** - Prior to entering the coaching ranks, Carberry competed in training camps of the Cleveland Browns (2005) and Carolina Panthers (2006) and spent the 2005 season on the Detroit Lions practice squad. He also played for the Berlin Thunder of NFL Europe in the spring of 2006. From 2007-08, Carberry played in the Arena Football League for the New York Dragons and Philadelphia Soul and was a member of the Soul's 2008 Arena Bowl Championship squad, starting his coaching career at Chicago high schools in the offseasons.

CONTINUED ON NEXT PAGE

TEAM NOTES

CONTINUED FROM PREVIOUS PAGE-COACHES IN THE NFL

Offensive Assistant Jahri Evans - Evans was selected by the Saints in the fourth round (108th overall) of the 2006 NFL Draft and spent the first 11 seasons of his 12-year playing career with the Saints. Overall, he started 183 career regular season games at right guard for the Saints (2006-16) and Green Bay Packers (2017), 169 for the Black and Gold. Evans was a six-time Pro Bowl selection, a five-time Associated Press All-Pro and was named to the Pro Football Hall of Fame's 2020's All-Decade Team, as New Orleans finished in the Top Ten in total offense each of the 11 seasons he lined up for the Saints, while the 196 sacks surrendered by the offensive line over the period were the lowest in the NFC and second-lowest in the NFL. After being selected as a consensus All-Rookie in 2006. Evans was a Pro Bowl starter and consensus first-team All -Pro each season from 2009-12. He was inducted into the Saints Hall of Fame in 2020, the Louisiana Sports Hall of Fame in 2022, was a semifinalist for the Pro Football Hall of Fame's Class of 2023 and was just announced as a semifinalist for the Class of 2024.

Defensive Assistant **Matt Giordano** - Giordano was a fourth round draft pick of the Indianapolis Colts in 2005 and enjoyed a nine-year NFL career with the Colts (2005-08), Green Bay Packers (2009), Saints (2010), Oakland Raiders (2011-12) and St. Louis Rams (2013), starting 30-of-116 career games, accumulating 202 tackles, one sack, 11 interceptions, including two returned for touchdowns, 16 passes defensed, two forced fumbles, 52 special teams stop and one coverage fumble recovery. He also appeared in seven postseason games for the Colts and Packers and was a member of Indianapolis' Super Bowl XLI champion-ship team.

Secondary Coach **Marcus Robertson** - Robertson played in the NFL for 12 years with the Houston Oilers/Tennessee Titans (1991-00) and the Seattle Seahawks (2001-02) after entering the league with Houston as a fourth-round selection (102nd overall) in the 1991 NFL Draft out of Iowa State. Robertson was an *Associated Press* first-team All-Pro at free safety in 1993 and 1997. The Pasadena, Calif. native finished his playing career with the Seattle Seahawks from 2001-02.

Pass Rush Specialist **Brian Young** - Played in the National Football League from 2000-08 with the St. Louis Rams his first four seasons, who originally selected him in the fifth round of the 2000 NFL Draft (139th overall) from Texas-El Paso and final five campaigns with the Saints, playing in 124 games, recording 22.5 career sacks and eight fumble recoveries. career by appearing in 162 games (144

starts), collecting 24 interceptions, 72 passes defensed, 11 fumble recoveries, nine forced fumbles and 795 tackles (638 solo).

ROSTER ROLL CALL

On the 53-player Saints active roster as of November 27, 33 were on the active roster, a reserve list or the practice squad at the end of the 2022 season. Among newcomers, the roster includes four unrestricted free agents, 14 veteran free agents, six draft picks and three rookie free agents.

Of the players, 29 have less than four years of previous NFL experience, including eight players who were in their first training camp or preseason. The following is a breakdown of New Orleans' roster by years of experience (year entering): 13 years-2, 12 years-1, 11 years-1, 10 years-2, 9 years-3, 7 years-6, 6 years-3, 5 years-7, 4 years-7, 3 years-4, 2 years-6, 1 year-1 rookies-8.

HIGHER EDUCATION

34 colleges and universities are represented on the Saints 53-man roster. 15 are represented by multiple Saints, two from Ohio State, Mississippi State, Kentucky, Fresno State, Notre Dame, LSU, Wisconsin, Kentucky, Miami (Fla.), Oregon, TCU, Stanford, BYU, and Tennessee.

TURNOVER RATIO TURNAROUND

After finished 31st in the NFL at –11 in 2022, through week 11 of 2023, New Orleans is ranked sixth in turnover ratio. Following a five takeaway, zero, zero turnover effort in the November 5 win over Chicago, the Saints are also tied for fourth in the NFL with 20 takeaways

2023 NFL TURNOVER DIFFERENTIAL LEADERS

	Take	aways	(Givea	ways		
<u>Team</u>	<u>Ints</u>	<u>Fum</u>	<u>Total</u>	<u>Ints</u>	<u>Fum</u>	<u>Total</u>	<u>Diff</u>
1t. Pit.	12	8	20	6	3	9	+11
2t. SF	15	6	21	6	4	10	+11
3. Cin.	12	7	19	7	2	9	+10
4. Den.	10	12	22	4	10	14	+8
5. Dal.	12	5	17	7	3	10	+7
6. NO	14	6	20	8	6	14	+6

IN THE NFL

The Saints have the second-best regular season record in the NFC and fifth-best in the NFL since 2006.

NATIONAL FOOTBALL LEAGUE REGULAR SEASON RECORDS SINCE 2006

Team	W	L	T	Pct.
New England Patriots	201	84	0	.705
Green Bay Packers	179	104	2	.633
Pittsburgh Steelers	177	106	2	.625
Baltimore Ravens	174	112	0	.608
New Orleans Saints	171	114	0	.600

Since 2009, New Orleans' 146-9` regular season record is ranked second in the NFC and fourth in the NFL.

NATIONAL FOOTBALL LEAGUE REGULAR SEASON RECORDS SINCE 2009

Team	W	L	Т	Pct.
New England Patriots	161	76	0	.679
Green Bay Packers	152	83	2	.646
Pittsburgh Steelers	149	86	2	.633
New Orleans Saints	146	91	0	.616
Baltimore Ravens	145	93	0	.609

POINTS PER GAME

Since 2006, the Saints have averaged 26.9 points per game (7,664 points) in 285 games, second in the National Football League. Since 2006, they've scored 20 or more points in 213 contests (74.7%) and 30 or more in 120 (42.1%).

NATIONAL FOOTBALL LEAGUE POINTS PER GAME LEADERS SINCE 2006

Team	Pts.	Pts./Gm.
1. New England	7,831	27.5
2. New Orleans	7,664	26.9
3. Green Bay	7,332	25.7

SHUTOUT CITY

New Orleans rebounded from a 26-9 loss to Tampa Bay on October 1 with a 34-0 shutout victory over New England

on October 8 with significant contributions on defense that played turnover free football, defense that forced three turnovers and special teams that won the field position battle. The shutout victory was the largest margin of victory in a shutout at New England in their franchise's history. Including a 9-0 win at Tampa Bay on December 9, 2021 and a 24-0 win on October 30, 2022, the Saints are the only NFL team to have three shutouts in the past three seasons. Buffalo and New England (2) are the only other National Football League teams to have multiple shutouts in the past three seasons.

OPPONENT POINTS PER GAME

After ranking in the top 10 in opponent points per game in 2020 and 2021, New Orleans had slipped in 2022 to 31st (28.9 ppg.), going into the Week Eight contest vs. Las Vegas. Since that 24-0 shutout of the Raiders, New Orleans is ranked third in the NFL opponent points per game (16.6 ppg.), moving up to ninth overall to conclude 2022 and ranked eighth in 2023.

NFL OPPONENT POINTS PER GAME LEADERS FROM OCT. 30, 2022 - PRESENT

Te	am	Pts.	Pts./Gm.
1.	San Francisco	314	15.0
2.	Baltimore	319	15.2
3.	New Orleans	367	17.5

2023 NATIONAL FOOTBALL LEAGUE OPPONENT POINTS PER GAME LEADERS

Team	Pts.	Pts./Gm.
1. San Francisco	170	15.5
2. Baltimore	187	15.6
3 . Kansas City	181	16.5
4. Dallas	185	16.8
5. Pittsburgh	205	18.6
6. Buffalo	227	18.9
7. Cleveland	209	19.0
8. New Orleans	222	20.2
9t. Tennessee	224	22.4
9t. Green Bay	224	22.4

CONTINUED FROM PREVIOUS PAGE-OPPONENT POINTS PER GAME

Since Head Coach Dennis Allen's second full season in charge of the Saints defense in 2017, New Orleans has ranked first in the NFC and fifth in the NFL in opponent points per game.

NFL OPP. POINTS PER GAME LEADERS SINCE 2017

Team		Pts.	Pts./Gm.
1.	Baltimore	2,069	18.8
2.	New England	2,097	19.2
3.	Buffalo	2,169	19.9
4.	Pittsburgh	2,232	20.5
5.	New Orleans	2,259	20.7

STREAKS IN NEW ORLEANS SAINTS HISTORY OF **SURRENDERING 20 OR FEWER POINTS**

- 1. 11 Games 11/13/22-9/24/23
- 2. 9 Games 9/8/91-11/10/91
- 3. 8 Games 12/16/91-10/11/92

ROAD WARRIORS

Since 2006, the Saints have the best road record in the NFC, second-best in the NFL at 82-62 (.569).

Team	Record
1. New England	91-51
2. New Orleans	82-62
3. Pittsburgh	77-62-1
4. Dallas	76-64

Since 2009, with a 70-50 (.583) road mark, the Saints have the best record in the NFC and second-best in the NFL.

NFL REGULAR SEASON ROAD RECORDS SINCE 2009

Team	Record
1. New England	71-47
2. New Orleans	70-50
3. Pittsburgh	64-53-1
4. Dallas	64-54

Since 2018, with a 32-16 (.667) road mark, the Saints have the best road record away in the NFC and second-best in the NFL.

NFL REGULAR SEASON ROAD RECORDS SINCE 2018

Team	Record
1. Kansas City	37-10
2. New Orleans	32-16
3. Baltimore	30-17

AT HOME IN THE DOME

Since 2008, the Saints have posted an 83-40 regular season home record, fifth in the NFL. In 2022, New Orleans improved upon their 2021 record at the Caesars Superdome of 2-5, going 4-4 and winning back to back contests at their home stadium for the first time since the middle of the 2020 campaign. Following the November 5 24-17 win over Chicago at the Caesars Superdome, the Saints are 2-2 in 2023.

NFL REGULAR SEASON HOME RECORDS SINCE 2008

Team	Record
1. New England	95-29
2. Green Bay	92-28-2
3. Pittsburgh	90-36-1
4. Baltimore	89-37
5. New Orleans	83-40

NFL REGULAR SEASON ROAD RECORDS SINCE 2006 Below is a breakdown of the club's regular season record on their home turf since 2008:

September	16-10
October	25-7
November	22-10
December	16-13
January	2-2
Playing at noon or before	43-28
Playing between 3:05-3:30	
Playing on prime time	23-11
Played on Thursday	
Played on Friday	1-0
Played on Saturday	1-1
Played on Sunday	66-33
Played on Monday	11-6
Playing against the NFC South	29-17
Played against the NFC (non-NFC South)	34-12
Played against the AFC	14-12
Vs. Arizona	2-0
Vs. Atlanta	10-5

CONTINUED FROM PREVIOUS PAGE-AT HOME IN THE DOME

Vs. Baltimore	0-2
Vs. Buffalo	1-1
Vs. Carolina	9-6
Vs. Chicago	3-0
Vs. Cincinnati	0-2
Vs. Cleveland	1-1
Vs. Dallas	3-2
Vs. Denver	0-1
Vs. Detroit	3-2
Vs. Green Bay	3-1
Vs. Indianapolis	2-0
Vs. Houston	2-0
Vs. Jacksonville	1-1
Vs. Kansas City	0-2
Vs. Las Vegas	2-1
Vs. Los Angeles Chargers	3-0
Vs. Los Angeles Rams	
Vs. Tampa Bay	10-6
Vs. Tennessee	1-1
Vs. Washington	2-1

Starting with Sunday's game against Detroit, this will be the first time since 2014 and the 12th time overall that the team will play three consecutive games in a season at their home stadium:

1967 - September 17-October 1 - 0-3 record
October 29-November 12 - 1-2 record

1968 - September 15-29 - 1-2 record

1974 - November 10-25 - 1-2 record

1989 - October 1-15 - 1-2 record

1992 - November 23-December 3 - 3-0 record

1997 - October 12-26 - 0-3 record

1999 - October 31-November 14 - 1-2 record

2006 - October 8-29 - 2-1 record

2008 - September 28-October 12 - 2-1 record

2014 - November 9-24 - 0-3 record

BUCKING THE ODDS

The Saints have a long tradition of finding players as free agents signed after the draft that make an impact immediately or developing their careers initially on the team's practice squad. Several undrafted Saints on the roster play

key roles on offense, defense and special teams that the club developed.

Wide Receiver/Return Specialist Rashid Shaheed came to New Orleans as an undrafted free agent out of Weber State in 2022 after being one of the all-time best Division FCS returners and after spending the first five weeks on the practice squad, made an immediate impact, becoming the only Saint to score a touchdown in each of his first two offensive touches. In the Dec. 18 win over Atlanta, he finished with three receptions for 95 yards, with a 68-yard touchdown grab from Taysom Hill, the longest play from scrimmage of the season for New Orleans and the fifthlongest receiving TD by a Saints rookie all-time. On the 2 Christmas Eve win at Cleveland in challenging conditions, 1 Shaheed led the team in receiving with four grabs for 41 0 yards. In the Jan. 1 victory at Philadelphia, he led the team 0 in receiving for the third consecutive week, posting six re-1 ceptions for 79 yards, including a 58-yard grab to set up a 2 field goal. Overall, he carried four times for 57 yards with a 44-yard touchdown, caught 28 passes for 488 yards (17.4 avg.) with two TDs, returned 20 punts for 193 yards (9.7) avg.) and returned 14 kickoffs for 320 yards (22.9 avg.).

LONGEST SAINTS ROOKIE RECEIVING TDS

Rk.	Rookie, Game	Yds.
1.	Marques Colston, 10/1/06 at Car.	86t
2.	Kenny Stills, 12/29/13 vs. TB	76t
3.	Reggie Bush, 12/3/06 vs. SF	74
4.	Kenny Stills, 10/27/13 vs. Buf.	69t
5.	Rashid Shaheed, 12/18/22 vs. Atl.	68t

In 2023, Shaheed is no longer a secret, as he has caught 33 passes for 534 yards (16.2 avg.) with three touchdown grabs to tie for the team lead, including six receptions of 40 -or-more yards, while also carrying six times for 33 yards and ranking second in the NFC and third in the NFL in punt return average (14.4) and third in the league in all purpose yards (1,169). On Sept. 24 in Green Bay, he had his first career punt return for a touchdown, the second-longest scoring return in franchise history (76 yards). Oct. 1, vs. Tampa Bay, Shaheed had a 29-yard return, making him the first Saint to have a return of at least 25 yards in back to back contests since Darren Sproles (9/25-10/2/11).

Oct. 29, at Indianapolis, Shaheed had a breakout performance, catching three passes for 153 yards (51.0 avg.), including a 58-yard touchdown grab. Shaheed's 51.0 yards per reception average was ranked third in team history as he became only the third Saint to record 150+ yards receiving on three catches. Shaheed also added four punt returns for 46 yards to total 199 all-purpose yards.

CONTINUED FROM PREVIOUS PAGE-BUCKING THE **ODDS**

2023 NATIONAL FOOTBALL LEAGUE ALL PURPOSE YARD LEADERS

Rk	. Player	No.
1.	Tyreek Hill, Mia.	1,343
2.	Christian McCaffrey, SF	1,328
3.	Rashid Shaheed, NO	1,169

2023 NFL PUNT RETURN AVERAGE LEADERS

Rk	. Player	Avg.
1.	Derius Davis, LAC	16.3
2.	Britain Covey, Phi.	14.8
3.	Rashid Shaheed, NO	14.4

TE Juwan Johnson led his position group with four touchdown receptions in 2021, converting to the position after playing wide receiver in college and starting his Black and Gold career in 2020 as a wideout on the practice squad after signing as an undrafted free agent from Oregon. In 2022, he led his position group in receiving with 42 grabs for 508 yards with a club-best and career-high seven touchdowns, tied for third at the position in the NFL. Johnson leads the Saints with 12 receiving touchdowns over the past three seasons, tied for eighth among league tight ends.

2022 NATIONAL FOOTBALL LEAGUE TIGHT END **RECEIVING TD LEADERS**

Rk. Tight End	No.
1. Travis Kelce, KC	12
2. George Kittle, SF	11
3t. Juwan Johnson, NO	7
3t. Cole Kmet, Chi.	7

Johnson leads the tight ends with 18 grabs for 142 yards with one touchdown in 2023.

Defensive end Carl Granderson played in 15 games in 2021 with three starts and posted 24 tackles and three sacks. In 2022, he posted 53 stops (30 solo) and a careerhigh 5.5 sacks, recovering the first fumble of his career, December 5 at Tampa Bay. In the Christmas Eve victory at **CONTINUED ON NEXT PAGE** Cleveland, Granderson, sacked Browns QB Deshaun Wat-

son at the Saints 22-yard line on fourth down with 19 seconds remaining in the fourth quarter to secure the win. The following week on January 1, 2023 at Philadelphia, he posted two stops, 1.5 sacks of QB Gardner Minshew, one stop for loss and two quarterback hits, as Granderson posted at least half a takedown in three consecutive weeks for the first time in his career.

Earning the starting right defensive end position in 2023, Granderson has posted 54 tackles, leads the team with 5.5 sacks to tie a career-high, and has forced a fumble and recovered one, signing a four-year contract extension on September 23.

P **Lou Hedley** was signed following the 2023 NFL Draft by the Saints out of the University of Miami, where he played from 2019-22 and punted 206 times for 9,315 yards with a 45.2 gross punting average and 77 inside-the-20. The Australia native, who won the punting job in a punting competition in training camp at 30 years old earned All-ACC second-team honors in 2021 and was selected as a semifinalist for the Ray Guy Award, honoring the nation's top punter. In 2020, Hedley was recognized with AP second-team All-American honors and a Ray Guy Award finalist, as the Hurricanes ranked second in the FBS in net punting average. In 2023, he has punted 50 times for 2,155 yards with a 43.1 gross punting average, a 39.9 net and 21 inside the 20-yard line.

Kicker Blake Grupe was signed by New Orleans as an undrafted free agent out of Notre Dame, where he played his graduate campaign in 2022, after handling kicking duties at Arkansas State from 2017-21. In 2022, he led the Fighting Irish with 91 points on 14-of-19 field goals and a perfect 49 -for-49 in PATs. The Missouri native was Arkansas State's career record holder in scoring (354), field goals (64) and PATs (162).

In 11 games, Grupe has made 24 of 30 field goal attempts and all 19 PAT attempts to lead the team with 91 points, with 51 touchbacks on kickoffs, tied for fifth in the NFL.

Grupe enjoyed a standout performance in the Oct. 8 34-0 shutout with a career-long 54-yard field goal and a 53yarder and hitting all four PATs to go with five of his seven kickoffs sailing into the end zone for touchbacks. Grupe became the first Saint to boot two field goals of at least 50 yards in a contest since John Carney (at St Louis Rams, 9/26/04), only the fifth Saint to do so overall and only the sixth occurrence. He earned NFC Special Teams Player of the Week.

On Sunday at Atlanta, Grupe drilled a career-high five field goals, the ninth time a Saint has kicked five field goals, the first time a rookie has, as he scored all of New Orleans' 15 points.

CONTINUED FROM PREVIOUS PAGE-BUCKING THE ODDS

2023 NFL KICKOFF TOUCHBACK LEADERS

Rk.	Player	TOUCHBACKS
1.	Brandon Aubrey, Dal.	67
2.	Justin Tucker, Bal.	59
3t.	Wil Lutz, NO	52
3t.	Joey Slye, Was.	52
5t.	Blake Grupe, NO	51
5t.	Harrison Butker, KC	51
5t.	Jake Elliott, Phi.	51

Wide Receiver Keith Kirkwood originally joined the Saints as an undrafted free agent out of Temple in 2018. The New Jersey native spent the first two months of his rookie season on the New Orleans practice squad, before being signed to the active roster at midseason and recording 13 receptions for 209 yards (16.1 avg.) with two touchdowns. He added one more scoring grab in the NFC Divisional playoff win over Philadelphia to help the Saints advance to the NFC Championship. After spending most of the 2019 campaign on Injured Reserve and playing for Carolina from 2020-21, Kirkwood returned to New Orleans in 2022, where he contributed on offense and special teams. In the 2023 preseason opening win over Kansas City, he caught a four-yard touchdown pass from QB Derek Carr. On Sunday at Atlanta, he contributed with two grabs for 21 yards and had a special teams stop.

NEW ORLEANS SAINTS WHO HAVE JOINED THE TEAM AS UNDRAFTED ROOKIE FREE AGENTS (ON 53-MAN ROSTER)

PLAYER, SCHOOL	SEASON
DB J.T. Gray, Mississippi State	2018
WR Keith Kirkwood, Temple	2018
DE Carl Granderson, Wyoming	2019
TE Juwan Johnson, Oregon	2020
DL Malcolm Roach, Texas	2020
WR/RS Rashid Shaheed, Weber State	2022
LB Nephi Sewell, Utah	2022
K Blake Grupe, Notre Dame	2023
P Lou Hedley, Miami (Fla.)	2023

SAINTS BY THE NUMBERS

- **0** Number of points surrendered by New Orleans in the Oct. 8 31-0 shutout at New England. With the defense under Head Coach Dennis Allen's supervision since 2016, the Saints have had four of the franchise's 17 shutouts. New Orleans is the only team to have three shutouts since 2021. The Saints have had at least one shutout in each of the past three seasons for the first time since the 1987-89 teams (1986-89)
- **1 –** With the Sept. 10 16-15 season-opening win over Tennessee, Allen became the first Saints head coach to win his first two season openers in charge of the team.
- **2 –** DE Cameron Jordan become only the second Saint to play in 200 regular season contests on Oct. 29 at Indianapolis. On Nov. 5, vs. Chicago, he became only the second Saint to open 200 regular season contests.
- **3 –** With a 76-yard punt return for a touchdown on Sept. 24 at Green Bay, WR/RS Rashid Shaheed had the third-longest touchdown return in franchise history. Also the number of 40+ yard receptions Shaheed had on Oct. 29 at Indianapolis, with his breakout performance of three grabs for 153 yards, including a 58-yard touchdown. He is currently ranked seventh in the National Football League in yards per catch (16.2) and third in punt return average (14.4) and in all-purpose yards (1,169).
- **4 –** The number of times New Orleans has posted a shutout since 2017 following the October 8, 34-0 win at New England. Rashid also is tied for the team lead with four total touchdowns
- **5** The Saints have won a franchise-record five consecutive season openers dating back to 2019. The five-game winning streak for openers is the longest current running streak in the NFL. Also the career-high number of passes defensed CB Alontae Taylor had, Sept. 24 at Green Bay.
- **6.5** The career-high number of sacks in 2022 by line-backer Demario Davis, who was selected to the Pro Bowl for the first time. Davis has four sacks in 2023 to lead the linebackers and rank second on the team.
- **7 –** The number of Ring of Honor members, including LB Sam Mills who was inducted posthumously on Dec. 2, 2021 at halftime and was inducted into the Pro Football Hall of Fame in 2022 to join former Saints teammates in K Morten Andersen, Jackson and T William Roaf.
- **8 –** The number of Pro Bowl selections by Jordan, the most in club history by a defensive player and second in club record books. Among defensive ends, only Reggie White, Bruce Smith and Gino Marchetti have been selected to more.

- **8.5** The number of sacks by Jordan in the last three games in 2021, the most in the NFL over that period. Also the team-leading number of sacks by Jordan in 2022 when he became the franchise's all-time leader (currently at 117.5).
- **9** Also the franchise-record number of consecutive games New Orleans surrendered 18 points or fewer from 11/27/22-9/24/23. With a career-high five field goals on Sunday at Atlanta, rookie K Blake Grupe tied the franchise record, the ninth time a Saint has drilled five kicks in a contest, first since 2004.
- **10** With his second quarter two-yard touchdown reception from Derek Carr on Sunday, QB Taysom Hill became the first player since QB/HB Frank Gifford to have at least ten career rushing touchdowns, passing touchdowns and receiving touchdowns.
- 11 Franchise-record number of consecutive games New Orleans surrendered 20 points or fewer from 11/13/22-9/24/23. For the first time in franchise history in 2022, the Saints had streaks of giving up 20 or fewer points in at least five straight games for three consecutive campaigns. Also after Jordan's three sacks on Jan. 1, 2023 at Philadelphia to up his season total to 8.5, he became the sixth player in NFL history to record at least seven takedowns in 11 consecutive seasons.
- **12 –** With three sacks against Atlanta, Nov. 22, 2020, upping his all-time total against the club to 21, Jordan became only the 12th player in NFL history to have 20 sacks against an opponent. Jordan now has 23 takedowns against the Falcons.
- **14** The number of interceptions by New Orleans in 2023, ranked second in the NFL, exceeding their 2022 total of seven.
- 14.4 Punt return average by Shaheed, third in the NFL.
- **15** With one sack vs. Tampa Bay, Oct. 31, 2021, Jordan became the 15th NFL player with at least 15 takedowns against two different teams. Jordan has 17 sacks against the Buccaneers, the second-most against an opponent.
- **16.2** Shaheed's 16.9 yards per catch average in 2023, ranked seventh in the NFL.
- **17.4** Shaheed's 17.4 yards per catch average in 2022 ranked second in the NFC and third in the NFL among players with at least 28 receptions.
- **27 –** After the Jan. 1, 2023 three-sack performance against Philadelphia, the number of career multi-sack games by Jordan, tied with Jackson for first in club record books.
- 28 Number of opponents Jordan has a sack against. Jor-

- dan has not recorded a sack against Baltimore, Kansas City and the New York Jets.
- **34 –** The number of years since the club last had shutouts in at least three consecutive seasons (1986-89) after the club has posted shutouts in 2021, 2022 and on Oct. 8 at New England.
- **47 –** Number of players sacked by Jordan in his career after he dropped Bears signal-caller Tyson Bagent in the Nov. 5 24-17 win over Chicago.
- **49 –** The club opened 49th season at the Caesars Superdome on Sept. 10 against the Titans.
- **53** With his 53-yard receiving touchdown on Oct. 20, 2022 at Arizona following up a 44-yard rushing touchdown the prior week, Shaheed become the first Saint to score touchdowns on his first two career offensive touches.
- **54** RB Alvin Kamara's 50 receptions lead National Football League tailbacks.
- 57 The club's in its 57th season of play.
- **58** The October 29 58-yard touchdown connection between QB Derek Carr and Shaheed is the longest offensive play from scrimmage on the season.
- 79 Team-leading tackles by LB Demario Davis.
- **1,169** Shaheed ranks third in the National Football League through Week 12 with 1,169 all-purpose yards.
- **418 –** Franchise wins (regular season/postseason combined).
- **100** Davis was the only NFL linebacker in 2022 to play in 100% of his team's defensive snaps.
- **105** Team-leading 2021 tackle total by Davis, as he became the first Saint since safety Roman Harper (2008-12) to have four straight seasons at the century mark and only the second Saint, joining Joe Federspeil to have four straight campaigns exceeding 100 stops.
- **109** Team-leading number of tackles by Davis in 2022, who was selected to the Pro Bowl for the first time. Davis is the third Saint to have 100 stops in five consecutive seasons, has done so in six straight campaigns overall and in nine of his 11 seasons overall.
- **117.5** Career and franchise-record number of sacks by Jordan, first in team records and ranked 23th in National Football League. Jordan is four sacks from reaching 22nd, 4.5 from 21st and 5.5 from reaching the top 20.
- **153 –** Carr has started 153 career games, the most by a signal-caller since 2014.

CONTINUED ON NEXT PAGE

CONTINUED FROM PREVIOUS PAGE-SAINTS BY THE NUMBERS

227 – Number of career touchdown passes by Carr, tied for 35th all-time with Jay Cutler. With one touchdown pass on Sunday vs. Detroit, Carr would take sole possession of 35th and he is five away from tying Joe Flacco and Steve Young for 33rd.

1,293 – Career number of tackles by Davis. With seven stops on Sunday, Davis would join Seattle LB Bobby Wagner and Tampa Bay LB Lavonte David as only the third active player with 1,300 stops.

310 – With 310 yards passing at Indianapolis on Oct. 29, Carr threw for at least 300 yards in three straight games for the first time since Weeks One-Three of the 2021 season. Since coming into the NFL in 2014, Carr has thrown for at least 300 yards 38 times, including 304 on Sunday at Atlanta.

3,445 – Number of career completions by Carr, ranked 22nd all-time. Carr is 20 completions from tying Kirk Cousins for 21st and 21 from surpassing him.

37,757 – Number of career passing yards by Carr, ranked 28th all-time. Carr is 164 passing yards away from surpassing Boomer Esiason for 27th.

PRO BOWL PLAYERS COACHED BY DENNIS ALLEN

Allen's coached ten players who've earned 23 Pro Bowl selections as head coach, coordinator and position coach, three who are currently with the club.

PRO BOWL PLAYERS COACHED BY ALLEN AS A HEAD COACH, COORDINATOR OR POSITION COACH

Pos.	Player	Pro Bowls	Years
СВ	Champ Bailey	1	2011
LB	Demario Davis	1	2022
S	Brian Dawkins	1	2011
DE	Elvis Dumervil	1	2011
S	Roman Harper	2	2009-10
DE	Cameron Jordan	6	2015, 2017-22
СВ	Marshon Lattimore	9 4	2017, 2019-21
OLB	Von Miller	1	2011
FB	Marcel Reece	3	2012-14
S	Darren Sharper	1	2009
DE	Will Smith	1	2006

SAINTS IN 2023 WHEN?

Leading After First Quarter	1-2
Tied After First Quarter	3-2

Trailing After First Quarter	1-2
Leading at Halftime	3-1
Tied at Halftime	1-0
Trailing at Halftime	1-5
Leading After Third Quarter	4-1
Tied After Third Quarter	1-0
Trailing After Third Quarter	0-5
Saints Score First	1-3
Opponent Scores First	4-3
Saints 200+ Yards Passing	4-4
Saints 100+ Yards Rushing	3-2
+ 5 Turnover Margin	1-0
+ 3 Turnover Margin	1-0
+ 1 Turnover Margin	1-2
Even Turnover Margin	2-1
-1 Turnover Margin	0-2
-2 Turnover Margin	0-1
Recording 0 Takeaways	0-1
Recording 1 Takeaway	2-3
Recording 2 Takeaways	0-2
Recording 3 Takeaways	2-0
Recording 5 Takeaways	1-0
Defense Has 3+ Sacks	
Indoors	3-5
Outdoors	2-1
Home Games	2-2
Road Games	3-4
On Artificial Turf	5-5
On Grass	0-1
Allowing 20 Or Fewer Points	
Scoring 20 Or More Points	4-1
Vs. The AFC	
Vs. The NFC	2-4

PRIME TIME POWER

Since 2006, the Saints have the fourth-best winning percentage in prime time contests. New Orleans defeated Carolina 20-17, Sept. 18 to even their all-time record on Monday Night Football (25-25). The Saints will play their third schedule prime time contest of 2023 on Thursday, December 21 at the Los Angeles Rams.

TOP FIVE NFL PRIME TIME RECORDS SINCE 2006

Team	W	L	Т	Pct.
Seattle Seahawks	38	19	1	.664
Pittsburgh Steelers	53	29	0	.646
New England Patriots	48	28	0	.632
New Orleans Saints	39	26	0	.600
Green Bay Packers	46	35	0	.568

PRACTICE MAKES PERFECT

A spot on the practice squad is another avenue to eventually get onto the active roster and have the opportunity to contribute. Below is an overview of eight key contributors players on the club's 53-man roster with extensive practice squad experience.

Tight End **Juwan Johnson** was signed by New Orleans out of Oregon, where he spent his graduate transfer season, following the 2020 NFL Draft as a wideout. Recording four receptions for 39 yards in seven contests, Johnson spent the majority of his rookie season on the practice squad. Converted to tight end in 2021 and leading the position group with four touchdowns, Johnson took advantage of his first full offseason strength and conditioning program in 2022, led the tight ends group with 42 receptions for 508 yards with a club-best seven TD grabs, tied for third in the league at his position. In 2023, Johnson leads the tight ends with 18 grabs for 142 yards and one touchdown despite missing four games with a calf injury.

After spending his first three seasons with the Seattle Seahawks, contributing on both defense and special teams, defensive back **Ugo Amadi** split the 2022 campaign between the Titans active roster and the Kansas City Chiefs practice squad, also appearing in one contest for Super Bowl champion Kansas City. Possessing the versatility to play in multiple roles, Amadi secured a roster spot with the Saints in the 2023 preseason, recording eight tackles, one interception, two passes defensed and one coverage stop. He has contributed on both defense with one tackle and two passes defensed and on special teams in all 11 contests.

After splitting his rookie season in 2018 between the practice squad and active roster, defensive back J.T. Gray enjoyed a breakthrough campaign in 2019, when he was selected Associated Press second-team All-Pro when he recorded 16 special teams tackles, one blocked punt and one coverage fumble recovery. In 2021, he was selected as a first-team All-Pro and to his first career Pro Bowl (starter), when he led the NFL with 19 special teams tackles (league-leading 16 solo). Gray led the team with 12 special teams stops in 2022, despite missing three games with a hamstring, the third time in four seasons, he has led New Orleans in coverage tackles. He has six special teams stops and one defensive tackle in 2023 despite missing three games with injuries. Backed by Gray's performance, leadership and knowledge, New Orleans is ranked second in the NFL in opponent punt return average (5.3).

WR/RS Rashid Shaheed came to New Orleans as one of the all-time best Division I-AA returners and after spending the first five weeks on the practice squad, made a quick impact on Oct. 16 vs. Cincinnati with a 44-yard rushing TD. With his 53-yard receiving touchdown on October 20 at Arizona, Shaheed became the only Saint to score touchdowns on each of his first two career offensive touches. In addition to finishing with 28 grabs for 488 yards (17.4 avg.) with two touchdowns, Shaheed also handled return duties for New Orleans since being activated, bringing back 20 punts for 193 yards (9.7 avg.). He made big contribution's in the Sept. 10 season opening win over Tennessee with a career-high 216 all-purpose yards, including five receptions for 89 yards, including a 19-yard touchdown and a late fourth quarter 41-yard grab to help secure the victory. In the Sept. 18 win over Carolina, he posted four catches for 63 yards (15.8 avg.), including a fourth quarter 45-yard grab. On Sept. 24 at Green Bay, Shaheed had a 76-yard punt return for a touchdown.

In 2023, Shaheed has caught 33 passes for 534 yards (16.2 avg.) with three touchdown receptions to tie for the team lead, including six grabs of 40-or-more yards, while also carrying six times for 33 yards and ranking third in the NFL in punt return average (14.4) and third in the league in all-purpose yards (1,169).

WR **Keith Kirkwood** originally joined the Saints as an undrafted free agent out of Temple in 2018. The New Jersey native spent the first two months of his rookie season on the New Orleans practice squad, before being signed to the active roster at midseason and recording 13 receptions for 209 yards (16.1 avg.) with two touchdowns. He added one more scoring grab in the NFC Divisional Playoff win over Philadelphia to help the Saints advance to the NFC Championship. After spending most of the 2019 campaign on Injured Reserve and playing for Carolina from 2020-21, Kirkwood returned to New Orleans in 2022, where he has contributed on both offense and special teams.

LB **Nephi Sewell** was signed by New Orleans following the 2022 NFL Draft out of Utah and appeared in four games as a rookie, contributing on special teams, while spending the remainder of the campaign on the practice squad. Sewell has progressed on both defense and special teams and secured a spot on the 53-man roster, posting five coverage tackles and one defensive stop

After splitting his rookie season between the active roster and practice squad, DL **Malcolm Roach** has solidified a spot in New Orleans' defensive rotation the past three seasons. The Baton Rouge native has played in 40 games with five starts and recorded 88 tackles, one sack, one interception and four passes defensed.

CONTINUED FROM PREVIOUS PAGE-PRACTICE MAKES PERFECT

Originally a third round draft pick of the Broncos in 2018 out of Boston College, CB **Isaac Yiadom** has played in 81 games with 22 starts for Denver, the Giants, Green Bay, Houston and New Orleans and has posted 121 tackles, a split sack, two interceptions, 19 passes defensed, one forced fumble and 25 special teams stops. After starting 2022 with the Texans, Yiadom joined the Saints practice squad midway through the season and upon being signed to the active roster, recorded two special teams stops in six appearances.

In 2023, Yiadom has contributed on both defense and special teams, playing in all 11 games with two starts, recording 14 tackles, one interception, seven passes defensed and five coverage stops to tie for second on the team, only one away from his career-high.

OFFENSIVE NOTES

IN THE NFL

New Orleans' 387.1 net yards per game since 2006 ranks first in the NFL.

NATIONAL FOOTBALL LEAGUE NET YARDS PER GAME LEADERS SINCE 2006

Rk. Team	Yds.	Yds./Gm.
1. New Orleans	110,334	387.1
2. New England	105,924	371.7
3. Philadelphia	105,262	369.3

YARDAGE RAMPAGE

Since 2006, the Saints have racked up the team's top nine highest single-game net yardage totals. Prior to 2006, New Orleans had only reached 500 yards in seven games. Since then, they've met the mark in 30 contests.

TOP NINE SAINTS TOTAL NET YARDAGE GAMES

Rk.	Opponent	Yds.	Rush	Pass	Date
1.	vs. Dallas	625	242	383	11/10/13
2.	vs. Carolina	617	208	409	1/1/12
3.	vs. NYG	608	103	505	11/1/15
4.	vs. Cin.	595	91	504	11/19/06
5.	vs. Min.	583	264	319	12/25/20

Rk.	Opponent	Yds.	Rush	Pass	Date
6.	vs. NYG	577	205	172	11/28/11
7.	at Min.	573	161	412	12/18/11
8.	at SF	571	248	323	11/6/16
9.	at Dal.	562	116	446	12/23/12

THROUGH THE AIR

New Orleans' 275.2 net passing yards per game lead the National Football League since 2006.

NFL NET PASSING YARDS PER GAME SINCE 2006

Yds.	Yds./Gm.
78,441	275.2
73,256	257.0
71,884	252.2
	78,441 73,256

FIRST DOWNS

The Saints' 6,255 first downs since 2006 are ranked first in the NFC and second in the National Football League.

NFL FIRST DOWN LEADERS SINCE 2006

Te	am	Tot.	Rush	Pass	Pen
1.	New England	6,331	2,082	3,682	567
2.	New Orleans	6,277	1,851	3,995	431
3.	Philadelphia	5,997	2,078	3,428	491

THIRD AND FOURTH DOWN

Since 2006, the Saints are first in the NFL in third down conversion rate and third in the league in fourth down conversion rate.

NFL THIRD DOWN PCT. LEADERS SINCE 2006

Rk	a. Team	Conv./Att.	Pct.
1.	New Orleans Saints	1,665/3,718	44.8
2.	Los Angeles Chargers	1,623/3,729	43.5
3.	Atlanta Falcons	1,608/3,765	42.7

NFL FOURTH DOWN PCT. LEADERS SINCE 2006

Rk. Team		Conv./Att.	Pct.
1.	New England Patriots	165/283	58.3
2.	Cincinnati Bengals	155/274	56.6
3.	New Orleans Saints	159/284	56.0

OFFENSIVE NOTES

HOLDING THE LINE

Since 2006 the Saints have allowed the fewest sacks in the NFL, surrendering only 468 takedowns.

SACKS ALLOWED IN THE NFL FROM 2006-PRESENT

Rk.	Team	Sacks
1.	New Orleans	468
2.	Indianapolis	542
3.	New England	543

Since October 8 the Saints have allowed the secondfewest sacks in the NFL and the lowest total in the NFC, surrendering only ten takedowns.

SACKS ALLOWED IN THE NFL SINCE OCTOBER 8

Rk.	Team	Sacks
1.	Buffalo	6
2		4.0
۷.	New Orleans	10

On the following pages are a synopsis of several returning players and newcomers through the draft and free agency to the 2023 Saints offensive line:

Right Tackle Ryan Ramczyk - The Black and Gold used their second first round selection in the 2017 NFL Draft to snag Ramczyk out of Wisconsin, one of the best offensive linemen in the entire draft. After opening all 16 games and both postseason contests in 2017 and being selected as a PFWA All-Rookie, he has been selected as an *AP* All-Pro selection three times since. After missing seven contests in 2021, Ramczyk rebounded to open the first 16 games in 2022 and continues to anchor the right side of the line.

Tackle/Guard James Hurst - A nine-year NFL veteran who was signed as a free agent from Baltimore in 2020, Hurst has 143 career regular season appearances with 88 starts at four different positions on the inside and outside. His versatility came in handy in 2020, as he started two contests at left tackle and one at left guard, while the Saints gained over 200 yards rushing each time. In 2021, Hurst moved into the lineup for eight games at left tackle in place of an injured Armstead, two at left guard in place of an injured Andrus Peat and three at right tackle for an injured Ryan Ramczyk. Hurst started 15 games at left tackle and one at left guard in 2022. In 2023, Hurst has opened seven games at left guard, one at left tackle and one at right guard.

Tackle/Guard Andrus Peat - A first round selection (13th overall) in the 2015 NFL Draft out of Stanford, Peat was considered one of the top college linemen in 2014. In nine seasons, he's played in 104 regular season games with 95 starts, opening a contest at every position except center. In 2020, he opened 13 contests at left guard as he was part of the NFC Pro squad for the third consecutive season. In 2021, he opened the first six contests, where New Orleans got off to a 4-2 start before suffering a season-ending pectoral injury. In his return to to the starting lineup in the 2022 season opener in Atlanta, New Orleans rushed for 151 yards. In back-to-back weeks, Peat was a part of rushing efforts of 200-yards plus by the club for the first time since 2020. In 2023, Peat has started one contest at left guard and the last five at left tackle as the offensive line has solidified with his return to the starting lineup.

Center/Guard Erik McCoy - New Orleans traded up in the second round of the 2019 NFL Draft to select this standout from Texas A&M, who was a three-year starter, anchoring the middle of the Aggies line. In 2018, he was a team captain who paved the way for the SEC's leading rusher and in 2019 was the first Saint in franchise history to start at center in Week One, opening all 16 contests. McCoy has opened all 68 contests he has appeared in at center and signed a five-year contract extension with the team in 2022.

Guard/Center Cesar Ruiz - The hard-working, talented and intelligent lineman is a perfect fit for New Orleans' culture. He was selected with the 24th pick in the 2020 NFL Draft out of the University of Michigan. The three-year letterman played in 36 games in college, starting his last 31 including the final 26 at center, earning All-Big Ten in 2019. Ruiz settled in at right guard in the last 15 games, with nine starts, as well as both postseason contests. When McCoy suffered a lower leg injury in the first quarter of the 2021 opening win over Green Bay, Ruiz transitioned over to his natural position, where the Saints did not give up a sack in his four starts at center. He returned to right guard on Oct. 25 at Seattle and was the only lineman in 2021 to not miss a start. Ruiz opened 13 games at right guard and one at center in 2022 before suffering a seasonending foot injury Dec. 18, vs. Atlanta. The 46 consecutive starts for Ruiz at the time of his injury was the longest active streak for a Saint. Following an ardent rehab, Ruiz returned to the starting lineup for the season opener on September 10, the day after signing a four-year contract extension.

CONTINUED ON NEXT PAGE

OFFENSIVE NOTES

CONTINUED FROM PREVIOUS PAGE-HOLDING THE LINE

Tackle Landon Young - A mainstay at left tackle for his college career at the University of Kentucky, Young played in 49 contests with 30 starts in his college career. The Lexington, Ky. native was selected by New Orleans in the sixth round of the 2021 NFL Draft and held up to the competition in training camp to snare a roster spot. Young opened one contest at right tackle in 2021 and serves as Ramczyk's backup on the right side, also playing jumbo tight end. In 2022, Young showed versatility. On October 13 at Pittsburgh, he slide over to left tackle for the second half to replace Hurst (concussion) and opened this the November 20 win over the Rams at one of the league's most challenging positions. In the January 1, 2023 win at Philadelphia, Young played the final three quarters in place of Ramczyk (hip) and then started the following week's finale vs. Carolina.

Tackle Trevor Penning - The club's second first round draft choice (19th overall) in 2022 out of Northern Iowa, the 6-7, 322-pound Penning competed with Hurst for the starting left tackle slot in the preseason before suffering a toe injury. The Clear Lake, Iowa native brings athleticism and extensive college experience to the tackle position, where he played in 37 games with 33 starts. Activated for the second half of the season, Penning served as the club's sixth offensive lineman in jumbo packages and started the season finale at left tackle, carrying over in 2023 to see action at the position in six-of-ten contests played.

Guard/Center Max Garcia - The nine-year NFL veteran was signed as a free agent at the start of training camp. This versatile lineman has played in 116 regular season games with 62 starts for New Orleans, Arizona and Denver, including opening the last three contests at left guard. Originally a fourth round draft pick of Denver out of Florida in 2015, who started five contests as a rookie for the Super Bowl 50 champions, Garcia has opened 46 games at right guard, 12 at left guard and four at center.

DEFENSIVE NOTES

IN THE NFL

After finishing ranked seventh in 2021, surrendering 318.2 net yards per game, the New Orleans defense returned to the top five again in 2022, ranking fifth, while giving up 314.8 net yards per game. New Orleans and San Francisco are the only two teams to rank in the top ten each of the last three seasons and this marked the third time the Saints have ranked in the top ten in total defense for three straight

seasons (1982-84 and 1991-93).

NFL TOTAL DEFENSE LEADERS IN 2022

Team	Yds.	Yds./Gm.
1. San Francisco	5,110	300.6
2. Philadelphia	5,125	301.5
3. Washington	5,178	304.6
4. New York Jets	5,288	311.1
5. New Orleans	5,352	314.8

In 2023, New Orleans is ranked 12th in the NFL in net opponent yards per game.

NATIONAL FOOTBALL LEAGUE TOTAL DEFENSE LEADERS IN 2023

Team	Yds.	Yds./Gm.
1. Cleveland	2,727	247.9
2. Baltimore	3,287	273.9
3 Dallas	3,039	276.3
4. Kansas City	3,190	290.0
5. San Francisco	3,248	295.3
6. Carolina	3,350	304.5
7. Miami	3,357	305.2
8. New England	3,485	316.8
9. Chicago	3,822	318.5
10. Detroit	3,507	318.8
11. Buffalo	3,839	319.9
12. New Orleans	3,523	320.3
13. Minnesota	3,844	320.3

Since 2017, Allen's second full season in charge of the Saints defense, the team has ranked fourth in the NFL in opponent net yards per game.

NFL TOTAL DEFENSE LEADERS SINCE 2017

Team	Yds.	Yds./Gm.
1. San Francisco	34,338	315.0
2. Buffalo	34,382	315.4
3. Baltimore	34,951	317.7
4. New Orleans	35,557	326.2
5. Pittsburgh	35,558	326.2

DEFENSIVE NOTES

STOPPING THE RUN

New Orleans has ranked sixth in the NFL in opponent rushing yards per game and opponent yards per rush since 2017.

2017- NFL OPPONENT RUSHING YARDS PER GAME

Team		Opp. Rush Yards/Game	
1.	Bal.	96.	1
2.	Tenn.	99.6	3
3.	ТВ	101	.0
4.	Phi .	101	.9
5.	SF	102	.4
6.	NO	102	.8

2017- NFL OPPONENT RUSHING YARDS PER PLAY

	Team	Opp. Rush Yards/Play
1.	Ten.	3.95
2.	SF	3.96
3.	Ind.	4.06
4.	Bal.	4.10
5.	ТВ	4.11
6.	NO	4.12

AGAINST THE PASS

In 2023, the Saints are ranked seventh in the NFL in the opponent net passing yards per game (199.1) and first in the NFC and third in the NFL in opponent passer rating (74.4).

NFL PASS DEFENSE LEADERS IN 2023

Team	Pass Yds.	Pass Yds./Gm.
1. Cleveland	1,562	142.0
2. Dallas	1,839	167.2
3. Baltimore	2,8060	171.7
4. Kansas City	1,943	176.6
5. Carolina	1,976	179.6
6. NYJ	2,015	183.2
7. New Orleans	2,159	196.3
8. Buffalo	2,439	203.3

2023 NATIONAL FOOTBALL LEAGUE OPPONENT PASSER RATING LEADERS

	Team	Rating
1.	Baltimore	72.5
1. (Cleveland	73.2
3. 1	New Orleans	74.4
4.	San Francisco	77.1
5.	Dallas	77.7

Competitiveness against opposing quarterbacks and receivers has become a mantra of Allen, Defensive Coordinator Joe Woods and the coaching staff. New Orleans' 72 passes defensed (press box totals) are ranked first in the National Football League with third-year cornerback Paulson Adebo tied for fifth in the NFL with a career-high and team-best 13..

2023 NFL PASS DEFENSED LEADERS (PRESS BOX TOTALS)

Team	Passes Defensed
1. New Orleans	72
2. Baltimore	69
3t. Jacksonville	62
3t. Washington	62

SACK ATTACK

Since 2017, New Orleans' 299 sacks are ranked fourth in the NFL.

NATIONAL FOOTBALL LEAGUE SACK LEADERS FROM 2017-

	Team	Sacks
1.	Pittsburgh	345
2t.	Philadelphia	305
2t.	Los Angeles Rams	305
4.	New Orleans	299
5.	Washington	297

DEFENSIVE NOTES

YARDAGE LOW

New Orleans' 156 total net yards surrendered in the Oct. 8 34-0 shutout victory at New England were the 19th fewest surrendered in franchise history and the seventh-lowest total given up by a team in 2023. It was the lowest surrendered by a road team in 2023.

2023 NFL LOWEST SINGLE GAME YARDAGE TOTALS SURRENDERED

	Game	Net Yards
1.	Cleveland vs. Arizona, 11/5	58
2.	Cleveland vs. Tennessee, 9/24	94
3.	Cleveland vs. Cincinnati, 9/10	142
4.	San Francisco vs. New York Giants, 9/21	150
5.	Baltimore vs. Seattle, 11/5	151
6.	Buffalo vs. New York Jets, 11/19	155
7.	New Orleans at New England, 10/8	156

PICK CITY

Interceptions have also been a priority of Allen and Woods in 2023, with the club's 14 picks having already doubled the team's 2022 total of seven, ranked second in the National Football League.

2023 NATIONAL FOOTBALL LEAGUE INTERCEPTION LEADERS

Team	Interceptions
1. San Francisco	15
2. New Orleans	12
3. Chicago	14
4t. Cincinnati	12
4t. New York Jets	12
4t. Dallas	12
4t. Indianapolis	11
4t. Pittsburgh	12
4t. New York Giants	12

THIRD DOWN DEFENSE

New England's 7.1 third down percentage (1-of-14) in the Saints' Oct. 8 34-0 shutout win at Gillette Stadium was the fourth-lowest third down percentage total in 2023. Currently

the Saints are ranked eighth in the National Football League in opponent third down percentage.

2023 NFL LOWEST OPPONENT SINGLE GAME THIRD DOWN PERCENTAGE TOTALS

	Game Opp. Third	d Down %
1t.	Buffalo vs. New York Jets, 11/19	0.0 (0-11)
1t.	Dallas vs. New York Giants, 11/12	0.0 (0-12)
3.	New York Giants vs. Washington, 10/22	6.7 (1-15)
4.	New Orleans at New England, 10/8	7.1 (1-14)

2023 NATIONAL FOOTBALL LEAGUE OPPONENT THIRD DOWN CONVERSION PERCENTAGE LEADERS

Team	Opp. Third Down %	
1. Cleveland	27.1	
2. Dallas	34.3	
3. Jacksonville	35.0	
4. Carolina	35.0	
5. New York Giants	35.1	
6t. Atlanta	35.2	
6t. Los Angeles Chargers	35.2	
8. New Orleans	35.6	
9. Miami	35.9	
10. Baltimore	36.2	

SPECIAL TEAMS NOTES

RETURN GAME

New Orleans WR/RS **Rashid Shaheed** has provided a spark to the New Orleans punt return game. Signed as an undrafted free agent in 2023 out of FCS Weber State, Shaheed ranks first in the NFC and second in the NFL in punt return average following his 76-yard return for a touchdown at Green Bay on Sept. 24, the team's first punt return for a touchdown since 2019.

2023 NATIONAL FOOTBALL LEAGUE PUNT RETURN LEADERS

Rk	. Player	Ret.	Yds.	TD	Avg.
1.	Derius Davis	16	261	1	16.3
2.	Britain Covey	20	295	0	14.8
3.	Rashid Shaheed	18	259	1	14.4
4.	Devin Duvernay	22	276	0	12.5
5.	DeeJay Dallas	21	235	0	11.2

SPECIAL TEAMS NOTES

COVERAGE UNITS

New Orleans' coverage and block units in 2023 are led by defensive team co-captain DB **J.T. Gray**. Signed by the Saints following the 2018 NFL Draft out of Mississippi State, Gray enjoyed a banner campaign in 2021. Voted by teammates as the club's special teams captain for the first time, Gray led the NFL with 19 tackles in 16 games, as he was selected as a Pro Bowl starter and as the team's only first-team *Associated Press* All-Pro. Playing in 75 career games, Gray has career totals of 62 special teams stops, a blocked punt, three fumble recoveries and ten defensive tackles, 2.5 sacks and a pass defense, ranked first on the team with 12 coverage stops in 2022 despite missing three games (hamstring). In 2023, he has six coverage stops to tie for the team lead, despite missing three contests.

2022 SAINTS SPECIAL TEAMS TACKLES LEADERS (PRESS BOX TOTALS)

Rk. Saint	Tackles
1t. J.T. Gray	6
1t. D'Marco Jackson	6
3t. Nephi Sewell	5
3t. Isaac Yiadom	5
5. Lonnie Johnson Jr.	3

2021 NFL SPECIAL TEAMS TACKLES LEADERS (PRESS BOX TOTALS)

Rk. Player/Team	Tackles
1. J.T. Gray, NO	19
2. Ashton Dulin, Ind.	17
3t. Nick Bellore, Sea.	15
3t. Cody Davis, NE	15

2021 NFL SOLO SPECIAL TEAMS TACKLES LEADERS (PRESS BOX TOTALS)

Rk. Player/Team	Solo Tackles
1. J.T. Gray, NO	16
2. Ashton Dulin, Ind.	12
3. Henry Black, GB	11

despite missing three contests in 2022 with a hamstring injury and three in 2023.

2018-PRESENT SPECIAL TEAMS TACKLES LEADERS (PRESS BOX TOTALS)

Rk	. Player/Team	Tackles
1.	George Odum, IndSF	76
2.	Nick Bellore, Sea.	68
3.	J.T. Gray, NO	62
4.	Justin Bethel, AtlBalNE-Mia.	60
5.	Tyler Matakevich, PitBuf.	56

A third round draft pick of the Denver Broncos in 2018 out of Boston College, in addition to starting 22 of his 81 career contests on defense and posting 120 tackles, a split sack, two interceptions, 19 passes defensed and a forced fumble, **Isaac Yiadom** has recorded 25 career coverage stops for five teams. Brought up to the active roster during Gray's injury, Yiadom brought a boost to the Saints coverage units with three stops, remaining an integral part of the group after Gray's return to the lineup and re-signing in the offseason. In 2023, Yiadom is tied for third on the team with five special teams tackles, only one away from his careerhigh. On Oct. 29, at Indianapolis, Yiadom downed a punt at the Colts three-yard line in the third quarter. In the Nov. 5 win over Chicago, Yiadom played a key role on a punt with the Bears starting field position at their two-yard line.

One of the club's two third round draft picks in 2020, **Zack Baun**, a former Wisconsin standout, has embraced work on the team's special teams units. He has recorded 20 tackles on coverage, one blocked field goal and 56 defensive stops, one interception and one pass defense. On Sept. 10 at Tennessee, Baun got his hands on a punt that went out of bounds one yard past the line of scrimmage, a game-changing play.

Selected in the fifth round of the 2022 NFL Draft by the Saints out of Appalachian State, LB **D'Marco Jackson** came to New Orleans as the only Football Bowl Subdivision player with more than 200 tackles and 25 stops for loss in the 2020 and 2021 seasons combined. After missing his entire rookie campaign with a hamstring injury, Jackson's hard-working and hard-hitting mentality has proven to be a good fit on the team's coverage units as he is tied with Gray for the New Orleans lead with six stops, tying a career -high with two on October 8 at New England.

CONTINUED ON NEXT PAGE

SPECIAL TEAMS NOTES

CONTINUED FROM PREVIOUS PAGE-COVERAGE UNITS

DB **Lonnie Johnson** was signed by New Orleans as an free agent in the offseason after spending his first three seasons with the Houston Texans and the 2022 campaign with the Tennessee Titans. Johnson has posted 17 career special teams stops, including two with New Orleans in 2023. On Oct. 19, at Jacksonville, Johnson had a fumble recovery off a muffed punt for his first career special teams takeaway.

Signed as an undrafted free agent in 2022 out of Utah, Sewell appeared in four games on special teams as a rookie. In 2023, the sure tackler secured a spot on the team's coverage units and is tied for second on the team with five stops to go with one defensive tackle.

The success of the team's coverage units have allowed New Orleans to rank second in the NFL in opponent punt return average.

2023 OPPONENT PUNT RETURN AVERAGE LEADERS

Rk. Team	Opp. Punt Return Avg.
1. New York Giants	5.3
2. New Orleans	5.3
3. Seattle	5.9
4. Houston	6.1
5. Detroit	6.4

QUARTERBACKS

DEREK CARR

 On March 6, 2023 the New Orleans Saints agreed to terms with quarterback Derek Carr on a four-year contract to solidify the team's quarterback position. He spent the first nine seasons of his National Football League career with the Oakland/Las Vegas Raiders. Originally selected in the second round (36th overall) of the 2014 NFL Draft by the Raiders out of Fresno State, the Bakersfield, Calif. native has started all 153 career regular season games he has played in, completing 3,445-of-5,330 passes (64.6 percent) for 37,757 yards with 227 touchdown passes, 104 interceptions and a 91.5 passer rating, while adding 885 rushing yards and six touchdowns. From 2014-22 as a member of the Raiders, Carr was selected to four Pro Bowl Games (2015-17, 2022) and set numerous team passing records including the franchise's career passing yardage and touchdown pass marks and single-season mark in passing yards (4,804 in 2021), as the only signal-caller in the team's history with multiple seasons reaching the 4,000 yard mark. He also holds franchise records from his Raiders tenure for multiple-touchdown pass games (69), contests with a passer rating of at least 100.0 (47) and 300-yard passing performances (33).

- Since entering the league in 2014, Carr ranks third in the NFL in completions, fourth in passing yardage and seventh in passing touchdowns. He became the third quarterback in history to pass for 3,000-plus yards in each of his first nine seasons, joining Pro Football Hall of Fame signal-caller Peyton Manning and Russell Wilson. He is just the fourth player in NFL history to reach 35,000 passing yards in his first nine seasons. He has completed 295 passes of 25+ yards since he entered the league in 2014, the fourth-most in the NFL over that span. His 153 starts are the most by a quarterback since 2014.
- Carr enjoyed a successful Saints debut in the Sept. 10 win over Tennessee, when he completed 23-of-33 passes (69.7%) for 305 yards with one touchdown, one interception and a 96.1 passer rating.
- Carr helped lead New Orleans to a 20-17 victory at Carolina on Monday Night Football on Sept. 18, when in the second half, he completed a 42-yard pass to Chris Olave and a 45-yard pass to Rashid Shaheed to set up the Saints' two touchdowns.
- On Sept. 24 at Green Bay, Carr had completed 13-of-18 (72.2%) of his passes for 103 yards with an eight-yard scoring throw to TE Jimmy Graham and a 104.6 passer rating to help put New Orleans ahead 17-0 over the Packers before being forced to leave in the third quarter with a sprained AC joint injury.
- .• Carr was a model of efficiency in the Oct. 8 34-0 shutout of New England, completing 18-of-26 passes (69.2%) for 183 yards with two touchdowns, zero interceptions and a 114.7 passer rating, his highest as a Saint to date.
- On Oct. 15 at Houston, Carr finished 32-of-50 passing (64.0 pct.) for 353 yards, one touchdown and one interception, also carrying two yards for a first down. It was the tenth-highest passing yardage total of Carr's career and his highest total as a Saint to date.
- On Oct. 19 vs. Jacksonville, Carr completed 33-of-55 passes for 301 yards with a 17-yard touchdown pass to WR Michael Thomas, as he became the first Saints passer to have back-to-back weeks of at least 300 yards passing since Drew Brees in Weeks 14 and 15 of the 2019 campaign.

- In the Oct. 29 win at Indianapolis, Carr was in complete control, as he completed 19-of-27 passes for 310 yards with two touchdowns, including a 58-yard touchdown pass to Shaheed, one of two completions of 50-yards or more to the speedster, as he became the first Saints passer to have three consecutive weeks of at least 300 yards passing since Brees did so in four straight from Dec. 21, 2015-Sept.

 11, 2016. It was also the first time Carr threw for 300 yards in three straight contests since Weeks One-Three of 2021.
- In the Nov. 5 24-17 win over Chicago, Carr completed 25-of-34 passes (73.5) for 211 yards, two TDs and a 108.8 passer rating. Carr engineered a fourth quarter, go-ahead, game-winning drive, where he completed both passing attempts for 18 yards,.
- On Nov. 26, at Atlanta, Carr completed 24-of-38 passes for 304 yards with three completions of 25 yards or more for his fifth performance of at least 300 yards of the season.

Since entering the league in 2014, Carr's totaled 37,757 passing yards, fourth-best mark in the NFL over that span.

His 227 touchdown passes since 2014 are also the seventh-most in the NFL over that span.

TOUCHDOWN PASSES SINCE 2014

Touchdowns	Quarterback
290	Tom Brady
287	Aaron Rodgers
276	Russell Wilson
262	Kirk Cousins
237	Matthew Stafford
228	Matt Ryan
227	Derek Carr
213	Patrick Mahomes
208	Drew Brees

His 3,408 completions since 2014 are also the third-most in the NFL over that span, the most among an active player and ranked 22nd in NFL record books.

COMPLETIONS SINCE 2014

Completions	Quarterback
3,575	Tom Brady
3,458	Matt Ryan
3,445	Derek Carr

20+ TDS

With 24 touchdown passes in 2022, Derek Carr notched his eighth career season with 20+ passing touchdowns, tied for the third-most 20-touchdown seasons by NFL signal-callers since 2014.

SEASONS WITH 20+ PASSING TOUCHDOWNS-SINCE 2014

Rk. Quarterback	Seasons
1t. Tom Brady	9
1t. Russell Wilson	9
3t. Derek Carr	8
3t. Matt Ryan	8
3t. Aaron Rodgers	8
3t. Kirk Cousins	8

WHERE HE RANKS

PASSING YARDS SINCE 2014

Yards	QB	Teams
40,065	Tom Brady	NE/TB
39,320	Matt Ryan	Atl./Ind.
38,151	Kirk Cousins	Was./Min
37,757	Derek Carr	Rai./NO
37,114	Matthew Stafford	Det./LAR

Carr's 38 career games of at least 300 yards passing are eighth in the NFL since 2014

300-YARD PASSING GAMES SINCE 2014

300-Yard Game	es Quarterback
54	Tom Brady
52	Matt Ryan
48	Kirk Cousins
45	Drew Brees
43	Patrick Mahomes
40	Philip Rivers
40	Ben Roethlisberger
38	Derek Carr

20+ TDS

Carr's only the sixth player in NFL history to have eight or more campaigns with 20+ passing touchdowns in their first nine seasons, seeking to make it nine of ten in 2023.

SEASONS WITH 20+ PASSING TOUCHDOWNS-FIRST 9 NFL SEASONS

Rk. Quarterback	Seasons
1t. Russell Wilson	9
1t. Peyton Manning	9
1t. Dan Marino	9
4t. Derek Carr	8
4t. Matt Ryan	8
4t. Eli Manning	8

Carr is also currently one of only six quarterbacks with 20+ passing touchdowns in each of the last four seasons (2019 -22), joining Josh Allen, Tom Brady, Patrick Mahomes, Aaron Rodgers and Kirk Cousins, seeking to do so in the fifth consecutive season in 2023.

MULTI-TD GAMES

Carr's 72 career games with multiple passing touchdowns are ranked sixth since entering the league in 2014.

GAMES WITH MULTIPLE TD PASSES SINCE 2014

Rk. Quarterback	No.
1. Aaron Rodgers	92
2. Tom Brady	89
3. Russell Wilson	84
4. Kirk Cousins	82
5. Matthew Stafford	74
6. Derek Carr	72

3,000 X 9

Carr's one of just three quarterbacks in National Football League history to pass for at least 3,000 yards in each of his first nine seasons in the league, just 465 in 2023 from doing so in his first ten.

QBS W/9 3,000 YARD SEASONS TO START CAREER

Quarterback	Years
Derek Carr	2014-22
Peyton Manning	1998-2006
Russell Wilson	2012-20

35,000+ IN 9

Carr is one of just four players in NFL record books to reach 35,000 yards in their first nine seasons.

PASSING YARDS - FIRST NINE SEASONS

Rk. Quarterback		Yards
1.	Matt Ryan	37,701
2.	Peyton Manning	37,586
3.	Dan Marino	35,386
4.	Derek Carr	35,222

CLUTCH CARR

Carr has now thrown three passing touchdowns in overtime in his career. Since overtime began in the NFL in 1974, his three passing touchdowns are tied for the second most, only behind Drew Bledsoe's four.

OVERTIME PASSING TOUCHDOWNS-SINCE 1974

Rk.	Quarterback	Pass TDs
1.	Drew Bledsoe	4
2t.	Derek Carr	3
2t.	Dak Prescott	3
2t.	Terry Bradshaw	3

CHUNK PLAYS

Carr owns 308 completions of 20 yards or more over the last six seasons (2018-23), the third-most in the NFL over that span.

20+ YARD COMPLETIONS - SINCE 2018

Rk. Quarterback	No.
1. Patrick Mahomes	355
2. Jared Goff	327
3. Derek Carr	308
4. Tom Brady	301

CHUNK PLAYS

Carr owns 292 completions of 25 yards or more over his ten-year career, the fourth-most in the National Football League over that span.

25+ YARD COMPLETIONS - SINCE 2014

Rk. Quarterback	No.
1. Russell Wilson	313
2. Tom Brady	309
3. Kirk Cousins	306
4. Derek Carr	295
5. Aaron Rodgers	288

Carr owns 89 completions of 40 yards or more in his career, the fourth-most in the National Football League over that span (2014).

40+ YARD COMPLETIONS - SINCE 2014

Rk. Quarterback	No.
1. Russell Wilson	100
2t. Aaron Rodgers	93
2t. Matthew Stafford	93
3. Derek Carr	89
5 10 1 O	
5. Kirk Cousins	87
6. Ben Roethlisberger	87 84

In 2022, Carr led the NFL with 10 touchdown passes for 30+ yards. His 54 career 30-yard touchdown passes since 2014 are the most over that span.

30+ YARD PASSING TDs - 2022 SEASON

Rk. Quarterback	No.
1. Derek Carr	10
2t. Joe Burrow	8
2t. Jalen Hurts	8
2t. Tua Tagovailoa	8
2t. Geno Smith	8

JAMEIS WINSTON

• The 2013 Heisman Trophy winner at Florida State and the first pick in the 2015 NFL Draft, Winston has appeared

in 90 games with 80 starts, completing 1,761-of-2,877 passes (61.2%) for 22,063 yards with 141 touchdowns, 99 interceptions and an 87.0 rating, adding 1,216 rushing yards and 11 touchdowns. In 2021, before suffering a season-ending knee injury in Week Eight, Winston completed 95-of-161 passes for 1,170 yards, 14 touchdowns, three interceptions and a 102.8 passer rating, ranked first in the NFL at the time of his injury in touchdown percentage (8.7).

• Serving as the backup to Carr with extensive starting experience, Winston has completed 23-of-42 passes for 223 yards with two touchdowns and three interceptions.

TAYSOM HILL

- Hill's brought unheralded versatility to the Saints offense and special teams. A constant participant on special teams from midseason in 2017, as well as the backup signal-caller and as a runner and receiver, Hill has played in 91 regular season games with 40 starts at several positions. He has carried 367 times for 2,019 yards with 26 touch-downs, caught 65 passes for 634 yards with ten touch-downs, completed 190-of-293 passes (64.8%) for 2,337 yards with 11 touchdowns, returned 18 punts for 429 yards, made 14 special teams tackles and one blocked punt.
- In 2022, Hill assisted the Black and Gold offense in multiple facets. He contributed on both offense and special teams in the season opener at Atlanta, Hill carried four times for a club-best 81 yards (20.3 avg.), including a career-long 57-yard carry, as well as an 11-yard rushing touchdown on the same first quarter drive of his long run. Hill also caught a pass for a two-yard gain and contributed on multiple special teams units both on the coverage and return teams. Overall, he ranked second on the team in rushing with 96 carries for a career-high 575 yards (club-best 6.0 avg.) with a club-best seven rushing touchdowns, nine catches for 75 yards with two scores, leading the team in total touchdowns, while completing 13-of-19 passes for 240 yards with two touchdown throws and a 146.3 passer rating.
- In 2023, Hill ranks second on the team in rushing with 57 carries for 287 yards (5.0 avg.) with three touchdowns to lead the team, has caught a career-high 24 passes for 214 yards with one touchdown, has completed five of six passes for 72 yards (83.3%) with one touchdown with a 156.3 passer rating and has one special teams tackle.

RENAISSANCE MAN

Hill enjoyed an all-around standout versatile performance in the November 5 win over Chicago, when he led the team in rushing, carrying 11 times for 52 yards (4.7 avg.), completed a three-yard touchdown pass to tight end Juwan Johnson and caught four passes for 13 yards with one touchdown. With his touchdown reception from Carr, the tenth of his career, Hill became the first player since the 1970 AFL-NFL merger and the first player since guarterback/halfback Frank Gifford to have at least ten career rushing touchdowns, passing touchdowns and receiving touchdowns. Hill has 26 rushing touchdowns, 11 touchdown passes and ten touchdowns in his career and became the second player in NFL history with at least 25 rushing touchdowns, ten touchdown passes and ten touchdown receptions, joining Gifford (34 rushing touchdowns, 14 touchdown passes and 43 touchdown receptions. Given the historical element of Hill's accomplishments, the Pro Football Hall of Fame has requested several items that were worn and used by Hill in his historic performance that now stands as an exhibit to fans at the museum.

RUNNING BACKS

ALVIN KAMARA

• A talented runner and receiver with a 5-10, 215-pound frame who was selected by the Saints in the third round of the 2017 NFL Draft out of the University of Tennessee, Kamara enjoyed an outstanding rookie campaign. He ranked first on the club and sixth in the NFL in yards from scrimmage (1,554), second on the team in rushing and receiving, carrying 120 times for 728 yards (6.1 avg.) with eight TDs and a two-point conversion, catching 81 passes for 826 yards (10.2 avg.) with five TDs and a kickoff return for a TD for a club rookie record 14 total scores, tied for second in the NFL. Kamara finished first in the NFL in yards per carry.

•Kamara was the first Saints offensive rookie selected to the Pro Bowl since Rueben Mayes (1986), as an *AP* second team All-Pro (flex), the clubs' first rookie All-Pro since 1993. He was named *The Sporting News* NFL Rookie of the Year and *AP* NFL Offensive Rookie of the Year.

•In eight games in 2023, Kamara leads New Orleans in rushing with 119 carries for 457 yards and two touchdowns, leading NFL running backs in receiving with 54 receptions for 355 yards with one touchdown for a club-best 812 total yards from scrimmage.

SCRIMMAGE LEADER

Since entering the National Football League in 2017, Kamara ranks third in the league in total yards from scrimmage (9,700). Kamara is the first NFL player since Julio Jones (2014-19) to have six consecutive seasons of at least 1,300 total yards from scrimmage.

29

NATIONAL FOOTBALL LEAGUE YARDS FROM SCRIMAMGE LEADERS SINCE 2017

Rk.	Player	No.
1.	Derrick Henry	9,858
2.	Christian McCaffrey	9,810
3.	Alvin Kamara	9,700
4.	Tyreek Hill	9,574

With 67 total yards from scrimmage on Sunday vs. Detroit, Kamara would surpass WR Marques Colston become the franchise's all-time leader

NEW ORLEANS SAINTS CAREER YARDS FROM SCRIMMAGE LEADERS

Rk. Saint		No.
1.	Marques Colston, 2006-15	9,766
2.	Alvin Kamara, 2017-	9,700
3.	Deuce McAllister, 2001-08	8,304

ALL-PURPOSE LEADER

The franchise's all-purpose yardage (rushing, receiving, kickoff return and punt return yardage) leader, in the October 29 win at Indianapolis, Kamara became the first Saint with 10,000 career all-purpose yards.

NEW ORLEANS SAINTS CAREER ALL-PURPOSE YARDAGE LEADERS

Rk. Saint		No.
1.	Alvin Kamara, 2017-	10,360
2.	Marques Colston, 2006-15	9,766
3.	Deuce McAllister, 2001-08	8,931

TOUCHDOWN LEADER

In the Saints' 2020 Christmas Day 52-33 win over Sunday's opponent, the Vikings, Kamara tied the NFL record for total touchdowns and rushing touchdowns (6), as he carried 22 times for a career-high 155 yards (7.0 avg.), adding three receptions for 17 yards for 172 yards from scrimmage. The rushing touchdowns record tied the record held by Ernie Nevers of the Chicago Cardinals since Nov. 28, 1929, while for total touchdowns, Kamara joins Nevers, Cleveland's Dub Jones (Nov. 25, 1951) and Chicago's Gayle Sayers (Dec. 12, 1965). The performance catapulted Kamara to the NFL's touchdown lead, as he joined running back Dalton Hilliard as only the second Saint to lead the league in touchdowns.

2020 NFL TOUCHDOWN LEADERS

Rk.	Player	No.
1.	Alvin Kamara, NO	21.
2t.	Tyreek Hill, KC	17
2t.	Dalvin Cook, Min.	17
2t.	Davante Adams, GB	17

SAINTS SINGLE SEASON TOUCHDOWN LEADERS

Rk. Saint	No.
1. Alvin Kamara, 2020	21
2t. Alvin Kamara, 2018	18
2t. Dalton Hilliard, 1989	18

Through his first seven seasons since being drafted, Kamara is the club's all-time leader in multiple touchdown performances with his first two-score performance of 2023 on Oct. 29 at Indianapolis.

SAINTS CAREER MULTI-TOUCHDOWN GAMES

Rk. Saint	No.
1. Alvin Kamara, 2017-	21
2t. Marques Colston, 2006-15	15
2t. Deuce McAllister, 2001-09	15

With a two-yard rushing touchdown at the start of the second quarter in the October 8 34-0 shutout victory over New England at Gillette Stadium, Kamara became the franchise's all-time leader with his 73rd career score, doing so in only his seventh season. In NFL record books, Kamara is tied with Ingram, running back Matt Forte and wide re-

ceiver Nat Moore for 88th all-time in total touchdowns

NEW ORLEANS SAINTS CAREER TOTAL TO LEADERS

Rk. Saint	
1. Alvin Kamara, 2017-	75
2. Marques Colston, 2006-15	72
3. Mark Ingram, 2011-18, 21-	57

THIRD THROUGH FIVE

After Kamara's two-touchdown performance in the 2021 Week Five win over Washington, Kamara's 19 career games with at least two touchdowns are tied with four players for the third-most such games by a player in his first five seasons in NFL history. Only Pro Football Hall of Famers Ladainian Tomlinson (21) and Emmitt Smith (20) had more than Kamara's total from 2017-21.

TEN OF ONE OF EACH

With the one rushing touchdown, two receiving touchdown performance in an October 30, 2022 victory vs. the Las Vegas Raiders, Kamara along with San Francisco's Christian McCaffrey on the same day became the first two players in National Football League history to have at least 10 games with at least one rushing and one receiving touchdown in their first seven seasons. Only Marshall Faulk (15), Brian Westbrook (12) and McCaffrey (12) have more in league record books.

Kamara in his first game returning from a knee injury in the December 12, 2021 30-9 win at the New York Jets rushed 27 times for 120 yards with a score and caught 4 passes

67 THROUGH 70

for 25 yards. Kamara's touchdown run in the second quarter was the 67th score of his career and tied him for the second-most touchdowns in a player's first 70 games since the league merger behind LaDainian Tomlinson's 68 touchdowns in 67 career games.

TWO-POINT LEADER

With two, two-point conversions on Nov. 12 at Minnesota, Kamara is now tied for first in NFL record books with Pro Football Hall of Fame RB and New Orleans native Marshall Faulk, needing one more to become the NFL's all-time record holder. Kamara has three two-point conversions in 2023, needing one to tie Baltimore TE Todd Heap for the NFL's single-season record.

31

ON THE RUN

Kamara finished 2018 ranked second in the National Football League with a club-record 14 rushing touchdowns and tied for second with a franchise-best 16 scores on the ground in 2020.

2018 NFL RUSHING TOUCHDOWN LEADERS

Rk.	Player	No
1.	Todd Gurley, LAR	17
2.	Alvin Kamara, NO	14

2020 NATIONAL FOOTBALL LEAGUE RUSHING TOUCHDOWN LEADERS

Rk.	Player	No.
1.	Derrick Henry, Ten.	17
2t.	Alvin Kamara, NO	16
2t.	Dalvin Cook, Min.	16
2t.	Dalvin Cook, Min.	16

Kamara needs one rushing touchdown on Sunday vs. Detroit to tie for the franchise lead and two to break.

SAINTS CAREER RUSHING TOUCHDOWN LEADERS

Rk	No.	
1.	Mark Ingram, 2011-18, 2021-22	52
2.	Alvin Kamara, 2017-	51
3.	Deuce McAllister, 2001-09	49

The 51 rushing touchdowns since coming into the league in 2017 are tied for third over that period, needing one on Sunday vs. Detroit to take sole possession of third place.

RUSHING TOUCHDOWNS SINCE 2017

Rk. Player	No.
1. Derrick Henry, Ten	79
2. Ezekiel Elliott	55
3t. Alvin Kamara, NO	51
3t. Todd Gurley, LAR/Atl.	51
5. Christian McCaffrey	49
6. Nick Chubb, Cle.	48

DUAL THREAT

Kamara has posted double-digit catch performances in the same season for the first time in 2023. Kamara's seven career games of ten or more catches is tied for second in NFL history.

MOST GAMES WITH 10-PLUS RECEPTIONS, RUNNING BACKS, NFL HISTORY

Rk.	Player	Games
1.	Christian McCaffrey, Car./SF	11
2t.	Alvin Kamara, NO	7
2t.	Austin Ekeler, LAC	7
3t.	LaDainian Tomlinson, SD	6
3t.	Larry Centers, Ari./Was./Buf./NE	6

The dual-threat weapon also has 11 career games with a rushing and receiving touchdown after having one of each on Oct. 29 at Indianapolis, tied for No. 5 in NFL history with Pro Football Hall of Fame running back Jim Brown and and the only player to do so in Saints history.

MOST GAMES WITH A RUSHING TOUCHDOWN AND RECEIVING TOUCHDOWN, NFL HISTORY

Rk.	Player	Games
1.	Marshall Faulk, Ind./StL	15
2.	Christian McCaffrey, Car./SF	13
3t.	Brian Westbrook, Phi./SF	12
3t.	Lenny Moore, Bal. Colts	12
5t.	Alvin Kamara, NO	11
5t.	Jim Brown, Cle.	11
7.	Austin Ekeler, LAC	10

RECEIVING LEADER

In 2018, Kamara's 81 receptions in only 15 games played after sitting out the regular season finale were ranked fourth in the NFL among running backs.

MOST RECEPTIONS BY RB-NFL (2018)

Player	Rec.	Yds.	Avg.	TDs
1. Christian McCaffrey, Car.	107	867	8.1	6
2. Saquon Barkley, NYG	91	721	7.9	4
3. James White, NE	87	751	8.6	7
A Alvin Kamara NO	21	709	2 2	1

RECEIVING LEADER

In 14 games in 2019, Kamara finished third in the NFL in receptions by running backs (81). He led New Orleans in rushing, carrying 171 times for 797 yards (4.7 avg.) and five TDs. With 1,330 yards from scrimmage, Kamara joined Deuce McAllister (2002-04) as the second Saint to have 1,300 yards from scrimmage in three consecutive seasons.

MOST RECEPTIONS BY RB-NFL (2019)

Player	Rec.	Yds. Avg. TDs
1. Christian McCaffrey, Car.	116	1,005 8.7 4
2. Austin Ekeler, LAC	92	993 10.8 8
3. Alvin Kamara, NO	81	533 6.6 1

In 2020, Kamara led NFL running backs in receiving with a club-best 83 receptions for 756 yards and five TDs, first in yards after the catch (742), third in total yards from scrimmage (1,516) and second in first downs (83).

MOST RECEPTIONS BY RUNNING BACK-NFL (2020)

	Running Back	Rec.	Yds.	Avg.	TDs
1.	Alvin Kamara, NO	83	756	9.1	5
2.	J.D. McKissic, Was.	80	589	7.4	2

2020 NFL YARDS AFTER THE CATCH LEADERS

Rk.	Player	No.
1.	Alvin Kamara, NO	742
2.	Darren Waller, LV	576

In eight games in 2023, Kamara leads NFL running backs in receiving with 54 receptions for 355 yards with one TD.

MOST RECEPTIONS BY RUNNING BACK-NFL (2023)

	Running Back	Rec.	Yds.	Avg.	TDs
1.	Alvin Kamara, NO	54	355	6.6	1
2.	Christian McCaffrey, SF	48	389	8.1	5
3.	Rachaad White, TB	43	364	8.5	1
4.	Jahmyr Gibbs, Det.	41	278	6.8	0
5.	Tony Pollard, Dal.	39	233	6.0	0

Kamara ranks first in Saints history among running backs in receptions, receiving yards and receiving touchdowns.

RB RECEPTIONS IN NEW ORLEANS SAINTS HISTORY

Player	Seasons	Receptions
Alvin Kamara	2017-	484
Pierre Thomas	2007-14	327

RB RECEIVING YARDS IN SAINTS HISTORY

Player	Seasons	Receiving Yards
Alvin Kamara	2017-	4,108
Pierre Thomas	2007-14	2,608

RB TOUCHDOWN RECEPTIONS IN SAINTS HISTORY

Seasons 2017-	Receiving TDs 23
2011-13	16
1986-93	14
1979-86	14
	2017- 2011-13 1986-93

Since entering the league in 2017, Kamara's 480 receptions and 4,058 receiving yards rank second among running backs, while his 23 receiving touchdowns are third.

RUNNING BACK RECEPTIONS SINCE 2017

Player	Team	Receptions
Christian McCaffrey	Carolina-SF	490
Alvin Kamara	New Orleans	484
Austin Ekeler	LA Chargers	418

RUNNING BACK RECEIVING YARDS SINCE 2017

Player	Team	Receiving Yards
Christian McCaffrey	Carolina	4,145
Alvin Kamara	New Orleans	4,108
Austin Ekeler	LA Chargers	3,734

RUNNING BACK RECEIVING TOUCHDOWNS SINCE 2017

Player Austin Ekeler	Team LA Chargers	Receiving TDs 30
Christian McCaffrey	Carolina	27
Alvin Kamara	New Orleans	23

VERSATILE THREAT

Lions vs. Saints: Week 13

In 2020, Kamara carried 187 times for a club-best and career-high 932 yards (5.0 avg.) with a franchise-record 16 TDs, becoming the second Saint to reach double-digits in rushing scores in two seasons. He caught a team-high 83 passes for a club-best 756 yards and five TDs, leading the team in rushing, receiving and receiving yardage.

2020 NFL YARDS FROM SCRIMMAGE LEADERS

	Player	Team	Total Yds.	Rush	Rec.
1.	Derrick Henry	Ten.	2,141	2,027	114
2.	Dalvin Cook	Min.	1,918	1,557	361
3.	Alvin Kamara	NO	1,688	932	756

SAINTS SINGLE SEASON YARDS FROM SCRIMMAGE LEADERS

Saint		Year	Total Yds.	Rush	Rec.
1.	Deuce McAllister	2003	2,157	1,641	516
2.	George Rogers	1981	1,800	1,674	126
3.	Dalton Hilliard	1989	1776	1,262	514
4.	Ricky Williams	2001	1,756	1,245	511
5.	Deuce McAllister	2002	1,740	1,388	352
6.	Michael Thomas	2019	1,716	1,725	-9
7.	Alvin Kamara	2020	1,688	932	756

2020 NFL FIRST DOWNS LEADERS

Player		Team	First Dns. Rush Receiv		
1.	Dalvin Cook	Min.	108	91	17
2.	Derrick Henry	Ten.	102	98	4
3.	Alvin Kamara	NO	93	58	35

NFL 2020 ALL-PURPOSE YARD LEADERS

Rk.	Player	No.
1.	Derrick Henry, Ten	2,141
2.	Dalvin Cook	1,918
3.	Alvin Kamara, NO	1,732

Kamara's 47 regular season games of 100+ scrimmage yards since 2017 are ranked second in the NFL:

MOST 100+ TOTAL YARDS FROM SCRIMMAGE GAMES SINCE 2017

Rk. Player		
1.	Christian McCaffrey, CarSF	51
2.	Alvin Kamara, NO	47
3.	Derrick Henry, Ten	46

JAMAAL WILLIAMS

- Signed by the Saints as an unrestricted free agent from Detroit in the offseason, Williams is a talented runner who had a breakout season in 2022, as he led the National Football League and set a Lions single-season franchise record for rushing touchdowns with 17. In 17 games with nine starts for Detroit, Williams added on 262 attempts for 1,066 rushing yards and 12 receptions for 73 yards, producing the first 1,000 yard rushing season of his career.
- The former BYU star's talent came consistently all over the field, as well as in short bursts, as ten of his rushing touchdowns in 2022 came from exactly one yard out, tied for third-most in NFL history. A sound ballcarrier, he went 752 career touches before fumbling the ball and became the league's first active running back to reach 600 carries before fumbling.
- Since being drafted by Green Bay in the fourth round (134th overall) of the 2017 NFL Draft, Williams has played in 97 games with 42 starts, totaling 962 attempts for 3,789 yards and 30 touchdowns, while adding 168 receptions for 1,219 yards and eight touchdowns against only five fumbles.

2022 NATIONAL FOOTBALL LEAGUE RUSHING TOUCHDOWN LEADERS

Rk.	Player	No.
1.	Jamaal Williams	17.
2t.	Austin Ekeler	13
2t.	Derrick Henry	13
2t.	Jalen Hurts	13

• In the first two games of 2023, Williams rushed for 74 yards and caught a pass for eight yards before being put on Injured Reserve with a hamstring injury. After a return to action in Week Seven, Williams overall has played in seven games with two starts and rushed for 137 yards, forming a rushing trio with Kamara and his former college teammate, Hill.

WIDE RECEIVERS

CHRIS OLAVE

- · A talented wide receiver who became one of the most prolific receivers in Buckeyes history, Olave played in 47 games and caught 176 passes for 2,711 yards (15.4 avg.) with 35 touchdowns. Olave's 35 career touchdown receptions set an Ohio State program record and ranks fourth in Big Ten history. His 11 career 100-yard games also ranks second in school history. Olave entered the starting lineup in 2019 with immediate results. He helped lead the Buckeyes to three consecutive Big Ten championships (2018-2020) and back-to-back College Football Playoff appearances (2019, 2020). In the 2020 CFP Semifinal vs. Clemson, Olave had a career night, hauling in six passes for 132 yards and two touchdowns in a 49-28 win, securing a bid to play in the championship game. Olave seamlessly integrated into the Saints offense following a standout senior campaign, where he caught 65 passes for 936 yards (14.4 avg.) and 13 touchdowns, tied for sixth nationally, as he was selected as an AFCA first-team All-American and a consensus second-team All-American.
- •Following a September, where he captured NFL Offensive Rookie of the Month honors with 17 grabs for a league rookie-best 268 yards, including scoring receiving touchdowns in back to back contests, Olave led the team in receiving, yards per catch and receiving yardage with 72 grabs for 1,042 yards (14.5 avg.) with four touchdowns along with a successful two-point conversion, ranking second among rookies in receiving yardage and tied for second in catches and third down grabs (26). Olave became the first Saints rookie since Danny Abramowicz (1967) to lead the team in receiving, receiving yardage and yards per catch in his first campaign. The receiving yardage total was second all-time among Saints rookies, as he was only the third Black and Gold rookie to reach 1,000.

1,000 CLUB

Chris Olave became the 24th player since the 1970 AFL-NFL merger to record 1,000 receiving yards in his rookie season in 2022, recording 1,042.

Player/Season	Receiving Yards
Ja'Marr Chase, 2021	1,455
Justin Jefferson, 2020	1,400
Anquan Boldin, 2003	1,377
Randy Moss, 1998	1,317
Odell Beckham Jr. 2014	1,305

Player/Season	Receiving Yards
Michael Clayton, 2004	1,193
Michael Thomas, 2016	1,137
Terry Glenn, 1996	1,132
Bill Brooks, 1986	1,131
Garrett Wilson, 2022	1,103
Amari Cooper, 2015	1,070
Ernest Givins, 1986	1,062
A.J. Green, 2011	1,057
Mike Evans, 2014	1,051
A.J. Brown, 2019	1,051
Keenan Allen, 2013	1,046
Chris Olave, 2022	1,042
Joey Galloway, 1995	1,039
Marques Colston, 2006	1,038
Kyle Pitts, 2021	1,026
Jaylen Waddle, 2021	1,015
Cris Collinsworth, 1981	1,009
Kelvin Benjamin, 2014	1,008
John Jefferson, 1978	1,001

BY THE NUMBERS

- **2 -** With 72 receptions for 1,042 yards (14.5 avg.), Olave joined Danny Abramowicz (1967), as the second Saints rookie to lead the team in receiving, receiving yardage and yards per catch in his rookie campaign with the club. In 2023, Olave leads the team in receiving and receiving yardage with 63 catches for 771 (12.2 avg.) yards with three touchdowns.
- **3** In 2023, Olave will be looking to join WRs Marques Colston (2006-07) and Michael Thomas (2016-17) to become only the third Saint to open his career with back-to-back 1,000-yard receiving campaigns.
- **5.2** Olave's 5.2 receptions per game since entering the league in 2022, is the second-most by receivers drafted in the 2022 class.
- **6** Number of 100-yard receiving games by Olave, the most recent a season-high 114-yard effort on Sunday at Atlanta on seven grabs before being forced to leave the game in the third quarter.

BY THE NUMBERS

- **7 -** Consecutive games where Olave recorded at least four receptions and at least 50 receiving yards from Sept. 18-Nov. 7, 2022. Also number of career touchdown receptions by Olave after he scored his fifth career scoring grab and first of 2023 on a second quarter five-yard catch from Derek Carr on Oct. 8, at New England.
- **9** Career-high number of receptions by Olave, who also had a career-best 147 receiving yards on Sept. 25, 2002 at Carolina.
- **11** Selected with the 11th overall pick in the 2022 NFL Draft out of Ohio State, Olave is the highest pick for a Saints wideout since Wes Chandler (third overall) in 1978.
- **12** Olave led all rookies with 12 games with 50-or-more receiving yards, tied for the third-most such games ever by a rookie, trailing only Michael Clayton (14 games in 2004) and Terry Glenn (13 in 1996).
- **26** Olave's 26 third down receptions were ranked second among NFL rookies in 2022 and was tied for ninth overall in the league.
- **63** Olave has 63 receptions in 2023, ranked first on the team and ranked 17th in the National Football League.
- **69.5 -** Olave led all NFL rookies with 69.5 receiving yards per game in 2022.
- **72 -** With 72 receptions in 2022, Olave was tied for second among NFL rookies, the fourth-highest total by a Saints rookie all-time.
- **345** With 345 fourth quarter receiving yards in 2022, Olave finished ranked second of all National Football League rookies and was ranked second in the NFC and fifth in the league overall.
- **1,042** With 1,042 receiving yards, Olave was ranked second among National Football League rookies and was the second-highest total all-time for a Saints rookie behind Michael Thomas' 1,137 yards (2016).
- **1,813 -** With 1,813 receiving yards, Olave is ranked second among draft picks through his first two seasons from the Class of 2022.

ROOKIE RANKS

Olave ranked first among rookies in receiving yards per game (69.5) and 50-or-more receiving yard games (12), second among in receiving yards (1,042) and fourth quarter receiving yards (345), tied for second in receptions (72) and third down receptions (26), third with 217 yards after the catch and ranked fourth in yards per catch (14.5).

2022 NFL ROOKIE RECEIVING LEADERS

	Rookie	Rec.	Yds.	Avg.	TDs
1.	Garrett Wilson, NYJ	83	1,103	13.3.	4
2t.	Chris Olave, NO	72	1,042	14.5	4
2t.	Drake London, Atl.	72	866	12.0	4

STARRY SOPHOMORE

Olave has picked up right where he left off from his rookie campaign in 2023, as he leads the team in receiving and receiving yardage with 63 receptions for 771 yards (12.2 avg.) with three touchdowns, tied for the team lead.

TIGHT ENDS

JUWAN JOHNSON

- The former Penn State and Oregon wideout joined the Saints in 2020 following the NFL Draft and transitioned to tight end his second season. In 2022, the New Jersey native had a breakout campaign as he appeared in 16 games with 12 starts and finished with 42 receptions for 508 yards and a team-best seven touchdown grabs. Johnson's touchdown grab total was tied for third among National Football League tight ends.
- In seven games in 2023, Johnson has 18 receptions for 143 yards with one touchdown to lead the tight end corps in receiving. After missing four contests with a calf injury, Johnson's returned to action Oct. 29 and has been an asset as a receiver and a blocker.

FOSTER MOREAU

- •This veteran tight end and New Orleans native enters his fifth National Football League season and first with the Black and Gold after spending his first four seasons with the Oakland/Las Vegas Raiders. In his career, Moreau has appeared in 70 regular season games with 39 starts and has recorded 102 receptions for 1,222 yards (12.0 avg.) with 13 touchdowns and has posted at least 30 catches in each of his last two campaigns. In 2022, the former Jesuit High School and LSU standout set career-highs in receptions (33) and receiving yards (420), while adding two touchdowns.
- Moreau got on the scoreboard for the first time as a Saint on Oct. 8 at New England with a fourth quarter six-yard grab. He has 11 grabs for 115 yards to lead the tight ends corps in receiving yardage.

JIMMY GRAHAM

 New Orleans' third round draft choice in 2010 after playing four years of basketball and just one year of football at the University of Miami (Fla.). Graham broke out in his second year with the Saints totaling 99 catches for 1,310 yards with 11 touchdowns and went on to lead the team in receiv- 2 ing for four consecutive seasons. Graham's production has been among the top 10 in NFL history at the tight end position in all three major categories: receptions, yards, and receiving touchdowns. Graham posts career totals of 714 receptions, 8,514 yards, and 86 touchdowns. His 86 receiving touchdowns rank 4th all time among NFL tight ends, while his 52 touchdowns as a Saint rank 2nd in franchise history. He and Kansas City's Travis Kelce are the only two tight ends in NFL history to have multiple seasons of 1,200plus receiving yards and 10- plus receiving touchdowns. Graham returns to New Orleans, the location of his most personal and team success, after playing in seven campaigns with three other teams.

RECEIVING LEADER

Graham's 86 career touchdown receptions rank fourth among tight ends all-time, his 714 receptions seventh and his 8,514 receiving yards eighth.

CAREER TE RECEIVING TD TOTALS

Tight End	Rec. Yds. Avg.	TD
1. Antonio Gates	955 11,841 12.4	116
2. Tony Gonzalez	1,325 15,127 11.4	111
3. Rob Gronkowski	621 9,286 15.0	92
4. Jimmy Graham	714 8,514 11.9	86
5. Jason Witten	1,228 13,046 10.6	74

RECEPTIONS BY A TE IN SAINTS HISTORY (SINGLE SEASON)

Tight End, Year	Rec. \	Yds. A	Avg.	TD
1. Jimmy Graham, 2011	99 1	,310	13.2	11
2. Jimmy Graham, 2013	86	1,215	14.1	16
3t. Jimmy Graham, 2014	85	889	10.5	10
3t. Jimmy Graham, 2012	85	982	11.6	9

RECEPTIONS BY A TIGHT END IN SAINTS HISTORY (ALL-TIME)

Tight End	Rec. Yds. Avg.	TD
1. Jimmy Graham	387 4,760 12.3	52
2. Hoby Brenner	267 3,849 14.4	21

TOUCHDOWN RECEPTIONS IN TEAM HISTORY BY A TIGHT END

	Tight End	Rec.	Yds. Avg.	TD
1.	Jimmy Graham	387	4,760 12.3	52
2.	Henry Childs	207	3,224 15.6	27

RECEIVING YARDS BY A TE IN TEAM HISTORY (ALL-TIME)

Tight End	Rec. Yds. Avg. TI)
1. Jimmy Graham	387 4,760 12.3 52	
2. Hoby Brenner	267 3,849 14.4 21	

DEFENSIVE LINE

CAMERON JORDAN

- •New Orleans' first choice in the 2011 NFL Draft (24th overall) out of California, Jordan enjoyed another standout season in 2022, recording 66 tackles, a club-best 8.5 sacks for a loss of 67.5 yards, a team-high 12 stops for loss and 14 quarterback hits, two passes defensed and two forced fumbles to tie for the team lead.
- In 2023, Jordan has started every contest and has recorded 34 tackles (15 solo), two sacks, three passes defensed and one fumble recovery.

TIGHT ENDS

Jordan is now ranked first on the club's all-time sack list (117.5) and 23rd on the NFL's list.

SAINTS ALL-TIME SACK LEADERS

(Since 1982)

Rk. Player, Years		No.
1.	Cameron Jordan, 2011-	117. 5
2.	Rickey Jackson, 1982-93	115.0
3.	Wayne Martin, 1989-99	82.5

JORDAN SACK NOTES

After recording only one sack as a rookie in 2011, Jordan immediately picked up his production with eight takedowns in 2012. Jordan's 116.5 sacks since his second season (2012), leads the NFL over that span.

MOST SACKS IN THE NFL SINCE 2012

Rk. Player, Team	No.
1. Cameron Jordan, NO	116.5
2t. Von Miller, DenLAR-Buf.	112
2t. Chandler Jones, NE-AriLV	112

With his three-sack performance on Jan. 1, 2023 at Philadelphia, Jordan became the sixth player since sacks became an official statistic in 1982 to record at least seven takedowns in 11 consecutive seasons, joining Reggie White (14 consecutive seasons), Chris Doleman (13), John Randle (12), Derrick Thomas (11) and Robert Mathis (11).

Jordan's 71 quarterback takedowns since 2017 are ranked second in the NFC and fourth in the NFL.

MOST SACKS IN THE NFL SINCE 2017

Rk. Player, Team	No.
1. T.J. Watt, Pit.	92
2. Myles Garrett, Cle.	87.5
3. Aaron Donald, LAR	80.5
4.Cameron Jordan, NO	71
5. Chris Jones, KC	70.5

Jordan's 117.5 career sacks are ranked second among active players.

LEADING ACTIVE NFL PLAYERS IN SACKS

Rk	. Player	No.
1.	Von Miller	123.5
2.	Cameron Jordan	117.5
3.	Justin Houston	112.0

MULTI-SACK GAMES

Jordan has posted 117.5 career sacks and is the only active player to have 90 takedowns and 50 passes defensed. During this time, the Saints own a 57-23 regular season record when he corrals a signal-caller, and they boast a 24-3 mark in a multi-sack performance in the regular season,

including a three-sack performance on Jan. 1, 2023 at Philadelphia that made him the franchise's all-time leader in sacks, the same opponent of his first three-sack performance in 2012. With the three-takedown performance against the Eagles, Jordan's 27 multi-sack games are tied for first in franchise record books with Pro Football Hall of Fame linebacker Rickey Jackson's 27, with both of them leading the franchise with six performances of at least three sacks.

CAMERON JORDAN'S MULTIPLE SACK GAMES

<u>Date</u>	Opp.	<u>Tackles</u>	<u>Solo</u>	Asst.	<u>Sacks</u>	<u>Yards</u>
11/5/12	2 vs. Phi.	3	3	3	3	21
9/22/13	3 vs. Arz.	7	3	4	2	14
11/21/	13 @ Atl.	7	3	4	2.5	10.5
12/8/13	3 vs. Car	. 5	3	2	2	19
10/26/	14 vs. GE	3 4	3	1	2	15
12/28/	14 @ TE	3 6	4	2	1.5	9
10/15/	15 vs. Atl	. 7	6	1	3	12
10/25/	15 @ Inc	l. 3	2	1	2	12
10/15/	17 vs. Det	. 5	4	1	2	12
11/5/17	7 vs. TB	7	5	2	1.5	9
11/26/	17 @ LAF	₹ 4	4	0	2	20
12/24/	17 vs. Atl	. 3	3	0	2	10
9/16/18	3 vs. Cle.	2	2	0	2	11
9/23/18	3 at Atl.	5	4	1	2	8
11/22/	18 vs. Atl.	4	4	0	2	9
11/29/	18 @ Dal	. 7	3	4	2	10
12/9/18	8 @ TB.	4	4	0	2	21
10/13/	19 @Jax.	4	3	1	2	12
10/20/	19 @Chi.	2	2	0	2	16
11/17/	19@TB	3	1	2	1.5	12
11/28/	19@Atl.	5	1	6	4	19
11/22/2	20 vs.Atl.	4	0	4	3	14
12/19/2	21 at TB	5	0	5	2	13
12/27/2	21 vs. Mia	. 4	2	6	2	9
1/2/22	vs. Car.	8	6	2	3.5	21.5
10/9/22	2 vs. Sea.	3	3	0	2	23
1/1/23	at Phi.	5	5	0	3	16

JORDAN SACK N	OTES			<u>Sacks</u>	<u>Yards</u>
Cameron Jordan has posted 117.5 sacks overall, first in		Indianapolis	2.0	12.0	
club record books and 23rd in NFL records. Below is a		Denver	2.0	5.0	
breakdown of them		Tennessee	1.5	3.5	
BY CONFERENCE			Pittsburgh	1.5	3.5
	<u>Sacks</u>	<u>Yards</u>	New England	1.5	9.0
NFC	98.0	647.5	Buffalo	1.0	13.0
NFC SOUTH	53.5	362.0	N.Y. Giants	1.0	6.0
NFC WEST	14.5	117.5	Cincinnati	1.0	2.0
NFC NORTH	14.0	97.0	Las Vegas	0.5	2.5
NFC EAST	12.0	71.0			
AFC	23.5	132.5	Sacking Chicago QB Tyson Ba	•	Jordan has
AFC SOUTH	7.5	42.5	now dropped 47 different playe		
AFC EAST	6.5	50.0	BY PL		
AFC WEST	5.0	23.5		<u>Sacks</u>	<u>Yards</u>
AFC NORTH	4.5	16.5	Matt Ryan	23.0	118.0
			Jameis Winston	10.0	70.5
BY TEAM			Cam Newton	8.0	74.0
	<u>Sacks</u>	<u>Yards</u>	Gardner Minshew	5.0	28.0
Atlanta	23.0	118.0	Jared Goff	4.0	37.0
Tampa Bay	17.0	131.5	Matthew Stafford	4.0	23.0
Carolina	13.5	112.5	Tom Brady	4.0	24.0
Philadelphia	7.0	39.0	Sam Darnold	3.5	21.5
Arizona	5.0	39.0	Josh Freeman	3.0	23.0
Chicago	4.5	23.0	Carson Palmer	3.0	23.0
L.A. Rams	4.0	37.0	Michael Vick	3.0	21.0
Detroit	4.0	23.0	Geno Smith	3.0	28.0
Minnesota	3.5	26.5	Kirk Cousins	2.5	24.5
Seattle	3.0	28.0	Mitchell Trubisky	2.5	20.5
San Francisco	2.5	13.5	Colin Kaepernick	2.5	13.5
L.A. Chargers	2.5	16.0	Ryan Tannehill	2.5	12.5
Green Bay	2.0	15.0	Dak Prescott	2.0	10.0
Cleveland	2.0	11.0	Tyrod Taylor	2.0	11.0
Dallas	2.0	10.0	Kyler Murray	2.0	16.0
Washington	2.0	16.0	Andrew Luck	2.0	12.0
Houston	2.0	15.0	Josh McCown	1.5	9.0
Miami	2.0	19.0	Baker Mayfield	1.0	10.0
Jacksonville	2.0	12.0	CONTINUED O	N NEXT PAGE	

JORDAN SACK NOTES

	<u>Sacks</u>	<u>Yards</u>
Brian Hoyer	1.0	10.0
Jacoby Brissett	1.0	0.0
Ben Roethlisberger	1.0	0.0
Jay Cutler	1.0	10.0
Thad Lewis	1.0	13.0
Kendall Hinton	1.0	1.0
Teddy Bridgewater	1.0	7.0
Eli Manning	1.0	6.0
Trevor Siemian	1.0	4.0
Sam Bradford	1.0	5.0
Andy Dalton	1.0	2.0
Alex Smith	1.0	6.0
Jalen Hurts	1.0	2.0
Philip Rivers	1.0	7.0
Tua Tagovailoa	1.0	9.0
Deshaun Watson	1.0	5.0
Will Grier	1.0	7.0
Nick Foles	1.0	8.0
Tyson Bagent	1.0	4.0
Justin Herbert	0.5	4.0
Derek Carr	0.5	2.5
Kenny Pickett	0.5	3.5
Mac Jones	0.5	4.0

will appear in his 204th career regular season contest, moving into 43rd all-time among league defensive linemen.

MOST GAMES PLAYED IN SAINTS HISTORY (REGULAR SEASON AND POSTSEASON COMBINED)

Rk	k. Player	No.
1.	Drew Brees	245
2.	Cameron Jordan	214
3.	Thomas Morstead	205
4.	Morten Andersen	200

MOST GAMES PLAYED IN SAINTS HISTORY (REGULAR SEASON)

RI	k. Player	No.
1.	Drew Brees	228
2.	Cameron Jordan	203
3.	Morten Andersen	196

MOST GAMES STARTED IN SAINTS HISTORY (REGULAR SEASON)

Rk. Player		No.
1.	Drew Brees	228
2	Cameron Jordan	202

VERSATILE DEFENDER

Jordan's the only NFL defender to record at least 300 tackles, 60 sacks, 75 stops for loss and 90 quarterback hits since 2017. Since 2017, Jordan has posted 374 stops, 71 sacks, 88 tackles for loss and 130 quarterback hits.

MR. 200

Dec. 24, 2022 at Cleveland, Jordan played in his 200th career game (regular season/postseason combined) in a Black and Gold uniform, moving him into third place on the club's games played list. The following week at Philadelphia, Jan. 1, 2023, Jordan also started his 200th career game, joining Drew Brees as only the second player to start 200 games in Black and Gold uniform. On Sept. 24 at Green Bay, Jordan played in his 206th game, passing Thomas Morstead for sole possession of second in club record books. Oct. 29, at Indianapolis, Jordan became only the second Saint, first defensive Saint and 57th NFL defensive lineman to play in 200 career regular season contests. Nov. 5 vs. Chicago, he became only the second Saint to start 200 career regular season. Sunday vs. Detroit, Jordan

FOUR IN A ROW

Jordan's had three consecutive contests of at least one sack in 2013, 2014, 2016, 2017-19 and 2021-22. With at least one sack in the final four contests of 2021, Jordan did so twice in a season for the first time. In the 2021 finale at Atlanta, when Jordan dropped Falcons QB Matt Ryan for the 23rd time, he finished the campaign with least one takedown in four consecutive games for the second time in his career, which matched a stretch from Oct. 6-27, 2019. In the Oct. 9, 2021 win vs. Seattle, with two sacks of QB Geno Smith, Jordan recorded takedowns in three consecutive games for the ninth season with his three-game streak in the 2022 campaign.

TACKLES FOR LOSS

Jordan's 88 tackles for loss since 2017 rank second in the NFC and fourth in the NFL over that period.

MOST TACKLES FOR LOSS IN THE NFL SINCE 2017

Rk	. Player, Team	No.
1.	Aaron Donald, LAR	115
2.	T.J. Watt, Pit.	100
3.	Myles Garrett, Cle.	89
4.	Cameron Jordan, NO	88

IRON MAN

Until missing the Dec. 12, 2021 contest at the New York Jets on the Reserve/COVID-19 list, Jordan had enjoyed the longest active games played streak among position players and the longest games started streak. Missing one contest in 2022 (eye), Jordan's played in at least 16 games in each of his 12 previous seasons, missing only two contests.

CONSECUTIVE REGULAR SEASON GAMES PLAYED BY ACTIVE DEFENSIVE LINEMEN THROUGH DEC. 9, 2021

Rk.	DL	Team	No.
1.	Cameron Jordan	NO	172
2t.	DaQuan Jones	Car.	60
2t.	B.J. Hill	Cin.	60

CONSECUTIVE REGULAR SEASON GAMES PLAYED BY ACTIVE POSITION PLAYERS THROUGH DEC. 9, 2021

Rk	. Defensive Player	Team	No.
1.	Cameron Jordan	NO	172
2.	Demario Davis	NYJ-NO	156

CONSECUTIVE REGULAR SEASON GAMES STARTED AMONG ACTIVE DEFENSIVE ENDS THROUGH 12/9/21

Rk.	Defensive End	Team	No.
1.	Cameron Jordan	NO	157
2.	Maxx Crosby	LV.	36

In the 2020 regular season finale, Jordan's consecutive games started streak became the longest in Saints records.

MOST CONSECUTIVE REGULAR SEASON GAMES STARTED BY NEW ORLEANS SAINTS PLAYERS

Rk	a. Saint	Dates	No.
1.	Cameron Jordan	(1/2/12-12/2/21)	157
2.	Wayne Martin	(9/19/91-1/2/99)	144
3.	Jahri Evans	(9/10/06-9/15/13)	114

MOST CONSECUTIVE REGULAR SEASON GAMES PLAYED BY NEW ORLEANS SAINTS PLAYERS

Rk	. Saint	Dates	No.
1.	Cameron Jordan	(9/8/11-12/2/21)	172
2.	Jim Dombrowski	(10/25/87-11/3/96)	148

PRO BOWL LEADER

With eight Pro Bowl appearances as a Saint, no defensive player has more selections than Jordan in franchise record books and Jordan is ranked second in team records

SAINTS ALL-TIME PRO BOWL SELECTIONS

Rk. Saint	Pro Bowl Selections
1. Drew Brees	12
2. Cameron Jordan	8
3 . William Roaf	7

YEAR BY YEAR

In addition to being the franchise's all-time sack leader, Jordan has led the Saints in takedowns a franchise-best nine times (2012-13, 2015-19, 2021-22).

MOST SEASONS LEADING NEW ORLEANS SAINTS IN SACKS

Player	Seasons	Sacks
Cameron Jordan	9	117.5
Rickey Jackson	5	115
Pat Swilling	5	76.5

LINEBACKERS

DEMARIO DAVIS

• This dependable and sure-tackling defender joined the New Orleans Saints in 2018 after spending his first six National Football League seasons with the New York Jets and Cleveland Browns. For his career, the Brandon, Miss. native has appeared in 188 career regular season games with 174 starts for the Jets (2012-15, 2017), Cleveland (2016) and the Saints (2018-), recording 1,293 stops (835 solo), 40 sacks, three interceptions, 54 passes defensed, four forced fumbles, seven fumble recoveries and 24 special teams tackles. With a club-best seven stops on Jan. 1, 2023 at Philadelphia, Davis joined Bobby Wagner and Lavonte David as only the third active NFL player with 1,200 stops and with seven on Sunday vs. Detroit would join them as only the third with 1,300.

•In 2018, Davis opened all 16 contests and led the team with 110 stops (74 solo), five sacks to lead the linebackers, four passes defensed, two forced fumbles and one fumble recovery. Davis' abilities to diagnose and tackle played a key role in New Orleans ranking second in the NFL in opponent rushing yards per game and opponent rushing yards per play. Participating in the postseason for the first time, Davis led the defense with 22 stops (15 solo), an interception in the NFC Championship and a pass defense.

•In 2019, he posted 111 stops, ranked first on the club, four sacks, one interception and 11 passes defensed to help spur the league's fourth-ranked run defense.

•In 2020, Davis filled up the stat sheet with a team-leading 119 tackles (74 solo), four sacks and six passes defensed, becoming the first Saint to lead the team in tackles in three consecutive seasons since Jonathan Vilma (2008-10).

2020 NEW ORLEANS SAINTS TACKLE LEADERS

Rk. Saint		No.
1.	Demario Davis	119
2.	Malcolm Jenkins	91
3.	C.J. Gardner-Johnson	65

•In 2021 Davis led the team in tackles for the fourth consecutive season with 105 stops (70 solo), three sacks and seven passes defensed, With 105 stops in 2021, Davis became the first Saint to reach the century mark in four con-

secutive seasons since S Roman Harper (2008-12) and joined Joe Federspeil as only the second Saint to exceed 100 stops in four consecutive seasons.

2021 NEW ORLEANS SAINTS TACKLE LEADERS

Rk	No.	
1.	Demario Davis	105
2.	Malcolm Jenkins	79
3.	Marcus Williams	74

• In 2022, Davis led the team in stops for the fifth straight season as he posted 109 tackles (53 solo), a career-high 6.5 sacks, one interception, six passes defensed and one fumble recovery as he was selected to the Pro Bowl Games for the first time in his career. He joined Federspiel and Harper as only the third Saint to have 100 stops in five straight seasons, has done so in his last six campaigns and his ninth season overall of his 11-year National Football League career.

2022 NEW ORLEANS SAINTS TACKLE LEADERS

Rk	. Saint	No.
1.	Demario Davis	109
2.	Tyrann Mathieu	91
3.	Pete Werner	79

CONSECUTIVE SEASONS W/ 100 TACKLES BY A SAINT

(SAINTS DID NOT TRACK TACKLES BEFORE 1975)

Player	Consec. Seasons	Tackles
Joe Federspiel	6 (1975-80)	818
Demario Davis	5 (2018-22)	554
Roman Harper	5 (2008-12)	573

 In 2023, Davis has started every contest and again leads the Black and Gold in tackles with 79 stops (49 solo), ranked second with four sacks and adding one forced fumble and three passes defensed.

2023 NEW ORLEANS SAINTS TACKLE LEADERS

Rk. Saint					
1.	Demario Davis	65			
2.	Pete Werner	67			
3.	Carl Granderson	54			

Davis is one of the National Football League's three leading active tacklers.

ACTIVE NFL TACKLE LEADERS

Player	Seasons	Tackles
Bobby Wagner	12 (2012-)	1,635
Lavonte David	12 (2012-)	1,614
Demario Davis	12 (2012-)	1,293

IRON MAN

Davis who had never missed a game in his career until December 27, 2021 vs. Miami due to COVID-19 protocols, ranks as one of the league's most durable defenders, while pl ying one of the game's most physically demanding positions. His 158 consecutive games played streak was the longest in the NFL by a position player and his 79 straight games started were the most at his position. In 2022, Davis was one of three Black and Gold starting defenders to open every contest, joining safety Tyrann Mathieu and defensive tackle David Onyemata. More impressive, he was the only linebacker in the NFL to play in every defensive snap for his teams.

PETE WERNER

- New Orleans selected this three-year starter from Ohio State in the second round of the 2021 NFL Draft. The Indianapolis native finished his college career playing in 47 career games with 35 starts, recording 185 tackles (111 solo), 16 stops for loss, four sacks, 11 passes defensed, four forced fumbles and two fumble recoveries. Werner helped power the Buckeyes to the College Football Playoff championship game as a senior in 2020, when he was voted by Big Ten coaches as a first-team All-Conference selection and a Butkus Award semifinalist, posting 54 tackles, 2.5 stops for loss, one sack and two forced fumbles. Werner made his second career start Oct. 3 vs. the Giants and recorded a ten tackles. With 13 stops in Week Five at Washington, he became the first Saints rookie defender to reach double-digit totals in back-to-back games. He ranked fifth on the team with 59 tackles.
- Werner enjoyed a standout 2022 season, appearing in 12 games with 11 starts at weakside linebacker and ranked third on the team and second at the linebacker position, despite missing five games, with 79 tackles (55 solo), three stop for loss, three passes defensed, two forced fumbles and one special teams tackle.
- Werner got off to an impressive start for the 2023 season, finishing second on the team with eight stops in the Sept.

10 season-opening win over Tennessee, one stop for loss and a split sack, his first career takedown. He recorded his first career interception this on October 8 in a 34-0 shutout at New England. Leading or tying for the team lead in stops in the last three contests, Werner is ranked second on the team with 67 stops, a split sack, one interception, one pass defense and a fumble recovery, which took place late in the fourth quarter November 5 to preserve a 24-17 win over Chicago.

SECONDARY

S TYRANN MATHIEU

•This versatile, hard-hitting, playmaking safety and New Orleans native returned home, signing after the draft and brings extensive experience to the secondary. Mathieu was selected by the Arizona Cardinals in the third round (69th overall) in the 2013 NFL Draft out of LSU and has played for the Cardinals (2013-17), Houston Texans (2018), Kansas City Chiefs (2019-21) and now the Saints. In 11 NFL seasons, he has played in 157 regular season games with 148 starts and has posted career totals of 745 tackles (616 solo), 42 stops for loss, ten sacks for a loss of 78 yards, 32 interceptions for 427 returns yards, four brought back for touchdowns, 96 passes defensed, four forced fumbles, seven fumble recoveries and five special teams stops. Mathieu has been selected to three Pro Bowls, three Associated Press All-Pro teams and the Pro Football Hall of Fame's 2010's All-Decade Team.

SECONDARY

Mathieu came to New Orleans after starting all 16 games he played in for Kansas City in 2021 and recording 76 tackles, one sack, a career-high three fumble recoveries, one sack and two interceptions to earn his second consecutive Pro Bowl selection. With a team-leading three picks and one fumble recovery, adding up to a team-best four takeaways to go with a career-high 91 tackles (club-best 64 solo) to rank third on the team and first in the secondary.

Mathieu's 32 picks since coming into the league in 2013 are tied for second in the National Football League after recording two picks for the fourth time in his career on Sunday at Atlanta. With three interceptions in 2023, Mathieu is tied for seventh in the NFL.

NFL INTERCEPTION LEADERS (2013-PRESENT)

Interceptions
33
32
32

CB PAULSON ADEBO

- New Orleans' third round selection (76th overall) in the 2021 NFL Draft out of Stanford, Adebo overcame not playing college football in 2020 to make significant contributions to the Saints secondary in his first season with the club. The Texas native finished his college career playing in 22 games with 21 starts for Stanford and recording 97 tackles, 34 passes defensed and eight interceptions, earning All-Pac 12 honors in both 2018 and 2019.
- Adebo showed his development by opening opposite Lattimore in the 2021 regular season opening win vs. Green Bay and returning a pick 33 yards in the third quarter to become the first Saints defender to have an interception in his NFL debut since LB James Allen vs. Tampa Bay on September 8, 2002. He then added a second pick in the Week Five win at Washington. With a pick in the regular season finale at Atlanta, Adebo finished his rookie campaign ranked fifth on the club with 63 tackles (54 solo), tied for first with three picks and added eight passes defensed and two special teams stops.
- Adebo fought off injuries in 2022 and played in 13 games with 12 starts to lead the team's corners with 60 tackles (51 solo) and added seven passes defensed for the NFL's second-ranked club in opponent passing yards per game.
- •Sharpened by an extensive training camp competition, Adebo is enjoying a standout campaign despite missing two contests with a hamstring injury. Following a two interception, three total takeaway performance in The November 5 24-17 win over Chicago that earned him NFC Defensive Player of the Week, Adebo has 44 tackles, four interceptions, 13 passes defensed, two forced fumbles and two fumble recoveries. Adebo's four interceptions are tied for third in the NFL, while his six total takeaways are tied for second in the league with Baltimore Ravens S Geno Stone. His team-leading pass defensed is tied for fifth in the league.

CB ALONTAE TAYLOR

- .•Selected by the Saints in the second round (49th overall) of the 2022 NFL Draft out of Tennessee, Taylor shook off early injuries to play in 13 games with nine starts and posted 45 tackles (38 solo) and a club-best 11 passes defensed.
- Moving to the nickel position in 2023, Taylor has 38 tackles and eight passes defensed playing in the nickel, tied for

second on the team with Marshon Lattimore.

NOSE FOR THE BALL

Taylor's pass defense total was ranked fourth among NFL rookies.

2022 NFL ROOKIE PASS DEFENSED LEADERS (Press Box Stats)

Rk	a. Rookie, Team	PD	
1.	Sauce Gardner, NYJ	20	
2.	Tariq Woolen, Sea.	16	
3.	Martin Emerson Jr., Cle.	15	
4.	Alontae Taylor, NO		11

He was the first rookie since Lattimore to lead the Saints in pass breakups (11), and only the fourth rookie in team history to do so (Saints did not track passes defensed before 1980).

NEW ORLEANS SAINTS ROOKIES TO LEAD DEFENSE IN PASSES DEFENSED

Player, Season	PD
Marshon Lattimore, 2017	18
Robert Massey, 1989	18
Dave Waymer, 1980	18
Alontae Taylor, 2022	11

S MARCUS MAYE

.• Originally a second round draft pick of the New York Jets in 2017 out of the University of Florida, Maye is a seven-year NFL veteran who has recorded career totals of 397 tackles (285 solo), 4.5 sacks, eight interceptions, 28 passes defensed, five forced fumbles and one fumble recovery in 74 career games, all starts. Despite missing five contests in 2022, Maye recorded 60 tackles and one forced fumble. Maye teams with Mathieu for a formidable safety tandem. In 2023, in seven games, he has 37 tackles (27 solo), one sack, ranks third on the team with two interceptions and has added two passes defensed.

• 2011

HOW THE SAINTS WERE BUILT

DRAFT DE Cameron Jordan (1a) 2015 DRAFT Andrus Peat (1a) • 2017 DRAFT T Ryan Ramczyk (1b) RB Alvin Kamara (3a) **FREE AGENTS** LS Zach Wood (FA) **WAIVERS** QB Taysom Hill (GB) • 2018 **FREE AGENTS** Demario Davis (UFA-NYJ) DB J.T. Gray (Rookie FA) 2019 **DRAFT** C/G Erik McCoy (2) FREE AGENTS DE Carl Granderson (Rookie FA) • 2020 C/G Cesar Ruiz (1) LB Zack Baun (3a) **FREE AGENTS** OL James Hurst (FA) TE Juwan Johnson (Rookie FA) DL Malcolm Roach (Rookie FA) QB Jameis Winston (UFA-TB) • 2021 DRAFT LB Pete Werner (2) CB Paulson Adebo (3) T Landon Young (6) **FREE AGENTS** DE Tanoh Kpassagnon (UFA-KC) • 2022 DRAFT WR Chris Olave (1a) T Trevor Penning (1b) CB Alontae Taylor (2) LB D'Marco Jackson (5) **FREE AGENTS** WR Keith Kirkwood (FA) S Tyrann Mathieu (FA) S Marcus Maye (UFA-NYJ) WR Rashid Shaheed (Rookie FA) LB Nephi Sewell (Rookie FA) LB Ty Summers (FA) CB Isaac Yiadom (FA) • 2023 DRAFT DT Bryan Bresee (1) DE Isaiah Foskey (2) RB Kendre Miller (3) OL Nick Saldiveri (4a) QB Jake Haener (4b) DB Jordan Howden (5) WR A.T. Perry (6) **FREE AGENTS** S Ugo Amadi (FA) WR Lynn Bowden (FA) QB Derek Carr (FA) DB Cameron Dantzler (FA) G/C Max Garcia (FA) TE Jimmy Graham (FA) K Blake Grupe (Rookie FA) P Lou Hedley (Rookie FA) DB Lonnie Johnson Jr. (UFA-Ten.) TE Foster Moreau (FA) DE Kyle Phillips (FA) DT Khalen Saunders (UFA-KC) DT Nathan Shepherd (UFA-NYJ)

RB Jamaal Williams (UFA-GB)

PLAYER BIOS NOT IN MEDIA GUIDE

73 MAX GARCIA G/C

HEIGHT: 6-4 WEIGHT: 309

COLLEGE: FLORIDA

JOINED SAINTS: FA-23

NFL EXPERIENCE: 9

BORN: 10/9/91

NFL CAREER – Garcia has played in 105 regular-season games with 59 starts and in 4 postseason games with one start and was a member of the Broncos team that won Super Bowl 50 in his rookie season after he was selected by Denver in the fourth round of the NFL Draft out of Florida. This versatile lineman has started 46 games at right guard, nine at left guard and four at center in the regular season with his lone playoff start coming at right guard, allowing him to compete at all three interior positions after signing with New Orleans at the start of training camp. In 2022, he appeared in 12 games with seven starts at right guard for Arizona.

CAREER TRANSACTIONS – Signed by the New Orleans Saints to a one-year contract, 7/25/23; Signed off the Giants' practice squad by the Arizona Cardinals, 9/10/22; Signed to the Giants practice squad, 9/2/22; Released by the Giants, 8/31/22; Signed by the Giants to a one-year contract (UFA-Arz.), 3/28/22; Re-signed by Arizona to a one-year contract, 3/25/21; Re-signed by Arizona to a one-year contract, 3/24/20; Activated by Arizona off PUPL, 11/6/19; Placed by Arizona on PUPL, 8/31/19; Signed by the Cardinals to a one-year contract (UFA-Den.), 3/14/19; Placed by Denver on Injured Reserve, 11/20/18; Signed by the Broncos to a four-year contract, 5/13/15; Selected by the Broncos in the fourth round (133rd overall) of the 2015 NFL Draft.

2022 - Spent the season with the Cardinals after being signed off the Giants' practice squad in week one. Appeared in 12 games with five starts at right guard and two at left guard, allowing only one sack...Received first start of season in Thursday Night victory vs. New Orleans, Oct. 22, when Cardinals rushed for 127 yards and two touchdowns. **2021** – Appeared in 15 games for Arizona with 11 starts, including seven at right guard and four at center. Opened NFC Wild Card Playoff loss at Los Angeles Rams at right guard, 1/17/22. **2020** – Appeared in 14 games for the Cardinals, seeing the majority of his snaps on special teams. 2019 - Appeared in seven games for Arizona after starting the season on PUP from a knee injury the prior season, seeing the majority of his snaps on special teams. 2018 -Saw action in nine games for the Denver Broncos, starting his last four appearances, allowing only one sack... Suffered a season-ending knee injury vs. Houston, Nov. 4.

2017 – Played and started all 16 games for Broncos at right guard. 2016 – Played and started all 16 games at left guard for Denver. 2015 – Played in 16 games for Denver in his rookie campaign, making five starts, including the last three regular season contests at left guard. Played in all three postseason contests.

45

COLLEGE – Began his collegiate career at Maryland before transferring to University of Florida...Played in 39 games with 37 starts at the two schools...Started at left-tackle, guard and center...In 2014, voted second-team All-SEC after starting all 13 games at center following offseason transition from tackle to left guard...Twice named SEC Lineman of the week...In his first season with Florida in 2013, started all 12 games and saw action at both left tackle and guard...Redshirted in 2012...Started 12 games at left tackle for Maryland in 2011...Majored in Family, Youth and Community Sciences.

PERSONAL – Attended Norcross (Ga.) HS, where he was named honorable mention Class 5A All-Georgia as a senior...Also competed in the shot put and discus events and traveled to Australia in the summer of 2009 to compete in a World Track meet.

80 JIMMY GRAHAM TE

HEIGHT: 6-7 WEIGHT: 265

COLLEGE: MIAMI (Fla.)
JOINED SAINTS: FA-23

NFL EXPERIENCE: 13

BORN: 11/24/86

NFL CAREER - New Orleans' third round draft choice in 2010 after playing four years of basketball and just one year of football at the University of Miami (Fla.). Graham broke out in his second year with the Saints totaling 99 catches for 1,310 yards with 11 touchdowns and went on to lead the team in receiving for four consecutive seasons. Graham's production has been among the top 10 in NFL history at the tight end position in all three major categories: receptions, yards, and receiving touchdowns. Graham posts career totals of 713 receptions, 8,506 yards, and 85 touchdowns. His 85 receiving touchdowns rank 4th all time among NFL tight ends, while his 51 touchdowns as a Saint rank 2nd in franchise history. He and Kansas City's Travis Kelce are the only two tight ends in NFL history to have multiple seasons of 1200- plus receiving yards and 10- plus receiving touchdowns. Graham returns to New Orleans, the location of his most personal and team success

CONTINUED ON NEXT PAGE

PLAYER BIOS NOT IN MEDIA GUIDE

CONTINUED FROM PREVIOUS PAGE-JIMMY GRAHAM

HONORS – 2020: Team nominee for Walter Payton NFL Man of the Year; 2017: Pro Bowl; 2016: Pro Bowl; 2014: Pro Bowl; 2013: Pro Bowl; First-team *AP* All-Pro; All-Pro (CBSSports.com, ESPN.com, *Sports Illustrated* and *The Sporting News*); PFWA All-NFL and All-NFC; NFC Offensive Player of the Week (Week 3); NFC Offensive Player of the Month (September). 2012: NFC Offensive Player of the Week (Week 10); 2011: Pro Bowl starter; Second-team *Associated Press* All-Pro; *Pro Football Weekly*/PFWA All-NFC; Ed Block Courage Award (Saints recipient).

CAREER TRANSACTIONS – Signed to a one-year contract by the Saints , 7/25/23; Signed to a two-year contract with the Bears. 3/18/20; Released by the Packers, 3/12/2020; Signed to a three-year contract with the Packers (UFA-Sea.), 3/16/18; Placed by Seahawks on Injured Reserve, 11/30/15; Traded to the Seahawks in exchange for C Max Unger and a first round draft pick, 3/10 2015; Resigned to a four- year contract by the Saints, 7/15/14; Designated franchise player by New Orleans, 3/3/14; Agreed to terms on a four-year contract with New Orleans, 7/28/10; Selected by the Saints in the third round (95th overall) of the 2010 NFL Draft.

2021 - Appeared in 15 games with six starts totaling 14 receptions for 167 yards (11.9 avg.) and three touchdowns in second season in Chicago...Caught a season-long 28yard pass at Pittsburgh, Nov. 8... Recorded a season-high 34 yards on two receptions and a touchdown against Detroit, Nov. 25...Posted two receptions for 30 yards and a touchdown in a win at Seattle, Dec. 26. 2020 - Appeared in all 16 games with 15 starts in his first season with Chicago; led the Bears with eight receiving touchdowns and was third on the team with 50 receptions for 456 yards...Walter Payton Man of the Year team nominee...Hauled in a season-high six catches for 60 yards and two touchdowns at Atlanta, Sept. 27...Posted six catches for 55 yards and a touchdown at Tennessee, Nov. 8...Recorded a seasonhigh 69 yards on four receptions, including a season-long 30 yard reception to go along with two touchdowns at Jacksonville, Dec. 27. The two TD receptions marked his 17th career multi-touchdown game. Reeled in two passes for 25 yards, including a 19-yard touchdown reception in the NFC Wild Card playoff at New Orleans, 1/10/21. 2019 - Appeared in all 16 games with ten starts in final season with Green Bay, racking up 38 receptions for 447 yards and three TDs...Posted a season-high six catches for 61 yards and a TD vs Philadelphia, Sept. 26...Recorded four catches for 65 yards and a TD against Detroit, Oct. 14...Played in both playoff games: Caught three passes for 49 yards in a divisional round victory against Seattle, 1/12/20...Had four receptions for 59 yards, including a long of 42 yards, in

NFC Championship at San Francisco, 1/19/20. 2018 - Appeared in all 16 games with 12 starts in his first season with Packers. Second on team with 55 receptions for 636 yards and two touchdowns...Recorded ninth-most receiving yards and catches among NFL tight ends. Led team in receiving with 95 yards on six catches against Minnesota, Sept. 16...Posted season-high 104 yards on five receptions vs. San Francisco, Oct. 15, his first 100 yard receiving game since 2016; Season-high 54 yard grab at the end of the first quarter...Hauled in season high eight receptions for 50 yards against Arizona, Dec. 2. 2017 - Played in all 16 games with 10 starts posting 57 receptions for 527 yards and 10 touchdowns in final season in Seattle...Led all NFL tight ends in TD receptions and earned fifth Pro Bowl selection...All 10 of his receiving touchdowns came inside the red zone, most in league... Recorded a seasonhigh 72 yards on seven catches at Tennessee, Sept. 24... Hauled in two touchdowns on six receptions at Arizona, Nov. 9...Tied season-high with seven catches for 58 yards and one touchdown against Atlanta, Nov. 20. 2016 - Appeared in all 16 games with 15 starts, setting Seattle tight end records with 65 receptions for 923 yards...ranked No. 1 among NFL tight ends in yards per catch with a careerhigh 14.2 average and No. 3 in receiving yards...Tied for second among NFL tight ends with three games of 100plus receiving yards...Was selected to his fourth career Pro Bowl...Started both playoff games totaling six receptions for 59 yards and a touchdown...Recorded six catches for 100 yards and a TD against San Francisco, Sept. 25... Eclipsed the 100-yard mark for the second straight game reeling in game highs with six catches and 113 yards at New York Jets, Oct. 2...Led the Seahawks with six receptions for 89 yards against Atlanta, Oct. 16...Posted a season-high eight catches for 103 yards and two touchdowns vs. Buffalo, Nov. 7, becoming the first TE in team history with eight-plus catches, 100-plus yards, and two TD catches in a game...Hauled in six passes for 63 yards and touchdown against Carolina, Dec. 4. 2015 - Started all 11 games he appeared in; his first season with the Seahawks was cut short (knee)...Caught 48 passes for 605 yards and two TDs...Recorded six receptions for 51 yards and one TD in Seahawks debut at St. Louis, Sept. 13...Led team with seven receptions for 83 yards and a touchdown against Chicago, Sept. 27...Posted season-high eight catches and tied franchise single-game record for a TE with 140 yards receiving vs. Carolina, Oct. 18... Team highs with seven receptions for 75 yards at Dallas, Nov. 1...Tied for second on team with four catches for 75 yards including a 36-yard reception against Pittsburgh, Nov. 29.

CONTINUED ON NEXT PAGE

PLAYER BIOS NOT IN MEDIA GUIDE

CONTINUED FROM PREVIOUS PAGE-JIMMY GRAHAM

2014 - Appeared in 16 games with 13 starts. Led team in receiving for fourth consecutive season and finished second in NFL in receiving among TEs with 85 catches for 889 yards and 10 TDs. Led team with eight receptions for 82 yards at Atlanta, Sept. 7...Tied career-high with 10 receptions for 118 yards and two TDs at Cleveland, Sept.14, his 10th multiple touchdown game and 13th career game with 100+ yards...Team-high eight receptions for game-high 86 yards and a TD at Dallas, Sept. 28...Second on team with five receptions for 59 yards and a 22-yard TD vs. Green Bay, Oct. 26...Had game-high seven receptions for 83 yards with a TD at Carolina, Oct. 30...Led team and tied career-high with 10 receptions for 76 yards and two TDs vs. San Francisco, Nov. 9...Hauled in six receptions for 47 yards and two TDs vs. Baltimore, Nov. 24...Tied for team lead with five receptions for game-high 87 yards at Chicago, Dec. 15... Tied for team lead with six receptions for 53 yards and a TD vs. Atlanta, Dec. 21. 51st career TD, gaining sole possession of second place on team's all-time list. First Saint to have three seasons with double-digit TD grabs...Started and led team with game-high six receptions for 54 yards at Tampa Bay, Dec. 28. 2013 - Enjoyed one of the most prolific campaigns for a TE, leading team in receiving for third consecutive season with 86 receptions for 1,215 yards (14.1 avg.) with team-record 16 TDs, second-highest receiving TD total for a tight end all-time, which led the NFL in scoring grabs, second in scoring among non--kickers...Led TDs in virtually every receiving category, while overall, ranked 13th in NFL in receptions, 15th in receiving yardage and tied for 11th in third down receptions (25). Tied club record for 100-yard receiving games (6), tied for most in NFL records for a TE...Started and caught four receptions for 45 yards and a TD vs. Atlanta, Sept. 8... Started and finished with ten receptions for career-high 179 yards with a TD at Tampa Bay, Sept. 15...Started and caught nine passes for game-high 134 yards and two TDs vs. Arizona, Sept. 22, earning NFC Offensive Player of the Week...Capped month hauling in four passes for 100 yards and two TDs as he became the first Saints TE to be named NFC Offensive Player of the Month, as his 413 receiving yards over the final three games of month is tied with Shannon Sharpe (1996) and Dave Kocourek (1961) for highest total by a TE in a three-game span...At Chicago, Oct. 6, hauled in ten receptions for 135 yards (13.5 avg.), as he tied NFL-record streak of four consecutive games with over 100-yards receiving by a TE. 548 receiving yards during streak were the most by a TE over any four-game span in a single season...Caught three passes for 37 yards and two TDs vs. Buffalo, Oct. 27...Started and posted nine receptions for 116 yards with two TDs to lead team in catches, vardage and TDs at N.Y. Jets, Nov. 3... Caught five passes

for 59 yards vs. Dallas, Nov. 10...Started and caught teamleading six passes for 41 yards vs. San Francisco, Nov. 17...Started and led team in receiving, catching five passes for 100 yards, including a 44-yard TD at Atlanta, Nov. 21. With sixth 100-yard receiving game of season, tied franchise record and NFL single-season mark for a tight end (Tony Gonzalez - 2000, 04)...Led team in receiving with 42 yards, while hauling in a TD to set then-team-mark with 12 scores at Seattle, Dec. 2...Had six receptions for 58 yards with two TDs, surpassing the 1,000 yards receiving mark for second time in three seasons vs. Carolina, Dec. 8... Started and tied for team receiving lead with five grabs for 73 yards, including a five-yard TD at Carolina, Dec. 22... Started and caught five passes for 71 yards and a TD vs. Tampa Bay, Dec. 29...In two postseason contests with one start, recorded four receptions for 52 yards (13.0 avg.). 2012 - Played in 15 games with nine starts and led team in receiving with 85 receptions for 982 yards with nine TDs. Third on team in receiving yardage and second in TD receptions. Tied for 13th in the NFL in receiving, third at his position. Among tight ends, yardage total ranked second and touchdown total tied for second. With at least one touchdown in the first three games, carrying over from the last three contests of 2011, Graham's six-game streak of touchdown receptions set a team record, while he tied for the longest streak in touchdowns. The six-game touchdown reception streak tied for second-longest among TEs since the 1970 AFL-NFL merger. 2012 - Vs. Washington, Sept. 9, started and tied for team-lead with six receptions for 85 yards (14.2 avg.) with a TD...Started at Carolina, Sept. 16 and caught seven passes for 71 yards with a TD...Started and hauled in four receptions for 16 yards with a TD vs. Kansas City, Sept. 23...Made seven receptions for 76 yards at Green Bay, Sept. 30...Inactive (ankle) at Tampa Bay, Oct. 21...At Denver, Oct. 28, made five receptions for 63 yards with a TD...Vs. Philadelphia, Nov. 5, led team with eight receptions for 72 yards and a TD...Most explosive game of career to date vs. Atlanta, Nov. 11, when he caught seven passes for 146 yards (20.9 avg.) and tied career-best with two TDs. Yardage total highest by Saints TE in a game. Named NFC Offensive Player of the Week for first time...Started and led team in receptions with six catches for 29 yards and a TD at Oakland, Nov. 18... Caught four passes for 59 yards (14.8 avg.) at Atlanta, Nov. 29...Finished with five receptions for 56 yards at N.Y. Giants, Dec. 9...Started and recorded five receptions for 69 yards (13.8 avg.) vs. Tampa Bay, Dec. 16...Hauled in seven passes for 88 yards at Dallas, Dec. 23, but his biggest play was when he recovered a fumble by Marques Colston in overtime that set up the game-winning field goal...In finale vs. Carolina, Dec. 30, led team in receiving with nine catches for 115 yards and a TD.

PLAYER BIOS NOT IN MEDIA GUIDE

CONTINUED FROM PREVIOUS PAGE-JIMMY GRAHAM

2011 - Enjoyed the most prolific season by a TE in franchise history to date in all categories. Played in all 16 games with 11 starts, leading team in catches, yardage and scoring grabs with a then-club record 99 receptions for 1,310 yards (13.2 avg.) with 11 touchdowns as he was selected a Pro Bowl starter, second-team AP All-Pro and the team winner of the Ed Block Courage Award. Receiving touchdown total was tied for first in club record books at the time. Yardage total ranked fourth. Yardage total was ranked second all-time in NFL history for tight ends, while receptions total tied for third and scoring grab total was then tied for eighth. Also set team record for a tight end with seven or more receptions in seven games and at least six in 10 contests and set a club mark for all Saints by having at least 50 yards receiving in 14 games (now tied with Michael Thomas-2019). Contributed to an offense that produced an NFL-record 7,474 net yards and club record 416 first downs...In postseason, finished with 12 receptions for 158 yards (16.6 avg.) with a team-best three TDs...In NFL opener at Green Bay, Sept. 8, had four receptions for 56 yards, including a fourth quarter five-yard TD grab... Finished with six receptions for 79 yards (13.2 avg.) in home opener vs. Chicago, Sept. 18...Had first career 100yard game, when he finished with four grabs for a teambest 100 yards (25.0 avg.) with a TD vs. Houston, Sept. 25. Fourth quarter 27-yard scoring grab ignited a 23-point fourth quarter...Set career-highs in catches (has equaled four additional times), yardage (since broken) and receiving long at Jacksonville, Oct. 2, when he grabbed ten balls for 132 yards (13.2 avg.), including a 59-yard grab, with one TD...Became first Saints TE to have three straight 100yard games when he led New Orleans in receiving and yardage with eight grabs for 129 yards at Carolina, Oct. 9... Became the first Saint and only the second TE since the 1970 AFL-NFL merger to have four straight games of 100 yards receiving when he had seven grabs for a game-high 124 yards at Tampa Bay, Oct. 16. This capped a four-game period where Graham had 29 receptions for 485 yards with two TDs...Caught two TDs as part of six receptions for 54 yards vs. Indianapolis, Oct. 23, his second career multiple-TD game...Finished with seven receptions for 82 yards, including a second quarter 21-yard scoring grab at Atlanta, Nov. 13...Had second two-TD performance of the season and third of his career to date as he tied for the team lead with eight catches for 84 yards vs. N.Y. Giants, Nov. 28... Caught eight passes for 89 yards on Sunday night vs. Detroit, Dec. 4, to become the first Saints tight end to surpass 1,000 yards receiving...Shook off an early fumble to record seven receptions for 70 yards with a second quarter oneyard TD at Minnesota, Dec. 18...Had four receptions for 42 yards, including a second guarter nine-yard TD near the

end of the first half to give New Orleans a 21-10 halftime lead vs. Atlanta, Dec. 26. It was the tenth TD grab of the season for Graham, giving him the club record for a tight end...Vs. Carolina, 1/1/12, Graham had eight receptions for 97 yards and a TD. For a brief moment, Graham held the NFL record for receiving yards in a season by a TE (1,310) before New England's Rob Gronkowski caught a 23-yard pass in the final two minutes at Buffalo to up his season total to 1,327...In NFL postseason debut in the NFC Wild Card Playoff vs. Detroit, third quarter three-yard TD grab opened up a 24-14 lead. Tied for team lead in receiving with seven catches for 55 yards. Reception total was the highest by a Saints TE in a postseason contest...In the NFC Divisional playoff at San Francisco, Graham finished with five receptions for 103 yards with two TDs, the latter two being franchise playoff records for a TE. Graham's 66yard fourth quarter scoring reception, the longest for a Saints TE in a postseason contest, had given New Orleans a lead with under two minutes left...In the Pro Bowl, finished with five receptions for 74 yards, including a second quarter two-yard TD pass from Drew Brees. 2010 - Appeared in 15 games with five starts and had 31 receptions for 356 yards with five TDs...Added a three-yard rush and a special teams tackle...Reception and yardage total third all-time among Saints rookie tight ends and receiving TD total second...Caught four of his TDs in a three-week span from weeks 15-17...Recorded one special teams stop and made an athletic play to save a ball on a punt from going out of bounds that was recovered by LS Jason Kyle to set up a TD vs. Atlanta, Sept. 26...Converted a third down with a three-yard rush vs. Carolina, Oct. 3...Made first career start in two-TE set at Arizona, Oct. 10...Made first career catch, an 11-yard grab at Tampa Bay, Oct. 17...Caught four passes for 38 yards and recovered a fumble on a Saints punt return and advanced ball 20 yards vs. Cleveland, Oct. 24...Started and had three receptions for 49 yards, including his first career TD, a 19-yard grab, at Carolina, Nov. 7 field goal...Filled in for an injured Jeremy Shockey and had five receptions for 72 yards vs. Seattle, Nov. 21...Caught three passes for 72 yards, including a career-long 52-yard grab to set up a field goal before halftime at Cincinnati, Dec. 5...Had five receptions for 29 yards, including 18-yard and one-yard TD grabs in first multiple-score game at Baltimore, Dec. 19...Started in three-TE set and had game-winning six-yard TD with 3:24 left on Monday night at Atlanta, Dec. 27...Started and had two receptions for 15 yards, including a four-yard TD in regular season finale vs. Tampa Bay, 1/2/11, before departing with a season-ending ankle injury.

PLAYER BIOS NOT IN MEDIA GUIDE

CONTINUED FROM PREVIOUS PAGE-JIMMY GRAHAM

COLLEGE — Appeared in 13 games with one start in a multiple-TD set in only season of college football and made 17 receptions for 213 yards (12.5 avg.) with five TDs... Appeared in 120 games with 39 starts for basketball team as a four-year letterwinner and averaged 4.2 points per game and 4.2 rebounds per game, while his 104 blocked shots ranked eighth in school history when he finished his career...Two-time Academic All-ACC...Earned business degree with a double major in marketing and management.

PERSONAL – Attended Charis Preparatory (Goldsboro, N.C.) Academy, where he played basketball, football, baseball and tennis...On the hardwood, earned All-American honorable mention from Street & Smith Magazine, in addition to garnering All-State and conference and team Most 1.5 sacks and a pass defense. Became one of two undraft-Valuable Player honors...As a senior, averaged 20.7 points, 13.8 rebounds and 4.6 blocks per game...During his junior season, grabbed 15.1 rebounds and scored an average of 18.2 points per game...Earned his pilot's license in 2012; has earned several ratings and flies aero- COLLEGE - In his four years at Tennessee, Phillips apbatics, seaplanes and helicopters...The only two NFL games Graham had ever attended prior to being drafted by the Saints was a 2008 New Orleans-Oakland contest at the Superdome and Super Bowl XLIV...A former foster child, has provided both financial and in-person support to Boys Town Louisiana...Supported Second Harvest Food Bank of Greater New Orleans and the Toys for Tots program.

91 KYLE PHILLIPS DE

HEIGHT: 6-4 WEIGHT: 277

COLLEGE: TENNESSEE

JOINED SAINTS: FA-23

NFL EXPERIENCE: 4

BORN: 10/20/95

NFL CAREER – Phillips was originally signed by the Jets as a rookie free agent in 2019, out of Tennessee. Nashville native played in 29 games with eight starts for Jets (2019-21) and has career totals of 68 tackles (44 solo), 2.5 sacks, 23 stops for loss and a pass defense. In 2019, snared a roster spot and played in 15 games with four starts. He recorded 42 tackles, including a team-leading 18 for loss (coaches stats) to go with 1.5 sacks. In 2021, Returned to action from a season-ending ankle injury in 2020 and finished with 15 tackles, one sack and two stops for loss in 2021.

CAREER TRANSACTIONS – Signed by Saints, 7/31/23; Activated by the Jets off Reserve/Non-Football Injury (COVID-19), 1/6/22; Placed by the Jets on Reserve/Non-Football Injury (COVID-19), 1/2/22; Activated off PUP, 11/17/21; Placed by the Jets on PUP, 8/31/21; Placed by the Jets on Injured Reserve (ankle), 10/28/20; Signed by New York Jets as undrafted free agent, 5/10/19.

2021 – Appeared in seven games for Jets with one start, recording 15 tackles with a stop for loss and a sack... Dropped Taysom Hill for a nine-yard loss vs. New Orleans, Dec. 12, to go with three tackles (two solo). 2020 - Appeared in seven games for Jets, recording 11 tackles with three stops for loss. Week Seven ankle injury sidelined Phillips for rest of season. **2019** – Appeared in 15 games for the Jets with four starts, recording 42 tackles (31 solo), ed rookies to start at least four games for Jets. Had teamleading 18 tackles for loss.

peared in 41 games with 21 starts on the defensive line and recorded 114 total tackles, including 16 for loss, 8.0 sacks, nine passes defensed, one interception returned for a touchdown and one forced and recovered fumble during that time...As senior (2018), posted career-best 56 tackles and finished second on team in sacks (five) and tackles for loss (eight) after appearing in all 12 games and added four passes defensed, a forced fumble, a recovered fumble and a blocked kick...Three-time Academic All-SEC selection was named a semifinalist for the second annual Jason Witten Collegiate Man of the Year Award following his senior year, presented to a Division I football player that demonstrates leadership, sportsmanship and integrity on and off the field. Additionally, Phillips took part in a 13-day study abroad trip to Vietnam after he was inducted into the 2016-17 VOLeaders Academy Class...Graduated with a degree in Communication Studies.

PERSONAL - Attended Hillsboro (Nashville, Tenn.) HS, where as a senior he recorded 58 tackles (22.5 for loss) with 13 sacks and was named All-Midstate as well as one of The Tennessean...Four-star recruit and played in the 2015 All-American Bowl...Mother, Theresa, served as athletic director of Tennessee State from 2002-19, previously serving as their women's basketball coach from 1989-2000 after a playing career at Vanderbilt...In his time with Jets, Was selected by the Jets equipment staff as the 2019 Bill Hampton Award winner, which is given annually to a Jets rookie who displays the most friendly, courteous, and neat behavior in the locker room.

NEW ORLEANS SAINTS ALPHABETICAL ROSTER (as of 11/28/23)								
No. Name	Pos.	Ht.	Wt.	Born	Ехр.	College	H.S. Hometown	
29 Adebo, Paulson	СВ	6-1	192	7/3/99	3	Stanford	Mansfield, Texas	
0 Amadi, Ugo	S	5-9	201	5/16/97	5	Oregon	Nashville, Tenn.	
53 Baun, Zack 5 Bowden Jr., Lynn	LB WR	6-3 6-1	225 204	12/30/96 10/14/97	4 3	Wisconsin Kentucky	Brown Deer, Wis. Warren, Ohio	
90 Bresee, Bryan	DT	6-5	305	10/6/01	R	Clemson	Damascus, Md.	
4 Carr, Derek	QB	6-3	215	3/28/91	10	Fresno State	Bakersfield, Calif.	
11 Dantzler Sr., Cameron 56 Davis, Demario	DB LB	6-2 6-2	188 248	9/3/98 1/11/89	4 12	Mississippi State Arkansas State	Hammond, La. Brandon, Miss.	
55 Foskey, Isaiah	DE	6-5	265	10/30/00	R	Notre Dame	Concord, Calif.	
73 Garcia, Max	G	6-4	309	11/9/91	9	Florida	Norcross, Ga.	
80 Graham, Jimmy 96 Granderson, Carl	TE DE	6-7 6-5	265 261	10/24/86 12/18/96	13 5	Miami (Fla.) Wyoming	Goldsboro, N.C. Sacramento, Calif.	
48 Gray, J.T.	DB	6-0	202	1/18/96	6	Mississippi State	Clarksdale, Miss.	
19 Grupe, Blake	K	5-7	156	11/5/98	R	Notre Dame	Sedalia, Mo.	
3 Haener, Jake 39 Hedley, Lou	QB P	6-1 6-4	200 220	3/10/99 6/27/93	R R	Fresno State Miami (Fla.)	Danville, Calif. Mandurah, Au.	
7 Hill, Taysom	QB	6-2	221	8/23/90	7	Brigham Young	Pocatello, Idaho	
31 Howden, Jordan	DB	6-0	209	5/14/00	R	Minnesota	San Diego, Calif.	
74 Hurst, James	OL	6-5	310	12/17/91	10	North Carolina	Plainfield, Ind.	
52 Jackson, D'Marco 83 Johnson, Juwan	LB TE	6-1 6-4	233 231	7/20/98 9/13/96	2 4	Appalachian State Oregon	Spartanburg, S.C. Glassboro, N.J.	
28 Johnson Jr., Lonnie	СВ	6-2	213	11/4/95	5	Kentucky	Gary, Ind.	
94 Jordan, Cameron	DE	6-4	287	7/10/89	13	California	Chandler, Ariz.	
41 Kamara, Alvin 18 Kirkwood, Keith	RB WR	5-10 6-3	215 210	7/25/95 12/26/94	7 4	Tennessee Temple	Atlanta, Ga. Neptune Township, N.J.	
92 Kpassagnon, Tanoh	DE	6-7	289	6/14/94	7	Villanova	Ambler, Pa.	
32 Mathieu, Tyrann	S	5-9	190	5/13/92	11	LSU	New Orleans, La.	
6 Maye, Marcus 78 McCoy, Erik	S C/G	6-0 6-4	207 303	3/9/93 8/27/97	7 5	Florida Texas A&M	Melbourne, Fla.	
25 Miller, Kendre	RB	6-0	220	6/11/02	R	TCU	Lufkin, Texas Mount Enterprise, Texas	
87 Moreau, Foster	TE	6-4	250	5/6/97	5	LSU	New Orleans, La.	
12 Olave, Chris	WR	6-0	187	6/27/00	2	Ohio State	San Marcos, Calif.	
75 Peat, Andrus 70 Penning, Trevor	G/T T	6-7 6-7	316 325	11/4/93 5/15/99	9 2	Stanford Northern Iowa	Tempe, Ariz Mason City, Iowa	
17 Perry, A.T.	WR	6-5	205	10/26/99	R	Wake Forest	Lake Worth, Fla.	
91 Phillips, Kyle	DE	6-4	277	5/5/97	4	Tennessee	Nashville, Tenn.	
71 Ramczyk, Ryan 97 Roach, Malcolm	T DL	6-6 6-3	314 290	4/22/94 6/9/98	7 4	Wisconsin Texas	Stevens Point, Wis. Baton Rouge, La.	
51 Ruiz, Cesar	C/G	6-4	316	6/14/99	4	Michigan	Camden, N.J.	
64 Saldiveri, Nick	OL	6-6	316	8/14/00	R	Old Dominion	Monroe. N.C.	
99 Saunders, Khalen 45 Sewell, Nephi	DT LB	6-0 6-0	324 228	8/9/96 12/19/98	5 1	Western Illinois Utah	St. Louis, Mo. St. George, Utah	
22 Shaheed, Rashid	WR/RS		180	8/31/98	2	Weber State	San Diego, Calif.	
93 Shepherd, Nathan	DT	6-4	315	10/9/93	6	Fort Hays State	Ajax, Ontario, Canada	
42 Summers, Ty 1 Taylor, Alontae	LB CB	6-1 6-1	241 199	12/31/95 12/3/98	5 2	TCU Tennessee	San Antonio, Texas Manchester, Tenn.	
20 Werner, Pete	LB	6-3	242	6/5/98	3	Ohio State	Indianapolis, Ind.	
21 Williams, Jamaal	RB	6-0	224	4/3/95	7	Brigham Young	Fontana, Calif.	
2 Winston, Jameis 49 Wood, Zach	QB LS	6-4 6-3	231 255	1/6/94 1/10/93	9 7	Florida State Southern Methodist	Hueytown, Ala. Rowlett, Texas	
27 Yiadom, Isaac	CB	6-1	188	2/20/96	6	Boston College	Worcester, Mass.	
67 Young, Landon	Т	6-7	321	8/21/97	3	Kentucky	Lexington, Ky.	
Players on Active Roster: (52)								
Practice Squad: (16)								
24 Abram, Johnathan	S	6-0	205	10/25/96	5	Mississippi State	Columbia, Miss.	
10 Callaway, Marquez	WR	6-2	204	3/27/98	4	Tennessee	Warner Robins, Ga.	
77 Erving, Cameron 68 Evans II, Mark	T OL	6-5 6-4	315 295	8/23/92 10/11/99	9 R	Florida State Arkansas Pine Bluff	Norman Park, Ga. Houston, Texas	
95 Heflin, Jack	DT	6-3	304	3/8/98	2	lowa	Prophetstown, III.	
30 Hicks, Faion	DB	5-10	192	9/2/98	1	Wisconsin	Pembroke Pines, Fla.	
89 Hudson, Tommy 86 Jacobson, Michael	TE TE	6-5 6-7	255 244	2/22/97 4/4/97	2 1	Arizona State Iowa State	San Jose, Calif. Waukee, Iowa	
85 Kirklin, Jontre	WR	6-0	184	10/9/98	1	LSU	Lutcher, La.	
62 Kraemer, Tommy	G	6-6	316	4/16/98	3	Notre Dame	Cincinnati, Ohio	
57 Lalos, Niko 33 Mims, Jordan	DE RB	6-5 6-0	269 205	6/25/97 6/16/99	2 R	Dartmouth Fresno State	Akron, Ohio Atherton, Calif.	
58 Orji, Anfernee	LB	6-2	230	10/6/00	R	Vanderbilt	Rockwall, Texas	
46 Prentice, Adam	FB	6-0	245	1/16/97	3	South Carolina	Clovis, Calif.	
26 Sorensen, Daniel	S	6-2	208	3/5/90	10	Brigham Young	Colton, Calif.	
Reserve/Injured: (6)	DE	5.0	007	4/40/00	^	Asiana Cont	NAL-SEE Trans	
26 Benjamin, Eno 50 Dowell, Andrew	RB LB	5-9 6-1	207 225	4/13/99 11/16/96	3 4	Arizona State Michigan State	Wylie, Texas Lakewood, Ohio	
23 Lattimore, Marshon	CB	6-0	192	5/20/96	7	Ohio State	Cleveland, Ohio	
13 Thomas, Michael	WR	6-3	212	3/3/93	8	Ohio State	Woodland Hills, Calif.	
98 Turner, Payton 59 Turner, Trai	DE G	6-6 6-3	270 320	1/7/99 6/14/93	3 9	Houston LSU	Houston, Texas New Orleans, La.	
	J	0-0	J2U	U/ 14/33	9	200	INCHY Officialis, La.	
Practice Squad Injured: (2)	LB	6-2	234	10/3/0F	4	Wisconsin	Eden Prairie Minn	
43 Connelly, Ryan 88 Davis, Shaq	WR WR	6-2 6-5	234	10/3/95 2/8/00	4 R	South Carolina State	Eden Prairie, Minn. Summerville, S.C.	
, -,							-,	

HEAD COACH: DENNIS ALLEN. Assistants: Clancy Barone (Tight Ends), Bob Bicknell (Senior Offensive Assistant), Kodi Burns (Wide Receivers), Kevin Carberry (Assistant Offensive Line), Pete Carmichael (Offensive Coordinator), Ronald Curry (Passing Game Coordinator/Quarterbacks), Jahri Evans (Offensive Assistant), Phil Galiano (Assistant Special Teams), Matt Giordano (Defensive Assistant), Peter Giunta (Senior Defensive Assistant), Todd Grantham (Defensive Line), Adam Gristick (Defensive Assistant), Michael Hodges (Linebackers), Doug Marrone (Offensive Line), Mike Martinez (Assistant to the Head Coach), Kevin Petry (Offensive Assistant), Darren Rizzi (Assistant Head Coach)/Special Teams Coordinator), Marcus Robertson (Secondary), Joel Thomas (Running Backs), Jordan Traylor (Offensive Assistant), D.J. Williams (Offensive Assistant), Joe Woods (Defensive Coordinator), Brian Young (Pass Rush Specialist).

NEW ORLEANS SAINTS NU				•		<u> </u>	U.C. Ucmeteur	How Assured	CP	00	DAIL	14
No. Name 0 Ugo Amadi	Pos.	Ht. 5-9	Wt. 201	Age 26	Exp. 5	College Oregon	H.S. Hometown Nashville, Tenn.	How Acquired FA-23	GP 11	GS	DNP 0	0 0
1 Alontae Taylor	CB	5-9 6-1	199	25 25	2	Tennessee	Manchester, Tenn.	D2-22	11	7	0	0
2 Jameis Winston	QB	6-4	231	29	9	Florida State	Hueytown, Ala.	UFA-20 (TB)	4	0	7	0
3 Jake Haener	QB	6-1	200	24	R	Fresno State	Danville, Calif.	D4b-23	0	0	0	4
4 Derek Carr	QB	6-3	215	32	10	Fresno State	Bakersfield, Calif.	FA-23	11	11	0	0
5 Lynn Bowden Jr.	WR S	6-1 6-0	204 207	26 30	3 7	Kentucky Florida	Warren, Ohio	FA-23	9 7	0 7	0 1	1
6 Marcus Maye 7 Taysom Hill	QB	6-2	221	33	7	Brigham Young	Melbourne, Fla. Pocatello, Idaho	UFA-22 (NYJ) WAI-17 (GB)	, 11	6	0	0
11 Cameron Dantzler Sr.	DB	6-2	188	25	4	Mississippi State	Hammond, La.	FA-23	2	0	1	0
12 Chris Olave	WR	6-0	187	23	2	Ohio State	San Marcos, Calif.	D1a-22	11	9	0	Ċ
17 A.T. Perry	WR	6-5	205	24	R	Wake Forest	Lake Worth, Fla.	D6-23	4	0	0	7
18 Keith Kirkwood	WR	6-3	210	28	4	Temple	Neptune Township, N.J.	FA-22	8	2	0	2
19 Blake Grupe	K	5-7	156	25	R	Notre Dame	Sedalia, Mo.	FA-23	11	0	0	(
20 Pete Werner 21 Jamaal Williams	LB RB	6-3 6-0	242 224	25 28	3 7	Ohio State Brigham Young	Indianapolis, Ind. Fontana, Calif.	D2-21 UFA-23 (DET)	11 7	11 2	0	(
22 Rashid Shaheed	WR/RS		180	25	2	Weber State	San Diego, Calif.	FA-22	11	7	0	(
25 Kendre Miller	RB	6-0	220	21	R	TCU	Mount Enterprise, Texas	D3-23	7	0	Ō	2
27 Isaac Yiadom	CB	6-1	188	27	6	Boston College	Worcester, Mass.	FA-22	11	2	0	(
28 Lonnie Johnson Jr.	CB	6-2	213	28	5	Kentucky	Gary, Ind.	UFA-23 (TEN)	9	0	0	2
29 Paulson Adebo	CB	6-1	192	24	3	Stanford	Mansfield, Texas	D3-21	9	9	0	2
31 Jordan Howden	DB	6-0	209	23	R	Minnesota	San Diego, Calif.	D5-23	10	3	0	,
32 Tyrann Mathieu 39 Lou Hedley	S P	5-9 6-4	190 220	31 30	11 R	LSU Miami (Fla.)	New Orleans, La. Mandurah, Au.	UFA-22 (KC) FA-23	11 11	11 0	0	(
41 Alvin Kamara	RB	5-10	215	28	7	Tennessee	Atlanta. Ga.	D3a-17	8	8	0	(
12 Ty Summers	LB	6-1	241	27	5	TCU	San Antonio, Texas	FA-22	9	0	0	
5 Nephi Sewell	LB	6-0	228	24	1	Utah	St. George, Utah	FA-22	11	0	0	
8 J.T. Gray	DB	6-0	202	27	6	Mississippi State	Clarksdale, Miss.	FA-18	8	0	0	
9 Zach Wood	LS C/C	6-3	255	30	7	Southern Methodist	Rowlett, Texas	FA-17	11	0	0	
1 Cesar Ruiz 2 D'Marco Jackson	C/G LB	6-4 6'1	316 233	24 25	4 2	Michigan Appalachian State	Camden, N.J.	D1-20 D5-22	10 11	10 0	0	
53 Zack Baun	LB	6-3	225	26	4	Wisconsin	Spartanburg, S.C. Brown Deer, Wis.	D3a-20	11	5	0	
55 Isaiah Foskey	DE	6-5	265	23	R	Notre Dame	Concord, Calif.	D2-23	8	0	0	
56 Demario Davis	LB	6-2	248	34	12	Arkansas State	Brandon, Miss.	UFA-18 (NYJ)	11	11	0	
4 Nick Saldiveri	OL	6-6	316	23	R	Old Dominion	Monroe. N.C.	D4a-23	4	0	1	(
7 Landon Young	T	6-7	321	26	3	Kentucky	Lexington, Ky.	D6-21	8	1	0	:
0 Trevor Penning	T	6-7	325	24	2	Northern Iowa	Mason City, Iowa	D1b-22	11	5	0	(
'1 Ryan Ramczyk '3 Max Garcia	T G	6-6 6-4	314 309	29 32	7 9	Wisconsin Florida	Stevens Point, Wis.	D1b-17 FA-23	10 11	10 2	0	(
74 James Hurst	OL	6-5	310	32 31	10	North Carolina	Norcross, Ga. Plainfield, Ind.	FA-23 FA-20	9	9	0	2
'5 Andrus Peat	G/T	6-7	316	30	9	Stanford	Tempe, Ariz.	D1a-15	10	6	0	
78 Erik McCoy	C/G	6-4	303	26	5	Texas A&M	Lufkin, Texas	D2-19	11	11	0	(
30 Jimmy Graham	TE	6-7	265	37	13	Miami (Fla.)	Goldsboro, N.C.	FA-23	7	0	0	4
33 Juwan Johnson	TE	6-4	231	27	4	Oregon	Glassboro, N.J.	FA-20	7	7	1	;
37 Foster Moreau	TE	6-4	250	26	5	LSU	New Orleans, La.	FA-23	9	7	0	2
00 Bryan Bresee	DT	6-5	305	22	R	Clemson	Damascus, Md.	D1-23	11	1	0	(
91 Kyle Phillips 92 Tanoh Kpassagnon	DE DE	6-4 6-7	277 289	26 29	4 7	Tennessee Villanova	Nashville, Tenn.	FA-23	1 11	0	0	(
32 Nathan Shepherd	DT	6-4	315	30	6	Fort Hays State	Ambler, Pa. Ajax, Ontario, Canada	UFA-21 (KC) UFA-23 (NYJ)	11	11	0	(
4 Cameron Jordan	DE	6-4	287	34	13	California	Chandler, Ariz.	D1a-11	11	11	0	(
06 Carl Granderson	DE	6-5	261	26	5	Wyoming	Sacramento, Calif.	FA-19	11	11	0	(
7 Malcolm Roach	DL	6-3	290	25	4	Texas	Baton Rouge, La.	FA-20	11	0	0	(
9 Khalen Saunders	DT	6-0	324	27	5	Western Illinois	St. Louis, Mo.	UFA-23 (KC)	11	11	0	(
ayers on Active Roster: (52)												
actice Squad: (16) IO Marquez Callaway	WR	6-2	204	25	4	Tennessee	Warner Robins, Ga.	FA-23	0	0	0	C
24 Johnathan Abram	S	6-0	205	27	5	Mississippi State	Columbia, Miss.	UFA-23 (SEA)	3	1	0	(
6 Daniel Sorensen	S	6-2	208	33	10	Brigham Young	Colton, Calif.	FA-23	2	0	0	(
0 Faion Hicks	DB	5-10	192	25	1	Wisconsin	Pembroke Pines, Fla.	FA-23	0	0	0	(
3 Jordan Mims	RB	6-0	205	24	R	Fresno State	Atherton, Calif.	FA-23	1	0	0	(
6 Adam Prentice	FB	6-0	245	26	3	South Carolina	Clovis, Calif.	WAI-21 (DEN)	7	1	0	
7 Niko Lalos 8 Anfernee Orji	DE LB	6-5 6-2	269 230	26 23	2 R	Dartmouth Vanderbilt	Akron, Ohio Rockwall, Texas	FA-23 FA-23	0	0	0	
8 Anternee Orji 2 Tommy Kraemer	G	6-2 6-6	316	25 25	3	Notre Dame	Cincinnati, Ohio	FA-23 FA-23	0	0	0	
8 Mark Evans II	OL	6-4	295	24	R	Arkansas Pine Bluff	Houston, Texas	FA-23	0	0	0	
7 Cameron Erving	T	6-5	315	31	9	Florida State	Norman Parl, Ga.	FA-23	1	1	0	
5 Jontre Kirklin	WR	6-0	184	25	1	LSU	Lutcher, La.	FA-23	0	0	0	-
6 Michael Jacobson	TE	6-7	244	26	1	Iowa State	Waukee, Iowa	FA-23	0	0	0	
9 Tommy Hudson 95 Jack Heflin	TE DT	6-5 6-3	255 304	26 25	2	Arizona State Iowa	San Jose, Calif. Prophetstown, III.	FA-23 FA-23	0	0	0	(
eserve/Injured: (6)	WD	6.0	040	20		Ohio State	Woodland Lill- O-lif	D2c 40	40	7	0	
3 Michael Thomas	WR CB	6-3 6-0	212	30 27	8 7	Ohio State	Woodland Hills, Calif.	D2a-16	10	7 10	0	
3 Marshon Lattimore 6 Eno Benjamin	CB RB	6-0 5-9	192 207	24	3	Ohio State Arizona State	Cleveland, Ohio Wylie, Texas	D1a-17 WAI-22 (HOU)	10 0	10	0	
0 Andrew Dowell	LB	5-9 6-1	225	24 27	4	Michigan State	Lakewood, Ohio	FA-19	0	0	0	
9 Trai Turner	G	6-3	320	30	9	LSU	New Orleans, La.	FA-23	0	0	0	
98 Payton Turner	DE	6-6	270	24	3	Houston	Houston, Texas	D1-21	1	0	0	
actice Squad Injured: (2) 3 Ryan Connelly	LB	6-2	234	28	4	Wisconsin	Eden Prairie, Minn.	FA-23	1	0	0	
8 Shaq Davis	WR	6-2 6-5	234	28 23	4 R	South Carolina State	Summerville, S.C.	FA-23 FA-23	0	0	0	
			210	_5		_ Juli Jarolina Olalo	Ju viiio, J.O.	20	J	0	J	

HEAD COACH: DENNIS ALLEN. Assistants: Clancy Barone (Tight Ends), Bob Bicknell (Senior Offensive Assistant), Kodi Burns (Wide Receivers), Kevin Carberry (Assistant Offensive Line), Pete Carmichael (Offensive Coordinator), Ronald Curry (Passing Game Coordinator/Quarterbacks), Jahri Evans (Offensive Assistant), Phil Galiano (Assistant Special Teams), Matt Giordano (Defensive Assistant), Peter Giunta (Senior Defensive Assistant), Todd Grantham (Defensive Line), Adam Gristick (Defensive Assistant), Michael Hodges (Linebackers), Doug Marrone (Offensive Line), Mike Martinez (Assistant to the Head Coach), Kevin Petry (Offensive Assistant), Darren Rizzi (Assistant Head Coach/Special Teams Coordinator), Marcus Robertson (Secondary), Joel Thomas (Running Backs), Jordan Traylor (Offensive Assistant), D.J. Williams (Offensive Assistant), Joe Woods (Defensive Coordinator), Brian Young (Pass Rush Specialist).

New Orleans Saints Unofficial Depth Chart (as of 11/28/23)

OFFENSE

WR	17 A T Porry	18 Keith Kirkwood		
	17 <u>A.T. Perry</u>			
LT	75 Andrus Peat	70 Trevor Penning	67 Landon Young	
LG	74 James Hurst	64 Nick Saldiveri		
С	78 Erik McCoy	73 Max Garcia		
RG	51 Cesar Ruiz	64 Nick Saldiveri		
RT	71 Ryan Ramczyk	67 Landon Young		
TE	83 Juwan Johnson	87 Foster Moreau	80 Jimmy Graham	
WR	12 Chris Olave	18 Keith Kirkwood		
QB	4 Derek Carr	2 Jameis Winston	7 Taysom Hill	3 Jake Haener
WR	22 Rashid Shaheed	5 Lynn Bowden Jr.		
RB	41 Alvin Kamara	21 Jamaal Williams	25 Kendre Miller	
DEFENSE				
RDE	96 Carl Granderson	55 Isaiah Foskey	91 Kyle Phillips	
DT	99 Khalen Saunders	97 Malcolm Roach		
DT	93 Nathan Shepherd	90 Bryan Bresee		
LDE	94 Cameron Jordan	92 Tanoh Kpassagnon		
WILL	20 Pete Werner	45 Nephi Sewell		
MLB	56 Demario Davis	52 D'Marco Jackson		
SAM	53 Zack Baun	42 Ty Summers		
LCB	29 Paulson Adebo	11 Cameron Dantzler Sr.		
ss	6 Marcus Maye	31 Jordan Howden	48 J.T. Gray	
FS	32 Tyrann Mathieu	28 Lonnie Johnson Jr.	0 Ugo Amadi	
RCB	27 Isaac Yiadom	1 Alontae Taylor		
SPECIAL TE	AMS			
Р	39 Lou Hedley			
K	19 Blake Grupe			
ко	19 Blake Grupe			
LS	49 Zach Wood			
H	39 Lou Hedley			
PR KR	22 Rashid Shaheed 22 Rashid Shaheed			
NN.	ZZ Nasiliu Silalieeu			

New Orleans Saints / Team Statistics / Through Sunday, November 26, 2023 / Regular Season

Won 5, Lost 6		Rushina	No.	Yds	Avg	Long TD	
5,		A.Kamara	119	457	3.8	17 2	
9/10/2023 W 16 - 15 Tennessee Titans		T.Hill	57	287	5.0	20t 3	
9/18/2023 W 20 - 17 at Carolina Panthers		J.Williams	47	137	2.9	11 0	
9/24/2023 L 17 - 18 at Green Bay Packers		K.Miller	28 21	83 70	3.0 3.3	10 0 19 2	
10/1/2023 L 9 - 26 Tampa Bay Buccaneers		T.Jones D.Carr	21	70 40	3.3 1.9	19 2 10 0	
10/8/2023 W 34 - 0 at New England Patriots		L.Bowden	2	40	20.0	29 0	
10/15/2023 L 13 - 20 at Houston Texans		R.Shaheed	6	33	5.5	12 0	
10/19/2023 L 24 - 31 Jacksonville Jaguars 10/29/2023 W 38 - 27 at Indianapolis Colts		A.Prentice	1	5	5.0	5 0	
11/5/2023 W 24 - 17 Chicago Bears		J.Winston	3	-4	-1.3	-1 0	
11/12/2023 L 19 - 27 at Minnesota Vikings		Team	305	1148	3.8	29 7	
11/26/2023 L 15 - 24 at Atlanta Falcons		Opponents	305	1364	4.5	42 7	
New Orleans	Opponent	Receiving	No.	Yds	Avg	Long TD	
Total First Downs 215	204	C.Olave	63	771	12.2	51 3	
Rushing 70	71	A.Kamara	54	355	6.6	25 1	
Passing 126	108	M.Thomas R.Shaheed	39 33	448 534	11.5 16.2	31 1 58t 3	
Penalty 19	25	T.Hill	33 24	214	8.9	36 1	
3rd Down: Made/Att 60/162	52/146	J.Johnson	18	142	7.9	27 1	
3rd Down Pct. 37.0% 4th Down: Made/Att 8/14	35.6%	F.Moreau	11	115	10.5	23 1	
4th Down: Made/Att 8/14 4th Down Pct. 57.1%	5/11 45.5%	K.Miller	9	111	12.3	33 0	
Possession Avg. 31:11	28:49	J.Williams	8	28	3.5	8 0	
Total Net Yards 3818	3523	T.Jones	4	21	5.3	10 0	
Avg. Per Game 347.1	320.3	A.Perry	3	45	15.0	23 1	
Total Plays 750	681	K.Kirkwood	3	21	7.0	13 0	
Avg. Per Play 5.1	5.2	L.Bowden	1	12	12.0	12 0	
Net Yards Rushing 1148	1364	J.Graham A.Prentice	1 1	8 5	8.0 5.0	8t 1 5 0	
Avg. Per Game 104.4	124.0	Team	272	2830	10.4	58t 13	
Total Rushes 305	305	Opponents	211	2273	10.4	46 14	
Net Yards Passing2670Avg. Per Game242.7	2159 196.3	Interceptions	No.	Yds	Avg	Long TD	
Sacked/Yards Lost 25/160	18/114	P.Adebo	4	32	8.0	27 0	
Gross Yards 2830	2273	T.Mathieu	3	48	16.0	27t 1	
Attempts/Completions 420/272	358/211	M.Maye	2	5	2.5	5 0	
Completion Pct. 64.8%	58.9%	Z.Baun	1	10	10.0	10 0	
Had Intercepted 8	14	L.Johnson	1	0	0.0	0 0	
Punts/Average 50/43.1	49/45.0	M.Lattimore P.Werner	1 1	0	0.0 0.0	0 0	
Net Punting Avg. 39.9	39.3	I.Yiadom	1	0	0.0	0 0	
Penalties/Yards 70/642 Fumbles/Ball Lost 10/6	71/533 9/6	Team	14	95	6.8	27t 1	
Touchdowns 22	23	Opponents	8	145	18.1	92t 2	
Rushing 7	7	Punting No	Yds	Avg	Net TI	B In Lg B	
Passing 13	14	L.Hedley 50	2155	43.1		3 21 62 0	
Returns 2	2	Team 50	2155	43.1		3 21 62 0	
Score By Periods Q1 Q2 Q3 Q4	OT Pts	Opponents 49	2205	45.0		1 24 63 0	
Team 53 63 50 63	0 229	Punt Returns R.Shaheed	Ret F 18 2	C Yds 20 259	-	Long TD 76t 1	
Opponents 47 85 19 71	0 222	L.Bowden		1 0		0 0	
Scoring TD Ru Pa Rt PAT FG B.Grupe 0 0 0 0 19/19 24/30	2Pt Pts 0 91	Team		21 259		76t 1	
T.Hill 4 3 1 0 0/0 0/0		Opponents		7 101		14 0	
A.Kamara 3 2 1 0 0/0 0/0		Kickoff Returns	No		Avg	Long TD	
R.Shaheed 4 0 3 1 0/0 0/0		R.Shaheed		6 343		28 0	
C.Olave 3 0 3 0 0/0 0/0	0 18	Team		6 343		28 0	
T.Jones 2 2 0 0 0/0 0/0		Opponents Field Goals		6 127		24 0	
J.Graham 1 0 1 0 0/0 0/0			-19 2 0/ 0	1 0-29 7/8	30-39 5/ 5	40-49 50+ 7/ 9 5/ 8	
J.Johnson 1 0 1 0 0/0 0/0		•	0/ 0	7/8	5/ 5	7/9 5/8	
T.Mathieu 1 0 0 1 0/0 0/0 F.Moreau 1 0 1 0 0/0 0/0			0/ 0	6/6	6/ 6	4/6 4/5	
A.Perry 1 0 1 0 0/0 0/0 0/0 A.Perry 1 0 1 0 0/0 0/0		Fumbles Lost: D.Carr 2, T.					
M.Thomas 1 0 1 0 0/0 0/0		R.Shaheed 1 Total: 6					
Team 22 7 13 2 19/19 24/30		Opponent Fumble Recove			C.Jordan 1	1, L.Johnson	1,
Opponents 23 7 14 2 20/20 20/23		C.Granderson 1, P.Werne	r 1 Total	: 6			
2-Pt. Conversions: Team 3/3, Opponents: 2/3							
Sacks: C.Granderson 5.5, D.Davis 4.0, C.Jordan 2.0, B							
1.5, N.Shepherd 1.5, A.Taylor 1.0, M.Maye 1.0, T.Kpas							
0.5, P.Werner 0.5, I.Foskey 0.5 Team: 18.0, Opponent	s: 25.0						

Passing	Att	Cmp	Yds	Cmp%	Yds/Att	TD	TD%	Int	Int%	Long	Sack	Lost	Rating
D.Carr	372	244	2535	65.6%	6.8	10	2.7%	5	1.3%	58t	22/	144	88.5
J.Winston	42	23	223	54.8%	5.3	2	4.8%	3	7.1%	28	2/	13	55.9
T.Hill	6	5	72	83.3%	12.0	1	16.7%	0	0.0%	44	1/	3	156.3
Team	420	272	2830	64.8%	6.7	13	3.1%	8	1.9%	58t	25/	160	86.5
Opponents	358	211	2273	58.9%	6.4	14	3.9%	14	3.9%	46	18/	114	74.4

New Orleans Saints 2023 Defensive Stats

				Regular I	Defens	ive Pl	ays						Spec	ial Te	eams		N	liscella	neou	S
Name	TKL	AST	TOT	SACK	YDS	TFL	QH	IN	PD	FF	FR	TKL	AST	FF	FR	BL	TKL	AST	FF	FR
Davis, Demario	50	32	82	4	26	6	8	0	3	1	0	0	0	0	0	0	0	0	0	0
Werner, Pete	43	24	67	0.5	4	1	1	1	1	0	1	0	0	0	0	0	0	0	0	0
Granderson, Carl	30	24	54	5.5	38	10	14	0	0	1	1	0	0	0	0	0	0	0	0	0
Taylor, Alontae	38	11	49	1	14	5	1	0	10	0	0	0	0	0	0	0	0	0	0	0
Lattimore, Marshon	39	9	48	0	0	2	0	1	8	0	0	0	0	0	0	0	0	0	0	0
Mathieu, Tyrann	32	16	48	0	0	0	1	3	6	0	0	0	0	0	0	0	0	0	0	0
Adebo, Paulson	31	9	40	0	0	0	0	4	13	2	2	0	0	0	0	0	0	0	0	0
Maye, Marcus	27	10	37	1	0	3	0	2	2	0	0	0	0	0	0	0	0	0	0	0
Roach, Malcolm	12	24	36	0	0	3	1	0	3	0	0	0	0	0	0	0	0	0	0	0
Jordan, Cameron	15	19	34	2	8	2	6	0	3	0	1	0	0	0	0	0	0	0	0	0
Saunders, Khalen	15	19	34	0	0	1	2	0	0	0	0	0	0	0	0	0	0	0	0	0
Shepherd, Nathan	11	16	27	1.5	7.5	2	4	0	0	0	0	0	0	0	0	0	0	0	0	0
Baun, Zack	10	8	18	0	0	1	0	1	1	0	0	0	0	0	0	0	0	0	0	0
Howden, Jordan	7	10	17	0	0	0	0	0	3	0	0	0	0	0	0	0	0	0	0	0
Bresee, Bryan	8	8	16	1.5	11	4	4	0	6	0	0	0	0	0	0	0	0	0	0	0
Yiadom, Isaac	9	6	15	0	0	0	0	1	7	0	0	4	1	0	0	0	0	0	0	0
Foskey, Isaiah	4	5	9	0.5	1.5	1	1	0	1	0	0	0	0	0	0	0	0	0	0	0
Abram, Johnathan	3	5	8	0	0	0	0	0	0	0	0	0	0	0	0	0	0	0	0	0
Kpassagnon, Tanoh	3	4	7	0.5	4	0	5	0	1	0	0	0	0	0	0	0	0	0	0	0
Johnson Jr., Lonnie	1	1	2	0	0	0	0	1	2	0	0	3	0	0	1	0	0	0	0	0
Pierre-Paul, Jason	1	1	2	0	0	0	0	0	0	0	0	0	0	0	0	0	0	0	0	0
Amadi, Ugo	1	0	1	0	0	0	0	0	2	0	0	0	0	0	0	0	0	0	0	0
Sewell, Nephi	1	0	1	0	0	0	0	0	0	0	0	4	1	0	0	0	0	0	0	0
Gray, J.T.	0	1	1	0	0	0	0	0	0	0	0	3	3	0	0	0	0	0	0	0
Phillips, Kyle	0	1	1	0	0	0	0	0	0	0	0	0	0	0	0	0	0	0	0	0
Turner, Payton	0	1	1	0	0	0	0	0	0	0	0	0	0	0	0	0	0	0	0	0
Hill, Taysom	0	0	0	0	0	0	0	0	0	0	0	1	0	0	0	0	0	0	0	0
Jackson, D'Marco	0	0	0	0	0	0	0	0	0	0	0	2	4	0	0	0	0	0	0	0
Wood, Zach	0	0	0	0	0	0	0	0	0	0	0	0	2	0	0	0	0	0	0	0
Summers, Ty	0	0	0	0	0	0	0	0	0	0	0	1	0	0	0	0	0	0	0	0
Kirkwood, Keith	0	0	0	0	0	0	0	0	0	0	0	1	0	0	0	0	0	0	0	0
Mims, Jordan	0	0	0	0	0	0	0	0	0	0	0	0	1	0	0	0	0	0	0	0
Prentice, Adam	0	0	0	0	0	0	0	0	0	0	0	0	2	0	0	0	0	0	0	0
Erving, Cameron	0	0	0	0	0	0	0	0	0	0	0	0	0	0	0	0	0	0	0	1
Johnson, Juwan	0	0	0	0	0	0	0	0	0	0	0	0	0	0	0	0	1	0	0	0
Jones Jr., Tony	0	0	0	0	0	0	0	0	0	0	0	0	0	0	0	0	1	0	0	0
Olave, Chris	0	0	0	0	0	0	0	0	0	0	0	0	0	0	0	0	1	0	0	0
Perry, A.T.	0	0	0	0	0	0	0	0	0	0	0	0	0	0	0	0	1	0	0	1
Ruiz, Cesar	0	0	0	0	0	0	0	0	0	0	0	0	0	0	0	0	0	0	0	1
Thomas, Michael	0	0	0	0	0	0	0	0	0	0	0	0	0	0	0	0	1	0	0	0
Williams, Jamaal	0	0	0	0	0	0	0	0	0	0	0	0	0	0	0	0	0	0	0	1
Totals	341	232	573	14	88	35	40	14	69	3	5	19	14	0	1	0	5	0	0	4

Defense: TKL: tackle, AST: assist, TOT: total, INT: interception, PD: pass defense, FF: forced fumble, FR: fumble recovery Special Teams: BL: kicks blocked.

			20	23 N	ew (rlear	ıs Sa	ints	Gan	ne Pa	artic	ipati	on					
	9/10	9/18	9/24	10/1	10/8	10/15	10/19	10/29	11/5	11/12	11/26	12/3	12/10	12/17	12/21	12/31	TBD	Regular Season
Name	TEN	@CAR	@GB	TB	@NE	@HOU	JAX	@IND	CHI	@MIN	@ATL	DET	CAR	NYG	@LAR	@TB	ATL	GP-GS-DNP-IA
Abram, Johnathan Adebo, Paulson	PS ST	PS ST	PL IA	ST	PL ST	PS ST	PS ST	PS ST	PS ST	PS ST	PS ST							3-1-0-0 9-9-0-2
Amadi, Ugo	PL							11-0-0-0										
Baun, Zack	ST	ST	PL	ST	PL	ST	PL	PL	ST	PL	PL							11-5-0-0
Benjamin, Eno Bowden Jr., Lynn	IR PS	IR IA	IR PL							0-0-0-0 9-0-0-1								
Bresee, Bryan	PL							11-0-0-0										
Callaway, Marquez	XXX	PS							0-0-0-0									
Carr, Derek Connelly, Ryan	ST PL	ST IR	ST IR	ST	ST	ST IR	ST	ST PS	ST PS	ST	ST							11-11-0-0 1-0-0-0
Dantzler, Cameron	XXX	XXX	PL	PL	PS	PS	PS	PS	PS	PS	DNP							2-0-1-0
Davis, Demario	ST PS	ST PS	ST PS	ST PS	ST	ST IR	ST	ST	ST	ST	ST							11-11-0-0 0-0-0-0
Davis, Shaq Dowell, Andrew	IR.	IR	IR	IR	IR	IR	IR IR	IR	IR.	IR IR	IR IR							0-0-0-0
Erving, Cameron	XXX	XXX	XXX	XXX	PS	PS	ST	PS	PS	PS	PS							1-1-0-0
Evans II, Mark	IA	XXX PL	XXX PL	PS PL	PS PL	PS PL	PS PL	PS PL	PS PL	PS	PS IA							0-0-0-0 8-0-0-3
Foskey, Isaiah Garcia, Max	PL	PL	PL	PL	PL	ST	ST	ST	PL	IA PL	PL							11-3-0-0
Graham, Jimmy	PL	PL	PL	ST	PL	PL	PL	IA	IA	IA	IA							7-1-0-4
Granderson, Carl	ST	ST PL	ST PL	ST PL	ST PL	ST	ST	ST PL	ST PL	ST PL	ST PL							11-11-0-0
Gray, J.T. Grupe, Blake	IA PL	PL	PL	PL	PL	IA PL	IA PL	PL	PL	PL	PL							8-0-0-3 11-0-0-0
Haener, Jake	SUSP	SUSP	SUSP	SUSP	SUSP	SUSP	RE	IA	IA	IA	IA							0-0-0-4
Hedley, Lou	PL	PL PS	PL	PL PS	PL							11-0-0-0						
Heflin, Jack Hicks, Faion	PS XXX	PS	PS PS	PS	PS PS							0-0-0-0 0-0-0-0						
Hill, Taysom	PL	ST	PL	ST	PL	ST	ST	ST	PL	ST	PL							11-6-0-0
Holtz, J.P.	XXX	XXX PL	XXX	XXX IA	XXX	PL PL	PS PL	XXX	XXX	XXX	XXX							1-0-0-0
Howden, Jordan Hudson, Tommy	PS	PS	ST PS	PS	ST PS	PS	PS	PS	PS	PS	PS							10-3-0-1 0-0-0-0
Hurst, James	ST	ST	ST	ST	ST	ST	IA	IA	ST	ST	ST							9-9-0-2
Jackson, D'Marco Jacobson, Michael	PL XXX	PL PS							11-0-0-0 0-0-0-0									
Johnson Jr., Lonnie	PL	PL	PL	PL	IA	IA	PL	PL	PL	PL	PL							9-0-0-2
Johnson, Anthony	PS	PS	PS	PS	PS	XXX	XXX	XXX	XXX	XXX	XXX							0-0-0-0
Johnson, Juwan Jones Jr., Tony	ST PL	ST PL	ST	DNP	IA XXX	IA XXX	IA XXX	ST	ST	ST	ST							7-7-1-3 4-1-0-0
Jordan, Cameron	ST							11-11-0-0										
Kamara, Alvin	SUSP	SUSP	SUSP	ST							8-8-0-0							
Kirklin, Jontre Kirkwood, Keith	PS PL	XXX PL	ST	ST	XXX PL	PS PL	PS PL	PS IA	PS IA	PS XXX	PS PL							0-0-0-0 8-2-0-2
Kpassagnon, Tanoh	PL							11-0-0-0										
Kraemer, Tommy	PS	PS	PS	PS	PL	PS	PL	PS	PS	PS	PS							2-0-0-0
Lalos, Niko Lattimore, Marshon	PS ST	PS IR							0-0-0-0 10-10-0-0									
Litteton, Cory	XXX	PS	XXX	XXX							0-0-0-0							
Luton, Jake Mathieu, Tyrann	XXX	ST	XXX	IA ST	IA ST	IA ST	ST	XXX	XXX	XXX	XXX							0-0-0-3 11-11-0-0
Maye, Marcus	ST	ST	SUSP	SUSP	SUSP	ST	ST	DNP	ST	ST	ST							7-7-1-0
McCoy, Erik	ST							11-11-0-0										
Merritt, Kirk Miller, Kendre	PL IA	IA IA	PS PL	PL	PL	XXX PL	XXX PL	XXX PL	XXX PL	IA	IA							1-0-0-1 7-0-0-4
Mims, Jordan	PS	PS	PS	PS	PS	PL	XXX	PS	PS	PS	PS							1-0-0-0
Moreau, Foster	ST	ST	IA	IA	ST	PL	ST	ST	PL	PL	PL							9-5-0-2
Norton, Storm Olave, Chris	PS ST	PS PL	PS PL	ST	ST	ST	ST	XXX	XXX	ST	XXX							0-0-0-0 11-9-0-0
Orji, Anfernee	PS							0-0-0-0										
Peat, Andrus Penning, Trevor	PL ST	PL ST	PL ST	ST	ST	PL PL	ST PL	ST PL	ST PL	ST PL	ST PL							10-6-0-1 11-5-0-0
Perry, A.T.	IA	PL	PL	PL	PL							4-0-0-7						
Phillips, Kyle	PS	IA	PL	IA							1-0-0-9							
Pierre Paul, Jason Prentice, Adam	XXX PL	XXX PL	ST	XXX PL	XXX PL	XXX IR	XXX IR	XXX IR	XXX IR	XXX PL	PL PL							1-0-0-0 7-1-0-0
Ramczyk, Ryan	ST	ST	ST	ST	ST	ST	IA	ST	ST	ST	ST							10-10-0-1
Roach, Malcolm	PL							11-0-0-0										
Ruiz, Cesar Saldiveri, Nick	ST	ST	ST	IA PL	ST PL	ST PL	ST PL	ST	ST	ST	ST							10-10-0-1 4-0-1-6
Saunders, Khalen	ST							11-11-0-0										
Sewell, Nephi Shaheed, Rashid	PL PL	PL PL	PL ST	PL PL	PL ST	PL ST	PL PL	PL PL	PL ST	PL PL	PL ST							11-0-0-0 11-5-0-0
Shepherd, Nathan	ST							11-11-0-0										
Smith, Jaylon	PS	PS	PS	PS	PS	PS	DNP	PS	XXX	XXX	XXX							0-0-1-0
Smith, Tre'Quan Sorensen, Daniel	IR XXX	IR XXX	IR XXX	PS	PS	XXX PL	PS	PS	PS	PS	PS							0-0-0-0 1-0-0-0
Summers, Ty	XXX	PL	IA	PL	PL							9-0-0-1						
Taylor, Alontae	PL	PL	ST	ST	ST	PL	ST	ST	PL	ST	ST							11-7-0-0
Thomas, Michael Turner, Payton	ST PL	ST IR	PL IR	PL IR	ST	ST IR	ST	PL IR	ST	ST	IR IR							10-7-0-0 1-0-0-0
Turner, Payton Turner, Trai	IR	IR IR	IR IR	IR IR	IR IR	IR IR	IR IR	IR	IR	IR IR	IR							0-0-0-0
Werner, Pete	ST							11-11-0-0										
Williams, Jamaal Willis, Jordan	ST	ST	IR XXX	IR XXX	IR XXX	IR XXX	PL XXX	PL XXX	PL XXX	PL PS	PL XXX							7-2-0-0 0-0-0-0
Winston, Jameis	DNP	DNP	PL	PL	PL	DNP	DNP	DNP	DNP	PL	DNP							4-0-7-0
Wood, Zach	PL							11-0-0-0										
Yiadom, Isaac Young, Landon	PL PL	PL PL	ST PL	PL PL	PL IA	PL IA	PL IA	PL PL	PL PL	PL PL	ST							11-2-0-0 8-1-0-3
. Jung, Lanuon	FL	FL	FL		GENI		IΑ	r L	r L	FL	υI		_					0-1-0-0

2023 New Orleans Saints Game-By-Game Starters

Date	Орр.	WR	LT	LG	С	RG	RT	TE	WR	QB	RB	FB
9/10	TEN	Thomas	Penning	Hurst	McCoy	Ruiz	Ramczyk	Johnson	Olave	Carr	Williams	Moreau (TE)
9/18	@CAR	Thomas	Penning	Hurst	McCoy	Ruiz	Ramczyk	Johnson	Hill (TE)	Carr	Williams	Moreau (TE)
9/24	@GB	Kirkwood	Penning	Hurst	McCoy	Ruiz	Ramczyk	Johnson	Shaheed	Carr	Jones Jr.	Prentice
10/1	TB	Kirkwood	Penning	Peat	McCoy	Hurst	Ramczyk	Graham	Olave	Carr	Kamara	Hill (TE)
10/8	@NE	Thomas	Penning	Hurst	McCoy	Ruiz	Ramczyk	Moreau	Olave	Carr	Kamara	Shaheed (WR)
10/15	@HOU	Thomas	Hurst	Garcia	McCoy	Ruiz	Ramczyk	Hill	Olave	Carr	Kamara	Shaheed (WR)
10/19	JAX	Thomas	Peat	Garcia	McCoy	Ruiz	Irving	Hill	Olave	Carr	Kamara	Moreau (TE)
10/29	@IND	Hill (TE)	Peat	Garcia	McCoy	Ruiz	Ramczyk	Johnson	Olave	Carr	Kamara	Moreau (TE)
11/5	CHI	Thomas	Peat	Hurst	McCoy	Ruiz	Ramczyk	Johnson	Olave	Carr	Kamara	Shaheed (WR)
11/12	@MIN	Thomas	Peat	Hurst	McCoy	Ruiz	Ramczyk	Johnson	Olave	Carr	Kamara	Hill (TE)
11/26	@ATL	Shaheed	Peat	Hurst	McCoy	Ruiz	Ramczyk	Johnson	Olave	Carr	Kamara	Young (T)
12/3	DET											
12/10	CAR											
12/17	NYG											
12/21	@LAR											
12/31	@TB											
TBD	ATL											

							DEFENSE					
Date	Орр.	LDE	LDT	RDT	RDE	WLB	MLB	SAM	LCB	RCB	SS	FS
9/10	TEN	Jordan	Saunders	Shepherd	Granderson	Werner	Davis	Baun	Adebo	Lattimore	Maye	Mathieu
9/18	@CAR	Jordan	Saunders	Shepherd	Granderson	Werner	Davis	Baun	Adebo	Lattimore	Maye	Mathieu
9/24	@GB	Jordan	Saunders	Shepherd	Granderson	Werner	Davis	Taylor (CB)	Yiadom	Lattimore	Howden	Mathieu
10/1	TB	Jordan	Saunders	Shepherd	Granderson	Werner	Davis	Baun	Taylor	Lattimore	Abram	Mathieu
10/8	@NE	Jordan	Saunders	Shepherd	Granderson	Werner	Davis	Taylor (CB)	Adebo	Lattimore	Howden	Mathieu
10/15	@HOU	Jordan	Saunders	Shepherd	Granderson	Werner	Davis	Baun	Adebo	Lattimore	Maye	Mathieu
10/19	JAX	Jordan	Saunders	Shepherd	Granderson	Werner	Davis	Taylor (CB)	Adebo	Lattimore	Maye	Mathieu
10/29	@IND	Jordan	Saunders	Shepherd	Granderson	Werner	Davis	Taylor (CB)	Adebo	Lattimore	Howden	Mathieu
11/5	СНІ	Jordan	Saunders	Shepherd	Granderson	Werner	Davis	Baun	Adebo	Lattimore	Maye	Mathieu
11/12	@MIN	Jordan	Saunders	Shepherd	Granderson	Werner	Davis	Taylor (CB)	Adebo	Lattimore	Maye	Mathieu
11/26	@ATL	Jordan	Saunders	Shepherd	Granderson	Werner	Davis	Taylor (CB)	Adebo	Yiadom	Maye	Mathieu
12/3	DET											
12/10	CAR											
12/17	NYG											
12/21	@LAR											
12/31	@TB											
TBD	ATL											

					M.Com.				
Date	Орр.	Inactive	Inactive	Inactive	Inactive	Inactive	Inactive	Inactive	Inactive
9/10	TEN	Perry	Miller	Gray	Foskey	Saldiveri			
9/18	@CAR	Perry	Miller	Merritt	Phillips	Saldiveri	Bowden		
9/24	@GB	Adebo	Perry	Moreau	Phillips	Saldiveri			
10/1	ТВ	Adebo	Perry	Moreau	Phillips	Ruiz	Howden	Luton	
10/8	@NE	Johnson	Perry	Johnson Jr.	Young	Peat	Phillips	Luton	
10/15	@HOU	Johnson	Perry	Johnson Jr.	Phillips	Young	Gray	Luton	
10/19	JAX	Johnson	Perry	Gray	Hurst	Young	Phillips	Ramczyk	
10/29	@IND	Haener	Kirkwood	Hurst	Graham	Phillips			
11/5	СНІ	Haener	Kirkwood	Summers	Graham	Saldiveri	Phillips		
11/12	@MIN	Haener	Miller	Saldiveri	Foskey	Graham			
11/26	@ATL	Haener	Miller	Saldiveri	Foskey	Graham	Phillips		
12/3	DET								
12/10	CAR								
12/17	NYG								
12/21	@LAR								
12/31	@TB								
TBD	ATL								

2023 New Orleans Saints Game-By-Game

																	8	alm	S																			
			First D	owns	3		Offense	,	N	et Rushi	ng			Net Pa	assing	9			Fui	mb.	P	en.		Punt	s			Ret	turns				TD's		PAT	FG	2P	ТОР
Game	Pts	т	R	Pa	Pe	Att	Yards	Avg.	Att	Yards	Avg.	Α	С	Yds	TD	Int	Sk	Yds	#	Lst	#	Yds	#	Yds	Avg.	Р	Yds	ко	Yds	Int	Yds	Ru	Pa R	Ret	M/A	M/A	M/A	
TEN	16	15	2	12	1	64	351	5.5	27	69	2.6	33	23	282	1	1	4	23	2	1	7	45	5	241	48.2	2	6	5	110	3	5	0	1	0	1/1	3/3	0/0	28:40
@CAR	20	23	10	11	2	74	341	4.6	33	134	4.1	37	22	207	0	1	4	29	0	0	3	32	5	210	42.0	1	16	2	47	0	0	2	0	0	2/2	2/2	0/0	32:49
ДGB	17	15	5	9	1	60	252	4.2	22	77	3.5	34	23	175	1	0	4	29	0	0	7	102	7	293	41.9	1	76	2	32	1	0	0	1	1	2/2	1/2	0/0	27:25
ТВ	9	16	4	9	3	61	197	3.2	19	70	3.7	39	24	127	0	1	3	13	2	2	7	58	4	162	40.5	2	45	2	39	1	0	0	0	0	0/0	3/3	0/0	28:49
@NE	34	17	6	11	0	70	304	4.3	42	136	3.2	26	18	168	2	0	2	15	0	0	12	86	7	307	43.9	3	22	1	18	2	27	1	2	1	4/4	2/2	0/0	39:34
@HOU	13	24	9	13	2	78	430	5.5	25	89	3.6	51	33	341	1	1	2	16	1	1	7	83	3	126	42.0	0	0	1	19	1	10	0	1	0	1/1	2/4	0/0	31:33
JAX	24	25	8	15	2	87	407	4.7	31	112	3.6	55	33	295	1	1	1	6	1	0	3	34	4	169	42.3	0	0	0	0	0	0	1	1	0	1/1	3/4	1/1	36:10
@ND	38	24	10	12	2	66	511	7.7	36	161	4.5	29	20	350	2	0	1	4	1	1	8	73	4	158	39.5	4	46	0	0	1	27	3	2	0	5/5	1/1	0/0	30:09
CHI	24	18	6	11	1	62	301	4.9	27	87	3.2	35	26	214	3	0	0	0	0	0	1	5	4	164	41.0	2	20	1	24	3	5	3	0	0	3/3	1/2	0/0	29:20
@MN	19	16	4	10	2	61	280	4.6	15	65	4.3	43	26	215	2	2	3	17	1	0	9	74	6	279	46.5	2	22	2	54	0	0	0	2	0	0/0	1/1	2/2	26:54
@ATL	15	22	6	13	3	67	444	6.6	28	148	5.3	38	24	296	0	1	1	8	2	1	6	50	1	46	46.0	1	6	0	0	2	21	0	0	0	0/0	5/6	0/0	31:34
DET	0	0	0	0	0	0	0	0.0	0	0	0.0	0	0	0	0	0	0	0	0	0	0	0	0	0	0.0	0	0	0	0	0	0	0	0	0	0/0	0/0	0/0	00:00
CAR	0	0	0	0	0	0	0	0.0	0	0	0.0	0	0	0	0	0	0	0	0	0	0	0	0	0	0.0	0	0	0	0	0	0	0	0	0	0/0	0/0	0/0	00:00
NYG	0	0	0	0	0	0	0	0.0	0	0	0.0	0	0	0	0	0	0	0	0	0	0	0	0	0	0.0	0	0	0	0	0	0	0	0	0	0/0	0/0	0/0	00:00
@LAR	0	0	0	0	0	0	0	0.0	0	0	0.0	0	0	0	0	0	0	0	0	0	0	0	0	0	0.0	0	0	0	0	0	0	0	0	0	0/0	0/0	0/0	00:00
ΩТВ	0	0	0	0	0	0	0	0.0	0	0	0.0	0	0	0	0	0	0	0	0	0	0	0	0	0	0.0	0	0	0	0	0	0	0	0	0	0/0	0/0	0/0	00:00
ATL	0	0	0	0	0	0	0	0.0	0	0	0.0	0	0	0	0	0	0	0	0	0	0	0	0	0	0.0	0	0	0	0	0	0	0	0	0	0/0	0/0	0/0	00:00
Totals	229	215	70	126	19	750	3818	5.1	305	1148	3.8	420	272	2670	13	8	25	160	10	6	70	642	50	2155	43.1	18	259	16	343	14	95	10	10	2	19/19	24/30	3/3	31:11

																0	pp	one	on(s	3																		
			First D	owns			Offense		N	et Rushi	ng			Net P	assin	g			Fu	mb.	P	en.		Punt	s			Ret	urns				TD's	Р	PAT	FG	2P	ТОР
Game	Pts	т	R	Pa	Pe	Att	Yards	Avg.	Att	Yards	Avg.	Α	С	Yds	TD	Int	Sk	Yds	#	Lst	#	Yds	#	Yds	Avg.	Р	Yds	ко	Yds	Int	Yds	Ru	Pa R	et 1	M/A	M/A	M/A	
TEN	15	16	5	8	3	59	285	4.8	22	104	4.7	34	16	181	0	3	3	17	0	0	6	45	3	107	35.7	4	37	0	0	1	10	0	0)	0/0	5/5	0/0	31:20
@CAR	17	14	4	8	2	56	239	4.3	19	100	5.3	33	22	139	1	0	4	14	1	1	6	35	5	239	47.8	2	15	0	0	1	11	0	1 ()	0/0	3/3	1/1	27:11
@GB	18	21	5	13	3	71	340	4.8	26	95	3.7	44	22	245	1	1	1	14	1	0	11	90	4	153	38.3	3	4	1	24	0	0	1	1 ()	1/1	1/1	1/1	32:35
TB	26	21	6	13	2	67	353	5.3	33	114	3.5	33	25	239	3	1	1	7	0	0	11	91	4	190	47.5	1	7	0	0	1	4	0	3) :	2/2	2/2	0/1	31:11
@NE	0	8	1	4	3	51	156	3.1	18	45	2.5	31	15	111	0	2	2	21	2	1	5	30	8	353	44.1	2	1	2	42	0	0	0	0)	0/0	0/1	0/0	20:26
@нои	20	19	7	9	3	60	297	5.0	31	120	3.9	27	13	177	2	1	2	22	0	0	3	29	5	237	47.4	0	0	1	18	1	0	0	2) :	2/2	2/2	0/0	28:27
JAX	31	18	7	9	2	56	330	5.9	26	113	4.3	30	21	217	1	0	0	0	2	2	5	42	5	224	44.8	2	9	0	0	1	24	2	1	١ .	4/4	1/1	0/0	23:50
@ND	27	19	6	10	3	67	371	5.5	24	164	6.8	41	23	207	2	1	2	0	0	0	6	30	5	258	51.6	1	7	0	0	0	0	1	2) :	3/3	2/2	0/0	29:51
СН	17	20	7	13	0	64	368	5.8	32	156	4.9	30	18	212	2	3	2	8	3	2	8	71	2	95	47.5	0	0	0	0	0	0	0	2) :	2/2	1/2	0/0	30:40
@MN	27	23	8	12	3	68	388	5.7	33	125	3.8	34	23	263	1	0	1	5	0	0	5	35	6	258	43.0	2	12	0	0	2	4	2	1 () :	3/3	2/3	0/0	33:06
@ATL	24	25	15	9	1	62	396	6.4	41	228	5.6	21	13	168	1	2	0	0	0	0	5	35	2	91	45.5	1	9	2	43	1	92	1	1	1 :	3/3	1/1	0/0	28:26
DET	0	0	0	0	0	0	0	0.0	0	0	0.0	0	0	0	0	0	0	0	0	0	0	0	0	0	0.0	0	0	0	0	0	0	0	0)	0/0	0/0	0/0	00:00
CAR	0	0	0	0	0	0	0	0.0	0	0	0.0	0	0	0	0	0	0	0	0	0	0	0	0	0	0.0	0	0	0	0	0	0	0	0)	0/0	0/0	0/0	00:00
NYG	0	0	0	0	0	0	0	0.0	0	0	0.0	0	0	0	0	0	0	0	0	0	0	0	0	0	0.0	0	0	0	0	0	0	0	0)	0/0	0/0	0/0	00:00
@LAR	0	0	0	0	0	0	0	0.0	0	0	0.0	0	0	0	0	0	0	0	0	0	0	0	0	0	0.0	0	0	0	0	0	0	0	0)	0/0	0/0	0/0	00:00
@ ТВ	0	0	0	0	0	0	0	0.0	0	0	0.0	0	0	0	0	0	0	0	0	0	0	0	0	0	0.0	0	0	0	0	0	0	0	0)	0/0	0/0	0/0	00:00
ATL	0	0	0	0	0	0	0	0.0	0	0	0.0	0	0	0	0	0	0	0	0	0	0	0	0	0	0.0	0	0	0	0	0	0	0	0)	0/0	0/0	0/0	00:00
Totals	222	204	71	108	25	681	3523	5.2	305	1364	4.5	358	211	2159	14	14	18	108	9	6	71	533	49	2205	45.0	18	101	6	127	8	145	7	14	2 2	20/20	20/23	2/3	28:49

2023 SUPERLATIVES

NEW ORLEANS SAINTS					
Category		High		Low	
POINTS	38	at IND, 10/29/23	9	vs TB, 10/1/23	
TOTAL FIRST DOWNS	25	vs JAX, 10/19/23	15	2x, Last at GB, 9/24/23	
RUSHING FIRST DOWNS	10	2x, Last at IND, 10/29/23	2	vs TEN, 9/10/23	
PASSING FIRST DOWNS	15	vs JAX, 10/19/23	9	2x, Last vs TB, 10/1/23	
PENALTY FIRST DOWNS	3	2x, Last at ATL, 11/26/23	0	at NE, 10/8/23	
3RD DOWN CONVERSIONS	7	3x, Last vs CHI, 11/5/23	3	vs JAX, 10/19/23	
4TH DOWN CONVERSIONS	4	vs JAX, 10/19/23	0	6x, Last vs CHI, 11/5/23	
TOTAL NET YARDS	511	at IND, 10/29/23	252	at GB, 9/24/23	
TOTAL PLAYS	87	vs JAX, 10/19/23	60	at GB, 9/24/23	
NET RUSHING YARDS	161	at IND, 10/29/23	65	at MIN, 11/12/23	
RUSHING ATTEMPTS	42	at NE, 10/8/23	15	at MIN, 11/12/23	
NET PASSING YARDS	350	at IND, 10/29/23	127	vs TB, 10/1/23	
PASS ATTEMPTS	55	vs JAX, 10/19/23	26	at NE, 10/8/23	
PASS COMPLETIONS	33	2x, Last vs JAX, 10/19/23	18	at NE, 10/8/23	
INTERCEPTIONS	2	at MIN, 11/12/23	0	4x, Last vs CHI, 11/5/23	
TIMES SACKED	4	3x, Last at GB, 9/24/23	0	vs CHI, 11/5/23	
PUNTS	7	2x, Last at NE, 10/8/23	1	at ATL, 11/26/23	
PENALTIES	12	at NE, 10/8/23	1	vs CHI, 11/5/23	
PENALTY YARDS	102	at GB, 9/24/23	32	at CAR, 9/18/23	
FUMBLES	2	3x, Last at ATL, 11/26/23	0	4x, Last vs CHI, 11/5/23	
FUMBLES LOST	2	vs TB, 10/1/23	0	6x, Last at MIN, 11/12/23	
TOUCHDOWNS	5	at IND, 10/29/23	0	2x, Last at ATL, 11/26/23	
RUSHING	3	at IND, 10/29/23	0	7x, Last at ATL, 11/26/23	
PASSING	3	vs CHI, 11/5/23	0	3x, Last at ATL, 11/26/23	
RETURNS	1	2x, Last at NE, 10/8/23	0	9x, Last at ATL, 11/26/23	
TIME OF POSSESSION	39:24	at NE, 10/8/23	26:54	at MIN, 11/12/23	

OPPONENTS					
Category		High		Low	
POINTS	31	vs JAX, 10/19/23	0	at NE, 10/8/23	
TOTAL FIRST DOWNS	25	at ATL, 11/26/23	8	at NE, 10/8/23	
RUSHING FIRST DOWNS	15	at ATL, 11/26/23	1	at NE, 10/8/23	
PASSING FIRST DOWNS	13	3x, Last vs CHI, 11/5/23	4	at NE, 10/8/23	
PENALTY FIRST DOWNS	3	6x, Last at MIN, 11/12/23	0	vs CHI, 11/5/23	
3RD DOWN CONVERSIONS	8	2x, Last vs TB, 10/1/23	1	at NE, 10/8/23	
4TH DOWN CONVERSIONS	1	5x, Last vs CHI, 11/5/23	0	6x, Last at ATL, 11/26/23	
TOTAL NET YARDS	396	at ATL, 11/26/23	156	at NE, 10/8/23	
TOTAL PLAYS	71	at GB, 9/24/23	51	at NE, 10/8/23	
NET RUSHING YARDS	228	at ATL, 11/26/23	45	at NE, 10/8/23	
RUSHING ATTEMPTS	41	at ATL, 11/26/23	18	at NE, 10/8/23	
NET PASSING YARDS	263	at MIN, 11/12/23	111	at NE, 10/8/23	
PASS ATTEMPTS	44	at GB, 9/24/23	21	at ATL, 11/26/23	
PASS COMPLETIONS	25	vs TB, 10/1/23	13	2x, Last at ATL, 11/26/23	
INTERCEPTIONS	3	2x, Last vs CHI, 11/5/23	0	2x, Last at MIN, 11/12/23	
TIMES SACKED	4	at CAR 9/18/23	0	vs JAX, 10/19/23	
PUNTS	8	at NE, 10/8/23	2	2x, Last at ATL, 11/26/23	
PENALTIES	11	2x, Last vs TB, 10/1/23	3	at HOU, 10/15/23	
PENALTY YARDS	91	vs TB, 10/1/23	29	at HOU, 10/15/23	
FUMBLES	3	vs CHI, 11/5/23	0	6x, Last at MIN, 11/12/23	
FUMBLES LOST	2	2x, Last vs CHI, 11/5/23	0	7x, Last at ATL, 11/26/23	
TOUCHDOWNS	4	vs JAX, 10/19/23	0	2x, Last at NE, 10/8/23	
RUSHING	2	2x, Last at MIN, 11/12/23	0	4x, Last at NE, 10/8/23	
PASSING	3	vs TB, 10/1/23	0	2x, Last at NE, 10/8/23	
RETURNS	1	2x, Last at ATL, 11/26/23	0	8x, Last at MIN, 11/12/23	
TIME OF POSSESSION	33:06	at MIN, 11/12/23	20:26	at NE, 10/8/23	

2022 NEW ODLEANS SAINTS	ODDON	ENT INDIVIDUAL GAME SUPERLATIVES				
CATEGORY	SAINTS	ENT INDIVIDUAL GAME SUPERLATIVES		OPPOI	NENTS	
PASS ATTEMPTS	55	Derek Carr	vs JAX, 10/19/23	44	Jordan Love	at GB, 9/24/23
PASS COMPLETIONS	33	Derek Carr	vs JAX, 10/19/23	25	Baker Mayfield	vs TB, 10/1/23
GROSS PASSING YARDS	353	Derek Carr	at HOU, 10/15/23	268	Joshua Dobbs	vs TEN, 9/10/23
COMPLETION PERCENTAGE	73.5%	Derek Carr	vs CHI, 11/5/23	78.1%	Baker Mayfield	vs TB, 10/1/23
TOUCHDOWN PASSES	2	D. Carr (3x), J. Winston	4x, Last at MIN, 11/12/23	3	Baker Mayfield	vs TB, 10/1/23
PASSES HAD INTERCEPTED	2	Jameis Winston	at MIN, 11/12/23	3	R. Tannehill/ T. Bagent	2x, Last vs CHI, 11/5/23
RUSHING ATTEMPTS	22	Alvin Kamara	at NE, 10/8/23	20	D'Onta Foreman	vs CHI, 11/5/23
YARDS RUSHING	80	Alvin Kamara	at NE, 10/8/23	95	Jonathan Taylor	at IND, 10/29/23
RUSHING TOUCHDOWNS	2	T. Jones Jr./ T. Hill	2x, Last at IND, 10/29/23	2	Travis Etienne	vs JAX, 10/19/23
LONGEST RUN FROM SCRIMMAGE	29	Lynn Bowden Jr.	at ATL, 11/26/23	42	Jonathan Taylor	at IND, 10/29/23
RECEPTIONS	13	Alvin Kamara	vs TB, 10/1/23	11	T.J. Hockenson	at MIN, 11/12/23
RECEIVING YARDS	153	Rashid Shaheed	at IND, 10/29/23	134	T.J. Hockenson	at MIN, 11/12/23
RECEIVING TOUCHDOWNS	1	Graham/ C. Olave (3x)/ F. Moreau/ M. Thomas/A. Kamara/ J. Johns	9x, Last at MIN, 11/12/23	2	Cole Kmet	vs CHI, 11/5/23
LONGEST PASS RECEPTION	58	Rashid Shaheed	at IND, 10/29/23	46	Derrick Henry	vs TEN, 9/10/23
TOTAL YARDS FROM SCRIMMAGE	153	A. Kamara/R. Shaheed	2x, Last at IND, 10/29/23	123	Bijon Robinson	at ATL, 11/26/23
FIELD GOALS	5	Blake Grupe	at ATL, 11/26/23	5	Nick Folk	vs TEN, 9/10/23
LONGEST FIELD GOAL ATTEMPT	55	Blake Grupe	vs CHI, 11/5/23	54	Eddie Pineiro	at CAR, 9/18/23
LONGEST FIELD GOAL MADE	55	Blake Grupe	vs CHI, 11/5/23	54	Eddie Pineiro	at CAR, 9/18/23
PUNTS	7	Lou Hedley (2x)	2x, Last at NE, 10/8/23	8	Bryce Baringer	at NE, 10/8/23
LONGEST PUNT	62	Lou Hedley	vs JAX, 10/19/23	63	J. Camarda/ C. Johnston	2x, Last at HOU, 10/15/23
LONGEST PUNT RETURN	76	Rashid Shaheed	at GB, 9/24/23	14	Kearis Jackson	vs TEN, 9/10/23
LONGEST KICKOFF RETURN	28	Rashid Shaheed	at MIN, 11/12/23	24	Keisean Nixon	at GB, 9/24/23
TACKLES	12	Demario Davis	at IND, 10/29/23	15	B. Cashman/ T. Edwards	2x, Last vs CHI, 11/5/23
INTERCEPTIONS	2	P. Adebo/ T. Mathieu	2x, Last at ATL, 11/26/23	1	/. Bell/ D. Delaney/ S. Nelson/ F. Oluokun/ B. Murphy, M. Blackm	7x, Last at ATL, 11/26/23
LONGEST INTERCEPTION RETURN	27	T. Mathieu/ P. Adebo	2x, Last at IND, 10/29/23	92	Jessie Bates	at ATL, 11/26/23
LONGEST FUMBLE RETURN	2	Pete Werner	vs CHI, 11/5/23	0	A. Hooker/ V. Vea, A. Winfield/ A. Huggins	3x, Last at ATL, 11/26/23

2023 BIG GAMES

023 BIG GAMES					
SAINTS					
300-Yard Passers		100-Yard Rushers		100-Yard Receivers	
Derek Carr vs TN, 9/10/23	305		112	Chris Olave	vs TEN, 9/10/23
Derek Carr at HOU, 10/15/23	353		104	Chris Olave	at GB, 9/24/23
Derek Carr vs JAX, 10/19/23	301		153	Rashid Shaheed	at IND, 10/29/23
Derek Carr at IND, 10/29/23	310		114	Chris Olave	at ATL, 11/26/23
Derek Carr at ATL, 11/26/23	304				
PPONENTS					
300-Yard Passers		100-Yard Rushers		100-Yard Receivers	
			114	Chris Godwin	vs TB, 10/1/23
			134	T.J. Hockenson	at MIN, 11/12/23

2023 NEW ORLEANS SAINTS SUPPLEMENTAL STATISTICS

DRIVE ENGINEERING

SAIN	ΓS														
Date	Орр.	Drives	TD	FG	Miss FG	Punt	Bk Punt	Fumble	INT	Downs	Safety	Half	Game	Off.Pts.	Score Pct.
9/10	TEN	12	1	3	0	5	0	1	1	0	0	0	0	16	33.3%
9/18	@CAR	11	2	2	0	5	0	0	1	0	0	0	1	20	36.4%
9/24	@GB	10	1	1	1	7	0	0	0	0	0	0	0	10	20.0%
10/1	TB	11	0	3	0	4	0	2	1	0	0	1	0	9	27.3%
10/8	@NE	14	3	2	0	7	0	0	0	0	0	1	1	27	35.7%
10/15	@HOU	10	1	2	2	3	0	0	1	1	0	0	0	13	30.0%
10/19	JAX	14	2	3	1	4	0	0	1	2	0	1	0	24	35.7%
10/29	@IND	12	5	1	0	4	0	1	0	0	0	1	0	38	50.0%
11/5	CHI	11	2	1	1	2	0	2	3	0	0	0	0	17	27.3%
11/12	@MIN	13	2	1	0	6	0	0	2	0	0	1	1	19	23.1%
11/26	@ATL	10	0	5	1	1	0	1	1	0	0	1	0	15	50.0%
12/3	DET	0	0	0	0	0	0	0	0	0	0	0	0	0	#DIV/0!
12/10	CAR	0	0	0	0	0	0	0	0	0	0	0	0	0	#DIV/0!
12/17	NYG	0	0	0	0	0	0	0	0	0	0	0	0	0	#DIV/0!
12/21	@LAR	0	0	0	0	0	0	0	0	0	0	0	0	0	#DIV/0!
12/31	@TB	0	0	0	0	0	0	0	0	0	0	0	0	0	#DIV/0!
TBD	ATL	0	0	0	0	0	0	0	0	0	0	0	0	0	#DIV/0!
То	tals	128	19	24	6	48	0	7	11	3	0	6	3	208	33.6%

OPP	ONENT	S													
Date	Орр.	Drives	TD	FG	Miss FG	Punt	Bk Punt	Fumble	INT	Downs	Safety	Half	Game	Off.Pts.	Score Pct.
9/10	TEN	12	0	5	0	3	1	0	3	0	0	0	0	15	41.7%
9/18	@CAR	11	1	3	0	5	0	1	0	0	0	1	0	17	36.4%
9/24	@GB	12	2	1	0	4	0	0	1	2	0	1	1	18	25.0%
10/1	TB	11	3	2	0	0	0	0	1	0	0	0	1	26	45.5%
10/8	@NE	14	0	0	1	8	0	1	2	2	0	0	0	0	0.0%
10/15	@HOU	12	2	2	0	5	0	0	1	0	0	1	1	20	33.3%
10/19	JAX	12	3	1	0	5	0	1	0	1	0	0	1	24	33.3%
10/29	@IND	12	3	2	0	5	0	0	1	0	0	0	1	27	41.7%
11/5	CHI	11	3	1	1	4	0	0	0	1	0	1	1	24	36.4%
11/12	@MIN	12	3	2	1	6	0	0	0	0	0	0	0	27	41.7%
11/26	@ATL	9	2	1	0	2	0	0	2	1	0	0	1	17	33.3%
12/3	DET	0	0	0	0	0	0	0	0	0	0	0	0	0	#DIV/0!
12/10	CAR	0	0	0	0	0	0	0	0	0	0	0	0	0	#DIV/0!
12/17	NYG	0	0	0	0	0	0	0	0	0	0	0	0	0	#DIV/0!
12/21	@LAR	0	0	0	0	0	0	0	0	0	0	0	0	0	#DIV/0!
12/31	@TB	0	0	0	0	0	0	0	0	0	0	0	0	0	#DIV/0!
TBD	ATL	0	0	0	0	0	0	0	0	0	0	0	0	0	#DIV/0!
To	tals	128	22	20	3	47	1	3	11	7	0	4	7	215	32.8%

INSIDE THE RED ZONE

SAIN	TS														
Date	Opp.	No.	TD	FG	MFG	INT	Fumble	Downs	Punt	Half	End Reg	Game	TD%	Score Pct.	Points
9/10	TEN	4	1	2	0	0	0	0	0	0	0	1	25%	75%	13
9/18	@CAR	4	2	2	0	0	0	0	0	0	0	0	50%	!00%	20
9/24	@GB	2	1	1	0	0	0	0	0	0	0	0	50%	100%	10
10/1	TB	2	0	2	0	0	0	0	0	0	0	0	0%	100%	6
10/8	@NE	4	3	0	0	0	0	0	0	0	0	1	75%	75%	21
10/15	@HOU	3	0	1	1	0	0	1	0	0	0	0	0%	33.33%	3
10/19	JAX	5	2	2	0	0	0	1	0	0	0	0	40%	80%	21
10/29	@IND	4	3	1	0	0	0	0	0	0	0	0	75%	100%	24
11/5	CHI	5	3	0	0	0	0	1	0	0	1	0	60%	60%	21
11/12	@MIN	2	2	0	0	0	0	0	0	0	0	0	100%	100%	16
11/26	@ATL	5	0	3	0	1	1	0	0	0	0	0	0%	60%	9
12/3	DET	0	0	0	0	0	0	0	0	0	0	0	0	0	0
12/10	CAR	0	0	0	0	0	0	0	0	0	0	0	0	0	0
12/17	NYG	0	0	0	0	0	0	0	0	0	0	0	0	0	0
12/21	@LAR	0	0	0	0	0	0	0	0	0	0	0	0	0	0
12/31	@TB	0	0	0	0	0	0	0	0	0	0	0	0	0	0
TBD	ATL	0	0	0	0	0	0	0	0	0	0	0	0	0	0
То	tals	40	17	14	1	1	1	3	0	0	1	2	42.5%	77.5%	164

OPPO	NENT	S													
Date	Opp.	No.	TD	FG	MFG	INT	Fumble	Downs	Punt	Half	End Reg	Game	TD%	Score Pct.	Points
9/10	TEN	3	0	3	0	0	0	0	0	0	0	0	0%	100%	9
9/18	@CAR	3	1	1	0	0	1	0	0	0	0	0	33.33%	66.67%	11
9/24	@GB	3	2	0	0	0	0	1	0	0	0	0	66.67%	66.67%	15
10/1	TB	4	3	1	0	0	0	0	0	0	0	0	75%	100%	26
10/8	@NE	0	0	0	0	0	0	0	0	0	0	0	0	0	0
10/15	@HOU	4	2	2	0	0	0	0	0	0	0	0	50%	100%	20
10/19	JAX	2	2	0	0	0	0	0	0	0	0	0	100%	100%	14
10/29	@IND	3	2	1	0	0	0	0	0	0	0	0	66.67%	100%	17
11/5	CHI	4	2	1	1	0	0	1	0	0	0	1	50%	75%	17
11/12	@MIN	3	2	1	0	0	0	0	0	0	0	0	66.67%	100%	17
11/26	@ATL	2	1	0	0	1	0	0	0	0	0	0	50%	50%	7
12/3	DET	0	0	0	0	0	0	0	0	0	0	0	0	0	
12/10	CAR	0	0	0	0	0	0	0	0	0	0	0	0	0	
12/17	NYG	0	0	0	0	0	0	0	0	0	0	0	0	0	
12/21	@LAR	0	0	0	0	0	0	0	0	0	0	0	0	0	
12/31	@TB	0	0	0	0	0	0	0	0	0	0	0	0	0	
TBD	ATL	0	0	0	0	0	0	0	0	0	0	0	0	0	
To	tals	31	17	10	1	1	1	2	0	0	0	1	54.8%	87.1%	153

2023 NEW ORLEANS SAINTS SCORING PLAYS

Орр	Qtr	Time	Play	Plays	Yards	Time	Saints	Op
vs TEN	- 1	10:18	B. Grupe 26 yd. Field Goal	9	67	3:22	3	3
vs TEN	2	7:37	B. Grupe 33 yd. Field Goal	7	14	2:!7	6	- 6
vs TEN	3	9:25	B. Grupe 52 yd. Field Goal	7	60	3:30	9	9
vs TEN	3	1:23	R. Shaheed 19 yd. pass from D. Carr	5	33	1:45	16	9
at CAR	1	0:36	B. Grupe 28 yd. Field Goal	15	65	6:28	3	П
at CAR	2	9:52	B. Grupe 23 yd. Field Goal	12	51	4:23	6	
at CAR	3	2:56	T. Jones Jr. 2 yd run	10	75	6:14	13	
at CAR	4	3:14	T. Jones Jr. 2 yd run	6	79	2:16	20	
at GB	1	6:40	J. Graham 8 yd. pass from D. Carr	9	56	4:04	7	Т
at GB	2	10:30	R. Shaheed 76 yd. Punt Return				14	
at GB	2	0:06	B. Grupe 25 yd. Field Goal	14	82	4:24	17	
vs TB	1	9:20	B. Grupe 37 yd. Field Goal	11	56	5:40	3	
vs TB	3	0:49	B. Grupe 32 yd. Field Goal	12	57	7:09	6	
vs TB	4	8:29	B. Grupe 44 yd. Field Goal	14	49	5:02	9	
at NE	1	7:02	T. Mathieu 27 yd. interception return				7	Т
at NE	2	14:23	A. Kamara 2 yd. run	8	62	4:16	14	
at NE	2	10:47	C. Olave 5 yd. pass from D. Carr	5	59	2:35	21	
at NE	3		B. Grupe 54 yd. Field Goal	4	6	2:26	24	T
at NE	4	13:03	F. Moreau 6 vd pass from D. Carr	6	31	3:04	31	
at NE	4	5:43	B. Grupe 53 yd. Field Goal	4	2	1:32	34	1
at HOU	1	0:13	R. Shaheed 34 yd. pass from D. Carr	9	75	3:28	7	т
at HOU	2	0:18	B. Grupe 48 vd. Field Goal	13	46	2:38	10	1
at HOU	3	2:17	B. Grupe 45 yd. Field Goal	10	48	4:44	13	1
vs JAX	1	1:26	B. Grupe 23 yd. Field Goal	6	12	2:10	3	т
vs JAX	2	1:57	B. Grupe 35 yd. Field Goal	8	29	3:44	6	١.
vs JAX	3	9:49	B. Grupe 42 vd. Field Goal	11	52	5:11	9	
vs JAX	4	14:21	T. Hill 1 yd. run	16	75	7:26	16	1
vs JAX	4	6:38	M. Thomas 17 yd. Pass from D. Carr (D. Carr- A. Kamara Pass)	3	53	0:51	24	1
at IND	1	3:44	A. Kamara 18 yd. Pass from D. Carr	7	75	3:12	7	1
at IND	2	7:28	T. Hill 20 yd. run	8	75	4:11	14	١.
at IND	2	5:42	R. Shaheed 58 vd. Pass from D. Carr	2	63	0:42	21	
at IND	3	0:07	A. Kamara 16 vd. run	7	71	3:37	28	
at IND	4	10:49	T. Hill 1 vd. run	8	76	3:53	35	1
at IND	4	0:24	B. Grupe 27 yd. Field Goal	9	58	3:24	38	1 :
vs CHI	1	0:44	C. Olave 8 vd. Pass from D. Carr	10	45	5:04	7	1
vs CHI	2	6:05	T. Hill 2 vd. Pass from D. Carr	11	75	6:47	14	
vs CHI	3	11:43	B. Grupe 55 yd. Field Goal	4	2	1:16	17	
vs CHI	4		J. Johnson 3 yd. Pass from T. Hill	5	47	2:54	24	1
at MIN	1	1:19	B. Grupe 48 yd. Field Goal	10	46	4:58	3	۰
at MIN	3		C. Olave 14 yd. Pass from J. Winston (A. Kamara Run)	10	75	4:43	11	1 :
at MIN	4		A. Perry 15 yd. Pass from J. Winston (A. Kamara Run)	9	56	3:15	19	Ħ
at ATL	1		B. Grupe 25 vd. Field Goal	10	77	3:58	3	۰
at ATL	2		B. Grupe 52 yd. Field Goal	7	41	2:30	6	t
at ATL	2		B. Grupe 41 vd. Field Goal	12	52	5:02	9	t
at ATL	3		B. Grupe 45 yd. Field Goal	14	65	8:13	12	t
at ATL	4		B. Grupe 39 yd. Field Goal	8	54	3:33	15	+:
			13 pass, 7 rush, 2 return, 0 safeties), 24 FGs - 229 pts	- 0	54	0.00	10	+

			ING PLAYS					
Орр	Qtr	Time		Plays	Yards	Time	Saints	
vs TEN	1		N. Folk 50 yd. Field Goal	4	-8	1:16	0	3
vs TEN	1		N. Folk 27 yd. Field Goal	11	66	7:11	3	6
vs TEN	2		N. Folk 31 yd. Field Goal	7	57	2:49	6	9
vs TEN	4		N. Folk 45 yd. Field Goal	12	48	5:11	16	12
vs TEN	4		N. Folk 29 yd. Field Goal	9	62	4:25	16	15
at CAR	1		E. Piniero 52 yd. Field Goal	9	31	4:53	0	3
at CAR	3	9:10	E. Piniero 54 yd. Field Goal	4	5	1:15	6	6
at CAR	4		E. Pineiro 36 yd. Field Goal	11	62	7:17	13	9
at CAR	4	1:16	A. Thielen 3 yd. pass from B. Young (B. young- A. Thielen Pass)	11	75	1:58	20	17
at GB	4	11:00	A Carlson 38 yd. Field Goal	7	46	1:50	17	3
at GB	4		J. Love 1 yd. run (J. Love- S. Toure Pass)	7	80	1:29	17	11
at GB	4	2:56	R. Doubs 8 yd. pass from J. Love	9	80	2:27	17	18
vs TB	2		C. Otton 4 yd. pass from B. Mayfield	17	87	8:51	3	7
vs TB	2	0:19	T. Palmer 1 yd. pass from B. Mayfield	2	6	0:10	3	14
vs TB	4	13:31	C. McLaughlin 51 yd. Field Goal	6	42	2:18	6	17
vs TB	4	3:44	D. Thompkins 5 yd. pass from B. Mayfield (Pass Failed)	10	75	4:45	9	23
vs TB	4	2:24	C. McLaughlin 28 yd. Field Goal	4	9	0:58	9	26
at HOU	1	3:41	D. Schultz 1 yd. pass from C.J. Stroud	6	59	2:15	0	7
at HOU	2	10:28	K. Fairbairn 24 yd. Field Goal	11	70	4:45	7	10
at HOU	2	2:56	R. Woods 6 yd. pass from C.J. Stroud	10	65	6:11	7	17
at HOU	3	7:01	K. Fairbairn 22 yd. Field Goal	6	46	2:09	10	20
vs JAX	1	9:44	T. Etienne 2 yd. run	10	75	5:16	0	7
vs JAX	2	13:09	T. Etienne 17 yd. run	7	75	3:17	3	14
vs JAX	2	0:32	B. McManus 43 yd. Field Goal	10	50	1:25	6	17
vs JAX	3	6:47	F. Oluokun 24 yd. Interception return				9	24
vs JAX	4	3:08	C. Kirk 44 yd. pass from T. Lawrence	2	46	0:37	24	31
at IND	- 1	6:56	M. Pittman 10 yd. Pass from G. Minshew	7	81	4:19	0	7
at IND	2	14:49	M. Gay 20 yd. Field Goal	9	73	3:55	7	10
at IND	2	11:39	Z. Moss 1 yd. run	6	30	2:36	7	17
at IND	2		M. Gay 42 yd. Field Goal	13	51	5:21	21	20
at IND	4		A. Ogletree 33 yd. Pass from G. Minshew	6	75	2:30	35	27
vs CHI	1		C. Kmet 18 yd. Pass from T. Bagent	9	75	3:39	0	7
vs CHI	2		C. Kmet 9 yd. Pass from T. Begent	6	75	2:52	7	14
vs CHI	3	3:27	C. Santos 31 yd. Field Goal	13	62	8:16	17	17
at MIN	1	10:47	G. Joseph 40 yd. Field Goal	8	53	4:13	0	3
at MIN	2	10:14	T. Chandler 2 yd. run	11	75	6:05	3	10
at MIN	2	3:30	J. Dobbs 7 yd. run	9	82	4:41	3	17
at MIN	2	0:16	T. Hockenson 28 yd. Pass from J. Dobbs	7	76	1:31	3	24
at MIN	3	10:09	G. Joseph 33 yd. Field Goal	7	49	2:47	3	27
at ATL	- 1	1:46	J. Bates 92 yd. Interception return				3	7
at ATL	2		B. Robinson 10 yd. run	10	78	5:20	6	14
at ATL	4	9:57	B. Robinson 26 yd, pass from D. Ridder	9	95	5:03	12	21
at ATL	4	1:47	Y. Koo 39 yd. Field Goal	10	54	4:37	15	24
Scoring '	Totals:	20 TDs	(13 pass, 7 rush, 1 returns, 0 safeties), 19 FGs - 198 pts					

GOAL-TO-GO SITUATIONS

SAINTS															
Date	Opp.	No.	TD	FG	MFG	INT	Fumble	Downs	Punt	Half	End Reg	Game	TD%	Score Pct.	Points
9/10	TEN	1	0	0	0	0	0	0	0	0	0	1	0.0%	0.0%	0
9/18	@CAR	3	2	1	0	0	0	0	0	0	0	0	66.7%	100.0%	17
9/24	@GB	1	0	1	0	0	0	0	0	0	0	0	0.0%	100.0%	3
10/1	TB	0	0	0	0	0	0	0	0	0	0	0			0
10/8	@NE	3	3	0	0	0	0	0	0	0	0	0	100.0%	100.0%	21
10/15	@HOU	0	0	0	0	0	0	0	0	0	0	0			0
10/19	JAX	3	1	1	0	0	0	1	0	0	0	0	33.3%	66.7%	10
10/29	@IND	2	1	1	0	0	0	0	0	0	0	0	50.0%	100.0%	10
11/5	CHI	4	3	0	0	0	0	0	0	0	0	1	75.0%	75.0%	21
11/12	@MIN	0	0	0	0	0	0	0	0	0	0	0			0
11/26	@ATL	1	0	1	0	0	0	0	0	0	0	0	0.0%	100.0%	3
12/3	DET														
12/10	CAR														
12/17	NYG														
12/21	@LAR														
12/31	@TB														
TBD	ATL														
Tota	ıls	18	10	5	0	0	0	1	0	0	0	2	55.6%	83.3%	85

OPPONE	NTS														
Date	Opp.	No.	TD	FG	MFG	INT	Fumble	Downs	Punt	Half	End Reg	Game	TD%	Score Pct.	Points
9/10	TEN	0	0	0	0	0	0	0	0	0	0	0			0
9/18	@CAR	1	1	0	0	0	0	0	0	0	0	0	100.0%	100.0%	8
9/24	@GB	1	1	0	0	0	0	0	0	0	0	0	100.0%	100.0%	8
10/1	TB	3	3	0	0	0	0	0	0	0	0	0	100.0%	100.0%	20
10/8	@NE	0	0	0	0	0	0	0	0	0	0	0			0
10/15	@HOU	3	2	1	0	0	0	0	0	0	0	0	66.7%	100.0%	17
10/19	JAX	2	2	0	0	0	0	0	0	0	0	0	100.0%	100.0%	14
10/29	@IND	1	1	0	0	0	0	0	0	0	0	0	100.0%	100.0%	7
11/5	CHI	1	1	0	0	0	0	0	0	0	0	0	100.0%	100%	7
11/12	@MIN	1	1	0	0	0	0	0	0	0	0	0	100.0%	100.0%	7
11/26	@ATL	1	0	0	0	1	0	0	0	0	0	0	0.0%	0.0%	0
12/3	DET														
12/10	CAR														
12/17	NYG														
12/21	@LAR														
12/31	@TB														
TBD	ATL														
Tota	ıls	14	12	1	0	1	0	0	0	0	0	0	85.7%	92.9%	88

		TAKE	AWAYS		GIVE	AWAY	S		
		INT	Fum	Total	INT	Fum	Total	+/-	Rec
9/10	TEN	3	0	3	1	1	2	1	W
9/18	@CAR	0	1	1	1	0	1	0	W
9/24	@GB	1	0	1	0	0	0	1	L
10/1	TB	1	0	1	1	2	3	-2	L
10/8	@NE	2	1	3	0	0	0	3	W
10/15	@HOU	1	0	1	1	1	2	-1	L
10/19	JAX	0	2	2	1	0	1	1	L
10/29	@IND	1	0	1	0	1	1	0	W
11/5	CHI	3	2	5	0	0	0	5	W
11/12	@MIN	0	0	0	2	0	2	-2	L
11/26	@ATL	2	0	2	1	1	2	0	L
12/3	DET								
12/10	CAR								
12/17	NYG								
12/21	@LAR								
12/31	@TB								
TBD	ATL								
Tota	ls	14	6	20	8	6	14	6	(5-6)

SAINIS			
3rd &	Made	Att.	Percent
1	9	15	60.0%
2	8	11	60.0%
3	10	17	58.8%
4	3	11	27.3%
5	4	12	33.3%
6	5	16	31.3%
7	7	15	46.7%
8	7	17	41.2%
9	1	13	7.7%

3rd DOWN CONVERSIONS

OPPONE	NTS		
3rd &	Made	Att.	Percent
1	6	12	50.0%
2	3	10	30.0%
3	4	10	40.0%
4	7	13	53.8%
5	5	13	38.5%
6	8	18	44.4%
7	6	14	42.9%
8	2	9	22.2%
9	1	7	14.3%
10+	10	40	25.0%
Totals	52	146	35.6%

BLOCKS FGs PATs Punts Total Saints 0 0 1 1 Opp. 0 0 0 0

4th DOW	N CON	/ERSI	ONS
	Made	Att.	Pct.
Saints	8	14	57.1%
Opp.	5	11	45.5%

SCORING BY QUARTERS

SAINTS								OPPONE	NTS						
Date	Орр.	1st	2nd	3rd	4th	OT	Total	Date	Орр.	1st	2nd	3rd	4th	OT	Total
9/10	TEN	3	3	10	0		16	9/10	TEN	6	3	0	6		15
9/18	@CAR	3	3	7	7		20	9/18	@CAR	3	0	3	11		17
9/24	@GB	7	10	0	0		17	9/24	@GB	0	0	0	18		18
10/1	TB	3	0	3	3		9	10/1	TB	0	14	0	12		26
10/8	@NE	7	14	3	10		34	10/8	@NE	0	0	0	0		0
10/15	@HOU	7	3	3	0		13	10/15	@HOU	7	10	3	0		20
10/19	JAX	3	3	3	15		24	10/19	JAX	7	10	7	7		31
10/29	@IND	7	14	7	10		38	10/29	@IND	7	13	0	7		27
11/5	CHI	7	7	3	7		24	11/5	CHI	7	7	3	0		17
11/12	@MIN	3	0	8	8		19	11/12	@MIN	3	21	3	0		27
11/26	@ATL	3	6	3	3		15	11/26	@ATL	7	7	0	10		24
12/3	DET						0	12/3	DET						0
12/10	CAR						0	12/10	CAR						0
12/17	NYG						0	12/17	NYG						0
12/21	@LAR						0	12/21	@LAR						0
12/31	@TB						0	12/31	@TB						0
TBD	ATL						0	TBD	ATL						0
Totals		53	63	50	63	0	229	Totals		47	85	19	71	0	222

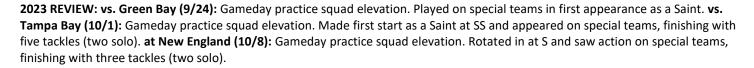
2023 NEW ORLEANS SAINTS TURNOVER TABLE

PONE	O4-	Turnover	Spot*	Result
p TEN		Turnover P. Tappobill intercepted by M. Lattimore		
TEN		R. Tannehill intercepted by M. Lattimore	NO 41	Punt
TEN		R. Tannehill intercepted by M. Maye	NO 1	Field Goal
TEN		R. Tannehill intercepted by P. Adebo	TEN 33	Touchdown
CAR		B. Young fumble (C. Granderson), recovered by P. Adebo	NO 23	Punt
GB		J. Love intercepted by L. Johnson Jr.	NO 38	Punt
TB	2	B. Mayfield intercepted by I. Yiadom	NO 1	Fumble
NE	1	M. Jones intercepted by T. Mathieu, returned for 27 yd. Touchdown	NE 27	Touchdown
NE	3	M. Jones fumble (aborted), recovered by C. Jordan	NE 29	Field Goal
NE	3	M. Jones intercepted by P. Werner	NE 31	Touchdown
HOU	1	C.J. Stroud intercepted by Z. Baun	NO 45	Fumble
JAX	1	C. Kirk fumble (P. Adebo), recovered by C. Granderson	NO 40	Punt
JAX	1	T. Campbell muff punt, recovered by L. Johnson	JAX 19	Field Goal
IND	3	G. Minshew intercepted by P. Adebo	NO 2	Touchdown
CHI	1	T. Bagent intercepted by P. Adebo	50	Touchdown
CHI	3	D. Moore fumble (P. Adebo), recovered by P. Adebo	CHI 39	Field Goal
		· · · · · · ·		
CHI	4	T. Bagent intercepted by M. Maye	CHI 38	Downs
CHI		T. Bagent intercepted by P. Adebo	CHI 46	Punt
CHI		T. Bagent fumble (D. Davis), recovered by P. Werner	CHI 20	End of Game
ATL		D. Ridder intercepted by T. Mathieu	NO 1	End of Half
ATL	3	D. Ridder intercepted by T. Mathieu	NO 28	Fumble
aints Ta	kea	way Totals: 20 Takeaways (14 interceptions, 5 fumbles, 1 muffed kicks), 4	17 points (5 TDs, 4	FG)
		way Totals: 20 Takeaways (14 interceptions, 5 fumbles, 1 muffed kicks), 4	47 points (5 TDs, 4	FG)
AINTS	GIVI	way Totals: 20 Takeaways (14 interceptions, 5 fumbles, 1 muffed kicks), 4 EAWAYS Turnover		FG)
AINTS op	GIVI Qtr	EAWAYS Turnover	Spot*	Result
AINTS op TEN	Qtr	AWAYS Turnover R. Shaheed fumble (A. Hooker), recovered by A. Hooker	Spot* NO 24	Result Field Goal
AINTS op TEN TEN	Qtr 1 2	AWAYS Turnover R. Shaheed fumble (A. Hooker), recovered by A. Hooker D. Carr intercepted by A. Hooker	Spot* NO 24 TEN 12	Result Field Goal End of Half
AINTS op TEN TEN CAR	GIV Qtr 1 2	R. Shaheed fumble (A. Hooker), recovered by A. Hooker D. Carr intercepted by A. Hooker D. Carr intercepted by V. Bell	Spot* NO 24 TEN 12 NO 37	Result Field Goal End of Half Fumble
AINTS OP TEN TEN CAR	Qtr 1 2 2	R. Shaheed fumble (A. Hooker), recovered by A. Hooker D. Carr intercepted by A. Hooker D. Carr intercepted by V. Bell A. Prentice fumble (A. Winfield), recovered by A. Winfield	Spot* NO 24 TEN 12 NO 37 NO 6	Result Field Goal End of Half Fumble Touchdown
AINTS OP TEN TEN CAR TB	Qtr 1 2 2 2	Turnover R. Shaheed fumble (A. Hooker), recovered by A. Hooker D. Carr intercepted by A. Hooker D. Carr intercepted by V. Bell A. Prentice fumble (A. Winfield), recovered by A. Winfield D. Carr fumble (V. Vea), recovered by L. Hall	Spot* NO 24 TEN 12 NO 37 NO 6 NO 19	Result Field Goal End of Half Fumble Touchdown Field Goal
AINTS OP TEN TEN CAR TB TB	1 2 2 2 4 4	Turnover R. Shaheed fumble (A. Hooker), recovered by A. Hooker D. Carr intercepted by A. Hooker D. Carr intercepted by V. Bell A. Prentice fumble (A. Winfield), recovered by A. Winfield D. Carr fumble (V. Vea), recovered by L. Hall J. Winston intercepted by D. Delaney	Spot* NO 24 TEN 12 NO 37 NO 6 NO 19 TB 42	Result Field Goal End of Half Fumble Touchdown Field Goal End of Game
AINTS OP TEN TEN CAR TB TB TB TB	Qtr 1 2 2 2 4 4	Turnover R. Shaheed fumble (A. Hooker), recovered by A. Hooker D. Carr intercepted by A. Hooker D. Carr intercepted by V. Bell A. Prentice fumble (A. Winfield), recovered by A. Winfield D. Carr fumble (V. Vea), recovered by L. Hall J. Winston intercepted by D. Delaney Z. Baun fumble (N. Collins), recovered by T. Howard	Spot* NO 24 TEN 12 NO 37 NO 6 NO 19 TB 42 HOU 45	Result Field Goal End of Half Fumble Touchdown Field Goal End of Game Touchdown
AINTS op TEN TEN CAR TB TB TB TB TH	Qtr 1 2 2 2 4 4 4	Turnover R. Shaheed fumble (A. Hooker), recovered by A. Hooker D. Carr intercepted by A. Hooker D. Carr intercepted by V. Bell A. Prentice fumble (A. Winfield), recovered by A. Winfield D. Carr fumble (V. Vea), recovered by L. Hall J. Winston intercepted by D. Delaney Z. Baun fumble (N. Collins), recovered by T. Howard D. Carr intercepted by S. Nelson	Spot* NO 24 TEN 12 NO 37 NO 6 NO 19 TB 42 HOU 45 HOU 2	Result Field Goal End of Half Fumble Touchdown Field Goal End of Game Touchdown End of Game
AINTS op TEN TEN CAR TB TB TB TB TH	Qtr 1 2 2 4 4 1 4	Turnover R. Shaheed fumble (A. Hooker), recovered by A. Hooker D. Carr intercepted by A. Hooker D. Carr intercepted by V. Bell A. Prentice fumble (A. Winfield), recovered by A. Winfield D. Carr fumble (V. Vea), recovered by L. Hall J. Winston intercepted by D. Delaney Z. Baun fumble (N. Collins), recovered by T. Howard D. Carr intercepted by S. Nelson D. Carr intercepted by F. Oluokun, returned for 24 yd. Touchdown	Spot* NO 24 TEN 12 NO 37 NO 6 NO 19 TB 42 HOU 45	Result Field Goal End of Half Fumble Touchdown Field Goal End of Game Touchdown
AINTS OP TEN TEN CAR TB TB	Qtr 1 2 2 4 4 1 4	Turnover R. Shaheed fumble (A. Hooker), recovered by A. Hooker D. Carr intercepted by A. Hooker D. Carr intercepted by V. Bell A. Prentice fumble (A. Winfield), recovered by A. Winfield D. Carr fumble (V. Vea), recovered by L. Hall J. Winston intercepted by D. Delaney Z. Baun fumble (N. Collins), recovered by T. Howard D. Carr intercepted by S. Nelson	Spot* NO 24 TEN 12 NO 37 NO 6 NO 19 TB 42 HOU 45 HOU 2 NO 24 NO 30	Result Field Goal End of Half Fumble Touchdown Field Goal End of Game Touchdown End of Game Touchdown Touchdown Touchdown
AINTS OP TEN	9 Qtr 2 2 4 4 4 1 4 3 2 2	Turnover R. Shaheed fumble (A. Hooker), recovered by A. Hooker D. Carr intercepted by A. Hooker D. Carr intercepted by V. Bell A. Prentice fumble (A. Winfield), recovered by A. Winfield D. Carr fumble (V. Vea), recovered by L. Hall J. Winston intercepted by D. Delaney Z. Baun fumble (N. Collins), recovered by T. Howard D. Carr intercepted by S. Nelson D. Carr intercepted by F. Oluokun, returned for 24 yd. Touchdown	Spot* NO 24 TEN 12 NO 37 NO 6 NO 19 TB 42 HOU 45 HOU 2 NO 24	Result Field Goal End of Half Fumble Touchdown Field Goal End of Game Touchdown End of Game Touchdown Touchdown Touchdown
AINTS OP TEN	Qtr 1 2 2 2 4 4 4 3 2 4	R. Shaheed fumble (A. Hooker), recovered by A. Hooker D. Carr intercepted by A. Hooker D. Carr intercepted by V. Bell A. Prentice fumble (A. Winfield), recovered by A. Winfield D. Carr fumble (V. Vea), recovered by L. Hall J. Winston intercepted by D. Delaney Z. Baun fumble (N. Collins), recovered by T. Howard D. Carr intercepted by S. Nelson D. Carr intercepted by F. Oluokun, returned for 24 yd. Touchdown D. Carr fumble (D. Buckner), recovered by D. Odeyingbo	Spot* NO 24 TEN 12 NO 37 NO 6 NO 19 TB 42 HOU 45 HOU 2 NO 24 NO 30	Result Field Goal End of Half Fumble Touchdown Field Goal End of Game Touchdown End of Game Touchdown Touchdown Touchdown
AINTS OP TEN	Qtr 1 2 2 2 4 4 4 3 2 4	Turnover R. Shaheed fumble (A. Hooker), recovered by A. Hooker D. Carr intercepted by A. Hooker D. Carr intercepted by V. Bell A. Prentice fumble (A. Winfield), recovered by A. Winfield D. Carr fumble (V. Vea), recovered by L. Hall J. Winston intercepted by D. Delaney Z. Baun fumble (N. Collins), recovered by T. Howard D. Carr intercepted by S. Nelson D. Carr intercepted by F. Oluokun, returned for 24 yd. Touchdown D. Carr fumble (D. Buckner), recovered by D. Odeyingbo J. Winston intercepted by M. Blackmon J. Winston intercepted by B. Murphy	Spot* NO 24 TEN 12 NO 37 NO 6 NO 19 TB 42 HOU 45 HOU 2 NO 24 NO 30 MIN 18	Result Field Goal End of Half Fumble Touchdown Field Goal End of Game Touchdown End of Game Touchdown Touchdown Touchdown Punt
AINTS OP FITEN FITEN FOR	9 Qtr 1 2 2 2 4 4 4 3 2 2 4 4 4 4 4 4 4 4 4 4 4	R. Shaheed fumble (A. Hooker), recovered by A. Hooker D. Carr intercepted by A. Hooker D. Carr intercepted by V. Bell A. Prentice fumble (A. Winfield), recovered by A. Winfield D. Carr fumble (V. Vea), recovered by L. Hall J. Winston intercepted by D. Delaney Z. Baun fumble (N. Collins), recovered by T. Howard D. Carr intercepted by S. Nelson D. Carr intercepted by F. Oluokun, returned for 24 yd. Touchdown D. Carr fumble (D. Buckner), recovered by D. Odeyingbo J. Winston intercepted by M. Blackmon J. Winston intercepted by B. Murphy D. Carr intercepted by J. Bates, returned for 92 yd. Touchdown	Spot* NO 24 TEN 12 NO 37 NO 6 NO 19 TB 42 HOU 45 HOU 2 NO 24 NO 30 MIN 18 MIN 9 ATL 8	Result Field Goal End of Half Fumble Touchdown Field Goal End of Game Touchdown End of Game Touchdown Touchdown Punt Punt Touchdown
AINTS OP GENERAL TEN GENERAL T	9 Qtr 1 2 2 2 4 4 1 4 3 2 4 4 1 1	Turnover R. Shaheed fumble (A. Hooker), recovered by A. Hooker D. Carr intercepted by A. Hooker D. Carr intercepted by V. Bell A. Prentice fumble (A. Winfield), recovered by A. Winfield D. Carr fumble (V. Vea), recovered by L. Hall J. Winston intercepted by D. Delaney Z. Baun fumble (N. Collins), recovered by T. Howard D. Carr intercepted by S. Nelson D. Carr intercepted by F. Oluokun, returned for 24 yd. Touchdown D. Carr fumble (D. Buckner), recovered by D. Odeyingbo J. Winston intercepted by M. Blackmon J. Winston intercepted by B. Murphy	Spot* NO 24 TEN 12 NO 37 NO 6 NO 19 TB 42 HOU 45 HOU 2 NO 24 NO 30 MIN 18 MIN 9	Result Field Goal End of Half Fumble Touchdown Field Goal End of Game Touchdown End of Game Touchdown Touchdown Touchdown Punt Punt
AINTS OP FITEN FITEN FOR	9 Qtr 1 2 2 2 4 4 1 4 3 2 4 4 1 1	R. Shaheed fumble (A. Hooker), recovered by A. Hooker D. Carr intercepted by A. Hooker D. Carr intercepted by V. Bell A. Prentice fumble (A. Winfield), recovered by A. Winfield D. Carr fumble (V. Vea), recovered by L. Hall J. Winston intercepted by D. Delaney Z. Baun fumble (N. Collins), recovered by T. Howard D. Carr intercepted by S. Nelson D. Carr intercepted by F. Oluokun, returned for 24 yd. Touchdown D. Carr fumble (D. Buckner), recovered by D. Odeyingbo J. Winston intercepted by M. Blackmon J. Winston intercepted by B. Murphy D. Carr intercepted by J. Bates, returned for 92 yd. Touchdown	Spot* NO 24 TEN 12 NO 37 NO 6 NO 19 TB 42 HOU 45 HOU 2 NO 24 NO 30 MIN 18 MIN 9 ATL 8	Result Field Goal End of Half Fumble Touchdown Field Goal End of Game Touchdown End of Game Touchdown Touchdown Punt Punt Touchdown
AINTS OP FITEN FITEN FOR	9 Qtr 1 2 2 2 4 4 1 4 3 2 4 4 1 1	R. Shaheed fumble (A. Hooker), recovered by A. Hooker D. Carr intercepted by A. Hooker D. Carr intercepted by V. Bell A. Prentice fumble (A. Winfield), recovered by A. Winfield D. Carr fumble (V. Vea), recovered by L. Hall J. Winston intercepted by D. Delaney Z. Baun fumble (N. Collins), recovered by T. Howard D. Carr intercepted by S. Nelson D. Carr intercepted by F. Oluokun, returned for 24 yd. Touchdown D. Carr fumble (D. Buckner), recovered by D. Odeyingbo J. Winston intercepted by M. Blackmon J. Winston intercepted by B. Murphy D. Carr intercepted by J. Bates, returned for 92 yd. Touchdown	Spot* NO 24 TEN 12 NO 37 NO 6 NO 19 TB 42 HOU 45 HOU 2 NO 24 NO 30 MIN 18 MIN 9 ATL 8	Result Field Goal End of Half Fumble Touchdown Field Goal End of Game Touchdown End of Game Touchdown Touchdown Punt Punt Touchdown
AINTS OP FITEN FITEN FOR	9 Qtr 1 2 2 2 4 4 1 4 3 2 4 4 1 1	R. Shaheed fumble (A. Hooker), recovered by A. Hooker D. Carr intercepted by A. Hooker D. Carr intercepted by V. Bell A. Prentice fumble (A. Winfield), recovered by A. Winfield D. Carr fumble (V. Vea), recovered by L. Hall J. Winston intercepted by D. Delaney Z. Baun fumble (N. Collins), recovered by T. Howard D. Carr intercepted by S. Nelson D. Carr intercepted by F. Oluokun, returned for 24 yd. Touchdown D. Carr fumble (D. Buckner), recovered by D. Odeyingbo J. Winston intercepted by M. Blackmon J. Winston intercepted by B. Murphy D. Carr intercepted by J. Bates, returned for 92 yd. Touchdown	Spot* NO 24 TEN 12 NO 37 NO 6 NO 19 TB 42 HOU 45 HOU 2 NO 24 NO 30 MIN 18 MIN 9 ATL 8	Result Field Goal End of Half Fumble Touchdown Field Goal End of Game Touchdown End of Game Touchdown Touchdown Punt Punt Touchdown
AINTS OP FITEN FITEN FOR	9 Qtr 1 2 2 2 4 4 1 4 3 2 4 4 1 1	R. Shaheed fumble (A. Hooker), recovered by A. Hooker D. Carr intercepted by A. Hooker D. Carr intercepted by V. Bell A. Prentice fumble (A. Winfield), recovered by A. Winfield D. Carr fumble (V. Vea), recovered by L. Hall J. Winston intercepted by D. Delaney Z. Baun fumble (N. Collins), recovered by T. Howard D. Carr intercepted by S. Nelson D. Carr intercepted by F. Oluokun, returned for 24 yd. Touchdown D. Carr fumble (D. Buckner), recovered by D. Odeyingbo J. Winston intercepted by M. Blackmon J. Winston intercepted by B. Murphy D. Carr intercepted by J. Bates, returned for 92 yd. Touchdown	Spot* NO 24 TEN 12 NO 37 NO 6 NO 19 TB 42 HOU 45 HOU 2 NO 24 NO 30 MIN 18 MIN 9 ATL 8	Result Field Goal End of Half Fumble Touchdown Field Goal End of Game Touchdown End of Game Touchdown Touchdown Punt Punt Touchdown
AINTS OP FITEN FITEN FOR	9 Qtr 1 2 2 2 4 4 1 4 3 2 4 4 1 1	R. Shaheed fumble (A. Hooker), recovered by A. Hooker D. Carr intercepted by A. Hooker D. Carr intercepted by V. Bell A. Prentice fumble (A. Winfield), recovered by A. Winfield D. Carr fumble (V. Vea), recovered by L. Hall J. Winston intercepted by D. Delaney Z. Baun fumble (N. Collins), recovered by T. Howard D. Carr intercepted by S. Nelson D. Carr intercepted by F. Oluokun, returned for 24 yd. Touchdown D. Carr fumble (D. Buckner), recovered by D. Odeyingbo J. Winston intercepted by M. Blackmon J. Winston intercepted by B. Murphy D. Carr intercepted by J. Bates, returned for 92 yd. Touchdown	Spot* NO 24 TEN 12 NO 37 NO 6 NO 19 TB 42 HOU 45 HOU 2 NO 24 NO 30 MIN 18 MIN 9 ATL 8	Result Field Goal End of Half Fumble Touchdown Field Goal End of Game Touchdown End of Game Touchdown Touchdown Punt Punt Touchdown
AINTS OP FITEN FITEN FOR	9 Qtr 1 2 2 2 4 4 1 4 3 2 4 4 1 1	R. Shaheed fumble (A. Hooker), recovered by A. Hooker D. Carr intercepted by A. Hooker D. Carr intercepted by V. Bell A. Prentice fumble (A. Winfield), recovered by A. Winfield D. Carr fumble (V. Vea), recovered by L. Hall J. Winston intercepted by D. Delaney Z. Baun fumble (N. Collins), recovered by T. Howard D. Carr intercepted by S. Nelson D. Carr intercepted by F. Oluokun, returned for 24 yd. Touchdown D. Carr fumble (D. Buckner), recovered by D. Odeyingbo J. Winston intercepted by M. Blackmon J. Winston intercepted by B. Murphy D. Carr intercepted by J. Bates, returned for 92 yd. Touchdown	Spot* NO 24 TEN 12 NO 37 NO 6 NO 19 TB 42 HOU 45 HOU 2 NO 24 NO 30 MIN 18 MIN 9 ATL 8	Result Field Goal End of Half Fumble Touchdown Field Goal End of Game Touchdown End of Game Touchdown Touchdown Punt Punt Touchdown
AINTS OP FITEN FITEN FOR	9 Qtr 1 2 2 2 4 4 1 4 3 2 4 4 1 1	R. Shaheed fumble (A. Hooker), recovered by A. Hooker D. Carr intercepted by A. Hooker D. Carr intercepted by V. Bell A. Prentice fumble (A. Winfield), recovered by A. Winfield D. Carr fumble (V. Vea), recovered by L. Hall J. Winston intercepted by D. Delaney Z. Baun fumble (N. Collins), recovered by T. Howard D. Carr intercepted by S. Nelson D. Carr intercepted by F. Oluokun, returned for 24 yd. Touchdown D. Carr fumble (D. Buckner), recovered by D. Odeyingbo J. Winston intercepted by M. Blackmon J. Winston intercepted by B. Murphy D. Carr intercepted by J. Bates, returned for 92 yd. Touchdown	Spot* NO 24 TEN 12 NO 37 NO 6 NO 19 TB 42 HOU 45 HOU 2 NO 24 NO 30 MIN 18 MIN 9 ATL 8	Result Field Goal End of Half Fumble Touchdown Field Goal End of Game Touchdown End of Game Touchdown Touchdown Punt Punt Touchdown
AINTS OP FITEN FITEN FOR	9 Qtr 1 2 2 2 4 4 1 4 3 2 4 4 1 1	R. Shaheed fumble (A. Hooker), recovered by A. Hooker D. Carr intercepted by A. Hooker D. Carr intercepted by V. Bell A. Prentice fumble (A. Winfield), recovered by A. Winfield D. Carr fumble (V. Vea), recovered by L. Hall J. Winston intercepted by D. Delaney Z. Baun fumble (N. Collins), recovered by T. Howard D. Carr intercepted by S. Nelson D. Carr intercepted by F. Oluokun, returned for 24 yd. Touchdown D. Carr fumble (D. Buckner), recovered by D. Odeyingbo J. Winston intercepted by M. Blackmon J. Winston intercepted by B. Murphy D. Carr intercepted by J. Bates, returned for 92 yd. Touchdown	Spot* NO 24 TEN 12 NO 37 NO 6 NO 19 TB 42 HOU 45 HOU 2 NO 24 NO 30 MIN 18 MIN 9 ATL 8	Result Field Goal End of Half Fumble Touchdown Field Goal End of Game Touchdown End of Game Touchdown Touchdown Punt Punt Touchdown
AINTS DP TEN TEN TEN TEN THE	9 Qtr 1 2 2 2 4 4 1 4 3 2 4 4 1 1	R. Shaheed fumble (A. Hooker), recovered by A. Hooker D. Carr intercepted by A. Hooker D. Carr intercepted by V. Bell A. Prentice fumble (A. Winfield), recovered by A. Winfield D. Carr fumble (V. Vea), recovered by L. Hall J. Winston intercepted by D. Delaney Z. Baun fumble (N. Collins), recovered by T. Howard D. Carr intercepted by S. Nelson D. Carr intercepted by F. Oluokun, returned for 24 yd. Touchdown D. Carr fumble (D. Buckner), recovered by D. Odeyingbo J. Winston intercepted by M. Blackmon J. Winston intercepted by B. Murphy D. Carr intercepted by J. Bates, returned for 92 yd. Touchdown	Spot* NO 24 TEN 12 NO 37 NO 6 NO 19 TB 42 HOU 45 HOU 2 NO 24 NO 30 MIN 18 MIN 9 ATL 8	Result Field Goal End of Half Fumble Touchdown Field Goal End of Game Touchdown End of Game Touchdown Touchdown Punt Punt Touchdown
TEN TEN TEN TEN TEN TB TB TB HOU HOU JAX IND MIN MIN ATL	9 Qtr 1 2 2 2 4 4 1 4 3 2 4 4 1 1	R. Shaheed fumble (A. Hooker), recovered by A. Hooker D. Carr intercepted by A. Hooker D. Carr intercepted by V. Bell A. Prentice fumble (A. Winfield), recovered by A. Winfield D. Carr fumble (V. Vea), recovered by L. Hall J. Winston intercepted by D. Delaney Z. Baun fumble (N. Collins), recovered by T. Howard D. Carr intercepted by S. Nelson D. Carr intercepted by F. Oluokun, returned for 24 yd. Touchdown D. Carr fumble (D. Buckner), recovered by D. Odeyingbo J. Winston intercepted by M. Blackmon J. Winston intercepted by B. Murphy D. Carr intercepted by J. Bates, returned for 92 yd. Touchdown	Spot* NO 24 TEN 12 NO 37 NO 6 NO 19 TB 42 HOU 45 HOU 2 NO 24 NO 30 MIN 18 MIN 9 ATL 8	Result Field Goal End of Half Fumble Touchdown Field Goal End of Game Touchdown End of Game Touchdown Touchdown Punt Punt Touchdown

24 Johnathan Abram

Pos.: S Ht.: 6-0 Wt.: 205 Exp.: 5 College: Mississippi State

Regular Season Career GP/GS: (46/37); **2023:** (3/1)



ADDITIONAL STATS: Special Teams Tackles — (2020, 7), (2021, 2), (2022, 2); **Total: 11**.

CAREER HIGHS: Tackles -13, at Carolina (9/13/20); **Solo Tackles** -9 (2x), last vs. LA Chargers (9/11/22); **Fumble Recoveries** -1 (2x), last vs. Philadelphia (10/24/21); **Special Teams Tackles** -3, at LA Chargers (11/8/20); **Passes Defensed** -1 (14x), last at NY Jets (1/1/23); **Interceptions** -1 (3x), last at Denver (10/17/21).

24 S J	24 S Jonathan Abram														
Date	Орр.	GP	ST	Solo	Ast	Total	Sac	k/Yds	INT	/Yds	PD	FF	FR		
9/24	@GB	Х		0	0	0	0.0	0.0	0	0	0	0	0		
10/1	ТВ	Х	Х	1	4	5	0.0	0.0	0	0	0	0	0		
10/8	@NE	Х		2	1	3	0.0	0.0	0	0	0	0	0		
2023	Season	3	1	3	5	8	0.0	0.0	0	0	0	0	0		
Saints	Career	3	1	3	5	8	0.0	0.0	0	0	0	0	0		
Caree	r Totals	46	37	165	99	264	0.0	0.0	3	35	14	0	2		

29 Paulson Adebo

Pos.: CB Ht.: 6-1 Wt.: 192 Exp.: 3 College: Stanford

Regular Season Career GP/GS: (39/38); **2023:** (9/9)

2023 REVIEW: vs. Tennessee (9/10): Started at LCB. Recorded two solo tackles, a pass defense, and delivered a crucial interception off QB Ryan Tannehill in the second half, as the secondary helped force Tannehill to have a career-low 28.8 passer rating. at Carolina (9/18): Started at LCB and recorded four tackles (three solo) and had his first career fumble recovery off a strip sack by DE Carl Granderson. at Green Bay (9/24): Inactive (hamstring). vs. Tampa Bay (10/1): Inactive (hamstring). at New England (10/8): Started at LCB, recording three solo tackles and two pass breakups. Helped lead the Saints defense to a 34-0 shutout win against the Patriots in their own stadium in franchise history with New Orleans surrendering only 111 net passing yards. at Houston (10/15): Started at LCB, recording one solo tackle. vs. Jacksonville (10/19): Started at LCB. Finished with a team-high seven tackles (five solo), two pass breakups, and forced his first career fumble. at Indianapolis (10/29): Started at LCB. Finished with three solo tackles, a 31-yard interception return, and a career-high three pass breakups. Adebo's third quarter interception, the fifth of his career, set-up a key touchdown drive to help the Saints pull away from Indianapolis. vs. Chicago (11/5): Started at LCB and had a career day, finishing with seven tackles (five solo), two interceptions, three passes defensed, a forced fumble and a fumble recovery. Adebo's two interceptions marked a single-game career best, bringing his total to four interceptions on the 2023 season, also marking a careerhigh. Contest marked the first time in his career that Adebo has recorded an interception in back to back weeks. Adebo also set a new career mark in passes defensed in a season with 11 total after nine weeks of action. Adebo's efforts helped lead the defense to force five turnovers for the first time since 2020 regular season finale at Carolina, where the Black and Gold had a five-interception performance. Named NFC Defensive Player of the Week. at Minnesota (11/12): Started at LCB, finishing with a career-high nine tackles (five solo) and two pass breakups. at Atlanta (11/26): Started at LCB, recorded four solo tackles.

ADDITIONAL STATS: Special Teams Tackles — (2021, 3); **Total: 3**.





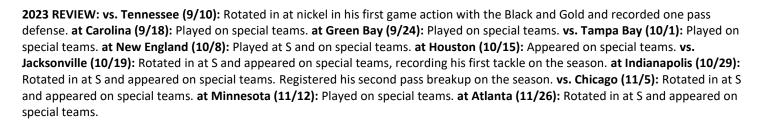
CAREER HIGHS: Tackles -9, at Minnesota (11/12/23); Solo Tackles -8, vs. Minnesota (10/2/22); Special Teams Tackles -1 (3x), last vs. Miami (12/27/21); Passes Defensed -3 (2x), vs. Chicago (11/5/23) and at Indianapolis (10/29/23); Interceptions -2, vs. Chicago (11/5/23); Forced Fumbles -1 (2x), vs. Chicago (11/5/23) and vs. Jacksonville (10/19/23); Fumble Recoveries -1 (2x), vs. Chicago (11/5/23) and at Carolina (9/18/23).

29 CB	Paulson A	Adebo)											
Date	Орр.	GP	ST	Solo	Ast	Total	Sac	k/Yds	INT	/Yds	PD	FF	FR	
9/10	TEN	Х	Х	2	0	2	0.0	0.0	1	0	1	0	0	
9/18	@CAR	Х	X X 3 1 4 0.0 0.0 0 0 0 0 1											
9/24	@GB						I	nactive	•					
10/1	TB						I	nactive	•					
10/8	@NE	Х	Х	3	0	3	0.0	0.0	0	0	2	0	0	
10/15	@HOU	Х	Х	1	0	1	0.0	0.0	0	0	0	0	0	
10/19	JAX	Х	Х	5	2	7	0.0	0.0	0	0	2	1	0	
10/29	@IND	Х	Х	3	0	3	0.0	0.0	1	31	3	0	0	
11/5	CHI	Х	Х	5	2	7	0.0	0.0	2	5	3	1	1	
11/12	@MIN	Х	Х	5	4	9	0.0	0.0	0	0	2	0	0	
11/26	@ATL	Х	Х	4	0	4	0.0	0.0	0	0	0	0	0	
2023	Season	9	9	31	9	40	0.0	0.0	4	36	13	2	2	
Caree	r Totals	39	38	136	27	163	0.0	0.0	7	86	28	2	2	

0 Ugo Amadi

Pos.: S Ht.: 5-9 Wt.: 205 Exp.: 5 College: Oregon

Regular Season Career GP/GS: (61/12); 2023: (11/0)



ADDITIONAL STATS: Special Teams Tackles — (2019, 10), (2020, 5), (2021, 3), (2022, 1); Total: 19.

CAREER HIGHS: Tackles -9, vs. Jacksonville (10/31/21); **Solo Tackles** -8 (2x), last vs. Jacksonville (10/31/21); **Special Teams Tackles** -2, vs. Arizona (12/22/19); **Passes Defensed** -2 (4x), last at Houston (12/21/21); **Interceptions** -1, vs. Detroit (1/2/22).



0 S Ug	go Amadi												
Date	Орр.	GP	ST	Solo	Ast	Total	Sac	k/Yds	INT	/Yds	PD	FF	FR
9/10	TEN	Χ		0	0	0	0.0	0.0	0	0	1	0	0
9/18	@CAR	Χ		0	0	0	0.0	0.0	0	0	0	0	0
9/24	@GB	Χ		0	0	0	0.0	0.0	0	0	0	0	0
10/1	TB	Χ		0	0	0	0.0	0.0	0	0	0	0	0
10/8	@NE	Χ		0	0	0	0.0	0.0	0	0	0	0	0
10/15	@HOU	Χ		0	0	0	0.0	0.0	0	0	0	0	0
10/19	JAX	Х		1	0	1	0.0	0.0	0	0	0	0	0
10/29	@IND	Χ		0	0	0	0.0	0.0	0	0	1	0	0
11/5	CHI	Χ		0	0	0	0.0	0.0	0	0	0	0	0
11/12	@MIN	Х		0	0	0	0.0	0.0	0	0	0	0	0
11/26	@ATL	Х		0	0	0	0.0	0.0	0	0	0	0	0
2023	Season	11	0	1	0	1	0.0	0.0	0	0	2	0	0
Saints	Career	11	0	1	0	1	0.0	0.0	0	0	2	0	0
Caree	r Totals	61	12	93	20	113	0.0	0.0	1	12	15	2	0

53 Zack Baun

Pos.: LB Ht.: 6-3 Wt.: 225 Exp.: 4 College: Wisconsin



Regular Season Career GP/GS: (56/13); **2023:** (11/5)

2023 REVIEW: vs. Tennessee (9/10): Started at SLB and played on special teams. Put his hands on the ball to set up a one-yard punt. at Carolina (9/18): Started at SLB and played on special teams. at Green Bay (9/24): Rotated in at SLB and on special teams. vs. Tampa Bay (10/1): Started at SLB and played on special teams. Finished with four tackles (three solo). at New England (10/8): Played in 50th NFL game, rotating in at LB and on special teams. at Houston (10/15): Started at SLB, finishing with five tackles (two solo), his first career pass breakup, and recorded his first career interception off QB C.J. Stroud, also losing a fumble on the interception return. vs. Jacksonville (10/19): Rotated in at LB and appeared on special teams. Finished with three tackles (two solo). at Indianapolis (10/29): Rotated in at LB and saw action on special teams. Finished with two solo tackles. at Minnesota (11/12): Rotated in at LB and saw action on special teams, finishing with two tackles. at Atlanta (11/26): Rotated in at LB and saw action on special teams. Finished with two tackles (one solo) including one tackle for loss.

ADDITIONAL STATS: Special Teams Tackles – (2020, 4), (2021, 8) (2022, 8); **Total: 20**; **Blocked Field Goal Recoveries** – (2021, 1).

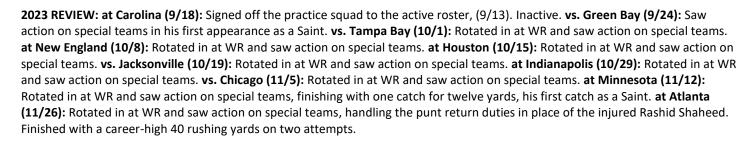
CAREER HIGHS: Tackles -7 (2x), last vs. Miami (12/27/21); **Solo Tackles** -6, last vs. Miami (12/27/21); **Special Teams Tackles** -2 (3x), last vs. Cincinnati (10/16/22); **Passes Defensed** -1, at Houston (10/15/23); **Interceptions** -1, at Houston (10/15/23).

53 LB	Zack Bau	n											
Date	Орр.	G	ST	Solo	Ast	Total	Sac	k/Yds	INT	/Yds	PD	FF	FR
9/10	TEN	Χ	Х	0	0	0	0.0	0.0	0	0	0	0	0
9/18	@CAR	Х	Х	0	0	0	0.0	0.0	0	0	0	0	0
9/24	@GB	Х		0	0	0	0.0	0.0	0	0	0	0	0
10/1	TB	Х	Х	3	1	4	0.0	0.0	0	0	0	0	0
10/8	@NE	Х		0	0	0	0.0	0.0	0	0	0	0	0
10/15	@HOU	Х	Х	2	3	5	0.0	0.0	1	10	1	0	0
10/19	JAX	Х		2	1	3	0.0	0.0	0	0	0	0	0
10/29	@IND	Х		0	0	0	0.0	0.0	0	0	0	0	0
11/5	CHI	Х	Х	2	0	2	0.0	0.0	0	0	0	0	0
11/12	@MIN	Х		0	2	2	0.0	0.0	0	0	0	0	0
11/26	@ATL	Х		1	1	2	0.0	0.0	0	0	0	0	0
2023	Season	11	5	10	8	18	0.0	0.0	1	10	1	0	0
Caree	r Totals	56	13	35	21	56	0.0	0.0	1	10	1	0	0

5 Lynn Bowden Jr.

Pos.: WR Ht.: 6-1 Wt.: 204 Exp.: 3 College: Kentucky

Regular Season Career GP/GS: (20/4); 2023: (9/0)



ADDITIONAL STATS: Rushing Yards — (2020, 32), (2023, 40); **Total: 72**.

CAREER HIGHS: Receptions - 8, at Buffalo (1/3/21); **Receiving Yards** - 82, vs. Kansas City (12/13/20); **Long Reception** - 22, vs. Kansas City (12/13/22); **Rushing Yards** - 40, at Atlanta (11/26/23); **Long Rush** - 29, at Atlanta (11/26/23).

5 WR I	ynn Bov	vden	Jr.					
					Rec	eiving	l	
Date	Орр.	GP	ST	Rec	Yds	Avg.	Lg	TD
9/18	@CAR		-	li	nactive)		
9/24	@GB	Х		0	0	0.0	0	0
10/1	ТВ	Х		0	0	0.0	0	0
10/8	@NE	Х		0	0	0.0	0	0
10/15	@HOU	Х		0	0	0.0	0	0
10/19	JAX	Х		0	0	0.0	0	0
10/29	@IND	Х		0	0	0.0	0	0
11/5	CHI	Х		0	0	0.0	0	0
11/12	@MIN	Х		1	12	12.0	12	0
11/26	@ATL	Х		0	0	0.0	0	0
2023 5	eason	9	0	1	12	12.0	12	0
Saints	Career	9	0	1	12	12.0	12	0
Career	Totals	20	4	29	223	7.7	22	0



90 Bryan Bresee

Pos.: DT Ht.: 6-5 Wt.: 305 Exp.: R College: Clemson

₹

Regular Season Career GP/GS: (11/0); **2023:** (11/0)

2023 REVIEW: vs. Tennessee (9/10): Played at DT in NFL debut, recording one assisted tackle, two QB hurries and a half-sack. at Carolina (9/18): Played at DT and registered a QB hurry. at Green Bay (9/24): Played at DT and on special teams. Registered two solo tackles and a pass defense. vs. Tampa Bay (10/1): Played at DT. Finished with a four tackles (three solo), three stops for loss, a QB hit and his first full sack. at New England (10/8): Rotated in at DT. at Houston (10/15): Rotated in at DT. vs. Jacksonville (10/19): Rotated in at DT, finishing with one pass breakup. at Indianapolis (10/29): Rotated at DT, recording two tackles (one solo) and a season-high two pass breakups. vs. Chicago (11/5): Rotated at DT, finishing with three tackles (one solo) and a pass breakup. at Minnesota (11/12): Rotated at DT, finishing with one solo tackle for a loss. at Atlanta (11/26): Rotated in at DT, recording three tackles and one pass breakup.

CAREER HIGHS: Tackles -4, vs. Tampa Bay (10/1/23); **Solo Tackles** -3, vs. Tampa Bay (10/1/23); **Tackles For Loss** -3, vs. Tampa Bay (10/1/23); **Sacks** -1, vs. Tampa Bay (10/1/23); **Passes Defensed** -2, at Indianapolis (10/29/23).

90 DT	Bryan Bre	see											
Date	Opp.	GP	ST	Solo	Ast	Total	Sac	k/Yds	INT	/Yds	PD	FF	FR
9/10	TEN	Х		0	1	1	0.5	4.0	0	0	0	0	0
9/18	@CAR	Х		0	0	0	0.0	0.0	0	0	0	0	0
9/24	@GB	Х		2	0	2	0.0	0.0	0	0	1	0	0
10/1	ТВ	Х		3	1	4	1.0	7.0	0	0	0	0	0
10/8	@NE	Х		0	0	0	0.0	0.0	0	0	0	0	0
10/15	@HOU	Х		0	0	0	0.0	0.0	0	0	0	0	0
10/19	JAX	Х		0	0	0	0.0	0.0	0	0	1	0	0
10/29	@IND	Х		1	1	2	0.0	0.0	0	0	2	0	0
11/5	СНІ	Х		1	2	3	0.0	0.0	0	0	1	0	0
11/12	@MIN	Х		1	0	1	0.0	0.0	0	0	0	0	0
11/26	@ATL	Х		0	3	3	0.0	0.0	0	0	1	0	0
2023	Season	11	0	8	8	16	1.5	11.0	0	0	6	0	0
Caree	r Totals	11	0	8	8	16	1.5	11.0	0	0	6	0	0

10 Marquez Callaway

Pos.: WR Ht.: 6-2 Wt.: 204 Exp.: 4 College: Tennessee



Regular Season Career GP/GS: (42/17); **2023:** (0/0)

2023 REVIEW: Signed to the practice squad, (11/20).

ADDITIONAL STATS: Punt Return Yards — (2021, 122), (2022, 27); Total: 149; Special Teams Tackles — (2020 1); Special Teams Fumble Recoveries — 2, vs. San Francisco (11/15/20).

CAREER HIGHS: Receptions — 8, vs. Carolina (10/25/20); Receiving Yards — 112, at Tampa Bay (12/19/21); Long Reception — 58, vs. N.Y. Giants (10/3/21); Receiving TDs — 2, at Washington (10/10/21); Punt Returns — 6, vs. L.A. Chargers (10/12/20); Punt Return Yards — 69, vs. L.A. Chargers (10/12/20); Long Punt Return — 19 (2x), last at Denver (11/29/20); Kickoff Returns — 2, vs. L.A. Chargers (10/12/20); Kickoff Return Yards — 57, vs. L.A. Chargers (10/12/20); Long Kickoff Return — 29, vs. L.A. Chargers (10/12/20); All Purpose Yards — 160, vs. L.A. Chargers (10/12/20); Special Teams Tackles — 1, vs. Atlanta (11/22/20); Special Teams Fumble Recoveries — 2, vs. San Francisco (11/15/20).

10 WR	Marquez	Calla	way					
					Rec	eiving		
Date	Opp.	GP	ST	Rec	Yds	Avg.	Lg	TD
2023 5	Season	0	0	0	0	0.0	0	0
Career	Totals	42	17	83	1,069	12.9	58	7

4 Derek Carr

Pos.: QB Ht.: 6-3 Wt.: 215 Exp.: 10 College: Fresno State



Regular Season Career GP/GS: (153/153); **2023:** (11/11)

2023 REVIEW: vs. Tennessee (9/10): Started in Saints debut, completing 23-of-33 passes (69.7 pct.) for 305 yards with a TD and an INT. With his 143rd start since coming into the league in 2014, surpassed Tom Brady for most starts since that season. Carr had completions of 45 yards to WR Chris Olave and 41-yards to WR/RS Rashid Shaheed, bringing his 83 completions of 40-yards or more to sixth in the NFL among active QBs since coming into the league in 2014. His 305 yards brought him to 35,527 career passing yards, ranking 31st all-time in the NFL record books, surpassing Jim Kelly. His 23 completions brought his career total to 3,224, which rank 26th all-time in NFL record books, surpassing Matt Hasselbeck. Carr also became the 37th player to start a contest at the position for New Orleans and the 12th to win his first start with the club. at Carolina (9/18): Started and finished 21-of-36 passing for 228 yards and one interception. With his 228 passing yards, Carr surpassed Alex Smith in all-time passing yards with 35,755, ranking 30th alltime in league history. Monday night's win also marked the fourth time Carr has led a team to a 2-0 start, previously doing so in 2017, 2020, and 2021 as a member of the Raiders. Improved his record as a starter on Monday Night Football to 7-4. at Green Bay (9/24): Started and completed 13-of-18 passes (72.2 pct.) for 103 yards and a TD with a 104.6 passer rating. After being sacked in the third quarter, Suffered shoulder injury and did not return to the game. vs. Tampa Bay (10/1): Started and completed 23-of-37 passes for 127 yards. at New England (10/8): Started at QB and completed 18-for-26 passes (69.2 pct.) for 183 yards, 2 TDs, and a 114.7 passer rating. Carr completed passes to nine different Saints receivers and improved his record against New England to 2-3 and had his first victory against Patriots at Gillette Stadium. Passed Dan Fouts for 24th all-time in completions. at Houston (10/15): Started, finishing 32-of-50 passing (64.0 pct.) for 353 yards, a TD and an interception. Also carried once for two yards for a first down. Tenth-highest passing yardage total of career and highest total to date as a Saint. vs. Jacksonville (10/19): Started and completed 33-of-55 passes (60.0 pct.) for 301 yards, a TD and an interceptions. Also had three carries for 14 yards. First back-to-back performances of 300+ passing yards since weeks six and seven of the 2021 season and first back-to-back performances of 300+ passing yards by a Saints signal-caller since Drew Brees in Weeks 14 and 15 of the 2019 campaign. Moved into a tie with Ryan Fitzpatrick for 36th place all-time in touchdown passes. at Indianapolis (10/29): Started in his 150th career NFL contest, completing 19-of-27 passes for 310 yards and two TDs to lead the Saints to their fifth consecutive win over Indianapolis. Carr had his third straight contest of 300+ passing yards, the first time he has done so since the first three games of the 2021 season and now owns a 4-3 record starting against the Colts. With his two touchdown passes, Carr surpassed Ryan Fitzpatrick for sole possession of 36th alltime in NFL history with 225 career TD passes. Overall was Carr's 37th career game of at least 300 yards passing, tied for eighth in the NFL since 2014. vs. Chicago (11/5): Started, completing 25-of-34 passes for 211 yards, two touchdowns and a 108.8 passer rating. Carr evened his record as a starter against the Bears to 2-2. With the two touchdown passes, Carr moved into a tie for 35th all-time with former Bears signal-caller Jay Cutler. Finishing the day with 37,343 passing yards for his career, moved past QB Donovan McNabb for 28th all-time. at Minnesota (11/12): Started, completed 13-of-18 passes for 110 yards. Suffered a shoulder injury and went into the concussion protocol after taking a hit in the third quarter and did not return. Carr's 13 completions on the afternoon now give him 3,421 for his career, surpassing Pro Football Hall of Fame QB Joe Montana for 22nd all time. at Atlanta (11/26): Started, completing 24-of-38 passes for 304 yards and an INT.

CAREER HIGHS: Attempts — 59, at **Tampa** Bay (10/30/16); **Completions** — 40, at Tampa Bay (10/30/16); **Completion Pct.** — 91.20 (31-for-34), vs. Philadelphia (10/24/21); **Passing Yards** — 513, at Tampa Bay (10/30/16); **Long Pass** — 87, at LA Chargers (12/31/17); **Interceptions** — 3 (4x), last at Pittsburgh (12/24/22); **Passing TDs** — 4 (6x), last vs. Cleveland (9/30/18); **Passer Rating** — 140.2, vs. San Francisco (12/7/14); **Rushes** — 7 (2x), last vs. Denver (10/2/22); **Rushing Yards** — 58, vs. Houston (9/14/14); **Long Rush** — 41, vs. Houston (9/14/14); **Rushing TDs** — 1 (6x), last vs. Miami (12/26/20).

4 QB D	4 QB Derek Carr															
							Passing						F	Rushing		
Date	Орр.	GP	ST	Comp	Att	Pct.	Yards	TD	INT	Lg	Rating	Att	Yds	Avg.	Lg	TD
9/10	TEN	Х	Х	23	33	69.7%	305	1	1	45	96.1	3	4	1.3	7	0
9/18	@CAR	X	Х	21	36	58.3%	228	0	1	45	65.5	3	-4	-0.8	-1	0
9/24	@GB	Х	Х	13	18	72.2%	103	1	0	27	104.6	0	0	0.0	0	0
10/1	тв	Х	Х	23	37	62.2%	127	0	0	20	68.2	2	1	0.5	2	0
10/8	@NE	Х	Х	18	26	69.2%	183	2	0	33	114.7	2	4	2.0	5	0
10/15	@HOU	Х	Х	32	50	64.0%	353	1	1	51	83.2	1	2	2.0	2	0
10/19	JAX	Х	Х	33	55	60.0%	301	1	1	21	73.4	3	14	4.7	10	0
10/29	@IND	Х	Х	19	27	70.4%	310	2	0	58t	133.3	1	-1	-1.0	-1	0
11/5	СНІ	Х	Х	25	34	73.5%	211	2	0	31	108.8	3	3	1.0	4	0
11/12	@MIN	Х	Х	13	18	72.2%	110	0	0	23	87.7	1	10	10.0	10	0
11/26	@ATL	Х	Х	24	38	63.2%	304	0	1	51	77.1	2	7	3.5	8	0
2023	Season	11	11	244	372	65.6%	2,535	10	5	58t	88.5	21	40	1.9	10	0
Saints	Career	11	11	244	372	65.6%	2,535	10	5	58t	88.5	21	40	1.9	10	0
Caree	r Totals	153	153	3,445	5,330	64.6%	37,757	227	104	87	91.5	299	885	3.0	41	6

43 Ryan Connelly

Pos.: LB Ht.: 6-2 Wt.: 234 Exp.: 4 College: Wisconsin



Regular Season Career GP/GS: (32/3); **2023:** (1/1)

2023 REVIEW: vs. Tennessee (9/10): Gameday elevation from the practice squad. Rotated in at LB and on special teams. Placed on Injured Reserve (knee), 9/13.

ADDITIONAL STATS: Special Teams Tackles — (2020, 5), (2021, 3); Total: 8.

CAREER HIGHS: Tackles — 7, at Tampa Bay (9/22/19); **Solo Tackles** — 3 (2x), vs. Buffalo (9/15/19) and vs. Washington (9/29/19); **Sacks** — 1, vs. Washington (9/29/19); **Interceptions** — 1 (2x), at Tampa Bay (9/22/19) and vs. Washington (9/29/19); **Passes Defensed** — 1 (2x), at Tampa Bay (9/22/19) and vs. Washington (9/29/19).

43 LB	43 LB Ryan Connelly														
Date	Орр.	GP	ST	Solo	Ast	Total	Sac	k/Yds	INT	/Yds	PD	FF	FR		
9/10	TEN	Х		0	0	0	0.0	0.0	0	0	0	0	0		
2023	Season	1	0	0	0	0	0.0	0.0	0	0	0	0	0		
Saints	Saints Career		0	0	0	0	0.0	0.0	0	0	0	0	0		
Caree	r Totals	32	3	11	10	21	1.0	2.0	2	18	2	0	0		

11 Cameron Dantzler

Pos.: CB Ht.: 6-2 Wt.: 188 Exp.: 4 College: Mississippi State



Regular Season Career GP/GS: (37/26); 2023: (2/0)

2023 REVIEW: vs. Green Bay (9/24): Signed to practice squad, (9/20). Gameday practice squad elevation. Played on special teams. **vs. Tampa Bay (10/1):** Gameday practice squad elevation. Appeared on special teams. **vs. Atlanta (11/26):** Signed off the practice squad to the active roster, (11/21). Dressed but did not play.

CAREER HIGHS: Tackles — 7, at Tampa Bay (9/22/19); **Solo Tackles** — 3 (2x), last vs. Washington (9/29/19); **Interceptions** — 1 (2x), last vs. Washington (9/29/19); **Passes Defensed** — 3, at New Orleans (10/2/22-London).

11 CB (11 CB Cameron Dantzler														
Date	Opp.	GP	ST	Solo	Ast	Total	Sac	k/Yds	INT	/Yds	PD	FF	FR		
9/24	@GB	Х		0	0	0	0.0	0.0	0	0	0	0	0		
10/1	ТВ	Х		0	0	0	0.0	0.0	0	0	0	0	0		
11/26	@ATL					Dre	essed	but did	not	play					
2023	Season	2	0	0	0	0	0.0	0.0	0	0	0	0	0		
Saints	s Career	2	0	0	0	0	0.0	0.0	0	0	0	0	0		
Caree	Career Totals		26	125	23	148	0.0	0.0	3	0	17	3	2		

56 Demario Davis

Pos.: LB Ht.: 6-2 Wt.: 248 Exp.: 12 College: Arkansas State

Regular Season Career GP/GS: (188/174); 2023: (11/11)



2023 REVIEW: vs. Tennessee (9/10): Started at MLB, recording a team-high 10 tackles (9 solo), including a tackle for loss. at Carolina (9/18): Started at MLB and tied for a team-high with seven tackles (4 solo), a fourth quarter third down sack, tackle for loss, and a QB hurry. Davis led the way for the Saints defense to hold Carolina to 17 points, marking the tenth consecutive game in which the defense held an opponent to less than 20 points, a franchise record. at Green Bay (9/24): Started at MLB and recorded three tackles (one solo) and a QB hurry. Davis' lone solo tackle brought his career total to 800. vs. Tampa Bay (10/1): Started at MLB and finished with five tackles (two solo). at New England (10/8): Started at MLB and finished with six tackles (three solo) and one pass breakup. Helped lead the Saints defense to a 34-0 shutout win over the Patriots, where they surrendered only 156 total net yards. at Houston (10/15): Started at MLB, finishing with a team-high seven tackles (four solo), two stops for loss, two QB hurries, a pass breakup, and a sack. vs. Jacksonville (10/19): Started at MLB, recording four tackles (three solo). at Indianapolis (10/29): Started at MLB and led the team in tackles, recording a season-high 13 stops (six solo), one quarterback hit and one pass defense. Davis surpassed 600 tackles in his Saints career, now with 609 stops. vs. Chicago (11/5): Made 90th start as a Saint at MLB, finishing with a team-high nine tackles (seven solo), a stop for loss, a QB hit and a sack/forced fumble. Davis' fourth quarter sack/forced fumble was his first of 2023, helping clinch a victory. at Minnesota (11/12): Started at MLB, tying for a team-high nine tackles (six solo) with a sack, his fourth of season. Davis now has 403 solo stops as a member of the Black and Gold, surpassing the 400-career mark. at Atlanta (11/26):

ADDITIONAL STATS: Special Teams Tackles — (2012, 16); (2013, 6); (2014, 2); **Total: 24**.

CAREER HIGHS: Tackles - 15, vs. Kansas City (12/20/20); **Solo Tackles** - 11 (2x), vs. Pittsburgh (11/9/14) and vs. Miami (9/24/17); **Sacks** - 2 (4x), last vs. Cincinnati (10/16/22); **Interceptions** - 1 (3x), last at Tampa Bay (12/5/22); **Passes Defensed** - 4, at Tampa Bay (11/17/19); **Forced Fumbles** - 1 (3x), last vs. Atlanta (11/22/18); **Fumble Recoveries** - 1 (7x), last vs. Tampa Bay (9/18/22).

56 LB I	Demario D	avis											
Date	Орр.	GP	ST	Solo	Ast	Total	Sac	k/Yds	INT	/Yds	PD	FF	FR
9/10	TEN	Х	Х	9	1	10	0.0	0.0	0	0	0	0	0
9/18	@CAR	Х	Х	4	3	7	1.0	5.0	0	0	0	0	0
9/24	@GB	Х	Х	1	2	3	0.0	0.0	0	0	0	0	0
10/1	TB	Х	Х	2	3	5	0.0	0.0	0	0	0	0	0
10/8	@NE	Х	Х	3	3	6	0.0	0.0	0	0	1	0	0
10/15	@HOU	Х	Х	4	3	7	1.0	12.0	0	0	1	0	0
10/19	JAX	Х	Х	3	1	4	0.0	0.0	0	0	0	0	0
10/29	@IND	Х	Х	6	7	13	0.0	0.0	0	0	1	0	0
11/5	CHI	Х	Х	7	2	9	1.0	4.0	0	0	0	1	0
11/12	@MIN	Х	Х	6	3	9	1.0	5.0	0	0	0	0	0
11/26	@ATL	Х	Х	4	2	6	0.0	0.0	0	0	0	0	0
2023	Season	11	11	49	30	79	4.0	26.0	0	0	3	1	0
Saints	s Career	92	92	406	227	633	26.5	199.5	2	5	37	3	2
Caree	r Totals	188	174	835	458	1293	40.0	291.0	3	5	54	4	7

77 Cameron Erving

Pos.: T Ht.: 6-5 Wt.: 315 Exp.: 9 College: Florida State



Regular Season Career GP/GS: (96/57); **2023:** (1/1)

2023 REVIEW: Signed to the practice squad, (10/4). **vs. Jacksonville (10/19):** Gameday elevation from the practice squad. Made his first start as a Saint at RT, recovering one fumble.

55 Isaiah Foskey

Pos.: DE Ht.: 6-5 Wt.: 265 Exp.: R College: Notre Dame



Regular Season Career GP/GS: (7/0); **2023:** (7/0)

2023 REVIEW: vs. Tennessee (9/10): Inactive. at Carolina (9/18): Played on defense and special teams in NFL debut. at Green Bay (9/24): Rotated in at DE and played on special teams. Recorded first NFL stats, finishing with four tackles (three solo). vs. Tampa Bay (10/1): Played on defense and on special teams, recording three tackles (one solo). at New England (10/8): Played on defense and special teams, recording one assisted tackle. at Houston (10/15): Rotated in at DE and saw action on special teams. vs. Jacksonville (10/19): Rotated in at DE and appeared on special teams. at Indianapolis (10/29): Rotated in at DE and saw action on special teams, finishing with one pass breakup, the first of his career. Also recorded the first half-sack of his career. vs. Chicago (11/5): Rotated in at DE and saw action on special teams. Left the game in the first quarter (thigh) and did not return. at Minnesota (11/12): Inactive. at Atlanta (11/26): Inactive.

CAREER HIGHS: Tackles -4, at Green Bay (9/24/23); **Solo Tackles** -3, at Green Bay (9/24/23); **Sacks** -0.5, at Indianapolis (10/29/23); **Passes Defensed** -1, at Indianapolis (10/29/23).

55 DE	Isaiah Fosl	кеу											
Date	Opp.	GP	ST	Solo	Ast	Total	Sac	k/Yds	INT	/Yds	PD	FF	FR
9/10	TEN		•					nactive	•				
9/18	@CAR	Х		0	0	0	0.0	0.0	0	0	0	0	0
9/24	@GB	Х		3	1	4	0.0	0.0	0	0	0	0	0
10/1	ТВ	Х		1	2	3	0.0	0.0	0	0	0	0	0
10/8	@NE	Х		0	1	1	0.0	0.0	0	0	0	0	0
10/15	@HOU	Х		0	0	0	0.0	0.0	0	0	0	0	0
10/19	JAX	Х		0	0	0	0.0	0.0	0	0	0	0	0
10/29	@IND	Х		0	1	1	0.5	1.5	0	0	1	0	0
11/5	CHI	Х		0	0	0	0.0	0.0	0	0	0	0	0
11/12	@MIN							nactive	•				
11/26 @ATL Inactive													
2023	Season	8	0	4	5	9	0.5	1.5	0	0	1	0	0
Caree	r Totals	8	0	4	5	9	0.5	1.5	0	0	1	0	0

73 Max Garcia

Pos.: G Ht.: 6-4 Wt.: 309 Exp.: 9 College: Florida

Regular Season Career GP/GS: (115/62); 2023: (10/3)

2023 REVIEW: vs. Tennessee (9/10): Saw action on special teams. at Carolina (9/18): Played on special teams. at Green Bay (9/24): Saw action on special teams. vs. Tampa Bay (10/1): Rotated in at RG and saw action on special teams. at New England (10/8): Rotated in at T in the jumbo package, RG and also saw action on special teams. at Houston (10/15): Made his first start as a Saint at LG. vs. Jacksonville (10/19): Started at LG. at Indianapolis (10/29): Started at LG, blocking for a unit that gained a season-high 511 total net yards and 161 yards rushing. vs. Chicago (11/5): Saw action on special teams. at Minnesota (11/12): Saw action on special teams. at Atlanta (11/26): Rotated in at C in place of an injured Erik McCoy and saw action on special teams.

80 Jimmy Graham

Pos.: TE Ht.: 6-7 Wt.: 265 Exp.: 13 College: Miami (Fla.)

Regular Season Career GP/GS: (191/134); 2023: (7/1)

2023 REVIEW: vs. Tennessee (9/10): Rotated in at TE. at Carolina (9/18): Rotated in at TE. at Green Bay (9/24): Rotated in at TE and made his first catch as a Saint since 2014, a first quarter eight-yard TD catch. Graham's touchdown catch brought him to 53rd all-time in receptions (714) and 17th all-time in touchdown receptions (86), passing Lance Alworth, Hines Ward, and Paul Warfield. Graham's TD reception was his first since Dec. 2014 against Atlanta, spanning 8 years, 277 days, the fourth-longest span in team history between touchdowns. vs. Tampa Bay (10/1): Made his first start of the season at tight end. at New England (10/8): Rotated in at tight end. at Houston (10/15): Rotated in at tight end. vs. Jacksonville (10/19): Rotated in at tight end. at Indianapolis (10/29): Inactive. vs. Chicago (11/5): Inactive. at Minnesota (11/12): Inactive. at Atlanta (11/26): Inactive.

CAREER HIGHS: Receptions — 10 (5x), last vs. San Francisco (11/9/14); **Receiving Yards** — 179, at Tampa Bay (9/15/13); **Long Reception** — 59, at Jacksonville (10/2/11); **Receiving TDs** — 2 (17x), last at Jacksonville (12/27/20).

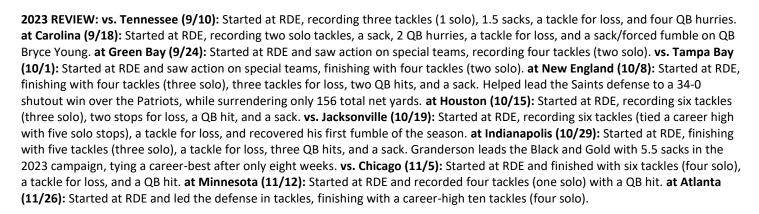


80 TE Ji	mmy Gra	aham						
					Rec	eiving		
Date	Орр.	GP	ST	Rec	Yds	Avg.	Lg	TD
9/10	TEN	X		0	0	0.0	0	0
9/18	@CAR	Х		0	0	0.0	0	0
9/24	@GB	Х		1	8	8.0	8	1
10/1	TB	Х	Х	0	0	0.0	0	0
10/8	@NE	Х		0	0	0.0	0	0
10/15	@HOU	Χ		0	0	0.0	0	0
10/19	JAX	X		0	0	0.0	0	0
10/29	@IND			lr	nactive			
11/5	CHI			lr	nactive			
11/12	@MIN			lr	nactive			
11/26	@ATL			Ir	nactive			
2023 8	eason	7	1	1	8	8.0	8	1
Saints	Career	85	52	387	4,760	12.3	59	53
Career	Totals	191	134	714	8,514	11.9	59	86

96 Carl Granderson

Pos.: DE Ht.: 6-5 Wt.: 261 Exp.: 5 College: Wyoming

Regular Season Career GP/GS: (65/18); 2023: (11/11)



ADDITIONAL STATS: Blocked Field Goals — (2021, 1); Total: 1; Special Teams Tackles — (2021, 1); Total: 1.

CAREER HIGHS: Tackles - 10, at Atlanta (11/26/23); **Solo Tackles** - 5 (2x), vs. Jacksonville (10/19/23) and vs. Cleveland (12/24/22); **Tackles for Loss** - 3 (2x), last at New England (10/8/23); **Sacks** - 2, at Carolina (1/3/21). **Forced Fumbles** - 1 (3x), vs. Tampa Bay (9/13/20), at Atlanta (12/6/20) and at Carolina (9/18/23); **Fumble Recoveries** - 1 (2x), vs. Jacksonville (10/19/23) and at Tampa Bay (12/5/22); **Passes Defensed** - 1, vs. Green Bay, (9/27/20). **Blocked Field Goals** - 1, at Carolina (9/19/21).

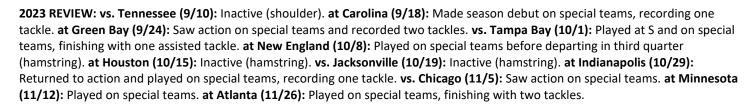


96 DE	Carl Gran	ders	on										
Date	Орр.	GP	ST	Solo	Ast	Total	Sac	k/Yds	INT	Yds	PD	FF	FR
9/10	TEN	Χ	Х	1	2	3	1.5	9.0	0	0	0	0	0
9/18	@CAR	Χ	Х	2	0	2	1.0	3.0	0	0	0	1	0
9/24	@GB	Χ	Х	2	2	4	0.0	0.0	0	0	0	0	0
10/1	TB	Χ	Х	2	2	4	0.0	0.0	0	0	0	0	0
10/8	@NE	Х	Х	3	1	4	1.0	13.0	0	0	0	0	0
10/15	@HOU	Х	Х	3	3	6	1.0	10.0	0	0	0	0	0
10/19	JAX	Х	Х	5	1	6	0.0	0.0	0	0	0	0	1
10/29	@IND	Х	Х	3	2	5	1.0	3.0	0	0	0	0	0
11/5	CHI	Х	Х	4	2	6	0.0	0.0	0	0	0	0	0
11/12	@MIN	Х	Х	1	3	4	0.0	0.0	0	0	0	0	0
11/26	@ATL	Х	Х	4	6	10	0.0	0.0	0	0	0	0	0
2023	Season	11	11	30	24	54	5.5	38.0	0	0	0	1	1
Caree	r Totals	65	18	89	66	155	20.0	134.5	0	0	1	3	2

48 J.T. Gray

Pos.: DB Ht.: 6-0 Wt.: 202 Exp.: 6 College: Mississippi State





ADDITIONAL STATS: Special Teams Tackles — (2018, 2); (2019, 16); (2020, 7), (2021, 19), (2022, 12), (2023, 6); **Total: 62**; **Special Teams Fumble Recoveries** — (2019, 1); **Total: 1**.

CAREER HIGHS: Tackles -2 (2x), last at Carolina (9/25/22); Solo Tackles -1 (6x), last vs. Carolina (1/8/23); Passes Defensed -1, at Carolina (1/3/21); Sacks -1 (2x), vs Seattle (10/9/22) and vs. Carolina (1/8/23); Special Teams Tackles -3 (2x), last vs. Minnesota (10/2/2); Blocked Punts -1, at Chicago (10/20/19); Special Teams Fumble Recoveries -1, vs. Carolina (11/24/19).

48 DE	J.T. Gray												
Date	Орр.	GP	ST	Solo	Ast	Total	Sac	k/Yds	INT	Yds	PD	FF	FR
9/10	TEN						I	nactive	•				
9/18	@CAR	Χ		0	0	0	0.0	0.0	0	0	0	0	0
9/24	@GB	Χ		0	0	0	0.0	0.0	0	0	0	0	0
10/1	ТВ	Χ		0	1	1	0.0	0.0	0	0	0	0	0
10/8	@NE	Χ		0	0	0	0.0	0.0	0	0	0	0	0
10/15	@HOU						I	nactive	•		•	-	
10/19	JAX						I	nactive)				
10/29	@IND	Х	0	0	0	0	0.0	0.0	0	0	0	0	0
11/5	CHI	Χ	0	0	0	0	0.0	0.0	0	0	0	0	0
11/12	@MIN	Χ	0	0	0	0	0.0	0.0	0	0	0	0	0
11/26	@ATL	Х	0	0	0	0	0.0	0.0	0	0	0	0	0
2023	Season	8	0	0	1	1	0.0	0.0	0	0	0	0	0
Caree	r Totals	75	0	6	5	11	2.5	12.5	0	0	1	0	0



19 Blake Grupe

Pos.: K Ht.: 5-7 Wt.: 156 Exp.: R College: Notre Dame

Regular Season Career GP: (11); 2023: (11)



2023 REVIEW: vs. Tennessee (9/10): Handled the kicking duties in his NFL debut. Finished a perfect three-for-three on field goal attempts, with a long of 52 yards, and made his lone extra point attempt. Became first Saints rookie to kick three field goals in NFL debut. Had all five kickoffs sail through the end zone for touchbacks. at Carolina (9/18): Handled the kicking duties. Finished a perfect two-for-two on FG attempts with a long of 28 yards and made both PAT attempts. Also had all five kickoffs sail through the end zone for touchbacks. at Green Bay (9/24): Handled the kicking duties. Finished one-for-two on field goal attempts with a long of 25 yards and made both PAT attempts. Also had three of his four kickoffs sail through the end zone for touchbacks. vs. Tampa Bay (10/1): Handled kicking duties. Finished three-of-three on field goal attempts with a long of 44 yards. Also had all four of his kickoffs sail through the end zone for touchbacks. at New England (10/8): Handled the kicking duties. Finished two-for-two on field goal attempts with a long of 54 yards, setting a new career-long, and went a perfect 4-for-4 on PAT attempts. Also had five kickoffs sail through the end zone for touchbacks. First Saint since John Carney (9/26/04 at St. Louis) to kick two field goals of at least 50 yards in a contests, fifth Saint over and sixth occurrence in franchise history. Selected as NFC Special Teams Player of the Week. at Houston (10/15): Handled kicking duties. Finished two-for-four on field goal attempts with a long of 48 yards, and went one-for-one on his lone PAT attempt. Had three kickoffs sail through the end zone for touchbacks. vs. Jacksonville (10/19): Handled kicking duties. Finished three-for-four on field goal attempts with a long of 42 yards, and went one-for-one on his lone PAT attempt. Had six kickoffs sail through the end zone for touchbacks. at Indianapolis (10/29): Handled kicking duties. Drilled his lone field goal attempt from 27 yards out and went five-for-five on PAT attempts. Also had a season-high seven kickoffs sail through the end zone for touchbacks. vs. Chicago (11/5): Handled kicking duties. Finished one-of-two on field goal attempts with a career-long of 55 yards, and finished three-of-three on PATs. Had five kickoffs sail through the end zone for touchbacks. at Minnesota (11/12): Handled the kicking duties. Finished one-for-one on his lone field goal attempt from 48 yards out. Also had all four kickoffs sail through the end zone for touchbacks. at Atlanta (11/26): Handled the kicking duties and finished a career best 5-of-6 on field goal attempts with a long of 52 yards. Also had four of his kickoffs sail through the end zone for touchbacks. Grupe's five field goal performance on Sunday tied a club record, marking the ninth time in franchise history a kicker has made five field goals in a game, the first time it's been done since John Carney made five field goals at St. Louis (9/26/04). Grupe became the first Saints rookie kicker to ever make five field goals in a game.

ADDITIONAL STATS: Touchbacks — (2023, 51); Total: 51.

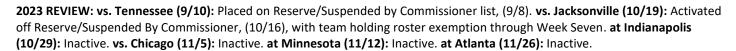
CAREER HIGHS: Field Goals Made -5, at Atlanta (11/26/23); Field Goal Attempts -6, last at Atlanta (11/26/23); Longest Field Goal Made -55, vs. Chicago (11/5/23); PATs Made -5, at Indianapolis (10/29/23); PATs Attempted -5, at Indianapolis (10/29/23); Points -15, at Atlanta (11/26/23); Touchbacks -7, at Indianapolis (10/29/23).

19 K Bla	ke Grupe																			
				Fi	ield Goals			1-1	19	20-	29	30)-39	40	-49	50	0+	PA	Ts	
Date	Орр.	GP	M	Α	Pct.	Lg	Blk	M	Α	М	Α	М	Α	M	Α	М	Α	M	Α	Pts
9/10	TEN	Х	3	3	100.0%	52	0	0	0	1	1	1	1	0	0	1	1	1	1	10
9/18	@CAR	Х	2	2	100.0%	28	0	0	0	2	2	0	0	0	0	0	0	2	2	8
9/24	@GB	Х	1	2	50.0%	25	0	0	0	1	1	0	0	0	1	0	0	2	2	5
10/1	ТВ	Х	3	3	100.0%	44	0	0	0	0	0	2	2	1	1	0	0	0	0	9
10/8	@NE	Х	2	2	100.0%	54	0	0	0	0	0	0	0	0	0	2	2	4	4	10
10/15	@HOU	Х	2	4	50.0%	48	0	0	0	0	1	0	0	2	2	0	1	1	1	7
10/19	JAX	Х	3	4	75.0%	42	0	0	0	1	1	1	1	1	1	0	1	1	1	10
10/29	@IND	Х	1	1	100.0%	27	0	0	0	1	1	0	0	0	0	0	0	5	5	8
11/5	CHI	Х	1	2	50.0%	55	0	0	0	0	0	0	0	0	1	1	1	3	3	6
11/12	@MIN	Х	1	1	100.0%	48	0	0	0	0	0	0	0	1	1	0	0	0	0	3
11/26	@ATL	Х	5	6	83.3%	52	0	0	0	1	1	1	1	2	2	1	1	0	0	15
2023 \$	Season	11	24	30	80.0%	55	0	0	0	7	8	5	5	7	9	5	7	19	19	91
Caree	r Totals	11	24	30	80.0%	55	0	0	0	7	8	5	5	7	9	5	7	19	19	91

3 Jake Haener

Pos.: QB Ht.: 6-1 Wt.: 200 Exp.: R College: Fresno State

Regular Season Career GP: (0); 2023: (0)



3 QB Ja	ake Haen	er														
							Passing						F	Rushing		
Date	Орр.	GP	ST	Comp	Att	Pct.	Yards	TD	INT	Lg	Rating	Att	Yds	Avg.	Lg	TD
9/10	TEN					Res	erve/Suspe	nded b	y Com	miss	ioner					
9/18	@CAR					Res	erve/Suspe	nded b	y Com	miss	ioner					
9/24	@GB				Reserve/Suspended by Commissioner											
10/1	ТВ				Reserve/Suspended by Commissioner											
10/8	@NE					Res	erve/Suspe	nded b	y Com	miss	ioner					
10/15	@HOU					Res	erve/Suspe	nded b	y Com	miss	ioner					
10/19	JAX						Roste	er Exer	nption	1						
10/29	@IND							Inactiv	е							
11/5	СНІ							Inactiv	е							
11/12	@MIN							Inactiv	е							
11/26	@ATL							Inactiv	е							
2023	Season	0	0	0	0	#DIV/0!	0	0	0	0	0.0	0	0	#DIV/0!	0	0
Caree	r Totals	0	0	0	0	#DIV/0!	0	0	0	0	0.0	0	0	#DIV/0!	0	0

39 Lou Hedley

Pos.: P Ht.: 6-4 Wt.: 220 Exp.: R College: Miami (Fla.)

Regular Season Career GP: (11); 2023: (11)

2023 REVIEW: vs. Tennessee (9/10): Handled punting and holding duties in NFL debut. Punted five times for 241 yards (48.2 avg., 40.2 net) with a long of 52 yards and one downed inside the 20. at Carolina (9/18): Handled punting and holding duties. Punted five times for 210 yards (42.0 avg., 35.0 net) with a long of 49 and two downed inside the 20-yard line. at Green Bay (9/24): Handled punting and holding duties. Punted seven times for 293 yards (41.9 avg., 41.2 net) with a long of 49 and two downed inside the 20-yard line. vs. Tampa Bay (10/2): Handled punting and holding duties. Punted four times for 162 yards (40.5 avg., 38.8 net) with three downed inside the 20-yard line and a long of 52. at New England (10/8): Handled punting and holding duties. Punted seven times for 307 yards (43.9 gross avg., 40.9 net), three downed inside the 20-yard line and had a long of 55. at Houston (10/15): Handled punting and holding duties. Punted three times for 126 yards (42.0 gross avg., 42.0 net) with a long of 43. vs. Jacksonville (10/19): Handled punting and holding duties. Punted four times for 169 yards (42.3 avg., 42.0 net) with a career-long of 62, with two downed inside the 20-yard line. at Indianapolis (10/29): Handled punting and holding duties. Punted four times for 158 yards (39.5 avg., 37.8 net) with a long of 47 and a season-best four punts downed inside the 20-yard line. vs. Chicago (11/5): Handled punting and holding duties. Punted four times for 164 yards (41.0 avg. gross/net) with a long of 48 and three punts downed inside the 20-yard line. at Minnesota (11/12): Handled punting and holding duties. Punted six times for 279 yards (46.5 avg., 41.2 net) with a long of 48 with





one downed inside the 20-yard line. at Atlanta (11/26): Handled punting and holding duties. Punted one time for 46 yards (46.0 avg., 37.2 net).

CAREER HIGHS: Punts -7 (2x), at New England (10/8/23) and at Green Bay (9/24/23); **Yards** -307, at New England (10/8/23); **Gross Punting Average** -48.2, at Tennessee (9/10/23); **Net Punting Average** -42.0, at Houston (10/15/23). **Punts Inside the 20-Yard Line** -4, at Indianapolis (10/29/23); **Longest Punt** -62, vs. Jacksonville (10/19/23).

39 P Lo	u Hedley									
Date	Орр.	GP	No	Yds	Avg	Net	TB	In20	Lg	Blk
9/10	TEN	Χ	5	241	48.2	40.2	0	1	52	0
9/18	@CAR	Х	5	210	42.0	35.0	1	2	49	0
9/24	@GB	Х	7	293	41.9	41.2	0	2	49	0
10/1	ТВ	Х	4	162	40.5	38.8	0	3	52	0
10/8	@NE	Χ	7	307	43.9	40.9	1	3	55	0
10/15	@HOU	Х	3	126	42.0	42.0	0	0	43	0
10/19	JAX	Х	4	169	42.3	42.0	0	2	62	0
10/29	@IND	Х	4	158	39.5	37.8	0	4	47	0
11/5	CHI	Х	4	164	41.0	41.0	0	3	48	0
11/12	@MIN	Х	6	279	46.5	41.2	1	1	48	0
11/26	@ATL	Х	1	46	46.0	37.2	0	0	46	0
2023 \$	Season	11	50	2,155	43.1	39.8	3	21	62	0
Caree	r Totals	11	50	2,155	43.1	39.8	3	21	62	0

7 Taysom Hill

fumble.

Pos.: QB Ht.: 6-2 Wt.: 221 Exp.: 7 College: Brigham Young

Regular Season Career GP/GS: (92/40); 2023: (11/6)

recorded one special teams tackle. at Carolina (9/18): Started at WR and saw action at QB, RB, TE, and on special teams. Finished the game 1-for-1 passing for 8 yards, had nine carries for 75 yards, and caught one pass for -1 yards. at Green Bay (9/24): Saw action on offense and special teams, appearing at QB, RB, and TE. Rushed four times for 12 yards and caught one pass for 9 yards. vs. Tampa Bay (10/1): Started at WR and appeared at QB, TE and special teams. Rushed four times for ten yards, caught one pass for seven yards, and completed his lone pass attempt for 13 yards. at New England (10/8): Rotated in at QB, TE, and on special teams. Caught one pass for one yard and rushed three times for 19 yards. at Houston (10/15): Started at TE and appeared at QB, WR, and on special teams. Finished one-of-one passing for four yards, rushed once for two yards and caught a career-best seven passes for 49 yards. vs. Jacksonville (10/19): Started at WR and appeared on offense and special teams. Finished with five carries for 18 yards and a TD, his first of the season, and caught four passes for 50 yards. Hill's touchdown run was the 24th of his career, ranked eighth alltime in franchise history. at Indianapolis (10/29): Started at TE and appeared at QB, WR, and on special teams. Had nine rushing attempts for a season-best and team-best 63 yards with a season-and-team best two rushing TDs. Also caught one pass for 14 yards, and went one-of-two passing for 44 yards, finding WR/RS Rashid Shaheed for a 44-yard completion to set up a touchdown. Hill's touchdown second quarter 20-yard touchdown run was the longest run on the season by a Saints rusher. Hill's two touchdown runs marked the sixth time he has had multiple touchdown rushes in a game, his first since 2021 (12/19/21 vs. N.Y. Jets). vs. Chicago (11/5): Saw action at QB, WR, TE, and on special teams. Hill became the first player to have at least ten career rushing touchdowns, passing touchdowns and career receiving touchdowns since QB/HB Frank Gifford. Overall, Hill led New Orleans in rushing with 11 carries for 52 yards, had four receptions for 13 yards and tossed the three-yard go-ahead touchdown in the fourth quarter to TE Juwan Johnson. Hill's 20 receptions on the season are a career-high. at Minnesota (11/12): Started at TE, seeing action at QB and on special teams. Finished with two catches for 17 yards one run for 10 yards. at Atlanta (11/26): Rotated in at QB, TE, and saw action on special teams, handling the kick return duties in the second half in place of the injured Rashid Shaheed. Finished with two receptions for 55 yards, including a season-long 36-yard reception in the first half, and rushed seven times for 26 yards with a

2023 REVIEW: vs. Tennessee (9/10): Rotated in at QB and saw action on special teams. Rushed three times for four yards and



ADDITIONAL STATS: Special Teams Tackles — (2017, 4), (2018, 6), (2019, 2), (2021, 1); (2023, 1); **Total: 14**; **Blocked Punts** — (2018, 1); **Total: 1**.

CAREER HIGHS: Passing Attempts — 41, vs. Dallas (12/2/21); Completions — 28, at Philadelphia (12/13/20); Passing Yards — 291, at Philadelphia (12/13/20); Long Completion — 70, vs. Dallas (12/2/21); Passing TDs — 2 (3x), last vs. Dallas (12/2/21); Interceptions — 4, vs. Dallas (12/2/21); Receptions — 7, at Houston (10/15/23); Receiving Yards — 63, vs. Arizona (10/27/19); Long Reception — 45, at Carolina (12/29/19); Receiving TDs — 1 (11x), last vs. Chicago (11/5/23); Rushes — 14, at Atlanta (12/6/20); Rushing Yards — 112, vs. Seattle (10/9/22); Long Rush — 60, vs. Seattle (10/9/22); Rushing TDs — 3, vs. Seattle (10/9/22); Kickoff Returns — 3 (2x), vs. Seattle (10/9/22) and at Atlanta (9/23/18); Kickoff Return Yards — 69, vs. Seattle (10/9/22); Long Kickoff Return — 47, vs. Cleveland (10/6/18); Special Teams Tackles — 2 (2x), last at Baltimore (10/21/18); Special Teams Fumble Recoveries — 1, vs. Seattle (10/9/22); Total: 1; Blocked Punts — 1, at Tampa Bay (12/9/18).

7 QB T	aysom F	lill																			
					R	ushing				Rec	eiving	J					Pas	sing			
Date	Орр.	GP	ST	Att	Yds	Avg.	Lg	TD	Rec	Yds	Avg.	Lg	TD	Comp	Att	Pct.	Yards	TD	INT	Lg	Rating
9/10	TEN	Х		3	4	1.3	4	0	0	0	0.0	0	0	0	0	0%	0	0	0	0	0
9/18	@CAR	Х	Х	9	75	8.3	19	0	1	-1	-1.0	1	0	1	1	100%	8	0	0	8	100
9/24	@GB	Х		4	12	3.0	6	0	1	9	9.0	9	0	0	0	0%	0	0	0	0	0
10/1	ТВ	Х	Х	4	10	2.5	4	0	1	7	7.0	7	0	1	1	100%	13	0	0	13	118.8
10/8	@NE	Х		3	19	6.3	12	0	1	1	1.0	1	0	0	0	0%	0	0	0	0	0
10/15	@HOU	Х	X	1	2	2.0	2	0	7	49	7.0	11	0	1	1	100%	4	0	0	4	83.3
10/19	JAX	Х	X	5	18	3.6	6	1	4	50	12.5	19	1	0	0	0%	0	0	0	0	0
10/29	@IND	Х	Х	9	63	7.0	20	2	1	14	14.0	14	0	1	2	50%	44	0	0	44	95.8
11/5	CHI	Х		11	52	4.7	14	0	4	13	3.3	6	1	1	1	100%	3	1	0	3t	118.8
11/12	@MIN	Х	Х	1	6	6.0	6	0	2	17	8.5	11	0	0	0	0%	0	0	0	0	0
11/26	@ATL	Х		7	26	3.7	10	0	2	55	27.5	36	0	0	0	0%	0	0	0	0	0
2023 5	Season	11	6	57	287	5.0	20	3	24	214	8.9	36	2	5	6	83%	72	1	0	44	156.3
Career	Totals	92	40	374	2,045	5.5	60t	26	67	679	10.1	45t	11	190	293	64.8%	2,337	11	8	70t	90.5

84 J.P. Holtz

Pos.: TE Ht.: 6-3 Wt.: 255 Exp.: 5 College: Pittsburgh

Regular Season Career GP/GS: (51/10); **2023:** (1/0)

2023 REVIEW: at Houston (10/15): Signed to the practice squad, (10/11). Gameday elevation from the practice squad. Rotated in at FB. Released from the practice squad, (10/23).

CAREER HIGHS: Receptions — 3, vs. Dallas (12/5/19); **Receiving Yards** — 56, vs. Dallas (12/5/19); **Long Reception** — 30, vs. Dallas (12/5/19); **Receiving TDs** — 0.

84 TE J.	P. Holtz							
					Rec	eiving		
Date	Opp.	GP	ST	Rec	Yds	Avg.	Lg	TD
10/15	@HOU	Х		0	0	0.0	0	0
2023 5	Season	1	0	0	0	0.0	0	0
Saints	Career	7	2	0	0	0.0	0	0
Career	Totals	51	10	7	91	13.0	30	0

31 Jordan Howden

Pos.: DB Ht.: 6-0 Wt.: 209 Exp.: R College: Minnesota



Regular Season Career GP/GS: (10/3); **2023:** (10/3)

2023 REVIEW: vs. Tennessee (9/10): Rotated in at S and played on special teams. at Carolina (9/18): Rotated in at S and played on special teams. at Green Bay (9/24): Made his first career start at SS. Recorded four tackles (one solo). vs. Tampa Bay (10/1): Inactive (finger). at New England (10/8): Started at SS and played on special teams, finishing with one solo tackle and two pass breakups, including one to set up an interception. Helped lead the Saints to a 34-0 shutout win at New England, surrendering only 111 net passing yards. at Houston (10/15): Rotated in at S and played on special teams. Finished with two tackles (one solo). vs. Jacksonville (10/19): Rotated in at S and played on special teams, finishing with one tackle. at Indianapolis (10/29): Started at SS and appeared on special teams. Finished with a season-high eight tackles (four solo) and a pass breakup. vs. Chicago (11/5): Rotated in at S and played on special teams, finishing with one assisted tackle.

CAREER HIGHS: Tackles — 8, at Indianapolis (10/29/23); **Solo Tackles** — 4, at Indianapolis (10/29/23); **Passes Defensed** — 2, at New England, (10/29/23).

31 DB	Jordan Ho	wden											
Date	Орр.	GP	ST	Solo	Ast	Total	Sac	k/Yds	INT	/Yds	PD	FF	FR
9/10	TEN	Х		0	0	0	0.0	0.0	0	0	0	0	0
9/18	@CAR	Х		0	0	0	0.0	0.0	0	0	0	0	0
9/24	@GB	Х	Х	1	3	4	0.0	0.0	0	0	0	0	0
10/1	TB							nactive)				
10/8	@NE	Х	Х	1	0	1	0.0	0.0	0	0	2	0	0
10/15	@HOU	Х		1	1	2	0.0	0.0	0	0	0	0	0
10/19	JAX	Х		0	1	1	0.0	0.0	0	0	0	0	0
10/29	@IND	Х	Х	4	4	8	0.0	0.0	0	0	1	0	0
11/5	CHI	Х		0	0	0	0.0	0.0	0	0	0	0	0
11/12	@MIN	Х		0	0	0	0.0	0.0	0	0	0	0	0
11/26	@ATL	Х		0	1	1	0.0	0.0	0	0	0	0	0
2023	Season	10	3	7	10	17	0.0	0.0	0	0	3	0	0
Caree	r Totals	10	3	7	10	17	0.0	0.0	0	0	3	0	0

74 James Hurst

Pos.: OL Ht.: 6-5 Wt.: 310 Exp.: 10 College: North Carolina

Regular Season Career GP/GS: (144/89); **2023:** (9/9)

2023 REVIEW: vs. Tennessee (9/10): Started at LG. at Carolina (9/18): Started at LG, blocking for a rushing attack that gained 134 yards and two touchdowns. at Green Bay (9/24): Started at LG. Moved to RG for the remainder of the contest during the second quarter after Cesar Ruiz left (concussion). vs. Tampa Bay (10/1): Started at RG. at New England (10/8): Started at LG. at Houston (10/15): Started at LT. Left the game with an ankle injury in the second quarter. vs. Jacksonville (10/19): Inactive (ankle). at Indianapolis (10/29): Inactive (ankle). vs. Chicago (11/5): Returned to action and started at LG. at Minnesota (11/12): Started at LG. at Atlanta (11/26): Started at LG.

52 D'Marco Jackson

Pos.: LB Ht.: 6-1 Wt.: 233 Exp.: 2 College: Appalachian State

Regular Season Career GP/GS: (11/0); **2023:** (11/0)

₹

2023 REVIEW: vs. Tennessee (9/10): Saw action on special teams in his NFL debut, recording two special teams tackles. at Carolina (9/18): Saw action on special teams. Recovered the onside kick at the end of the game to help New Orleans seal the victory and start 2-0 for the first time since 2013. at Green Bay (9/24): Saw action on special teams. vs. Tampa Bay (10/1): Saw action on special teams and recorded one tackle. at New England (10/8): Saw action on special teams and recorded two tackles. at Houston (10/15): Saw action on special teams. vs. Jacksonville (10/19): Saw action on special teams. at Indianapolis (10/29): Saw action on special

teams. vs. Chicago (11/5): Played on special teams. at Minnesota (11/12): Played on special teams. Recorded one tackle. at Atlanta (11/26): Played on special teams.

ADDITIONAL STATS: Special Teams Tackles — (2023, 6); **Total: 6**.

52 LB I	D'Marco Ja	acksor	1										
Date	Opp.	GP	ST	Solo	Ast	Total	Sac	k/Yds	INT	/Yds	PD	FF	FR
9/10	TEN	Х		0	0	0	0.0	0.0	0	0	0	0	0
9/18	@CAR	Х		0	0	0	0.0	0.0	0	0	0	0	0
9/24	@GB	Х		0	0	0	0.0	0.0	0	0	0	0	0
10/1	ТВ	Х		0	0	0	0.0	0.0	0	0	0	0	0
10/8	@NE	Х		0	0	0	0.0	0.0	0	0	0	0	0
10/15	@HOU	Χ		0	0	0	0.0	0.0	0	0	0	0	0
10/19	JAX	Х		0	0	0	0.0	0.0	0	0	0	0	0
10/29	@IND	Х		0	0	0	0.0	0.0	0	0	0	0	0
11/5	CHI	Х		0	0	0	0.0	0.0	0	0	0	0	0
11/12	@MIN	Х		0	0	0	0.0	0.0	0	0	0	0	0
11/26	@ATL	Х		0	0	0	0.0	0.0	0	0	0	0	0
2023	Season	11	0	0	0	0	0.0	0.0	0	0	0	0	0
Caree	r Totals	11	0	0	0	0	0.0	0.0	0	0	0	0	0

83 Juwan Johnson

Pos.: TE Ht.: 6-4 Wt.: 233 Exp.: 4 College: Oregon

Regular Season Career GP/GS: (44/25); 2023: (7/7)

2023 REVIEW: vs. Tennessee (9/10): Started in opener, catching three passes for 36 yards. at Carolina (9/18): Started and caught two passes for 13 yards. at Green Bay (9/24): Started and caught two passes for 12 yards. vs. Tampa Bay (10/1): Dressed but did not play due to a calf injury. at New England (10/8): Inactive (calf). at Houston (10/15): Inactive (calf). vs. Jacksonville (10/19): Inactive (calf). at Indianapolis (10/29): Started in his first game back from injury. Finished with one catch for five yards. vs. Chicago (11/5): Started, finishing with five receptions for 29 yards and a touchdown, his first of the 2023 season. Johnson's five receptions against Chicago tied a single-game best for his career. at Minnesota (11/12): Started, finished with one catch for three yards. at Atlanta (11/26): Made his 25th career start, finishing with four receptions for a season-high 45 yards.

ADDITIONAL STATS: Special Teams Tackles — (2022, 1); **Total: 1**.

CAREER HIGHS: Receptions -5 (4x), last vs. Chicago (11/5/23); **Receiving Yards** -67, vs. Atlanta (12/18/22); **Long Reception** -41, vs. Baltimore (11/7/22); **TD Receptions** -2 (3x), last vs. Atlanta (12/18/22). **Special Teams Tackles** -1, at Carolina (9/25/22).



83 TE J	luwan Jo	hnso	n					
					Rec	eiving	J	
Date	Орр.	GP	ST	Rec	Yds	Avg.	_g	TD
9/10	TEN	Χ	X	3	36	12.0	27	0
9/18	@CAR	Х	X	2	13	6.5	8	0
9/24	@GB	Х	Х	2	12	6.0	7	0
10/1	TB		Dre	ssed	but did	not p	lay	
10/8	@NE			lı	nactive)		
10/15	@HOU			lı	nactive)		
10/19	JAX			lı	nactive)		
10/29	@IND	Х	Х	1	5	5.0	5	0
11/5	CHI	Х	X	5	29	5.8	14	1
11/12	@MIN	Х	Х	1	3	3.0	3	0
11/26	@ATL	Х	Х	4	45	11.3	23	0
2023 8	eason	7	7	18	143	7.9	27	1
Career	Totals	44	25	77	849	11.0	42	12

28 Lonnie Johnson Jr.

Pos.: CB Ht.: 6-2 Wt.: 213 Exp.: 5 College: Kentucky

Regular Season Career GP/GS: (65/19); **2023:** (9/0)

2023 REVIEW: vs. Tennessee (9/10): Saw action on special teams in his Saints debut, recording one tackle. at Carolina (9/18): Saw action on special teams, recording one tackle. at Green Bay (9/24): Saw action on special teams and rotated in at safety. Recorded one assisted tackle, one pass defense, and an interception, the first of his Saints tenure. vs. Tampa Bay (10/1): Rotated in at safety and also saw action on special teams, recording one pass defense. Left with a hamstring injury in the second quarter. at New England (10/8): Inactive (hamstring). at Houston (10/15): Inactive (hamstring). vs. Jacksonville (10/19): Saw action on special teams, finishing with a fumble recovery. at Indianapolis (10/29): Rotated in at FS and saw action on special teams. vs. Chicago (11/5): Saw action at S and on special teams. at Minnesota (11/12): Saw action at S and on special teams. Finished with one solo tackle. at Atlanta (11/26): Saw action at S and on special teams. Finished with one special teams.

ADDITIONAL STATS: Special Teams Tackles — (2019, 3); (2020, 6), (2021, 4), (2022, 2); (2023, 3); **Total: 18**; **Special Teams Fumble Recoveries** — (2023, 1); **Total: 1**.

CAREER HIGHS: Tackles - 11, vs. Cincinnati (12/27/20); **Solo Tackles** - 7 (2x), at Indianapolis (10/20/19) and at Indianapolis (12/20/20); **Interceptions** - 1 (4x), last at Green Bay (9/24/23); **Long Interception Return** - 32, at Buffalo (10/3/21); **Passes Defensed** - 2, at Kansas City (10/13/19); **Special Teams Tackles** - 2 (2x), last at Chicago (12/13/20); **Special Teams Fumble Recoveries** - 1, vs. Jacksonville (10/19/23).



28 CB	Lonnie Jo	hnso	n Jr.										
Date	Орр.	GP	ST	Solo	Ast	Total	Sac	k/Yds	INT	/Yds	PD	FF	FR
9/10	TEN	X		0	0	0	0.0	0.0	0	0	0	0	0
9/18	@CAR	Х		0	0	0	0.0	0.0	0	0	0	0	0
9/24	@GB	Х		0	1	1	0.0	0.0	1	0	1	0	0
10/1	ТВ	Х		0	0	0	0.0	0.0	0	0	1	0	0
10/8	@NE		Inactive										
10/15	@HOU		Inactive										
10/19	JAX	Х		0	0	0	0	0	0	0	0	0	0
10/29	@IND	Х		0	0	0	0.0	0.0	0	0	0	0	0
11/5	CHI	Х		0	0	0	0.0	0.0	0	0	0	0	0
11/12	@MIN	Х		1	0	1	0.0	0.0	0	0	0	0	0
11/26	@ATL	Х		0	0	0	0.0	0.0	0	0	0	0	0
2023	Season	9											
Saints	Career	9	0 1 1 2 0.0 0.0 1 0 2 0 0										
Caree	r Totals	65	19	123	47	170	0.0	0.0	4	47	15	0	0

34 Tony Jones Jr.

Pos.: RB Ht.: 5-11 Wt.: 224 Exp.: 3 College: Notre Dame



Regular Season Career GP/GS: (22/6); 2023: (4/1)

2023 REVIEW: vs. Tennessee (9/10): Played at RB, rushing one time for five yards. **at Carolina (9/18):** Played at RB after a hamstring injury to Jamaal Williams, rushing 12 times for 34 yards with two TDs, the first two scores of his NFL career. **at Green Bay (9/24):** Signed off the practice squad to the active roster, (9/20). Made his first start of season, rushing eight times for 31 yards. He also had a career-best day as a pass catcher, hauling in four passes for 21 yards. **vs. Tampa Bay (10/1):** Rotated in at RB and saw action on special teams. Waived, (10/7).

ADDITIONAL STATS: Miscellaneous Tackles — (2023, 1); Total: 1.

CAREER HIGHS: Rushes - 16, vs. Buffalo (11/25/21); Rushing Yards - 50, vs. Green Bay (9/12/21); Long Rush - 19, at Green Bay (9/24/23); Rushing TDs - 2, at Carolina (9/18/23); Receptions - 4, at Green Bay (9/24/23); Receiving Yards - 21, at Green Bay (9/24/23); Long Reception - 19, at N.Y. Jets (12/12/21).

34 RB	Tony Jor	nes Jr											
					F	Rushing				Rec	eiving		
Date	Орр.	GP	ST	Att	Yds	Avg.	Lg	TD	Rec	Yds	Avg.	Lg	TD
9/10	TEN	X		1	5	5.0	5	0	0	0	0.0	0	0
9/18	@CAR	X		12	34	2.8	6	2	0	0	0.0	0	0
9/24	@GB	X	X	8	31	3.9	19	0	4	21	5.3	10	0
10/1	ТВ	X		0	0	0.0	0	0	0	0	0.0	0	0
2023 5	Season	4	1	21	70	3.3	19	2	4	21	5.3	10	0
Saints	Career	18	6	80	233	2.9	19	2	11	62	5.6	19	0
Career	Totals	22	6	88	249	2.8	19	2	14	80	5.7	19	0

94 Cameron Jordan

Pos.: DE Ht.: 6-4 Wt.: 287 Exp.: 13 College: California



Regular Season Career GP/GS: (203/202); 2023: (11/11)

2023 REVIEW: vs. Tennessee (9/10): Started at LDE, recording five tackles (2 solo), a half sack, two pass defenses and a QB hurry, leading a defensive line that forced Titans QB Ryan Tannehill into a career-low 28.8 passer rating. at Carolina (9/18): Started at LDE and played in his 205th career game (regular season/postseason combined), moving him into a tie with P Thomas Morstead for second place on the team's games played list. Finished Monday night's contest with four tackles (one solo) along with a QB hurry. at Green Bay (9/24): Started at LDE. Sunday's contest marked Jordan's 206th game as a Saint (regular season/postseason combined), passing Morstead for sole possession of second place on the franchise's all-time games played list. Also made his 195th regular season appearance in Green Bay, putting him in a tie for third with Pro Football Hall of Fame LB Rickey Jackson for regular season games played by a Saint. vs. Tampa Bay (10/1): Started at LDE and registered four tackles (four solo) and a QB hit. Made his 196th regular season appearance, the most by a Saints defender and tied for second in franchise history with Pro Football Hall of Fame K Morten Andersen. at New England (10/8): Started at LDE, recording two tackles, a half sack, a QB hit, and a fumble recovery, his first of the 2023 campaign. Patriots QB Mac Jones is the 46th player Jordan has dropped. Helped lead the Saints defense to a 34-0 shutout win at New England, surrendering only 156 total net yards. at Houston (10/15): Started at LDE, recording two tackles (one solo) with one stop for loss, reaching 750 career stops. vs. Jacksonville (10/19): Started at LDE, recording two assisted tackles and a pass breakup, at Indianapolis (10/29): Started at LDE in his 200th career regular season game, becoming the second Saint in franchise history along with QB Drew Brees (228) to reach the milestone. Jordan also became only the 57th defensive lineman to appear in 200 career regular season contests. Finished with five tackles (three solo). vs. Chicago (11/5): Started at LDE, finishing with seven tackles (three solo). Jordan joined QB Drew Brees (228) as only the second Saint to start 200 career regular season games and only the 57th defensive lineman to appear in 200 contests. With his sack of Chicago QB Tyson Bagent, Jordan has now sacked 47 different quarterbacks in his career. at Minnesota (11/12): Started at LDE, recorded two solo tackles. Jordan played in his 202nd career regular season game, moving into a tie for 46th all-time among NFL defensive linemen, Rob Burnett, Tony McGee, Anthony Pleasant, and Jack Youngblood. at Atlanta (11/26): Stared at LDE, recording one tackle. Jordan played in his 203rd regular season game on Sunday and moved into a tie for 43rd all-time among NFL defensive linemen with Ken Clarke, Richard Dent and former Saints teammate Kevin Williams. Left the game with a shin injury in the fourth quarter and did not return.

ADDITIONAL STATS: Blocked Field Goals — (2015, 1); Total: 1.

CAREER HIGHS: Tackles - 13, vs. Washington (9/9/12); **Sacks** - 4, at Atlanta (11/28/19); **Interceptions** - 1 (2x), last vs. Detroit (10/15/17); **Long Interception Return** - 6, at Pittsburgh (11/30/14); **Interception Return TDs** - 1, vs. Detroit (10/15/17); **Passes Defensed** - 4, vs. N.Y. Jets (12/17/17); **Forced Fumbles** - 1 (15x), last at Philadelphia (1/1/23); **Fumble Recoveries** - 1 (11x), last at New England (10/8/23); **Blocked Field Goals** - 1, vs. Atlanta (1/3/16).

94 DE	Cameron J	lordar											
Date	Орр.	GP	ST	Solo	Ast	Total	Sack	/Yds	INT	/Yds	PD	FF	FR
9/10	TEN	Х	Х	2	3	5	0.5	0.0	0	0	2	0	0
9/18	@CAR	Х	Х	1	3	4	0.0	0.0	0	0	0	0	0
9/24	@GB	Х	Χ	0	0	0	0.0	0.0	0	0	0	0	0
10/1	ТВ	Х	Х	3	1	4	0.0	0.0	0	0	0	0	0
10/8	@NE	Х	Х	0	2	2	0.5	4.0	0	0	0	0	1
10/15	@HOU	Х	Х	1	1	2	0.0	0.0	0	0	0	0	0
10/19	JAX	Х	Х	0	2	2	0.0	0.0	0	0	1	0	0
10/29	@IND	Х	Х	3	2	5	0.0	0.0	0	0	0	0	0
11/5	CHI	Х	Х	3	4	7	1.0	4.0	0	0	0	0	0
11/12	@MIN	Х	Х	2	0	2	0.0	0.0	0	0	0	0	0
11/26	@ATL	Х	Х	0	1	1	0.0	0.0	0	0	0	0	0
2023	Season	11	11	15	19	34	2.0	8.0	0	0	3	0	1
Caree	r Totals	203	202	474	293	767	117.5	779.5	2	6	63	15	11

62 Tommy Kraemer

Pos.: G Ht.: 6-6 Wt.: 316 Exp.: 3 College: Notre Dame



Regular Season Career GP/GS: (11/3); 2023: (2/0)

2023 REVIEW: at New England (10/8): Signed off the practice squad to the active roster, (10/7). Rotated in at LG and saw action on special teams in his Saints debut. Waived, (10/10). Re-signed to the practice squad, (10/11). vs. Jacksonville (10/19): Signed off the practice squad to the active roster, (10/19). Appeared on special teams. Waived, (10/20). Re-signed to the practice squad, (10/24).

41 Alvin Kamara

Pos.: RB Ht.: 5-10 Wt.: 215 Exp.: 7 College: Tennessee

Regular Season Career GP/GS: (96/66); **2023:** (8/8)



2023 REVIEW: vs. Tennessee (9/10): Placed on Reserve/Suspended by Commissioner, (9/3). vs. Tampa Bay (10/1): Activated off the Suspension list, (9/25). Started at RB in his season debut, rushing 11 times for 51 yards and caught a team-high 13 passes for 33 yards. Moved past WR Quinn Early into tenth place in club record books in receiving yardage (3,786). at New England (10/8): Started at RB, rushing 22 times for 80 yards, a TD, and also caught three passes for 17 yards. With his rushing TD, Kamara became the Saints all-time leader with 73 career touchdowns, passing RB Deuce McCallister and joined RB Mark Ingram II as the second Saint in franchise history to record 50 rushing touchdowns. at Houston (10/15): Started at RB, rushing 19 times for 68 yards and caught seven passes for 36 yards. Became franchise's all-time all-purpose yardage (9,831) leader, surpassing WR Marques Colston. vs. Jacksonville (10/19): Started at RB, rushing 17 times for 62 yards and caught twelve passes for 91 yards, as well as a two-point conversion reception in the fourth quarter. With a 153 total yards from scrimmage effort, Kamara now has 45 games with at least 100 yards from scrimmage since entering the league in 2017, good for second in the NFL. For the first time in his career, Kamara has recorded double-digit receptions in multiple contests in the same season, with 13 against Tampa Bay and 12 against Jacksonville. Additionally, Kamara's two-point conversion reception was the fifth of his career, making him the franchise leader in that category, passing RB Mark Ingram II. at Indianapolis (10/29): Started, rushing 17 times for 59 yards and a TD. Also caught four passes for 51 yards and a TD, racking up 110 all-purpose yards. After his first quarter touchdown reception, Kamara surpassed 10,000 all-purpose yards for his career, extending his club record, and became the ninth Saint in franchise history to record 4,000 career receiving yards. Kamara has also recorded eleven games with a rushing and receiving touchdown, moving into a tie with Pro Football Hall of Fame RB Jim Brown for fifth all-time in NFL history. vs. Chicago (11/5): Started, rushing nine times for 26 yards and caught four passes for 44 yards. With his four receptions, he surpassed Thurman Thomas for 23rd all-time among running backs. at Minnesota (11/12): Started, finishing with nine rushes for 42 yards and caught seven passes for 33 yards. Converted both two-point attempts to help the Saints pull within one possession in the second half. With seven career successful two-point attempts, tied for first in NFL record books with Pro Football Hall of Fame RB Marshall Faulk. at Atlanta (11/26): Started, finishing with 15 carries for 69 yards and four receptions for 50 yards.

ADDITIONAL STATS: Kickoff Returns for Touchdowns — (2017, 1); Total: 1; Two-Point Conversions — (2017, 1), (2018, 3), (2023, 3); **Total: 7**; Fumble Recoveries — (2020, 2), (2021, 1); **Total: 3**; Miscellaneous Tackles — (2020, 1), (2021, 1); **Total: 2**.

CAREER HIGHS: Receptions - 15, at Atlanta (9/23/18); Receiving Yards - 139, vs. Green Bay (9/27/20); Long Reception - 54, vs. Seattle (10/9/22); Receiving TDs - 2 (2x), vs. Green Bay (9/27/20) and vs. Las Vegas (10/30/22); Rushes - 30, at Atlanta (1/9/22); Rushing Yards - 155, vs. Minnesota (12/25/20); Long Rush - 74, at L.A. Rams (11/26/17); Rushing TDs - 6-Tied NFL Record, vs. Minnesota (12/25/20); Total TDs - 6 - Tied NFL Record, vs. Minnesota (12/25/20); Total Yards From Scrimmage - 197, vs. Green Bay (9/27/20); Punt Returns - 3 (4x), last at Washington (10/10/21); Punt Return Yards - 32, at Tampa Bay (11/17/19); Long Punt Return - 27, at Tampa Bay (11/17/19); Kickoff Returns - 4, at Tampa Bay (12/31/17); Kickoff Return Yards - 155, at Tampa Bay (12/31/17); Long Kickoff Return - 106t, at Tampa Bay (12/31/17); Total TDs - 6-Tied NFL Record, vs. Minnesota (12/25/20).

41 RB /	Alvin Kam	nara											
					Rus	hing				R	Receiving		
Date	Орр.	GP	ST	Att	Yds	Avg.	Lg	TD	Rec	Yds	Avg.	Lg	TD
9/10	TEN				Resei	ve/Su	spend	led by	y Comr	nissione	r		
9/18	@CAR				Resei	rve/Su	spend	led by	y Comr	nissione	r		
9/24	@GB		Reserve/Suspended by Commissioner										
10/1	ТВ	Х	(X 11 51 4.6 13 0 13 33 2.5 12									12	0
10/8	@NE	Х	X 22 80 3.6 10 1 3 17 5.7 12 0									0	
10/15	@HOU	Х	Х	19	68	3.6	13	0	7	36	5.1	15	0
10/19	JAX	Х	Х	17	62	3.6	17	0	12	91	7.6	21	0
10/29	@IND	Х	Х	17	59	3.5	16t	1	4	51	12.8	25	1
11/5	CHI	Х	Х	9	26	2.9	13	0	4	44	11.0	17	0
11/12	@MIN	Χ	Х	9	42	4.7	9	0	7	33	4.7	13	0
11/26	@ATL	Χ	X 15 69 4.6 16 0 4 50 12.5 20									0	
2023 8	eason	8	8	119	457	3.8	17	2	54	355	6.6	25	1
Career	Totals	96	66	1,254	5,592	4.5	74	51	484	4,108	8.5	54	23

18 Keith Kirkwood

Pos.: WR Ht.: 6-3 Wt.: 210 Exp.: 4 College: Temple



Regular Season Career GP/GS: (26/4); **2023:** (8/2)

2023 REVIEW: vs. Tennessee (9/10): Played at WR. at Carolina (9/18): Played at WR. at Green Bay (9/24): Started and played on special teams. vs. Tampa Bay (10/1): Started and played on special teams. at New England (10/8): Played at WR and on special teams. Caught a pass for one yard. at Houston (10/15): Played at WR and on special teams. vs. Jacksonville (10/19): Played at WR and on special teams. at Indianapolis (10/29): Inactive. vs. Chicago (11/5): Inactive. Waived, (11/11). Re-signed to active roster (11/14). at Atlanta (11/26): Rotated in on offense and appeared on special teams, finishing with two catches for 20 yards and one special teams tackle.

ADDITIONAL STATS: Special Teams Tackles — (2018, 1), (2023, 1); Total: 2.

CAREER HIGHS: Receptions -3 (2x), last at N.Y. Giants (10/24/21); **Receiving Yards** -45, at Cincinnati (11/18/18); **Long Reception** -42, at Cincinnati (11/11/18); **Receiving TDs** -1 (2x), last at Dallas (11/29/18); **Special Teams Tackles** -1, at Cincinnati (11/18/18).

18 WR	Keith Kir	kwoo	d					
					Rec	eiving		
Date	Орр.	GP	ST	Rec	Yds	Avg.	Lg	TD
9/10	TEN	Х		0	0	0.0	0	0
9/18	@CAR	Х		0	0	0.0	0	0
9/24	@GB	Х	Х	0	0	0.0	0	0
10/1	ТВ	Х	Х	0	0	0.0	0	0
10/8	@NE	Х		1	1	1.0	1	0
10/15	@HOU	Х		0	0	0.0	0	0
10/19	JAX	Х		0	0	0.0	0	0
10/29	@IND			I	nactive			
11/5	CHI				nactive)		
11/26	@ATL	Х		2	20	10.0	13	0
2023 S	eason	8	2	3	21	7.0	13	0
Saints	Career	23	4	19	261	13.7	42	2
Career	Totals	26	4	22	278	12.6	42	2

92 Tanoh Kpassagnon

Pos.: DE Ht.: 6-7 Wt.: 289 Exp.: 7 College: Villanova

₹

Regular Season Career GP/GS: (95/34); 2023: (11/0)

2023 REVIEW: vs. Tennessee (9/10): Rotated in along the defensive line and saw action on special teams. Finished with one solo tackle and two QB hurries. at Carolina (9/18): Rotated in along the defensive line and saw action on special teams. Finished Monday night's contest with one tackle. at Green Bay (9/24): Rotated along the defensive line and saw action on special teams. vs. Tampa Bay (10/1): Rotated along the defensive line and saw action on special teams. at New England (10/8): Rotated along the defensive line and on special teams, recording two tackles (one solo), a half-sack, and a QB hit. at Houston (10/15): Rotated along the defensive line and saw time on special teams. vs. Jacksonville (10/19): Rotated along the defensive line and appeared on special teams. at Indianapolis (10/29): Rotated along the defensive line and saw action on special teams. Recorded one tackle and a pass breakup, his first of the 2023 season. vs. Chicago (11/5): Rotated along the defensive line and saw action on special teams, finishing with one tackle. at Minnesota (11/12): Rotated along the defensive line and on special teams, finishing with one solo tackle, one QB hit, and one pass breakup. at Atlanta (11/26): Rotated along the defensive line and on special teams, recording

ADDITIONAL STATS: Special Teams Tackles — (2017, 1); Total: 1; Blocked Field Goals — (2019, 1); Total: 1.

CAREER HIGHS: Tackles -7, at Denver (12/31/17); **Solo Tackles** -5, vs. Baltimore (11/7/22); **Sacks** -2 (2x), at Denver (12/31/17) and vs. Green Bay (10/27/19); **Passes Defensed** -1 (9x), last at Minnesota (11/12/23); **Forced Fumbles** -1, at Oakland (11/29/18); **Fumble Recoveries** -1, at Tennessee (11/10/19); **Special Teams Tackles** -1, at N.Y. Jets (12/3/17).

92 DE	Tanoh Kpa	ssagn	on										
Date	Opp.	GP	ST	Solo	Ast	Total	Sac	k/Yds	INT	/Yds	PD	FF	FR
9/10	TEN	Χ		1	0	1	0.0	0.0	0	0	0	0	0
9/18	@CAR	Х		0	1	1	0.0	0.0	0	0	0	0	0
9/24	@GB	Х		0	0	0	0.0	0.0	0	0	0	0	0
10/1	TB	Χ		0	0	0	0.0	0.0	0	0	0	0	0
10/8	@NE	Х		1	1	2	0.5	4.0	0	0	0	0	0
10/15	@HOU	Χ		0	0	0	0.0	0.0	0	0	0	0	0
10/19	JAX	Х		0	0	0	0.0	0.0	0	0	0	0	0
10/29	@IND	Х		0	1	1	0.0	0.0	0	0	1	0	0
11/5	CHI	Χ		0	1	1	0.0	0.0	0	0	0	0	0
11/12	@MIN	Х		1	0	1	0.0	0.0	0	0	1	0	0
11/26	@ATL	Х		0	0	0	0.0	0.0	0	0	0	0	0
2023	Season	11	0	3	4	7	0.5	4.0	0	0	2	0	0
Saints	S Career	34	10	32	21	53	6.5	55.0	0	0	4	1	0
Caree	r Totals	95	34	83	44	127	13.5	122.0	0	0	9	2	1

23 Marshon Lattimore

Pos.: CB Ht.: 6-0 Wt.: 192 Exp.: 7 College: Ohio State



Regular Season Career GP/GS: (90/90); **2023:** (10/10)

2023 REVIEW: vs. Tennessee (9/10): Started, recording two solo tackles, four passes defensed, and an interception, the 15th of his career to move into a tie for eighth in club record books. at Carolina (9/18): Started, recording five tackles (three solo) along with a pass breakup. at Green Bay (9/24): Started, recording seven tackles (four solo) and one pass defense. vs. Tampa Bay (10/1): Started, finishing with five solo tackles. at New England (10/8): Started, finishing with five tackles (four solo). Helped lead the Saints defense to a 34-0 shutout win, where they gave up only 111 net passing yards. at Houston (10/15): Started, recording a team-high six solo tackles with one stop for loss. vs. Jacksonville (10/19): Started, finished with two tackles (one solo) and one pass defense. at Indianapolis (10/29): Started, finishing with a season-best nine solo tackles, one tackle for loss, and a pass breakup. vs. Chicago

(11/5): Started, finishing with three tackles (two solo). Lattimore now has 301 career solo tackles, surpassing 300 solo stops in his career. at Minnesota (11/12): Started, finished with four tackles (three solo). Left the game in the fourth quarter with a right ankle injury and did not return. Placed on Injured Reserve (ankle), (11/25).

CAREER HIGHS: Tackles - 12, at Seattle (9/22/19); **Solo Tackles** - 10, at. Seattle (9/22/19); **Interceptions** - 1 (15x), last vs. Tennessee (9/10/23); **Long Interception Return** - 33, at Atlanta (12/7/17); **Passes Defensed** - 6, at Washington (10/10/21); **Forced Fumbles** - 1 (5x), last at Tampa Bay (11/29/18); **Fumble Recoveries** - 1 (5x), last at Tampa Bay (12/19/21).

23 CB	Marshon	Latti	mor	e									
Date	Орр.	G	ST	Solo	Ast	Total	Sac	k/Yds	INT	/Yds	PD	H	FR
9/10	TEN	X	X	2	0	2	0.0	0.0	1	0	4	0	0
9/18	@CAR	Χ	Х	3	2	5	0.0	0.0	0	0	1	0	0
9/24	@GB	Χ	Х	4	3	7	0.0	0.0	0	0	1	0	0
10/1	ТВ	Χ	Х	5	0	5	0.0	0.0	0	0	0	0	0
10/8	@NE	Х	Х	4	1	5	0.0	0.0	0	0	0	0	0
10/15	@HOU	Χ	Х	6	0	6	0.0	0.0	0	0	0	0	0
10/19	JAX	Χ	Х	1	1	2	0.0	0.0	0	0	1	0	0
10/29	@IND	Х	Х	9	0	9	0.0	0.0	0	0	1	0	0
11/5	CHI	Х	Х	2	1	3	0.0	0.0	0	0	0	0	0
11/12	@MIN	Χ	Х	3	1	4	0.0	0.0	0	0	0	0	0
11/26	@ATL		Reserve/Injured										
2023	2023 Season 10 10 39 9 48 0.0 0.0 1 0 8								0	0			
Caree	r Totals	90	90	304	71	375	0.0	0.0	15	145	86	5	5

54 Cory Littleton

Pos.: LB Ht.: 6-3 Wt.: 225 Exp.: 8 College: Washington



Regular Season Career GP/GS: (117/71); **2023:** (7/0)

2023 REVIEW: Signed to practice squad, (11/2). **vs. Chicago (11/5):** Gameday practice squad elevation. Saw action on special teams. Signed off the practice squad by Houston, (11/8).

54 LB (Cory Little	ton											
Date	Орр.	GP	ST	Solo	Ast	Total	Sac	k/Yds	INT	/Yds	PD	FF	FR
11/5	СНІ	Х		0	0	0	0.0	0.0	0	0	0	0	0
2023	Season	7	0	0	1	0	0.0	0.0	0	0	0	0	0
Saints	s Career	1	0	0	1	1	0.0	0.0	0	0	0	0	0
Caree	r Totals	117	71	320	199	519	9.5	76.5	6	82	32	3	5

16 Jake Luton

Pos.: QB Ht.: 6-6 Wt.: 224 Exp.: 1 College: Oregon State



Regular Season Career GP/GS: (3/3); **2023:** (0/0)

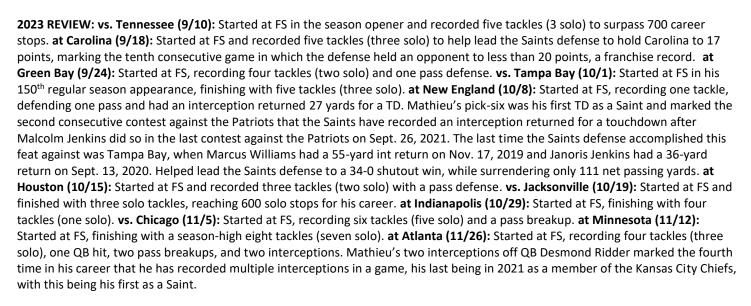
2023 REVIEW: vs. Tampa Bay (10/1): Signed off Carolina practice squad to active roster, (9/26). Inactive. **at New England (10/8):** Inactive. **at Houston (10/15):** Inactive. Waived, (10/16).

16 QB.	Jake Luton															
							Passing						F	Rushing		
Date	Орр.	GP	ST	Comp	Att	Pct.	Yards	TD	INT	Lg	Rating	Att	Yds	Avg.	Lg	TD
10/1	ТВ							Inactiv	е							
10/8	@NE				Inactive											
10/15	@HOU							Inactiv	е							
2023	Season	0	0	0	0	#DIV/0!	0	0	0	0	0.0	0	0	#DIV/0!	0	0
Saints	s Career	0	0	0	0 #DIV/0! 0 0 0 73t 0.0 0 0 #DIV/0! 0 0											
Caree	er Totals	3	3	60	110	54.5%	624	2	6	73t	54.5	1	13	13.0	13	0

32 Tyrann Mathieu

Pos.: S Ht.: 5-9 Wt.: 190 Exp.: 11 College: Louisiana State

Regular Season Career GP/GS: (157/148); **2023:** (11/11)



ADDITIONAL STATS: Special Teams Tackles — (2013, 1), (2017, 4); Total: 5.

CAREER HIGHS: Tackles -13, at San Francisco (11/25/15); **Solo Tackles** -11 (2x), at San Francisco (11/25/15) and vs. San Francisco (10/1/17); **Tackles for Loss** -3, vs. Baltimore (10/26/15); **Sacks** -1 (11x), last vs. Atlanta (12/18/22); **Interceptions** -2 (4x), last at Atlanta (11/26/23); **Interceptions Returned for Touchdowns** -1 (4x), last at New England (10/8/23); **Passes Defensed** -3 (5x), last at Baltimore (9/19/21); **Forced Fumbles** -1 (5x), last vs. Carolina (1/8/23); **Fumble Recoveries** -1 (7x), last at Atlanta (9/11/22); **Special Teams Tackles** -1 (5x), last at Seattle (12/31/17).

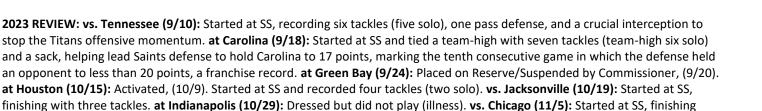


32 S T	yrann Ma	thieu											
Date	Орр.	GP	ST	Solo	Ast	Total	Sac	k/Yds	II.	NT/Yds	PD	FF	FR
9/10	TEN	X	X	თ	2	5	0.0	0.0	0	0	0	0	0
9/18	@CAR	X	X	3	2	5	0.0	0.0	0	0	0	0	0
9/24	@GB	Х	Х	2	2	4	0.0	0.0	0	0	1	0	0
10/1	TB	Х	Х	3	2	5	0.0	0.0	0	0	0	0	0
10/8	@NE	Х	Х	0	1	1	0.0	0.0	1	27	1	0	0
10/15	@HOU	Х	Х	2	1	3	0.0	0.0	0	0	1	0	0
10/19	JAX	Х	Х	3	0	3	0.0	0.0	0	0	0	0	0
10/29	@IND	Х	Х	1	3	4	0.0	0.0	0	0	0	0	0
11/5	CHI	Х	Х	5	1	6	0.0	0.0	0	0	1	0	0
11/12	@MIN	Х	Х	7	1	8	0.0	0.0	0	0	0	0	0
11/26	@ATL	Х	Х	3	1	4	0.0	0.0	2	18	2	0	0
2023	Season	11	11	32	16	48	0.0	0.0	3	45	6	0	0
Saints	Career	28	28	96	43	139	1.0	0.0	6	89	14	1	1
Caree	r Totals	157	148	616	129	745	11.0	78.0	32	424	96	5	7

6 Marcus Maye

Pos.: S Ht.: 6-0 Wt.: 207 Exp.: 7 College: Florida

Regular Season Career GP/GS: (77/77); 2023: (7/7)



with three solo tackles, a pass breakup, and an interception. Maye helped lead the Saints defense to force five turnovers for the first time since the 2020 regular season finale against Carolina, where the Black and Gold had a five-interception performance. at Minnesota (11/12): Started at SS, recording six solo tackles with one tackle for loss. at Atlanta (11/26): Started at SS, recording eight tackles (five solo) with two tackles for loss.

CAREER HIGHS: Tackles -12, at New England (10/24/21); **Solo Tackles** -8 (3x), last at Tampa Bay (12/5/22); **Sacks** -2, at Buffalo (9/13/20); **Tackles for Loss** -2 (3x), last at Atlanta (11/26/23); **Interceptions** -1 (8x), last vs. Chicago (11/5/23); **Passes Defensed** -2 (5x), last vs. Atlanta (12/18/22); **Forced Fumbles** -1 (5x), last at Atlanta (9/11/22); **Fumble Recoveries** -1, vs. Las Vegas (12/6/20).



6 S M	arcus May	/e											
Date	Орр.	GP	ST	Solo	Ast	Total	Sac	k/Yds	INT	/Yds	PD	FF	FR
9/10	TEN	Χ	X	5	1	6	0.0	0.0	1	5	1	0	0
9/18	@CAR	Х	X	6	1	7	1.0	0.0	0	0	0	0	0
9/24	@GB		Reserve/Suspended by Commissioner										
10/1	ТВ		Reserve/Suspended by Commissioner										
10/8	@NE		Reserve/Suspended by Commissioner										
10/15	@HOU	Х	X	2	2	4	0.0	0.0	0	0	0	0	0
10/19	JAX	Х	Х	0	3	3	0.0	0.0	0	0	0	0	0
10/29	@IND					Dre	ssed	but dic	not	play			
11/5	CHI	Х	X	3	0	3	0.0	0.0	1	0	1	0	0
11/12	@MIN	Х	Х	6	0	6	0.0	0.0	0	0	0	0	0
11/26	@ATL	Х	Х	5	3	8	0.0	0.0	0	0	0	0	0
2023	Season	7	7	27	10	37	1.0	0.0	2	5	2	0	0
Saints	Career	17	17	69	28	97	1.0	0.0	2	5	4	1	0
Caree	r Totals	77	77	290	115	405	4.5	19.0	8	153	28	5	1

78 Erik McCoy

Pos.: C/G Ht.: 6-4 Wt.: 315 Exp.: 5 College: Texas A&M

Regular Season Career GP/GS: (68/68); 2023: (11/11)

2023 REVIEW: vs. Tennessee (9/10): Started at C. at Carolina (9/18): Started at C, blocking for a rushing attack that gained 134 yards and two touchdowns. at Green Bay (9/24): Started at C. vs. Tampa Bay (10/1): Started at C. at New England (10/8): Started at C. at Houston (10/15): Started at C. vs. Jacksonville (10/19): Started at C. at Indianapolis (10/29): Started at C, blocking for a unit that gained a season-high 511 total net yards and 161 rushing yards. vs. Chicago (11/5): Started at C. at Minnesota (11/12): Started at C. at Atlanta (11/26): Started at C.

33 Kirk Merritt

Pos.: RB Ht.: 6-1 Wt.: 214 Exp.: 1 College: Arkansas State

Regular Season Career GP/GS: (8/0); **2023:** (1/0)

2023 REVIEW: vs. Tennessee (9/10): Saw action on special teams. **at Carolina (9/18):** Inactive. Waived, (9/19). Re-signed to the practice squad, (9/21). Practice Squad contract terminated, (9/26).

33 RB	Kirk Meı	ritt											
					F	Rushing	J			Rec	eiving		
Date	Орр.	GP	ST	Att	Yds	Avg.	Lg	TD	Rec	Yds	Avg.	Lg	TD
9/10	TEN	Х		0	0	0.0	0	0	0	0	0.0	0	0
9/18	@CAR						Ina	ctiv	е				
2023 5	Season	1	0	0	0	0.0	0	0	0	0	0.0	0	0
Saints	Career	5	0	0	0	0.0	0	0	0	0	0.0	0	0
Career	Totals	8	0	0	0	0.0	0	0	1	13	13.0	13	0

25 Kendre Miller

Pos.: RB Ht.: 6-0 Wt.: 220 Exp.: R College: TCU



Regular Season Career GP/GS: (7/0); **2023:** (7/0)

2023 REVIEW: vs. Tennessee (9/10): Inactive (hamstring). at Carolina (9/18): Inactive (hamstring). at Green Bay (9/24): In NFL debut led team in rushing with nine attempts for 34 yards. Caught a pass for no gain. vs. Tampa Bay (10/1): Finished with one carry for three yards and a five-yard reception. at New England (10/8): Played at RB, rushing 12 times for 37 yards and tied for team-high in receptions with four catches for 53 yards. at Houston (10/15): Rushed twice for -1 yard and caught one pass for 13 yards. vs. Jacksonville (10/19): Rotated in at RB. at Indianapolis (10/29): Played at RB, rushing three times for 10 yards and caught one pass for nine yards. vs. Chicago (11/5): Rotated in at RB, rushing one time for no gain and caught one pass for 31 yards. Left the game in the fourth quarter with an ankle injury and did not return. at Minnesota (11/12): Inactive (ankle). at Atlanta (11/26): Inactive (ankle).

CAREER HIGHS: Rushes - 12, at New England (10/8/23); Rushing Yards - 37, at New England (10/8/23); Long Rush - 10, at Green Bay (9/24/23); Receptions - 4, at New England (10/8/23); Receiving Yards - 53, at New England (10/8/23); Long Reception - 33, at New England (10/8/23).

25 RB k	(endre M	liller											
					F	Rushing				Rec	eiving		
Date	Opp.	GP	ST	Att	Yds	Avg.	Lg	TD	Rec	Yds	Avg.	Lg	TD
9/10	TEN						Inact	ive					
9/18	@CAR						Inact	ive					
9/24	@GB	Х		9	34	3.8	10	0	1	0	0.0	0	0
10/1	ТВ	Х		1	3	3.0	3	0	1	5	5.0	5	0
10/8	@NE	Х		12	37	3.1	8	0	4	53	13.3	33	0
10/15	@HOU	Х		2	-1	-0.5	3	0	1	13	13.0	13	0
10/19	JAX	Х		0	0	0.0	0	0	0	0	0.0	0	0
10/29	@IND	Х		3	10	3.3	7	0	1	9	9.0	9	0
11/5	CHI	Х		1	0	0.0	0	0	1	31	31.0	31	0
11/12	@MIN						Inact	ive	-		-		
11/26	@ATL						Inact	ive					
2023 S	eason	7	0	28	83	3.0	10	0	9	111	12.3	33	0
Career	Totals	7	0	28	83	3.0	10	0	9	111	12.3	33	0

33 Jordan Mims

Pos.: RB Ht.: 6-0 Wt.: 205 Exp.: R College: Fresno State

Z€

Regular Season Career GP/GS: (1/0); 2023: (1/0)

2023 REVIEW: at Houston (10/15): Signed off the practice squad to the active roster, (10/14). Saw action on special teams and recorded one tackle. Waived, (10/19). Re-signed to the practice squad, (10/23).

ADDITIONAL STATS: Special Teams Tackles — (2023, 1); **Total: 1**.

33 RB J	ordan M	ims													
						Rushing				Rec	eiving				
Date	Орр.	GP	ST	Att	Yds	Avg.	Lg	TD	Rec	Yds					
10/15	@HOU	Х		0	0	0.0	0	0	0	0	0.0	0	0		
2023 5	Season	1	0	0	0	0.0	0	0	0	0	0.0	0	0		
Career	Totals	1	0	0	0	0.0	0	0	0	0	0.0	0	0		

87 Foster Moreau

Pos.: TE Ht.: 6-4 Wt.: 250 Exp.: 5 College: Louisiana State



2023 REVIEW: vs. Tennessee (9/10): Started. at Carolina (9/18): Started and caught two passes for 20 yards, his first receptions as a member of the Black and Gold. at Green Bay (9/24): Inactive (ankle). vs. Tampa Bay (10/1): Inactive (ankle). at New England (10/8): Started, catching one pass for a six-yard TD, his first as a Saint. at Houston (10/15): Rotated in at TE, finishing with four receptions for 33 yards. vs. Jacksonville (10/19): Started, recording three catches for 33 yards. at Indianapolis (10/29): Started. vs. Chicago (11/5): Rotated in on offense, finishing with one catch for a season-long 23 yards. at Minnesota (11/12): Rotated in on offense. at Atlanta (11/26): Rotated in on offense.

ADDITIONAL STATS: Special Teams Tackles — (2019, 3), (2020, 2), (2021, 2); **Total: 7**.

CAREER HIGHS: Receptions - 7, at Cleveland (12/20/21); **Receiving Yards** - 67, vs. Denver (12/26/21); **Long Reception** - 47t, vs. Indianapolis (12/13/20); **Receiving TDs** - 1 (13x), last at New England (10/8/23).

87 TE I	Foster M	orea	J										
					Rec	eiving	ı						
Date	Орр.	GP	ST	Rec	Yds	Avg.	Lg	TD					
9/10	TEN	Х	Х	0	0	0.0	0	0					
9/18	@CAR	Х	Х	2	20	10.0	14	0					
9/24	@GB	Inactive											
10/1	ТВ				nactive)							
10/8	@NE	Х	Х	1	6	6.0	6t	1					
10/15	@HOU	Х		4	33	8.3	17	0					
10/19	JAX	Х	Х	3	33	11.0	18	0					
10/29	@IND	Х	Х	0	0	0.0	0	0					
11/5	CHI	Х		1	23	23.0	23	0					
11/12	@MIN	Х		0	0	0.0	0	0					
11/26	@ATL	Х		0	0	0.0	0	0					
2023 5	Season	9	5	11	115	10.5							
Saints	Career	9	5	11	115	10.5	23	1					
Career	Totals	70	39	102	1,222	12.0	47t	13					

12 Chris Olave

Pos.: WR Ht.: 6-0 Wt.: 187 Exp.: 2 College: Ohio State

Regular Season Career GP/GS: (26/19); 2023: (11/10)

2023 REVIEW: vs. Tennessee (9/10): Started and led team in receiving, hauling in eight passes for 112 yards. at Carolina (9/18): Started and caught six passes for a team-high 86 yards, including a third quarter 42-yard grab. at Green Bay (9/24): Led team in receiving with eight catches for 104 yards, his second game 100-yard game of 2023 and fifth career. vs. Tampa Bay (10/1): Started and finished with a four-yard catch. at New England (10/8): Started, recording two catches for 12 yards and a TD. at Houston (10/15): Started and led the team in receiving, finishing with seven catches for 96 yards. vs. Jacksonville (10/19): Started and finished with seven catches for 57 yards. at Indianapolis (10/29): Started, finishing with a team-best five receptions for 46 yards. vs. Chicago (11/5): Started and led team in receiving, finishing with six catches for 46 yards and a TD. at Minnesota (11/12): Started his 25th career game, finishing with six catches for a team-high 94 yards and a TD, his third of the season. at Atlanta (11/26): Started, led the team in receiving with seven catches for a season-high 114 yards. Left the game in the third quarter with a concussion and did not return.

ADDITIONAL STATS: Two-Point Conversions — (2022, 1); Total: 1; Miscellaneous Tackles — (2023, 1); Total: 1.

CAREER HIGHS: Receptions - 9, at Carolina (9/25/22); **Receiving Yards** - 147, at Carolina (9/25/22); **Long Reception** - 53, vs. Los Angeles Rams (11/20/22); **Receiving TDs** - 1 (7x), last at Minnesota (11/12/23).



12 WR	Chris O	lave						
					Rec	eiving	ı	
Date	Орр.	GP	ST	Rec	Yds	Avg.	Lg	TD
9/10	TEN	Χ	Х	8	112	14.0	45	0
9/18	@CAR	Х	Х	6	86	14.3	42	0
9/24	@GB	Х		8	104	13.0	28	0
10/1	ТВ	Х	Х	1	4	4.0	4	0
10/8	@NE	Х	Х	2	12	6.0	7	1
10/15	@HOU	Х	Х	7	96	13.7	24	0
10/19	JAX	Х	Х	7	57	8.1	14	0
10/29	@IND	Х	Х	5	46	9.2	15	0
11/5	CHI	Х	Х	6	46	7.7	14	1
11/12	@MIN	Х	Х	6	94	15.7	26	1
11/26	@ATL	Х	Х	7	114	16.3	51	0
2023 S	eason	11	10	63	771	12.2	51	3
Career	Totals	26	19	135	1,813	13.4	53t	7

75 Andrus Peat

Pos.: G/T Ht.: 6-7 Wt.: 316 Exp.: 9 College: Stanford

Regular Season Career GP/GS: (105/96); 2023: (10/6)

2023 REVIEW: vs. Tennessee (9/10): Saw action on special teams. at Carolina (9/18): Saw action on offense and special teams. at Green Bay (9/24): Saw action along offensive line and on special teams. Shifted to LG in second quarter after Cesar Ruiz left game. vs. Tampa Bay (10/1): Made first start of 2023 campaign at LG. Left game in third quarter (concussion). at New England (10/8): Inactive (concussion). at Houston (10/15): Rotated in at LG and played on special teams in 100th career NFL game. vs. Jacksonville (10/19): Started at LT for first time since 2018. at Indianapolis (10/29): Started at LT, blocking for a unit that gained a season-high 511 total net yards and 161 yards rushing. vs. Chicago (11/5): Started at LT. at Minnesota (11/12): Started at LT. at Atlanta (11/26): Started at LT.

70 Trevor Penning

Pos.: T Ht.: 6-7 Wt.: 325 Exp.: 2 College: Northern Iowa

Regular Season Career GP/GS: (17/6); **2023:** (11/5)

2023 REVIEW: vs. Tennessee (9/10): Started at LT. at Carolina (9/18): Started at LT, blocking for a rushing attack that gained 134 yards and two TDs. at Green Bay (9/24): Started at LT. vs. Tampa Bay (10/1): Started at LT. at New England (10/8): Started at LT. at Houston (10/15): Played at LT after James Hurst left the contest in the second quarter. vs. Jacksonville (10/19): Rotated in at T in the jumbo package and saw action on special teams. at Indianapolis (10/29): Rotated in at T in the jumbo package and played on special teams. vs. Chicago (11/5): Played on special teams. at Minnesota (11/12): Rotated at T in the jumbo package and played on special teams. at Atlanta (11/26): Played on special teams.

17 A.T. Perry

Pos.: WR Ht.: 6-5 Wt.: 205 Exp.: R College: Wake Forest

Regular Season Career GP/GS: (4/0); **2023:** (4/0)

2023 REVIEW: vs. Tennessee (9/10): Inactive. at Carolina (9/18): Inactive. at Green Bay (9/24): Inactive. vs. Tampa Bay (10/1): Inactive. at New England (10/8): Inactive. at Houston (10/15): Inactive. vs. Jacksonville (10/19): Inactive. at Indianapolis (10/29): Saw action in his first career NFL appearance on offense. vs. Chicago (11/5): Rotated in on offense. at Minnesota (11/12): Rotated in





on offense for an injured Michael Thomas, recording the first two catches of his career for 38 yards and a TD. **at Atlanta (11/26):** Rotated in on offense, finishing with one catch for seven yards and a fumble recovery off a Derek Carr run.

ADDITIONAL STATS: Miscellaneous Tackles — (2023, 1); Total: 1; Miscellaneous Fumble Recoveries — (2023, 1); Total: 1.

17 WR	A.T. Perr	у										
					Rec	eiving						
Date	Opp.	GP	ST	Rec	Yds	Avg.	Lg	TD				
9/10	TEN			I	nactive)						
9/18	@CAR	Inactive										
9/24	@GB	Inactive										
10/1	TB			I	nactive)						
10/8	@NE			I	nactive)						
10/15	@HOU			I	nactive)						
10/19	JAX			I	nactive)						
10/29	@IND	Χ		0	0	0.0	0	0				
11/5	CHI	Χ		0	0	0.0	0	0				
11/12	@MIN	Χ		2	38	19.0	26	1				
11/26	@ATL	Χ		1	7	7.0	7	0				
2023 5	eason	4	0	3	45	15.0	26	1				
Career	Totals	4	0	3	45	15.0	26	1				

91 Kyle Phillips

Pos.: DE Ht.: 6-4 Wt.: 277 Exp.: 4 College: Tennessee

Regular Season Career GP/GS: (30/8); **2023:** (1/0)

2023 REVIEW: at Carolina (9/18): Signed off the practice squad to the active roster, (9/13). Inactive. at Green Bay (9/24): Inactive. vs. Tampa Bay (10/1): Inactive. at New England (10/8): Inactive. at Houston (10/15): Inactive. vs. Jacksonville (10/19): Inactive. at Indianapolis (10/29): Inactive. vs. Chicago (11/5): Inactive. at Minnesota (11/12): Rotated in along the defensive line in his first game as a Saint, finishing with one tackle. at Atlanta (11/26): Inactive.

CAREER HIGHS: Tackles -7 (2x), vs. Dallas (10/13/19) and vs. New England (10/21/19); **Solo Tackles** -4, vs. New England (10/21/19); **Passes Defensed** -1, at Philadelphia (10/6/19).

91 DE	Kyle Philli	os											
Date	Opp.	GP	ST	Solo	Ast	Total	Sac	k/Yds	INT	/Yds	PD	FF	FR
9/18	@CAR							nactive	•				
9/24	@GB							nactive)				
10/1	ТВ							nactive)				
10/8	@NE							nactive)				
10/15	@HOU							nactive)				
10/19	JAX							nactive)				
10/29	@IND							nactive)				
11/5	CHI							nactive)				
11/12	@MIN	Χ		0	1	1	0.0	0.0	0	0	0	0	0
11/26	@ATL							nactive)				
2023	Season	1	0	0	1	1	0.0	0.0	0	0	0	0	0
Saints	s Career	1	0	0	1	1	0.0	0.0	0	0	0	0	0
Caree	r Totals	30	8	34	32	66	2.5	14.0	0	0	1	0	0



54 Jason Pierre-Paul

Pos.: DE Ht.: 6-5 Wt.: 270 Exp.: 14 College: South Florida



Regular Season Career GP/GS: (180/150); **2023:** (1/0)

2023 REVIEW: Signed to the practice squad, (11/16). **at Atlanta (11/26):** Gameday elevation from the practice squad. Made his Saints debut, finishing with two tackles (one solo). Signed off the practice squad by Miami, (11/27).

ADDITIONAL STATS: Special Teams Tackles — (2010, 8), (2011, 1); **Total: 9**; **Kick Return Yards** — (2012, 12); **Total: 12**.

CAREER HIGHS: Tackles — 16, vs. Washington (12/18/11); **Solo Tackles** — 11, vs. Washington (12/18/11); **Sacks** — 3 (3x), last vs. Houston (12/21/19); **Interceptions** — 1 (5x), last vs. Carolina (11/20/22); **Passes Defensed** — 2 (13x), last vs. Cincinnati (10/9/19); **Forced Fumbles** — 2, vs. Jacksonville (11/28/10); **Fumble Recoveries** — 1 (10x), last vs. Minnesota (12/13/20).

54 DE J	ason Pierre	-Paul											
Date	Орр.	GP	ST	Solo	Ast	Total	Sac	k/Yds	INT	/Yds	PD	FF	FR
11/26	@ATL	Х		1	1	2	0.0	0.0	0	0	0	0	0
2023	Season	1	0	1	1	2	0.0	0.0	0	0	0	0	0
Saints	s Career	1	0	1	1	2	0.0	0.0	0	0	0	0	0
Caree	r Totals	180	150	448	174	622	94.5	638.5	5	70	66	21	10

46 Adam Prentice

Pos.: RB Ht.: 6-0 Wt.: 245 Exp.: 3 College: South Carolina



Regular Season Career GP/GS: (24/6); **2023:** (6/1)

2023 REVIEW: vs. Tennessee (9/10): Saw action on offense and special teams. Recorded one tackle. at Carolina (9/18): Saw action on offense and special teams. at Green Bay (9/24): Made his first start of the 2023 campaign at FB and saw action on special teams. vs. Tampa Bay (10/1): Appeared at FB and on special teams, finishing with one carry for five yards and a fumble. at New England (10/8): Saw action at FB and on special teams before departing in third quarter (knee). Placed on Injured Reserve, (10/14). at Minnesota (11/12): Activated off Injured Reserve, (11/11). Rotated in on offense and played on special teams. Waived, (11/14). Resigned to the practice squad, (11/16). at Atlanta (11/26): Gameday elevation from the practice squad. Rotated in on offense and played on special teams, finishing with one special teams tackle.

ADDITIONAL STATS: Miscellaneous Tackles — (2021, 1); Total: 1; Special Teams Tackles — (2021, 1); (2022, 3) (2023, 2); Total: 6.

CAREER HIGHS: Receptions -1, (6x) last at Philadelphia (1/1/23); Receiving Yards -10, vs. Buffalo (11/25/21); Long Reception -10, vs. Buffalo (11/25/21); Rushes -2, at Cleveland (12/24/22); Rushing Yards -5 (2x), at Cleveland (12/24/22) and vs. Tampa Bay (10/2/23); Long Rush -5, vs. Tampa Bay (10/1/23); Rushing TDs -0; Total TDs -0; Total Yards From Scrimmage -10, vs. Buffalo (11/25/21).

46 RB	Adam Pr	entic	e										
					F	Rushing				Rec	eiving	J	
Date	Орр.	G	ST	Att	Yds	Avg.	Lg	TD	Rec	Yds	Avg.	_g	TD
9/10	TEN	Χ		0	0	0.0	0	0	0	0	0.0	0	0
9/18	@CAR	Χ		0	0	0.0	0	0	0	0	0.0	0	0
9/24	@GB	Χ	X	0	0	0.0	0	0	0	0	0.0	0	0
10/1	TB	Х		1	5	5.0	5	0	0	0	0.0	0	0
10/8	@NE	Х		0	0	0.0	0	0	0	0	0.0	0	0
10/15	@HOU					Res	erve	/Inju	red				
10/19	JAX					Res	erve	/Inju	red				
10/29	@IND					Res	erve	/Inju	red				
11/5	CHI					Res	erve	/Inju	red				
11/12	@MIN	Х		0	0	0.0	0	0	0	0	0.0	0	0
11/26	@ATL	Х		0	0	0.0	0	0	0	0	0.0	0	0
2023 S	eason	7	1	1	5	5.0	5	0	0	0	0.0	0	0
Career	Totals	25	6	8	19	2.4	5	0	6	25	4.2	0	0

71 Ryan Ramcyzk

Pos.: T Ht.: 6-6 Wt.: 314 Exp.: 7 College: Wisconsin

Regular Season Career GP/GS: (99/99); **2023:** (10/10)

2023 REVIEW: vs. Tennessee (9/10): Started at RT. at Carolina (9/18): Started at RT, blocking for a rushing attack that gained 134 yards and two TDs. at Green Bay (9/24): Started at RT. vs. Tampa Bay (10/1): Started at RT. at New England (10/8): Started at RT. at Houston (10/15): Started at RT. Left game at end of fourth quarter after being evaluated for a concussion. vs. Jacksonville (10/19): Inactive (concussion). at Indianapolis (10/29): Started at RT, blocking for a unit that gained a season-high 511 total net yards and 161 yards rushing. vs. Chicago (11/5): Started at RT. at Minnesota (11/12): Started at RT. at Atlanta (11/26): Started at RT.

97 Malcolm Roach

Pos.: DL Ht.: 6-3 Wt.: 290 Exp.: 4 College: Texas

Regular Season Career GP/GS: (40/5); 2023: (11/0)

2023 REVIEW: vs. Tennessee (9/10): Rotated in on defense and special teams, recording two assisted tackles. at Carolina (9/18): Rotated in on defense and special teams, recording two assisted tackles. at Green Bay (9/24): Rotated in on defense and on special teams, recording two tackles (one solo) with a stop for loss. vs. Tampa Bay (10/1): Rotated in on defense and special teams, finishing with career-high eight tackles (two solo), a QB hit, and a stop for loss. at New England (10/8): Rotated in on defense and special teams, recording two tackles and one pass defense, the second of his career in 34-0 shutout win. at Houston (10/15): Rotated in on defense and special teams. vs. Jacksonville (10/19): Rotated in on defense and special teams, finishing with four tackles (three solo), including a tackle for loss. at Indianapolis (10/29): Rotated in on defense and special teams, finishing with three tackles (one solo). vs. Chicago (11/5): Rotated in on defense and special teams, recording five tackles (three solo) with one pass breakup. at Atlanta (11/26): Rotated in on defense and special teams, finishing with six tackles (one solo) with one pass breakup.

CAREER HIGHS: Tackles -8, vs. Tampa Bay (10/1/23); **Solo Tackles** -5, at Pittsburgh (11/13/22); **Sacks** -1, at Pittsburgh (11/13/22); **Interceptions** -1, at Carolina (9/19/21); **Passes Defensed** -1 (4x), last at Atlanta (11/26/23).



97 DL	Malcolm R	loach											
Date	Opp.	GP	ST	Solo	Ast	Total	Sac	k/Yds	INT	/Yds	PD	FF	FR
9/10	TEN	Х		0	2	2	0.0	0.0	0	0	0	0	0
9/18	@CAR	Χ		0	2	2	0.0	0.0	0	0	0	0	0
9/24	@GB	Х		1	1	2	0.0	0.0	0	0	0	0	0
10/1	TB	Х		2	6	8	0.0	0.0	0	0	0	0	0
10/8	@NE	Х		0	2	2	0.0	0.0	0	0	1	0	0
10/15	@HOU	Х		0	0	0	0.0	0.0	0	0	0	0	0
10/19	JAX	Х		3	1	4	0.0	0.0	0	0	0	0	0
10/29	@IND	Χ		1	2	3	0.0	0.0	0	0	0	0	0
11/5	CHI	Χ		1	1	2	0.0	0.0	0	0	0	0	0
11/12	@MIN	Χ		3	2	5	0.0	0.0	0	0	1	0	0
11/26	@ATL	Χ		1	5	6	0.0	0.0	0	0	1	0	0
2023	Season	11	0	12	24	36	0.0	0.0	0	0	3	0	0
Caree	r Totals	40	5	37	51	88	1.0	3.0	1	5	4	0	0

51 Cesar Ruiz

Pos.: C/G Ht.: 6-4 Wt.: 316 Exp.: 4 College: Michigan

Regular Season Career GP/GS: (56/50); 2023: (10/10)

2023 REVIEW: vs. Tennessee (9/10): Started at RG. at Carolina (9/18): Started at RG. at Green Bay (9/24): Started at RG. Left the game in second quarter after suffering a concussion. vs. Tampa Bay (10/1): Inactive (concussion). at New England (10/8): Started at RG in his 50th career NFL game. at Houston (10/15): Started at RG and also saw action at RT after Ryan Ramczyk exited (concussion). vs. Jacksonville (10/19): Started at RG. at Indianapolis (10/29): Started at RG, blocking for a unit that gained a season-high 511 total net yards and 161 yards rushing. vs. Chicago (11/5): Started at RG. at Minnesota (11/12): Started at RG. at Atlanta (11/26): Made his 50th career start at RG.

ADDITIONAL STATS: Miscellaneous Fumble Recoveries — (2023, 1); Total: 1.

64 Nick Saldiveri

Pos.: OL Ht.: 6-6 Wt.: 316 Exp.: R College: Old Dominion

Regular Season Career GP/GS: (4/0); **2023:** (4/0)

2023 REVIEW: vs. Tennessee (9/10): Inactive. at Carolina (9/18): Inactive. at Green Bay (9/24): Inactive. vs. Tampa Bay (10/1): Made his NFL debut, appearing on special teams. at New England (10/8): Appeared on offense for the first time at T in the jumbo package and rotated in on special teams. at Houston (10/15): Played at RG late in the fourth quarter and also saw action on special teams. vs. Jacksonville (10/19): Rotated in at T in the jumbo package and also saw action on special teams. at Indianapolis (10/29): Dressed but did not play. vs. Chicago (11/5): Inactive. at Minnesota (11/12): Inactive. at Atlanta (11/26): Inactive.

99 Khalen Saunders

Pos.: DT Ht.: 6-0 Wt.: 324 Exp.: 5 College: Western Illinois

Regular Season Career GP/GS: (49/16); **2023:** (11/11)

2023 REVIEW: vs. Tennessee (9/10): Started at DT in his Saints debut and recorded one solo tackle. at Carolina (9/18): Started at DT and recorded four tackles (three solo). at Green Bay (9/24): Started at DT, recording four tackles and a QB hurry. vs. Tampa Bay (10/1): Started at DT, recording five assisted tackles. at New England (10/8): Started at DT, recording two tackles (1 solo). Helped lead the Saints defense to a 34-0 shutout where they gave up only 45 rushing yards on 18 attempts (2.5 avg.). at Houston (10/15): Started at DT and recorded five tackles (three solo). vs. Jacksonville (10/19): Started at DT and saw action at FB on offense in the red





zone package. Finished with one solo tackle. at Indianapolis (10/29): Started at DT and saw action at FB on offense in the goal line package. Paved the way for a key fourth-quarter TD run by Taysom Hill. vs. Chicago (11/5): Started at DT and saw action at FB on offense in the goal line package. Finished with five tackles (two solo), tying a season-high. at Minnesota (11/12): Started at DT, finishing with two solo tackles, a QB hit, and a tackle for loss. at Atlanta (11/26): Started at DT, recording five tackles (two solo).

CAREER-HIGHS: Tackles -8, at Indianapolis (9/5/22); Solo Tackles -3 (3x), last vs. Tennessee (11/6/22); Sacks -1 (4x), last vs. Denver (1/1/23); Interceptions -0; Passes Defensed -1 (2x), last at Houston (12/8/22).

99 DT	Khalen Sa	unde	rs										
Date	Орр.	GP	ST	Solo	Ast	Total	Sac	k/Yds	INT	/Yds	PD	FF	FR
9/10	TEN	Х	Х	1	0	1	0.0	0.0	0	0	0	0	0
9/18	@CAR	Х	Х	3	1	4	0.0	0.0	0	0	0	0	0
9/24	@GB	Х	Х	0	4	4	0.0	0.0	0	0	0	0	0
10/1	ТВ	Х	Χ	0	5	5	0.0	0.0	0	0	0	0	0
10/8	@NE	Х	Х	1	1	2	0.0	0.0	0	0	0	0	0
10/15	@HOU	Х	Х	3	2	5	0.0	0.0	0	0	0	0	0
10/19	JAX	Х	Х	1	0	1	0.0	0.0	0	0	0	0	0
10/29	@IND	Х	Х	0	0	0	0.0	0.0	0	0	0	0	0
11/5	CHI	Х	Х	2	3	5	0.0	0.0	0	0	0	0	0
11/12	@MIN	Х	Х	2	0	2	0.0	0.0	0	0	0	0	0
11/26	@ATL	Х	Х	2	3	5	0.0	0.0	0	0	0	0	0
2023	Season	11	11	15	19	34	0.0	0.0	0	0	0	0	0
Saints	Career	11	11	15	19	34	0.0	0.0	0	0	0	0	0
Caree	r Totals	49	16	55	60	115	4.5	22.5	0	0	2	0	0

45 Nephi Sewell

Pos.: LB Ht.: 6-0 Wt.: 228 Exp.: 1 College: Utah

Regular Season Career GP/GS: (15/0); **2023:** (11/0)

2023 REVIEW: vs. Tennessee (9/10): Played on special teams. at Carolina (9/18): Played on special teams. at Green Bay (9/24): Played on special teams and recorded two tackles. vs. Tampa Bay (10/1): Played on special teams. at New England (10/8): Played on special teams and rotated in at LB, recording his first solo tackle of his NFL career. at Houston (10/15): Played on special teams and recorded one tackle. vs. Jacksonville (10/19): Played on special teams. Finished with one tackle. at Indianapolis (10/29): Played on special teams. vs. Chicago (11/5): Saw action on special teams. at Minnesota (11/12): Saw action on special teams, recording one tackle. at Atlanta (11/26): Saw action on special teams.

ADDITIONAL STATS: Special Teams Tackles – (2023, 5); Total: 5.

CAREER HIGHS: Tackles -1, at New England (10/8/23); **Solo Tackles** -1, at New England (10/8/23); **Special Teams Tackles** -2, at Green Bay (9/24/22).

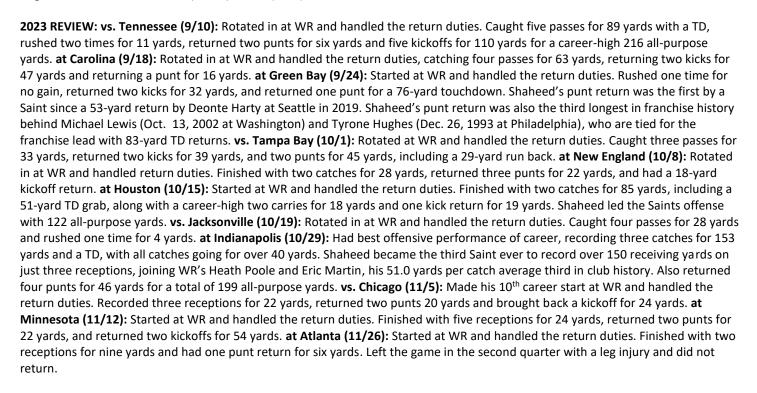


45 LB I	Nephi Sew	ell											
Date	Opp.	GP	ST	Solo	Ast	Total	Sac	k/Yds	INT	/Yds	PD	FF	FR
9/10	TEN	X		0	0	0	0.0	0.0	0	0	0	0	0
9/18	@CAR	Х		0	0	0	0.0	0.0	0	0	0	0	0
9/24	@GB	Х		0	0	0	0.0	0.0	0	0	0	0	0
10/1	ТВ	Х		0	0	0	0.0	0.0	0	0	0	0	0
10/8	@NE	Х		1	0	1	0.0	0.0	0	0	0	0	0
10/15	@HOU	Х		0	0	0	0.0	0.0	0	0	0	0	0
10/19	JAX	Х		0	0	0	0.0	0.0	0	0	0	0	0
10/29	@IND	Х		0	0	0	0.0	0.0	0	0	0	0	0
11/5	CHI	Х		0	0	0	0.0	0.0	0	0	0	0	0
11/12	@MIN	Х		0	0	0	0.0	0.0	0	0	0	0	0
11/26	@ATL	Х		0	0	0	0.0	0.0	0	0	0	0	0
2023	Season	11	0	1	0	1	0.0	0.0	0	0	0	0	0
Caree	r Totals	15	0	1	0	1	0.0	0.0	0	0	0	0	0

22 Rashid Shaheed

Pos.: WR Ht.: 6-0 Wt.: 180 Exp.: 2 College: Weber State

Regular Season Career GP/GS: (23/11); 2023: (11/5)



ADDITIONAL STATS: Punt Returns TDs — (2023, 1); **Total: 1**.

CAREER HIGHS: Receptions -6, vs. Philadelphia (1/1/23); Receiving Yards -153, at Indianapolis (10/29/23); Long Reception -68t, vs. Atlanta (12/18/22); Receiving TDs -1 (5x), last at Indianapolis (10/29/23); Rushing Attempts -2, at Houston (10/15/23), Rushing Yards -44, vs. Cincinnati (10/16/22); Punt Returns -4 (2x), last at Indianapolis (10/29/23); Punt Return Yards -76, at Green Bay (9/24/23); Long Punt Return -76t, at Green Bay (9/24/23); Kickoff Returns -4, at Pittsburgh (11/13/22); Kickoff Return Yards -93, at Pittsburgh (11/13/22); Long Kickoff Return -31, at Pittsburgh (11/13/22); All-Purpose Yards (Rushing, Receiving, Kickoff Return, Punt Return) -216, vs. Tennessee (9/10/23).

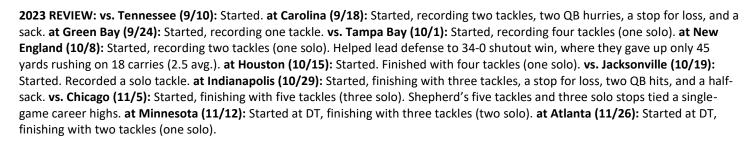


22 WR	Rashid	Shahe	ed																				
					ı	Rushing				Rec	eiving	J			Punt	Return	ıs			Kicko	ff Retu	ırns	
Date	Орр.	GP	ST	Att	Yds	Avg.	Lg	TD	Rec	Yds	Avg.	Lg	TD	Ret	Yds	Avg.	Lg	TD	Ret	Yds	Avg.	Lg	TD
9/10	TEN	X		2	11	5.5	6	0	5	89	17.8	41	1	2	6	3.0	6	0	5	110	22.0	27	0
9/18	@CAR	Χ		0	0	0.0	0	0	4	63	15.8	45	0	1	16	16.0	16	0	2	47	23.5	25	0
9/24	@GB	X	Х	1	0	0.0	0	0	0	0	0.0	0	0	1	76	76.0	76t	1	2	32	16.0	17	0
10/1	ТВ	X		0	0	0.0	0	0	3	33	11.0	12	0	2	45	22.5	29	0	2	39	19.5	22	0
10/8	@NE	Χ	Х	0	0	0.0	0	0	2	28	14.0	25	0	3	22	7.3	12	0	1	18	18.0	18	0
10/15	@HOU	X	Х	2	18	9.0	12	0	2	85	42.5	51	1	0	0	0.0	0	0	1	19	19.0	19	0
10/19	JAX	X		1	4	4.0	4	0	4	28	7.0	12	0	0	0	0.0	0	0	0	0	0.0	0	0
10/29	@IND	X		0	0	0.0	0	0	3	153	51.0	58t	1	4	46	11.5	15	0	0	0	0.0	0	0
11/5	CHI	X	Х	0	0	0.0	0	0	3	22	7.3	12	0	2	20	10.0	14	0	1	24	24.0	24	0
11/12	@MIN	Χ		0	0	0.0	0	0	5	24	4.8	15	0	2	22	11.0	12	0	2	54	27.0	28	0
11/26	@ATL	X	Х	0	0	0.0	0	0	2	9	4.5	5	0	1	6	6.0	6	0	0	0	0.0	0	0
2023 5	Season	11	5	6	33	5.5	12	0	33	534	16.2	58t	3	18	259	14.4	76	1	16	343	21.4	28	0
Career	Totals	23	11	10	90	9.0	44t	1	61	1,022	16.8	68t	5	38	452	11.9	76	1	30	663	22.1	31	0

93 Nathan Shepherd

Pos.: DT Ht.: 6-4 Wt.: 315 Exp.: 6 College: Fort Hayes State





CAREER HIGHS: Tackles -5 (3x), last vs. Chicago (11/5/23); **Solo Tackles** -3 (6x), last vs. Chicago (11/5/23); **Tackles for Loss** -3, vs. N.Y. Giants (11/10/19); **Sacks** -1 (6x), last at Carolina (9/18/23).

93 DT	93 DT Nathan Shepherd													
Date	Орр.	GP	ST	Solo	Ast	Total	Sac	k/Yds	INT	/Yds	PD	FF	FR	
9/10	TEN	Х	Х	0	0	0	0.0	0.0	0	0	0	0	0	
9/18	@CAR	Х	Х	1	1	2	1.0	6.0	0	0	0	0	0	
9/24	@GB	Х	Х	0	1	1	0.0	0.0	0	0	0	0	0	
10/1	TB	Х	Х	1	3	4	0.0	0.0	0	0	0	0	0	
10/8	@NE	Х	Х	1	1	2	0.0	0.0	0	0	0	0	0	
10/15	@HOU	Х	Х	1	3	4	0.0	0.0	0	0	0	0	0	
10/19	JAX	Х	Х	1	0	1	0.0	0.0	0	0	0	0	0	
10/29	@IND	Х	Χ	0	3	3	0.5	1.5	0	0	0	0	0	
11/5	CHI	Х	Х	3	2	5	0.0	0.0	0	0	0	0	0	
11/12	@MIN	Х	Х	2	1	3	0.0	0.0	0	0	0	0	0	
11/26	@ATL	Х	Χ	1	1	2	0.0	0.0	0	0	0	0	0	
2023	Season	11	11	11	16	27	1.5	7.5	0	0	0	0	0	
Saints	Career	11	11	11	16	27	1.5	7.5	0	0	0	0	0	
Caree	r Totals	84	23	63	68	131	7.5	62.5	0	0	0	0	0	



54 Jaylon Smith

Pos.: LB Ht.: 6-2 Wt.: 240 Exp.: 7 College: Notre Dame



Regular Season Career GP/GS: (87/69); **2023:** (0/0)

2023 REVIEW: Signed to the practice squad, (8/30). **vs. Jacksonville (10/19):** Gameday elevation from the practice squad. Dressed but did not play. Signed off the practice squad to Raiders active roster, (11/2).

54 LB	Jaylon Sn	nith											
Date	Орр.	GP	ST	Solo	Ast	Total	Sac	k/Yds	INT	/Yds	PD	FF	FR
10/19	JAX					Dre	ssed	but dic	l not	play			
2023	2023 Season		0	0	0	0	0.0	0.0	0	0	0	0	0
Saints Career		0	0	0	0	0	0.0	0.0	0	0	0	0	0
Career Totals		87	69	376	248	624	11.0	67.5	2	43	21	6	6

26 Daniel Sorensen

Pos.: S Ht.: 6-1 Wt.: 208 Exp.: 10 College: BYU



Regular Season Career GP/GS: (130/41); 2023: (2/0)

2023 REVIEW: Signed to practice squad, (9/27). **at New England (10/8):** Gameday practice squad elevation. Rotated in on special teams. **at Houston (10/15):** Gameday practice squad elevation. Played on special teams.

ADDITIONAL STATISTICS: Special Teams Tackles — (2014, 7); (2015, 7); (2016, 9); (2017, 1); (2019, 5); (2022, 7), **Total**: 36; **Special** Teams Fumble Recoveries — (2016, 1), **Total**: 1; **Blocked Field Goals** — (2015, 1), **Total**: 1

CAREER HIGHS: Tackles -11, at N.Y. Jets (12/3/17); **Solo Tackles** -9, at Philadelphia (10/3/21); **Sacks** -1 (4x), at Baltimore (9/19/21); **Interceptions** -1 (14x), last vs. Carolina (1/8/23); **Passes Defensed** -2 (6x), last at L.A. Chargers (12/16/21); **Forced Fumbles** -1 (4x), last vs. Carolina (11/8/20); **Fumble Recoveries** -2, vs. Denver (12/25/16).

26 S Daniel Sorensen													
Date	Орр.	GP	ST	Solo	Ast	Total	Sac	k/Yds	INT	/Yds	PD	FF	FR
10/8	@NE	Х		0	0	0	0.0	0.0	0	0	0	0	0
10/15	@HOU	Х		0	0	0	0.0	0.0	0	0	0	0	0
2023	Season	2	0	0	0	0	0.0	0.0	0	0	0	0	0
Saints	Career	19	2	10	7	17	0.0	0.0	2	50	3	0	0
Caree	Career Totals		41	298	97	395	4.5	38.0	14	303	36	4	4

42 Ty Summers

Pos.: LB Ht.: 6-1 Wt.: 241 Exp.: 5 College: TCU



Regular Season Career GP/GS: (61/1); **2023:** (9/0)

2023 REVIEW: at Carolina (9/18): Signed to practice squad, (9/13), and elevated to active roster for Monday night's contest. Played on special teams. at Green Bay (9/24): Signed off practice squad to active roster, (9/21). Played on special teams. vs. Tampa Bay (10/1): Appeared on special teams. at New England (10/8): Played on special teams, recording one tackle. at Houston (10/15): Played on special teams. vs. Jacksonville (10/19): Played on special teams. at Indianapolis (10/29): Played on special teams. vs. Chicago (11/5): Inactive (concussion/hamstring). at Minnesota (11/12): Played on special teams. at Atlanta (11/26): Played on special teams.

ADDITIONAL STATS: Special Teams Tackles – (2019, 4), (2020, 12), (2021, 5), (2022, 6), (2023, 1); Total: 28.

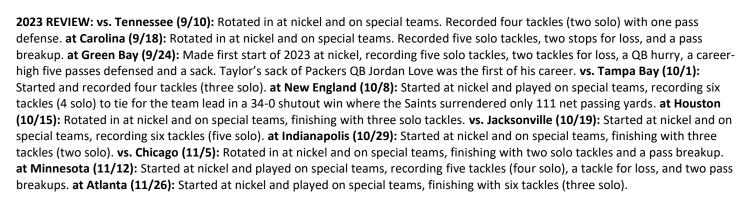
CAREER HIGHS: Tackles -9, at New Orleans (9/27/20); **Solo Tackles** -6 (2x), at New Orleans (9/27/20) and at Atlanta (10/5/20); **Special Teams Tackles** -3, vs. Carolina (12/19/20); **Passes Defensed** -1, vs. Tennessee (12/27/20); **Fumble Recoveries** -1, at Arizona (10/28/21).

42 LB	Ty Summe	rs											
Date	Орр.	GP ST Solo Ast Total Sack/Yds							INT	/Yds	PD	FF	FR
9/18	@CAR	Х		0	0	0	0.0	0.0	0	0	0	0	0
9/24	@GB	Х		0	0	0	0.0	0.0	0	0	0	0	0
10/1	ТВ	Х		0	0	0	0.0	0.0	0	0	0	0	0
10/8	@NE	Х		0	0	0	0.0	0.0	0	0	0	0	0
10/15	@HOU	Χ		0	0	0	0.0	0.0	0	0	0	0	0
10/19	JAX	Х		0	0	0	0.0	0.0	0	0	0	0	0
10/29	@IND	Х		0	0	0	0.0	0.0	0	0	0	0	0
11/5	CHI						i	nactive	•				
11/12	@MIN	Х		0	0	0	0.0	0.0	0	0	0	0	0
11/26	@ATL	Х		0	0	0	0.0	0.0	0	0	0	0	0
2023	Season	9	0	0	0	0	0.0	0.0	0	0	0	0	0
Saints	s Career	12	0	0	0	0	0.0	0.0	0	0	0	0	0
Caree	r Totals	61	1	23	8	31	0.0	0.0	0	0	1	0	1

1 Alontae Taylor

Pos.: CB Ht.: 6-1 Wt.: 199 Exp.: 2 College: Tennessee

Regular Season Career GP/GS: (24/16); 2023: (11/7)



ADDITIONAL STATS: Special Teams Tackles — (2022, 1); Total: 1.

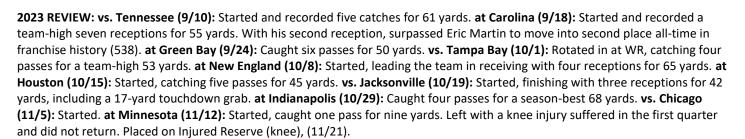
CAREER HIGHS: Tackles -8, at Tampa Bay (12/5/22); **Solo Tackles** -6 (2x), last at Tampa Bay (12/5/22); **Tackles for Loss** -2 (2x), at Green Bay (9/24/23) and at Carolina (9/18/23); **Passes Defensed** -5, at Green Bay (9/24/23); **Sacks** -1, at Green Bay (9/24/22). **Special Teams Tackles** -1, at Cleveland (12/24/22).

1 CB A	lontae Tay	lor											
Date	Opp.	GP	ST	Solo					INT	/Yds	PD	FF	FR
9/10	TEN	Х		2	2	4	0.0	0.0	0	0	1	0	0
9/18	@CAR	Х		5	0	5	0.0	0.0	0	0	1	0	0
9/24	@GB	Х	Х	5	0	5	1.0	14.0	0	0	5	0	0
10/1	TB	Х	Х	3	1	4	0.0	0.0	0	0	0	0	0
10/8	@NE	Х	Х	4	2	6	0.0	0.0	0	0	0	0	0
10/15	@HOU	Х		3	0	3	0.0	0.0	0	0	0	0	0
10/19	JAX	Х	Х	5	1	6	0.0	0.0	0	0	0	0	0
10/29	@IND	Х	Х	2	1	3	0.0	0.0	0	0	0	0	0
11/5	CHI	Х		2	0	2	0.0	0.0	0	0	1	0	0
11/12	@MIN	Х	Х	4	1	5	0.0	0.0	0	0	2	0	0
11/26	@ATL	Х	Х	3	3	6	0.0	0.0	0	0	0	0	0
2023	Season	11	7	38	11	49	1.0	14.0	0	0	10	0	0
Caree	r Totals	24	16	76	18	94	1.0	14.0	0	0	21	0	0

13 Michael Thomas

Pos.: WR Ht.: 6-3 Wt.: 212 Exp.: 8 College: Ohio State

Regular Season Career GP/GS: (83/72); 2023: (10/7)



CAREER HIGHS: Receptions - 16, vs. Tampa Bay (9/9/18); Receiving Yards - 211, vs. L.A. Rams (11/4/18); Long Reception - 72, vs. L.A. Rams (11/4/18); Receiving TDs - 2 (5x), last at Atlanta (9/11/22).

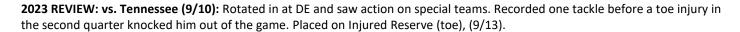
13 WR	Michael '	Thom	as					
					Rec	eiving		
Date	Орр.	GP	ST	Rec	Yds	Avg.	Lg	TD
9/10	TEN	Х	Х	5	61	12.2	25	0
9/18	@CAR	Х	Х	7	55	7.9	19	0
9/24	@GB	Х		6	50	8.3	18	0
10/1	ТВ	Х		4	53	13.3	20	0
10/8	@NE	Х	Х	4	65	16.3	26	0
10/15	@HOU	Х	Х	5	45	9.0	16	0
10/19	JAX	Х	Х	3	42	14.0	17t	1
10/29	@IND	Х		4	68	17.0	31	0
11/5	CHI	Х	Х	0	0	0.0	0	0
11/12	@MIN	Х	Х	1	9	9.0	9	0
11/26	@ATL			Rese	rve/Inj	ured		
2023 S	eason	10	7	39	448	11.5	31	1
Career	Totals	83	72	565	6,569	11.6	72t	36



98 Payton Turner

Pos.: DE Ht.: 6-6 Wt.: 270 Exp.: 3 College: Houston

Regular Season Career GP/GS: (14/0); **2023:** (1/0)



ADDITIONAL STATS: Blocked Field Goals — (2022, 1); Total: 1.

CAREER HIGHS: Tackles -5 (2x), at Carolina (9/19/21) and at Pittsburgh (11/13/22); **Solo Tackles** -4, at Carolina (9/19/21) and at Pittsburgh (11/13/22); **Sacks** -2, vs. Las Vegas (10/30/22).

98 DE	Payton To	urner											
Date	Орр.	GP	ST	Solo	Ast	Total	Sac	k/Yds	INT	/Yds	PD	FF	FR
9/10	TEN	1	0	0	1	1	0.0	0.0	0	0	0	0	0
9/18	@CAR						Rese	rve/Inj	ured		-	-	
9/24	@GB						Rese	rve/Inj	ured				
10/1	TB						Rese	rve/Inj	ured				
10/8	@NE		Reserve/Injured										
10/15	@HOU		Reserve/Injured										
10/19	JAX						Rese	rve/Inj	ured				
10/29	@IND						Rese	rve/Inj	ured				
11/5	CHI						Rese	rve/Inj	ured				
11/12	@MIN						Rese	rve/Inj	ured				
11/26	@ATL	Reserve/Injured											
2023	2023 Season 1 0 0 1						0.0	0.0	0	0	0	0	0
Caree	r Totals	14	0	20	9	29	3.0	19.0	0	0	11	0	0

20 Pete Werner

Pos.: LB Ht.: 6-3 Wt.: 242 Exp.: 3 College: Ohio State

Regular Season Career GP/GS: (38/30); **2023:** (11/11)

2023 REVIEW: vs. Tennessee (9/10): Started at WLB, recording eight tackles (three solo), a half-sack, his first career takedown and a QB hurry. at Carolina (9/18): Started at WLB, tying a team-high seven tackles (three solo), helping lead the Saints defense to hold Carolina to 17 points, marking tenth consecutive game in which the defense held an opponent to less than 20 points, a franchise record. at Green Bay (9/24): Started at WLB, recording a team-high 11 tackles (seven solo). vs. Tampa Bay (10/1): Started at WLB, tying for a team-high eight tackles (five solo). at New England (10/8): Started at WLB, recording three tackles (two solo), one pass defense, and an interception, the first of his NFL career. Helped lead the Saints defense to a 34-0 shutout, surrendering only 156 total net yards. at Houston (10/15): Started at WLB and finished with six tackles (four solo). vs. Jacksonville (10/19): Started at WLB, finishing with four tackles. at Indianapolis (10/29): Started at WLB, recording three tackles (two solo). vs. Chicago (11/5): Started at WLB, finishing with three solo stops and a fumble recovery. Werner's fourth quarter fumble recovery was the first of his career and sealed the Saints win over the Bears. at Minnesota (11/12): Started at WLB, recording six tackles (three solo) with a tackle for loss. at Atlanta (11/26): Started at WLB, finishing with eight tackles (seven solo).

ADDITIONAL STATS: Special Teams Tackles — (2021, 2), (2022, 1); Total: 3.





CAREER HIGHS: Tackles -13, at Washington (10/10/21); **Solo Tackles** -11, at Atlanta (9/11/22); **Passes Defensed** -1 (3x), last vs. Las Vegas (10/30/22); **Interceptions** -1, at New England (10/8/23); **Forced Fumbles** -1 (2x), last vs. Seattle (10/9/22); **Fumble Recoveries** -1, vs. Chicago (11/5/23).

20 LB	Pete Wern	er											
Date	Орр.	GP	ST	Solo	Ast	Total	Sac	k/Yds	INT	/Yds	PD	FF	FR
9/10	TEN	Х	Х	3	5	8	0.5	4.0	0	0	0	0	0
9/18	@CAR	Х	Х	3	4	7	0.0	0.0	0	0	0	0	0
9/24	@GB	Х	Х	7	4	11	0.0	0.0	0	0	0	0	0
10/1	TB	Х	Х	5	3	8	0.0	0.0	0	0	0	0	0
10/8	@NE	Х	Х	2	1	3	0.0	0.0	1	0	1	0	0
10/15	@HOU	Х	Х	4	2	6	0.0	0.0	0	0	0	0	0
10/19	JAX	Х	Х	4	0	4	0.0	0.0	0	0	0	0	0
10/29	@IND	Х	Х	2	1	3	0.0	0.0	0	0	0	0	0
11/5	CHI	Х	X	3	0	3	0.0	0.0	0	0	0	0	1
11/12	@MIN	Х	Х	3	3	6	0.0	0.0	0	0	0	0	0
11/26	@ATL	Х	Х	7	1	8	0.0	0.0	0	0	0	0	0
2023	Season	11	11	43	24	67	0.5	4.0	1	0	1	0	1
Caree	r Totals	38	30	134	71	205	0.5	4.0	1	0	4	2	1

21 Jamaal Williams

Pos.: RB Ht.: 6-0 Wt.: 224 Exp.: 7 College: Brigham Young

Regular Season Career GP/GS: (97/42); **2023:** (7/2)

2023 REVIEW: vs. Tennessee (9/10): Started in his Saints debut. Rushed 18 times for 45 yards and caught two passes for seven yards. at Carolina (9/18): Started and rushed nine times for 29 yards before leaving the game (hamstring) in second quarter. at Green Bay (9/24): Placed on Injured Reserve (hamstring), (9/23). vs. Jacksonville (10/19): Activated off Injured Reserve, (10/19). Rotated in at RB, rushing five times for 14 yards. at Indianapolis (10/29): Rotated in at RB, rushing six times for 30 yards and caught one pass for eight yards. vs. Chicago (11/5): Rotated in at RB, rushing three times for six yards and caught two passes for six yards. at Minnesota (11/12): Rotated in at RB, rushing four times for seven yards and caught one pass for three yards. at Atlanta (11/26): Rotated in at RB, rushing two times for six yards and caught two passes for four yards.

ADDITIONAL STATS: Two-Point Conversions — (2020, 2), (2022, 1); Total: 3.

CAREER HIGHS: Receptions — 8 (2x), vs. Atlanta (10/5/20) and vs. San Francisco (9/12/21); Receiving Yards — 95, vs. Atlanta (10/5/20); Long Reception — 54t, at Pittsburgh (11/26/17); Receiving TDs — 1 (8x), last at Indianapolis (11/22/20); Rushes — 24, vs. Green Bay (11/6/22); Rushing Yards — 144, vs. Chicago (1/1/23); Long Rush — 58, vs. Chicago (1/1/23); Rushing TDs — 3, at N.Y. Giants (11/20/22); Total TDs — 3, at N.Y. Giants (11/20/22); Total Yards From Scrimmage — 157, vs. Chicago (1/1/23).

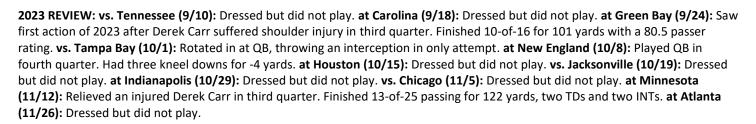


21 RB	Jamaal \	Villia	ms	}									
					R	ushing				Rec	eiving	ı	
Date	Орр.	GP	ST	Att	Yds	Avg.	Lg	Ð	Rec	Yds	Avg.	Lg	TD
9/10	TEN	Χ	Х	18	45	2.5	11	0	2	7	3.5	5	0
9/18	@CAR	Х	Х	9	29	3.2	7	0	0	0	0.0	0	0
9/24	@GB				-	Rese	rve/l	njur	ed				
10/1	TB		Reserve/Injured										
10/8	@NE		Reserve/Injured										
10/15	@HOU					Rese	rve/l	njur	ed				
10/19	JAX	Х		5	14	2.8	4	0	0	0	0.0	0	0
10/29	@IND	Х		6	30	5.0	10	0	1	8	8.0	8	0
11/5	CHI	Х		3	6	2.0	3	0	2	6	3.0	4	0
11/12	@MIN	Χ		4	7	1.8	3	0	1	3	3.0	3	0
11/26	@ATL	Χ	X 2 6 3.0 3 0 2 4 2.0 4 0										
2023 S	Season	7	2	47	137	2.9	11	0	8	28	3.5	8	0
Saints	Career	7	2	47	137	2.9	11	0	8	28	3.5	8	0
Career	Totals	97	42	962	3,789	3.9	58	30	168	1,219	7.3	54t	8

2 Jameis Winston

Pos.: QB Ht.: 6-4 Wt.: 231 Exp.: 9 College: Florida State

Regular Season Career GP/GS: (89/80); 2023: (3/0)



CAREER HIGHS: Attempts - 58, vs. L.A. Rams (9/25/16); Completions - 36, vs L.A. Rams (9/25/16); Completion Pct. - 80.0 (16-for-20), at Chicago (9/30/18); Passing Yards - 458, at Detroit (12/15/19); Long Pass - 72, at Washington (10/10/21); Consecutive Completions - 12 (2x), last vs. N.Y. Giants (10/3/21); Interceptions - 5, vs. Carolina (10/13/19); Passing TDs - 5 (2x), last vs. Green Bay (9/12/21); Passer Rating - 131.6, at Philadelphia (11/22/15); Rushes - 10, vs. Cleveland (10/21/18); Rushing Yards - 55, vs. Cleveland (10/21/18); Long Rush - 26, vs. Arizona (11/10/19); Rushing TDs - 1 (11x), last vs. Carolina (9/19/21).



2023 MINI BIOS & STATS

2 QB Ja	ameis Wins	ston														
							Passing						R	Rushing		
Date	Орр.	GP ST Comp Att Pct. Yards TD INT Lg Rating												Avg.	Lg	TD
9/10	TEN		Dressed but did not play													
9/18	@CAR		Dressed but did not play													
9/24	@GB	Х		10	16	62.5%	101	0	0	28	80.5	0	0	0.0	0	0
10/1	ТВ	Х		0	1	0.0%	0	0	1	0	0.0	0	0	0.0	0	0
10/8	@NE	Х		0	0	0.0%	0	0	0	0	0.0	3	-4	-1.3	-1	0
10/15	@HOU						Dressed	but did	d not p	lay						
10/19	JAX						Dressed	but did	d not p	olay						
10/29	@IND						Dressed	but did	d not p	olay						
11/5	СНІ						Dressed	but did	d not p	olay						
11/12	@MIN	Х		13	25	52.0%	122	2	2	26	59.1	0	0	0.0	0	0
11/26	@ATL						Dressed	but did	d not p	olay						
2023	Season	4	4 0 23 42 54.8% 223 2 3 28 80.5 3 -4 -1.3 0 0													
Saint	s Career	18	10	198	329	60.2%	2,326	20	11	72t	92.7	48	172	3.6	20	1
Caree	er Totals	90	90 80 1,761 2,877 61.2% 22,063 141 99 72t 87.5 296 1,216 4.1 26 11													

49 Zach Wood

Pos.: LS Ht.: 6-3 Wt.: 255 Exp.: 7 College: Southern Methodist

Regular Season Career GP: (109); 2023: (11)

2023 REVIEW: vs. Tennessee (9/10): Handled the snapping duties and recorded one special teams tackle. at Carolina (9/18): Handled the snapping duties in his 100th career game. at Green Bay (9/24): Handled snapping duties. vs. Tampa Bay (10/1): Handled snapping duties and recorded one special teams tackle. at New England (10/8): Handled snapping duties. at Houston (10/15): Handled snapping duties. vs. Jacksonville (10/19): Handled snapping duties. at Indianapolis (10/29): Handled snapping duties. vs. Chicago (11/5): Handled snapping duties. at Minnesota (11/12): Handled snapping duties. Played in his 108th career game on Sunday, moving Wood into a tie with RB Dalton Hilliard and K John Carney for 39th on the club's games played list. at Atlanta (11/26): Handled the snapping duties in his 109th career game, moving into a tie for 37th on the club's games played list with CB Fred Thomas and T Dave Lafary.

ADDITIONAL STATS: Special Teams Tackles — (2018, 1), (2022, 4), (2023, 2); **Total: 7**.

27 Isaac Yiadom

Pos.: CB Ht.: 6-1 Wt.: 188 Exp.: 6 College: Boston College

Regular Season Career GP/GS: (81/22); 2023: (11/2)

2023 REVIEW: vs. Tennessee (9/10): Rotated in at CB and on special teams. Recorded one special teams tackle and one pass defense, which led to a Marcus Maye interception. at Carolina (9/18): Saw action on defense and special teams. at Green Bay (9/24): Made his first start as a Saint at CB in place of injured Paulson Adebo and played on special teams. Recorded five tackles (two solo), a career-best four passes defensed, and made a special teams stop. vs. Tampa Bay (10/1): Rotated in at CB and on special teams. Finished with six tackles (five solo), defended two passes, and had his first interception as a Saint. at New England (10/8): Rotated in at CB and on special teams, recording one special teams tackle. at Houston (10/15): Rotated in at CB and appeared on special teams, recording one solo tackle and one special teams tackle. vs. Jacksonville (10/19): Rotated in at CB and appeared on special teams, recording one solo tackle. at Indianapolis (10/29): Rotated in at CB and appeared on special teams. Downed a third quarter punt at the Colts three-yard line. vs. Chicago (11/5): Rotated in at CB in place of injured Marshon



2023 MINI BIOS & STATS

Lattimore and appeared on special teams. at Atlanta (11/26): Started at CB and appeared on special teams, finishing with one defensive tackle and one special teams tackle.

ADDITIONAL STATS: Special Teams Tackles — (2018, 6), (2019, 5), (2020, 1), (2021, 3), (2022, 2), (2023, 5); Total: 25.

CAREER HIGHS: Tackles -8 (3x), last vs. Tampa Bay (11/2/20); **Solo Tackles** -8, at Tampa Bay (11/2/20); **Sacks** -0.5, at Washington (11/8/20); **Passes Defensed** -4, at Green Bay (9/24/23); **Forced Fumbles** -1, at Los Angeles Rams (10/4/20); **Interceptions** -1 (2x), vs. Los Angeles Chargers (12/30/18) and vs. Tampa Bay (10/1/23).

27 CB	Isaac Yiado	om											
Date	Opp.	GP	ST	Solo	Ast	Total	Sac	k/Yds	INT	/Yds	PD	FF	FR
9/10	TEN	X		0	0	0	0.0	0.0	0	0	1	0	0
9/18	@CAR	Х		0	0	0	0.0	0.0	0	0	0	0	0
9/24	@GB	Х	Х	2	3	5	0.0	0.0	0	0	4	0	0
10/1	ТВ	Х		5	1	6	0.0	0.0	1	0	2	0	0
10/8	@NE	Х		0	0	0	0.0	0.0	0	0	0	0	0
10/15	@HOU	Χ		1	0	1	0.0	0.0	0	0	0	0	0
10/19	JAX	Х		1	0	1	0.0	0.0	0	0	0	0	0
10/29	@IND	Х		0	1	1	0.0	0.0	0	0	0	0	0
11/5	CHI	Х		0	0	0	0.0	0.0	0	0	0	0	0
11/12	@MIN	Х		0	0	0	0.0	0.0	0	0	0	0	0
11/26	@ATL	Х	Х	0	1	1	0.0	0.0	0	0	0	0	0
2023	Season	11	2	9	6	15	0.0	0.0	1	0	7	0	0
Saints	s Career	17	2	9	6	15	0.0	0.0	1	0	7	0	0
Caree	r Totals	81	22	85	37	122	0.5	7.5	2	4	19	1	0

67 Landon Young

Pos.: T Ht.: 6-7 Wt.: 321 Exp.: 3 College: Kentucky

Regular Season Career GP/GS: (34/4); 2023: (8/1)

ial teams. **at**in the jumbo

2023 REVIEW: vs. Tennessee (9/10): Saw action on special teams. at Carolina (9/18): Saw action on offense and special teams. at Green Bay (9/24): Saw action at T in the jumbo package and on special teams. vs. Tampa Bay (10/1): Saw action at T in the jumbo package and on special teams. at New England (10/8): Inactive (hip). at Houston (10/15): Inactive (hip). vs. Jacksonville (10/19): Inactive (hip). at Indianapolis (10/29): Rotated in at T in the jumbo package and saw action on special teams in his return from injury. vs. Chicago (11/5): Rotated in at T in the jumbo package and saw action on special teams. at Minnesota (11/12): Rotated in at T in the jumbo package and saw action on special teams.

National Football League Game Summary

NFL Copyright © 2023 by The National Football League. All rights reserved. This summary and play-by-play is for the express purpose of assisting media in their coverage of the game; any other use of this material is prohibited without the written permission of the National Football League.

Start Time: 1:03 PM EST Date: Sunday, 11/26/2023 **New Orleans Saints at Atlanta Falcons**

at Mercedes-Benz Stadium, Atlanta, GA

- Game Day Weather —

Game Weather: N/A (Indoors) Temp: 72° F (22.2° C) Humidity: 0%, Wind: N/A 0 mph Retractable Roof - Closed on Artificial Turf

Outdoor Weather: 48, Cloudy

Officials -

Referee: Allen, Brad (122) Umpire: Stritesky, Bruce (102) Down Judge: Thomas, Sarah (53) Line Judge: Flowers, Walter (32) Field Judge: Patterson, Rick (15) Side Judge: Cheek, Boris (41)

Back Judge: Yette, Greg (38) Replay Official: Shay, Kirt (0)

– Lineups –

		New Orleans Saints			Atlanta Falcons							
	Offense		Defense			Offense		Defense				
WR	22 R.Shaheed	DE	96 C.Granders	on WR	15	V.Jefferson	OLB 4	18 B.Dupree				
LT	75 A.Peat	DT	99 K.Saunders	TE	81	J.Smith	DL 9	0 D.Onyemata				
LG	74 J.Hurst	DT	93 N.Shepherd	l LT	70	J.Matthews	DL 9	3 C.Campbell				
С	78 E.McCoy	DE	94 C.Jordan	LG	65	M.Bergeron	DL 7	75 K.Street				
RG	51 C.Ruiz	LB	20 P.Werner	C	67	D.Dalman	ILB 5	55 K.Elliss				
RT	71 R.Ramczyk	LB	56 D.Davis	RG	63	C.Lindstrom	ILB 5	3 N.Landman				
Т	67 L.Young	СВ	27 I.Yiadom	RT	76	K.McGary	CB 2	21 M.Hughes				
TE	83 J.Johnson	СВ	29 P.Adebo	WR	5	D.London	CB 2	24 A.Terrell				
WR	12 C.Olave	CB	1 A.Taylor	TE	8	K.Pitts	СВ	1 J.Okudah				
QB	4 D.Carr	S	6 M.Maye	QB	9	D.Ridder	S	3 J.Bates				
RB	41 A.Kamara	S	32 T.Mathieu	RB	7	B.Robinson	S 2	27 R.Grant				

Substitutions Substitutions -

S 0 U.Amadi, RB 5 L.Bowden, QB 7 T.Hill, WR 17 A.Perry, WR 18 K.Kirkwood, K 19 B.Grupe, RB 21 J.Williams, CB 28 L.Johnson, DB 31 J.Howden, P 39 L.Hedley, LB 42 T.Summers, LB 45 N.Sewell, FB 46 A.Prentice, DB 48 J.Gray, LS 49 Z.Wood, LB 52 D.Jackson, LB 53 Z.Baun, DE 54 J.Pierre-Paul, OT 70 T.Penning, G 73 M.Garcia, TE 87 F.Moreau, DT 90 B.Bresee, DE 92 T.Kpassagnon, DL 97 M.Roach

OLB 0 L.Carter, K 6 Y.Koo, WR 12 K.Hodge, P 13 B.Pinion, WR 16 S.Miller, OLB 17 A.Ebiketie, CB 20 D.Alford, RB 25 T.Allgeier, S 29 M.Abernathy, CB 33 T.Flowers, S 37 D.Hellams, FB 40 K.Smith, TE 46 P.Hesse, LS 49 L.McCullough, OLB 51 D.Malone, ILB 59 A.Smith, OL 64 R.Neuzil, OL 68 K.Hinton, OL 77 S.Norton, WR 83 C.Blair, RB 84 C.Patterson, TE 85 M.Pruitt, DL 94 A.Huggins, DL 95 T.Graham, DL 96 Z.Harrison

Did Not Play — Did Not Play —

QB 2 J.Winston, CB 11 C.Dantzler QB 4 T.Heinicke

> Not Active -Not Active -

QB 3 J.Haener, RB 25 K.Miller, DE 55 I.Foskey, OL 64 N.Saldiveri, TE 80 J.Graham, DE 91 K.Phillips

3QB 11 L.Woodside, WR 18 M.Hollins, CB 34 C.Phillips, OL 56 J.Gwyn, DL 74 T.Bell, TE 87 J.FitzPatrick, DL 99 J.Gaziano

Field	Goals	(made ()	&	missed) _

B.Grupe	(25) (52) (41) (45) (39) 54SH	Y.Koo			(39)		
		1	2	3	4	ОТ	Total
VISITOR:	New Orleans Saints	3	6	3	3	0	15
HOME:	Atlanta Falcons	7	7	0	10	0	24

Scoring Plays

Team	Qtr	Time	Play Description (Extra Point) (Drive Info)	Visitor	Home
Saints	1	8:10	B.Grupe 25 yd. Field Goal (10-77, 3:58)	3	0
Falcons	1	1:46	J.Bates 92 yd. interception return (Y.Koo kick)	3	7
Saints	2	14:16	B.Grupe 52 yd. Field Goal (7-41, 2:30)	6	7
Falcons	2	8:56	B.Robinson 10 yd. run (Y.Koo kick) (10-78, 5:20)	6	14
Saints	2	3:54	B.Grupe 41 yd. Field Goal (12-52, 5:02)	9	14
Saints	3	3:27	B.Grupe 45 yd. Field Goal (14-65, 8:13)	12	14
Falcons	4	9:57	B.Robinson 26 yd. pass from D.Ridder (Y.Koo kick) (9-95, 5:03)	12	21
Saints	4	6:24	B.Grupe 39 yd. Field Goal (8-54, 3:33)	15	21
Falcons	4	1:47	Y.Koo 39 yd. Field Goal (10-54, 4:37)	15	24

National Football League Game Summary

NFL Copyright © 2023 by The National Football League. All rights reserved. This summary and play-by-play is for the express purpose of assisting media in their coverage of the game; any other use of this material is prohibited without the written permission of the National Football League.

Paid Attendance: 70,166 Time: 2:53

Final Individual Statistics

							At	lanta	Falco	ons							
RUSHING			ATT	YDS	AVG	LG	TD	RUSH	ING				ATT	YDS	AVG	LG	TD
A.Kamara			15	69	4.6	16	0	B.Robi	inson				16	91	5.7	17	1
L.Bowden			2	40	20.0	29	0	T.Allge	eier				10	64	6.4	14	0
T.Hill			7	26	3.7	10	0	C.Patt	erson				8	43	5.4	12	0
D.Carr			2	7	3.5	8	0	D.Rido	ler				7	30	4.3	16	0
J.Williams			2	6	3.0	3	0										
Total			28	148	5.3	29	0	Total					41	228	5.6	17	1
PASSING	ATT	СМР	YDS	SK/YD	TD LO	IN	RT	PASS	ING		ATT	СМР	YDS	SK/YD	TD L	.G IN	RT
D.Carr	38	24	304	1/8	0 5	1 1	77.1	D.Rido	ler		21	13	168	0/0	1	29 2	63.3
Total	38	24	304	1/8	0 5	1 1	77.1	Total			21	13	168	0/0	1	29 2	63.3
PASS RECEIVING		TAR	REC	YDS	AVG	LG	TD	PASS	RECE	IVING		TAR	REC	YDS	AVG	LG	TD
C.Olave		9	7	114	16.3	51	0	D.Lone	don			7	5	91	18.2	29	0
A.Kamara		5	4	50	12.5	20	0	B.Robi	inson			6	3	32	10.7	26	1
J.Johnson		7	4	45	11.3	23	0	K.Pitts	;			2	2	22	11.0	11	0
T.Hill		2	2	55	27.5	36	0	V.Jeffe	erson			2	1	13	13.0	13	0
K.Kirkwood		3	2	20	10.0	13	0	K.Smit	th			1	1	6	6.0	6	0
R.Shaheed		5	2	9	4.5	5	0	S.Mille	er			2	1	4	4.0	4	0
J.Williams		2	2	4	2.0	4	0										
A.Perry		2	1	7	7.0	7	0										
L.Bowden		2	0	0	0.0	0	0										
Total		37	24	304	12.7	51	0	Total				20	13	168	12.9	29	1
INTERCEPTIONS			NO	YDS	AVG	LG	TD	INTE	RCEPT	TIONS			NO	YDS	AVG	LG	TD
T.Mathieu			2	21	10.5	18	0	J.Bate	S				1	92	92.0	92	1
Total			2	21	10.5	18	0	Total					1	92	92.0	92	1
PUNTING	NO	YDS	AVG	NET	ТВ	IN20	LG	PUNT	ING		NO	YDS	AVG	NET	ТВ	IN20	LG
L.Hedley	1	46	46.0	37.0	0	0	46	B.Pinio	on		2	91	45.5	42.5	0	2	55
Total	1	46	46.0	37.0	0	0	46	Total			2	91	45.5	42.5	0	2	55
PUNT RETURNS		NO	YDS	AVG	FC	LG	TD	PUNT	RETU	JRNS		NO	YDS	AVG	FC	LG	TD
R.Shaheed		1	6	6.0	0	6	0	D.Alfo	rd			1	9	9.0	0	9	0
L.Bowden		0	0	0.0	1	0	0										
Total		1	6	6.0	1	6	0	Total				1	9	9.0	0	9	0
KICKOFF RETURNS		NO	YDS	AVG	FC	LG	TD	KICK	OFF R	ETURNS		NO	YDS	AVG	FC	LG	TD
[TOUCHBACK]		5	0	0.0	0	0	0	C.Patt	erson			2	43	21.5	0	22	0
Takal		0	0	0.0	0	0	0	[TOUC	CHBAC	K]		4	0	0.0	0	0	0
Total		0	0	0.0	0	0	0	Total				2	43	21.5	0	22	0
New Orlean FUMBLES	s Saints	•		FUM	LOST	OV	VN-REC	YDS	TD	FORCED	ОРР	-REC	YDS	TD	OUT-	BDS	
D.Carr				1	. 0		0	0	0	0		0	0	0		0	
T.Hill				1			0		0	0		0	0	0		0	
A.Perry				0			1		0	0		0	0	0		0	
Total				2			1		0	0		0	0	0		0	
Atlanta Falc	ons																
FUMBLES				FUM		OV	VN-REC	YDS	TD	FORCED	OPP	-REC	YDS	TD	OUT-	BDS	
J.Bates				0			0	0	0	1		0	0	0		0	
D.Onyemata				0	0		0	0	0	1		0	0	0		0	
A.Huggins				0			0		0	0		1	0	0		0	
Total				0	0		0	0	0	2		1	0	0		0	

Final Team Statistics

	Visitor Saints	Home Falcons
TOTAL FIRST DOWNS	22	25
By Rushing	6	15
By Passing	13	9
By Penalty	3	1
THIRD DOWN EFFICIENCY	6-14-42.9%	4-8-50.0%
FOURTH DOWN EFFICIENCY	0-0-0.0%	0-1-0.0%
TOTAL NET YARDS	444	396
Total Offensive Plays (inc. times thrown passing)	67	62
Average gain per offensive play	6.6	6.4
NET YARDS RUSHING	148	228
Total Rushing Plays	28	41
Average gain per rushing play	5.3	5.6
Tackles for a loss-number and yards	4-5	2-4
NET YARDS PASSING	296	168
Times thrown - yards lost attempting to pass	1-8	0-0
Gross yards passing	304	168
PASS ATTEMPTS-COMPLETIONS-HAD INTERCEPTED	38-24-1	21-13-2
Avg gain per pass play (inc.# thrown passing)	7.6	8.0
KICKOFFS Number-In End Zone-Touchbacks	6-5-4	5-5-5
PUNTS Number and Average	1-46.0	2-45.5
Had Blocked	0	0
FGs - PATs Had Blocked	0-0	0-0
Net Punting Average	37.0	42.5
TOTAL RETURN YARDAGE (Not Including Kickoffs)	27	101
No. and Yards Punt Returns	1-6	1-9
No. and Yards Kickoff Returns	0-0	2-43
No. and Yards Interception Returns	2-21	1-92
PENALTIES Number and Yards	6-50	5-35
FUMBLES Number and Lost	2-1	0-0
TOUCHDOWNS	0	3
Rushing	0	1
Passing	0	1
Interceptions	0	1
EXTRA POINTS Made-Attempts	0-0	3-3
Kicking Made-Attempts	0-0	3-3
FIELD GOALS Made-Attempts	5-6	1-1
RED ZONE EFFICIENCY	0-5-0%	1-2-50%
GOAL TO GO EFFICIENCY	0-1-0%	0-1-0%
SAFETIES	0	0
FINAL SCORE	15	24
TIME OF POSSESSION	31:34	28:26

New Orleans Saints vs Atlanta Falcons 11/26/2023 at Mercedes-Benz Stadium

Ball Possession And Drive Chart

New Orleans Saints

#	Time Recd	Time Lost		How Ball Obtained	Drive Began	# Play	Yds Gain	Yds Pen	Net Yds	1st Down	Last Scrm	How Given Up
1	15:00	13:02	1:58	Kickoff	NO 25	3	3	0	3	0	NO 28	Punt
2	12:08	8:10	3:58	Punt	NO 16	10	77	0	77	3	* ATL 7	Field Goal
3	5:03	1:46		Downs	NO 32	6	66	-10	56	2	* ATL 12	Interception
4	1:46	14:16		Kickoff	NO 25	7	21	20	41	3	ATL 34	Field Goal
5	8:56	3:54	5:02	Kickoff	NO 25	12	62	-10	52	3	ATL 23	Field Goal
6	0:26	0:00	0:26	Interception	NO 4	1	-1	0	-1	0	NO 4	End of Half
7	11:40	3:27	8:13	Punt	NO 8	14	75	-10	65	5	* ATL 27	Field Goal
8	1:16	0:00		Interception	NO 46	3	45	0	45	2	* ATL 19	Fumble
9	9:57	6:24		Kickoff	NO 25	8	64	-10	54	2	* ATL 21	Field Goal
10	1:47	0:26	1:21	Kickoff	NO 25	9	40	0	40	2	ATL 35	Missed FG

(231) Average NO 23

ΛH	anta	Fal	CO	nc

#	Time Recd	Time Lost		How Ball Obtained	Drive Began	# Play	Yds Gain	Yds Pen	Net Yds	1st Down	Last Scrm	How Given Up
1	13:02	12:08	0:54	Punt	ATL 35	3	5	-5	0	0	ATL 35	Punt
2	8:10	5:03	3:07	Kickoff	ATL 25	7	43	0	43	2	NO 31	Downs
3	14:16	8:56	5:20	Kickoff	ATL 22	10	78	0	78	5	* NO 10	Touchdown
4	3:54	0:26	3:28	Kickoff	ATL 25	12	60	5	65	6	* NO 10	Interception
5	15:00	11:40	3:20	Kickoff	ATL 25	6	31	0	31	2	NO 44	Punt
6	3:27	1:16		Kickoff	ATL 27	5	26	0	26	2	NO 47	Interception
7	15:00	9:57		Fumble	ATL 5	9	95	0	95	5	NO 26	Touchdown
8	6:24	1:47	4:37	Kickoff	ATL 25	10	59	-5	54	3	NO 21	Field Goal
9	0:26	0:00	0:26	Missed FG	ATL 44	1	-1	0	-1	0	ATL 44	End of Game

(233) Average ATL 26

^{*} inside opponent's 20

Time of	Possession by Quarter	1st	2nd	3rd	4th	ОТ	Total
Visitor	New Orleans Saints	10:59	6:12	9:29	4:54		31:34
Home	Atlanta Falcons	4:01	8:48	5:31	10:06		28:26

Kickoff Drive No.-Start Average Saints: 5 - NO 25 Falcons: 6 - ATL 25

Final Defensive Statistics

New Orleans Saints			Re		Special Teams							Misc								
	TKL	AST	СОМВ	SK	/ YDS	TFL	Q	IN	PD	FF	FR	TKL	AST	FF	FR	BL	TKL	AST	FF	FR
C.Granderson	4	6	10	0	0	0	0	0	0	0	0	0	0	0	0	0	0	0	0	0
P.Werner	7	1	8	0	0	0	0	0	0	0	0	0	0	0	0	0	0	0	0	0
M.Maye	5	3	8	0	0	2	0	0	0	0	0	0	0	0	0	0	0	0	0	0
D.Davis	4	2	6	0	0	0	0	0	0	0	0	0	0	0	0	0	0	0	0	0
A.Taylor	3	3	6	0	0	0	0	0	0	0	0	0	0	0	0	0	0	0	0	0
M.Roach	1	5	6	0	0	0	0	0	1	0	0	0	0	0	0	0	0	0	0	0
K.Saunders	2	3	5	0	0	0	0	0	0	0	0	0	0	0	0	0	0	0	0	0
P.Adebo	4	0	4	0	0	0	0	0	0	0	0	0	0	0	0	0	0	0	0	0
T.Mathieu	3	1	4	0	0	0	1	2	2	0	0	0	0	0	0	0	0	0	0	0
B.Bresee	0	3	3	0	0	0	0	0	1	0	0	0	0	0	0	0	0	0	0	0
J.Pierre-Paul	1	1	2	0	0	0	0	0	0	0	0	0	0	0	0	0	0	0	0	0
N.Shepherd	1	1	2	0	0	0	0	0	0	0	0	0	0	0	0	0	0	0	0	0
Z.Baun	1	1	2	0	0	1	0	0	0	0	0	0	0	0	0	0	0	0	0	0
I.Yiadom	0	1	1	0	0	0	0	0	0	0	0	0	1	0	0	0	0	0	0	0
C.Jordan	0	1	1	0	0	0	0	0	0	0	0	0	0	0	0	0	0	0	0	0
J.Howden	0	1	1	0	0	0	0	0	0	0	0	0	0	0	0	0	0	0	0	0
L.Johnson	0	0	0	0	0	0	0	0	0	0	0	1	0	0	0	0	0	0	0	0
J.Gray	0	0	0	0	0	0	0	0	0	0	0	0	2	0	0	0	0	0	0	0
A.Prentice	0	0	0	0	0	0	0	0	0	0	0	0	1	0	0	0	0	0	0	0
K.Kirkwood	0	0	0	0	0	0	0	0	0	0	0	0	1	0	0	0	0	0	0	0
A.Perry	0	0	0	0	0	0	0	0	0	0	0	0	0	0	0	0	0	0	0	1
Total	36	33	69	0	0	3	1	2	4	0	0	1	5	0	0	0	0	0	0	1

TKL = Tackle AST = Assist COMB = Combined QH=QB Hit IN = Interception PD = Pass Defense FF = Forced Fumble FR = Fumble Recovery

Atlanta Falcons		Regular Defensive Plays												Special Teams							
	TKL	AST	СОМВ	SK	/ YDS	TFL	QН	IN	PD	FF	FR	TKL	AST	FF	FR	BL	TKL	AST	FF	FR	
J.Bates	7	5	12	0	0	0	0	1	1	1	0	0	0	0	0	0	0	0	0	0	
J.Okudah	7	1	8	0	0	0	0	0	0	0	0	0	0	0	0	0	0	0	0	0	
D.Hellams	4	3	7	0	0	0	0	0	0	0	0	0	0	0	0	0	0	0	0	0	
K.Elliss	4	2	6	0	0	2	0	0	1	0	0	0	0	0	0	0	0	0	0	0	
D.Alford	4	2	6	0	0	0	0	0	1	0	0	0	0	0	0	0	0	0	0	0	
C.Campbell	1	4	5	0	0	0	1	0	0	0	0	0	0	0	0	0	0	0	0	0	
R.Grant	3	1	4	0	0	0	0	0	1	0	0	0	0	0	0	0	0	0	0	0	
N.Landman	3	1	4	0	0	0	0	0	0	0	0	0	0	0	0	0	0	0	0	0	
D.Onyemata	2	0	2	0	0	0	1	0	0	1	0	0	0	0	0	0	0	0	0	0	
M.Hughes	1	1	2	0	0	0	0	0	0	0	0	0	0	0	0	0	0	0	0	0	
K.Street	1	1	2	0	0	0	0	0	0	0	0	0	0	0	0	0	0	0	0	0	
T.Flowers	1	1	2	0	0	1	0	0	0	0	0	0	0	0	0	0	0	0	0	0	
A.Ebiketie	1	0	1	1	8	1	1	0	0	0	0	0	0	0	0	0	0	0	0	0	
A.Huggins	1	0	1	0	0	0	0	0	0	0	1	0	0	0	0	0	0	0	0	0	
L.Carter	1	0	1	0	0	0	0	0	0	0	0	0	0	0	0	0	0	0	0	0	
B.Dupree	1	0	1	0	0	1	0	0	0	0	0	0	0	0	0	0	0	0	0	0	
T.Graham	1	0	1	0	0	0	0	0	0	0	0	0	0	0	0	0	0	0	0	0	
Z.Harrison	0	1	1	0	0	0	0	0	0	0	0	0	0	0	0	0	0	0	0	0	
A.Terrell	0	0	0	0	0	0	0	0	1	0	0	0	0	0	0	0	0	0	0	0	
K.Hodge	0	0	0	0	0	0	0	0	0	0	0	1	0	0	0	0	0	0	0	0	
J.Smith	0	0	0	0	0	0	0	0	0	0	0	0	0	0	0	0	1	0	0	0	
T.Allgeier	0	0	0	0	0	0	0	0	0	0	0	0	0	0	0	0	0	1	0	0	
S.Miller	0	0	0	0	0	0	0	0	0	0	0	0	0	0	0	0	0	1	0	0	
Total	43	23	66	1	8	5	3	1	5	2	1	1	0	0	0	0	1	2	0	0	

New Orleans Saints vs Atlanta Falcons 11/26/2023 at Mercedes-Benz Stadium

First Half Summary

Team	Qtr	Time Play Description (Extra l	Point) (Drive Info)	
			Scoring Plays	
Falcons		7 7 = 14	Falcons	12:49
Saints		3 6 = 9	Saints	17:11
		PERIOD SCORES		TIME OF POSSESSION
		-	ii oc i iaii oaiii	iliai y

Team	Qtr	Time	Play Description (Extra Point) (Drive Info)	Visitor	Home
Saints	1	8:10	B.Grupe 25 yd. Field Goal (10-77, 3:58)	3	0
Falcons	1	1:46	J.Bates 92 yd. interception return (Y.Koo kick)	3	7
Saints	2	14:16	B.Grupe 52 yd. Field Goal (7-41, 2:30)	6	7
Falcons	2	8:56	B.Robinson 10 yd. run (Y.Koo kick) (10-78, 5:20)	6	14
Saints	2	3:54	B.Grupe 41 yd. Field Goal (12-52, 5:02)	9	14
					_

	New Orleans Saints	Atlanta Falcons
TOTAL FIRST DOWNS	11	13
First Downs Rushing-Passing-by Penalty	2 - 7 - 2	8 - 4 - 1
THIRD DOWN EFFICIENCY	3-8-37.5%	3-5-60.0%
TOTAL NET YARDS	228	186
Total Offensive Plays	36	32
NET YARDS RUSHING	39	109
NET YARDS PASSING	189	77
Gross Yards Passing	189	77
Times thrown-yards lost attempting to pass	0-0	0-0
Pass Attempts-Completions-Had Intercepted	22 - 13 - 1	12 - 7 - 1
Punts-Number and Average	1 - 46.0	1 - 55.0
Penalties-Number and Yards	3 - 25	3 - 25
Fumbles-Number and Lost	0 - 0	0 - 0
Red Zone Efficiency	0-2-0%	1-2-50%
Average Drive Start	NO 21	ATL 27

	Ne	w Orlea	ans Sai	ints					Atlanta Falcons										
RUSHING			ATT	YDS	AV	G	LG	TD	RUSHING			ATT	YDS	AV	G	LG	TD		
A.Kamara			8	26	3.	3	8	0	B.Robinson			10	37	3.	7	10	1		
T.Hill			4	11	2.	8	8	0	C.Patterson			5	37	7.	4	12	0		
J.Williams			1	3	3.	0	3	0	D.Ridder			4	33	8.	3	16	0		
D.Carr			1	-1	-1.	0	-1	0	T.Allgeier			1	2	2.	0	2	0		
Total			14	39	2.	8	8	0	Total			20	109	5.	5	16	1		
PASSING	ATT	СМР	YDS	SK/YD	TD	LG	IN	RT	PASSING	ATT	СМР	YDS	SK/YD	TD	LG	IN	RT		
D.Carr	22	13	189	0/0	0	51	1	68.2	D.Ridder	12	7	77	0/0	0	25	1	42.7		
Total	22	13	189	0/0	0	51	1	68.2	Total	12	7	77	0/0	0	25	1	42.7		
PASS RECEIVING		TAR	REC	YDS	AVO	G	LG	TD	PASS RECEIVING		TAR	REC	YDS	AV	G	LG	TD		
C.Olave		8	7	114	16.	3	51	0	D.London		3	2	44	22.	0	25	0		
J.Johnson		4	2	24	12.	0	23	0	V.Jefferson		1	1	13	13.	0	13	0		
R.Shaheed		5	2	9	4.	5	5	0	K.Pitts		1	1	11	11.	0	11	0		
T.Hill		1	1	36	36.	0	36	0	K.Smith		1	1	6	6.	0	6	0		
A.Kamara		2	1	6	6.	0	6	0	S.Miller		1	1	4	4.	0	4	0		
L.Bowden		1	0	0	0.	0	0	0	B.Robinson		4	1	-1	-1.	0	-1	0		
A.Perry		1	0	0	0.	0	0	0											
Total		22	13	189	14.	5	51	0	Total		11	7	77	11.	0	25	0		

New Orleans Saints		Regular Defensive Plays											ecial Te	Misc						
	TKL	AST	СОМВ	SK	/ YDS	TFL	Q	IN	PD	FF	FR	TKL	AST	FF	FR	BL	TKL	AST	FF	FR
P.Werner	5	1	6	0	0	0	0	0	0	0	0	0	0	0	0	0	0	0	0	0
M.Maye	3	1	4	0	0	2	0	0	0	0	0	0	0	0	0	0	0	0	0	0
C.Granderson	2	2	4	0	0	0	0	0	0	0	0	0	0	0	0	0	0	0	0	0
A.Taylor	2	2	4	0	0	0	0	0	0	0	0	0	0	0	0	0	0	0	0	0
Total	12	6	18	0	0	2	0	0	0	0	0	0	0	0	0	0	0	0	0	0

New Orleans Saints vs Atlanta Falcons 11/26/2023 at Mercedes-Benz Stadium

First Half Summary

Atlanta Falcons			Special Teams							Misc										
	TKL	AST	СОМВ	SK	/ YDS	TFL	QН	IN	PD	FF	FR	TKL	AST	FF	FR	BL	TKL	AST	FF	FR
J.Okudah	4	1	5	0	0	0	0	0	0	0	0	0	0	0	0	0	0	0	0	0
K.Elliss	3	2	5	0	0	2	0	0	1	0	0	0	0	0	0	0	0	0	0	0
D.Hellams	3	2	5	0	0	0	0	0	0	0	0	0	0	0	0	0	0	0	0	0
J.Bates	2	2	4	0	0	0	0	1	1	0	0	0	0	0	0	0	0	0	0	0
Total	12	7	19	0	0	2	0	1	2	0	0	0	0	0	0	0	0	0	0	0

Play By Play First Quarter 11/26/2023

ATL wins the coin toss and elects to defer. NO elects to Receive, and ATL elects to defend the west goal.

B.Pinion kicks 65 yards from ATL 35 to end zone, Touchback.

New Orleans Saints at 15:00

1-10-NO 25	(15:00) A.Kamara left end to NO 23 for -2 yards (K.Elliss).
2-12-NO 23	(14:33) A.Kamara left guard to NO 27 for 4 yards (M.Hughes, J.Bates).

3-8-NO 27 (13:58) (Shotgun) D.Carr pass short left to C.Olave to NO 28 for 1 yard (J.Bates) [C.Campbell].

4-7-NO 28 (13:13) L.Hedley punts 46 yards to ATL 26, Center-Z.Wood. D.Alford to ATL 35 for 9 yards (J.Gray; A.Prentice).

Atlanta Falcons at 13:02

1-10-ATL 35	(13:02) (Shotgun) D.Ridder pass incomplete short left to B.Robinson.
2-10-ATL 35	(12:58) (Shotgun) B.Robinson left tackle to ATL 40 for 5 yards (M.Maye; A.Taylor).
3-5-ATL 40	(12:23) (Shotgun) D.Ridder pass incomplete short right to D.London.
4-5-ATL 40	(12:19) (Punt formation) PENALTY on ATL-L.McCullough, False Start, 5 yards, enforced at ATL 40 - No Play.
4-10-ATL 35	(12:19) B.Pinion punts 55 yards to NO 10, Center-L.McCullough. R.Shaheed ran ob at NO 16 for 6 yards (K.Hodge).

Timeout at 12:08.

New Orleans Saints at 12:08

1-10-NO 16	(12:08) D.Carr pass deep left to C.Olave to ATL 33 for 51 yards (D.Hellams).	P1
	Penalty on ATL-J.Okudah, Illegal Contact, declined.	
1-10-ATL 33	(11:54) (Shotgun) L.Young reported in as eligible. T.Hill right guard to ATL 28 for 5 yards (K.Elliss; Z.Harrison).	
2-5-ATL 28	(11:25) (Shotgun) D.Carr pass short left to R.Shaheed to ATL 23 for 5 yards (J.Okudah).	P2
1-10-ATL 23	(10:46) A.Kamara left guard to ATL 24 for -1 yards (K.Elliss, N.Landman).	
2-11-ATL 24	(10:11) (Shotgun) D.Carr pass short right to C.Olave to ATL 18 for 6 yards (J.Okudah).	
3-5-ATL 18	(9:34) (Shotgun) A.Kamara left end to ATL 10 for 8 yards (C.Campbell, J.Bates).	R3
<u>1-10-ATL 10</u>	(8:52) J.Williams right guard to ATL 7 for 3 yards (K.Street, D.Hellams).	
2-7-ATL 7	(8:21) (Shotgun) D.Carr pass incomplete short middle to R.Shaheed.	
3-7-ATL 7	(8:17) (Shotgun) D.Carr pass incomplete short right to A.Perry.	
4-7-ATL 7	(8:14) B.Grupe 25 yard field goal is GOOD, Center-Z.Wood, Holder-L.Hedley.	

Timeout at 08:10.

NO 3 ATL 0, 10 plays, 77 yards, 3:58 drive, 6:50 elapsed

R1 P2

B.Grupe kicks 65 yards from NO 35 to end zone, Touchback.

Atlanta Falcons at 8:10

1-10-ATL 25	(8:10) (Shotgun) B.Robinson right end to ATL 30 for 5 yards (P.Werner).
2-5-ATL 30	(7:36) (Shotgun) B.Robinson left end to ATL 36 for 6 yards (D.Davis; C.Granderson).
<u>1-10-ATL 36</u>	(7:06) D.Ridder pass deep left to D.London to NO 39 for 25 yards (P.Werner).
<u>1-10-NO 39</u>	(6:30) B.Robinson right tackle to NO 36 for 3 yards (M.Roach; B.Bresee).
2-7-NO 36	(5:52) D.Ridder pass incomplete short right.
3-7-NO 36	(5:46) (Shotgun) C.Patterson left tackle to NO 31 for 5 yards (P.Werner).
4-2-NO 31	(5:09) (Shotgun) D.Ridder right end to NO 32 for -1 yards (M.Maye, P.Werner).

Timeout at 05:03.

New Orleans Saints at 5:03

3-3-ATL 12	(1:59) (Shotgun) D.Carr pass short right intended for R.Shaheed INTERCEPTED by J.Bates at ATL 8. J.Bates for 92 yards, TOUCHDOWN.	
2-9-ATL 18	(2:34) (Shotgun) D.Carr pass short right to A.Kamara ran ob at ATL 12 for 6 yards (D.Hellams).	
<u>1-10-ATL 19</u>	(3:02) (No Huddle, Shotgun) D.Carr pass short right to J.Johnson pushed ob at ATL 18 for 1 yard (D.Hellams).	
2-20-NO 45	(3:50) (Shotgun) D.Carr pass deep right to T.Hill to ATL 19 for 36 yards (D.Alford).	P5
1-20-NO 45	(3:56) D.Carr pass incomplete short right to C.Olave (D.Alford).	
	PENALTY on NO-F.Moreau, Offensive Holding, 10 yards, enforced at ATL 45 - No Play.	
<u>1-10-ATL 45</u>	(4:20) (Shotgun) T.Hill right end to ATL 34 for 11 yards (J.Bates).	
1-10-NO 32	(5:03) L.Young reported in as eligible. D.Carr pass deep left to J.Johnson to ATL 45 for 23 yards (J.Okudah).	P4

Atlanta Falcons at 1:46

Y.Koo extra point is GOOD, Center-L.McCullough, Holder-B.Pinion.

New Orleans Saints vs Atlanta Falcons at Mercedes-Benz Stadium

B.Pinion kicks 65 yards from ATL 35 to end zone, Touchback. ATL-M.Abernathy was injured during the play.

Timeout at 01:46.

New Orleans Saints at 1:46

1-10-NO 25	(1:46) L.Young reported in as eligible. A.Kamara right guard to NO 29 for 4 yards (N.Landman). NO-L.Bowden was injured during the play.	
	PENALTY on ATL-D.Hellams, Taunting, 15 yards, enforced at NO 29.	X6
<u>1-10-NO 44</u>	(1:25) (Shotgun) T.Hill left guard to ATL 48 for 8 yards (N.Landman).	
2-2-ATL 48	(:52) A.Kamara left end to ATL 42 for 6 yards (T.Flowers; D.Hellams). ATL-C.Campbell was injured during the play.	R7
Timeout at 00:36.		
<u>1-10-ATL 42</u>	(:22) (Shotgun) D.Carr pass incomplete short left to L.Bowden.	
	PENALTY on ATL-D.Alford, Illegal Contact, 5 yards, enforced at ATL 42 - No Play.	X8
1-10-ATL 37	(:15) (Shotgun) L. Young reported in as eligible. T.Hill left end to ATL 38 for -1 yards (T.Flowers).	

ND OF QUARTER		Time	First Downs				Efficiencies		
	Score	Poss	R	P	X	T	3 Down	4 Down	
New Orleans Saints	3	10:59	2	4	2	8	1/4	0/0	
Atlanta Falcons	7	4:01	1	1	0	2	0/2	0/1	

Second Quarter Play By Play 11/26/2023

New Orleans Saints continued.

2-11-ATL 38 (15:00) (Shotgun) D.Carr pass short middle to R.Shaheed to ATL 34 for 4 yards (L.Carter).

3-7-ATL 34 (14:24) (Shotgun) D.Carr pass incomplete short middle to L.Bowden.

4-7-ATL 34 (14:20) B.Grupe 52 yard field goal is GOOD, Center-Z.Wood, Holder-L.Hedley.

Timeout at 14:16.

NO 6 ATL 7, 7 plays, 41 yards, 2 penalties, 2:30 drive, 0:44 elapsed

B.Grupe kicks 65 yards from NO 35 to ATL 0. C.Patterson to ATL 22 for 22 yards (L.Johnson, J.Gray).

Atlanta Falcons at 14:16, (1st play from scrimmage 14:10)

1-10-ATL 22	(14:10) D.Ridder pass short left to D.London to ATL 41 for 19 yards (A.Taylor).	P3
<u>1-10-ATL 41</u>	(13:34) (Shotgun) T.Allgeier left tackle to ATL 43 for 2 yards (M.Roach; J.Pierre-Paul).	
2-8-ATL 43	(13:00) (Shotgun) D.Ridder scrambles left tackle to NO 41 for 16 yards (T.Mathieu).	R4
1-10-NO 41	(12:19) (Shotgun) D.Ridder pass short right to B.Robinson pushed ob at NO 42 for -1 yards (M.Maye).	

2-11-NO 42 (11:47) (Shotgun) C.Patterson right guard to NO 41 for 1 yard (A.Taylor; C.Jordan).

3-10-NO 41 (11:06) (Shotgun) D.Ridder pass short right to K.Pitts to NO 30 for 11 yards (P.Adebo). P5

1-10-NO 30 (10:30) (Shotgun) B.Robinson right end to NO 26 for 4 yards (C.Granderson, M.Roach).

2-6-NO 26 (9:58) (Shotgun) D.Ridder scrambles right guard to NO 14 for 12 yards (D.Davis). NO-A.Taylor was injured during the play.

Timeout at 09:42.

1-10-NO 14 (9:36) D.Ridder pass short right to S.Miller to NO 10 for 4 yards (T.Mathieu).

2-6-NO 10 (9:01) (Shotgun) B.Robinson right tackle for 10 yards, TOUCHDOWN.

Y.Koo extra point is GOOD, Center-L.McCullough, Holder-B.Pinion.

Timeout at 08:56.

NO 6 ATL 14, 10 plays, 78 yards, 5:20 drive, 6:04 elapsed

B.Pinion kicks 65 yards from ATL 35 to end zone, Touchback.

New Orleans Saints at 8:56

1-10-NO 25	(8:56) D.Carr pass incomplete short right to J.Johnson.	
2-10-NO 25	(8:52) A.Kamara left tackle to NO 32 for 7 yards (M.Hughes; K.Elliss).	
3-3-NO 32	(8:13) (Shotgun) D.Carr pass short left to C.Olave ran ob at NO 42 for 10 yards.	P9
<u>1-10-NO 42</u>	(7:41) (Shotgun) A.Kamara left tackle to NO 42 for no gain (K.Elliss, C.Campbell).	
2-10-NO 42	(7:08) (Shotgun) D.Carr pass short right to C.Olave to ATL 48 for 10 yards (J.Okudah; D.Alford).	P10
<u>1-10-ATL 48</u>	(6:27) (Shotgun) L. Young reported in as eligible. T.Hill right end to ATL 49 for -1 yards (B.Dupree, C.Campbell).	
2-11-ATL 49	(5:44) (Shotgun) D.Carr pass incomplete short right to R.Shaheed. NO-R.Shaheed was injured during the play.	
3-11-ATL 49	(5:41) (Shotgun) D.Carr pass short left to C.Olave pushed ob at ATL 24 for 25 yards (J.Bates).	P11
1-10-ATL 24	(5:03) (Shotgun) T.Hill right tackle to ATL 21 for 3 yards (C.Campbell).	

PENALTY on NO-R.Ramczyk, Offensive Holding, 10 yards, enforced at ATL 24 - No Play.

(4:45) (Shotgun) D.Carr pass short right to C.Olave pushed ob at ATL 23 for 11 yards (J.Okudah). 1-20-ATL 34

(2:37) (Shotgun) C.Patterson left end to 50 for 12 yards (K.Saunders; I.Yiadom).

2-9-ATL 23 (4:07) (Shotgun) D.Carr pass incomplete deep right to A.Kamara (K.Elliss).

3-9-ATL 23 (4:02) (Shotgun) D.Carr pass incomplete deep middle to J.Johnson.

4-9-ATL 23 (3:58) B.Grupe 41 yard field goal is GOOD, Center-Z.Wood, Holder-L.Hedley.

Timeout at 03:54.

NO 9 ATL 14, 12 plays, 52 yards, 5:02 drive, 11:06 elapsed

B.Grupe kicks 65 yards from NO 35 to end zone, Touchback.

Atlanta Falcons at 3:54

1-10-ATL 25	(3:54) (Shotgun) D.Ridder pass short left to V.Jefferson to ATL 38 for 13 yards (M.Maye).	P8
1-10-ATL 38	(3:10) (Shotgun) B.Robinson left end to ATL 38 for no gain (C.Granderson).	

2-10-ATL 38 Two-Minute Warning

1-10-50	(2:00) (Shotgun)	B.Robinson left tackle to 50 for no gain (D.Davis).

Timeout #1 by NO at 01:56.

2-10-50 (1:56) D.Ridder pass short left to K.Smith to NO 44 for 6 yards (P.Werner).

3-4-NO 44 (1:30) (No Huddle, Shotgun) D.Ridder scrambles right end ran ob at NO 38 for 6 yards (P.Werner). R10

R9

R6

R7

New Orleans Saints vs Atlanta Falcons at Mercedes-Benz Stadium

	PENALTY on NO-J.Howden, Defensive Holding, 5 yards, enforced at NO 38.	X11
<u>1-10-NO 33</u>	(1:24) (Shotgun) B.Robinson left end to NO 31 for 2 yards (M.Roach).	
	Timeout #2 by NO at 01:19.	
2-8-NO 31	(1:19) (Shotgun) D.Ridder pass incomplete short middle to B.Robinson.	
3-8-NO 31	(1:16) (Shotgun) C.Patterson left guard to NO 20 for 11 yards (J.Howden; T.Mathieu).	R12
	Timeout #1 by ATL at 01:08.	
<u>1-10-NO 20</u>	(1:08) C.Patterson right end pushed ob at NO 12 for 8 yards (A.Taylor).	
2-2-NO 12	(1:04) (Shotgun) B.Robinson right guard to NO 10 for 2 yards (K.Saunders; C.Granderson).	R13
<u>1-10-NO 10</u>	(:34) (No Huddle, Shotgun) D.Ridder pass short right intended for B.Robinson INTERCEPTED by T.Mathieu at NO 1. T.Mathieu to NO 4 for 3 yards (J.Smith).	
	Penalty on ATL-J.Smith, Unnecessary Roughness, offsetting.	
	Penalty on NO-K.Saunders, Unnecessary Roughness, offsetting.	

New Orleans Saints at 0:26

1-10-NO 4 (:26) D.Carr kneels to NO 3 for -1 yards.

END OF QUARTER	ARTER Time		First Downs				Efficiencies		
	Score	Poss	R	P	\mathbf{X}	T	3 Down	4 Down	
New Orleans Saints	9	6:12	0	3	0	3	2/4	0/0	
Atlanta Falcons	14	8:48	7	3	1	11	3/3	0/0	

Play By Play Third Quarter 11/26/2023

ATL elects to Receive, and NO elects to defend the East goal.

B.Grupe kicks 65 yards from NO 35 to end zone, Touchback.

Atlanta	Falcons	of ·	15.00
Апапія	Faicons	ж	12:00

1-10-ATL 25	(15:00) C.Patterson left guard to ATL 26 for 1 yard (N.Shepherd, M.Maye).	
2-9-ATL 26	(14:21) (Shotgun) D.Ridder pass short left to K.Pitts to ATL 37 for 11 yards (T.Mathieu).	P14
1-10-ATL 37	(13:46) B.Robinson right end to NO 46 for 17 yards (M.Maye).	R15
<u>1-10-NO 46</u>	(13:07) T.Allgeier left tackle to NO 41 for 5 yards (B.Bresee; C.Granderson).	
2-5-NO 41	(12:31) (Shotgun) D.Ridder left end to NO 44 for -3 yards (Z.Baun).	
3-8-NO 44	(11:51) (Shotgun) D.Ridder pass incomplete short left to S.Miller (B.Bresee).	
4-8-NO 44	(11:47) B.Pinion punts 36 yards to NO 8, Center-L.McCullough, fair catch by L.Bowden.	

Timeout at 11:40.

New Orleans Saints at 11:40

1-10-NO 8	(11:40) L.Young reported in as eligible. J.Williams left tackle to NO 11 for 3 yards (J.Bates; D.Alford).	
2-7-NO 11	(11:07) A.Kamara right guard to NO 15 for 4 yards (C.Campbell; K.Street).	
3-3-NO 15	(10:35) (No Huddle, Shotgun) D.Carr scrambles left guard to NO 23 for 8 yards (D.Onyemata). FUMBLES (D.Onyemata), recovered by NO-A.Perry at NO 31.	R12
<u>1-10-NO 31</u>	(9:47) (Shotgun) T.Hill left end to NO 34 for 3 yards (J.Okudah).	
2-7-NO 34	(9:11) (Shotgun) D.Carr pass incomplete deep right to C.Olave (A.Terrell). NO-C.Olave was injured during the play.	
3-7-NO 34	(9:04) (Shotgun) D.Carr pass short right to J.Johnson to NO 42 for 8 yards (D.Alford).	P13
<u>1-10-NO 42</u>	(8:19) (Shotgun) T.Hill left guard to NO 44 for 2 yards (N.Landman).	
2-8-NO 44	(7:41) (Shotgun) D.Carr pass short right to A.Kamara pushed ob at ATL 36 for 20 yards (R.Grant).	P14
<u>1-10-ATL 36</u>	(7:07) (Shotgun) A.Kamara left guard to ATL 31 for 5 yards (A.Huggins).	
2-5-ATL 31	(6:31) (Shotgun) D.Carr pass short left to T.Hill to ATL 28 for 3 yards (D.Alford).	
	PENALTY on ATL-J.Okudah, Defensive Holding, 5 yards, enforced at ATL 31 - No Play.	X15
<u>1-10-ATL 26</u>	(6:13) (Shotgun) L.Bowden left end to ATL 15 for 11 yards (J.Bates). NO-E.McCoy was injured during the play.	R16
Timeout at 05:58.		
<u>1-10-ATL 15</u>	(5:48) (Shotgun) PENALTY on NO-C.Ruiz, False Start, 5 yards, enforced at ATL 15 - No Play.	
1-15-ATL 20	(5:46) A.Kamara left tackle to ATL 17 for 3 yards (C.Campbell; D.Hellams).	
2-12-ATL 17	(5:26) (No Huddle, Shotgun) D.Carr pass short right to L.Bowden to ATL 3 for 14 yards (N.Landman) [C.Campbell]. NO-J.Johnson was injured during the play. PENALTY on NO-J.Johnson, Offensive Pass Interference, 10 yards, enforced at ATL 17 - No Play.	
2 22 4 777 27		
2-22-ATL 27	(4:53) (Shotgun) D.Carr pass short middle to A.Kamara to ATL 19 for 8 yards (J.Bates).	
3-14-ATL 19	(4:10) (Shotgun) D.Carr sacked at ATL 27 for -8 yards (A.Ebiketie).	
4-22-ATL 27	(3:31) B.Grupe 45 yard field goal is GOOD, Center-Z.Wood, Holder-L.Hedley.	
Timeout at 03:27.		

NO 12

NO 12 ATL 14, 14 plays, 65 yards, 1 penalty, 8:13 drive, 11:33 elapsed

B.Grupe kicks 59 yards from NO 35 to ATL 6. C.Patterson to ATL 27 for 21 yards (K.Kirkwood; I.Yiadom).

Atlanta Falcons at 3:27, (1st play from scrimmage 3:21)

1-10-ATL 27	(3:21) (Shotgun) D.Ridder pass incomplete short left to D.London (M.Roach).	
2-10-ATL 27	(3:16) (Shotgun) B.Robinson right end pushed ob at ATL 41 for 14 yards (P.Adebo).	R16
1-10-ATL 41	(2:42) (Shotgun) D.Ridder pass short left to B.Robinson to ATL 48 for 7 yards (A.Taylor; Z.Baun).	
2-3-ATL 48	(2:05) B.Robinson left tackle to NO 47 for 5 yards (K.Saunders; C.Granderson).	R17
<u>1-10-NO 47</u>	(1:27) D.Ridder pass deep left intended for V.Jefferson INTERCEPTED by T.Mathieu at NO 28. T.Mathieu to NO 46 for 18 yards (T.Allgeier; S.Miller).	
Fimeout at 01:16		

New Orleans Saints at 1:16

1-10-NO 46	(1:16) D.Carr pass short left to T.Hill pushed ob at ATL 35 for 19 yards (J.Bates).	
------------	---	--

1-10-ATL 35 (:42) A.Kamara right guard to ATL 19 for 16 yards (R.Grant).

P17

R18

1-10-ATL 19 (:02) (Shotgun) T.Hill right guard to ATL 9 for 10 yards (R.Grant, J.Bates). FUMBLES (J.Bates), touched at ATL 8, RECOVERED by ATL-A.Huggins at ATL 5.

END OF QUARTER		Time			owns		Efficiencies		
	Score	Poss	R	P	\mathbf{X}	T	3 Down	4 Down	
New Orleans Saints	12	9:29	3	3	1	7	2/3	0/0	
Atlanta Falcons	14	5:31	3	1	0	4	0/1	0/0	

Fourth Quarter Play By Play 11/26/2023 Atlanta Falcons continued.

Atlanta Falcons at 1	Atlanta Falcons at 15:00					
1-10-ATL 5	(15:00) B.Robinson left guard to ATL 10 for 5 yards (K.Saunders).					
2-5-ATL 10	(14:24) T.Allgeier right tackle to ATL 16 for 6 yards (D.Davis).	R18				
<u>1-10-ATL 16</u>	(13:48) (Shotgun) T.Allgeier right tackle to ATL 23 for 7 yards (D.Davis).					
2-3-ATL 23	(13:20) (No Huddle, Shotgun) D.Ridder pass short right to D.London to ATL 26 for 3 yards (A.Taylor).	P19				
<u>1-10-ATL 26</u>	(12:39) (Shotgun) D.Ridder pass short right to D.London to ATL 41 for 15 yards (P.Adebo).	P20				
1-10-ATL 41	(12:00) (Shotgun) C.Patterson right tackle to ATL 45 for 4 yards (M.Maye).					
2-6-ATL 45	(11:25) T.Allgeier left tackle to ATL 45 for no gain (M.Roach; B.Bresee).					
3-6-ATL 45	(10:46) (Shotgun) D.Ridder pass short right to D.London pushed ob at NO 26 for 29 yards (P.Adebo) [T.Mathieu].	P21				
	Timeout #1 by ATL at 10:02.					
<u>1-10-NO 26</u>	(10:02) (Shotgun) D.Ridder pass deep right to B.Robinson for 26 yards, TOUCHDOWN.	P22				
	Y.Koo extra point is GOOD, Center-L.McCullough, Holder-B.Pinion.					

Timeout at 09:57.

NO 12 ATL 21, 9 plays, 95 yards, 5:03 drive, 5:03 elapsed

B.Pinion kicks 65 yards from ATL 35 to end zone, Touchback.

New Orleans Saints at 9:57

	1-10-NO 25	(9:57) L.Bowden left end pushed ob at ATL 46 for 29 yards (J.Okudah).	R19
	<u>1-10-ATL 46</u>	(9:30) A.Kamara right guard to ATL 41 for 5 yards (D.Onyemata).	
	2-5-ATL 41	(9:02) (Shotgun) D.Carr pass short right to A.Kamara to ATL 25 for 16 yards (J.Bates).	P20
	<u>1-10-ATL 25</u>	(8:22) A.Kamara left tackle to ATL 17 for 8 yards (J.Bates).	
	2-2-ATL 17	(7:48) A.Kamara right end to ATL 9 for 8 yards (T.Graham).	
		PENALTY on NO-R.Ramczyk, Offensive Holding, 10 yards, enforced at ATL 15.	
	2-10-ATL 25	(7:29) (Shotgun) D.Carr pass short right to J.Williams to ATL 21 for 4 yards (D.Hellams).	
	3-6-ATL 21	(6:51) (Shotgun) D.Carr pass short right to J.Williams to ATL 21 for no gain (K.Elliss) [D.Onyemata]. NO-J.Williams was injured during the play.	
	4-6-ATL 21	(6:29) B.Grupe 39 yard field goal is GOOD, Center-Z.Wood, Holder-L.Hedley.	
Ti	meout at 06:24.		

NO 15 ATL 21, 8 plays, 54 yards, 3:33 drive, 8:36 elapsed

B.Grupe kicks 65 yards from NO 35 to end zone, Touchback.

Atlanta Falcons at 6:24

	1-10-A1L 25	(6:24) (Shotgun) B.Robinson left tackle to ATL 29 for 4 yards (N.Shepherd; C.Granderson).	
	2-6-ATL 29	(5:48) T.Allgeier left tackle to ATL 41 for 12 yards (D.Davis; M.Maye).	R23
	<u>1-10-ATL 41</u>	(5:06) (Shotgun) T.Allgeier left end to ATL 45 for 4 yards (P.Werner).	
	2-6-ATL 45	(4:21) (Shotgun) T.Allgeier right end to NO 41 for 14 yards (P.Werner).	R24
	<u>1-10-NO 41</u>	(3:37) (Shotgun) B.Robinson right end to NO 32 for 9 yards (K.Saunders).	
	2-1-NO 32	(2:54) PENALTY on ATL-J.Matthews, False Start, 5 yards, enforced at NO 32 - No Play.	
	2-6-NO 37	(2:54) (Shotgun) T.Allgeier right tackle to NO 25 for 12 yards (C.Granderson).	R25
	<u>1-10-NO 25</u>	(2:11) C.Patterson left end to NO 24 for 1 yard (C.Granderson).	
Tv	vo-Minute Warning		
	2-9-NO 24	(2:00) (Shotgun) D.Ridder right tackle to NO 23 for 1 yard (J.Pierre-Paul).	

Two-Minute Warning	
2-9-NO 24	(2:00) (Shotgun) D.Ridder right tackle to NO 23 for 1 yard (J.Pierre-Paul).
	Timeout #1 by NO at 01:56.
3-8-NO 23	(1:56) T.Allgeier right tackle to NO 21 for 2 yards (M.Roach; C.Granderson).
	Timeout #2 by NO at 01:51.
4-6-NO 21	$(1:51)\ Y. Koo\ 39\ yard\ field\ goal\ is\ GOOD,\ Center-L. McCullough,\ Holder-B.Pinion.$

NO 15 ATL 24, 10 plays, 54 yards, 4:37 drive, 13:13 elapsed

B.Pinion kicks 65 yards from ATL 35 to end zone, Touchback.

New Orleans Saints at 1:47

110	tew Officials Saints at 1.47					
	1-10-NO 25	(1:47) (Shotgun) D.Carr pass incomplete deep left to K.Kirkwood.				
	2-10-NO 25	(1:42) (Shotgun) D.Carr pass incomplete deep left to L.Bowden.				
	3-10-NO 25	(1:38) (Shotgun) D.Carr pass short middle to K.Kirkwood to NO 38 for 13 yards (D.Alford).	P21			

New Orleans Saints vs Atlanta Falcons at Mercedes-Benz Stadium

<u>1-10-NO 38</u>	(1:21) (No Huddle, Shotgun) D.Carr pass short middle to K.Kirkwood to NO 45 for 7 yards (D.Alford).	
2-3-NO 45	(1:04) (No Huddle, Shotgun) D.Carr pass short middle to J.Johnson to ATL 42 for 13 yards (R.Grant; J.Bates).	P22
1-10-ATL 42	(:43) (No Huddle, Shotgun) D.Carr pass short left to A.Perry ran ob at ATL 35 for 7 yards (J.Okudah).	
2-3-ATL 35	(:38) (Shotgun) D.Carr pass incomplete short right.	
3-3-ATL 35	(:33) (Shotgun) D.Carr pass incomplete short middle to J.Johnson (R.Grant).	
4-3-ATL 35	(:30) B.Grupe 54 yard field goal is No Good, Short, Center-Z.Wood, Holder-L.Hedley.	

Atlanta Falcons at 0:26

1-10-ATL 44 $\,$ (:26) D.Ridder kneels to ATL 43 for -1 yards.

END OF QUARTER		First Downs				Efficiencies		
	Score	Poss	R	P	X	T	3 Down	4 Down
New Orleans Saints	15	4:54	1	3	0	4	1/3	0/0
Atlanta Falcons	24	10:06	4	4	0	8	1/2	0/0

Miscellaneous Statistics Report

New Orleans Saints vs Atlanta Falcons 11/26/2023 at Mercedes-Benz Stadium

Ten Longest Plays for New Orleans Saints

Yards	Qtr	Play Start	Play Description
51	1	1-10-NO 16	(12:08) D.Carr pass deep left to C.Olave to ATL 33 for 51 yards (D.Hellams). Penalty on ATL-J.Okudah, Illegal Contact, declined.
36	1	2-20-NO 45	(3:50) (Shotgun) D.Carr pass deep right to T.Hill to ATL 19 for 36 yards (D.Alford).
29	4	1-10-NO 25	(9:57) L.Bowden left end pushed ob at ATL 46 for 29 yards (J.Okudah).
25	2	3-11-ATL 49	(5:41) (Shotgun) D.Carr pass short left to C.Olave pushed ob at ATL 24 for 25 yards (J.Bates).
23	1	1-10-NO 32	(5:03) L.Young reported in as eligible. D.Carr pass deep left to J.Johnson to ATL 45 for 23 yards (J.Okudah).
20	3	2-8-NO 44	(7:41) (Shotgun) D.Carr pass short right to A.Kamara pushed ob at ATL 36 for 20 yards (R.Grant).
19	1	1-10-NO 25	(1:46) L.Young reported in as eligible. A.Kamara right guard to NO 29 for 4 yards (N.Landman). NO-L.Bowden was injured during the play.
			PENALTY on ATL-D.Hellams, Taunting, 15 yards, enforced at NO 29.
19	3	1-10-NO 46	(1:16) D.Carr pass short left to T.Hill pushed ob at ATL 35 for 19 yards (J.Bates).
16	3	3-3-NO 15	(10:35) (No Huddle, Shotgun) D.Carr scrambles left guard to NO 23 for 8 yards (D.Onyemata). FUMBLES (D.Onyemata), recovered by NO-A.Perry at NO 31.
16	3	1-10-ATL 35	(:42) A.Kamara right guard to ATL 19 for 16 yards (R.Grant).

Ten Longest Plays for Atlanta Falcons

Yards	Qtr	Play Start	Play Description
29	4	3-6-ATL 45	(10:46) (Shotgun) D.Ridder pass short right to D.London pushed ob at NO 26 for 29 yards (P.Adebo) [T.Mathieu].
26	4	1-10-NO 26	(10:02) (Shotgun) D.Ridder pass deep right to B.Robinson for 26 yards, TOUCHDOWN.
25	1	1-10-ATL 36	(7:06) D.Ridder pass deep left to D.London to NO 39 for 25 yards (P.Werner).
19	2	1-10-ATL 22	(14:10) D.Ridder pass short left to D.London to ATL 41 for 19 yards (A.Taylor).
17	3	1-10-ATL 37	(13:46) B.Robinson right end to NO 46 for 17 yards (M.Maye).
16	2	2-8-ATL 43	(13:00) (Shotgun) D.Ridder scrambles left tackle to NO 41 for 16 yards (T.Mathieu).
15	4	1-10-ATL 26	(12:39) (Shotgun) D.Ridder pass short right to D.London to ATL 41 for 15 yards (P.Adebo).
14	3	2-10-ATL 27	(3:16) (Shotgun) B.Robinson right end pushed ob at ATL 41 for 14 yards (P.Adebo).
14	4	2-6-ATL 45	(4:21) (Shotgun) T.Allgeier right end to NO 41 for 14 yards (P.Werner).
13	2	1-10-ATL 25	(3:54) (Shotgun) D.Ridder pass short left to V.Jefferson to ATL 38 for 13 yards (M.Maye).

Touchdown Sco	ring Information	Offense	Defense	Special Teams
VISITOR	New Orleans Saints	0	0	0
HOME	Atlanta Falcons	2	1	0

Player Scoring Information

Club	Player	TD	Rush TD	Rec K	O TD	Punt In TD	t TD	Fum TD	Misc TD	FG	XP	2Pt Rush		Sfty	Points
NO	B.Grupe	0	0	0	0	0	0	0	0	5	0	0	0	0	15
ATL	B.Robinson	0	1	1	0	0	0	0	0	0	0	0	0	0	12
ATL	J.Bates	0	0	0	0	0	1	0	0	0	0	0	0	0	6
ATL	Y.Koo	0	0	0	0	0	0	0	0	1	3	0	0	0	6

Possession Detail	First H	alf	Second I	Half	Game		
	Visitor	Home	Visitor	Home	Visitor	Home	
Largest Lead	3	8	0	9	3	9	
Drives Leading	1	2	0	5	1	7	
Time of Possession Leading	3:17	8:48	0:00	15:37	3:17	24:25	
Largest Deficit	-8	-3	-9	0	-9	-3	
Drives Trailing	3	1	4	0	7	1	
Time of Possession Trailing	7:58	3:07	14:23	0:00	22:21	3:07	
Times Score Tied Up		0		0		0	
Lead Changes		2		0		2	



SUNDAY, NOVEMBER 26





WEEK 12

MERCEDES-BENZ STADIUM

5-5-0 OVERALL (1-1-0 NFC SOUTH)

Ugo Amadi

Derek Carr Lvnn Bowden Jr.

Marcus Mave

Taysom Hill Cameron Dantzler Sr.

Chris Olave .

A.T. Perry ..

Blake Grupe Pete Werner

Kendre Miller Isaac Yiadom

Keith Kirkwood

Jamaal Williams

Rashid Shaheed

Marshon Lattimore

Lonnie Johnson Jr

Paulson Adebo .

Jordan Howden Tyrann Mathieu Lou Hedley Alvin Kamara

Ty Summers

Nephi Sewell

J.T. Gray .

Zach Wood

Cesar Ruiz .

Zack Baun .

Isaiah Foskey

Demario Davis

Nick Saldiveri

Landon Young Trevor Penning Ryan Ramczyk

Max Garcia.

James Hurst

Andrus Peat

Erik McCoy .

Jimmy Graham

Juwan Johnson

Foster Moreau

Bryan Bresee.

Kyle Phillips .

Tanoh Kpassagnon Nathan Shepherd ...

Cameron Jordan

73

83 87

90 91

D'Marco Jackson

Alontae Taylor Jameis Winston Jake Haener

SAINTS NUMERICAL ROSTER

CB QB

QΒ QΒ

. WR

. S QB

ĎΒ

WR

WR

. WR

.LB

. RB

. CB RB

CB

. CB .CB

. DB

. RB

LB

.LB

DB

LS

LB

LB

.DF

LB.

OL

. G

. OL

G/T . C/G ... TE

TE

. TE

DT

DE

. DE DT

DE

C/G

WR/RS

4-6-0 OVERALL (2-0-0 NFC SOUTH)

FALCO	NS NUMERICAL ROSTER
FALCOI 0 1 3 4 5 6 7 8 9 11 12 13 15 6 17 18 20 21 42 25 27 29 33 44 49 51 55 56 67 68 70 77 81 84 85 87 90	Lorenzo Carter OLB Jeff Okudah CB Jessie Bates III S Taylor Heinicke QB Drake London WR Younghoe Koo K Bijan Robinson RB Kyle Pitts TE Desmond Ridder QB Logan Woodside QB KhaDarel Hodge WR Bradley Pinion P Van Jefferson WR Scotty Miller WR Arnold Ebiketie OLB Mack Hollins WR Dea Alford CB Mike Hughes CB A.J. Terrell CB Tyler Allgeier RB Richie Grant S Micah Abernathy S Tre Flowers CB Clark Phillips CB Clark Phillips CB Clark Phillips CB DeAngelo Malone OLB Liam McCullough LS DeAngelo Malone OLB <tr< td=""></tr<>
84 85 87	Cordarrelle Patterson RB MyCole Pruitt TE John FitzPatrick TE
90 93 94 95 96 99	David Onyemata DL Calais Campbell DL Albert Huggins DL Ta'Quon Graham DL Zach Harrison DL Joe Gaziano DL Practice Squad
28 35 38 41	Carlos Washington Jr. RB Natrone Brooks CB Tre Tarpley III S Lukas Denis S Tugkor Fisk T5

Tucker Fisk

Donavan Mutin

Parker Hesse

Justin Shaffer

John Leglue

Tyler Vrabel

Frank Darby

Demone Harris

Timmy Horne

Chris Blair

Milo Eifler

73

83

91

FALCONS OFFENSE

	_	Double Lander	10	On all a Million	15	Man lefferen
WR	5	Drake London	16	Scotty Miller	15	Van Jefferson
LT	70	Jake Matthews				
LG	<u>65</u>	Matthew Bergeron	<u>56</u>	Jovaughn Gwyn		
С	67	Drew Dalman	64	Ryan Neuzil		
RG	63	Chris Lindstrom	68	Kyle Hinton		
RT	76	Kaleb McGary	77	Storm Norton		
TE	8	Kyle Pitts	40	Keith Smith	87	John FitzPatrick
TE	81	Jonnu Smith	85	MyCole Pruitt		
НВ	<u>7</u>	Bijan Robinson	25	Tyler Allgeier		
J	84	Cordarrelle Patterson				
QB	9	Desmond Ridder	4	Taylor Heinicke	11	Logan Woodside
WR	18	Mack Hollins	12	KhaDarel Hodge		

SAINTS OFFENSE

WR	<u>17</u>	A.T. Perry	18	Keith Kirkwood		
LT	75	Andrus Peat	70	Trevor Penning	67	Landon Young
LG	74	James Hurst	<u>64</u>	Nick Saldiveri		
С	78	Erik McCoy	73	Max Garcia		
RG	51	Cesar Ruiz	<u>64</u>	Nick Saldiveri		
RT	71	Ryan Ramczyk	67	Landon Young		
TE	83	Juwan Johnson	87	Foster Moreau	80	Jimmy Graham
WR	12	Chris Olave	18	Keith Kirkwood		
QB	4	Derek Carr	2	Jameis Winston	7	Taysom Hill
					3	<u>Jake Haener</u>
WR	22	Rashid Shaheed	5	Lynn Bowden Jr.		
RB	41	Alvin Kamara	21	Jamaal Williams	<u>25</u>	Kendre Miller

ng	0 1 2 3 4 5 6 7 11 12 17 18
am	7 11 12 17 18 19
	20 21
<u>r</u>	20 21 22 23 25 27 28
	27
DEFENSE	29
752.12.13	29 31 32 39
	32
	39 41
	41
	45
	48
	49
	51

FALCONS DEFENSE

SAINTS DEFENSE

RDE	96 Carl Granders	son <u>55</u>	<u>Isaiah Foskey</u>	91	Kyle Phillips
DT	99 Khalen Saund	ders 97	Malcolm Roach		
DT	93 Nathan Shep	herd <u>90</u>	Bryan Bresee		
LDE	94 Cameron Jor	dan 92	Tanoh Kpassagnon		
WILL	20 Pete Werner	45	Nephi Sewell		
MLB	56 Demario Dav	is 52	D'Marco Jackson		
SAM	53 Zack Baun	42	Ty Summers		
LCB	29 Paulson Adel	00 27	Isaac Yiadom		
SS	6 Marcus Maye	<u>31</u>	<u>Jordan Howden</u>	48	J.T. Gray
FS	32 Tyrann Mathi	eu 28	Lonnie Johnson Jr.	0	Ugo Amadi
RCB	23 Marshon Latt	imore 1	Alontae Taylor	11	Cameron Dantzler Sr.

ı						
	OLB	48	Bud Dupree	0	Lorenzo Carter	
	DL	94	Albert Huggins	75	Kentavius Street	74 Travis Bell
	DL	90	David Onyemata	95	Ta'Quon Graham	
	DL	93	Calais Campbell	<u>96</u>	Zach Harrison	99 Joe Gaziano
	OLB	17	Arnold Ebiketie	51	DeAngelo Malone	
	ILB	55	Kaden Elliss			
	ILB	53	Nate Landman	59	Andre Smith Jr.	
	СВ	24	A.J. Terrell	21	Mike Hughes	
	СВ	1	Jeff Okudah	33	Tre Flowers	
	NCB	20	Dee Alford	<u>34</u>	Clark Phillips III	
	S	3	Jessie Bates III	29	Micah Abernathy	
	S	27	Richie Grant	<u>37</u>	DeMarcco Hellams	
ı						

SAINTS SPECIALISTS

FALCONS SPECIALISTS

К	6 Younghoe Koo	
н	13 Bradley Pinion	
Р	13 Bradley Pinion	
LS	49 Liam McCullough	
PR	20 Dee Alford	21 Mike Hughes
KR	84 Cordarrelle Patterson	21 Mike Hughes

39 Lou Hedley

К	19 Blake Grupe
ко	19 Blake Grupe
LS	49 Zach Wood
Н	39 Lou Hedley
PR	22 Rashid Shaheed
KR	22 Rashid Shaheed

TODAY'S OFFICIALS

REFEREE	Brad Allen (122)
UMPIRE	Bruce Stritesky (102)
DOWN JUDGE	Sarah Thomas (53)
LINE JUDGE	Walter Flowers (32)
FIELD JUDGE	Rick Patterson (15)
SIDE JUDGE	Boris Cheek (41)
BACK JUDGE	Greg Yette (38)
REPLAY OFFICIAL	Kirt Shay
REPLAY ASSISTANT	Brian Davies

Carl Granderson Malcolm Roach	
Khalen Saunders	DT
Practice Squad	
Marquez Callaway	WR
Jason Pierre-Paul	DE
Johnathan Abram	S
Daniel Sorensen	
Faion Hicks	
Jordan Mims	RE
Adam Prentice	FB
Niko Lalos	
Anfernee Orji	
Tommy Kraemer	
Mark Évans II	OL
Cameron Erving	
Jontre Kirklin	WR
Michael Jacobson	
Tommy Hudson	
Jack Heflin	

FALCONS PRONUNCIATIONS

TE

LB

TE

OL

. OL

.OL

WR

WR

. DL

. DL

	Tyler Allgeier	al-jee
	Calais Campbell	cuh-LAY-u
	Arnold Ebiketie	Ebb-uh-KAY-tee
	Ta'Quon Graham	TUH-k-wahı
	KhaDarel Hodge	ka-DARE-uh
	Younghoe Koo	young-way / Coo
	Jeff Okudah	oh-KOO-dul
	David Onyemata	own-ye-mah-tal
	Cordarrelle Patterson	core-DARE-ι
	Bijan Robinson	bih-Xiai
	Jonnu Smith	jah-nev
	A.J. Terrell	teh-REH
ı		

SAINTS PRONUNCIATIONS

Paulson Adebo Ugo Amadi Zaok Baun Bryan Bresee Demario Davis Isaiah Foskey Blake Grupe Jake Haener Alvin Kamara Tanoh Koassagnon Tyrann Mathieu Foster Moreau Chris Olave Andrus Peat Ryan Ramczyk Cesar Ruiz	BAW Duh-ZE duh-MAR-ee-C FAW-ske GROOP-E HAY-n kuh-MAIR-U TAWN-oh / PASS-en-vo Ty-ren / MAT H-vo oh-LAH-vo ANN-dns/ PES
Tanah Knassagnan	TAWN ob / BASS on vo
Jake Haener	HAY-ne
Tanoh Knassagnon	TAWN-oh / PASS-en-vo
Tyrann Mathieu	Tv-ren / MATH-vc
Foster Moreau	Muh-RO
Chris Olave	oh-LAH-va
Andrus Peat	ΔNN-druss / PFF
Ryan Ramczyk	RAM-ched
Cesar Ruiz	SEE-zarr / ROO-ee
Khalen Saunders	KAWL-e
Nephi Sewell	NEE-fy/\$00-u
Rashid Shaheed	rah-SHEED / shah-HEE
Alontae Taylor	uh-LAWN-ta
Isaac Viadóm	



SUNDAY, NOVEMBER 26



WEEK 12



29

COLLEGE

Tennessee

Florida State

Fresno State

Fresno State

Brigham Young

Ohio State

Wake Forest

Notre Dame

Ohio State

Brigham Young

Boston College

Weber State

Ohio State

Kentucky

Stanford

Minnesota

Miami (Fla.)

Tennessee

Michigan

Wisconsin

Notre Dame

Arkansas State

Old Dominion

Northern Iowa

North Carolina

Kentucky

Wisconsin

Florida

Stanford

Oregon

Clemson

Tennessee

Villanova

California

Wyoming

Texas

Fort Hays State

Western Illinois

LSU

Texas A&M

Miami (Fla.)

Mississippi State

Southern Methodist

Appalachian State

TCU

LSU

TCU

Utah

Temple

Mississippi State

Kentucky

Florida

Oregon

MERCEDES-BENZ STADIUM

POS

СВ

QB

QВ

QB

WR

QB

DB

WR

WR

ΙB

RB

CB

RB

CB

CB

CB

DB

S

Р

RB

LB

LB

DB

LS

LB

DE

LB

OL

G

OL

G/T

C/G

TE

TE

TE

DT

DE

DE

DT

DE

DE

 DL

DT

C/G

WR/RS 6-0 180 25

S

HT

5-9 201 26

6-1 199 24

6-4

6-1 200

6-3

6-1 204 26 3

6-0 207 30

6-2

6-2

6-0

6-6

6-3 210 28

5-7

6-3

6-0

6-0 192 27

6-0 220 21 R

6-1

6-2 213

6-1 192 24 3

6-0 209 23

5-9 190

6-4

5-10

6-1 241 27 5

6-0 228 24

6-0 202

6-3 255 30

6-4 316 24

6-1 233 25 2

6-3

6-5 265 23

6-2 248 34

6-6

6-7 321 26 3

6-7 325 24 2

6-6 314 29

6-4 309 32 9

6-5 310 31

6-7

6-4 303 26

6-7 265 37 13

6-4

6-4

6-5

6-4 277 26 4

6-7 289 29

6-4

6-4 287 34

6-5

6-3 290 25

6-0 324 27

231 29 9

221 33

188 25

187

205 24 R

156 25 R

242

224 28

188 27 6

215 28

225 26

316 23 R

316 30 9

231 27

250

305 22 R

315 30

261

26 5

215 32

WT AGE EXP

24

23

25 3

28 5

31 11

30 220

> 27 6

R

12

10

5 26

13

R

10

2

NAME

0

11

12

17

19

20

21

22

23

25

27

28

29

31

32

39

41

42

45

51

52

53

55

56

64

67

70

71

73

74

75

78

83

87

90

91

92

93

94

96

97

99

Ugo Amadi

Alontae Taylor

Jameis Winston

Lynn Bowden Jr.

Cameron Dantzler Sr.

Marcus Maye

Taysom Hill

Chris Olave

Keith Kirkwood

Blake Grupe

Pete Werner

Jamaal Williams

Rashid Shaheed

Kendre Miller

Isaac Yiadom

Paulson Adebo

Jordan Howden

Tyrann Mathieu

Lou Hedley

Alvin Kamara

Ty Summers

Nephi Sewell

J.T. Gray

Zach Wood

Cesar Ruiz

Zack Baun

Isaiah Foskey

Demario Davis

Nick Saldiveri

Landon Young

Trevor Penning

Ryan Ramczyk

Max Garcia

James Hurst

Andrus Peat

Erik McCoy

Jimmy Graham

Juwan Johnson

Foster Moreau

Brvan Bresee

Kyle Phillips

Tanoh Kpassagnon

Nathan Shepherd

Cameron Jordan

Carl Granderson

Malcolm Roach

Khalen Saunders

D'Marco Jackson

Marshon Lattimore

Lonnie Johnson Jr.

A.T. Perry

Jake Haener

Derek Carr

5-5-0 OVERALL (1-1-0 NFC SOUTH)

FALCONS ALPHABETICAL ROSTER

4-6-0 OVERALL (2-0-0 NFC SOUTH)

29	Abernathy, Micah S
20	Alford, DeeCB
25	Allgeier, Tyler RB
3	Bates III, Jessie
74	Bell, Travis DL
65	Bergeron, Matthew OL
93	Campbell, Calais DL
0	Carter, Lorenzo OLB
67	Dalman, Drew OL
48	Dupree, Bud OLB
17	Ebiketie, Arnold OLB
55	Elliss, Kaden ILB
87	FitzPatrick, John TE
33	Flowers, Tre CB
99	Gaziano, Joe DL
95	Graham, Ta'Quon DL
27	Grant, Richie
56	Gwyn, Jovaughn OL
96	Harrison, Zach DL
4	Heinicke, Taylor QB
37	Hellams, DeMarcco S
68	Hinton, Kyle OL
12	Hodge, KhaDarel WR
18	Hollins, Mack WR
94	Huggins, Albert DL
21	Hughes, Mike
15	Jefferson, Van WR
6	Koo, Younghoe K
53	Landman, NateILB
63	Lindstrom, Chris G
5	London, Drake WR
51	Malone, DeAngelo
70	Matthews, Jake T
49	McCullough, Liam LS
76	McGary, Kaleb T
16	Miller, Scotty WR
64	Neuzil, Ryan OL
77	Norton, Storm OL
1	Okudah, Jeff CB
90	Onyemata, David
84	Patterson, Cordarrelle
34	Phillips, Clark
13	Pinion, Bradley P
8	Pitts, Kyle TE
85	Pruitt, MyCole TE
9	Ridder, Desmond
5 7	Robinson, Bijan RB
<i>i</i> 59	Smith Jr., Andre
81	Smith, Jonnu TE
61 40	•
40 75	Smith, Keith FB Street, Kentavius DL
75 24	Terrell, A.J CB
24 11	Woodside, Logan OB
TT	woouside, lugaii UB

#	NAME	POS.	HT.	WT.	AGE	EXP.	COLLEGE
0	Lorenzo Carter	OLB	6-5	264	27	6	Georgia
ĭ	Jeff Okudah	CB	6-1	205	24	3	Ohio State
3	Jessie Bates III	S	6-1	200	26	6	Wake Forest
4	Taylor Heinicke	QB	6-1	210	30	6	Old Dominion
5	Drake London	ŴR	6-4	219	22	2	Southern California
6	Younghoe Koo	K	5-10	193	29	6	Georgia Southern
7	Bijan Robinson	RB	5-11	215	21	R	Texas
8	Kyle Pitts	TE	6-6	247	23	3	Florida
9	Desmond Ridder	QB	6-4	202	24	2	Cincinnati
11	Logan Woodside	QB	6-1	213	28	4	Toledo
12	KhaDarel Hodge	WR	6-2	208	28	6	Prairie View A&M
13	Bradley Pinion	Р	6-5	255	29	9	Clemson
15	Van Jefferson	WR	6-1	200	27	4	Florida
16	Scotty Miller	WR	5-9	174	26	5	Bowling Green
17	Arnold Ebiketie	OLB	6-2	250	24	2	Penn State
18	Mack Hollins	WR	6-4	221	30	6	North Carolina
20	Dee Alford	CB	5-11	177	26	2	Tusculum
21	Mike Hughes	CB	5-10	191	26	6	UCF
24	A.J. Terrell	CB	6-1	194	25	4	Clemson
25	Tyler Allgeier	RB	5-10	226	23	2	BYU
27	Richie Grant	S	6-0	204	26	3	UCF
29	Micah Abernathy	S	6-0	195	26	1	Tennessee
33	Tre Flowers	CB	6-3	200	28	6	Oklahoma State
34	Clark Phillips	CB	5-9	184	21	R	Utah
37	DeMarcco Hellams	S	6-1	203	23	R	Alabama
40	Keith Smith	FB	6-0	235	31	10	San Jose State
48	Bud Dupree	OLB	6-4	269	30	9	Kentucky
49	Liam McCullough	LS	6-2	247	26	2	Ohio State
51	DeAngelo Malone	OLB	6-3	246	24	2	Western Kentucky
53	Nate Landman	ILB	6-3	238	25	2	Colorado
55	Kaden Elliss	ILB	6-2	238	28	5	Idaho
56	Jovaughn Gwyn	OL	6-2	297	24	R	South Carolina
59	Andre Smith Jr.	ILB	6-0	240	26	6	North Carolina
63	Chris Lindstrom	G	6-4	299	26	5	Boston College
64	Ryan Neuzil	OL.	6-3	303	26	2	Appalachian State
65	Matthew Bergeron	OL	6-5	318	23	R	Syracuse
67	Drew Dalman	OL.	6-3	305	25	3	Stanford
68	Kyle Hinton	OL T	6-2 6-5	315	25	1	Washburn
70 74	Jake Matthews Travis Bell	DL	6-0	314 310	31 25	10 R	Texas A&M Kennesaw State
75	Kentavius Street	DL	6-2	287	27	5	N.C. State
76	Kaleb McGary	T	6-6	341	28	5	Washington
77	Storm Norton	OL.	6-7	317	29	4	Toledo
81	Jonnu Smith	TE	6-3	248	28	7	Florida International
84	Cordarrelle Patterson	RB	6-2	232	32	11	Tennessee
85	MyCole Pruitt	TE	6-2	258	31	8	Southern Illinois
87	John FitzPatrick	TE	6-7	255	23	1	Georgia
90	David Onyemata	DL	6-4	300	31	8	Manitoba (Canada)
93	Calais Campbell	DL	6-8	307	37	16	Miami (FL)
94	Albert Huggins	DL	6-3	305	26	3	Clemson
95	Ta'Quon Graham	DL	6-4	307	24	3	Texas
96	Zach Harrison	DL	6-5	274	22	R	Ohio State
99	Joe Gaziano	DL	6-4	280	27	3	Northwestern

HEAD COACH: Arthur Smith

Dave Ragone (Offensive Coordinator), Ryan Nielsen (Defensive Coordinator), Marquice Williams (Special Teams Coordinator), Frank Bush (Linebackers), Lanier Goethie (Defensive Front Specialist), Jerry Gray (Assistant Head Coach/Defense) Dave Huxtable (Senior Defensive Assistant) Steve Jackson (Secondary Coach) Mario Jeberaeel (Special Projects: Defense), Patrick Kramer (Offensive Assistant), Shawn Flaherty (Assistant Offensive Line), Dwayne Ledford (Offensive Line), Justin Peelle (Tight Ends), Nick Perry (Assisant Wide Receivers), Michael Pitre (Running Backs Coach), T.J. Yates (Receivers Coach), Steve Hoffman (Senior Assistant), Matt Baker (Special Teams Assistant) Mateo Kambui (Offensive Line Assistant), Steven King (Offensive Assistant), Matt Pees (Defensive Assistant), Dr. Thomas Stallworth (Strength and Conditioning Coach), Roderick Moore, Jr. (Assistant Strength & Conditioning), Bobby Thomas (Assistant Strength & Conditioning), Michael Gray (Football Analyst), Mike Snyder (Football Analyst), Matt Schaub (Football Analyst), Sarah Hogan (Director of Coaching Operations), Madison McDoulett (Coordinator of Coaching Operations), Donavan Ellison (Coaching Operations Assistant).

COLLEGE	
Georgia	
Ohio State	
/ake Forest	
d Dominion	
n California	
ia Southern	
Texas	
Florida	
Cincinnati	
Toledo	
e View A&M	
Clemson	
Florida	
vling Green	
Penn State	
rth Carolina	
Tusculum	
UCF	
Clemson	
BYU	
UCF	
Tennessee	
homa State	
Utah	
Alabama	
Jose State	
Kentucky	
Ohio State	
n Kentucky	
Colorado	
Idaho	
ıth Carolina	
rth Carolina	
ton College	
chian State	
Syracuse	
Stanford	
Washburn	
Texas A&M	
iesaw State	
N.C. State	
Washington	
Toledo	
nternational	
Tennessee	
hern Illinois	
Georgia	
a (Canada)	
Miami (FL)	
Clemson	
Texas	
Ohio State	
orthwestern	

HEAD COACH: Dennis Allen

Clancy Barone (Tight Ends), Bob Bicknell (Senior Offensive Assistant), Kodi Burns (Wide Receivers), Kevin Carberry (Assistant Offensive Line), Pete Carmichael (Offensive Coordinator), Ronald Curry (Passing Game Coordinator/Quarterbacks), Jahri Evans (Offensive Assistant), Phil Galiano (Assistant Special Teams), Matt Giordano (Defensive Assistant), Peter Giunta (Senior Defensive Assistant), Todd Grantham (Defensive Line), Adam Gristick (Defensive Assistant), Michael Hodges (Linebackers), Doug Marrone (Offensive Line), Mike Martinez (Assistant to the Head Coach), Kevin Petry (Offensive Assistant), Darren Rizzi (Assistant Head Coach/Special Teams Coordinator), Marcus Robertson (Secondary), Joel Thomas (Running Backs), Jordan Traylor (Offensive Assistant), D.J. Williams (Offensive Assistant), Joe Woods (Defensive Coordinator), Brian Young (Pass Rush Specialist).

SAINTS ALPHABETICAL ROSTER

Adebo, Paulson CB

0	Amadi, Ugo	
53	Baun, Zack	
5	Bowden Jr., Lynn	
90	Bresee, Bryan	
4	Carr, Derek	
11	Dantzler Sr., Cameron	
56	Davis, Demario	
55	Foskey, Isaiah	
73	Garcia, Max	
80	Graham, Jimmy	
96	Granderson, Carl	
48	Gray, J.T.	DB
19	Grupe, Blake	K
3	Haener, Jake	QB
39	Hedley, Lou	P
7	Hill, Taysom	QB
31	Howden, Jordan	DB
74	Hurst, James	OL
52	Jackson, D'Marco	LB
83	Johnson, Juwan	TE
28	Johnson Jr., Lonnie	CB
94	Jordan, Cameron	DE
41	Kamara, Alvin	RB
18	Kirkwood, Keith	WR
92	Kpassagnon, Tanoh	DE
23	Lattimore, Marshon	CB
32	Mathieu, Tyrann	S
6	Maye, Marcus	S
78	McCoy, Erik	C/G
25	Miller, Kendre	RB
87	Moreau, Foster	TE
12	Olave, Chris	WR
75	Peat, Andrus	G/T
70	Penning, Trevor	
17	Perry, A.T.	WR
91	Phillips, Kyle	
71	Ramczyk, Ryan	T
97	Roach, Malcolm	
51	Ruiz, Cesar	C/G
64	Saldiveri, Nick	
99	Saunders, Khalen	DT
45	Sewell, Nephi	LB
22	Shaheed, Rashid	
93	Shepherd, Nathan	
42	Summers, Ty	LB
1	Taylor, Alontae	
20	Werner, Pete	
21	Williams, Jamaal	
2	Winston, Jameis	
49	Wood, Zach	LS
27	Yiadom, Isaac	
67	Young, Landon	Т