FALCONS



5-8

V5

NEW ORLEANS SAINTS



4-9







FALCONS

WEEK 15 AT SAINTS





Rookie running back Tyler Allgeier has a teamhigh 604 rushing yards this season. With 30 rushing yards on Sunday, Allgeier would surpass Jerious Norwood for the second most rushing yards by a rookie in franchise history.

FALCONS ROOKIES WITH MOST RUSHING YARDS

PLAYER	SEASON	RUSHING YDS
WILLIAM ANDREWS	1979	1,023
JERIOUS NORWOOD	2006	633
TYLER ALLGEIER	2022	604



Wide receiver **Drake London** leads the Falcons in receptions (47), receiving yards (533) and touchdown receptions (four) this season. If London records three receptions and one touchdown on Sunday, he will become the third rookie with at least 50 receptions, 500 receiving yards and five touchdowns in franchise history.

FALCONS ROOKIES WITH 50+ REC, 500+ REC. YDS & 5+ TDs

PLAYER SEASON JULIO JONES 2011 CALVIN RIDI FY 2018





Grady Jarrett leads the Falcons with 5.5 sacks, 10 tackles for loss and 13 quarterback hits this season. With a sack on Sunday, Jarrett would take sole possession of the 10th-most sacks in franchise history.

FALCONS W/ MOST CAREER SACKS IN TEAM HISTORY

RANK	PLAYER	SACKS
T-7.	VIC BEASLEY	37.5
T-7.	JEFF MERROW	37.5
T-7.	DON SMITH	37.5
T-10.	GRADY JARRETT	32.0
T-10.	BRADY SMITH	32.0

BROADCAST DETAILS



TELEVISION

Play-by-Play: Adam Amin Color Analysis: Mark Schlereth Sideline Reporter: Kristina Pink



LOCAL RADIO

Play-by-Play: Wes Durham Color Analysis: Dave Archer

2022 ATLANTA FALCONS SCHEDULE

Date	Opponent	TV	Time/Result
9.11	vs. New Orleans	-	L, 27-26
9.18	at L.A. Rams	-	L, 31-27
9.25	at Seattle	-	W, 27-23
10.2	vs. Cleveland	-	W, 23-20
10.9	at Tampa Bay	-	L, 21-15
10.16	vs. San Francisco	-	W, 28-14
10.23	at Cincinnati	-	L, 35-17
10.30	vs. Carolina	-	W, 37-34 (OT)
11.6	vs. L.A. Chargers	-	L, 20-17
11.10	at Carolina	-	L, 25-15
11.20	vs. Chicago	-	W, 27-24
11.27	at Washington	-	L, 19-13
12.4	vs. Pittsburgh	-	L, 19-16
12.11	BYE WEEK	-	-
12.18	at New Orleans	FOX 5	1 p.m.
12.24	at Baltimore	FOX 5	1 p.m.
1.1	vs. Arizona	FOX 5	1 p.m.
1.7/8	vs. Tampa Bay	FOX 5	TBD

TOP CONNECTIONS

PRO CONNECTIONS

- Falcons General Manager Terry Fontenot spent 18 seasons with the Saints, beginning as an intern and eventually serving as vice president/assistant general manager of pro personnel.
- Falcons Senior Personnel Executive Ryan **Pace** spent six seasons (2007-12) with the Saints as the club's director of pro scouting.
- Saints Head Coach Dennis Allen spent four seasons (2002-05) with Atlanta as a defensive assistant.

COLLEGE CONNECTIONS

- Falcons OL **Drew Dalman**, and Saints CB Paulson Adebo were teammates at Stanford University from 2017-20.
- Falcons ILB **Troy Andersen** and Saints OL Lewis Kidd were teammates at Montana State University from 2017-21.

WALTER PAYTON NFL MAN OF THE YEAR NOMINEE

Chris Lindstrom has been named the Atlanta Falcons Walter Payton NFL Man of the Year. As the Falcons winner, Lindstrom will be the club's nominee for the Walter Payton NFL Man of the Year Award presented by Nationwide. Considered one of the most prestigious honors, the Walter Payton NFL Man of the Year Award recognizes an NFL player for outstanding community service activities off the field, as well as excellence on the field.



Over the past four years, Lindstrom has been instrumental in launching a Georgia chapter of Best Buddies International, a nonprofit organization dedicated to establishing a global volunteer movement that creates opportunities for one-to-one friendships, employment, leadership development and inclusive living for people with intellectual and developmental disabilities. With a buddy of his own, Lindstrom been heavily involved with Best Buddies prior to entering the NFL.



Lindstrom with his buddy, Michael Kozicki. Courtesy of Best Buddies International

In addition to his work with Best Buddies, this year Lindstrom surprised local teachers with a shopping spree for their classrooms at the beginning of the school year, served meals to families in need at the Atlanta Ronald McDonald House and brought a food truck to Flowery Branch High School to visit with and feed the football team leading up to their homecoming game. The fourth-year offensive lineman also



cooked dinner for a breast cancer fighter and her family at the Atlanta Falcons Dazzle & Dine event, provided Thanksgiving meals to those in need on Atlanta's Westside during Falcons Feast, took part in the organization's visit to Joint Base Lewis-McCord in Washington, spent time with hospital staff at Children's Healthcare of Atlanta for their season kickoff party and cleaned Anderson Park on Atlanta's Westside during the Falcons Hometown Huddle event.



"It's an incredible honor. I'm so thankful to be in an organization like the Falcons with an owner like Mr. Blank that provides such a great platform to give back to the community, and I look forward to continuing to do that."

- Chris Lindstrom

As a nominee for the league award, Lindstrom will wear a Walter Payton NFL Man of the Year helmet decal through the end of the season in recognition of his accomplishments on and off the field.

2022 SEASON LEADERS*

Passing



Cmp.	Att.	Yds	TDS	INT	Rate
184	300	2,219	15	9	88.2
MARCUS	MARIO	TA			

Rushing



Att.	Yds	Avg.	Long	TDs
131	604	4.6	44	1
TYLER	ALLGEIER			



Att. Yds		Avg.	Long	TDs	
108	566	5.2	40	5	
CORDAR	RELLE P	ATTERSO	N		

Receiving



Rec.	Yds	Avg.	Long	TDs
47	533	11.3	37	4
DRAKE	LONDON			



Rec. Yds Avg. Long **TDs** 32 478 14.9 45 2 **OLAMIDE ZACCHEAUS**



Rec.	Yds	Avg.	Long	TDs	
10	241	24.1	75t	2	
DAMIERE	BYRD				



Cmp.	Att.	Yds	TDS	INT	Rate
200	299	2,252	15	7	96.2
ANDVE	ALTON				

Rushing



Cmp.	Att.	Yds	IDS	INI	Rate
200	299	2,252	15	7	96.2
ANDY D	PALTON				

Long

27

TDs

1

Att. Yds 143 550



ALVIN	KAMARA				
Att.	Yds 419	Avg. 6.9	Long 60t	TDs 5	
TAYSO		6.9	601	5	

Avg.

3.8



Rec.	Yds	Avg.	Long	TDs	
60	887	14.8	53t	3	
CHRIS	OLAVE				
Rec.	Yds	Avg.	Long	TDs	
51	433	8.5	54	2	
ALVIN	KAMARA				



Rec.	Yds	Avg.	Long	TDs
31	349	11.3	41t	5
JUWAN	JOHNSON			

^{*} Active players only

ALL-TIME RESULTS

All-time regular season results: Falcons lead, 54-53

Current Regular Season Streak: Saints won five of past six

Last Regular Season Meeting: 2022: Saints 27-26 (Atlanta)

ALL-TIME RESULTS - SINCE '10

Year	Results Lo	cation
'10	Falcons 27-24 OT	NO
	Saints 17-14	ATL
'11	Saints 26-23 OT	ATL
	Saints 45-16	NO
'12	Saints 28-27	NO
	Falcons 23-13	ATL
'13	Saints 23-17	NO
	Saints 17-13	ATL
'14	Falcons 37-34 OT	ATL
	Falcons 30-14	NO
'15	Saints 31-21	NO
	Saints 20-17	ATL
'16	Falcons 45-32	NO
	Falcons 38-32	ATL
'17	Falcons 20-17	ATL
	Saints 23-13	NO
'18	Saints 43-37 OT	ATL
	Saints 31-17	NO
'19	Falcons 26-9	NO
	Saints 26-18	ATL
′20	Saints 24-9	NO
	Saints 21-16	ATL
'21	Falcons 27-25	NO
	Saints 30-20	ATL
'22	Saints 27-26	ATL

NO vs. ATL SUPERLATIVES

Single Game Highs

Passing Yards:

Matt Ryan - 448 (9/7/14)

Touchdown Passes: 2 Players - 4 (M. Ryan; 09/23/2018)

Rushing Yards: Gerald Riggs - 202 (9/2/84)

Rushing Touchdowns: Tevin Coleman - 3 (9/26/16)

Receptions:

5 Players - 11 (J. Jones; 11/22/18)

Receiving Yards: Terance Mathis - 198 (12/13/98)

Receiving Touchdowns:

2 Players - 3 (C. Ridley; 9/23/18)

Longest Rush:

Devonta Freeman - 75 (1/1/17)

Longest Reception:

Calvin Ridley - 75 (9/23/18

Longest Field Goal: 2 Players - 55 (M. Bryant; 11/29/12)



COACHING BACKGROUND



(2021 - Present) FALCONS HEAD COACH



(2018-20) TITANS OFFENSIVE COORDINATOR



(2016-18) TITANS TIGHT ENDS



(2014-16) TITANS ASST. TIGHT ENDS



(2013) TITANS



O-LINE & ASST. TIGHT ENDS



(2012) TITANS OFFENSIVE QC



(2011) TITANS DEFENSIVE QC



(2010) OLE MISS **DEFENSIVE INTERN/ADMIN ASST.**



(2007-08) WASHINGTON **DEFENSIVE QC**



(2006) NORTH CAROLINA **GRAD ASSISTANT**

COACHING CAPSULE

Coaching Years in NFL: 12th Year Falcons Head Coach: 2nd Year Regular Season: 12-18 (.400) Postseason: 0-0 (.000)

Coach Smith vs. New Orleans

Regular Season: 1-2 (.333) Postseason: 0-0 (.000)

TALE OF THE TAPE

2022 Season Statistics Rankings

		Saints
22.2 (16)	Pts/Game	20.4 (21)
314.6 (28)	Tot Off.	343.5 (16)
158.9 (4)	Net Rush Yds/Game	109.5 (22)
155.7 (31)	Net Pass Yds/Game	233.9 (11)
28:54 (26)	Poss Avg.	29:02 (25)
24.0 (22)	Opp Pts/Game	22.8 (16t)
380.6 (30)	Opp Tot Off.	343.5 (16)
129.5 (25)	Opp Rush Yds/Game	109.5 (22)
251.1 (27)	Opp Pass Yds/Game	233.9 (11)
-2 (18t)	Turnover Differential	-12 (31)



COACHING CAPSULE

Coaching Years in NFL: 21st year Saints Head Coach: 1st year Regular Season: 12-37 (.245) Postseason: 0-0 (.000)

Coach Allen vs. Falcons

Regular Season: 1-1 (.500) Postseason: 0-0 (.000)

LAST TIME

The Last Time vs. Saints 100-Yard Rusher: C. Patterson - 120 (9/11/22) 300-Yard Passer: M. Ryan - 343 (11/7/21) 100-Yard Receiver: R. Gage - 126 (1/9/22)

Last Regular Season Game vs. Saints

Game: Saints 27-26 (Atlanta)
Passing: M. Mariota 215 yds / J. Winston 269 yds
Rushing: C. Patterson 120 yds / T. Hill 81 yds
Receiving Yds: D. London 74 yds / J. Landry 114 yds
Receptions: D. London 5 rec / J. Landry 7 rec
Tackles: R. Grant 10 TT / P. Werner 13 TT

COACHING BACKGROUND

(2022-Present) SAINTS HEAD COACH



(2015-21) SAINTS DEFENSIVE COORDINATOR



(2012-14) RAIDERS HEAD COACH (2011) BRONCOS



DEFENSIVE COORDINATOR



(2008-10) SAINTS SECONDARY COACH



(2006-07) SAINTS
ASSISTANT DEFENSIVE LINE COACH



(2002-05) FALCONS DEFENSIVE ASSISTANT



(2000-01) TULSA SECONDARY COACH



(1996-99) TEXAS A&M GRADUATE ASSISTANT



FALCONS OFFENSIVE NOTES



QUARTERBACKS (3)

1 Marcus Mariota 8th season Oregon

Eighth-year pro in his first season with Atlanta... Named team captain...Earned fifth-career Offensive Player of the Week award in Week 6...Spent the past two seasons with the Las Vegas Raiders...Started 61 games for Tennessee from 2015-19 after being selected with the second-overall pick in 2015.

4 Desmond Ridder Rookie Cincinnati

Selected in the third round (76th overall) of the 2022 NFL Draft...Will make first-career start on Sunday... Finished with the third-most wins (44) in college football history...AAC's Offensive Player of the Year in back-to-back seasons and led Cincinnati to the College Football Playoff in his final season.

6 Logan Woodside 3rd season Toledo

Third year pro in his first season with Atlanta... Signed off Tennessee's practice squad this week... Has appeared in 11 games as a reserve for Tennessee over the past two seasons...Originally selected by the Bengals in the seventh round of the 2018 NFL Draft out of Toledo...Set program records for career passing yards (10,514) and touchdown passes (93) at Toledo.

RUNNING BACKS (4)

25 Tyler Allgeier Rookie BYU

Selected in the fifth round (151st overall) of the 2022 NFL Draft...Ranks third among rookies with a teamhigh 604 rushing yards...Has third most rushing yards by a rookie in franchise history...Earned second-team All-America honors after rushing for a program-record 1.601 yards at BYU in 2021.

ROOKIE PICKING UP STEAM

Over the past six weeks, Falcons rookie running back Tyler Allgeier rushed for 280 yards on 47 carries, averaging 5.96 yards per carry — the second most among all running backs. Over that span, Allgeier also ranks second among running backs in yards after contact per carry (4.09).

RBs W/ MOST YARDS PER CARRY WEEKS 9-14

PLAYER	TEAM	YPC
JOE MIXON	CIN	6.26
TYLER ALLGEIER	ATL	5.96
MILES SANDERS	PHI	5.61
JEFF WILSON	MIA	5.41

RBs W/ MOST YARDS AFTER CONTACT/ATT. WEEKS 9-14

<u>PLAYER</u>	TEAM	YAC/RUSH
JOE MIXON	CIN	4.53
TYLER ALLGEIER	ATL	4.09
JOSH JACOBS	LV	3.55
DERRICK HENRY	TEN	3.45

OFFENSE

2022 NEL RANKS

28th	YDS/GAME
4th	RUSHING
31st	PASSING
12th	3RD DOWN%
9th	RED ZONE
16th	PTS/GAME

GROUND GAME GOING

Per TruMedia, the Falcons have the thirdhighest successful play rate on rush attempts (EPA based) in the NFL this season.

HIGHEST SUCCESSFUL PLAY RATE ON RUSH ATTEMPTS

<u>TEAM</u>	RATE
PHILADELPHIA EAGLES	50.1%
BALTIMORE RAVENS	47.3%
ATLANTA FALCONS	46.6%

35 Avery Williams 2nd season Boise State

Leads the NFL with 17.4 yards per punt return this season...Recorded his first-career rushing touchdown in Week 5...Has 118 yards from scrimmage (83 rushing, 35 receiving) on offense this year...Appeared in 15 games for Atlanta as a rookie last season...Switched from defensive back to running back this offseason.

42 Caleb Huntley 1st season Ball State

Ran for a career-high 91 yards on 16 carries (5.7 avg.) in Week 8...Spent last season on Atlanta's practice squad...Originally signed by Atlanta following the 2021 NFL Draft out of Ball State.

84 Cordarrelle Patterson 10th season Tennessee

Tenth-year pro in his second season with Atlanta... Has team-leading six touchdowns in nine games this season...Rushed for a career-high 141 yards and a touchdown against Seattle in Week 3...Tallied 120 yards and a touchdown in Week 1 against the Saints... Set single-season career highs for rushing yards (618), rushing touchdowns (six), receiving yards (548) and receiving touchdowns (five) in 2021.

GONE IN A FLASH

Cordarrelle Patterson returned a kickoff 103 yards for a touchdown in Week 11, marking his ninth career kickoff return for a touchdown — the most in NFL history. The return also marked his seventh career touchdown of at least 100 yards — the most in NFL history by a wide margin as seven players are tied for second with three.

FALCONS

OFFENSIVE NOTES



RUNNING BY COMMITTEE

With Cordarrelle Patterson (340), Tyler Allgeier (324), Marcus Mariota (280) and Caleb Huntley (265), the Falcons became the first team to have four players with at least 250 rushing yards through the first eight games of a season in NFL history.

FULLBACKS (1)

40 Keith Smith 9th season San Jose State

Ninth-year pro in his fourth season with Atlanta... Appeared in all 17 games for the Falcons last season... Has played in 125 games (32 starts) over nine seasons with the Cowboys, Raiders and Falcons.

WIDE RECEIVERS (5)

5 Drake London Rookie Southern California

Selected in the first round (eighth overall) of the 2022 NFL Draft...Leads team in receptions (47), receiving yards (533) and touchdown receptions (four)...Had career-high 95 receiving yards in Week 13...Earned All-America honors, first-team all-conference honors and named Pac-12 Offensive Player of the Year.

WELCOME TO THE SHOW

Drake London is the fifth rookie with at least 45 receptions (47) and 500 receiving yards (533) through their first 13 games in franchise history.

FALCONS WITH 45+ REC. & 500+ REC. YDS IN 1ST 13 GAMES

PLAYER	SEASON
DRAKE LONDON	2022
KYLE PITTS	2021
CALVIN RIDLEY	2018
JULIO JONES	2011
SHAWN COLLINS	1989

12 KhaDarel Hodge 4th season Prairie View A&M

Fourth-year pro in his first season with Atlanta... Recorded first-career touchdown in Week 10...Has 12 catches for a career-best 197 yards (16.4 avg.) and one touchdown this season...Tallied 13 catches for 157 yards in 16 games for Detroit in 2021...Originally signed by the Rams following the 2018 NFL Draft... Also spent time with the Browns and Lions.

14 Damiere Byrd 6th season South Carolina

Sixth-year pro in his first season with the Falcons... Has 10 receptions for 241 yards (24.1 avg.) and two touchdowns this season, including a career-long 75-yard TD...Made Falcons debut in Week 4...Recorded 26 receptions for 329 yards and one touchdown for Chicago in 2021...Originally signed by Carolina following the 2015 NFL Draft and has spent time with the Panthers, Cardinals, Patriots and Bears.

17 Olamide Zaccheaus 4th season Virginia

Fourth-year pro in his fourth season with Atlanta... Has set single-season career highs for receptions (32) and receiving yards (478), while adding two touchdown receptions this season...Appeared in 17 games (eight starts) for the Falcons in 2021...Finished with 31 receptions for 406 yards and a career-high three touchdown catches last season...Signed by the Falcons following the 2019 NFL Draft.

WIZARD OF OZ

This season, Olamide Zaccheaus has caught 32-of-44 targets for 478 yards and two touchdowns. Zaccheaus ranks third in passer rating when targeted (123.1) this season (min. 40 targets), and ranks second in average yards per target with an average of 10.9 yards.

HIGHEST PASSER RTG WHEN TARGETED (MIN 40 TGTS)

PLAYER	TEAM	RATING
DALLAS GOEDERT	PHI	129.5
A.J. BROWN	PHI	125.4
OLAMIDE ZACCHEAUS	ATL	123.1
TRAVIS KELCE	KC	122.3

HIGHEST AVG. YARDS PER TARGET (MIN 40 TGTS)

PLAYER	TEAM	Y/T
DARIUS SLAYTON	NYG	11.3
OLAMIDE ZACCHEAUS	ATL	10.9
JAYLEN WADDLE	MIA	10.7
JUSTIN JEFFERSON	MIN	10.6

88 Frank Darby 2nd season Arizona State

Selected by the Falcons in the sixth round of the 2021 NFL Draft...Has appeared in two games this season... Played in 10 games as a rookie, primarily contributing on special teams...Had 67 catches for 1,317 yards and 13 touchdowns in 40 career games at Arizona State.

TIGHT ENDS (4)

15 Feleipe Franks 2nd season Arkansas

Second season with Atlanta...Appeared in nine games for the Falcons as a rookie...Played one season (2020) at Arkansas after playing three seasons (2017-19) at Florida all at quarterback.

46 Parker Hesse 2nd season Iowa

Second-year pro in his second season with Atlanta... Played in eight games (one start) for the Falcons last season...Originally signed by Tennessee following the 2019 NFL Draft as a converted defensive lineman... Spent the 2019 and 2020 season on Tennessee's practice squad before being signed by Atlanta.

85 MyCole Pruitt 7th season Southern Illinois

Seventh-year pro in his first season with Atlanta...In 2022, has seven receptions for 47 yards and matched his career high with three touchdowns, including one in each of the past two games...Made his Falcons debut in Week 5...Recorded 46 receptions for 488 yards and seven touchdowns in 79 games for the Vikings, Bears, Texans and Titans before being signed by the Falcons.

FALCONS

OFFENSIVE NOTES



86 Anthony Firkser 5th season Harvard

Fifth-year pro in his first season with Atlanta... Had 34 catches for 291 yards and two touchdowns for Tennessee in 2021...Recorded the third-most receptions for the Titans from 2018-21, trailing only A.J. Brown (185) and Corey Davis (173)...Spent time with the Jets, Chiefs and Titans prior to Atlanta.

OFFENSIVE LINE (8)

63 Chris Lindstrom 4th season Boston College

Started all 13 games at right guard in 2022...Listed as Pro Football Focus' top interior offensive lineman in the NFL this season with a grade of 93.8...Has been PFF's top-rated offensive lineman in the NFL in each of his past three games...Originally selected by the Falcons in the first round of the 2019 NFL Draft... Named 2022 Atlanta Falcons Walter Payton NFL Man of the Year Nominee.

64 Ryan Neuzil 1st season Appalachian State Originally signed following the 2021 NFL Draft... Has appeared in five games this season as a reserve offensive lineman...Spent last season on the practice squad...Earned first-team All-Sun Belt twice at guard at Appalachian State.

STAYING AHEAD OF THE CHAINS

This season, Atlanta has gained at least four yards on 54.01 percent of first-down rushing attempts, the most in the NFL in 2022.

HIGHEST PCT. OF 1ST DOWN RUSH ATT. GAINING 4+ YARDS

TEAM	1D RUSH	4+ RUSH	PCT.	
ATLANTA FALCONS	237	128	54.01	
PHILADELPHIA EAGLES	213	115	53.99	
BAITIMORF RAVENS	201	108	53 73	

66 Colby Gossett 3rd season Appalachian State

Third-year pro, second year with Atlanta...Started four games at left guard this season...Appeared in 15 games for the Falcons in 2021...Originally selected by the Vikings in the sixth round of the 2018 NFL Draft... Claimed off waivers by Atlanta in Sept., 2021.

67 Drew Dalman2nd season Made first-career start at center in Week 1 vs. New Orleans...Started all 13 games this year at center... Appeared in all 17 games as a rookie, contributing as a reserve offensive lineman and on special teams last year...Selected by Atlanta in the fourth round of the 2021 NFL Draft...Earned first-team All-Pac 12 as a senior at Stanford in 2020.

70 Jake Matthews 9th season Texas A&M

Named team captain for second-consecutive season... Started all 13 games at left tackle in 2022...Originally selected by Atlanta in the first round (6th overall) of the 2014 NFL Draft...Longest current tenured Falcon... Earned Pro Bowl honors in 2018.

IRONMAN MATTHEWS

Dating back to 2014, Jake Matthews has started 140 consecutive games at left tackle for Atlanta, marking the longest active streak of starts in the NFL. By starting in Week 2, Matthews surpassed Keith Brooking (128 starts from 2000-08) for the third-longest streak of consecutive games started in franchise history.

LONGEST ACTIVE START STREAK IN THE NFL

PLAYER JAKE MATTHEWS	TEAM(S) ATL	STARTS 140
JASON KELCE	PHI	135
CHARLES LENO	CHI, WAS	124
DEVIN MCCOURTY	NE	113

MOST CONSECUTIVE STARTS IN TEAM HISTORY

PLAYER	STARTS	SEASONS
MATT RYAN	147	2009-19
TODD MCCLURE	144	2001-10
JAKE MATTHEWS	140	2014-Present
KEITH BROOKING	128	2000-08

71 Chuma Edoga 4th season Southern California

Fourth-year pro in his first season with Atlanta... Started at left guard in Week 11...Claimed off waivers by Atlanta following final roster cut downs...Appeared in 23 games (12 starts) over three seasons with the New York Jets...Atlanta native and attended McEachern High School in Powder Springs, Ga.

74 Germain Ifedi 6th season Texas A&M

Sixth-year pro in his first season with Atlanta...Started 83 games over the past five seasons for the Seahawks and Bears...Appeared in nine games with seven starts at tackle for Chicago in 2021...College teammate of Jake Matthews in 2013.

76 Kaleb McGary 4th season Washington

Started at right tackle in all 13 games this season... Listed as PFF's fifth-best offensive tackle this season and ninth-best offensive lineman with an 84.3 rating... Started 16 games at right tackle for Atlanta in 2021... Originally selected by the Falcons in the first round (31st overall) of the 2019 NFL Draft... Started 58 games for Atlanta over the past four seasons.

BIG MEN UP FRONT

Entering Week 15, the Falcons rank fourth in the NFL with 158.9 rushing yards per game — the most through the first 13 games of a season by Atlanta since 2006 and the fifth most at this point in a season in franchise history.

HIGHEST AVG. RUSH YDS PER GAME THROUGH 13 GAMES

SEASON	AVG. RUSH YDS/GAME
2006	197.7
2005	173.2
1986	167.4
2004	167.0
2022	158.9

DEFENSIVE RANKINGS

DEFENSE

2022 NEL RANKS

PTS/GAME

3 <mark>0th</mark>	YDS/GAME
25th	RUSHING
27th	PASSING
30th	3RD DOWN%
23rd	RED ZONE

DEFENSIVE LINE (6)

T-22nd

90 Jaleel Johnson 6th season lowa

Claimed off waivers by Atlanta prior to Week 12... Selected by the Vikings in the fourth round of the 2017 NFL Draft...Tallied 115 total tackles (58 solo), 6.5 sacks and 11 tackles for loss in 68 games for Minnesota and Houston before being claimed by Atlanta.

91 Matt Dickerson 4th season UCLA

Fourth-year pro in his first season with the Falcons... Claimed off waivers by Atlanta following final roster cut downs...Recorded 15 total tackles (seven solo) in 18 games for Tennessee from 2018-20...Spent last season on Arizona's practice squad.

93 Timothy Horne Rookie Kansas State

Signed by Atlanta following the 2022 NFL Draft...Has 19 total tackles (nine solo), one tackle for loss and one pass defensed this year...Played one season (2021) at Kansas State after four seasons (2017-20) at the University of Charlotte...Finished his college career with 121 tackles, 17 tackles for loss and 4.0 sacks in 55 games.

94 Jalen Dalton 3rd season North Carolina

Third-year pro in his first season with Atlanta... Has seven total tackles (three solo) in four games this season...Signed by the Bears following the 2019 NFL Draft...Played four seasons (2015-18) at North Carolina where he recorded 15 tackles for loss and 6.5 sacks in 38 games.

LIMITING YARDS AFTER CATCH

This season, Atlanta's defense has tallied 64 plays where opponents gained less than one yard after the catch, second-most in the NFL.

TEAMS W/ MOST PLAYS WHERE OPPONENTS HAD < 1 YAC

<u>TEAM</u>	PLAYS
BALTIMORE RAVENS	70
ATLANTA FALCONS	64
SEATTLE SEAHAWKS	62
CAROLINA PANTHERS	62



FALCINS

DEFENSIVE NOTES

97 Grady Jarrett 8th season Clemson

Two-time Pro Bowl defensive lineman (2019, 2020)... Named team captain for fourth-consecutive season... Leads Falcons with 5.5 sacks, 13 quarterback hits and 10 tackles for loss in 2022...Has 32 career sacks, tied with Brady Smith for the sixth most by a Falcon since 1982...2018 Atlanta Falcons Walter Payton NFL Man of the Year Nominee

COMING UP CLUTCH

Grady Jarrett has a team-leading 5.5 sacks this year, and is also one of two players (Bradley Chubb) to record multiple sacks within the final two minutes of a game with his team leading by one possession this season.

98 Abdullah Anderson 2nd season Bucknell

Second-year pro in his first season with Atlanta...Has 23 total tackles (10 solo), 1.0 sack, two tackles for loss and one pass defensed this year...Appeared in three games for Green Bay in 2021...Originally signed by the Bears following the 2018 NFL Draft.

OUTSIDE LINEBACKERS (4)

9 Lorenzo Carter 5th season Georgia

Fifth-year pro in his first season with Atlanta...Ranks second on the team with 3.5 sacks...Returned an interception for a touchdown against Carolina in Week 8...Scored first-career touchdown off a blocked punt in Week 2...Set single-season career highs for total tackles (50), and sacks (5.0) for the Giants last season...Selected by the Giants in the third round of the 2018 NFL Draft.

47 Arnold Ebiketie Rookie Penn State

Selected in the second round (38th overall) of the 2022 NFL Draft...Has 28 total tackles, 2.5 sacks, one forced fumble and 11 quarterback hits in 2022...Led Penn State with 18 tackles for loss and 9.5 sacks, with 62 total tackles and two forced fumbles last season.

ROOKIE RUSHER MAKING AN IMPACT

This season, Arnold Ebiketie has recorded 29 quarterback pressures, which, per Next Gen Stats, occurs when a defender is within two yards of the QB at pass forward or within 1.5 yards of the QB at any point during the play. Ebiketie's 29 quarterback pressures are the third most among all rookies this season.

WITH MOST (

PLAYER	<u>TEAM</u>	PRESSURES
AIDAN HUTCHINSON	DET	34
KAYVON THIBODEAUX	NYG	32
ARNOLD EBIKETIE	ATL	29
TRAVON WALKER	JAX	28
GEORGE KARLAFTIS	KC	27

FALCONS

DEFENSIVE NOTES



51 DeAngelo Malone Rookie Western Kentucky

Selected in the third round (82nd overall) of the 2022 NFL Draft...Recorded first-career sack in Week 7... Made NFL debut in Week 2 vs. L.A. and finished with two tackles...Earned first-team all-conference in each of his final three seasons...Named Conference USA Defensive Player of the Year twice (2019, 2021).

92 Ade Ogundeji 2nd season Notre Dame

Has tallied 35 total tackles (14 solo), 1.0 sack and two tackles for loss this year...Appeared in 16 games (11 starts) for Atlanta as a rookie last season...Tallied 32 tackles, 1.0 sack, five tackles for loss and one fumble recovery last season...Selected in the fifth round of the 2021 NFL Draft...Native of West Bloomfield, Mich.

INSIDE LINEBACKERS (4)

3 Mykal Walker 3rd season Fresno State

Appeared in 17 games (two starts) at linebacker for Atlanta in 2021...Selected by the Falcons in the fourth round of the 2020 NFL Draft...Recorded his first-career interception and returned in 66 yards for a touchdown in Week 14 at Carolina in 2021.

ON THE MYK

In 12 games this season, Mykal Walker has tallied 101 total tackles (54 solo), four tackles for loss, 1.0 sack, two interceptions and one forced fumble, joining Kansas City's Nick Bolton, as the only players with at least 100 total tackles, multiple interceptions and one forced fumble in the NFL this season.

MEAN BUT CLEAN

The Falcons have committed the fewest penalties in the NFL this season by a wide margin, leading the league in fewest offensive penalties (27), defensive penalties (15) and fewest penalties overall (53) through 14 weeks.

TEAMS WITH FEWEST TOTAL PENALTIES

TEAM	PENALTIES
ATLANTA FALCONS	53
LOS ANGELES RAMS	59
KANSAS CITY CHIEFS	62
MINNESOTA VIKINGS	63

TEAMS WITH FEWEST DEFENSIVE PENALTIES

<u>TEAM</u>	PENALTIES
ATLANTA FALCONS	15
LOS ANGELES RAMS	19
PITTSBURGH STEELERS	19
CINCINNATI BENGALS	20

44 Troy Andersen Rookie Montana State

Selected in the second round (58th overall) of the 2022 NFL Draft...Tallied 12 total tackles (six solo) in his first career start in Week 6...Blocked a punt in Week 2 against the Rams...Named the 2021 FCS ADA Defensive Player of the Year and was a unanimous first-team All-American...Played running back, linebacker and quarterback at Montana State...Earned All-America honors three times in his college career.

53 Nick Kwiatkoski 7th season West Virginia

Seventh-year pro in his first season with Atlanta... Recorded 14 tackles in eight games for Las Vegas in 2021...Selected by the Bears in the fourth round of the 2016 NFL Draft...Has tallied 260 total tackles in 77 games with Chicago and Las Vegas prior to Atlanta.

54 Rashaan Evans 5th season Alabama

Fifth-year pro in his first season with the Falcons... Has a team-leading and career-best 134 total tackles, five tackles for loss, four passes defensed, two fumble recoveries, one forced fumble and 1.0 sack in 13 games this season...Ranks third in NFL in total tackles...Has double-digit tackles in seven of the past eight games... Selected by Tennessee in the first round of the 2018 NFL Draft.

CORNERBACKS (7)

21 Rashad Fenton 4th season South Carolina

Acquired via trade at the trade deadline...Fourth-year pro in his first season in Atlanta...Selected in the sixth round of the 2019 NFL Draft by Kansas City...Tallied 117 total tackles (93 solo), 20 passes defensed, two interceptions, one forced fumble and six special teams tackles in 47 games (16 starts) over four seasons in Kansas City before being traded to Atlanta.

22 Cornell Armstrong 4th season Southern Miss

Fourth-year pro in his first season with Atlanta...Tallied a career-high three passes defensed in Week 8 vs. Carolina...Spent time on Atlanta's practice squad in 2021...Originally selected by the Miami Dolphins in the sixth round of the 2018 NFL Draft...Spent time with Miami and Houston prior to joining Atlanta.

24 A.J. Terrell 3rd season Clemson

Named team captain for first time in 2022...Has a team-high eight passes defensed in 10 games this season...Earned AP second-team All-Pro honors in 2021 after recording 81 total tackles, 16 passes defensed, three interceptions, 1.0 sack and one forced fumble last season...Selected by the Falcons in the first round (16th overall) of the 2020 NFL Draft.

26 Isaiah Oliver 5th season Colorado

Made season debut in Week 6 after returning from the Reserve/Injured List...Recorded an interception against San Francisco...Has 182 total tackles (137 solo), 30 passes defensed, six tackles for loss, three forced fumbles, two interceptions in 58 career games... Originally selected by the Falcons in the second round (58th overall) of the 2018 NFL Draft.

FALCONS

PLAYER QUICK NOTES



28 Mike Ford 4th season Southeast Missouri St.

Fourth-year pro in his first season with Atlanta...Leads team with six special teams tackles in 2022...Appeared in 12 games for Denver last season...Originally signed by Detroit following the 2018 NFL Draft and tallied 39 total tackles and 16 special teams tackles in 44 games with Detroit and Denver.

34 Darren Hall 2nd season San Diego State

Second-year pro...Has 40 total tackles (25 solo), three passes defensed, one forced fumble and one fumble recovery in 2022...Appeared in 14 games (one start) as a rookie last season...Registered 25 total tackles, 1.0 sack and three passes defensed as a rookie...Selected in the fourth round of the 2021 NFL Draft.

37 Dee Alford Rookie Tusculum

Signed a Reserve/Future contract with Atlanta in January...Has 20 total tackles (13 solo), 0.5 sack, one interception and five passes defensed this season... Recorded first-career interception in Week 4...Tallied 48 tackles, four interceptions, including one returned for a touchdown, and one forced fumble in 14 games for the Winnipeg Blue Bombers in 2021.

SAFETIES (4)

20 Jovante Moffatt 3rd season MTSU

Originally signed by the Browns in 2020...Appeared in three games in 2022 after being signed to the active roster in Week 10...Has seven total tackles (four solo) and three special teams tackles in 16 career games.

23 Erik Harris 6th season California (Pa.)

Started 12 games at safety for the Falcons last season... Re-signed by Atlanta in March...Originally signed by the Saints in 2016...Has appeared in 87 games (42 starts) for the Saints, Raiders and Falcons.

27 Richie Grant 2nd season Central Florida

Has 90 total tackles (49 solo), seven passes defensed, three tackles for loss and two interceptions...Appeared in 16 games as a rookie and tallied 29 tackles, two tackles for loss and one forced fumble last season... Selected in the second round of the 2021 NFL Draft... Played four seasons (2017-20) at Central Florida where he earned first-team All-American Athletic Conference for three consecutive seasons (2018-20).

32 Javlinn Hawkins 3rd season California

Has 65 total tackles (35 solo), four passes defensed, two interceptions, one forced fumble, one fumble recovery and one touchdown in 12 games this season... Recorded first-career fumble recovery for a touchdown in Week 6...Played in 14 games (four starts) and had two interceptions, three passes defensed and 19 tackles for Atlanta in 2021...Selected in the fourth round of the 2020 NFL Draft.

SPECIALISTS (3)

7 Younghoe Koo 5th season Georgia Southern

Fifth-year pro in his fourth season in Atlanta...Since joining the Falcons in Week 10 of 2019, has made 110 field goals (90.2 field goal pct.), the second-most in the NFL over that span (Daniel Carlson; 111)...Has 19 made field goals of 50+ yards since joining the Falcons, tied for the second-most in the NFL over that span...Earned Pro Bowl honors in 2020.

GOOD FROM DEEP

Younghoe Koo has made 19 field goals of 50+ yards since joining the Falcons, tied for the second-most in the NFL over that span.

MOST MADE FGs OF 50+ SINCE WEEK 10 OF 2019

PLAYER	TEAM	FGs
BRANDON MCMANUS	DEN	24
YOUNGHOE KOO	ATL	19
DANIEL CARLSON	LV	19

AS KOO AS THE OTHER SIDE OF THE PILLOW

In Week 8, Younghoe Koo connected on a 41-yard field goal in overtime to give the Falcons a 37-34 victory. The kicked marked Koo's fourth gamewinning field goal over the past two years, going 4-of-4 in those situations. Since joining Atlanta in 2019, Koo has made 10-of-12 field goal attempts in the final two minutes of the fourth quarter and overtime of games.

13 Bradley Pinion 8th season Clemson

Eighth-year pro in his first season with Atlanta...Has punted 48 times for 2,223 yards (46.3 gross; 41.1 net avg.), including 17 inside the 20...Had one punt for a career-long 73 yards in Week 3, marking the third-longest punt in franchise history...Appeared in 111 career games over seven seasons with the 49ers and Buccaneers and averaged 43.7 yards per punt.

48 Liam McCullough 1st season Ohio State

Signed by Atlanta in April, 2022...Originally signed by the Raiders following the 2020 NFL Draft...Has spent time with Las Vegas and Pittsburgh...Snapped in 55 games over four seasons (2016-19) at Ohio State.

BIG AVE'S BIG RETURNS

Avery Williams has returned 16 punts for 279 yards this season for a league-leading average of 17.4 yards per punt return.

HIGHEST PUNT RETURN AVERAGE THIS YEAR

PLAYER AVERY WILLIAMS	TEAM ATL	AVG.
MARCUS JONES	NE	14.3
DONOVAN PEOPLES-JONES	CLE	13.0



DUTSTANDING DWNERSHIP



ARTHUR BLANK

Owner & Chairman

Atlanta Falcons

Man Behind the Curtain

Since acquiring the Falcons in 2002, Owner & Chairman Arthur M. Blank has raised the bar and level of expectations for the Falcons in constructing a talented and creative team to lead his club both on and off the field.

Since Blank purchased the team, Atlanta has posted a 169-164-1 record, which is seventh-best in the NFC and second in the NFC South over that span.

MOST 10-WIN SEASONS IN NFC SINCE '02

<u>TEAM</u>	SEASON
GREEN BAY PACKERS	14
SEATTLE SEAHAWKS	11
NEW ORLEANS SAINTS	9
PHILADELPHIA EAGLES	9
ATLANTA FALCONS	7
DALLAS COWBOYS	7

Under Blank, the Falcons have posted a .507 winning percentage, better than the .394 winning percentage that the franchise posted in the 35 years prior to Blank's purchase of the team.

Seven of the franchise's 10+ win seasons and eight of its playoff apperances have come under of the ownership of Blank.

Winning Pct. Since '02

TEAM	RECORD	WIN PCT
2002-22	169-164-1	.507
1966-01	212-327-5	.394

Put A Perennially-Winning Product on the Field

Under Blank, the Falcons have earned eight postseason berths, including trips to the NFC Championship Game in 2004, 2012 and 2016, three NFC South Division crowns and a trip to Super Bowl LI. In 2010 & 2012, the Falcons posted an NFC-best 13-3 record. In 2016, the Falcons made their second - first under Blank - Super Bowl appearance.

Arthur M. Blank Family Foundation

Formed in 1995, The Arthur M. Blank Family Foundation promotes innovative solutions to transform the lives of youth and their families, seeking results that move communities beyond what seems possible today.

The Foundation invests in education, parks and greenspace, youth development, community redevelopment, and the arts, and leads giving programs for each of the Blank Family of Businesses, including the Atlanta Falcons, Atlanta United, Mercedes-Benz Stadium, PGA TOUR Superstore, Mountain Sky Guest Ranch, West Creek Ranch and Paradise Valley Ranch.

Mr. Blank, chairman of the foundation, co-founded The Home Depot, the world's largest home improvement retailer, in 1978 and retired from the company as cochairman in 2001.


Through the foundation and his family's personal giving, Mr. Blank has granted more than \$950 million to various charitable organizations.

2020 WINS IN THE COMMUNITY

One of the hallmarks of Blank's philosophy is giving back to the community. In 2020, the Foundation and Children's Healthcare of Atlanta announced the Arthur M. Blank Hospital, the newest hospital made possible through a generous \$200 million donation. The Foundation also awarded a \$20 million legacy grant to establish the Arthur M. Blank Center for Stuttering Education and Research at The University of Texas at Austin.

Sports Philanthropist of the Year

ESPN named Arthur M. Blank the 2021 Sports Philanthropist of the Year as part of the production of the seventh annual Sports Humanitarian Awards. The Sports Humanitarian Awards is a celebration of the impact made by athletes, teams and sports industry professionals who are using sports to make a difference in their communities and throughout the world. The award highlighted the recent philanthropic work of The Arthur M. Blank Family Foundation (AMBFF) and Blank's Family of Businesses (BFOB) that includes: the Atlanta Falcons and Atlanta United; the nationwide PGA TOUR Superstore; Mercedes-Benz Stadium(MBS); and three ranches in Montana.



MERCEDES-BENZ STADIUM



MERCEDES-BENZ STADIUM CELEBRATES FIVE YEARS

This year marks the fifth anniversary of Mercedes-Benz Stadium (MBS) opening its doors. In that time, MBS and its leadership have proven to be gamechangers in the sports and entertainment industry.

When Arthur M. Blank set out to build MBS, his vision was to create a world-class venue that would ensure the city remained a permanent contender in attracting the world's largest sports and entertainment events, as well as catalyze positive transformation in and around downtown Atlanta. Five years later, that vision has become a reality.

Named the 2019 Sports Business Journal Sports Facility of the Year, MBS has achieved many industry firsts over its five years:

- First professional sports stadium in North America to achieve LEED Platinum certification
- First professional sports stadium to offer fan-friendly pricing
- First professional sports stadium to implement a cashless model
- · First and only roof of its kind in the world
- First professional sports stadium to leverage a 360-degree digital halo board
- First professional sports stadium to achieve TRUE pre-certification for zero waste



EVENTS

MBS has become one of the busiest stadiums in North America hosting nearly 250 events and over 11 million guests. Since 2017, the venue has hosted the 2018 College Football Playoff National Championship, the 2018 MLS All-Star Game, the 2018 MLS Cup, Super Bowl LIII in 2019, in addition to numerous Atlanta Falcons games, Atlanta United matches and concerts from A-list artists such as The Rolling Stones, Beyoncé, Luke Combs, Taylor Swift, George Strait, Coldplay and more. In 2022, MBS also achieved a very competitive bid for the 2026 FIFA World Cup and will be the first stadium to repeat as host of the College Football Playoff National Championship in 2025.

SUSTAINABILITY

Since construction, MBS has been committed to sustainability and curbing its environmental footprint. Upon completion, the two-million-square-foot building set a new standard, becoming the first professional sports venue in North America to achieve the United States Green Building Council's LEED Platinum certification. In June of this year, MBS also became the first professional sports stadium globally to achieve TRUE pre-certification for its zero waste efforts. Over its five years, the stadium has diverted nearly 6 million pounds of waste. MBS continues to look for innovative solutions to enhance its zero waste programs and further its journey towards becoming a carbon-neutral facility.



INNOVATION

MBS has become a leader in the sports and entertainment industry in innovation. The stadium was the first professional sports stadium to introduce fan-friendly pricing and to go completely cashless, prompting hundreds of teams and venues to follow. Continuing to be an industry leader, the stadium also implemented a revolutionary entry system with Evolv speeding up entry into the stadium in 2020. Additionally, this summer, the stadium introduced an opt-in biometric entry pilot program to ease the entry experience for fans.

COMMUNITY

Per Mr. Blank's vision, the Stadium has been used to give back to our surrounding communities. During the height of the COVID-19 pandemic, MBS served as the largest mass vaccination site in the southeast to the greater Atlanta community, delivering over 300,000 vaccinations, and was leveraged as an early-voting location in the 2022 election hosting more than 10,000 voters.

Through the Arthur M. Blank Family Foundation, more than \$55 million has been committed over the past decade to help transform the historic Westside communities that surround the stadium. As part of the Stadium's philosophy, a concerted effort has been made to hire from the Westside community through the Westside Works program as well as offer Westside youth an opportunity to learn from our businesses through the Westside Ambassadors program.

ROSTER/F	LPHABETICAL
----------	-------------

NO.	NAME	POS	шт	\A/T		EXP	COLLEGE		HOW ACO
NO. 37	Alford, Dee			WT 177	DOB 11/5/1997	R	COLLEGE Tusculum	HOMETOWN Griffin, Ga.	HOW ACQ R/F - '22
25	Allgeier, Tyler				4/15/2000		BYU	Fontana, Calif.	D5 '22
44	Andersen, Troy				4/23/1999		Montana State	Dillon, Mt.	D2b - '22
98	Anderson, Abdullah				1/24/1996	2	Bucknell	Galloway, N.J.	FA-'22
22	Armstrong, Cornell				9/22/1995	4	Southern Miss	Bassfield, Miss.	PS -'22
14	Byrd, Damiere				1/27/1993	6	South Carolina	Sicklerville, N.J.	UFA - '22 (CH
9	Carter, Lorenzo				12/10/1995		Georgia	Norcross, Ga.	UFA -'22 (NYO
57 94	Dalman, Drew				10/15/1998	3	Stanford North Carolina	Salinas, Calif.	D4b '21
34 38	Dalton, Jalen Darby, Frank				8/4/1997 9/8/1997	2	Arizona State	Clemmons, N.C. Jersey City, N.J.	PS-'22 PS-'22
91	Dickerson, Matt				11/9/1995	4	UCLA	San Mateo, Calif.	W (KC) '22
47	Ebiketie, Arnold				1/23/1999	R	Penn State	Silver Spring, Md.	D2a '22
71	Edoga, Chuma				5/25/1997	4	Southern California	Atlanta, GA	W (NYJ) '22
54	Evans, Rashaan				11/8/1995	5	Alabama	Auburn, Ala.	UFA -'22 (TEN
21	Fenton, Rashad	CB	5-11	193	2/17/1997	4	South Carolina	Miami, Fla.	Tr - '22 (KC)
36	Firkser, Anthony				2/19/1995	5	Harvard	Manalapan, N.J.	PS-'22
28	Ford, Mike				8/4/1995	4	Southeast Missouri State	Alton, III.	UFA - '22 (DE
5	Franks, Feleipe				12/22/1997		Arkansas	Crawfordville, Fla.	CFA '21
66	Gossett, Colby				6/23/1995		Appalachian State	Cumming, Ga.	FA-'22
27	Grant, Richie	S			11/9/1997	2	UCF	Fort Walton Beach, Fla.	D2 '21
34	Hall, Darren				5/2/2000	2	San Diego State	Pasadena, Calif.	D4a '21
23 32	Harris, Erik Hawkins, Jaylinn	S S			4/2/1990 8/27/1997	6 3	California (PA) California	New Oxford, Pa. Buena Park, Calif.	FA '21 D4b '20
16	Hesse, Parker				5/26/1995	2	lowa	Waukon, Iowa	PS-'21
2	Hodge, KhaDarel				1/3/1995	4	Prairie View A&M	D'Lo, Miss.	UFA - '22 (DE
93	Horne, Timothy				10/25/1997		Kansas State	Wadesboro, N.C.	CFA - '22
12	Huntley, Caleb				9/15/1998	1	Ball State	Atlanta, Ga.	PS-'22
74	Ifedi, Germain				6/2/1994	6	Texas A&M	Houston, Texas	UFA-22 (CHI)
97	Jarrett, Grady	DL	6-0	288	4/28/1993	8	Clemson	Conyers, Ga.	D5 '15
90	Johnson, Jaleel				7/12/1994	6	lowa	Brooklyn, N.Y.	W (HOU) '22
7	Koo, Younghoe				8/3/1994	5	Georgia Southern	Seoul, South Korea	FA '19
3	Kwiatkoski, Nick				5/26/1993	7	West Virginia	Bethel Park, Pa.	FA-'22
53	Lindstrom, Chris				2/28/1997	4	Boston College	Dudley, Mass.	D1a '19
5 51	London, Drake				7/24/2001		Southern California	Moorpark, Calif.	D1-22 D3b - '22
)	Malone, DeAngelo Mariota, Marcus				7/12/1999 10/30/1993		Western Kentucky Oregon	Atlanta, Ga. Honolulu, Hawaii	UFA-'22 (LV)
70	Matthews, Jake	T			2/11/1992	9	Texas A&M	Missouri City, Texas	D1 '14
48	McCullough, Liam				6/5/1997	1	Ohio State	Columbus, Ohio	FA-'22
76	McGary, Kaleb	Т			2/22/1995		Washington	Fife, Wash.	D1b '19
20	Moffatt, Jovante	S			12/25/1996		Middle Tennessee State	Union City, Tenn.	PS-'22
54	Neuzil, Ryan	OL	6-3	303	7/31/1997	1	Appalachian State	Bradenton, Fla.	PS-'22
92	Ogundeji, Ade	OLB	6-4	251	10/9/1998	2	Notre Dame	West Bloomfield, Mich.	D5b '21
26	Oliver, Isaiah				9/30/1996	5	Colorado	Goodyear, Ariz.	D2 '18
34	Patterson, Cordarrelle					10	Tennessee	Rock Hill, S.C.	FA '21
13	Pinion, Bradley	P			6/1/1994	8	Clemson	Concord, N.C.	FA-'22
35 4	Pruitt, MyCole				3/24/1992	7 R	Southern Illinois Cincinnati	South Bend, Ind.	PS-'22
+ 10	Ridder, Desmond Smith, Keith				8/31/1999 4/8/1992	9	San Jose State	Louisville, Ky. Covina, Calif.	D3a - '22 FA '19
24	Terrell, A.J.				9/23/1998	3	Clemson	Atlanta, Ga.	D1 '20
3	Walker, Mykal				8/28/1997	3	Fresno State	Sacramento, Calif.	D4a '20
35	Williams, Avery				7/15/1998	2	Boise State	Pasadena, Calif.	D5c '21
5	Woodside, Logan				1/27/1995	3	Toledo	Frankfort, Ky.	PS-'22 (TEN)
7	Zaccheaus, Olamide	WR	5-8	194	7/23/1997	4	Virginia	Plainfield, N.J.	CFA '19
njure	d Reserve (10)								
33	Bernhardt, Jared	WR	6-1	194	9/12/1997	R	Ferris State	Longwood, Fla.	CFA - '22
14	Brinkley, Beau				1/25/1990		Missouri	Kearney, Mo.	FA-22
37	FitzPatrick, John				3/9/2000	R	Georgia	Atlanta, Ga.	D6 '22
95	Graham, Ta'Quon				12/1/1998	2	Texas	Temple, Texas	D5a '21
29	Hayward Jr., Casey				9/9/1989		Vanderbilt	Perry, Ga.	UFA -'22 (LV)
51	Hennessy, Matt				11/17/1997		Temple	Bardonia, N.Y.	D3 '20
77	Mayfield, Jalen				5/23/2000		Michigan	Grand Rapids, Mich.	D3 '21
3	Pitts, Kyle				10/6/2000		Florida Oklahama Stata	Philadelphia, Pa.	D1 '21
96 58	Taylor, Vincent Wilkinson, Elijah				1/5/1994 2/10/1995	6 5	Oklahoma State Massachusetts	New Orleans, La. Downingtown, Pa.	UFA-'22 (HOU UFA-22 (CHI)
			- 0		,,	-	•		(0/11)
	ce Squad (16)	\A/D	<i>c</i> ^	200	2 /2 /1000	D	Kontuolou	Hallingand C	מבי אם
	Ali, Josh				3/3/1999 12/21/1995	R	Kentucky	Hollywood, FL	PS-'22
	D-4 C				17/71/1995	5	Texas Tech	Oklahoma City, Okla.	PS-'22
16	Batson, Cameron								
16 36	Baylor, BJ	RB	5-10	202	9/8/1998	R	Oregon State	Wharton, Texas	PS-22
80 16 36 56 79		RB OLB	5-10 6-4	202 251					

\mathbf{D}	STER/	/ A I D I		Λ
			 	$^{\prime\prime}$
	3 I F 6 /		 	A I

						,		l .	
52	Etheridge, Dorian	ILB	6-3	230	11/21/1998	2	Louisville	Charleston, W. Va.	PS-'22
43	Fisk, Tucker	TE	6-4	273	1/19/1999	R	Stanford	Davis, Calif	PS-'22
33	Guidry, Javelin	CB	5-9	191	8/6/1998	3	Utah	Murietta, CA	PS-'22
30	Hankins, Matt	CB	6-1	182	2/22/1999	R	lowa	Lewisville, Texas	PS-'22
62	Harrison, Jonotthan	OL	6-4	300	8/25/1991	7	Florida	Groveland, Fla.	PS-'22
81	Henry, Ra'Shaun	WR	6-3	190	2/4/1998	R	Virginia	Killeen, Texas	PS-'22
55	Landman, Nate	ILB	6-3	238	11/19/1998	R	Colorado	Danville, Calif.	CFA - '22
39	Mabin, Dylan	DB	6-1	196	9/14/1997	2	Fordham	Macedonia, Ohio	PS-22
41	Raine, John	TE	6-2	230	3/27/1998	1	Northwestern	Miami, Fla.	PS-'22
72	Smith, Kobe	DL	6-2	300	6/23/1998	1	South Carolina	Lawrenceville, Ga.	PS-'22
Dracti	ce Squad/Injured Rese	rvo (3)						
Tracti	ce Squau/ Injured Rese							EU 1.0	00.100

75	Shaffer, Justin	OL 6-4 317 6/20/1998	R	Georgia	Ellenwood, Ga.	PS-'22
99	Tangelo, Derrick	DL 6-1 306 5/14/1999	R	Penn State	Gaithersburg, Md.	PS-'22
73	Vrabel, Tyler	OL 6-6 319 6/24/2000	R	Boston College	Bellaire, Texas	PS-'22

	ROSTER/NUMERICAL								
NC	D. NAME	POS	НТ	WT	DOB	EXP	COLLEGE	HOMETOWN	HOW ACQ
1	Mariota, Marcus				10/30/1993		Oregon	Honolulu, Hawaii	UFA-'22 (LV)
3	Walker, Mykal				8/28/1997	3	Fresno State	Sacramento, Calif.	D4a '20
4 5	Ridder, Desmond				8/31/1999 7/24/2001	R	Cincinnati Southern California	Louisville, Ky. Moorpark, Calif.	D3a - '22 D1-22
6	London, Drake Woodside, Logan				1/27/1995	3	Toledo	Frankfort, Ky.	PS-'22 (TEN)
7	Koo, Younghoe				8/3/1994	5	Georgia Southern	Seoul, South Korea	FA '19
9	Carter, Lorenzo	OLB	6-5	264	12/10/1995	5	Georgia	Norcross, Ga.	UFA -'22 (NYG)
12	Hodge, KhaDarel				1/3/1995	4	Prairie View A&M	D'Lo, Miss.	UFA - '22 (DET)
13	Pinion, Bradley	P			6/1/1994	8	Clemson	Concord, N.C.	FA-'22
14 15	Byrd, Damiere Franks, Feleipe				1/27/1993 12/22/1997	6 2	South Carolina Arkansas	Sicklerville, N.J. Crawfordville, Fla.	UFA - '22 (CHI) CFA '21
17					7/23/1997		Virginia	Plainfield, N.J.	CFA '19
20		S			12/25/1996		Middle Tennessee State	Union City, Tenn.	PS-'22
21					2/17/1997	4	South Carolina	Miami, Fla.	Tr - '22 (KC)
22					9/22/1995	4	Southern Miss California (PA)	Bassfield, Miss. New Oxford, Pa.	PS -'22
23 24		S CR			4/2/1990 9/23/1998	6 3	Clemson	Atlanta, Ga.	FA '21 D1 '20
25					4/15/2000		BYU	Fontana, Calif.	D5 '22
26					9/30/1996	5	Colorado	Goodyear, Ariz.	D2 '18
27		S			11/9/1997	2	UCF	Fort Walton Beach, Fla.	D2 '21
28					8/4/1995	4	Southeast Missouri State	Alton, III.	UFA - '22 (DEN)
32 34		S CR			8/27/1997 5/2/2000	3 2	California San Diego State	Buena Park, Calif. Pasadena, Calif.	D4b '20 D4a '21
35					7/15/1998	2	Boise State	Pasadena, Calif.	D5c '21
37					11/5/1997	R	Tusculum	Griffin, Ga.	R/F - '22
40	Smith, Keith	FB	6-0	235	4/8/1992	9	San Jose State	Covina, Calif.	FA '19
42	**				9/15/1998	1	Ball State	Atlanta, Ga.	PS-'22
44 46					4/23/1999 5/26/1995	R 2	Montana State Iowa	Dillon, Mt.	D2b - '22 PS-'21
47					1/23/1999	Z R	Penn State	Waukon, Iowa Silver Spring, Md.	D2a '22
48					6/5/1997	1	Ohio State	Columbus, Ohio	FA-'22
51	Malone, DeAngelo				7/12/1999	R	Western Kentucky	Atlanta, Ga.	D3b - '22
53					5/26/1993	7	West Virginia	Bethel Park, Pa.	FA-'22
54 63		G			11/8/1995 2/28/1997	5 4	Alabama Boston College	Auburn, Ala. Dudley, Mass.	UFA -'22 (TEN) D1a '19
64					7/31/1997	1	Appalachian State	Bradenton, Fla.	PS-'22
66					6/23/1995	3	Appalachian State	Cumming, Ga.	FA-'22
67					10/15/1998	2	Stanford	Salinas, Calif.	D4b '21
70		T			2/11/1992	9	Texas A&M	Missouri City, Texas	D1 '14
71 74					5/25/1997 6/2/1994	4 6	Southern California Texas A&M	Atlanta, GA Houston, Texas	W (NYJ) '22 UFA-22 (CHI)
76		T			2/22/1995	4	Washington	Fife, Wash.	D1b '19
84		RB				10	Tennessee	Rock Hill, S.C.	FA '21
85					3/24/1992	7	Southern Illinois	South Bend, Ind.	PS-'22
86					2/19/1995	5	Harvard	Manalapan, N.J.	PS-'22
88 90					9/8/1997 7/12/1994	2 6	Arizona State Iowa	Jersey City, N.J. Brooklyn, N.Y.	PS-'22 W (HOU) '22
91					11/9/1995	4	UCLA	San Mateo, Calif.	W (KC) '22
92					10/9/1998	2	Notre Dame	West Bloomfield, Mich.	D5b '21
93					10/25/1997		Kansas State	Wadesboro, N.C.	CFA - '22
94					8/4/1997	3	North Carolina	Clemmons, N.C.	PS-'22
97 98					4/28/1993 1/24/1996		Clemson Bucknell	Conyers, Ga. Galloway, N.J.	D5 '15 FA-'22
70	, macroon, Abdunall	JL	0-4	557	., 2-, 1770	-	- Control	Calloway, 14.J.	22
J	unad Basania (10)						•		
Inj 8	ured Reserve (10) Pitts, Kyle	TF	6-6	247	10/6/2000	2	Florida	Philadelphia, Pa.	D1 '21
29					9/9/1989	11	Vanderbilt	Perry, Ga.	UFA -'22 (LV)
44	Brinkley, Beau	LS	6-4	260	1/25/1990		Missouri	Kearney, Mo.	FA-22
61					11/17/1997		Temple	Bardonia, N.Y.	D3 '20
68 77					2/10/1995		Massachusetts	Downingtown, Pa.	UFA-22 (CHI)
83					5/23/2000 9/12/1997	Z R	Michigan Ferris State	Grand Rapids, Mich. Longwood, Fla.	D3 '21 CFA - '22
87					3/9/2000	R	Georgia	Atlanta, Ga.	D6 '22
95	Graham, Ta'Quon	DL	6-4	307	12/1/1998	2	Texas	Temple, Texas	D5a '21
96	Taylor, Vincent	DL	6-3	311	1/5/1994	6	Oklahoma State	New Orleans, La.	UFA-'22 (HOU)
							•		
	actice Squad (16)								
16					12/21/1995		Texas Tech	Oklahoma City, Okla.	PS-'22
30 33					2/22/1999 8/6/1998	R 3	lowa Utah	Lewisville, Texas Murietta, CA	PS-'22 PS-'22
36					9/8/1998	R	Oregon State	Wharton, Texas	PS-22
39	Mabin, Dylan	DB	6-1	196	9/14/1997	2	Fordham	Macedonia, Ohio	PS-22
41	Raine, John	TE	6-2	230	3/27/1998	1	Northwestern	Miami, Fla.	PS-'22

DOCTED /NUMERICAL

ROSTER/NUMERICAL

43	Fisk, Tucker	TE 6-4 2	73 1/19/1999	R	Stanford	Davis, Calif	PS-'22
52	Etheridge, Dorian	ILB 6-3 23	0 11/21/1998	2	Louisville	Charleston, W. Va.	PS-'22
55	Landman, Nate	ILB 6-3 23	88 11/19/1998	R	Colorado	Danville, Calif.	CFA - '22
56	Bell, Quinton	OLB 6-4 2	51 5/9/1996	2	Prairie View A&M	Long Beach, Calif.	PS-'22
62	Harrison, Jonotthan	OL 6-4 30	0 8/25/1991	7	Florida	Groveland, Fla.	PS-'22
72	Smith, Kobe	DL 6-2 30	0 6/23/1998	1	South Carolina	Lawrenceville, Ga.	PS-'22
79	Bledsoe, Amani	DL 6-4 28	30 2/6/1998	3	Oklahoma	Lawrence, Kan.	PS-'22
80	Ali, Josh	WR 6-0 20	0 3/3/1999	R	Kentucky	Hollywood, FL	PS-'22
81	Henry, Ra'Shaun	WR 6-3 19	0 2/4/1998	R	Virginia	Killeen, Texas	PS-'22
82	Emezie, Emeka	WR 6-3 22	20 5/18/1999	R	North Carolina State University	Waxhaw, N.C.	PS-'22

Practice Squad/Injured Reserve (3)

73	Vrabel, Tyler	OL 6-6 319 6/24/2000	R	Boston College	Bellaire, Texas	PS-'22
75	Shaffer, Justin	OL 6-4 317 6/20/1998	R	Georgia	Ellenwood, Ga.	PS-'22
99	Tangelo, Derrick	DL 6-1 306 5/14/1999	R	Penn State	Gaithersburg, Md.	PS-'22

ROSTER/DEPTH CHART

(As of December 13, 2022)

O	F	F	E	N	S	E
---	---	---	---	---	---	---

WR	5 Drake London	14 Damiere Byrd	88 Frank Darby
TE	46 Parker Hesse	85 MyCole Pruitt	86 Anthony Firkser 15 Feleipe Franks
LT	70 Jake Matthews	44.0 11.0	

LG 71 Chuma Edoga 66 Colby Gossett
C 67 Drew Dalman 64 Ryan Neuzil

RG 63 Chris Lindstrom RT 76 Kaleb McGary 74 Germain Ifedi

WR 17 Olamide Zaccheaus 12 KhaDarel Hodge
FB 40 Keith Smith

RB 84 Cordarrelle Patterson 25 Tyler Allgeier 35 Avery Williams 42 Caleb Huntley

QB 4 Desmond Ridder 1 Marcus Mariota 6 Logan Woodside

DEFENSE

OLB	92 Ade Ogundeji	47 Arnold Ebiketie	
DL	97 Grady Jarrett	93 Timothy Horne	
DL	98 Abdullah Anderson	94 Jalen Dalton	
DL	91 Matt Dickerson	90 Jaleel Johnson	
OLB	9 Lorenzo Carter	51 DeAngelo Malone	
ILB	54 Rashaan Evans	53 Nick Kwiatkoski	
ILB	3 Mykal Walker	44 Troy Andersen	
СВ	24 A.J. Terrell	26 Isaiah Oliver	28 Mike Ford
			21 Rashad Fenton
SS	27 Richie Grant	23 Erik Harris	

FS 27 Richie Grant 23 Erik Harris
FS 32 Jaylinn Hawkins 20 Jovante Moffatt
CB 34 Darren Hall 37 Dee Alford 22 Cornell Armstrong

SPECIALISTS

K	7 Younghoe Koo
Р	13 Bradley Pinion
LS	48 Liam McCullough
Н	13 Bradley Pinion
PR	35 Avery Williams
1/05	OF A 147111

KOR 35 Avery Williams -or- 84 Cordarrelle Patterson

Tyler Allgeier al-jeer Abdullah Anderson ab-dool-uh Damiere Byrd duh-MEER Arnold Ebiketie Ebb-uh-KAY-tee Chuma Edoga chu-MA ee-doe-GAH Anthony Firkser FERK-sir

 Chuma Edoga
 chu-MA ee-doe-GAH

 Anthony Firkser
 FERK-sir

 Parker Hesse
 hess-EE

 KhaDarel Hodge
 ka-DARE-uhl

 Germain Ifedi
 jer-MANE ih-FEH-dee

PRONUNC	CIATION GUIDE	
al-jeer	Younghoe Koo	young-way / Coo
ab-dool-uh	Nick Kwiatkoski	quit-COW-ski
duh-MEER	Marcus Mariota	MAHR-ee-oh-tah
Ebb-uh-KAY-tee	Jovante Moffatt	JUH-von-tay
nu-MA ee-doe-GAH	Ade Ogundeji	. "ah-DAY" / O-gun-day-gee
FERK-sir	Cordarrelle Patterson	core-DARE-ul
hess-EE	A.J. Terrell	teh-REHL
ka-DARE-uhl	Olamide Zaccheaus	. Oh-llama-day / zah-KEY-us

ROSTER/POSITIONAL

NO.	NAME	POS WT AG . HT E	EXF ·	COLLEGE	HOMETOWN	HOW ACQ.
				UARTERBACKS (3)		
1 4	Mariota, Marcus Ridder, Desmond	QB 6-4223 29 QB 6-4 20 23	8	Oregon Cincinnati	Honolulu, Hawaii Louisville, Ky.	UFA-'22 (LV) D3a - '22
6	Woodside, Logan	QB 6-1 213 27	3	Toledo	Frankfort, Ky.	PS-'22 (TEN)
				UNNING BACKS (6)		
25	Allgeier, Tyler	RB 5-1 22 22 0 6		BYU	Fontana, Calif.	D5 '22
35 36	Williams, Avery Baylor, BJ (PS)	RB 5-9196 24 RB 5-1 20 24 0 2		Boise State Oregon State	Pasadena, Calif. Wharton, Texas	D5c '21 PS-22
40 42	Smith, Keith Huntley, Caleb	FB 6-0235 30 RB 5-1 22 24 0 6	9 1	San Jose State Ball State	Covina, Calif. Atlanta, Ga.	FA '19 PS-'22
84	Patterson, Cordarrelle	RB 6-2232 31	10	Tennessee	Rock Hill, S.C.	FA '21
			W	IDE RECEIVERS (10)		
5 12	London, Drake Hodge, KhaDarel	WR 6-4 219 21 WR 6-2 20 27 8		Southern California Prairie View A&M	Moorpark, Calif. D'Lo, Miss.	D1-22 UFA - '22 (DET)
14	Byrd, Damiere	WR 5-9 172 29 WR 5-8 174 26		South Carolina	Sicklerville, N.J.	UFA - '22 (CHI)
16 17	Batson, Cameron (PS) Zaccheaus, Olamide	WR 5-8 174 25		Texas Tech Virginia	Oklahoma City, Okla. Plainfield, N.J.	PS-'22 CFA '19
80	Ali, Josh (PS)	WR 6-0 20 23 0	R	Kentucky	Hollywood, FL	PS-'22
81 82	Henry, Ra'Shaun (PS) Emezie, Emeka (PS)	WR 6-3190 24 WR 6-3 22 23 0		Virginia North Carolina State University	Killeen, Texas Waxhaw, N.C.	PS-'22 PS-'22
83	Bernhardt, Jared (IR)	WR 6-1 194 25		Ferris State	Longwood, Fla.	CFA - '22
88	Darby, Frank	WR 6-1 199 25	2	Arizona State	Jersey City, N.J.	PS-'22
8	Pitts, Kyle (IR)	TE 6-6 24 22 7	2	TIGHT ENDS (8) Florida	Philadelphia, Pa.	D1 '21
15 41	Franks, Feleipe Raine, John (PS)	TE 6-6 241 24 TE 6-2 23 24	2 1	Arkansas Northwestern	Crawfordville, Fla. Miami, Fla.	CFA '21 PS-'22
43	Fisk, Tucker (PS)	TE 6-4273 23		Stanford	Davis, Calif	PS-'22
46 85	Hesse, Parker Pruitt, MyCole	TE 6-3 253 27 TE 6-2 25 30	7	Iowa Southern Illinois	Waukon, Iowa South Bend, Ind.	PS-'21 PS-'22
86	Firkser, Anthony	8 TE 6-2 24 27 7	5	Harvard	Manalapan, N.J.	PS-'22
87	FitzPatrick, John (IR)	TE 6-7255 22	R	Georgia	Atlanta, Ga.	D6 '22
	11 14 (17)	01 (4 30 35		FFENSIVE LINE (14)	D 1 : N/	P2 120
61	Hennessy, Matt (IR)	OL 6-4 30 25		Temple	Bardonia, N.Y.	D3 '20
62	Harrison, Jonotthan (PS)	OL 6-4 30 31 0	/	Florida	Groveland, Fla.	PS-'22
63	Lindstrom, Chris	G 6-4 29 25	4	Boston College	Dudley, Mass.	D1a '19
64	Neuzil, Ryan	OL 6-3 30 25	1	Appalachian State	Bradenton, Fla.	PS-'22
66 67	Gossett, Colby Dalman, Drew	OL 6-5 321 27 OL 6-3 30 24 5		Appalachian State Stanford	Cumming, Ga. Salinas, Calif.	FA-'22 D4b '21
68	Wilkinson, Elijah (IR)	OL 6-6314 27	5	Massachusetts	Downingtown, Pa.	UFA-22 (CHI)
70 71	Matthews, Jake Edoga, Chuma	T 6-5 314 30 OL 6-3 30 25	9 4	Texas A&M Southern California	Missouri City, Texas Atlanta, GA	D1 '14 W (NYJ) '22
73	Vrabel, Tyler (PSIR)	8 OL 6-6 319 22	R	Boston College	Bellaire, Texas	PS-'22
74	Ifedi, Germain	OL 6-5338 28	6	Texas A&M	Houston, Texas	UFA-22 (CHI)
75 76	Shaffer, Justin (PSIR) McGary, Kaleb	OL 6-4 317 24 T 6-6 341 27		Georgia Washington	Ellenwood, Ga. Fife, Wash.	PS-'22 D1b '19
77	Mayfield, Jalen (IR)	OL 6-5 32 22		Michigan	Grand Rapids, Mich.	D3 '21
		0				

			/			
	1111		4010			* * * * * * * * * * * * * * * * * * *
						чин
1111	וטנ	/		ISIT	ΙОΙ	$v \cap L$

RUSTER/PUSTTUNAL									
					LINEBACKERS (11)				
3 9	Walker, Mykal Carter, Lorenzo		6-3232 25 6-5 26 27		Fresno State Georgia	Sacramento, Calif. Norcross, Ga.	D4a '20 UFA -'22 (NYG)		
44 47	Andersen, Troy Ebiketie, Arnold		6-4239 23 6-2 25 23		Montana State Penn State	Dillon, Mt. Silver Spring, Md.	D2b - '22 D2a '22		
51	Malone, DeAngelo	OLB	6-3 24 23	R	Western Kentucky	Atlanta, Ga.	D3b - '22		
52	Etheridge, Dorian (PS)	ILB	6-3 23 24	2	Louisville	Charleston, W. Va.	PS-'22		
53	Kwiatkoski, Nick	ILB	6-2 24 29	7	West Virginia	Bethel Park, Pa.	FA-'22		
54	Evans, Rashaan	ILB	6-2 22 27 8	5	Alabama	Auburn, Ala.	UFA -'22 (TEN)		
55 56 92	Landman, Nate (PS) Bell, Quinton (PS) Ogundeji, Ade	OLB	6-3238 24 6-4251 26 6-4251 24	2	Colorado Prairie View A&M Notre Dame	Danville, Calif. Long Beach, Calif. West Bloomfield, Mich.	CFA - '22 PS-'22 D5b '21		
					FENSIVE BACKS (15)				
20 21 22 23 24 26	Moffatt, Jovante Fenton, Rashad Armstrong, Cornell Harris, Erik Terrell, A.J. Oliver, Isaiah	CB S S CB CB	5-11 213 25 5-11 193 25 6-0 185 27 6-2 215 32 6-1 194 24 6-0 20 26	4 6 3	Middle Tennessee State South Carolina Southern Miss California (PA) Clemson Colorado	Union City, Tenn. Miami, Fla. Bassfield, Miss. New Oxford, Pa. Atlanta, Ga. Goodyear, Ariz.	PS-'22 Tr - '22 (KC) PS -'22 FA '21 D1 '20 D2 '18		
27	Grant, Richie	S	6-0 20 25 4	2	UCF	Fort Walton Beach, Fla.	D2 '21		
28 29 30 32 33 34 37 39	Ford, Mike Hayward Jr., Casey (IR) Hankins, Matt (PS) Hawkins, Jaylinn Guidry, Javelin (PS) Hall, Darren Alford, Dee Mabin, Dylan (PS)	CB S CB CB CB CB S	6-0 199 27 5-11194 33 6-1 182 23 6-1 211 25 5-9 191 24 6-0 190 22 5-11177 25 6-1 196 25	11 R 3 3 2 R 2	Southeast Missouri State Vanderbilt Iowa California Utah San Diego State Tusculum Fordham	Alton, III. Perry, Ga. Lewisville, Texas Buena Park, Calif. Murietta, CA Pasadena, Calif. Griffin, Ga. Macedonia, Ohio	UFA - '22 (DEN) UFA -'22 (LV) PS-'22 D4b '20 PS-'22 D4a '21 R/F - '22 PS-22		
	0 11 14 1 (00)	2	(2 20 24		DEFENSIVE LINE (11)		20.100		
72 79	Smith, Kobe (PS) Bledsoe, Amani (PS)		6-2 30 24 0 6-4 28 24	1	South Carolina Oklahoma	Lawrenceville, Ga. Lawrence, Kan.	PS-'22 PS-'22		
90 91	Johnson, Jaleel Dickerson, Matt	DL	6-3 316 28 6-5 29 27	6	lowa UCLA	Brooklyn, N.Y. San Mateo, Calif.	W (HOU) '22 W (KC) '22		
93 94	Horne, Timothy Dalton, Jalen		6-5323 25 6-6 30 25 0		Kansas State North Carolina	Wadesboro, N.C. Clemmons, N.C.	CFA - '22 PS-'22		
95	Graham, Ta'Quon (IR)	DL (6-4 30 24 7	2	Texas	Temple, Texas	D5a '21		
96 97	Taylor, Vincent (IR) Jarrett, Grady		6-3 311 28 6-0 28 29		Oklahoma State Clemson	New Orleans, La. Conyers, Ga.	UFA-'22 (HOU) D5 '15		
98	Anderson, Abdullah	DL (6-4 30 26 7	2	Bucknell	Galloway, N.J.	FA-'22		
99	Tangelo, Derrick (PSIR)	DL	6-1 30 23 6	R	Penn State	Gaithersburg, Md.	PS-'22		
					SPECIALISTS (4)				
7	Koo, Younghoe	K	5-1 193 28 0	5	Georgia Southern	Seoul, South Korea	FA '19		
13 44	Pinion, Bradley Brinkley, Beau (IR)		6-525528 6-42632	8 10	Clemson Missouri	Concord, N.C. Kearney, Mo.	FA-'22 FA-22		
48	McCullough, Liam		0 6-2 24 25 7		Ohio State	Columbus, Ohio	FA-'22		



WEEK 1

New Orleans Saints 27, Atlanta Falcons 26 70,078 * Mercedes-Benz Stadium * Sep 11, 2022



New Orleans Saints 7	7	0	3	17	_	27
Atlanta Falcons 3	3	13	7	3	_	26

	Scoring Drives								
TEAM	QTR	TIME	SCORING PLAY	NO	ATL				
Falcons	1	10:40	Y.Koo 54 yd. Field Goal (10-40, 4:20)	Ö	3				
Saints	1	05:44	T.Hill 11 yd. run (W.Lutz kick) (5-77, 2:02)	6	3				
Falcons	2	12:12	C.Patterson 5 yd. run (Y.Koo kick) (9-66, 5:30)	7	10				
Falcons	2	01:06	Y.Koo 50 yd. Field Goal (7-50, 2:41)	7	13				
Falcons	2	00:00	Y.Koo 40 vd. Field Goal (4-39, 0:23)	7	16				
Saints	3	09:15	W.Lutz 49 yd. Field Goal (11-44, 5:45)	10	16				
Falcons	3	06:49	M.Mariota 2 yd. run (Y.Koo kick) (5-75, 2:26)	10	23				
Falcons	4	12:41	Y.Koo 27 yd. Field Goal (9-41, 4:00)	10	26				
Saints	4	11:12	M.Thomas 3 yd. pass from J.Winston (J.Winston-C.Olave pass) (4-75, 1:29)	18	26				
Saints	4	03:38	M.Thomas 9 yd. pass from J.Winston (run failed) (8-86, 3:27)	24	26				
Saints	4	00:19	W.Lutz 51 yd. Field Goal (5-47, 0:29)	27	26				

New	Orlea	ins S	aint	S	
PASSING	ATT CP	YDS SK/	YD TD	LG INT	RTG
Jameis Winston	34 23	269 4	/35 2	40 0	111.0
TOTAL	34 23	269 4	/35 2	40 0	111.0
RUSHING	ATT	YDS	AVG	LG	TD
Taysom Hill	4	81	20.3	57	1
Alvin Kamara	9	39	4.3	15	0
Mark Ingram II	4	22	5.5	7	0
Jameis Winston	2	9	4.5	6	0
TOTAL	19	151	7.9	57	1
RECEIVING	NO	YDS	AVG	LG	TD
Jarvis Landry	7	114	16.3	40	0
Michael Thomas	5	57	11.4	21	2
Alvin Kamara Mark Ingram II Jameis Winston TOTAL RECEIVING Jarvis Landry	9 4 2 19 NO 7	39 22 9 151 YDS 114	4.3 5.5 4.5 7.9 AVG 16.3	15 7 6 57 LG 40	

Michael Thomas	5	57	11.4	21	2
Chris Olave	3	41	13.7	20	0
Alvin Kamara	3	7	2.3	15	0
Juwan Johnson	2	43	21.5	26	0
Deonte Harty	1	4	4.0	4	0
Taysom Hill	1	2	2.0	2	0
Mark Ingram II	1	1	1.0	1	0
TOTAL	23	269	11.7	40	2
TOP DEFENSE	TOT S	SOLO AS	ST SCK	YDS	INT
Pete Werner	12	11	1 0.0	0.0	0

Pete Werner	12	11	1	0.0	0.0	0
Marcus Maye	9	8	1	0.0	0.0	0
Cameron Jordan	7	5	2	0.0	0.0	0
FIELD GOALS	FGM/F	SA PERC	ENT		RES	ULTS
Wil Lutz	2	2-3	66.7	44L	U, 49G	i, 51G

2-3

TOTAL

Atla	anta	Falc	ons		
PASSING	ATT CP	YDS Sk	/YD TD	LG INT	RTG
Marcus Mariota	33 20	215	0/0 0	31 0	79.7
TOTAL	33 20	215	0/0 0	31 0	79.7
RUSHING	ATT	YDS	AVG	LG	TD
Cordarrelle Patterson	22	120	5.5	15	1
Marcus Mariota	12	72	6.0	16	1
Avery Williams	2	7	3.5	5	0
Damien Williams	2	2	1.0	2	0
TOTAL	38	201	5.3	16	2
RECEIVING	NO	YDS	AVG	LG	TD
Drake London	5	74	14.8	31	0
Olamide Zaccheaus	4	49	12.3	22	0
KhaDarel Hodge	3	38	12.7	18	0
Cordarrelle Patterson	3	16	5.3	10	0
Kyle Pitts	2	19	9.5	11	0
Avery Williams	1	8	8.0	8	0
Anthony Firkser	1	6	6.0	6	0
Parker Hesse	1	5	5.0	5	0
TOTAL	20	215	10.8	31	0

27G, 63B	Younghoe Koo	4-5	80.0	540,	50G, 40G,
	Tourigiloe Roo	4-3	80.0	340,	

10 6 SCK

0.0 0 0.0 0

6 0.0 1 0.0

Team Statistics	Saints	Falcons
First Downs	18	26
3rd-Down Eff. (Made/Att/Pct)	4/13/31%	5/13/38%
4th-Down Eff. (Made/Att/Pct)	0/0/0%	0/0/0%
Total Net Yards	385	416
Total Plays	57	71
Yards Per Play	6.8	5.9
Rushes/Net Yards	19/151	38/201
Net Passing	234	215
Pass Attempts/Completions	34/23	33/20
Had Intercepted	0	0
Sacked/Yards Lost	4/35	0/0
Punts/Average	5/54.4	4/45.0
Penalties/Yards	8/99	8/55
Fumbles/Lost	1/1	3/2
Possession Time	26:16	33:44

TOP DEFENSE

Richie Grant Jaylinn Hawkins



WEEK 2 Atlanta Falcons 27, Los Angeles Rams 31 71,802 F SoFi Stadium F Sep 18, 2022

Atlanta Falcons 0 17 Los Angeles Rams 7 7 14 3 31

Scoring Drives								
TEAM	QTR	TIME	SCORING PLAY	ATL	LAR			
Rams	1	01:44	Al.Robinson 1 yd. pass from M.Stafford (M.Gay kick) (9-66, 5:10)	0	7			
Rams	2	09:30	D.Henderson 8 yd. run (M.Gay kick) (8-50, 4:41)	0	14			
Falcons	2	02:44	Y.Koo 26 yd. Field Goal (11-67, 6:46)	3	14			
Rams	2	00:14	C.Kupp 3 yd. pass from M.Stafford (M.Gay kick) (3-9, 0:14)	3	21			
Rams	3	09:22	C.Kupp 10 yd. pass from M.Stafford (M.Gay kick) (10-75, 5:38)	3	28			
Falcons	3	03:20	D.London 4 yd. pass from M.Mariota (Y.Koo kick) (5-20, 3:03)	10	28			
Rams	4	12:13	M.Gay 20 yd. Field Goal (13-78, 6:07)	10	31			
Falcons	4	08:14	O.Zaccheaus 11 yd. pass from M.Mariota (Y.Koo kick) (8-72, 3:59)	17	31			
Falcons	4	04:57	L.Carter 26 yd. return of blocked punt (M.Mariota-D.London pass)	25	31			
Falcons	4	00:06	B.Powell OB in end zone, forced by D.Alford, for a Safety	27	31			

Atla	anta l	Falc	ons		
PASSING	ATT CP	YDS SK	YD TD L	G INT	RTG
Marcus Mariota	26 17	196 3	/25 2 3	39 2	81.6
TOTAL	26 17	196 3	/25 2 3	39 2	81.6
RUSHING	ATT	YDS	AVG	LG	TD
Cordarrelle Patterson	10	41	4.1	11	0
Tyler Allgeier	10	30	3.0	9	0
Marcus Mariota	6	16	2.7	10	0
Caleb Huntley	1	3	3.0	3	0
TOTAL	27	90	3.3	11	0
RECEIVING	NO	YDS	AVG	LG	TD
Drake London	8	86	10.8	22	1
KhaDarel Hodge	2	57	28.5	39	0
Olamide Zaccheaus	2	21	10.5	11t	1
Kyle Pitts	2	19	9.5	13	0
Avery Williams	1	6	6.0	6	0
Parker Hesse	1	5	5.0	5	0
Bryan Edwards	1	2	2.0	2	0
TOTAL	17	196	11.5	39	2
TOP DEFENSE	TOT S	OLO A	ST SCK	YDS	INT
A.J. Terrell	9	6	3 0.0	0.0	0
Mykal Walker	7	5	2 0.0	0.0	1
Rashaan Evans	7	1	6 0.0	0.0	0
FIELD GOALS	FGM/F	GA PE	RCENT	RESU	JLTS

				0.0
9 0	3.0	3 11	0	TO
90	3.0 3.3	11	0	
YDS	AVG	LG	TD	RE
86	10.8	22	1	Co
57	28.5	39	1	Co Tyl
21	10.5	11t	1	ΑÍI
19	9.5	13	0	Ca
	6.0	6	0	Bei
6 5	5.0	5	0	Bra
2 196	2.0	2	0	Bra TO
196	11.5	2 39	0 2	
LO /	AST SCK	YDS	INT	TO
	3 0.0		0	Err
6 5	2 0.0		1	Jor
1	6 0.0		Ó	Bol
			-	
Δ P	PERCENT	RES	ULTS	H
A P	50.0	44WL		Ma Ma
5	50.0	-7-F V V L	, 200	1712

LOS I	Ange	ies i	italiik	5	
PASSING	ATT CP	YDS SK	/YD TD	LG INT	RTG
Matthew Stafford	36 27	272	1/0 3	29 2	100.7
TOTAL	36 27	272	1/0 3	29 2	100.7
RUSHING	ATT	YDS	AVG	LG	TD
Darrell Henderson Jr.	10	47	4.7	13	1
Cam Akers	15	44	2.9	8	0
Brandon Powell	1	-26	-26.0	-26	0
TOTAL	26	65	2.5	13	1
RECEIVING	NO	YDS	AVG	LG	TD
Cooper Kupp	11	108	9.8	20	2
Tyler Higbee	7	71	10.1	18	0
Allen Robinson II	4	53	13.3	29	1
Cam Akors	2	10	0.0	10	0

TOP DEFENSE	TOT	SOLO	AST SC	K YDS	INT
TOTAL	21	272	10.1	29	3
Brandon Powell	1	6	6.0	6	0
Ben Skowronek	2	16		8	0
Cam Akers	2	18	9.0	10	0
Allen Robinson II	4	53	13.3	29	1

TOT DELENSE	101	JOLO	7	301		
Ernest Jones	12	5	7	0.0	0.0	0
Jordan Fuller	8	6	2	0.0	0.0	0
Bobby Wagner	7	3	4	1.0	7.0	0
FIELD GOALS	FGN	Λ/FGA	PER	CENT	RES	ULTS
Matt Gay		1-1		100.0		20G
TOTAL		11	-	000		

Team Statistics	Falcons	Rams
First Downs	17	24
3rd-Down Eff. (Made/Att/Pct)	3/10/30%	6/10/60%
4th-Down Eff. (Made/Att/Pct)	1/2/50%	0/1/0%
Total Net Yards	261	337
Total Plays	56	63
Yards Per Play	4.7	5.3
Rushes/Net Yards	27/90	26/65
Net Passing	171	272
Pass Attempts/Completions	26/17	36/27
Had Intercepted	2	2
Sacked/Yards Lost	3/25	1/0
Punts/Average	1/44.0	1/0.0
Penalties/Yards	5/29	3/61
Fumbles/Lost	2/1	1/1
Possession Time	29:36	30:24



WEEK 3

Atlanta Falcons 27, Seattle Seahawks 23 68,773 F Lumen Field F Sep 25, 2022



Scoring Drives								
TEAM	QTR	TIME	SCORING PLAY	ATL	SEA			
Seahawks	1	10:19	J.Myers 32 yd. Field Goal (11-61, 4:41)	0	3			
Falcons	1	07:10	M.Mariota 1 yd. run (Y.Koo kick) (7-75, 3:09)	7	3			
Seahawks	1	04:12	W.Dissly 18 yd. pass from G.Smith (J.Myers kick) (6-74, 2:58)	7	10			
Falcons	1	00:07	Y.Koo 41 yd. Field Goal (9-52, 4:05)	10	10			
Falcons	2	08:12	C.Patterson 17 yd. run (Y.Koo kick) (9-89, 5:31)	17	10			
Seahawks	2	03:58	D.Metcalf 18 yd. pass from G.Smith (J.Myers kick) (9-75, 4:14)	17	17			
Seahawks	2	00:05	J.Myers 31 yd. Field Goal (12-67, 2:58)	17	20			
Falcons	3	10:00	Y.Kóo 54 yd. Field Goal (9-39, 5:00)	20	20			
Seahawks	3	03:11	J.Myers 25 yd. Field Goal (13-68, 6:49)	20	23			
Falcons	3	00:35	D.London 14 yd. pass from M.Mariota (Y.Koo kick) (5-75, 2:36)	27	23			

Atlanta Falcons									
PASSING	ATT	СР	YDS	SK,	/YD	TD	LG I	NT	RTG
Marcus Mariota	20	13	229	(1)	3/22	1	30	1	99.8
TOTAL	20	13	229	3	3/22	1	30	1	99.8
RUSHING	Α		ΥI	os	Α	VG	L	G	TD
Cordarrelle Patterson		17	1	41		8.3	4	0	1
Tyler Allgeier		6		25		4.2		7	0
Avery Williams		1		9		9.0		9	0
Marcus Mariota		7		4		0.6		6	1
TOTAL		31	1	79		5.8	4	0	2

RECEIVING	NO	YDS	AVG	LG	TD
Kyle Pitts	5	87	17.4	28	0
Drake London	3	54	18.0	30	1
Olamide Zaccheaus	2	49	24.5	26	0
Anthony Firkser	1	22	22.0	22	0
Cordarrelle Patterson	1	12	12.0	12	0
Tyler Allgeier	1	5	5.0	5	0
TOTAL	13	229	17.6	30	1

TOP DEFENSE	TOT	SOLO	AST	SCK	YDS	INT
Rashaan Evans	12	9	3	0.0	0.0	0
Mykal Walker	9	8	1	0.0	0.0	0
Richie Grant	7	6	1	0.0	0.0	1

FIELD GOALS	FGM/FGA	PERCENT	RESULTS
Younghoe Koo	2-2	100.0	41G, 54G
TOTAL	2-2	100.0	

Se	attle	5	ea	haw	k	5	
PASSING	ATT	СР	YDS	SK/YD	TD	LG	Ī
Geno Smith	44	32	325	2/17	2	36	
TOTAL	44	32	325	2/17	2	36	

RUSHING	ATT	YDS	AVG	LG	TD
Rashaad Penny	14	66	4.7	14	0
DeeJay Dallas	3	21	7.0	16	0
Kenneth Walker III	3	19	6.3	21	0
Travis Homer	1	7	7.0	7	0
Geno Smith	2	-1	-0.5	2	0
TOTAL	23	112	4.9	21	0

RECEIVING	NO	YDS	AVG	LG	TD
Tyler Lockett	9	76	8.4	20	0
DK Metcalf	5	64	12.8	18t	1
Noah Fant	4	27	6.8	16	0
Will Dissly	3	34	11.3	18t	1
Kenneth Walker III	3	14	4.7	6	0
Colby Parkinson	2	44	22.0	36	0
Marquise Goodwin	2	31	15.5	23	0
DeeJay Dallas	2	17	8.5	10	0
Penny Hart	1	15	15.0	15	0
Rashaad Penny	1	3	3.0	3	0
TOTAL	3.2	325	10.2	36	2

TOP DEFENSE	TOT	SOLO	AST	SCK	YDS	INT
Jordyn Brooks	9	6	3	0.0	0.0	0
Josh Jones	6	6	0	0.0	0.0	0
Cody Barton	6	3	3	0.0	0.0	Λ

FIELD GOALS	FGM/FGA P	RCENT	RESULTS
Jason Myers	3-3	100.0	32G, 31G, 25G
TOTAL	3-3	100.0	

Team Statistics Falcons Seahawks

First Downs	24	23
3rd-Down Eff. (Made/Att/Pct)	4/7/57%	9/17/53%
4th-Down Eff. (Made/Att/Pct)	0/0/0%	2/3/67%
Total Net Yards	386	420
Total Plays	54	69
Yards Per Play	7.1	6.1
Rushes/Net Yards	31/179	23/112
Net Passing	207	308
Pass Attempts/Completions	20/13	44/32
Had Intercepted	1	1
Sacked/Yards Lost	3/22	2/17
Punts/Average	1/73.0	2/51.0
Penalties/Yards	2/15	6/47
Fumbles/Lost	2/1	0/0
Possession Time	28:14	31:46



WEEK 4

Cleveland Browns 20, Atlanta Falcons 23 69,435 * Mercedes-Benz Stadium * Oct 2, 2022



Cleveland Browns C)	10	3	7	_	20
Atlanta Falcons 10)	0	0	13	_	23

Scoring Drives							
TEAM	QTR	TIME	SCORING PLAY	CLE	ATL		
Falcons	1	03:36	Y.Koo 30 yd. Field Goal (14-84, 6:43)	0	3		
Falcons	1	01:20	C.Patterson 13 yd. run (Y.Koo kick) (3-31, 1:32)	0	10		
Browns	2	07:35	J.Brissett 4 yd. run (C.York kick) (16-75, 8:45)	7	10		
Browns	2	00:07	C. York 29 yd. Field Goal (13-69, 6:24)	10	10		
Browns	3	03:06	C. York 45 yd. Field Goal (7-16, 3:51)	13	10		
Falcons	4	12:51	C.Huntley 5 yd. run (Y.Koo kick) (10-75, 5:15)	13	17		
Browns	4	09:51	N.Chubb 28 yd. run (C.York kick) (6-75, 3:00)	20	17		
Falcons	4	07:19	Y.Koo 21 yd. Field Goal (7-73, 2:32)	20	20		
Falcons	4	02:28	Y.Koo 45 yd. Field Goal (6-64, 1:07)	20	23		

Jacoby Brissett	35 21	234	1/8 0	42 1	68.0
TOTAL	35 21	234	1/8 0	42 1	68.0
RUSHING	ATT	YDS	AVG	LG	TD
Nick Chubb	19	118	6.2	28t	1
Kareem Hunt	10	49	4.9	20	0
Jacoby Brissett	5	16	3.2	5	1
David Njoku	1	-6	-6.0	-6	0
TOTAL	35	177	5.1	28T	2

Cleveland Browns

ATT CP YDS SK/YD TD LG INT RTG

RECEIVING	NO	YDS	AVG	LG	TD
David Njoku	5	73	14.6	25	0
Donovan Peoples- Jones	5	71	14.2	42	0
Harrison Bryant	4	18	4.5	8	0
David Bell	2	35	17.5	20	0
Kareem Hunt	2	19	9.5	11	0
Nick Chubb	2	9	4.5	9	0
Amari Cooper	1	9	9.0	9	0
TOTAL	21	234	11.1	42	0

TOP DEFENSE	TOT	SOLO	AST	SCK	YDS	INT
Jacob Phillips	7	6	1	0.0	0.0	0
Jeremiah Owusu- Koramoah	7	4	3	0.0	0.0	0
John Johnson III	5	4	1	0.0	0.0	0

FIELD GOALS	FGM/FGA	PERCENT	RESULTS
Cade York	2-2	100.0	29G, 45G
TOTAL	2-2	100.0	

Atla	ant	3	Fal	H	on	S			
PASSING	ATT	CP	YDS	SK/	′YD	TD	LG	INT	RTG
Marcus Mariota	19	7	139		1/8	0	42	1	41.3
TOTAL	19	7	139		1/8	0	42	1	41.3
RUSHING	ΑT	İ	Y	DS	Α	VG		LG	TD
Tyler Allgeier		10		84		8.4		42	0
Caleb Huntley		10		56		5.6		14	1
Cordarrelle Patterson		9		38		4.2		13t	1
Augus Milliams		1		21	-	11 (21	0

Avery Williams	1	21	21.0	21	0
Marcus Mariota	5	3	0.6	8	0
TOTAL	35	202	5.8	42	2
RECEIVING	NO	YDS	AVG	LG	TD
Olamide Zaccheaus	2	55	27.5	42	0
Drake London	2	17	8.5	10	0
Kyle Pitts	1	25	25.0	25	0
Parker Hesse	1	22	22.0	22	0
Tyler Allgeier	1	20	20.0	20	0
TOTAL	7	139	19.9	42	0

TOP DEFENSE	TOT	SOLO	AST	SCK	YDS	INT
Mykal Walker	11	8	3	0.0	0.0	0
Rashaan Evans	10	5	5	0.0	0.0	0
Lorenzo Carter	7	5	2	0.0	0.0	0

FIELD GOALS	FGM/FGA PE	RCENT	RESULTS
Younghoe Koo	3-3	100.0	30G, 21G, 45G
TOTAL	3-3	100.0	

Team Statistics	Browns	Falcons
First Downs	22	19
3rd-Down Eff. (Made/Att/Pct)	5/14/36%	3/9/33%
4th-Down Eff. (Made/Att/Pct)	2/3/67%	0/0/0%
Total Net Yards	403	333
Total Plays	71	55
Yards Per Play	5.7	6.1
Rushes/Net Yards	35/177	35/202
Net Passing	226	131
Pass Attempts/Completions	35/21	19/7
Had Intercepted	1	1
Sacked/Yards Lost	1/8	1/8
Punts/Average	3/48.0	3/51.0
Penalties/Yards	7/51	1/15
Fumbles/Lost	1/1	1/0
Possession Time	35:44	24:16



WEEK 5

Atlanta Falcons 15, Tampa Bay Buccaneers 21 68,299 🎓 Raymond James Stadium 🎓 Oct 9, 2022



Atlanta Falcons	0	0	0	15	_	15
Tampa Bay Buccaneers	0	13	8	0	_	21

Buccaneers 2 09:31 LFournette 1 yd. run (R.Succop kick) (13-88, 5:21) 0 Buccaneers 2 01:18 R.Succop 21 yd. Field Goal (13-84, 4:25) 0 Buccaneers 2 00:00 R.Succop 44 yd. Field Goal (43-20, 0:20) 0 Buccaneers 3 06:09 L.Fournette 1 yd. pass from T.Brady (T.Brady-R.Gage pass) (11-74, 4:19) 0 Falcons 4 13:39 A.Williams 8 yd. run (Y.Koo kick) (6-43, 3:04) 7 Falcons 4 04:38 O.Zaccheaus 19 yd. pass from M.Mariota (M.Mariota-K.Hodge pass) (12-70, 5:11) 15	7 10 13 21 21 21 21 RTG 92.7
Buccaneers 2 09:31 L.Fournette 1 yd. run (R.Succop kick) (13-88, 5:21) 0 Buccaneers 2 01:18 R.Succop 21 yd. Field Goal (13-84, 4:25) 0 Buccaneers 2 00:00 R.Succop 44 yd. Field Goal (4-32, 0:20) 0 Buccaneers 3 06:09 L.Fournette 1 yd. pass from T.Brady (T.Brady-R.Gage pass) (11-74, 4:19) 0 Falcons 4 13:39 A.Williams 8 yd. run (Y.Koo kick) (6-43, 3:04) 7 Falcons 4 04:38 O.Zaccheaus 19 yd. pass from M.Mariota (M.Mariota-K.Hodge pass) (12-70, 5:11) 15	7 10 13 21 21 21
Buccaneers 2 01:18 R.Succop 21 yd. Field Goal (13-84, 4:25) 0 Buccaneers 2 00:00 R.Succop 44 yd. Field Goal (4-32, 0:20) 0 Buccaneers 3 06:09 L.Fournette 1 yd. pass from T.Brady (T.Brady-R.Gage pass) (11-74, 4:19) 0 Falcons 4 13:39 A.Williams 8 yd. run (Y.Koo kick) (6-43, 3:04) 7 Falcons 4 04:38 O.Zaccheaus 19 yd. pass from M.Mariota (M.Mariota-K.Hodge pass) (12-70, 5:11) 15	13 21 21 21 21
Buccaneers 2 00:00 R.Succop 44 yd. Field Goal (4-32, 0:20) 0 Buccaneers 3 06:09 L.Fournette 1 yd. pass from T.Brady (T.Brady-R.Gage pass) (11-74, 4:19) 0 Falcons 4 13:39 A.Williams 8 yd. run (Y.Koo kick) (6-43, 3:04) 7 Falcons 4 04:38 O.Zaccheaus 19 yd. pass from M.Mariota (M.Mariota-K.Hodge pass) (12-70, 5:11) 15	21 21 21 21
Buccaneers 3 06:09 L Fournette 1 yd. pass from T.Brady (T.Brady-R.Gage pass) (11-74, 4:19) 0 Falcons 4 13:39 A.Williams 8 yd. run (Y.Koo kick) (6-43, 3:04) 7 Falcons 4 04:38 O.Zaccheaus 19 yd. pass from M.Mariota (M.Mariota-K.Hodge pass) (12-70, 5:11) 15	21 21 RTG
Falcons 4 04:38 O.Zaccheaus 19 yd. pass from M.Mariota (M.Mariota-K.Hodge pass) (12-70, 5:11) 15	21 RTG
the state of the s	RTG
Atlanta Falcanc Tampa Pay Puggangare	
Atlanta Falcons Tampa Bay Buccaneers	
PASSING ATT CP YDS SK/YD TD LG INT RTG PASSING ATT CP YDS SK/YD TD LG INT I	92.7
TOTAL 25 14 147 5/37 1 20 0 86.6 TOTAL 52 35 351 0/0 1 40 0 9	92.7
RUSHING ATT YDS AVG LG TD RUSHING ATT YDS AVG LG	ΤD
Marcus Mariota 7 61 8.7 23 0 Leonard Fournette 14 56 4.0 14	1
Tyler Allgeier 13 45 3.5 17 0 Rachaad White 5 14 2.8 7	0
Caleb Huntley 8 34 4.3 22 0 Chris Godwin 1 2 2.0 2	0
Avery Williams 3 11 3.7 8t 1 Tom Brady 3 -3 -1.0 -1	0
TOTAL 31 151 4.9 23 1 TOTAL 23 69 3.0 14	1
RECEIVING NO YDS AVG LG TD RECEIVING NO YDS AVG LG	TD
Drake London 4 35 8.8 15 0 Leonard Fournette 10 83 8.3 21	1
KhaDarel Hodge 3 33 11.0 13 0 Chris Godwin 6 61 10.2 20	0
Olamide Zaccheaus 2 39 19.5 20 1 Cade Otton 6 43 7.2 12	0
Avery Williams 2 10 5.0 10 0 Mike Evans 4 81 20.3 40	0
Anthony Firkser 1 11 11.0 11 0 Scotty Miller 4 35 8.8 12	0
Bryan Edwards 1 10 10.0 10 0 Rachaad White 3 28 9.3 12	0
<u>Parker Hesse</u> 1 9 9.0 9 0 <u>Russell Gage Jr.</u> 2 20 10.0 14	0
TOTAL 14 147 10.5 20 1 TOTAL 35 351 10.0 40	1
TOP DEFENSE TOT SOLO AST SCK YDS INT TOP DEFENSE TOT SOLO AST SCK YDS	INT
Mykal Walker 11 6 5 0.0 0.0 0 Antoine Winfield Jr. 8 7 1 1.0 9.0	0
Jaylinn Hawkins 10 7 3 0.0 0.0 0 Shaquil Barrett 5 3 2 0.0 0.0	0
Richie Grant 7 6 1 0.0 0.0 0 Deadrin Senat 5 3 2 1.0 6.0	0
FIELD GOALS FGM/FGA PERCENT RESULTS FIELD GOALS FGM/FGA PERCENT RESU	LTS
Younghoe Koo 0-1 0.0 52WR Ryan Succop 2-2 100.0 21G,	
TOTAL 0-1 0.0 TOTAL 2-2 100.0	

Team Statistics	Falcons	Buccaneers
First Downs	19	26
3rd-Down Eff. (Made/Att/Pct)	6/14/43%	9/16/56%
4th-Down Eff. (Made/Att/Pct)	1/1/100%	0/1/0%
Total Net Yards	261	420
Total Plays	61	75
Yards Per Play	4.3	5.6
Rushes/Net Yards	31/151	23/69
Net Passing	110	351
Pass Attempts/Completions	25/14	52/35
Had Intercepted	0	0
Sacked/Yards Lost	5/37	0/0
Punts/Average	6/48.3	4/49.3
Penalties/Yards	6/55	6/45
Fumbles/Lost	1/0	0/0
Possession Time	30:34	29:26



WEEK 6

San Francisco 49ers 14, Atlanta Falcons 28 69,813 F Mercedes-Benz Stadium F Oct 16, 2022



San Francisco 49ers 0	14	0	0 —	14
Atlanta Falcons 14	7	7	0 —	28

Scoring Drives					
QTR	TIME	SCORING PLAY	SF	ATL	
1	08:46	M.Pruitt 2 yd. pass from M.Mariota (Y.Koo kick) (11-74, 6:14)	0	7	
1	01:26	J.Hawkins fumble recovery in end zone (Y.Koo kick)	0	14	
2	11:34	B.Aiyuk 12 yd. pass from J.Garoppolo (R.Gould kick) (8-79, 4:52)	7	14	
2	07:07	B.Aiyuk 14 yd. pass from J.Garoppolo (R.Gould kick) (4-32, 2:09)	14	14	
2	00:57	M.Mariota 3 vd. run (Y.Koo kick) (11-75, 6:10)	14	21	
3	08:40	K.Pitts 7 yd. pass from M.Mariota (Y.Koo kick) (9-65, 5:12)	14	28	
	QTR 1 1 2 2 2 3	1 08:46 1 01:26 2 11:34 2 07:07 2 00:57	OR:40 M.Pruitt 2 yd. pass from M.Mariota (Y.Koo kick) (11-74, 6:14)	QTR TIME SCORING PLAY SF 1 08:46 M.Pruitt 2 yd. pass from M.Mariota (Y.Koo kick) (11-74, 6:14) 0 1 01:26 J.Hawkins fumble recovery in end zone (Y.Koo kick) 0 2 11:34 B. Aiyuk 12 yd. pass from J.Garoppolo (R.Gould kick) (8-79, 4:52) 7 2 07:07 B. Aiyuk 14 yd. pass from J.Garoppolo (R.Gould kick) (4-32, 2:09) 14 2 00:57 M.Mariota 3 yd. run (Y.Koo kick) (11-75, 6:10) 14	

				-	_	
PASSING	ATT CP	YDS S	K/YD '	TD I	LG INT	RTG
Jimmy Garoppolo	41 29	296	0/0	2	27 2	87.0
TOTAL	41 29	296	0/0	2	27 2	87.0
RUSHING	ATT	YD:	5 A\	/G	LG	TD
Jeff Wilson Jr.	7	2.	5 3	3.6	9	0
Jimmy Garoppolo	3	1	1 3	3.7	6	0
Deebo Samuel	2	1	1 !	5.5	7	0
Tevin Coleman	4		3 (0.8	5	0
TOTAL	16	50)	3.1	9	0

San Francisco 49ers

RECEIVING	NO	YDS	AVG	LG	TD
Brandon Aiyuk	8	83	10.4	14t	2
George Kittle	8	83	10.4	19	0
Deebo Samuel	7	79	11.3	27	0
Kyle Juszczyk	4	33	8.3	10	0
Jauan Jennings	2	18	9.0	9	0
TOTAL	29	296	10.2	27	2

TOP DEFENSE	тот	SOLO	AST	SCK	YDS	INT
Fred Warner	10	8	2	0.0	0.0	0
Samson Ebukam	9	6	3	0.0	0.0	0
Tashaun Gipson Sr.	9	6	3	0.0	0.0	0

FIELD GOALS	FGM/FGA	PERCENT	RESULTS
	No Field Goals		

At	lant	a	Fa	lcor	15			
PASSING	ATT	СР	YDS	SK/YD	TD	LG	INT	RTG
Marcus Mariota	14	13	129	2/8	2	37	0	144.6
TOTAL	14	13	129	2/8	2	37	0	144.6

RUSHING	ATT	YDS	AVG	LG	TD
Caleb Huntley	16	59	3.7	16	0
Tyler Allgeier	15	51	3.4	8	0
Marcus Mariota	6	50	8.3	20	1
Avery Williams	2	6	3.0	3	0
Keith Smith	1	2	2.0	2	0
TOTAL	40	160	4.2	20	- 1

RECEIVING	NO	YDS	AVG	LG	TD
Olamide Zaccheaus	4	58	14.5	37	0
Drake London	3	40	13.3	20	0
Kyle Pitts	3	19	6.3	7t	1
Keith Smith	1	8	8.0	8	0
MyCole Pruitt	1	2	2.0	2t	1
Avery Williams	1	2	2.0	2	0
TOTAL	13	129	9.9	37	2

TOP DEFENSE	TOT	SOLO	AST	SCK	YDS	INT
Troy Andersen	12	6	6	0.0	0.0	0
Rashaan Evans	11	6	5	0.0	0.0	0
Pichia Grant	6	5	1	0.0	0.0	Λ

FIELD GOALS	FGM/FGA	PERCENT	RESULTS

FIELD GUALS	FGIM/ FGA	PERCENT	KESULIS
	No Field Goals		

Toom Statistics	40	Falsana.
Team Statistics	49ers	Falcons
First Downs	21	18
3rd-Down Eff. (Made/Att/Pct)	3/8/38%	9/14/64%
4th-Down Eff. (Made/Att/Pct)	0/1/0%	0/0/0%
Total Net Yards	346	289
Total Plays	57	56
Yards Per Play	6.1	5.2
Rushes/Net Yards	16/50	40/168
Net Passing	296	121
Pass Attempts/Completions	41/29	14/13
Had Intercepted	2	0
Sacked/Yards Lost	0/0	2/8
Punts/Average	3/52.7	5/43.0
Penalties/Yards	5/30	5/40
Fumbles/Lost	1/1	1/0
Possession Time	26:35	33:25



Kyle Pitts Damiere Byrd Drake London TOTAL

WEEK 7

Atlanta Falcons 17, Cincinnati Bengals 35 66,158 * Paycor Stadium * Oct 23, 2022



			Scoring Drives		
TEAM	QTR	TIME	SCORING PLAY	ATL	CIN
Bengals	1	13:00	T.Boyd 60 yd. pass from J.Burrow (E.McPherson kick) (4-84, 2:00)	0	7
Bengals	1	04:51	J.Mixon 1 yd. run (E.McPherson kick) (11-71, 5:13)	0	14
Bengals	2	14:55	J.Chase 32 yd. pass from J.Burrow (E.McPherson kick) (6-75, 3:20)	0	21
Falcons	2	04:46	T.Allgeier 1 yd. run (Y.Koo kick) (16-75,10:09)	7	21
Bengals	2	00:49	J.Chase 41 yd. pass from J.Burrow (E.McPherson kick) (7-84, 3:57)	7	28
Falcons	2	00:39	D.Byrd 75 yd. pass from M.Mariota (Y.Koo kick) (1-75, 0:10)	14	28
Falcons	2	00:00	Y.Koo 43 vd. Field Goal (1-0, 0:03)	17	28
Bengals	3	05:20	J.Burrow 1 yd. run (E.McPherson kick) (7-62, 3:44)	17	35

TOTAL

Atlanta Falcons									
PASSING	ATT CP	YDS SK/	YD TD L	G INT	RTG				
Marcus Mariota	13 8	124 3,	/17 1 7	5t 0	118.8				
TOTAL	13 8	124 3/	/17 1 75	T 0	118.8				
RUSHING	ATT	YDS	AVG	LG	TD				
Tyler Allgeier	16	50	3.1	9	1				
Marcus Mariota	6	31	5.2	11	0				
Caleb Huntley	6	22	3.7	10	0				
Avery Williams	1	4	4.0	4	0				
TOTAL	29	107	3.7	11	1				
RECEIVING	NO	YDS	AVG	LG	TD				
Olamide Zaccheaus	3	31	10.3	12	0				

TOP DEFENSE	TOT	SOLO	AST	SCK	YDS	INT
Rashaan Evans	13	7	6	0.0	0.0	0
Jaylinn Hawkins	10	6	4	0.0	0.0	0
Cornell Armstrong	8	6	2	0.0	0.0	0

3.0

FIELD GOALS	FGM/FGA	PERCENT	RESULTS
Younghoe Koo	1-1	100.0	43G
TOTAL	1-1	100.0	

ا	Cincinna	at	i	leng	ţal	s		
PASSING	ATT (CP \	YDS	SK/YD	TD	LG I	NT	RTG
Joe Burrow	42 3			3/22		60t		138.2
TOTAL	42 3	34	481	3/22	3	60T	0	138.2
RUSHING	A ¹	IΠ	Υ	DS .	AVG	i L	G	TD
Joe Mixon		17		58	3.4	ļ	11	1
Joe Burrow		3		20	6.7	7 2	0.5	1
Samaje Perin	10	1		0	0.0)	Ω	Ω

RECEIVING	NO	YDS	AVG	LG	TD
Tyler Boyd	8	155	19.4	60t	1
Ja'Marr Chase	8	130	16.3	41t	2
Hayden Hurst	6	48	8.0	14	0
Tee Higgins	5	93	18.6	25	0
Joe Mixon	3	33	11.0	22	0
Mitchell Wilcox	2	14	7.0	8	0
Samaje Perine	2	8	4.0	6	0
TOTAL	2.4	401	444	COT	

TOP DEFENSE	TOT	SOLO	AST	SCK	YDS	INT
Akeem Davis-Gaither	9	6	3	0.0	0.0	0
Jay Tufele	6	3	3	0.0	0.0	0
Gormaino Pratt	6	2	1	0.0	0.0	0

FIELD GOALS	FGM/FGA	PERCENT	RESULTS
	No Field Goals		

Team Statistics	Falcons	Bengals
First Downs	13	29
3rd-Down Eff. (Made/Att/Pct)	4/10/40%	7/11/64%
4th-Down Eff. (Made/Att/Pct)	0/0/0%	0/1/0%
Total Net Yards	214	537
Total Plays	45	66
Yards Per Play	4.8	8.1
Rushes/Net Yards	29/107	21/78
Net Passing	107	459
Pass Attempts/Completions	13/8	42/34
Had Intercepted	0	0
Sacked/Yards Lost	3/17	3/22
Punts/Average	6/47.0	2/46.5
Penalties/Yards	3/22	5/17
Fumbles/Lost	1/0	0/0
Possession Time	26:55	33:05



WEEK 8

Carolina Panthers 34, Atlanta Falcons 37 (OT) 68,996 F Mercedes-Benz Stadium F Oct 30, 2022



Carolina Panthers	. 3	7	3	21	o —	34
Atlanta Falcons	0	14	7	13	3 —	37

			Scoring Drives		
TEAM	QTR	TIME	SCORING PLAY	CAR	ATL
Panthers	1	06:50	E.Pineiro 37 yd. Field Goal (6-18, 2:33)	3	0
Falcons	2	10:13	K.Pitts 2 yd. pass from M.Mariota (Y.Koo kick) (10-69, 6:02)	3	7
Panthers	2	04:51	D.Foreman 2 yd. run (E.Pineiro kick) (12-75, 5:22)	10	7
Falcons	2	00:41	L.Carter 28 yd. interception return (Y.Koo kick)	10	14
Panthers	3	11:33	E.Pineiro 42 yd. Field Goal (9-51, 3:27)	13	14
Falcons	3	01:40	T.Allgeier 25 yd. pass from M.Mariota (Y.Koo kick) (8-62, 4:45)	13	21
Panthers	4	11:46	D.Foreman 1 yd. run (D.Foreman run) (10-75, 4:54)	21	21
Falcons	4	07:33	Y.Koo 30 yd. Field Goal (8-68, 4:13)	21	24
Panthers	4	03:06	D.Foreman 12 yd. run (E.Pineiro kick) (7-60, 4:27)	28	24
Falcons	4	02:14	D.Byrd 47 yd. pass from M.Mariota (Y.Koo kick) (4-75, 0:52)	28	31
Falcons	4	00:36	Y.Koo 34 yd. Field Goal (4-2, 1:03)	28	34
Panthers	4	00:12	D.Moore 62 yd. pass from P.Walker (kick failed, wl) (3-75, 0:24)	34	34
Falcons	ОТ	01:55	Y.Koo 41 yd. Field Goal (8-55, 3:59)	34	37

Car	olina I	Pant	hers	5	
PASSING	ATT CP	YDS SK/	YD TD	LG INT	RTG
PJ Walker	36 19	317	1/8 1	62t 1	80.4
TOTAL	36 19	317	1/8 1 6	52T 1	80.4
RUSHING	ATT	YDS	AVG	LG	TD
D'Onta Foreman	26	118	4.5	16	3
Spencer Brown	6	27	4.5	7	0
PJ Walker	1	20	20.0	20	0
DJ Moore	1	3	3.0	3	0
Raheem Blackshear	2	1	0.5	3	0
TOTAL	36	169	4.7	20	3
RECEIVING	NO	YDS	AVG	IG	TD

RECEIVING	NO	YDS	AVG	LG	TD
DJ Moore	6	152	25.3	62t	1
Laviska Shenault Jr.	5	26	5.2	13	0
Terrace Marshall Jr.	4	87	21.8	39	0
Tommy Tremble	2	17	8.5	9	0
Stephen Sullivan	1	33	33.0	33	0
Ian Thomas	1	2	2.0	2	0
TOTAL	19	317	16.7	62T	1

TOP DEFENSE	TOT	SOLO	AST	SCK	YDS	INT
Shaq Thompson	13	8	5	0.0	0.0	0
Derrick Brown	12	5	7	0.5	0.5	0
Myles Hartsfield	7	6	1	0.0	0.0	0

FIELD GOALS	FGM/FGA PE	FGM/FGA PERCENT		
Eddy Piñeiro	2-3	66.7	37G, 42G, 32WL	
TOTAL	2-3	66.0		

					_
PASSING	ATT CP	YDS SK/	YD TD	LG INT	RTG
Marcus Mariota	28 20	253 2	/14 3	47t 2	105.2
TOTAL	28 20	253 2	/14 3	47T 2	105.2
RUSHING	ATT	YDS	AVG	LG	TD
Caleb Huntley	16	91	5.7	30	0
Marcus Marióta	6	43	7.2	30	0
Tyler Allgeier	14	39	2.8	13	0
Olamide Zaccheaus	1	-6	-6.0	-6	0
TOTAL	37	167	4.5	30	0

Atlanta Falcons

RECEIVING	NO	YDS	AVG	LG	TD
Kyle Pitts	5	80	16.0	33	1
Drake London	4	31	7.8	17	0
Damiere Byrd	3	67	22.3	47t	1
Tyler Allgeier	3	46	15.3	25t	1
Avery Williams	2	7	3.5	8	0
Olamide Zaccheaus	1	10	10.0	10	0
Parker Hesse	1	9	9.0	9	0
Bryan Edwards	1	3	3.0	3	0
TOTAL	20	253	12 7	47T	3

TOP DEFENSE	TOT	SOLO	AST	SCK	YDS	INT
Mykal Walker	11	8	3	0.0	0.0	0
Rashaan Evans	9	4	5	1.0	8.0	0
Ta'Ouon Graham	7	4	3	0.0	0.0	Ω

FIELD GOALS	FGM/FGA P	ERCENT	RESULTS
Younghoe Koo	3-3	100.0	30G, 34G, 41G
TOTAL	3-3	100.0	

Team Statistics	Panthers	Falcons
First Downs	23	21
3rd-Down Eff. (Made/Att/Pct)	5/13/38%	6/12/50%
4th-Down Eff. (Made/Att/Pct)	1/2/50%	0/0/0%
Total Net Yards	478	406
Total Plays	73	67
Yards Per Play	6.5	6.1
Rushes/Net Yards	36/169	37/167
Net Passing	309	239
Pass Attempts/Completions	36/19	28/20
Had Intercepted	1	2
Sacked/Yards Lost	1/8	2/14
Punts/Average	3/47.0	4/52.5
Penalties/Yards	9/74	7/64
Fumbles/Lost	0/0	1/0
Possession Time	31:31	36:34



WEEK 9

Los Angeles Chargers 20, Atlanta Falcons 17 69,299 * Mercedes-Benz Stadium * Nov 6, 2022



Los Angeles Chargers 0	14	0	6 —	20
Atlanta Falcons 10	0	7	0 —	17

			Scoring Drives		
TEAM	QTR		SCORING PLAY	LAC	ATL
Falcons	1	10:40	C.Patterson 1 yd. run (Y.Koo kick) (8-75, 4:20)	0	7
Falcons	1	00:52	Y.Koo 29 yd. Field Goal (14-70, 8:22)	0	10
Chargers	2	04:38	A.Ekeler 2 yd. run (C.Dicker kick) (15-83, 8:35)	7	10
Chargers	2	00:32	A.Ekeler 1 yd. pass from J.Herbert (C.Dicker kick) (10-63, 1:56)	14	10
Falcons	3	03:44	C.Patterson 3 yd. run (Y.Koo kick) (10-53, 4:43)	14	17
Chargers	4	05:27	C.Dicker 31 yd. Field Goal (14-47, 6:45)	17	17
Chargers	4	00:00		20	17

Los I	Angele	s Un	ıarge	ers	
PASSING	ATT CP	YDS SK	/YD TD	LG INT	RTG
Justin Herbert	43 30	245	0/0 1	25 1	82.0
TOTAL	43 30	245	0/0 1	25 1	82.0
DUCHING	ATT	VDC	AVC	1.6	ΤD
RUSHING	ATT	YDS	AVG	LG	TD
Austin Ekeler	14	47	3.4	9	1
Isaiah Spiller	7	29	4.1	7	0
Sony Michel	1	12	12.0	12	0
Justin Herbert	1	3	3.0	3	0
Gerald Everett	1	0	0.0	0	0
TOTAL	24	91	3.8	12	1
DECENTAL C	NO	VDC	41/6	1.0	75
RECEIVING	NO	YDS	AVG	LG	TD
Lachua Dalmar	0	106	12.2	2.5	Λ

RECEIVING	NO	YDS	AVG	LG	TD
Joshua Palmer	8	106	13.3	25	0
Austin Ekeler	7	24	3.4	13	1
DeAndre Carter	5	53	10.6	23	0
Gerald Everett	5	36	7.2	16	0
Michael Bandy	5	26	5.2	11	0
TOTAL	30	245	8.2	25	1
•					

TOP DEFENSE	TOT	SOLO	AST	SCK	YDS	INT
Drue Tranquill	10	8	2	1.0	7.0	0
Derwin James Jr.	9	4	5	1.0	8.0	0
Michael Davis	7	4	3	0.0	0.0	0

FIELD GOALS	FGM/FGA	PERCENT	RESULTS
Cameron Dicker	2-2	100.0	31G, 37G
TOTAL	2-2	100.0	

PASSING	ATT	CP	YDS	SK/YD	TD	LG	INT	RTG
Marcus Mariota	23	12	129	2/15	0	24	0	68.9
TOTAL	23	12	129	2/15	0	24	0	68.9
RUSHING	Α	i i	ΥI	DS A	١VG		LG	TD
Tyler Allgeier		10	-	99	9.9		44	0
Cordarrelle Patterson		13		44	3.4		7	2
Caleb Huntley		7		34	4.9		9	0
Marcus Mariota		5		24	4.8		6	0
TOTAL		35	2	01	5.7		44	2

Atlanta Falcons

RECEIVING	NO	YDS	AVG	LG	TD
Drake London	3	23	7.7	12	0
Kyle Pitts	2	27	13.5	18	0
Olamide Zaccheaus	2	19	9.5	15	0
Tyler Allgeier	1	24	24.0	24	0
KhaDarel Hodge	1	19	19.0	19	0
Cordarrelle Patterson	1	9	9.0	9	0
MyCole Pruitt	1	6	6.0	6	0
Avery Williams	1	2	2.0	2	0
TOTAL	12	129	10.8	24	0

TOP DEFENSE	TOT	SOLO	AST	SCK	YDS	INT
Rashaan Evans	12	6	6	0.0	0.0	0
Richie Grant	11	5	6	0.0	0.0	1
Cornell Armstrong	9	5	4	0.0	0.0	0

FIELD GOALS	FGM/FGA	PERCENT	RESULTS
Younghoe Koo	1-2	50.0	29G, 50WR
TOTAL	1-2	50.0	

Team Statistics Chargers Falcons

First Downs	19	19
3rd-Down Eff. (Made/Att/Pct)	8/16/50%	5/11/45%
4th-Down Eff. (Made/Att/Pct)	1/1/100%	0/0/0%
Total Net Yards	336	315
Total Plays	67	60
Yards Per Play	5.0	5.3
Rushes/Net Yards	24/91	35/201
Net Passing	245	114
Pass Attempts/Completions	43/30	23/12
Had Intercepted	1	0
Sacked/Yards Lost	0/0	2/15
Punts/Average	4/42.0	4/51.0
Penalties/Yards	5/45	2/15
Fumbles/Lost	1/1	2/2
Possession Time	28:11	31:49



WEEK 10

Atlanta Falcons 15, Carolina Panthers 25 72,029 * Bank of America Stadium * Nov 10, 2022



YDS INT

Atlanta Falcons	0	3	6	6 —	15
Carolina Panthers	3	10	6	6 —	25

	Scoring Drives					
TEAM	QTR	TIME	SCORING PLAY	ATL	CAR	
Panthers	1	06:59	E.Pineiro 46 yd. Field Goal (10-41, 4:22)	0	3	
Panthers	2	04:34		0	10	
Panthers	2	01:47	E.Pineiro 49 yd. Field Goal (7-14, 2:24)	0	13	
Falcons	2	00:00	Y.Koo 33 yd. Field Goal (8-60, 1:47)	3	13	
Falcons	3	06:15	D.London 7 yd. pass from M.Mariota (kick failed, wr) (6-42, 2:46)	9	13	
Panthers	3	01:51	D.Foreman 12 yd. run (kick failed, wr) (7-84, 4:24)	9	19	
Panthers	4	09:22	E.Pineiro 40 yd. Field Goal (11-54, 5:25)	9	22	
Falcons	4	02:56	K.Hodge 25 yd. pass from M.Mariota (kick blocked) (8-97, 2:22)	15	22	
Panthers	4	00:10	E.Pineiro 37 yd. Field Goal (4-0, 1:40)	15	25	

			-		
Atla	anta	Falc	ons	5	
PASSING	ATT CP	YDS SK	/YD T	D LG II	NT RTG
Marcus Mariota	30 19		5/33	2 28	1 89.0
TOTAL	30 19	186	5/33	2 28	1 89.0
RUSHING	ATT	YDS	ΑV	G LO	G TD
Marcus Mariota	3	43	14	.3 2	6 0
Caleb Huntley	5	32	6	.4 1	5 0
Avery Williams	4	25	6	.3 1:	2 0
Tyler Allgeier	8	20	2	.5	6 0
Cordarrelle Patterson	5	18	3		9 0
TOTAL	25	138	5	.5 2	6 0
RECEIVING	NO	YDS	AV	3 L(3 TD
Drake London	5	38	7.		
Damiere Byrd	3	58	19.	3 2	1 0
Tyler Allgeier	3	-17	-5.		
KhaDarel Hodge	2	37	18.	5 25	t 1
Olamide Zaccheaus	2	34	17.		
Kyle Pitts	2	28	14.		8 0
MyCole Pruitt	1	6	6.		6 0
Cordarrelle Patterson	1	2	2.		2 0
TOTAL	19	186	9.	8 28	8 2
TOP DEFENSE	TOT S	SOLO A			DS INT
Rashaan Evans	10	6			0.0
Mykal Walker	8	5			0.0
Richie Grant	8	3	5	0.0	0.0

PASSING PJ Walker	16 10	YDS SK 108	/YD TD 1/7 0	LG INT 43 0	8
TOTAL	16 10	108	1/7 0	43 0	8
RUSHING	ATT	YDS	AVG	LG	
D'Onta Foreman	31	130	4.2	23	
Laviska Shenault Jr.	2	42	21.0	41t	
Raheem Blackshear	6	32	5.3	12	
Chuba Hubbard	5	14	2.8	5	
PJ Walker	3	14	4.7	8	
TOTAL	47	232	4.9	41T	
RECEIVING	NO	YDS	AVG	LG	
DJ Moore	4	29	7.3	20	
Laviska Shenault Jr.	3	17	5.7	8	
Terrace Marshall Jr.	1	43	43.0	43	
Shi Smith	1	17	17.0	17	
Giovanni Ricci	1	2	2.0	2	
TOTAL	10	108	10.8	43	

Richie Grant	8	3	5	0.0	0.0	0
FIELD GOALS	FGM/F	GA	PERC	ENT	RESU	LTS
Younghoe Koo		1-1	1	0.00		33G
TOTAL		1-1	1	0.00		

Frankie Luvu 12 8 4 2.0 11.0 0 Xavier Woods 8 6 2 0.0 0.0 0 Shaq Thompson 8 5 3 0.0 0.0 0 FIELD GOALS FGM/FGA PERCENT RESULT Eddy Piñeiro 4-4 100.0 46G, 49G, 40G, 37C TOTAL 4-4 100.0	TOP DEFENSE	101	JOLO	A31	JUN	1100	
Figure 1 Figure 2 Figure 3 Figure 3	Frankie Luvu	12	8	4	2.0	11.0	0
FIELD GOALS FGM/FGA PERCENT RESULT: Eddy Piñeiro 4-4 100.0 46G, 49G, 40G, 370	Xavier Woods	8	6	2	0.0	0.0	0
Eddy Piñeiro 4-4 100.0 46G, 49G, 40G, 370	Shaq Thompson	8	5	3	0.0	0.0	0
Eddy Piñeiro 4-4 100.0 46G, 49G, 40G, 370							
	FIELD GOALS	FGM/F	GA PERC	ENT		RES	ULTS
TOTAL 4-4 100.0	Eddy Piñeiro		1-4 1	00.0 4	6G, 49	G, 40G	, 37G
	TOTAL	4	1-4 1	0.00			

TOT SOLO AST SCK

Team Statistics	Falcons	Panthers
First Downs	20	18
3rd-Down Eff. (Made/Att/Pct)	3/11/27%	6/15/40%
4th-Down Eff. (Made/Att/Pct)	0/2/0%	0/0/0%
Total Net Yards	291	333
Total Plays	60	64
Yards Per Play	4.9	5.2
Rushes/Net Yards	25/138	47/232
Net Passing	153	101
Pass Attempts/Completions	30/19	16/10
Had Intercepted	1	0
Sacked/Yards Lost	5/33	1/7
Punts/Average	5/34.8	5/43.2
Penalties/Yards	4/37	10/89
Fumbles/Lost	0/0	0/0
Possession Time	25:48	34:12

TOP DEFENSE



WEEK 11

Chicago Bears 24, Atlanta Falcons 27 69,757 🎓 Mercedes-Benz Stadium 🎓 Nov 20, 2022



Chicago Bears	7	10	0	7 —	24
Atlanta Falcons	7	10	7	3 —	27

			Scoring Drives		
TEAM	QTR	TIME	SCORING PLAY	CHI	ATL
Falcons	1	09:37	D.London 2 yd. pass from M.Mariota (Y.Koo kick) (10-75, 5:23)	0	7
Bears	1	06:02	D.Mooney 16 yd. pass from J.Fields (C.Santos kick) (7-44, 3:35)	7	7
Bears	2	07:42	C.Santos 41 vd. Field Goal (7-47, 3:55)	10	7
Bears	2	04:31	J.Fields 4 yd. run (C.Santos kick) (7-29, 2:53)	17	7
Falcons	2	04:18	C.Patterson 103 yd. kickoff return (Y.Koo kick) (0-0, 0:13)	17	14
Falcons	2	00:00	Y.Koo 40 yd. Field Goal (7-32, 1:10)	17	17
Falcons	3	01:48	M.Mariota 10 yd. run (Y.Koo kick) (6-61, 3:27)	17	24
Bears	4	08:16	D.Montgomery 2 yd. run (C.Santos kick) (13-75, 8:32)	24	24
Falcons	4	01:47	Y.Koo 53 yd. Field Goal (12-40, 6:29)	24	27

	Chica	g	o B	ear	5			
PASSING	ATT	CP	YDS	SK/YD	TD	LG	INT	RTG
Justin Fields	21	14	153	4/25	1	32	1	84.0
TOTAL	21	14	153	4/25	1	32	1	84.0
·								

RUSHING	ATT	YDS	AVG	LG	TD
Justin Fields	18	85	4.7	17	1
David Montgomery	17	67	3.9	15	1
Trestan Ebner	6	8	1.3	6	0
TOTAL	41	160	3.9	17	2

RECEIVING	NO	YDS	AVG	LG	TD
Darnell Mooney	4	29	7.3	16t	1
David Montgomery	3	54	18.0	32	0
Cole Kmet	3	35	11.7	24	0
Equanimeous St. Brown	2	24	12.0	14	0
Chase Claypool	2	11	5.5	6	0
TOTAL	14	153	10.9	32	1

TOP DEFENSE	TOT	SOLO	AST	SCK	YDS	INT
Jaquan Brisker	11	7	4	0.0	0.0	0
Jack Sanborn	9	8	1	0.0	0.0	0
Eddie Jackson	7	6	1	0.0	0.0	0

FIELD GOALS	FGM/FGA	PERCENT	RESULTS
Cairo Santos	1-2	50.0	41G, 56CR
TOTAL	1-2	50.0	

Atla	anta	Falc	ons		
PASSING	ATT CP	YDS SK	/YD TD	LG INT	RTG
Marcus Mariota	20 13	131	0/0 1	19 0	100.2
TOTAL	20 13	131	0/0 1	19 0	100.2
RUSHING	ATT	YDS	AVG	LG	TD
Tyler Allgeier	8	55	6.9	26	0
Cordarrelle Patterson	10	52	5.2	17	0
Marcus Mariota	13	25	1.9	10t	1
Olamide Zaccheaus	1	13	13.0	13	0
Caleb Huntley	1	4	4.0	4	0
TOTAL	33	149	4.5	26	1
RECEIVING	NO	YDS	AVG	LG	TD
Cyle Pitts	3	43	14.3	18	0
Damiere Byrd	2	29	14.5	19	0
Cordarrelle Patterson	2	7	3.5	9	0
MyCole Pruitt	1	17	17.0	17	0
KhaDarel Hodge	1	13	13.0	13	0
Tyler Allgeier	1	9	9.0	9	0
Olamide Zaccheaus	1	9	9.0	9	0
Caleb Huntley	1	2	2.0	2	0
Orake London	1	2	2.0	2t	1

TOP DEFENSE	TOT	SOLO	AST	SCK	YDS	INT
Rashaan Evans	11	8	3	0.0	0.0	0
Mykal Walker	8	3	5	0.0	0.0	0
Darren Hall	7	7	0	0.0	0.0	0

FIELD GOALS	FGM/FGA	PERCENT	RESULTS
Younghoe Koo	2-2	100.0	40G, 53G
TOTAL	2-2	100.0	

Team Statistics	Bears	Falcons
First Downs	20	18
3rd-Down Eff. (Made/Att/Pct)	9/16/56%	2/9/22%
4th-Down Eff. (Made/Att/Pct)	0/0/0%	1/1/100%
Total Net Yards	288	280
Total Plays	66	53
Yards Per Play	4.4	5.3
Rushes/Net Yards	41/160	33/149
Net Passing	128	131
Pass Attempts/Completions	21/14	20/13
Had Intercepted	1	0
Sacked/Yards Lost	4/25	0/0
Punts/Average	4/40.0	3/46.3
Penalties/Yards	7/56	2/13
Fumbles/Lost	2/0	2/2
Possession Time	35:10	24:50

TOTAL



WEEK 12

Atlanta Falcons 13, Washington Commanders 19 53,864 F FedExField Nov 27, 2022



Atlanta Falcons	3	7	3	0 -	- 13
Washington Commanders	7	3	6	3 -	- 19

			Scoring Drives		
TEAM	QTR	TIME	SCORING PLAY	ATL	WAS
Falcons	1	08:07	Y.Koo 47 yd. Field Goal (11-46, 6:53)	3	0
Commanders	1	03:46	B.Robinson 14 yd. pass from T.Heinicke (J.Slye kick) (7-74, 4:21)	3	7
Falcons	2	08:26	M.Pruitt 4 yd. pass from M.Mariota (Y.Koo kick) (11-77, 6:28)	10	7
Commanders	2	01:50	J.Slye 30 yd. Field Goal (14-59, 6:36)	10	10
Commanders	3	04:03	J.Bates 16 yd. pass from T.Heinicke (kick failed, wr) (11-60, 6:13)	10	16
Falcons	3	01:17	Y.Koo 48 vd. Field Goal (8-45, 2:46)	13	16
Commanders	4	09:05	J.Slye 45 yd. Field Goal (11-48, 7:12)	13	19

PASSING	ATT CP	YDS	SK/YD	TD	LG II	VΤ	RTG
Marcus Mariota	25 15	174	1/9	1	45	1	77.8
TOTAL	25 15	174	1/9	1	45	1	77.8
RUSHING	ATT	YD	S A	VG	LG		TD
Tyler Allgeier	11	5	4	4.9	15	5	0
Cordarrelle Patterson	11	5	2	4.7	2	1	0
Marcus Mariota	6	4	.9	8.2	14	1	0
Caleb Huntley	1	1	12 1	2.0	12	2	0
TOTAL	29	16	7	5.8	2	1	0

Atlanta Falcons

RECEIVING	NO	YDS	AVG	LG	TD
Olamide Zaccheaus	5	91	18.2	45	0
Cordarrelle Patterson	3	19	6.3	15	0
Drake London	2	29	14.5	22	0
MyCole Pruitt	2	9	4.5	5	1
Anthony Firkser	1	16	16.0	16	0
Parker Hesse	1	9	9.0	9	0
Caleb Huntley	1	1	1.0	1	0
TOTAL	15	174	11.6	45	1

TOP DEFENSE	TOT	SOLO	AST	SCK	YDS	INT
Rashaan Evans	13	8	5	0.0	0.0	0
Mykal Walker	9	1	8	0.0	0.0	1
Darren Hall	7	2	5	0.0	0.0	0

FIELD GOALS	FGM/FGA PE	RCENT	RESULTS
Younghoe Koo	2-3	66.7	47G, 58SH, 48G
TOTAL	2-3	66.0	

Washin	gto	n (Coi	mma	an	d	ers	5
PASSING	ATT	CP	YDS	SK/YD	TD	LG	INT	R
Taylor Heinicke	23	14	138	0/0	2	26	1	8
TOTAL	23	14	138	0/0	2	26	1	8

RUSHING	ATT	YDS	AVG	LG	TD
Brian Robinson Jr.	18	105	5.8	21	0
Antonio Gibson	9	32	3.6	10	0
Jonathan Williams	4	22	5.5	9	0
Curtis Samuel	4	13	3.3	5	0
Terry McLaurin	1	5	5.0	5	0
Taylor Heinicke	1	-1	-1.0	-1	0
TOTAL	37	176	4.8	21	0

RECEIVING	NO	YDS	AVG	LG	TD
Terry McLaurin	4	48	12.0	26	0
John Bates	3	24	8.0	16t	1
Antonio Gibson	3	22	7.3	14	0
Brian Robinson Jr.	2	20	10.0	14t	1
Dyami Brown	1	17	17.0	17	0
Logan Thomas	1	7	7.0	7	0
TOTAL	14	138	9.9	26	2

TOP DEFENSE	TOT	SOLO	AST	SCK	YDS	INT
Darrick Forrest	11	8	3	0.0	0.0	0
Jamin Davis	10	6	4	0.0	0.0	0
Kamren Curl	8	6	2	0.0	0.0	0

FIELD GOALS	FGM/FGA	PERCENT	RESULTS
Joey Slye	2-2	100.0	30G, 45G
TOTAL	2-2	100.0	

Team Statistics	Falcons	Commanders
First Downs	18	20
3rd-Down Eff. (Made/Att/Pct)	4/10/40%	5/12/42%
4th-Down Eff. (Made/Att/Pct)	0/1/0%	1/1/100%
Total Net Yards	332	314
Total Plays	55	60
Yards Per Play	6.0	5.2
Rushes/Net Yards	29/167	37/176
Net Passing	165	138
Pass Attempts/Completions	25/15	23/14
Had Intercepted	1	1
Sacked/Yards Lost	1/9	0/0
Punts/Average	3/40.7	3/42.3
Penalties/Yards	2/20	4/28
Fumbles/Lost	0/0	0/0
Possession Time	26:51	33:09



WEEK 13

Pittsburgh Steelers 19, Atlanta Falcons 16 70,325 F Mercedes-Benz Stadium F Dec 4, 2022



Pittsburgh Steelers 3 13 7 3 Atlanta Falcons 0 6 16

			Scoring Drives		
TEAM	QTR	TIME	SCORING PLAY	PIT	ATL
Steelers	1	07:33	M.Wright 46 yd. Field Goal (16-47, 7:27)	3	0
Steelers	2	13:34	M.Wright 46 yd. Field Goal (12-58, 5:23)	6	0
Falcons	2	09:15	Y.Koo 50 yd. Field Goal (8-42, 4:19)	6	3
Steelers	2	07:06	Co.Heyward 17 yd. pass from K.Pickett (M.Wright kick) (4-75, 2:09)	13	3
Falcons	2	05:05	Y.Koo 51 yd. Field Goal (5-42, 2:01)	13	6
Steelers	2	01:29	M.Wright 48 yd. Field Goal (9-45, 3:36)	16	6
Steelers	3	04:46	M.Wright 33 yd. Field Goal (14-75, 7:36)	19	6
Falcons	3	00:43	M.Pruitt 7 yd. pass from M.Mariota (Y.Koo kick) (8-75, 4:03)	19	13
Falcons	4	05:27	Y.Koo 28 yd. Field Goal (16-64, 9:21)	19	16

Kenny Pickett 28 16 197 0/0 1 57 0 90	Pitts	burgh	Ste	elers	5	
RUSHING						RTG
RUSHING	Kenny Pickett					90.9
Najee Harris 17 86 5.1 14 Benny Snell Jr. 6 24 4.0 6 Steven Sims 3 19 6.3 10 Kenny Pickett 7 14 2.0 9 Jaylen Warren 1 5 5.0 5 Derek Watt 1 4 4.0 4 Gunner Olszewski 2 2 1.0 2 TOTAL 37 154 4.2 14 RECEIVING NO YDS AVG LG T Diontae Johnson 5 60 12.0 20 Pat Freiermuth 3 76 25.3 57 Jaylen Warren 2 14 7.0 7 Connor Heyward 1 17 17.0 17t Benny Snell Jr. 1 11 11.0 11 Sach Gentry 1 8 8.0 8 Najee Harris 1 6	TOTAL	28 16	197 C	0/0 15	7 0	90.9
Beńny Snell Jr. 6 24 4.0 6 Steven Sims 3 19 6.3 10 Kenny Pickett 7 14 2.0 9 Jaylen Warren 1 5 5.0 5 Derek Watt 1 4 4.0 4 Gunner Olszewski 2 2 1.0 2 TOTAL 37 154 4.2 14 RECEIVING NO YDS AVG LG T Diontae Johnson 5 60 12.0 20 20 Pat Freiermuth 3 76 25.3 57 Jaylen Warren 2 14 7.0 7 7 7 7 7 7 7 7 7 17 17 17 17 17 17 11 11 11 11 11 11 11 11 11 11 11 11 11 11 11 11 11						П
Steven Sims 3 19 6.3 10						(
Kenny Pickett 7 14 2.0 9 Jaylen Warren 1 5 5.0 5 Derek Watt 1 4 4.0 4 Gunner Olszewski 2 2 1.0 2 TOTAL 37 154 4.2 14 RECEIVING NO YDS AVG LG T Diontae Johnson 5 60 12.0 20 Pat Freiermuth 3 76 25.3 57 Jaylen Warren 2 14 7.0 7 Connor Heyward 1 17 17.0 17t Benny Snell Jr. 1 11 11.0 11 Benny Snell Jr. 1 11 11.0 11 Sach Gentry 1 8 8.0 8 Najee Harris 1 6 6.0 6 Derek Watt 1 3 3.0 3 George Pickens 1 2 <t< td=""><td></td><td></td><td></td><td></td><td></td><td>(</td></t<>						(
Jaylen Warren						(
Dérek Watt 1 4 4.0 4 Gunner Olszewski 2 2 1.0 2 TOTAL 37 154 4.2 14 RECEIVING NO YDS AVG LG T Diontae Johnson 5 60 12.0 20 Pat Freiermuth 3 76 25.3 57 Jaylen Warren 2 14 7.0 7 Connor Heyward 1 17 17.0 17t Benny Snell Jr. 1 11 11.0 11 Zach Gentry 1 8 8.0 8 Najee Harris 1 6 6.0 6 Derek Watt 1 3 3.0 3 George Pickens 1 2 2.0 2 TOTAL 16 197 12.3 57 TOP DEFENSE TOT SOLO AST SCK YDS IN Minkah Fitzpatrick						(
Gunner Olszewski 2 2 1.0 2 TOTAL 37 154 4.2 14 RECEIVING NO YDS AVG LG T Diontae Johnson 5 60 12.0 20 20 20 21 22 3 57 25.3 57 25.3 57 25.3 57 25.3 57 27 20 20 22 12.0 2 17 17.0 17 17.0 17 17.0 17 17.0 17 17.0 17 18 8 0 8 1 2 2.0 2 2 2 2 2 2 2 2 2 2						(
TOTAL 37 154 4.2 14 RECEIVING NO YDS AVG LG T Diontae Johnson 5 60 12.0 20 Pat Freiermuth 3 76 25.3 57 Jaylen Warren 2 14 7.0 7 Connor Heyward 1 17 17.0 17t Benny Snell Jr. 1 11 11.0 11 12.0 11 2ach Gentry 1 8 8.0 8 8 8 8 8 8 8 8 8 8 8 8 8 3 3 3 3 3 3 3 3 3 3 3 3 3 3 3 3 3 3 3 7 1 1 1 2 2.0 2 2 1 1 2 2.0 2 2 1 1 2 2.0 2 2 1 1 3 3						(
RECEIVING						(
Diontae Johnson 5 60 12.0 20 Pat Freiermuth 3 76 25.3 57 Jaylen Warren 2 14 7.0 7 Connor Heyward 1 17 17.0 17t Benny Snell Jr. 1 11 11.0 11 Zach Gentry 1 8 8.0 8 Najee Harris 1 6 6.0 6 Derek Watt 1 3 3.0 3 George Pickens 1 2 2.0 2 TOTAL 16 197 12.3 57 TOP DEFENSE TOT SOLO AST SCK YDS IN Minkah Fitzpatrick 7 5 2 0.0 0.0 Levi Wallace 6 3 3 0.0 0.0	TOTAL	37	154	4.2	14	(
Diontae Johnson 5 60 12.0 20 Pat Freiermuth 3 76 25.3 57 Jaylen Warren 2 14 7.0 7 Connor Heyward 1 17 17.0 17t Benny Snell Jr. 1 11 11.0 11 Zach Gentry 1 8 8.0 8 Najee Harris 1 6 6.0 6 Derek Watt 1 3 3.0 3 George Pickens 1 2 2.0 2 TOTAL 16 197 12.3 57 TOP DEFENSE TOT SOLO AST SCK YDS IN Minkah Fitzpatrick 7 5 2 0.0 0.0 Levi Wallace 6 3 3 0.0 0.0	PECEIVING	NO	VDS	AVG	ıG	
Pat Freiermuth 3 76 25.3 57 Jaylen Warren 2 14 7.0 7 Connor Heyward 1 17 17.0 17 Benny Snell Jr. 1 11 11.0 11 Zach Gentry 1 8 8.0 8 Najee Harris 1 6 6.0 6 Derek Watt 1 3 3.0 3 George Pickens 1 2 2.0 2 TOTAL 16 197 12.3 57 TOP DEFENSE TOT SOLO AST SCK YDS IN Minkah Fitzpatrick 7 5 2 0.0 0.0 Levi Wallace 6 3 3 0.0 0.0						(
Jaylen Warren 2 14 7.0 7 Connor Heyward 1 17 17.0 17t Benny Snell Jr. 1 11 11.0 11 Zach Gentry 1 8 8.0 8 Najee Harris 1 6 6.0 6 Derek Watt 1 3 3.0 3 George Pickens 1 2 2.0 2 TOTAL 16 197 12.3 57 TOP DEFENSE TOT SOLO AST SCK YDS IN Minkah Fitzpatrick 7 5 2 0.0 0.0 Levi Wallace 6 3 3 0.0 0.0						(
Cónnor Heyward 1 17 17.0 17t Benny Snell Jr. 1 11 11.0 11 Zach Gentry 1 8 8.0 8 Najee Harris 1 6 6.0 6 Derek Watt 1 3 3.0 3 George Pickens 1 2 2.0 2 TOTAL 16 197 12.3 57 TOP DEFENSE TOT SOLO AST SCK YDS IN Minkah Fitzpatrick 7 5 2 0.0 0.0 Levi Wallace 6 3 3 0.0 0.0						Ò
Benny Snell Jr. 1 11 11.0 11 Zach Gentry 1 8 8.0 8 Najee Harris 1 6 6.0 6 Derek Watt 1 3 3.0 3 George Pickens 1 2 2.0 2 TOTAL 16 197 12.3 57 TOP DEFENSE TOT SOLO AST SCK YDS IN William Fitzpatrick 7 5 2 0.0 0.0 Levi Wallace 6 3 3 0.0 0.0						
Zach Gentry 1 8 8.0 8 Najee Harris 1 6 6.0 6 Derek Watt 1 3 3.0 3 George Pickens 1 2 2.0 2 TOTAL 16 197 12.3 57 TOP PEFENSE TOT SOLO AST SCK YDS IN Minkah Fitzpatrick 7 5 2 0.0 0.0 Levi Wallace 6 3 3 0.0 0.0		i				(
Najee Harris 1 6 6.0 6 Derek Watt 1 3 3.0 3 George Pickens 1 2 2.0 2 TOTAL 16 197 12.3 57 TOP DEFENSE TOT SOLO AST SCK YDS IN Minkah Fitzpatrick 7 5 2 0.0 0.0 Levi Wallace 6 3 3 0.0 0.0		i				(
Derek Watt 1 3 3.0 3 George Pickens 1 2 2.0 2 TOTAL 16 197 12.3 57 TOP DEFENSE TOT SOLO AST SCK YDS IN Minkah Fitzpatrick 7 5 2 0.0 0.0 0.0 Levi Wallace 6 3 3 0.0 0.0		1				(
George Pickens 1 2 2.0 2 TOTAL 16 197 12.3 57 TOP DEFENSE TOT SOLO AST SCK YDS IN Minkah Fitzpatrick 7 5 2 0.0 0.0 Levi Wallace 6 3 3 0.0 0.0		1	3	3.0	3	(
TOTAL 16 197 12.3 57 TOP DEFENSE TOT SOLO AST SCK YDS IN Minkah Fitzpatrick 7 5 2 0.0 0.0 Levi Wallace 6 3 3 0.0 0.0		i				(
Minkah Fitzpatrick 7 5 2 0.0 0.0 Levi Wallace 6 3 3 0.0 0.0		16	197		57	
Minkah Fitzpatrick 7 5 2 0.0 0.0 Levi Wallace 6 3 3 0.0 0.0						
Levi Wallace 6 3 3 0.0 0.0						IN.
						(
Mulas lask E 2 2 00 00	Myles Jack	5	2	3 0.0	0.0	(

Derek Watt	1	4	4.0	4	Ö
Gunner Olszewski	2	2	1.0	2	Ö
TOTAL	37	154	4.2	14	ŏ
RECEIVING	NO	YDS	AVG	LG	TD
Diontae Johnson	5	60	12.0	20	0
Pat Freiermuth	3	76	25.3	57	0
Jaylen Warren	2	14	7.0	7	0
Connor Heyward	1	17	17.0	17t	1
Benny Snell Jr.	1	11	11.0	11	0
Zach Gentry	1	8	8.0	8	0
Najee Harris	1	6	6.0	6	0
Derek Watt	1	3	3.0	3	0
George Pickens	1	2	2.0	2	0
TOTAL	16	197	12.3	57	1
TOP DEFENSE	TOT S	OLO A	ST SCK	YDS	INT
Minkah Fitzpatrick	7	5	2 0.0	0.0	1
Levi Wallace	6	3	3 0.0	0.0	0
Myles Jack	5	2	3 0.0	0.0	0
FIELD GOALS	FGM/FGA	PERCEN	Т	RES	ULTS
Matthew Wright	1-1	100	0 46G 46	G 18G	33G

TOTAL

				17	10
Δtl	anta	Falc	one		
PASSING			/YD TD		RTG
Marcus Mariota	24 13	167	1/7 1	37	1 72.7
TOTAL	24 13	167	1/7 1	37	1 72.7
RUSHING	ATT	YDS	AVG	LG	TD
Cordarrelle Patterson	11	60	5.5	22	0
Tyler Allgeier	10	52	5.2	20	0
Caleb Huntley	4	17	4.3	6	0
Marcus Mariota	3	17	5.7	9	0
TOTAL	28	146	5.2	22	0
RECEIVING	NO	YDS	AVG	LG	TD
Drake London	6	95	15.8	37	0
Anthony Firkser	2	24	12.0	15	0
	_				

RECEIVING	NO	103	AVG	LG	110
Drake London	6	95	15.8	37	0
Anthony Firkser	2	24	12.0	15	0
Olamide Zaccheaus	2	13	6.5	10	0
Parker Hesse	1	16	16.0	16	0
Damiere Byrd	1	12	12.0	12	0
MyCole Pruitt	1	7	7.0	7t	1
TOTAL	13	167	12.8	37	1

TOP DEFENSE	101	SOLO	ASI	SCK	נעז	
Rashaan Evans	15	5	10	0.0	0.0	0
Richie Grant	9	4	5	0.0	0.0	0
Mykal Walker	8	2	6	0.0	0.0	0

FIELD GOALS	FGM/FGA P	ERCENT	RESULTS
Younghoe Koo	3-3	100.0	50G, 51G, 28G
TOTAL	3-3	100.0	

Team Statistics	Steelers	Falcons
First Downs	22	18
3rd-Down Eff. (Made/Att/Pct)	6/12/50%	3/10/30%
4th-Down Eff. (Made/Att/Pct)	0/0/0%	1/1/100%
Total Net Yards	351	306
Total Plays	65	53
Yards Per Play	5.4	5.8
Rushes/Net Yards	37/154	28/146
Net Passing	197	160
Pass Attempts/Completions	28/16	24/13
Had Intercepted	0	1
Sacked/Yards Lost	0/0	1/7
Punts/Average	2/42.5	3/45.7
Penalties/Yards	7/30	6/48
Fumbles/Lost	1/0	0/0
Possession Time	32:55	27:05

	THE LAST TIME	
BY FALCONS		BY OPPONENT
	PASSING	
503 yards, Matt Ryan vs. Carolina, 10/02/16	500 YARDS PASSING	* Never Has Happened *
41 att., Matt Ryan vs. Tampa Bay, 12/05/21	40+ PASS ATTEMPTS	43 att., Justin Herbert vs. L.A. Chargers, 11/06/22
54 att., Matt Ryan vs. Seattle, 09/13/20	50+ PASS ATTEMPTS	52 att., Tom Brady @ Tampa Bay, 10/09/22
450 yards, Matt Ryan vs. Seattle, 09/13/20	400 YARDS PASSING	481 yards, Joe Burrow @ Cincinnati, 10/23/22
343 yards, Matt Ryan @ New Orleans, 11/07/21	300 YARDS PASSING	317 yards, PJ Walker vs. Carolina, 10/30/22
5 tds, Matt Ryan vs. New Orleans, 09/23/18	FIVE+ TOUCHDOWN PASSES	5 tds, Tom Brady @ Tampa Bay, 09/19/21
5 tds, Matt Ryan: (18, 75, 9, 5, 5) vs. New Orleans, 09/23/18	FIVE TOUCHDOWN PASSES	5 tds, Tom Brady: (20, 1, 3, 1, 12) @ Tampa Bay, 09/19/21
4 tds, Matt Ryan: (42, 12, 14, 7) vs. Washington, 10/03/21	FOUR TOUCHDOWN PASSES	4 tds, Tom Brady: (3, 3, 27, 11) vs. Tampa Bay, 12/05/21
3 tds, Marcus Mariota: (2, 25, 47) vs. Carolina, 10/30/22	THREE TOUCHDOWN PASSES	3 tds, Joe Burrow: (60, 32, 41) @ Cincinnati, 10/23/22
2 ints, Damontae Kazee vs. Carolina, 12/08/19	TWO INTERCEPTION GAME	2 ints, Mike Edwards @ Tampa Bay, 09/19/21
5 ints, Matt Ryan vs. Arizona, 11/18/12	FIVE INTERCEPTIONS THROWN	5 ints, Drew Brees vs. New Orleans, 11/29/12
4 ints, Matt Ryan @ Arizona, 10/27/13	FOUR INTERCEPTIONS THROWN	4 ints, Kyle Allen @ Carolina, 11/17/19
3 ints, Matt Ryan @ Tampa Bay, 09/19/21	THREE INTERCEPTIONS THROWN	3 ints, Josh Allen @ Buffalo, 01/02/22
2 ints, Marcus Mariota vs. Carolina, 10/30/22	TWO INTERCEPTIONS THROWN	2 ints, Jimmy Garoppolo vs. San Francisco, 10/16/22
	DUGUING	
	RUSHING	
208 yards, Michael Turner vs. St. Louis, 12/28/08	RUSHING 200+ YARDS RUSHING	208 yards, Marshall Faulk @ St. Louis, 10/15/00
12/28/08 208 yards, Michael Turner vs. St. Louis,	200+ YARDS RUSHING	10/15/00 208 yards, Marshall Faulk @ St. Louis,
12/28/08 208 yards, Michael Turner vs. St. Louis, 12/28/08 152 yards, Devonta Freeman @ New Orleans,	200+ YARDS RUSHING 200 YARDS RUSHING	10/15/00 208 yards, Marshall Faulk @ St. Louis, 10/15/00
12/28/08 208 yards, Michael Turner vs. St. Louis, 12/28/08 152 yards, Devonta Freeman @ New Orleans, 09/26/16 141 yards, Cordarrelle Patterson @ Seattle,	200+ YARDS RUSHING 200 YARDS RUSHING 150-199 YARDS RUSHING	10/15/00 208 yards, Marshall Faulk @ St. Louis, 10/15/00 176 yards, Nick Chubb @ Cleveland, 11/11/18 105 yards, Brian Robinson Jr. @ Washington,
12/28/08 208 yards, Michael Turner vs. St. Louis, 12/28/08 152 yards, Devonta Freeman @ New Orleans, 09/26/16 141 yards, Cordarrelle Patterson @ Seattle, 09/25/22 141 yards, Cordarrelle Patterson @ Seattle,	200+ YARDS RUSHING 200 YARDS RUSHING 150-199 YARDS RUSHING 100 YARDS RUSHING	10/15/00 208 yards, Marshall Faulk @ St. Louis, 10/15/00 176 yards, Nick Chubb @ Cleveland, 11/11/18 105 yards, Brian Robinson Jr. @ Washington, 11/27/22 105 yards, Brian Robinson Jr. @ Washington,
12/28/08 208 yards, Michael Turner vs. St. Louis, 12/28/08 152 yards, Devonta Freeman @ New Orleans, 09/26/16 141 yards, Cordarrelle Patterson @ Seattle, 09/25/22 141 yards, Cordarrelle Patterson @ Seattle, 09/25/22 106 yards/101 yards, Jerious	200 + YARDS RUSHING 200 YARDS RUSHING 150-199 YARDS RUSHING 100 YARDS RUSHING 100-149 YARDS RUSHING	10/15/00 208 yards, Marshall Faulk @ St. Louis, 10/15/00 176 yards, Nick Chubb @ Cleveland, 11/11/18 105 yards, Brian Robinson Jr. @ Washington, 11/27/22 105 yards, Brian Robinson Jr. @ Washington, 11/27/22
12/28/08 208 yards, Michael Turner vs. St. Louis, 12/28/08 152 yards, Devonta Freeman @ New Orleans, 09/26/16 141 yards, Cordarrelle Patterson @ Seattle, 09/25/22 141 yards, Cordarrelle Patterson @ Seattle, 09/25/22 106 yards/101 yards, Jerious Norwood/Michael Vick vs. Arizona, 10/01/06 4 tds, Michael Turner: (1,4,1,16) vs. Carolina,	200+ YARDS RUSHING 200 YARDS RUSHING 150-199 YARDS RUSHING 100 YARDS RUSHING 100-149 YARDS RUSHING TWO 100-YARD RUSHERS	10/15/00 208 yards, Marshall Faulk @ St. Louis, 10/15/00 176 yards, Nick Chubb @ Cleveland, 11/11/18 105 yards, Brian Robinson Jr. @ Washington, 11/27/22 105 yards, Brian Robinson Jr. @ Washington, 11/27/22 * Never Has Happened *
12/28/08 208 yards, Michael Turner vs. St. Louis, 12/28/08 152 yards, Devonta Freeman @ New Orleans, 09/26/16 141 yards, Cordarrelle Patterson @ Seattle, 09/25/22 141 yards, Cordarrelle Patterson @ Seattle, 09/25/22 106 yards/101 yards, Jerious Norwood/Michael Vick vs. Arizona, 10/01/06 4 tds, Michael Turner: (1,4,1,16) vs. Carolina, 11/23/08 3 tds, Devonta Freeman: (5,9,34) vs. San	200 + YARDS RUSHING 200 YARDS RUSHING 150-199 YARDS RUSHING 100 YARDS RUSHING 100-149 YARDS RUSHING TWO 100-YARD RUSHERS FOUR TOUCHDOWNS RUSHING	10/15/00 208 yards, Marshall Faulk @ St. Louis, 10/15/00 176 yards, Nick Chubb @ Cleveland, 11/11/18 105 yards, Brian Robinson Jr. @ Washington, 11/27/22 105 yards, Brian Robinson Jr. @ Washington, 11/27/22 * Never Has Happened * 4 tds/4 tds, Derrick Blaylock: (7.1.3.2)/Priest Holmes: (15, 2.2.1) @ Kansas City, 10/24/04 3 tds, D'Onta Foreman: (2,1,12) vs. Carolina,
12/28/08 208 yards, Michael Turner vs. St. Louis, 12/28/08 152 yards, Devonta Freeman @ New Orleans, 09/26/16 141 yards, Cordarrelle Patterson @ Seattle, 09/25/22 141 yards, Cordarrelle Patterson @ Seattle, 09/25/22 106 yards/101 yards, Jerious Norwood/Michael Vick vs. Arizona, 10/01/06 4 tds, Michael Turner: (1,4,1,16) vs. Carolina, 11/23/08 3 tds, Devonta Freeman: (5,9,34) vs. San Francisco, 12/18/16 2 tds, Cordarrelle Patterson: (1,3) vs. L.A.	200 + YARDS RUSHING 200 YARDS RUSHING 150-199 YARDS RUSHING 100 YARDS RUSHING 100-149 YARDS RUSHING TWO 100-YARD RUSHERS FOUR TOUCHDOWNS RUSHING THREE TOUCHDOWNS RUSHING	10/15/00 208 yards, Marshall Faulk @ St. Louis, 10/15/00 176 yards, Nick Chubb @ Cleveland, 11/11/18 105 yards, Brian Robinson Jr. @ Washington, 11/27/22 105 yards, Brian Robinson Jr. @ Washington, 11/27/22 * Never Has Happened * 4 tds/4 tds, Derrick Blaylock: (7.1.3.2)/Priest Holmes: (15, 2.2.1) @ Kansas City, 10/24/04 3 tds, D'Onta Foreman: (2,1,12) vs. Carolina, 10/30/22 2 tds/2 tds, Devin Singletary: (6,4)/Josh Allen:
12/28/08 208 yards, Michael Turner vs. St. Louis, 12/28/08 152 yards, Devonta Freeman @ New Orleans, 09/26/16 141 yards, Cordarrelle Patterson @ Seattle, 09/25/22 141 yards, Cordarrelle Patterson @ Seattle, 09/25/22 106 yards/101 yards, Jerious Norwood/Michael Vick vs. Arizona, 10/01/06 4 tds, Michael Turner: (1,4,1,16) vs. Carolina, 11/23/08 3 tds, Devonta Freeman: (5,9,34) vs. San Francisco, 12/18/16 2 tds, Cordarrelle Patterson: (1,3) vs. L.A. Chargers, 11/06/22	200 + YARDS RUSHING 200 YARDS RUSHING 150-199 YARDS RUSHING 100 YARDS RUSHING 100-149 YARDS RUSHING TWO 100-YARD RUSHERS FOUR TOUCHDOWNS RUSHING THREE TOUCHDOWNS RUSHING TWO TOUCHDOWNS RUSHING	10/15/00 208 yards, Marshall Faulk @ St. Louis, 10/15/00 176 yards, Nick Chubb @ Cleveland, 11/11/18 105 yards, Brian Robinson Jr. @ Washington, 11/27/22 105 yards, Brian Robinson Jr. @ Washington, 11/27/22 * Never Has Happened * 4 tds/4 tds, Derrick Blaylock: (7,1,3,2)/Priest Holmes: (15, 2, 2, 1) @ Kansas City, 10/24/04 3 tds, D'Onta Foreman: (2,1,12) vs. Carolina, 10/30/22 2 tds/2 tds, Devin Singletary: (6, 4)/Josh Allen: (1,4) @ Buffalo, 01/02/22 Devin Singletary: (6,4)/Josh Allen: (1,4) @
12/28/08 208 yards, Michael Turner vs. St. Louis, 12/28/08 152 yards, Devonta Freeman @ New Orleans, 09/26/16 141 yards, Cordarrelle Patterson @ Seattle, 09/25/22 141 yards, Cordarrelle Patterson @ Seattle, 09/25/22 106 yards/101 yards, Jerious Norwood/Michael Vick vs. Arizona, 10/01/06 4 tds, Michael Turner: (1,4,1,16) vs. Carolina, 11/23/08 3 tds, Devonta Freeman: (5,9,34) vs. San Francisco, 12/18/16 2 tds, Cordarrelle Patterson: (1,3) vs. L.A. Chargers, 11/06/22 * Never Has Happened * Devin Hester: (20)/Antone Smith: (38)/Steven	200 + YARDS RUSHING 200 YARDS RUSHING 150-199 YARDS RUSHING 100 YARDS RUSHING 100-149 YARDS RUSHING TWO 100-YARD RUSHERS FOUR TOUCHDOWNS RUSHING THREE TOUCHDOWNS RUSHING TWO TOUCHDOWNS RUSHING TWO TOUCHDOWNS RUSHING	10/15/00 208 yards, Marshall Faulk @ St. Louis, 10/15/00 176 yards, Nick Chubb @ Cleveland, 11/11/18 105 yards, Brian Robinson Jr. @ Washington, 11/27/22 105 yards, Brian Robinson Jr. @ Washington, 11/27/22 * Never Has Happened * 4 tds/4 tds, Derrick Blaylock: (7,1,3,2)/Priest Holmes: (15, 2, 2, 1) @ Kansas City, 10/24/04 3 tds, D'Onta Foreman: (2,1,12) vs. Carolina, 10/30/22 2 tds/2 tds, Devin Singletary: (6, 4)/Josh Allen: (1,4) @ Buffalo, 01/02/22 Devin Singletary: (6,4)/Josh Allen: (1,4) @ Buffalo, 01/02/22 Jeff Wilson Jr.: (5)/Deebo Samuel: (10)/Kyle

	THE LAST TIME	
60 yards/52 yards, Cordarrelle Patterson/Tyler Allgeier vs. Pittsburgh, 12/04/22	50-74 YARD RUSHING	67 yards, David Montgomery vs. Chicago, 11/20/22
99 yards, Tyler Allgeier vs. L.A. Chargers, 11/06/22	75+ YARD RUSHING	86 yards, Najee Harris vs. Pittsburgh, 12/04/22
30 att., Devonta Freeman @ Dallas, 09/27/15	30-39 RUSHING ATTEMPTS	31 att., D'Onta Foreman @ Carolina, 11/10/22
318 yards vs. Detroit, 09/07/08	300 YARDS RUSHING (TEAM)	* Never Has Happened *
201 yards vs. L.A. Chargers, 11/06/22	200 YARDS RUSHING (TEAM)	232 yards @ Carolina, 11/10/22
201 yards vs. L.A. Chargers, 11/06/22	200-299 YARDS RUSHING (TEAM)	232 yards @ Carolina, 11/10/22
201 yards vs. L.A. Chargers, 11/06/22	200+ YARDS RUSHING (TEAM)	232 yards @ Carolina, 11/10/22
318 yards vs. Detroit, 09/07/08	300+ YARDS RUSHING (TEAM)	* Never Has Happened *
	RECEIVING	
157 yards/130/114 yards, Julio Jones/Calvin Ridley/Russell Gage vs. Seattle, 09/13/20	TWO 100-YARD RECEIVERS	155 yards/130 yards, Tyler Boyd/Ja'Marr Chase @ Cincinnati, 10/23/22
253 yards, Julio Jones vs. Tampa Bay, 11/26/17	200 YARDS RECEIVING	217 yards, Will Fuller V @ Houston, 10/06/19
126 yards, Russell Gage vs. New Orleans, 01/09/22	100 YARDS RECEIVING	106 yards, Joshua Palmer vs. L.A. Chargers, 11/06/22
3 tds, Cordarrelle Patterson: (42, 12, 14) vs. Washington, 10/03/21	THREE TOUCHDOWN RECEPTIONS	3 tds, Robert Tonyan: (19, 8, 21) @ Green Bay, 10/05/20
2 tds, Olamide Zaccheaus: (3, 6) @ New Orleans, 11/07/21	TWO TOUCHDOWN RECEPTIONS	2 tds, Ja'Marr Chase: (32, 41) @ Cincinnati, 10/23/22
* Never Has Happened *	TWO PLAYERS WITH TWO TD RECEPTIONS	Rob Gronkowski: (20,1)/Mike Evans: (3,1) @ Tampa Bay, 09/19/21
163 yards, Kyle Pitts @ Miami, 10/24/21	150 YARDS RECEIVING	152 yards, DJ Moore vs. Carolina, 10/30/22
11 , Russell Gage vs. Tampa Bay, 12/05/21	10 OR MORE RECEPTIONS	10 , Leonard Fournette @ Tampa Bay, 10/09/22
126 yards, Russell Gage vs. New Orleans, 01/09/22	100-149 YARDS RECEIVING	106 yards, Joshua Palmer vs. L.A. Chargers, 11/06/22
163 yards, Kyle Pitts @ Miami, 10/24/21	150-199 YARDS RECEIVING	152 yards, DJ Moore vs. Carolina, 10/30/22
253 yards, Julio Jones vs. Tampa Bay, 11/26/17	200-299 YARDS RECEIVING	217 yards, Will Fuller V @ Houston, 10/06/19
300 yards, Julio Jones vs. Carolina, 10/02/16	300+ YARDS RECEIVING	* Never Has Happened *
75 yards, Damiere Byrd @ Cincinnati, 10/23/22	70-YARD RECEPTION	71 yards, Chris Godwin vs. Tampa Bay, 11/24/19
61 yards, Kyle Pitts @ Buffalo, 01/02/22	60-YARD RECEPTION	62 yards, DJ Moore vs. Carolina, 10/30/22
54 yards, Calvin Ridley @ Kansas City, 12/27/20	50-YARD RECEPTION	57 yards, Pat Freiermuth vs. Pittsburgh, 12/04/22
	COMBINED YARDS	
101 yards/361 yards, Steven Jackson/Matt Ryan vs. Arizona, 11/30/14	100-YARD RUSHER AND 300-YARD PASSER	118 yards/317 yards, D'Onta Foreman/PJ Walker vs. Carolina, 10/30/22
126 yards/343 yards, Cordarrelle Patterson/Matt Ryan @ New Orleans, 11/07/21	100-YARD RECEIVER AND 300-YARD PASSER	152 yards/317 yards, DJ Moore/PJ Walker vs. Carolina, 10/30/22
121 yards/136 yards, Todd Gurley II/Calvin Ridley vs. Carolina, 10/11/20	100-YARD RUSHER AND 100-YARD RECEIVER	118 yards/152 yards, D'Onta Foreman/DJ Moore vs. Carolina, 10/30/22
101 yards/361 yards/116 yards, Steven Jackson/Matt Ryan Harry Douglas vs. Arizona, 11/30/14	100-YARD RUSHER, 300-YARD PASSER, 100- YARD RECEIVER	118 yards/317 yards/152 yards, D'Onta Foreman/PJ Walker DJ Moore vs. Carolina, 10/30/22
101 yards/116/189 yards, Steven Jackson/Harry Douglas/Julio Jones vs. Arizona, 11/30/14	100-YARD RUSHER/TWO 100-YARD RECEIVERS	106 yards/107/119 yards, Corey Dillon/Deion Branch/Daniel Graham vs. New England, 10/09/05

	THE LAST TIME	
157/130 yards/450 yards, Julio Jones/Calvin Ridley/Matt Ryan vs. Seattle, 09/13/20	TWO 100-YARD RECEIVERS/300-YARD PASSER	155/130 yards/481 yards, Tyler Boyd/Ja'Marr Chase/Joe Burrow @ Cincinnati, 10/23/22
	DEFENSE	
28 yards, Lorenzo Carter vs. Carolina, 10/30/22	INTERCEPTED PASS RETURNED FOR A TOUCHDOWN	35 yards, Kyle Van Noy vs. New England, 11/18/21
0 yards, Jaylinn Hawkins vs. San Francisco, 10/16/22	FUMBLE RETURNED FOR A TOUCHDOWN	91 yards, Devin White @ Tampa Bay, 12/29/19
Dee Alford @ L.A. Rams, 09/18/22	SAFETY SCORED	Terrell Suggs @ Baltimore, 10/19/14
vs. N.Y. Giants, 12/16/12	SHUTOUT	vs. New England, 11/18/21
6.0 sk, Adrian Clayborn vs. Dallas, 11/12/17	FIVE+ SACK GAME	* Never Has Happened *
6.0 sk, Adrian Clayborn vs. Dallas, 11/12/17	SIX+ SACK GAME	* Never Has Happened *
* Never Has Happened *	FOUR SACK GAME	4.0 sk, Cameron Jordan vs. New Orleans, 11/28/19
3.0 sk, Vic Beasley Jr. @ L.A. Rams, 12/11/16	THREE SACK GAME	3.0 sk, Devin White vs. Tampa Bay, 12/20/20
2.0 sk, Steven Means vs. New Orleans, 12/06/20	TWO SACK GAME	2.0 sk/2.0 sk, Marquis Haynes Sr./Frankie Luvu @ Carolina, 11/10/22
2 fr, Jacob Tuioti-Mariner vs. Las Vegas, 11/29/20	TWO OPPONENT FUMBLE RECOVERIES	2 fr, Ricky Manning vs. Carolina, 01/01/06
90t yards, Deion Jones @ New Orleans, 09/26/16	70+ YARD INTERCEPTION RETURN	79t yards, Tashaun Gipson Sr. @ Houston, 10/06/19
2 ints, Damontae Kazee vs. Carolina, 12/08/19	TWO INTERCEPTIONS	2 ints, Mike Edwards @ Tampa Bay, 09/19/21
17 yards @ San Francisco, 11/08/15	LESS THAN 25 RUSHING YARDS	18 yards @ New England, 11/08/98
47 yards vs. Detroit, 12/26/21	LESS THAN 50 RUSHING YARDS	40 yards vs. Las Vegas, 11/29/20
91 yards vs. L.A. Chargers, 11/06/22	LESS THAN 100 RUSHING YARDS	90 yards @ L.A. Rams, 09/18/22
27 yards @ Tampa Bay, 12/16/07	LESS THAN 50 NET PASSING YARDS	41 yards vs. Arizona, 11/18/12
97 yards vs. Baltimore, 12/02/18	LESS THAN 100 NET PASSING YARDS	97 yards @ Minnesota, 09/08/19
138 yards @ Washington, 11/27/22	LESS THAN 150 NET PASSING YARDS	131 yards vs. Chicago, 11/20/22
77 yards @ Oakland, 11/02/08	LESS THAN 150 YARDS NET OFFENSE	131 yards vs. Baltimore, 12/02/18
178 yards vs. Arizona, 11/18/12	LESS THAN 200 YARDS NET OFFENSE	165 yards vs. New England, 11/18/21
288 yards vs. Chicago, 11/20/22	LESS THAN 300 YARDS NET OFFENSE	280 yards vs. Chicago, 11/20/22
4 to vs. New England, 11/18/21	FORCED FOUR TURNOVERS	4 to vs. Carolina, 12/08/19
6 to vs. Arizona, 11/18/12	FORCED FIVE+ TURNOVERS	5 to vs. Las Vegas, 11/29/20
1 to vs. Pittsburgh, 12/04/22	AT LEAST ONE TURNOVER	1 to @ Washington, 11/27/22
3 to vs. San Francisco, 10/16/22	FORCED THREE+ TURNOVERS	3 to @ L.A. Rams, 09/18/22
	SPECIAL TEAMS	
103 yards, Cordarrelle Patterson vs. Chicago, 11/20/22	KICKOFF RETURNED FOR A TOUCHDOWN	101 yards, DeAndre Carter vs. Washington, 10/03/21
78 yards, Kenjon Barner @ Carolina, 11/17/19	PUNT RETURNED FOR A TOUCHDOWN	73 yards, Patrick Crayton @ Dallas, 10/25/09
Michael Boley @ New Orleans, 10/16/05	BLOCKED FIELD GOAL RETURNED FOR A TOUCHDOWN	Josh Bullocks @ New Orleans, 09/25/06
Troy Andersen @ L.A. Rams, 09/18/22	BLOCKED PUNT RETURNED FOR A TOUCHDOWN	Dorance Armstrong @ Dallas, 11/14/21
51 yards, Younghoe Koo vs. Pittsburgh, 12/04/22	MADE FIELD GOAL OF 50 YARDS OR LONGER	51 yards, Wil Lutz vs. New Orleans, 09/11/22
63 yards, Younghoe Koo vs. New Orleans, 09/11/22	BLOCKED FIELD GOAL	49 yards, Jason Sanders @ Miami, 10/24/21
Dustin Colquitt @ Dallas, 11/14/21	BLOCKED PUNT	Riley Dixon @ L.A. Rams, 09/18/22

	THE LAST TIME	
Younghoe Koo @ Carolina, 11/10/22	MISSED POINT AFTER TOUCHDOWN ATTEMPT	Joey Slye @ Washington, 11/27/22
Matt Gay [Kendall Sheffield blocked] vs. Tampa Bay, 11/24/19	POINT AFTER TOUCHDOWN ATTEMPT BLOCKED	Younghoe Koo [CJ Henderson blocked] @ Carolina, 11/10/22
Foyesade Oluokun vs. Seattle, 09/13/20	SUCCESSFUL ONSIDE KICK	C.J. Goodwin @ Dallas, 09/20/20
5 fg, Younghoe Koo: (38, 39, 30, 29, 54) vs. Las Vegas, 11/29/20	FIVE FIELD GOALS	* Never Has Happened *
51 yards, Younghoe Koo vs. Pittsburgh, 12/04/22	50-59 YARD FIELD GOAL	51 yards, Wil Lutz vs. New Orleans, 09/11/22
4 fg, Younghoe Koo: (54, 50, 40, 27) vs. New Orleans, 09/11/22	FOUR FIELD GOALS	4 fg, Matthew Wright: (46, 46, 48, 33) vs. Pittsburgh, 12/04/22
3 fg, Younghoe Koo: (50, 51, 28) vs. Pittsburgh, 12/04/22	THREE FIELD GOALS	3 fg, Jason Myers: (32, 31, 25) @ Seattle, 09/25/22
56 yards, Avery Williams @ Cincinnati, 10/23/22	50-69 YARD PUNT RETURN	55 yards, Trevor Davis vs. Green Bay, 10/30/16
78 yards, Kenjon Barner @ Carolina, 11/17/19	70-89 YARD PUNT RETURN	72 yards, Lance Moore @ New Orleans, 09/26/10
60 yds, Bradley Pinion vs. Carolina, 10/30/22	60-69 YARD PUNT	65 yds, Jake Camarda @ Tampa Bay, 10/09/22
73 yds, Bradley Pinion @ Seattle, 09/25/22	70+ YARD PUNT	72 yds, Brad Nortman vs. Carolina, 12/28/14
53 yards, Marvin Hall vs. Cincinnati, 09/30/18	50-69 YARD KICKOFF RETURN	55 yards, Velus Jones Jr. vs. Chicago, 11/20/22
* Never Has Happened *	PUNTED 10+ TIMES	10 punts, Dave Zastudil vs. Cleveland, 11/12/06
77 yards, Jacquizz Rodgers @ Kansas City, 09/09/12	70-89 YARD KICKOFF RETURN	76 yards, Nasir Adderley @ L.A. Chargers, 12/13/20
103t yards, Cordarrelle Patterson vs. Chicago, 11/20/22	90+ YARD KICKOFF RETURN	101t yards, DeAndre Carter vs. Washington, 10/03/21
	TEAM/MISCELLANEOUS	
506 yards vs. Seattle, 09/13/20	500 TOTAL YARDS OF OFFENSE	537 yards @ Cincinnati, 10/23/22
406 yards vs. Carolina, 10/30/22	400 TOTAL YARDS OF OFFENSE	478 yards vs. Carolina, 10/30/22
vs. Tampa Bay, 09/18/14	TOUCHDOWN ON OFFENSE, DEFENSE AND SPECIAL TEAMS	vs. Kansas City, 12/04/16
Marcus Mariota @ Tampa Bay, 10/09/22	MADE TWO-POINT CONVERSION	D'Onta Foreman vs. Carolina, 10/30/22
Matt Ryan @ Carolina, 12/12/21	FAILED TWO-POINT CONVERSION	Mark Ingram II vs. New Orleans, 09/11/22
vs. Tampa Bay, 09/18/14	50 POINTS	@ Houston, 10/06/19
vs. Las Vegas, 11/29/20	40 POINTS	@ Dallas, 11/14/21
vs. Carolina, 10/30/22	OVERTIME WIN	vs. New Orleans, 09/23/18
vs. New Orleans, 09/23/18	OVERTIME LOSS	vs. Carolina, 10/30/22
@ Pittsburgh, 11/10/02	OVERTIME TIE	@ Pittsburgh, 11/10/02
@ Dallas, 09/20/20	20 FIRST-QUARTER POINTS	@ Carolina, 12/13/15
vs. New Orleans, 01/01/17	20 SECOND-QUARTER POINTS	@ Dallas, 11/14/21
@ L.A. Rams, 12/11/16	20 THIRD-QUARTER POINTS	vs. Tampa Bay, 12/20/20
@ Green Bay, 12/08/14	20 FOURTH-QUARTER POINTS	vs. Carolina, 10/30/22
vs. N.Y. Giants, 12/16/12	SHUTOUT AT HOME	vs. New England, 11/18/21
	SHUTOUT ON THE ROAD	@ Carolina, 12/13/15
@ Oakland, 11/02/08		
@ Oakland, 11/02/08 vs. Carolina, 10/30/22		
@ Oakland, 11/02/08 vs. Carolina, 10/30/22 @ Tampa Bay, 12/29/19	OVERTIME WIN AT HOME OVERTIME WIN ON THE ROAD	vs. New Orleans, 09/23/18 @ Pittsburgh, 09/12/10

	THE LAST TIME	
12 pen vs. Philadelphia, 09/12/21	10 PENALTIES	10 pen @ Carolina, 11/10/22
3 td vs. Chicago, 11/20/22	THREE TOTAL TOUCHDOWNS	3 td vs. Chicago, 11/20/22
0 to @ Cincinnati, 10/23/22	NO TURNOVERS	0 to vs. Pittsburgh, 12/04/22
4 td vs. Carolina, 10/30/22	FOUR TOTAL TOUCHDOWNS	4 td vs. Carolina, 10/30/22
40:10 TOP @ Seattle, 10/02/11	OVER 40:00 TIME OF POSSESSION (NON- OT)	42:59 TOP @ Tampa Bay, 12/16/07
vs. Chicago, 11/20/22	NO SACKS/NO INTERCEPTIONS ALLOWED	vs. Pittsburgh, 12/04/22
(10, 10, 7, 7 Points) vs. Denver, 11/08/20	SCORE TOUCHDOWN IN EACH QUARTER	(7, 14, 7, 20 Points) @ Tampa Bay, 09/19/21
35 (first half) vs. New Orleans, 01/01/17	30 ONE-HALF POINTS	36 (first half) @ Dallas, 11/14/21
vs. Las Vegas, 11/29/20	WON GAME BY 20+ POINTS	vs. New England, 11/18/21

TEAM STATS

ATLANTA FALCONS / REGULAR SEASON WEEK 13 / THROUGH SUNDAY, DECEMBER 4, 2022

WON 5, LOST 8						ARTH	IUR SMI	ТΗ	(13 GAMES)
09/11	L	26-27		N	ew Orleans				70,078
09/18	L	27-31		at	L.A. Rams				71,802
09/25	W	27-23			Seattle				68,773
10/02	w	23-20			leveland				69,435
10/09	L W	15-21			Tampa Bay				68,299
10/16	L	28-14 17-35			n Franciso Cincinnati				69,813 66,158
10/23 10/30	w	37-34 (O	T)		arolina				68,996
1/06	ï	17-20	1)		A. Charger				69,299
1/10	Ē	15-25			Carolina	•			72,029
11/20	W	27-24			hicago				69,757
11/27	L	13-19			Washingto	on			53,864
12/04	L	16-19			ttsburgh				70,325
		20	22 TEA	M STA	TISTICS				
IRST DOWNS								TL 50	OPP. 285
	shing							14	108
	ssing							111	163
	nalty							25	14
	nird Down-N	Nade/Att					57/14		82/173
	nird Down Et						40.7		47.4%
	urth Down-							/8	7/14
	urth Down I	Efficiency					50.0		50.0%
OTAL NET YAR							4,09		4,948
A	g. Per Game	е					314		380.6
	otal Plays							46	853
A۱ IET YARDS RUSI	g. Per Play						2,06	5.5	5.8 1,684
	rg. Per Gam						158		129.5
Te	rg. Fer Gailli otal Rushes	-						18	385
	vg. Per Rush							1.9	4.4
IET YARDS PASS							2,02		3,264
	rg. Per Gam	е					155		251.1
	cked/Yards						28/19		17/122
	ross Yards						2,2		3,386
	tempts/Co						300/18		451/304
	t. of Comple						61.3		67.4%
	ad Intercept	ed					40 /44	9	10
PUNTS/AVERAG							48/46	11	40/46.6 39.1
PUNT RETURN/A	et Punting A	verage					16/17		19/11.0
KICKOFF RETURN							21/25		16/22.3
NTERCEPTION R		G.					10/12		9/19.0
PENALTIES/YAR							53/42	28	82/672
UMBLES/BALL L							16,	/8	8/5
OUCHDOWNS								31	34
	ıshing							12	15
	ssing							15	19
	turns							4	0
EXTRA POINTS// FWO POINT CON		ATT					27/2	/2	27/30 3/4
FIELD GOALS/AT		A11.					23/2	20	25/28
AVG. TIME OF PO	SSESSION						28:		31:07
SCORE BY PERIO	DDS	Q1		Q2	Q3	Q4		ОТ	PT
TEAM		57		87	68	73		3	28
OPPONENTS		61		132	49	70		С	
CORING Koo	0	RU O	PA 0	RT	K-PAT	FG	2PT 0	0	PT
	6	5	0	1	27/29 0/0	23/28	0	0	31
. Patterson D. London	4	0	4	0	0/0	0/0	1	0	21
Л. Mariota	4	4	0	0	0/0	0/0	0	0	2
И. Pruitt	3	ō	3	ő	0/0	0/0	ō	0	1:
". Allgeier	2	1	1	0	0/0	0/0	0	0	1
D. Byrd	2	0	2	0	0/0	0/0	0	0	i
Carter	2	0	0	2	0/0	0/0	0	0	1
C. Pitts	2	0	2	0	0/0	0/0	0	0	1
). Zaccheaus	2	0	2	0	0/0	0/0	0	0	1
C. Hodge	1	0	1	0	0/0	0/0	1	0	
. Hawkins	1	0	0	1	0/0	0/0	0	0	
. Huntley	1	1	0	0	0/0	0/0	0	0	
A. Williams	1	1	0	0	0/0	0/0	0	0	

MBER 4, 2022							
* RUSHING	NO.	YDS	AVG		LONG		TD
T. Allgeier	131	604	4.6		44		1
C. Patterson	108	566	5.2		40		5
M. Mariota	85	438	5.2		30		4
C. Huntley	75	364	4.9		30		1
A. Williams	14	83	5.9		21		1
O. Zaccheaus	2	7	3.5		13		0
D. Williams	2	2	1.0		2		0
K. Smith	1	2	2.0		2		0
TEAM	418	2,066	4.9		44		12
OPPONENTS	385	1,684	4.4		57		15
* RECEIVING	TAR	NO.	YDS	AVG	LONG		TD
	81	A7	533	11.3	37		
D. London K. Pitts	59	28	356	12.7	33		4 2
O. Zaccheaus	44	32	478	14.9	45		2
K. Hodge	19	12	197	16.4	39		1
D. Byrd	17	10	241	24.1	75t		2
C. Patterson	16	11	65	5.9	15		0
T. Allgeier	10	10	87	8.7	25t		- 1
P. Hesse	9	7	75	10.7	22		0
A. Williams	9	8	35	4.4	10		0
M. Pruitt	8	7	47	6.7	17		3
A. Firkser	7	6	79	13.2	22		0
B. Edwards	5	3	15	5.0	10		0
K. Smith	2	1	8	8.0	8		0
C. Huntley	2	2	3	1.5	2		0
F. Franks	2 290	0 184	0 2,219	0.0	0		0
TEAM	442	304	3.386	12.1 11.1	75 t 62 t		15 19
OPPONENTS		304	3,386	11.1	6∠t		
* INTERCEPTIONS	NO.	YDS	AVG		LONG		TD
M. Walker	2	33	16.5		21		0
R. Grant	2	22	11.0		12		0
J. Hawkins	2	14	7.0		14		0
L. Carter	1	28	28.0		28t		1
I. Oliver	1	27 0	27.0		27 0		0
D. Alford C. Hayward Jr.	1	0	0.0		0		0
TEAM	10	124	12.4		28t		1
OPPONENTS	9	171	19.0		54		0
* FUMBLES	FUM	LST	FF		REC		TD
M. Mariota A. Williams	8	3	0		4		0
D. London	i	i	0		0		0
C. Patterson	i	i	0		0		0
O. Zaccheaus	i	i	0		0		0
T. Graham	1	1	0		0		0
D. Dalman	i	Ó	ō		ō		0
C. Huntley	1	0	0		1		0
J. Hawkins	0	0	1		1		1
T. Allgeier	0	0	0		1		0
A. Terrell	1	0	0		0		0
K. McGary	0	0	0		1		0
TEAM	16	8	1		8		1
OPPONENTS	8	5	0		2		0
* PUNTING	NO.	YDS AVG	NET	TB	IN	LG	В
B Pinion	48	2,223 46.3	41.1	2	17	73	0
TEAM	48	2,223 46.3	41.1	2	17	73	0
OPPONENTS	40	1,863 46.6	39.1	1	14	65	0
* PUNT RETURNS	RET	FC	YDS	AVG	LONG		TD
A. Williams	16	13	279	17.4	56		0
TEAM	16	13	279	17.4	56		0
OPPONENTS	19	16	209	11.0	35		0
* KICKOFF RETURNS	NO.	YDS	AVG		LONG		TD
C. Patterson	8	268	33.5		103t		1
A. Williams	11	235	21.4		30		0
K. Smith	2	21	10.5		11		0
TEAM	21	524	25.0		103 t		1
OPPONENTS	16	357	22.3		55		o
* FIELD GOALS	1-19	20-29	30-39	_	40-49		50+
							6/10
Y. Koo	0/0	5/5	4/4		8/9		6/10
							6/10 6/10 1/2

7, Kov. (S4G, 50G, 40G, 27G, 63B) (44MU, 26G) (41G, 54G) (20G, 21G, 45G) (52WR) (-) (43G) (30G, 34G, 41G) (29G, 50WR) (33G) (40G, 53G) (47G, 58SH, 48G) (50G, 51G, 28G) OPP: (44LU, 49G, 51) (20G) (32G, 31G, 25G) (29G, 45C) (21G, 44G) (37G, 42G, 32WL) (31G, 37G) (46G, 49G, 49G, 40G, 37G) (46G, 45G) (48G, 34G)

2-Pt Conv: D. London 1, K. Hodge 1, TM 2-2, OPP 3-4

SACKS: G. Jarrett 5.5, L. Carter 3.5, A. Ebiketie 2.5, A. Ogundeji 1.0, M. Walker 1.0, A. Anderson 1.0, R. Evans 1.0, D. Malone 1.0, D. Alford 0.5, TM 17.0, OPP 28.0 FUM/LOST: M. Mariota 8/3, O. Zaccheaus 1/1, D. London 1/1, A. Williams 1/1, T. Graham 1/1, C. Patterson 1/1, A. Terrell 1/0, D. Dalman 1/0, C. Huntley 1/0, TM 16/3, OPP 8/5

* PASSING	ATT	CMP	YDS	CMP%	YDS/ATT	TD	TD%	INT	INT%	LONG	SACK	LOST	RATING
M. Mariota	300	184	2,219	61.3	7.4	15	5.0	9	3.0	75t	28	195	88.2
TEAM	300	184	2,219	61.3	7.4	15	5.0	9	3.0	75 t	28	195	88.2
OPPONENTS	451	304	3,386	67.4	7.5	19	4.2	10	2.2	62 t	17	122	94.3

DEFENSIVE STATS

2022 REGULAR SEASON ATLANTA FALCONS DEFENSIVE STATS (THROUGH WEEK 13)

РО											
S.	PLAYER	TKL.	AST.	TOTAL	TFL	SACKS/YDS.	QBH	FR	FF	INT./YDS.	PD
ILB	R. Evans	72	62	134	5	1.0/8.0	1	2	1	0/0	4
ILB	M. Walker	54	47	101	4	1.0/9.0	1	0	1	2/33	6
S	R. Grant	49	41	90	3	0.0/0.0	1	0	0	2/22	7
S	J. Hawkins	35	30	65	0	0.0/0.0	1	1	1	2/14	4
DL	G. Jarrett	25	23	48	10	5.5/46.0	13	0	0	0/0	3
ILB	T. Andersen	24	20	44	3	0.0/0.0	1	0	0	0/0	1
OLB	L. Carter	21	20	41	5	3.5/22.0	9	0	0	1/28	2
СВ	D. Hall	25	15	40	1	0.0/0.0	0	1	1	0/0	3
СВ	A. Terrell	27	10	37	0	0.0/0.0	0	1	0	0/0	8
OLB	A. Ogundeji	14	21	35	2	1.0/0.0	0	0	0	0/0	0
DL	T. Graham	15	19	34	1	0.0/0.0	8	1	0	0/0	0
OLB	A. Ebiketie	19	9	28	3	2.5/18.5	11	0	1	0/0	2
СВ	I. Oliver	15	8	23	2	0.0/0.0	1	0	0	1/27	3
DL	A. Anderson	10	13	23	2	1.0/6.0	1	0	0	0/0	0
DB	C. Armstrong	14	6	20	0	0.0/0.0	0	0	0	0/0	4
СВ	D. Alford	13	7	20	1	0.5/3.5	1	0	0	1/0	5
DL	T. Horne	9	10	19	0	0.0/0.0	1	0	0	0/0	1
СВ	C. Hayward Jr.	14	3	17	0	0.0/0.0	0	0	0	1/0	3
OLB	D. Malone	11	5	16	3	1.0/9.0	2	0	0	0/0	0
DL	M. Dickerson	3	5	8	1	0.0/0.0	0	0	0	0/0	0
СВ	M. Ford	3	5	8	1	0.0/0.0	1	0	0	0/0	0
S	D. Marlowe	6	1	7	0	0.0/0.0	0	0	0	0/0	0
S	E. Harris	4	3	7	0	0.0/0.0	0	0	0	0/0	0
DL	J. Dalton	3	4	7	0	0.0/0.0	0	0	0	0/0	0
DL	A. Rush	3	4	7	0	0.0/0.0	0	0	0	0/0	0
СВ	R. Fenton	3	1	4	0	0.0/0.0	0	0	0	0/0	0
OLB	Q. Bell	2	1	3	1	0.0/0.0	0	0	0	0/0	0
DL	J. Johnson	1	1	2	0	0.0/0.0	0	0	0	0/0	0
ILB	N. Landman	0	1	1	0	0.0/0.0	1	0	0	0/0	0
	FALCONS TOTALS	494	395	889	48	17.0/122.0	54	6	5	10/124	56

FALCONS 494 395 889 48 17.0/122.0 54 6 5 10/124 56 TOTALS

OPP. TOTALS 498 269 767 60 28.0/195.0 64 6 8 9/171 34 sist, TFL=Tackle for a Loss, QBH=Quarterback Hits, Int.=Interception, FR=Fumble Recovery, FF=Forced Fumble, PD=Pass Defense

	2022 FALCONS SPE	CIAL TE	AMS	
POS.	PLAYER	TKL.	AST.	COMB.
CB	Ford, Mike	4	2	6
WR	Hodge, KhaDarel	4	1	5
S	Harris, Erik	3	2	5
ILB	Kwiatkoski, Nick	3	2	5
ILB	Andersen, Troy	3	1	4
OLB	Malone, DeAngelo	2	2	4
S	Marlowe, Dean	1	3	4
S	Hawkins, Jaylinn	2	0	2
LS	McCullough, Liam	1	1	2
RB	Williams, Avery	0	2	2
RB	Allgeier, Tyler	1	0	1
TE	Franks, Feleipe	1	0	1
S	Grant, Richie	1	0	1
CB	Hall, Darren	1	0	1
CB	Oliver, Isaiah	1	0	1
FB	Smith, Keith	1	0	1
	TOTALS	29	16	45

				DEFENSIVE STATS B					
SACKS		INTERCEPTIC		TACKLES FOR		PASSES DEFEN		QUARTERBAC	K HITS
PLAYER									
G. Jarrett	5.5	R. Grant	2	G. Jarrett	10	A. Terrell	8	G. Jarrett	13
L. Carter	3.5	J. Hawkins	2	L. Carter	5	R. Grant	7	A. Ebiketie	11
A. Ebiketie	2.5	M. Walker	2	R. Evans	5	M. Walker	6	L. Carter	9
A. Anderson	1.0	D. Alford	1	M. Walker	4	D. Alford	5	T. Graham	8
R. Evans	1.0	L. Carter	1	T. Andersen	3	C. Armstrong	4	D. Malone	2
D. Malone	1.0	C. Hayward Jr.	1	A. Ebiketie	3	R. Evans	4	D. Alford	1
A. Ogundeji	1.0	I. Oliver	1	R. Grant	3	J. Hawkins	4	T. Andersen	1
M. Walker	1.0			D. Malone	3	D. Hall	3	A. Anderson	1
D. Alford	0.5			A. Anderson	2	C. Hayward Jr.	3	R. Evans	1
				A. Ogundeji	2	G. Jarrett	3	M. Ford	1
				I. Oliver	2	I. Oliver	3	R. Grant	1
				D. Alford	1	L. Carter	2	J. Hawkins	1
				Q. Bell	1	A. Ebiketie	2	T. Horne	1
				M. Dickerson	1	T. Andersen	1	N. Landman	1
				M. Ford	1	T. Horne	1	I. Oliver	1
				T. Graham	1			M. Walker	1
				D. Hall	1				

TEAM GAME

FALC	ONS																		20	22 :	REG	ULA	R SE	ASON
FALCO																								
		FIRS	ΓDC	1W0	۱S	OFFE	NSE		NET	PASS	INC	3				NET	RUSHI	NG		PEN		FUM	BLES	
DATE	OPPONENT	Т	R	Р	PΝ	AT	YDS	AVG	Α	С	1		TD	SK	YDS	АТ	YDS	AVG	TD	NO	YD	NO	LST	ТОР
9/11	New Orleans	26	13	8	5	71	416	5.90	33	20	0	215	0	0	0	38	201	5.30	2	8	55	3	2	33:44
9/18	at L.A. Rams	17	4	11	2	56	261	4.70	26	17	2	171	2	3	25	27	90	3.30	0	5	29	2	1	29:36
9/25	at Seattle	24	8	13	3	54	386	7.10	20	13	1	207	1	3	22	31	179	5.80	2	2	15	2	1	28:14
10/2	Cleveland	19	11	6	2	55	333	6.10	19	7	1	131	0	1	8	35	202	5.80	2	1	15	1	0	24:16
10/9	at Tampa Bay	19	10	7	2	61	261	4.30	25	14	0	110	1	5	37	31	151	4.90	1	6	55	1	0	30:34
10/16	San Francisco	18	10	7	1	56	289	5.20	14	13	0	121	2	2	8	40	168	4.20	1	5	40	1	0	33:25
10/23	at Cincinnati	13	7	5	1	45	214	4.80	13	8	0	107	1	3	17	29	107	3.70	1	3	22	1	0	26:55
10/30	Carolina	21	7	14	0	67	406	6.10	28	20	2	239	3	2	14	37	167	4.50	0	7	64	1	0	36:34
11/6	L.A. Chargers	19	12	7	0	60	315	5.30	23	12	0	114	0	2	15	35	201	5.70	2	2	15	2	2	31:49
11/10	at Carolina	20	6	11	3	60	291	4.90	30	19	1	153	2	5	33	25	138	5.50	0	4	37	0	0	25:48
11/20	Chicago	18	8	7	3	53	280	5.30	20	13	0	131	1	0	0	33	149	4.50	1	2	13	2	2	24:50
11/27	at Washington	18	10	6	2	55	332	6.00	25	15	1	165	1	1	9	29	167	5.80	0	2	20	0	0	26:51
12/4	Pittsburgh	18	8	9	1	53	306	5.80	24	13	1	160	1	1	7	28	146	5.20	0	6	48	0	0	27:05
12/18	at New Orleans																							
12/24	at Baltimore																							
1/1	Arizona																							
1/8	Tampa Bay																							
	2022 TOTALS	250	114	111	25	746	4,090	5.48	300	184		2,024	15	28	195	418	2,066	4.38	12	53	428	16	8	

PARTICIPATION

1					(AS C)F DE(13, 2	022, 4	:15_AN	vi PS	T)				_20)22 : R	EGI	UL.	AR.	SE.A	150	N
No		1	2	3								11	12	13								ī
See Allord		NO			CLE	AT TB														П		
Dantes Mort	PLAYERS	9/11		9/25	10/2	10/9	10/16	10/23	10/30	11/6	11/10	11/20	11/27	12/4	12/18	12/24	1/1	1/8	GΡ	GSE	DNP	IN
Soles Anthonium (1971) Part Value (1971) Part Val	Dee Alford			Р			Р			-		-		-	^	^	^	^		_		1
Year Angeles											_					^	^	^				_
Absolution Andersong APS P P P P P P D L P DL P P P P D DL D	, ,				-					_	-			_	^	^	^	^	_	-		_
Cornel Americang NOT							_				_			_			^	_				-
Camero Rataton PS P				-						-		-		-		ı.	<u> </u>	Ĺ.				-
Quinton Bell									_	-		-		-		_	^	_		-		Ŀ
No.										-				_			^	_				0
Amana Billations					_	_										^	^	^				3
South Particulary		^			^	^				-		-		-	^	^	^	^		_		-
Bau Brinkley		PS	PS	PS	PS	PS	PS	PS	NOT	-		-		-	^	^	^	^		\rightarrow		-
Damiese Payrel										_		_		_	^	^	^	^				-
Control Cont															^	^	^	^	10	3	0	3
Devo Delimen	Lorenzo Carter	OLB	OLB	OLB	OLB	OLB	OLB	OLB	OLB	OLB	OLB	OLB	OLB	OLB	^	^	^	^	13	13	0	0
Jamen Dahlon NOT	Will Compton	^	^	^	^	^	^	*	^	^	^	^	PS	NOT	^	^	^	^	0	0	0	0
Frank Darby PS PS P PS	Drew Dalman	C	C	С	С	С	С	C	С	С	С	С	С	С	^	^	,	^		13	0	0
Mardon Davidson	Jalen Dalton	NOT	NOT	NOT	NOT	NOT	NOT	PS	Р		Р		N	Ν	^	^	,	^		0	0	2
Matt Dickerson					_		_			-		-		-	^	_ ^	Ĺ	^				-
North Outsteams No.										_		_		_	ı ^		ı^	^		-		_
Chuma Edoga						_	_								Ĥ	<u> </u>	Ĺ	^		-		ш
Brant Edwards		P			-					_		_			Ĥ	Ĥ	Ĥ	_		\rightarrow		-
Devision Etheridge							_		_	-		-		-		<u> </u>	<u> </u>	Ĥ		-		-
Rashaan Evans ILB I						<u> </u>	_		_	-	-	_		_		<u> </u>	Ë		_	-		-
Parket Ferguson									_								^	^				
Anthony Firkser P TE P P P P R N N N N N N P P P P C S S S S S S S S S S S S S S S		ıld	ÎLD	ıld	ıld	ıld	ıld ,	, ILD	ıld ^	ıld	ılb	ıld ^		_	_	_	^	_		_		_
Ticker Fisk		P	TF	P	P	P	N	N	N	N	N	N		-	^	^	^	^		\rightarrow		-
John Filt-Patrick					_	_	_		_		_		_	_	^	^	^	^	\rightarrow	-		-
Make Ford P P P CB P P CB P P P P P P P P P P P P					_		_								^	^	^	^				-
Felejbe Franks X N P P RG P P P P P P P P P P P P P										_		_		_	^	^	^	^		_		-
Cally Cossett P P P RG P P P P P P P RG P P P P P P R C P LG LG ' ' ' ' 13 4 0 0 0 0 0 0 0 0 0 0 0 0 0 0 0 0 0 0						_						_			^	^	^	^		_		-
Ta'Quor Graham DL P P DL DL DL DL DL				RG	Р	Р	Р		Р	Р		_	_	LG	^	^	^	^	13	4	0	0
Matt Hankins		DL	Р	Р	DL	DL	DL	DL	DL	DL	DL	DL		IR	^	^	^	^		9	0	0
Matt Hankins	Richie Grant	SS	SS	SS	SS	SS	SS	SS	SS	SS	SS	SS	SS	SS	^	^	^	^	13	13	0	0
Erik Harris P SS P P P P N P N P P N N P P P N N D P D N D D N D N	Darren Hall	Р	Р	Р	Р	Р	Р	СВ	СВ	СВ	СВ	СВ	СВ	СВ	^	^	^	^	13	7	0	0
Donotthan Harrison	Matt Hankins														^		^	^		-		
Jaylinn Hawkins												-		-	^	^	^	^		_		-
Casey Hayward Jr. CB CB CB CB CB CB IR O O O O O									_	_		-		-	^	^	^	^	\rightarrow	_		-
Casery nayward JL Caser Casery nayward JL Casery nayward n					_				_	-		_		-			^	^		-		Ĥ
Ra'Shaun Henry Parker Hesse P P TE TE TE P P P P P P P P P P P P P P												_		_			Ŷ	^		_		-
Parker Hesse		P	P	P	P	P	P	P	P	C	IR .	IR .	IR .					_		\rightarrow		-
Christopher Hinton Christ		-	-				D .	-		-	-			-		_	^	_		_		-
KhaDarel Hodge		^	۰	ıE.	ıE.				_	-		-		-	_	^	^	^		\rightarrow		-
Ka'dar Hollman		NA/D	n	n	D					_		_		_	^		^	^		_		-
Timothy Horne P P P P P P P P P P P P P P P P P P P									_	-		_		_	^	^	^	^		\rightarrow		ш
Caleb Huntley									_	_		-		-	^	^	^	^		_		$\overline{}$
Germain Ifedi				PS	P		-	Р	_	P		-			^	^	^	^		_		-
Grady Jarrett DL DL DL DL DL DL DL DL DL										-		_		_	^	^	^	^		-		-
Jaleel Johnson										-		-			^	^	^	^				-
Younghoe Koo P <t< td=""><td></td><td>NOTT</td><td>NOTT</td><td>NOTT</td><td></td><td>PS</td><td>PS</td><td>PS</td><td>^</td><td>^</td><td>^</td><td>^</td><td>^</td><td></td><td>^</td><td>^</td><td>^</td><td>^</td><td></td><td></td><td></td><td>0</td></t<>		NOTT	NOTT	NOTT		PS	PS	PS	^	^	^	^	^		^	^	^	^				0
Nick Kwiatkoski N N N N N N N P	Deion Jones	IR	IR	IR	IR	IR	NOT	NOT	NOT	NOT	NOT	NOT	NOT	NOT	^	^	^	^	0	0	0	0
Nate Landman	Younghoe Koo	Р	Р	Р	Р	Р	Р	Р	Р	Р	P	Р	P	Р	^	^	^	^	13	0	0	0
Nate Latinflatin	Nick Kwiatkoski	N	N	N	N	N	Р	Р	Р	Р	P	Р	P	Р	^		^	^	8	0	0	5
Drake London P WR P	Nate Landman	Р	Р	Р	Р	Р	Р	P	N	Ν	N	N	N	Ν	^	^	,	^	7	0	0	6
Drake Lohdon	Chris Lindstrom				RG		RG		_	-	_	_		_	^	^	^	^		-		-
DeArtigeto Matricia QB QB QB QB QB QB QB Q					_	_	_					_		_				^				-
Dean Marlowe	-					_			_	<u> </u>		_		-			Ĥ	_	\rightarrow	\rightarrow		2
Jake Matthews									_	_		_			L.	L.	Ĥ	Ĺ.				의
Jake Mayfield IR IR IR IR IR IR IR I					_	_	_			_					<u> </u>	<u> </u>	_	Î.				-
Liam McCullough P <td></td> <td></td> <td></td> <td></td> <td>_</td> <td></td> <td>_</td> <td></td> <td></td> <td></td> <td></td> <td></td> <td></td> <td>_</td> <td><u> </u></td> <td>L.</td> <td>L.</td> <td></td> <td></td> <td></td> <td></td> <td>-</td>					_		_							_	<u> </u>	L.	L.					-
Cordarrelle Patterson P KOR RB RB RB RB RB RB RB																	Ė					-
Not									_	-		-		<u> </u>	-		Ė					-
Jovante Moffatt										-	_	_		_	-		_					-
PS PS PS PS PS PS PS PS		IVO I	NUI		_				NUI								_					
Ade Ogundeji OLB		рс	рс						pc	-					-		_					-
Acceptance Acc										-		-		-	_		^	^		_		-
Cordarrelle Patterson P KOR RB RB IR IR IR IR RB RB RB RB ^ ^ ^ ^ ^ 9 8 0 0										-	_	_	P	_			_	^				Ĥ
									_				RB		-	_	^	^				-
	Bradley Pinion	P	P	P	_	P	P	P	P	P		P		P	^	^	^	^				0

PARTICIPATION

lie i pri	TE	TE	TE	l te	N	TE	TE	ТЕ	Ιτε	TE	l te l	IR	IR		۱ ،	١.	١.	l ₁₀	اما		141
Kyle Pitts	+				 				-		_		_			ـــــ	-	-	10	_	ш
MyCole Pruitt	PS	PS	PS	PS	P	P	TE	P	Р	P	P	TE	TE	*	^	^	^	9	3	0	0
John Raine	IR	NOT	NOT	NOT	NOT	NOT	NOT	NOT	NOT	NOT	PS	PS	PS	^	^	^	^	0	0	0	0
Desmond Ridder	X	X	X	Х	Х	X	X	Χ	Х	X	Χ	X	Χ	^	^	^	^	0	0	13	0
Calvin Ridley	R/SUS	R/SUS	R/SUS	R/SUS	R/SUS	R/SUS	R/SUS	R/SUS	NOT	NOT	NOT	NOT	NOT	^	^	^	^	0	0	0	0
Anthony Rush	DL	DL	DL	DL	NOT	NOT	NOT	NOT	NOT	NOT	NOT	NOT	NOT	^	^	^	^	4	4	0	0
Justin Shaffer	PS	PS	PS	PS	PS	PS	PS	PS	PS	PS	PSIR	PSIR	PSIR	^	^	^	^	0	0	0	0
Keith Smith	P	P	FB	FB	Р	P	P	Р	Р	FB	Р	P	FB	^	^	^	^	13	4	0	0
Kobe Smith	^	^	^	^	PS	PS	NOT	PS	PS	PS	PS	PS	PS	^	^	^	^	0	0	0	0
Teez Tabor	PS	^	^	^	^	^	^	^	^	^	^	^	^	^	^	^	^	0	0	0	0
Derrick Tangelo	PS	PS	PS	PS	PSIR	PSIR	PSIR	PSIR	PSIR	PSIR	PSIR	PSIR	PSIR	^	^	^	^	0	0	0	0
Vincent Taylor	IR	IR	IR	IR	IR	IR	IR	IR	IR	IR	IR	IR	IR	^	^	^	^	0	0	0	0
A.J. Terrell	СВ	СВ	СВ	СВ	СВ	СВ	СВ	Ν	N	N	СВ	СВ	СВ	^	^	^	^	10	10	0	3
Tyler Vrabel	PSIR	PSIR	PSIR	PSIR	PSIR	PSIR	PSIR	PSIR	PSIR	PSIR	PSIR	PSIR	PSIR	^	^	^	^	0	0	0	0
Mykal Walker	ILB	ILB	ILB	ILB	ILB	N	ILB	ILB	ILB	ILB	ILB	ILB	ILB	^	^	^	^	12	12	0	1
Leroy Watson	NOT	NOT	NOT	NOT	NOT	PS	NOT	NOT	NOT	NOT	NOT	NOT	NOT	^	^	^	^	0	0	0	0
Elijah Wilkinson	LG	LG	N	LG	LG	LG	LG	LG	IR	IR	IR	IR	IR	^	^	^	^	7	7	0	1
Avery Williams	P	P	P	Р	RB	RB	Р	Р	Р	Р	Р	RB	Р	^	^	^	^	13	3	0	0
Damien Williams	RB	IR	IR	IR	IR	IR	IR	IR	IR	IR	IR	IR	IR	^	^	^	^	1	1	0	0
Olamide Zaccheaus	WR	WR	P	Р	WR	WR	P	WR	WR	WR	WR	WR	Р	^	^	^	^	13	9	0	0

GAME BY GAME DEFENSIVE STATS

			(AS	OF DEC	13, 202	2, 4:15 AM I	PST)				202	2 : RE0	GULAR	SEA	SON
DATE	OPPONENT	TT	SOLO	ASST	SACKS	SACK YDS	INTS	INT YDS	PD	DTD	DS	TFL	QBH	FF	FR
9/11	New Orleans	58	31	27	4	35.0	0	0.0	2	0	0	4	8	1	1
9/18	at L.A. Rams	69	36	33	1	0.0	2	21.0	3	1	1	3	2	1	1
9/25	at Seattle	63	49	14	2	17.0	1	12.0	8	0	0	5	5	0	0
10/2	Cleveland	71	42	29	1	8.0	1	0.0	4	0	0	3	7	1	1
10/9	at Tampa Bay	65	44	21	0	0.0	0	0.0	3	0	0	2	4	0	0
10/16	San Francisco	60	33	27	0	0.0	2	41.0	8	0	0	2	4	1	2
10/23	at Cincinnati	66	40	26	3	22.0	0	0.0	4	0	0	4	6	0	0
10/30	Carolina	65	41	24	1	8.0	1	28.0	7	1	0	4	2	0	0
11/6	L.A. Chargers	73	37	36	0	0.0	1	10.0	4	0	0	3	2	1	1
11/10	at Carolina	74	36	38	1	7.0	0	0.0	4	0	0	6	3	0	0
11/20	Chicago	73	48	25	4	25.0	1	0.0	4	0	0	9	5	0	0
11/27	at Washington	74	28	46	0	0.0	1	12.0	3	0	0	1	2	0	0
12/4	Pittsburgh	78	29	49	0	0.0	0	0.0	2	0	0	2	4	0	0
12/18	at New Orleans														
12/24	at Baltimore														
1/1	Arizona														
1/8	Tampa Bay														
	2022 TOTALS	889	494	395	17	122.0	10	124.0	56	2	1	48	54	5	6

INDIVIDUAL GXG STATS: DEFENSIVE

							202	22 RE	GUL	AR S	EASC	II NO	IDIV	IDU,	AL DI	EFEN	SIVE	GAME-E	Y-G	AME	STAT	S												
						RAS	HAAN EV	ANS									MY	KAL WA	LKER									RI	CHIE GRA	NT				
DATE		s			TFL		SK SKY	INT			PR					TFL		SK SK	r IN			PR		s			TFL		SK SKY	INT			PR	
09/11	New Orleans	3	3	6	0	0	0.0 0.0	0	1	0	0	0	4	2	6	2	19	1.0 9.0	0) (1	1	0	4	6	10	0	0	0.0 0.0	0	0	0	1	1
09/18	at L.A. Rams	1	6	7	0	0	0.0 0.0	0	0	0	0	0	5	2	7	0	0	0.0 0.0) 1	C	0	0	1	3	3	6	0	0	0.0 0.0	0	0	0	0	0
09/25	at Seattle	9	3	12	1	2	0.0 0.0	0	0	0	0	2	8	1	9	0	0	0.0 0.0	0) (0	0	1	6	1	7	0	0	0.0 0.0	1	0	0	0	2
10/02	Cleveland	5	5	10	0	0	0.0 0.0	0	1	0	0	0	8	3	11	0	0	0.0 0.0	0) (0	0	0	3	2	5	1	0	0.0 0.0	0	0	0	0	0
10/09	at Tampa Bay	4	1	5	0	0	0.0 0.0	0	0	0	0	0	6	5	11	0	0	0.0 0.0	0) (0	0	0	6	1	7	0	0	0.0 0.0	0	0	0	0	0
10/16	San Francisco	6	5	11	0	0	0.0 0.0	0	0	0	0	1					0	N INACTIVE	LIST					5	1	6	0	0	0.0 0.0	0	0	0	0	1
10/23	at Cincinnati	7	6	13	0	0	0.0 0.0	0	0	0	0	0	0	4	4	0	0	0.0 0.0	0) (0	0	0	4	0	4	1	0	0.0 0.0	0	0	0	0	0
10/30	Carolina	4	5	9	1	8	1.0 8.0	0	0	0	1	0	8	3	11	1	1	0.0 0.0	0) (0	0	0	3	2	5	0	0	0.0 0.0	0	0	0	0	0
11/06	L.A. Chargers	6	6	12	1	7	0.0 0.0	0	0	1	0	1	4	5	9	0	0	0.0 0.0	0) (0	0	0	5	6	11	0	0	0.0 0.0	1	0	0	0	1
11/10	at Carolina	6	4	10	2	4	0.0 0.0	0	0	0	0	0	5	3	8	0	0	0.0 0.0	0) (0	0	0	3	5	8	0	0	0.0 0.0	0	0	0	0	2
11/20	Chicago	8	3	11	0	0	0.0 0.0	0	0	0	0	0	3	5	8	1	3	0.0 0.0	0) (0	0	2	1	5	6	0	0	0.0 0.0	0	0	0	0	0
11/27	at Washington	8	5	13	0	0	0.0 0.0	0	0	0	0	0	1	8	9	0	0	0.0 0.0	1	C	0	0	2	2	4	6	0	0	0.0 0.0	0	0	0	0	0
12/04	Pittsburgh	5	10	15	0	0	0.0 0.0	0	0	0	0	0	2	6	8	0	0	0.0 0.0	0) (0	0	0	4	5	9	1	5	0.0 0.0	0	0	0	0	0
12/18	at New Orleans																		•			•												
12/24	at Baltimore																																	
01/01	Arizona																																	
01/08	Tampa Bay																																	
TOTALS		72	62	134	5	21	1.0 8.0	0	2	1	1	4	54	47	101	4	23	1.0 9.0) 2) 1	1	6	49	41	90	3	5	0.0 0.0	2	0	0	1	7

		L	_	_	_		JAYL	INI.	WAH	CINS		_		_		_			Α	.J. TERREL	<u>L</u>							_		GR/	ADY J	ARRE	Ш			
		S			Κ			S	K SKY				PR		S			TFL		SK SKY	INT			PR		S			TFL		SK	SKY				PR P
09/11	New Orleans	5	1		6	0	0	0.	.0 0.0	0	0	0	0	1	4	1	5	0	0	0.0 0.0	0	0	0	0	0	3	3	6	1	8	1.5	14.0	0	0	0	2 (
09/18	at L.A. Rams	1	1		2	0	0	0.	.0 0.0	0	0	0	0	0	6	3	9	0	0	0.0 0.0	0	0	0	0	1	0	0	0	0	0	0.0	0.0	0	0	0	0 (
09/25	at Seattle	3	1		4	0	0	0.	.0 0.0	0	0	0	0	0	6	0	6	0	0	0.0 0.0	0	0	0	0	3	4	1	5	3	16	1.0	10.0	0	0	0	1 (
10/02	Cleveland	2	3		5	0	0	0.	.0 0.0	0	0	1	0	0	0	2	2	0	0	0.0 0.0	0	0	0	0	0	3	2	5	1	8	1.0	8.0	0	0	0	2 (
10/09	at Tampa Bay	7	3	1	0	0	0	0.	.0 0.0	0	0	0	0	0	1	1	2	0	0	0.0 0.0	0	0	0	0	0	3	1	4	0	0	0.0	0.0	0	0	0	2 (
10/16	San Francisco	1	3		4	0	0	0.	.0 0.0	1	1	0	0	1	2	2	4	0	0	0.0 0.0	0	1	0	0	1	0	3	3	0	0	0.0	0.0	0	0	0	0
10/23	at Cincinnati	6	4	- 1	0	0	0	0.	.0 0.0	0	0	0	0	1	1	0	1	0	0	0.0 0.0	0	0	0	0	0	1	1	2	1	6	1.0	6.0	0	0	0	3
10/30	Carolina						01	NIN	ACTIVE LIS	Т									O	N INACTIVE LI	ST					3	1	4	2	2	0.0	0.0	0	0	0	0 (
11/06	L.A. Chargers	3	3		6	0	0	0.	.0 0.0	0	0	0	1	0					O	N INACTIVE LI	ST					2	1	3	1	1	0.0	0.0	0	0	0	0 (
11/10	at Carolina	2	2		4	0	0	0.	.0 0.0	0	0	0	0	0						INACTIVE						1	4	5	0	0	0.0	0.0	0	0	0	1 (
11/20	Chicago	1	2		3	0	0	0.	.0 0.0	1	0	0	0	1	3	1	4	0	0	0.0 0.0	0	0	0	0	0	1	1	2	1	8	1.0	8.0	0	0	0	1
11/27	at Washington	3	3		6	0	0	0.	.0 0.0	0	0	0	0	0	1	0	1	0	0	0.0 0.0	0	0	0	0	1	1	4	5	0	0	0.0	0.0	0	0	0	1 (
12/04	Pittsburgh	1	4		5	0	0	0.	.0 0.0	0	0	0	0	0	3	0	3	0	0	0.0 0.0	0	0	0	0	2	3	1	4	0	0	0.0	0.0	0	0	0	0 (
12/18	at New Orleans							_					_																_							
12/24	at Baltimore	T																																		
01/01	Arizona																																			
01/08	Tampa Bay	T																																		

						D/	RREN HA	ш									TRO	Y ANDER	SEN									LOR	NZO CAF	TER			
DATE	OPP.	s	Α	TK	TFL	TFLY	SK SKY	INT	FR	FF	PR	PD	S	Α	ΤK	TFL	TFLY	SK SKY	INT	FR	FF	PR	PD	S	Α	ΤK	TFL	TFLY	SK SKY	INT	FR	FF	PR PD
09/11	New Orleans	0	0	0	0	0	0.0 0.0	0	0	0	0	0	0	0	0	0	0	0.0 0.0	0	0	0	0	0	0	2	2	0	0	0.5 6.0	0	0	0	2 0
09/18	at L.A. Rams	4	1	5	0	0	0.0 0.0	0	1	1	0	0	0	1	1	0	0	0.0 0.0	0	0	0	0	0	1	1	2	1	3	0.0 0.0	0	0	0	0 0
09/25	at Seattle	0	0	0	0	0	0.0 0.0	0	0	0	0	0	3	0	3	0	0	0.0 0.0	0	0	0	0	0	1	1	2	1	7	1.0 7.0	0	0	0	1 0
10/02	Cleveland	1	1	2	0	0	0.0 0.0	0	0	0	0	0	0	2	2	0	0	0.0 0.0	0	0	0	0	0	5	2	7	0	0	0.0 0.0	0	0	0	1 1
10/09	at Tampa Bay	0	0	0	0	0	0.0 0.0	0	0	0	0	0	3	1	4	1	2	0.0 0.0	0	0	0	1	0	2	1	3	0	0	0.0 0.0	0	0	0	1 0
10/16	San Francisco	1	1	2	0	0	0.0 0.0	0	0	0	0	2	6	6	12	0	0	0.0 0.0	0	0	0	0	0	0	0	0	0	0	0.0 0.0	0	0	0	0 0
10/23	at Cincinnati	5	1	6	0	0	0.0 0.0	0	0	0	0	0	4	2	6	0	0	0.0 0.0	0	0	0	0	0	1	1	2	1	7	1.0 7.0	0	0	0	1 0
10/30	Carolina	0	1	1	0	0	0.0 0.0	0	0	0	0	0	0	1	1	0	0	0.0 0.0	0	0	0	0	0	1	3	4	0	0	0.0 0.0	1	0	0	0 1
11/06	L.A. Chargers	0	0	0	0	0	0.0 0.0	0	0	0	0	0	0	0	0	0	0	0.0 0.0	0	0	0	0	1	2	1	3	0	0	0.0 0.0	0	0	0	0 0
11/10	at Carolina	2	1	3	1	1	0.0 0.0	0	0	0	0	1	0	1	1	0	0	0.0 0.0	0	0	0	0	0	2	3	5	1	2	0.0 0.0	0	0	0	0 0
11/20	Chicago	7	0	7	0	0	0.0 0.0	0	0	0	0	0	4	1	5	1	1	0.0 0.0	0	0	0	0	0	4	1	5	1	2	1.0 2.0	0	0	0	1 0
11/27	at Washington	2	5	7	0	0	0.0 0.0	0	0	0	0	0	2	3	5	1	0	0.0 0.0	0	0	0	0	0	2	1	3	0	0	0.0 0.0	0	0	0	0 0
12/04	Pittsburgh	3	4	7	0	0	0.0 0.0	0	0	0	0	0	2	2	4	0	0	0.0 0.0	0	0	0	0	0	0	3	3	0	0	0.0 0.0	0	0	0	2 0
12/18	at New Orleans																																
12/24	at Baltimore																																
01/01	Arizona																																
01/08	Tampa Bay	П											Г																				
TOTALS		25	15	40	1	1	0.0 0.0	0	1	1	0	3	24	20	44	3	3	0.0 0.0	0	0	0	1	1	21	20	41	5	21	3.5 22.0	1	0	0	9 2

INDIVIDUAL GXG STATS: DEFENSIVE

						AR	NO	LD EBIKI	ETIE									ISA	IAH OLIV	<u>ER</u>									TA'Q	UOI	I GRA	HAN	1			
DATE	OPP.	S	Α	TK	TF	. TFL	Y.	SK SKY	INT	FR	FF	PR	PD	S	А	ΤK	TFL	TFLY	SK SKY	INT	FR	FF	PR	PD	S	Α	TK	TFL	TFLY	Sk	SKY	INT	FR	FF	PR	PD
09/11	New Orleans	1	0	1	1	6		1.0 6.0	0	0	0	1	0					IN.	URED RESERV	ľΕ					0	0	0	0	0	0.0	0.0	0	0	0	1	0
09/18	at L.A. Rams	2	2	4	0	0	-	0.0 0.0	0	0	0	0	0					IN.	IURED RESERV	ľΕ					0	4	4	0	0	0.0	0.0	0	0	0	2	0
09/25	at Seattle	1	0	1	0	0	-	0.0 0.0	0	0	0	0	0					IN.	IURED RESERV	/E					0	3	3	0	0	0.0	0.0	0	0	0	2	0
10/02	Cleveland	1	0	1	0	0	(0.0 0.0	0	0	0	3	1					IN.	IURED RESERV	ľΕ					4	1	5	0	0	0.0	0.0	0	0	0	1	0
10/09	at Tampa Bay	1	0	1	0	0	-	0.0 0.0	0	0	0	0	0					IN.	IURED RESERV	/E					1	0	1	0	0	0.0	0.0	0	0	0	0	0
10/16	San Francisco	3	1	4	0	0	(0.0 0.0	0	0	1	2	0	1	1	2	0	0	0.0 0.0	1	0	0	0	1	1	1	2	0	0	0.0	0.0	0	0	0	1	0
10/23	at Cincinnati	0	0	0	0	0	-	0.0 0.0	0	0	0	1	0	1	2	3	0	0	0.0 0.0	0	0	0	0	1	2	1	3	0	0	0.0	0.0	0	0	0	0	0
10/30	Carolina	1	1	2	0	0	(0.0 0.0	0	0	0	1	1	3	1	4	0	0	0.0 0.0	0	0	0	0	1	4	3	7	0	0	0.0	0.0	0	0	0	0	0
11/06	L.A. Chargers	1	2	3	0	0	-	0.0 0.0	0	0	0	0	0	5	2	7	1	1	0.0 0.0	0	0	0	0	0	1	2	3	0	0	0.0	0.0	0	1	0	1	0
11/10	at Carolina	2	1	3	0	0	-	0.5 3.5	0	0	0	1	0	0	0	0	0	0	0.0 0.0	0	0	0	0	0	2	4	6	1	2	0.0	0.0	0	0	0	0	0
11/20	Chicago	5	1	6	2	10		1.0 9.0	0	0	0	1	0	4	0	4	1	4	0.0 0.0	0	0	0	0	0					D	UURE	D RESER	VE	_			
11/27	at Washington	1	1	2	0	0	-	0.0 0.0	0	0	0	1	0	1	0	1	0	0	0.0 0.0	0	0	0	0	0					D	UURE	D RESER	VE				Т
12/04	Pittsburgh					-	ON I	NACTIVE LIS	T					0	2	2	0	0	0.0 0.0	0	0	0	1	0					D	UURE	D RESER	VE				
12/18	at New Orleans																																	_		Т
12/24	at Baltimore																																			
01/01	Arizona																																			
01/08	Tampa Bay																															_	_	_		_
TOTALS		19	9	28	3	16		25 185	0	0	1	11	2	15	8	23	2	5	0.0 0.0	1	0	0	1	3	15	19	34	1	2	0.1	0.0	0	1	0	8	0

							AE	ΕO	GUND	EJI								<u>c</u>	ORN	ELL A	RMST	RON	IG							9	ASE	Y HA	YWAF	RD J	<u>R.</u>		
					Т		TFL												TFL												TFL						
		s			КТ			SK					PR		S			TFL		SK	SKY				PR					TFL		SK	SKY	INT			PR
09/11	New Orleans	1	2	3		0	0	0.0	0.0	0	0	0	0	0					-	NO T ON	N ROSTE	2					2	2	4	0	0	0.0	0.0	0	0	0	0
09/18	at L.A. Rams	2	4	6	,	0	0	1.0	0.0	0	0	0	0	0					- 1	NO T ON	N ROSTE	2					2	0	2	0	0	0.0	0.0	1	0	0	0
09/25	at Seattle	0	1	1	T	0	0	0.0	0.0	0	0	0	0	0					- 1	NO T ON	N ROSTE	2					6	0	6	0	0	0.0	0.0	0	0	0	0
10/02	Cleveland	2	0	2		0	0	0.0	0.0	0	0	0	0	0					Р	RACTIO	CE SQUA	D					0	1	1	0	0	0.0	0.0	0	0	0	0
10/09	at Tampa Bay	1	0	1	T	0	0	0.0	0.0	0	0	0	0	0					Р	RACTIO	CE SQUA	D					2	0	2	0	0	0.0	0.0	0	0	0	0
10/16	San Francisco				Ċ		0	NINA	CTIVE LIS	T									Р	RACTIO	CE SQUA	D					2	0	2	0	0	0.0	0.0	0	0	0	0
10/23	at Cincinnati	1	0	1	T	0	0	0.0	0.0	0	0	0	0	0					Р	RACTIO	CE SQUA	D								_	D	VJURED	RESERV	Έ			
10/30	Carolina	0	2	2		0	0	0.0	0.0	0	0	0	0	0	3	0	3	0	0	0.0	0.0	0	0	0	0	3					D	VJURED	RESERV	ľΕ			
11/06	L.A. Chargers	0	1	1	T	0	0	0.0	0.0	0	0	0	0	0	5	4	9	0	0	0.0	0.0	0	0	0	0	0					D	VJURED	RESERV	Έ			
11/10	at Carolina	2	2	-		1	1	0.0	0.0	0	0	0	0	0	0	0	0	0	0	0.0	0.0	0	0	0	0	0					D	VJURED	RESERV	ľΕ			
11/20	Chicago	1	0	1		0	0	0.0	0.0	0	0	0	0	0	0	0	0	0	0	0.0	0.0	0	0	0	0	0					II.	VJURED	RESERV	ľΕ			
11/27	at Washington	1	5	6		0	0	0.0	0.0	0	0	0	0	0					c	N INA	CTIVE LIS	Т			_						D	VJURED	RESERV	ΥE			
12/04	Pittsburgh	3	4	7		1	0	0.0	0.0	0	0	0	0	0	0	0	0	0	0	0.0	0.0	0	0	0	0	0					II.	VJURED	RESERV	ſΕ			
12/18	at New Orleans							_		_																											
12/24	at Baltimore																																				
01/01	Arizona																																				
01/08	Tampa Bay																																				

							DE	E ALFORI	<u> </u>								ļ	DEAN	IGELO MA	LON	ΙE							A	BDUL	LAH AND	ERSO	<u>N</u>		
DATE	OPP.	s	A	TK	TE	L TFL	Y	SK SKY	INT	FR	FF	PR	PD	s	Α	TK	TFL	TFLY	SK SKY	INT	FR	FF	PR	PD	s	Α	ΤK	TFL	TFLY	SK SKY	INT	FR	FF	PR PD
09/11	New Orleans	2	0	2	0	0	П	0.0 0.0	0	0	0	0	0					0	N INACTIVE LI	ST									PF	RACTICE SQUA	Ф			
09/18	at L.A. Rams	2	0	2	1	20	5	0.0 0.0	0	0	0	0	0	2	0	2	0	0	0.0 0.0	0	0	0	0	0	2	0	2	1	1	0.0 0.0	0	0	0	0 0
09/25	at Seattle	0	0	0	0	0		0.0 0.0	0	0	0	0	0	0	0	0	0	0	0.0 0.0	0	0	0	0	0	0	0	0	0	0	0.0 0.0	0	0	0	0 0
10/02	Cleveland	3	0	3	0	0	П	0.0 0.0	1	0	0	0	1	1	0	1	1	6	0.0 0.0	0	0	0	0	0	2	1	3	0	0	0.0 0.0	0	0	0	0 0
10/09	at Tampa Bay	4	3	7	0	0		0.0 0.0	0	0	0	0	2					0	N INACTIVE LI	ST					0	1	1	0	0	0.0 0.0	0	0	0	0 0
10/16	San Francisco	0	0	0	0	0		0.0 0.0	0	0	0	0	0	0	0	0	0	0	0.0 0.0	0	0	0	0	0	1	1	2	0	0	0.0 0.0	0	0	0	0 0
10/23	at Cincinnati						ON	NACTIVE US	T					1	0	1	1	9	1.0 9.0	0	0	0	1	0	0	1	1	0	0	0.0 0.0	0	0	0	0 0
10/30	Carolina	0	0	0	0	0		0.0 0.0	0	0	0	0	1	1	0	1	0	0	0.0 0.0	0	0	0	0	0	1	0	1	0	0	0.0 0.0	0	0	0	0 0
11/06	L.A. Chargers	0	0	0	0	0	П	0.0 0.0	0	0	0	0	0	1	1	2	0	0	0.0 0.0	0	0	0	0	0	1	0	1	0	0	0.0 0.0	0	0	0	0 0
11/10	at Carolina	0	1	1	0	0	П	0.5 3.5	0	0	0	1	1	2	0	2	0	0	0.0 0.0	0	0	0	0	0	0	5	5	0	0	0.0 0.0	0	0	0	0 0
11/20	Chicago	1	0	1	0	0		0.0 0.0	0	0	0	0	0	2	1	3	1	0	0.0 0.0	0	0	0	0	0	3	1	4	1	6	1.0 6.0	0	0	0	1 0
11/27	at Washington	1	1	2	0	0	П	0.0 0.0	0	0	0	0	0	1	1	2	0	0	0.0 0.0	0	0	0	0	0	0	1	1	0	0	0.0 0.0	0	0	0	0 0
12/04	Pittsburgh	0	2	2	0	0		0.0 0.0	0	0	0	0	0	0	2	2	0	0	0.0 0.0	0	0	0	1	0	0	2	2	0	0	0.0 0.0	0	0	0	0 0
12/18	at New Orleans		_		_		_					_					_			_			_		Г			_			_		Т	
12/24	at Baltimore																																_	
01/01	Arizona																																	
01/08	Tampa Bay																								Г								_	
TOTALS		13	7	20	1	20	5	0.5 3.5	1	0	0	1	5	11	5	16	3	15	1.0 9.0	0	0	0	2	0	10	13	23	2	7	1.0 6.0	0	0	0	1 0

INDIVIDUAL GXG STATS: DEFENSIVE

						TIM	отну	ноі	RNE									DEA	N MARLO	OWE									Ē	RIK H	IARRI	<u>IS</u>				
DATE	OPP.	s	А	TK	TFL	TFLY	SK S	KY	INT	FR	FF	PR	PD	S	А	TK	TFL	TFLY	SK SKY	INT	FR	FF	PR	PD	S	Α	TK	TFL	TFLY	SK	SKY	INT	FR	FF	PR	PD
09/11	New Orleans	1	0	1	0	0	0.0	0.0	0	0	0	0	0	0	0	0	0	0	0.0 0.0	0	0	0	0	0	0	0	0	0	0	0.0	0.0	0	0	0	0	0
09/18	at L.A. Rams	0	0	0	0	0	0.0	0.0	0	0	0	0	0	0	0	0	0	0	0.0 0.0	0	0	0	0	0	3	3	6	0	0	0.0	0.0	0	0	0	0	0
09/25	at Seattle	0	0	0	0	0	0.0	0.0	0	0	0	0	0	0	0	0	0	0	0.0 0.0	0	0	0	0	0	0	0	0	0	0	0.0	0.0	0	0	0	0	0
10/02	Cleveland	0	2	2	0	0	0.0	0.0	0	0	0	0	0	0	0	0	0	0	0.0 0.0	0	0	0	0	0	0	0	0	0	0	0.0	0.0	0	0	0	0	0
10/09	at Tampa Bay	0	1	1	0	0	0.0	0.0	0	0	0	0	0	2	1	3	0	0	0.0 0.0	0	0	0	0	0	0	0	0	0	0	0.0	0.0	0	0	0	0	0
10/16	San Francisco	0	0	0	0	0	0.0	0.0	0	0	0	0	0	0	0	0	0	0	0.0 0.0	0	0	0	0	0				•	0	NINAC	TIVELIS	ST				
10/23	at Cincinnati	0	1	1	0	0	0.0	0.0	0	0	0	0	0	0	0	0	0	0	0.0 0.0	0	0	0	0	0	0	0	0	0	0	0.0	0.0	0	0	0	0	0
10/30	Carolina	3	1	4	0	0	0.0	0.0	0	0	0	0	0	4	0	4	0	0	0.0 0.0	0	0	0	0	0	1	0	1	0	0	0.0	0.0	0	0	0	0	0
11/06	L.A. Chargers	0	0	0	0	0	0.0	0.0	0	0	0	0	1					N	OT ON ROSTE	ER									0	NINAC	TIVE LIS	ST				
11/10	at Carolina	3	0	3	0	0	0.0	0.0	0	0	0	0	0					N	OT ON ROSTE	ER										INAC	TIVE					
11/20	Chicago	0	2	2	0	0	0.0	0.0	0	0	0	1	0					N	OT ON ROSTE	ER					0	0	0	0	0	0.0	0.0	0	0	0	0	0
11/27	at Washington	0	3	3	0	0	0.0	0.0	0	0	0	0	0					N	OT ON ROSTE			0	0	0	0	0	0.0	0.0	0	0	0	0	0			
12/04	Pittsburgh	2	0	2	0	0	0.0	0.0	0	0	0	0	0					N	OT ON ROSTE	ER					0	0	0	0	0	0.0	0.0	0	0	0	0	0
12/18	at New Orleans																																			
12/24	at Baltimore																																			
01/01	Arizona																																			
01/08	Tampa Bay											0 0 0 0 0 0 0 0 0 0 0 0 0 0 0 0 0 0 0																								
TOTALS		9	10	19	0	0	0.0	0.0	0	0	0	1	1	6	1	7	0	0	0.0 0.0	0	0	0	0	0	4	3	7	0	0	0.0	0.0	0	0	0	0	0

						AN	ıтн	ONY	RUSI	<u> </u>										мік	E FORE	2									1/	ALEN D	ALT	ON .			
DATE	OPP.	S	A	TK	TFL	TFL Y	ш	K SK'	/ IN	ıΤ	FR	FF	PR	PD	s	A	TK	TFL	TFL . Y	SK	: SKY	INT	FR	FF	PR	PD	s	A	TK	TFL	TFI Y		SKY	INT	FR	FF	PR
09/11	New Orleans	0	1	1	0	0	0	.0 0.0	0)	0	0	0	0	1	2	3	0	0	0.0	0.0	0	0	0	0	0						NOT ON	ROSTE	R			
09/18	at L.A. Rams	0	1	1	0	0	0	.0 0.0	0)	0	0	0	0	0	1	1	0	0	0.0	0.0	0	0	0	0	0						NOT ON	ROSTE	R			
09/25	at Seattle	1	1	2	0	0	0	.0 0.0	0)	0	0	0	0	1	0	1	0	0	0.0	0.0	0	0	0	1	0						NOT ON	ROSTE	R			
10/02	Cleveland	2	1	3	0	0	0	.0 0.0	0)	0	0	0	0	0	1	1	0	0	0.0	0.0	0	0	0	0	0						NOT ON	ROSTE	R			
10/09	at Tampa Bay		•				NOT	ON ROS	TER						0	0	0	0	0	0.0	0.0	0	0	0	0	0						NOT ON	ROSTE	R			
10/16	San Francisco						NOT	ON ROS	TER						1	1	2	1	0	0.0	0.0	0	0	0	0	0						NOT ON	ROSTE	R			
10/23	at Cincinnati						NOT	ON ROS	TER						0	0	0	0	0	0.0	0.0	0	0	0	0	0						PRACTICE	SQUA	D			
10/30	Carolina						NOT	ON ROS	TER						0	0	0	0	0	0.0	0.0	0	0	0	0	0						PRACTICE	SQUA	Ф			
11/06	L.A. Chargers						NOT	ON ROS	TER						0	0	0	0	0	0.0	0.0	0	0	0	0	0	1	2	3	0	0	0.0	0.0	0	0	0	0
11/10	at Carolina						NOT	ON ROS	TER						0	0	0	0	0	0.0	0.0	0	0	0	0	0	1	1	2	0	0	0.0	0.0	0	0	0	0
11/20	Chicago						NOT	ON ROS	TER						0	0	0	0	0	0.0	0.0	0	0	0	0	0	0	1	1	0	0	0.0	0.0	0	0	0	0
11/27	at Washington						NOT	ON ROS	TER						0	0	0	0	0	0.0	0.0	0	0	0	0	0						ON INAC	TIVE LIS	ST			
12/04	Pittsburgh						NOT	ON ROS	TER						0	0	0	0	0	0.0	0.0	0	0	0	0	0						ON INAC	TIVE LIS	šT			
12/18	at New Orleans																																				
12/24	at Baltimore																																				
01/01	Arizona																																				
01/08	Tampa Bay																																				

																										_											
						MA	TTE	DICKER	tsc	N								QL	INT	TON BE	ш									NA	TEI	LANDM	AN				
DATE		s			TFL		s		ır			FF		D S		TΚ			SK	< SKY				PR					TFL		s		INT		FF	PR	
09/11	New Orleans					- /	NOT	ON ROSTE	ER					0	1	1	0	0	0.0	0.0	0	0	0	0	0	0	0	0	0	0	0	.0 0.0	0	0	0	0	0
09/18	at L.A. Rams					- /	NOT	ON ROSTE	ER									0	INA	CTIVELIS	ī					0	0	0	0	0	0	.0 0.0	0	0	0	0	0
09/25	at Seattle					- /	NOT	ON ROSTE	ER									0	INA	CTIVELIS	Ţ					0	1	1	0	0	0	.0 0.0	0	0	0	0	0
10/02	Cleveland					- /	NOT	ON ROSTE	ER									0	INA	CTIVELIS	T					0	0	0	0	0	0	.0 0.0	0	0	0	0	0
10/09	at Tampa Bay					- /	NOT	ON ROSTE	ER					0	0	0	0	0	0.0	0.0	0	0	0	0	0	0	0	0	0	0	0	.0 0.0	0	0	0	0	0
10/16	San Francisco					- /	NOT	ON ROSTE	ER					1	0	1	1	2	0.0	0.0	0	0	0	0	0	0	0	0	0	0	0	.0 0.0	0	0	0	1	0
10/23	at Cincinnati					- /	NOT	ON ROSTE	ER					Т		_		0	INA	CTIVELIS	Ţ					0	0	0	0	0	0	.0 0.0	0	0	0	0	0
10/30	Carolina					0	IN IN	ACTIVE LI	ST									0	INA	ICTIVE LIS	Ţ									0	N IN	ACTIVE LIS	ST .				
11/06	L.A. Chargers					0	IN IN	ACTIVE LI	ST									N	070	IN ROSTE	2					Г				0	N IN	ACTIVE LIS	ST .				
11/10	at Carolina					0	IN IN	ACTIVE LI	ST					T	_			Pi	АСТІ	ICE SQUA	D									Т	IN	ACTIVE	Т				Т
11/20	Chicago					0	IN IN	ACTIVE LI	ST									Pi	АСТІ	ICE SQUA	D									0	N IN	ACTIVE LIS	ST .				
11/27	at Washington	0	0	0	0	0	0.	0.0	0) ()	0	0 (0				Pi	АСТІ	ICE SQUA	D					Г			Т	0	N IN	ACTIVE LIS	ST .	Т			
12/04	Pittsburgh	0	2	2	0	0	0.	.0 0.0	4) ()	0	0 (0				Pi	ACTI	ICE SQUA	D									0	N IN	ACTIVE LIS	ST .				
12/18	at New Orleans								_			_														Г			П	Т				П			
12/24	at Baltimore													T	_																						
01/01	Arizona						П																														
01/08	Tampa Bay																																				
TOTALS		0	2	2	0	0	0.	.0 0.0	ı) (0	0 (0 1		2	1	2	0.0	0.0	0	0	0	0	0	0	1	1	0	0	0	.0 0.0	0	0	0	1	0

INDIVIDUAL GXG STATS: PASSING

				202	2 REGULAR S	EASON INDI	VIDUAL GAN	IE-BY-GAM	E STATS					
PASSING	<u>G:</u>						MA	RCUS MARI	<u>IOTA</u>					
DATE		ATT												
09/11	New Orleans	33	20	215	60.6%	6.5	10.8	0	0.0%	0	0.0%	31	0/0	79.7
09/18	at L.A. Rams	26	17	196	65.4%	7.5	11.5	2	7.7%	2	7.7%	39	3/25	81.6
09/25	at Seattle	20	13	229	65.0%	11.5	17.6	1	5.0%	1	5.0%	30	3/22	99.8
10/02	Cleveland	19	7	139	36.8%	7.3	19.9	0	0.0%	1	5.3%	42	1/8	41.3
10/09	at Tampa Bay	25	14	147	56.0%	5.9	10.5	1	4.0%	0	0.0%	20	5/37	86.6
10/16	San Francisco	14	13	129	92.9%	9.2	9.9	2	14.3%	0	0.0%	37	2/8	144.6
10/23	at Cincinnati	13	8	124	61.5%	9.5	15.5	1	7.7%	0	0.0%	75t	3/17	118.8
10/30	Carolina	28	20	253	71.4%	9.0	12.7	3	10.7%	2	7.1%	47t	2/14	105.2
11/06	L.A. Chargers	23	12	129	52.2%	5.6	10.8	0	0.0%	0	0.0%	24	2/15	68.9
11/10	at Carolina	30	19	186	63.3%	6.2	9.8	2	6.7%	1	3.3%	28	5/33	89.0
11/20	Chicago	20	13	131	65.0%	6.6	10.1	1	5.0%	0	0.0%	19	0/0	100.2
11/27	at Washington	25	15	174	60.0%	7.0	11.6	1	4.0%	1	4.0%	45	1/9	77.8
12/04	Pittsburgh	24	13	167	54.2%	7.0	12.8	1	4.2%	1	4.2%	37	1/7	72.7
12/18	at New Orleans													
12/24	at Baltimore													
01/01	Arizona													
01/08	Tampa Bay													
TOTALS		300	184	2 219	61.3%	7.4	121	15	5.0%	9	3.0%	75T	28/195	88.2

PASSIN	<u>G:</u>						DES	MOND RID	DER				
		ATT											
09/11	New Orleans						DID N	OT PLAY (NON-II	JURY)				
09/18	at L.A. Rams						DID N	T PLAY (NON-II	JURY)				
09/25	at Seattle						DID N	OT PLAY (NON-II	JURY)				
10/02	Cleveland						DID N	OT PLAY (NON-II	JURY)				
10/09	at Tampa Bay						DID N	OT PLAY (NON-II	JURY)				
10/16	San Francisco						DID N	OT PLAY (NON-II	JURY)				
10/23	at Cincinnati						DID N	OT PLAY (NON-II	JURY)				
10/30	Carolina						DID N	OT PLAY (NON-II	JURY)				
11/06	L.A. Chargers						DID N	OT PLAY (NON-II	JURY)				
11/10	at Carolina						DID N	OT PLAY (NON-II	JURY)				
11/20	Chicago						DID N	OT PLAY (NON-II	JURY)				
11/27	at Washington						DID N	OT PLAY (NON-II	JURY)				
12/04	Pittsburgh						DID N	OT PLAY (NON-II	JURY)				
12/18	at New Orleans												
12/24	at Baltimore												
01/01	Arizona												
01/08	Tampa Bay												
TOTAL!	5	0	0	0	0.0%	0.0	0.0	0	0.0%	0	0.0%	 0/0	0.0

INDIVIDUAL GXG STATS: RUSHING

					2022 REG	ULAR SEAS	ON INDIV	IDUAL GAN	IE-BY-GAM	E STATS						
RUSHIN	<u>IG:</u>		<u>T</u>	LER ALLGE	IER			CORDA	RRELLE PAT	TERSON			MAI	RCUS MARI	OTA	
DATE		NO.					NO.					NO.				
09/11	New Orleans			ON INACTIVE LIS	īT		22	120	5.5	15	1	12	72	6.0	16	1
09/18	at L.A. Rams	10	30	3.0	9	0	10	41	4.1	11	0	6	16	2.7	10	0
09/25	at Seattle	6	25	4.2	7	0	17	141	8.3	40	1	7	4	0.6	6	1
10/02	Cleveland	10	84	8.4	42	0	9	38	4.2	13t	1	5	3	0.6	8	0
10/09	at Tampa Bay	13	45	3.5	17	0			NJURED RESERV	E		7	61	8.7	23	0
10/16	San Francisco	15	51	3.4	8	0		1	NJURED RESERV	E		6	50	8.3	20	1
10/23	at Cincinnati	16	50	3.1	9	1			NJURED RESERV	E		6	31	5.2	11	0
10/30	Carolina	14	39	2.8	13	0			NJURED RESERV	E		6	43	7.2	30	0
11/06	L.A. Chargers	10	99	9.9	44	0	13	44	3.4	7	2	5	24	4.8	6	0
11/10	at Carolina	8	20	2.5	6	0	5	18	3.6	9	0	3	43	14.3	26	0
11/20	Chicago	8	55	6.9	26	0	10	52	5.2	17	0	13	25	1.9	10t	1
11/27	at Washington	11	54	4.9	15	0	11	52	4.7	21	0	6	49	8.2	14	0
12/04	Pittsburgh	10	52	5.2	20	0	11	60	5.5	22	0	3	17	5.7	9	0
12/18	at New Orleans															
12/24	at Baltimore															
01/01	Arizona															
01/08	Tampa Bay															
TOTAL	_	121	604	4.6	4.4	1	100	ECC	E 2	40	E	O.E.	420	E 2	20	4

RUSHIN	IG:		<u>C</u>	LEB HUNTI	LEY			AV	ERY WILLIA	.MS			OLAN	IIDE ZACCH	IEAUS	
		NO.					NO.					NO.				
09/11	New Orleans			PRACTICE SQUA	D		2	7	3.5	5	0	0	0	0.0		0
09/18	at L.A. Rams			PRACTICE SQUA	D		0	0	0.0		0	0	0	0.0		0
09/25	at Seattle			PRACTICE SQUA	D		1	9	9.0	9	0	0	0	0.0		0
10/02	Cleveland	10	56	5.6	14	1	1	21	21.0	21	0	0	0	0.0		0
10/09	at Tampa Bay	8	34	4.3	22	0	3	11	3.7	8t	1	0	0	0.0		0
10/16	San Francisco	16	59	3.7	16	0	2	6	3.0	3	0	0	0	0.0		0
10/23	at Cincinnati	6	22	3.7	10	0	1	4	4.0	4	0	0	0	0.0		0
10/30	Carolina	16	91	5.7	30	0	0	0	0.0		0	1	-6	-6.0	-6	0
11/06	L.A. Chargers	7	34	4.9	9	0	0	0	0.0		0	0	0	0.0		0
11/10	at Carolina	5	32	6.4	15	0	4	25	6.3	12	0	0	0	0.0		0
11/20	Chicago	1	4	4.0	4	0	0	0	0.0		0	1	13	13.0	13	0
11/27	at Washington	1	12	12.0	12	0	0	0	0.0		0	0	0	0.0		0
12/04	Pittsburgh	4	17	4.3	6	0	0	0	0.0		0	0	0	0.0		0
12/18	at New Orleans															
12/24	at Baltimore															
01/01	Arizona															
01/08	Tampa Bay															
	_									0.4					40	

RUSHING:				KEITH SMITH	!			<u>D/</u>	AMIEN WILLIA	MS_	
							NO.				
09/11	New Orleans	0	0	0.0		0	2	2	1.0	2	0
09/18	at L.A. Rams	0	0	0.0		0			INJURED RESERVE		
09/25	at Seattle	0	0	0.0		0			INJURED RESERVE		
10/02	Cleveland	0	0	0.0		0			INJURED RESERVE		
10/09	at Tampa Bay	0	0	0.0		0			INJURED RESERVE		
10/16	San Francisco	1	2	2.0	2	0			INJURED RESERVE		
10/23	at Cincinnati	0	0	0.0		0			INJURED RESERVE		
10/30	Carolina	0	0	0.0		0			INJURED RESERVE		
11/06	L.A. Chargers	0	0	0.0		0			INJURED RESERVE		
11/10	at Carolina	0	0	0.0		0			INJURED RESERVE		
11/20	Chicago	0	0	0.0		0			INJURED RESERVE		
11/27	at Washington	0	0	0.0		0			INJURED RESERVE		
12/04	Pittsburgh	0	0	0.0		0			INJURED RESERVE		
12/18	at New Orleans										
12/24	at Baltimore										
01/01	Arizona										
01/08	Tampa Bay										
TOTALS		1	2	2.0	2	0	2	2	1.0	2	0

INDIVIDUAL GXG STATS: RECEIVING

					2022 REG	ULAR SEAS	ON INDIVI	DUAL GAM	E-BY-GAM	E STATS						
RECEIVI	NG:		DR	AKE LOND	<u>ON</u>			OLAN	IIDE ZACCE	HEAUS				KYLE PITTS		
DATE		NO.					NO.					NO.				
09/11	New Orleans	5	74	14.8	31	0	4	49	12.3	22	0	2	19	9.5	11	0
09/18	at L.A. Rams	8	86	10.8	22	1	2	21	10.5	11t	1	2	19	9.5	13	0
09/25	at Seattle	3	54	18.0	30	1	2	49	24.5	26	0	5	87	17.4	28	0
10/02	Cleveland	2	17	8.5	10	0	2	55	27.5	42	0	1	25	25.0	25	0
10/09	at Tampa Bay	4	35	8.8	15	0	2	39	19.5	20	1			ON INACTIVE LIS	Т	
10/16	San Francisco	3	40	13.3	20	0	4	58	14.5	37	0	3	19	6.3	7t	1
10/23	at Cincinnati	1	9	9.0	9	0	3	31	10.3	12	0	3	9	3.0	7	0
10/30	Carolina	4	31	7.8	17	0	1	10	10.0	10	0	5	80	16.0	33	1
11/06	L.A. Chargers	3	23	7.7	12	0	2	19	9.5	15	0	2	27	13.5	18	0
11/10	at Carolina	5	38	7.6	14	1	2	34	17.0	28	0	2	28	14.0	18	0
11/20	Chicago	1	2	2.0	2t	1	1	9	9.0	9	0		-	NJURED RESERV	E	
11/27	at Washington	2	29	14.5	22	0	5	91	18.2	45	0		1	NJURED RESERV	E	
12/04	Pittsburgh	6	95	15.8	37	0	2	13	6.5	10	0		1	NJURED RESERV	E	
12/18	at New Orleans															
12/24	at Baltimore	re														
01/01	Arizona															
01/08 Tampa Bay																
TOTALS				11.2				470	140	AE			212	12.5		

RECEIVI	NC.			4.44EDE DV	200			MILL	DADEL IIO	DCF			-	UED ALLCE	IED.	
KECEIVI			ח	AMIERE BY	<u>KD</u>			KHA	ADAREL HO	DGE			11	LER ALLGE	EK	
DATE	OPP.	NO.	YDS	AVG	LG	TD	NO.	YDS	AVG	LG		NO.	YDS	AVG	LG	TD
09/11	New Orleans			ON INACTIVE LIS	īT		3	38	12.7	18	0			ON INACTIVE LIS	iT	
09/18	at L.A. Rams			ON INACTIVE LIS	iT .		2	57	28.5	39	0	0	0	0.0		0
09/25	at Seattle			ON INACTIVE LIS	īT		0	0	0.0		0	1	5	5.0	5	0
10/02	Cleveland	0	0	0.0		0	0	0	0.0		0	1	20	20.0	20	0
10/09	at Tampa Bay	0	0	0.0		0	3	33	11.0	13	0	0	0	0.0		0
10/16	San Francisco	0	0	0.0		0	0	0	0.0		0	0	0	0.0		0
10/23	at Cincinnati	1	75	75.0	75t	1	0	0	0.0		0	0	0	0.0		0
10/30	Carolina	3	67	22.3	47t	1	0	0	0.0		0	3	46	15.3	25t	1
11/06	L.A. Chargers	0	0	0.0		0	1	19	19.0	19	0	1	24	24.0	24	0
11/10	at Carolina	3	58	19.3	21	0	2	37	18.5	25t	1	3	-17	-5.7	-5	0
11/20	Chicago	2	29	14.5	19	0	1	13	13.0	13	0	1	9	9.0	9	0
11/27	at Washington	0	0	0.0		0	0	0	0.0		0	0	0	0.0		0
12/04	Pittsburgh	1	12	12.0	12	0	0	0	0.0		0	0	0	0.0		0
12/18	at New Orleans															
12/24	at Baltimore															
01/01	Arizona															
01/08	Tampa Bay															

RECEIVI	NG:		ANT	THONY FIRE	SER			<u>P.</u>	ARKER HES	<u>SE</u>			CORDA	RRELLE PAT	TERSON	
DATE	OPP.	NO.	YDS	AVG	LG	TD	NO.	YDS	AVG	LG	TD	NO.	YDS	AVG	LG	TD
09/11	New Orleans			PRACTICE SQUAL			1	5	5.0	5	0	3	16	5.3	10	0
09/18	at L.A. Rams	0	0	0.0		0	1	5	5.0	5	0	0	0	0.0		0
09/25	at Seattle	1	22	22.0	22	0	0	0	0.0		0	1	12	12.0	12	0
10/02	Cleveland	0	0	0.0		0	1	22	22.0	22	0	0	0	0.0		0
10/09	at Tampa Bay	1	11	11.0	11	0	1	9	9.0	9	0			NJURED RESERV	Ε	
10/16	San Francisco			ON INACTIVE LIS	т		0	0	0.0		0		-	NJURED RESERV	Ε	
10/23	at Cincinnati			ON INACTIVE LIS	т		0	0	0.0		0		-	NJURED RESERV	Ε	
10/30	Carolina		-	ON INACTIVE US	Т		1	9	9.0	9	0		1	NJURED RESERV	Ε	
11/06	L.A. Chargers		-	ON INACTIVE US	Т		0	0	0.0		0	- 1	9	9.0	9	0
11/10	at Carolina			INACTIVE			0	0	0.0		0	- 1	2	2.0	2	0
1/20	Chicago			ON INACTIVE LIS	т		0	0	0.0		0	2	7	3.5	9	0
11/27	at Washington	1	16	16.0	16	0	1	9	9.0	9	0	3	19	6.3	15	0
2/04	Pittsburgh	2	24	12.0	15	0	1	16	16.0	16	0	0	0	0.0		0
2/18	at New Orleans															
2/24	at Baltimore															
01/01	Arizona															
01/08	Tampa Bay															
TOTALS		5	73	14.6	22	0	7	75	10.7	22	0	11	65	5.9	15	0

INDIVIDUAL GXG STATS: RECEIVING

RECEIVI	NG:		<u>M</u>	YCOLE PRUI	П			AV	ERY WILLIA	MS			BRY	AN EDWA	RDS	
DATE	OPP.	NO.	YDS	AVG	LG	TD	NO.	YDS	AVG	LG	TD	NO.	YDS	AVG	LG	TD
09/11	New Orleans			PRACTICE SQUA	D		1	8	8.0	8	0	0	0	0.0		0
09/18	at L.A. Rams			PRACTICE SQUA	D		1	6	6.0	6	0	1	2	2.0	2	0
09/25	at Seattle			PRACTICE SQUA	D		0	0	0.0		0		(ON INACTIVE LIS	T	
10/02	Cleveland			PRACTICE SQUA	D		0	0	0.0		0		(ON INACTIVE LIS	T	
10/09	at Tampa Bay			PRACTICE SQUA	D		2	10	5.0	10	0	1	10	10.0	10	0
10/16	San Francisco	1	2	2.0	2t	1	1	2	2.0	2	0	0	0	0.0		0
10/23	at Cincinnati	0	0	0.0		0	0	0	0.0		0	0	0	0.0		0
10/30	Carolina	0	0	0.0		0	2	7	3.5	8	0	1	3	3.0	3	0
11/06	L.A. Chargers	1	6	6.0	6	0	1	2	2.0	2	0			ON INACTIVE LIS	T	
11/10	at Carolina	1	6	6.0	6	0	0	0	0.0		0	0	0	0.0		0
11/20	Chicago	1	17	17.0	17	0	0	0	0.0		0			ON INACTIVE LIS	Т	
11/27	at Washington	2	9	4.5	5	1	0	0	0.0		0			NOT ON ROSTER	1	
12/04	Pittsburgh	1	7	7.0	7t	1	0	0	0.0		0			NOT ON ROSTER	1	
12/18	at New Orleans															
12/24	at Baltimore															
01/01	Arizona															
01/08	Tampa Bay															-
TOTALS		7	47	6.7	17	3	8	35	4.4	10	0	3	15	5.0	10	0

RECEIV	ING:		<u> </u>	EITH SMIT	<u>H</u>			<u>CA</u>	LEB HUNTL	.EY	
DATE	OPP.	NO.	YDS	AVG	LG	TD	NO.	YDS	AVG	LG	TD
09/11	New Orleans	0	0	0.0		0		,	RACTICE SQUA	D	
09/18	at L.A. Rams	0	0	0.0		0		,	RACTICE SQUA	D	
09/25	at Seattle	0	0	0.0		0		,	RACTICE SQUA	D	
10/02	Cleveland	0	0	0.0		0	0	0	0.0		0
10/09	at Tampa Bay	0	0	0.0		0	0	0	0.0		0
10/16	San Francisco	1	8	8.0	8	0	0	0	0.0		0
10/23	at Cincinnati	0	0	0.0		0	0	0	0.0		0
10/30	Carolina	0	0	0.0		0	0	0	0.0		0
11/06	L.A. Chargers	0	0	0.0		0	0	0	0.0		0
11/10	at Carolina	0	0	0.0		0	0	0	0.0		0
11/20	Chicago	0	0	0.0		0	1	2	2.0	2	0
11/27	at Washington	0	0	0.0		0	1	1	1.0	1	0
12/04	Pittsburgh	0	0	0.0		0	0	0	0.0		0
12/18	at New Orleans										
12/24	at Baltimore										
01/01	Arizona										
01/08	Tampa Bay										
TOTALS		1	8	8.0	8	0	2	3	1.5	2	0

INDIVIDUAL GXG STATS: PUNT RETURNS

			2022 REGULAR SEAS	ON INDIVIDUAL GAME-BY-	GAME STATS		
PUNT R	ETURNS:			AVERY V	VILLIAMS		
DATE							TD
09/11	New Orleans	3	42	14.0	18	2	0
09/18	at L.A. Rams	0	0	0.0	0	0	0
09/25	at Seattle	1	6	6.0	6	0	0
10/02	Cleveland	1	18	18.0	18	0	0
10/09	at Tampa Bay	1	28	28.0	28	2	0
10/16	San Francisco	2	48	24.0	29	0	0
10/23	at Cincinnati	2	64	32.0	56	0	0
10/30	Carolina	1	19	19.0	19	2	0
11/06	L.A. Chargers	0	0	0.0	0	3	0
11/10	at Carolina	2	23	11.5	14	0	0
11/20	Chicago	3	31	10.3	13	1	0
11/27	at Washington	0	0	0.0	0	2	0
12/04	Pittsburgh	0	0	0.0	0	1	0
12/18	at New Orleans						
12/24	at Baltimore						
01/01	Arizona						
01/08	Tampa Bay				•	•	

INDIVIDUAL GXG STATS: KICKOFF RETURNS

					20	22 REGU	LAR SEAS	ON INDI	VIDUAL G	AME-BY-	GAME S	TATS							
KICKOF	F RETURNS:			AVERY V	VILLIAMS				COR	DARRELL	E PATTE	RSON				KEITH	SMITH		
DATE		NO.						NO.						NO.					TD
09/11	New Orleans	0	0	0.0	0	0	0	0	0	0.0	0	0	0	0	0	0.0	0	0	0
09/18	at L.A. Rams	0	0	0.0	0	0	0	1	27	27.0	27	0	0	0	0	0.0	0	0	0
09/25	at Seattle	0	0	0.0	0	0	0	0	0	0.0	0	0	0	0	0	0.0	0	0	0
10/02	Cleveland	0	0	0.0	0	0	0	0	0	0.0	0	0	0	0	0	0.0	0	0	0
10/09	at Tampa Bay	3	69	23.0	30	0	0			INJURED	RESERVE			0	0	0.0	0	0	0
10/16	San Francisco	1	28	28.0	28	0	0			INJURED	RESERVE			0	0	0.0	0	0	0
10/23	at Cincinnati	0	0	0.0	0	0	0			INJURED	RESERVE			0	0	0.0	0	0	0
10/30	Carolina	4	74	18.5	26	0	0			INJURED	RESERVE			0	0	0.0	0	0	0
11/06	L.A. Chargers	0	0	0.0	0	0	0	0	0	0.0	0	0	0	0	0	0.0	0	0	0
11/10	at Carolina	0	0	0.0	0	0	0	3	85	28.3	32	0	0	1	11	11.0	11	0	0
11/20	Chicago	0	0	0.0	0	0	0	3	147	49.0	103t	0	1	0	0	0.0	0	0	0
11/27	at Washington	1	19	19.0	19	0	0	1	9	9.0	9	0	0	0	0	0.0	0	0	0
12/04	Pittsburgh	2	45	22.5	25	0	0	0	0	0.0	0	0	0	1	10	10.0	10	0	0
12/18	at New Orleans																		
12/24	at Baltimore																		
01/01	Arizona																		
01/08	Tampa Bay																		

INDIVIDUAL GXG STATS: FIELD GOALS

				2022 REGULAR	SEASON INDIVID	UAL GAME-BY	-GAME STATS				
FIELD G	OALS:					YOUNG	HOE KOO				
DATE		0-19						FGM			LG
09/11	New Orleans	0/0	1/1	0/0	1/1	2/3	4/5	4	5	80.0%	54
09/18	at L.A. Rams	0/0	1/1	0/0	0/1	0/0	1/2	1	2	50.0%	26
09/25	at Seattle	0/0	0/0	0/0	1/1	1/1	2/2	2	2	100.0%	54
10/02	Cleveland	0/0	1/1	1/1	1/1	0/0	3/3	3	3	100.0%	45
10/09	at Tampa Bay	0/0	0/0	0/0	0/0	0/1	0/1	0	1	0.0%	0
10/16	San Francisco	0/0	0/0	0/0	0/0	0/0	0/0	0	0	0.0%	0
10/23	at Cincinnati	0/0	0/0	0/0	1/1	0/0	1/1	1	1	100.0%	43
10/30	Carolina	0/0	0/0	2/2	1/1	0/0	3/3	3	3	100.0%	41
11/06	L.A. Chargers	0/0	1/1	0/0	0/0	0/1	1/2	1	2	50.0%	29
11/10	at Carolina	0/0	0/0	1/1	0/0	0/0	1/1	1	1	100.0%	33
11/20	Chicago	0/0	0/0	0/0	1/1	1/1	2/2	2	2	100.0%	53
11/27	at Washington	0/0	0/0	0/0	2/2	0/1	2/3	2	3	66.7%	48
12/04	Pittsburgh	0/0	1/1	0/0	0/0	2/2	3/3	3	3	100.0%	51
12/18	at New Orleans										
12/24	at Baltimore										
01/01	Arizona										
01/08	Tampa Bay										

INDIVIDUAL GXG STATS: SPECIAL TEAMS

			20	22 REGULAR	SEASON IN	DIVIDUAL SPEC	IAL TEAMS G	AME-BY-GAN	IE STATS				
			MIKE FORD			ERIK HARRIS		<u>KI</u>	HADAREL HOD	GE	11	ROY ANDERS	<u>EN</u>
DATE		TKL			TKL			TKL			TKL		
09/11	New Orleans	0	0	0	0	0	0	0	0	0	0	0	0
09/18	at L.A. Rams	1	0	1	0	0	0	0	0	0	1	0	1
09/25	at Seattle	0	1	1	0	1	1	0	0	0	0	0	0
10/02	Cleveland	1	0	1	1	1	2	0	0	0	0	1	1
10/09	at Tampa Bay	0	0	0	0	0	0	1	0	1	1	0	1
10/16	San Francisco	0	0	0		ON INACTIVE LIST		0	1	1	1	0	1
10/23	at Cincinnati	0	0	0	0	0	0	2	0	2	0	0	0
10/30	Carolina	1	0	1	1	0	1	0	0	0	0	0	0
11/06	L.A. Chargers	0	1	1		ON INACTIVE LIST	-	0	0	0	0	0	0
11/10	at Carolina	0	0	0		INACTIVE		0	0	0	0	0	0
11/20	Chicago	0	0	0	1	0	1	0	0	0	0	0	0
11/27	at Washington	0	0	0	0	0	0	0	0	0	0	0	0
12/04	Pittsburgh	1	0	1	0	0	0	1	0	1	0	0	0
12/18	at New Orleans												
12/24	at Baltimore												
01/01	Arizona												
01/08	Tampa Bay												
TOTALS		4	2	6	3	2	5	4	1	5	3	1	4

		<u>N</u>	ICK KWIATKOS	<u>KI</u>	<u>0</u>	EAN MARLO	<u>VE</u>	DE	ANGELO MALO	ONE	<u>JA</u>	YLINN HAWK	INS
		TKL			TKL			TKL			TKL		
09/11	New Orleans		ON INACTIVE LIST		1	0	1		ON INACTIVE LIST		0	0	0
09/18	at L.A. Rams		ON INACTIVE LIST		0	0	0	0	0	0	0	0	0
09/25	at Seattle		ON INACTIVE LIST		0	2	2	0	0	0	0	0	0
10/02	Cleveland		ON INACTIVE LIST		0	0	0	0	1	1	0	0	0
10/09	at Tampa Bay		ON INACTIVE LIST		0	0	0		ON INACTIVE LIST		1	0	1
10/16	San Francisco	1	0	1	0	1	1	0	0	0	0	0	0
10/23	at Cincinnati	1	0	1	0	0	0	0	1	1	1	0	1
10/30	Carolina	0	0	0	0	0	0	0	0	0		ON INACTIVE LIST	
11/06	L.A. Chargers	1	2	3		NOT ON ROSTER		0	0	0	0	0	0
11/10	at Carolina	0	0	0		NOT ON ROSTER		1	0	1	0	0	0
11/20	Chicago	0	0	0		NOT ON ROSTER		0	0	0	0	0	0
11/27	at Washington	0	0	0		NOT ON ROSTER		1	0	1	0	0	0
12/04	Pittsburgh	0	0	0		NOT ON ROSTER		0	0	0	0	0	0
12/18	at New Orleans												
12/24	at Baltimore												
01/01	Arizona												
01/08	Tampa Bay												

		<u>A</u>	VERY WILLIA	<u>ws</u>	LIA	M MCCULLO	JGH	!	SAIAH OLIVE	2		KEITH SMITH	
		TKL			TKL			TKL			TKL		
09/11	New Orleans	0	0	0	0	0	0		INJURED RESERVE		0	0	0
09/18	at L.A. Rams	0	1	1	0	0	0		INJURED RESERVE		0	0	0
09/25	at Seattle	0	0	0	0	0	0		INJURED RESERVE		0	0	0
10/02	Cleveland	0	1	1	0	0	0		INJURED RESERVE		0	0	0
10/09	at Tampa Bay	0	0	0	0	0	0		INJURED RESERVE		0	0	0
10/16	San Francisco	0	0	0	0	0	0	1	0	1	0	0	0
10/23	at Cincinnati	0	0	0	0	0	0	0	0	0	0	0	0
10/30	Carolina	0	0	0	1	0	1	0	0	0	0	0	0
11/06	L.A. Chargers	0	0	0	0	1	1	0	0	0	1	0	1
11/10	at Carolina	0	0	0	0	0	0	0	0	0	0	0	0
11/20	Chicago	0	0	0	0	0	0	0	0	0	0	0	0
11/27	at Washington	0	0	0	0	0	0	0	0	0	0	0	0
12/04	Pittsburgh	0	0	0	0	0	0	0	0	0	0	0	0
12/18	at New Orleans												
12/24	at Baltimore												
01/01	Arizona												
01/08	Tampa Bay												
TOTAL	;												

INDIVIDUAL GXG STATS: SPECIAL TEAMS

			RICHIE GRANT			DARREN HALI		<u>F</u>	ELEIPE FRANK	<u>.s</u>	1	TYLER ALLGEIE	R
DATE		TKL			TKL			TKL			TKL		
09/11	New Orleans	0	0	0	0	0	0	DID	NOT PLAY (NON-IN	IURY)		ON INACTIVE LIST	
09/18	at L.A. Rams	0	0	0	0	0	0		ON INACTIVE LIST		0	0	0
09/25	at Seattle	0	0	0	0	0	0	0	0	0	0	0	0
10/02	Cleveland	0	0	0	0	0	0	0	0	0	0	0	0
10/09	at Tampa Bay	0	0	0	0	0	0	0	0	0	0	0	0
10/16	San Francisco	0	0	0	0	0	0	0	0	0	0	0	0
10/23	at Cincinnati	0	0	0	0	0	0	1	0	1	0	0	0
10/30	Carolina	1	0	1	0	0	0	0	0	0	0	0	0
11/06	L.A. Chargers	0	0	0	0	0	0	0	0	0	1	0	1
11/10	at Carolina	0	0	0	0	0	0		INACTIVE		0	0	0
11/20	Chicago	0	0	0	0	0	0		ON INACTIVE LIST		0	0	0
11/27	at Washington	0	0	0	1	0	1	0	0	0	0	0	0
12/04	Pittsburgh	0	0	0	0	0	0	0	0	0	0	0	0
12/18	at New Orleans												
12/24	at Baltimore												
01/01	Arizona												
01/08	Tampa Bay												
TOTALS		1	0	1	1	0	1	1	0	1	1	0	1

SCORING DRIVES FALCONS 2022 REGULAR SEASON SCORING DRIVES

			DRI	LUC						
DAT			VE STA	PLA	YAR		FIRST DOW			
E	OPPONENT	ACQUIRED	RT	YS 10	DS	Q TIME	NS	SCORING PLAY	ATL	
09/11	New Orleans	Kickoff Missed FG Punt Punt Kickoff Punt	ATL 25 ATL 34 ATL 18 ATL 39 ATL 25 50 yard	10 9 7 4 5 9	40 66 50 39 75 41	Q1 4:20 Q1 5:30 Q2 2:41 Q2 0:23 Q3 2:26 Q3 4:00	3 6 2 1 4 3	Y. Koo: 54-yard FG Q2: C. Patterson: 5-yard run Y. Koo: 50-yard FG Y. Koo: 40-yard FG M. Mariota: 2-yard run Q4: Y. Koo: 27-yard FG	3 10 13 16 23 26	0 7 7 7 10 10
09 /18	at L.A. Rams	Kickoff Interception Kickoff	ATL 25 LAR 20 ATL 28	11 5 8	67 20 72	Q2 6:46 Q3 3:03 Q4 3:59	3 2 4	Y. Koo: 26-yard FG D. London: 4-yard pass from M. Mariota O. Zaccheaus: 11-yard pass from M. Mariota	3 10 17	14 28 31
09 /25	at Seattle	Kickoff Kickoff Punt Kickoff Kickoff	ATL 25 ATL 25 ATL 11 ATL 25 ATL 25	7 9 9 5	75 52 89 39 75	Q1 3:09 Q1 4:05 Q2 5:31 Q3 5:00 Q3 2:36	6 3 4 3 3	M. Mariota: 1-yard run Y. Koo: 41-yard FG C. Patterson: 17-yard run Y. Koo: 54-yard FG D. London: 14-yard pass from M. Mariota	7 10 17 20 27	3 10 10 20 23
10/ 02	Cleveland	Downs Fumble Kickoff Kickoff Punt	ATL 4 CLE 31 ATL 25 ATL 25 ATL 25 ATL	14 3 10 7 6	84 31 75 73 64	Q1 6:43 Q1 1:32 Q3 5:15 Q4 2:32 Q4 1:07	5 2 6 3 2	Y. Koo: 30-yard FG C. Patterson: 13-yard run Q4: C. Huntley: 5-yard run Y. Koo: 21-yard FG Y. Koo: 45-yard FG	3 10 17 20 23	0 0 13 20 20
10/ 09	at Tampa Bay	Punt Punt	TB 43 ATL 30	6 12	43 70	Q3 3:04 Q4 5:11	3 6	Q4: A. Williams: 8-yard run O. Zaccheaus: 19-yard pass from M. Mariota	7 15	21 21
10/ 16	San Francisco	Kickoff Kickoff Punt	ATL 26 ATL 25 ATL 35	11 11 9	74 75 65	Q1 6:14 Q2 6:10 Q3 5:12	4 6 4	M. Pruitt: 2-yard pass from M. Mariota M. Mariota: 3-yard run K. Pitts: 7-yard pass from M. Mariota	7 15 22	0 14 14
10/23	at Cincinnati	Kickoff Kickoff Punt	ATL 25 ATL 25 CIN 25	16 1 1	75 75 0	Q2 10:09 Q2 0:10 Q2 0:03	8 1 0	T. Allgeier: 1-yard run D. Byrd: 75-yard pass from M. Mariota Y. Koo: 43-yard FG	7 14 17	21 28 28
10/30	Carolina	Punt Punt Kickoff Kickoff Downs Missed FG	ATL 31 ATL 38 ATL 20 ATL 25 CA R 18 ATL 22	10 8 8 4 4 8	69 62 68 75 2 55	Q1 6:02 Q3 4:45 Q4 4:13 Q4 0:52 Q4 1:03 OT 3:59	5 4 2 3 0 2	Q2: K. Pitts: 2-yard pass from M. Mariota T. Allgeier: 25-yard pass from M. Mariota Y. Koo: 30-yard FG D. Byrd: 47-yard pass from M. Mariota Y. Koo: 34-yard FG Y. Koo: 41-yard FG	7 21 24 31 34 37	3 13 21 28 28 28 34

			S	CU	RIN	G DRIV	/FS			
11/ 06	L.A. Chargers	Kickoff Punt Interception	ATL 25	8 14 10	75 70 53	Q1 4:20 Q1 8:22 Q3 4:43	4 5 4	C. Patterson: 1-yard run Y. Koo: 29-yard FG C. Patterson: 3-yard run	7 10 17	0 0 14
11/1 O	at Carolina	Kickoff Punt Punt	ATL 25 CA R 42 ATL 3	8 6 8	60 42 97	Q2 1:47 Q3 2:46 Q4 2:22	4 4 5	Y. Koo: 33-yard FG D. London: 7-yard pass from M. Mariota K. Hodge: 25-yard pass from M. Mariota	3 9 15	13 13 22
11/20	Chicago	Kickoff Kickoff Missed FG Punt Kickoff	ATL 25 0 ATL 46 ATL 39 ATL 25	10 0 7 6 12	75 0 32 61 40	Q1 5:23 Q2 0:13 Q2 1:10 Q3 3:27 Q4 6:29	6 0 1 4 3	D. London: 2-yard pass from M. Mariota C. Patterson: 103-yard run Y. Koo: 40-yard FG M. Mariota: 10-yard run Y. Koo: 53-yard FG	7 14 17 24 27	0 17 17 17 17 24
11/ 27	at Washington	Kickoff Punt Kickoff	ATL 25 ATL 23 ATL 25	11 11 8	46 77 45	Q1 6:53 Q2 6:28 Q3 2:46	3 6 2	Y. Koo: 47-yard FG M. Pruitt: 4-yard pass from M. Mariota Y. Koo: 48-yard FG	3 10 13	0 7 16
12/ 04	Pittsburgh	Kickoff Kickoff Kickoff Punt	ATL 26 ATL 25 ATL 25 ATL 26	8 5 8 16	42 42 75 64	Q2 4:19 Q2 2:01 Q3 4:03 Q4 9:21	3 1 5 4	Y. Koo: 50-yard FG Y. Koo: 51-yard FG M. Pruitt: 7-yard pass from M. Mariota Y. Koo: 28-yard FG	3 6 13 16	6 13 19 19
12/ 18	at New Orleans									
12/ 24	at Baltimore									
01/	Arizona									
01/	Tampa Bay									
	AVG			8.1	57.5	4:00	3.5			
	TOTALS			412	2,931	204:38	177			

OPPONENTS SCORING DRIVES FALCONS OPPONENTS 2022 REGULAR SEASON SCORING DRIVES

DAT			DRI VE STA	DI A	VAD		FIRST DOW			
DAT	OPPONENT	ACQUIRED	RT	YS	DS	QITIME	NS	SCORING PLAY	ATL	OPP
09 /11	New Orleans	Punt Kickoff Kickoff Punt Punt	NO 23 NO 25 NO 25 NO 14 NO 20	5 11 4 8 5	77 44 75 86 47	Q1 2:02 Q3 5:45 Q4 1:29 Q4 3:27 Q4 0:29	2 3 4 5 1	T. Hill: 11-yard run W. Lutz: 49-yard FG M. Thomas: 3-yard pass from J. Winston M. Thomas: 9-yard pass from J. Winston W. Lutz: 51-yard FG	3 16 26 26 26 26	7 10 18 24 27
09 /18	at L.A. Rams	Missed FG Downs Interception Kickoff Kickoff	LAR 34 50 yard line ATL 9 LAR 25 LAR 21	9 8 3 10 13	66 50 9 75 78	Q1 5:10 Q2 4:41 Q2 0:14 Q3 5:38 Q3 6:07	5 4 2 5 4	A. Robinson II: 1-yard pass from M. Stafford D. Henderson Jr.: 8-yard run C. Kupp: 3-yard pass from M. Stafford C. Kupp: 10-yard pass from M. Stafford Q4: M. Gay: 20-yard FG	0 0 3 3 10	7 14 21 28 31
09 /25	at Seattle	Kickoff Kickoff Kickoff Punt Kickoff	SEA 25 SEA 26 SEA 25 SEA 20 SEA 25	11 6 9 12 13	61 74 75 67 68	Q1 4:41 Q1 2:58 Q2 4:14 Q2 2:58 Q3 6:49	4 3 4 4 4	J. Myers: 32-yard FG W. Dissly: 18-yard pass from G. Smith D. Metcalf: 18-yard pass from G. Smith J. Myers: 31-yard FG J. Myers: 25-yard FG	0 7 17 17 20	3 10 17 20 23
10/02	Cleveland	Kickoff Punt Interception Kickoff	CLF	16 13 7 6	75 69 16 75	Q1 8:45 Q2 6:24 Q3 3:51 Q4 3:00	6 3 1 4	Q2: J. Brissett: 4-yard run C. York: 29-yard FG C. York: 45-yard FG N. Chubb: 28-yard run	10 10 10 17	7 10 13 20
10/ 09	at Tampa Bay	Punt Punt Missed FG Punt	TB 12 TB 13 TB 42 TB 26	13 13 4 11	88 84 32 74	Q2 5:21 Q2 4:25 Q2 0:20 Q3 4:19	6 5 2 5	L. Fournette: 1-yard run R. Succop: 21-yard FG R. Succop: 44-yard FG L. Fournette: 1-yard pass from T. Brady	0 0 0	7 10 13 21
10/ 16	San Francisco	Kickoff Punt	SF 21 ATL 32	8 4	79 32	Q1 4:52 Q2 2:09	5 2	Q2: B. Aiyuk: 12-yard pass from J. Garoppolo B. Aiyuk: 14-yard pass from J. Garoppolo	8	7 14
10/23	at Cincinnati	Kickoff Punt Punt Kickoff Punt	CIN 16 CIN 29 CIN 25 CIN 16 CIN 38	4 11 6 7 7	84 71 75 84 62	Q1 2:00 Q1 5:13 Q1 3:20 Q2 3:57 Q3 3:44	3 5 4 4 4	T. Boyd: 60-yard pass from J. Burrow J. Mixon: 1-yard run Q2: J. Chase: 32-yard pass from J. Burrow J. Chase: 41-yard pass from J. Burrow J. Burrow: 1-yard run	0 0 0 7 17	7 14 21 28 35

		OPP	ONE	ENT	S S	CORIN	IG DF	RIVES		
30	Carolina	Punt Kickoff Kickoff Kickoff Kickoff Kickoff	ATL 37 CA R 25 CA R 25 CA R 25 CA R 40 CA R 25	6 12 9 10 7 3	18 75 51 75 60 75	Q1 2:33 Q2 5:22 Q3 3:27 Q3 4:54 Q4 4:27 Q4 0:24	1 5 2 4 3 2	E. Piñeiro: 37-yard FG D. Foreman: 2-yard run E. Piñeiro: 42-yard FG Q4: D. Foreman: 1-yard run D. Foreman: 12-yard run D. Moore: 62-yard pass from P. Walker	0 7 14 21 24 34	3 10 13 21 28 34
11/ 06	L.A. Chargers	Punt Punt Missed FG Fumble	LAC 17 LAC 37 LAC 40 ATL 43	15 10 14 3	83 63 47 24	Q2 8:35 Q2 1:56 Q4 6:45 Q4 0:34	6 5 3 1	A. Ekeler: 2-yard run A. Ekeler: 1-yard pass from J. Herbert C. Dicker: 31-yard FG C. Dicker: 37-yard FG	10 10 17 17	7 14 17 20
11/1	at Carolina	Punt Punt Interception Kickoff Punt Downs	CA R 31 ATL 43 ATL 45 CA R 16 CA R 24 ATL 19	10 2 7 7 11 4	41 43 14 84 54 0	Q1 4:22 Q2 0:52 Q2 2:24 Q3 4:24 Q4 5:25 Q4 1:40	3 1 4 4 0	E. Piñeiro: 46-yard FG L. Shenault Jr.: 41-yard run E. Piñeiro: 49-yard FG D. Foreman: 12-yard run E. Piñeiro: 40-yard FG E. Piñeiro: 37-yard FG	0 0 0 9 9 15	3 10 13 19 22 25
11/20	Chicago	Kickoff Punt Fumble Kickoff	ATL 44 CHI 30 ATL 29 CHI 25	7 7 7 13	44 47 29 75	Q1 3:35 Q2 3:55 Q2 2:53 Q3 8:32	3 2 3 6	D. Mooney: 16-yard pass from J. Fields C. Santos: 41-yard FG J. Fields: 4-yard run Q4: D. Montgomery: 2- yard run	7 7 7 24	7 10 17 24
11/ 27	at Washington	Kickoff Kickoff Punt Kickoff	WA S 26 WA S 29 WA S 40 WA S 25	7 14 11 11	74 59 60 48	Q1 4:21 Q2 6:36 Q3 6:13 Q3 7:12	4 4 5 4	B. Robinson Jr.: 14-yard pass from T. Heinicke J. Slye: 30-yard FG J. Bates: 16-yard pass from T. Heinicke Q4: J. Slye: 45-yard FG	3 10 10 13	7 10 16 19
12/ 04	Pittsburgh	Kickoff Punt Kickoff Kickoff Punt	PIT 25 PIT 14 PIT 25 PIT 25 PIT 10	16 12 4 9 14	47 58 75 45 75	Q1 7:27 Q1 5:23 Q2 2:09 Q2 3:36 Q3 7:36	4 4 2 3 6	M. Wright: 46-yard FG Q2: M. Wright: 46-yard FG C. Heyward: 17-yard pass from K. Pickett M. Wright: 48-yard FG M. Wright: 33-yard FG	0 0 3 6 6	3 6 13 16 19
12/ 18	at New Orleans									
12/ 24	at Baltimore									
01/ 01	Arizona									
01/ 08	Tampa Bay									
	AVG				59.2		3.5			
	TOTALS			519	3,49 5	245:54	208			

SCORING

			(A:	S OF E	DEC 13	3, 202	2, 4:1	5 AM PS	T)					2022 : R	EGULA	R SEASON
					FAI	.CONS					OPP	ONENT	S		POINT	OVERALL
DATE	OPPONENT	W/L/T	1ST	2ND	3RD	4TH	ОТ	TOTAL	1ST	2ND	3RD	4TH	OT	TOTAL	DIFF	RECORD
9/11	New Orleans	L	3	13	7	3		26	7	0	3	17		27	-1	0-1
9/18	at L.A. Rams	L	0	3	7	17		27	7	14	7	3		31	-4	0-2
9/25	at Seattle	W	10	7	10	0		27	10	10	3	0		23	+4	1-2
10/2	Cleveland	W	10	0	0	13		23	0	10	3	7		20	+3	2-2
10/9	at Tampa Bay	L	0	0	0	15		15	0	13	8	0		21	-6	2-3
10/16	San Francisco	W	14	7	7	0		28	0	14	0	0		14	+14	3-3
10/23	at Cincinnati	L	0	17	0	0		17	14	14	7	0		35	-18	3-4
10/30	Carolina	W	0	14	7	13	3	37	3	7	3	21	0	34	+3	4-4
11/6	L.A. Chargers	L	10	0	7	0		17	0	14	0	6		20	-3	4-5
11/10	at Carolina	L	0	3	6	6		15	3	10	6	6		25	-10	4-6
11/20	Chicago	W	7	10	7	3		27	7	10	0	7		24	+3	5-6
11/27	at Washington	L	3	7	3	0		13	7	3	6	3		19	-6	5-7
12/4	Pittsburgh	L	0	6	7	3		16	3	13	3	0		19	-3	5-8
12/18	at New Orleans															
12/24	at Baltimore															
1/1	Arizona															
1/8	Tampa Bay															
	2022 TOTALS	5-8	57	87	68	73	3	288	61	132	49	70	0	312	-24	5-8
	AVG/GAME		4.4	6.7	5.2	5.6	3.0	22.2	4.7	10.2	3.8	5.4	0.0	24.0	-1.8	

TURNOVER CHART 2022 REGULAR SEASON - DEFENSIVE TAKEAWAYS DATE OPPONENT 09/11 New Orleans NO-46 23-10 R. Evans FR (M. Walker FF) 3 Fumble 09/18 at L.A. Rams C. Havward Jr. INT (M. Stafford: touchback) 3-14 ATL-(-5) INT M. Walker INT (M. Stafford) 3 3-28 LA-41 TD D. Hall FR (D. Hall FF) 25-31 LA-40 INT 09/25 at Seattle FOG R. Grant INT (G. Smith) 4 27-23 ATI-6 10/02 Cleveland R. Evans FR (J. Hawkins FF) CLV-29 TD D. Alford INT (J. Brissett) 4 23-20 ATL-26 EOG 10/09 at Tampa Bay None 15-1/ ΔTI -10 10/16 San Francisco I. Oliver INT (J. Garoppolo) 3 Punt J. Hawkins INT (J. Garoppolo) 4 22-14 ATL-31 Punt 10/23 at Cincinnati None 10/30 Carolina L. Carter INT (P. Walker) 14-10 CAR-28 11/06 L.A. Chargers R. Grant INT (J. Herbert) 3 10-14 ATL-37 T. Graham FR (R. Evans FF) 4 17-17 ATL-17 FG 11/10 at Carolina None 11/20 Chicago J. Hawkins INT (J. Fields) 4 27-24 CHI-40 EOG M. Walker INT (T. Heinicke) 10-10 11/27 at Washington ATL-32 Missed FG

None

		2022 REGULAR SEASON - OFFENSIVE GIVEAWA	rs .			
DATE	OPPONENT	TAKEAWAY	QTR.	SCORE	YD-LINE	RESULT
09/11	New Orleans	O. Zaccheaus fumble (P. Werner FF; B. Roby FR)	1	3-7	ATL-45	Missed FG
		M. Mariota fumble (M. Maye FF; T. Mathieu FR)	3	23-10	NO-5	Punt
09/18	at L.A. Rams	M. Mariota INT (C. Durant)	2	3-14	LA-40	TD
		M. Mariota INT (J. Ramsey)	4	25-31	LA-(-2)	Safety
		M. Mariota fumble (J. Hollins FF; A. Donald FR)	4	27-31	ATL-39	EOG
09/25	at Seattle	M. Mariota INT (T. Woolen)	3	17-20	ATL-36	FG
		M. Mariota fumble (U. Nwosu FR)	4	27-23	SEA-37	INT
10/02	Cleveland	M. Mariota INT (D. Ward)	3	10-10	ATL-43	FG
10/09	at Tampa Bay	None				
10/16	San Francisco	None				
10/23	at Cincinnati	None				
10/30	Carolina	M. Mariota INT (D. Jackson)	1	0-0	CAR-20	Punt
		M. Mariota INT (C. Henderson)	5	34-34	CAR-26	Missed FG
11/06	L.A. Chargers	D. London fumble (K. Mack FF; K. Mack FR)	3	10-14	LAC-6	INT
		A. Ekeler FF; M. Feiler FR	4	17-17	ATL-17	FG
11/10	at Carolina	M. Mariota INT (J. Horn)	2	0-10	CAR-37	FG
11/20	Chicago	C. Patterson fumble (J. Brisker FF; J. Johnson FR)	2	7-10	ATL-46	TD
11/27	at Washington	M. Mariota INT (K. Fuller: touchback)	4	13-19	WAS-(-2)	EOG
12/04	Pittsburgh	M. Mariota INT (M. Fitzpatrick)	4	16-19	ATL-20	EOG
12/18	at New Orleans					
12/24	at Baltimore					
01/01	Arizona					
01/08	Tampa Bay					

	2022 REGULAR SEASON - SPECIAL TEAMS/MISC G	VEAWAY	'S		
DATE OPPO	ENT TAKEAWAY	QTR.	SCORE	YD-LINE	RESULT
11/20 Chica	A. Williams fumble (D. Houston-Carson FF; J. Sanborn FR)	1	7-7	ATL-41	Punt

	2022 REGULAR SEASON - TURNOVERS									
Offense:	16 Giveaways 26 Points (2 TD, 4 FG)	Ratio								
Defense:	14 Takeaways 31 Points (4 TD, 1 FG)	-3 (14 takes, 17 gives)								
	1 Giveaway 0 Points (0 TD, 0 FG)	Points Off Turnovers Ratio								
	0 Takeaways 0 Points (0 TD, 0 FG)	+5 (31 scored, 26 allowed)								

12/04 Pittsburgh

12/18 at New Orleans 12/24 at Baltimore 01/01 Arizona 01/08 Tampa Bay

	ī	AKI	EAWAY/0	GIVE	AWAY C	HART	
DATE	OPPONENT	ATL +/- RATIO	ATL TAKES	POINTS OFF TAKES	ATL GIVES	POINTS OFF GIVES	POINTS OFF TO RATIO
09/11	New Orleans	-1	1 (1 FUM, 0 INT)	0	2 (2 FUM, 0 INT)	0	0
09/18	at L.A. Rams	0	3 (1 FUM, 2 INT)	7	3 (1 FUM, 2 INT)	7	0
09/25	at Seattle	-1	1 (0 FUM, 1 INT)	0	2 (1 FUM, 1 INT)	0	0
10/02	Cleveland	+1	2 (1 FUM, 1 INT)	7	1 (0 FUM, 1 INT)	3	+4
10/09	at Tampa Bay	0	0 (0 FUM, 0 INT)	0	0 (0 FUM, 0 INT)	0	0
10/16	San Francisco	+3	3 (1 FUM, 2 INT)	0	0 (0 FUM, 0 INT)	0	0
10/23	at Cincinnati	0	0 (0 FUM, 0 INT)	0	0 (0 FUM, 0 INT)	0	0
10/30	Carolina	-1	1 (0 FUM, 1 INT)	7	2 (0 FUM, 2 INT)	0	+7
11/06	L.A. Chargers	0	2 (1 FUM, 1 INT)	7	2 (2 FUM, 0 INT)	3	+4
11/10	at Carolina	-1	0 (0 FUM, 0 INT)	0	1 (0 FUM, 1 INT)	3	-3
11/20	Chicago	-1	1 (0 FUM, 1 INT)	0	2 (2 FUM, 0 INT)	7	-7
11/27	at Washington	0	1 (0 FUM, 1 INT)	0	1 (0 FUM, 1 INT)	0	0
12/04	Pittsburgh	-1	0 (0 FUM, 0 INT)	0	1 (0 FUM, 1 INT)	0	0
12/18	at New Orleans						
12/24	at Baltimore						
01/01	Arizona						
01/08	Tampa Bay						
	TOTALS		15 (5 FUM, 10 INT)	28	17 (8 FUM, 9 INT)	23	+5

3RD DOWN AND...

FALC	ONS		(AS	OF DEC	13, 2022	2, 4:15 AI	M PST)			2	022 : RE	GULAR	SEASON
DATE	OPPONENT	1	2	3	4	5	6	7	8	9	10	10+	TOTAL
9/11	New Orleans	1-2	0-0	1-2	1-1	0-3	1-1	0-0	0-0	0-2	1-2	0-0	5-13
9/18	at L.A. Rams	1-2	0-1	0-0	1-1	0-0	0-0	0-0	1-2	0-0	0-1	0-3	3-10
9/25	at Seattle	0-0	0-0	0-0	1-1	1-1	0-0	1-1	0-1	0-0	0-0	1-3	4-7
10/2	Cleveland	0-0	0-1	1-2	0-1	0-0	0-1	0-0	1-1	0-0	0-0	1-3	3-9
10/9	at Tampa Bay	1-2	0-0	1-1	0-0	0-0	0-0	1-2	0-0	2-2	1-2	0-5	6-14
10/16	San Francisco	4-5	3-3	1-1	0-0	0-1	0-0	0-1	0-1	0-0	0-0	1-2	9-14
10/23	at Cincinnati	2-2	0-0	1-2	0-0	0-2	0-0	1-2	0-0	0-1	0-0	0-1	4-10
10/30	Carolina	2-2	0-0	1-2	1-1	1-2	0-0	1-2	0-1	0-0	0-1	0-1	6-12
11/6	L.A. Chargers	2-2	0-0	1-2	0-0	1-1	0-0	0-1	1-3	0-0	0-1	0-1	5-11
11/10	at Carolina	0-0	0-0	1-2	0-2	0-0	0-0	1-1	0-0	1-3	0-0	0-3	3-11
11/20	Chicago	1-3	0-0	0-0	0-1	0-0	1-1	0-1	0-0	0-1	0-1	0-1	2-9
11/27	at Washington	0-0	2-3	1-2	1-1	0-0	0-1	0-0	0-2	0-0	0-0	0-1	4-10
12/4	Pittsburgh	2-2	1-1	0-1	0-0	0-0	0-0	0-0	0-0	0-0	0-2	0-4	3-10
12/18	at New Orleans												
12/24	at Baltimore							-					
1/1	Arizona												
1/8	Tampa Bay												
	2022 TOTALS	16-22	6-9	9-17	5-9	3-10	2-4	5-11	3-11	3-9	2-10	3-28	57-140
	PERCENTAGE	72.7%	66.7%	52.9%	55.6%	30.0%	50.0%	45.5%	27.3%	33.3%	20.0%	10.7%	40.7%

3RD DOWN CHART

FALCONS				(A	S OF DEC 1	3, 2022, 4:	2022 : REGULAR SEASON					
	1	2	3	4	5	6	7	8	9	10	10+	TOTAL
1st Quarter	4-4	3-4	0-1	2-3	1-3		1-2	2-3	3-4	0-3	1-9	17-36
2nd Quarter	5-7	1-2	2-5	0-2	1-2	1-1	0-3	0-3	0-2	1-4	2-5	13-36
3rd Quarter	3-5	1-1	3-4	2-2	0-1	0-2	1-2	1-1	0-2	0-1	0-8	11-29
4th Quarter	3-5	1-2	4-7	1-2	0-3	1-1	3-4	0-4	0-1	1-2	0-6	14-37
Overtime	1-1				1-1							2-2
2022 TOTALS	16-22	6-9	9-17	5-9	3-10	2-4	5-11	3-11	3-9	2-10	3-28	57-140
PERCENTAGE	72.7%	66.7%	52.9%	55.6%	30.0%	50.0%	45.5%	27.3%	33.3%	20.0%	10.7%	40.7%

		INSIDE THE 20	
DATE	OPPONENT	OFFENSE	DEFENSE
09/11	New Orleans	TD - Run TD - Run Fumble FG - 27 yards	TD - Run TD - Pass TD - Pass
09/18	at L.A. Rams	Missed FG FG - 26 yards TD - Pass TD - Pass	TD - Pass TD - Run TD - Pass TD - Pass FG - 20 yards
09/25	at Seattle	TD - Run FG - 41 yards TD - Run TD - Pass	FG - 32 yards TD - Pass TD - Pass FG - 31 yards FG - 25 yards
10/02	Cleveland	FG - 30 yards TD - Run TD - Run FG - 21 yards	Downs TD - Run FG - 29 yards
10/09	at Tampa Bay	TD - Run TD - Pass	Downs TD - Run FG - 21 yards TD - Pass End of Game
10/16	San Francisco	TD - Pass TD - Run TD - Pass	TD - Pass TD - Pass Downs
10/23	at Cincinnati	TD - Run	TD - Run TD - Run End of Game
10/30	Carolina	TD - Pass FG - 30 yards FG - 34 yards	FG - 37 yards TD - Run TD - Run TD - Run Missed FG
11/06	L.A. Chargers	TD - Run FG - 29 yards Fumble TD - Run	TD - Run TD - Pass FG - 31 yards FG - 37 yards
11/10	at Carolina	FG - 33 yards TD - Pass	TD - Run FG - 37 yards
11/20	Chicago	TD - Pass TD - Run End of Game	TD - Pass TD - Run TD - Run TD - Run
11/27	at Washington	TD - Pass Interception	TD - Pass FG - 30 yards TD - Pass
12/04	Pittsburgh	TD - Pass FG - 28 yards	TD - Pass FG - 33 yards End of Game
12/18	at New Orleans		
12/24	at Baltimore		
01/01	Arizona		
01/08	Tampa Bay		

	OFFENICE	DEEENIGE
	OFFENSE	DEFENSE
Inside the 20	38	47
Scores	33	40
Touchdowns	23	28
Field Goals	10	12
Total Points in 20	191	232
Fumbles	2	0
Interceptions	1	0
Missed Field Goals	1	1
Lost on Downs	0	3
End of Half/Game	1	3
TDs Outside	5	6
Red-Zone Percentage	60.5	59.6

		GOAL TO GO SITUAT	INNS
DATE	OPPONENT	OFFENSE	DEFENSE
09/11	New Orleans	TD - Run TD - Run Field Goal - 27 yards	TD - Pass TD - Pass
09/18	at L.A. Rams	Field Goal - 26 yards TD - Pass	TD - Pass TD - Run TD - Pass Field Goal - 20 yards
09/25	at Seattle	TD - Run	NONE
10/02	Cleveland	Field Goal - 30 yards TD - Run Field Goal - 21 yards	TD - Run Field Goal - 29 yards
10/09	at Tampa Bay	TD - Run	TD - Run Field Goal - 21 yards TD - Pass
10/16	San Francisco	TD - Pass TD - Run	NONE
10/23	at Cincinnati	TD - Run	TD - Run TD - Run End of Game
10/30	Carolina	TD - Pass	TD - Run TD - Run
11/06	L.A. Chargers	TD - Run TD - Run	TD - Pass Field Goal - 31 yards
11/10	at Carolina	TD - Pass	NONE
11/20	Chicago	TD - Pass End of Game	TD - Run TD - Run
11/27	at Washington	TD - Pass Interception	NONE
12/04	Pittsburgh	Field Goal - 28 yards	End of Game
12/18	at New Orleans		
12/24	at Baltimore		
01/01	Arizona		
01/08	Tampa Bay		

	OFFENSE	DEFENSE
Goal-To-Go Situations	22	21
Scores	20	19
Touchdowns	15	15
Field Goals	5	4
Total Points	119	119
Fumbles	0	0
Interceptions	1	0
Missed Field Goals	0	0
Missed Field Goals (G2G)	0	0
Lost on Downs	0	0
End of Half/Game	1	2
Goal-to-Go Percentage	68.2	71.4

BIG GAINS

FALCONS : RUI	NNING (10+)	(AS OF DEC 13, 2022, 4:15 AM	PST)	2022 : REGULAR SEASC
DATE	OPPONENT	YARDS	TD?	WHO
11/6	L.A. Chargers	44	NO	Tyler Allgeier
10/2	Cleveland	45	NO	Tyler Allgeier
9/25	at Seattle	40	NO	Cordarrelle Patterson
10/30	Carolina	30	NO	Marcus Mariota
10/30	Carolina	30	NO	Caleb Huntley
11/10	at Carolina	31	NO	Marcus Mariota
11/20	Chicago	26	NO	Tyler Allgeier
10/9	at Tampa Bay	23	NO	Marcus Mariota
12/4	Pittsburgh	22	NO	Cordarrelle Patterson
10/9	at Tampa Bay	22	NO	Caleb Huntley
10/2	Cleveland	21	NO	Avery Williams
11/27	at Washington	21	NO	Cordarrelle Patterson
10/16	San Francisco	20	NO	Marcus Mariota
12/4	Pittsburgh	20	NO	Tyler Allgeier
9/25	at Seattle	18	NO	Cordarrelle Patterson
9/25	at Seattle	18	NO	Cordarrelle Patterson
9/25	at Seattle	17	YES	Cordarrelle Patterson
1/20	Chicago	17	NO NO	Cordarrelle Patterson
10/9	at Tampa Bay	17	NO NO	Tyler Allgeier
10/16	San Francisco	16	NO	Caleb Huntley
<u> </u>			NO NO	
10/9	at Tampa Bay	16		Marcus Mariota
9/11	New Orleans	21	NO NO	Marcus Mariota
1/27	at Washington	20	NO	Cordarrelle Patterson
1/27	at Washington	15	NO	Tyler Allgeier
0/16	San Francisco	15	NO	Marcus Mariota
1/10	at Carolina	15	NO	Caleb Huntley
9/11	New Orleans	15	NO	Cordarrelle Patterson
10/2	Cleveland	14	NO	Caleb Huntley
1/27	at Washington	14	NO	Marcus Mariota
1/10	at Carolina	14	NO	Marcus Mariota
10/2	Cleveland	14	NO	Tyler Allgeier
10/2	Cleveland	13	NO	Cordarrelle Patterson
0/30	Carolina	13	NO	Tyler Allgeier
0/2	Cleveland	13	YES	Cordarrelle Patterson
1/20	Chicago	13	NO	Tyler Allgeier
1/20	Chicago	13	NO	Olamide Zaccheaus
9/11	New Orleans	12	NO	Cordarrelle Patterson
1/27	at Washington	12	NO	Caleb Huntley
9/11	New Orleans	12	NO	Cordarrelle Patterson
1/10	at Carolina	12	NO	Avery Williams
9/11	New Orleans	11	NO	Marcus Mariota
2/4	Pittsburgh	11	NO	Cordarrelle Patterson
9/11	New Orleans	11	NO	Cordarrelle Patterson
9/18	at L.A. Rams	11	NO	Cordarrelle Patterson
1/27	at Washington	11	NO	Marcus Mariota
1/10	at Carolina	11	NO	Caleb Huntley
1/27	at Washington	11	NO	Marcus Mariota
0/23	at Cincinnati	11	NO	Marcus Mariota
0/23	at Cincinnati	11	NO	Marcus Mariota
0/23	at Cincinnati	10	NO	Caleb Huntley
9/18	at L.A. Rams	10	NO	Marcus Mariota
0/30	Carolina	10	NO	Marcus Mariota
1/6	L.A. Chargers	10	NO	Tyler Allgeier
11/20	Chicago	10	YES	Marcus Mariota

BIG PLAYS OF 20+ YARDS

ATE			G PLAYS OF 20+ YARDS FALCONS PLAYER	RUN	PAS!	DOWN	RESULT	OTE	OPP. PLAYER	RUI	N PASS	DOWN	RESI
9/11	New Orleans	_	Marcus Mariota -> Olamide Zaccheaus	KOI	22	1-10-ATL 25	FUM	1	Taysom Hill run	57	* 1 // 33	3-1-NO 32	T
2/ 11	ivew Orleans		Marcus Mariota -> Drake London		31	1-10-ATL 39	FG	4	Jameis Winston -> Juwan Johnson	37	26	1-10-NO 25	Ť
		-			-			4	Jameis Winston -> Jarvis Landry		31	1-10-ATL 34	
								4	Jameis Winston -> Chris Olave		20	1-10-NO 14	1
								4	Jameis Winston -> Michael Thomas		21	3-3-NO 41	-
								4	Jameis Winston -> Michael Thomas		20	2-20-ATL 48	
								4	Jameis Winston -> Jarvis Landry		40	1-10-NO 20	F
9/18	at L.A. Rams	2	Marcus Mariota -> KhaDarel Hodge		39	2-7-ATL 28	FG	2	Matthew Stafford -> Cooper Kupp		20	1-10-LAR 37	- 11
9/18	at L.A. Kams	4			22	2-7-ATL 28 2-4-ATL 45	TD	3	Matthew Stafford -> Cooper Rupp Matthew Stafford -> Allen Robinson II		20	3-10-LAR 37	II F
		_	Marcus Mariota -> Drake London					-					
9/25	at Seattle	1	Marcus Mariota -> Anthony Firkser		22	1-10-SEA 46	TD	1	Geno Smith -> Colby Parkinson		36	3-1-SEA 49	1
		1	Marcus Mariota -> Kyle Pitts		21	1-10-SEA 24	TD	2	Geno Smith -> Marquise Goodwin		23	4-2-ATL 41	1
		1	Marcus Mariota -> Olamide Zaccheaus		23	1-10-ATL 38	FG	3	Kenneth Walker III run	21		1-10-ATL 48	
		1	Marcus Mariota -> Kyle Pitts		28	2-10-SEA 39	FG	4	Geno Smith -> Tyler Lockett		20	1-10-50	- 11
		2	Marcus Mariota -> Drake London		30	2-9-ATL 12	TD						
		2	Marcus Mariota -> Olamide Zaccheaus		26	3-19-ATL 33	TD						
		3	Cordarrelle Patterson run	40		1-10-ATL 25	TD						
)/02	Cleveland	1	Marcus Mariota -> Kyle Pitts		25	2-4-ATL 10	FG	1	Jacoby Brissett -> David Njoku		25	1-15-CLE 33	Do
		1	Marcus Mariota -> Tyler Allgeier		20	3-12-CLE 29	FG	1	Jacoby Brissett -> David Njoku		20	1-10-ATL 31	
		1	Marcus Mariota -> Parker Hesse		22	2-14-CLE 35	TD	2	Jacoby Brissett -> Donovan Peoples-Jones		42	3-1-ATL 43	F
		4	Avery Williams run	21		2-5-ATL 30	FG	4	Kareem Hunt run	20		1-10-ATL 48	
		4	Tyler Allgeier run	42		1-10-CLE 49	FG	4	Nick Chubb run	28T		1-10-ATL 28	
		4	Marcus Mariota -> Olamide Zaccheaus	72	42	2-10-ATL 9	FG	4	Jacoby Brissett -> David Bell		20	2-10-CLE 25	
100	-1 T D	2	Marcus Mariota -> Olamide Zaccheaus		20			1	Tom Brady -> Chris Godwin		20	3-1-TB 32	
0/09 at Tampa	at Tampa Bay				20	2-2-ATL 40							Do
		3	Marcus Mariota run	23		1-10-ATL 20	Punt	2	Tom Brady -> Mike Evans		25	3-3-ATL 37	
		3	Caleb Huntley run	22		1-10-TB 43	TD	2	Tom Brady -> Leonard Fournette		21	1-10-ATL 47	
								3	Tom Brady -> Mike Evans		40	1-10-ATL 41	
)/16	San Francisco	1	Marcus Mariota -> Olamide Zaccheaus		37	3-2-ATL 34	TD	4	Jimmy Garoppolo -> Deebo Samuel		27	2-14-SF 19	Do
		2	Marcus Mariota -> Drake London		20	2-2-SF 38	TD	4	Jimmy Garoppolo -> Deebo Samuel		21	1-10-SF 34	G
		3	Marcus Mariota run	20		2-6-SF 34	TD						
/23	at Cincinnati	2	Marcus Mariota -> Damiere Byrd		75T	1-10-ATL 25	TD	1	Joe Burrow -> Tyler Boyd		60T	1-10-CIN 40	
								1	loe Burrow -> loe Mixon		22	2-5-CIN 45	
								1	Joe Burrow -> Tyler Boyd		20	1-10-CIN 36	
								2	Joe Burrow -> Ja'Marr Chase		32T	1-10-ATL 32	
								2	Joe Burrow -> Tee Higgins		25	2-17-CIN 34	
								2	Joe Burrow -> Ja'Marr Chase		41T	1-10-ATL 41	
								3			21	1-10-CIN 43	
									Joe Burrow -> Tee Higgins		24		D
								3	Joe Burrow -> Tyler Boyd			2-9-ATL 47	
								3	Joe Burrow -> Tee Higgins		22	1-10-ATL 23	
								4	Joe Burrow run	20		3-4-CIN 28	_
/30	Carolina	2	Marcus Mariota -> Kyle Pitts		26	1-10-CAR 42	TD	2	PJ Walker -> Terrace Marshall Jr.		27	3-4-CAR 31	
		3	Marcus Mariota -> Tyler Allgeier		25T	1-10-CAR 25	TD	2	PJ Walker run	20		2-10-CAR 38	
		4	Caleb Huntley run	30		1-10-ATL 20	FG	3	PJ Walker -> Stephen Sullivan		33	3-6-CAR 29	
		4	Marcus Mariota -> Kyle Pitts		33	3-7-CAR 47	FG	3	PJ Walker -> DJ Moore		29	3-5-CAR 30	
		4	Marcus Mariota -> Damiere Byrd		47T	1-15-CAR 47	TD	4	PJ Walker -> DJ Moore		21	3-13-CAR 37	
		5	Marcus Mariota run	30		3-1-ATL 46	FG	4	PJ Walker -> Terrace Marshall Jr.		39	2-18-50	
								4	PJ Walker -> DJ Moore		62T	1-10-CAR 38	
/06	L.A. Chargers	1	Tyler Allgeier run	44		1-10-ATL 41	TD	2	Justin Herbert -> Joshua Palmer		25	3-15-LAC 12	_
		4	Marcus Mariota -> Tyler Allgeier		24	1-10-ATL 42		2	Justin Herbert -> DeAndre Carter		23	3-5-ATL 46	
								4	Justin Herbert -> Joshua Palmer		21	2-8-ATL 30	
								4	Justin Herbert -> Joshua Palmer		22	1-10-ATL 43	
	. 0 . 11	-				0 7 17 00		_					
/10	at Carolina	3	Marcus Mariota run	26		2-7-ATL 32	Punt	1	PJ Walker -> DJ Moore		20	2-11-CAR 40	
		3	Marcus Mariota -> Olamide Zaccheaus		28	1-10-ATL 25	Punt	2	Laviska Shenault Jr. run	41T		2-8-ATL 41	
		4	Marcus Mariota -> Damiere Byrd		21	2-16-ATL 18	TD	3	PJ Walker -> Terrace Marshall Jr.		43	2-7-CAR 19	
		4	Marcus Mariota -> KhaDarel Hodge		25T	1-10-CAR 25	TD	4	D'Onta Foreman run	23		1-10-CAR 24	
/20	Chicago	4	Tyler Allgeier run	26		2-6-CHI 36	Game	2	Justin Fields -> Cole Kmet		24	1-10-CHI 49	
								4	Justin Fields -> David Montgomery		32	1-10-50	
/27	at Washingto	2	Marcus Mariota -> Drake London		22	2-25-WAS 47	TD	1	Taylor Heinicke -> Terry McLaurin		26	1-10-WAS 26	5
	n	2	Marcus Mariota -> Olamide Zaccheaus		23	1-10-ATL 15	Downs	3	Brian Robinson Jr. run	21		3-1-WAS 34	
		3	Cordarrelle Patterson run	21		2-10-ATL 45	FG	1					
		4	Marcus Mariota -> Olamide Zaccheaus	-1	45	1-10-ATL 30	INT						
10.4	Proc. I.			20	40		FG	-	K. Bilan - Barrain		57	3-4-PIT 31	-
/04	Pittsburgh	2	Tyler Allgeier run	20	9.5	1-10-ATL 26		2	Kenny Pickett -> Pat Freiermuth				
		2	Marcus Mariota -> Drake London		37	1-10-ATL 25	FG	2	Kenny Pickett -> Diontae Johnson		20	1-10-PIT 25	
		3	Cordarrelle Patterson run	22		1-10-PIT 48	TD						
/18	at New												
	Orleans												
/24	at Baltimore												_
	Arizona												_
	ni IZUIId												
/01 /08	Tampa Bay												

		2022 REGULAR SEASON BIG Y	'ARDAGE GAN	ΛES											
	100-YARD RUSHERS														
DATE	OPPONENT	PLAYER	ATT.	YDS.	AVG.										
9/11	vs. Saints	Cordarrelle Patterson	22	120	5.5	15	1								
9/25	at Seahawks	Cordarrelle Patterson	17	141	8.3	40	1								

		2022 OPPONENTS DIG V	ADDAGEGAME	C			
		2022 OPPONENTS BIG YA 100-YARD PASS R		3			
DATE	OPPONENT	PLAYER	REC.	YDS.	AVG.	LG	TD
9/11	vs. Saints	Jarvis Landry	7	114	16.3	40	0
9/18	at Rams	Cooper Kupp	11	108	9.8	20	2
10/23	at Bengals	Tyler Boyd	8	155	19.4	60T	1
10/23	at Bengals	Ja'Marr Chase	8	130	16.3	41T	2
10/30	vs. Panthers	DJ Moore	6	152	25.3	62T	1
11/6	vs. Chargers	Joshua Palmer	8	106	13.3	25	0
		100-YARD RUS	SHERS				
DATE	OPPONENT	PLAYER	ATT.	YDS.	AVG.		
10/2	vs. Browns	Nick Chubb	19	118	6.2	28T	1
10/30	vs. Panthers	D'Onta Foreman	26	118	4.5	16	3
11/10	at Panthers	D'Onta Foreman	31	130	4.2	23	1
11/27	at Commanders	Brian Robinson Jr.	18	105	5.8	21	0
		300-YARD PA	SSERS				
DATE	OPPONENT	PLAYER	ATT.	YDS.	COMP.		
9/25	at Seahawks	Geno Smith	44	325	32	36	2
10/9	at Buccaneers	Tom Brady	52	351	35	40	1
10/23	at Bengals	Joe Burrow	42	481	34	60T	3
10/30	vs. Panthers	PJ Walker	36	317	19	62T	1

WEEK-BY-WEEK NFL RANKINGS

2022 REGULAR SEASON

			OFF	ENSE			DEF	ENSE	
DATE	OPPONENT	TOTAL	RUSH	PASS	*POINTS SCORED	TOTAL	RUSH	PASS	*POINTS SCORED
09/11	New Orleans	6	4	18	T-7	21	24	18	27
09/18	at L.A. Rams	19	7	22	9	20	15	22	T-27
09/25	at Seattle	14	5	26	9	22	T-15	27	T-26
10/02	Cleveland	15	4	29	8	25	21	25	T-25
10/09	at Tampa Bay	25	3	30	10	27	17	29	T-20
10/16	San Francisco	23	3	30	T-8	27	9	31	19
10/23	at Cincinnati	27	4	31	12	30	5	32	24
10/30	Carolina	25	5	29	T-6	31	11	32	29
11/06	L.A. Chargers	25	4	30	9	31	8	32	26
11/10	at Carolina	27	4	30	12	31	18	32	27
11/20	Chicago	26	3	31	12	30	21	29	T-27
11/27	at Washington	27	4	31	14	28	21	28	25
12/04	Pittsburgh	28	2	31	15	29	23	26	24
[bye]		28	4	31	16	30	25	27	T-22

^{*}Points per game



DEE ALFORD

Cornerback

BIRTHDATE 11/05/97

HEIGHT

WEIGHT 177 LBS

NFL EXP.

Rookie

ACQUIRED

R/F - '22

HOMETOWN

GRIFFIN, GA.

TUSCULUM

FALCONS (2022)

- » Recorded two total tackles in Week 13 vs. Pittsburgh.
- » Notched two total tackles (one solo) vs. Washington in Week 12.
- » Recorded one total tackle in Week 11 against Chicago.
- » Finished with one total tackle, 0.5 sack for 3.5 yards lost, and one pass defense in Week 10 vs. Carolina.
- » Contributed on defense in Week 9 vs. LA Chargers.
- Finished with one pass defense and contributed on defense in Week 8 against Carolina.
- » Inactive Week 7 vs. Cincinnati Bengals.
- » Contributed on defense in Week 6 vs. San Francisco.
- Finished with a career-high six total tackles (four solo) and one pass deflection against Tampa Bay in Week 5.
- » Alford finished with three total tackles (three solo), one interception and one pass deflection in Week 4 vs. Cleveland. Alford's game-sealing interception with 1:03 left in the fourth quarter was the first of his career.
- » Contributed on defense vs. Seattle in Week 3
- » Finished with two total tackles (two solo) and first-career tackle for loss vs. Los Angeles Rams in Week 2.
- Finished with two total tackles (two solo) in NFL debut vs. New Orleans in Week 1.

CAREER

» Recorded 48 total tackles, four interceptions, including one returned for a touchdown, and one forced fumble in 14 games for the Winnipeg Blue Bombers in 2021.

COLLEGE

» Played four seasons (2016-2019) at Tusculum University

- in Tusculum, Tenn.
- In 40 career games he recorded 140 tackles, 40 career passes defended (school record) and 195 career interception return yards (school record), 10 interceptions (third-most), 50 career punt returns, and 547 career punt return yards are both tied for third-most in school history with a 10.94 punt return average (third in school history).
- As a senior in 2019, was named D2CCA All-Region First Team, All-South Atlantic Conference First Team while leading the SAC with 20 passes defended, a team-best five interceptions and 15 pass break-ups (2nd in school history). Also returned 5 INT for 122 yards (2nd in TU history) and established TU single-game record with seven passes defended including two interceptions (T1st in TU history).
- » As a junior in 2018, was named All-South Atlantic Conference Second Team and compiled 13 passes defended, two interceptions, 49 total tackles (31 solo), four tackles for loss and 1.0 sack.
- » As a sophomore in 2017, was named All-South Atlantic Conference Second Team and recorded 44 tackles, three tackles for loss, three fumble recoveries, three interceptions, seven passes defended, one forced a fumble and 1.0 sack.
- As a freshman in 2016, played in nine games where he posted two total tackles (one solo) and returned two kickoffs for 31 total yards

PERSONAL

- » Attended Spalding High School in in Griffin, Ga.
- 3 4A All-Region Georgia Southwest Bowl Game Team MVP.
- Led region in interceptions and holds records for return yards.
- » 7 interceptions (returned INT for a 100-yard TD).
- » Son of Felton Jackson, Valeria Alford and Lisa Goggins.
- Siblings include Kamira, Kamaya, Jirah, Travis, Erica, Krystal, Vanessa and Jermaine.

TRANSACTIONS

» Signed a Reserve/Future with the Falcons on Jan. 10, 2022

	REGU	LAR S	SEASOI	N CON	IPARIS	ON: DI	EFENSI	VE - N	EW O	RLEA	NS S	AINT	5		
				Ī	ACKLES								١	ИISC	
DATE	OPP	W/L	GP/GS	TOT	SOLO	ASST	SACK	YDS.	INT	TFL	PD	QBH	TD	FF	FR
9/11/22	ATL vs. NO	L	Р	2	2	0	0.0	0.0	0	0	0	0	0	0	0
TOTALS		0/1	1/0	2	2	0	0.0	0.0	0	0	0	0	0	0	0

DEE ALFORD'S NFL REGULAR SEASON DEFENSIVE STATISTICS

																							Ш,				
							Т	ACKL	.ES			- IN	ITERC	EPT	ION	S		FUN	1BLE	S			ST			MIS	SC
DATE	TEAM	G	P GS	TK	S	Α	TFL	YDS	SK	YDS	QBH	NO	YDS	LG	TD	PD	FF	FR	TD	YDS	ΤK	S	Α	FF	FR	S	Α
2022	Falcons	1	2 0	20	13	7	1	26	0.5	3.5	1	1	0	0	0	5	0	0	0	0	0	0	0	0	0	0	0
NFL TO	TALS	1	2 (20	13	7	1	26	0.5	3.5	1	1	0	0	0	5	0	0	0	0	0	0	0	0	0	0	0

DEE ALFORD'S SINGLE-GAME HIGHS: DEFENSIVE

Total Tackles 7 at Tampa Bay Buccaneers, Oct 09, 2022 Tackles For Loss 1 at Los Angeles Rams, Sep 18, 2022

3 vs. Cleveland Browns, Oct 02, 2022 Interceptions 1 vs. Cleveland Browns, Oct 02, 2022

2 vs. Pittsburgh Steelers, Dec 04, 2022

...3 more at 2.

Solo Tackles 4 at Tampa Bay Buccaneers, Oct 09, 2022

3 vs. Cleveland Browns, Oct 02, 2022 2 at Los Angeles Rams, Sep 18, 2022

...1 more at 2.

Passes Defensed 2 at Tampa Bay Buccaneers, Oct 09, 2022

1 at Carolina Panthers, Nov 10, 2022 1 vs. Carolina Panthers, Oct 30, 2022

2 0 2 0.0 0.0 0 0

...1 more at 1.

	DEE	ALFO	JRI)'S 20:	22 (3XC	G RE	GUI	LAR	-SE	A!	3O1	. I	šT.	AT	ISTIC	S	(FAI	LC	01	15)		
				Т	ACKL	ES.			INT	ERCE	PT	ION:	S	F	UN	IBLES		ST			MI:	SC		
DATE	OPPONENT	P/S	TK	S A SK	YDS	TFL	YDS (QBH	NO \	YDS	LG	TD F	PD	FF	FR	TD YD	S T	ΓK S A	FF	FR	S	Α	W/L	SCORE
09/11	Saints	Р	2	2 0 0.0	0.0	0	0	0	0	0	0	0	0	0	0	0 ()	000	0	0	0	0	L	26-27
09/18	at Rams	Р	2	2 0 0.0	0.0	1	26	0	0	0	0	0	0	0	0	0 ()	000	0	0	0	0	L	27-31
09/25	at Seahawks	Р	0	0 0 0.0	0.0	0	0	0	0	0	0	0	0	0	0	0 ()	000	0	0	0	0	W	27-23
10/02	Browns	Р	3	3 0 0.0	0.0	0	0	0	1	0	0	0	1	0	0	0 ()	000	0	0	0	0	W	23-20
10/09	at Buccaneers	Р	7	4 3 0.0	0.0	0	0	0	0	0	0	0	2	0	0	0 ()	000	0	0	0	0	L	15-21
10/16	49ers	Р	0	0 0 0.0	0.0	0	0	0	0	0	0	0	0	0	0	0 ()	000	0	0	0	0	W	28-14
10/23	at Bengals								ON	INA	CTI	VE L	IST	Γ									L	17-35
10/30	Panthers	Р	0	0 0 0.0	0.0	0	0	0	0	0	0	0	1	0	0	0 ()	000	0	0	0	0	W	37-34+
11/06	Chargers	Р	0	0 0 0.0	0.0	0	0	0	0	0	0	0	0	0	0	0 ()	000	0	0	0	0	L	17-20
11/10	at Panthers	Р	1	0 1 0.5	3.5	0	0	1	0	0	0	0	1	0	0	0 ()	000	0	0	0	0	L	15-25
11/20	Bears	Р	1	1 0 0.0	0.0	0	0	0	0	0	0	0	0	0	0	0 ()	000	0	0	0	0	W	27-24
11/27	at Commanders	Р	2	1 1 0.0	0.0	0	0	0	0	0	0	0	0	0	0	0 ()	000	0	0	0	0	L	13-19

0 0 0 0 0 0 0 0

0 0000000

2022 TOTALS + - Overtime

12/04 Steelers



04/15/00

5'1N"

226 LBS

_{NFL EXP.} Rookie

» Inactive Week 1 vs. New Orleans.

ACQUIRED **D5 '22**

HOMETOWN

FONTANA. CALIF.

COLLEGE

ВУЦ

FALCONS (2022)

- » Rushed for 52 yards on 10 carries (5.2avg) against Pittsburgh in Week 13.
- » Recorded 54 rushing yards on 11 carries (4.9 avg.) against Washington in Week 12.
- » Rushed for 55 yards on eight carries (6.9 avg.) in Week 11 against Chicago.
- » Rushed for 20 yards (2.5avg) on 8 carries in Week 10 vs. Carolina.
- » Rushed for a career-high 99 yards on 10 carries (9.9 avg.) and caught one pass for 24 yards in Week 9 vs. LA Chargers. Allgeier set up Cordarrelle Patterson's 1-yard touchdown rush on the game's opening possession with a career-long 44-yard rush.
- Neushed for 39 yards on 14 carries (2.8 avg.) and caught three passes for 46 yards (15.3 avg.) including the first receiving touchdown of his career in Week 8 vs. Carolina. Allgeier is the first Falcons rookie to have one rushing touchdown and one receiving touchdown in the first eight weeks of a season since Lynn Cain and William Andrews in 1979. According to TruMedia, he is the fourth player in club history to accomplish that feat (Andrews, Cain and Bubba Bean in 1976). Allgeier became the eighth rookie in franchise history to record at least one rushing and one receiving touchdown in a season.
- » Rushed for 50 yards and his first career touchdown (one-yard score) on a career-high 16 carries (3.1 avg.) in Week 7 against Cincinnati. The score capped a 16-play drive which included nine runs by Allgeier. Allgeier's 285 rushing yards are the fifth-most by a Falcons rookie over the first seven weeks of a season and the most since Jerious Norwood's 290 yards in 2006.
- » Rushed for 51 yards on a career-high 15 carries (3.4 avg.) in Week 6 against San Francisco.
- » Allgeier rushed for 45 yards on 13 carries (3.5 avg.) vs. Tampa Bay in Week 5.
- » Rushed for a career-high 84 yards on 10 carries (8.4 avg.) including a career-long 42-yard run in the fourth quarter in Week 4 vs. Cleveland.
- » Finished with 25 yards on six carries (4.2 avg.) in Week 3
- » Recorded 30 rushing yards on 10 carries (3.0 avg.) in his NFL debut Week 2 vs. Los Angeles Rams.

COLLEGE

- » Allgeier played in 41 games, 21 starts, over four years for the Cougars.
- He totaled 2,899 yards on 452 carries with 36 touchdowns while averaging 6.4 yards per carry. He also added 46 catches for 437 yards and one touchdown.
- » A former walk-on, Allgeier redshirted in 2018 and then spent time as a two-way player in 2019, playing both running back and linebacker.
- The 5-foot-10, 224-pound running back was a secondteam All-American in 2021 after he set a single-season school record with 1,601 rushing yards.
- The Fontana, Calif., native led the FBS with 23 rushing touchdowns and averaged 5.8 yards per carry.
- » A physical runner, Allgeier recorded 70-percent of his rushing yardage after contact, according to The Athletic's Dane Brugler.
- Allgeier had a breakout campaign in 2020 earning honorable mention All-America honors after leading the team with 1,130 yards on 150 carries.
- » He ranked seventh in the FBS, averaging 7.5 yards per carry, and tied for 10th with 13 rushing touchdowns.
- During the 2019 season, Allgeier played both running back and linebacker posting 119 yards on 17 carries while notching 26 tackles.
- » He played four games in 2018 before redshirting.

PERSONAL

- » He is the all-time leading rusher for Kaiser High School. Ran for more than 5,000 yards in high school, scored 56 rushing touchdowns, and averaged 8.3 yards per carry.
- As a senior, he rushed for 2,470 yards on 231 carries and scored 29 touchdowns.
- » Allgeier was a two-way player that also posted 126 total tackles, five sacks, two interceptions and two fumble recoveries on defense.
- He grew up in Fontana, California, same city as BYU alltime leading rusher Jamaal Williams.

TRANSACTIONS

» Selected by the Atlanta Falcons in the fifth round (151st overall) of the 2022 NFL Draft.

TYLER ALLGEIER'S NFL REGULAR SEASON RUSHING/RECEIVING STATISTICS

					RU	SHING				REC	CEIVING		
DATE	TEAM	GP	GS	NO.	YDS.	AVG.	LG	TD	NO.	YDS.	AVG.	LG	TD
2022	Falcons	12	5	131	604	4.6	44	1	10	87	8.7	25t	1
NFL TO	DTALS	12	5	131	604	4.6	44	1	10	87	8.7	25T	1

TVIED ALL	CEIED'C NEI DECIII AI	R SEASON RETURN STATISTICS
	DETERMINE MEDICAL	IN SICASIUN NETUNN SITATISTIUS

		KICKC	FF RETURN	S				PUNT RE	TURNS		
DATE TEAM	1 RET.	YDS.	AVG.	LG	TD	NO.	FC	YDS.	AVG.	LG	TD
2022 Falco	ns 0	0	0.0	0	0	0	0	0	0.0	0	0
NFL TOTALS	0	0	0.0	0	0	0	0	0	0.0	0	0

TYLER ALLGEIER'S SINGLE-GAME HIGHS: RUSHING/RECEIVING

Rush Attempts 16 at Cincinnati Bengals, Oct 23, 2022 15 vs. San Francisco 49ers, Oct 16, 2022 14 vs. Carolina Panthers, Oct 30, 2022

99 vs. Los Angeles Chargers, Nov 06, 2022 Rushing Yards 84 vs. Cleveland Browns, Oct 02, 2022 55 vs. Chicago Bears, Nov 20, 2022

Rushing Average 9.9 vs. Los Angeles Chargers, Nov 06, 2022 8.4 vs. Cleveland Browns, Oct 02, 2022

> 6.9 vs. Chicago Bears, Nov 20, 2022 44 vs. Los Angeles Chargers, Nov 06, 2022

42 vs. Cleveland Browns, Oct 02, 2022 26 vs. Chicago Bears, Nov 20, 2022 Rushing TDs 1 at Cincinnati Bengals, Oct 23, 2022 Receptions 3 at Carolina Panthers, Nov 10, 2022

Longest Runs

3 vs. Carolina Panthers, Oct 30, 2022 1 vs. Los Angeles Chargers, Nov 06, 2022 .2 more at 1.

Receiving Yards 46 vs. Carolina Panthers, Oct 30, 2022 24 vs. Los Angeles Chargers, Nov 06, 2022 20 vs. Cleveland Browns, Oct 02, 2022

Receiving Average **Longest Receptions**

Receiving TDs All-Purpose Yards

Most TDs

15.3 vs. Carolina Panthers, Oct 30, 2022 25t vs. Carolina Panthers, Oct 30, 2022 24 vs. Los Angeles Chargers, Nov 06, 2022 20 vs. Cleveland Browns, Oct 02, 2022 1 vs. Carolina Panthers, Oct 30, 2022 123 vs. Los Angeles Chargers, Nov 06, 2022 104 vs. Cleveland Browns, Oct 02, 2022

85 vs. Carolina Panthers, Oct 30, 2022 Special Teams Tackles 1 vs. Los Angeles Chargers, Nov 06, 2022 1 vs. Carolina Panthers, Oct 30, 2022 1 at Cincinnati Bengals, Oct 23, 2022

	TYLE	ALL	GEIER'S	2022	GXG RI	EGUL <i>F</i>	AR-SE	ASON	STATI	STICS (FALC	DNS]		
				RU:	SHING				REC	EIVING				
DATE	OPPONENT	P/S	NO.	YDS.	AVG.	LG	TD	NO.	YDS.	AVG.	LG	TD	W/L	SCORE
09/11	Saints					ON	INACTI	IVE LIST					L	26-27
09/18	at Rams	P	10	30	3.0	9	0	0	0	0.0	0	0	L	27-31
09/25	at Seahawks	Р	6	25	4.2	7	0	1	5	5.0	5	0	W	27-23
10/02	Browns	P	10	84	8.4	42	0	1	20	20.0	20	0	W	23-20
10/09	at Buccaneers	S	13	45	3.5	17	0	0	0	0.0	0	0	L	15-21
10/16	49ers	S	15	51	3.4	8	0	0	0	0.0	0	0	W	28-14
10/23	at Bengals	S	16	50	3.1	9	1	0	0	0.0	0	0	L	17-35
10/30	Panthers	S	14	39	2.8	13	0	3	46	15.3	25t	1	W	37-34+
11/06	Chargers	Р	10	99	9.9	44	0	1	24	24.0	24	0	L	17-20
11/10	at Panthers	P	8	20	2.5	6	0	3	-17	-5.7	-5	0	L	15-25
11/20	Bears	Р	8	55	6.9	26	0	1	9	9.0	9	0	W	27-24
11/27	at Commanders	Р	11	54	4.9	15	0	0	0	0.0	0	0	L	13-19
12/04	Steelers	S	10	52	5.2	20	0	0	0	0.0	0	0	L	16-19
2022 T + - Overt		12-5	131	604	4.6	44	1	10	87	8.7	25T	1	5-8	

78



TROY ANDERSEN

Inside Linebacker

BIRTHDATE **04/23/99**

неібнт **6'4**" WEIGHT 239 LBS _{NFL EXP.} Rookie ACQUIRED **D2h - '22**

HOMETOWN

DILLON, MT.

COLLEGE

MONTANA STATE

FALCONS (2022)

- » Notched four total tackles (three solo) against Pittsburgh in Week 13.
- Tallied five total tackles (two solo) and one tackle for loss vs. Washington in Week 12.
- » Finished with five total tackles (all solo) and one tackle for loss, his second of the year in Week 11 against Chicago.
- » Recorded one total tackle in Week 10 vs. Carolina.
- » Finished with one pass defense in Week 9 vs. LA Chargers.
- » Andersen recorded one total tackle in Week 8 agaisnt Carolina.
- » Tallied six tackles (four solo) in Week 7 vs. Cincinnati.
- Making his first career start, Andersen recorded a careerhigh 12 tackles (six solo) against San Francisco in Week 6.
- » Recorded four total tackles (three solo), one tackle for loss and one QB hit in Week 5 against Tampa Bay.
- » Finished with two total tackes in Week 4 vs. Cleveland.
- Finished with three total tackles in Week 3 vs. Seattle.
- » Recorded one total tackle and blocked his first-career punt, which was recovered by OLB Lorenzo Carter and returned for a touchdown vs. LA Rams in Week 2.
- Contributed on special teams in NFL debut vs. New Orleans in Week 1

COLLEGE

- » Spent four seasons (2017-19; 2021) at Montana State University where played running back, linebacker and quarterback.
- Tallied 214 total tackles, 27.5 tackles for loss, 10.5 sacks, 15 passes defensed and three interceptions in 50 games (40 starts).

- Also recorded the second-most rushing touchdowns (33), sixth-most 100-rushing yard games (11), and ninth-most rushing yards (2,260) in program history.
- Notched 147 total tackles, 14 tackles for loss, 2.0 sacks, nine passes defensed and two interceptions in 15 games (15 starts) in 2021.
- » Named the 2021 FCS ADA Defensive Player of the Year and was a unanimous first-team All-American.
- » 2020 season was cancelled due to COVID-19.
- » Played running back and linebacker in 2019 and earned first-team All-America and first-team All-Big Sky honors, recording 54 total tackles, 11.5 tackles for loss, 6.5 sacks, six passes defensed, one interception, seven rushing touchdowns and one touchdown pass.
- » Began his career as a running back and linebacker, rushing for 515 yards on 90 carries (5.7 avg.) and five touchdowns, adding seven catches for 45 yards and one touchdown in 2017, and was named the Big Sky Freshman of the Year in 2017.
- » Converted to quarterback and earned first-team All-Big Sky honors and third-team All-America honors with a school-record 21 rushing touchdowns in 2018.

PERSONAL

- » Native of Dillon, Mt. where he attended Beaverhead County High School.
- » Helped lead Beaverhead to Class A title games as a junior and senior, winning the 2016 championship...
- » Named a Class A all-state quarterback as a junior and senior...
- Earned All-USA Montana first team safety and Defensive Player of the Year honors...
- Threw for 1,403 yards in 2016, rushing for 877 and accounting for 30 total touchdowns, while also recording 71 tackles, three interceptions and two fumbles recovered.
- » Also lettered in basketball and track.

TRANSACTIONS

» Originally selected by the Atlanta Falcons in the second round (58th overall) of the 2022 NFL Draft.

		TROY A	NDER	SE	N'S	5 N	IFL	REG	UL	AR !	SEA	50I	1 DE	FE	NS	IVI	E S	ΤA	\TI!	STIC	:5						
							TA	ACKLE	S			IN	TERC	EPT	ION	S		FUN	1BLE	S			ST			MIS	SC
DATE	TEAM	GP	GS	ΤK	S	Α	TFL	YDS	SK	YDS	QBH	NO	YDS	LG	TD	PD	FF	FR	TD	YDS	ΤK	s	Α	FF	FR	s	Α
2022	Falcons	13	1	44	24	20	3	3	0.0	0.0	1	0	0	0	0	1	0	0	0	0	4	3	1	0	0	0	0
NFL TO	OTALS	13	1	44	24	20	3	3	0.0	0.0	1	0	0	0	0	1	0	0	0	0	4	3	1	0	0	0	0

TROY ANDERSEN'S SINGLE-GAME HIGHS: DEFENSIVE

Total Tackles 12 vs. San Francisco 49ers, Oct 16, 2022 6 at Cincinnati Bengals, Oct 23, 2022

5 at Washington Commanders, Nov 27, 2022 ...1 more at 5.

Solo Tackles 6 vs. San Francisco 49ers. Oct 16, 2022

4 vs. Chicago Bears, Nov 20, 2022 4 at Cincinnati Bengals, Oct 23, 2022 **Tackles For Loss**

1 at Washington Commanders, Nov 27, 2022 1 vs. Chicago Bears, Nov 20, 2022

...1 more at 1.

Special Teams Tackles 1 vs. San Francisco 49ers, Oct 16, 2022

1 at Tampa Bay Buccaneers, Oct 09, 2022

...2 more at 1.

	TROY	AND	RS	EN	l'S 20	122	GX	(G RI	EGI	ULA	R-5	iE/	45	01	1 5	T/A	\TIS	STI	CS	(F	ΑL	.C	0 N	15		
					TA	CKLE	:S			INT	ERCE	РТ	ON	S	F	UM	BLES	5		ST			MIS	SC.		
DATE	OPPONENT	P/S	ΤK	S	A SK	YDS T	TFL `	YDS Q	ВН	NO Y	/DS	LG	TDI	PD	FF	FR	TD Y	DS	TK S	Α	FF I	FR	S	Α	W/L	SCORE
09/11	Saints	Р	0	0	0.00	0.0	0	0	0	0	0	0	0	0	0	0	0	0	0 0	0	0	0	0	0	L	26-27
09/18	at Rams	P	1	0	1 0.0	0.0	0	0	0	0	0	0	0	0	0	0	0	0	1 1	0	0	0	0	0	L	27-31
09/25	at Seahawks	Р	3	3	0.00	0.0	0	0	0	0	0	0	0	0	0	0	0	0	0 0	0	0	0	0	0	W	27-23
10/02	Browns	Р	2	0	2 0.0	0.0	0	0	0	0	0	0	0	0	0	0	0	0	10	1	0	0	0	0	W	23-20
10/09	at Buccaneers	Р	4	3	1 0.0	0.0	1	2	1	0	0	0	0	0	0	0	0	0	1 1	0	0	0	0	0	L	15-21
10/16	49ers	S	12	6	6 0.0	0.0	0	0	0	0	0	0	0	0	0	0	0	0	1 1	0	0	0	0	0	W	28-14
10/23	at Bengals	Р	6	4	2 0.0	0.0	0	0	0	0	0	0	0	0	0	0	0	0	0 0	0	0	0	0	0	L	17-35
10/30	Panthers	P	1	0	1 0.0	0.0	0	0	0	0	0	0	0	0	0	0	0	0	0 0	0	0	0	0	0	W	37-34+
11/06	Chargers	Р	0	0	0.0	0.0	0	0	0	0	0	0	0	1	0	0	0	0	0.0	0	0	0	0	0	L	17-20
11/10	at Panthers	P	1	0	1 0.0	0.0	0	0	0	0	0	0	0	0	0	0	0	0	0 0	0	0	0	0	0	L	15-25
11/20	Bears	Р	5	4	1 0.0	0.0	1	1	0	0	0	0	0	0	0	0	0	0	0.0	0	0	0	0	0	W	27-24
11/27	at Commanders	Р	5	2	3 0.0	0.0	1	0	0	0	0	0	0	0	0	0	0	0	0 0	0	0	0	0	0	L	13-19
12/04	Steelers	Р	4	2	2 0.0	0.0	0	0	0	0	0	0	0	0	0	0	0	0	0.0	0	0	0	0	0	L	16-19
2022 T		13-1	44	24	20 0.0	0.0	3	3	1	0	0	0	0	1	0	0	0	0	4 3	1	0	0	0	0	5-8	

+ - Overtime



ABDULLAH ANDERSON

Defensive Lineman

BIRTHDATE **01/24/96**

неібнт **6'4"** WEIGHT 307 LBS NFL EXP.

2 YRS

ACQUIRED FA-'22

HOMETOWN

GALLOWAY. N.J.

BUCKNELL

» Spent the 2018 season on Chicago's practice squad.

FALCONS (2022)

- » Notched two total tackles in Week 13 against Pittsburgh.
- Tallied one total tackle vs. Washington in Week 12.
- » Recorded four total tackles (three solo), one tackle for loss, one quarterback hit and 1.0 sack, his first of the season and second of his career in Week 11 against Chicago.
- » Notched five total tackles in Week 10 vs. Carolina.
- Finished with one total tackle in Week 9 against LA Chargers.
- » Recorded one total tackle in Week 8 vs. Carolina.
- » Recorded one total tackle in Week 7 against Cincinnati.
- » Recorded two total tackles (one solo) in Week 6 against San Francisco.
- » Contributed on defense in Week 5 vs. Tampa Bay.
- » Recorded three total tackes (two solo) in Week 4 vs.
 Claveland
- » Contributed on defense vs. Seattle in Week 3.
- Tallied two total tackles (two solo) and one tackle for loss in Falcons debut as a standard practice squad elevation in Week 2 against the Rams.

CAREER

- » Recorded six total tackles (four solo), 1.0 sack and one tackle for loss in 10 games for the Bears, Vikings and Packers before being signed by Atlanta.
- » Notched two total tackles (one solo) in three games for the Packers in 2021.
- » Appeared in one game for Minnesota in 2020.
- » Recorded four total tackles (three solo), 1.0 sack and one tackle for loss in six games for the Bears in 2019.

COLLEGE

- » Played four seasons (2014-17) at Bucknell University in Lewisburg, Pa.
- » Recorded 171 total tackles (96 solo), 33.5 tackles for a loss, 15.5 sacks, 14 passes defensed, four blocked kicks, two fumble recoveries and one interception in 43 games (43 starts) for the Bison.
- » Became the third player to earn All-Patriot League honors four times in program history.
- » Finished with '42 tackles (20 Solo), nine tackles for a loss, 2.5 sacks, two fumble recoveries and one interception in 10 games as a senior, earning Patriot League Defensive Player of the Year, first-team All-Patriot League and second-team All-America honors.
- » Notched 55 total tackles (33 solo), 13.5 tackles for loss, 8.5 sacks, five passes defensed and two blocked kicks as a junior in 2016, earning first-team all-conference honors.
- Had 46 total tackles (28 solo), eight tackles for loss, 4.5 sacks, three passes defensed and one blocked kick in 2015, earning first-team all-conference honors for the first time in his college career.
- » Registered 28 total tackles (15 solo), three tackles for loss and two passes defensed as a true freshman and earned second-team all-conference honors in 2014.

PERSONAL

- » Attended Absegami High School in Galloway, N.J.
- » Born Jan. 24, 1996 in Atlantic City, N.J.
- » Son of Abdullah Anderson Sr. and Octavia Anderson.
- » Has one sister, Amira.
- » Graduated from Bucknell with a degree in economics.

TRANSACTIONS

- » Signed by the Chicago Bears on May 11, 2018.
- » Waived by Chicago on Sept. 1, 2018.
- » Signed to the Bears practice squad on Sept. 2, 2018.
- » Signed by Chicago on Jan. 8, 2019.
- » Waived by the Bears on Sept. 11, 2019.
- » Signed to the Bears practice squad on Sept. 12, 2019.
- » Signed to Chicago's active roster on Sept. 23, 2019.

- » Waived by Chicago on Sept. 30, 2019.
- » Signed to the Bears practice squad on Oct. 1, 2019.
- » Signed to Chicago's active roster on Oct. 14, 2019.
- » Waived by the Bears on Sept. 5, 2020.
- » Signed to Chicago's practice squad on Sept. 6, 2020.
- » Released from the Bears practice squad on Sept. 14, 2020.
- » Signed to the Minnesota Vikings practice squad on Sept. 21, 2020.
- » Released from the Vikings practice squad on Jan. 4, 2021.
- » Signed by the Pittsburgh Steelers on April 12, 2021.
- » Released by the Steelers on Aug. 17, 2021.
- » Signed by the Green Bay Packers on Aug. 25, 2021.
- » Released by the Packers on Aug. 31, 2021.
- » Signed to Green Bay's practice squad on Sept. 1, 2021.
- » Released from the Packers practice squad on Sept. 21, 2021.
- » Signed to the Tennessee Titans practice squad on Sept. 29, 2021.
- » Released from the Titans practice squad on Oct. 26, 2021.
- » Signed to Green Bay's practice squad on Nov. 2, 2021.
- » Released from the Packers practice squad on Jan. 31, 2022.
- » Signed by the Atlanta Falcons on Aug. 7, 2022.
- » Released by the Falcons on Aug. 30, 2022.
- » Signed by the Falcons on Sept. 1, 2022.
- » Released by the Falcons on Sept. 10, 2022.
- » Signed to Atlanta's practice squad on Sept. 12, 2022.
- » Signed to the Falcons active roster on Sept. 19, 2022.

	AI	BDULLAH	I AND	ER	SC	IN	'S N	IFL I	REC	:UL/	AR S	EΑ	SON	l D	EFE	NS	ilV	IE !	5T/	ATIS	ΤI	C!	5				
							T/	ACKL	ES			IN	TERC	EPT	ION	S		FUN	ЛВLE	S			ST			MI:	SC
DATE	TEAM	GP	GS	TK	S	Α	TFL	YDS	SK	YDS	QBH	NO	YDS	LG	TD	PD	FF	FR	TD	YDS	ΤK	S	Α	FF	FR	S	Α
2022	Falcons	12	4	23	10	13	2	7	1.0	6.0	1	0	0	0	0	0	0	0	0	0	0	0	0	0	0	0	0
2021	Packers	3	0	2	1	1	0	0	0.0	0.0	0	0	0	0	0	0	0	0	0	0	0	0	0	0	0	0	0
2020	Vikings	1	0	0	0	0	0	0	0.0	0.0	0	0	0	0	0	0	0	0	0	0	0	0	0	0	0	0	0
							W	ent fr	om (Chicag	50 to N	/linne	esota.														
2020	Bears	0	0	0	0	0	0	0	0.0	0.0	0	0	0	0	0	0	0	0	0	0	0	0	0	0	0	0	0
2020	TOTAL	1	0	0	0	0	0	0	0.0	0.0	0	0	0	0	0	0	0	0	0	0	0	0	0	0	0	0	0
2019	Bears	6	0	4	3	1	1	8	1.0	8.0	1	0	0	0	0	0	0	0	0	0	0	0	0	0	0	0	0
2018	Bears	0	0	0	0	0	0	0	0.0	0.0	0	0	0	0	0	0	0	0	0	0	0	0	0	0	0	0	0
NFL TO	TALS	22	4	29	14	15	3	15	2.0	14.0	2	0	0	0	0	0	0	0	0	0	0	0	0	0	0	0	0

		ABDULL	AH AI	ND	EF	IS	ON,	S N		POS	TSE	ASI	I NC)EF	EN	SI\	ΙE	ST	ΑT	IST	ICS	•					
							Т	ACKL	.ES			IN	ITERC	EPT	ION	S		FUΛ	ИBLE	S			ST			MI	SC
DATE	TEAM	GP	GS	ΤK	S	Α	TFL	YDS	SK	YDS	QBH	NO	YDS	LG	TD	PD	FF	FR	TD	YDS	ΤK	S	Α	FF	FR	S	Α
2021	Packers	0	0	0	0	0	0	0	0.0	0.0	0	0	0	0	0	0	0	0	0	0	0	0	0	0	0	0	0
2018	Bears	0	0	0	0	0	0	0	0.0	0.0	0	0	0	0	0	0	0	0	0	0	0	0	0	0	0	0	0
NFL TO	TALS	0	0	0	0	0	0	0	0.0	0.0	0	0	0	0	0	0	0	0	0	0	0	0	0	0	0	0	0

ABDULLAH ANDERSON'S SINGLE-GAME HIGHS: DEFENSIVE

Total Tackles 5 at Carolina Panthers, Nov 10, 2022

Solo Tackles

4 vs. Chicago Bears, Nov 20, 2022

3 vs. Cleveland Browns, Oct 02, 2022 3 vs. Chicago Bears, Nov 20, 2022

2 vs. Cleveland Browns, Oct 02, 2022

2 at Los Angeles Rams, Sep 18, 2022 ...1 more at 2.

Sacks

1.0 vs. Chicago Bears, Nov 20, 2022 1.0 vs. New Orleans Saints, Oct 20, 2019

Tackles For Loss 1 vs. Chicago Bears, Nov 20, 2022

1 at Los Angeles Rams, Sep 18, 2022

...1 more at 1.

					TA	CKLE	S			INTE	RCE	PTI	ON:	S	F	UM	BLES			ST			MIS	C		
DATE	OPPONENT	P/S	TK	S	A SK	YDS T	ΓFL '	YDS Q	ВН	NO Y	DS I	LG :	TD F	PD	FF	FR ⁻	TD Y	DS	TK	S A	FF I	FR	S	Α	W/L	SCORE
09/11	Saints									PRA	CTI	CE S	QU.	ΑD											L	26-27
09/18	at Rams	Р	2	2	0.0	0.0	1	1	0	0	0	0	0	0	0	0	0	0	0	0 0	0	0	0	0	L	27-31
09/25	at Seahawks	Р	0	0	0.0	0.0	0	0	0	0	0	0	0	0	0	0	0	0	0	0 0	0	0	0	0	W	27-23
10/02	Browns	P	3	2	1 0.0	0.0	0	0	0	0	0	0	0	0	0	0	0	0	0	0 0	0	0	0	0	W	23-20
10/09	at Buccaneers	Р	1	0	1 0.0	0.0	0	0	0	0	0	0	0	0	0	0	0	0	0	0 0	0	0	0	0	L	15-21
10/16	49ers	S	2	1	1 0.0	0.0	0	0	0	0	0	0	0	0	0	0	0	0	0	0 0	0	0	0	0	W	28-14
10/23	at Bengals	Р	1	0	1 0.0	0.0	0	0	0	0	0	0	0	0	0	0	0	0	0	0 0	0	0	0	0	L	17-35
10/30	Panthers	S	1	1	0.0	0.0	0	0	0	0	0	0	0	0	0	0	0	0	0	0 0	0	0	0	0	W	37-34+
11/06	Chargers	Р	1	1	0.0	0.0	0	0	0	0	0	0	0	0	0	0	0	0	0	0 0	0	0	0	0	L	17-20
11/10	at Panthers	Р	5	0	5 0.0	0.0	0	0	0	0	0	0	0	0	0	0	0	0	0	0 0	0	0	0	0	L	15-25
11/20	Bears	Р	4	3	1 1.0	6.0	1	6	1	0	0	0	0	0	0	0	0	0	0	0 0	0	0	0	0	W	27-24
11/27	at Commanders	S	1	0	1 0.0	0.0	0	0	0	0	0	0	0	0	0	0	0	0	0	0 0	0	0	0	0	L	13-19
12/04	Steelers	S	2	0	2 0.0	0.0	0	0	0	0	0	0	0	0	0	0	0	0	0	0 0	0	0	0	0	L	16-19

	ABDULL	AH AN	IDER	SON	' 5 2	021	GX	G A	EGL	JLA	R-9	SEA	\SO	N S	STA	TI	STI	CS	(I	PA	CK	Œ	RS)	
				T.	ACKL	ES			INTE	RCE	PTIC	ONS	F	UM	BLES			ST		- 1	MIS	SC.		
DATE	OPPONENT	P/S	TK S	A SK	YDS T	ΓFL Y	'DS Q	ВН	NO Y	DS I	G T	D PE	FF	FR 1	TD Y	DS.	TK S	A	FF I	FR	S	Α	W/L	SCORE
09/12	at Saints								PR/	ACTI	CE S	QUA	۱D										L	3-38
09/20	Lions								PR/	ACTI	CE S	QUA	۱D										W	35-17
09/26	at 49ers								NC	ТΟ	N RO	OSTE	R										W	30-28
10/03	Steelers								NC	ТΟ	N RC	OSTE	R										W	27-17
10/10	at Bengals								NC	ТΟ	N RO	OSTE	R										W	25-22+
10/17	at Bears								NC	ТΟ	N RC	OSTE	R										W	24-14
10/24	Football Team								NC	O TO	N RO	OSTE	R										W	24-10
10/28	at Cardinals								NC	ТΟ	N RC	OSTE	R										W	24-21
11/07	at Chiefs								PR/	ACTI	CE S	QUA	۸D										L	7-13
11/14	Seahawks								PR/	ACTI	CE S	QUA	۱D										W	17-0
11/21	at Vikings								PR/	ACTI	CE S	QUA	۸D										L	31-34
11/28	Rams								PRA	ACTI	CE S	QUA	۱D										W	36-28
12/12	Bears								PR/	ACTI	CE S	QUA	۱D										W	45-30
12/19	at Ravens	P	0 0	0.0	0.0	0	0	0	0	0	0	0 (0 0	0	0	0	0 0	0 (0	0	0	0	W	31-30
12/25	Browns								PR/	ACTI	CE S	QUA	۱D										W	24-22
01/02	Vikings	Р	1.1	0.0	0.0	0	0	0	0	0	0	0 (0 0	0	0	0	0 0	0 (0	0	0	0	W	37-10
01/09	at Lions	Р	10	1 0.0	0.0	0	0	0	0	0	0	0 (0 0	0	0	0	0 0	0 (0	0	0	0	L	30-37
2021 T	OTALS	3-0	2 1	1 0.0	0.0	0	0	0	0	0	0	0 (0 0	0	0	0	0 0	0	0	0	0	0	13-4	
+ - Overt	ime																							

83

ABDULLAH ANDERSON'S 2020 GXG REGULAR-SEASON STATISTICS (BEARS/VIKINGS)

		TACKLES INTERCEPTIONS FUMBLES ST MISS	_	
DATE	OPPONENT P/S	TK S A SK YDS TFL YDS QBH NO YDS LG TD PD FF FR TD YDS TK S A FF FR S .	A W/L	SCORE
09/13	at Lions	PRACTICE SQUAD	W	27-23
		Went from Bears to Vikings .		
09/20	at Colts	NOT ON ROSTER	L	11-28
09/27	Titans	PRACTICE SQUAD	L	30-31
10/04	at Texans	PRACTICE SQUAD	W	31-23
10/11	at Seahawks	PRACTICE SQUAD	L	26-27
10/18	Falcons	PRACTICE SQUAD	L	23-40
11/01	at Packers	PRACTICE SQUAD	W	28-22
11/08	Lions	PRACTICE SQUAD	W	34-20
11/16	at Bears	PRACTICE SQUAD	W	19-13
11/22	Cowboys	PRACTICE SQUAD	L	28-31
11/29	Panthers	PRACTICE SQUAD	W	28-27
12/06	Jaguars	PRACTICE SQUAD	W	27-24+
12/13	at Buccaneers	PRACTICE SQUAD	L	14-26
12/20	Bears	PRACTICE SQUAD	L	27-33
12/25	at Saints	PRACTICE SQUAD	L	33-52
01/03	at Lions	PRACTICE SQUAD	W	37-35
2020 T	OTALS	0 0 0 0.0 0.0 0 0 0 0 0 0 0 0 0 0 0 0 0	0 8-8	
_				

		me

ABDULLAH ANDERSON'S 2019 GXG REGULAR-SEASON STATISTICS (BI	EARS)	

			T.	ACKL	ES			INT	ERCE	PTI	ON:	S	F	UMI	BLES			ST			MIS	SC		
DATE	OPPONENT	P/S	TK S A SK	YDS ⁻	ΓFL Y	'DS QI	ВΗ	NO)	/DS	LG T	TD I	PD	FF	FR T	DΥ	OS	TK S	Α	FF	FR	S	Α	W/L	SCORE
09/05	Packers							01	IINA	CTI	VE	LIST	•										L	3-10
09/15	at Broncos							Ε	N DIC	ОТ	PL/	۱Y.											W	16-14
09/23	at Redskins	Р	0.0 0 0.0	0.0	0	0	0	0	0	0	0	0	0	0	0	0	0 0	0	0	0	0	0	W	31-15
09/29	Vikings	P	1 1 0 0.0	0.0	0	0	0	0	0	0	0	0	0	0	0	0	0 0	0	0	0	0	0	W	16-6
10/06	at Raiders								N DIC	ОТ	PL/	Υ											L	21-24
10/20	Saints	Р	2 2 0 1.0	8.0	1	8	1	0	0	0	0	0	0	0	0	0	0 0	0	0	0	0	0	L	25-36
10/27	Chargers	P	0.0 0 0.0	0.0	0	0	0	0	0	0	0	0	0	0	0	0	0 0	0	0	0	0	0	L	16-17
11/03	at Eagles								INA	CT	IVE												L	14-22
11/10	Lions								INA	ιCΤ	IVE												W	20-13
11/17	at Rams								INA	ιCΤ	IVE												L	7-17
11/24	Giants								INA	CT	IVE												W	19-14
11/28	at Lions								INA	ιCΤ	IVE												W	24-20
12/05	Cowboys	P	0.0 0.0	0.0	0	0	0	0	0	0	0	0	0	0	0	0	0 0	0	0	0	0	0	W	31-24
12/15	at Packers								INA	ιCΤ	IVE												L	13-21
12/22	Chiefs								INA	CT	IVE												L	3-26
12/29	at Vikings	Р	10 10.0	0.0	0	0	0	0	0	0	0	0	0	0	0	0	0 0	0	0	0	0	0	W	21-19
2019 T	OTALS	6-0	4 3 1 1.0	8.0	1	8	1	0	0	0	0	o	0	0	0	o	0 0	0	0	o	0	o	8-8	

ABDULLAH ANDERSON'S 2021 GXG POSTSEASON STATISTICS (PACKERS)

			TACKLE	ES		INT	ERCE	PTI	SNC	FU	IMBL	ES		ST		MI	SC		
DATE OPPONENT	P/S	TK S A	SK YDS T	FL `	YDS QBH	NO ,	YDS I	LG T	D PD	FF F	R TD	YDS	TK	S A	FF FF	S	Α	W/L	SCORE
01/22 49ers						PR	ACTI	CE S	QUA	D								L	10-13
2021 TOTALS		0000	0.0 0.0	0	0 0	0	0	0	0 0	0 (0 0	0	0 (0 0	0 0	0	0	0-1	



EURNEL ARMSTRONG

Defensive Back

BIRTHDATE 09/22/95 HEIGHT **ଜ'በ**"

WEIGHT 185 LBS NFL EXP.

ACQUIRED

PS -'22

HOMETOWN

BASSFIELD. MISS.

SOUTHERN MISS

FALCONS (2022)

- Inactive Week 12 vs. Washington.
- Contributed on special teams in Weeks 10-11 and Week
- Finished with a career-high nine total tackles (five solo) in Week 9 vs. LA Chargers.
- Finished with three total tackles (three solo) and a careerhigh three pass deflections in Week 8 against Carolina.
- Made season debut vs. Cincinnati in Week 7 as a standard practice squad elevation and tallied eight total tackles (six solo) and one pass defensed.

CARFER

» Has appeared in 30 career games and recorded 10 total tackles (nine solo) and two total special teams tackles (two solo) over four seasons with the Dolphins and

Texans before being signed by the Falcons.

COLLEGE

Spent four seasons (2014-17) at the University of

Southern Mississippi in Hattiesburg, Miss., playing in 47 games (40 starts) in his time with the Golden Fagles.

- Racked up 146 tackles (108 solo), two interceptions and nine passes defensed over his collegiate career
- As a senior (2017), started in all 10 games and finished with 22 tackles, two interceptions and nine passes defensed, earning him All-Conference USA honorable mention.
- Posted 47 tackles (35 solo), one interception and nine passes defensed in 13 starts as a junior (2016). His 47 tackles were fourth-most on the team.
- As a sophomore in 2015, started all 12 games and finished fifth on the team with 47 tackles (37 solo) Also tied for second with two interceptions and added 12 passes defensed on the season
- In his true freshman season in 2014, finished with 30 total tackles, three tackles for loss and four passes defensed, earning him Conference USA All-Freshman honors.

PERSONAL

- Attended Bassfield (Miss.) High School where he recorded 62 career tackles (46 solo), six interceptions, two forced fumbles and three fumble recoveries over his high school career
- Son of Lessie Williams

TRANSACTIONS

- Originally drafted in the sixth round (209th overall) by the Miami Dolphins in the 2018 NFL Draft.
- Released by the Miami Dolphins on August 31, 2019.
- Signed by the Houston Texans on September 2, 2019.
- Released by the Houston Texans on September 10, 2019.
- Signed to the Houston Texans practice squad on September 12, 2019.
- Elevated to the Houston Texans active roster on October 26, 2019.
- Released by the Houston Texans on August 30, 2021.
- Signed to the Atlanta Falcons practice squad on December 7, 2021.
- Signed by the Atlanta Falcons on January 10, 2022.
- Released by the Atlanta Falcons on August 24, 2022.
- Signed to the Atlanta Falcons practice squad on October 3, 2022.
- Signed to the Falcons active roster on Oct. 29, 2022.

CORNELL ARMSTRONG'S NFL REGULAR SEASON DEFENSIVE STATISTICS TACKLES INTERCEPTIONS DATE TEAM GP GS TK S A TFL YDS SK YDS QBH NO YDS LG TD PD FF FR TD YDS TK S A FF FR S A Falcons 6 2 20 14 6 Λ 0.0 0.0 0 Λ 0 0 0 4 0 0 0 0 0000000 0.0 0.0 0 0 0 0 0 0 0 0 0 0 0 0 0 Falcons 0 0 0 0 0 0 0 0 Went from Houston to Atlanta. 0 0 0 0.0 0.0 0 0 0 0 0 0 0 Tevans 0 0 0 Λ Ω 0 0 0 0 0 0 TOTAL Ω 0 0 0 0 0 0.0 Ο Λ Ω Ω Ω Λ Λ 0 0 0 0 0 0 0

0 0 0 0 0

0 0

		CORNEL	L ARI	VIS'	TR	0	NG	S N	FLI	POS	TSE	AS	DN I	DEF	EN	SI	ΙE	ST	Αī	IST	ICS	;					
							Т	ACKL	.ES			IN	ITERC	EPT	ION	S		FUΛ	ИBLE	ES			ST			MI	SC
DATE	TEAM	GP	GS	ΤK	S	Α	TFL	YDS	SK	YDS	QBH	NO	YDS	LG	TD	PD	FF	FR	TD	YDS	ΤK	S	Α	FF	FR	S	Α
2019	Texans	0	0	0	0	0	0	0	0.0	0.0	0	0	0	0	0	0	0	0	0	0	0	0	0	0	0	0	0
NFL TO	TALS	0	0	0	О	0	0	0	0.0	0.0	0	0	0	0	0	0	0	0	0	0	0	0	o	0	o	0	0

0.0 0.0

0 0.0 0.0

0.0 0.0 0 0 0 0 0 0 0 0 0 0

0.0 0.0 0 0 0 0 0 0 0 0 0 0

CORNELL ARMSTRONG'S SINGLE-GAME HIGHS: DEFENSIVE

Total Tackles 9 vs. Los Angeles Chargers, Nov 06, 2022

10

5

15

0 0 0 0

0 4 3 1 0

0 6 6 0 0

2 30 23 7

0

8 at Cincinnati Bengals, Oct 23, 2022

3 vs. Carolina Panthers, Oct 30, 2022 ...1 more at 3.

2022

2021

2021

2021

2020

2019

2018

NFL TOTALS

Texans

Texans

Dolphins

Solo Tackles 6 at Cincinnati Bengals, Oct 23, 2022 5 vs. Los Angeles Chargers, Nov 06, 2022

3 vs. Carolina Panthers, Oct 30, 2022

...1 more at 3.

Passes Defensed 3 vs. Carolina Panthers, Oct 30, 2022

0 0 0 0 0

4 0 0

1 at Cincinnati Bengals, Oct 23, 2022 Special Teams Tackles 1 at Indianapolis Colts, Nov 25, 2018

1 vs. Oakland Raiders, Sep 23, 2018

0000000

2 2 0 0 0 0

2 2 0 0 0 0 0

0 0 0

0

0 0 0 0

	CORNELL	. ARIV	ISTRONG	'S 2	022	2 GX	G F	REGI	UL/	AR	-SI	EΑ	SC	IN	ST/	ATI	S 1	IC:	5 (FA	LC	:0	NS)	
			7	ACKL	ES.			INTE	RCE	PTI	ON:	S	F	UM	BLES	;		ST			MIS	SC.		
DATE	OPPONENT	P/S	TK S A SK	YDS	TFL \	/DS Q	вн	NO Y	DS	LG	TD I	PD	FF	FR	TD Y	DS	ΤK	S A	FF	FR	S	Α	W/L	SCORE
09/11	Saints							NC	OT C	N R	OS	ΓER											L	26-27
09/18	at Rams							NC	OT C	N R	OS	ΓER											L	27-31
09/25	at Seahawks							NC)T C	N R	OST	TER											W	27-23
10/02	Browns							PR/	\CT	ICE	SQL	JAE)										W	23-20
10/09	at Buccaneers							PR/	\CT	ICE	SQL	JAE)										L	15-21
10/16	49ers							PR/	ACT	ICE	SQL	JAE)										W	28-14
10/23	at Bengals							PR/	ACT	ICE	SQL	JAE)										L	17-35
10/30	Panthers	S	3 3 0 0.0	0.0	0	0	0	0	0	0	0	3	0	0	0	0	0	0 0	0	0	0	0	W	37-34+
11/06	Chargers	S	9 5 4 0.0	0.0	0	0	0	0	0	0	0	0	0	0	0	0	0	0 0	0	0	0	0	L	17-20
11/10	at Panthers	Р	0.0 0 0.0	0.0	0	0	0	0	0	0	0	0	0	0	0	0	0	0 0	0	0	0	0	L	15-25
11/20	Bears	P	0.0 0 0.0	0.0	0	0	0	0	0	0	0	0	0	0	0	0	0	0 0	0	0	0	0	W	27-24
11/27	at Commanders							ON	INA	CTI	VE	LIS	Γ										L	13-19
12/04	Steelers	Р	0.0 0 0.0	0.0	0	0	0	0	0	0	0	0	0	0	0	0	0	0 0	0	0	0	0	L	16-19
2022 T		5-2	12 8 4 0.0	0.0	0	0	0	0	0	0	0	3	0	0	0	0	0	0 0	0	0	0	0	5-8	
+ - Overt	ime																							

86

CORNELL ARMSTRONG'S 2021 GXG REGULAR-SEASON STATISTICS (TEXANS/FALCONS)

TACKLES INTERCEPTIONS FLIMBLES

		TACKLES INT	ERCEPTIONS F	OMBLES	21 MI	3C	
DATE	OPPONENT P/S	TK S A SK YDS TFL YDS QBH NO '	YDS LG TD PD FF F	fr td yds tk	S A FF FR S	A W/L	SCORE
09/12	Jaguars	N	OT ON ROSTER			W	37-21
09/19	at Browns	N	OT ON ROSTER			L	21-31
09/23	Panthers	N	OT ON ROSTER			L	9-24
10/03	at Bills	N	OT ON ROSTER			L	0-40
10/10	Patriots	N	OT ON ROSTER			L	22-25
10/17	at Colts	N	OT ON ROSTER			L	3-31
10/24	at Cardinals	N	OT ON ROSTER			L	5-31
10/31	Rams	N	OT ON ROSTER			L	22-38
11/07	at Dolphins	N	OT ON ROSTER			L	9-17
11/21	at Titans	N	OT ON ROSTER			W	22-13
11/28	Jets	N	OT ON ROSTER			L	14-21
12/05	Colts	N	OT ON ROSTER			L	0-31
		Went fro	om Texans to Falcor	ns.			
12/12	at Panthers	PR	ACTICE SQUAD			W	29-21
12/19	at 49ers	PR	ACTICE SQUAD			L	13-31
12/26	Lions	PR	ACTICE SQUAD			W	20-16
01/02	at Bills	PR	ACTICE SQUAD			L	15-29
2021 T	OTALS	0 0 0 0.0 0.0 0 0 0	0 0 0 0	0 0 0 0	00000	0 4-12	

	CORNEL	L ARI	/STRONG	'S 2	02	0 G)	(G	REG	UL	AF	-S	E/	151	ON	ST	ΑT	IST	IC	S 1	T	ΕX	AN	IS 1	
				ACKL				INTE							BLES			ST		_	MIS			
DATE	OPPONENT	P/S	TK S A SK	YDS ⁻	TFL Y	DS QI	вн	NO Y	DS I	.G	TD I	PD	FF I	FR -	TD YI	os i	TK S	Α	FF I	FR	S	Α	W/L	SCORE
09/10	at Chiefs							ON	INA	CTI	VE	LIS	Г										L	20-34
09/20	Ravens							ON	INA	CTI	VE	LIS	Γ										L	16-33
09/27	at Steelers							ON	INA	CTI	VE	LIS	Γ										L	21-28
10/04	Vikings							ON	INA	CTI	VE	LIS	Г										L	23-31
10/11	Jaguars								INA	CT	IVE												W	30-14
10/18	at Titans							ON	INA	CTI	VE	LIS	Γ										L	36-42+
10/25	Packers	Р	0.0 0.0	0.0	0	0	0	0	0	0	0	0	0	0	0	0	0 0	0	0	0	0	0	L	20-35
11/08	at Jaguars	P	0.0 0.0	0.0	0	0	0	0	0	0	0	0	0	0	0	0	0 0	0	0	0	0	0	W	27-25
11/15	at Browns	Р	0.0 0.0	0.0	0	0	0	0	0	0	0	0	0	0	0	0	0 0	0	0	0	0	0	L	7-10
11/22	Patriots	P	0.0 0 0.0	0.0	0	0	0	0	0	0	0	0	0	0	0	0	0 0	0	0	0	0	0	W	27-20
11/26	at Lions	Р	0.0 0.0	0.0	0	0	0	0	0	0	0	0	0	0	0	0	0 0	0	0	0	0	0	W	41-25
12/06	Colts	Р	0.0 0.0	0.0	0	0	0	0	0	0	0	0	0	0	0	0	0 0	0	0	0	0	0	L	20-26
12/13	at Bears	Р	0.0 0.0	0.0	0	0	0	0	0	0	0	0	0	0	0	0	0 0	0	0	0	0	0	L	7-36
12/20	at Colts	P	0.0 0 0.0	0.0	0	0	0	0	0	0	0	0	0	0	0	0	0 0	0	0	0	0	0	L	20-27
12/27	Bengals	Р	0.0 0 0.0	0.0	0	0	0	0	0	0	0	0	0	0	0	0	0 0	0	0	0	0	0	L	31-37
01/03	Titans	Р	0.0 0.0	0.0	0	0	0	0	0	0	0	0	0	0	0	0	0 0	0	0	0	0	0	L	38-41
2020 T	OTALS	10-0	0.0 0 0.0	0.0	0	0	0	0	0	0	0	0	0	0	0	0	0 0	0	0	0	0	0	4-12	

^{+ -} Overtime

CORNELL ARMSTRONG'S 2019 GXG REGULAR-SEASON STATISTICS (TEXANS)

				TA	ACKL	ES			INTI	ERCE	PTI	ON	S	F	UN	BLES		ST			MIS	SC		
DATE	OPPONENT	P/S	TK S A	SK \	YDS T	TFL Y	DS Q	ВН	VO Y	'DS I	LG	TD	PD	FF	FR	TD Y	DS	TK S A	FF	FR	S	Α	W/L	SCORE
09/09	at Saints								ON	INA	CTI	VE	LIS	Г									L	28-30
09/15	Jaguars								PRA	4CTI	CE	SQl	JAE)									W	13-12
09/22	at Chargers								PRA	4CTI	CE	SQl	JAE)									W	27-20
09/29	Panthers								PRA	4CTI	CE	SQl	JAE)									L	10-16
10/06	Falcons								PRA	4CTI	CE	SQl	JAE)									W	53-32
10/13	at Chiefs								PRA	4CTI	CE	SQl	JAE)									W	31-24
10/20	at Colts								PRA	4CTI	CE	SQl	JAE)									L	23-30
10/27	Raiders	Р	110	0.0	0.0	0	0	0	0	0	0	0	0	0	0	0	0	000	0	0	0	0	W	27-24
11/03	at Jaguars	Р	2 2 0	0.0	0.0	0	0	0	0	0	0	0	0	0	0	0	0	000	0	0	0	0	W	26-3
11/17	at Ravens	P	10 1	0.0	0.0	0	0	0	0	0	0	0	0	0	0	0	0	000	0	0	0	0	L	7-41
11/21	Colts	Р	000	0.0	0.0	0	0	0	0	0	0	0	0	0	0	0	0	000	0	0	0	0	W	20-17
12/01	Patriots									INA	١CT	IVE											W	28-22
12/08	Broncos									INA	١CT	IVE											L	24-38
12/15	at Titans									INA	١CT	IVE											W	24-21
12/21	at Buccaneers									INA	١CT	IVE											W	23-20
12/29	Titans	Р	000	0.0	0.0	0	0	0	0	0	0	0	0	0	0	0	0	000	0	0	0	0	L	14-35
2019 T	OTALS	5-0	4 3 1	0.0	0.0	0	0	0	0	0	0	0	o	0	0	0	o	000	0	0	0	0	10-6	

CORNELL ARMSTRONG'S 2019 GXG POSTSEASON STATISTICS (TEXANS)

				TACK	LES		IN	TERCEF	TIONS	, 1	FUMBL	ES		ST		MIS	С	
DATE	OPPONENT	P/S	TK S A	SK YDS	TFL	YDS QBH	NO	YDS L	3 TD P	D FF	FR TD	YDS	TK S	A	FF FR	S	A W/	L SCORE
01/04	Bills							INA	CTIVE								W	22-19+
01/12	at Chiefs						0	N INAC	TIVEL	.IST							L	31-51
2019 T	OTALS		000	0.0 0.0	0	0 0	0	0	0 0	0 0	0 0	0	0 0	0 (0 0	0	0 1-1	

^{+ -} Overtime



DAMIERE BYRD

Wide Receiver

BIRTHDATE **01/27/93**

HEIGHT **5'9"**

WEIGHT 172 LBS

6 YRS UFA - '22 (CHI)

ACQUIRED

HOMETOWN

SICKLERVILLE. N.J.

SOUTH CAROLINA

NFL EXP.

FALCONS (2022)

"

- » Recorded one reception for 12 yards in Week 13 against Pittsburgh.
- Finished with two receptions for 29 yards (14.5 avg.) in Week 11 vs. Chicago.
- » Tallied three receptions for 58 yards (19.3 avg.) in Week 10 against Carolina. Byrd has recorded over 50 receiving yards three times this season, which marks the third time in his career with at least three games of 50-or-more receiving yards in a single season (2020 and 2019).
- Contributed on offense in Week 9 against LA Chargers.
- » Byrd tallied three receptions for 67 yards (22.3 avg.) and one touchdown, his second of the season and seventh of his career in Week 8 vs. Carolina. Byrd's 47-yard touchdown reception in the fourth quarter was his fifth reception of 45 yards or more.
- » Recorded one reception for 75 yards (75.0 avg.) and one receiving touchdown, his first of the season and sixth of his career. Byrd's 75-yard touchdown reception marked a career long and Atlanta's longest play of the season.
- » Contributed on offense in Weeks 5-6.
- » Made Falcons debut and contributed on offense in Week 4 against Cleveland.
- » Inactive Weeks 1-3.

CAREER

Prior to joining Atlanta, recorded 117 receptions for 1,421 yards (12.1 avg.) and five touchdowns in 61 games (24

starts) for the Panthers, Cardinals, Patriots and Bears,

- » Notched 26 receptions for 329 yards (12.7 avg.) and one touchdowns - a 54-yard touchdown - for Chicago in 2021.
- » Set single-season career highs for reception (47) and receiving yards (604) for New England in 2020.
- Registered 10 receptions for 105 yards (10.5 avg.) and a career-high two touchdowns and returned seven kickoffs for 229 yards (32.7 avg.) and one touchdown for Carolina in 2017.

COLLEGE

- » Played four seasons (2011-14) at the University of South Carolina.
- » Recorded 68 receptions for 1,265 yards and 10 touchdowns in 47 games (20 starts) for the Gamecocks.
- » Had nine receptions of 40-or-more yards in his collegiate career.
- Also ran track at South Carolina.

PERSONAL

- » Attended Timber Creek Regional High School in Erial, N.J.
- Finished with more than 1,500 scrimmage yards as a senior.
- Won the National Indoor 60-meter track title as a senior with a time of 6.70.
- » Recorded the second-fastest 100-meter dash for high school track in New Jersey at 10.36.

TRANSACTIONS

- » Originally signed by the Carolina Panthers following the 2015 NFL Draft.
- » Waived by the Panthers on Sept. 5, 2015.
- » Signed to Carolina's practice squad on Sept. 6, 2015.
- » Released from Carolina's practice squad on Sept. 19, 2015.
- » Signed to the Panthers practice squad on Sept. 22, 2015.
- » Signed by Carolina on Feb. 9, 2016.
- » Waived by Carolina on Oct. 13, 2016.
- » Signed to the Panthers practice squad on Oct. 15, 2016.
- » Signed to Carolina's active roster on Dec. 29, 2016.
- » Re-signed by the Panthers on March 9, 2018.
- » Signed by the Arizona Cardinals as an unrestricted free agent on March 26, 2019.

- » Signed by the New England Patriots as an unrestricted free agent on March 18, 2020.
- » Signed by the Chicago Bears as an unrestricted free agent on May 4, 2021.

	REGU	LAR S	SEASOI	N COMPAR	ISON: RE	CEIVING -	NEW O	RLEANS	SAINTS	
DATE	OPP	W/L	GP/GS	REC	YDS.	AVG.	TD	LG	TGTS	YAC
9/24/17	CAR vs. NO	L	Р	0	0	0	0	0	1	0
12/3/17	CAR @ NO	L	Р	1	12	12.0	0	12	2	11
10/27/19	ARZ @ NO	L	Р	2	18	9.0	0	9	5	10
TOTALS		0/3	3/0	3	30	10.0	0	12	8	21

	DAMI	ERE BY	RD'S	NFL RE	GULAR 9	SEASON	I RUSH	ING/F	RECEIVI	NG STA	TISTIC	S	
					REC	EIVING				RUS	SHING		
DATE	TEAM	GP	GS	NO.	YDS.	AVG.	LG	TD	NO.	YDS.	AVG.	LG	TD
2022	Falcons	10	3	10	241	24.1	75t	2	0	0	0.0	0	0
2021	Bears	17	4	26	329	12.7	54t	1	0	0	0.0	0	0
2020	Patriots	16	14	47	604	12.9	42t	1	2	15	7.5	11	0
2019	Cardinals	11	3	32	359	11.2	58	1	0	0	0.0	0	0
2018	Panthers	8	0	1	8	8.0	8	0	0	0	0.0	0	0
2017	Panthers	8	3	10	105	10.5	31	2	1	12	12.0	12	0
2016	Panthers	1	0	1	16	16.0	16	0	0	0	0.0	0	0
NFL TO	TALS	71	27	127	1,662	13.1	75T	7	3	27	9.0	12	0

	DAI	VIERE B	YRD'	S NFL F	POSTSE	ASON R	USHIN	IG/RI	ECEIVIN	G STAT	ISTICS		
					REC	EIVING				RU	SHING		
DATE	TEAM	GP	GS	NO.	YDS.	AVG.	LG	TD	NO.	YDS.	AVG.	LG	TD
2017	Panthers	0	0	0	0	0.0	0	0	0	0	0.0	0	0
NFL TO	TALS	0	0	0	0	0.0	0	0	0	0	0.0	0	0

		DAMIER	E BYRD	'S NFL I	REGULA	R SEA	SON RE	TURN	STATIS	TICS		
			KICKO	OFF RETURN	15				PUNT RE	TURNS		
DATE	TEAM	RET.	YDS.	AVG.	LG	TD	NO.	FC	YDS.	AVG.	LG	TD
2022	Falcons	0	0	0.0	0	0	0	0	0	0.0	0	0
2021	Bears	0	0	0.0	0	0	1	0	0	0.0	0	0
2020	Patriots	0	0	0.0	0	0	2	5	0	0.0	0	0
2019	Cardinals	4	59	14.8	23	0	0	0	0	0.0	0	0
2018	Panthers	2	34	17.0	22	0	11	5	104	9.5	30	0
2017	Panthers	7	229	32.7	103t	1	1	0	9	9.0	9	0
2016	Panthers	1	31	31.0	31	0	0	0	0	0.0	0	0
NFL TO	TALS	14	353	25.2	103T	1	15	10	113	7.5	30	0

		DAMIE	RE BYR	D'S NFL	POSTS	EASO	IN RETU	RN ST	ATISTIC	S		
			KICKOF	F RETURNS					PUNT RETU	JRNS		
DATE	TEAM	RET.	YDS.	AVG.	LG	TD	NO.	FC	YDS.	AVG.	LG	TD
2017	Panthers	0	0	0.0	0	0	0	0	0	0.0	0	0
NFL TO	TALS	0	0	0.0	0	0	0	0	0	0.0	0	0

DAMIERE BYRD'S SINGLE-GAME HIGHS: RUSHING/RECEIVING

Rush Attempts	1 vs. New York Jets, Jan 03, 2021 1 at Houston Texans, Nov 22, 2020 1 more at 1.	Longest Kickoff Return	103t vs. Tampa Bay Buccaneers, Dec 24, 2017 31 at Tampa Bay Buccaneers, Jan 01, 2017 25 vs. Green Bay Packers, Dec 17, 2017
Rushing Yards	12 at New England Patriots, Oct 01, 2017 11 at Houston Texans, Nov 22, 2020 4 vs. New York Jets, Jan 03, 2021	Kickoff Return TDs Fair Catches	1 vs. Tampa Bay Buccaneers, Dec 24, 2017 2 vs. Las Vegas Raiders, Sep 27, 2020 2 at Seattle Seahawks, Sep 20, 2020
Longest Runs	12 at New England Patriots, Oct 01, 2017 11 at Houston Texans, Nov 22, 2020 4 vs. New York Jets, Jan 03, 2021	Punt Return Yards	1 more at 2. 47 vs. Dallas Cowboys, Sep 09, 2018 21 vs. Baltimore Ravens, Oct 28, 2018
Receptions	7 at Los Angeles Rams, Dec 29, 2019 6 at Houston Texans, Nov 22, 2020 6 at Seattle Seahawks, Sep 20, 2020 2 more at 6.	Longest Punt Return	19 vs. Seattle Seahawks, Nov 25, 2018 30 vs. Dallas Cowboys, Sep 09, 2018 17 vs. Baltimore Ravens, Oct 28, 2018 14 vs. Seattle Seahawks, Nov 25, 2018
Receiving Yards	132 at Houston Texans, Nov 22, 2020 86 vs. Cleveland Browns, Dec 15, 2019 80 at Kansas City Chiefs, Oct 05, 2020	Punt Returns	1 more at 14. 3 vs. Dallas Cowboys, Sep 09, 2018 2 vs. Seattle Seahawks, Nov 25, 2018
Receiving Average	22.3 vs. Carolina Panthers, Oct 30, 2022 22.0 at Houston Texans, Nov 22, 2020 19.3 at Carolina Panthers, Nov 10, 2022	Punt Return Average	2 vs. Baltimore Ravens, Oct 28, 2018 15.7 vs. Dallas Cowboys, Sep 09, 2018 48.7 vs. Tampa Bay Buccaneers, Dec 24, 2017
Longest Receptions		_	14.8 at Baltimore Ravens, Sep 15, 2019 1 at Philadelphia Eagles, Oct 21, 2018 1 vs. New Orleans Saints, Sep 24, 2017
Receiving TDs	2 vs. Green Bay Packers, Dec 17, 2017 1 vs. Carolina Panthers, Oct 30, 2022 1 at Cincinnati Bengals, Oct 23, 2022 3 more at 1.	Most TDs	2 vs. Green Bay Packers, Dec 17, 2017 1 vs. Carolina Panthers, Oct 30, 2022 1 at Cincinnati Bengals, Oct 23, 2022 4 more at 1.
All-Purpose Yards	177 vs. Tampa Bay Buccaneers, Dec 24, 2017 143 at Houston Texans, Nov 22, 2020 104 at Baltimore Ravens, Sep 15, 2019	Miscellaneous Tackles	1 at Seattle Seahawks, Sep 20, 2020 1 vs. Carolina Panthers, Sep 22, 2019 1 more at 1.
Kickoff Returns	4 at Baltimore Ravens, Sep 15, 2019 3 vs. Tampa Bay Buccaneers, Dec 24, 2017 2 at Detroit Lions, Nov 18, 2018 2 more at 2.		
Kickoff Return Yard	s 146 vs. Tampa Bay Buccaneers, Dec 24, 2017 59 at Baltimore Ravens, Sep 15, 2019 45 vs. Green Bay Packers, Dec 17, 2017		

	DAM	IERE BYRD'S 100	-YARD RECEIVII	NG GAMES (1): R	EGULAR SEASO	IN
DATE	TEAM	NO.	YDS.	AVG.	LG	TD
11/22/20	0 at Texans	6	132	22.0	42t	1

	DAM	IERE E	SYRD'S	2022 (GXG RE	GULAI	R-SEA	SON S	TATIS	TICS (F	ALCO	INS)		
				REC	EIVING				RUS	HING				
DATE	OPPONENT	P/S	NO.	YDS.	AVG.	LG	TD	NO.	YDS.	AVG.	LG	TD	W/L	SCORE
09/11	Saints					ON	INACTIV	E LIST					L	26-27
09/18	at Rams					ON	INACTIV	E LIST					L	27-31
09/25	at Seahawks					ON	INACTIV	E LIST					W	27-23
10/02	Browns	Р	0	0	0.0	0	0	0	0	0.0	0	0	W	23-20
10/09	at Buccaneers	Р	0	0	0.0	0	0	0	0	0.0	0	0	L	15-21
10/16	49ers	Р	0	0	0.0	0	0	0	0	0.0	0	0	W	28-14
10/23	at Bengals	S	1	75	75.0	75t	1	0	0	0.0	0	0	L	17-35
10/30	Panthers	S	3	67	22.3	47t	1	0	0	0.0	0	0	W	37-34+
11/06	Chargers	S	0	0	0.0	0	0	0	0	0.0	0	0	L	17-20
11/10	at Panthers	Р	3	58	19.3	21	0	0	0	0.0	0	0	L	15-25
11/20	Bears	Р	2	29	14.5	19	0	0	0	0.0	0	0	W	27-24
11/27	at Commanders	Р	0	0	0.0	0	0	0	0	0.0	0	0	L	13-19
12/04	Steelers	Р	1	12	12.0	12	0	0	0	0.0	0	0	L	16-19
2022 T	OTALS	10-3	10	241	24.1	75T	2	0	0	0.0	0	0	5-8	
+ - Over	ime			,	,				,					

+ - Overtime

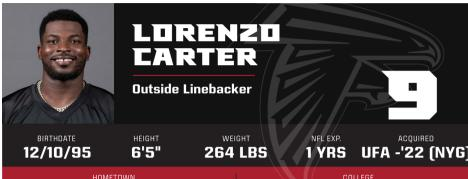
	ПДІ	VIIFRE	BYRD'S	2021	GYG R	FGIIL A	R-SF	ASON	STATIS	STICS (RFAR	(S)		
					EIVING					SHING				
DATE	OPPONENT	P/S	NO.	YDS.	AVG.	LG	TD	NO.	YDS.	AVG.	LG	TD	W/L	SCORE
09/12	at Rams	Р	3	19	6.3	10	0	0	0	0.0	0	0	L	14-34
09/19	Bengals	Р	0	0	0.0	0	0	0	0	0.0	0	0	W	20-17
09/26	at Browns	Р	0	0	0.0	0	0	0	0	0.0	0	0	L	6-26
10/03	Lions	Р	0	0	0.0	0	0	0	0	0.0	0	0	W	24-14
10/10	at Raiders	Р	0	0	0.0	0	0	0	0	0.0	0	0	W	20-9
10/17	Packers	Р	0	0	0.0	0	0	0	0	0.0	0	0	L	14-24
10/24	at Buccaneers	S	1	10	10.0	10	0	0	0	0.0	0	0	L	3-38
10/31	49ers	Р	0	0	0.0	0	0	0	0	0.0	0	0	L	22-33
11/08	at Steelers	Р	0	0	0.0	0	0	0	0	0.0	0	0	L	27-29
11/21	Ravens	Р	1	3	3.0	3	0	0	0	0.0	0	0	L	13-16
11/25	at Lions	S	4	42	10.5	19	0	0	0	0.0	0	0	W	16-14
12/05	Cardinals	Р	3	36	12.0	19	0	0	0	0.0	0	0	L	22-33
12/12	at Packers	Р	2	76	38.0	54t	1	0	0	0.0	0	0	L	30-45
12/20	Vikings	S	5	62	12.4	17	0	0	0	0.0	0	0	L	9-17
12/26	at Seahawks	S	1	11	11.0	11	0	0	0	0.0	0	0	W	25-24
01/02	Giants	Р	1	23	23.0	23	0	0	0	0.0	0	0	W	29-3
01/09	at Vikings	Р	5	47	9.4	14	0	0	0	0.0	0	0	L	17-31
2021 T	DTALS	17-4	26	329	12.7	54T	1	0	0	0.0	0	0	6-11	
	DAMI	ERE B	YRD'S 2	2020 G	XG RE	GULAR	-SEA	SON S	TATIST	TICS (P	ATRI	OTS)		

	DAIV	HEKE B	YRD'S	2UZU L	IXG HE	SULAH	-SEA	SUN S	TATIS	rics (P	ATHI	ursj		
				REC	EIVING				RUS	SHING				
DATE	OPPONENT	P/S	NO.	YDS.	AVG.	LG	TD	NO.	YDS.	AVG.	LG	TD	W/L	SCORE
09/13	Dolphins	S	0	0	0.0	0	0	0	0	0.0	0	0	W	21-11
09/20	at Seahawks	Р	6	72	12.0	20	0	0	0	0.0	0	0	L	30-35
09/27	Raiders	S	3	27	9.0	23	0	0	0	0.0	0	0	W	36-20
10/05	at Chiefs	S	5	80	16.0	30	0	0	0	0.0	0	0	L	10-26
10/18	Broncos	S	3	38	12.7	19	0	0	0	0.0	0	0	L	12-18
10/25	49ers	Р	1	16	16.0	16	0	0	0	0.0	0	0	L	6-33
11/01	at Bills	S	3	39	13.0	22	0	0	0	0.0	0	0	L	21-24
11/09	at Jets	S	5	65	13.0	31	0	0	0	0.0	0	0	W	30-27
11/15	Ravens	S	0	0	0.0	0	0	0	0	0.0	0	0	W	23-17
11/22	at Texans	S	6	132	22.0	42t	1	1	11	11.0	11	0	L	20-27
11/29	Cardinals	S	3	33	11.0	17	0	0	0	0.0	0	0	W	20-17
12/06	at Chargers	S	2	16	8.0	9	0	0	0	0.0	0	0	W	45-0
12/10	at Rams	S	5	48	9.6	25	0	0	0	0.0	0	0	L	3-24
12/20	at Dolphins	S	3	24	8.0	23	0	0	0	0.0	0	0	L	12-22
12/28	Bills	S	1	7	7.0	7	0	0	0	0.0	0	0	L	9-38
01/03	Jets	S	1	7	7.0	7	0	1	4	4.0	4	0	W	28-14
2020 T	OTALS	16-14	47	604	12.9	42T	1	2	15	7.5	11	0	7-9	

DAMIERE BYRD'S 2019 GXG REGULAR-SEASON STATISTICS (CARDINALS)

				REC	EIVING				RUS	SHING				
												,	W/L/	
DATE	OPPONENT	P/S	NO.	YDS.	AVG.	LG	TD	NO.	YDS.	AVG.	LG	TD	T	SCORE
09/08	Lions	S	4	42	10.5	19	0	0	0	0.0	0	0	T	27-27+
09/15	at Ravens	S	6	45	7.5	13	0	0	0	0.0	0	0	L	17-23
09/22	Panthers	S	2	9	4.5	11	0	0	0	0.0	0	0	L	20-38
09/29	Seahawks				[LEG	ACY] II	NJURED	/DID NO	T PLAY				L	10-27
10/06	at Bengals				[LEG	ACY] I	NJURED	/DID NO	T PLAY				W	26-23
10/13	Falcons	Р	2	60	30.0	58	0	0	0	0.0	0	0	W	34-33
10/20	at Giants	Р	1	4	4.0	4	0	0	0	0.0	0	0	W	27-21
10/27	at Saints	Р	2	18	9.0	9	0	0	0	0.0	0	0	L	9-31
10/31	49ers					ON	INACT	IVE LIST					L	25-28
11/10	at Buccaneers					ON	INACT	IVE LIST					L	27-30
11/17	at 49ers					ON	INACT	IVE LIST					L	26-36
12/01	Rams	Р	0	0	0.0	0	0	0	0	0.0	0	0	L	7-34
12/08	Steelers	Р	1	10	10.0	10	0	0	0	0.0	0	0	L	17-23
12/15	Browns	Р	6	86	14.3	51	0	0	0	0.0	0	0	W	38-24
12/22	at Seahawks	Р	1	11	11.0	11	0	0	0	0.0	0	0	W	27-13
12/29	at Rams	Р	7	74	10.6	33	1	0	0	0.0	0	0	L	24-31
2019 T	OTALS	11-3	32	359	11.2	58	1	0	0	0.0	0	0 !	5-10-1	

+ - Overtime



HOMETOWN

NORCROSS. GA.

FALCONS (2022)

- Finished with three total tackles and two quarterback hits against Pittsburgh in Week 13.
- Tallied three total tackles (two solo) vs. Washington in Week 12.
- Finished with five total tackles (four solo), one tackle for loss, one quarterback hit and 1.0 sack in Week 11 against Chicago. He has 3.5 sacks on the season and 18 in his
- Finished with five total tackles (two solo) and one tackle for loss in Week 10 vs. Carolina.
- Tallied three total tackles (two solo) in Week 9 vs. LA Chargers.
- Finished with four total tackles (one solo), one pass deflection and one interception, his first of this season and second of his career in Week 8 against Carolina. Carter returned the interception 28 yards for a touchdown, his first career defensive score, and his second overall score this season after returning a blocked punt 26 yards for a score in week two at Los Angeles. Carter's return for a touchdown marks Atlanta's second defensive score this season (Week 6 vs. San Francisco - Jaylinn Hawkins' FR for a touchdown). Carter's interception return for a touchdown was Atlanta's first since Week 14 of 2021 at Carolina Panthers (ILB Mykal Walker).
- » Finished with two total tackles (one solo), 1.0 sack, one quarterback hit and one tackle for loss in Week 7 against Cincinnati. Carter now has 2.5 sacks on the season and 17.0 for his career.
- Contributed on defense in Week 6 against San Francisco.
- Finished with three total tackles (two solo) and one QB hit in Week 5 against Tampa Bay.
- Recorded seven total tackles (five solo), one pass deflection and one QB hit in Week 4 vs. Cleveland.
- Finished with two total tackles (one solo), one sack, one tackle for loss and one QB hit vs. Seattle in Week 3.
- Finished with two total tackles (one solo), one tackle for loss and one touchdown return on a blocked punt, marking his first-career touchdown in Week 2 vs. Los Angeles
- Recorded two tackles and two quaterback hits in Falcons debut in Week 1 vs. New Orleans.

CAREER

Has tallied 149 total tackles (92 solo), 14.5 sacks, 35 quarterback hits, 21 tackles for loss and three forced

fumbles for the Giants in 49 games (33 starts) over four NFI seasons.

GEORGIA

- Set single-season career highs for total tackles (50), sacks (5.0) and forced fumbles (two) in 14 games in 2021.
- Recorded at least 1.0 sack in each of the final four games of the 2021 season.
- Registered 15 total tackles (11 solo), 1.0 sack and two tackles for loss in five games (five starts) in 2020.
- Finished with 45 total tackles (25 solo), 4.5 sacks, six tackles for loss, 13 quarterback hits, five passes defensed and one forced fumble in 15 games (12 starts) for the Giants in 2019
- As a rookie, notched 39 total tackles (28 solo), 4.0 sacks, 10 quarterback hits, seven tackles for loss and two special teams tackles in 15 games (two starts). His 4.0 sacks tied for the 10th-most among rookies in 2018.

COLLEGE

- Played four seasons (2014-17) at the University of Georgia.
- Notched 165 total tackles (82 solo), 14.0 sacks, 20.5 tackles for loss, seven forced fumbles, six fumble recoveries - including one returned for a touchdown - and 54 quarterback pressures in 54 games (26 starts) for the Bulldogs.
- His 14.0 sacks tied him with Mo Lewis (1987-90) for the 15th-most career sacks in program history.
- Tallied a career-high 10 total tackles vs. Oklahoma in the 2018 Rose Bowl and blocked a field goal in double overtime, leading to the Bulldogs win.

PERSONAL

- Attended Norcross (Ga.) High School and played for head coach Keith Maloof.
- Finished his senior season with 132 tackles, 40 tackles for loss and 6.0 sacks and led his team to a 13-2 record and a state championship.
- Was named to the Atlanta Journal-Constitution's 2013 Super 11 and Class AAAAAA All State team and was named an American Family Insurance USA Today All-USA
- Served as the captain of the Team of Teams group that partnered with United Way of NYC's EducateNYC program throughout the 2020 season to support educational equity in Brownsville, Brooklyn,
- » Majored in psychology at Georgia.

- » Selected by the New York Giants in the third round (66th overall) of the 2018 NFL Draft.
- » Signed by the Atlanta Falcons as an unrestricted free agent on March 22, 2022.

	REGUI	LAR S	SEASOI	A CON	IPARIS	ON: DI	EFENSI	VE - N	EW O	RLEA	NS S	AINTS	3		
				T	ACKLES								Λ	ЛISC	
DATE	OPP	W/L	GP/GS	TOT	SOLO	ASST	SACK	YDS.	INT	TFL	PD	QBH	TD	FF	FR
9/30/18	NYG vs. NO	L	Р	4	2	2	0.0	0.0	0	0	0	0	0	0	0
10/3/21	NYG @ NO	W	S	4	0	4	0.0	0.0	0	0	0	0	0	0	0
9/11/22	ATL vs. NO	L	S	2	0	2	0.5	6.0	0	0	0	2	0	0	0
TOTALS		1/2	3/2	10	2	8	0.5	6.0	0	0	0	2	0	0	0

		LORENZ	O CAI	RTE	R'S	5 N	IFL	REG	UL	AR S	SEA!	50ľ	V DE	FEI	ISI	VE	S	TA	TIS	STIC	S						
							TΑ	CKLE	S			- IN	ITERC	EPTI	ON:	5	F	UN	1BLE	S			ST		1	MIS	SC
DATE	TEAM	GP	GS	TK	S	Α	TFL	YDS	SK	YDS	QBH	NO	YDS	LG	TD	PD	FF	FR	TD	YDS	ΤK	S	Α	FF	FR	S	Α
2022	Falcons	13	13	41	21	20	5	21	3.5	22.0	9	1	28	28t	1	2	0	0	0	0	0	0	0	0	0	0	0
2021	Giants	14	14	50	28	22	6	14	5.0	16.0	8	1	1	1	0	5	2	1	0	0	0	0	0	0	0	0	0
2020	Giants	5	5	15	11	4	2	8	1.0	5.0	4	0	0	0	0	1	0	0	0	0	0	0	0	0	0	0	0
2019	Giants	15	12	45	25	20	6	24	4.5	19.5	13	0	0	0	0	5	1	0	0	0	0	0	0	0	0	0	0
2018	Giants	15	2	39	28	11	7	22	4.0	19.0	10	0	0	0	0	4	0	0	0	0	4	2	2	0	0	0	0
NFL TC	TALS	62	46	190	113	77	26	89	18.0	81.5	44	2	29	28T	1	17	3	1	0	0	4	2	2	0	0	0	0

	LORENZO CARTER'S SING	LE-GAME HIGHS: DE	FENSIVE
Total Tackles	9 vs. Washington Football Team, Jan 09, 2022 7 vs. Cleveland Browns, Oct 02, 2022	Fumble Recoveries Tackles For Loss	1 vs. Atlanta Falcons, Sep 26, 2021 3 at San Francisco 49ers, Nov 12, 2018
	7 vs. Pittsburgh Steelers, Sep 14, 2020 1 more at 7.		2 at Chicago Bears, Jan 02, 2022 2 vs. Dallas Cowboys, Dec 19, 2021
Solo Tackles	6 vs. Washington Football Team, Jan 09, 2022 6 at San Francisco 49ers. Nov 12, 2018	Interceptions	1 more at 2. 1 vs. Carolina Panthers, Oct 30, 2022
	5 vs. Cleveland Browns, Oct 02, 2022		1 at Dallas Cowboys, Oct 10, 2021
	1 more at 5.	Interception Return Yard	ds 1 at Dallas Cowboys, Oct 10, 2021
Sacks	2.0 vs. Dallas Cowboys, Dec 19, 2021	Special Teams Tackles	1 at Indianapolis Colts, Dec 23, 2018
	1.0 vs. Chicago Bears, Nov 20, 2022		1 vs. Tampa Bay Buccaneers, Nov 18, 2018
	1.0 at Cincinnati Bengals, Oct 23, 2022		2 more at 1.
	13 more at 1.0.		
Passes Defense	ed 1 vs. Carolina Panthers, Oct 30, 2022		
	1 vs. Cleveland Browns, Oct 02, 2022		

	LOREN	IZO C	ART	ER'S 2	2022	2 G	XG	REC	UL	AR-	SE	AS	01	1 5	17	ATIS	П	ics (i	FA	LO	0	NE)	
				T/	ACKLE	S			IN	TERC	EPTI	ON:	S	F	UN	1BLES		ST			MIS	SC.		
DATE	OPPONENT	P/S	TK S	A SK	YDS ⁻	ΓFL	YDS (QBH	NO.	YDS	LG	TD	PD	FF	FR	TD YI	os	TK S A	FF	FR	S	Α	W/L	SCORE
09/11	Saints	S	2 0	2 0.5	6.0	0	0	2	0	0	0	0	0	0	0	0	0	000	0	0	0	0	L	26-27
09/18	at Rams	S	2 1	1 0.0	0.0	1	3	0	0	0	0	0	0	0	0	0	0	000	0	0	0	0	L	27-31
09/25	at Seahawks	S	2 1	1 1.0	7.0	1	7	1	0	0	0	0	0	0	0	0	0	000	0	0	0	0	W	27-23
10/02	Browns	S	7 5	2 0.0	0.0	0	0	1	0	0	0	0	1	0	0	0	0	000	0	0	0	0	W	23-20
10/09	at Buccaneers	S	3 2	1 0.0	0.0	0	0	1	0	0	0	0	0	0	0	0	0	000	0	0	0	0	L	15-21
10/16	49ers	S	0 0	0.0	0.0	0	0	0	0	0	0	0	0	0	0	0	0	000	0	0	0	0	W	28-14
10/23	at Bengals	S	2 1	1 1.0	7.0	- 1	7	1	0	0	0	0	0	0	0	0	0	000	0	0	0	0	L	17-35
10/30	Panthers	S	4 1	3 0.0	0.0	0	0	0	1	28	28	1	1	0	0	0	0	000	0	0	0	0	W	37-34+
11/06	Chargers	S	3 2	1 0.0	0.0	0	0	0	0	0	0	0	0	0	0	0	0	000	0	0	0	0	L	17-20
11/10	at Panthers	S	5 2	3 0.0	0.0	1	2	0	0	0	0	0	0	0	0	0	0	000	0	0	0	0	L	15-25
11/20	Bears	S	5 4	1 1.0	2.0	1	2	1	0	0	0	0	0	0	0	0	0	000	0	0	0	0	W	27-24
11/27	at Commanders	S	3 2	1 0.0	0.0	0	0	0	0	0	0	0	0	0	0	0	0	000	0	0	0	0	L	13-19
12/04	Steelers	S	3 0	3 0.0	0.0	0	0	2	0	0	0	0	0	0	0	0	0	000	0	0	0	0	L	16-19
2022 T	OTALS	13-13	41 21	20 3.5	22.0	5	21	9	1	28	28T	1	2	0	0	0	0	000	0	0	0	0	5-8	
+ - Over	ime																							

...15 more at 1.

Forced Fumbles 1 at Philadelphia Eagles, Dec 26, 2021

...1 more at 1.

1 vs. Dallas Cowboys, Dec 19, 2021

					TA	ACKLE	S			INT	ERCE	PT	ION	S	F	UM	BLES		ST			MIS	SC		
DATE	OPPONENT	P/S	ΤK	S	A SK	YDS T	ΓFL '	YDS Q	BH	NO.	YDS	LG	TD	PD	FF	FR	TD YD	S	TK S A	FF	FR	S	Α	W/L	SCORE
09/12	Broncos									NC	IO TO	N R	OST	ER										L	13-27
09/16	at Football Team	S	4	2	2 0.0	0.0	0	0	1	0	0	0	0	0	0	0	0 (ס	000	0	0	0	0	L	29-30
09/26	Falcons	S	1	1	0.0	0.0	1	1	0	0	0	0	0	0	0	1	0 ()	000	0	0	0	0	L	14-17
10/03	at Saints	S	4	0	4 0.0	0.0	0	0	0	0	0	0	0	0	0	0	0 ()	000	0	0	0	0	W	27-21+
10/10	at Cowboys	S	2	1	1 0.0	0.0	0	0	0	1	1	1	0	1	0	0	0 ()	000	0	0	0	0	L	20-44
10/17	Rams	S	1	1	0.0	0.0	0	0	0	0	0	0	0	0	0	0	0 ()	000	0	0	0	0	L	11-38
10/24	Panthers	S	4	2	2 0.0	0.0	0	0	0	0	0	0	0	0	0	0	0 ()	000	0	0	0	0	W	25-3
11/01	at Chiefs									ON	INA	CTI	VE L	IST	•									L	17-20
11/07	Raiders									ON	INA	СТІ	VE L	IST										W	23-16
11/22	at Buccaneers									ON	INA	CTI	VE L	IST	•									L	10-30
11/28	Eagles	S	1	1	0.0	0.0	0	0	0	0	0	0	0	0	0	0	0 ()	000	0	0	0	0	W	13-7
12/05	at Dolphins	S	3	2	1 0.0	0.0	0	0	0	0	0	0	0	0	0	0	0 ()	000	0	0	0	0	L	9-20
12/12	at Chargers	S	4	1	3 0.0	0.0	0	0	1	0	0	0	0	0	0	0	0 ()	000	0	0	0	0	L	21-37
12/19	Cowboys	S	4	3	1 2.0	2.0	2	3	3	0	0	0	0	1	1	0	0 ()	000	0	0	0	0	L	6-21
12/26	at Eagles	S	3	2	1 1.0	5.0	0	0	1	0	0	0	0	1	1	0	0 ()	000	0	0	0	0	L	10-34
01/02	at Bears	S	6	5	1 1.0	2.0	2	3	1	0	0	0	0	1	0	0	0 ()	000	0	0	0	0	L	3-29
01/09	Football Team	S	9	6	3 1.0	7.0	1	7	1	0	0	0	0	1	0	0	0 ()	000	0	0	0	0	L	7-22
2021 T	OTAIS	13-13	46	27	19 5 0	16.0	6	14	8	1	1	1	0	5	2	1	0 (٦ľ	0.0.0	0		٥	Λ	4-13	

+ - Overtime

2020 TOTALS

	LOREI	NZO C	AR	TE	R'S	20	20	GXG	RE	GU	LAF	I-S	E/	15	0 N	S	TA	TIS	TI	CS	(G	IA	Νī	[S]		
					T/	ACKL	ES			INT	ERCE	PTI	ON	S	F	UN	IBLE	S		S	T		MI	SC		
DATE	OPPONENT	P/S	TK	S A	SK '	YDS ⁻	TFL `	YDS Q	ВН	NO Y	/DS I	G	TD	PD	FF	FR	TD `	YDS	ΤK	S A	\ FF	FR	S	Α	W/L	SCORE
09/14	Steelers	S	7	4 3	0.0	0.0	0	0	1	0	0	0	0	0	0	0	0	0	0	0 0	0 (0	0	0	L	16-26
09/20	at Bears	S	4	4 0	1.0	5.0	1	5	1	0	0	0	0	0	0	0	0	0	0	0 0	0	0	0	0	L	13-17
09/27	49ers	S	2	2 0	0.0	0.0	1	3	1	0	0	0	0	1	0	0	0	0	0	0 0	0 (0	0	0	L	9-36
10/04	at Rams	S	2	1.1	0.0	0.0	0	0	0	0	0	0	0	0	0	0	0	0	0	0 0	0	0	0	0	L	9-17
10/11	at Cowboys	S	0	0 0	0.0	0.0	0	0	1	0	0	0	0	0	0	0	0	0	0	0 0	0	0	0	0	L	34-37
10/18	Football Team									ON	IINA	СТІ	VE	LIS	Т										W	20-19
10/22	at Eagles									D	ID N	ОТ	PL/	١Y											L	21-22
11/02	Buccaneers									D	ID N	ОТ	PL/	۱Y											L	23-25
11/08	at Football Team									D	ID N	ОТ	PLA	Υ											W	23-20
11/15	Eagles									D	ID N	ОТ	PL/	١Y											W	27-17
11/29	at Bengals									D	ID N	ОТ	PL/	١Y											W	19-17
12/06	at Seahawks									INJ	IURE	D R	ESE	RVE	Ξ										W	17-12
12/13	Cardinals									NO	о тс	N R	OST	ΓER											L	7-26
12/20	Browns									NO	о тс	N R	OS	ΓER											L	6-20
12/27	at Ravens									NO	о тс	N R	OS	ΓER											L	13-27
01/03	Cowboys									NO	о тс	N R	OS	ΓER											W	23-19

0 0 0 1 0 0 0 0 0 0 0 0 0 6-10

LORENZO CARTER'S 2019 GXG REGULAR-SEASON STATISTICS (GIANTS) TACKLES INTERCEPTIONS FUMBLES ST MISC DATE OPPONENT P/S | TK S A SK YDS TFL YDS QBH NO YDS LG TD PD FF FR TD YDS TK S A FF FR S A W/L | SCORE 09/08 at Cowboys S 2 1 10.0 0.0 0 0 1 0 0 0 1 0 0 0 0 0000000 17-35 09/15 Bills 5 2 3 0.5 3.5 Λ 0 0 0 0 0 0 0 0000000 14-28 09/22 at Buccaneers 5 4 10.0 0.0 1 0 0 0 0 0 0 0 0 0000000 32-31 ς Ω Ω W 09/29 Redskins 2 0 2 0.0 0.0 0 0 0 0 ς Ω Ω 0 0 Ω 0 0 0 0000000 W 24-3 10/06 Vikings INACTIVE 10-28 Р 2 0 1 0 0 10/10 at Patriots 3 3 0 1.0 10.0 Λ Λ Λ Λ Ω 0 0 0000000 14-35 10/20 Cardinals S 3 1 2 0.0 0.0 0 0 0 0 1 0 0 0 0 0000000 21-27 0 0 0 10/27 at Lions 6 3 3 1.0 2.0 8 1 0 0 0 0 0 0 0 0 0000000 26-31 11/04 Cowboys S 4 3 10.0 0.0 5 1 0 0 0 0 0 0 0 0 0 0000000 18-37 1 27-34 11/10 at Jets 1 2 0.0 0.0 0 0 0 0 0 0 0 0 0 0 0 0000000 L 11/24 at Bears S 4 2 2 1.0 1.0 1 1 1 0 0 0 0 1 0 0 0 0 0000000 L 14-19 1 1 0 0.0 0.0 0 0 0 0 0 0 0 0 0 0 0000000 12/01 Packers ς 0 0 1 13-31 12/09 at Eagles S 1 1 0 0.0 0.0 0 0 0 0 0 0 0 0 0 0 0 0 0000000 1 17-23+ P ۱۸/ 12/15 Dolphins 1 0 10.0 0.0 0 Ω 0 0 0 0 Ω 1 0 0 0 0 0000000 36-20 12/22 at Redskins S 3 1 2 1.0 3.0 3 3 0 0 0 0 1 0 0 0 0 0000000 W 41-35+ 12/29 Eagles S 2 2 0 0.0 0.0 7 1 0 0 0 0 0 0 0 0 0 0000000 17-34

15-12 45 25 20 4.5 19.5

6 24

13 0

0 0 0 5 1 0 0 0 000000 0 4-12

²⁰¹⁹ TOTALS + - Overtime



HOMETOWN

SALINAS. CALIF.

FALCONS (2022)

- Started and played all 54 snaps in Week 13 vs. Pittsburgh.
- Started at center and played all 57 snaps vs. Washington in Week 12.
- Played all 55 snaps and assisted the offense to record 280 total net yards, including 149 rushing yards in Week 11 against Chicago. The offense has rushed for more than 1,750 yards through the first 11 games of the season for the fifth time in franchise history and the first time since 2006.
- » Played all 63 snaps and helped the offense record 291 total net yards, including 138 rushing yards in Week 10 vs. Carolina.
- Played all 61 offensive snaps and helped the offense record 315 total net yards, including 201 rushing yards in Week 9 vs. LA Chargers. The Falcons offense eclipsed 200 rushing yards for the third time this season, marking the most such games in a single season by Atlanta since 2008 (three).
- Played all 67 snaps and helped the offense record 406 total net yards, including 167 rushing yards in Week 8 against Carolina. The offense rushed for more than 150 yards for the sixth time this season, marking the fourth time Atlanta has eclipsed 150 rushing yards in six of the first eight games of a season in franchise history and the first since 2006.
- Played all 47 snaps and helped the offense record 214 net yards, including 107 rushing yards.
- Started and played all 58 snaps against San Francisco inWeek 6.
- Started at center and played all 66 snaps vs. Tampa Bay in Week 5.
- » Played all 55 snaps and helped the offense eclipse 200 rushing yards in Week 4 vs. Cleveland for the second time in four games this season, marking the first time the Falcons have reached that mark in two of the first four games of a season since 2010 and the fifth time in franchise history.
- Started at center and played all 57 snaps vs. Seattle in Week 3.

- STANFORD

 » Started at center and played all 61 snaps vs. Los Angeles
- Made career first starting at center in NFL debut vs. New Orleans in Week 1 and helped the offense rush for 201 yards, marking the first time the Falcons have have rushed for more than 200 yards in a game without allowing a sack since Week 17 in 2012.

CAREER

Rams in Week 2.

» Appeared in all 17 games as a rookie in 2021.

COLLEGE

- » Played four seasons (2017-20) at Stanford University.
- Started 22-of-25 games (20 at center, two at guard) over four years for the Cardinal.
- » Did not allow a single pressure as a senior, fortifying a Stanford offensive line than did not allow a sack all season in 2020.
- Earned first-team All-Pac 12 honors as a senior and was named team captain.
- Started all 12 games at center as a junior in 2019 and was named second-team All-Pac 12.
- » Appeared in seven games (four starts) as a sophomore in 2018, earned Pac-12 All-Academic first-team honors.

PERSONAL

- » Attended Palma (Calif.) High School where he lettered in football and track.
- Father, Chris, played football at Stanford and professionally for the San Francisco 49ers (won Super Bowl XXIX), and coached for Stanford, the Atlanta Falcons and the 49ers.
- Sprandfather, Buck Dalman, played football for the Santa Cruz Seahawks
- » Sister, Kate, works in the Stanford Football program.

TRANSACTIONS

Selected by the Atlanta Falcons in the fourth round (114th overall) of the 2021 NFL Draft.

DREW DALMAN'S NFL REGULAR SEASON STATISTICS

DATE	IEAM	GP	GS	
2022	Falcons	13	13	
2021	Falcons	17	0	
NEL TO	TAIC	20	12	

DREW DALMAN'S 2022 GXG REGULAR-SEASON STATISTICS (FALCONS)

DATE	OPPONENT	P/S	W/L	SCORE
09/11	Saints	S	L	26-27
09/18	at Rams	S	L	27-31
09/25	at Seahawks	S	W	27-23
10/02	Browns	S	W	23-20
10/09	at Buccaneers	S	L	15-21
10/16	49ers	S	W	28-14
10/23	at Bengals	S	L	17-35
10/30	Panthers	S	W	37-34+
11/06	Chargers	S	L	17-20
11/10	at Panthers	S	L	15-25
11/20	Bears	S	W	27-24
11/27	at Commanders	S	L	13-19
12/04	Steelers	S	L	16-19
2022 T	OTALS	13-13	5-8	

+ - Overtime

DREW DALMAN'S 2021 GXG REGULAR-SEASON STATISTICS (FALCONS)

DATE	OPPONENT	P/S	W/L	SCORE
09/12	Eagles	Р	L	6-32
09/19	at Buccaneers	Р	L	25-48
09/26	at Giants	Р	W	17-14
10/03	Football Team	Р	L	30-34
10/10	Jets	Р	W	27-20
10/24	at Dolphins	Р	W	30-28
10/31	Panthers	Р	L	13-19
11/07	at Saints	Р	W	27-25
11/14	at Cowboys	Р	L	3-43
11/18	Patriots	Р	L	0-25
11/28	at Jaguars	Р	W	21-14
12/05	Buccaneers	Р	L	17-30
12/12	at Panthers	Р	W	29-21
12/19	at 49ers	Р	L	13-31
12/26	Lions	Р	W	20-16
01/02	at Bills	Р	L	15-29
01/09	Saints	Р	L	20-30
2021 T	OTALS	17-0	7-10	



JALEN DALTUN

Defensive Lineman

BIRTHDATE **08/04/97**

HEIGHT **6'6"**

WEIGHT 300 LBS NFL EXP.

3 YRS

ACQUIRED PS-'22

HOMETOWN

CLEMMONS, N.C.

NORTH CAROLINA

FALCONS (2022)

- » Inactive Weeks 12-13.
- » Tallied one totoal tackle in Week 11 against Chicago.
- » Recorded two total tackles (one solo) in Week 10 vs. Carolina.
- » Recorded three total tackles (one solo) in Week 9 against LA Chargers.
- » Made Falcons debut and tallied one total tackle as a standard practice squad elevation vs. Carolina in Week 8.

CAREER

- » Spent time with Chicago Bears and New Orleans Saints but has not appeared in a regular-season game.
- » Missed the 2020 and 2021 seasons due to injury.

- Played four seasons (2015-18) at the University of North Carolina.
- » Recorded 93 total tackles (46 solo), 15 tackles for loss, 6.5 sacks, seven passes defensed, one forced fumble and one fumble recovery in 38 games for the Tar Heels.

Notched 23 total tackles (10 solo), 4.5 tackles for loss, 3.5 sacks, one pass defensed and one forced fumble as a senior in 2018.

PERSONAL

- » Native of Clemmons, N.C.
- Attended West Forsythe High School and earned firstteam all-state honors as a senior in 2014.
- Played in the Shrine Bowl of the Carolinas and the Under Armour All-America Game where he had four tackles, two for a loss and 1.0 sack.
- » Son of Cynthia Stubblefield and Antoine Dalton.
- » Majored in sociology.

COLLEGE

TRANSACTIONS

- » Signed by the Chicago Bears following the 2019 NFL Draft.
- » Waived by the Bears on Aug. 31, 2019.
- » Signed to the New Orleans Saints practice squad on Dec. 18. 2019.
- » Released by New Orleans on May 3, 2022.
- » Signed by the Atlanta Falcons on June 15, 2022.

Waived/Injured by the Falcons on Aug. 23, 2022.

Signed to the Atlanta Falcons practice squad on October 17, 2022.

JALEN DALTON'S NFL REGULAR SEASON DEFENSIVE STATISTICS

							TACKLES					IN	TERC	EPT	ION	S		FUΛ	1BLE	S			ST			MIS	SC
DATE	TEAM	GF	GS GS	TK	S	A	TFL	YDS	SK	YDS	QBH	NO	YDS	LG	TD	PD	FF	FR	TD	YDS	ΤK	S	Α	FF	FR	S	Α
2022	Falcons	4	0	7	3	4	0	0	0.0	0.0	0	0	0	0	0	0	0	0	0	0	0	0	0	0	0	0	0
2021	Saints	(0	0	0	0	0	0	0.0	0.0	0	0	0	0	0	0	0	0	0	0	0	0	0	0	0	0	0
2020	Saints	(0	0	0	0	0	0	0.0	0.0	0	0	0	0	0	0	0	0	0	0	0	0	0	0	0	0	0
2019	Saints	(0	0	0	0	0	0	0.0	0.0	0	0	0	0	0	0	0	0	0	0	0	0	0	0	0	0	0
NFL TO	TALS	4	0	7	3	4	0	0	0.0	0.0	0	0	0	0	0	0	0	0	0	0	0	0	0	0	0	0	0

JALEN DALTON'S NFL POSTSEASON DEFENSIVE STATISTICS TACKLES INTERCEPTIONS DATE TEAM GP GS TK S A TFL YDS SK YDS QBH NO YDS LG TD PD FF FR TD YDS TK S A FF FR S A 0 0 0 0 0 0000000 2020 Saints 0 0 0 0 0 0.0 0.0 0 0 0 0 NFL TOTALS 0.0 0.0 0 0 0 0 0 0 0 0 0 0 0 0 0

JALEN DALTON'S SINGLE-GAME HIGHS: DEFENSIVE

Total Tackles 3 vs. Los Angeles Chargers, Nov 06, 2022 2 at Carolina Panthers, Nov 10, 2022 1 vs. Chicago Bears, Nov 20, 2022

...1 more at 1.

Solo Tackles 1 at Carolina Panthers, Nov 10, 2022 1 vs. Los Angeles Chargers, Nov 06, 2022 ...1 more at 1.

	JALE	N DAI	LTON'	'S 2	022	GX	G RI	EGL	JLA	R-5	iE/	15	ON	5	TA	TIS	TI	cs	(F	AL	CO	N:	5)		
				T.	ACKL	ES			INTE	RCE	PTI	ON:	S	F	UM	BLES	5		ST			MIS	SC.		
DATE	OPPONENT	P/S	TK S A	\ SK	YDS 1	TFL Y	DS Q	вн г	Y OV	DS I	LG	TD F	PD	FF	FR 1	DΥ	'DS	TK :	S A	FF I	FR	S	Α	W/L	SCORE
09/11	Saints								NC	ТΟ	N R	OST	ΓER											L	26-27
09/18	at Rams								NC	ТΟ	N R	OST	ΓER											L	27-31
09/25	at Seahawks								NC	O TC	N R	OST	ΓER											W	27-23
10/02	Browns								NC	O TO	N R	OST	ΓER											W	23-20
10/09	at Buccaneers								NC	ТΟ	N R	OST	ΓER											L	15-21
10/16	49ers								NC	O TC	N R	OST	ΓER											W	28-14
10/23	at Bengals								PR.A	ACTI	CE:	SQL	JAC)										L	17-35
10/30	Panthers								PR/	ACTI	CE:	SQL	JAC)										W	37-34-
11/06	Chargers	Р	3 1 2	0.0	0.0	0	0	0	0	0	0	0	0	0	0	0	0	0 (0 0	0	0	0	0	L	17-20
11/10	at Panthers	Р	2 1	1 0.0	0.0	0	0	0	0	0	0	0	0	0	0	0	0	0 (0 0	0	0	0	0	L	15-25
11/20	Bears	Р	10	1 0.0	0.0	0	0	0	0	0	0	0	0	0	0	0	0	0 (0 0	0	0	0	0	W	27-24
11/27	at Commanders								ON	INA	CTI	VE I	LIST	-										L	13-19
12/04	Steelers								ON	INA	CTI	VE I	LIST	•										L	16-19
2022 T + - Overt		3-0	6 2 4	1 0.0	0.0	0	0	0	0	0	0	0	0	0	0	0	0	0 (0 0	0	0	0	0	5-8	

	JALEN	ALTON'S 2021 GXI	G REGULAR-SEASON	STATISTI	CS (SAIN	TS)	
		TACKLES	INTERCEPTIONS	FUMBLES	ST	MISC	
DATE	OPPONENT P/S	TK S A SK YDS TFL YD	S QBH NO YDS LG TD PD F	F FR TD YDS	TK S A FF FR	S A W/L	SCORE
09/12	Packers		NOT ON ROSTER			W	38-3
09/19	at Panthers		RESERVE/COVID-19	9		L	7-26
09/26	at Patriots		RESERVE/COVID-19	9		W	28-13
10/03	Giants		RESERVE/COVID-19	9		L.	21-27+
10/10	at Football Team		RESERVE/COVID-19	9		W	33-22
10/25	at Seahawks		INJURED RESERVE			W	13-10
10/31	Buccaneers		INJURED RESERVE			W	36-27
11/07	Falcons		RESERVE/COVID-19	9		L	25-27
11/14	at Titans		RESERVE/COVID-19	9		L	21-23
11/21	at Eagles		RESERVE/COVID-19	9		L	29-40
11/25	Bills		RESERVE/COVID-19	9		L	6-31
12/02	Cowboys		RESERVE/COVID-19	9		L	17-27
12/12	at Jets		RESERVE/COVID-19	9		W	30-9
12/19	at Buccaneers		RESERVE/COVID-19	9		W	9-0
12/27	Dolphins		RESERVE/COVID-19	9		L	3-20
01/02	Panthers		RESERVE/COVID-19	9		W	18-10
01/09	at Falcons		RESERVE/COVID-19	9		W	30-20
2021 TO		0 0 0 0.0 0.0 0	0 0 0 0 0 0	0 0 0 0	00000	0 0 9-8	


+ - Overtime

	JALEI	I DA	LTON'S 2020 G	XG REGULAR-SE	ASON 9	STATISTIC	CS (SAI	NTS)		
			TACKLES	INTERCEPTION	DNS F	UMBLES	ST	MISC		
DATE	OPPONENT	P/S	TK S A SK YDS TFL Y	DS QBH NO YDS LG T	D PD FF	FR TD YDS T	K S A FF F	R S A	W/L	SCORE
09/13	Buccaneers			INJURED RE	SERVE				W	34-23
09/21	at Raiders			DID NOT	PLAY				L	24-34
09/27	Packers			DID NOT	PLAY				L	30-37
10/04	at Lions			DID NOT	PLAY				W	35-29
10/12	Chargers			DID NOT	PLAY				W	30-27+
10/25	Panthers			DID NOT	PLAY				W	27-24
11/01	at Bears			DID NOT	PLAY				W	26-23+
11/08	at Buccaneers			DID NOT	PLAY				W	38-3
11/15	49ers			DID NOT	PLAY				W	27-13
11/22	Falcons			DID NOT	PLAY				W	24-9
11/29	at Broncos			DID NOT	PLAY				W	31-3
12/06	at Falcons			INJURED RE	SERVE				W	21-16
12/13	at Eagles			INJURED RE	SERVE				L	21-24
12/20	Chiefs			INJURED RE	SERVE				L	29-32
12/25	Vikings			INJURED RE	SERVE				W	52-33
01/03	at Panthers			INJURED RE	SERVE				W	33-7

2020 TOTALS + - Overtime

	JALE	N DA	ALTON	'S 20 1	9 G	XG RE	EGL	JLAR-	SEA	\SO	N S	STA	TIST	TC!	5 (5	AIN	TS)		
				TACK	LES			INTERCI	PTIO	NS	F	UMB	LES		ST		MI	SC		
DATE (OPPONENT	P/S	TK S A	SK YDS	TFL	YDS QB	ΗN	IO YDS	LG TI	D PD	FF	FR TI) YDS	TK	S A	FF FR	S	Α	W/L	SCORE
09/09 1	Texans							DID N	IOT P	LAY									W	30-28
12/22 a	at Titans							PRACT	ICE S	QUA	D								W	38-28
12/29 a	at Panthers							PRACT	ICE S	QUA	D								W	42-10
2019 TO	TALS		000	0.0 0.0	0	0	0	0 0	0 (0 0	0	0 (0 0	0	0 0	0 0	0	0	3-0	

		JALEN	DALTO	IN'S 2	020	D GXG	P	OSTS	EA!	SON	ST	AT	STIC	S (S	A	INT	i)			
				TACK	LES			INTER	CEPT	IONS	- 1	FUMI	BLES		ST		MIS	SC		
DATE	OPPONENT	P/S	TK S A	SK YDS	TFL	YDS QE	зн	NO YD	S LG	TD PI	FF	FR T	D YDS	TK S	A	FF FR	S	Α	W/L	SCORE
01/10	Bears							INJUI	RED R	ESER'	/E								W	21-9
01/17	Buccaneers							INJUI	RED R	ESER'	/E								L	20-30
2020 T	OTALS		000	0.0 0.0	0	0	0	0	0 0	0 (0 0	0	0 0	0.0	0 (0 0	0	0	1-1	



HOMETOWN

» Appeared in two games as a standard practice squad

elevation, contributing on offense and special teams.

JERSEY CITY, N.J.

COLLEGE

Darby played 40 career games at Arizona State, totaling 67 receptions for 1.317 yards and 13 touchdowns.

ARIZONA STATE

- In 2020, Darby posted six receptions for 46 yards and one touchdown in three games as he was limited due to injury.
- » Is the third consecutive Sun Devil receiver to be drafted (N'Keal Harry and Brandon Aiyuk both first-round picks)

CARFER

FALCONS (2022)

» Inactive Weeks 12-13.

- » Played in 10 games recording one reception for 14 yards as a rookie in 2021.
- » Recorded his first career reception for 14 yards in Week 10 vs. Cowboys last season.

PERSONAL

As a senior at Lincoln High School, he picked up 957 receiving yards and 10 touchdowns on 35 receptions on the way to first-team all-state honors, Lincoln High's first recipient in four decades

TRANSACTIONS

- » Selected by the Atlanta Falcons in the sixth round (187th overall) of the 2021 NFL Draft.
- » Waived by the Falcons on Aug. 30, 2022.
- » Signed to Atlanta's practice squad on Aug. 31, 2022.
- » Signed to the Falcons active roster on Nov. 24, 2022.

INANSACIIUNS

	FRAI	NK DARB	Y'S N	IFL REG	ULAR S	EASON	RUSH	IING/F	RECEIVI	NG STA	ATISTIC	5	
					REC	EIVING				RU!	SHING		
DATE	TEAM	GP	GS	NO.	YDS.	AVG.	LG	TD	NO.	YDS.	AVG.	LG	TD
2022	Falcons	2	0	0	0	0.0	0	0	0	0	0.0	0	0
2021	Falcons	10	0	1	14	14.0	14	0	0	0	0.0	0	0
NEL TO	TAIC	12		1	1/	14.0	1/		0	0	0.0	0	_

		FRANK I	JARBY'S	NFL RE	GULAR	SEAS	SON RET	URN S	TATISTI	CS		
			KICKOF	F RETURNS					PUNT RETU	JRNS		
DATE	TEAM	RET.	YDS.	AVG.	LG	TD	NO.	FC	YDS.	AVG.	LG	TD
2022	Falcons	0	0	0.0	0	0	0	0	0	0.0	0	0
2021	Falcons	0	0	0.0	0	0	0	0	0	0.0	0	0
NFL TO	TALS	0	0	0.0	0	0	0	0	0	0.0	0	0

FRANK DARBY'S SINGLE-GAME HIGHS: RECEIVING

Receptions 1 at Dallas Cowboys, Nov 14, 2021
Receiving Yards 14 at Dallas Cowboys, Nov 14, 2021
Longest Receptions 14 at Dallas Cowboys, Nov 14, 2021

All-Purpose Yards 14 at Dallas Cowboys, Nov 14, 2021 Special Teams Tackles 1 at Jacksonville Jaguars, Nov 28, 2021

FRANK DARBY'S 2022 GXG REGULAR-SEASON STATISTICS (FALCONS)

				RECE	IVING				RUS	HING					
DATE	OPPONENT	P/S	NO.	YDS.	AVG.	LG	TD	NO.	YDS.	AVG.	LG	TD	W/L	SCORE	
09/11	Saints					PRA	CTICE S	QUAD					L	26-27	
09/18	at Rams					PRA	CTICE S	QUAD					L	27-31	
09/25	at Seahawks	Р	0	0	0.0	0	0	0	0	0.0	0	0	W	27-23	
10/02	Browns					PRA	CTICE S	QUAD					W	23-20	
10/09	at Buccaneers					PRA	CTICE S	QUAD					L	15-21	
10/16	49ers														
10/23	at Bengals		PRACTICE SQUAD W 2 PRACTICE SQUAD L 1												
10/30	Panthers					PRA	CTICE S	QUAD					W	37-34+	
11/06	Chargers					PRA	CTICE S	QUAD					L	17-20	
11/10	at Panthers					PRA	CTICE S	QUAD					L	15-25	
11/20	Bears					PRA	CTICE S	QUAD					W	27-24	
11/27	at					ON	INACTI	/E LIST					L	13-19	
	Commanders														
12/04	Steelers			ON INACTIVE LIST L 16-											
2022 T	OTALS	1-0	0	0	0.0	0	0	0	0	0.0	0	0	5-8		

+ - Overtime

FRANK DARBY'S 2021 GXG REGULAR-SEASON STATISTICS (FALCONS)

				RECE	EIVING				RUS	HING				
DATE	OPPONENT	P/S	NO.	YDS.	AVG.	LG	TD	NO.	YDS.	AVG.	LG	TD	W/L	SCORE
09/12	Eagles					ON	INACTI	IVE LIST					L	6-32
09/19	at Buccaneers					ON	INACTI	IVE LIST					L	25-48
09/26	at Giants					ON	INACTI	IVE LIST					W	17-14
10/03	Football Team				D	ID NOT	PLAY (1	NON-INJU	IRY)				L	30-34
10/10	Jets	Р	0	0	0.0	0	0	0	0	0.0	0	0	W	27-20
10/24	at Dolphins					ON	INACTI	IVE LIST					W	30-28
10/31	Panthers				D	ID NOT	PLAY (1	NON-INJU	IRY)				L	13-19
11/07	at Saints	Р	0	0	0.0	0	0	0	0	0.0	0	0	W	27-25
11/14	at Cowboys	Р	1	14	14.0	14	0	0	0	0.0	0	0	L	3-43
11/18	Patriots	Р	0	0	0.0	0	0	0	0	0.0	0	0	L	0-25
11/28	at Jaguars	Р	0	0	0.0	0	0	0	0	0.0	0	0	W	21-14
12/05	Buccaneers	Р	0	0	0.0	0	0	0	0	0.0	0	0	L	17-30
12/12	at Panthers	Р	0	0	0.0	0	0	0	0	0.0	0	0	W	29-21
12/19	at 49ers	Р	0	0	0.0	0	0	0	0	0.0	0	0	L	13-31
12/26	Lions	Р	0	0	0.0	0	0	0	0	0.0	0	0	W	20-16
01/02	at Bills	Р	0	0	0.0	0	0	0	0	0.0	0	0	L	15-29
01/09	Saints					ON	INACTI	IVE LIST					L	20-30
2021 T	OTALS	10-0	1	14	14.0	14	0	0	0	0.0	0	0	7-10	



SAN MATEO. CALIF.

COLLEGE

- » Played four seasons at UCLA (2014-17).
- Recorded 94 tackles (50 solo), 7.0 tackles for a loss of 12 yards, 1.5 sacks for five yards and four passes defensed.
- Was selected second-team Academic All-Conference his sophomore year in 2015.

FALCONS (2022)

- » Notched two total tackles in Week 13 against Pittsburgh.
- Contributed on defense and special teams vs. Washington in Week 12.
- Tied a career high with three total tackles (two solo) in Week 6 vs. San Francisco.
- Recorded two total tackles (one solo) and one tackle for loss in Week 5 vs. Tampa Bay.
- Inactive Weeks 2-4 and Weeks 7-11.
- Recorded one total tackle in Falcons debut in Week 1 vs. New Orleans.

CAREER

- Fourth-year defensive tackle enters his first season with the Falcons in 2022.
- Originally entered the NFL as an undrafted free agent with the Tennessee Titans in 2018.
- Appeared in 10 games for the Tennessee Titans in 2020 and recorded 10 tackles (4 solos) and one QB hit.
- » Spent the 2021 season as a member of the Arizona Cardinals practice squad.

PERSONAL

- » Born in San Francisco.
- » Parents: Clarence and Pamela Dickerson.
- Dad played college football at Henderson State (Ark.).
- Has a twin sister, Megan.
- » Played football for the first time as a high school freshman.
- Lists former NFL standout running back Walter Payton as the athlete he admires the most.
- Hobbies include fishing, golf and hanging out with family and friends.
- Named to the Athletic Director's Academic Honor Roll in Fall 2014, Spring 2015.
- Majored in Political Science while at UCLA.

TRANSACTIONS

- » Originally signed by the Tennessee Titans following the 2018 NFL Draft.
- Waived by the Tennessee Titans on October 19, 2019.
- Signed by the Tennessee Titans on October 22, 2019.
- Waived by the Tennessee Titans on October 26, 2019.
- Signed by the Tennessee Titans on October 29, 2019.
- Signed by the Las Vegas Raiders on March 22, 2021.
- Waived by the Las Vegas Raiders on August 31, 2021.
- Signed to the Arizona Cardinals practice squad on November 2, 2021.
- Released from the Arizona Cardinals practice squad on November 15, 2021.
- Signed to the Arizona Cardinals practice squad on December 27, 2021.
- Released from the Arizona Cardinals practice squad on January 11, 2022.
- Signed by the Arizona Cardinals on January 19, 2022.
- Waived by the Arizona Cardinals on July 29, 2022
- Signed by the Kansas City Chiefs on August 8, 2022.
- Waived by the Kansas City Chiefs on August 30, 2022

	REGUI	LAR S	SEASO	N COM	IPARIS	ON: DI	FENSI	VE - N	EW O	RLEA	NS S	AINT	5		
				T	ACKLES								١	ИISC	
DATE	OPP	W/L	GP/GS	TOT	SOLO	ASST	SACK	YDS.	INT	TFL	PD	QBH	TD	FF	FR
12/22/19	TEN vs. NO	L	Р	1	1	0	0.0	0.0	0	1	0	0	0	0	0
9/11/22	ATL vs. NO	L	0	1	0	1	0.0	0.0	0	0	0	0	0	0	0
TOTALS		0/2	2/1	2	1	1	0.0	0.0	0	1	0	0	0	0	0

		MATT D	ICKEF	RSC	IN'	S	NFI	. RE	GU	LAR	SE/	150	N D	EF	EN	SIV	ľΕ	ST	AT	IST	CS	;					
							T	ACKLI	ES			IN	TERC	EPT	ION	S		FU۸	ИBLE	S			ST			MI:	SC
DATE	TEAM	GP	GS	ΤK	S	Α	TFL	YDS	SK	YDS	QBH	NO	YDS	LG	TD	PD	FF	FR	TD	YDS	ΤK	S	Α	FF	FR	S	Α
2022	Falcons	2	2	8	3	5	1	0	0.0	0.0	0	0	0	0	0	0	0	0	0	0	0	0	0	0	0	0	0
2021	Cardinals	0	0	0	0	0	0	0	0.0	0.0	0	0	0	0	0	0	0	0	0	0	0	0	0	0	0	0	0
2020	Titans	10	0	10	4	6	0	0	0.0	0.0	1	0	0	0	0	0	0	0	0	0	0	0	0	0	0	0	0
2019	Titans	5	0	2	1	1	1	0	0.0	0.0	1	0	0	0	0	0	0	0	0	0	0	0	0	0	0	0	0
2018	Titans	3	0	3	2	1	0	0	0.0	0.0	0	0	0	0	0	0	0	0	0	0	0	0	0	0	0	0	0
NFL TC	TALS	20	2	23	10	13	2	0	0.0	0.0	2	0	0	0	0	0	0	0	0	0	0	0	0	0	0	0	0

		MATT	DICK	ER	SI	91	1'5	NFL	PO	STS	EAS	ON	DE	FEN	ISI	VE	S 1	Αī	ris	TIC	5						
							T	ACKL	.ES			IN	ITERC	EPT	ION	S		FUΛ	ИBLE	S			ST			MI:	SC
DATE	TEAM	GP	GS	TK	S	Α	TFL	YDS	SK	YDS	QBH	NO	YDS	LG	TD	PD	FF	FR	TD	YDS	ΤK	S	Α	FF	FR	S	Α
2021	Cardinals	0	0	0	0	0	0	0	0.0	0.0	0	0	0	0	0	0	0	0	0	0	0	0	0	0	0	0	0
2020	Titans	1	1	1	1	0	1	1	1.0	1.0	1	0	0	0	0	0	0	0	0	0	0	0	0	0	0	0	0
2019	Titans	3	0	0	0	0	0	0	0.0	0.0	0	0	0	0	0	0	0	0	0	0	0	0	0	0	0	0	0
NFL TC	TALS	4	1	1	1	0	1	1	1.0	1.0	1	0	0	0	0	0	0	0	0	0	0	0	0	0	0	0	0

MATT DICKERSON'S SINGLE-GAME HIGHS: DEFENSIVE

Tackles For Loss 1 at Tampa Bay Buccaneers, Oct 09, 2022

1 vs. New Orleans Saints, Dec 22, 2019

Total Tackles 3 vs. San Francisco 49ers, Oct 16, 2022

3 at Jacksonville Jaguars, Dec 13, 2020 2 vs. Pittsburgh Steelers, Dec 04, 2022

...4 more at 2.

Solo Tackles 3 at Jacksonville Jaguars, Dec 13, 2020

2 at Atlanta Falcons, Oct 16, 2022 2 vs. Indianapolis Colts, Dec 30, 2018

MATT DICKERSON'S SINGLE-GAME HIGHS - POSTSEASON: DEFENSIVE

Total Tackles 1 vs. Baltimore Ravens, Jan 10, 2021 Solo Tackles 1 vs. Baltimore Ravens, Jan 10, 2021 Tackles 1 vs. Baltimore Ravens, Jan 10, 2021

MATT DICKERSON'S 2022 GXG REGULAR-SEASON STATISTICS (FALCONS)

				TACKL	ES.			INTE	RCE	PTI	ONS		FUN	IBLES		ST			MIS	C		
DATE	OPPONENT	P/S	TK S A	SK YDS	TFL \	/DS Q	ВН	NO Y	DS	LG	TD P	DF	F FR	TD YE	OS	TK S A	FF	FR	S	Α	W/L	SCORE
09/11	Saints							NC	ТΟ	N R	OST	ER									L	26-27
09/18	at Rams							NC	O TO	N R	OST	ER									L	27-31
09/25	at Seahawks							NC	ТΟ	N R	OST	ER									W	27-23
10/02	Browns							NC	O TO	N R	OST	ER									W	23-20
10/09	at Buccaneers							NC	O TO	N R	OST	ER									L	15-21
10/16	49ers							NC	O TO	N R	OST	ER									W	28-14
10/23	at Bengals							NC	O TO	N R	OST	ER									L	17-35
10/30	Panthers							ON	INA	CTI	VE L	IST									W	37-34+
11/06	Chargers							ON	INA	CTI	VE L	IST									L	17-20
11/10	at Panthers							ON	INA	CTI	VE L	IST									L	15-25
11/20	Bears							ON	INA	CTI	VE L	IST									W	27-24
11/27	at Commanders	S	0000	0.0 0.0	0	0	0	0	0	0	0	0	0 0	0	0	000	0	0	0	0	L	13-19
12/04	Steelers	S	2020	0.0 0.0	0	0	0	0	0	0	0	0	0 0	0	0	000	0	0	0	0	L	16-19
2022 T	OTALS	2-2	2020	0 0 0	0	0	\overline{a}	Λ	Λ	Λ	Λ	\cap	0 0	0	οΙ	0.00	Λ		Λ	\cap	5-8	

+ - Overtime

	MATT DICK	RSON'S 2021 GXG RE	GULAR-SEASON	STATISTICS	(CARDINAI	LS)	
		TACKLES	INTERCEPTIONS	FUMBLES	ST MISC		
DATE	OPPONENT P/S	TK S A SK YDS TFL YDS QE	H NO YDS LG TD PD F	FF FR TD YDS TK	S A FF FR S A	W/L	SCORE
09/12	at Titans		NOT ON ROSTER			W	38-13
09/19	Vikings		NOT ON ROSTER			W	34-33
09/26	at Jaguars		NOT ON ROSTER			W	31-19
10/03	at Rams		NOT ON ROSTER			W	37-20
10/10	49ers		NOT ON ROSTER			W	17-10
10/17	at Browns		NOT ON ROSTER			W	37-14
10/24	Texans		NOT ON ROSTER			W	31-5
10/28	Packers		NOT ON ROSTER			L	21-24
11/07	at 49ers		PRACTICE SQUAD			W	31-17
11/14	Panthers		PRACTICE SQUAD			L	10-34
11/21	at Seahawks		NOT ON ROSTER			W	23-13
12/05	at Bears		NOT ON ROSTER			W	33-22
12/13	Rams		NOT ON ROSTER			L	23-30
12/19	at Lions		NOT ON ROSTER			L	12-30
12/25	Colts		NOT ON ROSTER			L	16-22
01/02	at Cowboys		PRACTICE SQUAD			W	25-22
01/09	Seahawks		PRACTICE SQUAD			L	30-38
2021 T	OTALS	0 0 0 0 0 0 0 0	0 0 0 0 0 0	00000	000000	11-6	

	MAT	T DICK	(ERSON'S	20	20	CAC	DI	:CIII	А	0_6	:E/	16	пь	16	TAI	ile.	T1	re	ſŦ	IT	ΔN	e1		
	IVIA	I DIOK				DAU	"										ш		_			_		
			Т	ACKL	ES			INTE	RCE	PTI	ON:	S	F	UM	BLES			ST			MIS	SC_		
DATE	OPPONENT	P/S	TK S A SK	YDS 1	ΓFL \	YDS QB	Н	NO Y	DS I	LG	TD	PD	FF	FR ⁻	TD Y	DS	ΤK	S A	FF	FR	S	Α	W/L	SCORE
09/14	at Broncos	Р	0.0 0.0	0.0	0	0	0	0	0	0	0	0	0	0	0	0	0	0 0	0	0	0	0	W	16-14
09/20	Jaguars	P	0.0 0.0	0.0	0	0	0	0	0	0	0	0	0	0	0	0	0	0 0	0	0	0	0	W	33-30
09/27	at Vikings								INA	ΚСТ	IVE												W	31-30
10/13	Bills	Р	2 0 2 0.0	0.0	0	0	0	0	0	0	0	0	0	0	0	0	0	0 0	0	0	0	0	W	42-16
10/18	Texans								INA	CT	IVE												W	42-36+
10/25	Steelers								INA	ιСΤ	IVE												L	24-27
11/01	at Bengals								INA	ΚСТ	IVE												L	20-31
11/08	Bears								INA	ΚСТ	IVE												W	24-17
11/12	Colts								INA	CT	IVE												L	17-34
11/22	at Ravens	Р	2 1 1 0.0	0.0	0	0	0	0	0	0	0	0	0	0	0	0	0	0 0	0	0	0	0	W	30-24+
11/29	at Colts	Р	10 10.0	0.0	0	0	1	0	0	0	0	0	0	0	0	0	0	0 0	0	0	0	0	W	45-26
12/06	Browns	Р	10 10.0	0.0	0	0	0	0	0	0	0	0	0	0	0	0	0	0 0	0	0	0	0	L	35-41
12/13	at Jaguars	Р	3 3 0 0.0	0.0	0	0	0	0	0	0	0	0	0	0	0	0	0	0 0	0	0	0	0	W	31-10
12/20	Lions	Р	0.0 0 0.0	0.0	0	0	0	0	0	0	0	0	0	0	0	0	0	0 0	0	0	0	0	W	46-25
12/27	at Packers	Р	10 10.0	0.0	0	0	0	0	0	0	0	0	0	0	0	0	0	0 0	0	0	0	0	L	14-40
01/02	at Tayana	D	00000	0.0	^	0	_	^	^	^	^	0	^	^	^	0	_	^ ^	^	0	^	0	14/	41.20


+ -	Overtime	

	MATT	DICI	KERSON'	5 20	19	GXG	RE	GU	LAR	-SE/	45	01	ı s	TAT	IS	TIC	S ((TI	TF	N	5)		
			Т	ACKL	ES			INTI	ERCEF	TION	IS	F	UM	BLES			ST		- 1	MIS	C		
DATE	OPPONENT	P/S	TK S A SK	YDS [*]	TFL \	/DS Q	ВН	NO Y	DS LO	3 TD	PD	FF	FR	D YI	OS	TK S	Α	FF	FR	S	Α	W/L	SCORE
09/08	at Browns								INA	CTIVE												W	43-13
09/15	Colts	Р	0.0 0 0.0	0.0	0	0	1	0	0	0 C	0	0	0	0	0	0 0	0	0	0	0	0	L	17-19
09/19	at Jaguars								INA	CTIVE												L	7-20
09/29	at Falcons								INA	CTIVE												W	24-10
10/06	Bills	Р	10 10.0	0.0	0	0	0	0	0	0 0	0	0	0	0	0	0 0	0	0	0	0	0	L	7-14
10/13	at Broncos								INA	CTIVE												L	0-16
10/20	Chargers							NO	10 TC	I ROS	TER											W	23-20
10/27	Buccaneers							NO	10 TC	ROS	TER											W	27-23
11/03	at Panthers	Р	0.0 0 0.0	0.0	0	0	0	0	0	0 0	0	0	0	0	0	0 0	0	0	0	0	0	L	20-30
11/10	Chiefs	Р	0.0 0 0.0	0.0	0	0	0	0	0	0 0	0	0	0	0	0	0 0	0	0	0	0	0	W	35-32
11/24	Jaguars								INA	CTIVE												W	42-20
12/01	at Colts								INA	CTIVE												W	31-17
12/08	at Raiders								INA	CTIVE												W	42-21
12/15	Texans								INA	CTIVE												L	21-24
12/22	Saints	Р	1 1 0 0.0	0.0	1	0	0	0	0	0 C	0	0	0	0	0	0 0	0	0	0	0	0	L	28-38
12/29	at Texans								INA	CTIVE												W	35-14
2019 T	OTALS	5-0	2 1 1 0.0	0.0	1	0	1	0	0	0 0	0	0	0	0	0	0 0	0	0	0	0	0	9-7	

		MAT	T DICI	KERS	ON'S	3 20	21	GXG F	0	IST!	SE/	15	ON !	ST	ATI	ST	ICS	(C	AR	IDIN	IAL	.5)		
					T.	ACKL	ES			INTE	RCE	PTI	ONS		FUN	1BLE	S		ST		M	SC		
	DATE	OPPONENT	P/S	TK S A	\ SK	YDS [*]	TFL	YDS QBI	1 1	NO Y	DS I	LG	TD PI	F	F FR	TD \	YDS	TK :	S A	FF F	R S	Α	W/L	SCORE
	01/17	at Rams								NC)T O	NR	OSTE	R									L	11-34
ı	2021 T	OTALS		000	0.0	0.0	0	0 (כ	0	0	0	0 () (0 0	0	0	0 (0 0	0	0 0	0	0-1	

	M	ATT DI	CK	Ξi	SO	N'S	20	20	GXC	3 PC	OST	SE	AS	01	N S	T	AΤΙ	STI	CS	(T	TT/	AN	IS)			
					-	ГАСК	LES			IN.	TERC	EPT	ION:	S	F	UN	IBLE	S		S٦	Г		MIS	SC.		
DATE	OPPONENT	P/S	TK	S A	ι SK	YDS	TFL	YDS	QBH	NO	YDS	LG	TD	PD	FF	FR	TD	YDS	ΤK	S A	FF	FR	S	Α	W/L	SCORE
01/10	Ravens	S	1	1 C	1.0	1.0	1	1	1	0	0	0	0	0	0	0	0	0	0	0 0	0	0	0	0	L	13-20
2020 1	TOTALS	1-1	1	1 C	1.0	1.0	1	1	1	0	0	0	0	0	0	0	0	0	0	0 0	0	0	0	0	0-1	

MATT DICKERSON'S 2019 GXG POSTSEASON STATISTICS (TITANS) TACKLES INTERCEPTIONS FUMBLES ST MISC DATE OPPONENT P/S TK S A SK YDS TFL YDS QBH NO YDS LG TD PD FF FR TD YDS TK S A FF FR S A W/L SCORE 01/04 at Patriots 01/11 at Ravens Ρ 0.0 0.0 0.0 0 0 0 0 0 0 0 0 000000 W 28-12 01/19 at Chiefs Р 0.0 0.0 0.0 0 0 0 0 0 0 0 0 0 0 0 0000000 L 24-35 2019 TOTALS 3-0 0 0 0 0.0 0.0 0 0 0 0 0 0 0 0 0 0 0 000000002-1



ARNOLD EBIKETIE

Outside Linebacker

47

BIRTHDATE **01/23/99**

неібнт **6'2**" WEIGHT 250 LBS ^{NFL EXP.} **Rookie** ACQUIRED

D2a '22

HOMETOWN

SILVER SPRING, MD.

PENN STATE

FALCONS (2022)

Carolina.

- » Inactive Week 13 vs. Pittsburgh.
- Notched two total tackles (one solo) and one quarterback hit vs. Washington in Week 12.
- Finished with a career-high six total tackles (five solo), a career-high two tackles for loss, one quarterback hit and 1.0 sack in Week 11 against Chicago. He now has 2.5 career sacks.
- Tallied three total tackles (two solo), 0.5 sack and one quarterback hit in Week 10 vs. Carolina.
- Finished with three total tackles (one solo) in Week 9 vs. LA Chargers.
- >> Tallied two total tackles (one solo) in Week 8 against
- » Finished with one quarterback hit in Week 7 vs. Cincinnati.
- Tallied three total tackles (two solo), two quarterback hits and his first-career forced fumble in Week 6 vs. San Francisco.
- Finished with two total tackles in Week 5 against Tampa Bay.
- » Recorded one total tackle, three quarterback hits, and one pass defense in Week 4 against Cleveland.
- » Finished with one total tackle in Week 3 vs. Seattle.
- » Recorded four tackles (two solo) vs. Los Angeles Rams in Week 2.
- Finished with one total tackles (one solo), 1.0 sack, one tackle for loss and one quarterback hit in NFL debut vs. New Orleans in Week 1.
- » Became the first Falcons rookie to record a sack in his NFL debut since Darrell Shropshire in 2005.

COLLEGE

- Diketie played three seasons at Temple before transferring to Penn State in 2021. He led the team with 18 tackles for loss and 9.5 sacks while totaling 62 tackles, two forced fumbles, and one pass defense.
- The 6-foot-2, 250-pound edge rusher was a second-team All-American and a first-team All-Big Ten selection in 2021 and recorded at least one tackle for loss in 11 of the 12 games in which he played.
- Biketie saw action in 24 games 6 starts over three seasons at Temple and notched 59 tackles, 10.5 tackles for loss, 6.0 sacks, and three forced fumbles.
- He was a second-team All-AAC selection in 2020 after leading the team in tackles for loss, sacks, and forced fumbles.

PERSONAL

- Was a three-year letter-winner for Albert Einstein High. As a senior, helped Einstein earn a 6-4 record while playing linebacker and wide receiver.
- He earned 2016 co-Defensive Player of the Year and first-team All-Sentinel honors after compiling 21.5 sacks, 36 tackles for loss as a senior. He also logged 298 receiving yards and three TDs at the receiver position.
- » Ebiketie racked up 9.5 sacks, 14 tackles for loss, three fumble recoveries, three pass deflections, and two blocked field goals during junior year.
- » He also played basketball and averaged 9.7 rebounds and 6.5 points in his career as a power forward and was a sprinter and high jumper for the track team.
- His parents are Jean Marie Ebiketie and Guy Susanne. He has two sisters, Nancy and Nelly, and a brother Yvan.
- » Born in Yaounde, Cameroon.

TRANSACTIONS

Selected by the Atlanta Falcons in the second round (38th overall) of the 2022 NFL Draft.

REGULAR SEASON COMPARISON: DEFENSIVE - NEW ORLEANS SAINTS TACKLES MISC DATE W/I GP/GS SOLO ASST SACK INT PD QBH TD FR ATL vs. NO 9/11/22 60 TOTALS 1/0 0/1 0 0 0

ARNOLD EBIKETIE'S NFL REGULAR SEASON DEFENSIVE STATISTICS

																						١.,	٠.				
							T.	ACKL	ES			IN	ITERC	EPT	ION	S		FUN	ИBLE	S			ST			MIS	5C
DATE	TEAM	G	P G	TK	S	Α	TFL	YDS	SK	YDS	QBH	NO	YDS	LG	TD	PD	FF	FR	TD	YDS	ΤK	S	Α	FF	FR	S	Α
2022 F	Falcons		2	1 28	19	9	3	16	2.5	18.5	11	0	0	0	0	2	1	0	0	0	0	0	0	0	0	0	0
NFL TOT	ALS		2	1 28	19	9	3	16	2.5	18.5	11	0	0	0	0	2	1	0	0	0	0	0	0	0	0	0	0

ARNOLD EBIKETIE'S SINGLE-GAME HIGHS: DEFENSIVE

Total Tackles 6 vs. Chicago Bears, Nov 20, 2022

4 vs. San Francisco 49ers, Oct 16, 2022 4 at Los Angeles Rams, Sep 18, 2022

Solo Tackles 5 vs. Chicago Bears, Nov 20, 2022

3 vs. San Francisco 49ers, Oct 16, 2022 2 at Carolina Panthers, Nov 10, 2022

...1 more at 2.

2022 + - Overtime

Sacks 1.0 vs. Chicago Bears, Nov 20, 2022

1.0 vs. New Orleans Saints, Sep 11, 2022 0.5 at Carolina Panthers, Nov 10, 2022

Passes Defensed 1 vs. Cleveland Browns, Oct 02, 2022 Forced Fumbles 1 vs. San Francisco 49ers, Oct 16, 2022 Tackles For Loss 2 vs. Chicago Bears, Nov 20, 2022 1 vs. New Orleans Saints, Sep 11, 2022

	ARNOL	LD EB	IKE	TIE'S	202	2 6	XG	REC	UL	AR-	SE	EA9	60	N	ST	ATI	ST	ics (FA	\L(:0	NS	i)	
				T	ACKL	.ES			INT	ERCE	PTI	ION	S	F	UM	BLES		ST	Γ		MI:	SC		
DATE	OPPONENT	P/S	TK	S A SK	YDS	TFL	YDS C	QBH	NO ,	YDS	LG :	TD	PD	FF	FR	TD YI	OS	TK S A	FF	FR	S	Α	W/L	SCORE
09/11	Saints	Р	1	1 0 1.0	6.0	1	6	1	0	0	0	0	0	0	0	0	0	000	0	0	0	0	L	26-27
09/18	at Rams	Р	4	2 2 0.0	0.0	0	0	0	0	0	0	0	0	0	0	0	0	000	0	0	0	0	L	27-31
09/25	at Seahawks	Р	1	1 0 0.0	0.0	0	0	0	0	0	0	0	0	0	0	0	0	0 0 0	0	0	0	0	W	27-23
10/02	Browns	Р	1	1 0 0.0	0.0	0	0	3	0	0	0	0	1	0	0	0	0	000	0	0	0	0	W	23-20
10/09	at Buccaneers	Р	1	1 0 0.0	0.0	0	0	0	0	0	0	0	0	0	0	0	0	0 0 0	0	0	0	0	L	15-21
10/16	49ers	S	4	3 1 0.0	0.0	0	0	2	0	0	0	0	0	1	0	0	0	000	0	0	0	0	W	28-14
10/23	at Bengals	Р	0	0 0 0.0	0.0	0	0	1	0	0	0	0	0	0	0	0	0	000	0	0	0	0	L	17-35
10/30	Panthers	Р	2	1 1 0.0	0.0	0	0	1	0	0	0	0	1	0	0	0	0	0 0 0	0	0	0	0	W	37-34+
11/06	Chargers	Р	3	1 2 0.0	0.0	0	0	0	0	0	0	0	0	0	0	0	0	000	0	0	0	0	L	17-20
11/10	at Panthers	Р	3	2 1 0.5	3.5	0	0	1	0	0	0	0	0	0	0	0	0	0 0 0	0	0	0	0	L	15-25
11/20	Bears	Р	6	5 1 1.0	9.0	2	10	1	0	0	0	0	0	0	0	0	0	000	0	0	0	0	W	27-24
11/27	at Commanders	Р	2	1 1 0.0	0.0	0	0	1	0	0	0	0	0	0	0	0	0	000	0	0	0	0	L	13-19
12/04	Steelers								ON	INA	CTI	VE I	LIST	Г									L	16-19
2022 T	OTALS	12-1	28	19 9 2.5	18.5	3	16	11	0	0	0	0	2	1	0	0	0	000	0	0	0	0	5-8	



CHUMA EDOGA

Offensive Lineman

BIRTHDATE **05/25/97**

HEIGHT **6'3"** WEIGHT 308 LBS NFL EXP.

4 YRS

ACQUIRED W (NYJ) '22

HOMETOWN
ATLANTA. GA

SOUTHERN CALIFORNIA

FALCONS (2022)

- » Inactive Weeks 12-13.
- » Started at left guard vs. Chicago in Week 11.
- » Active but did not play Week 10 vs. Carolina.
- » Made Falcons debut and contributed on special teams in Week 3 vs. Seattle.
- » Inactive Weeks 1-2 and Weeks 4-9.

CAREER

- Fourth-year offensive lineman enters his first season with the Falcons in 2022.
- » Appeared in 23 games (12 starts) over three seasons (2019-21) with the Jets.

COLLEGE

- Played four seasons (2015-18) at the University of Southern California.
- » Appeared in 34 games (16 starts) for the Trojans.
- » Named second-team All-PAC 12 by the coaches in 2018.

PERSONAL

- » Attended McEachern High School in Powder Springs, Ga.
- » Named 2014 Parade All-American first team, Prep Star All-American Dream Team, Max Preps All-American first team, All-State Class AAAAAA first team and USA Today All-Georgia as a senior.
- » Earned first-team all-state honors as a junior in 2013.
- » Majored in political economy/political science at USC.

TRANSACTIONS

- » Originally selected by the New York Jets in the third round (92nd overall) of the 2019 NFL Draft.
- » Waived by the Jets on Aug. 30, 2022.
- » Claimed off waivers by the Falcons on Aug. 31, 2022.

CHUMA EDOGA'S NFL REGULAR SEASON STATISTICS

DATE	TEAM	GP	GS	
2022	Falcons	2	1	
				Went from N.Y. Jets to Atlanta.
2022	Jets	0	0	
2022	TOTAL	2	1	
2021	Jets	4	0	
2020	Jets	11	3	
2019	Jets	8	8	
NEL TO	TAIS	25	12	

'S 2022 GXG REGULAR-9	

DATE	OPPONENT	P/S		W/L	SCORE
09/11	Ravens		DID NOT PLAY	L	9-24
			Went from Jets to Falcons .		
09/18	at Rams		ON INACTIVE LIST	L	27-31
09/25	at Seahawks	Р		W	27-23
10/02	Browns		ON INACTIVE LIST	W	23-20
10/09	at Buccaneers		ON INACTIVE LIST	L	15-21
10/16	49ers		ON INACTIVE LIST	W	28-14
10/23	at Bengals		ON INACTIVE LIST	L	17-35
10/30	Panthers		ON INACTIVE LIST	W	37-34+
11/06	Chargers		ON INACTIVE LIST	L	17-20
11/10	at Panthers		DID NOT PLAY (NON-INJURY)	L	15-25
11/20	Bears	S		W	27-24
11/27	at		ON INACTIVE LIST	L	13-19
	Commanders				
12/04	Steelers		ON INACTIVE LIST	L	16-19
2022 T	OTALS	2-1		5-8	

+ - Overtime

		CHUMA	EDOGA'S 2021 GXG REGULAR-SEASON STATISTICS (JETS)		
DATE	OPPONENT	P/S		W/L	SCORE
09/12	at Panthers		DID NOT PLAY (NON-INJURY)	L	14-19
09/19	Patriots		DID NOT PLAY (NON-INJURY)	L	6-25
09/26	at Broncos		DID NOT PLAY (NON-INJURY)	L	0-26
10/03	Titans		DID NOT PLAY (NON-INJURY)	W	27-24+
10/10	at Falcons		DID NOT PLAY (NON-INJURY)	L	20-27
10/24	at Patriots	P		L	13-54
10/31	Bengals	Р		W	34-31
11/04	at Colts		DID NOT PLAY (NON-INJURY)	L	30-45
11/14	Bills		DID NOT PLAY	L	17-45
11/21	Dolphins		DID NOT PLAY	L	17-24
11/28	at Texans		INJURED RESERVE	W	21-14
12/05	Eagles		INJURED RESERVE	L	18-33
12/12	Saints		INJURED RESERVE	L	9-30
12/19	at Dolphins		INJURED RESERVE	L	24-31
12/26	Jaguars		DID NOT PLAY (NON-INJURY)	W	26-21
01/02	Buccaneers		INJURED RESERVE	L	24-28
01/09	at Bills		INJURED RESERVE	L	10-27
2021 T	OTALS	2-0		4-13	

+ - Overtime

		CHUMA	EDOGA'S 2020 GXG REGULAR-SEASON STATISTICS (JETS)		
DATE	OPPONEN	T P/S		W/L	SCORE
09/13	at Bills		DID NOT PLAY (NON-INJURY)	L	17-27
09/20	49ers		DID NOT PLAY (NON-INJURY)	L	13-31
09/27	at Colts	S		L	7-36
10/01	Broncos	Р		L	28-37
10/11	Cardinals	S		L	10-30
10/18	at Dolphins	s S		L	0-24
10/25	Bills	Р		L	10-18
11/01	at Chiefs		DID NOT PLAY (NON-INJURY)	L	9-35
11/09	Patriots	Р		L	27-30
11/29	Dolphins		INACTIVE	L	3-20
12/06	Raiders		DID NOT PLAY (NON-INJURY)	L	28-31
12/13	at Seahawk	cs P		L	3-40
12/20	at Rams	Р		W	23-20
12/27	Browns	Р		W	23-16
01/03	at Patriots	Р		L	14-28
2020 T	OTALS	10-3		2-13	

		CHUMA	EDOGA'S 2019 GXG REGULAR-SEASON STATISTICS (JETS)		
DATE	OPPONEN [*]	T P/S		W/L	SCORE
09/08	Bills		ON INACTIVE LIST	L	16-17
09/16	Browns		INACTIVE	L	3-23
09/22	at Patriots		DID NOT PLAY (NON-INJURY)	L	14-30
10/06	at Eagles	S		L	6-31
10/13	Cowboys	S		W	24-22
10/21	Patriots	S		L	0-33
10/27	at Jaguars	S		L	15-29
11/03	at Dolphins	s S		L	18-26
11/10	Giants	S		W	34-27
11/17	at Redskins	s S		W	34-17
11/24	Raiders	S		W	34-3
12/01	at Bengals		INACTIVE	L	6-22
12/08	Dolphins		INACTIVE	W	22-21
12/12	at Ravens		INACTIVE	L	21-42
12/22	Steelers		DID NOT PLAY	W	16-10
12/29	at Bills		DID NOT PLAY	W	13-6
2019 TO	OTALS	8-8		7-9	



RASHAAN EVANS

Inside Linebacker

BIRTHDATE 11/08/95 неібнт **6'2**" WEIGHT 228 LBS NFL EXP.

1 YRS

ACQUIRED
UFA -'22 [TEN]

HOMETOWN AUBURN. ALA.

COLLEGE ALABAMA

FALCONS (2022)

- » Recorded a career-high 15 total tackles (six solo) in Week 13 vs. Pittsburgh. Evans' 15 tackles mark the first time since 1970 that a Falcon has recorded double-digit tackles in five-consecutive games.
- Matched his career high with 13 total tackles (eight solo) in Week 12 vs. Washington.
- Has double-digit tackles in six of the past seven games and ranks third in the NFL with a career-high 119 total tackles this season.
- » Recorded 11 total tackles (eight solo) in Week 11 against Chicago. Evans' 11 total tackles marks the first time in his career with seven double-digit tackle games in a single season. He also recorded double-digit tackles in three consecutive games for the second time in his career.
- » Notched 10 total tackles (six solo) and two tackles for loss in Week 10 against Carolina. Evans' 10 total tackles marks the first time in his career with six double-digit tackle games in a single season. He also recorded double-digit tackles in back-to-back games for the third time this season.
- Evans recorded 12 total tackles (six solo) one tackle for loss, one pass defense and one forced fumble in Week 9 against LA Chargers, his first of the season and second of his career. He currently leads the team with 85 total tackles. Evans' 12 total tackles marks the fifth time he has recorded 10-or-more tackles in a game this season.
- » Recorded nine total tackles (four solo) one tackle for loss, one quarterback hit and one sack, the first of the season and fourth of his career in Week 8 vs. Carolina.
- » Recorded a career-high 13 total tackles (seven solo) in Week 7 against Cincinnati. He currently leads the team with 69 total tackles. Evans' 13 total tackles against the Bengals marks the second time in his career with four games of 10-or-more tackles in a single season (2019). He's also recorded double-digit tackles in back-to-back games for the second time this season.
- Tallied 12 total tackles (seven solo) in Week 6 against San Francisco. Evans has tallied double-digit tackles in three of Atlanta's last four games.
- Finished with six total tackles (four solo) against Tampa Bay in Week 5.
- » Recorded 10 total tackles (five solo) and one fumble recovery in Week 4 vs, Cleveland. Evans' fumble recovery in the first quarter marks the fifth of his career and second of this season, the first coming in Week 1 vs. the New Orleans Saints (Sept. 11, 2022).
- » Recorded a career-high 12 total tackles (nine solo), two passes defensed and one tackle for loss vs Seattle in Week 3. Evans' previous career-high in tackles (11) came in Week 8 of 2019 with the Tennessee Titans vs. the Tampa Bay Buccaneers (Oct 27, 2019).

- » Recorded seven tackles (one solo), marking his secondconsecutive game with six-or-more tackles in Week 2 vs. Los Angeles Rams.
- » Registered six total tackles (three solo) and one fumble recovery in his Falcons debut against New Orleans in Week 1

CAREER

- » Notched 317 total tackles (196 solo), 17 tackles for loss, 3.0 sacks, three fumble recoveries, 11 passes defensed, two interceptions and one forced fumbles in four seasons with Tennessee before being signed by the Falcons.
- Finished with 57 total tackles (35 solo), a career-high two interceptions, one forced fumble and one fumble recovery in 12 games (11 starts) for the Titans in 2021.
- Started all 16 games and finished third on the team with 96 total tackles in 2020.
- » Recorded nine total tackles and a tackle for loss in the AFC Wild Card in 2020.
- Led the Titans with a career-high 111 total tackles (69 solo), 2.5 sacks, 11 tackles for loss and one fumble recovery, which he returned 53 yards for a touchdown in 2010
- » Registered 53 total tackles (33 solo), two tackles for loss and three passes defensed as a rookie in 2018.

COLLEGE

- » Played four seasons (2014-17) at the University of Alabama.
- » Appeared in 53 games (14 starts) and tallied 152 total tackles, 15.0 sacks, 23.5 tackles for loss, five passes defensed, 19 quarterback hurries, two forced fumbles and two fumble recoveries for the Tide.
- » Appeared in three College Football Playoff National Championships, winning two.
- Started 12 games and tied for the team lead in tackles with 74 as a senior in 2017. Named first-team All-America, first-team All-SEC by the Associated Press and secondteam all-conference by the coaches.
- Saw action in 14 games as a junior in 2016 and totaled 53 tackles, four sacks, four tackles for loss, two passes defensed, one forced fumble and one fumble recovery.

PERSONAL

- Attended Auburn (Ala.) High School where he became a five-star prospect.
- » Recorded 77 total tackles, 17.5 sacks, five passes

defensed, three forced fumbles, one fumble recovery and one blocked punt as a senior in 2013.

» Son of Chenavis and Alan Evans.

- » Second-oldest of five children. Has one younger brother and three sisters.
- » Graduated with a degree in psychology from Alabama.

TRANSACTIONS

- » Originally selected by the Tennessee Titans in the first round (22nd overall) of the 2018 NFL Draft.
- Signed by the Atlanta Falcons as an unrestricted free agent on April 6, 2022.

	REGUI	LAR S	SEASOI	N COM	IPARIS	ON: DI	EFENSI	VE - N	EW O	RLEA	NS S	AINT	5		
				Т	ACKLES								Λ	ИISC	
DATE	OPP	W/L	GP/GS	TOT	SOLO	ASST	SACK	YDS.	INT	TFL	PD	QBH	TD	FF	FR
12/22/19	TEN vs. NO	L	S	7	5	2	0.0	0.0	0	1	0	0	0	0	0
9/11/22	ATL vs. NO	L	S	6	3	3	0.0	0.0	0	0	0	0	0	0	1
TOTALS		0/2	2/2	13	8	5	0.0	0.0	0	1	0	0	0	0	1

		RASHA	AN E	/AI	1S' I	NFL	. RI	EGU	LAI	R SE	ASI	DN	DEF	EN	SI	VE	S 1	Αī	ris	TIC	S						
							TAC	CKLES	5			IN	TERC	EPT	ION	IS		-UN	ИBLE	ES			ST			MI	SC
DATE	TEAM	GP	GS	TK	S	Α	TFL	YDS	SK	YDS	QBH	NO	YDS	LG	TD	PD	FF	FR	TD	YDS	ΤK	S	Α	FF	FR	S	Α
2022	Falcons	13	13	134	72	62	5	21	1.0	8.0	1	0	0	0	0	4	1	2	0	8	0	0	0	0	0	0	0
2021	Titans	12	11	57	35	22	3	7	0.0	0.0	0	2	1	1	0	2	1	1	0	0	0	0	0	0	0	0	0
2020	Titans	16	16	96	59	37	1	0	0.5	0.5	4	0	0	0	0	5	0	1	0	25	0	0	0	0	0	0	0
2019	Titans	16	16	111	69	42	9	19	2.5	13.5	8	0	0	0	0	0	0	1	1	53	0	0	0	0	0	0	0
2018	Titans	15	7	53	33	20	2	4	0.0	0.0	1	0	0	0	0	- 1	0	0	0	0	0	0	0	0	0	0	0
NFL TC	TALS	72	63	451	268	183	20	51	4.0	22.0	14	2	1	1	0	12	2	5	1	86	0	0	0	0	0	0	0

		RAS	SHAAN	I E\	IA	NS	' NI	FL P	os	TSE	ASO	IN E	DEFE	NS	SIV	E S	T/	ΑTI	ST	ICS							
							T	ACKLI	ES			IN	TERC	EPT	ION	S		FUN	ИBLE	S			ST			MI	SC
DATE	TEAM	G	iP GS	TK	S	Α	TFL	YDS	SK	YDS	QBH	NO	YDS	LG	TD	PD	FF	FR	TD	YDS	ΤK	S	Α	FF	FR	S	Α
2021	Titans		0 0	0	0	0	0	0	0.0	0.0	0	0	0	0	0	0	0	0	0	0	0	0	0	0	0	0	0
2020	Titans		1 1	9	5	4	1	6	0.0	0.0	0	0	0	0	0	0	0	0	0	0	0	0	0	0	0	0	0
2019	Titans		3 3	18	12	6	3	4	0.0	0.0	0	0	0	0	0	0	0	0	0	0	0	0	0	0	0	0	0
NFL TC	TALS		4 4	27	17	10	4	10	0.0	0.0	0	0	0	0	0	0	0	0	0	0	0	0	0	0	0	0	0

	RASHAAN EVANS' S	INGLE-GAME HIGHS: DEFENSI	VE
Total Tackles	15 vs. Pittsburgh Steelers, Dec 04, 2022 13 at Washington Commanders, Nov 27, 2022	Fumble Recoveries	1 vs. New Orleans Saints, Sep 11, 2022 1 vs. Kansas City Chiefs, Oct 24, 2021
Solo Tackles	13 at Cincinnati Bengals, Oct 23, 2022 9 at Seattle Seahawks, Sep 25, 2022	Tackles For Loss	2 more at 1. 2 at Carolina Panthers, Nov 10, 2022
Joio Tackies	8 at Washington Commanders, Nov 27, 2022 8 vs. Chicago Bears, Nov 20, 2022 1 more at 8.	Tackies FUI LUSS	2 vs. Kansas City Chiefs, Nov 10, 2019 1 vs. Los Angeles Chargers, Nov 06, 2022 15 more at 1.
Sacks	1.0 vs. Carolina Panthers, Oct 30, 2022 1.0 vs. Jacksonville Jaguars, Nov 24, 2019	Interceptions	1 vs. Jacksonville Jaguars, Dec 12, 2021 1 vs. Kansas City Chiefs, Oct 24, 2021
	1 more at 1.0.	Interception Return Yards	1 vs. Jacksonville Jaguars, Dec 12, 2021
Passes Defense	d 2 at Seattle Seahawks, Sep 25, 2022	Longest Opponent's Fumble Return	53 vs. Kansas City Chiefs, Nov 10, 2019
	2 at Jacksonville Jaguars, Dec 13, 2020		25 at Minnesota Vikings, Sep 27, 2020
	1 vs. San Francisco 49ers, Oct 16, 2022 6 more at 1.		10 vs. New Orleans Saints, Sep 11, 2022
Forced Fumbles	1 vs. Los Angeles Chargers, Nov 06, 2022		
	1 vs. San Francisco 49ers, Dec 23, 2021		

RASHAAN EVANS' SINGLE-GAME HIGHS - POSTSEASON: DEFENSIVE

Total Tackles 10 at New England Patriots, Jan 04, 2020 Tackles For Loss 3 at New England Patriots, Jan 04, 2020 9 vs. Baltimore Ravens, Jan 10, 2021 1 vs. Baltimore Ravens, Jan 10, 2021 7 at Baltimore Ravens, Jan 11, 2020

6 at New England Patriots, Jan 04, 2020

5 vs. Baltimore Ravens, Jan 10, 2021

Solo Tackles 6 at Baltimore Ravens, Jan 11, 2020

RASHAAN EVANS' 2022 GXG REGULAR-SEASON STATISTICS (FALCONS)

					TA	CKLE	S			INT	ERCE	PTI	ION	S	F	UN	IBLE	S	ST		I	MIS	С		
DATE	OPPONENT	P/S	TK	S	A SK	YDS	ΓFL \	/DS Q	ВН	NO Y	′DS	LG	TD	PD	FF	FR	TD \	′DS	TK S A	FF F	R	S	Α	W/L	SCORE
09/11	Saints	S	6	3	3 0.0	0.0	0	0	0	0	0	0	0	0	0	1	0	10	000	0	Э	0	0	L	26-27
09/18	at Rams	S	7	1	6 0.0	0.0	0	0	0	0	0	0	0	0	0	0	0	0	000	0	О	0	0	L	27-31
09/25	at Seahawks	S	12	9	3 0.0	0.0	1	2	0	0	0	0	0	2	0	0	0	0	000	0	О	0	0	W	27-23
10/02	Browns	S	10	5	5 0.0	0.0	0	0	0	0	0	0	0	0	0	1	0	-2	000	0	О	0	0	W	23-20
10/09	at Buccaneers	S	5	4	1 0.0	0.0	0	0	0	0	0	0	0	0	0	0	0	0	000	0	О	0	0	L	15-21
10/16	49ers	S	11	6	5 0.0	0.0	0	0	0	0	0	0	0	1	0	0	0	0	000	0	О	0	0	W	28-14
10/23	at Bengals	S	13	7	6 0.0	0.0	0	0	0	0	0	0	0	0	0	0	0	0	000	0	О	0	0	L	17-35
10/30	Panthers	S	9	4	5 1.0	8.0	1	8	1	0	0	0	0	0	0	0	0	0	000	0	О	0	0	W	37-34+
11/06	Chargers	S	12	6	6 0.0	0.0	1	7	0	0	0	0	0	1	1	0	0	0	000	0	О	0	0	L	17-20
11/10	at Panthers	S	10	6	4 0.0	0.0	2	4	0	0	0	0	0	0	0	0	0	0	000	0	0	0	0	L	15-25
11/20	Bears	S	11	8	3 0.0	0.0	0	0	0	0	0	0	0	0	0	0	0	0	000	0	О	0	0	W	27-24
11/27	at Commanders	S	13	8	5 0.0	0.0	0	0	0	0	0	0	0	0	0	0	0	0	000	0	С	0	0	L	13-19
12/04	Steelers	S	15	5	10 0.0	0.0	0	0	0	0	0	0	0	0	0	0	0	0	000	0	О	0	0	L	16-19
2022 T	OTALS	13-13	13/	72	62 10	8 0	5	21	1	0	0	0	0	Δ	1	2	٥	R	000	0	٦١	Λ	Λ	5_8	

+ - Overtime

	RAS	HAAN	I E	V/A	NS' 2	2021	G	XG	REG	UL	AR-	SE	AS	0	N S	ST/	ATI	ST	ics (TIT	ГΑ	NS)		
					TA	CKLE	S			INT	ERCE	PT	ION	S	F	UN	IBLE:	S	ST			MI:	SC		
DATE	OPPONENT	P/S	ΤK	S	A SK	YDS	ΓFL '	YDS	QBH	NO.	YDS	LG	TD	PD	FF	FR	TD Y	′DS	TK S A	FF	FR	S	Α	W/L	SCORE
09/12	Cardinals	S	6	6	0.00	0.0	0	0	0	0	0	0	0	0	0	0	0	0	000	0	0	0	0	L	13-38
09/19	at Seahawks	S	4	1	3 0.0	0.0	0	0	0	0	0	0	0	0	0	0	0	0	000	0	0	0	0	W	33-30+
09/26	Colts	S	8	4	4 0.0	0.0	1	0	0	0	0	0	0	0	0	0	0	0	000	0	0	0	0	W	25-16
10/03	at Jets	S	6	6	0.0	0.0	0	0	0	0	0	0	0	0	0	0	0	0	000	0	0	0	0	L	24-27+
10/10	at Jaguars	S	1	0	1 0.0	0.0	0	0	0	0	0	0	0	0	0	0	0	0	000	0	0	0	0	W	37-19
10/18	Bills	S	8	4	4 0.0	0.0	0	0	0	0	0	0	0	0	0	0	0	0	000	0	0	0	0	W	34-31
10/24	Chiefs	S	4	3	1 0.0	0.0	0	0	0	- 1	0	0	0	1	0	1	0	0	000	0	0	0	0	W	27-3
10/31	at Colts									ON	INA	CTIV	/E L	IST										W	34-31+
11/07	at Rams									ON	INA	CTI۱	∕E L	IST										W	28-16
11/14	Saints									ON	INA	CTI	∕E L	IST										W	23-21
11/21	Texans									ON	INA	CTI۱	∕E L	IST										L	13-22
11/28	at Patriots									ON	INA	CTI	/E L	IST										L	13-36
12/12	Jaguars	S	6	1	5 0.0	0.0	1	4	0	1	1	1	0	1	0	0	0	0	000	0	0	0	0	W	20-0
12/19	at Steelers	S	5	3	2 0.0	0.0	0	0	0	0	0	0	0	0	0	0	0	0	000	0	0	0	0	L	13-19
12/23	49ers	S	7	5	2 0.0	0.0	0	0	0	0	0	0	0	0	1	0	0	0	000	0	0	0	0	W	20-17
01/02	Dolphins	S	1	1	0.0	0.0	0	0	0	0	0	0	0	0	0	0	0	0	000	0	0	0	0	W	34-3
01/09	at Texans	Р	1	1	0.0	0.0	1	3	0	0	0	0	0	0	0	0	0	0	000	0	0	0	0	W	28-25
2021 T	OTALS	12-11	57	35	22 0.0	0.0	3	7	0	2	1	1	0	2	1	1	0	0	000	0	0	0	0	12-5	

117

	RAS	HAAN	ΙE\	ΙA	NS' 2	020) G	XG	REG	UL	AR-	SE	AS	0	N :	ST.	AT	IST	ics (TII	ΓA	NS	i)		
					TA	CKLE	S			INT	ERCE	PTI	ON	S	F	UM	BLE	S	ST			MIS	SC		
DATE	OPPONENT	P/S	TK	S	A SK	YDS :	TFL	YDS	QBH	NO)	/DS	LG	TD	PD	FF	FR	TD \	/DS	TK S A	FF	FR	S	Α	W/L	SCORE
09/14	at Broncos	S	1	0	1 0.0	0.0	0	0	0	0	0	0	0	0	0	0	0	0	000	0	0	0	0	W	16-14
09/20	Jaguars	S	7	6	1 0.0	0.0	0	0	0	0	0	0	0	0	0	0	0	0	000	0	0	0	0	W	33-30
09/27	at Vikings	S	7	4	3 0.0	0.0	0	0	0	0	0	0	0	0	0	1	0	25	000	0	0	0	0	W	31-30
10/13	Bills	S	8	6	2 0.0	0.0	0	0	0	0	0	0	0	0	0	0	0	0	000	0	0	0	0	W	42-16
10/18	Texans	S	7	5	2 0.0	0.0	0	0	1	0	0	0	0	0	0	0	0	0	000	0	0	0	0	W	42-36+
10/25	Steelers	S	5	2	3 0.0	0.0	0	0	0	0	0	0	0	1	0	0	0	0	000	0	0	0	0	L	24-27
11/01	at Bengals	S	7	3	4 0.0	0.0	0	0	0	0	0	0	0	0	0	0	0	0	000	0	0	0	0	L	20-31
11/08	Bears	S	4	1	3 0.5	0.5	0	0	1	0	0	0	0	0	0	0	0	0	000	0	0	0	0	W	24-17
11/12	Colts	S	6	4	2 0.0	0.0	0	0	0	0	0	0	0	0	0	0	0	0	000	0	0	0	0	L	17-34
11/22	at Ravens	S	9	5	4 0.0	0.0	0	0	0	0	0	0	0	0	0	0	0	0	000	0	0	0	0	W	30-24+
11/29	at Colts	S	4	3	1 0.0	0.0	0	0	0	0	0	0	0	1	0	0	0	0	000	0	0	0	0	W	45-26
12/06	Browns	S	6	3	3 0.0	0.0	1	0	1	0	0	0	0	0	0	0	0	0	000	0	0	0	0	L	35-41
12/13	at Jaguars	S	8	6	2 0.0	0.0	0	0	0	0	0	0	0	2	0	0	0	0	000	0	0	0	0	W	31-10
12/20	Lions	S	8	5	3 0.0	0.0	0	0	0	0	0	0	0	0	0	0	0	0	000	0	0	0	0	W	46-25
12/27	at Packers	S	5	3	2 0.0	0.0	0	0	1	0	0	0	0	0	0	0	0	0	000	0	0	0	0	L	14-40
01/03	at Texans	S	4	3	1 0.0	0.0	0	0	0	0	0	0	0	1	0	0	0	0	000	0	0	0	0	W	41-38

+ - Overtime	

	RAS	HAAN	I EI	ΙA	NS' 2	019	G)	KG R	EG	ULA	R-	SE	AS	01	N 5	ST/	ATI	ST	ICS (1	Ш	A	NS)		
	<u> </u>				TA	CKLE	S			INT	ERCE	PTI	ON	S	F	UM	BLE:	S	ST			MIS	C		
DATE	OPPONENT	P/S	ΤK	S	A SK	YDS ⁻	ſFL '	YDS Ç	(BH	NO Y	'DS	LG	TD I	PD	FF	FR ⁻	TD Y	′DS	TK S A	FF F	R	S	Α	W/L	SCORE
09/08	at Browns	S	6	5	1 0.0	0.0	0	0	0	0	0	0	0	0	0	0	0	0	000	0	0	0	0	W	43-13
09/15	Colts	S	7	4	3 0.0	0.0	1	2	0	0	0	0	0	0	0	0	0	0	000	0	0	0	0	L	17-19
09/19	at Jaguars	S	4	1	3 0.0	0.0	0	0	1	0	0	0	0	0	0	0	0	0	000	0	0	0	0	L	7-20
09/29	at Falcons	S	10	5	5 0.5	2.5	0	0	2	0	0	0	0	0	0	0	0	0	000	0	0	0	0	W	24-10
10/06	Bills	S	8	7	1 0.0	0.0	-1	1	0	0	0	0	0	0	0	0	0	0	000	0	0	0	0	L	7-14
10/13	at Broncos	S	10	6	4 0.0	0.0	0	0	0	0	0	0	0	0	0	0	0	0	000	0	0	0	0	L	0-16
10/20	Chargers	S	10	8	2 0.0	0.0	1	0	0	0	0	0	0	0	0	0	0	0	000	0	0	0	0	W	23-20
10/27	Buccaneers	S	11	7	4 0.0	0.0	1	2	0	0	0	0	0	0	0	0	0	0	000	0	0	0	0	W	27-23
11/03	at Panthers	S	9	4	5 0.0	0.0	0	0	1	0	0	0	0	0	0	0	0	0	000	0	0	0	0	L	20-30
11/10	Chiefs	S	7	3	4 1.0	5.0	2	6	1	0	0	0	0	0	0	1	1	53	000	0	0	0	0	W	35-32
11/24	Jaguars	S	3	1	2 1.0	6.0	-1	6	2	0	0	0	0	0	0	0	0	0	000	0	0	0	0	W	42-20
12/01	at Colts	S	2	0	2 0.0	0.0	0	0	1	0	0	0	0	0	0	0	0	0	000	0	0	0	0	W	31-17
12/08	at Raiders	S	5	4	1 0.0	0.0	0	0	0	0	0	0	0	0	0	0	0	0	000	0	0	0	0	W	42-21
12/15	Texans	S	7	5	2 0.0	0.0	0	0	0	0	0	0	0	0	0	0	0	0	000	0	0	0	0	L	21-24
12/22	Saints	S	7	5	2 0.0	0.0	1	1	0	0	0	0	0	0	0	0	0	0	000	0	0	0	0	L	28-38
12/29	at Texans	S	5	4	1 0.0	0.0	1	1	0	0	0	0	0	0	0	0	0	0	000	0	0	0	0	W	35-14
2019 T	OTALS	16-16	111	69	42 2.5	13.5	9	19	8	0	0	0	0	0	0	1	1	53	000	0	0	0	0	9-7	

		RASHA	AN E	VAN	S' 2	02	1 GXG	PO	STS	EA!	50N	I S 1	ΓAT	151	ric:	S (1	Ш	AN!	5)			
				T.	ACKL	ES		IN	TERC	PTI	ONS		FUM	BLES	5		ST		MI	SC		
DATE	OPPONENT	P/S	TK S A	\ SK	YDS	TFL	YDS QBI	1 NC	YDS	LG T	TD P	D FF	FR ⁻	TD Y	DS	TK S	ΑF	F FR	S	Α	W/L	SCORE
01/22	Bengals								INA	٩СТ	IVE										L	16-19
2021 T	OTALS		000	0.0	0.0	0	0 () (0	0	0	0 0	0	0	0	0 0	0	0 C	0	0	0-1	

	R	ASHA	AN E	VA	NS' 2	202	20 G	XG	PO	STS	ΕA	\ S 0	N	ST	Αī	ris'	TIC	S	(TI	TA	N!	i)			
					TACK	LES			IN	TERC	EPT	ION:	S	F	UM	BLE:	5		ST	Γ		MIS	SC		
DATE	OPPONENT	P/S	TK S	A S	K YDS	TFL	YDS	QBH	NO	YDS	LG	TD	PD	FF I	R	ΓD Y	′DS	ΤK	S A	FF	FR	S	Α	W/L	SCORE
01/10	Ravens	S	9 5	4 0.	0.0	1	6	0	0	0	0	0	0	0	0	0	0	0	0 0	0	0	0	0	L	13-20
2020 1	TOTALS	1-1	9 5	4 0.	0.0	1	6	0	0	0	0	0	0	0	0	0	0	0	0 0	0	0	0	0	0-1	

	R	RASHA	AN	E	VAN	S' 2	01	9 G	XG I	PO5	iTSI	A	50	N :	ST	ΑT	'IS	TIC	S	(TIT	A	NS	ij			
					Т	ACKL	.ES			IN.	TERCE	PT	ION	S	F	UN	1BLE	ES		ST			MIS	SC		
DATE	OPPONENT	P/S	ΤK	S	A SK	YDS	TFL	YDS	QBH	NO	YDS	LG	TD	PD	FF	FR	TD	YDS	ΤK	S A	FF	FR	S	Α	W/L	SCORE
01/04	at Patriots	S	10	6	4 0.0	0.0	3	4	0	0	0	0	0	0	0	0	0	0	0	0 0	0	0	0	0	W	20-13
01/11	at Ravens	S	7	6	1 0.0	0.0	0	0	0	0	0	0	0	0	0	0	0	0	0	0 0	0	0	0	0	W	28-12
01/19	at Chiefs	S	1	0	1 0.0	0.0	0	0	0	0	0	0	0	0	0	0	0	0	0	0 0	0	0	0	0	L	24-35
2019 T	OTALS	3-3	18	12	6 0.0	0.0	3	4	0	0	0	0	0	0	0	0	0	0	0	0 0	0	0	0	0	2-1	



RASHAD FENTUN

Cornerback

7

BIRTHDATE **02/17/97**

HEIGHT **5'11"**

WEIGHT 193 LBS NFL EXP.

4 YRS

ACQUIRED <u>Tr - '22 (KG)</u>

HOMETOWN

MIAMI, FLA.

COLLEGE

SOUTH CAROLINA

FALCONS (2022)

- » Inactive Week 13 vs. Pittsburgh.
- » Active but did not play in Week 12 against Washington.
- » Inactive Week 11 against Chicago.
- » Notched four total tackles (three solo) in his first start with the Falcons in Week 10 against Carolina.
- » Made Falcons debut and contributed on special teams in Week 9 vs. LA Chargers.

CAREER

- » Appeared in 47 games (16 starts) for the Kansas City Chiefs (2019-22) prior to being traded to Atlanta.
- Tallied 117 total tackles (93 solo), 20 passes defensed, two interceptions, one forced fumble and six special teams tackles in 47 games (16 starts) over four seasons in Kansas City.
- » Recorded 24 total tackles (18 solo) and two passes defensed for Kansas City in 2022.
- Tallied a career-high 47 total tackles (39 solo), seven passes defensed, one forced fumble and two special teams tackles in 2021.

- Appeared in 48 games (30 starts) over four seasons (2015-2018) at the University of South Carolina.
- » Recorded 122 total tackles (95 solo), 24 passes defensed, five interceptions, five tackles for loss and one forced fumble for the Gamecocks.
- » Logged a 24.8-yard career kick return average, second in school history, including one kickoff return for a touchdown
- » Played in all 13 games (12 starts) as a senior in 2018 and finished with 34 total tackles (25 solo), nine passes defensed, three interceptions and 2.5 tackles for loss.
- » Registered a career-high 48 total tackles (42 solo), nine passes defensed, one interception and one tackle for loss as a junior.
- One of three players selected by his peers for the Unselfish Teammate Award for the defense.

PERSONAL

- Attended Miami Carol City High School in Miami Gardens, Fla
- Played in the International Bowl in Arlington, Texas, following his senior season.
- Started on the varsity squad at Norland High as a freshman.
- » Majored in interdisciplinary studies at South Carolina.

COLLEGE

TRANSACTIONS

- » Selected by the Kansas City Chiefs in the sixth round (201st overall) of the 2019 NFL Draft.
- » Traded to the Atlanta Falcons on Nov. 1, 2022.

		RASHAI) FEN	TO	N'S	5 N	FL	REG	UL	AR S	SEA	sol	N DE	FE	NS	IVI	E 5	T/	\TI	STIC	:5						
							TA	ACKLE	S			IN	TERC	EPT	ION	S		FU۱	ЛBLE	S			ST			MI:	SC
DATE	TEAM	GP	GS	ΤK	S	Α	TFL	YDS	SK	YDS	QBH	NO	YDS	LG	TD	PD	FF	FR	TD	YDS	ΤK	S	Α	FF	FR	S	Α
2022	Chiefs	5	5	24	18	6	0	0	0.0	0.0	0	0	0	0	0	2	0	0	0	0	0	0	0	0	0	0	0
2021	Chiefs	14	8	47	39	8	0	0	0.0	0.0	0	0	0	0	0	7	1	0	0	0	2	0	2	0	0	0	0
2020	Chiefs	16	3	34	27	7	1	1	0.0	0.0	0	1	31	31	0	7	0	0	0	0	1	0	1	0	0	0	0
2019	Chiefs	12	0	12	9	3	0	0	0.0	0.0	1	1	0	0	0	4	0	0	0	0	3	2	1	1	0	0	0
NFL TO	DTALS	47	16	117	93	24	1	1	0.0	0.0	1	2	31	31	0	20	1	0	0	0	6	2	4		0	0	0

RASHAD FENTON'S NFL POSTSEASON DEFENSIVE STATISTICS INTERCEPTIONS GS TK S A TFL YDS SK YDS QBH NO YDS LG TD PD FF FR TD YDS TK S A FF FR S TEAM GP DATE 2021 Chiefs Λ 5 2 3 Λ 0 0 0 0.0 0 Λ 0 0 Λ 1 0 0 Λ 0 0 0 0 0 0 0 2020 Chiefs 2 0 1 1 0 0 0.0 0.0 0 1 30 30 0 1 0 0 0 0 0000000 2019 Chiefs 1.0 14.0 0 0 0 0 3 3 0 0 0 0 3 Ω 7 6 Ω 0 Ω Ω 14 1.0 14.0 NEL TOTALS 6 13 9 4 30 30 0 0 0 O 3 3 0 0

RASHAD FENTON'S SINGLE-GAME HIGHS: DEFENSIVE

Total Tackles 7 at Cincinnati Bengals, Jan 02, 2022 Interceptions
7 at Washington Football Team, Oct 17, 2021
6 at Tampa Bay Buccaneers, Oct 02, 2022 Interception Return Yards
2 more at 6.

Solo Tackles 7 at Cincinnati Bengals, Jan 02, 2022

7 at Washington Football Team, Oct 17, 2021 5 at Tampa Bay Buccaneers, Oct 02, 2022 ...2 more at 5.

Passes Defensed 4 vs. New England Patriots, Oct 05, 2020 2 at Washington Football Team, Oct 17, 2021 1 at Tampa Bay Buccaneers, Oct 02, 2022 ...13 more at 1.

Forced Fumbles 1 at Las Vegas Raiders, Nov 14, 2021

Tackles For Loss 1 vs. New England Patriots, Oct 05, 2020

RASHAD FENTON'S SINGLE-GAME HIGHS - POSTSEASON: DEFENSIVE

Special Teams Tackles

Total Tackles 5 vs. Cincinnati Bengals, Jan 30, 2022 5 vs. Houston Texans, Jan 12, 2020 1 vs. Buffalo Bills, Jan 24, 2021 ...2 more at 1.

Solo Tackles 5 vs. Houston Texans, Jan 12, 2020

2 vs. Fluction Fexants, Jan 12, 2020 2 vs. Cincinnati Bengals, Jan 30, 2022 1 vs. Buffalo Bills, Jan 24, 2021 ...1 more at 1.

Sacks 1.0 vs. Houston Texans, Jan 12, 2020 Passes Defensed 1 vs. Cincinnati Bengals, Jan 30, 2022

1 vs. Buffalo Bills, Jan 24, 2021 ...1 more at 1.

Tackles For Loss 1 vs. Houston Texans, Jan 12, 2020
Interceptions 1 vs. Buffalo Bills, Jan 24, 2021
Interception Return Yards 30 vs. Buffalo Bills, Jan 24, 2021

...4 more at 1.

Special Teams Forced Fumbles 1 vs. Oakland Raiders, Dec 01, 2019

2 vs. Tennessee Titans, Jan 19, 2020 1 vs. Houston Texans, Jan 12, 2020

1 vs. New England Patriots, Oct 05, 2020

31 vs. New England Patriots, Oct 05, 2020

1 at Los Angeles Chargers, Nov 18, 2019

1 at Las Vegas Raiders, Nov 14, 2021

1 vs. New York Giants, Nov 01, 2021

	RASI	IAD F	EN	TO	N'S	202	2 (GXG	RE	GU	LAR	-S	ΕA	SC	IN	S 1	ΑT	15	ric:	S (CI	Ш	EF!	5)		
					TA	4CKLI	S			INT	TERCE	PT	ION	S	F	UM	BLES	5		ST			MIS	SC		
DATE	OPPONENT	P/S	TK	S A	\ SK	YDS ⁻	ΓFL	YDS Q	BH	NO	YDS	LG	TD	PD	FF	FR	TD Y	ΏS	TK S	Α	FF	FR	S	Α	W/L	SCORE
09/11	at Cardinals	S	5	4	1 0.0	0.0	0	0	0	0	0	0	0	1	0	0	0	0	0 0	0	0	0	0	0	W	44-21
09/15	Chargers	S	6	5	1 0.0	0.0	0	0	0	0	0	0	0	0	0	0	0	0	0 0	0	0	0	0	0	W	27-24
09/25	at Colts	S	5	3 2	2 0.0	0.0	0	0	0	0	0	0	0	0	0	0	0	0	0 0	0	0	0	0	0	L	17-20
10/02	at Buccaneers	S	6	5	1 0.0	0.0	0	0	0	0	0	0	0	1	0	0	0	0	0 0	0	0	0	0	0	W	41-31
10/10	Raiders	S	2	1	1 0.0	0.0	0	0	0	0	0	0	0	0	0	0	0	0	0 0	0	0	0	0	0	W	30-29
10/16	Bills									10	ANI V	CTI	VE I	LIST											L	20-24
10/23	at 49ers									10	ANI V	CTI	VE I	LIST	•										W	44-23
11/06	Titans									[DID N	ОТ	PLA	·Υ											W	20-17+
11/13	Jaguars									[DID N	ОТ	PLA	·Υ											W	27-17
11/20	at Chargers									[DID N	ОТ	PLA	·Υ											W	30-27
11/27	Rams									[DID N	ОТ	PLA	·Υ											W	26-10
12/04	at Bengals									[DID N	ОТ	PLA	·Υ											L	24-27
12/11	at Broncos									[DID N	ОТ	PLA	·Υ											W	34-28
2022 T	OTALS	5-5	24	18 6	6.0	0.0	0	0	0	0	0	0	0	2	0	0	0	0	0 0	0	0	0	0	0	10-3	

121

+ - Overtime

RASHAD FENTON'S 2021 GXG REGULAR-SEASON STATISTICS (CHIEFS) TACKLES INTERCEPTIONS **FUMBLES** ST MISC DATE OPPONENT P/S TK SASKYDSTFLYDSQBH NO YDSLGTD PD FF FR TD YDS TK SAFF FR SAW/L SCORE 09/12 Browns 0 0 0 0.0 0.0 0 0 0 0 0 0 0 0 0000000W 33-29 09/19 at Ravens 2 2 0 0.0 0.0 0 0 0 0 0 0 0 0 0 0 0000000 35-36 09/26 Chargers 4 2 2 0.0 0.0 0 0 0 0 0 0 0 0 0 0 0 0 0 0 0 0 24-30 S 0 0 1 10/03 at Eagles ON INACTIVE LIST W 42-30 10/10 Bills 20-38 3 3 0 0.0 0.0 0 0 0 0 0 0 0 1 0 0 0 0 0 0 0 0 0 0 L 0 0 0 2 0 0 0 10/17 at Football S 7 7 0 0.0 0.0 0 0 0 Λ 0 0000000 W 31-13 Team 10/24 at Titans ς 4 2 2 0.0 0.0 Ω Λ Λ Λ 0 0 0 1 0 0 0 0 0000000 3-27 1 0 10.0 0.0 0 0 0 0 0 10 1 0 0 0 0 11/01 ς Λ Λ Λ Λ Λ Λ Λ 20-17 Giants 4 3 1 0.0 0.0 0 0 0 0 0 0 0 0000000 11/07 0 0 Packers 0 W 13-7 1 1 0 0 11/14 at Raiders P 3 3 0 0.0 0.0 Ω Ω 0 Ω Ω 0 0 Ω 10 1 0 0 0 0 W 41-14 11/21 Cowboys S 3 3 0 0.0 0.0 0 0 0 Ω 0 0 0 0 0 0 0 0000000 W 19-9 12/05 Broncos ON INACTIVE LIST 22-9 12/12 Raiders 4 2 2 0.0 0.0 0 0 0 0 0 0 0 0 0 0 0000000 48-9 0 0 0 0 0 0 0 0 0000000 12/16 at Chargers S 3 3 0 0.0 0.0 W 34-28+ 12/26 Steelers RESERVE/COVID-19 W 36-10 01/02 at Bengals S 7 7 0 0.0 0.0 0 0 0 0 1 0 0 0 0 0000000 31-34 0 0 0 1 Р 0 0 0 0 0 0 1 0 0 0 0 0000000 01/08 at Broncos 2 2 0 0.0 0.0 0 W 28-24

0 0

0 0 0 7 1 0 0

0 202000012-5

	RASI	HAD F	EN	TON'S	20	20	GXG	RE	GUI	LAR	- S	EΑ	SI	JN	S 1	(ATI	51	rics ((C	НІ	EF	S)		
				1	ACKI	ES			INT	ERCI	EPT	ION	S	F	UN	IBLES		ST			MI	SC		
DATE	OPPONENT	P/S	ΤK	S A Sk	YDS	TFL	YDS	QBH	NO.	YDS	LG	TD	PD	FF	FR	TD YD	S	TK S A	FF	FR	S	Α	W/L	SCORE
09/10	Texans	Р	2	2 0 0.0	0.0	0	0	0	0	0	0	0	0	0	0	0	0	000	0	0	0	0	W	34-20
09/20	at Chargers	S	3	2 1 0.0	0.0	0	0	0	0	0	0	0	0	0	0	0	0	000	0	0	0	0	W	23-20+
09/28	at Ravens	S	4	3 1 0.0	0.0	0	0	0	0	0	0	0	0	0	0	0	0	000	0	0	0	0	W	34-20
10/05	Patriots	S	3	3 0 0.0	0.0	1	1 1	0	1	31	31	0	4	0	0	0	0	000	0	0	0	0	W	26-10
10/11	Raiders	Р	3	2 1 0.0	0.0	0	0	0	0	0	0	0	1	0	0	0	0	000	0	0	0	0	L	32-40
10/19	at Bills	Р	1	1 0 0.0	0.0	0	0	0	0	0	0	0	0	0	0	0	0	000	0	0	0	0	W	26-17
10/25	at Broncos	Р	2	2 0 0.0	0.0	0	0	0	0	0	0	0	0	0	0	0	0	000	0	0	0	0	W	43-16
11/01	Jets	Р	1	1 0 0.0	0.0	0	0	0	0	0	0	0	0	0	0	0	0	000	0	0	0	0	W	35-9
11/08	Panthers	Р	2	2 0 0.0	0.0	0	0	0	0	0	0	0	0	0	0	0	0	101	0	0	0	0	W	33-31
11/22	at Raiders	P	1	1 0 0.0	0.0	0	0	0	0	0	0	0	0	0	0	0	0	000	0	0	0	0	W	35-31
11/29	at Buccaneers	Р	6	5 1 0.0	0.0	0	0	0	0	0	0	0	0	0	0	0	0	000	0	0	0	0	W	27-24
12/06	Broncos	Р	0	0.0 0.0	0.0	0	0	0	0	0	0	0	0	0	0	0	0	000	0	0	0	0	W	22-16
12/13	at Dolphins	Р	2	1 1 0.0	0.0	0	0	0	0	0	0	0	1	0	0	0	0	000	0	0	0	0	W	33-27
12/20	at Saints	Р	1	1 0 0.0	0.0	0	0	0	0	0	0	0	0	0	0	0	0	000	0	0	0	0	W	32-29
12/27	Falcons	Р	0	0.0 0.0	0.0	0	0	0	0	0	0	0	0	0	0	0	0	000	0	0	0	0	W	17-14
01/03	Chargers	Р	3	1 2 0.0	0.0	0	0	0	0	0	0	0	1	0	0	0	0	000	0	0	0	0	L	21-38
2020 T	OTALS	16-3	34	27 7 0.0	0.0	1	1	0	1	31	31	0	7	0	0	0	0	10 1	0	0	0	0	14-2	

^{+ -} Overtime

2021 TOTALS

+ - Overtime

14-8 47 39 8 0.0 0.0

	200	DILAB E	ENTONIO	-		0 V G		- CIII				-				10	rioo (
	HA:	SHAU F	ENTON'S	20	19	GXG	HE	GU	LAH	9-	EA	51	11,	5	IAL	15	1165	면	ill	32	e)		
			T.	ACKL	ES.			INT	ERCE	PT	ION	S	F	UN	IBLE:	5	ST			MI:	SC		
DATE	OPPONENT	P/S	TK S A SK	YDS '	TFL	YDS (QBH	NO,	YDS	LG	TD	PD	FF	FR	TD Y	′DS	TK S A	FF	FR	S	Α	W/L	SCORE
09/08	at Jaguars	P	0.0 0 0.0	0.0	0	0	0	0	0	0	0	0	0	0	0	0	000	0	0	0	0	W	40-26
09/15	at Raiders						DID	NOT	ΓPLA	Υ(10/	N-IN	IJU	RY)								W	28-10
09/22	Ravens	P	0.0 0 0.0	0.0	0	0	0	0	0	0	0	0	0	0	0	0	000	0	0	0	0	W	33-28
09/29	at Lions	P	0.0 0 0.0	0.0	0	0	0	0	0	0	0	0	0	0	0	0	000	0	0	0	0	W	34-30
10/06	Colts	Р	0.0 0 0.0	0.0	0	0	0	0	0	0	0	0	0	0	0	0	10 1	0	0	0	0	L	13-19
10/13	Texans	P	0.0 0 0.0	0.0	0	0	0	0	0	0	0	0	0	0	0	0	1 1 0	0	0	0	0	L	24-31
10/17	at Broncos	P	4 3 1 0.0	0.0	0	0	0	0	0	0	0	1	0	0	0	0	000	0	0	0	0	W	30-6
10/27	Packers	P	10 10.0	0.0	0	0	0	0	0	0	0	0	0	0	0	0	000	0	0	0	0	L	24-31
11/03	Vikings	P	2 2 0 0.0	0.0	0	0	0	0	0	0	0	0	0	0	0	0	000	0	0	0	0	W	26-23
11/10	at Titans	P	2 1 1 0.0	0.0	0	0	1	0	0	0	0	1	0	0	0	0	000	0	0	0	0	L	32-35
11/18	at Chargers	P	3 3 0 0.0	0.0	0	0	0	1	0	0	0	1	0	0	0	0	000	0	0	0	0	W	24-17
12/01	Raiders	P	0.0 0 0.0	0.0	0	0	0	0	0	0	0	0	0	0	0	0	1 1 0	1	0	0	0	W	40-9
12/08	at Patriots								INA	ACT	IVE											W	23-16
12/15	Broncos								INA	\CT	IVE											W	23-3
12/22	at Bears								INA	٩CT	IVE											W	26-3
12/29	Chargers	P	0.0 0 0.0	0.0	0	0	0	0	0	0	0	1	0	0	0	0	000	0	0	0	0	W	31-21

	F	RASHAI	D FEN	NTO	V'S 2	202	1 G	XG	PO	STS	ΕA	SO	N	ST	AT	ISTI	CS	(CI	HII	E F	5)			
				T	ACKL	ES			INT	TERCE	PTI	ONS		FL	ІМВ	LES		ST	Γ		MI	SC		
DATE	OPPONENT	P/S	TK S A	4 SK	YDS 1	FL Y	'DS(QBH	NO	YDS	LG 1	TD P	D	FF F	R TI	O YDS	ΤK	S A	FF	FR	S	Α	W/L	SCORE
01/16	Steelers									INA	١CT	IVE											W	42-21
01/23	Bills									INA	١CT	IVE											W	42-36+
01/30	Bengals	Р	5 2	3 0.0	0.0	0	0	0	0	0	0	0	1	0) C	0 0	0	0 0	0	0	0	0	L	24-27+
2021 T	OTALS	1-0	5 2 :	3 0.0	0.0	0	0	0	0	0	0	0	1	0	0 (0 0	0	0 0	0	0	0	0	2-1	

+ - Overtime	
--------------	--

2019 TOTALS

NENT P/ as P caneers P 2-0		11	O 0.0	0.0 0.0	0	YDS (QBH O	NO 1	INAC	TIVE	_		R TE	YDS	TK	S A	FF	R	S	А	W/L W	22-17
P caneers P		0 0			-	0	0	1														
caneers P		0 0			-	0	0	1	30 30													
			0.0	0.0	_				30 30	, 0	- 1	0	0 (0 (0	0 0	0	0	0	0	W	38-2
2-0	n			0.0	0	0	0	0	0 (0	0	0	0 (0 (0	0 0	0	0	0	0	L	9-3
	_	1 1	0.0	0.0	0	0	0	1	30 30	0	1	0	0 (0	0	0 0	0	0	0	0	2-1	
RASH	IAD	FER	IOTA	V'S 2	201	9 G	XG	PO!	STSE	ASC	IN	ST	AT	STI	CS	(CI	HIE	FS	j)			
			Т	ACKL	.ES			INT	ERCEP	TION	S	FI	JMB	LES		ST			MIS	С		
NENT P/	S T	ΓK S .	A SK	YDS	TFL `	YDS (QBH	NO	YDS LO	TD	PD	FF F	R TE) YDS	TK	SΑ	FF I	R	S	Α	W/L	SCOF
s P		5 5	0 1.0	14.0	1	14	1	0	0 (0	1	0	0 (0	1	10	0	0	0	0	W	51-3
. Р		10	1 0.0	0.0	0	0	0	0	0 (0	0	0	0 (0 (2	2 0	0	0	0	0	W	35-2
P		1.1	0.0	0.0	0	0	0	0	0 (0 (0	0	0 (0 (0	0 0	0	0	0	0	W	31-2
1	NENT P/	NENT P/S T is P is P	NENT P/S TK S.ss P 5.5s P 1.0 P 1.1	T NENT P/S TK S A SK IS P 5 5 0 1.0 P 10 10.0 P 11 0 0.0	TACKL NENT P/S TK S A SK YDS IS P 5 5 0 1.0 14.0 F P 1 0 1 0.0 0.0 F 1 1 0 0.0 0.0	TACKLES NENT P/S TK S A SK YDS TFL IS P 5 5 0 1.0 14.0 1 IF P 10 1 0.0 0.0 0	TACKLES NENT P/S TK S A SK YDS TFL YDS (IS P 5 5 0 1.0 14.0 1 14 IS P 10 10.0 0.0 0 0 P 1 1 0 0.0 0.0 0 0	TACKLES NENT P/S TK S A SK YDS TFL YDS QBH IS P 5 5 0 1.0 14.0 1 14 1 F P 1 0 1 0.0 0.0 0 0 0 P 1 1 0 0.0 0.0 0 0 0	TACKLES INT NENT P/S TK S A SK YDS TFL YDS QBH NO IS P 5 5 0 1.0 14.0 1 14 1 0 P 1 0 1 0.0 0.0 0 0 0 0 P 1 1 0 0.0 0.0 0 0 0 0	TACKLES INTERCEP INENT P/S TK S A SK YDS TFL YDS QBH NO YDS LG IS P 5 5 0 1.0 14.0 1 14 1 0 0 0 0 0 0 G P 1 0 1 0.0 0.0 0 0 0 0 0 0 0 0 0 0 0 0 0 0 P 1 1 0 0.0 0.0 0 0 0 0 0 0 0 0 0 0 0 0 0 0 0	TACKLES INTERCEPTION	TACKLES INTERCEPTIONS NENT P/S TK S A SK YDS TFL YDS QBH NO YDS LG TD PD	TACKLES INTERCEPTIONS FI NENT P/S TK S A SK YDS TFL YDS QBH NO YDS LG TD PD FF IS P 5 5 0 1.0 14.0 1 14 1 0 0 0 0 1 0 0 1 0	TACKLES INTERCEPTIONS FUMB	TACKLES INTERCEPTIONS FUMBLES	TACKLES INTERCEPTIONS FUMBLES	TACKLES INTERCEPTIONS FUMBLES ST NENT P/S TK S A SK YDS TFL YDS QBH NO YDS LG TD PD FF FR TD YDS TK S A SIS P 5 5 0 1.0 14.0 1 14 1 0 0 0 0 1 0 0 0 0	TACKLES INTERCEPTIONS FUMBLES ST	TACKLES INTERCEPTIONS FUMBLES ST	NENT P/S TK S A SK YDS TFL YDS QBH NO YDS LG TD PD FF FR TD YDS TK S A FF FR S IS P 5 5 0 1.0 14.0 1 14 1 0 0 0 0 1 0 0 0 0 1 0 0 0 1 10 0 0 0	TACKLES INTERCEPTIONS FUMBLES ST MISC NENT P/S TK S A SK YDS TFL YDS QBH NO YDS LG TD PD FF FR TD YDS TK S A FF FR S A IS P 5 5 0 1.0 14.0 1 14 1 0 0 0 0 1 0 0 0 0 1 10 0 0 0 110 0 0 0 0 110 0 0 0 0 0 0 0 0 0 0 0 0 0 0 0 0 0 0 0	TACKLES INTERCEPTIONS FUMBLES ST MISC



FALCONS (2022)

- Second - Caught one pass for 16 yards vs. Washington in Week 12.
- » Inactive in Weeks 6-11.
- » Recorded one reception for 11 yards in Week 5 vs. Tampa Bay.
- » Contributed on offense in Week 4 vs. Cleveland.
- » Recorded one reception for 22 yards in Week 3 vs. Seattle.
- » Started at tight end in Week 2 vs. Los Angeles Rams.
- Made Falcons debut and caught one pass for six yards as a standard practice squad elevation in Week 1 vs. New Orleans.

CAREER

- » Registered 106 receptions for 1,107 yards (10.4 avg.) and five touchdowns in 58 games for Tennessee before being signed by the Falcons.
- » Recorded the third-most receptions (106) for Tennessee from 2018-21, trailing only A.J. Brown (185) and Corey Davis (173).
- Tallied 34 receptions for 291 yards and a career-high two touchdowns in 2021. Also added a touchdown with an offensive fumble recovery.
- » Set single-season career highs in receptions (39) and receiving yards (387) and caught one touchdown in 2020.
- » Appeared in 15 games for Tennessee in 2019 and finished

- with 14 receptions for 204 yards and one touchdown. Added three catches for 45 yads and a team-high two touchdowns in three playoff games.
- Split time between the Titans active roster and practice squad in 2018 and produced 19 catches for 225 yards and one touchdown in 12 games.

COLLEGE

- » Played four seasons (2013-16) at Harvard University in Cambridge, Mass.
- Caught 99 passes for 1,559 and 14 touchdowns in 29 games (24 starts) for the Crimson.
- » Finished his career ranked 12th all-time in school history in receptions, ninth all-time in receiving yards and sixth alltime in touchdown receptions.
- Earned second-team All-Ivy League honors as both a junior and sophomore.

PERSONAL

- » Attended Manalapan (N.J.) High School, where he was named All-Shore Offensive Player of the Year as a senior.
- Set Manalapan's records in receptions (110), receiving yards (2,118) and touchdown receptions (19).
- » Also played four seasons of basketball at Manalapan.
- » Brother, Josh, played football at Wagner.
- » Son of Alex and Donna Firkser.
- Solution of the second of t

TRANSACTIONS

- » Originally signed by the New York Jets following the 2017 NFL Draft.
- » Waived by the Jets on Sept. 2, 2017.
- » Signed to the Kansas City Chiefs practice squad on Nov. 29, 2017.
- » Signed by the Chiefs on Jan. 8, 2018.
- » Waived by Kansas City on April 30, 2018.
- » Signed by the Tennessee Titans on May 14, 2018.
- » Waived by the Titans on Sept. 17, 2018.
- » Signed to Tennessee's practice squad on Sept. 18, 2018.
- » Signed to the Titans actice roster on Oct. 9, 2018.
- » Re-signed by the Titans as an exclusive rights free agent on Feb. 13, 2020.
- » Signed by the Titans as an unrestricted free agent on March 17, 2021.

- » Signed by the Atlanta Falcons as an unrestricted free agent on April 12, 2022.
- » Released by the Falcons on Aug. 30, 2022.
- » Signed to Atlanta's practice squad on Sept. 1, 2022.
- » Signed to the Falcons active roster on Sept. 13, 2022.

	REGU	LAR S	SEASON	I COMPARIS	SON: REC	EIVING - N	EW ORL	EANS SA	INTS	
DATE	OPP	W/L	GP/GS	REC	YDS.	AVG.	TD	LG	TGTS	YAC
12/22/19	TEN vs. NO	L	Р	0	0	0	0	0	1	0
11/14/21	TEN vs. NO	W	Р	1	2	2.0	0	2	2	1
9/11/22	ATL vs. NO	L	Р	1	6	6.0	0	6	2	2
TOTALS		1/2	3/0	2	8	4.0	0	6	5	3

	ANTHO	NY FIRK	SER'S	S NFL R	EGULAI	R SEASI	ON RU	SHINE	/RECEI	VING S	TATIST	ics	
					REC	EIVING				RU:	SHING		
DATE	TEAM	GP	GS	NO.	YDS.	AVG.	LG	TD	NO.	YDS.	AVG.	LG	TD
2022	Falcons	7	1	6	79	13.2	22	0	0	0	0.0	0	0
2021	Titans	15	1	34	291	8.6	24	2	0	0	0.0	0	0
2020	Titans	16	1	39	387	9.9	45	1	0	0	0.0	0	0
2019	Titans	15	1	14	204	14.6	39	1	0	0	0.0	0	0
2018	Titans	12	0	19	225	11.8	28	1	0	0	0.0	0	0
2017	Chiefs	0	0	0	0	0.0	0	0	0	0	0.0	0	0
NFL TO	TALS	65	4	112	1,186	10.6	45	5	0	0	0.0	0	0

	ANI	HONY FI	RKSE	R'S NFI	L POSTS	EASON	RUSH	ING/I	RECEIVI	NG STA	TISTICS	3	
					REC	EIVING				RU:	SHING		
DATE	TEAM	GP	GS	NO.	YDS.	AVG.	LG	TD	NO.	YDS.	AVG.	LG	TD
2021	Titans	1	0	0	0	0.0	0	0	0	0	0.0	0	0
2020	Titans	1	0	2	44	22.0	35	0	0	0	0.0	0	0
2019	Titans	3	0	3	45	15.0	22t	2	0	0	0.0	0	0
2017	Chiefs	0	0	0	0	0.0	0	0	0	0	0.0	0	0
NFL TO	TALS	5	0	5	89	17.8	35	2	0	0	0.0	0	0

		ANTHONY	FIRKSE	R'S NFL	REGUI	LAR SI	EASON	RETUR	N STATI	STICS		
			KICKOF	F RETURNS	;				PUNT RET	TURNS		
DATE	TEAM	RET.	YDS.	AVG.	LG	TD	NO.	FC	YDS.	AVG.	LG	TD
2022	Falcons	0	0	0.0	0	0	0	0	0	0.0	0	0
2021	Titans	0	0	0.0	0	0	0	0	0	0.0	0	0
2020	Titans	0	0	0.0	0	0	0	0	0	0.0	0	0
2019	Titans	0	0	0.0	0	0	0	0	0	0.0	0	0
2018	Titans	0	0	0.0	0	0	0	0	0	0.0	0	0
2017	Chiefs	0	0	0.0	0	0	0	0	0	0.0	0	0
NFL TO	TALS	0	0	0.0	0	0	0	0	0	0.0	0	0

		ANTHON	Y FIRKS	ER'S NF	L POS	TSEAS	ON RET	URN S	TATISTI	CS		
			KICKOFF	FRETURNS					PUNT RETU	JRNS		
DATE	TEAM	RET.	YDS.	AVG.	LG	TD	NO.	FC	YDS.	AVG.	LG	TD
2021	Titans	0	0	0.0	0	0	0	0	0	0.0	0	0
2020	Titans	0	0	0.0	0	0	0	0	0	0.0	0	0
2019	Titans	1	0	0.0	0	0	0	0	0	0.0	0	0
2017	Chiefs	0	0	0.0	0	0	0	0	0	0.0	0	0
NFL TO	TALS	1	0	0.0	0	0	0	0	0	0.0	0	0

ANTHONY FIRKSER'S SINGLE-GAME HIGHS: RECEIVING

Receptions 8 vs. Houston Texans, Oct 18, 2020 Receiving TDs 1 vs. Houston Texans. Nov 21, 2021

5 vs. Cleveland Browns, Dec 06, 2020

113 vs. Houston Texans, Oct 18, 2020

56 at Houston Texans, Jan 09, 2022 52 at Houston Texans, Nov 26, 2018

Receiving Average 14.7 at Indianapolis Colts, Nov 18, 2018 14.3 vs. Tampa Bay Buccaneers, Oct 27, 2019

Receiving Yards

Receiving Yards

14.1 vs. Houston Texans, Oct 18, 2020

Longest Receptions 45 vs. Houston Texans, Oct 18, 2020 39 at Oakland Raiders, Dec 08, 2019 28 at Indianapolis Colts. Nov 18, 2018 Receiving TDs 1 at Houston Texans, Jan 09, 2022

1 vs. Miami Dolphins, Jan 02, 2022

...3 more at 1.

All-Purpose Yards 113 vs. Houston Texans, Oct 18, 2020 56 at Houston Texans, Jan 09, 2022

52 at Houston Texans, Nov 26, 2018 1 at Houston Texans, Jan 09, 2022

1 vs. Miami Dolphins, Jan 02, 2022 ...4 more at 1.

Miscellaneous Tackles 1 vs. Arizona Cardinals, Sep 12, 2021

1 at Green Bay Packers, Dec 27, 2020

ANTHONY FIRKSER'S SINGLE-GAME HIGHS - POSTSEASON: RUSHING/RECEIVING

Most TDs

Kickoff Returns

Most TDs

Receptions 2 vs. Baltimore Ravens, Jan 10, 2021 2 at New England Patriots, Jan 04, 2020

1 at Kansas Čity Chiefs, Jan 19, 2020 44 vs. Baltimore Ravens, Jan 10, 2021 23 at New England Patriots, Jan 04, 2020

22 at Kansas City Chiefs, Jan 19, 2020 Longest Receptions 35 vs. Baltimore Ravens, Jan 10, 2021 22t at Kansas City Chiefs, Jan 19, 2020

Receiving TDs 12t at New England Patriots, Jan 04, 2020 1 at Kansas City Chiefs, Jan 19, 2020 1 at New England Patriots, Jan 04, 2020 All-Purpose Yards 44 vs. Baltimore Ravens, Jan 10, 2021 23 at New England Patriots, Jan 04, 2020

22 at Kansas City Chiefs, Jan 19, 2020 1 at Kansas City Chiefs, Jan 19, 2020 1 at Kansas City Chiefs, Jan 19, 2020 1 at New England Patriots, Jan 04, 2020

Miscellaneous Tackles 1 vs. Cincinnati Bengals, Jan 22, 2022

	ANTHO	NY FIRKSER'S 100-Y	ARD RECEIVING	GAMES (1): REGU	LAR SEASON	
DATE	TEAM	NO.	YDS.	AVG.	LG	TD
10/18/2	0 TEXANS	8	113	14.1	45	1

				REC	EIVING				RU:	SHING				
DATE	OPPONENT	P/S	NO.	YDS.	AVG.	LG	TD	NO.	YDS.	AVG.	LG	TD	W/L	SCORE
09/11	Saints					PRA	CTICE S	SQUAD					L	26-27
09/18	at Rams	S	0	0	0.0	0	0	0	0	0.0	0	0	L	27-31
09/25	at Seahawks	Р	1	22	22.0	22	0	0	0	0.0	0	0	W	27-23
10/02	Browns	Р	0	0	0.0	0	0	0	0	0.0	0	0	W	23-20
10/09	at Buccaneers	Р	1	11	11.0	11	0	0	0	0.0	0	0	L	15-21
10/16	49ers					ON	INACTI	VE LIST					W	28-14
10/23	at Bengals					ON	INACTI	VE LIST					L	17-35
10/30	Panthers					ON	INACTI	VE LIST					W	37-34+
11/06	Chargers					ON	INACTI	VE LIST					L	17-20
11/10	at Panthers						INACTI	VE					L	15-25
11/20	Bears					ON	INACTI	VE LIST					W	27-24
11/27	at Commanders	Р	1	16	16.0	16	0	0	0	0.0	0	0	L	13-19
12/04	Steelers	Р	2	24	12.0	15	0	0	0	0.0	0	0	L	16-19
2022 T	OTALS	6-1	5	73	14.6	22	0	0	0	0.0	0	0	5-8	

ANTHONY FIRKSER'S 2021 GXG REGULAR-SEASON STATISTICS (TITANS) RECEIVING RUSHING DATE OPPONENT P/S AVG TD W/L SCORE NO. 09/12 Cardinals 3 19 6.3 0 0.0 0 13-38 09/19 at Seahawks ON INACTIVE LIST W 33-30+ 09/26 Colts ON INACTIVE LIST W 25-16 10/03 at Jets ς 3 23 77 Ο 0.0 Ο 24-27+ 10 Ω n 1 37-19 Р 14 10/10 at Jaguars 3 33 11.0 0 0 0 0.0 0 0 W Р 10/18 Bills 11 11.0 11 0 Λ Λ 0.0 Λ 0 \٨/ 34-31 10/24 Chiefs Р 1 9 9.0 9 0 0 0 0.0 0 0 27-3 W 10/31 at Colts Ρ 1 8 8.0 8 0 0 0 0.0 0 0 W 34-31+ 11/07 at Rams Р 7 7.0 7 0 0 0 0.0 0 0 W 28-16 11/14 Р 2 2.0 2 0 0 0 0.0 0 0 W 23-21 Saints 11/21 Texans Р 5 26 5.2 7 0 0 0 0.0 0 0 L 13-22 0 0 0 0 11/28 Р 7 0 0.0 13-36 at Patriots 1 7 7.0 1 34 12/12 Р 4 8.5 11 0 0 0 0.0 0 0 W 20-0 Jaguars P 2 19 0 0 12/19 at Steelers 95 11 0 0 0.0 Ω 1 13-19 12/23 49ers Р 1 13 13.0 13 0 0 0 0.0 0 0 W 20-17 01/02 Dolphins Р 3 24 8.0 15t 1 0 0 0.0 0 0 W 34-3 01/09 at Texans Р 4 56 14.0 24 0 0 0.0 0 0 W 28-25

2

0.0

0

0 12-5

	ANT	HONY F	IRKSER	'S 202	O GXG	REGU	LAR-9	SEASO	N STA	ristics	TIT)	ANS		
				REC	EIVING				RUS	HING				
DATE	OPPONENT	P/S	NO.	YDS.	AVG.	LG	TD	NO.	YDS.	AVG.	LG	TD	W/L	SCORE
09/14	at Broncos	Р	2	5	2.5	6	0	0	0	0.0	0	0	W	16-14
09/20	Jaguars	P	4	45	11.3	16	0	0	0	0.0	0	0	W	33-30
09/27	at Vikings	Р	0	0	0.0	0	0	0	0	0.0	0	0	W	31-30
10/13	Bills	S	3	19	6.3	12	0	0	0	0.0	0	0	W	42-16
10/18	Texans	Р	8	113	14.1	45	1	0	0	0.0	0	0	W	42-36+
10/25	Steelers	P	2	7	3.5	4	0	0	0	0.0	0	0	L	24-27
11/01	at Bengals	Р	2	36	18.0	26	0	0	0	0.0	0	0	L	20-31
11/08	Bears	P	3	19	6.3	12	0	0	0	0.0	0	0	W	24-17
11/12	Colts	Р	1	5	5.0	5	0	0	0	0.0	0	0	L	17-34
11/22	at Ravens	P	4	33	8.3	12	0	0	0	0.0	0	0	W	30-24+
11/29	at Colts	Р	0	0	0.0	0	0	0	0	0.0	0	0	W	45-26
12/06	Browns	P	5	51	10.2	14	0	0	0	0.0	0	0	L	35-41
12/13	at Jaguars	P	1	5	5.0	5	0	0	0	0.0	0	0	W	31-10
12/20	Lions	Р	1	20	20.0	20	0	0	0	0.0	0	0	W	46-25
12/27	at Packers	Р	1	11	11.0	11	0	0	0	0.0	0	0	L	14-40
01/03	at Texans	Р	2	18	9.0	12	0	0	0	0.0	0	0	W	41-38
2020 T	OTALS	16-1	39	387	9.9	45	1	0	0	0.0	0	0	11-5	

^{+ -} Overtime

2021 TOTALS

+ - Overtime

34

15-1

291

8.6 24

09/15 Colts P 0 0 0.0 0 <th< th=""><th></th><th></th><th></th><th></th><th>REC</th><th>EIVING</th><th></th><th></th><th></th><th>RUS</th><th>SHING</th><th></th><th></th><th></th><th></th></th<>					REC	EIVING				RUS	SHING				
09/15 Colts P O O O.O. O O O.O. O 09/19 at Jaguars P O O O.O. O O O O.O. O 09/29 at Falcons INACTIVE 10/06 Bills P O O O.O. O O.O. O 10/13 at Broncos P 1 25 25.0 25 O O O.O. O 10/20 Chargers P 1 27 27.0 27 O O O.O. O 10/27 Buccaneers P 3 43 14.3 23 O O O.O. O 11/03 at Panthers P O O O.O.	ATE	OPPONENT	P/S	NO.	YDS.	AVG.	LG	TD	NO.	YDS.	AVG.	LG	TD	W/L	SCOR
09/19 at Jaguars P O O O. O	9/08	at Browns	Р	0	0	0.0	0	0	0	0	0.0	0	0	W	43-13
DOY/29 at Falcons	9/15	Colts	Р	0	0	0.0	0	0	0	0	0.0	0	0	L	17-19
10/06 Bills P 0 0 0.0 0 <th< td=""><td>9/19</td><td>at Jaguars</td><td>Р</td><td>0</td><td>0</td><td>0.0</td><td>0</td><td>0</td><td>0</td><td>0</td><td>0.0</td><td>0</td><td>0</td><td>L</td><td>7-20</td></th<>	9/19	at Jaguars	Р	0	0	0.0	0	0	0	0	0.0	0	0	L	7-20
10/13 at Broncos P 1 25 25.0 25 0 0 0 0.0 0 0 10/20 Chargers P 1 27 27.0 27 0 0 0 0.0 0 0 10/27 Buccaneers P 3 43 14.3 23 0 0 0 0.0 0 0 11/03 at Panthers P 0 0 0.0 0 0 0 0 0 0	9/29	at Falcons						INACTI	VE					W	24-10
10/20 Chargers P 1 27 27.0 27 0 0 0 0 0 10/27 Buccaneers P 3 43 14.3 23 0 0 0 0 0 11/03 at Panthers P 0 0 0.0 0 0 0 0 0 0 0 0 11/10 0	0/06	Bills	Р	0	0	0.0	0	0	0	0	0.0	0	0	L	7-14
10/27 Buccaneers P 3 43 14.3 23 0 0 0 0 0 10 0	0/13	at Broncos	Р	1	25	25.0	25	0	0	0	0.0	0	0	L	0-16
11/03 at Panthers P 0 0 0.0 0	0/20	Chargers	Р	1	27	27.0	27	0	0	0	0.0	0	0	W	23-20
11/10 Chiefs P 3 36 12.0 20 1 0 0 0.0 0 11/24 Jaguars P 0 0 0.0 0 0 0 0 0 0 12/01 at Colts P 3 22 7.3 13 0 0 0 0 0 12/08 at Raiders P 1 39 39.0 39 0 0 0 0 0 12/15 Texans S 1 7 7.0 7 0 0 0 0.0 0	0/27	Buccaneers	Р	3	43	14.3	23	0	0	0	0.0	0	0	W	27-23
11/24 Jaguars P 0 0 0.0 0 0 0 0.0 0 12/01 at Colts P 3 22 7.3 13 0 0 0 0.0 0 12/08 at Raiders P 1 39 39.0 39 0 0 0 0.0 0 12/15 Texans S 1 7 7.0 7 0 0 0.0 0	1/03	at Panthers	Р	0	0	0.0	0	0	0	0	0.0	0	0	L	20-30
12/01 at Colts P 3 22 7.3 13 0 0 0 0 0 0 12/08 at Raiders P 1 39 39.0 39 0 0 0 0 0 12/15 Texans S 1 7 7.0 7 0 0 0 0 0	1/10	Chiefs	Р	3	36	12.0	20	1	0	0	0.0	0	0	W	35-32
12/08 at Raiders P 1 39 39.0 39 0 0 0 0.0 0 12/15 Texans S 1 7 7.0 7 0 0 0 0.0 0	1/24	Jaguars	Р	0	0	0.0	0	0	0	0	0.0	0	0	W	42-20
12/15 Texans S 1 7 7.0 7 0 0 0.0 0.0	2/01	at Colts	Р	3	22	7.3	13	0	0	0	0.0	0	0	W	31-17
	2/08	at Raiders	Р	1	39	39.0	39	0	0	0	0.0	0	0	W	42-21
	2/15	Texans	S	1	7	7.0	7	0	0	0	0.0	0	0	L	21-24
12/22 Saints P 0 0 0.0 0 0 0 0 0.0 0	2/22	Saints	Р	0	0	0.0	0	0	0	0	0.0	0	0	L	28-38
12/29 at Texans P 1 5 5.0 5 0 0 0.0 0.0	2/29	at Texans	Р	1	5	5.0	5	0	0	0	0.0	0	0	W	35-14

	A	NTHON	Y FIRKS	ER'S 2	021 GX	G PO	STSE	ASON !	STATIS	TICS (TITAN	IS)		
				REC	EIVING				RU:	SHING				
DATE	OPPONENT	P/S	NO.	YDS.	AVG.	LG	TD	NO.	YDS.	AVG.	LG	TD	W/L	SCORE
01/22	Bengals	Р	0	0	0.0	0	0	0	0	0.0	0	0	L	16-19
2021 T	OTALS	1-0	0	0	0.0	0	0	0	0	0.0	0	0	0-1	

	ANTHON	A EIDKE	FD'S 2	nau ez	re on	STEF	ASON	STATIS	TICS (TITAN	(S)		
•		IIIIKS		EIVING	to Po.		AJUIT .		HING		-		
DATE OPPONENT	Γ P/S	NO.	YDS.	AVG.	LG	TD	NO.	YDS.	AVG.	LG	TD	W/L	SCOR
01/10 Ravens	Р	2	44	22.0	35	0	0	0	0.0	0	0	L	13-20
2020 TOTALS	1-0	2	44	22.0	35	0	0	0	0.0	0	0	0-1	
ı	ANTHON	Y FIRKS		O19 GX	(G POS	STSE	ASON 9		TICS (1 SHING	ITAN	S)		
DATE OPPONENT	Γ P/S	NO.	YDS.	AVG.	LG	TD	NO.	YDS.	AVG.	LG	TD	W/L	SCOR
01/04 at Patriots	Р	2	23	11.5	12t	1	0	0	0.0	0	0	W	20-13
01/11 at Ravens	Р	0	0	0.0	0	0	0	0	0.0	0	0	W	28-12
01/19 at Chiefs	Р	1	22	22.0	22t	1	0	0	0.0	0	0	L	24-35
2019 TOTALS	3-∩	2	45	15.0	22T	2	0	0	0.0	Λ	Λ	2.1	



HOMETOWN

ALTON, ILL.

COLLEGE

NEL EXP.

SOUTHEAST MISSOURI STATE

ACQUIRED

UFA - '22 (DEN

FALCONS (2022)

- » Recorded one total tackle on special teams in Week 13 vs. Pittsburgh.
- Contributed on special teams in Weeks 10-12.
- » Recorded one special teams tackle in Week 9 vs. LA Chargers.
- Tallied one special teams tackle in Week 8 against Carolina.
- » Contributed on special teams in Week 7 vs. Cincinnati.
- Tallied two total tackles (one solo) and one tackle for loss in Week 6 vs. San Francisco.
- Contributed on special teams in Week 5 against Tampa Bay.
- Finished with one total tackle and one total tackle on special teams in Week 4 against Cleveland.
- » Recorded one total tackle and one interception in vs. Seattle in Week 3.
- Finished with one total tackle on defense and one special teams tackle in Week 2 vs. Los Angeles Rams.
- » Made three total tackles in debut with Falcons in Week 1 vs. New Orleans.

CAREER

» Recorded 39 total tackles (36 solo), four passes defensed

- and 16 special teams tackles in 44 games (seven starts) for the Lions and Broncos prior to joining the Falcons.
- Appeared in 13 games for Denver in 2021 and notched four total tackles (two solo) and four special teams tackles.
- Set single-season career highs in total tackles (24) and tackles for loss (one) as a rookie in 2018.

COLLEGE

- » Played three seasons (2015-17) at Southeast Missouri State University in Cape Girardeau, Mo.
- » Recorded 116 total tackles (84 solo), 34 passes defensed, seven interceptions, 10 tackles for loss and 5.0 sacks for the Redhawks.
- » Earned second-team all-conference honors in 2016.
- » Notched five interceptions for the Redhawks in 2015.

PERSONAL

- » Attended Marquette Catholic High School in Alton, III.
- Earned first-team all-conference honors on both offense and defense.
- » Named his team's offensive player of the year as both a junior and senior.
- » Rushed for 1,614 yards and 24 touchdowns as a senior.
- Also lettered in track and field where he competed in the triple jump.

TRANSACTIONS

- Originally signed by the Detroit Lions on May 11, 2018.
- » Waived by Detroit on Sept. 1, 2018.
- » Signed to the Lions practice squad on Sept. 2, 2018.
- » Signed to Detroit's active roster on Nov. 14, 2018.
- » Re-signed by Detroit on April 21, 2020.
- » Re-signed by the Lions on March 8, 2021.
- » Waived by the Lions on Aug. 30, 2021.
- » Claimed off waivers by the Denver Broncos on Sept. 1, 2021.
- » Signed by the Atlanta Falcons on April 8, 2022.

	REGUI	LAR :	SEASOI	N CON	IPARIS	ON: DE	FENSI	VE - N	EW O	RLEA	NS S	AINT	5		
				T	ACKLES								Λ	ИISC	
DATE	OPP	W/L	GP/GS	TOT	SOLO	ASST	SACK	YDS.	INT	TFL	PD	QBH	TD	FF	FR
9/11/22	ATL vs. NO	L	Р	3	1	2	0.0	0.0	0	0	0	0	0	0	0
TOTALS		0/1	1/0	3	1	2	0.0	0.0	0	0	0	0	0	0	0

		MIKE	copi	nic	. N	E 1	DE	œIII	ΛE	ec	A C C	M F)EEE	ME	:11/			٠.	ет	ice							
		IVIIRE	run	11-	N	•	. KE	الالك	LAH	i JE	иэц	N L	144	INI:	JIW	1	ш	411	91	163							
							T	ACKL	ES			IN	TERC	EPT	ION:	S	1	FU۸	ABLE	S			ST			MI:	SC
DATE	TEAM	GP	GS	ΤK	S	Α	TFL	YDS	SK	YDS	QBH	NO	YDS	LG	TD	PD	FF	FR	TD	YDS	TK	S	Α	FF	FR	S	Α
2022	Falcons	13	2	8	3	5	1	0	0.0	0.0	1	0	0	0	0	0	0	0	0	0	6	4	2	0	0	0	0
2021	Broncos	13	0	2	2	0	0	0	0.0	0.0	0	0	0	0	0	0	0	0	0	0	4	4	0	0	0	0	0
2020	Lions	9	1	4	3	1	0	0	0.0	0.0	0	0	0	0	0	1	0	0	0	0	8	6	2	0	0	0	0
2019	Lions	15	2	9	8	1	0	0	0.0	0.0	0	0	0	0	0	2	0	0	0	0	3	3	0	0	0	0	0
2018	Lions	7	4	24	23	1	1	3	0.0	0.0	0	0	0	0	0	1	0	0	0	0	1	1	0	0	0	0	0
NFL TO	OTALS	57	9	47	39	8	2	3	0.0	0.0	1	0	0	0	0	4	0	0	0	0	22	18	4	0	0	0	0

MIKE FORD'S SINGLE-GAME HIGHS: DEFENSIVE

Total Tackles 6 vs. Los Angeles Rams, Dec 02, 2018 6 vs. Chicago Bears, Nov 22, 2018 4 at Green Bay Packers, Dec 30, 2018 Solo Tackles 6 vs. Los Angeles Rams, Dec 02, 2018

6 vs. Los Angeles Rams, Dec 02, 2018 5 vs. Chicago Bears, Nov 22, 2018 4 at Green Bay Packers, Dec 30, 2018

Passes Defensed 1 vs. Green Bay Packers, Dec 13, 2020 1 vs. New York Giants, Oct 27, 2019

...2 more at 1.

Tackles For Loss 1 vs. San Francisco 49ers, Oct 16, 2022 1 vs. Chicago Bears, Nov 22, 2018

Special Teams Tackles 2 at New York Giants, Sep 12, 2021 2 vs. Minnesota Vikings, Jan 03, 2021

...2 more at 2.

	MII	KE FO	RD'S 202	22 G	XG	REG	UL	AR-	SE	AS	01	1 5	TA	П	STI	C5	(FA	LC	ON	5)			
			Т	ACKL	ES			INTE	RCE	PTI	ON:	S	F	UM	BLES		S	Τ		MIS	SC.		
DATE	OPPONENT	P/S	TK S A SK	YDS ⁻	ΓFL '	YDS Q	ВН	NO Y	DS I	LG	TD I	PD	FF I	FR	TD Y	DS	TK S A	\ FF	FR	S	Α	W/L	SCORE
09/11	Saints	Р	3 1 2 0.0	0.0	0	0	0	0	0	0	0	0	0	0	0	0	000	0	0	0	0	L	26-27
09/18	at Rams	Р	10 10.0	0.0	0	0	0	0	0	0	0	0	0	0	0	0	110	0	0	0	0	L	27-31
09/25	at Seahawks	S	1 1 0 0.0	0.0	0	0	1	0	0	0	0	0	0	0	0	0	10	1 0	0	0	0	W	27-23
10/02	Browns	Р	10 10.0	0.0	0	0	0	0	0	0	0	0	0	0	0	0	110	0	0	0	0	W	23-20
10/09	at Buccaneers	S	0.0 0.0	0.0	0	0	0	0	0	0	0	0	0	0	0	0	000	0	0	0	0	L	15-21
10/16	49ers	Р	2 1 1 0.0	0.0	1	0	0	0	0	0	0	0	0	0	0	0	000	0	0	0	0	W	28-14
10/23	at Bengals	Р	0.0 0.0	0.0	0	0	0	0	0	0	0	0	0	0	0	0	000	0	0	0	0	L	17-35
10/30	Panthers	Р	0.0 0 0.0	0.0	0	0	0	0	0	0	0	0	0	0	0	0	110	0	0	0	0	W	37-34+
11/06	Chargers	Р	0.0 0.0	0.0	0	0	0	0	0	0	0	0	0	0	0	0	10	1 0	0	0	0	L	17-20
11/10	at Panthers	Р	0.0 0.0	0.0	0	0	0	0	0	0	0	0	0	0	0	0	000	0	0	0	0	L	15-25
11/20	Bears	Р	0.0 0 0.0	0.0	0	0	0	0	0	0	0	0	0	0	0	0	000	0	0	0	0	W	27-24
11/27	at Commanders	Р	0 0 0 0.0	0.0	0	0	0	0	0	0	0	0	0	0	0	0	000	0	0	0	0	L	13-19
12/04	Steelers	Р	0.0 0 0.0	0.0	0	0	0	0	0	0	0	0	0	0	0	0	110	0	0	0	0	L	16-19
2022 T	OTALS	13-2	8 3 5 0.0	0.0	1	0	1	0	0	0	0	0	0	0	0	0	642	2 0	0	0	0	5-8	
+ - Overt	ime																						

130

								-SE/								-			_	_			
										-	_												
											_				_				_				SCO
											-				-								27-1
at Jaguars		0000	.0 0.	0	0 (0 0	0	0		0	0	0	0	0	0				0	0	0	W	23-1
Jets	•			-	-		-	0	-	0	0	0	0	0	0				0		0	W	26-0
Ravens	Р	0000	.0 0.	0	0 (0 0	0	0	0	0	0	0	0	0	0	0	0 0	0	0	0	0	L	7-2
at Steelers	Р	0000	.0 0.	0	0 (0 0	0	0	0	0	0	0	0	0	0	1	1 0	0	0	0	0	L	19-2
Raiders							I١	IJURE	D R	ESE	RVE											L	24-3
at Browns							I١	IJURE	D R	ESE	RVE											L	14-1
Football Team							- 11	JURE	D R	ESE	RVE	Ξ										W	17-10
at Cowboys	Р	1100	.0 0.	0	0 (0 0	0	0	0	0	0	0	0	0	0	0	0 0	0	0	0	0	W	30-1
Eagles	Р	0000	.0 0.	0	0 (0 0	0	0	0	0	0	0	0	0	0	0	0 0	0	0	0	0	L	13-3
Chargers	Р	0000	.0 0.	0	0 (0 0	0	0	0	0	0	0	0	0	0	0	0 0	0	0	0	0	W	28-1
at Chiefs	Р	0000	.0 0.	0	0 (0 0	0	0	0	0	0	0	0	0	0	1	1 0	0	0	0	0	L	9-2
Lions	Р	1100	.0 0.	0	0 (0 0	0	0	0	0	0	0	0	0	0	0	0 0	0	0	0	0	W	38-1
Bengals	Р	0000	.0 0.	0	0 (0 0	0	0	0	0	0	0	0	0	0	0	0 0	0	0	0	0	L	10-1
at Raiders	Р	0000	.0 0.	0	0 (0 0	0	0	0	0	0	0	0	0	0	0	0 0	0	0	0	0	L	13-1
at Chargers							RE	SERV	E/C	OV	ID-1	9										L	13-3
Chiefs	Р	0000	.0 0.	0	0 (0 0	0	0	0	0	0	0	0	0	0	0	0 0	0	0	0	0	L	24-2
OTALS	13-0	2200	.0 0.	0	0 (0 0	0	0	0	0	0	0	0	0	0	4	4 0	0	0	0	0	7-10	
	IIVE E	onnie	202		·vc	DEC		ın c	· E /	16	n N	61	- 4	TIC:	TIC	16	•		J.C	,			
IV.	IIVE I	OKD 2				KEU									He	,3	_	_	45		_		
00001515	D (C	- 14 6 4 4									_				201	T1/			50				600
	P/S	IK S A S	K YD	SIF	L YD	S QBH	_				_		-K_	ID YI	DS	ΙK	S A	ŀŀ	FR	5	Α		
																							23-2
																							21-4
																							26-2
Saints																							29-3
at Jaguars								IJURE															34-1
at Falcons	Р	0000	.0 0.	0	0 (0 0	0	0	0	0	0	0	0	0	0	0	0 0	0	0	0	0	W	23-2
Colts							0	N INA	١CT	IVE	LIST	Γ										L	21-4
at Vikings	Р	0000	.0 0.	0	0 (0 0	0	0	0	0	0	0	0	0	0	2	0 2	0	0	0	0	L	20-3
Football Team	Р	0000	.0 0.	0	0 (0 0	0	0	0	0	0	0	0	0	0	2	2 0	0	0	0	0	W	30-2
at Panthers	Р	0000	.0 0.	0	0 (0 0	0	0	0	0	0	0	0	0	0	1	1 0	0	0	0	0	L	0-2
Texans								INA	ACT	IVE												L	25-4
at Bears	Р	1100	.0 0.	0	0 (0 0	0	0	0	0	0	0	0	0	0	1	1 0	0	0	0	0	W	34-3
Packers	Р	2200	.0 0.	0	0 (0 0	0	0	0	0	1	0	0	0	0	0	0 0	0	0	0	0	L	24-3
at Titans	S	10 10	.0 0.	0	0 (0 0	0	0	0	0	0	0	0	0	0	0	0 0	0	0	0	0	L	25-4
	Р	0000	.0 0.	Λ	0 () ()	0	0	0	0	0	0	0	0	0	Λ	0 0	Λ	0	0	0	1	7-4
Buccaneers	Р		.0 0.	U	0 1	, ,		U	U	U	U	U					\circ	U	U	U	U	L	
	Ravens at Steelers Raiders at Browns Football Team at Cowboys Eagles Chargers at Chiefs Lions Bengals at Raiders at Chargers OPPONENT Bears at Packers at Cardinals Saints at Jaguars at Falcons Colts at Vikings Football Team at Panthers Texans at Bears at Bears at Bears Packers	at Giants P at Jaguars P Jets P Ravens P Ravens P Raiders at Steelers P Raiders at Browns Football Team at Cowboys P Eagles P At Chiefs P at Chiefs P at Chiefs P at Chiefs P Lions P Bengals P at Raiders P at Chargers Chiefs P DTALS 13-0 MIKE F OPPONENT P/S Bears at Cardinals Saints at I Jaguars at Falcons P Colts at Vikings P Football Team P at Panthers P Foetkers P Packers P	at Giants	OPPONENT P/S TK S A SK YD at Giants P 0 0 0 0 0 0 0 0 0 0 0 0 0 0 0 0 0 0 0	OPPONENT P/S TK S A SK VDS TF at Giants P 0 0 0 0.0 0.0	at Giants	OPPONENT P/S TK S A SK YDS TFL YDS QBH at Giants P 0 0 0 0 0.0 0.0 0.0 0 0 0 0 0 0 0 0 0 0	OPPONENT P/S TK S A SK VDS TFL VDS QBH NO at Giants P 0 0 0 0 0 0 0 0 0 0 0 0 0 0 0 0 0 0 0	OPPONENT P/S TK S A SK YDS TFL YDS QBH NO YDS at Giants P 0 0 0 0 0.0 0.0 0.0 0.0 0 0 0 0 0 0 0 0	OPPONENT P/S TK S A SK YDS TFL YDS QBH NO YDS LG at Giants P 0 0 0 0 0 0 0 0 0 0 0 0 0 0 0 0 0 0 0	OPPONENT P/S TK S A SK YDS TFL YDS QBH NO YDS LG TD at Giants P 0 0 0 0 0 0 0 0 0 0 0 0 0 0 0 0 0 0 0	OPPONENT P/S TK S A SK YDS TFL YDS QBH NO YDS LG TD PD at Giants P 0 0 0 0 0 0 0 0 0 0 0 0 0 0 0 0 0 0 0	A	A	OPPONENT P/S TK S A SK YDS TFL YDS QBH NO YDS LG TD PD FF RT D Y at Giants P 0 0 0 0 0 0 0 0 0 0 0 0 0 0 0 0 0 0 0	OPPONENT P/S TK S A SK YDS TFL YDS QBH NO YDS LG TD PD FF RT TD YDS at Giants P 0 0 0 0 0 0 0 0 0 0 0 0 0 0 0 0 0 0 0	OPPONENT	OPPONENT P/S TK S A SK YDS TFL YDS QBH NO YDS LG TD PD FF FR TD YDS TK S A at Giants P 0 0 0 0.0 0.0 0.0 0.0 0 0 0 0 0 0 0 0 0	OPPONENT	OPPONENT	OPPONENT	OPPONENT	OPPONENT

MIKE FORD'S 2019 GXG REGULAR-SEASON STATISTICS (LIONS) TACKLES INTERCEPTIONS FUMBLES MISC DATE OPPONENT P/S | TK S A SK YDS TFL YDS QBH NO YDS LG TD PD FF FR TD YDS TK S A FF FR S A W/L | SCORE 09/08 at Cardinals 1 1 0 0.0 0.0 0 0 0 0 0 0 0 0 0 0 0000000 27-27+ 09/15 Chargers 0 0 0 0.0 0.0 0 0 0 0 0 0 0 0000000 W 13-10 09/22 at Eagles 1 1 0 0.0 0.0 0 0 0 0 0 1 0 0 0 0000000 27-24 Ω Ω Ω W 09/29 Chiefs 00000 30-34 ς 3 2 1 0 0 0 0 Ω Ω Ω Ω Ω Ω Ω 0 0 Ω Ω O 0 0 1 10/14 at Packers 0 0000000 0.0 0.0 0.0 0 0 Λ 0 0 0 0 0 0 22-23 0 0 10/20 Vikings 0.0 0.0 0.0 Λ Λ Λ Λ Λ 0 0 Ω Λ 00000 0 0 30-42 10/27 2 2 0 0.0 0.0 0 0 0 0 0000000 31-26 Giants S 0 0 0 0 0 1 0 0 W 11/03 at Raiders Р 0.0 0.0 0.0 0 0 0 0 0 0 0 0 0 0 00000 24-31 11/10 Р 1 1 0 0.0 0.0 0 0 0 0 0 0 0 0 0 0 0 0 00000 0 0 13-20 at Bears 11/17 00000 27-35 Cowboys 1 1 0 0.0 0.0 0 0 0 0 0 0 0 0 0 0 0 0 0 L 11/24 at Redskins Р 0.0 0.0 0.0 0 0 0 0 0 0 0 0 0 0 0 0 1100000 ı 16-19 Р 0000000 0 0 0 0 0 0 0 0 0 0 0 0 1100000 11/28 Rears 1 20-24 12/08 at Vikings Р 0.0 0.0 0.0 n 0 0 0 0 0 0 0 0 0 0 0 0000000 L 7-20 P 12/15 Buccaneers 0000000 Ω Ω 0 Ω 0 0 0 0 0 0 0 0 1100000 17-38 12/22 at Broncos INACTIVE 17-27 Р 12/29 Packers 0.0 0.0 0.0 0 0 0 0 0 0 0 0 0 0 0 0 0000000 20-23 2019 TOTALS 9 8 1 0.0 0.0 0 0 0 0 0 0 2 0 0 0 0 3 3 0 0 0 0 3-12-1

^{+ -} Overtime



FELEIPE Franks

Tight End

BIRTHDATE 12/22/97 неібнт **6'6"** WEIGHT 241 LBS

NFL EXP.

2 YRS

ACQUIRED

CFA '21

HOMETOWN

CRAWFORDVILLE. FLA.

ARKANSAS

FALCONS (2022)

>>

- Contributed on special teams in Weeks 12-13.
- » Inactive Week 11 against Chicago.
- » Contributed on offense and special teams in Weeks 3-10.
- » Inactive in Week 2 vs. Los Angeles Rams.
- » Active in Week 1 but did not play vs. New Orleans.

CAREER

Played in nine games tallying six rushing yards on offense and contributed on special teams as a rookie in 2021.

COLLEGE

NEL TOTALS

- Played one season (2020) at the University of Arkansas after transferring from the University of Florida where he played three seasons (2017-19).
- » Set the single-season school record for completion

18

percentage, completing 68.5 percent of his passes as a redshirt senior in 2020 at Arkansas. Completed 163-of-238 attempts (68.5 percent) for 2,107 yards, 17 touchdowns and four interecptions.

- Started three games as a redshirt junior at Florida in 2019 before suffering a season-ending injury.
- Completed 188-of-322 attempts (58.0 percent) for 2,457 yards, 24 touchdowns and six interceptions and rushed for 350 yards and seven touchdowns in 13 games as a redshirt sophomore at Florida in 2018.

PERSONAL

- Native of Crawfordville, Fla., and attended Wakulla High School where he lettered in football and baseball.
- Selected by the Boston Red Sox with the 947th pick in the 31st round of the 2019 MLB Amateur Draft.
- » Earned Class 5A second-team all-state honors as both a junior and senior.
- Passed for 2,766 yards and 35 touchdowns and rushed for 245 yards and four touchdowns as a senior in 2015.

TRANSACTIONS

» Signed by the Falcons as an undrafted free agent following the 2021 NFL Draft.

FELEIPE FRANKS' NFL REGULAR SEASON RUSHING/RECEIVING STATISTICS RECEIVING RUSHING TEAM TD Falcons 0 0 0.0 0 0 0 Falcons 9 0 0 0 0.0 0 0 3 6 2.0 4 0

0.0

0

0

		FELEIPE	FRANKS	' NFL RI	EGULAI	R SEA	SON RE1	TURN S	STATIST	ics		
			KICKOF	F RETURNS					PUNT RETU	JRNS		
DATE	TEAM	RET.	YDS.	AVG.	LG	TD	NO.	FC	YDS.	AVG.	LG	TD
2022	Falcons	0	0	0.0	0	0	0	0	0	0.0	0	0
2021	Falcons	0	0	0.0	0	0	0	0	0	0.0	0	0
NFL TO	TALS	0	0	0.0	0	0	0	0	0	0.0	0	0

FELEIPE FRANKS' SINGLE-GAME HIGHS: RUSHING/RECEIVING

Rush Attempts 2 at New Orleans Saints, Nov 07, 2021

1 vs. Washington Football Team, Oct 03, 2021

Longest Runs 4 at New Orleans Saints, Nov 07, 2021 3 vs. Washington Football Team, Oct 03, 2021

Rushing Yards 3 at New Orleans Saints, Nov 07, 2021 3 vs. Washington Football Team, Oct 03, 2021

All-Purpose Yards 3 at New Orleans Saints, Nov 07, 2021 3 vs. Washington Football Team, Oct 03, 2021

FELEIPE FRANKS' 2022 GXG REGULAR-SEASON STATISTICS (FALCONS)

				RECE	IVING				RUS	HING				
DATE	OPPONENT	P/S	NO.	YDS.	AVG.	LG	TD	NO.	YDS.	AVG.	LG	TD	W/L	SCORE
09/11	Saints				DI	D NOT	PLAY (I	NON-INJU	IRY)				L	26-27
09/18	at Rams					ON	INACTI	IVE LIST					L	27-31
09/25	at Seahawks	Р	0	0	0.0	0	0	0	0	0.0	0	0	W	27-23
10/02	Browns	Р	0	0	0.0	0	0	0	0	0.0	0	0	W	23-20
10/09	at Buccaneers	Р	0	0	0.0	0	0	0	0	0.0	0	0	L	15-21
10/16	49ers	P	0	0	0.0	0	0	0	0	0.0	0	0	W	28-14
10/23	at Bengals	S	0	0	0.0	0	0	0	0	0.0	0	0	L	17-35
10/30	Panthers	P	0	0	0.0	0	0	0	0	0.0	0	0	W	37-34+
11/06	Chargers	Р	0	0	0.0	0	0	0	0	0.0	0	0	L	17-20
11/10	at Panthers						INACT	IVE					L	15-25
11/20	Bears					ON	INACTI	IVE LIST					W	27-24
11/27	at Commanders	Р	0	0	0.0	0	0	0	0	0.0	0	0	L	13-19
12/04	Steelers	Р	0	0	0.0	0	0	0	0	0.0	0	0	L	16-19
2022 T	OTALS	9-1	0	0	0.0	0	0	0	0	0.0	0	0	5-8	

+ - Overtime

FELEIPE FRANKS' 2021 GXG REGULAR-SEASON STATISTICS (FALCONS)

				RECE	IVING				RUS	HING				
DATE	OPPONENT	P/S	NO.	YDS.	AVG.	LG	TD	NO.	YDS.	AVG.	LG	TD	W/L	SCORE
09/12	Eagles					ON	INACTI	VE LIST					L	6-32
09/19	at Buccaneers					ON	INACTI	VE LIST					L	25-48
09/26	at Giants	Р	0	0	0.0	0	0	0	0	0.0	0	0	W	17-14
10/03	Football Team	Р	0	0	0.0	0	0	1	3	3.0	3	0	L	30-34
10/10	Jets					ON	INACTI	VE LIST					W	27-20
10/24	at Dolphins					ON	INACTI	VE LIST					W	30-28
10/31	Panthers	P	0	0	0.0	0	0	0	0	0.0	0	0	L	13-19
11/07	at Saints	Р	0	0	0.0	0	0	2	3	1.5	4	0	W	27-25
11/14	at Cowboys	Р	0	0	0.0	0	0	0	0	0.0	0	0	L	3-43
11/18	Patriots	Р	0	0	0.0	0	0	0	0	0.0	0	0	L	0-25
11/28	at Jaguars	Р	0	0	0.0	0	0	0	0	0.0	0	0	W	21-14
12/05	Buccaneers	Р	0	0	0.0	0	0	0	0	0.0	0	0	L	17-30
12/12	at Panthers				DI	D NOT	PLAY (N	ULNI-NON	RY)				W	29-21
12/19	at 49ers	Р	0	0	0.0	0	0	0	0	0.0	0	0	L	13-31
12/26	Lions				DI	D NOT	PLAY (N	ULNI-NON	RY)				W	20-16
01/02	at Bills					ON	INACTI	VE LIST					L	15-29
01/09	Saints				DI	D NOT	PLAY (N	UUI-NON	RY)				L	20-30
2021 T	OTALS	9-0	0	0	0.0	0	0	3	6	2.0	4	0	7-10	



CUMMING, GA.

APPALACHIAN STATE

FALCONS (2022)

- » Played all 54 snaps and helped the offense record 306 total net yards in Week 13 vs. Pittsburgh.
- Started at left guard vs. Washington in Week 12 and helped the offense eclipse 150 rushing yards for the eighth time through the first 12 games of the season.
- » Contributed on special teams in Week 11 against Chicago.
- » Played all 63 snaps and helped the offense record 291 total net yards, including 138 rushing yards in Week 10 against Carolina.
- Played 11 snaps at left guard in place of OL Matt Hennessy in Week 9 vs. LA Chargers.
- Contributed on special teams Weeks 1-2 and Weeks 4-8.
- » Started at left guard in Week 3 vs. Seattle.

CAREER

- » Has played in 32 games (seven starts) over five seasons.
- » Played in 15 games, contributing primarily on special teams for Atlanta in 2021.
- » Appeared in five games (four starts) at left guard for the Arizona Cardinals in 2018.

- » Spent the 2019 season on the Cleveland Browns practice squad before exercising his option to opt-out of the 2020 season due to the COVID-19 pandemic.
- Also spent time with the Minnesota Vikings and New England Patriots

COLLEGE

- » Played four seasons (2014-17) at Appalachian State University in Boone, N.C. after redshirting as a freshman in 2013.
- Started the final 46 games of his collegiate career at right guard for the Mountaineers.
- Earned first-team All-Sun Belt Conference honors as a junior in 2016 and a senior in 2017.
- » Became the third player in program history to be selected to play in the Reese's Senior Bowl in Mobile, Ala.

PERSONAL

- Attended North Forsyth High School in Cumming, Ga., where he earned first-team all-region recognition as a copier in 2012
- Earned a bachelor's degree in business management at Appalachian State.
- » Avid outdoorsman that enjoys waterfowl hunting and fishing

TRANSACTIONS

- » Originally selected by the Minnesota Vikings in the sixth round (213th overall) of the 2018 NFL Draft.
- » Waived by Minnesota on Sept. 1, 2018.
- » Signed to the Vikings practice squad on Sept. 2, 2018.
- » Signed to the Arizona Cardinals' active roster on Oct. 30, 2018.
- » Waived by the Cardinals on Aug. 31, 2019.
- » Signed to the New England Patriots practice squad on Sept. 2, 2019.
- » Released from the Patriots practice squad on Sept. 11, 2019.
- » Signed to the Cleveland Browns practice squad on Sept. 12, 2019.
- » Signed to the Browns active roster on Dec. 24, 2019.
- » Waived by Cleveland on Aug. 31, 2021.
- » Claimed off waivers by the Atlanta Falcons on Sept. 2, 2021.
- » Signed by the Falcons on March 17, 2022.
- » Released by Atlanta on Aug. 30, 2022.
- » Signed by the Falcons on Sept. 1, 2022.

		COL	BY G	OSSETT'S NFL REGULAR SEASON STATISTICS
DATE	TEAM	GP	GS	
2022	Falcons	13	4	
2021	Falcons	15	0	
2020	Browns	0	0	
2019	Browns	0	0	
2018	Cardinals	5	4	
NEL TO	TALS	33	8	

			COLBY	GOSSETT'S NFL POSTSEASON STATISTICS
DATE	TEAM	GP	GS	
2020	Browns	0	0	
NEL TO	TAIS	0	0	

COLB	Y GOS	SSETT'S 2022 GXG REGULAR-SEASON STATISTICS (FALCONS)	
OPPONENT	P/S		W/L	SC
1 Saints	Р		L	2
18 at Rams	P		L	2
25 at Seahawks	S		W	27
02 Browns	Р		W	23
'09 at Buccaneers	Р		L	15
/16 49ers	Р		W	28
/23 at Bengals	P		L	17
/30 Panthers	P		W	37-
'06 Chargers	P		L	17
'10 at Panthers	S		L	15
′20 Bears	Р		W	27
′27 at Commanders	S		L	13
/04 Steelers	S		L	16
22 TOTALS	13-4		5-8	

+ - Overtime

	COLB	Y GOS	SSETT'S 2021 GXG REGULAR-SEASON STATISTICS (FALCONS		
DATE	OPPONENT	P/S		W/L	SCORE
09/12	Eagles	Р		L	6-32
09/19	at Buccaneers		DID NOT PLAY (NON-INJURY)	L	25-48
09/26	at Giants	P		W	17-14
10/03	Football Team		DID NOT PLAY (NON-INJURY)	L	30-34
10/10	Jets	P		W	27-20
10/24	at Dolphins	Р		W	30-28
10/31	Panthers	P		L	13-19
11/07	at Saints	Р		W	27-25
11/14	at Cowboys	P		L	3-43
11/18	Patriots	Р		L	0-25
11/28	at Jaguars	P		W	21-14
12/05	Buccaneers	Р		L	17-30
12/12	at Panthers	P		W	29-21
12/19	at 49ers	Р		L	13-31
12/26	Lions	Р		W	20-16
01/02	at Bills	Р		L	15-29
01/09	Saints	Р		L	20-30
2021 T	OTALS	15-0		7-10	

	COLB	Y GOS	SSETT'S 2020 GXG REGULAR-SEASON STATISTICS (BROWNS)	
DATE	OPPONENT	P/S		W/L	SCORE
09/13	at Ravens		DID NOT PLAY	L	6-38
09/17	Bengals		DID NOT PLAY	W	35-30
09/27	Football Team		DID NOT PLAY	W	34-20
10/04	at Cowboys		DID NOT PLAY	W	49-38
10/11	Colts		DID NOT PLAY	W	32-23
10/18	at Steelers		DID NOT PLAY	L	7-38
10/25	at Bengals		DID NOT PLAY	W	37-34
11/01	Raiders		DID NOT PLAY	L	6-16
11/15	Texans		RESERVE/COVID-19	W	10-7
11/22	Eagles		RESERVE/COVID-19	W	22-17
11/29	at Jaguars		RESERVE/COVID-19	W	27-25
12/06	at Titans		RESERVE/COVID-19	W	41-35
12/14	Ravens		RESERVE/COVID-19	L	42-47
12/20	at Giants		RESERVE/COVID-19	W	20-6
12/27	at Jets		RESERVE/COVID-19	L	16-23
01/03	Steelers		RESERVE/COVID-19	W	24-22
2020 T	OTALS	0-0		11-5	

	COLI	BY GOS	SSETT'S 2019 GXG REGULAR-SEASON STATISTICS (BROWNS)		
DATE	OPPONENT	P/S		W/L	SCORE
09/08	Titans		DID NOT PLAY	L	13-43
12/29	at Bengals		ON INACTIVE LIST	L	23-33
2019 T	OTALS	0-0		0-2	

	Ca	LBY G	OSSETT'S 2020 GXG POSTSEASON STATISTICS (BROWNS)		
DATE	OPPONENT	P/S		W/L	SCORE
01/10	at Steelers		RESERVE/COVID-19	W	48-37
01/17	at Chiefs		RESERVE/COVID-19	L	17-22
2020 T	OTALS	0-0		1-1	



FALCONS (2022)

- » Recorded nine total tackles (four solo) and one tackle for loss in Week 13 vs. Pittsburgh.
- Finished with six total tackles (two solo) vs. Washington in Week 12
- » Notched five total tackles (one solo) in Week 11 against Chicago.
- Tallied eight total tackles (three solo) and a career-high two passes defensed in Week 10 vs. Carolina.
- » Recorded a career-high 11 total tackles (five solo), one pass defense and one interception, his second of the season and of his career (Week 3 of 2022 vs. Seattle) in Week 9 vs. LA Chargers. Grant's 11 total tackles mark the second time his career with 10-or-more total tackles in a single game (Week 1 of 2022 vs. New Orleans).
- Finished with five total tackles (three solo) and one total tackle on special teams in Week 8 against Carolina.
- » Recorded four total tackles (four solo) and one tackle for loss in Week 7 vs. Cincinnati.
- Tallied six total tackles (five solo) and one pass defense in Week 6 against San Francisco.
- Finished with seven total tackles (six solo) in Week 5 against Tampa Bay.
- » Recorded five total tackles (three solo) and one tackle for loss against Cleveland in Week 4.
- » Recorded seven total tackles (six solo), two passes defensed and one interception vs Seattle in Week 3. Grant's interception marks the first of his career and sealed the Falcons first victory of the season.
- Finished with six tackles (three solo) in Week 2 vs. LA Rams. Grant leads the team in total tackles through the first two games of the season with 16.
- Recorded a career-high 10 total tackles (five solo) and one quarterback hit vs. New Orleans in Week 1

CARFER

» Played in 16 games totaling two passes defensed, 29 total tackles (23 solo), two tackles for loss, one forced fumble, one special teams fumble recovery and six total special teams tackles (five solo) as a rookie in 2021. » Recorded five total tackles (three solo) on defense and a career-high two special teams tackles in Week 7 vs. Dolphins last year.

COLLEGE

- Played four seasons (2017-20) at the University of Central Florida after redshirting his freshman year in 2016.
- Tallied 291 total tackles, 29 pass breakups, 10 interceptions, 11.5 tackles for loss and seven forced fumbles over four seasons, earning first-team All-American Athletic Conference honors for three consecutive years (2018-20).
- Started eight of nine games at safety as a senior in 2020 and led the Knights in tackles (72), interceptions (three) and fumble recoveries (two), while adding 3.5 tackles for loss, 1.0 sack and two forced fumbles.
- Earned first-team All-AAC honors and was a Jim Thorpe Award finalist as a redshirt senior in 2020.
- » Finished with 78 total tackles, eight pass breakups, four tackles for loss, one interception and one forced fumble in 13 games (12 starts) as a junior in 2019 and earned first-team All-AAC honors for a second-consecutive season.
- Started all 13 games at safety as a sophomore in 2018 and led the Knights in total tackles (109) and interceptions (six) earned first-team All-AAC honors.
- » Led the American Athletic Conference and ranked third in the nation with six interceptions as a sophomore.
- » Appeared in all 13 games as a redshirt freshman in 2017, recording 32 total tackles 925 solo), one tackle for loss, one forced fumble and two pass breakups.

PERSONAL

- Attended Choctawhatchee High School in Fort Walton Beach, Fla., where he lettered in football and track.
- » Named to the 2015 Associated Press Florida Class 6A All-State Second Team as a senior after tallying 37 solo tackles, four interceptions, more than 1,000 receiving yards, three punt return touchdowns and one kickoff return touchdown.
- » Ran the 100M and 400M events for Choctawhatchee's track team.

TRANSACTIONS

» Selected by the Atlanta Falcons in the second round (40th overall) of the 2021 NFL Draft

	REGU	LAR :	SEASOI	N CON	IPARIS	ON: DI	EFENSI	VE - N	EW O	RLEA	NS S	AINT!	5		
				Ī	TACKLES								٨	ЛISC	
DATE	OPP	W/L	GP/GS	TOT	SOLO	ASST	SACK	YDS.	INT	TFL	PD	QBH	TD	FF	FR
9/11/22	ATL vs. NO	L	S	10	4	6	0.0	0.0	0	0	1	1	0	0	0
TOTALS		0/1	1/1	10	4	6	0.0	0.0	0	0	1	1	0	0	0

		RICHIE	GRA	NT	' S	NF	L R	EGU	LA	R SI	EAS	DN	DEF	EN	SI	VE :	ST	Αī	IS	TIC	5						
							TΑ	CKLE	S			IN	TERC	EPT	ION	S		FU۸	ИBLE	S			ST			MIS	SC
DATE	TEAM	GP	GS	TK	S	Α	TFL	YDS	SK	YDS	QBH	NO	YDS	LG	TD	PD	FF	FR	TD	YDS	ΤK	S	Α	FF	FR	S	Α
2022	Falcons	13	13	90	49	41	3	5	0.0	0.0	1	2	22	12	0	7	0	0	0	0	1	1	0	0	0	0	0
2021	Falcons	16	0	29	23	6	2	1	0.0	0.0	0	0	0	0	0	2	1	0	0	2	6	5	1	0	1	0	0
NFL TO	TALS	29	13	119	72	47	5	6	0.0	0.0	1	2	22	12	0	9	1	0	0	2	7	6	1	0	1	0	0

RICHIE GRANT'S SINGLE-GAME HIGHS: DEFENSIVE

Lotal Lackles	11 vs. Los Angeles Chargers, Nov 06, 2022
	10 vs. New Orleans Saints, Sep 11, 2022
	9 vs. Pittsburgh Steelers, Dec 04, 2022
Solo Tackles	6 at Tampa Bay Buccaneers, Oct 09, 2022
	6 at Seattle Seahawks, Sep 25, 2022
	5 vs. Los Angeles Chargers, Nov 06, 2022
	1 more at 5.

Passes Defensed 2 at Carolina Panthers, Nov 10, 2022 2 at Seattle Seahawks, Sep 25, 2022 1 vs. Los Angeles Chargers, Nov 06, 2022

...4 more at 1.

Forced Fumbles 1 at Dallas Cowboys, Nov 14, 2021

Tackles For Loss 2 at Jacksonville Jaguars, Nov 28, 2021

1 vs. Pittsburgh Steelers, Dec 04, 2022 1 at Cincinnati Bengals, Oct 23, 2022 ...1 more at 1. Interceptions

Interception Return Yards


Special Teams Tackles

1 vs. Los Angeles Chargers, Nov 06, 2022 1 at Seattle Seahawks, Sep 25, 2022 12 at Seattle Seahawks, Sep 25, 2022 10 vs. Los Angeles Chargers, Nov 06, 2022 2 at New Orleans Saints, Nov 07, 2021 1 at San Francisco 49ers, Dec 19, 2021 1 at Jacksonville Jaguars, Nov 28, 2021 ...2 more at 1.

Special Teams Fumble Recoveries 1 at San Francisco 49ers, Dec 19, 2021 **Longest Opponent's Fumble Return** 2 at San Francisco 49ers, Dec 19, 2021

	RICH	IE GR	AN	T'	S 20	22 (3XC	RE	GU	LAF	l-S	EΑ	50	N	S 1	Αī	ris'	TIC	S	(FA	Ц	co	NS	i)		
					TA	CKLE	S			INT	ERCI	PT	ON	S	F	UN	BLE:	S		ST			MIS	SC		
DATE	OPPONENT	P/S	TK	S	A SK	YDS ⁻	TFL '	YDS (QBH	NO ,	YDS	LG	TDI	PD	FF	FR :	TD Y	′DS	ΤK	S A	FF	FR	S	Α	W/L	SCORE
09/11	Saints	S	10	4	6 0.0	0.0	0	0	1	0	0	0	0	1	0	0	0	0	0	0 0	0	0	0	0	L	26-27
09/18	at Rams	S	6	3	3 0.0	0.0	0	0	0	0	0	0	0	0	0	0	0	0	0	0 0	0	0	0	0	L	27-31
09/25	at Seahawks	S	7	6	1 0.0	0.0	0	0	0	1	12	12	0	2	0	0	0	0	0	0 0	0	0	0	0	W	27-23
10/02	Browns	S	5	3	2 0.0	0.0	1	0	0	0	0	0	0	0	0	0	0	0	0	0 0	0	0	0	0	W	23-20
10/09	at Buccaneers	S	7	6	1 0.0	0.0	0	0	0	0	0	0	0	0	0	0	0	0	0	0 0	0	0	0	0	L	15-21
10/16	49ers	S	6	5	1 0.0	0.0	0	0	0	0	0	0	0	1	0	0	0	0	0	0 0	0	0	0	0	W	28-14
10/23	at Bengals	S	4	4	0.00	0.0	1	0	0	0	0	0	0	0	0	0	0	0	0	0 0	0	0	0	0	L	17-35
10/30	Panthers	S	5	3	2 0.0	0.0	0	0	0	0	0	0	0	0	0	0	0	0	1	10	0	0	0	0	W	37-34+
11/06	Chargers	S	11	5	6 0.0	0.0	0	0	0	1	10	10	0	1	0	0	0	0	0	0 0	0	0	0	0	L	17-20
11/10	at Panthers	S	8	3	5 0.0	0.0	0	0	0	0	0	0	0	2	0	0	0	0	0	0 0	0	0	0	0	L	15-25
11/20	Bears	S	6	1	5 0.0	0.0	0	0	0	0	0	0	0	0	0	0	0	0	0	0 0	0	0	0	0	W	27-24
11/27	at Commanders	S	6	2	4 0.0	0.0	0	0	0	0	0	0	0	0	0	0	0	0	0	0 0	0	0	0	0	L	13-19
12/04	Steelers	S	9	4	5 0.0	0.0	1	5	0	0	0	0	0	0	0	0	0	0	0	0 0	0	0	0	0	L	16-19
2022 T + - Overt		13-13	90	49	41 0.0	0.0	3	5	1	2	22	12	0	7	0	0	0	0	1	10	0	0	0	0	5-8	

				Т	ACKL	ES.			IN	TERCE	PT	ION	S	F	UN	IBLES	5		S٦	Γ		MIS	SC.		
DATE	OPPONENT	P/S	TK	S A SK	YDS	TFL	YDS	QBH	NO	YDS	LG	TD	PD	FF	FR	TD Y	DS	TK	S A	FF	FR	S	Α	W/L/ T	SCORE
09/12	Eagles	Р	1	1 0 0.0	0.0	0	0	0	0	0	0	0	0	0	0	0	0	1	1 0	0	0	0	0	L	6-32
09/19	at Buccaneers	Р	0	0 0 0.0	0.0	0	0	0	0	0	0	0	0	0	0	0	0	0	0 0	0	0	0	0	L	25-48
09/26	at Giants	Р	0	0.0 0.0	0.0	0	0	0	0	0	0	0	0	0	0	0	0	0	0 0	0	0	0	0	W	17-14
10/03	Football Team	Р	0	0.0 0.0	0.0	0	0	0	0	0	0	0	0	0	0	0	0	0	0 0	0	0	0	0	L	30-34
10/10	Jets	Р	3	2 1 0.0	0.0	0	0	0	0	0	0	0	1	0	0	0	0	0	0 0	0	0	0	0	W	27-20
10/24	at Dolphins	Р	5	4 1 0.0	0.0	0	0	0	0	0	0	0	0	0	0	0	0	1	0 1	0	0	0	0	W	30-28
10/31	Panthers	Р	1	1 0 0.0	0.0	0	0	0	0	0	0	0	0	0	0	0	0	0	0 0	0	0	0	0	L	13-19
11/07	at Saints	Р	0	0.0 0.0	0.0	0	0	0	0	0	0	0	0	0	0	0	0	2	2 0	0	0	0	0	W	27-25
11/14	at Cowboys	Р	3	3 0 0.0	0.0	0	0	0	0	0	0	0	0	1	0	0	0	0	0 0	0	0	0	0	L	3-43
11/18	Patriots	Р	3	2 1 0.0	0.0	0	0	0	0	0	0	0	0	0	0	0	0	0	0 0	0	0	0	0	L	0-25
11/28	at Jaguars	Р	3	3 0 0.0	0.0	2	1	0	0	0	0	0	0	0	0	0	0	1	1 0	0	0	0	0	W	21-14
12/05	Buccaneers	Р	3	2 1 0.0	0.0	0	0	0	0	0	0	0	0	0	0	0	0	0	0 0	0	0	0	0	L	17-30
12/12	at Panthers								10	I INA	СТІ	VE L	IST											W	29-21
12/19	at 49ers	Р	1	1 0 0.0	0.0	0	0	0	0	0	0	0	0	0	0	0	2	1	10	0	1	0	0	L	13-31
12/26	Lions	Р	6	4 2 0.0	0.0	0	0	0	0	0	0	0	1	0	0	0	0	0	0 0	0	0	0	0	W	20-16
01/02	at Bills	Р	0	0.0 0.0	0.0	0	0	0	0	0	0	0	0	0	0	0	0	0	0 0	0	0	0	0	L	15-29
01/09	Saints	Р	0	0 0 0.0	0.0	0	0	0	0	0	0	0	0	0	0	0	0	0	0 0	0	0	0	0	L	20-30



DARREN HALL

Cornerback

BIRTHDATE **05/02/00**

HEIGHT

WEIGHT 190 LBS NFL EXP.

2 YRS

ACQUIRED

D4a '21

SAN DIEGO STATE

PASADENA. CALIF.

FALCONS (2022)

- Matched his career-high with seven total tackles (three solo) in Week 13 vs. Pittsburgh, his third consecutive game with seven.
- » Notched a career-high seven total tackles (two solo) and one special teams tackle vs. Washington in Week 12.
- Tallied six total tackles (six solo) in Week 11 against Chicago.
- » Recorded three total tackles (two solo), one tackle for loss, and one pass defense in Week 10 vs. Carolina.
- » Contributed on defense in Week 9 against LA Chargers.
- » Tallied one total tackle in Week 8 vs. Carolina.
- » Finished with six total tackles (five solo) in Week 7 against Cincinnati.
- » Recorded two total tackles (one solo) and two pass defenses against San Francisco in Week 6.
- » Contributed on special teams in Weeks 3 & 5.
- FInished with two total tackles (one solo) in Week 4 vs. Cleveland
- » Recorded five tackles (four solo), one forced fumble and one fumble recovery (both marking the first of his career) in Week 2 vs. L.A. Rams.
- » Contributed on defense and special teams in Week 1 vs. New Orleans.

CAREER

» Played in 14 games (one start) totaling 25 total tackles (19 solo), 1.0 sack, two tackles for loss, three passes defensed, one quarterback hit and two total special teams tackles (two solo) as a rookie in 2021.

» Finished with a career-high four tackles (three solo), his first career sack, one tackle for loss, and one quarterback hit in Week 11 vs. Patriots last season.

COLLEGE

- Played three seasons (2018-20) at San Diego State (Calif.) University after redshirting his freshman year in 2017.
- » Recorded 134 total tackles (101 solo), 31 passes defensed, six interceptions, 7.5 tackles for loss, 2.5 sacks, and three forced fumbles in 34 games for the Aztecs.
- » Tallied 38 total tackles (31 solo), nine passes defensed, a career-high three interceptions, including one returned for a touchdown, and two tackles for loss in eight games in 2020, earning first-team All-Mountain West honors as a junior.
- » Appeared in 12 games (11 starts) as a sophomore in 2019, registering 49 total tackles (34 solo), 3.5 tackles for loss, 1.5 sacks, two forced fumbles, one fumble recovery returned for a touchdown and a team-high 16 pass break ups.
- » Tied for the most pass break ups (16) in FBS play in 2019.
- Played in 12 games with three starts as a redshirt freshman in 2018, tallying 45 total tackles (34 solo), two interceptions, two tackles for loss, 1.0 sack, three pass break ups, one forced fumble and one quarterback hurry.

PERSONAL

- » Attended Rancho Cucamonge (Calif.) High School where he lettered in football and track.
- » Recorded 95 total tackles, 11 pass deflections, two forced fumbles, one interception and one fumble recovery over two seasons of high school football.
- » Earned first-team all-league honors as a senior in 2016.

TRANSACTIONS

» Selected by the Atlanta Falcons in the fourth round (108th overall) of the 2021 NFL Draft.

	REGU	LAR :	SEASUI	A COM	IPARIS	ON: DI	FENSI	VE - N	EW O	RLEA	N5 5	AINT	5		
				T	ACKLES								Λ	ИISC	
DATE	OPP	W/L	GP/GS	TOT	SOLO	ASST	SACK	YDS.	INT	TFL	PD	QBH	TD	FF	FR
1/9/22	ATL vs. NO	L	Р	1	1	0	0.0	0.0	0	0	1	0	0	0	0
TOTALS		0/1	1/0	1	1	0	0.0	0.0	0	0	1	0	0	0	0

DARREN HALL'S NFL REGULAR SEASON DEFENSIVE STATISTICS

							TA	ACKLE	S			IN	TERC	EPT	ION	S		FU۸	ИBLE	ES			ST			MIS
DATE	TEAM	GP	GS	ΤK	S	Α	TFL	YDS	SK	YDS	QBH	NO	YDS	LG	TD	PD	FF	FR	TD	YDS	TK	S	Α	FF	FR	S.
2022	Falcons	13	7	40	25	15	1	1	0.0	0.0	0	0	0	0	0	3	1	1	0	3	1	1	0	0	0	0
2021	Falcons	14	1	25	19	6	2	9	1.0	7.0	1	0	0	0	0	3	0	0	0	0	2	2	0	0	0	0
NFL TO	DTALS	27	8	65	44	21	3	10	1.0	7.0	1	0	0	0	0	6	1	1	0	3	3	3	0	0	0	0

DARREN HALL'S SINGLE-GAME HIGHS: DEFENSIVE

Total Tackles 7 vs. Pittsburgh Steelers, Dec 04, 2022

7 at Washington Commanders, Nov 27, 2022

...1 more at 7.

Solo Tackles

7 vs. Chicago Bears, Nov 20, 2022 5 at Cincinnati Bengals, Oct 23, 2022

1 at Carolina Panthers, Dec 12, 2021

4 at Los Angeles Rams, Sep 18, 2022 ...2 more at 4.

Sacks 1.0 vs. New England Patriots, Nov 18, 2021

Passes Defensed 2 vs. San Francisco 49ers, Oct 16, 2022 1 vs. New Orleans Saints, Jan 09, 2022

...1 more at 1.

Forced Fumbles Fumble Recoveries Tackles For Loss 1 at Los Angeles Rams, Sep 18, 2022 1 at Los Angeles Rams, Sep 18, 2022 1 at Carolina Panthers, Nov 10, 2022

1 at Jacksonville Jaguars, Nov 28, 2021

...1 more at 1.

Special Teams Tackles 1 at Washington Commanders, Nov 27, 2022 1 vs. New Orleans Saints, Jan 09, 2022

0 0000000

...1 more at 1.

	DARI	REN F	IAL	T.	5 20	22 (1))((G RIE	GU	LAR	-5	EΑ	50	N	51	A	115	Ш	5 (F <i>i</i>	1 L	CO	N	ij		
					TA	ACKLI	ES			INT	ERCE	PT	ION	S	F	UM	IBLES	5	ST	Γ		MI	SC		
DATE	OPPONENT	P/S	ΤK	S	A SK	YDS	TFL	YDS (QBH	NO Y	/DS	LG	TD	PD	FF	FR	TD Y	DS	TK S A	FF	FR	S	Α	W/L	SCORE
09/11	Saints	Р	0	0	0.00	0.0	0	0	0	0	0	0	0	0	0	0	0	0	000	0	0	0	0	L	26-27
09/18	at Rams	Р	5	4	1 0.0	0.0	0	0	0	0	0	0	0	0	1	1	0	3	000	0	0	0	0	L	27-31
09/25	at Seahawks	Р	0	0	0.0	0.0	0	0	0	0	0	0	0	0	0	0	0	0	0 0 0	0	0	0	0	W	27-23
10/02	Browns	Р	2	1	1 0.0	0.0	0	0	0	0	0	0	0	0	0	0	0	0	000	0	0	0	0	W	23-20
10/09	at Buccaneers	Р	0	0	0.00	0.0	0	0	0	0	0	0	0	0	0	0	0	0	000	0	0	0	0	L	15-21
10/16	49ers	Р	2	1	1 0.0	0.0	0	0	0	0	0	0	0	2	0	0	0	0	000	0	0	0	0	W	28-14
10/23	at Bengals	S	6	5	1 0.0	0.0	0	0	0	0	0	0	0	0	0	0	0	0	000	0	0	0	0	L	17-35
10/30	Panthers	S	1	0	1 0.0	0.0	0	0	0	0	0	0	0	0	0	0	0	0	000	0	0	0	0	W	37-34+
11/06	Chargers	S	0	0	0.00	0.0	0	0	0	0	0	0	0	0	0	0	0	0	000	0	0	0	0	L	17-20
11/10	at Panthers	S	3	2	1 0.0	0.0	1	1	0	0	0	0	0	1	0	0	0	0	000	0	0	0	0	L	15-25
11/20	Bears	S	7	7	0.00	0.0	0	0	0	0	0	0	0	0	0	0	0	0	000	0	0	0	0	W	27-24
11/27	at Commanders	S	7	2	5 0.0	0.0	0	0	0	0	0	0	0	0	0	0	0	0	110	0	0	0	0	L	13-19

2022 TOTALS + - Overtime

12/04 Steelers

DARREN HALL'S 2021 GXG REGULAR-SEASON STATISTICS (FALCONS)

0 0 0 0 0 0 0 0

7 3 4 0.0 0.0 0 0

				Т	ACKI	_ES			INT	ERCE	ΕPΤ	ION	S	F	UM	IBLES	5	ST			MIS	SC		
DATE	OPPONENT	P/S	ΤK	S A SK	YDS	TFL `	YDS Q	ВН	NO Y	′DS	LG	TD	PD	FF	FR	TD Y	ΏS	TK S A	FF	FR	S	Α	W/L	SCORE
09/12	Eagles								ON	INA	CTI	VE I	IST	Γ									L	6-32
09/19	at Buccaneers								ON	INA	CTI	VE I	IST	Γ									L	25-48
09/26	at Giants	Р	0	0 0 0.0	0.0	0	0	0	0	0	0	0	0	0	0	0	0	000	0	0	0	0	W	17-14
10/03	Football Team								ON	INA	CTI	VE I	IST	Γ									L	30-34
10/10	Jets	Р	2	2 0 0.0	0.0	0	0	0	0	0	0	0	0	0	0	0	0	1 1 0	0	0	0	0	W	27-20
10/24	at Dolphins	P	0	0 0 0.0	0.0	0	0	0	0	0	0	0	0	0	0	0	0	000	0	0	0	0	W	30-28
10/31	Panthers	Р	0	0 0 0.0	0.0	0	0	0	0	0	0	0	0	0	0	0	0	000	0	0	0	0	L	13-19
11/07	at Saints	Р	0	0 0 0.0	0.0	0	0	0	0	0	0	0	0	0	0	0	0	000	0	0	0	0	W	27-25
11/14	at Cowboys	Р	1	1 0 0.0	0.0	0	0	0	0	0	0	0	0	0	0	0	0	000	0	0	0	0	L	3-43
11/18	Patriots	Р	4	3 1 1.0	7.0	1	7	1	0	0	0	0	0	0	0	0	0	000	0	0	0	0	L	0-25
11/28	at Jaguars	Р	3	2 1 0.0	0.0	1	2	0	0	0	0	0	1	0	0	0	0	000	0	0	0	0	W	21-14
12/05	Buccaneers	Р	5	4 1 0.0	0.0	0	0	0	0	0	0	0	0	0	0	0	0	000	0	0	0	0	L	17-30
12/12	at Panthers	Р	4	4 0 0.0	0.0	0	0	0	0	0	0	0	1	0	0	0	0	000	0	0	0	0	W	29-21
12/19	at 49ers	Р	1	0 1 0.0	0.0	0	0	0	0	0	0	0	0	0	0	0	0	000	0	0	0	0	L	13-31
12/26	Lions	Р	3	2 1 0.0	0.0	0	0	0	0	0	0	0	0	0	0	0	0	000	0	0	0	0	W	20-16
01/02	at Bills	S	1	0 1 0.0	0.0	0	0	0	0	0	0	0	0	0	0	0	0	000	0	0	0	0	L	15-29
01/09	Saints	Р	1	1 0 0.0	0.0	0	0	0	0	0	0	0	1	0	0	0	0	110	0	0	0	0	L	20-30
2021 T	OTALS	14-1	25	19 6 1.0	7.0	2	9	1	0	0	0	0	3	0	0	0	0	2 2 0	0	0	0	0	7-10	



ERIK HARRIS

Safety

BIRTHDATE **04/02/90**

HEIGHT

WEIGHT 215 LBS NFL EXP.

6 YRS FA '21

ACQUIRED

HOMETOWN

NEW OXFORD, PA.

COLLEGE

CALIFORNIA (PA)

FALCONS (2022)

»

- Contributed on special teams in Weeks 12-13.
- Tallied one special teams tackle in Week 11 against Chicago.
- » Inactive Weeks 6 and 9-10.
- » Recorded one total tackle and one total tackle on special teams in Week 8 against Carolina.
- » Contributed on special teams in Weeks 5 and 7.
- Finished with one total tackle on special teams in Week 4 vs. Cleveland.
- » Recorded one total tackle assist and contributed on special teams vs. Seattle in Week 3.
- Finished with five total tackles (two solo) in Week 2 vs. LA Rams
- Contributed on defense and special teams in Week 1 vs. New Orleans.

CAREER

- Started 12 games, registering eight passes defensed, 61 total tackles (44 solo), two tackles for loss, two quarterback hits, 0.5 sacks and three total special teams tackles (two solo) before heading to Atlanta's Reserve/Injured List in 2021.
- Tallied 56 total tackles (40 solo), five passes defensed and five special teams tackles in 14 games (11 starts) for the Raiders in 2020.
- » Notched a career-high 68 total tackles (59 solo), three

- interceptions including two returned for touchdowns eight passes defensed and six special teams tackles in 16 games with 14 starts in 2019.
- » Finished with 43 total tackles (32 solo), seven passes defensed, two interceptions, two tackles for loss and six special teams tackles in 16 games (four starts) in 2018.
- » Began his NFL career with the New Orleans Saints, appearing in four games in 2016.
- Played three seasons (2013-15) with the Hamilton Tiger Cats of the Canadian Football League and recorded 79 total tackles, three interceptions, 3.0 sacks, four fumble recoveries and three receptions for 67 yards with one touchdown in 42 games.

COLLEGE

- Started 37 of 52 career games over four seasons (2009-12) at California (Pa.) College.
- Selected to the Don Hansen Bowl and was All-PSAC West Second Team after starting all 13 games at defensive back, while also serving as punter.
- » Recorded 71 total tackles (37 solo), 8.5 tackles for loss, 3.0 sacks and three interceptions as a senior.
- Finished with 61 total tackles (33 solo), five tackles for loss, three interceptions and three passes defensed as a junior.

PERSONAL

- Attended New Oxford (Pa.) High School where he was team captain and 2008 All-Times Athlete of the Year
- Inducted into New Oxford's Sports Hall of Fame in 2017.

TRANSACTIONS

- » Signed by the New Orleans Saints as a reserve/future free agent on Feb. 2, 2016.
- » Waived by the Saints on Sept. 1, 2017.
- Signed by the Oakland Raiders as a free agent on Sept. 5, 2017.
- » Re-signed by the Raiders as an exclusive rights free agent on April 9, 2018.
- » Signed by the Atlanta Falcons as an unrestricted free agent on March 19, 2021.
- » Signed by the Falcons on March 25, 2022.

	REGU	LAR S	SEASO	N CON	IPARIS	ON: DI	FENSI	VE - N	EW O	RLEA	NS S	AINT	5		
				Ī	ACKLES								Λ	ИISC	
DATE	OPP	W/L	GP/GS	TOT	SOLO	ASST	SACK	YDS.	INT	TFL	PD	QBH	TD	FF	FR
9/21/20	LV vs. NO	W	S	3	3	0	0.0	0.0	0	0	1	0	0	0	0
11/7/21	ATL @ NO	W	S	7	6	1	0.0	0.0	0	0	0	0	0	0	0
TOTALS		2/0	2/2	10	9	1	0.0	0.0	0	0	1	0	0	0	0

		ERIK	HARF	11S'	NF	LI	REG	UL/	AR	SEA	\SO1	l D	EFE	NS	IVI	S	ΤA	TI:	STI	lCS							
	TACKLES										IN	INTERCEPTIONS					FUMBLES					ST	MISC				
DATE	TEAM	GP	GS	TK	S	Α	TFL	YDS	SK	YDS	QBH	NO	YDS	LG	TD	PD	FF	FR	TD	YDS	ΤK	S	Α	FF	FR	S	Α
2022	Falcons	10	1	7	4	3	0	0	0.0	0.0	0	0	0	0	0	0	0	0	0	0	5	3	2	0	0	0	0
2021	Falcons	12	12	61	44	17	3	2	0.5	6.0	2	0	0	0	0	8	0	0	0	0	3	2	1	0	0	0	0
2020	Raiders	14	11	56	40	16	1	1	0.0	0.0	1	0	0	0	0	5	1	0	0	0	5	4	1	0	0	0	0
2019	Raiders	16	14	68	59	9	1	1	0.0	0.0	0	3	145	59	2	8	0	0	0	0	6	5	1	0	0	0	0
2018	Raiders	16	4	43	32	11	2	3	0.0	0.0	1	2	22	21	0	7	0	0	0	0	6	4	2	0	0	0	0
2017	Raiders	15	0	0	0	0	0	0	0.0	0.0	0	0	0	0	0	0	0	0	0	0	5	4	1	0	0	0	0
2016	Saints	4	0	0	0	0	0	0	0.0	0.0	0	0	0	0	0	0	0	0	0	0	1	1	0	0	0	0	0
NFL TO	TALS	87	42	235	179	56	7	7	0.5	6.0	4	5	167	59	2	28	1	0	0	0	31	23	8	0	0	0	0

ERIK HARRIS' SINGLE-GAME HIGHS: DEFENSIVE

	LNIK NANNIS SINGLE	-OAME MONS. DEFE	13146
Total Tackles	10 vs. Detroit Lions, Nov 03, 2019 8 vs. Buffalo Bills, Oct 04, 2020 7 at Dallas Cowboys, Nov 14, 2021	Tackles For Loss	1 at Carolina Panthers, Dec 12, 2021 1 vs. New England Patriots, Nov 18, 2021 5 more at 1.
	7 more at 7.	Interceptions	2 vs. Los Angeles Chargers, Nov 07, 2019
Solo Tackles	8 vs. Detroit Lions, Nov 03, 2019		1 at Indianapolis Colts, Sep 29, 2019
	7 vs. Tennessee Titans, Dec 08, 2019 6 at New Orleans Saints, Nov 07, 2021		1 vs. Denver Broncos, Dec 24, 2018 1 more at 1.
	5 more at 6.	Interception Peturn Vard	Is 115 vs. Los Angeles Chargers, Nov 07, 2019
Sacks	0.5 vs. New England Patriots, Nov 18, 2021	interception Return Ture	30 at Indianapolis Colts, Sep 29, 2019
Passes Defense	d 3 vs. Washington Football Team, Oct 03, 2021		21 vs. Denver Broncos, Dec 24, 2018
	3 vs. Los Angeles Chargers, Nov 07, 2019	Special Teams Tackles	2 vs. Cleveland Browns, Oct 02, 2022
	2 vs. Carolina Panthers, Oct 31, 20213 more at 2.		2 vs. New Orleans Saints, Sep 21, 20201 more at 2.
Forced Fumbles	1 vs. Tampa Bay Buccaneers, Oct 25, 2020		

	ERIK HARRIS' 2022 GXG REGULAR-SEASON STATISTICS (FALCONS)																							
TACKLES I											NTERCEPTIONS			UN	IBLE:	5	ST			MISC				
DATE	OPPONENT	P/S	TK S A SK	YDS	TFL	YDS Q	ВН	NO Y	YDS	LG	TD	PD	FF	FR	TD Y	′DS	TK S.	A I	F	FR	S	Α	W/L	SCORE
09/11	Saints	Р	0.0 0 0 0	0.0	0	0	0	0	0	0	0	0	0	0	0	0	0 0	0	0	0	0	0	L	26-27
09/18	at Rams	S	6 3 3 0.0	0.0	0	0	0	0	0	0	0	0	0	0	0	0	0 0	0	0	0	0	0	L	27-31
09/25	at Seahawks	Р	0.0 0 0.0	0.0	0	0	0	0	0	0	0	0	0	0	0	0	10	1	0	0	0	0	W	27-23
10/02	Browns	Р	0 0 0 0.0	0.0	0	0	0	0	0	0	0	0	0	0	0	0	2 1	1	0	0	0	0	W	23-20
10/09	at Buccaneers	Р	0.0 0 0.0	0.0	0	0	0	0	0	0	0	0	0	0	0	0	0 0	0	0	0	0	0	L	15-21
10/16	49ers							10	INA	СТ	IVE	LIS	Т										W	28-14
10/23	at Bengals	Р	0.0 0 0.0	0.0	0	0	0	0	0	0	0	0	0	0	0	0	0 0	0	0	0	0	0	L	17-35
10/30	Panthers	Р	1 1 0 0.0	0.0	0	0	0	0	0	0	0	0	0	0	0	0	1.1	0	0	0	0	0	W	37-34+
11/06	Chargers							01	INA	СТ	IVE	LIS	Τ										L	17-20
11/10	at Panthers								INA	٩CT	IVE												L	15-25
11/20	Bears	Р	0.0 0 0.0	0.0	0	0	0	0	0	0	0	0	0	0	0	0	1 1	0	0	0	0	0	W	27-24
11/27	at Commanders	Р	0 0 0 0.0	0.0	0	0	0	0	0	0	0	0	0	0	0	0	0 0	0	0	0	0	0	L	13-19
12/04	Steelers	Р	0.0 0 0.0	0.0	0	0	0	0	0	0	0	0	0	0	0	0	0 0	0	0	0	0	0	L	16-19
2022 T	OTALS	10-1	7 4 3 0.0	0.0	0	0	0	0	0	0	0	0	0	0	0	0	5 3	2	0	0	0	0	5-8	
+ - Overf	ime																							

144

	ER	IK HA	RR	ıs	202	1 G)	(G I	REGL	JLA	R-S	EΑ	SOI	N S	T/	ΙΤΙ	STIC	S	(FAL	.CI	JN	S)			
					TA	ACKLE	S			INTER	RCE	PTIO	NS		UN	IBLES		ST			MI:	SC		
DATE	OPPONENT	P/S	TK	S	A SK	YDS ⁻	TFL \	/DS QI	вн	NO YE)S L	G TE) PD	FF	FR	TD YD	s	TK S A	FF	FR	S	Α	W/L	SCORE
09/12	Eagles	S	6	5	1 0.0	0.0	1	1	0	0	0	0 0	0 0	0	0	0	0	000	0	0	0	0	L	6-32
09/19	at Buccaneers	S	5	5	0.0	0.0	0	0	0	0	0	0 0	0 0	0	0	0	0	000	0	0	0	0	L	25-48
09/26	at Giants	S	3	2	1 0.0	0.0	0	0	0	0	0	0 0) 2	0	0	0	0	110	0	0	0	0	W	17-14
10/03	Football Team	S	6	4	2 0.0	0.0	0	0	1	0	0	0 0) 3	0	0	0	0	000	0	0	0	0	L	30-34
10/10	Jets									ON IN	IAC	TIVE	LIS	Γ									W	27-20
10/24	at Dolphins	S	6	5	1 0.0	0.0	0	0	0	0	0	0 0	0 0	0	0	0	0	10 1	0	0	0	0	W	30-28
10/31	Panthers	S	7	5	2 0.0	0.0	0	0	0	0	0	0 0) 2	0	0	0	0	000	0	0	0	0	L	13-19
11/07	at Saints	S	7	6	1 0.0	0.0	0	0	0	0	0	0 0	0 0	0	0	0	0	110	0	0	0	0	W	27-25
11/14	at Cowboys	S	7	4	3 0.0	0.0	0	0	0	0	0	0 0) 1	0	0	0	0	000	0	0	0	0	L	3-43
11/18	Patriots	S	5	3	2 0.5	6.0	1	0	1	0	0	0 0	0 0	0	0	0	0	000	0	0	0	0	L	0-25
11/28	at Jaguars	S	6	4	2 0.0	0.0	0	0	0	0	0	0 0	0 0	0	0	0	0	000	0	0	0	0	W	21-14
12/05	Buccaneers	S	2	0	2 0.0	0.0	0	0	0	0	0	0 (0 (0	0	0	0	000	0	0	0	0	L	17-30
12/12	at Panthers	S	1	1	0.00	0.0	1	1	0	0	0	0 0	0 0	0	0	0	0	000	0	0	0	0	W	29-21
12/19	at 49ers									INJUF	RED	RESE	ERVE	Ē									L	13-31
12/26	Lions									INJUF	RED	RESE	ERVE	Ε									W	20-16
01/02	at Bills									INJUF	RED	RESE	ERVE	Ε									L	15-29
01/09	Saints									INJUF	RED	RESE	ERVE	Ξ									L	20-30
2021 T	OTALS	12-12	61	44	17 0.5	6.0	3	2	2	0	0	0 (8 (0	0	0	0	3 2 1	0	0	0	0	7-10	
	ER	IK HA	RR	IS'	202	0 G	XG	REGI	UL	AR-S	E/	150	N S	ST/	ΑT	ISTIC	S	(RA	ID	ER	Sì			
	ER	IK HA	RR	ıs		O G		REG	UL	AR-S						I STIC 1BLES	S	(RA ST	_		S) MI:			
DATE	OPPONENT	IK HA	RR TK			ACKLE	S			INTER	RCE	PTIO	NS		UN	1BLES		ST			MI:	SC	W/L	SCORE
DATE 09/13				S	TA	ACKLE YDS	S			INTER	RCE	PTIO	NS) PD	FF	UN	IBLES TD YD		ST	- FF		MI:	SC	W/L W	SCORE 34-30
	OPPONENT	P/S	TK	S	T A	YDS 0.0	S TFL Y	YDS Q	вн	INTER NO YE	RCE OS L	PTIO .G TE	NS PD	FF O	FR	IBLES TD YD 0	S	ST TK S A	FF O	FR O	MI: S	SC A		
09/13 09/21	OPPONENT at Panthers	P/S P	TK 5	S 2 3	A SK 3 0.0	YDS 0.0 0.0	S T FL \ O	YDS Q 0	BH 0	INTER NO YE	RCE OS L	PTIO G TE	NS PD 0 0	FF 0	FR 0 0	IBLES TD YD 0 0	S 0	ST TK S A 0 0 0	FF 0 0	FR 0 0	MI: S	SC A 0 0	W	34-30
09/13 09/21	OPPONENT at Panthers Saints at Patriots	P/S P S	TK 5 3	S 2 3 4	A SK 3 0.0 0 0.0	VDS 0.0 0.0 0.0	S T FL \ 0 0	YDS Q 0 0	B H 0 0	INTER NO YE 0 0	OS L	PTIO . G T [0 (NS PD 0 0 0 1 0 0	FF 0 0 0	FR 0 0	IBLES TD YD 0 0 0	S o	ST TK S A 0 0 0 2 2 0	FF 0 0	FR 0 0	MI: S 0 0	SC A 0 0	W W	34-30 34-24
09/13 09/21 09/27	OPPONENT at Panthers Saints at Patriots	P/S P S	TK 5 3 4	2 3 4 6	A SK 3 0.0 0 0.0 0 0.0	YDS 0.0 0.0 0.0 0.0	0 0 0	YDS Q 0 0	BH 0 0 0 0	INTER O YE O O	OS L O O O	PTIO G TE 0 0 0 0	NS PD 0 0 0 0 0 0 0 0 0 0 0 0 0 0 0 0 0 0	0 0 0	FR 0 0	IBLES TD YD 0 0 0 0 0	S	ST TK S A 0 0 0 2 2 0 0 0 0	- 0 0 0 0	FR 0 0 0	MI: S 0 0 0	A 0 0 0 0	W W L	34-30 34-24 20-36
09/13 09/21 09/27 10/04	OPPONENT at Panthers Saints at Patriots Bills	P/S P S S	TK 5 3 4 8	2 3 4 6	A SK 3 0.0 0 0.0 0 0.0 2 0.0 0 0.0	0.0 0.0 0.0 0.0 0.0 0.0	0 0 0 0	O O O	0 0 0 0	NO YE 0 0 0 0	0 0 0 0 0	PTIO G TE 0 (0 (0 (0 (NS	FF 0 0 0 0 0 0	FR 0 0 0 0 0 0 0	IBLES TD YD 0 0 0 0 0 0	S o 0 0 0 0	ST TK S A 0 0 0 2 2 0 0 0 0 1 1 0	FF 0 0 0 0 0 0	FR 0 0 0 0 0 0	MI: S O O O O	O O O	W W L L	34-30 34-24 20-36 23-30
09/13 09/21 09/27 10/04 10/11	OPPONENT at Panthers Saints at Patriots Bills at Chiefs	P/S P S S S S	TK 5 3 4 8 3	S 2 3 4 6 3 6	A SK 3 0.0 0 0.0 0 0.0 2 0.0 0 0.0	0.0 0.0 0.0 0.0 0.0 0.0 0.0	0 0 0 0 0	O O O	BH 0 0 0 0 0 0 0 0	INTER O O O O O	0 0 0 0 0	PTIO G TE 0 (0 0 (0 0 (0 0 (0	NS PD 0 0 0 0 0 0 0 0 0 0 0 0 0 0 0 0 0 0	0 0 0 0 0	FR 0 0 0 0 0 0 0	TD YD O O O O O	S 0 0 0 0 0	ST K S A 0 0 0 2 2 0 0 0 0 1 1 0 0 0 0	FF 0 0 0 0 0 0 0 0	FR 0 0 0 0 0 0	MI: S O O O O	0 0 0 0 0	W W L L	34-30 34-24 20-36 23-30 40-32
09/13 09/21 09/27 10/04 10/11 10/25	OPPONENT at Panthers Saints at Patriots Bills at Chiefs Buccaneers	P/S P S S S S	TK 5 3 4 8 3 7	S 2 3 4 6 3 6	A SK 3 0.0 0 0.0 0 0.0 2 0.0 0 0.0 1 0.0	0.0 0.0 0.0 0.0 0.0 0.0 0.0	0 0 0 0 0	YDS Q 0 0 0 0 0	BH 0 0 0 0 0 0 0 0 0	NO YE 0 0 0 0 0 0	0 0 0 0 0 0	PTIO G TL O (O (O (O (O (O (O (O	NS	0 0 0 0 0	FR 0 0 0 0 0 0 0 0	TD YD O O O O O O	S 0 0 0 0 0	ST TK S A 0 0 0 0 2 2 0 0 0 0 1 1 0 0 0 0	FF 0 0 0 0 0 0 0 0 0	FR 0 0 0 0 0 0 0	MI: S 0 0 0 0 0	0 0 0 0 0	W W L L W	34-30 34-24 20-36 23-30 40-32 20-45
09/13 09/21 09/27 10/04 10/11 10/25 11/01	OPPONENT at Panthers Saints at Patriots Bills at Chiefs Buccaneers at Browns	P/S P S S S S S S	TK 5 3 4 8 3 7 2	S 2 3 4 6 3 6 1 2	A SK 3 0.0 0 0.0 0 0.0 2 0.0 0 0.0 1 0.0	0.0 0.0 0.0 0.0 0.0 0.0 0.0 0.0	0 0 0 0 0 0	YDS Q 0 0 0 0 0 0	BH 0 0 0 0 0 0 0 0 0 0 0	0 0 0 0 0 0	0 0 0 0 0 0	PTIO G TI O (O (O (O (O (O (O (O (O (O	NS	0 0 0 0 0 1	FR 0 0 0 0 0 0 0 0 0	0 0 0 0 0 0 0 0	S 0 0 0 0 0 0	ST S A 0 0 0 0 2 2 0 0 0 0 0 0 0 0 0 0 0 0 0	FF 0 0 0 0 0 0 0 0 0 0 0	FR 0 0 0 0 0 0 0 0 0	MI: S 0 0 0 0 0	A 0 0 0 0 0 0 0 0 0 0 0	W W L L W	34-30 34-24 20-36 23-30 40-32 20-45 16-6
09/13 09/21 09/27 10/04 10/11 10/25 11/01 11/08	opponent at Panthers Saints at Patriots Bills at Chiefs Buccaneers at Browns at Chargers	P/S P S S S S S S S	TK 5 3 4 8 3 7 2 4	S 2 3 4 6 3 6 1 2 2	A SK 3 0.0 0 0.0 0 0.0 2 0.0 0 0.0 1 0.0 1 0.0 2 0.0	0.0 0.0 0.0 0.0 0.0 0.0 0.0 0.0 0.0	0 0 0 0 0 0 0	O O O O O O O O O O O O O O O O O O O	BH 0 0 0 0 0 0 0 0 0 0 0	0 0 0 0 0 0 0 0	0 0 0 0 0 0 0	PTIO G TE O (O (O (O (O (O (O (O (O (O	NS	0 0 0 0 1 1 0	FR 0 0 0 0 0 0 0 0 0 0 0	0 0 0 0 0 0 0 0 0	0 0 0 0 0 0	ST K S A 0 0 0 0 2 2 0 0 0 0 0 0 0 0 0 0 0 0 0	FF 0 0 0 0 0 0 0 0 0 0 0 0 0 0 0 0 0 0	FR 0 0 0 0 0 0 0 0 0 0	MI: 0 0 0 0 0 0 0	A 0 0 0 0 0 0 0 0 0 0 0	W W L L W L W	34-30 34-24 20-36 23-30 40-32 20-45 16-6 31-26
09/13 09/21 09/27 10/04 10/11 10/25 11/01 11/08 11/15	OPPONENT at Panthers Saints at Patriots Bills at Chiefs Buccaneers at Browns at Chargers Broncos	P/S P S S S S S S S S	TK 5 3 4 8 3 7 2 4 5	S 2 3 4 6 3 6 1 2 2 2	A SK 3 0.0 0 0.0 2 0.0 0 0.0 1 0.0 1 0.0 2 0.0 3 0.0	0.0 0.0 0.0 0.0 0.0 0.0 0.0 0.0 0.0 0.0	0 0 0 0 0 0 0 0	YDS Q 0 0 0 0 0 0 0	BH 0 0 0 0 0 0 0 0 0 0 0 0 0 0 0	NO YE 0 0 0 0 0 0 0 0 0 0 0 0 0 0 0 0 0 0	0 0 0 0 0 0 0	PTIO G TI O (0 NS PD PD 0 0 0 0 0 0 0 0 0 0 0 0 0 0 0 0 0	0 0 0 0 1 1 0 0	FR 0 0 0 0 0 0 0 0 0 0 0 0 0 0 0 0 0 0 0	0 0 0 0 0 0 0 0 0 0	S 0 0 0 0 0 0 0	ST S A 0 0 0 0 2 2 0 0 0 0 0 0 0 0 0 0 0 0 0	FF 0 0 0 0 0 0 0 0 0 0 0 0 0 0 0 0 0 0	FR 0 0 0 0 0 0 0 0 0 0	MI: 0 0 0 0 0 0 0	A 0 0 0 0 0 0 0 0 0 0 0 0 0 0 0 0 0 0 0	W W L L W L W W W	34-30 34-24 20-36 23-30 40-32 20-45 16-6 31-26 37-12	
09/13 09/21 09/27 10/04 10/11 10/25 11/01 11/08 11/15 11/22	OPPONENT at Panthers Saints at Patriots Bills at Chiefs Buccaneers at Browns at Chargers Broncos Chiefs	P/S P S S S S S S P	TK 5 3 4 8 3 7 2 4 5 5 2	S 2 3 4 6 3 6 1 2 2 2 0	A SK 3 0.0 0 0.0 2 0.0 0 0.0 1 0.0 1 0.0 2 0.0 3 0.0 0 0.0	0.0 0.0 0.0 0.0 0.0 0.0 0.0 0.0 0.0 0.0	0 0 0 0 0 0 0 0 0 0 0 0 0 0 0 0 0 0 0	YDS Q 0 0 0 0 0 0 0 0	BH 0 0 0 0 0 0 0 0 0 0 0 0 0 0 0 0 0 0 0	NO YE O O O O O O O O O O O O O O O O O O	0 0 0 0 0 0 0 0	PTIO G TI O (0	NS PD PD 00 00 00 00 00 00 00 00 00 00 00 00 00	0 0 0 0 0 1 1 0 0 0	FR 0 0 0 0 0 0 0 0 0 0 0 0 0 0 0 0 0 0 0	1BLES 1D YD 0 0 0 0 0 0 0 0 0 0 0 0 0 0 0 0 0 0	S 7 0 0 0 0 0 0 0 0	ST S A 0 0 0 0 2 2 0 0 0 0 0 1 1 0 0 0 0 0 0 0 0 0 0 1 1 0 1 1 0 1 1 0 1	FF 0 0 0 0 0 0 0 0 0 0 0 0 0 0 0 0 0 0	FR 0 0 0 0 0 0 0 0 0 0 0 0	MI: 0 0 0 0 0 0 0 0	A 0 0 0 0 0 0 0 0 0 0 0 0 0 0 0 0 0 0 0	W W L L W W L W W L	34-30 34-24 20-36 23-30 40-32 20-45 16-6 31-26 37-12 31-35
09/13 09/21 09/27 10/04 10/11 10/25 11/01 11/08 11/15 11/22 11/29	OPPONENT at Panthers Saints at Patriots Bills at Chiefs Buccaneers at Browns at Charges Broncos Chiefs at Falcons	P/S P S S S S S S P P	TK 5 3 4 8 3 7 2 4 5 2 0	S 2 3 4 6 3 6 1 2 2 2 0 5	A SK 3 0.0 0 0.0 0 0.0 2 0.0 1 0.0 1 0.0 2 0.0 3 0.0 0 0.0	0.0 0.0 0.0 0.0 0.0 0.0 0.0 0.0 0.0 0.0	0 0 0 0 0 0 0 0 0 0 0 0 0 0 0 0 0 0 0	YDS Q 0 0 0 0 0 0 0 0 0 0 0 0 0	BH 0 0 0 0 0 0 0 0 0 0 0 0 0 0 0 0 0 0 0	NO YE O O O O O O O O O O O O O O O O O O	0 0 0 0 0 0 0 0 0	PTIO G TE 0 (0 (0 (0 (0 (0 (0 (0 (0 (0 (0 (0 (0 (NS PD PD 0 0 0 0 0 0 0 0 0 0 0 0 0 0 0 0 0	FF 0 0 0 0 0 0 0 0 0 0 0 0 0 0 0 0 0 0	FR 0 0 0 0 0 0 0 0 0 0 0 0 0 0 0 0 0 0 0	1BLES 1D YD 0 0 0 0 0 0 0 0 0 0 0 0 0 0 0 0 0 0	S 0 0 0 0 0 0 0 0 0	ST	FF 0 0 0 0 0 0 0 0 0 0 0 0 0 0 0 0 0 0	FR 0 0 0 0 0 0 0 0 0 0 0 0 0 0 0 0 0 0 0	MI: 0 0 0 0 0 0 0 0 0	A 0 0 0 0 0 0 0 0 0 0 0 0 0 0 0 0 0 0 0	W U U U U W U W W U U U U U U U U U U U	34-30 34-24 20-36 23-30 40-32 20-45 16-6 31-26 37-12 31-35 6-43
09/13 09/21 09/27 10/04 10/11 10/25 11/01 11/08 11/15 11/22 11/29 12/06	OPPONENT at Panthers Saints at Patriots Bills at Chiefs Buccaneers at Browns at Chargers Broncos Chiefs at Falcons at Jets	P/S P S S S S S S P P S	TK 5 3 4 8 3 7 2 4 5 2 0 5	S 2 3 4 6 3 6 1 2 2 2 0 5 0	A SK 3 0.0 0 0.0 2 0.0 1 0.0 1 0.0 2 0.0 3 0.0 0 0.0 0 0.0	0.0 0.0 0.0 0.0 0.0 0.0 0.0 0.0 0.0 0.0	0 0 0 0 0 0 0 0 0 0 0 0 0 0 0 0 0 0 0	YDS Q 0 0 0 0 0 0 0 0 0 0 0 0 0 0 0 0	BH 0 0 0 0 0 0 0 0 0 0 0 0 0 1	O O O O O O O O O O O O O O O O O O O	0 0 0 0 0 0 0 0 0 0 0	PTIO	NS PD PD 0 0 0 0 0 0 0 0 0 0 0 0 0 0 0 0 0	FF 0 0 0 0 0 0 0 0 0	FR 0 0 0 0 0 0 0 0 0 0 0 0 0 0 0 0 0 0 0	1BLES 1D YD 0 0 0 0 0 0 0 0 0	0 0 0 0 0 0 0 0 0 0 0 0 0 0 0 0 0 0 0 0	ST S A 0 0 0 0 0 0 0 0 0 0 0 0 0 1 1 0 0 1 0	FF 0 0 0 0 0 0 0 0 0 0 0 0 0 0 0 0 0 0	FR 0 0 0 0 0 0 0 0 0 0 0 0 0 0 0 0 0 0 0	MI: S O O O O O O O O O O O O	A 0 0 0 0 0 0 0 0 0 0 0 0 0 0 0 0 0 0 0	W U U U U W U W W U U W W W U U U W	34-30 34-24 20-36 23-30 40-32 20-45 16-6 31-26 37-12 31-35 6-43 31-28
09/13 09/21 09/27 10/04 10/11 10/25 11/01 11/08 11/15 11/22 11/29 12/06 12/13	OPPONENT at Panthers Saints at Patriots Bills at Chiefs Buccaneers at Browns at Chargers Broncos Chiefs at Falcons at Jets Colts	P/S P S S S S S P P P S S S S S S S S S	TK 5 3 4 8 3 7 2 4 5 2 0 5 4	S 2 3 4 6 3 6 1 2 2 2 0 5 0	A SK 3 0.0 0 0.0 2 0.0 1 0.0 1 0.0 2 0.0 3 0.0 0 0.0 0 0.0 0 0.0 4 0.0	0.0 0.0 0.0 0.0 0.0 0.0 0.0 0.0 0.0 0.0	0 0 0 0 0 0 0 0 0 0 0 0 0 0 0 0 0 0 0	O O O O O O O O O O O O O O O O O O O	BH 0 0 0 0 0 0 0 0 0 0 0 0 1 0 0 0 0 0	O O O O O O O O O O O O O O O O O O O	0 0 0 0 0 0 0 0 0 0 0 0 0	PTIO G TE 0 (0 (0 (0 (0 (0 (0 (0 (0 (0 (0 (0 (0 (NS	FF 0 0 0 0 0 0 0 0 0	FR 0 0 0 0 0 0 0 0 0 0 0 0 0 0 0 0 0 0 0	1BLES 1D YD 0 0 0 0 0 0 0 0 0	0 0 0 0 0 0 0 0 0 0 0 0 0 0 0 0 0 0 0 0	ST K S A 0 0 0 0 2 2 0 0 0 0 1 1 0 0 0 0 0 0 0 1 1 0 1 0 1 0	FF 0 0 0 0 0 0 0 0 0 0 0 0 0 0 0 0 0 0	FR 0 0 0 0 0 0 0 0 0 0 0 0 0 0 0 0 0 0 0	MI: S O O O O O O O O O O O O	A 0 0 0 0 0 0 0 0 0 0 0 0 0 0 0 0 0 0 0	W U U U W U W W U U W W U U U U U U U U	34-30 34-24 20-36 23-30 40-32 20-45 16-6 31-26 37-12 31-35 6-43 31-28 27-44

²⁰²⁰ TOTALS + - Overtime

				T/	ACKLE	S			INT	ERCI	PT	ION	S	F	UM	BLES		ST			MIS	SC.		
DATE	OPPONENT	P/S	TK	S A SK	YDS T	FL	YDS C	ВH	NO	YDS	LG	TD	PD	FF	FR ⁻	TD YE	os	TK S A	FF	FR	S	Α	W/L	SCOR
09/09	Broncos	Р	0	0.0 0.0	0.0	0	0	0	0	0	0	0	0	0	0	0	0	000	0	0	0	0	W	24-16
09/15	Chiefs	S	2	2 0 0.0	0.0	0	0	0	0	0	0	0	0	0	0	0	0	000	0	0	0	0	L	10-28
09/22	at Vikings	Р	5	4 1 0.0	0.0	0	0	0	0	0	0	0	0	0	0	0	0	110	0	0	0	0	L	14-34
09/29	at Colts	S	7	6 1 0.0	0.0	0	0	0	1	30	30	1	1	0	0	0	0	000	0	0	0	0	W	31-24
10/06	Bears	S	6	6 0 0.0	0.0	0	0	0	0	0	0	0	1	0	0	0	0	000	0	0	0	0	W	24-21
10/20	at Packers	S	3	3 0 0.0	0.0	0	0	0	0	0	0	0	0	0	0	0	0	1 1 0	0	0	0	0	L	24-42
10/27	at Texans	S	5	5 0 0.0	0.0	0	0	0	0	0	0	0	1	0	0	0	0	000	0	0	0	0	L	24-27
11/03	Lions	S	10	8 2 0.0	0.0	1	1	0	0	0	0	0	1	0	0	0	0	110	0	0	0	0	W	31-24
11/07	Chargers	S	1	0 10.0	0.0	0	0	0	2	115	59	1	3	0	0	0	0	110	0	0	0	0	W	26-24
11/17	Bengals	S	4	4 0 0.0	0.0	0	0	0	0	0	0	0	1	0	0	0	0	000	0	0	0	0	W	17-10
11/24	at Jets	S	6	4 2 0.0	0.0	0	0	0	0	0	0	0	0	0	0	0	0	110	0	0	0	0	L	3-34
12/01	at Chiefs	S	6	5 1 0.0	0.0	0	0	0	0	0	0	0	0	0	0	0	0	000	0	0	0	0	L	9-40
12/08	Titans	S	7	7 0 0.0	0.0	0	0	0	0	0	0	0	0	0	0	0	0	000	0	0	0	0	L	21-42
12/15	Jaguars	S	1	0 10.0	0.0	0	0	0	0	0	0	0	0	0	0	0	0	000	0	0	0	0	L	16-20
12/22	at Chargers	S	1	1 0 0.0	0.0	0	0	0	0	0	0	0	0	0	0	0	0	000	0	0	0	0	W	24-17
12/29	at Broncos	S	4	4 0 0.0	0.0	0	0	0	0	0	0	0	0	0	0	0	0	10 1	0	0	0	0	L	15-16



JAYLINN HAWKINS

Safetv

BIRTHDATE **08/27/97**

неібнт **6'1"** WEIGHT 1

NFL EXP.

3 YRS

ACQUIRED **D4b '20**

HOMETOWN

BUENA PARK. CALIF.

CALIFORNIA

FALCONS (2022)

- Tallied four total tackles (one solo) in Week 13 against Pittsburgh.
- Notched six total tackles (three solo) vs. Washington in Week 12.
- Finished with three total tackles (one solo), one pass defense and one interception, his second on the season and fourth of his career in Week 11 vs. Chicago. His interception came with 1:13 remaining in the game and sealed the win for Atlanta.
- » Recorded four total tackles (two solo) in Week 10 against Carolina.
- » Finished with six total tackles (three solo) and one quarterback hit in Week 9 vs. LA Chargers.
- » Inactive Week 8 against Carolina.
- Matched his career high with 10 total tackles (six solo) and one pass deflection in Week 7 vs. Cincinnati. Sunday marked the second time this season with 10 total tackles (Week 5 vs. Tampa Bay).
- » Finished with four total tackles (one solo), one fumble recovery and one touchdown in Week 6 vs. San Francisco. Hawkins' fumble recovery and defensive touchdown both marked the first of his career.
- Finished with a career-high 10 total tackles (seven solo) in Week 5 against Tampa Bay.
- » Recorded five total tackles (two solo) and one forced fumble, the first of his career in Week 4 against Cleveland.
- » Finished with four total tackles (three solo) in Week 3 vs. Seattle.
- Finished with two total tackles (one solo) vs. Los Angeles Rams in Week 2.

» Recorded six total tackles (five solo) and one pass defensed vs. New Orleans in Week 1.

CARFER

- » Played in 14 games (four starts) compiling two interceptions, three passes defensed, 19 total tackles (11 solo) and five total special teams tackles (two solo) for Atlanta in 2021.
- In Week 7 last year, recorded his second career interception, becoming the first Falcon with interceptions in consecutive games since Desmond Trufant and De'Vondre Campbell in Weeks 11-12 of the 2019 season.
- » Recorded seven total tackles (three solo), 0.5 sack, one quarterback hit and six special teams tackles in 12 games with two starts at safety as a rookie in 2020.

COLLEGE

- » In three seasons, he recorded 158 tackles, 9.5 tackles for loss, 2.0 sacks, 10 interceptions that he returned for 90 yards, seven pass breakups, 17 passes defended, three forced fumbles and nine kick returns for 129 yards to total 219 all-purpose yards.
- » Registered career highs of 56 tackles, 4.5 tackles for loss, 2.0 sacks (-6 yards), two forced fumbles and 47 kick return yards in a career-high-tying 13 games and a careerhigh 13 starts as a senior.

PERSONAL

- » His uncle, Jeremiah Hawkins, is a senior wide receiver at Cal in 2020 and was his prep football teammate at Buena Park High School.
- He graduated from Cal in December of 2019 with a bachelor's degree in American studies.

TRANSACTIONS

» Selected by the Atlanta Falcons in the fourth round (134th overall) of the 2020 NFL Draft.

	REGUI	LAR :	SEASOI	N COM	IPARIS	ON: DI	EFENSI	VE - N	EW O	RLEA	NS 5	AINT	5		
	TACKLES TE OPP W/L GP/GS TOT SOLO ASST SACK YDS. INT TFL PD QBH TI														
DATE	OPP	W/L	GP/GS	TOT	SOLO	ASST	SACK	YDS.	INT	TFL	PD	QBH	TD	FF	FR
11/7/21	ATL @ NO	W	Р	0	0	0	0.0	0.0	0	0	1	0	0	0	0
9/11/22	ATL vs. NO	L	S	6	5	1	0.0	0.0	0	0	1	0	0	0	0
TOTALS		1/1	2/1	6	5	1	0.0	0.0	0	0	2	0	0	0	0

JAYLINN HAWKINS' NFL REGULAR SEASON DEFENSIVE STATISTICS

							T.A	ACKLE	S			IN	TERC	EPT	ION	S		FUN	ЛBLE	ES			ST			MI	SC
DATE	TEAM	GF	GS GS	ΤK	S	Α	TFL	YDS	SK	YDS	QBH	NO	YDS	LG	TD	PD	FF	FR	TD	YDS	TK	S	Α	FF.	FR	S	Α
2022	Falcons	12	2 12	65	35	30	0	0	0.0	0.0	1	2	14	14	0	4	1	1	1	0	2	2	0	0	0	0	0
2021	Falcons	14	4	19	11	8	1	0	0.0	0.0	0	2	11	11	0	3	0	0	0	0	5	2	3	0	0	0	0
2020	Falcons	12	2 2	7	3	4	0	0	0.5	6.0	1	0	0	0	0	0	0	0	0	0	6	5	1	0	0	0	0
NFL TO	OTALS	38	3 18	91	49	42	1	0	0.5	6.0	2	4	25	14	0	7	1	1	1	0	13	9	4	0	0	0	0

JAYLINN HAWKINS' SINGLE-GAME HIGHS: DEFENSIVE

Total Tackles 10 at Cincinnati Bengals, Oct 23, 2022

10 at Tampa Bay Buccaneers, Oct 09, 2022 6 at Washington Commanders, Nov 27, 2022

...2 more at 6.

Solo Tackles 7 at Tampa Bay Buccaneers, Oct 09, 2022

6 at Cincinnati Bengals, Oct 23, 2022 5 vs. New Orleans Saints, Sep 11, 2022

Sacks 0.5 vs. Las Vegas Raiders, Nov 29, 2020 Passes Defensed 1 at Cincinnati Bengals, Oct 23, 2022

1 vs. San Francisco 49ers, Oct 16, 2022 ...4 more at 1.

Forced Fumbles 1 vs. Cleveland Browns, Oct 02, 2022

Tackles For Loss 1 vs. Detroit Lions, Dec 26, 2021 Interceptions 1 vs. Chicago Bears, Nov 20, 202

1 vs. Chicago Bears, Nov 20, 2022 1 vs. San Francisco 49ers, Oct 16, 2022

...2 more at 1.

Interception Return Yards 11 vs. New York Jets, Oct 10, 2021 Special Teams Tackles 2 at Carolina Panthers, Oct 29, 2020

1 at Cincinnati Bengals, Oct 23, 2022 1 at Tampa Bay Buccaneers, Oct 09, 2022


...9 more at 1.

	JAYLII	NN H <i>I</i>	w	KI	NS' 2	022	2 G)	XG	REG	UL	AR-	SE	AS	0	N :	5T/	ATIS	T	ics (i	Æ	L	:0	NS	i)	
					TΑ	CKLE	S			INT	ERCI	PT	ION	S	F	UM	IBLES		ST			MI	SC		
DATE	OPPONENT	P/S	ΤK	S	A SK	YDS ⁻	TFL '	YDS	QBH	NO '	YDS	LG	TD	PD	FF	FR ⁻	TD YD	s	TK S A	FF	FR	S	Α	W/L	SCORE
09/11	Saints	S	6	5	1 0.0	0.0	0	0	0	0	0	0	0	1	0	0	0 (Э	000	0	0	0	0	L	26-27
09/18	at Rams	S	2	1	1 0.0	0.0	0	0	0	0	0	0	0	0	0	0	0 (Э	000	0	0	0	0	L	27-31
09/25	at Seahawks	S	4	3	1 0.0	0.0	0	0	0	0	0	0	0	0	0	0	0 (С	000	0	0	0	0	W	27-23
10/02	Browns	S	5	2	3 0.0	0.0	0	0	0	0	0	0	0	0	1	0	0 (Э	000	0	0	0	0	W	23-20
10/09	at Buccaneers	S	10	7	3 0.0	0.0	0	0	0	0	0	0	0	0	0	0	0 (Э	1 1 0	0	0	0	0	L	15-21
10/16	49ers	S	4	1	3 0.0	0.0	0	0	0	1	14	14	0	1	0	1	1 (Э	000	0	0	0	0	W	28-14
10/23	at Bengals	S	10	6	4 0.0	0.0	0	0	0	0	0	0	0	1	0	0	0 (Э	110	0	0	0	0	L	17-35
10/30	Panthers									ON	INA	CTI	/E L	IST										W	37-34+
11/06	Chargers	S	6	3	3 0.0	0.0	0	0	1	0	0	0	0	0	0	0	0 (Э	000	0	0	0	0	L	17-20
11/10	at Panthers	S	4	2	2 0.0	0.0	0	0	0	0	0	0	0	0	0	0	0 (Э	000	0	0	0	0	L	15-25
11/20	Bears	S	3	1	2 0.0	0.0	0	0	0	1	0	0	0	1	0	0	0 (0	000	0	0	0	0	W	27-24
11/27	at Commanders	S	6	3	3 0.0	0.0	0	0	0	0	0	0	0	0	0	0	0 (Э	000	0	0	0	0	L	13-19
12/04	Steelers	S	5	1	4 0.0	0.0	0	0	0	0	0	0	0	0	0	0	0 (О	000	0	0	0	0	L	16-19
2022 T	OTALS	12-12	65	35 :	30 0.0	0.0	0	0	1	2	14	14	0	4	1	1	1 (Ы	220	0	0	0	0	5-8	

^{+ -} Overtime

																						NS	,	
				TACK	- 1			INTE				_			BLES			ST			MI:			
DATE	OPPONENT	P/S	TK S A S									_				_			_				W/L	
09/12	-	Р	1 1 0 0.			0	0	0	0		0	0	0		0	0		0 0		0		0	L	6-32
09/19	at Buccaneers	Р	1 1 0 0.	0.0	0	0	0	0	0	0	0	0	0	0	0	0	1	0 1	0	0	0	0	L	25-4
	at Giants	Р	0 0 0 0.		0	0	0	0	0	0	0	0		-	0	0		0 0		0	0	-	W	17-14
10/03	Football Team	Р	10 10.	0.0	0	0	0	0	0	0	0	0	0	0	0	0	0	0 0	0	0	0	0	L	30-3
10/10	Jets	S	1 1 0 0.	0.0	0	0	0	1	11	11	0	1	0	0	0	0	0	0 0	0	0	0	0	W	27-2
10/24	at Dolphins	Р	0 0 0 0.	0.0	0	0	0	1	0	0	0	1	0	0	0	0		0 1	-	0	0	-	W	30-2
10/31	Panthers	P	1 1 0 0.	0.0	0	0	0	0	0	0	0	0	0	0	0	0	0	0 0	0	0	0	0	L	13-1
11/07	at Saints	Р	0 0 0 0.	0.0	0	0	0	0	0	0	0	1	0	0	0	0	1	1 0	0	0	0	0	W	27-2
11/14	at Cowboys						DID	NOT	PLA	(1)	101	1-IN	IJUF	RY)									L	3-43
11/18	Patriots								INA	СТ	IVE												L	0-2
11/28	at Jaguars	Р	4 2 2 0.	0.0	0	0	0	0	0	0	0	0	0	0	0	0	1	0 1	0	0	0	0	W	21-1
12/05	Buccaneers	Р	0 0 0 0.	0.0	0	0	0	0	0	0	0	0	0	0	0	0	0	0 0	0	0	0	0	L	17-3
12/12	at Panthers	S	3 1 2 0.	0.0	0	0	0	0	0	0	0	0	0	0	0	0	0	0 0	0	0	0	0	W	29-2
12/19	at 49ers	S	3 3 0 0.	0.0	0	0	0	0	0	0	0	0	0	0	0	0	1	1 0	0	0	0	0	L	13-3
12/26	Lions	S	4 1 3 0.	0.0	1	0	0	0	0	0	0	0	0	0	0	0	0	0 0	0	0	0	0	W	20-1
01/02	at Bills							RESE	RVE	/C	OVI	D-1	9										L	15-2
01/09	Saints	Р	0 0 0 0.	0.0	0	0	0	0	0	0	0	0	0	0	0	0	0	0 0	0	0	0	0	L	20-3
2021 T	OTALS	14-4	19 11 8 0.	0.0	1	0	0	2	11	11	0	3	0	0	0	0	5	2 3	0	0	0	0	7-10	
	JAYLII	NN HA	wkins	202	20 0	XG	REC	3UL/	AR-	S	EAS	50	N :	ST	ATI	ST	IC	s í	FΑ	\L(:0	NS	n .	
	_		_	TACK				INTE					_	_	BLES			ST	_	_	MI:	_		
DATE	OPPONENT	P/S	TK S A S	< YDS	TFL `	/DS C)ВН І	NO Y	DS I	.G T	TD F	PD	FF F	R 1	D YE	os i	TK	S A	FF	FR	S	Α	W/L	SCOF
00 /10	Seahawks	_											_	_		_								SCOI
09/13		Р	0 0 0 0.	0.0	0	0	0	0	0	0	0	0	0	0	0	0	1	10	0	0	_	0	L	25-3
		P	0000.		0	0	0	0	0	0	0	0	-	0	0	0		10		0	_	-	L L	25-3
09/20	at Cowboys			0.0	-	-	-	-	-	-	-	-	0	0	-	-	0		0	-	0	0	_	
09/20 09/27	at Cowboys	P	0 0 0 0.	0.0	0	0	0	0	0	0	0	0	0	0	0	0	0	0 0	0	0	0	0	L	25-3 39-4 26-3
09/20 09/27 10/05	at Cowboys Bears	P S	0 0 0 0.	0.0	0	0	0	0	0	0 0	0 0	0	0	0	0	0	0	0 0	0	0	0 0	0	L	25-3 39-4
09/20 09/27 10/05 10/11	at Cowboys Bears at Packers	P S	0 0 0 0.	0.0	0	0	0	0 0 0	0 0	0 0 0 0	0 0 0 0	0 0 0	0 0 0	0	0	0	0	0 0	0	0	0 0	0	L L L	25-3 39-4 26-3 16-3
09/13 09/20 09/27 10/05 10/11 10/18 10/25	at Cowboys Bears at Packers Panthers	P S	0 0 0 0.	0.0	0	0	0	0 0 0 0	0 0 0 INA	0 0 0 0 CT CTI	0 0 0 IVE VEI	0 0 0	0 0 0	0	0	0	0	0 0	0	0	0 0	0	L L L	25-3 39-4 26-3 16-3 16-2 40-2
09/20 09/27 10/05 10/11 10/18	at Cowboys Bears at Packers Panthers at Vikings	P S	0 0 0 0.	0.0	0	0	0	0 0 0 0	0 0 0 INA	0 0 0 0 CT CTI	0 0 0 IVE VEI	0 0 0 LIST	0 0 0	0	0	0	0 1 1	0 0	0 0	0	0 0	0 0 0	L L L	25-3 39-4 26-3 16-3 16-2 40-2 22-2
09/20 09/27 10/05 10/11 10/18 10/25	at Cowboys Bears at Packers Panthers at Vikings Lions	P S S	0 0 0 0. 2 1 1 0. 4 2 2 0.	0.0	0 0 0	0 0 0	0 0 0	0 0 0 0	0 0 0 INA INA	0 0 0 CT CTI	0 0 0 IVE VE I	0 0 0 LIST	0 0 0	0 0 0	0 0 0	0 0 0	0 1 1 1 2	0 0 1 0 1 0	0 0 0	0 0	0 0 0	0 0 0	L L L W	25-3 39-4 26-3 16-3 16-2
09/20 09/27 10/05 10/11 10/18 10/25 10/29 11/08	at Cowboys Bears at Packers Panthers at Vikings Lions at Panthers	P S S	0 0 0 0. 2 1 1 0. 4 2 2 0.	0 0.0 0.0 0.0 0.0 0.0 0.0 0.0 0.0 0.0 0	0 0 0	0 0 0	0 0 0	0 0 0 0 ON ON	0 0 0 INA INA INA	0 0 0 CT CTI CTI	0 0 0 IVE VEI VEI	0 0 0 1 1 1 1 0	0 0 0	0 0 0	0 0 0	0 0 0	0 1 1 2 0	0 0 1 0 1 0	0 0 0	0 0 0	0 0 0 0 0 0	0 0 0	L L L W	25-3 39-4 26-3 16-3 16-2 40-2 22-2 25-1
09/20 09/27 10/05 10/11 10/18 10/25 10/29 11/08 11/22	at Cowboys Bears at Packers Panthers at Vikings Lions at Panthers Broncos	P S S	0 0 0 0. 2 1 1 0. 4 2 2 0. 0 0 0 0. 0 0 0 0.	0.0 0.0 0.0 0.0 0.0 0.0 0.0 0.0 0.0	0 0 0	0 0 0	0 0 0	0 0 0 0 ON ON 0	0 0 0 INA INA 0 0	0 0 0 CT CTI CTI 0	0 0 0 IVE VE I VE I 0	0 0 0 0 LIST 0 0	0 0 0 0 0 0	0 0 0	0 0 0	0 0 0	0 1 1 2 0	0 0 1 0 1 0 1 1 0 0 0 0	0 0 0 0 0 0	0 0 0	0 0 0 0	0 0 0 0 0	L L L W L W	25-3 39-4 26-3 16-3 16-2 40-2 22-2 25-1 34-2
09/20 09/27 10/05 10/11 10/18 10/25 10/29 11/08 11/22 11/29	at Cowboys Bears at Packers Panthers at Vikings Lions at Panthers Broncos at Saints Raiders	P S S	0 0 0 0. 2 1 1 0. 4 2 2 0. 0 0 0 0. 0 0 0 0. 0 0 0 0.	0.0 0.0 0.0 0.0 0.0 0.0 0.0 0.0 0.0	0 0 0 0 0 0	0 0 0 0 0 0	0 0 0 0 0	0 0 0 0 0 0 0 0	0 0 0 INA INA 0 0 0	0 0 0 0 CTI CTII 0 0	0 0 0 0 IIVE VE I VE I 0 0	0 0 0 0 LIST 0 0	0 0 0 0 0 0	0 0 0 0 0 0	0 0 0 0 0 0 0	0 0 0 0 0 0 0	0 1 1 2 0	0 0 1 0 1 0 1 1 1 0 0 0	0 0 0 0 0 0	0 0 0	0 0 0 0	0 0 0 0 0	L L L W L W W	25-3 39-4 26-3 16-3 16-2 40-2 22-2 25-1 34-2 9-2 43-
09/20 09/27 10/05 10/11 10/18 10/25 10/29 11/08 11/22 11/29 12/06	at Cowboys Bears at Packers Panthers at Vikings Lions at Panthers Broncos at Saints Raiders Saints	P S S	0 0 0 0. 2 1 1 0. 4 2 2 0. 0 0 0 0. 0 0 0 0. 1 0 1 0.	0.00 0.00 0.00 0.00 0.00 0.00 0.00 0.0	0 0 0 0 0 0 0	0 0 0 0	0 0 0 0 0	0 0 0 0 0 0 0 0 0	0 0 0 INA INA 0 0 0	0 0 0 0 CTI CTII 0 0 0	0 0 0 0 IVE VE I 0 0 0	0 0 0 0 LIST 0 0 0	0 0 0 0 0 0 0 0	0 0 0 0 0 0	0 0 0 0 0 0 0	0 0 0 0	2 0 0	0 0 0 1 0 1 0 1 0 0 0 0 0 0 0 0 0 0 0 0	0 0 0 0 0 0	0 0 0 0 0 0	0 0 0 0 0 0	0 0 0 0 0 0 0	L L L W L W W L	25-3 39-4 26-3 16-3 16-2 40-2 22-2 25-1 34-2 9-2 43-1
09/20 09/27 10/05 10/11 10/18 10/25 10/29 11/08 11/22 11/29 12/06 12/13	at Cowboys Bears at Packers Panthers at Vikings Lions at Panthers Broncos at Saints Raiders Saints at Chargers	P S S	0 0 0 0. 2 1 1 0. 4 2 2 0. 0 0 0 0. 0 0 0 0. 10 1 0.	0 0.0 0 0.0 0 0.0 0 0.0 0 0.0 0 0.0 5 6.0	0 0 0 0 0 0 0	0 0 0 0	0 0 0 0 0 0	0 0 0 0 0 0 0 0 0	0 0 0 INA INA 0 0 0 0 INA	0 0 0 0 CTI CTII 0 0 0	0 0 0 0 IVE VE I 0 0 0 0 0	0 0 0 0 LIST 0 0 0	0 0 0 0 0 0 0 0 0	0 0 0 0 0 0 0	0 0 0 0 0 0 0 0	0 0 0 0	0 1 1 1 2 0 0	0 0 0 1 0 1 0 1 0 0 0 0 0 0 0 0 0 0 0 0	0 0 0 0 0 0 0	0 0 0 0	0 0 0 0 0 0 0	0 0 0 0 0 0	L L L W L W W L W	25-3 39-4 26-3 16-3 16-2 40-2 22-2 25-1 34-2 9-2 43-1 16-2
09/20 09/27 10/05 10/11 10/18 10/25 10/29 11/08 11/22 11/29 12/06	at Cowboys Bears at Packers Panthers at Vikings Lions at Panthers Broncos at Saints Raiders Saints	P S S S	0 0 0 0. 2 1 1 0. 4 2 2 0. 0 0 0 0. 0 0 0 0. 1 0 1 0.	0 0.0 0 0.0 0 0.0 0 0.0 0 0.0 0 0.0 5 6.0 0 0.0	0 0 0 0 0 0 0	0 0 0 0	0 0 0 0 0	0 0 0 0 0 0 0 0 0	0 0 0 INA INA 0 0 0	0 0 0 0 CTI CTII 0 0 0	0 0 0 0 IVE VE I 0 0 0	0 0 0 0 LIST 0 0 0	0 0 0 0 0 0 0 0 0	0 0 0 0 0 0	0 0 0 0 0 0 0	0 0 0 0	0 1 1 1 2 0 0	0 0 0 1 0 1 0 1 0 0 0 0 0 0 0 0 0 0 0 0	0 0 0 0 0 0	0 0 0 0 0 0	0 0 0 0 0 0 0	0 0 0 0 0 0 0	L L L W L W W L	25-3 39-4 26-3 16-3 16-2 40-2 22-2 25-1 34-2 9-2 43- 16-2

12-2 7 3 4 0.5 6.0 0 0 1 0 0 0 0 0 0 0 0 6 5 1 0 0 0 4-12



FALCONS (2022)

- Caught one reception for 16 yards in Week 13 against Pittsburgh.
- Served as a gameday captain and caught one pass for nine yards vs. Washington in Week 12.
- Caught one pass for 9 yards in Week 8 vs. Carolina.
- Contributed on offense and special teams in Weeks 6-7
- Finished with one reception for 9 yards in Week 5 against Tampa Bay.
- Caught one pass for 22 yards in Week 4 against Cleveland
- Recorded one total tackle and contributed on offense in Week 3 vs. Seattle.
- Finished with one reception for five yards and contributed on offense vs. LA Rams in Week 2.
- Caught one pass for five yards and contributed on special teams in Week 1 vs. New Orleans.

CAREER

Played in eight games (one start) recording five receptions for 43 yards (8.6 avg.) for the Falcons in 2021.

- Spent the 2019 and 2020 seasons as a member of the Tennessee Titans practice squad.
- Transitioned to tight end after playing along the defensive line in college.

COLLEGE

- » Played four seasons (2015-18) at the University of Iowa after redshirting as a freshman in 2014.
- Recorded 182 total tackles (95 solo), 14.0 sacks, 31 tackles for loss, four forced fumbles, three fumble recoveries and two interceptions in 52 career games for the Hawkeyes.
- Earned academic All-Big Ten honors in all four seasons at
- Named Big Ten honorable mention as a senior in 2018 after recording 58 total tackles (29 solo), 4.0 sacks and 9.5 tackles for loss.

PERSONAL

- » Attended Waukon (Iowa) High School where he was
- defensive end for Waukon.
- Also lettered in baskethall, baseball and track

TRANSACTIONS

- » Originally signed by the Tennessee Titans following the 2019 NFL Draft.
- Waived by Tennessee on Aug. 31, 2019.
- Signed to the Titans practice squad on Sept. 1, 2019.
- Waived by Tennessee on August. 19, 2020.
- Signed to the Titans practice squad on Oct. 20, 2020.
- Waived by Tennessee on May 10, 2021.
- Signed by the Atlanta Falcons on May 13, 2021.
- Released by the Falcons on Oct. 9, 2021.
- Signed to the Falcons practice squad on Oct. 12, 2021.
- Signed to the Falcons active roster on Nov. 18, 2021.

	named first-team all-state as a senior.
>>	Played quarterback, running back, wide receiver and
	defensive and for Wayley

Son of Marcia and Perry Hesse.

REGULAR SEASON COMPARISON: RECEIVING - NEW ORLEANS SAINTS AVG. GP/GS ATL vs. NO 9/11/22 TOTALS

PARKER HESSE'S NFL REGULAR SEASON RUSHING/RECEIVING STATISTICS

					RE	CEIVING				RI	USHING		
DATE	TEAM	GP	GS	NO.	YDS.	AVG.	LG	TD	NO.	YDS.	AVG.	LG	TD
2022	Falcons	13	4	7	75	10.7	22	0	0	0	0.0	0	0
2021	Falcons	8	1	5	43	8.6	17	0	0	0	0.0	0	0
2020	Titans	0	0	0	0	0.0	0	0	0	0	0.0	0	0
2019	Titans	0	0	0	0	0.0	0	0	0	0	0.0	0	0
NFL TO	TALS	21	5	12	118	9.8	22	0	0	0	0.0	0	0

PARKER HESSE'S NFL POSTSEASON RUSHING/RECEIVING STATISTICS

							RU:	SHING					
DATE	TEAM	GP	GS	NO.	YDS.	AVG.	LG	TD	NO.	YDS.	AVG.	LG	TD
2020	Titans	0	0	0	0	0.0	0	0	0	0	0.0	0	0
2019	Titans	0	0	0	0	0.0	0	0	0	0	0.0	0	0
NFL TO	TALS	0	0	0	0	0.0	0	0	0	0	0.0	0	0

PARKER HESSE'S NFL REGULAR SEASON RETURN STATISTICS

			KICKO	FF RETURN	S				PUNT RE	TURNS		
DATE	TEAM	RET.	YDS.	AVG.	LG	TD	NO.	FC	YDS.	AVG.	LG	TD
2022	Falcons	0	0	0.0	0	0	0	0	0	0.0	0	0
2021	Falcons	0	0	0.0	0	0	0	0	0	0.0	0	0
2020	Titans	0	0	0.0	0	0	0	0	0	0.0	0	0
2019	Titans	0	0	0.0	0	0	0	0	0	0.0	0	0
NFL TO	DTALS	0	0	0.0	0	0	0	0	0	0.0	0	0

PARKER HESSE'S NFL POSTSEASON RETURN STATISTICS

			KICKO	FF RETURN				PUNT RE	TURNS			
DATE	TEAM	RET.	YDS.	AVG.	LG	TD	NO.	FC	YDS.	AVG.	LG	TD
2020	Titans	0	0	0.0	0	0	0	0	0	0.0	0	0
2019	Titans	0	0	0.0	0	0	0	0	0	0.0	0	0
NFL TO	DTALS	0	0	0.0	0	0	0	0	0	0.0	0	0

PARKER HESSE'S SINGLE-GAME HIGHS: RECEIVING

Receptions 3 at Buffalo Bills, Jan 02, 2022

1 at Washington Commanders, Nov 27, 2022

1 vs. Carolina Panthers, Oct 30, 2022 6 more at 1

...6 more at 1.

Receiving Yards 31 at Buffalo Bills, Jan 02, 2022 22 vs. Cleveland Browns, Oct 02, 2022

16 vs. Pittsburgh Steelers, Dec 04, 2022

Receiving Average 10.3 at Buffalo Bills, Jan 02, 2022

Longest Receptions 22 vs. Cleveland Browns, Oct 02, 2022 17 at Buffalo Bills, Jan 02, 2022

16 vs. Pittsburgh Steelers, Dec 04, 2022

All-Purpose Yards 31 at Buffalo Bills, Jan 02, 2022 22 vs. Cleveland Browns, Oct 02, 2022

16 vs. Pittsburgh Steelers, Dec 04, 2022

PARKER HESSE'S 2022 GXG REGULAR-SEASON STATISTICS (FALCONS)

				REC	EIVING				RUS	HING				
DATE	OPPONENT	P/S	NO.	YDS.	AVG.	LG	TD	NO.	YDS.	AVG.	LG	TD	W/L	SCORE
09/11	Saints	Р	1	5	5.0	5	0	0	0	0.0	0	0	L	26-27
09/18	at Rams	Р	1	5	5.0	5	0	0	0	0.0	0	0	L	27-31
09/25	at Seahawks	S	0	0	0.0	0	0	0	0	0.0	0	0	W	27-23
10/02	Browns	S	1	22	22.0	22	0	0	0	0.0	0	0	W	23-20
10/09	at Buccaneers	S	1	9	9.0	9	0	0	0	0.0	0	0	L	15-21
10/16	49ers	P	0	0	0.0	0	0	0	0	0.0	0	0	W	28-14
10/23	at Bengals	Р	0	0	0.0	0	0	0	0	0.0	0	0	L	17-35
10/30	Panthers	P	1	9	9.0	9	0	0	0	0.0	0	0	W	37-34+
11/06	Chargers	Р	0	0	0.0	0	0	0	0	0.0	0	0	L	17-20
11/10	at Panthers	P	0	0	0.0	0	0	0	0	0.0	0	0	L	15-25
11/20	Bears	S	0	0	0.0	0	0	0	0	0.0	0	0	W	27-24
11/27	at Commanders	Р	1	9	9.0	9	0	0	0	0.0	0	0	L	13-19
12/04	Steelers	P	1	16	16.0	16	0	0	0	0.0	0	0	L	16-19
2022 T	OTALS	13-4	7	75	10.7	22	0	0	0	0.0	0	0	5-8	

+ - Overtime

01/02 at Bills

01/09 Saints

2021 TOTALS

S

7-1

0

0

0.0

6.0

0

				RECI	EIVING				RUS	HING				
DATE	OPPONENT	P/S	NO.	YDS.	AVG.	LG	TD	NO.	YDS.	AVG.	LG	TD	W/L	SCORE
09/12	Eagles	Р	0	0	0.0	0	0	0	0	0.0	0	0	L	6-32
09/19	at Buccaneers	Р	0	0	0.0	0	0	0	0	0.0	0	0	L	25-48
09/26	at Giants					ON	INACTI	VE LIST					W	17-14
10/03	Football Team					ON	INACTI	VE LIST					L	30-34
10/24	at Dolphins					PR.A	ACTICE:	SQUAD					W	30-28
10/31	Panthers					PR.A	CTICE	SQUAD					L	13-19
11/07	at Saints					PR.A	ACTICE	SQUAD					W	27-25
11/14	at Cowboys	Р	0	0	0.0	0	0	0	0	0.0	0	0	L	3-43
11/18	Patriots	Р	1	5	5.0	5	0	0	0	0.0	0	0	L	0-25
11/28	at Jaguars	Р	1	7	7.0	7	0	0	0	0.0	0	0	W	21-14
12/05	Buccaneers	Р	0	0	0.0	0	0	0	0	0.0	0	0	L	17-30
12/12	at Panthers					PR.A	CTICE	SQUAD					W	29-21
12/19	at 49ers					PR.A	ACTICE:	SQUAD					L	13-31
12/26	Lions					PR.A	CTICE	SOUAD					W	20-16

ACTIVE/PUP

0

0

0

0.0

0.0

0

0

0

0 6-10

0

0

PARKER HESSE'S 2021 GXG REGULAR-SEASON STATISTICS (FALCONS)

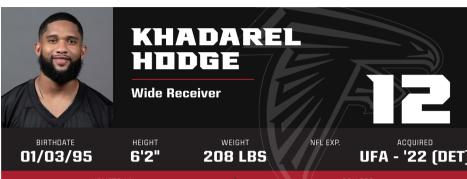
	PAF	RKER I	lESSE'S	2020	GXG RI	EGUL <i>F</i>	R-SE	ASON	STATI	STICS ([TITAI	NS)		
				RECI	EIVING				RUS	HING				
DATE	OPPONENT	P/S	NO.	YDS.	AVG.	LG	TD	NO.	YDS.	AVG.	LG	TD	W/L	SCORE
09/14	at Broncos					PRA	CTICE S	QUAD					W	16-14
09/20	Jaguars					PRA	CTICE S	QUAD					W	33-30
09/27	at Vikings					PRA	CTICE S	QUAD					W	31-30
10/13	Bills					PRA	CTICE S	QUAD					W	42-16
10/18	Texans					PRA	CTICE S	QUAD					W	42-36+
10/25	Steelers					PRA	CTICE S	QUAD					L	24-27
11/01	at Bengals					PRA	CTICE S	QUAD					L	20-31
11/08	Bears					PRA	CTICE S	QUAD					W	24-17
11/12	Colts					PRA	CTICE S	QUAD					L	17-34
11/22	at Ravens					PRA	CTICE S	QUAD					W	30-24+
11/29	at Colts					PRA	CTICE S	QUAD					W	45-26
12/06	Browns					PRA	CTICE S	QUAD					L	35-41
12/13	at Jaguars					PRA	CTICE S	QUAD					W	31-10
12/20	Lions					PRA	CTICE S	QUAD					W	46-25
12/27	at Packers					PRA	CTICE S	QUAD					L	14-40
01/03	at Texans					PRA	CTICE S	QUAD					W	41-38
2020 T	OTALS	0-0	0	0	0.0	0	0	0	0	0.0	0	0	11-5	
+ - Overt	ime													

+ - Overtim

15-29

20-30

				REC	EIVING				RU:	SHING			
ATE	OPPONENT	P/S	NO.	YDS.	AVG.	LG	TD	NO.	YDS.	AVG.	LG	TD W/L	SCO
09/08	at Browns					D	ID NOT	PLAY				W	43-1
9/15	Colts					PR.A	ACTICE S	QUAD				L	17-1
9/19	at Jaguars					PR.A	ACTICE S	QUAD				L	7-2
9/29	at Falcons					PR <i>A</i>	ACTICE S	QUAD				W	24-1
0/06	Bills					PR.A	ACTICE S	QUAD				L	7-14
0/13	at Broncos					PR.A	ACTICE S	QUAD				L	0-1
0/20	Chargers					PR.A	ACTICE S	QUAD				W	23-2
0/27	Buccaneers					PR.A	ACTICE S	QUAD				W	27-2
1/03	at Panthers					PR.A	ACTICE S	QUAD				L	20-3
1/10	Chiefs					PR.A	ACTICE S	QUAD				W	35-3
1/24	Jaguars					NC	T ON R	OSTER				W	42-2
2/01	at Colts					NC	T ON R	OSTER				W	31-1
2/08	at Raiders					NC	T ON R	OSTER				W	42-2
2/15	Texans					PR.A	ACTICE S	QUAD				L	21-2
2/22	Saints					PR.A	ACTICE S	QUAD				L	28-3
2/29	at Texans					PR <i>A</i>	ACTICE S	QUAD				W	35-1
019 T	OTALS	0-0	0	0	0.0	0	0	0	0	0.0	0	0 9-7	
	P	ARKER	HESS	E'S 202	20 GXG	POST	rseas	ON ST	ATIST	ICS (TI	TANS)	
				REC	EIVING				RU:	SHING			
ATE	OPPONENT	P/S	NO.	YDS.	AVG.	LG	TD	NO.	YDS.	AVG.	LG	TD W/L	sco
)1/10	Ravens					PR.A	ACTICE S	QUAD				L	13-2
020 T	TOTALS	0-0	0	0	0.0	0	0	0	0	0.0	0	0 0-1	
	F	PARKE	R HESS	E'S 20'	19 GXG	POST	SEAS	ON ST	ATIST	ICS (TI	TANS]		
					EIVING					SHING			
	OPPONENT	P/S	NO.	YDS.	AVG.	LG	TD	NO.	YDS.	AVG.	LG	TD W/L	sco
1/04	at Patriots					PR.A	ACTICE S	QUAD				W	20-
1/11	at Ravens					PR.A	ACTICE S	QUAD				W	28-
1/19	at Chiefs					PR A	ACTICE S	CLIAD				1 1	24-



HOMETOWN

D'LO, MISS.

PRAIRIE VIEW A&M

FALCONS (2022)

- » Recorded one total tackle on special teams in Week 13 vs. Pittsburgh.
- Contributed on offense and special teams in Week 12 vs. Washington.
- Caught one reception for 13 yards in Week 11 against Chicago.
- » Recorded two receptions for 37 yards (18.5 avg.) and one touchdown, the first of his career in Week 10 vs. Carolina.
- Finished with one reception for 19 yards in Week 9 vs. LA Chargers.
- » Contributed on special teams in Week 8 vs. Carolina.
- » Recorded two tackles on special teams in Week 7 against Cincinnati.
- » Recorded one total tackle on special teams in Week 6 against San Francisco.
- Finished with three receptions for 33 yards (11.0 avg) vs. Tampa Bay in Week 5.
- Contributed on offense and special teams in Week 4 against Cleveland.
- Contributed on offense and special teams in Week 3 vs. Seattle.
- Tallied 57 yards on two receptions (28.5 avg), highlighted by a 39-yard reception in Week 2 vs. LA Rams. The 57 yards marked the third-highest single game total of his career.
- » Recorded three receptions for 38 yards (12.7 avg.) in Falcons debut vs. New Orleans in Week 1.

CAREER

» Recorded 30 receptions for 430 yards (14.3 avg.) and 20 special teams tackles in four seasons for the Rams,

- Browns and Lions before being signed by the Falcons in the offseason.
- Finished with 13 receptions for 157 yards (12.1 avg.) in 16 games (one start) for the Lions in 2021.
- Tallied a career-high 180 receiving yards on 11 receptions (16.4 avg.) in nine games for Cleveland in 2020.
- Originally signed by the Los Angeles Rams following the 2018 NFL Draft and started the season on the Rams practice squad before appearing in 14 games as a rookie in 2018

COLLEGE

- » Played for three seasons (2015-17) at Prairie View A&M in Prairie View, Texas after playing one season at Hinds Community College in Raymond, Miss., and transferring from Alcorn (Miss.) State.
- Notched 104 receptions for 1,797 yards (17.3 avg.) and 21 touchdowns in 30 games for the Panthers.
- » Originally played quarterback at Alcorn State before transferring to Hinds Community College and transitioning to wide receiver.

PERSONAL

- » Attended Mendenahall (Miss.) High School where he played quarterback.
- Eclipsed 3,000 passing yards and 2,000 rushing yards during his junior and senior seasons combined and compiled 68 total touchdowns over the span.
- » Named to the Mississippi all-state second-team offense by the Clarion Ledger.
- » Named the 2013 Offensive MVP in the Benard Blackwell North/South All-Star Classic.
- » Son of Michelle Hodge

TRANSACTIONS

- » Originally signed by the Los Angeles Rams following the 2018 NFL Draft.
- » Waived by the Rams on Sept. 1, 2018.
- » Signed to the Rams practice squad on Sept. 2, 2018.
- Signed to Los Angeles' active roster on Sept. 19, 2018.
- » Re-signed by the Rams as an exclusive rights free agent on April 15, 2019.
- » Waived by the Rams on Aug. 31, 2019.
- » Claimed off waivers by the Cleveland Browns on Sept. 1, 2019.

- » Re-signed by the Browns as an exclusive rights free agent on April 16, 2020.
- » Re-signed by the Browns as a restricted free agent on May 27, 2021.
- » Waived by the Browns on Aug. 31, 2021.
- » Claimed off waivers by the Detroit Lions oen Sept. 1, 2021.
- » Signed by the Atlanta Falcons as an unrestricted free agent on March 25, 2022.

	KHAD	AREL HOI	DGE'S	NFL R	EGULAF	SEASO	IN RU	SHING	/RECEI	VING S	TATISTI	CS	
					REC	EIVING				RU:	SHING		
DATE	TEAM	GP	GS	NO.	YDS.	AVG.	LG	TD	NO.	YDS.	AVG.	LG	TD
2022	Falcons	13	1	12	197	16.4	39	1	0	0	0.0	0	0
2021	Lions	16	1	13	157	12.1	42	0	0	0	0.0	0	0
2020	Browns	9	0	11	180	16.4	42	0	0	0	0.0	0	0
2019	Browns	16	1	4	76	19.0	41	0	0	0	0.0	0	0
2018	Rams	14	0	2	17	8.5	14	0	0	0	0.0	0	0
NEL TO	TAIS	68	3	42	627	14 9	42	1	0	0	0.0	0	0

	KHA	DAREL F	lodgi	E'S NFL	POSTS	EASON	RUSH	ING/R	ECEIVII	NG STA	TISTICS	j	
					REC	EIVING				RUS	SHING		
DATE	TEAM	GP	GS	NO.	YDS.	AVG.	LG	TD	NO.	YDS.	AVG.	LG	TD
2020	Browns	1	0	0	0	0.0	0	0	0	0	0.0	0	0
2018	Rams	3	0	0	0	0.0	0	0	0	0	0.0	0	0
NFL TO	TALS	4	0	0	0	0.0	0	0	0	0	0.0	0	0

		KHADARI	EL HODG	E'S NFL	REGUI	LAR SI	EASON I	RETUR	N STATI	STICS		
			KICKO	FF RETURN	S				PUNT RE	TURNS		
DATE	TEAM	RET.	YDS.	AVG.	LG	TD	NO.	FC	YDS.	AVG.	LG	TD
2022	Falcons	0	0	0.0	0	0	0	0	0	0.0	0	0
2021	Lions	0	0	0.0	0	0	0	0	0	0.0	0	0
2020	Browns	0	0	0.0	0	0	0	0	0	0.0	0	0
2019	Browns	0	0	0.0	0	0	0	0	0	0.0	0	0
2018	Rams	0	0	0.0	0	0	0	0	0	0.0	0	0
NFL TO	TALS	0	0	0.0	0	0	0	0	0	0.0	0	0

		KHADA	REL HOD	GE'S NF	L POS	rseas	ON RET	URN S	TATISTI	CS		
			KICKOF	F RETURNS					PUNT RETU	JRNS		
DATE	TEAM	RET.	YDS.	AVG.	LG	TD	NO.	FC	YDS.	AVG.	LG	TD
2020	Browns	0	0	0.0	0	0	0	0	0	0.0	0	0
2018	Rams	0	0	0.0	0	0	0	0	0	0.0	0	0
NFL TC	TALS	0	0	0.0	0	0	0	0	0	0.0	0	0

	KHADAREL HODGE'S SING	LE-GAME HIGHS: RI	ECEIVING
Receptions	5 at Seattle Seahawks, Jan 02, 2022	All-Purpose Yards	76 at Seattle Seahawks, Jan 02, 2022
	3 at Tampa Bay Buccaneers, Oct 09, 2022		73 vs. Philadelphia Eagles, Nov 22, 2020
	3 vs. New Orleans Saints, Sep 11, 2022		57 at Los Angeles Rams, Sep 18, 2022
	2 more at 3.	Special Teams Tackle	s 3 vs. Cincinnati Bengals, Dec 08, 2019
Receiving Yards	76 at Seattle Seahawks, Jan 02, 2022		2 at Cincinnati Bengals, Oct 23, 2022
	73 vs. Philadelphia Eagles, Nov 22, 2020		2 vs. Baltimore Ravens, Dec 22, 2019
	57 at Los Angeles Rams, Sep 18, 2022		1 more at 2.
Receiving Average	24.3 vs. Philadelphia Eagles, Nov 22, 2020	Most TDs	1 at Carolina Panthers, Nov 10, 2022
	15.2 at Seattle Seahawks, Jan 02, 2022	Miscellaneous Tackle	s 2 at Seattle Seahawks, Jan 02, 2022
	12.7 vs. New Orleans Saints, Sep 11, 2022		1 vs. Cincinnati Bengals, Sep 17, 2020
Longest Reception	42 at Seattle Seahawks, Jan 02, 2022		1 at Baltimore Rayens, Sep 13, 2020

Receiving TDs

42 vs. Philadelphia Eagles, Nov 22, 2020 41 vs. Pittsburgh Steelers, Nov 14, 2019

1 at Carolina Panthers, Nov 10, 2022

KHADAREL HODGE'S SINGLE-GAME HIGHS - POSTSEASON: RUSHING/RECEIVING

Special Teams Tackles

1 at New Orleans Saints, Jan 20, 2019

	KHADA	AREL	HODGE'S	2022	GXG R	EGUL	AR-SI	EASON	STATI	STICS	(FALC	CONS)	
				REC	EIVING				RUS	HING				
DATE	OPPONENT	P/S	NO.	YDS.	AVG.	LG	TD	NO.	YDS.	AVG.	LG	TD	W/L	SCORE
09/11	Saints	S	3	38	12.7	18	0	0	0	0.0	0	0	L	26-27
09/18	at Rams	Р	2	57	28.5	39	0	0	0	0.0	0	0	L	27-31
09/25	at Seahawks	Р	0	0	0.0	0	0	0	0	0.0	0	0	W	27-23
10/02	Browns	Р	0	0	0.0	0	0	0	0	0.0	0	0	W	23-20
10/09	at Buccaneers	Р	3	33	11.0	13	0	0	0	0.0	0	0	L	15-21
10/16	49ers	Р	0	0	0.0	0	0	0	0	0.0	0	0	W	28-14
10/23	at Bengals	Р	0	0	0.0	0	0	0	0	0.0	0	0	L	17-35
10/30	Panthers	Р	0	0	0.0	0	0	0	0	0.0	0	0	W	37-34+
11/06	Chargers	Р	1	19	19.0	19	0	0	0	0.0	0	0	L	17-20
11/10	at Panthers	Р	2	37	18.5	25t	1	0	0	0.0	0	0	L	15-25
11/20	Bears	Р	1	13	13.0	13	0	0	0	0.0	0	0	W	27-24
11/27	at Commanders	Р	0	0	0.0	0	0	0	0	0.0	0	0	L	13-19
12/04	Steelers	Р	0	0	0.0	0	0	0	0	0.0	0	0	L	16-19
2022 T	OTALS	13-1	12	197	16.4	39	1	0	0	0.0	0	0	5-8	

^{+ -} Overtime

	KHA	ADARE	L HODGI	E'S 202	21 GXG	REGU	LAR-	SEASO	N STA	ristics	i (LIO	NS)		
				REC	EIVING				RU9	HING				
DATE	OPPONENT	P/S	NO.	YDS.	AVG.	LG	TD	NO.	YDS.	AVG.	LG	TD	W/L/ T	SCORE
09/12	49ers					ON	INACTI	VE LIST					L	33-41
09/20	at Packers	Р	0	0	0.0	0	0	0	0	0.0	0	0	L	17-35
09/26	Ravens	Р	1	9	9.0	9	0	0	0	0.0	0	0	L	17-19
10/03	at Bears	Р	1	13	13.0	13	0	0	0	0.0	0	0	L	14-24
10/10	at Vikings	Р	1	17	17.0	17	0	0	0	0.0	0	0	L	17-19
10/17	Bengals	S	2	9	4.5	7	0	0	0	0.0	0	0	L	11-34
10/24	at Rams	Р	1	3	3.0	3	0	0	0	0.0	0	0	L	19-28
10/31	Eagles	P	0	0	0.0	0	0	0	0	0.0	0	0	L	6-44
11/14	at Steelers	Р	0	0	0.0	0	0	0	0	0.0	0	0	Т	16-16
11/21	at Browns	P	0	0	0.0	0	0	0	0	0.0	0	0	L	10-13
11/25	Bears	Р	0	0	0.0	0	0	0	0	0.0	0	0	L	14-16
12/05	Vikings	Р	1	9	9.0	9	0	0	0	0.0	0	0	W	29-27
12/12	at Broncos	Р	0	0	0.0	0	0	0	0	0.0	0	0	L	10-38
12/19	Cardinals	Р	0	0	0.0	0	0	0	0	0.0	0	0	W	30-12
12/26	at Falcons	Р	1	21	21.0	21	0	0	0	0.0	0	0	L	16-20
01/02	at Seahawks	Р	5	76	15.2	42	0	0	0	0.0	0	0	L	29-51
01/09	Packers	Р	0	0	0.0	0	0	0	0	0.0	0	0	W	37-30
2021 T	OTALS	16-1	13	157	12.1	42	0	0	0	0.0	0	0	3-13-1	

	KHADA	AREL	HODGE'S	2020	GXG R	EGUL	AR-SI	EASON	STAT	STICS	(BRO	WNS	i)	
				REC	EIVING				RU:	SHING				
DATE	OPPONENT	P/S	NO.	YDS.	AVG.	LG	TD	NO.	YDS.	AVG.	LG	TD	W/L	SCORE
09/13	at Ravens	Р	1	12	12.0	12	0	0	0	0.0	0	0	L	6-38
09/17	Bengals	Р	2	39	19.5	26	0	0	0	0.0	0	0	W	35-30
09/27	Football Team	Р	0	0	0.0	0	0	0	0	0.0	0	0	W	34-20
10/04	at Cowboys				D	ID NOT	PLAY (N	ULNI-NON	JRY)				W	49-38
10/11	Colts					INJ	URED RE	ESERVE					W	32-23
10/18	at Steelers					INJ	URED RE	ESERVE					L	7-38
10/25	at Bengals					INJ	URED RE	ESERVE					W	37-34
11/01	Raiders	Р	0	0	0.0	0	0	0	0	0.0	0	0	L	6-16
11/15	Texans	Р	0	0	0.0	0	0	0	0	0.0	0	0	W	10-7
11/22	Eagles	Р	3	73	24.3	42	0	0	0	0.0	0	0	W	22-17
11/29	at Jaguars	Р	3	31	10.3	17	0	0	0	0.0	0	0	W	27-25
12/06	at Titans						INACTI	VE					W	41-35
12/14	Ravens						INACTI	VE					L	42-47

0

15

42

0

RESERVE/COVID-19

0

0

0.0

12.5

0

0

0

0

0.0

0.0

0.0

0

0

0

0

0

W

L

W

0 11-5

20-6

24-22

16-23

	KHAE	DAREL	HODGE'S	5 2019	GXG R	EGUL	AR-SI	EASON	STATI	STICS	(BROV	WNS)	
				RECI	EIVING				RUS	HING			
DATE	OPPONENT	P/S	NO.	YDS.	AVG.	LG	TD	NO.	YDS.	AVG.	LG	TD W/L	SCORE
09/08	Titans	Р	0	0	0.0	0	0	0	0	0.0	0	0 L	13-43
09/16	at Jets	P	0	0	0.0	0	0	0	0	0.0	0	0 W	23-3
09/22	Rams	P	0	0	0.0	0	0	0	0	0.0	0	0 L	13-20
09/29	at Ravens	P	0	0	0.0	0	0	0	0	0.0	0	0 W	40-25
10/07	at 49ers	Р	0	0	0.0	0	0	0	0	0.0	0	0 L	3-31
10/13	Seahawks	P	0	0	0.0	0	0	0	0	0.0	0	0 L	28-32
10/27	at Patriots	P	0	0	0.0	0	0	0	0	0.0	0	0 L	13-27
11/03	at Broncos	P	1	10	10.0	10	0	0	0	0.0	0	0 L	19-24
11/10	Bills	P	0	0	0.0	0	0	0	0	0.0	0	0 W	19-16
11/14	Steelers	P	1	41	41.0	41	0	0	0	0.0	0	0 W	21-7
11/24	Dolphins	P	0	0	0.0	0	0	0	0	0.0	0	0 W	41-24
12/01	at Steelers	P	0	0	0.0	0	0	0	0	0.0	0	0 L	13-20
12/08	Bengals	P	0	0	0.0	0	0	0	0	0.0	0	0 W	27-19
12/15	at Cardinals	P	0	0	0.0	0	0	0	0	0.0	0	0 L	24-38
12/22	Ravens	S	1	6	6.0	6	0	0	0	0.0	0	0 L	15-31
12/29	at Bengals	P	1	19	19.0	19	0	0	0	0.0	0	0 L	23-33
2019 T	OTALS	16-1	4	76	19.0	41	0	0	0	0.0	0	0 6-10	

	KH	ADARE	L HODG	E'S 20	20 GXC	POS	TSE/	ASON S	TATIS1	rics (B	ROW	NS)		
				RECI	EIVING				RU:	SHING				
DATE	OPPONENT	P/S	NO.	YDS.	AVG.	LG	TD	NO.	YDS.	AVG.	LG	TD	W/L	SCORE
01/10	at Steelers					D	ID NO	T PLAY					W	48-37
01/17	at Chiefs	Р	0	0	0.0	0	0	0	0	0.0	0	0	L	17-22
2020 T	OTALS	1-0	0	0	0.0	0	0	0	0	0.0	0	0	1-1	

12/20 at Giants

12/27 at Jets

01/03 Steelers

2020 TOTALS

Р

Р

0

2

0

25

180



TIMOTHY HORNE

Defensive Lineman

BIRTHDATE 10/2<u>5/97</u> HEIGHT

WEIGHT 323 LBS _{NFL EXP.} Rookie ACQUIRED

CFA - '22

HOMETOWN

WADESBORO. N.C.

COLLEGE

KANSAS STATE

FALCONS (2022)

- » Recorded two total tackles (two solo) in Week 13 vs. Pittsburgh.
- Started along the defensive line and tallied three total tackles vs. Washington in Week 12.
- » Notched two total tackles and one quarterback hit in Week 11 against Chicago.
- » Finished with three total tackles in Week 10 vs. Carolina.
- » Tallied one pass defense in Week 9 vs. LA Chargers.
- » Recorded a career-high four total tackles (three solo) in Week 8 against Carolina.
- » Recorded one total tackle in Week 7 vs. Cincinnati.
- » Contributed on defense in Weeks 2-3 and Week 6.
- Recorded one total tackle in Week 5 vs. Tampa Bay.
 Finished with two total tackles in Week 4 vs. Cleveland.
- » Recorded one total tackle in NFL debut vs. New Orleans in Week 1.

- Played one season (2021) at Kansas State University after spending four seasons (2017-20) at the University of Charlotte.
- » Notched 121 total tackles, 17 tackles for loss, 4.0 sacks, and three fumble recoveries in 55 games (30 starts) in his collegiate career.
- » Recorded 20 total tackles (18 solo), three tackles for loss, 2.0 sacks and one fumble recovery in 12 games for Kansas State in 2021.
- Tallied 101 total tackles (44 solo), 14 tackles for loss, 2.0 sacks and two passes defensed in four seasons at Charlotte.
- » Earned all-Conference USA honors in 2020.

PERSONAL

- » Attended Anson High School in Wadesboro, N.C.
- » Recorded 22 tackles and 2.0 sacks as a junior and recorded 17 tackles, 1.5 sacks and two fumble recoveries as a sophomore.
- » Also lettered in basketball.
- » Son of Reva Horne

COLLEGE

TRANSACTIONS

Signed by the Atlanta Falcons following the 2022 NFL Draft.

REGULAR SEASON COMPARISON: DEFENSIVE - NEW ORLEANS SAINTS

				Т	ACKLES								١	MISC	
DATE	OPP	W/L	GP/GS	TOT	SOLO	ASST	SACK	YDS.	INT	TFL	PD	QBH	TD	FF	FR
9/11/22	ATL vs. NO	L	Р	1	1	0	0.0	0.0	0	0	0	0	0	0	0
TOTALS		0/1	1/0	1	1	0	0.0	0.0	0	0	0	0	0	0	0

TIMOTHY HORNE'S NFL REGULAR SEASON DEFENSIVE STATISTICS

							T.	ACKL	ES			IN	ITERC	EPT	ION	S		FUME	LES			ST			MI	SC
DATE	TEAM	GI	o GS	TK	S	Α	TFL	YDS	SK	YDS	QBH	NO	YDS	LG	TD	PD	FF	FR T	D YD	S T	K S	S A	FF	FR	S	Α
2022	Falcons	13	3 2	19	9	10	0	0	0.0	0.0	1	0	0	0	0	1	0	0	0	0	0 0	0	0	0	0	0
NFL TO	TALS	13	3 2	19	9	10	0	0	0.0	0.0	1	0	0	0	0	1	0	0	0	0	0 0	C	0	0	0	0

TIMOTHY HORNE'S SINGLE-GAME HIGHS: DEFENSIVE

Total Tackles 4 vs. Carolina Panthers, Oct 30, 2022

3 at Washington Commanders, Nov 27, 2022

3 at Carolina Panthers, Nov 10, 2022

Solo Tackles 3 at Carolina Panthers, Nov 10, 2022

3 vs. Carolina Panthers, Oct 30, 2022 2 vs. Pittsburgh Steelers, Dec 04, 2022

	TIMO.	гну н	IORN	E'S 2	02:	2 G	XG R	EG	UL/	AR-	SE	AS	0	N S	T/	ATI!	ST	CS	i (F	A	LC	01	IS)		
				T.	4CKL	.ES			INT	ERCE	РТ	ION	S	F	UN	IBLES			ST			MIS	SC.		
DATE	OPPONENT	P/S	TK S	A SK	YDS	TFL	YDS C	(BH	NO \	YDS	LG	TD	PD	FF	FR	TD Y	DS	ΤK	S A	FF	FR	S	Α	W/L	SCORE
09/11	Saints	Р	1 1	0.0	0.0	0	0	0	0	0	0	0	0	0	0	0	0	0	0 0	0	0	0	0	L	26-27
09/18	at Rams	P	0 0	0.0	0.0	0	0	0	0	0	0	0	0	0	0	0	0	0	0 0	0	0	0	0	L	27-31
09/25	at Seahawks	Р	0 0	0.0	0.0	0	0	0	0	0	0	0	0	0	0	0	0	0	0 0	0	0	0	0	W	27-23
10/02	Browns	P	2 0	2 0.0	0.0	0	0	0	0	0	0	0	0	0	0	0	0	0	0 0	0	0	0	0	W	23-20
10/09	at Buccaneers	Р	10	1 0.0	0.0	0	0	0	0	0	0	0	0	0	0	0	0	0	0 0	0	0	0	0	L	15-21
10/16	49ers	Р	0 0	0.0	0.0	0	0	0	0	0	0	0	0	0	0	0	0	0	0 0	0	0	0	0	W	28-14
10/23	at Bengals	Р	10	1 0.0	0.0	0	0	0	0	0	0	0	0	0	0	0	0	0	0 0	0	0	0	0	L	17-35
10/30	Panthers	Р	4 3	1 0.0	0.0	0	0	0	0	0	0	0	0	0	0	0	0	0	0 0	0	0	0	0	W	37-34+
11/06	Chargers	Р	0 0	0.0	0.0	0	0	0	0	0	0	0	1	0	0	0	0	0	0 0	0	0	0	0	L	17-20
11/10	at Panthers	Р	3 3	0.0	0.0	0	0	0	0	0	0	0	0	0	0	0	0	0	0 0	0	0	0	0	L	15-25
11/20	Bears	Р	2 0	2 0.0	0.0	0	0	1	0	0	0	0	0	0	0	0	0	0	0 0	0	0	0	0	W	27-24
11/27	at Commanders	S	3 0	3 0.0	0.0	0	0	0	0	0	0	0	0	0	0	0	0	0	0 0	0	0	0	0	L	13-19
12/04	Steelers	S	2 2	0.0	0.0	0	0	0	0	0	0	0	0	0	0	0	0	0	0 0	0	0	0	0	L	16-19
2022 T	OTALS	13-2	19 9	10 0.0	0.0	0	0	1	0	0	0	0	1	0	0	0	o	0	0 0	0	0	0	o	5-8	

^{+ -} Overtime



FALCONS (2022)

- » Ran for 17 yards (4.3 avg.) on four carries in Week 13 vs. Pittsburgh.
- Had 12 rushing yards on one carry vs. Washington in Week 12.
- » Recorded one reception for two yards in Week 11 vs. Chicago.
- » Rushed for 32 yards (6.4 avg.) on 5 carries in Week 10 against Carolina.
- » Ran for 34 rushing yards (4.9 avg.) in Week 9 vs. LA Chargers.
- » Rushed for a career-high 91 yards on a career-high 16 carries (5.7 avg.) including a career-long 30-yard run in the fourth quarter in Week 8 against Carolina.
- » Ran for 22 rushing yards (3.7 avg.) in Week 7 vs. Cincinnati.
- Finished with a career-high 59 yards on a career-high 16 carries (3.7 avg.) in Week 6 vs. San Francisco.
- » Rushed for 34 yards on eight carries (4.3 avg) in Week 5 against Tampa Bay.
- » Rushed for 56 yards and a touchdown on 10 carries (5.6 avg.) vs. Cleveland in Week 4.
- Made NFL debut and had one carry for three yards against the L.A. Rams in Week 2.

Spent the 2021 season as a member of the Falcons practice squad.

COLLEGE

- » Played four seasons (2017-20) at Ball State University in Muncie, Ind.
- Recorded 576 carries for 2,902 yards (5.0 avg.) and 21 touchdowns in 33 games for the Cadinals.
- » Rushed for 437 yards and six touchdowns on 80 carries (5.5 avg.) in three games as a senior in 2020.
- Finished with a career-high 1,275 rushing yards and 12 touchdowns on 248 attempts (5.1 avg.) in 12 games as a junior in 2019.
- » Registered 38 carries for 187 yards (4.9 avg.) as a sophomore in 2018.
- » Became the second freshman in school history to rush for more than 1,000 yards when he recorded 1,003 yards and three touchdowns on 210 carries (4.8 avg.) as a true freshman in 2017.

PERSONAL

- » Native of Atlanta and attended Locust Grove High School.
- Named the Region 4/5A Offensive Player of the Year when rushing for 1,487 yards and 13 touchdowns as a senior in 2016.
- » Son of Lindsey and Tammie Lamons.

CAREER

TRANSACTIONS

- » Signed by the Falcons as an undrafted free agent following the 2021 NFL Draft.
- » Waived by the Falcons on Aug. 31, 2021.
- Signed to the Falcons practice squad on Sept. 1, 2021.
- » Waived by the Falcons on Aug. 30, 2022.
- » Signed to Atlanta's practice squad on Aug. 31, 2022.
- » Signed to the Falcons active roster on Oct. 3, 2022.

CALEB HUNTLEY'S NFL REGULAR SEASON RUSHING/RECEIVING STATISTICS

					RI	USHING				RE	CEIVING		
DATE	TEAM	GP	GS	NO.	YDS.	AVG.	LG	TD	NO.	YDS.	AVG.	LG	TD
2022	Falcons	11	0	75	364	4.9	30	1	2	3	1.5	2	0
2021	Falcons	0	0	0	0	0.0	0	0	0	0	0.0	0	0
NFL TO	OTALS	11	0	75	364	4.9	30	1	2	3	1.5	2	0

CALEB HUNTLEY'S NFL REGULAR SEASON RETURN STATISTICS

			KICKOFF	FRETURNS					PUNT RETU	JRNS		
DATE	TEAM	RET.	YDS.	AVG.	LG	TD	NO.	FC	YDS.	AVG.	LG	TD
2022	Falcons	0	0	0.0	0	0	0	0	0	0.0	0	0
2021	Falcons	0	0	0.0	0	0	0	0	0	0.0	0	0
NFL TO	TALS	0	0	0.0	0	0	0	0	0	0.0	0	0

CALER HUNTLEY'S SINGLE-GAME HIGHS: RUSHING/RECEIVING

Rush Attempts 16 vs. Carolina Panthers, Oct 30, 2022 Longest Receptions 2 vs. Chicago Bears, Nov 20, 2022

16 vs. San Francisco 49ers, Oct 16, 2022 1 at Washington Commanders, Nov 27, 10 vs. Cleveland Browns, Oct 02, 2022 2022

10 vs. Cleveland Browns, Oct 02, 2022
91 vs. Carolina Panthers, Oct 30, 2022
All-Purpose Yards 91 vs. Carolina Panthers, Oct 30, 2022

Rushing Yards 91 vs. Carolina Panthers, Oct 30, 2022 59 vs. San Francisco 49ers, Oct 16, 2022 56 vs. Cleveland Browns. Oct 02, 2022 56 vs. Cleveland Browns. Oct 02, 2022

Rushing Average 5.7 vs. Carolina Panthers, Oct 30, 2022 Most TDs 1 vs. Cleveland Browns, Oct 02, 2022

5.6 vs. Cleveland Browns, Oct 02, 2022 4.9 vs. Los Angeles Chargers, Nov 06, 2022

> 22 at Tampa Bay Buccaneers, Oct 09, 2022 16 vs. San Francisco 49ers, Oct 16, 2022

30 vs. Carolina Panthers, Oct 30, 2022

Longest Runs

- Overtime

				RU:	SHING				REC	EIVING				
DATE	OPPONENT	P/S	NO.	YDS.	AVG.	LG	TD	NO.	YDS.	AVG.	LG	TD	W/L	SCORE
09/11	Saints					PR.A	ACTICE S	QUAD					L	26-27
09/18	at Rams					PR.A	ACTICE S	QUAD					L	27-31
09/25	at Seahawks					PR.A	ACTICE S	QUAD					W	27-23
10/02	Browns	Р	10	56	5.6	14	1	0	0	0.0	0	0	W	23-20
10/09	at Buccaneers	Р	8	34	4.3	22	0	0	0	0.0	0	0	L	15-21
10/16	49ers	Р	16	59	3.7	16	0	0	0	0.0	0	0	W	28-14
10/23	at Bengals	Р	6	22	3.7	10	0	0	0	0.0	0	0	L	17-35
10/30	Panthers	Р	16	91	5.7	30	0	0	0	0.0	0	0	W	37-34-
11/06	Chargers	Р	7	34	4.9	9	0	0	0	0.0	0	0	L	17-20
11/10	at Panthers	Р	5	32	6.4	15	0	0	0	0.0	0	0	L	15-25
11/20	Bears	Р	1	4	4.0	4	0	1	2	2.0	2	0	W	27-24
11/27	at Commanders	Р	1	12	12.0	12	0	1	1	1.0	1	0	L	13-19
12/04	Steelers	Р	4	17	4.3	6	0	0	0	0.0	0	0	L	16-19
2022 T	OTALS	10-0	74	361	4.9	30	1	2	3	1.5	2	0	5-8	


161

	CALE	о шп	ATI EVIC	2021	CVC DE	CIII A	n er	ACON (CTATIC	TICE (CALC	ONE		
	GALE	B MUI	NTLEY'S			GULA	H-5E/	HOUR:			7414.0	פאט		
				RU	SHING				REC	EIVING				
DATE	OPPONENT	P/S	NO.	YDS.	AVG.	LG	TD	NO.	YDS.	AVG.	LG	TD	W/L	SCORE
09/12	Eagles					PR.A	ACTICE !	SQUAD					L	6-32
09/19	at Buccaneers					PR.A	ACTICE :	SQUAD					L	25-48
09/26	at Giants				PRAC	TICE SC	II/DAU	NJURED F	RESERVE				W	17-14
10/03	Football Team				PRAC	TICE SC	II/DAU	NJURED F	RESERVE				L	30-34
10/10	Jets				PRAC	TICE SC	UAD/II	NJURED F	RESERVE				W	27-20
10/24	at Dolphins				PRAC	TICE SC	UAD/II	NJURED F	RESERVE				W	30-28
10/31	Panthers				PRAC	TICE SC	II/DAU	NJURED F	RESERVE				L	13-19
11/07	at Saints					PR.A	ACTICE !	SQUAD					W	27-25
11/14	at Cowboys					PR.A	ACTICE !	SQUAD					L	3-43
11/18	Patriots					PR.A	ACTICE !	SQUAD					L	0-25
11/28	at Jaguars					PR.A	ACTICE !	SQUAD					W	21-14
12/05	Buccaneers					PR.A	ACTICE :	SQUAD					L	17-30
12/12	at Panthers					PR.A	ACTICE !	SQUAD					W	29-21
12/19	at 49ers					PR.A	ACTICE !	SQUAD					L	13-31
12/26	Lions					PR.A	ACTICE !	SQUAD					W	20-16
01/02	at Bills					PR.A	ACTICE :	SQUAD					L	15-29

DID NOT PLAY

L 20-30

01/09 Saints 2021 TOTALS



GERMAIN IFEDI

Offensive Lineman

7

BIRTHDATE **06/02/94**

неібнт **6'5**" WEIGHT 338 LBS NFL EXP.

ACQUIRED

6 YRS UFA-22 (CHI)

HOMETOWN

HOUSTON. TEXAS

COLLEGE

TEXAS A&M

FALCONS (2022)

Served as a reserve offensive lineman on offense and contributed on special teams in Week 12 vs. Washington.

Contributed on special teams in Weeks 1-11 and Week 13.

CAREER

- Started 83 of 85 games over six NFL seasons in Seattle and Chicago prior to being signed by Atlanta.
- » Has started six postseason games with four at right tackle and two at right guard.
- » Appeared in nine games with seven starts at tackle for Chicago in 2021.
- Started all 16 games for Chicago in 2020, splitting time between guard and tackle.
- Started all 60 games he appeared in for Seattle from 2016-19.

- Played three seasons (2013-15) at Texas A&M University in College Station, Texas, after redshirting as a freshman in 2012.
- Started all 37 games he appeared in for the Aggies from 2013-15
- » Voted team captain his junior season and was named second-team All-SEC after starting 13 games at right tackle.
- » Named to the Sporting News Freshman All-America team in 2013.

PERSONAL

- » Attended Houston (Texas) Westside High School.
- Earned first-team All-Greater Houston by the Houston Chronicle as a senior in 2011.
- Earned second-team all-state honors by the Associated Press and first-team all-district 20-5A honors.
- » Son of Victoria Ifedi.
- » Majored in construction science at Texas A&M.

COLLEGE

TRANSACTIONS

- » Originally selected by the Seattle Seahawks in the first round (31st overall) of the 2016 NFL Draft.
- Signed by the Chicago Bears as an unrestricted free agent on March 25, 2020.
- » Re-signed by the Bears on April 1, 2021.
- » Signed by the Atlanta Falcons as an unrestricted free agent on April 6, 2022.

GERMAIN IFEDI'S NFL REGULAR SEASON STATISTICS

DATE	TEAM	GP	GS
2022	Falcons	13	0
2021	Bears	9	9
2020	Bears	16	16
2019	Seahawks	16	16
2018	Seahawks	15	15
2017	Seahawks	16	16
2016	Seahawks	13	13
NFL TC	TALS	98	85

GERMAIN IFEDI'S NFL POSTSEASON STATISTICS DATE TEAM GΡ 2020 Bears 1 1 2019 Seahawks 2 2 2018 Seahawks 1 1 Seahawks 2016 2 2 NFL TOTALS 6

	GERN	ЛAIN	IFEDI'S 2022 GXG REGULAR-SEASON STATISTICS (FALCONS)		
DATE	OPPONENT	P/S		W/L	į
09/11	Saints	Р		L	
09/18	at Rams	P		L	
09/25	at Seahawks	P		W	
10/02	Browns	P		W	
10/09	at Buccaneers	Р		L	
10/16	49ers	P		W	
10/23	at Bengals	P		L	
10/30	Panthers	Р		W	
11/06	Chargers	P		L	
11/10	at Panthers	Р		L	
11/20	Bears	P		W	
11/27	at Commanders	Р		L	
12/04	Steelers	P		L	
2022 T	OTALS	13-0		5-8	ı

^{+ -} Overtime

	GEF	IAMS	I IFEDI'S 2021 GXG REGULAR-SEASON STATISTICS (BEARS)		
DATE	OPPONENT	P/S		W/L	SCORE
09/12	at Rams	S		L	14-34
09/19	Bengals	S		W	20-17
09/26	at Browns	S		L	6-26
10/03	Lions	S		W	24-14
10/10	at Raiders	S		W	20-9
10/17	Packers		INJURED RESERVE	L	14-24
10/24	at Buccaneers		INJURED RESERVE	L	3-38
10/31	49ers		RESERVE/COVID-19	L	22-33
11/08	at Steelers		RESERVE/COVID-19	L	27-29
11/21	Ravens		INJURED RESERVE	L	13-16
11/25	at Lions		INJURED RESERVE	W	16-14
12/05	Cardinals		INJURED RESERVE	L	22-33
12/12	at Packers		INJURED RESERVE	L	30-45
12/20	Vikings	S		L	9-17
12/26	at Seahawks	S		W	25-24
01/02	Giants	S		W	29-3
01/09	at Vikings	S		L	17-31
2021 T	OTALS	9-9		6-11	

		GERMAIN	I IFEDI'S 2020 GXG REGULAR-SEASON STATISTICS (BEARS)		
DATE	OPPONEN [®]	IT P/S		W/L	SCORE
09/13	at Lions	S		W	27-23
09/20	Giants	S		W	17-13
09/27	at Falcons	S		W	30-26
10/04	Colts	S		L	11-19
10/08	Buccaneers	s S		W	20-19
10/18	at Panthers	s S		W	23-16
10/26	at Rams	S		L	10-24
11/01	Saints	S		L	23-26+
11/08	at Titans	S		L	17-24
11/16	Vikings	S		L	13-19
11/29	at Packers	S		L	25-41
12/06	Lions	S		L	30-34
12/13	Texans	S		W	36-7
12/20	at Vikings	S		W	33-27
12/27	at Jaguars	S		W	41-17
01/03	Packers	S		L	16-35
2020 T	TOTALS	16-16		8-8	

+	_	Overtime	

	GERN	ЛAIN II	FEDI'S 2019 GXG REGULAR-SEASON STATISTICS (SEAHAWKS)	
DATE	OPPONENT	P/S		W/L	SCORE
09/08	Bengals	S		W	21-20
09/15	at Steelers	S		W	28-26
09/22	Saints	S		L	27-33
09/29	at Cardinals	S		W	27-10
10/03	Rams	S		W	30-29
10/13	at Browns	S		W	32-28
10/20	Ravens	S		L	16-30
10/27	at Falcons	S		W	27-20
11/03	Buccaneers	S		W	40-34+
11/11	at 49ers	S		W	27-24+
11/24	at Eagles	S		W	17-9
12/02	Vikings	S		W	37-30
12/08	at Rams	S		L	12-28
12/15	at Panthers	S		W	30-24
12/22	Cardinals	S		L	13-27
12/29	49ers	S		L	21-26
2019 T	OTALS	16-16		11-5	

^{+ -} Overtime

	GERM <i>A</i>	AIN IFEDI'S 2020 GXG POSTSEASON STATISTICS (BEARS)		
DATE OPPONENT	P/S		W/L	SCORE
01/10 at Saints	S		L	9-21
2020 TOTALS	1-1		0-1	
GE	RMAIN	I IFEDI'S 2019 GXG POSTSEASON STATISTICS (SEAHAWKS)		
DATE OPPONENT	P/S		W/L	SCORE
DATE OPPONENT 01/05 at Eagles	P/S S		W/L W	SCORE 17-9
	P/S S S			SCORE 17-9 23-28



FALCONS (2022)

- » Notched four total tackles (three solo) vs. Pittsburgh in Week 13.
- Tallied five total tackles (one solo) and one quarterback hit vs. Washington in Week 12.
- » Recorded two total tackles (one solo), one tackle for loss, one quarterback hit, one pass defense and 1.0 sack in Week 11 vs. Chicago. He has 5.5 sacks on the season and 32 in his career. Jarrett tied Brady Smith (32.0) for the sixth-most sacks by a Falcon since 1982 when the individual sack became an official NFL statistic. Pro Football Hall of Famer Claude Humphrey owns the franchise record with 94.5 sacks from 1968 to 1978.
- » Notched five total tackles (one solo) and one quarterback hit in Week 10 vs. Carolina
- » Recorded three total tackles (two solo) and one tackle for loss in Week 9 against LA Chargers.
- » Recorded four total tackles (three solo) and two tackles for loss in Week 8 vs. Carolina, his second game this year with multiple TFLs.
- » Recorded two total tackles (one solo), three quarterback hits, 1.0 sack, one pass deflection and one tackle for loss in Week 7 against Cincinnati. Jarrett tied Lester Archambeau (31.0) for the seventh-most sacks since 1982 when the individual sack became an official NFL statistic. Jarrett's 4.5 sacks are the most he's had through seven games in his career and the most by any Falcon through seven games since 2018.
- Tallied three total tackles and one pass defensed vs. San Francisco in Week 6.
- Finished with three total tackles (two solo) and two QB hits in Week 5 vs. Tampa Bay.
- » Recorded five total tackles (three solo), two QB hits, 1.0 sack and one tackle for loss against Cleveland in Week 4.
- » Recorded five total tackles (four solo), matched his career high with three tackles for loss, 1.0 sack and one QB hit in Week 3 vs. Seattle.
- » Contributed on defense in Week 2 vs. LA Rams.
- » Recorded five total tackles (three solo), 1.5 sacks, one tackle for loss and two quarterback hits, marking his fourth-career multi-sack game in Week 1 vs. New Orleans.

CAREER

- » Has seen action in 123 games with 108 starts while totaling 407 tackles (223 solo) with 32.0 sacks, 64 tackles for loss, five forced fumbles, three fumble recoveries, 102 quarterback hits and three passes defensed.
- Started all 17 games totaling 59 total tackles (38 solo), 1.0 sack, three tackles for loss, one fumble recovery, 12

- quarterback hits and one pass defensed.
- Tallied 52 total tackles (27 solo), 4.0 sacks, eight tackles for loss, 20 quarterback hits and one fumble recovery in 16 games with 16 starts in 2020 and was named to his second-consecutive Pro Bowl.
- Started all 16 games in 2019. Recorded 69 tackles (38 solo), 12 tackles for loss, career-high 7.5 sacks, 16 quarterback hits and two forced fumbles.
- » Selected to his first career Pro Bowl in 2019.
- Started all 16 games in 2017, tallying 56 tackles (35 solo), 15 tackles for loss, four sacks, and 13 quarterback hits. Logged two tackles and two quarterback hits in two postseason games. Finished the regular season tied with Rams DT Aaron Donalds for the league lead in tackles for loss by a defensive tackle.
- Played in 16 games with 14 starts and totaled 47 tackles (20 solo) while adding three sacks, four tackles for loss, and one fumble recovery in 2016.
- » Tied an NFL record with three sacks in Super Bowl LI against New England. Since sacks became an official statistic in 1982, three other players have posted three in the Super Bowl - Darnell Dockett, Kony Ealy, and Reggie White.
- Played in 15 games, making two starts, and totaled 24 tackles (13 solo) with one sack, four tackles for loss and two quarterback hits as a rookie in 2015. Had his best game as a rookie at Tampa Bay (12/6), logging four tackles, one tackle for loss, and his first career sack. Made his first career start at Carolina (12/13). Posted a careerbest six tackles.

HONORS

- » Pro Bowl Selection (2x 2019-20)
- » NFC Defensive Player of the Week (Week 15, 2018)
- » Atlanta Falcons Walter Payton NFL Man of the Year Nominee (2018)

COLLEGE

- Finished his career starting 37 of the 48 games he played in and tallied 207 total tackles, 29.5 tackles for loss, 5.5 sacks, two forced fumbles and four fumble recoveries.
- » In 2014, he was named a permanent co-captain and was named a third-team All-American by Athlon. He was also selected first-team All-ACC. He started all 13 games during his senior year in 2014 and recorded 73 total tackles, 10 tackles for loss, 1.5 sacks, two forced fumbles and one fumble recovery.
- » In 2013 he posted 83 tackles, 11 tackles for loss, two sacks and two fumble recoveries. He earned All-ACC honors

from the media and coaches as well.

» In 2012, he was selected as an honorable mention sophomore All-American, an honorable mention All-ACC pick and was named the co-defensive player of the year by Clemson's coaching staff. sacks as a senior.

» He graduated from Clemson with a degree in Management in December 2014.

PERSONAL

He attended Rockdale County High School in Conyers, GA and recorded 101 tackles, 31.5 tackles for loss and nine

IN THE COMMUNITY

Giving Back

- » The Conyers, Georgia native has served the Atlanta community since his rookie season in 2015. Whether it's visiting local schools and hospitals or volunteering at homeless shelters. Jarrett is heavily involved within the community.
- In April of 2020, Jarrett began a first responders' delivery program in the City of Atlanta and Rockdale County, providing nearly 5,000 meals to first responders fighting on the front lines of the COVID-19 pandemic.
- In part of the NFL's recent expansion to its social justice platform, Jarrett helped implement a Social Justice Committee within the Falcons. The committee, which includes other players from the Falcons, focuses on developing initiatives and strategies with the goal of getting the team more involved within the city of Atlanta.

Big Men Don't Bully

» During his rookie season in 2015, Jarret started 'Big Men Don't Bully' - an anti-bullying campaign that educates youth about the harmful effects of bullying, In 2016, Jarrett received the opportunity to speak to elected leaders at the State House of Representatives at the Georgia State Capital to advocate the campaign's anti-bullying efforts.

Honors

Jarrett was nominated as the Falcons 2018 Walter Payton NFL Man of the Year.

TRANSACTIONS

- » Selected by the Falcons in the fifth round (137th overall) of the 2015 NFL Draft.
- » Placed under franchise tag on March 4, 2019.

	REGU	LAR S	SEASOI	N CON	IPARIS	ON: DI	FENSI	VE - N	EW O	RLEA	NS S	AINTS	3		
				Т	ACKLES								٨	ЛISC	
DATE	OPP	W/L	GP/GS	TOT	SOLO	ASST	SACK	YDS.	INT	TFL	PD	QBH	TD	FF	FR
10/15/15	ATL @ NO	L	Р	1	0	1	0.0	0.0	0	0	0	0	0	0	0
9/26/16	ATL @ NO	W	S	2	2	0	0.0	0.0	0	0	0	0	0	0	0
1/1/17	ATL vs. NO	W	S	3	1	2	1.0	8.0	0	1	0	1	0	0	0
12/7/17	ATL vs. NO	W	S	2	1	1	0.0	0.0	0	0	0	0	0	0	0
12/24/17	ATL @ NO	L	S	5	3	2	0.0	0.0	0	1	0	0	0	0	0
9/23/18	ATL vs. NO	L	S	3	2	1	0.0	0.0	0	0	0	0	0	0	0
11/22/18	ATL @ NO	L	S	1	0	1	0.0	0.0	0	0	0	1	0	0	0
11/10/19	ATL @ NO	W	S	3	2	1	2.5	17.0	0	2	0	5	0	0	0
11/28/19	ATL vs. NO	L	S	6	5	1	0.0	0.0	0	0	0	0	0	0	0
11/22/20	ATL @ NO	L	S	7	4	3	0.5	4.5	0	0	0	2	0	0	0
12/6/20	ATL vs. NO	L	S	3	1	2	0.0	0.0	0	0	0	1	0	0	0
11/7/21	ATL @ NO	W	S	5	5	0	0.0	0.0	0	0	1	1	0	0	0
1/9/22	ATL vs. NO	L	S	1	1	0	0.0	0.0	0	0	0	0	0	0	0
9/11/22	ATL vs. NO	L	S	6	3	3	1.5	14.0	0	1	0	2	0	0	0
TOTALS		5/9	14/13	48	30	18	5.5	43.5	0	5	1	13	0	0	0

GRADY JARRETT'S NFL REGULAR SEASON DEFENSIVE STATISTICS

							TA	CKLE	S			IN	TERC	EPT	ION	IS	F	U۱	ЛBLI	ES			ST			MI	SC
DATE	TEAM	GP	GS	TK	S	Α	TFL	YDS	SK	YDS	QBH	NO	YDS	LG	TD	PD	FF	FR	TD	YDS	ΤK	S	Α	FF	FR	S	Α
2022	Falcons	13	13	48	25	23	10	49	5.5	46.0	13	0	0	0	0	3	0	0	0	0	0	0	0	0	0	0	0
2021	Falcons	17	17	59	38	21	3	15	1.0	11.0	12	0	0	0	0	1	0	1	0	0	0	0	0	0	0	0	0
2020	Falcons	16	16	52	27	25	8	38	4.0	29.5	21	0	0	0	0	0	0	1	0	3	0	0	0	0	0	0	0
2019	Falcons	16	16	69	38	31	12	62	7.5	49.0	16	0	0	0	0	0	2	0	0	0	0	0	0	0	0	0	0
2018	Falcons	14	14	52	27	25	8	38	6.0	36.0	16	0	0	0	0	0	3	0	0	0	0	0	0	0	0	0	0
2017	Falcons	16	16	55	34	21	15	64	4.0	33.0	13	0	0	0	0	0	0	0	0	0	0	0	0	0	0	0	0
2016	Falcons	16	14	48	21	27	4	21	3.0	18.0	9	0	0	0	0	0	0	1	0	0	0	0	0	0	0	0	0
2015	Falcons	15	2	24	13	11	4	14	1.0	5.0	2	0	0	0	0	0	0	0	0	0	0	0	0	0	0	0	0
NFL TC	TALS	123	108	407	223	184	64	301	32.0	227.5	102	0	0	0	0	4	5	3	0	3	0	0	0	0	0	0	0

GRADY JARRETT'S NFL POSTSEASON DEFENSIVE STATISTICS

							T.	ACKL	ES.			IN	TERC	EPT	ION:	S		FU۱	ЛBLE	S			ST			MI	SC
DATE	TEAM	GP	GS	ΤK	S	Α	TFL	YDS	SK	YDS	QBH	NO	YDS	LG	TD	PD	FF	FR	TD	YDS	ΤK	S	Α	FF	FR	S	Α
2017	Falcons	2	2	2	2	0	0	0	0.0	0.0	2	0	0	0	0	0	0	0	0	0	0	0	0	0	0	0	0
2016	Falcons	3	3	10	7	3	3	11	3.0	11.0	5	0	0	0	0	0	0	0	0	0	0	0	0	0	0	0	0
NFL TO	OTALS	5	5	12	9	3	3	11	3.0	11.0	7	0	0	0	0	0	0	0	0	0	0	0	0	0	0	0	0

GRADY JARRETT'S SINGLE-GAME HIGHS: DEFENSIVE

Total Tackles	8 vs. Seattle Seahawks, Oct 27, 2019 7 at New Orleans Saints, Nov 22, 2020	Forced Fumbles	2 vs. Baltimore Ravens, Dec 02, 2018
	7 at Houston Texans, Oct 06, 2019		1 at Houston Texans, Oct 06,

...6 more at 7. 2019

Solo Tackles 5 at New Orleans Saints. Nov 07. 2021 1 at Minnesota Vikings, Sep 08,

5 vs. New Orleans Saints, Nov 07, 2021 2019
5 vs. New Orleans Saints, Nov 28, 2019 ...1 more at 1.

Sacks 2.5 at New Orleans Saints, Nov 10, 2019 Fumble Recoveries 1 at Carolina Panthers, Dec 12, 2021 2021 1 at Dallas Cowhous Sep 20.

2.0 vs. Arizona Cardinals, Dec 16, 2018 1 at Dallas Cowboys, Sep 20, 2.0 vs. New York Giants, Oct 22, 2018 2020 2020 ...1 more at 1.

1 at Cincinnati Bengals, Oct 23, 2022 **Tackles For Loss** 3 at Seattle Seahawks, Sep 25, ...2 more at 1.

3 vs. Carolina Panthers, Dec 31, 2017

...1 more at 3.

Longest Opponent's Fumble 3 at Dallas Cowboys, Sep 20,
Return 2020

GRADY JARRETT'S SINGLE-GAME HIGHS - POSTSEASON: DEFENSIVE

Total Tackles 5 vs. New England Patriots, Feb 05, 2017 4 vs. Seattle Seahawks, Jan 14, 2017 Sacks 3.0 vs. New England Patriots, Feb 05, 2017 Tackles For Loss 3 vs. New England Patriots, Feb 05, 2017

2 at Philadelphia Eagles, Jan 13, 2018

Solo Tackles 4 vs. New England Patriots, Feb 05, 2017

3 vs. Seattle Seahawks, Jan 14, 2017 2 at Philadelphia Eagles, Jan 13, 2018

	GRAD	IAL Y	RRI	11	r'S 2	022	G)	(G R	EGI	ULA	R-5	E/	15	ON	1 5	T/A	\TIS	Ī	CS (F	Αl	LC	01	IS]		
					TA	ACKLE	S			INT	ERCE	PTI	ON	S	F	UM	BLES		ST			MIS	SC		
DATE	OPPONENT	P/S	ΤK	S	A SK	YDS	TFL	YDS (QΒH	NO Y	/DS	LG	TD	PD	FF	FR ⁻	TD YD	S	TK S A	FF	FR	S	Α	W/L	SCORE
09/11	Saints	S	6	3	3 1.5	14.0	1	8	2	0	0	0	0	0	0	0	0	0	000	0	0	0	0	L	26-27
09/18	at Rams	S	0	0	0.0	0.0	0	0	0	0	0	0	0	0	0	0	0	0	000	0	0	0	0	L	27-31
09/25	at Seahawks	S	5	4	1 1.0	10.0	3	16	1	0	0	0	0	0	0	0	0	0	000	0	0	0	0	W	27-23
10/02	Browns	S	5	3	2 1.0	8.0	- 1	8	2	0	0	0	0	0	0	0	0	0	000	0	0	0	0	W	23-20
10/09	at Buccaneers	S	4	3	1 0.0	0.0	0	0	2	0	0	0	0	0	0	0	0	0	000	0	0	0	0	L	15-21
10/16	49ers	S	3	0	3 0.0	0.0	0	0	0	0	0	0	0	1	0	0	0	0	000	0	0	0	0	W	28-14
10/23	at Bengals	S	2	1	1 1.0	6.0	1	6	3	0	0	0	0	1	0	0	0	0	000	0	0	0	0	L	17-35
10/30	Panthers	S	4	3	1 0.0	0.0	2	2	0	0	0	0	0	0	0	0	0	0	000	0	0	0	0	W	37-34+
11/06	Chargers	S	3	2	1 0.0	0.0	- 1	1	0	0	0	0	0	0	0	0	0	0	000	0	0	0	0	L	17-20
11/10	at Panthers	S	5	1	4 0.0	0.0	0	0	1	0	0	0	0	0	0	0	0	0	000	0	0	0	0	L	15-25
11/20	Bears	S	2	1	1 1.0	8.0	1	8	1	0	0	0	0	1	0	0	0	0	000	0	0	0	0	W	27-24
11/27	at Commanders	S	5	1	4 0.0	0.0	0	0	1	0	0	0	0	0	0	0	0	0	000	0	0	0	0	L	13-19
12/04	Steelers	S	4	3	1 0.0	0.0	0	0	0	0	0	0	0	0	0	0	0	0	000	0	0	0	0	L	16-19
2022 T	OTALS	13-13	48	25	23 5.5	46.0	10	49	13	0	0	0	0	3	0	0	0	0	000	0	0	0	0	5-8	

+ -	Overtime

	GRAD	Y JA	RRI	EΤ	T'S 2	021	GX	G R	EGL	ILAF	1-5	ΕA	\5	DN	S	TA	TIS	TI	CS (F	AL	C	ON	[5]		
					TA	CKLE	S			INTER	RCE	PTI	ON:	5	F	UM	BLES		ST			MIS	SC.		
DATE	OPPONENT	P/S	ΤK	S	A SK	YDS ⁻	ΓFL \	'DS C	QBH I	NO YE	DS L	G T	D F	D	FF	FR T	TD YI	DS	TK S A	FF	FR	S	Α	W/L	SCORE
09/12	Eagles	S	0	0	0.0	0.0	0	0	0	0	0	0	0	0	0	0	0	0	000	0	0	0	0	L	6-32
09/19	at Buccaneers	S	4	2	2 0.0	0.0	0	0	1	0	0	0	0	0	0	0	0	0	000	0	0	0	0	L	25-48
09/26	at Giants	S	4	4	0 1.0	11.0	1	11	2	0	0	0	0	0	0	0	0	0	000	0	0	0	0	W	17-14
10/03	Football Team	S	2	2	0.0	0.0	0	0	0	0	0	0	0	0	0	0	0	0	000	0	0	0	0	L	30-34
10/10	Jets	S	3	3	0.0	0.0	0	0	0	0	0	0	0	0	0	0	0	0	000	0	0	0	0	W	27-20
10/24	at Dolphins	S	5	4	1 0.0	0.0	0	0	2	0	0	0	0	0	0	0	0	0	000	0	0	0	0	W	30-28
10/31	Panthers	S	4	2	2 0.0	0.0	1	1	1	0	0	0	0	0	0	0	0	0	000	0	0	0	0	L	13-19
11/07	at Saints	S	5	5	0.00	0.0	0	0	1	0	0	0	0	1	0	0	0	0	000	0	0	0	0	W	27-25
11/14	at Cowboys	S	5	2	3 0.0	0.0	1	3	1	0	0	0	0	0	0	0	0	0	000	0	0	0	0	L	3-43
11/18	Patriots	S	2	0	2 0.0	0.0	0	0	0	0	0	0	0	0	0	0	0	0	000	0	0	0	0	L	0-25
11/28	at Jaguars	S	2	1	1 0.0	0.0	0	0	1	0	0	0	0	0	0	0	0	0	000	0	0	0	0	W	21-14
12/05	Buccaneers	S	4	2	2 0.0	0.0	0	0	1	0	0	0	0	0	0	0	0	0	000	0	0	0	0	L	17-30
12/12	at Panthers	S	4	2	2 0.0	0.0	0	0	1	0	0	0	0	0	0	1	0	0	000	0	0	0	0	W	29-21
12/19	at 49ers	S	6	4	2 0.0	0.0	0	0	1	0	0	0	0	0	0	0	0	0	000	0	0	0	0	L	13-31
12/26	Lions	S	3	2	1 0.0	0.0	0	0	0	0	0	0	0	0	0	0	0	0	000	0	0	0	0	W	20-16
01/02	at Bills	S	5	2	3 0.0	0.0	0	0	0	0	0	0	0	0	0	0	0	0	000	0	0	0	0	L	15-29
	6 1 1	S	1	- 1	0.00	0.0	0	0	0	0	0	0	0	0	0	0	0	0	000	Ω	0	0	0	- 1	20-30
01/09	Saints	5	- 1	- 1	0.0	0.0	U	U	U	U	U	U	U	0	0	0	U	U	0 0 0	0	0	_	0	_	20 30
01/09 2021 T		5 17-17			21 1.0		3	15	12	0	0	-	0	1	0	1	0	0	000					7-10	20 30
. ,	OTALS	17-17	59	38	21 1.0	11.0	3	15	12	0	0	0	0	1	0	1	0	0	000	0	0	0	0	7-10	20 30
. ,		17-17	59	38	21 1.0 「'S 2 (11.0 D20	3 G X	15	12	0 JLAI	0 R-S	0 6E/	0	1 DN	0	1 T <i>F</i>	0 \TIS	0	000 CS (F	O A	LC	O	0 15]	7-10	20 30
2021 T	OTALS GRAD	17-17 Y JA F	59	38	21 1.0 ['S 2 (11.0 D20 ACKLE	3 G X	15 (G R	12 EGI	O JLAI INTE	O R-S RCE	O E/	0 45 ON	ON S	0 5	1 UM	O TIS BLES	0 TI	0 0 0 CS (F ST	O Al	O LC		0 15]	7-10	
2021 TO	OTALS GRAD OPPONENT	17-17 Y JA F	59 RRE	38 II S	21 1.0 T' S 2 TA A SK	11.0 D20 ACKLE YDS	3 G X	15 (G P	12 EG	O JLAI INTE	O R-S RCE DS L	O E/	0 15 ON	DIN S PD	O F	T/AUM	O TIS BLES	O TI DS	0 0 0 CS (F ST TK S A	O Al	O LG FR	O DN MIS	0 SC A	7-10 W/L	SCORE
2021 TO	OTALS GRAD OPPONENT Seahawks	17-17 Y JAF P/S S	TK	38 S 2	21 1.0 T' S 2 (T/A SK 3 1.5	11.0 D20 ACKLE YDS 11.0	3 GX S TFL Y	15 (F P) /DS (12 E F QBH	O JLAI INTE NO YI O	O R-S RCE DS I	O PTI G	0 A.S. ON D.	DIN S PD 0	F FF 0	1 UM	O TIE BLES TD YI	O TI OS O	0 0 0 CS (F ST TK S A 0 0 0	O FF	O FR O	O DN MIS S	0 SC A 0	7-10 W/L	SCORE 25-38
DATE 09/13 09/20	OTALS GRAD OPPONENT Seahawks at Cowboys	17-17 Y JAF P/S S S	59 RRE	38 II S	21 1.0 T'S 21 TA A SK 3 1.5 3 0.0	11.0 12(1) ACKLE YDS 11.0 0.0	3 GX SS TFL Y	15 (G R (DS (12 EGG QBH 3 0	O JLAI INTE	O R-S RCE DS I	OEF	0 0 0 0 0 0	1 S O O	0 F FF 0 0	UM FR 0	O TIS BLES	0 TI OS 0 3	0 0 0 CS (F ST TK S A 0 0 0 0 0 0	FF O	FR 0 0	O DN MIS S O O	0 SC A 0 0	7-10 W/L	SCORE 25-38 39-40
2021 TO	OTALS GRAD OPPONENT Seahawks at Cowboys Bears	17-17 Y JAF P/S S	59 TK 5	38 S 2 2	21 1.0 T' S 2 (T/A SK 3 1.5	11.0 D20 ACKLE YDS 11.0	3 GX S TFL Y	15 (F P) /DS (12 E F QBH	O JLAI INTE NO YI O	O R-S RCE DS I	O PTI G	0 A.S. ON D.	DIN S PD 0	F FF 0	T / UM	O TIE BLES ID YI O O	O TI OS O	0 0 0 CS (F ST TK S A 0 0 0	O FF	O FR O	O DN MIS S	0 SC A 0	7-10 W/L L	SCORE 25-38
DATE 09/13 09/20 09/27 10/05	OTALS GRAD OPPONENT Seahawks at Cowboys Bears at Packers	17-17 Y JAF P/S S S S S S	59 TK 5 4 4	\$ 2 2 3	21 1.0 T'S 2 A SK 3 1.5 3 0.0 1 1.0 1 0.0	11.0 12(1) ACKLE YDS 11.0 0.0 6.0 0.0	3 C)X S TFL 1 1 2	15 (G R (DS () 8 0 11	12 EFI 2BH 3 0 2	O JLAI INTE NO YI O O	OR-S	O EPTI G O O	0 0 0 0 0 0	1 S O O O	0 F FF 0 0 0	1 UM FR 0 1 0	D YI O O O O	0 DS 0 3 0	0 0 0 0 CS (F ST TK S A 0 0 0 0 0 0 0 0 0	FF 0 0 0 0	0 FR 0 0 0	0 MIS S 0 0	0 SC A 0 0	7-10 W/L L L	SCORE 25-38 39-40 26-30 16-30
DATE 09/13 09/20 09/27 10/05 10/11	OTALS GRAD OPPONENT Seahawks at Cowboys Bears at Packers Panthers	17-17 Y JAF P/S S S S S S S	59 TK 5 5 4	\$ 2 2 3 3 0	21 1.0 T'S 21 A SK 3 1.5 3 0.0 1 1.0 1 0.0 3 0.0	11.0 120 ACKLE YDS 11.0 0.0 6.0 0.0 0.0	3 GX	15 (G R (DS (8 0 11 3 0	12 DBH 3 0 2 0 1	O JLAI INTE	0 R-9 RCE DS I 0 0 0 0	0 PTII 0 0 0 0	0 AS ON 0 0 0 0	1 DN S PD 0 0 0 0 0	0 F FF 0 0 0	1 UM FR 0 1 0 0	BLES O O O O O O	0 DS 0 3 0	CS (F ST TK S A 0 0 0 0 0 0 0 0 0 0 0 0	0 FF 0 0 0 0	FR 0 0 0 0 0 0	0 IN S 0 0 0 0	0	7-10 W/L L L	SCORE 25-38 39-40 26-30 16-30 16-23
DATE 09/13 09/20 09/27 10/05 10/11 10/18	OTALS GRAD OPPONENT Seahawks at Cowboys Bears at Packers	17-17 Y JAF P/S S S S S S	TK 5 4 4 3	\$ 2 2 3 3	21 1.0 T'S 20 T/A SK 3 1.5 3 0.0 1 1.0 1 0.0 3 0.0 0 0.0	11.0 12(1) ACKLE YDS 11.0 0.0 6.0 0.0	3 GX TFL Y 1 1 2 1	15 (G R (DS () 8 0 11 3	12 EF 3 0 2 0	O JLAI INTE	OR-S	0 PTI 0 0 0 0	0 ON O O O O	1 S PD 0 0 0 0 0 0 0	0 F FF 0 0 0	1 UM FR 0 1 0	D YI O O O O	0 TI 0 3 0 0 0	0 0 0 0 CS (F ST TK S A 0 0 0 0 0 0 0 0 0	FF 0 0 0 0 0 0 0	0 FR 0 0 0	0 MIS S 0 0	0 IS SC A 0 0 0	7-10 W/L L L L	SCORE 25-38 39-40 26-30 16-30 16-23 40-23
DATE 09/13 09/20 09/27 10/05 10/11 10/18 10/25	OTALS GRAD OPPONENT Seahawks at Cowboys Bears at Packers Panthers at Vikings Lions	17-17 Y JAF P/S S S S S S S S S S	TK 5 4 4 3 1 2	\$ 2 2 3 3 0 1	21 1.0 T'S 2(T/A SK 3 1.5 3 0.0 1 1.0 1 0.0 3 0.0 0 0.0 1 0.0	11.0 12(1) 11.0 11.0 0.0 6.0 0.0 0.0 0.0	3 GX TFL 1 1 2 1 0 0	15 (G R 0 8 0 11 3 0 0	12 BEG 3 0 2 0 1 2 4	O INTERNO YE O O O O O O O	0 R-S RCE DS I 0 0 0 0 0	0 EPTI 0 0 0 0	0 A.S. ON 0 0 0 0 0	1	0 FFF 0 0 0 0 0	1 UM FR 0 1 0 0 0 0	BLES O O O O O O	0 DS 0 3 0 0 0	CS (F ST TK S A 0 0 0 0 0 0 0 0 0 0 0 0 0 0 0	FF 0 0 0 0 0 0 0 0	FR 0 0 0 0 0 0 0 0	0 DN MIS S 0 0 0 0 0	0	7-10 W/L L L L W	SCORE 25-38 39-40 26-30 16-30 16-23
DATE 09/13 09/20 09/27 10/05 10/11 10/18 10/25 10/29	OTALS OPPONENT Seahawks at Cowboys Bears at Packers Panthers at Vikings Lions at Panthers	17-17 Y JAF P/S S S S S S S S S S	TK 5 4 4 3 1 2 5	S 2 2 3 3 0 1 1 1 1	21 1.0 T'S 21 A SK 3 1.5 3 0.0 1 1.0 1 0.0 3 0.0 0 0.0 1 0.0 4 0.0	11.0 12(1) ACKLE YDS 11.0 0.0 6.0 0.0 0.0 0.0 0.0	3 GX TFL 1 1 2 1 0 0 0 0	15 (G R O O O O O O O O O O O O O O O O O O	12 DBH 3 0 2 0 1 2 4 0	0 JLAI INTEI 0 0 0 0 0 0 0 0 0 0	0 R-S RCE 0 0 0 0 0 0	0 EFF 0 0 0 0 0 0 0	0 A.S. ON 0 0 0 0 0 0 0	1 INSS O O O O O O O O O	0 FFF 0 0 0 0 0 0	1 UM FR 0 1 0 0 0 0 0 0 0 0 0	0 NTIS BLESS 0 0 0 0 0 0	0 0 0 0 0 0 0 0	CS (F ST TK S A 0	0 FF 0 0 0 0 0 0	FR 0 0 0 0 0 0 0 0 0	0 IIN MIS 0 0 0 0 0 0	0 0 15 0 0 0 0 0 0 0	7-10 W/L L L L L L	SCORE 25-38 39-40 26-30 16-30 40-23 22-23 25-17
DATE 09/13 09/20 09/27 10/05 10/11 10/18 10/25 10/29 11/08	OTALS GRAD OPPONENT Seahawks at Cowboys Bears at Packers Panthers at Vikings Lions at Panthers Broncos	17-17 Y JAF P/S S S S S S S S S S S S S S S S S S	TK 5 4 4 3 1 2 5 3	S 2 2 3 3 0 1 1 1 2	21 1.0 T'S 21 A SK 3 1.5 3 0.0 1 1.0 1 0.0 3 0.0 0 0.0 1 0.0 4 0.0 1 0.0	11.0 D2U ACKLE YDS 11.0 0.0 0.0 0.0 0.0 0.0 0.0 0.	3 GX 1 1 2 1 0 0 0 0	15 (G R O O O O O S	12 EGI 3 0 2 0 1 2 4 0 2	0 JLAI INTEI 0 0 0 0 0 0 0 0 0 0 0	0 R-S RCE 0 0 0 0 0 0 0	0 EPTI 0 0 0 0 0	0 ASi ON 0 0 0 0 0	1 ON S PD O O O O O O O	FF 0 0 0 0 0 0 0 0 0 0	1 UM FR 0 1 0 0 0 0 0 0 0 0 0 0	BLES O O O O O O O O	0 0 0 0 0 0 0 0 0	CS (F ST TK S A 0 0 0 0 0 0	FF 0 0 0 0 0 0 0 0 0 0 0 0 0 0 0 0 0 0	FR 0 0 0 0 0 0 0 0	0 MIS S 0 0 0 0 0 0 0	0 IS O O O O O O O O O	7-10 W/L L L L W L W W W	SCORE 25-38 39-40 26-30 16-30 16-23 40-23 22-23 25-17 34-27
DATE 09/13 09/20 09/27 10/05 10/11 10/18 10/25 10/29 11/08 11/22	OPPONENT Seahawks at Cowboys Bears at Packers Panthers at Vikings Lions at Panthers Broncos at Saints	17-17 Y JAF P/S S S S S S S S S S S S S S S S S S	TK 5 4 4 3 1 2 5	S 2 2 3 3 0 1 1 1 2 4	21 1.0 T'S 20 T/A SK 3 1.5 3 0.0 1 1.0 1 0.0 3 0.0 0 0.0 1 0.0 4 0.0 1 0.0 3 0.5	11.0 12.0 ACKLE YDS 11.0 0.0 0.0 0.0 0.0 0.0 0.0 0.	3 GX TFL 1 1 2 1 0 0 0 0	15 (G R) (O	12 PEGU 3 0 2 0 1 2 4 0 2 2 2	0 JLAI INTE 0 0 0 0 0 0 0 0 0 0 0 0 0 0	0 R-S RCE 0 0 0 0 0 0 0 0 0	0 PTII 0 0 0 0 0 0 0	0 A.S. ON 0 0 0 0 0 0 0 0 0	1	0 FFF 0 0 0 0 0 0 0	1 FR 0 0 0 0 0 0 0 0 0	0 TIS BLESS 0 0 0 0 0 0 0 0	0 0 0 0 0 0 0 0 0 0	CS (F ST TK S A 0 0 0 0 0 0	FF 0 0 0 0 0 0 0 0 0 0 0 0 0 0 0 0 0 0	FR 0 0 0 0 0 0 0 0 0 0 0 0 0 0 0 0 0 0 0	0 DN MIS S 0 0 0 0 0 0 0 0	0 0 0 0 0 0 0 0 0 0 0	7-10 W/L L L L W W W	SCORE 25-38 39-40 26-30 16-30 16-23 40-23 22-23 25-17 34-27 9-24
DATE 09/13 09/20 09/27 10/05 10/11 10/18 10/25 10/29 11/08 11/22 11/29	OTALS GRAD OPPONENT Seahawks at Cowboys Bears at Packers Panthers at Vikings Lions at Panthers Broncos at Saints Raiders	17-17 Y JAN P/S S S S S S S S S S S S S S S S S S S	TK 5 4 4 3 1 2 5 3 7 0	S 2 2 3 3 0 1 1 1 2	21 1.0 T'S 20 T/A SK 3 1.5 3 0.0 1 1.0 1 0.0 3 0.0 0 0.0 1 0.0 4 0.0 1 0.0 3 0.5 0 0.0	11.0 ACKLE YDS 11.0 0.0 0.0 0.0 0.0 0.0 0.0 0.0	3 GX TFL 1 1 2 1 0 0 0 1 0 0 0	15 (G R) (OS C) 8 0 11 3 0 0 0 0 5 0 0 0	12 EGI 3 0 2 0 1 2 4 0 2	0 JLAI INTE 0 0 0 0 0 0 0 0 0	0 R-S RCE DS I 0 0 0 0 0 0 0 0 0	0 EPTII 0 0 0 0 0 0 0 0	0 AS ON 0 0 0 0 0 0 0 0 0	1 ON S S O O O O O O O O O O O O O O O O	0 FFF 0 0 0 0 0 0 0 0	1 UM FR 0 1 0 0 0 0 0 0 0 0 0 0 0 0 0 0 0 0 0	0 TIS BLES 0 0 0 0 0 0 0 0 0	0 0 0 0 0 0 0 0 0 0 0	CS (F ST TK S A 0 0 0 0 0 0	FF 0 0 0 0 0 0 0 0 0 0 0 0 0 0 0 0 0 0	FR 0 0 0 0 0 0 0 0 0 0 0 0 0 0 0 0 0 0 0	0 MIS 0 0 0 0 0 0 0 0 0 0	0 IS) SC A 0 0 0 0 0 0 0 0	7-10 W/L L L L W W W W W W	SCORE 25-38 39-40 26-30 16-30 16-23 40-23 22-23 25-17 34-27 9-24 43-6
DATE 09/13 09/20 09/27 10/05 10/11 10/18 10/25 10/29 11/08 11/22 11/29 12/06	OTALS GRAD OPPONENT Seahawks at Cowboys Bears at Packers Panthers at Vikings Lions at Panthers Broncos at Saints Raiders Saints	17-17 Y JAN P/S S S S S S S S S S S S S S S S S S S	TK 5 5 4 4 3 1 2 5 3 7 0 3	S 2 2 3 3 0 1 1 1 2 4 0	21 1.0 T'S 2 A SK 3 1.5 3 0.0 1 1.0 1 0.0 3 0.0 0 0.0 1 0.0 4 0.0 1 0.0 3 0.5 0 0.0 2 0.0	11.0 ACKLE YDS 11.0 0.0 0.0 0.0 0.0 0.0 0.0 0.	3 GX 1 1 2 1 0 0 0 0 1 0 0 0	15 (G R O O O O O O O O O O O O O O O O O O	12 SQBH 3 0 2 0 1 2 4 0 2 2 2 1 1 1	0 JLAI INTE 0 0 0 0 0 0 0 0 0 0 0 0 0	0 R-S RCE DS I 0 0 0 0 0 0 0 0 0 0 0	0 PTII 0 0 0 0 0 0 0 0	0 ASI ON O O O O O O O O O O O O O	1 DN S PD 0 0 0 0 0 0 0 0 0 0 0 0 0 0 0 0 0 0	FFF 0 0 0 0 0 0 0 0 0 0 0 0 0 0 0 0 0 0	1 UM FR 0 1 0 0 0 0 0 0 0 0 0 0 0 0 0 0 0 0 0	0 TIS BLES 0 0 0 0 0 0 0 0 0 0	0 0 0 0 0 0 0 0 0 0 0 0 0	CS (F ST K S A 0	FF 0 0 0 0 0 0 0 0 0 0 0 0 0 0 0 0 0 0	FR 0 0 0 0 0 0 0 0 0 0 0 0 0 0 0 0 0 0 0	0 MIS S 0 0 0 0 0 0 0 0 0	0 0 0 0 0 0 0 0 0 0 0 0 0 0 0 0	7-10 W/L L L L W L W L W L	25-38 39-40 26-30 16-30 16-23 40-23 22-23 25-17 34-27 9-24 43-6 16-21
DATE 09/13 09/20 09/27 10/05 10/18 10/25 10/29 11/08 11/22 11/29 12/06 12/13	OTALS OPPONENT Seahawks at Cowboys Bears at Packers Panthers at Vikings Lions at Panthers Broncos at Saints Raiders Saints at Chargers	17-17 Y JAF P/S S S S S S S S S S S S S S S S S S	TK 5 5 4 4 3 1 2 5 3 7 0 3 5	S 2 2 3 3 0 1 1 1 2 4 0 1 4	21 1.0 T'S 2 A SK 3 1.5 3 0.0 1 1.0 1 0.0 3 0.0 0 0.0 1 0.0 4 0.0 1 0.0 3 0.5 0 0.0 2 0.0 1 0.0	11.0 12.0 ACKLE YDS 11.0 0.0 0.0 0.0 0.0 0.0 0.0 0.	3 GX ESS TFL ' 1 1 2 1 0 0 0 0 1 0 0 0 0 0	15 (G R O O O O O O O O O O O O O O O O O O	12 3 0 2 0 1 2 4 0 2 2 1 1	0 0 JLAI INTE 0 0 0 0 0 0 0 0 0 0 0 0 0 0 0	0 R-S RCE 0 0 0 0 0 0 0 0 0 0 0 0	0 PTII 0 0 0 0 0 0 0 0 0 0 0	0 0 0 0 0 0 0 0 0 0 0 0 0 0 0 0 0	1	FF 0 0 0 0 0 0 0 0 0 0 0 0 0 0 0 0 0 0	1 UM FR 0 1 0 0 0 0 0 0 0 0 0 0 0 0 0 0 0 0 0	0 TIS BLES TD YI 0 0 0 0 0 0 0 0 0 0 0	0 0 3 0 0 0 0 0 0 0 0 0	CS (F ST K S A 0	FF 0 0 0 0 0 0 0 0 0 0 0 0 0 0 0 0 0 0	FR 0 0 0 0 0 0 0 0 0 0 0 0 0 0 0 0 0 0 0	0 DN S 0 0 0 0 0 0 0 0 0 0 0	0 0 0 0 0 0 0 0 0 0 0 0 0 0 0	7-10 W/L L L W L W L W L W L L L L	SCORE 25-38 39-40 26-30 16-30 16-23 40-23 22-23 25-17 34-27 9-24 43-6 16-21 17-20
DATE 09/13 09/20 09/27 10/05 10/11 10/18 10/25 10/29 11/08 11/22 11/29 12/06 12/13 12/20	OTALS GRAD OPPONENT Seahawks at Cowboys Bears at Packers Panthers at Vikings Lions at Panthers Broncos at Saints Raiders Saints at Chargers Buccaneers	17-17 Y JAF P/S S S S S S S S S S S S S S S S S S	TK 5 5 4 4 3 1 2 5 3 7 0 3 5 1	S 2 2 3 3 0 1 1 1 2 4 0 1 4 0 1	21 1.0 T'S 21 A SK 3 1.5 3 0.0 1 1.0 1 0.0 3 0.0 0 0.0 1 0.0 4 0.0 1 0.0 3 0.5 0 0.0 2 0.0 1 0.0 0 1.0	11.0 12.0 ACKLE YDS 11.0 0.0 0.0 0.0 0.0 0.0 0.0 0.	3 G)X G)X G:S TFL 1 1 2 1 0 0 0 0 1 0 0 1 1 0 1 1 1 1 1 1	15 (G R 0 15)	12 3 0 2 0 1 2 4 0 2 2 1 1 0 0 1 1	0 JLAI INTE 0 0 0 0 0 0 0 0 0 0 0 0 0 0	0 R-S RCE 0 0 0 0 0 0 0 0 0 0 0 0 0	0 0 0 0 0 0 0 0 0 0 0 0 0 0 0 0	0 0 0 0 0 0 0 0 0 0 0 0 0 0 0 0 0 0 0	1 DNSS O O O O O O O O O O O O O O O O O O	FF 0 0 0 0 0 0 0 0 0 0 0 0 0 0 0 0 0 0	1 UM FR 0 1 0 0 0 0 0 0 0 0 0 0 0 0 0 0 0 0 0 0	0 TIE BLESS 0 0 0 0 0 0 0 0 0 0 0 0 0 0 0 0 0 0	0 0 0 0 0 0 0 0 0 0 0 0 0 0	ST (F S A 0 0 0 0 0 0 0 0 0 0 0 0 0 0 0 0 0 0	FF 0 0 0 0 0 0 0 0 0 0 0 0 0 0 0 0 0 0	FR 0 0 0 0 0 0 0 0 0 0 0 0 0 0 0 0 0 0 0	0 DN S 0 0 0 0 0 0 0 0 0 0 0 0 0 0 0 0 0	0 0 0 0 0 0 0 0 0 0 0 0 0 0 0 0	7-10 W/L L L W L W U U U U U U U U U U U U	SCORE 25-38 39-40 26-30 16-30 16-23 40-23 22-23 25-17 34-27 9-24 43-6 16-21 17-20 27-31
DATE 09/13 09/20 09/27 10/05 10/11 10/18 10/25 10/29 11/08 11/22 11/29 12/06 12/13	OTALS OPPONENT Seahawks at Cowboys Bears at Packers Panthers at Vikings Lions at Panthers Broncos at Saints Raiders Saints at Chargers	17-17 Y JAF P/S S S S S S S S S S S S S S S S S S	TK 5 5 4 4 3 1 2 5 3 7 0 3 5	S 2 2 3 3 0 1 1 1 2 4 0 1 4 1 1 1	21 1.0 T'S 2 A SK 3 1.5 3 0.0 1 1.0 1 0.0 3 0.0 0 0.0 1 0.0 4 0.0 1 0.0 3 0.5 0 0.0 2 0.0 1 0.0	11.0 12.0 ACKLE YDS 11.0 0.0 0.0 0.0 0.0 0.0 0.0 0.	3 GX ESS TFL ' 1 1 2 1 0 0 0 0 1 0 0 0 0 0	15 (G R O O O O O O O O O O O O O O O O O O	12 3 0 2 0 1 2 4 0 2 2 2 1 1 0 0	0 0 JLAI INTE 0 0 0 0 0 0 0 0 0 0 0 0 0 0 0	0 R-S RCE 0 0 0 0 0 0 0 0 0 0 0 0	0 PTII 0 0 0 0 0 0 0 0 0 0 0	0 0 0 0 0 0 0 0 0 0 0 0 0 0 0 0 0	1	FF 0 0 0 0 0 0 0 0 0 0 0 0 0 0 0 0 0 0	1 UM FR 0 1 0 0 0 0 0 0 0 0 0 0 0 0 0 0 0 0 0	0 TIS BLES TD YI 0 0 0 0 0 0 0 0 0 0 0	0 0 3 0 0 0 0 0 0 0 0 0	CS (F ST K S A 0	FF 0 0 0 0 0 0 0 0 0 0 0 0 0 0 0 0 0 0	FR 0 0 0 0 0 0 0 0 0 0 0 0 0 0 0 0 0 0 0	0 DN S 0 0 0 0 0 0 0 0 0 0 0	0 0 0 0 0 0 0 0 0 0 0 0 0 0 0	7-10 W/L L L W L W L W L W L L L L	SCORE 25-38 39-40 26-30 16-30 16-23 40-23 22-23 25-17 34-27 9-24 43-6 16-21 17-20

GRADY JARRETT'S 2019 GXG REGULAR-SEASON STATISTICS (FALCONS)

					TA	ACKLE	S.			INTE	ERCE	PT	ION	S	F	UN	BLES		ST		ı	MIS	С		
DATE	OPPONENT	P/S	ΤK	S	A SK	YDS ⁻	ΓFL \	YDS C	(BH	NO Y	'DS I	LG	TD	PD	FF	FR	TD Y	OS	TK S A	FF F	R	S	Α	W/L	SCORE
09/08	at Vikings	S	5	3	2 1.0	1.0	1	4	1	0	0	0	0	0	1	0	0	0	000	0	0	0	0	L	12-28
09/15	Eagles	S	5	3	2 1.0	8.0	1	8	2	0	0	0	0	0	0	0	0	0	000	0	0	0	0	W	24-20
09/22	at Colts	S	2	2	0.0	0.0	2	5	0	0	0	0	0	0	0	0	0	0	000	0	0	0	0	L	24-27
09/29	Titans	S	7	1	6 0.0	0.0	0	0	1	0	0	0	0	0	0	0	0	0	000	0	0	0	0	L	10-24
10/06	at Texans	S	7	5	2 0.0	0.0	1	1	0	0	0	0	0	0	1	0	0	0	000	0	0	0	0	L	32-53
10/13	at Cardinals	S	6	2	4 0.0	0.0	0	0	0	0	0	0	0	0	0	0	0	0	000	0	0	0	0	L	33-34
10/20	Rams	S	4	3	1 0.0	0.0	0	0	1	0	0	0	0	0	0	0	0	0	000	0	0	0	0	L	10-37
10/27	Seahawks	S	8	3	5 1.0	9.0	1	9	2	0	0	0	0	0	0	0	0	0	000	0	0	0	0	L	20-27
11/10	at Saints	S	3	2	1 2.5	17.0	2	14	5	0	0	0	0	0	0	0	0	0	000	0	0	0	0	W	26-9
11/17	at Panthers	S	0	0	0.0	0.0	0	0	1	0	0	0	0	0	0	0	0	0	000	0	0	0	0	W	29-3
11/24	Buccaneers	S	2	0	2 0.0	0.0	0	0	0	0	0	0	0	0	0	0	0	0	000	0	0	0	0	L	22-35
11/28	Saints	S	6	5	1 0.0	0.0	0	0	0	0	0	0	0	0	0	0	0	0	000	0	0	0	0	L	18-26
12/08	Panthers	S	4	4	0.0	0.0	1	1	0	0	0	0	0	0	0	0	0	0	000	0	0	0	0	W	40-20
12/15	at 49ers	S	6	2	4 0.0	0.0	1	6	0	0	0	0	0	0	0	0	0	0	000	0	0	0	0	W	29-22
12/22	Jaguars	S	3	2	1 1.0	6.0	1	6	2	0	0	0	0	0	0	0	0	0	000	0	0	0	0	W	24-12
12/29	at Buccaneers	S	1	1	0 1.0	8.0	1	8	1	0	0	0	0	0	0	0	0	0	000	0	0	0	0	W	28-22+
2019 T	OTALS	16-16	69	38	31 7.5	49.0	12	62	16	0	0	0	0	0	2	0	0	0	000	0	0	0	0	7-9	

^{+ -} Overtime



JALEEL JOHNSON

Defensive Lineman

BIRTHDATE **07/12/94**

HEIGHT

WEIGHT 316 LBS NFL EXP.

ACQUIRED

6 YRS

W (HOU) '22

HOMETOWN

BROOKLYN, N.Y.

IOWA

FALCONS (2022)

- » Contributed on defense in Week 13 vs. Pittsburgh.
- » Notched two total tackles (one solo) in his Falcons debut vs. Washington in Week 12.

CAREER

- » Appeared in 12 games with the Houston Texans in 2021, totaling 23 tackles (11 solo), two tackles for loss, one quarterback hit and his first career fumble recovery.
- » Played in 53 games for Minnesota Vikings (2017-20), totaling 87 total tackles (43 solo), 5.5 sacks, nine tackles for loss and nine QB hits.
- » In 2020 with the Vikings, he notched a single-season career-high 44 total tackles (22 solo), while also adding 1.5 sacks, three tackles for loss and two quarterback hits.
- in 2019, he appeared in all 16 games for the Vikings (three starts) and set single-season career highs in sacks (3.5), quarterback hits (five) and tackles for loss (five).

COLLEGE

- Played four seasons (2013-16) at the University of lowa in Iowa City after redshirting his freshman season (2012).
- » Earned First-Team All-Big Ten honors his senior

season (2016) after totaling 55 tackles (29 solo), 10 tackles for loss and eight sacks.

- » Received Honorable Mention All-Big Ten honors by the league coaches and media following his junior season (2013) when he tallied 45 total tackles (22 solo), 5.5 tackles for loss and four sacks in 14 games.
- Received an increased role during his sophomore campaign (2012) as he appeared in all 13 games and notched 11 total tackles (two solo), with 2.5 tackles for loss and one sack.
- » Appeared in seven games as a freshman (2013).

PERSONAL

- Attended Montini Catholic High School in Lombard, Ill. for his senior year after spending his first three years at St. Joseph's High School in Westchester, Ill.
- » Al-State recognition as a senior. Was a team captain and played both offensive and defensive line as his team went 12-2 en route to winning the state 5A championship.
- » Earned two letters as a wrestler at St. Joseph's.
- » Son of Tina and Ralph Johnson.
- » Majored in Sociology at Iowa

TRANSACTIONS

- Originally selected by the Minnesota Vikings in the fourth round (109th overall) of the 2017 NFL Draft.
- » Signed with the Houston Texans as an unrestricted free agent on April 8, 2021.
- » Released by the Houston Texans on August 31, 2021.
- » Signed to the New Orleans Saints practice squad on September 6, 2021.
- » Released by the New Orleans Saints on September 14, 2021.
- » Signed by the Houston Texans on September 15, 2021.
- » Signed by the New Orleans Saints as an unrestricted free agent on April 4, 2022.
- » Released by the New Orleans Saints on August 11, 2022.
- » Signed by the New Orleans Saints on August 15, 2022.
- » Released by the New Orleans Saints on August 23, 2022.
- » Signed to the Atlanta Falcons practice squad on October 5, 2022.
- » Signed to the Houston Texans active roster on Oct. 27, 2022.

- » Waived by Houston on Nov. 19, 2022.
- » Claimed off waivers by the Atlanta Falcons on Nov. 21, 2022.

	REGUI	LAR S	SEASOI	A COM	IPARIS	ON: DE	FENSI	VE - N	EW O	RLEA	NS S	AINT	5		
	TACKLES														
DATE	OPP	W/L	GP/GS	TOT	SOLO	ASST	SACK	YDS.	INT	TFL	PD	QBH	TD	FF	FR
10/28/18	MIN vs. NO	L	Р	1	0	1	0.0	0.0	0	0	0	0	0	0	0
12/25/20	MIN @ NO	L	S	3	2	1	0.0	0.0	0	0	0	0	0	0	0
TOTALS		0/2	2/1	4	2	2	0.0	0.0	0	0	0	0	0	0	0

	PO!	STSE	ASON (:OMP/	ARISON	l: DEFE	INSIVE	- NEV	V ORL	EAN!	S SAI	NTS			
				Т	ACKLES								Λ	ЛISC	
DATE	OPP	W/L	GP/GS	TOT	SOLO	ASST	SACK	YDS.	INT	TFL	PD	QBH	TD	FF	FR
1/5/20	MIN @ NO	W	Р	1	1	0	0.0	0.0	0	1	0	0	0	0	0
TOTALS		1/0	1/0	1	1	0	0.0	0.0	0	1	0	0	0	0	0

		JALEEL	JOHN	S0	IN'	5 N	IFL	REC	UL	AR	SEA	SO	N DI	EFI	NS	IV	E S	ST <i>F</i>	\TI	STI	cs						
							TΑ	CKLE	S			IN	TERC	EPT	ION	S		FUN	1BLE	S			ST			MIS	5C
DATE	TEAM	GP	GS	ΤK	S	Α	TFL	YDS	SK	YDS	QBH	NO	YDS	LG	TD	PD	FF	FR	TD	YDS	ΤK	S	Α	FF	FR	S	Α
2022	Texans	3	2	5	4	1	0	0	1.0	0.0	1	0	0	0	0	0	0	1	0	0	0	0	0	0	0	0	0
							V	√ent f	rom .	Atlan	ta to F	loust	ton.														
2022	Falcons	0	0	2	1	1	0	0	0.0	0.0	0	0	0	0	0	0	0	0	0	0	0	0	0	0	0	0	0
2022	TOTAL	3	2	7	5	2	0	0	1.0	0.0	1	0	0	0	0	0	0	-1	0	0	0	0	0	0	0	0	0
2021	Texans	12	0	23	11	12	2	3	0.0	0.0	1	0	0	0	0	0	0	1	0	0	0	0	0	0	0	0	0
2020	Vikings	16	16	44	22	22	3	7	1.5	8.5	2	0	0	0	0	0	0	0	0	0	0	0	0	0	0	0	0
2019	Vikings	16	3	29	15	14	5	18	3.5	19.5	5	0	0	0	0	0	0	0	0	0	0	0	0	0	0	0	0
2018	Vikings	16	1	13	6	7	1	1	0.5	0.5	2	0	0	0	0	0	1	0	0	0	0	0	0	0	0	0	0
2017	Vikings	5	0	1	0	- 1	0	0	0.0	0.0	0	0	0	0	0	0	0	0	0	0	0	0	0	0	0	0	0
NFL TC	TALS	68	22	117	59	58	11	29	6.5	28.5	11	0	0	0	0	0	1	2	0	0	0	0	0	0	0	0	0

		JALE	EL JO	ΗN	S	01	1'5	NFL	PO	STS	EAS	ON	DEI	FEN	ISI	VE	S 1	Αī	ris	TICS	5						
							1	ACKI	.ES			IN	ITERC	EPT	ION	S		FUΛ	ЛBLE	ES			ST			MIS	5C
DATE	TEAM	GF	GS GS	TK	S	Α	TFL	YDS	SK	YDS	QBH	NO	YDS	LG	TD	PD	FF	FR	TD	YDS	ΤK	S	Α	FF	FR	S	Α
2019	Vikings	2	2 0	2	1	1	1	6	0.0	0.0	0	0	0	0	0	0	0	0	0	0	0	0	0	0	0	0	0
2017	Vikings	2	2 0	2	1	1	0	0	0.0	0.0	0	0	0	0	0	0	0	0	0	0	0	0	0	0	0	0	0
NFL TO	TALS	4	1 0	4	2	2	1	6	0.0	0.0	0	0	0	0	0	0	0	0	0	0	0	0	0	0	0	0	0

JALEEL JOHNSON'S SINGLE-GAME HIGHS: DEFENSIVE

Total Tackles 7 vs. Dallas Cowboys, Nov 22, 2020 6 at Indianapolis Colts, Sep 20, 2020 6 vs. Denver Broncos, Nov 17, 2019

6 vs. Denver Broncos, Nov 17, 2019

Solo Tackles 4 at Indianapolis Colts, Sep 20, 2020

3 vs. Tennessee Titans, Oct 30, 2022 3 vs. New England Patriots, Oct 10, 2021

...4 more at 3.

Sacks 1.0 vs. Tennessee Titans, Oct 30, 2022

1.0 vs. Dallas Cowboys, Nov 22, 2020

...3 more at 1.0.

Forced Fumbles 1 at Chicago Bears, Nov 18, 2018
Fumble Recoveries 1 vs. New England Patriots, Oct 10, 2021
Tackles For Loss 2 vs. Denver Broncos, Nov 17, 2019

1 at Miami Dolphins, Nov 07, 2021

...7 more at 1.

JALEEL JOHNSON'S SINGLE-GAME HIGHS - POSTSEASON: DEFENSIVE

Total Tackles 2 at Philadelphia Eagles, Jan 21, 2018
1 at San Francisco 49ers, Jan 11, 2020

1 at New Orleans Saints, Jan 05, 2020 Solo Tackles 1 at New Orleans Saints, Jan 05, 2020

1 at Philadelphia Eagles, Jan 21, 2018

Tackles For Loss 1 at New Orleans Saints, Jan 05, 2020

JALEEL JOHNSON'S 2022 GXG REGULAR-SEASON STATISTICS (FALCONS/TEXANS)

				TACKL	.ES			INT	ERCEF	TIC	SNC	,	FUI	MBLE:	5		ST		١	MIS	C		
DATE	OPPONENT	P/S	TKSAS	K YDS	TFL \	/DS C)BH	NO Y	DS L	G T	D F	D F	FR	TD Y	′DS	TK S	Α	FF F	R	S	Α	W/L	SCORE
09/11	Saints							NOT	ON	٩N'	Y TE	AM										L	26-27
09/18	at Rams							NOT	ON	٩N)	Y TE	AM										L	27-31
09/25	at Seahawks							NOT	ON	٩N'	Y TE	AM										W	27-23
10/02	Browns							NOT	ON	٩N)	Y TE	AM										W	23-20
10/09	at Buccaneers							PR/	ACTIO	E S	QU	ΑD										L	15-21
10/16	49ers							PR/	ACTIO	E S	QU	AD										W	28-14
10/23	at Bengals							PR/	ACTIO	E S	QU	ΑD										L	17-35
							We	nt fro	m Fal	con	ıs to	Tex	ans										
10/30	Titans	Р	3 3 0 1	.0 0.0	0	0	1	0	0	0	0	0 0	0	0	0	0 0	0	0	0	0	0	L	10-17
11/03	Eagles	S	10 10	0.0	0	0	0	0	0	0	0	0 0) 1	0	0	0 0	0	0	0	0	0	L	17-29
11/13	at Giants	S	1100	0.0	0	0	0	0	0	0	0	0 0	0	0	0	0 0	0	0	0	0	0	L	16-24
11/20	Commanders							NC	10 TC	N R	DST	ER										L	10-23
11/27	at Dolphins							NC	10 TC	N R	DST	ER										L	15-30
12/04	Browns							NC	10 TC	N R	DST	ER										L	14-27
12/11	at Cowboys							NC	10 TC	N R	OST	ER										L	23-27
2022 T	OTALS	3-2	5 4 1 1	.0 0.0	0	0	1	0	0	0	0	0 0) 1	0	0	0 0	0	0	0	0	0	3-11	

JALEEL JOHNSON'S 2021 GXG REGULAR-SEASON STATISTICS (TEXANS)

				T	ACKL	ES			INTE	RCE	PTI	ON	S	F	UM	BLES			ST			MIS	C		
DATE	OPPONENT	P/S	TK S	A SK	YDS :	TFL \	/DS Q	ВН	NO Y	'DS	LG	TD	PD	FF	FR	TD Y	DS	TK S	Α	FF	FR	S	Α	W/L	SCORE
09/12	Jaguars								NO	ТО	N R	OST	TER											W	37-21
09/19	at Browns	P	0 0	0.0	0.0	0	0	0	0	0	0	0	0	0	0	0	0	0 0	0	0	0	0	0	L	21-31
09/23	Panthers	Р	10	1 0.0	0.0	0	0	0	0	0	0	0	0	0	0	0	0	0 0	0	0	0	0	0	L	9-24
10/03	at Bills	Р	3 1	2 0.0	0.0	0	0	0	0	0	0	0	0	0	0	0	0	0 0	0	0	0	0	0	L	0-40
10/10	Patriots	Р	3 3	0.0	0.0	0	0	0	0	0	0	0	0	0	1	0	0	0 0	0	0	0	0	0	L	22-25
10/17	at Colts	Р	0 0	0.0	0.0	0	0	0	0	0	0	0	0	0	0	0	0	0 0	0	0	0	0	0	L	3-31
10/24	at Cardinals								ON	INA	CTI	VE I	LIST	-										L	5-31
10/31	Rams								ON	INA	CTI	VE I	LIST	-										L	22-38
11/07	at Dolphins	Р	2 1	1 0.0	0.0	1	2	0	0	0	0	0	0	0	0	0	0	0 0	0	0	0	0	0	L	9-17
11/21	at Titans	Р	3 0	3 0.0	0.0	0	0	1	0	0	0	0	0	0	0	0	0	0 0	0	0	0	0	0	W	22-13
11/28	Jets	Р	4 2	2 0.0	0.0	0	0	0	0	0	0	0	0	0	0	0	0	0 0	0	0	0	0	0	L	14-21
12/05	Colts	Р	2 2	0.0	0.0	0	0	0	0	0	0	0	0	0	0	0	0	0 0	0	0	0	0	0	L	0-31
12/12	Seahawks	Р	2 0	2 0.0	0.0	0	0	0	0	0	0	0	0	0	0	0	0	0 0	0	0	0	0	0	L	13-33
12/19	at Jaguars	Р	1 1	0.0	0.0	1	1	0	0	0	0	0	0	0	0	0	0	0 0	0	0	0	0	0	W	30-16
12/26	Chargers								RESE	RVE	/C	IVC	D-1	9										W	41-29
01/02	at 49ers	Р	2 1	1 0.0	0.0	0	0	0	0	0	0	0	0	0	0	0	0	0 0	0	0	0	0	0	L	7-23
01/09	Titans								ON	INA	CTI	VE I	LIST	-										L	25-28
2021 T	OTALS	12-0	23 11	12 0.0	0.0	2	3	1	0	0	0	0	o	0	1	0	0	0 0	0	0	0	0	0	4-13	

JALEEL JOHNSON'S 2020 GXG REGULAR-SEASON STATISTICS (VIKINGS) TACKLES INTERCEPTIONS **FUMBLES** ST MISC DATE OPPONENT P/S TK S A SKYDS TFLYDS QBH NO YDS LG TD PD FF FR TD YDS TK S A FF FR S A W/L SCORE 09/13 Packers S 4 3 10.0 0.0 0 0 0 0 0 0 0 0 0000000 34-43 09/20 at Colts 6 4 2 0.0 0.0 0 0 0 0 0 0 0000000 11-28 09/27 Titans 4 2 2 0.0 0.0 0 0 0 0 0 0000000 30-31 ς Ω Ω 0 0 0 0 Ω 10/04 at Texans ς 10.0 0.0 n Ω Ω O n Ω 0 0 0 0 0 O 0000000 W 31-23 10/11 at Seahawks 2 1 1 0.0 0.0 Ω 0 0 0 0 0 0 0000000 26-27 S 0 0 0 0 0 10/18 Falcons 3 0 3 0.5 1.5 Λ 1 Λ Λ Λ Λ 0 0 0 Λ n 0000000 23-40 4 3 10.0 0.0 28-22 11/01 at Packers S 0 0 0 0 0 0 0 0 0 0 0 0 0000000 W 11/08 Lions 1 0 0.0 0.0 0 0 0 0 0 0 0 0000000 34-20 11/16 S 0 0 0 0.0 0.0 0 0 0 0 0 0 0 0 0 0 0 0000000 W 19-13 at Bears 28-31 11/22 Cowboys S 3 4 1.0 7.0 1 0 0 0 0 0 0 0 0 0000000 1 11/29 Panthers S 1 0 10.0 0.0 0 0 0 0 0 0 0 0 0 0 0 0 0000000 W 28-27 12/06 Jaguars 0 0 0 0 0 0 0 0 0 0 0000000 ς 2 0 200 00 0 0 W 27-24+ 1 0 10.0 0.0 0 0 0 0 0 0 0 0 0 0 0 0000000 12/13 at Buccaneers ς Ω T 14-26 0 0 0 12/20 Bears ς 4 2 2 0.0 0.0 Ω 0 Ω 0 0 0 0 0 0000000 27-33

0000000

0 0 0 0 0 0

0 0000000

0000000

0 000 0 0 0 0 7-9

33-52

37-35

W

12/25 at Saints

01/03 at Lions

S

S 0

3 2 1 0.0 0.0

16-16 44 22 22 1.5 8.5

0 0 0.0 0.0

0 0 0 0

0 0 0 0 0 0 0 0 0 0

2

	JALE	EL JO	HN	SC	JN'S	201	9 G	XG I	REC	:UL	AR-	SI	AS	60	N	ST	ATI	ST	TC	s (VII	KI	NG	S]		
					TA	ACKLI	ES			INT	ERCE	PTI	ON	S	F	UM	BLES			ST			MIS	SC		
DATE	OPPONENT	P/S	TK	S	A SK	YDS	TFL '	YDS (QBH	NO Y	'DS	LG	TDI	PD	FF	FR ⁻	TD YI	DS	ΤK	S A	FF	FR	S	Α	W/L	SCORE
09/08	Falcons	Р	1	1	0.0	0.0	0	0	0	0	0	0	0	0	0	0	0	0	0	0 0	0	0	0	0	W	28-12
09/15	at Packers	P	1	1	0.0	0.0	0	0	0	0	0	0	0	0	0	0	0	0	0	0 0	0	0	0	0	L	16-21
09/22	Raiders	P	0	0	0.0	0.0	0	0	0	0	0	0	0	0	0	0	0	0	0	0 0	0	0	0	0	W	34-14
09/29	at Bears	P	1	1	0.0	0.0	1	1	0	0	0	0	0	0	0	0	0	0	0	0 0	0	0	0	0	L	6-16
10/06	at Giants	Р	0	0	0.0	0.0	0	0	0	0	0	0	0	0	0	0	0	0	0	0 0	0	0	0	0	W	28-10
10/13	Eagles	P	2	0	2 0.0	0.0	0	0	0	0	0	0	0	0	0	0	0	0	0	0 0	0	0	0	0	W	38-20
10/20	at Lions	Р	1	1	0.0	0.0	0	0	0	0	0	0	0	0	0	0	0	0	0	0 0	0	0	0	0	W	42-30
10/24	Redskins	P	0	0	0.0	0.0	0	0	0	0	0	0	0	0	0	0	0	0	0	0 0	0	0	0	0	W	19-9
11/03	at Chiefs	Р	3	0	3 0.5	3.5	0	0	1	0	0	0	0	0	0	0	0	0	0	0 0	0	0	0	0	L	23-26
11/10	at Cowboys	S	2	2	0.0	0.0	0	0	0	0	0	0	0	0	0	0	0	0	0	0 0	0	0	0	0	W	28-24
11/17	Broncos	S	6	3	3 1.0	3.0	2	4	1	0	0	0	0	0	0	0	0	0	0	0 0	0	0	0	0	W	27-23
12/02	at Seahawks	P	2	1	1 0.0	0.0	0	0	0	0	0	0	0	0	0	0	0	0	0	0 0	0	0	0	0	L	30-37
12/08	Lions	P	3	2	1 1.0	4.0	1	4	2	0	0	0	0	0	0	0	0	0	0	0 0	0	0	0	0	W	20-7
12/15	at Chargers	P	2	2	0 1.0	9.0	1	9	1	0	0	0	0	0	0	0	0	0	0	0 0	0	0	0	0	W	39-10
12/23	Packers	Р	1	1	0.0	0.0	0	0	0	0	0	0	0	0	0	0	0	0	0	0 0	0	0	0	0	L	10-23
12/29	Bears	S	4	0	4 0.0	0.0	0	0	0	0	0	0	0	0	0	0	0	0	0	0 0	0	0	0	0	L	19-21
2019 T	OTALS	16-3	29	15	14 3.5	19.5	5	18	5	0	0	0	0	0	0	0	0	0	0	0 0	0	0	0	0	10-6	

	JA	LEEL .	JOHI	NS	01	I'S :	201	9 G	XG	PO:	STS	ΕA	SC	IN	51	Α	TIS	TIL	5	(VI	KI	NG	5)			
					Т	ACKI	ES			IN.	TERCI	EPT	ION	IS	F	UN	1BLE	ES		ST			MI:	SC		
DATE	OPPONENT	P/S	TK S	Α	SK	YDS	TFL	YDS	QBH	NO	YDS	LG	TD	PD	FF	FR	TD	YDS	ΤK	S A	FF	FR	S	Α	W/L	SCORE
01/05	at Saints	Р	1 1	0	0.0	0.0	1	6	0	0	0	0	0	0	0	0	0	0	0	0 0	0	0	0	0	W	26-20+
01/11	at 49ers	Р	10	1 (0.0	0.0	0	0	0	0	0	0	0	0	0	0	0	0	0	0 0	0	0	0	0	L	10-27
2019 T	OTALS	2-0	2 1	1	0.0	0.0	1	6	0	0	0	0	0	0	0	0	0	0	0	0 0	0	0	0	0	1-1	

^{+ -} Overtime

²⁰²⁰ TOTALS + - Overtime



YDUNGHDE KDD

Kicker

Q

 WEIGHT 193 LBS NFL EXP. 5 YRS

13

ACQUIRED FA '19

HOMETOWN

SEOUL. SOUTH KOREA

GEORGIA SOUTHERN

FALCONS (2022)

- Made three-of-three field goals, his 18th career game with at least three field goals, and one extra point for 10 total points in Week 13 vs. Pittsburgh. Koo's 50 and 51-yard field goals were his fifth and sixth field goals of 50-ormore yards this season and the 18th and 19th of his career. His two field goals Sunday mark the third time in his career with multiple kicks of 50-or-more yards in a game.
- Made 2-of-3 field goals, including 47 and 48-yard field goals vs. Washington in Week 12.
- » Made 2-of-2 field goals, including a 53-yarder with 1:47 remaining in the fourth quarter to take a three-point lead, and one extra point for seven total points in Week 11 against Chicago. Since joining the Falcons in 2019, Koo has made 11-of-13 field goal attempts (84.6 percent) in the final two minutes of the fourth quarter and overtime.
- » Made 1-of-1 field goals in Week 10 vs. Carolina.
- Made 1-of-2 field goals and an extra point for a total of four points in Week 9 against LA Chargers.
- Made 3-of-3 field goals in Week 8 vs. Carolina, his 17th career game with at least three field goals, and two extra points for 11 total points. His 41-yard game-winning field goal in overtime was the first game-winner of this season and the fourth of his career. Koo's 41-yard field goal in overtime was his fifth field goal of 40-or-more yards this season and 27th of his career. Since joining the Falcons in 2019, Koo is 9-of-12 in the fourth quarter or overtime when the Falcons are tied or training by 3-or-fewer points.
- » Made 4-of-4 extra point attempts in the Falcons 28-14 victory over San Francisco in Week 6.
- Made 3-of-3 field goals, his 16th career game with at least three field goals, and one extra point for 10 total points against Cleveland in Week 4.
- Made 2-of-2 field goal attempts and one extra point for seven total points vs. Seattle in Week 3. Koo's 54-yard field goal ties his career-high and is the fifth time in his career he's hit a 54-yarder. Koo becomes the eighth player to hit a field goal of at least 54 yards at Lumen Field. His 54-yard field goal on Sunday is tied for the third longest kick at Lumen Field since it opened in 2005.
- » Made 1-of-2 field goal attempts and two extra points for five total points in Week 2 vs. LA Rams.
- Made four-of-five field goal attempts, including tying his career-long with a 54-yard field goal in Week 1 vs. New Orleans. This marked his second career game with two field goals of 50 yards or longer.

CAREER

Played in 17 games making 27-of-29 (93.1 percent) field goal

attempts with a long of 54 yards in 2021.

- Made three game-winning field goals (Week 3, 7, and 9) in 2021. Koo was one field goal short to sharing the NFL record for most game-winning field goals in a season (4) with Jason Elam (2007) and Matt Prater (2011).
- » Made 37-of-39 attempts (94.9 percent), including 8-of-8 from at least 50 yards and 33 extra point attempts for a career-high 144 points in 15 games in 2020. Led the NFL in made field goals and tied for the league lead in points scored.
- Surpassed Matt Bryant (35 in 2016, 2017) for the most made field goals in a single season with 37, and became the first player in franchise history to make at least eight field goals of at least 50 yards without a miss.
- From Week 4-15 of the 2020 season, made 27 consecutive field goals, the longest such streak in a single season in franchise history and the second-longest streak in franchise history overall.
- » Played in eight games for the Falcons in 2019, converting 23-of-26 field goal attempts, 15 PATs and totaling 84 points. Koo led the NFL with most points from Week 10-17.
- Went four-for-four (37, 36, 48, 30) on field goals in his debut with the Falcons against the New Orleans Saints in Week 10 of 2019. Named NFC Special Teams Player of the Week for his performance.
- Made all four field goal attempts, including a 37-yarder, 35-yarder, 29-yarder, and a season-long 50-yarder during Week 14 against the Carolina Panthers in 2019. The Georgia Southern alum also recovered Damontae Kazee's fumble at the Carolina 16-yard line, which set up his 29yard field goal. Named NFC Special Teams Player of the Week for his performance.
- Spent time with the New England Patriots practice squad during October of 2019.
- Signed with the Atlanta Legends of the AAF in January of 2019 where he was 14-for-14 on field goals in eight games.
- Signed by the Los Angeles Chargers as a free agent following the 2017 NFL Draft; converted three of six fieldgoal attempts and all nine of his extra-point attempts.

HONORS

- » Pro Bowl Selection (2020)
- » NFC Special Teams Player of the Week (2x Week 10, 2019: Week 14, 2019)
- » NFC Special Teams Player of the Month (November, 2020)

COLLEGE

- » Became the first kicker in Georgia Southern history to be named a finalist for the Lou Groza Award.
- » In 2016, he became the program's first FBS All-American (Third-Team).
- During his senior season (2016), he led the team in scoring with 85 points and also ranked second in the country for field goal percentage hitting 19 of 20 tries.
- » At the end of his collegiate career, he set a new school record for career field goal percentage, hitting 31 of 35 (88.6%).
- » Received All-Sun Belt honors.

PERSONAL

» One of four NFL players born in South Korea.

IN THE COMMUNITY

Giving Back

» In 2019, his first season with the Falcons, Koo and a small group of teammates hosted a Thanksgiving Dinner for homeless women at the Atlanta Mission.

TRANSACTIONS

- » Signed with the Los Angeles Chargers as an undrafted free agent following the 2017 NFL Draft.
- » Signed with the Atlanta Legends of the AAF on January 14, 2019.
- » Signed to the New England Patriots practice squad on October 4, 2019.
- » Signed by the Atlanta Falcons on October 29, 2019.
- » Signed a five-year contract extension with the Falcons on March 15, 2022.

	REGI	JLAR	SEAS	ON C	OMF	ARIS	DN: KI	CKIN	IG - I	NEW	OR	LEAN!	s SAII	NTS			
DATE	OPP	W/L	GP/GS	FGM	FGA	PCT	LONG	XPM	XPA	PTS	1-19	20-29	30-39	40-49	50+	KO	ТВ
11/10/19	ATL @ NO	W	Р	4	4	100%	48	2	2	14	0-0	0-0	0-0	1-1	0-0	7	3
11/28/19	ATL vs. NO	L	Р	2	3	66.7%	45	0	1	6	0-0	0-0	0-0	1-1	0-0	5	0
11/22/20	ATL @ NO	L	Р	3	3	100%	52	0	0	0	0-0	1-1	0-0	0-0	0-0	4	1
12/6/20	ATL vs. NO	L	Р	3	3	100%	53	1	1	10	0-0	0-0	1-1	0-0	0-0	0	0
11/7/21	ATL @ NO	W	Р	2	2	100%	32	3	3	9	0-0	0-0	1-1	0-0	0-0	5	0
1/9/22	ATL vs. NO	L	Р	2	2	100%	54	2	2	8	0-0	0-0	0-0	1-1	0-0	5	2
9/11/22	ATL vs. NO	L	Р	4	5	80%	54	2	2	14	0-0	1-1	0-0	0-0	0-0	0	0
TOTALS		2/5	7/0	20	22	90.9%	54	10	11	61	0-0	2-2	2-2	3-3	0-0	26	6

		YOUNG	HOE KOO'	S NFL RI	EGULAR	SEASO	N KICKI	NG STA	ristics		
DATE	TEAM	GP	FGM	FGA	PCT.	LG	XP	XPA	PCT.	BLK	PTS
2022	Falcons	13	23	28	82.1	54	27	29	93.1	1	96
2021	Falcons	17	27	29	93.1	54	30	30	100.0	0	111
2020	Falcons	15	37	39	94.9	54	33	36	91.7	0	144
2019	Falcons	8	23	26	88.5	50	15	16	93.8	0	84
				Went fr	om L.A. Cha	rgers to A	tlanta.				
2019	Chargers	0	0	0	0.0	0	0	0	0.0	0	0
2019	TOTAL	8	23	26	88.5	50	15	16	93.8	0	84
2018	Chargers	0	0	0	0.0	0	0	0	0.0	0	0
2017	Chargers	4	3	6	50.0	41	9	9	100.0	1	18
NFL TC	TALS	57	113	128	88.3	54	114	120	95.0	2	453

YOUNGHOE KOO'S NFL REGULAR SEASON FIELD-GOAL ACCURACY STATISTICS

DATE	TEAM	1-19	PCT.	20-29	PCT.	30-39	PCT.	40-49	PCT.	50+	PCT.
2022	Falcons	0-0	0.0	5-5	100.0	4-4	100.0	8-9	88.9	6-10	60.0
2021	Falcons	0-0	0.0	8-8	100.0	9-9	100.0	6-7	85.7	4-5	80.0
2020	Falcons	0-0	0.0	10-10	100.0	11-12	91.7	8-9	88.9	8-8	100.0
2019	Falcons	0-0	0.0	6-6	100.0	9-10	90.0	7-9	77.8	1-1	100.0
				Went	from L.A. Ch	nargers to A	tlanta.				
2019	Chargers	0-0	0.0	0-0	0.0	0-0	0.0	0-0	0.0	0-0	0.0
2019	TOTAL	0-0	0.0	6-6	100.0	9-10	90.0	7-9	77.8	1-1	100.0
2018	Chargers	0-0	0.0	0-0	0.0	0-0	0.0	0-0	0.0	0-0	0.0
2017	Chargers	0-0	0.0	2-2	100.0	0-0	0.0	1-4	25.0	0-0	0.0
NFL TO	TALS	0-0	0.0	31-31	100.0	33-35	94.3	30-38	78.9	19-24	79.2

YOUNGHOE KOO'S SINGLE-GAME HIGHS: KICKER

Field Goals Made 5 vs. Las Vegas Raiders, Nov 29, 2020 5 at Tampa Bay Buccaneers, Dec 29, 2019 4 vs. New Orleans Saints, Sep 11, 2022

...5 more at 4.

Field Goal Attempts 5 vs. New Orleans Saints, Sep 11, 2022 5 vs. Las Vegas Raiders, Nov 29, 2020 ...1 more at 5.

Longest Field Goals Made 54 at Seattle Seahawks, Sep 25, 2022 54 vs. New Orleans Saints, Sep 11, 2022 ...3 more at 54.

Longest Field Goals Attempt 63 vs. New Orleans Saints, Sep 11, 2022 58 at Washington Commanders, Nov 27,

2022 54 at Seattle Seahawks, Sep 25, 2022 ...4 more at 54.

PATs Made 4 vs. Carolina Panthers, Oct 30, 2022 4 vs. San Francisco 49ers, Oct 16, 2022 ...4 more at 4. PAT Attempts 4 vs. Carolina Panthers, Oct 30, 2022 4 vs. San Francisco 49ers, Oct 16, 2022

...4 more at 4.

19 vs. Las Vegas Raiders, Nov 29, 2020 16 at Minnesota Vikings, Oct 18, 2020 16 at Tampa Bay Buccaneers, Dec 29, 2019 ...1 more at 16.

Special Teams Tackles 1 at Carolina Panthers, Dec 12, 2021 1 at Jacksonville Jaguars, Nov 28, 2021

...2 more at 1.

Kickoff Average

...2 more at 1.

66.2 vs. Jacksonville Jaguars, Dec 22, 2019

66.2 vs. Tampa Bay Buccaneers, Dec 20, 2020

Field Goal Percentage 66.1 vs. Carolina Panthers, Dec 08, 2019 100.0 vs. New Orleans Saints, Sep 11, 2022 100.0 vs. Las Vegas Raiders, Nov 29, 2020

...6 more at 100.0.

				FIELD GO	ALS			EXT	RA POINTS				
DATE	OPPONENT		FGM	FGA	PCT	LG	XP	XPA	PCT	BLK	PTS	W/L	SCORE
09/11	Saints	Р	4	5	80.0	54	2	2	100.0	0	14	L	26-27
09/18	at Rams	Р	1	2	50.0	26	2	2	100.0	0	5	L	27-31
09/25	at Seahawks	Р	2	2	100.0	54	3	3	100.0	0	9	W	27-23
10/02	Browns	Р	3	3	100.0	45	2	2	100.0	0	11	W	23-20
10/09	at Buccaneers	Р	0	1	0.0	0	1	1	100.0	0	1	L	15-21
10/16	49ers	P	0	0	0.0	0	4	4	100.0	0	4	W	28-14
10/23	at Bengals	Р	1	1	100.0	43	2	2	100.0	0	5	L	17-35
10/30	Panthers	P	3	3	100.0	41	4	4	100.0	0	13	W	37-34+
11/06	Chargers	Р	1	2	50.0	29	2	2	100.0	0	5	L	17-20
11/10	at Panthers	P	1	1	100.0	33	0	2	0.0	1	3	L	15-25
11/20	Bears	Р	2	2	100.0	53	3	3	100.0	0	9	W	27-24
11/27	at Commanders	Р	2	3	66.7	48	1	1	100.0	0	7	L	13-19
12/04	Steelers	Р	3	3	100.0	51	1	1	100.0	0	10	L	16-19
2022 T	OTALS	13	23	28	82.1	54	27	29	93.1	1	96	5-8	

+ - Overtime

VOLUMENUE KUUIG 2021 GAG DI	EGULAR-SEASON STATISTICS (FALCONS)
YUUNUNUE KUU 3 ZUZI UAU N	ICUULANESICASIUN SITATISTIUS TEAUGUNST


				FIELD GO	ALS			EXT	RA POINTS				
DATE	OPPONENT		FGM	FGA	PCT	LG	XP	XPA	PCT	BLK	PTS	W/L	SCORE
09/12	Eagles	Р	2	2	100.0	27	0	0	0.0	0	6	L	6-32
09/19	at Buccaneers	Р	1	1	100.0	36	2	2	100.0	0	5	L	25-48
09/26	at Giants	Р	1	1	100.0	40	2	2	100.0	0	5	W	17-14
10/03	Football Team	P	1	1	100.0	25	3	3	100.0	0	6	L	30-34
10/10	Jets	Р	2	2	100.0	52	3	3	100.0	0	9	W	27-20
10/24	at Dolphins	P	3	3	100.0	36	3	3	100.0	0	12	W	30-28
10/31	Panthers	Р	2	3	66.7	53	1	1	100.0	0	7	L	13-19
11/07	at Saints	Р	2	2	100.0	32	3	3	100.0	0	9	W	27-25
11/14	at Cowboys	Р	1	1	100.0	35	0	0	0.0	0	3	L	3-43
11/18	Patriots	Р	0	1	0.0	0	0	0	0.0	0	0	L	0-25
11/28	at Jaguars	Р	0	0	0.0	0	3	3	100.0	0	3	W	21-14
12/05	Buccaneers	Р	1	1	100.0	21	2	2	100.0	0	5	L	17-30
12/12	at Panthers	Р	3	3	100.0	48	2	2	100.0	0	11	W	29-21
12/19	at 49ers	Р	2	2	100.0	48	1	1	100.0	0	7	L	13-31
12/26	Lions	Р	2	2	100.0	53	2	2	100.0	0	8	W	20-16
01/02	at Bills	Р	2	2	100.0	28	1	1	100.0	0	7	L	15-29
01/09	Saints	Р	2	2	100.0	54	2	2	100.0	0	8	L	20-30
2021 T	OTALS	17	27	29	93.1	54	30	30	100.0	0	111	7-10	

YOUNGHOE KOO'S 2020 GXG REGULAR-SEASON STATISTICS (FALCONS)

				ALS		EXTRA POINTS							
DATE	OPPONENT		FGM	FGA	PCT	LG	XP	XPA	PCT	BLK	PTS	W/L	SCORE
09/13	Seahawks	Р	2	2	100.0	49	1	2	50.0	0	7	L	25-38
09/20	at Cowboys	Р	4	4	100.0	42	3	3	100.0	0	15	L	39-40
09/27	Bears	Р	2	3	66.7	36	2	3	66.7	0	8	L	26-30
10/05	at Packers					ON INA	CTIVE LIS	ST				L	16-30
10/11	Panthers	Р	3	3	100.0	54	1	1	100.0	0	10	L	16-23
10/18	at Vikings	P	4	4	100.0	50	4	4	100.0	0	16	W	40-23
10/25	Lions	Р	0	0	0.0	0	2	2	100.0	0	2	L	22-23
10/29	at Panthers	P	4	4	100.0	37	1	2	50.0	0	13	W	25-17
11/08	Broncos	Р	2	2	100.0	52	4	4	100.0	0	10	W	34-27
11/22	at Saints	P	3	3	100.0	52	0	0	0.0	0	9	L	9-24
11/29	Raiders	Р	5	5	100.0	54	4	4	100.0	0	19	W	43-6
12/06	Saints	Р	3	3	100.0	53	1	1	100.0	0	10	L	16-21
12/13	at Chargers	Р	1	1	100.0	45	2	2	100.0	0	5	L	17-20
12/20	Buccaneers	P	2	2	100.0	52	3	3	100.0	0	9	L	27-31
12/27	at Chiefs	Р	0	1	0.0	0	2	2	100.0	0	2	L	14-17
01/03	at Buccaneers	Р	2	2	100.0	22	3	3	100.0	0	9	L	27-44
2020 T	OTALS	15	37	39	94.9	54	33	36	91.7	0	144	4-12	

YOUNGHOE KOO'S 2019 GXG REGULAR-SEASON STATISTICS (CHARGERS/FALCONS)

		FIELD GOALS					EXTRA POINTS					
DATE OPPONENT		FGM	FGA	PCT	LG	XP	XPA	PCT	BLK	PTS	W/L	SCORE
09/08 Colts					NOT C	ON ROSTE	R				W	30-24+
09/15 at Lions					NOT (ON ROSTE	R				L	10-13
09/22 Texans					NOT	ON ROSTE	R				L	20-27
09/29 at Dolphins					NOT (ON ROSTE	R				W	30-10
10/06 Broncos					NOT (ON ROSTE	R				L	13-20
10/13 Steelers					NOT (ON ROSTE	R				L	17-24
10/20 at Titans					NOT (ON ROSTE	R				L	20-23
10/27 at Bears					NOT (ON ROSTE	R				W	17-16
				Wen	t from Cl	nargers to	Falcons.					
11/10 at Saints	Р	4	4	100.0	48	2	2	100.0	0	14	W	26-9
11/17 at Panthers	Р	3	4	75.0	38	2	2	100.0	0	11	W	29-3
11/24 Buccaneers	Р	3	3	100.0	40	1	1	100.0	0	10	L	22-35
11/28 Saints	Р	2	3	66.7	45	0	1	0.0	0	6	L	18-26
12/08 Panthers	Р	4	4	100.0	50	4	4	100.0	0	16	W	40-20
12/15 at 49ers	Р	1	1	100.0	43	2	2	100.0	0	5	W	29-22
12/22 Jaguars	Р	1	2	50.0	23	3	3	100.0	0	6	W	24-12
12/29 at Buccaneers	Р	5	5	100.0	45	1	1	100.0	0	16	W	28-22+
2019 TOTALS	8	23	26	88.5	50	15	16	93.8	0	84	9-7	



NICK KWI<u>ATKOSKI</u>

Inside Linebacker

BIRTHDATE **05/26/93**

неібнт **6'2"** WEIGHT 240 LBS NFL EXP.
7 YRS

ACQUIRED FA-'22

HOMETOWN

BETHEL PARK, PA.

COLLEGE

WEST VIRGINIA

FALCONS (2022)

"

Contributed on special teams in Weeks 10-13.

- Tallied three total tackles (one solo) on special teams in Week 9 against LA Chargers.
- » Contributed on special teams in Week 8 vs. Carolina.
- » Recorded one special teams tackle in Week 7 against Cincinnati.
- » Made Falcons debut and notched one special teams tackle in Week 6 vs. San Francisco.
- » Inactive Weeks 1-5.

CAREER

- » Recorded 260 total tackles (187 solo), 17 tackles for loss, 12 passes defensed, 10 quarterback hits, 7.0 sacks, six forced fumbles and two interceptions in 77 games (34 starts) for the Bears and Raiders before being signed by the Falcons.
- » Notched 14 total tackles (10 solo), one tackle for loss and one forced fumble in eight games for the Raiders in 2021.
- Started all 12 games he appeared in, tallying a career-high 81 total tackles (53 solo), three tackles for loss, 1.0 sack, one interception and one forced fumble for Las Vegas in 2020
- Set single-season career highs for sacks (3.0) and tackles for loss (eight) in 16 games (eight starts) for Chicago in 2019. Also added 68 total tackles (50 solo), one interception, four passes defensed and one forced fumble.

- » Appeared in 16 games (one start) for Chicago in 2016, registering 10 total tackles (eight solo), one quarterback hit and one forced fumble on defense.
- Finished with 45 total tackles (34 solo), 2.0 sacks, three quarterback hits and one forced fumble in 2017.
- Totaled 42 tackles (32 solo), 1.0 sack, two passes defensed, three tackles for loss and one forced fumble in 14 games (seven starts) as a rookie in 2016.

COLLEGE

- Played four seasons (2012-15) at the University of West Virginia.
- » Finished with 303 tackles, 28 tackles for loss, 2.0 sacks, six interceptions, three passes defensed and three forced fumbles in 48 games (37 starts) for the Mountaineers.
- Earned All-Big 12 honors in 2015 after posting 86 tackles, 10 tackles for loss, three interceptions and one forced fumble in 13 starts
- >> Led the team in tackles (103) and tackles for loss (11.5) as a junior in 2014.

PERSONAL

- » Attended Bethel Park (Pa.) High School.
- Led the team to the second round of the WPAL playoffs and a top-10 ranking in the state as a senior.
- » Played wide receiver and safety.
- » Selected to play in the Chesapeake Bowl.

TRANSACTIONS

- » Originally selected by the Chicago Bears in the fourth round (113th overall) of the 2016 NFL Draft.
- » Signed by the Las Vegas Raiders as an unrestricted free agent on March 18, 2020.
- » Released by the Raiders on March 16, 2022.
- » Signed by the Atlanta Falcons on May 16, 2022.
- » Released by the Falcons on Aug. 30, 2022.
- » Signed by Atlanta on Sept. 1, 2022.

		NICK KW	IIATK	OSI	KI'S	i N	FL	REG	UL	AR :	SEA	SO	N DI	EFI	N!	SIV	Ε	ST	ΑT	IST	ICS	;					
							TA	CKLE	S			IN	TERC	EPT	ION	S		FU۸	ИBLE	ES			ST		- 1	MIS	SC
DATE	TEAM	GP	GS	TK	S	Α	TFL	YDS	SK	YDS	QBH	NO	YDS	LG	TD	PD	FF	FR	TD	YDS	ΤK	S	Α	FF	FR	S	Α
2022	Falcons	8	0	0	0	0	0	0	0.0	0.0	0	0	0	0	0	0	0	0	0	0	5	3	2	0	0	0	0
2021	Raiders	8	0	14	10	4	1	1	0.0	0.0	0	0	0	0	0	0	0	0	0	0	7	3	4	1	0	0	0
2020	Raiders	12	12	81	53	28	3	11	1.0	6.0	2	1	9	9	0	4	1	0	0	0	0	0	0	0	0	0	0
2019	Bears	16	8	68	50	18	8	41	3.0	24.0	3	1	4	4	0	4	1	0	0	0	8	6	2	0	0	0	0
2018	Bears	16	1	10	8	2	0	0	0.0	0.0	1	0	0	0	0	0	0	0	0	0	5	4	1	1	0	0	0
2017	Bears	11	6	45	34	11	2	19	2.0	16.0	3	0	0	0	0	2	1	0	0	0	4	3	1	0	0	0	0
2016	Bears	14	7	42	32	10	3	3	1.0	0.0	1	0	0	0	0	2	0	0	0	0	2	2	0	1	0	0	0
NFL TO	DTALS	85	34	260	187	73	17	75	7.0	46.0	10	2	13	9	0	12	3	0	0	0	31	21	10	3	0	0	0

		NICK	KWIA	TK	09	5K	1'5	NFL	. PO	STS	SEAS	50N	I DE	FEI	NSI	VE	Si	Αì	TIS	TIC	5						
								ACKL					ITERC			_		UN					ST			MI:	
DATE	TEAM	GF	GS	TK	S	Α	TFL	YDS	SK	YDS	QBH	NO	YDS	LG	TD	PD	FF	FR	TD	YDS	ΤK	S	Α	FF	FR	S	Α
2021	Raiders	C	0	0	0	0	0	0	0.0	0.0	0	0	0	0	0	0	0	0	0	0	0	0	0	0	0	0	0
2018	Bears	1	0	0	0	0	0	0	0.0	0.0	0	0	0	0	0	0	0	0	0	0	1	1	0	0	0	0	0
NFL TO	TALS	1	0	0	0	0	0	0	0.0	0.0	0	0	0	0	0	0	0	0	0	0	1	1	0	0	0	0	0

	NICK KWIATKOSKI'S	SINGLE-GAME HIGHS: DEF	ENSIVE
Total Tackles	13 at Los Angeles Chargers, Nov 08, 2020	Interceptions	1 vs. Denver Broncos, Nov 15, 2020
	10 vs. Los Angeles Chargers, Dec 17, 2020		1 vs. Detroit Lions, Nov 10, 2019
	10 vs. Kansas City Chiefs, Dec 22, 2019	Interception Return Yards	9 vs. Denver Broncos, Nov 15, 2020
	1 more at 10.		4 vs. Detroit Lions, Nov 10, 2019
Solo Tackles	10 at Los Angeles Chargers, Nov 08, 2020	Safeties	1 at Minnesota Vikings, Dec 29, 2019
	9 vs. San Francisco 49ers, Dec 04, 2016	Special Teams Tackles	3 vs. Los Angeles Chargers, Nov 06, 2022
	8 vs. Dallas Cowboys, Dec 05, 2019		2 vs. Chicago Bears, Oct 10, 2021
	3 more at 8.		2 vs. Baltimore Ravens, Sep 13, 2021
Sacks	1.0 at Atlanta Falcons, Nov 29, 2020		4 more at 2.
	1.0 at Green Bay Packers, Dec 15, 2019	Special Teams Forced Fumble	s 1 vs. Philadelphia Eagles, Oct 24, 2021
	5 more at 1.0.		1 vs. New England Patriots, Oct 21, 2018
Passes Defense	ed 2 vs. Denver Broncos, Nov 15, 2020		1 more at 1.
	2 at Kansas City Chiefs, Oct 11, 2020		
	2 more at 2.		
Forced Fumbles	1 at Cleveland Browns, Nov 01, 2020		
	1 vs. Minnesota Vikings, Sep 29, 2019		
	1 more at 1.		

NICK KWIATKOSKI'S SINGLE-GAME HIGHS - POSTSEASON: DEFENSIVE

Special Teams Tackles 1 vs. Philadelphia Eagles, Jan 06, 2019

Tackles For Loss 2 at Atlanta Falcons, Nov 29, 2020

...2 more at 2.

2 at Minnesota Vikings, Dec 29, 2019

NICK KWIATKOSKI'S 2022 GXG REGULAR-SEASON STATISTICS (FALCONS)

			7	TACKL	ES			INTE	ERCE	PTI	ON:	S	F	UM	BLES		S	Т		MIS	SC		
DATE	OPPONENT	P/S	TK S A SK	YDS	TFL Y	′DS Q	ВН	NO Y	′DS	LG	TD I	PD	FF	FR :	TD Y	DS	TK S	4 FF	FR	S	Α	W/L	SCORE
09/11	Saints							ON	INA	CTI	IVE	LIS	Т									L	26-27
09/18	at Rams							ON	INA	CTI	IVE	LIS	Т									L	27-31
09/25	at Seahawks							ON	INA	CTI	IVE	LIS	Т									W	27-23
10/02	Browns							ON	INA	CTI	IVE	LIS	Т									W	23-20
10/09	at Buccaneers							ON	INA	CTI	IVE	LIS	Т									L	15-21
10/16	49ers	P	0.0 0 0.0	0.0	0	0	0	0	0	0	0	0	0	0	0	0	1.1) C	0	0	0	W	28-14
10/23	at Bengals	Р	0 0 0 0.0	0.0	0	0	0	0	0	0	0	0	0	0	0	0	1.1) C	0	0	0	L	17-35
10/30	Panthers	P	0.0 0 0.0	0.0	0	0	0	0	0	0	0	0	0	0	0	0	0 0) C	0	0	0	W	37-34+
11/06	Chargers	Р	0 0 0 0.0	0.0	0	0	0	0	0	0	0	0	0	0	0	0	3 1	2 (0	0	0	L	17-20
11/10	at Panthers	P	0.0 0 0.0	0.0	0	0	0	0	0	0	0	0	0	0	0	0	0 0) C	0	0	0	L	15-25
11/20	Bears	Р	0.0 0 0.0	0.0	0	0	0	0	0	0	0	0	0	0	0	0	0 0) C	0	0	0	W	27-24
11/27	at Commanders	Р	0.0 0 0.0	0.0	0	0	0	0	0	0	0	0	0	0	0	0	0 0	Э С	0	0	0	L	13-19
12/04	Steelers	Р	0.0 0 0.0	0.0	0	0	0	0	0	0	0	0	0	0	0	0	00) C	0	0	0	L	16-19
2022 T	OTALS	8-0	0.0 0.0	0.0	0	0	o	0	0	0	0	0	0	0	0	o	5.3	2 (0	0	O	5-8	

+ - Overtime

	NICK I	KWIA	TK	DSK	(1'5	20:	21 G	XG	RE	GUI	LAR	-5	EΑ	SC	IN	5 1	Αī	IS	ric	S (R/	AII	JEI	RS	j i	
					TA	4CKL	ES			INT	ΓERCE	PT	ION	S	F	UN	IBLE	S		ST			MIS	SC		
DATE	OPPONENT	P/S	TK	S A	SK	YDS	TFL `	YDS (QBH	NO	YDS	LG	TD	PD	FF	FR	TD \	/DS	ΤK	S A	FF	FR	S	Α	W/L	SCORE
09/13	Ravens	Р	3	3 0	0.0	0.0	1	1	0	0	0	0	0	0	0	0	0	0	2	0 2	0	0	0	0	W	33-27+
09/19	at Steelers									10	ANI N	CTI	VE I	_IS7	Γ										W	26-17
09/26	Dolphins	Р	1	10	0.0	0.0	0	0	0	0	0	0	0	0	0	0	0	0	1	0 1	0	0	0	0	W	31-28+
10/04	at Chargers	Р	2	1 1	0.0	0.0	0	0	0	0	0	0	0	0	0	0	0	0	0	0 0	0	0	0	0	L	14-28
10/10	Bears	Р	5	4 1	0.0	0.0	0	0	0	0	0	0	0	0	0	0	0	0	2	1 1	0	0	0	0	L	9-20
10/17	at Broncos	Р	1	0 1	0.0	0.0	0	0	0	0	0	0	0	0	0	0	0	0	0	0 0	0	0	0	0	W	34-24
10/24	Eagles	Р	2	1 1	0.0	0.0	0	0	0	0	0	0	0	0	0	0	0	0	1	1 0	1	0	0	0	W	33-22
11/07	at Giants	Р	0	0 0	0.0	0.0	0	0	0	0	0	0	0	0	0	0	0	0	1	10	0	0	0	0	L	16-23
11/14	Chiefs									10	ANI N	CTI	VE I	IS7	Γ										L	14-41
11/21	Bengals									10	ANI N	CTI	VE I	_IST	Γ										L	13-32
11/25	at Cowboys										INA	CT	IVE												W	36-33+
12/05	Football Team	Р	0	0 0	0.0	0.0	0	0	0	0	0	0	0	0	0	0	0	0	0	0 0	0	0	0	0	L	15-17
12/12	at Chiefs									IN	JUREI	D RI	ESEF	RVE											L	9-48
12/20	at Browns									IN	JUREI	D RI	ESEF	RVE											W	16-14
12/26	Broncos									IN	JUREI	D RI	ESEF	RVE											W	17-13
01/02	at Colts									IN	JUREI	D RI	ESEF	RVE											W	23-20
01/09	Chargers									IN	JUREI	D RI	ESEF	RVE											W	35-32+
2021 T	OTALS	8-0	14	10 4	0.0	0.0	1		0	0	0	0	0	0	0	0	0	0	7	3 4	1	0	0	0	10-7	

NICK KWIATKOSKI'S 2020 GXG REGULAR-SEASON STATISTICS (RAI	IDERS)

					I A	CKLE	:5			INI	ERCE	:PII	ON	S	H	UM	BLES	5	51			MIS	SC.		
DATE	OPPONENT	P/S	TK	S	A SK	YDS '	TFL '	YDS C	(BH	NO	YDS	LG	TD	PD	FF	FR ⁻	TD Y	'DS	TK S A	FF	FR	S	Α	W/L	SCORE
09/13	at Panthers	S	6	4	2 0.0	0.0	0	0	0	0	0	0	0	0	0	0	0	0	000	0	0	0	0	W	34-30
09/21	Saints										INA	CTI	VE											W	34-24
09/27	at Patriots										INA	CTI	VE											L	20-36
10/04	Bills	S	3	2	1 0.0	0.0	1	2	0	0	0	0	0	0	0	0	0	0	000	0	0	0	0	L	23-30
10/11	at Chiefs	S	2	2	0.0	0.0	0	0	0	0	0	0	0	2	0	0	0	0	000	0	0	0	0	W	40-32
10/25	Buccaneers	S	7	3	4 0.0	0.0	0	0	0	0	0	0	0	0	0	0	0	0	000	0	0	0	0	L	20-45
11/01	at Browns	S	5	4	1 0.0	0.0	0	0	0	0	0	0	0	0	1	0	0	0	000	0	0	0	0	W	16-6
11/08	at Chargers	S	13	10	3 0.0	0.0	0	0	0	0	0	0	0	0	0	0	0	0	000	0	0	0	0	W	31-26
11/15	Broncos	S	8	6	2 0.0	0.0	0	0	0	1	9	9	0	2	0	0	0	0	000	0	0	0	0	W	37-12
11/22	Chiefs	S	9	6	3 0.0	0.0	0	0	1	0	0	0	0	0	0	0	0	0	000	0	0	0	0	L	31-35
11/29	at Falcons	S	6	4	2 1.0	6.0	2	9	1	0	0	0	0	0	0	0	0	0	000	0	0	0	0	L	6-43
12/06	at Jets	S	7	5	2 0.0	0.0	0	0	0	0	0	0	0	0	0	0	0	0	000	0	0	0	0	W	31-28
12/13	Colts	S	5	2	3 0.0	0.0	0	0	0	0	0	0	0	0	0	0	0	0	000	0	0	0	0	L	27-44
12/17	Chargers	S	10	5	5 0.0	0.0	0	0	0	0	0	0	0	0	0	0	0	0	000	0	0	0	0	L	27-30+
12/26	Dolphins									RESE	RVE,	/CC	VIE)-19	9									L	25-26
01/03	at Broncos									RESE	RVE,	/CC	VIE)-19)						_			W	32-31
2020 T	OTALS	12-12	81	53	28 1.0	6.0	3	11	2	1	9	9	0	4	1	0	0	0	000	0	0	0	0	8-8	

NICK KWIATKOSKI'S 2019 GXG REGULAR-SEASON STATISTICS (I	RFARGI
HOLL WILLIAM COLO COLO COLO LIA COLO CIATION NOM	oranio,

					TA	CKLE	S			INT	ERCE	PT	ION	S	F	UM	BLES		ST			MIS	C		
DATE	OPPONENT	P/S	TK	S	A SK	YDS	TFL	YDS C	QBH	NO /	/DS	LG	TD I	PD	FF	FR T	TD YE	os	TK S A	FF	FR	S	Α	W/L	SCORE
09/05	Packers	Р	0	0	0.00	0.0	0	0	0	0	0	0	0	0	0	0	0	0	000	0	0	0	0	L	3-10
09/15	at Broncos	Р	0	0	0.0	0.0	0	0	0	0	0	0	0	0	0	0	0	0	000	0	0	0	0	W	16-14
09/23	at Redskins	Р	1	0	1 0.0	0.0	0	0	0	0	0	0	0	0	0	0	0	0	220	0	0	0	0	W	31-15
09/29	Vikings	S	9	8	1 1.0	11.0	2	20	1	0	0	0	0	0	1	0	0	0	110	0	0	0	0	W	16-6
10/06	at Raiders	Р	0	0	0.0	0.0	0	0	0	0	0	0	0	0	0	0	0	0	110	0	0	0	0	L	21-24
10/20	Saints	Р	0	0	0.0	0.0	0	0	0	0	0	0	0	0	0	0	0	0	000	0	0	0	0	L	25-36
10/27	Chargers	Р	0	0	0.0	0.0	0	0	0	0	0	0	0	0	0	0	0	0	000	0	0	0	0	L	16-17
11/03	at Eagles	Р	0	0	0.00	0.0	0	0	0	0	0	0	0	0	0	0	0	0	10 1	0	0	0	0	L	14-22
11/10	Lions	Р	9	8	1 1.0	2.0	-1	2	1	1	4	4	0	1	0	0	0	0	110	0	0	0	0	W	20-13
11/17	at Rams	S	4	3	1 0.0	0.0	0	0	0	0	0	0	0	0	0	0	0	0	000	0	0	0	0	L	7-17
11/24	Giants	S	5	4	1 0.0	0.0	-1	3	0	0	0	0	0	1	0	0	0	0	000	0	0	0	0	W	19-14
11/28	at Lions	S	7	5	2 0.0	0.0	1	2	0	0	0	0	0	1	0	0	0	0	110	0	0	0	0	W	24-20
12/05	Cowboys	S	10	8	2 0.0	0.0	0	0	0	0	0	0	0	0	0	0	0	0	000	0	0	0	0	W	31-24
12/15	at Packers	S	5	3	2 1.0	11.0	1	11	1	0	0	0	0	1	0	0	0	0	10 1	0	0	0	0	L	13-21
12/22	Chiefs	S	10	5	5 0.0	0.0	0	0	0	0	0	0	0	0	0	0	0	0	000	0	0	0	0	L	3-26
12/29	at Vikings	S	8	6	2 0.0	0.0	2	3	0	0	0	0	0	0	0	0	0	0	000	0	0	0	0	W	21-19
2019 T	OTALS	16-8	68	50	18 3.0	24.0	8	41	3	1	4	4	0	4	1	0	0	0	862	0	0	0	0	8-8	

NICK KWIATKOSK	I'S 2021 GXG POSTSEASON STATISTICS ((RAIDERS)
----------------	--------------------------------------	-----------

					TACK	LES		IN	TERCE	PTI	ONS	FU	MBL	ES		ST		MI:	SC		
D	ATE	OPPONENT	P/S	TK S A	SK YDS	TFL	YDS QBH	NO	YDS	LG 1	TD PD	FF FF	R TD	YDS	TK	S A	FF FR	S	Α	W/L	SCORE
0	1/15	at Bengals						- IN	IJURE	D RI	ESERV	E								L	19-26
2	021 T	OTALS		000	0.0 0.0	0	0 0	0	0	0	0 0	0 0	0	0	0 (0 0	0 0	0	0	0-1	



HOMETOWN

DUDLEY. MASS.

FALCONS (2022)

- » Listed as Pro Football Focus' top interior offensive lineman in the NFL with a 93.8 rating.
- Played all 54 snaps and helped the offense record 306 total net vards in Week 13 vs. Pittsburgh.
- Started at right guard and played all 57 snaps vs. Washington. Was rated PFF's top offensive lineman for a second consecutive week.
- » Played all 55 snaps and assisted the offense and recorded 280 total net yards, including 149 rushing yards in Week 11 against Chicago. The Falcons offense has rushed for more than 1,750 yards through the first 11 games of the season for the fifth time in franchise history and the first time since 2006.
- » Played all 63 snaps and helped the offense record 291 total net yards, including 138 rushing yards in Week 10 against Carolina.
- Played all 61 offensive snaps and assisted the offense to record 315 total net yards, including 201 rushing yards in Week 9 vs. LA Chargers. The offense eclipsed 200 rushing yards for the third time this season, marking the most such games in a single season by Atlanta since 2008 (three).
- Played all 67 offensive snaps and helped the offense record 406 total net yards, including 167 rushing yards in Week 8 against Carolina. The offense rushed for more than 150 yards for the sixth time this season, marking the fourth time Atlanta has eclipsed 150 rushing yards in six of the first eight games of a season in franchise history and the first since 2006.
- » Played all 47 offensive snaps in Week 7 vs. Cincinnati.
- » Played all 58 offensive snaps and helped the Falcons rush for 168 yards vs. San Francisco in Week 6.
- » Played all 66 snaps and helped the offense rush for more than 150 yards for the fourth time this season in Week 5 against Tampa Bay, marking the fourth time Atlanta has eclipsed 150 rushing yards in four of the first five games of a season in franchise history and the first since 1986.
- » Played all 55 snaps and helped the offense eclipse 200 rushing yards in Week 4 vs. Cleveland for the second time in four games this season, marking the first time the Falcons have reached that mark in two of the first four games of a season since 2010 and the fifth time in franchise history.
- » Contributed on offense in Week 3 vs. Seattle.
- » Recorded one total tackle and contributed on offense in Week 2 vs. LA Rams.
- » Blocked for an offense that rushed for 201 yards during

Week 1 vs. New Orleans, marking the first time the Falcons have rushed for over 200 yards in a game without allowing a sack since Week 17 in 2012.

BOSTON COLLEGE

CARFER

- Has started all 51 games he has appeared in since entering the NFL in 2019.
- Started all 17 games and, per Pro Football Focus, was the only guard to not allow a sack in 2021.
- » Started all 16 games at right guard in 2020.
- Saw action in five games, making five starts during the 2019 season.

HONORS

» Atlanta Falcons Walter Payton NFL Man of the Year Nominee (2022)

COLLEGE

- » During his four-year career at Boston College saw action in 50 games, earning All-ACC honors twice and was named an All-American by the AFCA (second team), The Athletic (second team) and the Associated Press (third team).
- In 2018, saw action in 12 games, not allowing a single sack and only three hurries, earning All-ACC first-team honors.
- » Named All-ACC second-team honors after junior campaign, leading his team in career starts (36) and career games played (38). Helped lead a productive offensive line unit that ranked second in the ACC and tied for 13th nationally with just 13 sacks allowed.

PERSONAL

- » Member of the Shepherd Hill High School's offensive line that allowed the Rams to run for over 3,000 yards in junior and senior campaigns.
- » Named to the 2014 Massachusetts Football Coaches All-State team, a two-time ESPN Boston All-State selection, earned ESPN Boston's Lineman of the Year award as a senior.
- Parents are Chris and Dawn Lindstrom, the second oldest of six children.
- His father, Chris, was a hall of fame lineman at Boston University and spent three seasons in the NFL, and his uncle, Eric, played defensive end at The Heights (1984-88).

IN THE COMMUNITY

Giving Back

- » Last fall, Lindstrom and a small group of teammates packed food for families in need at the Atlanta Community Food Bank.
- » During Halloween, the rookie offensive lineman dressed up in a Halloween costume and surprised patients with room-to-room visits at Children's Healthcare of Atlanta Egleston.
- » Also in 2019, Lindstrom participated in a ping pong tournament with military and local high school football players in a Pros vs. Joes event in Flowery Branch, Ga.
- » At Thanksgiving, Lindstrom participated in Falcons Feast where the Falcons offensive and defensive lines personally funded turkeys to be distributed to more than 800 families in need in the City of Atlanta.

TRANSACTIONS

» Selected by the Atlanta Falcons in the first round (14th overall) of the 2019 NFL Draft.

		CHR	IS LIN	NDSTROM'S NFL REGULAR SEASON STATISTICS
DATE	TEAM	GP	GS	
2022	Falcons	13	13	
2021	Falcons	17	17	
2020	Falcons	16	16	
2019	Falcons	5	5	
NFL TC	TALS	51	51	

	CHRIS	LINDS	STROM'S 2022 GXG REGULAR-SEASON STATISTICS (FALCON	S)	
DATE	OPPONENT	P/S		W/L	SCORE
09/11	Saints	S		L	26-27
09/18	at Rams	S		L	27-31
09/25	at Seahawks	S		W	27-23
10/02	Browns	S		W	23-20
10/09	at Buccaneers	S		L	15-21
10/16	49ers	S		W	28-14
10/23	at Bengals	S		L	17-35
10/30	Panthers	S		W	37-34+
11/06	Chargers	S		L	17-20
11/10	at Panthers	S		L	15-25
11/20	Bears	S		W	27-24
11/27	at Commanders	S		L	13-19
12/04	Steelers	S		L	16-19
2022 T		13-13		5-8	

^{+ -} Overtime

			STROM'S 2021 GXG REGULAR-SEASON STATISTICS (FALCONS	J	
DATE	OPPONENT	P/S		W/L	SCO
9/12	Eagles	S		L	6-3
9/19	at Buccaneers	S		L	25-4
	at Giants	S		W	17-1
0/03	Football Team	S		L	30-3
0/10	Jets	S		W	27-2
0/24	at Dolphins	S		W	30-2
0/31	Panthers	S		L	13-19
1/07	at Saints	S		W	27-2
1/14	at Cowboys	S		L	3-43
1/18	Patriots	S		L	0-25
1/28	at Jaguars	S		W	21-14
2/05	Buccaneers	S		L	17-30
2/12	at Panthers	S		W	29-2
2/19	at 49ers	S		L	13-3
2/26	Lions	S		W	20-1
1/02	at Bills	S		L	15-29
1/09	Saints	S		L	20-3
021 TO	TALS	17-17		7-10	
	CHRIS		STROM'S 2020 GXG REGULAR-SEASON STATISTICS (FALCONS	ะา	
ATE	OPPONENT	P/S	-	W/L	SCOF
	Seahawks	S		VV/L	25-3
	at Cowboys	S S		L L	39-4 26-3
9/27					
•	at Packers	S		L	16-30
	Panthers	S		L	16-2
	at Vikings	S		W	40-2
0/25		S		L	22-2
	at Panthers	S		W	25-17
,	Broncos	S		W	34-2
	at Saints	S		L	9-24
	Raiders	S		W	43-6
2/06		S		L	16-2
	at Chargers	S		L	17-20
	Buccaneers	S		L	27-3
	at Chiefs	S		L	14-17
	at Buccaneers	S		L	27-4
020 TC	OTALS	16-16		4-12	
	CHRIS	LIND	STROM'S 2019 GXG REGULAR-SEASON STATISTICS (FALCONS	i)	
ATE	OPPONENT	P/S		W/L	SCOF
	at Vikings	S		L	12-2
9/15	Eagles		INJURED RESERVE	W	24-2
9/22	at Colts		INJURED RESERVE	L	24-2
9/29	Titans		INJURED RESERVE	L	10-2
0/06	at Texans		INJURED RESERVE	L	32-5
0/13	at Cardinals		INJURED RESERVE	L	33-3
0/20	Rams		INJURED RESERVE	L	10-3
0/27	Seahawks		INJURED RESERVE	L	20-2
1/10	at Saints		INJURED RESERVE	W	26-9
	at Panthers		INJURED RESERVE	W	29-3
	Buccaneers		INJURED RESERVE	L	22-3
	Saints		INJURED RESERVE	L	18-2
	Panthers	S	TOOKES RESERVE	W	40-2
	at 49ers	S		W	29-2
•	Jaguars	S		W	24-1
	at Buccaneers	S		W	28-22
4/47	ar puccaneers	J		v 4	20-22

186

7-9

2019 TOTALS



DRAKE DNDON

Wide Receiver

BIRTHDATE 07/24/01 HEIGHT **6'4**"

WEIGHT 219 LBS

NEL EXP. Rookie

ACQUIRED D1-22

HOMETOWN

MOORPARK. CALIF.

SOUTHERN CALIFORNIA

FALCONS (2022)

- Recorded six receptions for a career-high 95 vards (15.8) avg.), including a season-long 37-vard reception in the second quarter against Pittsburgh in Week 13.
- Tallied two receptions for 29 yards (14.5 avg.) vs. Washington in Week 12.
- Recorded one reception for two yards and one touchdown, his fourth career touchdown in Week 11 against Chicago. London became only the sixth player in franchise history to record at least 400 receiving yards and four receiving touchdowns in his first 11 career games. His touchdown marks the second time this season he has recorded a receiving touchdown in back-to-back weeks (Weeks 2 and 3, Weeks 10 and 11).
- » London recorded five receptions for 38 yards (7.6 avg.) and one touchdown, his third career touchdown in Week 10 against Carolina. London becomes only the fourth player in franchise history to have at least 400 receiving yards and three receiving touchdowns in his first 10 career games, joining Calvin Ridley (2018), Julio Jones (2011) and Ken Burrow (1971).
- Notched three receptions for 23 yards (7.7 avg.) in Week 9 vs. LA Chargers.
- Caught four receptions for 31 yards (7.8 avg.) vs. Carolina in Week 8.
- Finished with one reception for 9 yards against Cincinnati in Week 7
- Notched three receptions for 40 yards (13.3 avg.) against San Francisco in Week 6.
- Caught four receptions for 35 yards (8.8 avg) in Week 5 against Tampa Bay.
- Finished with two receptions for 17 yards (8..5 avg) in Week 4 against Cleveland.
- Recorded three receptions for 54 yards (18.0 avg) and one touchdown- the second of his career and second in as many games vs. Seattle in Week 3. London is the first Falcons rookie to record back-to-back games with a touchdown since Calvin Ridley in 2018
- Recorded eight receptions for 86 yards (10.8 avg), his first-career touchdown, and one two-point conversion in Week 2 vs. LA Rams.
- Became the fifth rookie with at least five receptions and 70 receiving yards in each of his team's first two games in NFI history.
- Recorded five receptions for 74 yards (14.8 avg) in his Falcons debut in Week 1 vs. New Orleans.
- Recorded the second-most receiving yards by a Falcons rookie in their NFL debut in franchise history. Only Shawn Collins (76 in 1989) had more.

- COLLEGE
 - Played three seasons (2019-21) at the University of Southern California.
 - Recorded 160 receptions for 2,153 yards (13.5 avg.) and 15 touchdowns in 27 games (23 starts) for the Trojans.
 - Finished with at least 100 receiving yards in nine games in
 - Became the first player to record at least 15 receptions in multiple games in program history.
 - Tallied one reception in 21 consecutive games, dating back to 2019
 - Recorded 88 receptions for 1,084 yards 912.3 avg.) and seven touchdowns in eight games as a junior. Also rushed for a touchdown in 2021
 - Earned All-American honors from Pro Football Focus (first team), Football Writers (second team), Walter Camp (second team), Associated Press (third team) and Phil Steele (third team) as a junior despite missing the final four games of the season.
 - Named first-team all-conference and was the 2021 Pac-12 Offensive Player of the Year.
 - Became the first Trojan to record at least 100 receiving yards in five consecutive games since Marquise Lee in 2012.
 - Finished with at least 10 catches in five games as a junior in 2021
 - Started six games as a sophomore in 2020 and notched 33 receptions for 502 yards (15.2 avg.) and three touchdowns
 - » Earned second-team all-conference honors as a sophomore.
 - Recorded a receiving touchdown in each of USC's final five games of the season in 2019 as a true freshman.
 - Joined the 2020 USC men's basketball team after the 2019 football season and grabbed three rebounds in three games for the Trojans.

PERSONAL

- » Attended Moorpark (Calif.) High School.
- Recorded 62 catches for 1,089 yards (17.6 avg.) and 12 touchdowns as a senior in 2018.
- Named 2018 PrepStar All-American, Tacoma News Tribune Western 100, Cal-Hi Sports All-State third team, All-CIF Division 3, Los Angeles Daily News All-Area first team and All-OCamino League Co-Wide Receiver of the Year as a senior.
- » Notched 51 receptions for 1,032 yards (20.2 avg.) and 11 touchdowns in 2017.

TRANSACTIONS

» Selected by the Atlanta Falcons in the first round (eighth overall) of the 2022 NFL Draft.

	REGU	LAR S	SEASOI	N COMPAR	ISON: REC	EIVING - N	IEW ORL	EANS SA	LINTS	
DATE	OPP	W/L	GP/GS	REC	YDS.	AVG.	TD	LG	TGTS	YAC
9/11/22	ATL vs. NO	L	Р	5	74	14.8	0	31	7	18
TOTALS		0/1	1/0	5	74	14.8	0	31	7	18

	DRA	KE LOND	ON'S	NFL RE	GULAR	SEASON	N RUS	HING	/RECEIV	ING ST	ATISTIC	S			
	RECEIVING RUSHING														
DATE	TEAM	GP	GS	NO.	YDS.	AVG.	LG	TD	NO.	YDS.	AVG.	LG	TD		
2022	Falcons	13	11	47	533	11.3	37	4	0	0	0.0	0	0		
NFL TO	TALS	13	11	47	533	11.3	37	4	0	0	0.0	0	0		

		DRAKE	LONDON	'S NFL F	REGULI	AR SE	ASON R	ETURN	STATIS	TICS		
			KICKO	FF RETURN:	S				PUNT RE	TURNS		
DATE	TEAM	RET.	YDS.	AVG.	LG	TD	NO.	FC	YDS.	AVG.	LG	TD
2022	Falcons	0	0	0.0	0	0	0	0	0	0.0	0	0
NFL TC	TALS	0	0	0.0	0	0	0	0	0	0.0	0	0

DRAKE LONDON'S SINGLE-GAME HIGHS: RECEIVING


Receptions	8 at Los Angeles Rams, Sep 18, 2022 6 vs. Pittsburgh Steelers, Dec 04, 2022 5 at Carolina Panthers, Nov 10, 2022	Receiving TDs	1 at Carolina Panthers, Nov 10, 2022 1 at Seattle Seahawks, Sep 25, 2022 1 more at 1.
Receiving Yards	1 more at 5. 95 vs. Pittsburgh Steelers, Dec 04, 2022 86 at Los Angeles Rams, Sep 18, 2022	All-Purpose Yard	s 95 vs. Pittsburgh Steelers, Dec 04, 2022 86 at Los Angeles Rams, Sep 18, 2022 74 vs. New Orleans Saints, Sep 11, 2022
Receiving Average	74 vs. New Orleans Saints, Sep 11, 2022 18.0 at Seattle Seahawks, Sep 25, 2022 15.8 vs. Pittsburgh Steelers. Dec 04, 2022	Most TDs	1 vs. Chicago Bears, Nov 20, 2022 1 at Carolina Panthers, Nov 10, 2022 2 more at 1.

14.8 vs. New Orleans Saints, Sep 11, 2022

31 vs. New Orleans Saints, Sep 11, 2022 30 at Seattle Seahawks, Sep 25, 2022

Longest Receptions 37 vs. Pittsburgh Steelers, Dec 04, 2022

	DDAL	/E I NI	NDON'S	2022	cve ne	CIII A	D GE	reun e	STATIC	TICE (I	ALCC	INC)		
	UKA	/E LUI	ADDM 2			UULA	K-3E/	ASUN :			ALUL	ופאו		
				REC	EIVING				RUS	SHING				
DATE	OPPONENT	P/S	NO.	YDS.	AVG.	LG	TD	NO.	YDS.	AVG.	LG	TD	W/L	SCORE
09/11	Saints	Р	5	74	14.8	31	0	0	0	0.0	0	0	L	26-27
09/18	at Rams	S	8	86	10.8	22	1	0	0	0.0	0	0	L	27-31
09/25	at Seahawks	S	3	54	18.0	30	1	0	0	0.0	0	0	W	27-23
10/02	Browns	S	2	17	8.5	10	0	0	0	0.0	0	0	W	23-20
10/09	at Buccaneers	S	4	35	8.8	15	0	0	0	0.0	0	0	L	15-21
10/16	49ers	S	3	40	13.3	20	0	0	0	0.0	0	0	W	28-14
10/23	at Bengals	Р	1	9	9.0	9	0	0	0	0.0	0	0	L	17-35
10/30	Panthers	S	4	31	7.8	17	0	0	0	0.0	0	0	W	37-34+
11/06	Chargers	S	3	23	7.7	12	0	0	0	0.0	0	0	L	17-20
11/10	at Panthers	S	5	38	7.6	14	1	0	0	0.0	0	0	L	15-25
11/20	Bears	S	1	2	2.0	2t	1	0	0	0.0	0	0	W	27-24
11/27	at Commanders	S	2	29	14.5	22	0	0	0	0.0	0	0	L	13-19
12/04	Steelers	S	6	95	15.8	37	0	0	0	0.0	0	0	L	16-19
2022 T	OTALS	13-11	47	533	11.3	37	4	0	0	0.0	0	0	5-8	
+ - Over	time													



DEANGELO MALONE

Outside Linebacker

BIRTHDATE 07/12/99

HEIGHT

WEIGHT 246 LBS ^{NFL EXP.} **Rookie** ACQUIRED

036 - '22

HOMETOWN

ATLANTA, GA.

COLLEGE

WESTERN KENTUCKY

FALCONS (2022)

- » Notched two total tackles and one quarterback hit in Week 13 vs. Pittsburgh.
- Finished with two total tackles (one solo) and one special teams tackle vs. Washington in Week 12.
- » Had a career-high three tackles and his third tackle for loss this season in Week 11 vs. Chicago.
- » Notched two total tackles on defense and one total tackle on special teams in Week 10 vs. Carolina.
- » Tallied two total tackles (one solo) in Week 9 against LA Chargers.
- » Recorded one total tackle in Week 8 vs. Carolina.
- » Recorded one total tackle (one solo), one tackle for loss, one quarterback hit and his first-career sack in Week 7 against Cincinnati.
- Contributed on defense and special teams in Week 6 vs. San Francisco.
- » Inactive Weeks 1 and 5.
- Finished with one total tackle and one tackle for loss against Cleveland in Week 4.
- » Contributed on special teams in Week 3 vs. Seattle.
- » Registered two total tackles (two solo) in his NFL debut in Week 2 vs. LA Rams.

COLLEGE

- Played five seasons (2017-21) at Western Kentucky University.
- Tallied 349 total tackles (179 solo), 34.0 sacks, 60 tackles for loss, nine forced fumbles, eight passes defensed, one interception and one fumble recovery in 62 games.

- Earned first-team All-Conference USA in each of his final three seasons, earning two Conference USA Defensive PLayer of the Year awards of that sapan (2019, 2021), becoming the fourth player to win that award multiple times in conference history.
- Led the Hilltoppers in sacks (9.0), tackles for loss (17.5) and forced fumbles (four) in 14 games (14 starts) in 2021.
- Also recorded more total tackles (94) than any FBS defensive lineman last season, marking the second time he accomplished that feat in the past three years (99 total tackles in 2019).
- Finished his college career as the all-time sack leader in program history with 34, while his 60 tackles for loss were the second-most in school history.
- » Named MVP of the American team at the 2022 Senior Bowl.

PERSONAL

- » Attended Cedar Grove High School in Ellenwood, Ga. as a senior after played three seasons at Martin Luther King High.
- » Led Cedar Grove to a 13-2 record and a GHSA Divison 3A state championship as a senior after recording 49 tackles and eight tackles for loss.
- Earned first-team all-state honors as a defensive lineman as a senior.
- First cousin of Falcons' 2022 sixth-round selection Justin Shaffer
- Was high school teammates with Shaffer and Indianapolis Colts' tight end Jelani Woods at Cedar Grove High School, and was teammates with Arden Key and Terez Hall at Martin Luther King.
- Started his high school career as a wide receiver and running back before moving to defensive end as a junior.

TRANSACTIONS

Originally selected by the Atlanta Falcons in the third round (82nd overall) of the 2022 NFL Draft.

DEANGELO MALONE'S NFL REGULAR SEASON DEFENSIVE STATISTICS

							T.	ACKL	ES			IN	ITERC	EPT	ION	S		FUN	ИBLE	S			ST			MIS	SC
DATE	TEAM	GF	GS	ΤK	S	Α	TFL	YDS	SK	YDS	QBH	NO	YDS	LG	TD	PD	FF	FR	TD	YDS	ΤK	S	Α	FF	FR	S	Α
2022	Falcons	11	0	16	11	5	3	15	1.0	9.0	2	0	0	0	0	0	0	0	0	0	4	2	2	0	0	0	0
NFL TC	TALS	11	0	16	11	5	3	15	1.0	9.0	2	0	0	0	0	0	0	0	0	0	4	2	2	0	0	0	0

DEANGELO MALONE'S SINGLE-GAME HIGHS: DEFENSIVE

Total Tackles 3 vs. Chicago Bears, Nov 20, 2022

2 vs. Pittsburgh Steelers, Dec 04, 2022

2 at Washington Commanders, Nov 27, 2022

...3 more at 2.

Solo Tackles 2 vs. Chicago Bears, Nov 20, 2022

2 at Carolina Panthers, Nov 10, 2022

...1 more at 2.

Sacks 1.0 at Cincinnati Bengals, Oct 23, 2022

Tackles For Loss

1 vs. Chicago Bears, Nov 20, 2022 1 at Cincinnati Bengals, Oct 23, 2022

...1 more at 1.

Special Teams Tackles 1 at Carolina Panthers, Nov 10, 2022

1 at Cincinnati Bengals, Oct 23, 2022

...1 more at 1.

	DEANG	ELO N	IALON	E'S	202	22	GXG	RE	GUI	LAF	1-5	E/A	\5	ON	5	TATI	S	TIC	S	(F/	٩L	CO	N	5)	
				T	ACKLE	S			INTE	RCE	PTI	ON:	S	F	UM	BLES			ST			MIS	С		
DATE	OPPONENT	P/S	TK S A	SK	YDS T	FL	YDS Q	вн	NO Y	'DS I	LG	TD I	PD	FF	FR	TD YC	S	TK S	Α	FF	FR	S	Α	W/L	SCORE
09/11	Saints								ON	INA	CTI	VE I	LIST	Γ										L	26-27
09/18	at Rams	P	2 2 0	0.0	0.0	0	0	0	0	0	0	0	0	0	0	0	0	0.0	0	0	0	0	0	L	27-31
09/25	at Seahawks	P	0 0 0	0.0	0.0	0	0	0	0	0	0	0	0	0	0	0	0	0 0	0	0	0	0	0	W	27-23
10/02	Browns	P	1 1 0	0.0	0.0	1	6	0	0	0	0	0	0	0	0	0	0	10	1	0	0	0	0	W	23-20
10/09	at Buccaneers								ON	INA	CTI	VE I	LIST	Г										L	15-21
10/16	49ers	P	0 0 0	0.0	0.0	0	0	0	0	0	0	0	0	0	0	0	0	0.0	0	0	0	0	0	W	28-14
10/23	at Bengals	Р	1 1 0	1.0	9.0	1	9	1	0	0	0	0	0	0	0	0	0	10	1	0	0	0	0	L	17-35
10/30	Panthers	P	1 1 0	0.0	0.0	0	0	0	0	0	0	0	0	0	0	0	0	0.0	0	0	0	0	0	W	37-34+
11/06	Chargers	P	2 1 1	0.0	0.0	0	0	0	0	0	0	0	0	0	0	0	0	0.0	0	0	0	0	0	L	17-20
11/10	at Panthers	P	2 2 0	0.0	0.0	0	0	0	0	0	0	0	0	0	0	0	0	1 1	0	0	0	0	0	L	15-25
11/20	Bears	P	3 2 1	0.0	0.0	1	0	0	0	0	0	0	0	0	0	0	0	0.0	0	0	0	0	0	W	27-24
11/27	at Commanders	Р	2 1 1	0.0	0.0	0	0	0	0	0	0	0	0	0	0	0	0	1 1	0	0	0	0	0	L	13-19
12/04	Steelers	Р	202	0.0	0.0	0	0	1	0	0	0	0	0	0	0	0	0	0.0	0	0	0	0	0	L	16-19
2022 T		11-0	16 11 5	1.0	9.0	3	15	2	0	0	0	0	0	0	0	0	0	4 2	2	0	0	0	0	5-8	



MARCUS MARIOTA

Ouarterback

BIRTHDATE 10/30/93 неібнт **6'4"** WEIGHT

223 LBS

NFL EXP.

ACQUIRED

8 YRS UFA-'22 (LV)

HOMETOWN

HONOLULU, HAWAII

_ GULLEGE

OREGON

FALCONS (2022)

- Passed for 167 yeards and one touchdown on 13-of-24 attempts for a 72.7 passer rating and rushed for 17 yards on three carries (5.7 avg.) in Week 13 vs. Pittsburgh.
- » Passed for 174 yards and one touchdown on 15-of-25 attempts for a 77.8 passer rating and rushed for 49 yards on six carries (8.2 avg.) vs. Washington in Week 12.
- Completed 13-of-20 pass attempts (65.0 percent) for 131 yards, one touchdown and a 100.2 passer rating in Week 11 vs. Chicago. He also rushed for 25 yards and one touchdown, the 17th of his career and fourth of the season. Mariota's four rushing touchdowns on the season marks the third-most rushing touchdowns by a quarterback in a single season in team history trailing only Michael Vick (eight in 2002 and six in 2005).
- Completed 19-of-30 pass attempts (63.3 percent) for 186 yards and two touchdowns for an 89.0 passer rating in Week 10 vs. Carolina. He also rushed for a team-leading 43 yards on three carries (14.3 avg), including a long of 26 yards. Mariota has run 63 times for 347 yards this season, one carry and 10 yards shy of his career highs.
- Completed 12-of-23 pass attempts (52.2 percent) for 129 yards and a 68.9 passer rating. He also rushed for 24 yards on five carries (4.8 avg.) in Week 9 against LA Chargers.
- Mariota completed 20-of-28 pass attempts (71.4 percent) for 253 yards, 3 touchdowns and a 105.2 passer rating in Week 8 against Carolina. Mariota also rushed for 43 yards on six carries (7.2 avg.) including a season-long 30-yard rush to set up Younghoe Koo's game-winning field goal. Mariota's overtime drive leading to Koo's game-ownining field goal was the 3.3 m game winning field goal.
 - field goal was the 13th game-winning drive of his career, second with the Falcons.
- » Completed 8-of-13 pass attempts (61.5 percent) for 124 yards, one touchdown and a 118.8 passer rating. He also rushed for 31 yards on six carries (5.2 avg) against Cincinnati in Week 7. Mariota's 75-yard touchdown pass to Damiere Byrd ties his career-long (Sept. 8, 2019, at Cleveland and Nov. 16, 2017, at Pittsburgh).
- » Completed 13-of-14 pass attempts (92.8 percent) for 129 yards, two touchdown and a 144.6 passer rating in Week 6 vs. San Francisco, becoming the third player to complete at least 90 percent of his pass attempts (min. 10 attempts), while throwing two touchdowns and rushing for a touchdown in a single game in NFL history.
- Completed 14-of-25 pass attempts for 147 yards, one touchdown and a 86.6 passer rating. Mariota also rushed for a team-leading 61 yards on seven carries (8.7 avg.) in Week 5 vs. Tampa Bay. Sunday marked the seventh time Mariota has rushed for at least 60 yards and the second time he has hit that mark as a Falcon.
- Completed 7-of-19 pass attempts for 139 yards and a 68.0 passer rating in Week 4 against Cleveland.

- Completed 13-of-20 attempts (65.0 percent) for 229 passing yards, one touchdown and a 99.8 passer rating. His 14-yard touchdown pass to WR Drake London marks the 80th touchdown pass of his career in Week 3 vs. Seattle. His 80 passing touchdowns rank 21st among all active quarterbacks. Mariota added a 1-yard rushing touchdown, the 15th of his career and second on the season. Since 2015, he ranks 11th among active quarterbacks in rushing touchdowns. Sunday marked Mariotá's ninth career game with at least one touchdown pass and one rushing touchdown, tied for the 15th most since he entered the league in 2015.
- With 229 passing yards against the Seahawks, Mariota eclipsed 14,000 career passing yards. He now ranks 21st among all active quarterbacks.
- Completed 17-of-26 attempts (65.3 percent) for 196 passing yards, two touchdowns and an 81.6 passer rating vs. LA Rams in Week 2. Recorded his first passing touchdown as a Falcon, finishing the day with two passing scores.
- Completed 20-of-33 pass attempts (60.6 percent) for 215 yards and a 79.7 passer rating and rushed for 72 yards on 12 carries (6.0 avg) with one rushing touchdown in his Falcons debut in Week 1 vs. New Orleans.
- Joined John Kamana (receiving TD vs. 49ers on 10/11/87) and Blane Gaison (fumble return TD vs. 49ers on 11/20/83) as the third Hawaiian-born player to score a touchdown for the Atlanta Falcons.

CAREER

- Completed 1,128-of-1,795 attempts (62.8 percent) for 13,437 yards, 77 touchdowns and 45 interceptions for an 89.5 passer rating in 74 games (61 starts) for the Titans and Raiders before joining the Falcons.
- Has also rushed for 1,574 yards on 264 attempts (6.0 avg.) and 13 touchdowns.
- Served as a reserve quarterback for the Raiders from 2020-21.
- Started 61-of-63 games over five seasons with Tennessee, completing 1,110-of-1,765 attempts (62.9 percent) for 13,207 yards, 76 touchdowns and 44 interceptions for an 89.6 passer rating from 2015-18.
- On the Titans' all-time passing lists, ranks first in completion percentage (62.9) and passer rating (89.6), while ranking fifth in completions (1,110), yards (13,207) and touchdowns (76).
- » Passed for a career-high 3,426 yards and 26 touchdowns in 2016 for a 95.6 passer rating.
- Has appeared in six postseason games (two starts) and has passed for 463 yards on 42-of-69 attempts (60.9

percent) for a 94.1 passer rating and rushed 13 times for 88 yards (6.8 avg.).

HONORS

- » AFC Offensive Player of the Month (November, 2016).
- y 4x AFC Offensive Player of the Week (Week 1, 2015; Week 9, 2015; Week 10, 2016; Week 4, 2018).
- » Offensive Rookie of the Month (September, 2015).

COLLEGE

- » Played three seasons (2012-14) at the University of Oregon where he won the Heisman Trophy in 2014.
- » Broke nearly every major passing record for the Ducks, recording 10,796 passing yards and 105 touchdowns.
- » Became the first quarterback to be named a three-time All-Pac 12 selection.
- Started every game over his three-year career and finished with a 36-5 record.
- Tallied at least one touchdown pass in every game and is one of four players in FBS history with at least 10,000

- passing yards and 2,000 rushing yards.
- Set program records for completions (779), total offense (13,033 yards), rushing yards by a quarterback (2,237), completion percentage (66.8), total touchdowns (136) and total points accounted for (816).
- » Became Oregon's second unanimous first-team All-American in program history.
- » Honored as the Player of the Year by the Associated Press and the Walter Camp Football Foundation, the Maxwell Award, the Davey O'Brien National Quarterback Award and the Johnny Unitas Golden Arm Award

PERSONAL

- » Attended Saint Louis High School in Honolulu, Hawaii.
- As a senior in 2010, he threw for 2,597 yards on 165of-255 passing (64.7 percent) and 32 touchdowns.
- Suided the Crusaders to an 11-1 record and a state championship.
- » Named PrepStar Magazine All-West Region, Interscholastic League of Honolulu Offensive Player of the Year and first-team All-ILH
- » Earned a degree in general science from Oregon.

TRANSACTIONS

- » Selected by the Tennessee Titans in the first round (second overall) of the 2015 NFL Draft.
- » Signed by the Las Vegas Raiders as an unrestricted free agent on March 18, 2020.
- » Signed by the Atlanta Falcons as an unrestricted free agent on XX, 2022.

	REGL	JLAR	SEASO	IN COL	/PARIS	60N: P <i>F</i>	SSING	- NEW	ORLE	ANS S	AINT	5	
DATE	OPP	W/L	GP/GS	С	ATT	YDS.	AVG.	TD	LG	INT	SK	SKYD	RTG
11/8/15	TEN @ NO	W	S	28	39	371	9.5	4	61	0	0	0	135.7
9/11/22	ATL vs. NO	L	S	20	33	215	6.5	0	31	0	0	0	79.7
TOTALS		1/1	2/2	48	72	586	8.1	4	61	0	0	0	

		MARCU	S MAI	RIOTA'S	NFL R	EGUL	AR SEA	SON P	ASSII	NG ST	ATIS1	rics		
DATE	TEAM	GP	GS	ATT.	CMP.	PCT.	YDS	AVG.	TD	INT.	LG	SK	LST	RATE
2022	Falcons	13	13	300	184	61.3	2,219	7.4	15	9	75t	28	195	88.2
2021	Raiders	10	0	2	1	50.0	4	2.0	0	0	4	0	0	56.3
2020	Raiders	1	0	28	17	60.7	226	8.1	1	1	35t	0	0	83.3
2019	Titans	7	6	160	95	59.4	1,203	7.5	7	2	75t	25	162	92.3
2018	Titans	14	13	331	228	68.9	2,528	7.6	11	8	61t	42	243	92.3
2017	Titans	15	15	453	281	62.0	3,232	7.1	13	15	75t	27	173	79.3
2016	Titans	15	15	451	276	61.2	3,426	7.6	26	9	60	23	156	95.6
2015	Titans	12	12	370	230	62.2	2,818	7.6	19	10	61t	38	258	91.5
TOTAL	.S	87	74	2,095	1,312	62.6	15,656	7.5	92	54	75T	183	1,187	89.3

		MARC	CUS M	ARIOT	A'S NFL	. POSTS	SEASO	N PAS	SING	STATI	STIC	5		
DATE	TEAM	GP	GS	ATT.	CMP.	PCT.	YDS	AVG.	TD	INT.	LG	SK	LST	RATE
2021	Raiders	1	0	0	0	0.0	0	0.0	0	0	0	0	0	0.0
2019	Titans	3	0	1	1	100.0	4	4.0	0	0	4	0	0	83.3
2017	Titans	2	2	68	41	60.3	459	6.8	4	1	36	10	62	93.9
TOTAL	.S	6	2	69	42	60.9	463	6.7	4	1	36	10	62	94.1

		MARGUS	MAR	NOTA'S NFL REGULAR S	EASON RUSHING STA	TISTICS
DATE	TEAM	NO.	YDS.	AVG.	LG	TD
2022	Falcons	85	438	5.2	30	4
2021	Raiders	13	87	6.7	31	1
2020	Raiders	9	88	9.8	26	1
2019	Titans	24	129	5.4	15	0
2018	Titans	64	357	5.6	27	2
2017	Titans	60	312	5.2	34t	5
2016	Titans	60	349	5.8	41	2
2015	Titans	34	252	7.4	87t	2
TOTAL	.S	349	2,012	5.8	87T	17

		MARC	US M <i>F</i>	ARIOTA'S NFL POSTSEA	SON RUSHING STATI	STICS
DATE	TEAM	NO.	YDS.	AVG.	LG	TD
2021	Raiders	0	0	0.0	0	0
2019	Titans	1	5	5.0	5	0
2017	Titans	12	83	6.9	17	0
TOTAL	.S	13	88	6.8	17	0

	MAR	CUS MA	RIOT	A'S NI	FL RE	GUL	AR S	EASC	IN I	PAS	SIN	G/A	USH	IING	STA	TIST	ics		
								PASSI	NG							RL	JSHING		
DATE	TEAM	GP	GS	ATT.	CMP.	PCT.	YDS	AVG.	TD	INT.	LG	SK	LST	RATE	NO.	YDS.	AVG.	LG	TD
2022	Falcons	13	13	300	184	61.3	2,219	7.4	15	9	75t	28	195	88.2	85	438	5.2	30	4
2021	Raiders	10	0	2	1	50.0	4	2.0	0	0	4	0	0	56.3	13	87	6.7	31	1
2020	Raiders	1	0	28	17	60.7	226	8.1	1	1	35t	0	0	83.3	9	88	9.8	26	1
2019	Titans	7	6	160	95	59.4	1,203	7.5	7	2	75t	25	162	92.3	24	129	5.4	15	0
2018	Titans	14	13	331	228	68.9	2,528	7.6	11	8	61t	42	243	92.3	64	357	5.6	27	2
2017	Titans	15	15	453	281	62.0	3,232	7.1	13	15	75t	27	173	79.3	60	312	5.2	34t	5
2016	Titans	15	15	451	276	61.2	3,426	7.6	26	9	60	23	156	95.6	60	349	5.8	41	2
2015	Titans	12	12	370	230	62.2	2,818	7.6	19	10	61t	38	258	91.5	34	252	7.4	87t	2
TOTAL	S	87	74	2,095	1,312	62.6	15,656	7.5	92	54	75T	183	1,187	89.3	349	2,012	5.8	87T	17

	MA	RCUS M	ARIO	TA'S	NFL	POST	SEA	SON	PA!	SSIN	G/I	RUS	HIN	IG ST	ATI	STIC	5		
								PASSI	NG							RU:	SHING		
DATE	TEAM	GP	GS	ATT.	CMP.	PCT.	YDS	AVG.	TD	INT.	LG	SK	LST	RATE	NO.	YDS.	AVG.	LG	TD
2021	Raiders	1	0	0	0	0.0	0	0.0	0	0	0	0	0	0.0	0	0	0.0	0	0
2019	Titans	3	0	1	1	100.0	4	4.0	0	0	4	0	0	83.3	1	5	5.0	5	0
2017	Titans	2	2	68	41	60.3	459	6.8	4	1	36	10	62	93.9	12	83	6.9	17	0
TOTAL	.S	6	2	69	42	60.9	463	6.7	4	1	36	10	62	94.1	13	88	6.8	17	0

MARCUS MARIOTA'S SINGLE-GAME HIGHS: OUARTERBACK

Pass Attempts 44 vs. Cincinnati Bengals, Nov 12, 2017 Passer Rating 158.3 at Tampa Bay Buccaneers, Sep 13, 2015 44 vs. Indianapolis Colts, Sep 27, 2015 149.8 vs. Green Bay Packers, Nov 13, 2016 43 vs. Philadelphia Eagles, Sep 30, 2018 148.1 vs. Jacksonville Jaguars, Oct 27, 2016 ...1 more at 43. Rush Attempts 13 vs. Chicago Bears, Nov 20, 2022 **Pass Completions** 30 vs. Philadelphia Eagles, Sep 30, 2018 12 vs. New Orleans Saints, Sep 11, 2022 28 at New Orleans Saints, Nov 08, 2015 10 at Dallas Cowboys, Nov 05, 2018 27 at San Diego Chargers, Nov 06, 2016 ...2 more at 10. ...1 more at 27. Rushing Yards 112 vs. Jacksonville Jaguars, Dec 06, 2015

| Section | Section | Section | Section | Section | Section | Section | Section | Section | Section | Section | Section | Section | Section | Section | Section | Section | Section | Section | Section | Section | Section | Section | Section | Section | Section | Section | Section | Section | Section | Section | Section | Section | Section | Section | Section | Section | Section | Section | Section | Section | Section | Section | Section | Section | Section | Section | Section | Section | Section | Section | Section | Section | Section | Section | Section | Section | Section | Section | Section | Section | Section | Section | Section | Section | Section | Section | Section | Section | Section | Section | Section | Section | Section | Section | Section | Section | Section | Section | Section | Section | Section | Section | Section | Section | Section | Section | Section | Section | Section | Section | Section | Section | Section | Section | Section | Section | Section | Section | Section | Section | Section | Section | Section | Section | Section | Section | Section | Section | Section | Section | Section | Section | Section | Section | Section | Section | Section | Section | Section | Section | Section | Section | Section | Section | Section | Section | Section | Section | Section | Section | Section | Section | Section | Section | Section | Section | Section | Section | Section | Section | Section | Section | Section | Section | Section | Section | Section | Section | Section | Section | Section | Section | Section | Section | Section | Section | Section | Section | Section | Section | Section | Section | Section | Section | Section | Section | Section | Section | Section | Section | Section | Section | Section | Section | Section | Section | Section | Section | Section | Section | Section | Section | Section | Section | Section | Section | Section | Section | Section | Section | Section | Section | Section | Section | Section | Section | Section | Section | Section | Section | Section | Section | Section | Sect

4 at New Orleans Saints, Nov 08, 2015
...1 more at 4.

Long Passes
75t at Cincinnati Bengals, Oct 23, 2022
75t at Cleveland Browns, Oct 16, 2016
41 vs. Cleveland Browns, Oct 16, 2016

...1 more at 75. Rushing TDs 2 at Houston Texans, Oct 01, 2017
Completion Percentage 95.7 at Houston Texans, Nov 26, 2018
86.7 at Tampa Bay Buccaneers, Sep 13, 2015
1 vs. San Francisco 49ers, Oct 16, 2022

201513 more at 1. 81.8 vs. Jacksonville Jaguars. Oct 27, 2016

MARCUS MARIOTA'S SINGLE-GAME HIGHS - POSTSEASON: QUARTERBACK

Pass Attempts 37 at New England Patriots, Jan 13, 2018 Passer Rating 98.3 at New England Patriots, Jan 13, 2018 88.8 at Kansas City Chiefs, Jan 06, 2018

Pass Completions 1 at New England Patriots, Jan 04, 2020 Rush Attempts 22 at New England Patriots, Jan 13, 2018 19 at Kansas City Chiefs, Jan 06, 2018 1 at New England Patriots, Jan 13, 2018 1 at New England Patriots, Jan 104, 2020 Rushing Yards 254 at New England Patriots, Jan 13, 2018 37 at New England Patriots, Jan 13, 2018

205 at Kansas City Chiefs, Jan 06, 2018
4 at New England Patriots, Jan 04, 2020
TD Passes
2 at New England Patriots, Jan 13, 2018
2 at Kansas City Chiefs, Jan 06, 2018
Long Passes
36 at New England Patriots, Jan 13, 2018
Long Passes
5 at Kansas City Chiefs, Jan 06, 2018
Longest Runs
17 at Kansas City Chiefs, Jan 06, 2018
12 at Kansas City Chiefs, Jan 06, 2018
11 at New England Patriots, Jan 13, 2018

ng Passes 36 at New England Patriots, Jan 13, 2018 11 at New England Patriots, Jan 13, 2018 29 at Kansas City Chiefs, Jan 06, 2018 ...2 more at 11.
22 at New England Patriots, Jan 13, 2018 ...4 more at 22.

	MARCUS M	IARIOTA'S 300-YA	RD PASSING G	AMES (8): REGUI	AR SEASON	
DATE	TEAM	NO.	YDS.	AVG.	LG	TD
09/27/15	COLTS	27	367	13.6	35	2
11/08/15	at Saints	28	371	13.3	61t	4
11/06/16	at Chargers	27	313	11.6	48	3
10/16/17	COLTS	23	306	13.3	53t	1
11/16/17	at Steelers	22	306	13.9	75t	1
09/30/18	EAGLES	30	344	11.5	51	2
11/26/18	at Texans	22	303	13.8	61t	2
09/19/19	at Jaguars	23	304	13.2	47	0

Completion Percentage 61.3 at Kansas City Chiefs, Jan 06, 2018

59.5 at New England Patriots, Jan 13, 2018

MARCUS MARIOTA'S 2022 GXG REGULAR-SEASON STATISTICS (FALCONS)

							PA	SSIN	Ĝ					F	RUSHI	NG			
DATE	OPPONENT	P/S	ATT	СМР	YDS	PCT	Y/A	Y/C	TD	INT	LG	SK/YD	RATE	ATT	YDS	LG	TD	W/L	SCORE
09/11	Saints	S	33	20	215	60.6	6.5	10.8	0	0	31	0/0	79.7	12	72	16	1	L	26-27
09/18	at Rams	S	26	17	196	65.4	7.5	11.5	2	2	39	3/25	81.6	6	16	10	0	L	27-31
09/25	at Seahawks	S	20	13	229	65.0	11.5	17.6	1	1	30	3/22	99.8	7	4	6	1	W	27-23
10/02	Browns	S	19	7	139	36.8	7.3	19.9	0	1	42	1/8	41.3	5	3	8	0	W	23-20
10/09	at Buccaneers	S	25	14	147	56.0	5.9	10.5	1	0	20	5/37	86.6	7	61	23	0	L	15-21
10/16	49ers	S	14	13	129	92.9	9.2	9.9	2	0	37	2/8	144.6	6	50	20	1	W	28-14
10/23	at Bengals	S	13	8	124	61.5	9.5	15.5	1	0	75t	3/17	118.8	6	31	11	0	L	17-35
10/30	Panthers	S	28	20	253	71.4	9.0	12.7	3	2	47t	2/14	105.2	6	43	30	0	W	37-34+
11/06	Chargers	S	23	12	129	52.2	5.6	10.8	0	0	24	2/15	68.9	5	24	6	0	L	17-20
11/10	at Panthers	S	30	19	186	63.3	6.2	9.8	2	1	28	5/33	89.0	3	43	26	0	L	15-25
11/20	Bears	S	20	13	131	65.0	6.6	10.1	1	0	19	0/0	100.2	13	25	10t	1	W	27-24
11/27	at Commanders	S	25	15	174	60.0	7.0	11.6	1	1	45	1/9	77.8	6	49	14	0	L	13-19
12/04	Steelers	S	24	13	167	54.2	7.0	12.8	1	1	37	1/7	72.7	3	17	9	0	L	16-19
2022 T	OTALS	13-13	300	184	2,219	61.3	7.4	12.1	15	9	75T	28/195	88.2	85	438	30	4	5-8	

	MARC	US M	ARIO1	ΓA'S	202	21 GX	G RE	GUL	AR-	SE	ASO	IN ST	ATIS	TICS	(RA	\IDE	RS	i)	
							PAS	SSING						RI	JSHII	٧G			
DATE	OPPONENT	P/S	ATT	СМР	YDS	PCT	Y/A	Y/C	TD	INT	LG S	SK/YD	RATE	ATT	YDS	LG	TD	W/L	SCORE
09/13	Ravens	Р	0	0	0	0.0	0.0	0.0	0	0	0	0/0	0.0	1	31	31	0	W	33-27+
09/19	at Steelers							INJ	URED	RES	ERVE							W	26-17
09/26	Dolphins							INJ	URED	RES	ERVE							W	31-28+
10/04	at Chargers							INJ	URED	RES	ERVE							L	14-28
10/10	Bears							INJ	URED	RES	ERVE							L	9-20
10/17	at Broncos						DID	NOT	PLAY	(NC	N-IN	JURY)						W	34-24
10/24	Eagles	Р	0	0	0	0.0	0.0	0.0	0	0	0	0/0	0.0	1	4	4	0	W	33-22
11/07	at Giants	P	0	0	0	0.0	0.0	0.0	0	0	0	0/0	0.0	1	6	6	0	L	16-23
11/14	Chiefs	Р	0	0	0	0.0	0.0	0.0	0	0	0	0/0	0.0	0	0	0	0	L	14-41
11/21	Bengals						DID	NOT	PLAY	(NC	N-IN	JURY)						L	13-32
11/25	at Cowboys	Р	0	0	0	0.0	0.0	0.0	0	0	0	0/0	0.0	2	4	3t	1	W	36-33+
12/05	Football Team	P	0	0	0	0.0	0.0	0.0	0	0	0	0/0	0.0	0	0	0	0	L	15-17
12/12	at Chiefs	Р	0	0	0	0.0	0.0	0.0	0	0	0	0/0	0.0	0	0	0	0	L	9-48
12/20	at Browns	Р	0	0	0	0.0	0.0	0.0	0	0	0	0/0	0.0	1	3	3	0	W	16-14
01/02	at Colts	Р	1	0	0	0.0	0.0	0.0	0	0	0	0/0	39.6	3	16	9	0	W	23-20
01/09	Chargers	Р	1	1	4	100.0	4.0	4.0	0	0	4	0/0	83.3	4	23	15	0	W	35-32+
2021 TC	TALS	10-0	2	1	4	50.0	2.0	4.0	0	0	4	0/0	56.3	13	87	31	1	9-7	

^{+ -} Overtime

MARCUS MARIOTA'S 2020 GXG REGULAR-SEASON STATISTICS (RAIDERS)

																		_	
							P.A	ASSIN	G					R	USHI	NG			
DATE	OPPONENT	P/S	ATT	CMP	YDS	PCT	Y/A	Y/C	TD I	NT	LG S	K/YD	RATE	ATT	YDS	LG	TD	W/L	SCORE
09/13	at Panthers							IN	IJUREI	O RES	ERVE							W	34-30
09/21	Saints							IN	IJUREI) RES	ERVE							W	34-24
09/27	at Patriots							IN.	IJUREI	O RES	ERVE							L	20-36
10/04	Bills					INJU	RED R	ESER\	/E - DI	SIGN	NATED	FOR R	ETURN					L	23-30
10/11	at Chiefs					INJU	RED R	ESER\	/E - DI	ESIGN	NATED	FOR R	ETURN					W	40-32
10/25	Buccaneers								INA	CTIV	Έ							L	20-45
11/01	at Browns								INA	CTIV	Έ							W	16-6
11/08	at Chargers								INA	CTIV	Έ							W	31-26
11/15	Broncos								INA	CTIV	Έ							W	37-12
11/22	Chiefs								INA	CTIV	Έ							L	31-35
11/29	at Falcons								INA	CTIV	Έ							L	6-43
12/06	at Jets								DID N	OT PI	LAY							W	31-28
12/13	Colts								DID N	OT PI	LAY							L	27-44
12/17	Chargers	Р	28	17	226	60.7	8.1	13.3	1	1	35t	0/0	83.3	9	88	26	1	L	27-30+
12/26	Dolphins								DID N	OT PI	LAY							L	25-26
01/03	at Broncos								DID N	OT PI	LAY							W	32-31

²⁰²⁰ TOTALS + - Overtime

	MARC	US N	IARIC	ITA'S	s 20	19 G)	KG R	EGU	LAF	-SI	EAS	ON ST	ATIS	TICS	T)	TA	NS		
							PA	SSING						R	USHII	NG			
DATE	OPPONENT	P/S	ATT	СМР	YDS	PCT	Y/A	Y/C	TD	INT	LG	SK/YD	RATE	ATT	YDS	LG	TD	W/L	SCORE
09/08	at Browns	S	24	14	248	58.3	10.3	17.7	3	0	75t	4/32	133.3	3	24	13	0	W	43-13
09/15	Colts	S	28	19	154	67.9	5.5	8.1	1	0	25	4/35	93.5	5	32	15	0	L	17-19
09/19	at Jaguars	S	40	23	304	57.5	7.6	13.2	0	0	47	9/55	81.7	6	34	12	0	L	7-20
09/29	at Falcons	S	27	18	227	66.7	8.4	12.6	3	0	55t	0/0	129.7	3	22	11	0	W	24-10
10/06	Bills	S	22	13	183	59.1	8.3	14.1	0	0	57	5/33	86.0	5	13	4	0	L	7-14
10/13	at Broncos	S	18	7	63	38.9	3.5	9.0	0	2	17	3/7	9.5	2	4	5	0	L	0-16
10/20	Chargers							D	D N	OT PI	_AY							W	23-20
10/27	Buccaneers							D	DΝ	OT PI	LΑΥ							W	27-23
11/03	at Panthers							D	D N	OT PI	_AY							L	20-30
11/10	Chiefs							D	DΝ	OT PI	LΑΥ							W	35-32
11/24	Jaguars							D	D N	OT PI	_AY							W	42-20
12/01	at Colts							D	D N	OT PI	_AY							W	31-17
12/08	at Raiders							D	D N	OT PI	LΑΥ							W	42-21
12/15	Texans							D	DΝ	OT PI	LΑΥ							L	21-24
12/22	Saints							D	D N	OT PI	LΑΥ							L	28-38
12/29	at Texans	Р	1	1	24	100.0	24.0	24.0	0	0	24	0/0	118.8	0	0	0	0	W	35-14
2019 T	OTALS	7-6	160	95	1,203	59.4	7.5	12.7	7	2	75T	25/162	92.3	24	129	15	0	9-7	

MARCUS MARIOTA'S 2021 GXG POSTSEASON STATISTICS (RAIDERS)

						P.A	SSING	3					R	USHII	NG			
DATE OPPONENT P/S ATT CMP YDS PCT Y/A Y/C TD INT LG SK/YD RATE ATT YDS LG TD W/L SC														SCORE				
DATE OPPONENT P/S ATT CMP YDS PCT Y/A Y/C TD INT L 01/15 at Bengals P 0 0 0.0 0.0 0.0 0 0												0.0	0	0	0	0	L	19-26
2021 TOTALS	1-0	0	0	0	0.0	0.0	0.0	0	0	0	0/0	0.0	0	0	0	0	0-1	

MARCUS MARIOTA'S 2019 GXG POSTSEASON STATISTICS (TITANS)

							PA:	SSING						F	USHII	٧G			
DATE	OPPONENT	P/S	ATT	CMP	YDS	PCT	Y/A	Y/C	TD	INT	LG	SK/YD	RATE	ATT	YDS	LG	TD	W/L	SCORE
01/04	at Patriots	Р	1	1	4	100.0	4.0	4.0	0	0	4	0/0	83.3	0	0	0	0	W	20-13
01/11	at Ravens	Р	0	0	0	0.0	0.0	0.0	0	0	0	0/0	0.0	0	0	0	0	W	28-12
01/19	at Chiefs	Р	0	0	0	0.0	0.0	0.0	0	0	0	0/0	0.0	1	5	5	0	L	24-35
2019 T	OTALS	3-0	1	1	4	100.0	4.0	4.0	0	0	4	0/0	83.3	1	5	5	0	2-1	



FALCONS (2022)

- Played all 54 snaps and helped the offense record 306 total net yards in Week 13 vs. Pittsburgh.
- Started at left tackle and played all 57 snaps vs. Washington in Week 12.
- » Played all 55 snaps and assisted the offense to record 280 total net yards, including 149 rushing yards. The Falcons offense has rushed for more than 1,750 yards through the first 11 games of the season for the fifth time in franchise history and the first time since 2006.
- » Played all 63 snaps and helped the offense record 291 total net yards, including 138 rushing yards in Week 10 against Carolina.
- Played all 61 offensive snaps and assisted the offense to record 315 total net yards, including 201 rushing yards in Week 9 vs. LA Chargers. The offense eclipsed 200 rushing yards for the third time this season, marking the most such games in a single season by Atlanta since 2008 (three).
- Played all 67 offensive snaps and helped the offense record 406 total net yards, including 167 rushing yards in Week 8 vs. Carolina. The offense rushed for more than 150 yards for the sixth time this season, marking the fourth time Atlanta has eclipsed 150 rushing yards in six of the first eight games of a season in franchise history and the first since 2006.
- » Played all 47 offensive snaps against Cincinnati in Week 7.
- Played all 58 offensive snaps and helped the Falcons rush for 168 yards vs. San Francisco in Week 6.
- Played all 66 snaps and helped the offense rush for more than 150 yards for the fourth time this season in Week 5 vs. Tampa Bay, marking the fourth time Atlanta has eclipsed 150 rushing yards in four of the first five games of a season in franchise history and the first since 1986.
- » Played all 55 snaps and helped the offense eclipse 200 rushing yards in Week 4 vs. Cleveland for the second time in four games this season, marking the first time the Falcons have reached that mark in two of the first four games of a season since 2010 and the fifth time in franchise history.
- » Passed Keith Brooking (128, 2000-2008) for the thirdlongest streak of games started in Atlanta Falcons history with 129 consecutive starts. His 129 consecutive starts are the most among all active players in the NFL.
- Started at left tackle and anchored an offense that rushed for 201 yards in Week 1 vs. New Orleans, marking the first time the Falcons have rushed for over 200 yards in a game without allowing a sack since Week 17 of the 2012 season.
- Tied Keith Brooking (128) for the third-most consecutive starts in franchise history in Week 1.

CAREER

- » In seven seasons, has started all 140 games that he has played in.
- » Has started 139 consecutive games at left tackle, the longest active streak in the NFL.
- » Started all 16 games at left tackle in 2020.
- » Started all 16 games at left tackle in 2019.
- Started at left tackle all 16 games in 2018, blocking for an offense that averaged 389.1 yards and 6.16 yards per play, the sixth-best mark in the NFL.
- » Named to his first Pro Bowl (2018) as a replacement for Redskins offensive tackle Trent Williams.
- In 2017, blocked for an offense that has averaged 364.8 yards and 5.93 yards per play, the third-best mark in the NFI
- Started at left tackle and blocked for an offense that totaled 322 yards, including 124 on the ground, in a 26-13 Wild-Card win over the Los Angeles Rams.
- Started all 16 games at left tackle, blocking for an offense that set a franchise record with 540 points and averaged 415.8 yards per game in 2016.
- Started at left tackle and blocked for an offense that set a franchise record with 571 total yards against Carolina (10/2/16).
- Protected QB Matt Ryan as he became the 19th player in NFL history to throw for 500+ yards in a single game.
- » Started all 16 games at left tackle and blocked for an offense that ranked seventh in the NFL averaging 374.1 yards per game in 2015. Protected Matt Ryar's blindside as the quarterback became one of four passers to throw for 4,000 yards in each of the last five seasons.
- Started 15 games at left tackle during his rookie season in 2014, and blocked for an offense that broke several franchise records.
- Started at left tackle and helped block for an offense that generated a franchise record 548 yards of total offense vs. New Orleans (9/7/14).
- Started at left tackle and helped block for an offense that scored 56 points (2nd most in franchise history) and recorded 488 total yards vs Tampa Bay (9/18/14).

COLLEGE

Appeared in 52 games for Texas A&M, starting his final 46 contests, the first 33 at right tackle and the final 13 on the left side.

- » As a senior, was a consensus All-American and a unanimous All-Southeastern Conference first-team selection. He was recipient of the Bobby Bowden Award, presented for high performance on the field, in class and in the community.
- In 2012, earned first-team All-American honors from The NFL Draft Report and the Football Writers of America Association, adding second-team accolades from the Walter Camp Football Foundation and third-team recognition from the Associated Press.
- As a sophomore, quickly developed into the cornerstone of the Aggies' offensive front that allowed just nine sacks in 13 games and set then-school records for total offense (seventh in the nation at 490.2 ypg), passing (291.1 ypg) and scoring (11th nationally at 39.08 ppg) offense. The sophomore delivered 13 touchdown-resulting blocks and 96 key blocks/knockdowns while helping the Aggies rush for 199.2 yard per game.
- In 2011, was named to ESPN.com's All-Big 12 Conference Freshman team and was an honorable mention All-Big 12 pick. He was one of 10 freshman to letter for the Aggies, starting the final seven games of the season.

- Matthews is the next to carry on the family NFL tradition. He is the fourth family member to be selected in the first round of the draft and the seventh to reach the National Football League.
- » Matthews' NFL linage began with Clay Matthews Sr., who played four seasons for the San Francisco 49ers in the 1950's. His father, Bruce Matthews, was a 14-time Pro Bowl selection and Green Bay Packers LB Clay Matthews Ill is his cousin.
- » Attended Elkins High School in Missouri City, Texas. Was named first-team all-district and all-greater Houston honoree. Matthews also had offers from Oklahoma, Alabama, Arkansas, Oregon, Texas, Texas Tech, USC and Stanford.
- Was a consensus All-American selection in high school. Earned a five-star rating from Scout.com, as that recruiting service regarded him as the best offensive guard in the nation.
- » Rated as the seventh-best offensive tackle in the prep ranks, placed 48th on the Rivals100 team while also being named the eighth-best overall prospect in the state of Texas by Rivals.com.
- A university studies major in the Mays Business School at Texas A&M.
- Son of Carrie and Bruce Matthews.

PERSONAL

IN THE COMMUNITY

Giving Back

- » In 2019, Matthews and a small group of teammates spent a day with rising seniors from Carver High School and Mill Creek High School football teams, participating in team meetings and at practice.
- As part of the Falcons Hometown Huddle last year, Matthews served food from a food truck and visited with the Atlanta Fire Rescue Station 1.

TRANSACTIONS

Selected as a first-round (6th overall) draft choice by the Atlanta Falcons in 2014.

	JAKE MATTHEWS' NFL REGULAR SEASON STATISTICS							
DATE	TEAM	GP	GS					
2022	Falcons	13	13					
2021	Falcons	17	17					
2020	Falcons	16	16					
2019	Falcons	16	16					
2018	Falcons	16	16					
2017	Falcons	16	16					
2016	Falcons	16	16					
2015	Falcons	16	16					
2014	Falcons	15	15					
NFL TO	TALS	141	141					

	JAKE MATTHEWS' NFL POSTSEASON STATISTICS							
DATE	TEAM	GP	GS					
2017	Falcons	2	2					
2016	Falcons	3	3					
NFL TC	TALS	5	5					

JAKE	E MATI	THEWS' 2022 GXG REGULAR-SEASON STATISTICS (FALCONS	
DATE OPPONENT	P/S		W/L
9/11 Saints	S		L
9/18 at Rams	S		L
19/25 at Seahawks	S		W
0/02 Browns	S		W
0/09 at Buccaneers	S		L
0/16 49ers	S		W
0/23 at Bengals	S		L
0/30 Panthers	S		W
1/06 Chargers	S		L
1/10 at Panthers	S		L
1/20 Bears	S		W
1/27 at Commanders	S		L
2/04 Steelers	S		L
022 TOTALS	13-13		5-8

+ -	Overtime
-----	----------

	JAKE	MAT	THEWS' 2021 GXG REGULAR-SEASON STATISTICS (FALCONS		
DATE	OPPONENT	P/S		W/L	SCORE
09/12	Eagles	S		L	6-32
09/19	at Buccaneers	S		L	25-48
09/26	at Giants	S		W	17-14
10/03	Football Team	S		L	30-34
10/10	Jets	S		W	27-20
10/24	at Dolphins	S		W	30-28
10/31	Panthers	S		L	13-19
11/07	at Saints	S		W	27-25
11/14	at Cowboys	S		L	3-43
11/18	Patriots	S		L	0-25
11/28	at Jaguars	S		W	21-14
12/05	Buccaneers	S		L	17-30
12/12	at Panthers	S		W	29-21
12/19	at 49ers	S		L	13-31
12/26	Lions	S		W	20-16
01/02	at Bills	S		L	15-29
01/09	Saints	S		L	20-30
2021 T	OTALS	17-17		7-10	

	JARE	IVIAI	INEWS ZUZU UAU KEUULAK-SEASUN STATISTIGS (FALGUNS	J	
DATE	OPPONENT	P/S		W/L	SCORE
09/13	Seahawks	S		L	25-38
09/20	at Cowboys	S		L	39-40
09/27	Bears	S		L	26-30
10/05	at Packers	S		L	16-30
10/11	Panthers	S		L	16-23
10/18	at Vikings	S		W	40-23
10/25	Lions	S		L	22-23
10/29	at Panthers	S		W	25-17
11/08	Broncos	S		W	34-27
11/22	at Saints	S		L	9-24
11/29	Raiders	S		W	43-6
12/06	Saints	S		L	16-21
12/13	at Chargers	S		L	17-20
12/20	Buccaneers	S		L	27-31
12/27	at Chiefs	S		L	14-17
01/03	at Buccaneers	S		L	27-44
2020 T	OTAIC	16 16		1.12	

JAKE MATTHEWS' 2019 GXG REGULAR-SEASON STATISTICS (FALCONS) DATE OPPONENT P/S W/L SCORE 09/08 at Vikings S L 12-28 S 09/15 Eagles W 24-20 09/22 at Colts 24-27 09/29 Titans S L 10-24 10/06 at Texans ς 32-53 1 10/13 at Cardinals S L 33-34 10/20 Rams 10-37 ς L 10/27 Seahawks S L 20-27 11/10 at Saints S W 26-9 11/17 at Panthers W 29-3 S 11/24 Buccaneers S L 22-35 11/28 Saints S 1 18-26 12/08 Panthers W 40-20 S 12/15 at 49ers S W 29-22 12/22 Jaguars S W 24-12 12/29 at Buccaneers S W 28-22+ 2019 TOTALS 16-16



LIAM MECULLOUGH

Long Snapper

BIRTHDATE **06/05/97**

HEIGHT **6'2"**

WEIGHT 247 LBS NFL EXP.

1 YRS

ACQUIRED FA-'22

HOMETOWN

COLUMBUS, OHIO

COLLEGE

OHIO STATE

FALCONS (2022)

- » Snapped for three field goals, one extra point, and three punts in Week 13 vs. Pittsburgh.
- » Snapped for two field goals in Week 12 vs. Washington.
- » Snapped for two field goals, one extra point, and three punts in Week 11 against Chicago,
- » Snapped for one field goal and five punts in Week 10 vs. Carolina.
- Snapped for one field goal and one extra point in Week 9 against LA Chargers.
- » Snapped for Younghoe Koo, who made 3-of-3 field goals and two extra points for 11 total points in Week 8 vs. Carolina.
- Snapped for two extra points, one field goal and six punts against Cincinnati in Week 7.
- » Snapped for all four extra points and five punts vs. San Francisco in Week 6.
- » Snapped for three field goals and extra point attempt where Younghoe Koo made three-of-three in Week 4 vs. Cleveland.
- Snapped for Younghoe Koo, who made two-of-two field goal attempts vs. Seattle in Week 3.
- Snapped for punts, field goals and point after attempts in Week 2 vs. LA Rams.

» Snapped for Younghoe Koo, who connected on four-offive field goals, including two from 50+ yards in Falcons debut vs. New Orleans in Week 1.

CARFER

Spent time with the Las Vegas Raiders and Pittsburgh Steelers prior to being signed by Atlanta.

COLLEGE

- » Played four seasons (2016-19) at Ohio State.
- » Snapped in 55 games as a Buckeye.
- Finalist for the Patrick Mannelly Award as a senior in 2019, which goes annually to the top long snapper in the country.
- » Earned Academic All-Big Ten for four consecutive years.

PERSONAL

- Attended Worthington Kilbourne High School in Columbus, Ohio.
- » Rated as the No. 1 long snapper in the nation by 247Sports.com and No. 2 by the Rubio long snapping service.
- » Selected to play in the U.S. Army All-America Game.
- » Brother, Roen, also snapped at Ohio State.

TRANSACTIONS

- » Originally signed by the Las Vegas Raiders on May 5, 2020.
- » Waived by the Raiders on Aug. 3, 2020.
- » Signed by the Pittsburgh Steelers on Aug. 27, 2020.
- » Waived by the Steelers on Sept. 5, 2020.
- » Signed by the Raiders on Jan. 6, 2021.
- » Waived by Las Vegas on Aug. 16, 2021.
- » Signed by the Atlanta Falcons on April 27, 2022.

LIAM MCCULLOUGH'S NFL REGULAR SEASON STATISTICS

DATE	TEAM	GP
2022	Falcons	13
2021	Raiders	0
NFL TC	TALS	13

LIAM MCCULLOUGH'S 2022 GXG REGULAR-SEASON STATISTICS (FALCONS) W/L SCORE DATE OPPONENT Р 09/11 Saints L 26-27 Р L 27-31 09/18 at Rams 09/25 at Seahawks W 27-23 10/02 Browns W 23-20 15-21 10/09 at Buccaneers 1 10/16 49ers Р W 28-14 Р 17-35 10/23 at Bengals 1 10/30 Panthers Р W 37-34+ Р 17-20 11/06 Chargers L 11/10 at Panthers Ρ L 15-25 11/20 Bears W 27-24 11/27 at Р L 13-19 Commanders 12/04 Steelers Р 16-19 13 5-8 2022 TOTALS

	LIAM MCCUI	LLOUGH'S 2020 GXG REGULAR-SEASON STATISTICS (RAIDER	S)	
DATE	OPPONENT		W/L	SCORE
09/13	at Panthers	NOT ON ROSTER	W	34-30
09/21	Saints	NOT ON ROSTER	W	34-24
09/27	at Patriots	NOT ON ROSTER	L	20-36
10/04	Bills	NOT ON ROSTER	L	23-30
10/11	at Chiefs	NOT ON ROSTER	W	40-32
10/25	Buccaneers	NOT ON ROSTER	L	20-45
11/01	at Browns	NOT ON ROSTER	W	16-6
11/08	at Chargers	NOT ON ROSTER	W	31-26
11/15	Broncos	NOT ON ROSTER	W	37-12
11/22	Chiefs	NOT ON ROSTER	L	31-35
11/29	at Falcons	NOT ON ROSTER	L	6-43
12/06	at Jets	NOT ON ROSTER	W	31-28
12/13	Colts	NOT ON ROSTER	L	27-44
12/17	Chargers	NOT ON ROSTER	L	27-30+
12/26	Dolphins	NOT ON ROSTER	L	25-26
01/03	at Broncos	NOT ON ROSTER	W	32-31
2020 T	OTALS 0		8-8	



FALCONS (2022)

- Played all 54 snaps and helped the offense record 306 total net yards in Week 13 vs. Pittsburgh.
- Started at right tackle and played all 57 offensive snaps vs. Washington in Week 12.
- Played all 55 snaps and assisted the offense to record 280 total net yards, including 149 rushing yards in Week 11 against Chicago. The Falcons offense has rushed for more than 1,750 yards through the first 11 games of the season for the fifth time in franchise history and the first time since 2006.
- » Played all 63 snaps and helped the offense record 291 total net yards, including 138 rushing yards in Week 10 vs. Carolina.
- Played all 61 offensive snaps and helped the offense record 315 total net yards, including 201 rushing yards in Week 9 vs. LA Chargers. The offense eclipsed 200 rushing yards for the third time this season, marking the most such games in a single season by Atlanta since 2008 (three).
- » Played all 67 offensive snaps in Week 8 vs. Carolina.
- » Played all 47 offensive snaps in Week 7 against Cincinnati.
- » Played all 58 offensive snaps and helped the Falcons rush for 168 yards vs. San Francisco in Week 6.
- » Played all 66 snaps and help the offense rush for more than 150 yards for the fourth time this season in Week 5 against Tampa Bay, marking the fourth time Atlanta has eclipsed 150 rushing yards in four of the first five games of a season in franchise history and the first since 1986.
- » Contributed on offense in Week 4 against Cleveland.
- » Recorded one fumble recovery and played all 57 offensive snaps vs. Seattle in Week 3.
- » Started at right tackle and played all 61 offensive snaps vs.

L.A. Rams in Week 2.

Started at right tackle and blocked for an offense that notched 416 total yards, including 201 rushing yards vs. New Orleans in Week 1.

CAREER

- Has appeared in 58 games with 57 starts at right tackle since entering the NFL in 2019.
- » Started 16 games at right tackle in 2021.
- » Played in 14 games with 13 starts at right tackle in 2020.
- » Started all 16 games as a rookie in 2019.

COLLEGE

- Played in 53 games with 47 starts for the Huskies at right tackle in four seasons.
- In 2018, was named to the All-Pac-12 first team and won the Morris Trophy as the top offensive lineman in the Pac-12
- In four years, McGary played 3,216 snaps and only allowed six sacks.

PERSONAL

- As a senior at Fife, was named the South Puget Sound League's 2A Defensive Lineman of the Year also first-team All-SPSL at tight end and defensive line.
- » Recorded 76 tackles during senior season, and 51 tackles as a junior, earning first-team All-SPSL at both tight end and defensive line.
- » Was a standout basketball player for the Trojans.
- » Played football for Coach Kent Nevin.

IN THE COMMUNITY

Giving Back

- » As a rookie in 2019, McGary served dinner to pediatric cancer patients and their families at the Ronald McDonald House in Atlanta.
- » Last year, McGary participated in a ping pong tournament with military and local high school football players in a Pros vs. Joes event in Flowery Branch, Ga.
- » During Thanksgiving of 2019, McGary participated in Falcons Feast where the Falcons offensive and defensive lines personally funded turkeys to be distributed to more than 800 families in need in the City of Atlanta.

TRANSACTIONS

» Selected by the Atlanta Falcons in the first round (31st overall) of the 2019 NFL Draft.

		KA	LEB V	MCGARY'S NFL REGULAR SEASON STATISTICS
DATE	TEAM	GP	GS	
2022	Falcons	13	13	
2021	Falcons	16	16	
2020	Falcons	14	13	
2019	Falcons	16	16	
NFL TO	TALS	59	58	

	KALE	в мс	GARY'S 2022 GXG REGULAR-SEASON STATISTICS (FALCONS]	
DATE	OPPONENT	P/S		W/L	SCORE
09/11	Saints	S		L	26-27
09/18	at Rams	S		L	27-31
09/25	at Seahawks	S		W	27-23
10/02	Browns	S		W	23-20
10/09	at Buccaneers	S		L	15-21
10/16	49ers	S		W	28-14
10/23	at Bengals	S		L	17-35
10/30	Panthers	S		W	37-34+
11/06	Chargers	S		L	17-20
11/10	at Panthers	S		L	15-25
11/20	Bears	S		W	27-24
11/27	at	S		L	13-19
	Commanders				
12/04	Steelers	S		L	16-19
2022 T	OTALS	13-13		5-8	

^{+ -} Overtime


	KALE	B MC	GARY'S 2021 GXG REGULAR-SEASON STATISTICS (FALCONS		
DATE	OPPONENT	P/S		W/L	SCORE
09/12	Eagles	S		L	6-32
09/19	at Buccaneers	S		L	25-48
09/26	at Giants	S		W	17-14
10/03	Football Team	S		L	30-34
10/10	Jets	S		W	27-20
10/24	at Dolphins		DID NOT PLAY	W	30-28
10/31	Panthers	S		L	13-19
11/07	at Saints	S		W	27-25
11/14	at Cowboys	S		L	3-43
11/18	Patriots	S		L	0-25
11/28	at Jaguars	S		W	21-14
12/05	Buccaneers	S		L	17-30
12/12	at Panthers	S		W	29-21
12/19	at 49ers	S		L	13-31
12/26	Lions	S		W	20-16
01/02	at Bills	S		L	15-29
01/09	Saints	S		L	20-30
2021 T	OTALS	16-16		7-10	

	KALE	в мс	GARY'S 2020 GXG REGULAR-SEASON STATISTICS (FALCONS		
DATE	OPPONENT	P/S		W/L	SCORE
09/13	Seahawks	S		L	25-38
09/20	at Cowboys	S		L	39-40
09/27	Bears		ON INACTIVE LIST	L	26-30
10/05	at Packers	S		L	16-30
10/11	Panthers	S		L	16-23
10/18	at Vikings	S		W	40-23
10/25	Lions	S		L	22-23
10/29	at Panthers	S		W	25-17
11/08	Broncos	S		W	34-27
11/22	at Saints	S		L	9-24
11/29	Raiders	S		W	43-6
12/06	Saints	S		L	16-21
12/13	at Chargers		ON INACTIVE LIST	L	17-20
12/20	Buccaneers	P		L	27-31
12/27	at Chiefs	S		L	14-17
01/03	at Buccaneers	S		L	27-44
2020 T	OTALS	14-13		4-12	
	KALE	в мс	GARY'S 2019 GXG REGULAR-SEASON STATISTICS (FALCONS)		
DATE	OPPONENT	P/S		W/L	SCORE
09/08	at Vikings	S		L	12-28
09/15	Eagles	S		W	24-20
09/22	at Colts	S		L	24-27
09/29	Titans	S		L	10-24
10/06	at Texans	S		L	32-53
10/13	at Cardinals	S		L	33-34
10/20	Rams	S		L	10-37
10/27	Seahawks	S		L	20-27
11/10	at Saints	S		W	26-9
11/17	at Panthers	S		W	29-3
11/24	Buccaneers	S		L	22-35
11/28	Saints	S		L	18-26
12/08	Panthers	S		W	40-20
12/15	at 49ers	S		W	29-22
					0440
12/22	Jaguars	S		W	24-12

7-9

16-16

2019 TOTALS



UNION CITY. TENN.

MIDDLE TENNESSEE STATE

FALCONS (2022)

- Inactive Weeks 11-13.
- Contributed on special teams in Week 10 vs. Carolina.
- Contributed on special teams as a standard practice squad elevation vs. LA Chargers in Week 9.
- Made Falcons debut and contributed on special teams as a standard practice squad elevation vs. Carolina in Week 8.

CAREER

Appeared in 14 games registering 10 total tackles (five solo) over two seasons (2020-2021) for the Cleveland Browns

COLLEGE

- » Played in 55 games (37 starts) over five seasons (2015-19) at Middle Tennessee State University.
- Tallied 313 total tackles (197 solo), 17 pass breakups, 5 interceptions, 5.5 tackles for loss, two forced fumbles and one fumble recovery, earning Honorable Mention All-C-

USA twice (2017 and 2019).

- » Voted a team captain in 2019 and his 313 total tackles are tied for fifth all-time in program history. His 55 games played marks a record for most games played in program history.
- Led the team in total tackles twice in 2017 and 2019. Missed all but four games in 2018 after dealing with an

PERSONAL

- » Attended Union City High School in in Union City, Tenn.
- Led Union City Football to back-to-back Class-A state championships in 2014 and 2015 and was named defensive player of the game in both games.
- As a senior in 2015, was named First-Team All-State, All-Region and All-District in addition to his Defensive Player of the Year honors. He recorded 50 solo tackles, six interceptions and three forced fumbles along with 890 rushing yards and 18 touchdowns that season.
- Lettered in football, basketball, baseball and track at Union City High School.
- Legal Guardian: Priscilla Moffatt (aunt).

TRANSACTIONS

- Originally signed by the Cleveland Browns following the 2020 NFL Draft.
- Released by the Cleveland Browns on September 5, 2020.
- Signed to the Cleveland Browns Practice Squad on September 6, 2020.
- Released by the Cleveland Browns on August 31, 2021.
- Signed to the Cleveland Browns Practice Squad on September 1, 2021.
- Released by the Cleveland Browns on January 17, 2022.
- Signed by the New York Jets on January 26, 2022.
- Released by the New York Jets on July 28, 2022.
- Signed by the Cleveland Browns on July 29, 2022.
- Released by the Cleveland Browns on August 29, 2022.
- Signed to the Atlanta Falcons Practice Squad on September 20, 2022.
- Signed to the Falcons active roster on Nov. 8, 2022.

JOVANTE MOFFATT'S NFL REGULAR SEASON DEFENSIVE STATISTICS

								T	ACKL	.ES			IN	TERC	EPT	ION	S		FUN	1BLE	S			ST			MI:	SC
DATE	TEAM	(GP	GS	ΤK	S	Α	TFL	YDS	SK	YDS	QBH	NO	YDS	LG	TD	PD	FF	FR	TD	YDS	ΤK	S	Α	FF	FR	S	Α
2022	Falcons		3	0	0	0	0	0	0	0.0	0.0	0	0	0	0	0	0	0	0	0	0	0	0	0	0	0	0	0
									Went	from	Clev	eland	o At	lanta.														
2022	Browns		0	0	0	0	0	0	0	0.0	0.0	0	0	0	0	0	0	0	0	0	0	0	0	0	0	0	0	0
2022	TOTAL		3	0	0	0	0	0	0	0.0	0.0	0	0	0	0	0	0	0	0	0	0	0	0	0	0	0	0	0
2021	Browns		5	0	7	4	3	0	0	0.0	0.0	0	0	0	0	0	0	0	0	0	0	2	1	1	0	0	0	0
2020	Browns		9	0	0	0	0	0	0	0.0	0.0	0	0	0	0	0	0	0	0	0	0	1	0	1	0	0	0	0
NFL TC	TALS		17	0	7	4	3	0	0	0.0	0.0	0	0	0	0	0	0	0	0	0	0	3	1	2	0	0	0	0

JOVANTE MOFFATT'S NFL POSTSEASON DEFENSIVE STATISTICS

							Т	ACKI	FS			IN	ITFRC	FPT	ION	ς		FUN	1BI F	ς.			ST			MI	SC
DATE	TEAM	GP	GS	ΤK	S	Α	_	YDS		YDS	QBH	_				_	FF	FR	TD	YDS	ΤK	S	Α	FF	FR	_	
2020	Browns	0	0	0	0	0	0	0	0.0	0.0	0	0	0	0	0	0	0	0	0	0	0	0	0	0	0	0	0
NFL TO	OTALS	0	0	0	0	0	0	0	0.0	0.0	0	0	0	0	0	0	0	0	0	0	0	0	0	0	0	0	0

JOVANTE MOFFATT'S SINGLE-GAME HIGHS: DEFENSIVE

Total Tackles 7 vs. Las Vegas Raiders, Dec 20, 2021 **Solo Tackles** 4 vs. Las Vegas Raiders, Dec 20, 2021 Special Teams Tackles 1 vs. Las Vegas Raiders, Dec 20, 2021 1 at Los Angeles Chargers, Oct 10, 20211 more at 1.

JOVANTE MOFFATT'S 2022 GXG REGULAR-SEASON STATISTICS (FALCONS)

				TACKL	.ES			INTE	RCE	PTI	ON:	S	F	UMI	BLES			ST	-		MIS	SC		
DATE	OPPONENT	P/S	TK S A SI	YDS	TFL	YDS Q	вн	NO YI	DS I	_G T	ΓDΙ	PD	FF	FR T	DΥ	DS.	ΤK	S A	FF	FR	S	Α	W/L	SCORE
09/25	at Seahawks							PRA	CTI	CE :	SQL	JAE)										W	27-23
10/02	Browns							PRA	CTI	CE :	SQL	JAE)										W	23-20
10/09	at Buccaneers							PRA	CTI	CE :	SQL	JAE)										L	15-21
10/16	49ers							PRA	CTI	CE :	SQL	JAE)										W	28-14
10/23	at Bengals							PRA	CTI	CE :	SQL	JAE)										L	17-35
11/06	Chargers	Р	0.0 0 0.0	0.0	0	0	0	0	0	0	0	0	0	0	0	0	0	0 0	0	0	0	0	L	17-20
11/10	at Panthers	Р	0.0 0 0.0	0.0	0	0	0	0	0	0	0	0	0	0	0	0	0	0 0	0	0	0	0	L	15-25
11/20	Bears							ON	INA	CTI	VE I	LIS	Γ										W	27-24
11/27	at Commanders							ON	INA	CTI	VE	LIS	Γ										L	13-19
12/04	Steelers							ON	INA	CTI	VE	LIS	Т										L	16-19
2022 T	ΩΤΔΙς	2-0	00000	00	$\overline{}$	Λ	O	0	Ω	Λ	Λ	٥	Λ	0	Λ	O	Λ	0 0	Λ	Λ	Λ	Λ	4-6	


JOVANTE MOFFATT'S 2021 GXG REGULAR-SEASON STATISTICS (BROWNS)

				T,	ACKL	ES.			IN	ΓERCE	PTI	ON	S	F	UM	BLES	5		ST	-		MIS	SC.		
DATE	OPPONENT	P/S	TK S A	SK	YDS	TFL	YDS	QBH	NO	YDS	LG	TD	PD	FF	FR 1	TD Y	'DS	ΤK	S A	FF	FR	S	Α	W/L	SCORE
09/12	at Chiefs									DID N	IOT	PLA	٩Y											L	29-33
10/10	at Chargers	P	000	0.0	0.0	0	0	0	0	0	0	0	0	0	0	0	0	1	10	0	0	0	0	L	42-47
10/31	Steelers	Р	000	0.0	0.0	0	0	0	0	0	0	0	0	0	0	0	0	0	0 0	0	0	0	0	L	10-15
12/12	Ravens	P	000	0.0	0.0	0	0	0	0	0	0	0	0	0	0	0	0	0	0 0	0	0	0	0	W	24-22
12/20	Raiders								RE	SERV	Z/C	OVI	D-1	19										L	14-16
12/25	at Packers								RE	SERV	E/C	OVI	D-1	19										L	22-24
01/03	at Steelers								PF	RACT	CE	SQL	JAE)										L	14-26
01/09	Bengals								PF	RACT	CE	SQL	JAE)										W	21-16
2021 T	OTALS	3-0	000	0.0	0.0	0	0	0	0	0	0	0	0	0	0	0	0	1	1 0	0	0	0	0	2-6	

			T	ACKL	ES			INT	ERCE	PTI	ON	S	F	UM	BLES			ST			MIS	SC.		
DATE	OPPONENT	P/S	TK S A SK	YDS :	TFL Y	DS C	(BH	NO Y	/DS	LG	TD	PD	FF	FR ⁻	TD Y	os	TK S	Α	FF	FR	S	Α	W/L	SCORE
09/13	at Ravens							С	N DIC	TOI	PLA	٩Y											L	6-38
09/17	Bengals							С	N DIC	TO	PL/	۱Y											W	35-30
09/27	Football Team							D	N DIC	IOT	PLA	١Y											W	34-20
10/04	at Cowboys	Р	0.0 0 0.0	0.0	0	0	0	0	0	0	0	0	0	0	0	0	0 0	0	0	0	0	0	W	49-38
10/11	Colts	P	0.0 0 0.0	0.0	0	0	0	0	0	0	0	0	0	0	0	0	10	1	0	0	0	0	W	32-23
10/18	at Steelers	Р	0.0 0 0.0	0.0	0	0	0	0	0	0	0	0	0	0	0	0	0 0	0	0	0	0	0	L	7-38
10/25	at Bengals	Р	0.0 0 0.0	0.0	0	0	0	0	0	0	0	0	0	0	0	0	0 0	0	0	0	0	0	W	37-34
11/01	Raiders							ΟN	IINA	СТ	IVE	LIST	Γ										L	6-16
11/15	Texans							ON	IINA	СТ	IVE	LIST	Γ										W	10-7
11/22	Eagles							ΟN	IINA	СТ	IVE	LIST	Γ										W	22-17
11/29	at Jaguars	Р	0.0 0 0.0	0.0	0	0	0	0	0	0	0	0	0	0	0	0	0 0	0 (0	0	0	0	W	27-25
12/06	at Titans	P	0.0 0 0.0	0.0	0	0	0	0	0	0	0	0	0	0	0	0	0 0	0	0	0	0	0	W	41-35
12/14	Ravens						DID	NOT	PLA	Y (I	10/	N-IN	11U	RY)									L	42-47
12/20	at Giants	Р	0.0 0 0.0	0.0	0	0	0	0	0	0	0	0	0	0	0	0	0 0	0	0	0	0	0	W	20-6
12/27	at Jets	P	0.0 0 0.0	0.0	0	0	0	0	0	0	0	0	0	0	0	0	0 0	0	0	0	0	0	L	16-23
01/03	Steelers	Р	0.0 0 0.0	0.0	0	0	0	0	0	0	0	0	0	0	0	0	0 0	0 (0	0	0	0	W	24-22
2020 T	OTALS	9-0	0 0 0 0.0	0.0	0	0	ol	0	0	0	0	o	0	0	0	0	1 0	1	0	0	0	0	11-5	

JOVANTE MOFFATT'S 2020 GXG POSTSEASON STATISTICS (BROWNS)

																•				•		
			7	TACKLE	S		IN.	TERCI	PTIC	ONS	F	UM	BLES			ST		٨	۸ISC	0		
DATE	OPPONENT	P/S	TK S A SK	YDS TI	FL Y	/DS QBH	NO	YDS	LG T	D PC	FF	FR T	D Y	OS	TK S	A	FF F	R	S	Α	W/L	SCORE
01/10	at Steelers							INA	ACTI	VE											W	48-37
01/17	at Chiefs							INA	ACTI	VE											L	17-22
2020 T	TOTALS		0.0 0 0.0	0.0	0	0 0	0	0	0	0 0	0	0	0	0	0 0	0	0	0	0	0	1-1	



RYAN NEUZIL

Offensive Lineman

64

BIRTHDATE **07/31/97**

HEIGHT **6'3"**

WEIGHT 303 LBS NFL EXP.

1 YRS

ACQUIRED PS-'22

HOMETOWN

BRADENTON, FLA.

COLLEGE

APPALACHIAN STATE

FALCONS (2022)

- » Contributed on special teams in Weeks 12-13.
- Made NFL debut as a standard practice squad elevation and contributed on special teams vs. L.A. Chargers in Week 9.

CAREER

» Spent the 2021 season on the Falcons practice squad.

COLLEGE

- » He was named All-American via Sporting News (second team) and PFF College (second team) in 2020.
- » Invited to the NFLPA Collegiate Bowl. Neuzil finished career with 44 straight starts at left guard — every game after he moved to that position from being a backup center during the week of the ULM game in the ninth

game of the 2017 season.

- > Two-time first-team All-Sun Belt and three-time All-Sun Belt from PFF College.
- In his four seasons, App State ranked seventh (2020), 16th (2019), 14th (2018) and 22nd (2017) in rushing yards per game while ranking 40th (2020), 13th (2019), 21st (2018) and second (2017) in sacks allowed per game.

PERSONAL

- » Neuzil was rated a two-star prospect by Rivals.com, Scout.com and 247Sports. Named First-team all-district and all-area selection as a tight end and caught 26 passes for 470 yards and two touchdowns as a senior. He also served as team's punter, averaging 45 yards per kick.
- » Son of Tina and Jeffrey, who played baseball at Kansas and professionally for the Kansas City Royals organization, winning one batting title as a minor league rookie and reaching Triple A.

TRANSACTIONS

- » Signed by the Falcons as an undrafted free agent following the 2021 NFL Draft.
- Waived by the Falcons on Aug. 31, 2021.
- » Signed to the Falcons practice squad on Sept. 1, 2021.
- » Waived by the Falcons on Aug. 30, 2022.
- » Signed to Atlanta's practice squad on Aug. 31, 2022.
- Signed to the Falcons active roster on Nov. 22, 2022.

e squad on Aug. 31, 2022

RYAN NEUZIL'S NFL REGULAR SEASON STATISTICS

DATE	TEAM	GP	GS	6
2022	Falcons	5	0)
2021	Falcons	0	0)
NFL TO	TALS	5	0)

	RYA	N NE	UZIL'S 2022 GXG REGULAR-SEASON STATISTICS (FALCONS)		
DATE	OPPONENT	P/S		W/L	SCORE
09/11	Saints		PRACTICE SQUAD	L	26-27
09/18	at Rams		PRACTICE SQUAD	L	27-31
09/25	at Seahawks		PRACTICE SQUAD	W	27-23
10/02	Browns		PRACTICE SQUAD	W	23-20
10/09	at Buccaneers		PRACTICE SQUAD	L	15-21
10/16	49ers		PRACTICE SQUAD	W	28-14
10/23	at Bengals		PRACTICE SQUAD	L	17-35
10/30	Panthers		PRACTICE SQUAD	W	37-34+
11/06	Chargers		PRACTICE SQUAD	L	17-20
11/10	at Panthers	Р		L	15-25
11/20	Bears		PRACTICE SQUAD	W	27-24
11/27	at Commanders	Р		L	13-19
12/04	Steelers	Р		L	16-19
2022 T	OTALS	3-0		5-8	

	RYA	N NE	UZIL'S 2021 GXG REGULAR-SEASON STATISTICS (FALCONS)		
DATE	OPPONENT	P/S		W/L	SCORE
09/12	Eagles		PRACTICE SQUAD	L	6-32
09/19	at Buccaneers		PRACTICE SQUAD	L	25-48
09/26	at Giants		PRACTICE SQUAD	W	17-14
10/03	Football Team		PRACTICE SQUAD	L	30-34
10/10	Jets		PRACTICE SQUAD	W	27-20
10/24	at Dolphins		PRACTICE SQUAD	W	30-28
10/31	Panthers		PRACTICE SQUAD	L	13-19
11/07	at Saints		PRACTICE SQUAD	W	27-25
11/14	at Cowboys		PRACTICE SQUAD	L	3-43
11/18	Patriots		PRACTICE SQUAD	L	0-25
11/28	at Jaguars		PRACTICE SQUAD	W	21-14
12/05	Buccaneers		PRACTICE SQUAD	L	17-30
12/12	at Panthers		PRACTICE SQUAD	W	29-21
12/19	at 49ers		PRACTICE SQUAD	L	13-31
12/26	Lions		PRACTICE SQUAD	W	20-16
01/02	at Bills		PRACTICE SQUAD	L	15-29
01/09	Saints		DID NOT PLAY	L	20-30
2021 T	OTALS	0-0		7-10	



ADE DGUNDEJI

Outside Linebacker

BIRTHDATE 10/09/98 неібнт **6'4**" WEIGHT 251 LBS NFL EXP.

2 YRS

ACQUIRED **D5b '21**

HOMETOWN

WEST BLOOMFIELD. MICH.

COLLEGE

NOTRE DAME Blocked K Jason Sanders' 49-vard attempt in Week 7 vs.

Miami last season becoming the first Falcon to block a field goal since Ra'Shede Hagemann in Week 11 of the

including one for a loss in Week 12 vs. Jaguars in 2021.

» Posted a career-high nine total tackles (five solo)

FALCONS (2022)

- » Recorded a season-high seven total tackles (three solo) and one tackle for loss in Week 13 vs. Pittsburgh.
- » Notched six total tackles (one solo) vs. Washington in Week 12
- » Recorded one total tackle in Week 11 vs. Chicago.
- » Recorded four total tackles (two solo) and one tackle for loss in Week 10 against Carolina.
- Finished with one total tackle in Week 9 against LA Chargers.
- » Notched two total tackles in Week 8 vs. Carolina.
- » Tallied one total tackle in Week 7 against Cincinnati.
- » Inactive Week 6
- Finished with one total tackle in Week 5 against Tampa Bay.
- » Recorded two total tackles and contributed on defense against Cleveland in Week 4.
- » Recorded one total tackle and contributed on defense in Week 3 vs. Seattle.
- Finished with six tackles (two solo) and his second-career sack vs. LA Rams in Week 2.
- » Recorded three total tackles vs. New Orleans in Week 1.

COLLEGE

2014 season.

- » Played four seasons (2017-20) at the University of Notre Dame after redshirting in 2016.
- » Tallied 80 total tackles (44 solo), 17 tackles for loss, 13.0 sacks, six forced fumbles and two fumble recoveries in 43 games for the Fighting Irish.
- » Recorded 23 total tackles (15 solo), 7.0 sacks, seven tackles for loss, one forced fumble and one fumble recovery in 12 games in 2020 after being named a team captain.
- » Appeared in 13 games as a junior in 2019 and recorded 34 total tackles (17 solo), 4.5 sacks, seven tackles for loss, three forced fumbles and one fumble recovery.
- Tallied 23 total tackles (12 solo), 1.0 sack, three tackles for loss and two forced fumbles in 13 games as a redshirt sophomore.
- » Appeared in five games as a redshirt freshman in 2017.

CAREER

Played in 16 games (11 starts), recording 32 total tackles (18 solo), 1.0 sacks, five tackles for loss, two quarterback hits, one pass defensed, one fumble recovery and one total special teams tackle as a rookie in 2021.

PERSONAL

- Attended Walled Lake Central High School in Commerce Township, Mich.
- Senior season was cut short due to injury but registered 68 total tackles, 9.0 sacks, 17 passes defensed and four fumble recoveries as a junior in 2014.

<u>TRANSACTIONS</u>

» Selected by the Atlanta Falcons in the fifth round (182nd overall) of the 2021 NFL Draft.

REGULAR SEASON COMPARISON: DEFENSIVE - NEW ORLEANS SAINTS

					ACKLES								ľ	/II3C	
DATE	OPP	W/L	GP/GS	TOT	SOLO	ASST	SACK	YDS.	INT	TFL	PD	QBH	TD	FF	FR
11/7/21	ATL @ NO	W	S	2	1	1	0.0	0.0	0	0	0	0	0	0	0
1/9/22	ATL vs. NO	L	S	5	3	2	0.0	0.0	0	1	0	0	0	0	0
9/11/22	ATL vs. NO	L	S	3	1	2	0.0	0.0	0	0	0	0	0	0	0
TOTALS		1/2	3/3	10	5	5	0.0	0.0	0	1	0	0	0	0	0

ADE OGUNDEJI'S NFL REGULAR SEASON DEFENSIVE STATISTICS

							TA	ACKLE	S			IN	ITERC	EPT	ION	S		FUΛ	ЛВLE	S			ST			MI	SC
DATE	TEAM	GP	GS	ΤK	S	Α	TFL	YDS	SK	YDS	QBH	NO	YDS	LG	TD	PD	FF	FR	TD	YDS	ΤK	S	Α	FF	FR	S	Α
2022	Falcons	12	12	35	14	21	2	1	1.0	0.0	0	0	0	0	0	0	0	0	0	0	0	0	0	0	0	0	0
2021	Falcons	16	11	32	18	14	5	16	1.0	9.0	2	0	0	0	0	1	0	1	0	0	1	0	1	0	0	0	0
NFL TO	OTALS	28	23	67	32	35	7	17	2.0	9.0	2	0	0	0	0	1	0	1	0	0	1	0	1	0	0	0	0

ADE OGUNDEJI'S SINGLE-GAME HIGHS: DEFENSIVE

Total Tackles 9 at Jacksonville Jaguars, Nov 28, 2021 7 vs. Pittsburgh Steelers, Dec 04, 2022

6 at Washington Commanders, Nov 27, 2022 ...1 more at 6.

Solo Tackles 5 at Jacksonville Jaguars, Nov 28, 2021

3 vs. Pittsburgh Steelers, Dec 04, 2022 3 vs. New Orleans Saints, Jan 09, 2022 Sacks 1.0 at Los Angeles Rams, Sep 18, 2022

1.0 vs. New York Jets, Oct 10, 2021 Passes Defensed 1 vs. Carolina Panthers, Oct 31, 2021 Fumble Recoveries 1 vs. Carolina Panthers, Oct 31, 2021

Tackles For Loss 1 vs. Pittsburgh Steelers, Dec 04, 2022

1 at Carolina Panthers, Nov 10, 2022

...5 more at 1.

Special Teams Tackles 1 vs. New England Patriots, Nov 18, 2021

	ADE (DGUN	IDE	JI	'S 20	22	GX	G RE	GL	ILAF	1-S	ΕA	SC	IN	S	ΓA	TIS	III	CS	(F/	\L	CO	IN!	5)		
					TA	ACKLI	ES			INTE	RCE	PTI	ON	S	F	UM	BLE:	S		ST			MIS	SC.		
DATE	OPPONENT	P/S	TK	S	A SK	YDS	TFL	YDS Q	ВН	NO Y	'DS	LG	TDI	PD	FF	FR	TD Y	/DS	ΤK	S A	FF	FR	S	Α	W/L	SCORE
09/11	Saints	S	3	1	2 0.0	0.0	0	0	0	0	0	0	0	0	0	0	0	0	0	0 0	0	0	0	0	L	26-27
09/18	at Rams	S	6	2	4 1.0	0.0	0	0	0	0	0	0	0	0	0	0	0	0	0	0 0	0	0	0	0	L	27-31
09/25	at Seahawks	S	1	0	1 0.0	0.0	0	0	0	0	0	0	0	0	0	0	0	0	0	0 0	0	0	0	0	W	27-23
10/02	Browns	S	2	2	0.0	0.0	0	0	0	0	0	0	0	0	0	0	0	0	0	0 0	0	0	0	0	W	23-20
10/09	at Buccaneers	S	1	1	0.0	0.0	0	0	0	0	0	0	0	0	0	0	0	0	0	0 0	0	0	0	0	L	15-21
10/16	49ers									ON	INA	CTI	VE L	IST	-										W	28-14
10/23	at Bengals	S	1	1	0.0	0.0	0	0	0	0	0	0	0	0	0	0	0	0	0	0 0	0	0	0	0	L	17-35
10/30	Panthers	S	2	0	2 0.0	0.0	0	0	0	0	0	0	0	0	0	0	0	0	0	0 0	0	0	0	0	W	37-34+
11/06	Chargers	S	1	0	1 0.0	0.0	0	0	0	0	0	0	0	0	0	0	0	0	0	0 0	0	0	0	0	L	17-20
11/10	at Panthers	S	4	2	2 0.0	0.0	1	1	0	0	0	0	0	0	0	0	0	0	0	0 0	0	0	0	0	L	15-25
11/20	Bears	S	1	1	0.0	0.0	0	0	0	0	0	0	0	0	0	0	0	0	0	0 0	0	0	0	0	W	27-24
11/27	at Commanders	S	6	1	5 0.0	0.0	0	0	0	0	0	0	0	0	0	0	0	0	0	0 0	0	0	0	0	L	13-19
12/04	Steelers	S	7	3	4 0.0	0.0	1	0	0	0	0	0	0	0	0	0	0	0	0	0 0	0	0	0	0	L	16-19
2022 T	OTALS	12-12	35	14	21 1.0	0.0	2	1	0	0	0	0	0	0	0	0	0	0	0	0 0	0	0	0	0	5-8	
+ - Overt	ime																									

	ADE	OGUN	IDE	J	'S 20	121	GXI	G RE	GU	LAF	1-S	EΑ	SO	N	S 1	Α	ris'	TIC	S (F <i>F</i>	L	CO	NS	i)		
					TA	ACKLI	ES			INT	ERCE	РТ	ION	S	F	UM	BLES	5	ST			MIS	SC.		
DATE	OPPONENT	P/S	ΤK	S	A SK	YDS '	TFL \	YDS Q	ВН	NO Y	′DS	LG	TD	PD	FF	FR	TD Y	DS	TK S A	FF	FR	S	Α	W/L	SCORE
09/12	Eagles	Р	1	1	0.0	0.0	0	0	0	0	0	0	0	0	0	0	0	0	000	0	0	0	0	L	6-32
09/19	at Buccaneers	Р	0	0	0.0	0.0	0	0	0	0	0	0	0	0	0	0	0	0	000	0	0	0	0	L	25-48
09/26	at Giants	Р	0	0	0.0	0.0	0	0	0	0	0	0	0	0	0	0	0	0	000	0	0	0	0	W	17-14
10/03	Football Team	Р	2	1	1 0.0	0.0	0	0	0	0	0	0	0	0	0	0	0	0	000	0	0	0	0	L	30-34
10/10	Jets	Р	2	2	0 1.0	9.0	1	9	2	0	0	0	0	0	0	0	0	0	000	0	0	0	0	W	27-20
10/24	at Dolphins	S	2	1	1 0.0	0.0	0	0	0	0	0	0	0	0	0	0	0	0	000	0	0	0	0	W	30-28
10/31	Panthers	S	0	0	0.0	0.0	0	0	0	0	0	0	0	1	0	1	0	0	000	0	0	0	0	L	13-19
11/07	at Saints	S	2	1	1 0.0	0.0	0	0	0	0	0	0	0	0	0	0	0	0	000	0	0	0	0	W	27-25
11/14	at Cowboys	S	2	1	1 0.0	0.0	0	0	0	0	0	0	0	0	0	0	0	0	000	0	0	0	0	L	3-43
11/18	Patriots	S	2	1	1 0.0	0.0	1	1	0	0	0	0	0	0	0	0	0	0	101	0	0	0	0	L	0-25
11/28	at Jaguars	S	9	5	4 0.0	0.0	1	5	0	0	0	0	0	0	0	0	0	0	000	0	0	0	0	W	21-14
12/05	Buccaneers	S	1	1	0.0	0.0	0	0	0	0	0	0	0	0	0	0	0	0	000	0	0	0	0	L	17-30
12/12	at Panthers									ON	INA	CTI	VE L	IST	•									W	29-21
12/19	at 49ers	S	3	1	2 0.0	0.0	1	1	0	0	0	0	0	0	0	0	0	0	000	0	0	0	0	L	13-31
12/26	Lions	S	1	0	1 0.0	0.0	0	0	0	0	0	0	0	0	0	0	0	0	000	0	0	0	0	W	20-16
01/02	at Bills	S	0	0	0.0	0.0	0	0	0	0	0	0	0	0	0	0	0	0	000	0	0	0	0	L	15-29
01/09	Saints	S	5	3	2 0.0	0.0	1	0	0	0	0	0	0	0	0	0	0	0	000	0	0	0	0	L	20-30
2021 T	OTALS	16-11	32	18	14 1.0	9.0	5	16	2	0	0	0	0	1	0	1	0	0	10 1	0	0	0	0	7-10	



Cornerback

BIRTHDATE 09/30/96 HEIGHT **ଜ'በ**"

WEIGHT 202 LBS NFL EXP.

5 YRS

ACQUIRED

D2 '18

HOMETOWN

GOODYEAR. ARIZ.

FALCONS (2022)

- Tallied two total tackles and one quarterback hit against Pittsburgh in Week 13.
- Recorded one total tackle vs. Washington in Week 12.
- Finished with five total tackles (five solo) and one tackle for loss in Week 11 vs. Chicago.
- Contributed on defense and special teams in Week 10
- Finished with seven total tackles (five solo) and one tackle for loss in Week 9 against LA Chargers.
- Recorded four total tackles (three solo) and one pass defense in Week 8 vs. Carolina.
- Finished with three total tackles (one solo), and one pass defense in Week 7 against Cincinnati.
- Made his season debut and tallied tow total tackles (one solo), one interception, one pass defensed and one special teams tackle in Week 6 vs. San Francisco.

CAREER

- Has seen action in 57 games with 37 starts. Has recorded 180 tackles (137 solo), two interceptions, three forced fumbles, 1.0 sack, four tackles for loss, 30 passes defensed and one fumble recovery.
- Played in four games (three starts), recording three passes defensed, 11 total tackles (seven solo), one forced fumble, one fumble recovery and one quarterback hit before heading to the team's injured reserve in 2021.
- Notched a career-high 69 total tackles (50 solo), four tackles for loss, 1.0 sacks, two quarterback hits, six passes defensed and one forced fumble in 16 games with 12 starts
- Has appeared in 46 consecutive games, the longest active streak among cornerbacks in the NFL.
- Recorded 61 total tackles 61, a career-high 11 passes defensed and one interception in 16 games in 2019.
- » Registered 19 tackles (16 solo) and seven passes defensed in 14 games as a rookie in 2018.

COLLEGE

» The ninth player in the University of Colorado's history to

declare for the NFL draft after his junior season, Oliver recorded 82 total tackles, 32 passes defensed – 10th most in school history – and three interceptions.

COLORADO

- In 2017, earned first-team All-Pac-12 honors after playing and starting in 10 games and recording 26 total tackles,
- two interceptions, and 13 passes defensed.

 Played in all 13 games as a sophomore -starting two, at
 Oregon and versus Utah in addition to starting in the Alamo Bowl. Was a mainstay in the secondary playing 440 snaps at cornerback, Named the team's Bill McCartney Award recipient, honoring a player for special teams' achievement. Recorded 25 tackles on the year, broke up 13 passes to tie for third on the team, and recorded eight third-down stops.
- Saw action in all 13 games during his freshman season in Boulder, including three starts. Recorded 19 tackles (16 solo), with six passes defensed, and five third-down stops.

PERSONAL

- Competed for two seasons in the decathlon on CU's outdoor track team, and was a two-time All-Pac-12 performer in the event. As a sophomore (2017), he finished fourth at the Pac-12 Championships with 7,394 points (just 136 out of the lead), and he won the 100meter (10.82) and 400-meter (48.15) dashes as well as the long jump (24-1) while placing second in the 110-hurdles (14.36) and the shot put (42-2) and third in the discus (121-7).
- As a sophomore in the California Invitational, he had posted the highest score by a CU decathlete in 43 years in rolling up 7,331 points - finishing third - until topping it at the Pac-12 multis with 7,394.
- His father, Muhammad, played cornerback at the University of Oregon and was a world-class decathlete and an NCAA track All-American. He was selected in the ninth round of the 1992 NFL Draft by the Denver Broncos and played five seasons in the league with five teams (Denver, Green Bay, Kansas City, Miami, and Washington).
- » His uncle, Damon Mays, was a wide receiver at Missouri played in the NFL with Houston and Washington.
- » Earned first-team All-State and All-Section honors as a senior at Brophy Prep, when he also garnered All-Arizona Super Top 25 honors and was ranked as the No. 19 overall prospect in the state of Arizona (Scout.com; No. 24 by the Arizona Republic). Blocked an incredible nine kicks (field goals or extra points) during his high school career.
- Majoring in Strategic Communication with a minor in Business at Colorado

IN THE COMMUNITY

- » In 2018, Oliver spent his first year with the club part of the Atlanta Falcons rookie club where they visited schools and hospitals to visit individuals within the community on 'Giving Tuesdays.
- Last year, Oliver participated in Fashion Play with Big Brothers Big Sisters of Metro Atlanta where Falcons players walked in a fashion show with BBBS pairs to help raise money for the local chapter.
- » In 2019, Oliver also participated in a police ride-along in Atlanta where players were paired with a police officer to get a look at the life of an officer on duty.

TRANSACTIONS

- » Selected by the Atlanta Falcons in the second round (58th overall) of the 2018 NFL Draft.
- » Signed by the Falcons on March 18, 2022.

	REGU	LAR S	EASO	N CON	IPARIS	ON: DI	EFENSI	VE - N	EW O	RLEA	NS S	AINT	5		
				T	ACKLES								٨	ЛISC	
DATE	OPP	W/L	GP/GS	TOT	SOLO	ASST	SACK	YDS.	INT	TFL	PD	QBH	TD	FF	FR
9/23/18	ATL vs. NO	L	Р	2	2	0	0.0	0.0	0	0	0	0	0	0	0
11/22/18	ATL @ NO	L	Р	1	1	0	0.0	0.0	0	0	0	0	0	0	0
11/10/19	ATL @ NO	W	S	6	6	0	0.0	0.0	0	0	0	1	0	0	0
11/28/19	ATL vs. NO	L	S	1	1	0	0.0	0.0	0	0	0	0	0	0	0
11/22/20	ATL @ NO	L	Р	1	0	1	0.0	0.0	0	0	0	0	0	0	0
12/6/20	ATL vs. NO	L	Р	5	3	2	0.0	0.0	0	0	1	0	0	0	0
TOTALS		1/5	6/2	16	13	3	0.0	0.0	0	0	1	1	0	0	0

		ISAIAH	I OLI\	/ER	'S I	NFI	L RI	EGU	LA	R SI	ASI	DN	DEF	EN	SII	/E	ST	Αī	'IS	TIC	;						
							TA	CKLE	S			IN	TERC	EPT	ION	S		FUN	1BLE	S			ST			MI:	SC
DATE	TEAM	GP	GS	TK	S	Α	TFL	YDS	SK	YDS	QBH	NO	YDS	LG	TD	PD	FF	FR	TD	YDS	ΤK	S	Α	FF	FR	S	Α
2022	Falcons	8	4	23	15	8	2	5	0.0	0.0	1	1	27	27	0	3	0	0	0	0	1	1	0	0	0	0	0
2021	Falcons	4	3	9	6	3	0	0	0.0	0.0	1	0	0	0	0	3	1	1	0	2	2	1	1	0	0	0	0
2020	Falcons	16	12	70	51	19	4	19	1.0	12.0	2	0	0	0	0	6	1	0	0	0	0	0	0	0	0	0	0
2019	Falcons	16	16	61	49	12	0	0	0.0	0.0	1	0	0	0	0	11	1	0	0	0	1	1	0	0	0	0	0
2018	Falcons	14	2	19	16	3	0	0	0.0	0.0	0	1	0	0	0	7	0	0	0	0	4	4	0	0	0	0	0
NFL TC	TALS	58	37	182	137	45	6	24	1.0	12.0	5	2	27	27	0	30	3	1	0	2	8	7	1	0	0	0	0

	ISAIAH OLIVER'S SI	NGLE-GAME HIGHS: DEFENSI	VE
Total Tackles	9 at San Francisco 49ers, Dec 15, 2019 7 vs. Los Angeles Chargers, Nov 06, 2022 7 vs. Carolina Panthers. Oct 11, 2020	Tackles For Loss	1 vs. Chicago Bears, Nov 20, 2022 1 vs. Los Angeles Chargers, Nov 06, 2022 4 more at 1.
Solo Tackles	3 more at 7. 7 at San Francisco 49ers, Dec 15, 2019	Interceptions	1 vs. San Francisco 49ers, Oct 16, 2022 1 at Carolina Panthers, Dec 23, 2018
Solo Facility	6 vs. Tampa Bay Buccaneers, Dec 20, 2020 6 vs. Carolina Panthers, Oct 11, 2020 4 more at 6.	Interception Return Yards Special Teams Tackles	27 vs. San Francisco 49ers, Oct 16, 2022 2 vs. Philadelphia Eagles, Sep 12, 2021 2 vs. New Orleans Saints, Sep 23, 2018
Sacks Passes Defensed	1.0 at Carolina Panthers, Oct 29, 2020 2 at New York Giants, Sep 26, 2021 2 vs. Chicago Bears, Sep 27, 2020	Lauranat Onnanant's Eurobia Patrice	1 vs. San Francisco 49ers, Oct 16, 2022 3 more at 1. n 2 at New York Giants Sep 26, 2021

...1 more at 1. Fumble Recoveries 1 at New York Giants, Sep 26, 2021

...7 more at 2.

1 at New York Giants, Sep 26, 2021 1 vs. Tampa Bay Buccaneers, Dec 20, 2020

Forced Fumbles

					TA	ACKLE	ES			INT	ERCE	PTI	ON:	S	F	UN	IBLES			ST			MIS	SC		
DATE	OPPONENT	P/S	TK	S A	SK '	YDS 1	FL Y	'DS Q	ВН	NO ,	YDS	LG :	TD I	PD	FF	FR	TD YI	DS	ΤK	S A	FF	FR	S	Α	W/L	SCORE
09/11	Saints									IN.	IUREI) RE	SEF	RVE											L	26-27
09/18	at Rams									IN.	IUREI) RE	SEF	RVE											L	27-31
09/25	at Seahawks									IN.	IUREI) RE	SEF	RVE											W	27-23
10/02	Browns									IN.	IUREI) RE	SEF	RVE											W	23-20
10/09	at Buccaneers									IN.	IUREI) RE	SEF	RVE											L	15-21
10/16	49ers	P	2	1 1 0	0.0	0.0	0	0	0	1	27	27	0	1	0	0	0	0	1	10	0	0	0	0	W	28-14
10/23	at Bengals	S	3	1 2 0	0.0	0.0	0	0	0	0	0	0	0	1	0	0	0	0	0	0 0	0	0	0	0	L	17-35
10/30	Panthers	P	4	3 10	0.0	0.0	0	0	0	0	0	0	0	1	0	0	0	0	0	0 0	0	0	0	0	W	37-34+
11/06	Chargers	S	7	5 2 0	0.0	0.0	1	1	0	0	0	0	0	0	0	0	0	0	0	0 0	0	0	0	0	L	17-20
11/10	at Panthers	S	0	0 0 0	0.0	0.0	0	0	0	0	0	0	0	0	0	0	0	0	0	0 0	0	0	0	0	L	15-25
11/20	Bears	S	4	4 0 0	0.0	0.0	1	4	0	0	0	0	0	0	0	0	0	0	0	0 0	0	0	0	0	W	27-24
11/27	at Commanders	Р	1	100	0.0	0.0	0	0	0	0	0	0	0	0	0	0	0	0	0	0 0	0	0	0	0	L	13-19
12/04	Steelers	P	2	0 2 0	0.0	0.0	0	0	1	0	0	0	0	0	0	0	0	0	0	0 0	0	0	0	0	L	16-19
2022 T	OTALS	8-4	23	15 8 C	0.0	0.0	2	5	1		27	27	0	3	0	0	0	0		10	0	0	0	0	5-8	

	ISAL	AH OL	IV	ER	'S 20	121	GX	G RE	GU	LAF	1-S	EΑ	SQ	N	51	ΑΊ	IST	IÇ	S (FA	L	0:	NS	i)		
					TA	CKLE	S			INTE	RCE	PTIO	ONS		Fl	JMI	BLES			ST			MIS	SC SC		
DATE	OPPONENT	P/S	ΤK	S A	N SK Y	′DS T	FL Y	DS Q	BH I	10 YI	DS L	G T	DΡ	DF	FF	RT	D YD	S	TK S	Α	FF I	FR	S	Α	W/L	SCORE
09/12	Eagles	S	2	1	1 0.0	0.0	0	0	0	0	0	0	0	0	0	0	0	0	2 1	1	0	0	0	0	L	6-32
09/19	at Buccaneers	Р	3	2	1 0.0	0.0	0	0	0	0	0	0	0	1	0	0	0	0	0 0	0	0	0	0	0	L	25-48
09/26	at Giants	S	2	2 (0.0	0.0	0	0	1	0	0	0	0	2	1	1	0	2	0 0	0	0	0	0	0	W	17-14
10/03	Football Team	S	2	1	1 0.0	0.0	0	0	0	0	0	0	0	0	0	0	0	0	0 0	0	0	0	0	0	L	30-34
10/10	Jets									INJU	URE) RE	SER	VE											W	27-20
10/24	at Dolphins									INJU	URE) RE	SER	VE											W	30-28
10/31	Panthers									INJU	URE) RE	SER	VE											L	13-19
11/07	at Saints									INJU	URE) RE	SER	VE											W	27-25
11/14	at Cowboys									INJU	URE) RE	SER	VE											L	3-43
11/18	Patriots									INJU	URE) RE	SER	VE											L	0-25
11/28	at Jaguars									INJU	URE) RE	SER	VE											W	21-14
12/05	Buccaneers									INJU	URE) RE	SER	VE											L	17-30
12/12	at Panthers									INJU	URE) RE	SER	VE											W	29-21
12/19	at 49ers									INJU	URE) RE	SER	VE											L	13-31
12/26	Lions									INJU	URE) RE	SER	VE											W	20-16
01/02	at Bills									INJU	URE) RE	SER	VE											L	15-29
01/09	Saints									INJU	JRE) RE	SER	VE											L	20-30
2021 T	OTALS	4-3	9	6 3	3 0.0	0.0	0	0	1	0	0	0	0	3	1	1	0	2	2 1	1	0	0	0	0	7-10	
2021 To																		_							7-10	
2021 T		4-3 AH OL			S 2 0	120	GX			ILAF	R-5	ΕA	SO	IN	5 1	ΓA		_				co	N	5)	7-10	
2021 TO	ISAI	AH OL		R	S 2 0	20 ACKLI	GX ES	G RE	GL	ILA	R-S ERCE	E/A PTI	50 0N!	IN S	5 1	TA UM	TIST BLES	110	:5 (F/ ST	AL C	co	MIS	5)	7-10 W/L	SCORE
DATE	ISAI/ OPPONENT	AH OL P/S	.IVE	R '	S 20 T/ A SK	120 ACKLI YDS	GX ES TFL	G RI	(GL	ILA INTE NO Y	R-S ERCE 'DS	EA PTI LG	50 ON:	IN S	5 1 F	UM FR	ILS) BLES D YE		:5 (ST A	ALC FF	CO	MIS S	5) SC	W/L	
DATE 09/13	ISAI	AH OL	IVE TK	R S 2	' S 20	ACKLI YDS 0.0	GX ES	G RE	GL	ILA	R-S ERCE	E/A PTI	50 0N!	IN S	5 1	TA UM	IIST BLES D YE O	110	:5 (ST A	FF O	co	MIS	5) SC		SCORE 25-38 39-40
DATE 09/13 09/20	OPPONENT Seahawks at Cowboys	P/S S S	TK 7 5	S 2 4	T/A SK 5 0.0 1 0.0	20 ACKLI YDS 0.0 0.0	ES TFL	O 0	BH 0 0	INTE NO Y 0 0	R-S ERCE 'DS 0 0	E/A PTI LG 0 0	ON! 0 0	0 0 2	5 1 F O O	UM FR 1 0 0	BLES D YE O O	OS O	TK S	ST A 0	FF O O	FR 0 0	MIS S O	5) SC A	W/L L	25-38 39-40
DATE 09/13	OPPONENT Seahawks	P/S S	TK 7	S 2 4 6	S 20 T/ A SK 5 0.0	YDS 0.0 0.0 0.0	ES TFL 0 0	C RI	(BH 0	ILA INTE NO Y 0	R-S ERCE 'DS 0	E/A EPTI LG	S (I ON: D (I	IN S PD	5 1 F	UM FR	BLES D YC 0 0 0	0 0	TK S	ST A 0 0	FF 0 0 0	FR 0	MIS S 0 0	5) 6C A 0	W/L L L	25-38
DATE 09/13 09/20 09/27	OPPONENT Seahawks at Cowboys Bears	P/S S S S	TK 7 5 7	S 2 4 6 3	T/A SK 5 0.0 1 0.0 1 0.0 1 0.0	YDS 0.0 0.0 0.0	GX ES TFL 0 0 1	/DS Q 0 0 0 3	(BH 0 0 0	INTE NO Y 0 0	R-S ERCE O O O	EA PTI O O O	ON: 0 0 0	D 0 2 2 2	S 1 F F O O O	UM FR 0 0	BLES O O O O	0 0 0	TK S	ST A 0 0 0 0 0 0	FF 0 0 0	FR 0 0 0	MIS S 0 0 0	5) 6C A 0 0	W/L L L	25-38 39-40 26-30
DATE 09/13 09/20 09/27 10/05	OPPONENT Seahawks at Cowboys Bears at Packers Panthers	P/S S S S	TK 7 5 7 4 7	S 2 4 6 3 6	T/A SK 5 0.0 1 0.0 1 0.0 1 0.0	YDS 0.0 0.0 0.0 0.0 0.0	GX ES TFL 0 0 1 0	O 0 0 3 0	0 0 0 0	INTE NO Y 0 0 0	R-S ERCE O O O	EA PTI O O O	ON: 0 0 0 0 0	0 2 2 0	FF 0 0 0 0 0	UM FR 0 0 0	BLES D YE 0 0 0 0 0	0 0 0 0	TK S 0 C 0 C	ST A 0 0 0 0 0 0 0 0 0 0	FF 0 0 0 0 0 0	FR 0 0 0 0 0	MIS S 0 0 0	5) A 0 0 0	W/L L L L	25-38 39-40 26-30 16-30
DATE 09/13 09/20 09/27 10/05 10/11 10/18	OPPONENT Seahawks at Cowboys Bears at Packers	P/S S S S S	TK 7 5 7 4 7 4	S 2 4 6 3 6 2	T/A SK 5 0.0 1 0.0 1 0.0 1 0.0 2 0.0	120 ACKLI YDS 0.0 0.0 0.0 0.0 0.0	GX ES TFL 0 0 1 0 1	O 0 0 3 0 1	(BH 0 0 0 0 0 0 0 0 0 0 0 0 0 0 0 0 0 0 0	INTE NO Y 0 0 0 0	R-S ERCE (DS 0 0 0 0	E/A PTI O O O O O	ON: 0 0 0 0 0	DD 0 2 2 0 0 0	FF 0 0 0 0 0 0	UM FR 1 0 0 0 0 0	D YE 0 0 0 0 0 0	0 0 0 0	TK S 0 C 0 C 0 C 0 C	ST A 0 0 0 0 0 0 0 0 0 0 0	FF 0 0 0 0 0 0 0	FR 0 0 0 0 0 0	MIS S 0 0 0	6C A 0 0 0 0	W/L L L L	25-38 39-40 26-30 16-30 16-23 40-23
DATE 09/13 09/20 09/27 10/05 10/11 10/18 10/25	OPPONENT Seahawks at Cowboys Bears at Packers Panthers at Vikings Lions	P/S S S S S P	TK 7 5 7 4 7 4	S 2 4 6 3 6 2 2	T/A SK 5 0.0 1 0.0 1 0.0 1 0.0 2 0.0 2 0.0	920 ACKLI YDS 0.0 0.0 0.0 0.0 0.0 0.0	GX ES TFL 0 0 1 0 1 0	O O O O O O O O O O O O O O O O O O O	0 0 0 0	INTE NO Y 0 0 0 0 0	R-S ERCE O O O O O	E/A EPTI 0 0 0 0 0 0	ON: O 0 O 0 O 0	0 2 2 0 0 1	FF 0 0 0 0 0 0 0 0	UM FR 0 0 0 0 0 0	0 0 0 0 0 0 0 0 0 0 0 0 0 0 0 0 0 0 0	0 0 0 0 0	TK 9 0 0 0 0 0 0 0 0 0 0 0 0 0 0 0 0 0 0	ST A A 0 0 0 0 0 0 0 0 0 0 0 0 0 0 0 0 0	FF 0 0 0 0 0 0 0 0	FR 0 0 0 0 0 0 0 0	MIS S 0 0 0 0 0	6C A 0 0 0 0 0	W/L L L L W	25-38 39-40 26-30 16-30 16-23
DATE 09/13 09/20 09/27 10/05 10/11 10/18 10/25 10/29	OPPONENT Seahawks at Cowboys Bears at Packers Panthers at Vikings Lions at Panthers	P/S S S S S S S S S S	TK 7 5 7 4 4 4 3	S 2 4 6 3 6 2 2 3	T/A SK 5 0.0 1 0.0 1 0.0 1 0.0 2 0.0 2 0.0 0 1.0	0.0 0.0 0.0 0.0 0.0 0.0 0.0 0.0	©X ES TFL 0 0 0 1 0 1 0	O O O O O O O O O O O O O O O O O O O	0 0 0 0 0 0	INTE NO Y 0 0 0 0 0 0 0	R-S ERCE O O O O O O O O	EA 0 0 0 0 0 0 0 0 0 0 0 0 0 0 0 0 0 0 0	ON: O	0 2 2 0 0 1 0 0	FF 0 0 0 0 0 0 0 0 0 0	TA' UM 0 0 0 0 0 0 0 0	0 0 0 0 0 0 0 0 0 0 0 0 0 0 0 0 0 0 0	0 0 0 0 0	TK 9 0 0 0 0 0 0 0 0 0 0 0 0 0 0 0 0 0 0	ST A 0 0 0 0 0 0 0 0 0 0 0 0 0 0 0 0 0 0	FF 0 0 0 0 0 0 0 0 0	FR 0 0 0 0 0 0 0 0 0	NS S O O O O O O	6C A 0 0 0 0 0 0	W/L L L L L	25-38 39-40 26-30 16-30 16-23 40-23 22-23 25-17
DATE 09/13 09/20 09/27 10/05 10/11 10/18 10/25 10/29 11/08	OPPONENT Seahawks at Cowboys Bears at Packers Panthers at Vikings Lions at Panthers Broncos	P/S S S S S S S S S S S S S	TK 7 5 7 4 4 3 4	S 2 4 6 3 6 2 2 3 4	A SK 5 0.0 1 0.0 1 0.0 1 0.0 2 0.0 2 0.0 0 1.0 0 0.0	920 ACKLI YDS 0.0 0.0 0.0 0.0 0.0 0.0 12.0 0.0	©X ES TFL 0 0 1 0 0 1 0 1 1 1	O O O O O O O O O O O O O O O O O O O	0 0 0 0 0 0 0	INTE NO Y 0 0 0 0 0 0 0	R-S ERCE /DS 0 0 0 0 0	E/A E/PTI G O O O O O	ON: O O O O O O O O O O O O O O O O O O O	0 2 2 0 0 1 0 0	FF 0 0 0 0 0 0 0 0 0 0	TA UMM FR 0 0 0 0 0 0 0 0 0 0 0	0 0 0 0 0 0 0 0 0 0 0 0 0 0 0 0 0 0 0	0 0 0 0 0 0	TK S 0 C 0 C 0 C 0 C 0 C 0 C 0 C 0 C 0 C 0	ST A 0 0 0 0 0 0 0 0 0 0 0 0 0 0 0 0 0 0	FF 0 0 0 0 0 0 0 0 0 0 0	FR 0 0 0 0 0 0 0 0	NS S O O O O O O O	6C A 0 0 0 0 0	W/L L L L W L W W	25-38 39-40 26-30 16-30 16-23 40-23 22-23 25-17 34-27
DATE 09/13 09/20 09/27 10/05 10/11 10/18 10/25 10/29 11/08 11/22	OPPONENT Seahawks at Cowboys Bears at Packers Panthers at Vikings Lions at Panthers Broncos at Saints	P/S S S S S S S S P S S S P	TK 7 5 7 4 4 3 4 1	S 2 4 6 3 6 2 2 3 4 0	T/A SK 5 0.0 1 0.0 1 0.0 2 0.0 2 0.0 0 1.0 0 0.0 1 0.0 1 0.0	7DS 0.0 0.0 0.0 0.0 0.0 0.0 0.0 0.0 12.0 0.0	©X	O O O O O O O O O O O O O O O O O O O	0 0 0 0 0 0 0	INTE NO Y 0 0 0 0 0 0 0 0	R-S O O O O O O O O	EA 0 0 0 0 0 0 0 0 0 0 0 0 0 0 0 0 0 0 0	ON: ON: O O O O O O O O O O O	0 0 2 2 0 0 0 1 0 0 0	FF 0 0 0 0 0 0 0 0 0 0 0 0 0 0 0 0 0 0	0 0 0 0 0 0 0 0	BLES 0 0 0 0 0 0 0 0 0 0 0 0 0 0 0 0 0	0 0 0 0 0 0 0	TK S 0 C 0 C 0 C 0 C 0 C 0 C 0 C 0 C 0 C 0	ST A O O O O O O O O O O O O	FF 0 0 0 0 0 0 0 0 0 0 0 0 0 0 0 0 0 0	FR 0 0 0 0 0 0 0 0 0 0 0 0	NS 0 0 0 0 0 0 0	6C A 0 0 0 0 0 0 0 0 0	W/L L L L W L W L	25-38 39-40 26-30 16-30 16-23 40-23 22-23 25-17 34-27 9-24
DATE 09/13 09/20 09/27 10/05 10/11 10/18 10/25 10/29 11/08 11/22 11/29	OPPONENT Seahawks at Cowboys Bears at Packers Panthers at Vikings Lions at Panthers Broncos at Saints Raiders	P/S S S S S S S S S S S S S	TK 7 5 7 4 4 3 4 1 3	S 2 4 6 3 6 2 2 3 4 0 1	T/A SK 5 0.0 1 0.0 1 0.0 2 0.0 0 1.0 0 0.0 1 0.0 2 0.0 2 0.0 2 0.0 2 0.0 2 0.0 1 0.0 2 0.0 2 0.0 1 0.0 2 0.0 1 0.0 2 0.0 1 0.0 2 0.0 1 0.0 2 0.0 1 0.0 1 0.0 2 0.0 1 0.0	0.0 0.0 0.0 0.0 0.0 0.0 0.0 0.0 0.0 0.0	GX EES TFL O 0 1 0 1 0 0 1 0 0 0	O O O O O O O O O O O O O O O O O O O	0 0 0 0 0 0 0 0 0	INTE NO Y 0 0 0 0 0 0 0 0 0 0 0 0 0 0 0 0 0 0	R-S O O O O O O O O O O O O O	EA 0 0 0 0 0 0 0 0 0 0 0 0 0 0 0 0 0 0 0	ON: O O O O O O O O O O O O O O O O O O O	0 2 2 0 0 1 0 0	FF 0 0 0 0 0 0 0 0 0 0 0 0 0 0 0 0 0 0	0 0 0 0 0 0 0 0	D YE O O O O O O O O O O O O O O O O O O	0 0 0 0 0 0 0	TK S 0 C C C C C C C C C C C C C C C C C C	ST A O O O O O O O O O O O O O	FF 0 0 0 0 0 0 0 0 0 0 0 0 0 0 0 0 0 0	FR 0 0 0 0 0 0 0 0 0 0 0 0	NS 0 0 0 0 0 0 0 0 0	6C A 0 0 0 0 0 0 0 0 0 0 0 0 0 0 0 0 0 0	W/L L L L W L W W W W	25-38 39-40 26-30 16-30 16-23 40-23 22-23 25-17 34-27 9-24 43-6
DATE 09/13 09/20 09/27 10/05 10/11 10/18 10/25 10/29 11/08 11/22 11/29 12/06	OPPONENT Seahawks at Cowboys Bears at Packers Panthers at Vikings Lions at Panthers Broncos at Saints Raiders Saints	P/S S S S S S S S P S S P P P	TK 7 5 7 4 4 3 4 1 3 5	S 2 4 6 3 6 2 2 3 4 0 1 3	T/A SK 5 0.0 1 0.0 1 0.0 2 0.0 0 1.0 0 0.0 1 0.0 2 0.0 2 0.0 2 0.0 2 0.0 2 0.0 2 0.0 2 0.0 2 0.0 2 0.0 2 0.0 2 0.0 0 1 0.0 2 0.0 2 0.0 2 0.0 2 0.0 0 1 0.0 2 0.0 2 0.0 2 0.0 2 0.0 0 1 0.0 2 0.0 2 0.0 2 0.0 0 1 0.0 2 0.0 2 0.0 0 1 0.0 2 0.0 0 1 0.0 2 0.0 0 1 0.0 2 0.0 0 1 0.0 2 0.0 0 1 0.0 2 0.0 0 1 0.0	0.0 0.0 0.0 0.0 0.0 0.0 0.0 0.0 0.0 0.0	GX EES TFL 0 0 1 0 1 0 0 1 0 0 0 0 0	G RE 0 0 0 3 0 1 0 0 12 0 0 0 0	0 0 0 0 0 0 0 0 0 0	INTE NO Y 0 0 0 0 0 0 0 0 0 0 0 0 0 0 0 0 0 0	R-S O O O O O O O O O O O O O	E/A O O O O O O O O O O O O O O O O O O O	ON: 0 0 0 0 0 0 0 0 0 0 0	0 0 2 2 0 0 1 0 0 0 0 0	FF 0 0 0 0 0 0 0 0 0 0 0 0 0 0 0 0 0 0	0 0 0 0 0 0 0 0 0 0	BLES 0 0 0 0 0 0 0 0 0 0 0 0 0 0 0 0 0 0 0	0 0 0 0 0 0 0 0 0 0	TK S 0 0 0 0 0 0 0 0 0 0 0 0 0 0 0 0 0 0	ST A A O O O O O O O O O O O O O O O O O	FF 0 0 0 0 0 0 0 0 0 0 0 0 0 0 0 0 0 0	FR 0 0 0 0 0 0 0 0 0 0 0 0 0 0 0 0 0 0 0	NS S O O O O O O O O O O O O O O O O O O	6C A 0 0 0 0 0 0 0 0 0 0 0 0 0 0 0 0 0 0	W/L L L L W L W W L W L	25-38 39-40 26-30 16-30 16-23 40-23 22-23 25-17 34-27 9-24 43-6 16-21
DATE 09/13 09/20 09/27 10/05 10/11 10/18 10/25 10/29 11/08 11/22 11/29 12/06 12/13	OPPONENT Seahawks at Cowboys Bears at Packers Panthers At Vikings Lions at Panthers Broncos at Saints Raiders Saints at Chargers	P/S S S S S S S S P S S P S S S S S S S	TK 7 5 7 4 4 3 4 1 3 5 5	S 2 4 6 3 6 2 2 3 4 0 1 3 4	T/A SK 5 0.0 1 0.0 1 0.0 2 0.0 0 1.0 0 0.0 1 0.0 2 0.0 2 0.0 1 0.0 2 0.0 1 0.0	ACKLI YDS 0.0 0.0 0.0 0.0 0.0 0.0 0.0 0.0 0.0 0.0	0 0 1 0 0 0 0 0 0 0 0 0 0 0 0 0 0 0 0 0	G RE O O O O O O O O O O O O O O O O O O O	0 0 0 0 0 0 0 0 0 0 0 0 0	ILAF INTE 0 0 0 0 0 0 0 0 0 0 0 0 0 0 0 0 0 0 0	R-S O O O O O O O O O O O O O	E/A PTI O O O O O O O O O O O O O	ON: 0 0 0 0 0 0 0 0 0 0 0 0	0 2 2 0 0 1 0 0 0 0 0 0	FF 0 0 0 0 0 0 0 0 0 0 0 0 0 0 0 0 0 0	FR 0 0 0 0 0 0 0 0 0 0 0 0 0 0 0 0 0 0 0	0 0 0 0 0 0 0 0 0 0 0 0 0 0 0 0 0 0 0	0 0 0 0 0 0 0 0 0 0 0	TK S 0 0 0 0 0 0 0 0 0 0 0 0 0 0 0 0 0 0	ST A 0 0 0 0 0 0 0 0 0 0 0 0 0 0 0 0 0 0	FF 0 0 0 0 0 0 0 0 0 0 0 0 0 0 0 0 0 0	FR 0 0 0 0 0 0 0 0 0 0 0 0 0 0 0 0 0 0 0	MIS S 0 0 0 0 0 0 0 0 0 0 0 0 0 0 0 0 0 0	6C A 0 0 0 0 0 0 0 0 0 0 0 0 0 0 0 0 0 0	W/L L L L W W L W L U	25-38 39-40 26-30 16-30 16-23 40-23 22-23 25-17 34-27 9-24 43-6 16-21 17-20
DATE 09/13 09/20 09/27 10/05 10/11 10/18 10/25 10/29 11/08 11/22 11/29 12/06 12/13 12/20	OPPONENT Seahawks at Cowboys Bears at Packers Panthers at Vikings Lions at Panthers Broncos at Saints Raiders Saints at Chargers Buccaneers	P/S S S S S S S P S S S S S S S S S S S	TK 7 5 7 4 4 3 4 1 3 5 5 6	S 2 4 6 3 6 2 2 3 4 0 1 3 4 6	A SK 5 0.0 1 0.0 1 0.0 1 0.0 2 0.0 0 1.0 0 0 0.0 1 0.0 0.0 0 0.0 0 0.0 0 0.0 0 0.0 0 0.0 0 0.0 0 0.0 0 0.0 0 0.0 0 0.0 0.0 0 0.0 0 0.0 0 0.0 0 0.0 0 0.0 0 0.0 0 0.0 0 0.0 0 0.0 0 0.0 0.0 0 0.0 0 0.0 0 0.0 0 0.0 0 0.0 0 0.0 0 0.0 0 0.0 0 0.0 0 0.0 0.0 0 0.0 0 0.0 0 0.0 0 0.0 0 0.0 0 0.0 0 0.0 0 0.0 0 0.0 0 0.0 0.0 0 0.0 0 0.0 0 0.0 0 0.0 0 0.0 0 0.0 0 0.0 0 0.0 0 0.0 0 0.0 0.0 0 0.0 0 0.0 0 0.0 0 0.0 0 0.0 0 0.0 0 0.0 0 0.0 0 0.0 0 0.0 0.0 0 0.0 0 0.0 0 0.0 0 0.0 0 0.0 0 0.0 0 0.0 0 0.0 0 0.0 0 0.0 0	ACKLI YDS 0.0 0.0 0.0 0.0 0.0 0.0 0.0 0.0 0.0 0.	©X TFL 0 0 1 0 1 0 0 0 0 0 0 0 0	O O O O O O O O O O O O O O O O O O O	0 0 0 0 0 0 0 0 0 0 0 0 0 0 0 0 0 0 0	NO Y 0 0 0 0 0 0 0 0 0 0 0 0 0 0 0 0 0 0	R-S O O O O O O O O O O O O O	E/A EPTI O O O O O O O O O O O O O	ON: 0 0 0 0 0 0 0 0 0 0 0 0 0	0 0 2 2 0 0 1 0 0 0 0 0 0 1 0 0	FF 0 0 0 0 0 0 0 0 0 0 1	FR 0 0 0 0 0 0 0 0 0 0 0 0 0 0 0 0 0 0 0	0 0 0 0 0 0 0 0 0 0 0 0 0 0 0 0 0 0 0	0 0 0 0 0 0 0 0 0 0 0	TK S 0 C C C C C C C C C C C C C C C C C C	ST A 0 0 0 0 0 0 0 0 0 0 0 0 0 0 0 0 0 0	FF 0 0 0 0 0 0 0 0 0 0 0 0 0 0 0 0 0 0	FR 0 0 0 0 0 0 0 0 0 0 0 0 0 0 0 0 0 0 0	NS 0 0 0 0 0 0 0 0 0 0 0 0 0 0 0 0 0 0 0	6C A 0 0 0 0 0 0 0 0 0 0 0 0 0 0 0 0 0 0	W/L L L L W W L W L L L L L L L L L L L	25-38 39-40 26-30 16-30 16-23 40-23 22-23 25-17 34-27 9-24 43-6 16-21 17-20 27-31
DATE 09/13 09/20 09/27 10/05 10/11 10/18 10/25 10/29 11/08 11/22 11/29 12/06 12/13	OPPONENT Seahawks at Cowboys Bears at Packers Panthers At Vikings Lions at Panthers Broncos at Saints Raiders Saints at Chargers	P/S S S S S S S S P S S P S S S S S S S	TK 7 5 7 4 4 4 3 4 1 3 5 5 6 3	S 2 4 6 3 6 2 2 3 4 0 1 3 4 6 3	T/A SK 5 0.0 1 0.0 1 0.0 2 0.0 0 1.0 0 0.0 1 0.0 2 0.0 2 0.0 1 0.0 2 0.0 1 0.0	ACKLIVYDS 0.0 0.0 0.0 0.0 0.0 0.0 0.0 0.0 0.0 0.	0 0 1 0 0 0 0 0 0 0 0 0 0 0 0 0 0 0 0 0	G RE O O O O O O O O O O O O O O O O O O O	0 0 0 0 0 0 0 0 0 0 0 0 0	ILAF INTE 0 0 0 0 0 0 0 0 0 0 0 0 0 0 0 0 0 0 0	R-S O O O O O O O O O O O O O	E/A PTI O O O O O O O O O O O O O	ON: 0 0 0 0 0 0 0 0 0 0 0 0	0 2 2 0 0 1 0 0 0 0 0 0	FF 0 0 0 0 0 0 0 0 0 0 0 0 0 0 0 0 0 0	FR 0 0 0 0 0 0 0 0 0 0 0 0 0 0 0 0 0 0 0	0 0 0 0 0 0 0 0 0 0 0 0 0 0 0 0 0 0 0	0 0 0 0 0 0 0 0 0 0 0	TK S 0 0 0 0 0 0 0 0 0 0 0 0 0 0 0 0 0 0	ST A 0 0 0 0 0 0 0 0 0 0 0 0 0 0 0 0 0 0	FF 0 0 0 0 0 0 0 0 0 0 0 0 0 0 0 0 0 0	FR 0 0 0 0 0 0 0 0 0 0 0 0 0 0 0 0 0 0 0	NS 0 0 0 0 0 0 0 0 0 0 0 0 0 0 0 0 0 0 0	6C A 0 0 0 0 0 0 0 0 0 0 0 0 0 0 0 0 0 0	W/L L L L W W L W L U	39-40 26-30 16-30 16-23 40-23 22-23 25-17 34-27 9-24 43-6 16-21 17-20

ISAIAH OLIVER'S 2019 GXG REGULAR-SEASON STATISTICS (FALCONS) TACKLES INTERCEPTIONS FUMBLES. ST MISC DATE OPPONENT P/S | TK S A SK YDS TFL YDS QBH|NO YDS LG TD PD|FF FR TD YDS|TK S A FF FR S A | W/L | SCORE 09/08 at Vikings S 1 1 0 0.0 0.0 0 0 0 0 0 0 0 0 0 0000000 12-28 09/15 Eagles 5 3 2 0.0 0.0 Λ 0 2 0 0 11000000 24-20 09/22 at Colts 7 6 10.0 0.0 0 0 0 2 0 0 0 0 0000000 24-27 ς Ω Ω 0 0 0 0 0 0000000 09/29 Titans ς 2 2 0 0.0 0.0 Ω Ω Ω Ω 0 0 Ω Ω 0 10-24 0 1 0 0 10/06 at Texans S 6 4 2 0.0 0.0 0 0 Λ 0 0 0 0000000 32-53 0 10/13 at Cardinals 6 6 0 0.0 0.0 Λ Λ Λ Λ Λ Λ 0 0 0 Λ Λ 0000000 33-34 10/20 Rams S 4 2 2 0.0 0.0 0 0 0 0 0 0 0 0000000 10-37 0 0 0 0 0 10/27 Seahawks 1 0 0.0 0.0 0 0 0 0 0 0 2 0 0 0 0000000 20-27 11/10 S 6 6 0 0.0 0.0 0 0 1 0 0 0 0 0 0 0 0 0 0000000 26-9 at Saints 0 0 0 0000000 29-3 11/17 at Panthers S 2 1 0.0 0.0 0 0 0 0 0 0 2 0 0 W 11/24 Buccaneers S 2 1 1 0.0 0.0 0 0 0 0 0 0 0 0 0 0 0 0 0000000 1 22-35 1 1000 00 0 0 0 0 0 0 0 0 0 0 0 0 0000000 11/28 Saints ς 1 18-26 0 000000 12/08 Panthers S 3 3 0 0.0 0.0 Ω 0 0 0 0 0 Ω 0 0 0 0 W 40-20 29-22 12/15 at 49ers ς 9 7 200 00 Ω Ω 0 Ω 0 0 Ω 0 0 0 0 \cap 0000000 ۱۸/ 12/22 Jaguars S 3 2 10.0 0.0 0 0 0 0 0 0 0 2 0 0 0 0 0000000 W 24-12

1 0 0 0

0 0 0 11 1 0 0

0

0000000

0 11000007-9

W

28-22+

12/29 at Buccaneers

S

2 2 0 0.0 0.0

16-16 61 49 12 0.0 0.0 0

0 0 0 0 0 0 0

²⁰¹⁹ TOTALS + - Overtime



CORDARRELLE PATTERSON

Running Back
QQQQ 7

BIRTHDATE 03/17/91 HEIGHT

WEIGHT 232 LBS

NFL EXP.

10 YRS

ACQUIRED FA '21

HOMETOWN

ROCK HILL, S.C.

COLLEGE

TENNESSEE

FALCONS (2022)

- » Ran for 60 yards on 11 attempts (5.5 avg.) in Week 13 vs. Pittsburgh.
- » Recorded 52 rushing yards on 11 attempts (4.7 avg.) and notched three receptions for 19 yards (6.3 avg.) vs. Washington in Week 12.
- Patterson rushed for 52 yards on 10 carries (5.2 avg.). He also recorded 147 kick return yards on three returns (49.0 avg.), including a 103-yard kickoff return for a touchdown in Week 11 vs. Chicago. Patterson set an NFL record with his ninth career kickoff returned for a touchdown, passing Josh Cribbs and Leon Washington (eight), seven of which went for 100-or-more yards.
- » Rushed for 18 yards (3.6 avg.) on 5 carries and caught one reception for 2 yards, and three kickoff returns for 85 yards (28.3 avg) in Week 10 vs. Carolina.
- Patterson rushed for 44 yards on 13 carries (3.4 avg.) and two touchdowns, the fourth and fifth of the season and the 18th and 19th of his career in Week 9 vs. LA Chargers. Patterson's two rushing touchdowns mark the second time in his career he has scored multiple rushing touchdowns in a single game (Week 12 of 2021 vs. Jacksonville). His five touchdowns this season marks the third time in his career that he has scored five-or-more total touchdowns in a single season (2013 and 2021). Patterson is the NFL's only player with five rushing touchdowns through nine weeks on fewer than 80 carries.
- » Rushed for a career-high 141 yards and one touchdown on 17 carries for a career-best 8.3 yards per attempt vs. Seattle in Week 3.
- It was Patterson's fourth career game with 100+ rushing yards and second this season. With 141 yards against Seattle, Patterson joined Warrick Dunn (2006) and William Andrews (1979) as the only players to rush for at least 120 yards in two of the first three games of a season in franchise history.
- Patterson is one of three players to have at least five rushing touchdowns and eight receiving touchdowns over the last two seasons, joining Austin Ekeler and Deebo Samuel
- » His 40-yard rush in the third quarter on Sunday marked his longest carry as a Falcon and the sixth 40-plus yard run of his career.
- » Rushed for 41 yards on 10 carries (4.1 avg.) vs. LA Rams in Week 2.
- » Rushed for a career-high 120 yards on a career-high 22 carries (5.5 avg.) with one rushing touchdown. Logged his third career 100-yard game.

CAREER

» Has appeared in 151 games (56 starts) and has returned

- 265 kickoffs for 7,820 yards (29.5 avg.) and an NFLrecord nine touchdowns on special teams, and has tallied 279 receptions for 2,700 yards (9,7 avg.) and 15 touchdowns and 417 carries for 2,141 yards (5.1 avg.) and 19 touchdowns on offense.
- » Played in 16 games (13 starts) compiling a career-high 1,166 scrimmage yards (548 receiving, 618 rushing), five receiving touchdowns and six rushing touchdowns. He also had 18 kickoff returns for 434 yards (24.1 avg.).
- » Became the first player in franchise history to record at least five rushing touchdowns and five recieving touchdowns in a single season in 2021.
- Totaled 116 scrimmage yards (82 receiving, 34 rushing) while also catching three touchdowns, becoming the first Falcon running back to record three touchdown receptions in franchise history in Week 4 vs. Washington in 2021.
- With his 14 rushes for 60 yards (4.3 avg.) and a touchdown in Week 7 vs. Dolphins, became the first player with at least 10 rushing touchdowns (10), 10 receiving touchdowns (14) and five kickoffs returned for touchdowns (eight) since the AFL/NFL merger in 1970.
- Set career highs for rushing yards (108) and rushing touchdowns in Week 12 vs. Jaguars, becoming the first Falcon to rush for at least 100 yards and two touchdowns in a game since Devonta Freeman in Week 15 of the 2016 season.
- Leads the NFL in kickoffs returned for touchdowns since entering the NFL in 2013 with eight and is tied with Josh Cribbs (eight) and Leon Washington for the most career kickoff returns for a touchdown in NFL history.
- » Ranks second among qualified returners in NFL history with a 29.8 kickoff return average. Only Pro Football Hall of Famer Gale Sayers (30.8) has a higher career kickoff return average.
- » Recorded a league-high 1,017 kick return yards on 35 returns (29.1 avg.) as a returner and rushed a career-high 64 times for 232 yards and a touchdown and caught 21 passes for 132 yards for the Bears in 2020.

HONORS

- » AP First-Team All-Pro (4x 2013, 2016, 2019-20)
- » AP Second-Team All Pro (2x 2015, 2018)
- » Pro Bowl Selection (4x 2013, 2016, 2019-20)
- » NFC Special Teams Player of the Month (2x September 2013; November 2019)

NFC Offensive Player of the Week (Week 3, 2022)

- » NFL All-Rookie Team (2013)
- » NFC Special Teams Player of the Week (Week 8, 2013)

COLLEGE

- » Played one season (2012) at the University of Tennessee in Knoxville after transferring from Hutchinson (Kan.) Community College.
- Earned First-Team All-SEC honors as an all-purpose player after setting a school-record 1,858 all-purpose yards in 12 games (12 starts) for the Volunteers.
- » Became the first player to score a touchdown in four

different ways in a season since 2008 (receiving, rushing, punt return, kickoff return)

PERSONAL

- Attended Northwestern High School in Rock Hill, S.C., and helped lead his team to the Class 4A Division II state title game as a senior in 2008.
- » Majored in communications at Tennessee.

TRANSACTIONS

- » Originally selected by the Minnesota Vikings in the first round (29th overall) of the 2013 NFL Draft.
- » Signed by the Oakland Raiders as an unrestricted free agent on March 13, 2017.
- » Traded to the New England Patriots on March 19, 2018.
- » Signed by the Chicago Bears as an unrestricted free agent on March 13, 2019.
- » Signed by the Atlanta Falcons as an unrestricted free agent on April 15, 2021.
- » Signed by the Falcons as an unrestricted free agent on March 22, 2022.

	REGULA	R SE	ASON	COMPARISON	I: KICK RETUI	RNS - NEW OR	LEANS SAIN	rs
DATE	OPP	W/L	GP/GS	NO.	YDS.	AVG.	LG	TD
9/21/14	MIN @ NO	L	Р	4	120	30.0	43	0
10/20/19	CHI vs. NO	L	Р	4	163	40.8	102	1
11/1/20	CHI vs. NO	L	Р	3	44	14.7	32	0
11/7/21	ATL @ NO	W	S	3	65	21.7	25	0
TOTALS		1/3	4/1	14	392	28.0	102	1

	POST	SEAS	ON COI	WPARISON: I	CICK RETURN	S - NEW ORLE	ANS SAINTS	
DATE	OPP	W/L	GP/GS	NO.	YDS.	AVG.	LG	TD
1/10/21	CHI @ NO	L	Р	2	68	34.0	42	0
TOTALS		0/1	1/0	2	68	34.0	42	0

R	EGULAR S	BEAS	ON COI	MPAR	ISON:	RECE	VINC	:/RU	SHING	- NEV	V ORL	EANS	SAINT	S	
						REC	EIVING	;				RU:	SHING		
DATE	OPP	W/L	GP/GS	NO.	YDS.	AVG.	LG	TD	TGTS	YAC	NO.	YDS.	AVG.	LG	TD
9/21/14	MIN @ NO	L	Р	4	61	15.3	28	0	5	43	1	-7	-7.0	-7	0
10/20/19	CHI vs. NO	L	P	2	21	10.5	11	0	3	12	1	2	2.0	2	0
11/1/20	CHI vs. NO	L	P	2	1	0.5	5	0	2	11	1	4	4.0	4	0
11/7/21	ATL @ NO	W	S	6	126	21.0	64	0	6	66	9	10	1.1	4	0
1/9/22	ATL vs. NO	L	S	1	1	1.0	1	0	1	5	4	11	2.8	4	0
9/11/22	ATL vs. NO	L	P	3	16	5.3	10	0	5	10	22	120	5.5	15	1
TOTALS		1/5	6/2	18	226	12.6	64	0	22	147	38	140	3.7	15	1

	POSTSE	ASON	COMP	ARIS	ON: RI	ECEIVI	NG/I	RUSH	IING - I	NEW (DRLEA	NS S/	AINTS		
	RECEIVING												SHING		
DATE	OPP	W/L	GP/GS	NO.	YDS.	AVG.	LG	TD	TGTS	YAC	NO.	YDS.	AVG.	LG	TD
1/10/21	CHI @ NO	L	Р	0	0	0	0	0	0	0	1	2	2.0	2	0
TOTALS		0/1	1/0	Λ	Λ	0	Λ	Λ	0	Λ	1	2	2.0	2	0

CORDARRELLE PATTERSON'S NFL REGULAR SEASON RUSHING/RECEIVING STATISTICS

					RE	CEIVING				R	USHING		
DATE	TEAM	GP	GS	NO.	YDS.	AVG.	LG	TD	NO.	YDS.	AVG.	LG	TD
2022	Falcons	9	8	11	65	5.9	15	0	108	566	5.2	40	5
2021	Falcons	16	13	52	548	10.5	64	5	153	618	4.0	39	6
2020	Bears	16	3	21	132	6.3	25	0	64	232	3.6	13	1
2019	Bears	16	4	11	83	7.5	33	0	17	103	6.1	46	0
2018	Patriots	15	5	21	247	11.8	55t	3	42	228	5.4	27	1
2017	Raiders	16	2	31	309	10.0	59	0	13	121	9.3	47t	2
2016	Vikings	16	8	52	453	8.7	39	2	7	43	6.1	22	0
2015	Vikings	16	1	2	10	5.0	9	0	2	15	7.5	9	0
2014	Vikings	16	7	33	384	11.6	28	1	10	117	11.7	67t	1
2013	Vikings	16	6	45	469	10.4	79t	4	12	158	13.2	50t	3
NFL TO	TALS	152	57	279	2,700	9.7	79T	15	428	2,201	5.1	67T	19

CORDARRELLE PATTERSON'S NFL POSTSEASON RUSHING/RECEIVING STATISTICS

					RE	CEIVING				RI	USHING		
DATE	TEAM	GP	GS	NO.	YDS.	AVG.	LG	TD	NO.	YDS.	AVG.	LG	TD
2020	Bears	1	0	0	0	0.0	0	0	1	2	2.0	2	0
2018	Patriots	3	0	4	32	8.0	15	0	3	10	3.3	6	0
2015	Vikings	1	0	0	0	0.0	0	0	0	0	0.0	0	0
NFL TO	OTALS	5	0	4	32	8.0	15	0	4	12	3.0	6	0

CORDARRELLE PATTERSON'S NFL REGULAR SEASON RETURN STATISTICS

			KICK	OFF RETURN	1 S				PUNT RE	TURNS		
DATE	TEAM	RET.	YDS.	AVG.	LG	TD	NO.	FC	YDS.	AVG.	LG	TD
2022	Falcons	8	268	33.5	103t	1	0	0	0	0.0	0	0
2021	Falcons	18	434	24.1	32	0	0	0	0	0.0	0	0
2020	Bears	35	1,017	29.1	104t	1	0	0	0	0.0	0	0
2019	Bears	28	825	29.5	102t	1	0	0	0	0.0	0	0
2018	Patriots	23	663	28.8	95t	1	0	0	0	0.0	0	0
2017	Raiders	19	538	28.3	49	0	0	0	0	0.0	0	0
2016	Vikings	25	792	31.7	104t	1	1	1	9	9.0	9	0
2015	Vikings	32	1,019	31.8	101t	2	0	0	0	0.0	0	0
2014	Vikings	34	871	25.6	51	0	0	0	0	0.0	0	0
2013	Vikings	43	1,393	32.4	109t	2	0	1	0	0.0	0	0
NFL TC	TALS	265	7,820	29.5	109T	9	1	2	9	9.0	9	0

CORDARRELLE PATTERSON'S NFL POSTSEASON RETURN STATISTICS

			KICKOF	F RETURNS					PUNT RETU	JRNS		
DATE	TEAM	RET.	YDS.	AVG.	TD	NO.	FC	YDS.	AVG.	LG	TD	
2020	Bears	2	68	34.0	42	0	0	0	0	0.0	0	0
2018	Patriots	5	141	28.2	38	0	0	0	0	0.0	0	0
2015	Vikings	3	65	21.7	34	0	0	0	0	0.0	0	0
NFL TO	OTALS	10	274	27.4	42	0	0	0	0	0.0	0	0

CORDARRELLE PATTERSON'S SINGLE-GAME HIGHS: RUSHING/RECEIVING

Rush Attempts 22 vs. New Orleans Saints, Sep 11, 2022 Kickoff Returns 5 vs. Seattle Seahawks, Dec 06, 2015 17 at Seattle Seahawks, Sep 25, 2022 5 vs. Green Bay Packers, Oct 27, 2013 16 at Carolina Panthers, Dec 12, 2021 ...1 more at 5.

...1 more at 16. Kickoff Return Yards 228 vs. Green Bay Packers, Oct 27, 2013

Rushing Yards 141 at Seattle Seahawks, Sep 25, 2022 198 vs. Seattle Seahawks, Dec 06, 2015

120 vs. New Orleans Saints, Sep 11, 2022 100 vs. New Orleans Saints, Sep 11, 2022 108 at Jacksonville Jaguars, Nov 28, 2021 179 at Chicago Bears, Oct 21, 2018 108 at Jacksonville Jaguars, Nov 28, 2021

 Rushing Average
 8.3 at Seattle Seahawks, Sep 25, 2022
 105t at Chicago Bears, Sep 15, 2013

 7.7 vs. Philadelphia Eagles, Sep 12, 2021
 104t vs. Minnesota Vikings, Nov 16, 2020

6.8 at Jacksonville Jaguars, Nov 28, 20211 more at 104.

Longest Runs 67t at St. Louis Rams, Sep 07, 2014 Kickoff Return TDs 1 vs. Chicago Bears, Nov 20, 2022

50t vs. Detroit Lions, Dec 29, 2013 1 vs. Minnesota Vikings, Nov 16, 2020 47t vs. Los Angeles Chargers, Oct 15, 2017 ...7 more at 1.

Rushing TDs 2 vs. Los Angeles Chargers, Nov 06, 2022 Fair Catches 1 vs. Dallas Cowboys, Dec 01, 2016 2 at Jacksonville Jaguars, Nov 28, 2021 1 vs. Cleveland Browns, Oct 02, 2022 Punt Return Yards 9 at Tennessee Titans, Sep 11, 2016

....14 more at 1. Punt Returns 1 vs. Dallas Cowboys, Dec 01, 2016

Receptions 8 at Green Bay Packers, Nov 24, 2013 Kickoff Return Average 49.7 at Chicago Bears, Sep 15, 2013

7 vs. New York Jets, Oct 10, 2021 49.0 vs. Chicago Bears, Nov 20, 2022 7 at Philadelphia Eagles, Oct 23, 2016 45.6 vs. Green Bay Packers, Oct 27, 2013

Receiving Yards 141 at Baltimore Ravens, Dec 08, 2013 Special Teams Tackles 1 vs. Philadelphia Eagles, Sep 12, 2021

126 at New Orleans Saints, Nov 07, 2021 1 vs. Tampa Bay Buccaneers, Oct 08, 2020 97 vs. New York Giants. Dec 03, 2017 ...19 more at 1.

Receiving Average28.2 at Baltimore Ravens, Dec 08, 2013Most TDs3 vs. Washington Football Team, Oct 03, 202124.3 vs. New York Giants, Dec 03, 20172 vs. Los Angeles Chargers, Nov 06, 2022

24.0 vs. Denver Broncos, Nov 26, 2017 2 at Jacksonville Jaguars, Nov 28, 2021 Longest Receptions 79t at Baltimore Ravens, Dec 08, 2013 ...2 more at 2.

64 at New Orleans Saints, Nov 07, 2021
Miscellaneous Tackles 1 vs. Miami Dolphins, Sep 30, 2018
59 vs. New York Giants, Dec 03, 2017
1 at Detroit Lions, Nov 24, 2016

Receiving TDs 3 vs. Washington Football Team, Oct 03, 2021 1 vs. Carolina Panthers, Oct 31, 2021

1 at Tampa Bay Buccaneers, Sep 19, 2021

206 vs. Chicago Bears, Nov 20, 2022 CORDARRELLE PATTERSON'S SINGLE-GAME HIGHS - POSTSEASON: RUSHING/RECEIVING

Rush Attempts 2 at Los Angeles Rams, Feb 03, 2019 All-Purpose Yards 98 at Kansas City Chiefs, Jan 20, 2019 1 at New Orleans Saints, Jan 10, 2021 70 at New Orleans Saints, Jan 10, 2021 1 vs. Los Angeles Chargers, Jan 13, 2019 65 vs. Seattle Seahawks, Jan 10, 2016 Kickoff Returns **Rushing Yards** 7 at Los Angeles Rams, Feb 03, 2019 3 at Kansas City Chiefs, Jan 20, 2019 3 vs. Los Angeles Chargers, Jan 13, 2019 3 vs. Seattle Seahawks, Jan 10, 2016 2 at New Orleans Saints, Jan 10, 2021 2 at New Orleans Saints, Jan 10, 2021 6 at Los Angeles Rams, Feb 03, 2019 Kickoff Return Yards 80 at Kansas City Chiefs, Jan 20, 2019 Longest Runs 3 vs. Los Angeles Chargers, Jan 13, 2019 68 at New Orleans Saints, Jan 10, 2021 2 at New Orleans Saints, Jan 10, 2021 65 vs. Seattle Seahawks, Jan 10, 2016 Receptions 2 at Los Angeles Rams, Feb 03, 2019 Longest Kickoff Return 42 at New Orleans Saints, Jan 10, 2021 2 at Kansas City Chiefs, Jan 20, 2019 38 at Los Angeles Rams, Feb 03, 2019 18 at Kansas City Chiefs, Jan 20, 2019 38 at Kansas City Chiefs, Jan 20, 2019 **Receiving Yards**

14 at Los Angeles Rams, Feb 03, 2019
Longest Receptions 15 at Kansas City Chiefs, Jan 20, 2019
Longest Receptions 15 at Kansas City Chiefs, Jan 20, 2019
21.7 vs. Seattle Seahawks, Jan 10, 2016

9 at Los Angeles Rams, Feb 03, 2019 21.7 vs. Seattle Se

G	ORDARRI	LLE PATTERSON	'S 100-YARD RE	CEIVING GAMES	(2): REGULAR	SEASON
DATE	TEAM	NO.	YDS.	AVG.	LG	TD
12/08/13	at Ravens	5	141	28.2	79t	1
11/07/21	at Saints	6	126	21.0	64	0

CORDARRELLE	PATTERSON'S 100	-YARD RUSHIN	G GAMES (4): RI	EGULAR SEASO	IN
DATE TEAM	ATT.	YDS.	AVG.	LG	TD
09/07/14 at Rams	3	102	34.0	67t	1
11/28/21 at Jaguars	16	108	6.8	27	2
09/11/22 SAINTS	22	120	5.5	15	1
09/25/22 at Seahawks	17	141	8.3	40	1

...10 more at 1. **All-Purpose Yards** 258 at Baltimore Rayens, Dec 08, 2013

254 vs. Green Bay Packers, Oct 27, 2013

5 at Los Angeles Rams, Feb 03, 2019

CORDARRELLE PATTERSON'S 2022 GXG REGULAR-SEASON STATISTICS (FALCONS)

				RECI	EIVING				RU:	SHING				
DATE	OPPONENT	P/S	NO.	YDS.	AVG.	LG	TD	NO.	YDS.	AVG.	LG	TD	W/L	SCORE
09/11	Saints	Р	3	16	5.3	10	0	22	120	5.5	15	1	L	26-27
09/18	at Rams	S	0	0	0.0	0	0	10	41	4.1	11	0	L	27-31
09/25	at Seahawks	S	1	12	12.0	12	0	17	141	8.3	40	1	W	27-23
10/02	Browns	S	0	0	0.0	0	0	9	38	4.2	13t	1	W	23-20
10/09	at Buccaneers					INJ	URED F	RESERVE					L	15-21
10/16	49ers					INJ	URED I	RESERVE					W	28-14
10/23	at Bengals					INJ	URED I	RESERVE					L	17-35
10/30	Panthers					INJ	URED I	RESERVE					W	37-34+
11/06	Chargers	S	1	9	9.0	9	0	13	44	3.4	7	2	L	17-20
11/10	at Panthers	S	1	2	2.0	2	0	5	18	3.6	9	0	L	15-25
11/20	Bears	S	2	7	3.5	9	0	10	52	5.2	17	0	W	27-24
11/27	at Commanders	S	3	19	6.3	15	0	11	52	4.7	21	0	L	13-19
12/04	Steelers	S	0	0	0.0	0	0	11	60	5.5	22	0	L	16-19
2022 T	OTALS	9-8	11	65	5.9	15	0	108	566	5.2	40	5	5-8	

+ - Overtime

	CORDARRE	ELLE P	PATTERS	ion's	2021 G	KG RE	GULA	R-SEA	SON S	TATIST	ics (i	FALC	ONS)
				REC	EIVING				RU:	SHING				
DATE	OPPONENT	P/S	NO.	YDS.	AVG.	LG	TD	NO.	YDS.	AVG.	LG	TD	W/L	SCORE
09/12	Eagles	S	2	13	6.5	12	0	7	54	7.7	14	0	L	6-32
09/19	at Buccaneers	Р	5	58	11.6	23	1	7	11	1.6	10t	1	L	25-48
09/26	at Giants	Р	6	82	13.7	28	0	7	20	2.9	11	0	W	17-14
10/03	Football Team	S	5	82	16.4	42t	3	6	34	5.7	13	0	L	30-34
10/10	Jets	Р	7	60	8.6	16	0	14	54	3.9	12	0	W	27-20
10/24	at Dolphins	S	2	1	0.5	4	0	14	60	4.3	13	1	W	30-28
10/31	Panthers	S	5	37	7.4	18	1	9	35	3.9	14	0	L	13-19
11/07	at Saints	S	6	126	21.0	64	0	9	10	1.1	4	0	W	27-25
11/14	at Cowboys	S	1	14	14.0	14	0	4	25	6.3	14	0	L	3-43
11/18	Patriots						INACTI	IVE					L	0-25
11/28	at Jaguars	S	2	27	13.5	20	0	16	108	6.8	27	2	W	21-14
12/05	Buccaneers	S	3	18	6.0	6	0	13	78	6.0	39	0	L	17-30
12/12	at Panthers	S	2	1	0.5	3	0	16	58	3.6	11	1	W	29-21
12/19	at 49ers	S	2	5	2.5	5	0	11	18	1.6	4	0	L	13-31
12/26	Lions	S	1	-1	-1.0	-1	0	7	14	2.0	6t	1	W	20-16
01/02	at Bills	S	2	24	12.0	15	0	9	28	3.1	13	0	L	15-29
01/09	Saints	S	1	1	1.0	1	0	4	11	2.8	4	0	L	20-30
2021 T	OTALS	16-13	52	548	10.5	64	5	153	618	4.0	39	6	7-10	

CORDARRELLE PATTERSON'S 2020 GXG REGULAR-SEASON STATISTICS (BEARS)

				REC	EIVING				RUS	SHING			
DATE	OPPONENT	P/S	NO.	YDS.	AVG.	LG	TD	NO.	YDS.	AVG.	LG	TD W,	/L SCORE
09/13	at Lions	Р	1	12	12.0	12	0	4	19	4.8	13	0 V	/ 27-23
09/20	Giants	P	2	8	4.0	9	0	7	25	3.6	10	0 V	/ 17-13
09/27	at Falcons	P	0	0	0.0	0	0	4	13	3.3	6	0 V	/ 30-26
10/04	Colts	P	1	0	0.0	0	0	3	5	1.7	4	0 L	11-19
10/08	Buccaneers	S	3	38	12.7	25	0	3	7	2.3	3	0 V	/ 20-19
10/18	at Panthers	P	1	8	8.0	8	0	1	1	1.0	1	0 V	/ 23-16
10/26	at Rams	Р	3	11	3.7	7	0	3	1	0.3	2	0 L	10-24
11/01	Saints	P	2	1	0.5	5	0	1	4	4.0	4	0 L	23-26+
11/08	at Titans	S	4	27	6.8	9	0	3	13	4.3	6	0 L	17-24
11/16	Vikings	S	2	19	9.5	10	0	12	30	2.5	6	0 L	13-19
11/29	at Packers	P	0	0	0.0	0	0	2	8	4.0	6	0 L	25-41
12/06	Lions	P	1	4	4.0	4	0	10	59	5.9	13	1 L	30-34
12/13	Texans	P	0	0	0.0	0	0	6	26	4.3	12	0 V	/ 36-7
12/20	at Vikings	P	1	4	4.0	4	0	1	3	3.0	3	0 V	/ 33-27
12/27	at Jaguars	P	0	0	0.0	0	0	0	0	0.0	0	0 V	/ 41-17
01/03	Packers	Р	0	0	0.0	0	0	4	18	4.5	7	0 L	16-35
2020 T	OTALS	16-3	21	132	6.3	25	0	64	232	3.6	13	1 8-	8

^{+ -} Overtime

	CORDA	RELLE	PATTER	SON'S	2019 (GXG F	EGUL	AR-SE	ASON	STATIS	TICS	(BEA	RS)	
				RECI	EIVING				RU:	SHING				1
DATE	OPPONENT	P/S	NO.	YDS.	AVG.	LG	TD	NO.	YDS.	AVG.	LG	TD	W/L	SCORE
09/05	Packers	Р	1	3	3.0	3	0	1	-2	-2.0	-2	0	L	3-10
09/15	at Broncos	S	0	0	0.0	0	0	2	50	25.0	46	0	W	16-14
09/23	at Redskins	S	1	6	6.0	6	0	4	14	3.5	7	0	W	31-15
09/29	Vikings	S	1	3	3.0	3	0	2	4	2.0	3	0	W	16-6
10/06	at Raiders	Р	0	0	0.0	0	0	1	5	5.0	5	0	L	21-24
10/20	Saints	Р	2	21	10.5	11	0	1	2	2.0	2	0	L	25-36
10/27	Chargers	Р	2	1	0.5	1	0	1	5	5.0	5	0	L	16-17
11/03	at Eagles	Р	1	5	5.0	5	0	0	0	0.0	0	0	L	14-22
11/10	Lions	Р	0	0	0.0	0	0	0	0	0.0	0	0	W	20-13
11/17	at Rams	Р	0	0	0.0	0	0	0	0	0.0	0	0	L	7-17
11/24	Giants	Р	0	0	0.0	0	0	0	0	0.0	0	0	W	19-14
11/28	at Lions	Р	0	0	0.0	0	0	0	0	0.0	0	0	W	24-20
12/05	Cowboys	Р	1	33	33.0	33	0	1	-5	-5.0	-5	0	W	31-24
12/15	at Packers	S	1	6	6.0	6	0	1	0	0.0	0	0	L	13-21
12/22	Chiefs	Р	1	5	5.0	5	0	1	16	16.0	16	0	L	3-26
12/29	at Vikings	Р	0	0	0.0	0	0	2	14	7.0	11	0	W	21-19
2019 T	OTALS	16-4	11	83	7.5	33	0	17	103	6.1	46	0	8-8	

CORDARRELLE PATTERSON'S 2017 GXG REGULAR-SEASON STATISTICS (RAIDERS)

				REC	EIVING				RU	SHING				
DATE	OPPONENT	P/S	NO.	YDS.	AVG.	LG	TD	NO.	YDS.	AVG.	LG	TD \	W/L	SCORE
09/10	at Titans	Р	1	2	2.0	2	0	1	5	5.0	5	0	W	26-16
09/17	Jets	P	1	6	6.0	6	0	3	57	19.0	43t	1	W	45-20
09/24	at Redskins	P	1	7	7.0	7	0	2	5	2.5	8	0	L	10-27
10/01	at Broncos	P	6	33	5.5	11	0	1	2	2.0	2	0	L	10-16
10/08	Ravens	P	0	0	0.0	0	0	0	0	0.0	0	0	L	17-30
10/15	Chargers	P	1	5	5.0	4	0	3	55	18.3	47t	1	L	16-17
10/19	Chiefs	P	1	9	9.0	9	0	0	0	0.0	0	0	W	31-30
10/29	at Bills	S	3	7	2.3	3	0	0	0	0.0	0	0	L	14-34
11/05	at Dolphins	P	0	0	0.0	0	0	0	0	0.0	0	0	W	27-24
11/19	Patriots	P	4	45	11.3	22	0	0	0	0.0	0	0	L	8-33
11/26	Broncos	P	3	72	24.0	54	0	0	0	0.0	0	0	W	21-14
12/03	Giants	S	4	97	24.3	59	0	2	1	0.5	1	0	W	24-17
12/10	at Chiefs	P	3	8	2.7	7	0	0	0	0.0	0	0	L	15-26
12/17	Cowboys	P	1	7	7.0	7	0	1	-4	-4.0	-4	0	L	17-20
12/25	at Eagles	P	1	7	7.0	7	0	0	0	0.0	0	0	L	10-19
12/31	at Chargers	Р	1	4	4.0	4	0	0	0	0.0	0	0	L	10-30
2017 T	OTALS	16-2	31	309	10.0	59	0	13	121	9.3	47T	2 (6-10	

CORDARRELLE PATTERSON'S 2016 GXG REGULAR-SEASON STATISTICS (VIKINGS)

				REC	EIVING				RUS	HING			
DATE	OPPONENT	P/S	NO.	YDS.	AVG.	LG	TD	NO.	YDS.	AVG.	LG	TD W	/L SCORE
09/11	at Titans	Р	1	6	6.0	6	0	1	8	8.0	8	0 V	V 25-16
09/18	Packers	Р	0	0	0.0	0	0	1	-2	-2.0	-2	0 1	V 17-14
09/25	at Panthers	S	1	8	8.0	8	0	0	0	0.0	0	0 1	V 22-10
10/03	Giants	Р	5	38	7.6	21	0	1	2	2.0	2	0 1	V 24-10
10/09	Texans	S	4	39	9.8	15	1	1	7	7.0	7	0 1	V 31-13
10/23	at Eagles	S	7	67	9.6	15	1	0	0	0.0	0	0	10-21
10/31	at Bears	Р	3	36	12.0	21	0	0	0	0.0	0	0	10-20
11/06	Lions	S	6	45	7.5	13	0	0	0	0.0	0	0	16-22+
11/13	at Redskins	Р	3	17	5.7	9	0	0	0	0.0	0	0	20-26
11/20	Cardinals	S	4	53	13.3	30	0	0	0	0.0	0	0 V	V 30-24
11/24	at Lions	S	5	15	3.0	10	0	1	22	22.0	22	0	13-16
12/01	Cowboys	Р	2	10	5.0	5	0	2	6	3.0	6	0	_ 15-17
12/11	at Jaguars	S	3	18	6.0	11	0	0	0	0.0	0	0 1	V 25-16
12/18	Colts	Р	5	49	9.8	19	0	0	0	0.0	0	0	6-34
12/24	at Packers	S	2	13	6.5	10	0	0	0	0.0	0	0	25-38
01/01	Bears	Р	1	39	39.0	39	0	0	0	0.0	0	0 V	V 38-10
2016 T	OTALS	16-8	52	453	8.7	39	2	7	43	6.1	22	0 8	-8

^{+ -} Overtime

CORDARRELLE PATTERSON'S 2015 GXG REGULAR-SEASON STATISTICS (VIKINGS)

				RECE	EIVING				RUS	HING				
DATE	OPPONENT	P/S	NO.	YDS.	AVG.	LG	TD	NO.	YDS.	AVG.	LG	TD	W/L	SCORE
09/14	at 49ers	Р	1	1	1.0	1	0	0	0	0.0	0	0	L	3-20
09/20	Lions	P	0	0	0.0	0	0	0	0	0.0	0	0	W	26-16
09/27	Chargers	P	0	0	0.0	0	0	1	9	9.0	9	0	W	31-14
10/04	at Broncos	S	1	9	9.0	9	0	0	0	0.0	0	0	L	20-23
10/18	Chiefs	Р	0	0	0.0	0	0	0	0	0.0	0	0	W	16-10
10/25	at Lions	P	0	0	0.0	0	0	0	0	0.0	0	0	W	28-19
11/01	at Bears	Р	0	0	0.0	0	0	0	0	0.0	0	0	W	23-20
11/08	Rams	Р	0	0	0.0	0	0	0	0	0.0	0	0	W	21-18+
11/15	at Raiders	Р	0	0	0.0	0	0	1	6	6.0	6	0	W	30-14
11/22	Packers	Р	0	0	0.0	0	0	0	0	0.0	0	0	L	13-30
11/29	at Falcons	Р	0	0	0.0	0	0	0	0	0.0	0	0	W	20-10
12/06	Seahawks	Р	0	0	0.0	0	0	0	0	0.0	0	0	L	7-38
12/10	at Cardinals	Р	0	0	0.0	0	0	0	0	0.0	0	0	L	20-23
12/20	Bears	P	0	0	0.0	0	0	0	0	0.0	0	0	W	38-17
12/27	Giants	P	0	0	0.0	0	0	0	0	0.0	0	0	W	49-17
01/03	at Packers	P	0	0	0.0	0	0	0	0	0.0	0	0	W	20-13
2015 TO	OTALS	16-1	2	10	5.0	9	0	2	15	7.5	9	0	11-5	

^{+ -} Overtime

	CORDARR	ELLE I	PATTER:	SON'S	2014 G	XG R	EGUL	AR-SE	ASON S	STATIS	TICS (VIKI	NGS	
				REC	EIVING				RU	SHING				
DATE	OPPONENT	P/S	NO.	YDS.	AVG.	LG	TD	NO.	YDS.	AVG.	LG	TD	W/L	SCORE
09/07	at Rams	S	3	26	8.7	13	0	3	102	34.0	67t	1	W	34-6
09/14	Patriots	S	4	56	14.0	26	0	0	0	0.0	0	0	L	7-30
09/21	at Saints	Р	4	61	15.3	28	0	1	-7	-7.0	-7	0	L	9-20
09/28	Falcons	S	2	38	19.0	22	0	0	0	0.0	0	0	W	41-28
10/02	at Packers	S	2	8	4.0	6	0	0	0	0.0	0	0	L	10-42
10/12	Lions	S	2	15	7.5	9	0	1	2	2.0	2	0	L	3-17
10/19	at Bills	Р	2	9	4.5	5	1	1	3	3.0	3	0	L	16-17
10/26	at Buccaneers	S	6	86	14.3	28	0	1	10	10.0	10	0	W	19-13+
11/02	Redskins	S	1	9	9.0	9	0	0	0	0.0	0	0	W	29-26
11/16	at Bears	Р	2	24	12.0	17	0	1	3	3.0	3	0	L	13-21
11/23	Packers	Р	2	18	9.0	10	0	0	0	0.0	0	0	L	21-24
11/30	Panthers	Р	0	0	0.0	0	0	0	0	0.0	0	0	W	31-13
12/07	Jets	Р	0	0	0.0	0	0	1	6	6.0	6	0	W	30-24+
12/14	at Lions	Р	2	16	8.0	9	0	0	0	0.0	0	0	L	14-16
12/21	at Dolphins	Р	1	18	18.0	18	0	1	-2	-2.0	-2	0	L	35-37
12/28	Bears	Р	0	0	0.0	0	0	0	0	0.0	0	0	W	13-9
2014 T	OTALS	16-7	33	384	11.6	28	1	10	117	11.7	67T	1	7-9	

^{+ -} Overtime

CORDARRELLE PATTERSON'S 2013 GXG REGULAR-SEASON STATISTICS (VIKINGS)

				REC	CEIVING				RU	SHING				
													W/L/	
DATE	OPPONENT	P/S	NO.	YDS.	AVG.	LG	TD	NO.	YDS.	AVG.	LG	TD	Т	SCORE
09/08	at Lions	Р	1	10	10.0	10	0	0	0	0.0	0	0	L	24-34
09/15	at Bears	Р	2	14	7.0	14	0	0	0	0.0	0	0	L	30-31
09/22	Browns	Р	2	49	24.5	37	0	1	0	0.0	0	0	L	27-31
09/29	Steelers	Р	1	9	9.0	9	0	0	0	0.0	0	0	W	34-27
10/13	Panthers	Р	2	3	1.5	5	0	0	0	0.0	0	0	L	10-35
10/21	at Giants	Р	3	22	7.3	15	0	1	2	2.0	2	0	L	7-23
10/27	Packers	Р	2	26	13.0	17	0	0	0	0.0	0	0	L	31-44
11/03	at Cowboys	Р	3	13	4.3	5	0	0	0	0.0	0	0	L	23-27
11/07	Redskins	Р	2	22	11.0	20	1	0	0	0.0	0	0	W	34-27
11/17	at Seahawks	S	3	28	9.3	15	0	0	0	0.0	0	0	L	20-41
11/24	at Packers	Р	8	54	6.8	21	0	0	0	0.0	0	0	Т	26-26+
12/01	Bears	S	1	4	4.0	4	0	2	27	13.5	33t	1	W	23-20+
12/08	at Ravens	S	5	141	28.2	79t	1	1	6	6.0	6	0	L	26-29
12/15	Eagles	S	5	35	7.0	11	1	2	15	7.5	12	0	W	48-30
12/22	at Bengals	S	3	8	2.7	11	0	3	54	18.0	35t	1	L	14-42
12/29	Lions	S	2	31	15.5	23	1	2	54	27.0	50t	1	W	14-13
2013 T	OTALS	16-6	45	469	10.4	79T	4	12	158	13.2	50T	3	5-10-1	

	О١		

CORDARRELLE PATTERSON'S 2020 GXG POSTSEASON STATISTICS (BEARS)

												_	
			REC	EIVING				RU:	SHING				
DATE OPPONENT	P/S	NO.	YDS.	AVG.	LG	TD	NO.	YDS.	AVG.	LG	TD	W/L	SCORE
01/10 at Saints	Р	0	0	0.0	0	0	1	2	2.0	2	0	L	9-21
2020 TOTALS	1-0	0	0	0.0	0	0	1	2	2.0	2	0	0-1	
COPDA	DDFII	E PATTI	EDENN	'S 2015	GYE	DUC	TEFAC	NN ST	ATISTIC	e Mi	KINI	:61	
Comba				0 2010	UAU		. ULMU			e (er		,,,	

				REC	EIVING				RU	SHING				
DATE	OPPONENT	P/S	NO.	YDS.	AVG.	LG	TD	NO.	YDS.	AVG.	LG	TD \	W/L	SCORE
01/10	Seahawks	Р	0	0	0.0	0	0	0	0	0.0	0	0	L	9-10
	07416					_								

	CORDARRE	LLE P	ATTER	SON'S	2022	GXG R	EGUL	AR-S	EASC	IN ST	ATISTI	ics (FALC	ONS)
				KICKO	FF RETUR	NS			PI	UNT RET	URNS				
DATE	OPPONENT	P/S	RET	YDS	AVG	LG	TD	NO	FC	YDS	AVG	LG	TD	W/L	SCORE
09/11	Saints	Р	0	0	0.0	0	0	0	0	0	0.0	0	0	L	26-27
09/18	at Rams	S	1	27	27.0	27	0	0	0	0	0.0	0	0	L	27-31
09/25	at Seahawks	S	0	0	0.0	0	0	0	0	0	0.0	0	0	W	27-23
10/02	Browns	S	0	0	0.0	0	0	0	0	0	0.0	0	0	W	23-20
10/09	at Buccaneers					IN	IJURED	RESER\	/E					L	15-21
10/16	49ers					IN	IJURED	RESER\	/E					W	28-14
10/23	at Bengals					IN	IJURED	RESER\	/E					L	17-35
10/30	Panthers					IN	IJURED	RESER\	/E					W	37-34+
11/06	Chargers	S	0	0	0.0	0	0	0	0	0	0.0	0	0	L	17-20
11/10	at Panthers	S	3	85	28.3	32	0	0	0	0	0.0	0	0	L	15-25
11/20	Bears	S	3	147	49.0	103t	1	0	0	0	0.0	0	0	W	27-24
11/27	at Commanders	S	1	9	9.0	9	0	0	0	0	0.0	0	0	L	13-19
12/04	Steelers	S	0	0	0.0	0	0	0	0	0	0.0	0	0	L	16-19

33.5

0 5-8

²⁰²² TOTALS + - Overtime

CORDARRELLE PATTERSON'S 2021 GXG REGULAR-SEASON STATISTICS (FALCONS)

				KICKOF	F RETURN	٧S			P	UNT RET	URNS				
DATE	OPPONENT	P/S	RET	YDS	AVG	LG	TD	NO	FC	YDS	AVG	LG	TD	W/L	SCORE
09/12	Eagles	S	1	25	25.0	25	0	0	0	0	0.0	0	0	L	6-32
09/19	at Buccaneers	Р	1	27	27.0	27	0	0	0	0	0.0	0	0	L	25-48
09/26	at Giants	Р	2	40	20.0	24	0	0	0	0	0.0	0	0	W	17-14
10/03	Football Team	S	3	78	26.0	32	0	0	0	0	0.0	0	0	L	30-34
10/10	Jets	Р	1	29	29.0	29	0	0	0	0	0.0	0	0	W	27-20
10/24	at Dolphins	S	2	43	21.5	24	0	0	0	0	0.0	0	0	W	30-28
10/31	Panthers	S	1	25	25.0	25	0	0	0	0	0.0	0	0	L	13-19
11/07	at Saints	S	3	65	21.7	25	0	0	0	0	0.0	0	0	W	27-25
11/14	at Cowboys	S	0	0	0.0	0	0	0	0	0	0.0	0	0	L	3-43
11/18	Patriots						INA	CTIVE						L	0-25
11/28	at Jaguars	S	0	0	0.0	0	0	0	0	0	0.0	0	0	W	21-14
12/05	Buccaneers	S	0	0	0.0	0	0	0	0	0	0.0	0	0	L	17-30
12/12	at Panthers	S	0	0	0.0	0	0	0	0	0	0.0	0	0	W	29-21
12/19	at 49ers	S	0	0	0.0	0	0	0	0	0	0.0	0	0	L	13-31
12/26	Lions	S	3	79	26.3	32	0	0	0	0	0.0	0	0	W	20-16
01/02	at Bills	S	1	23	23.0	23	0	0	0	0	0.0	0	0	L	15-29
01/09	Saints	S	0	0	0.0	0	0	0	0	0	0.0	0	0	L	20-30
2021 T	OTALS	16-13	18	434	24.1	32	0	0	0	0	0.0	0	0	7-10	

CORDARRELLE PATTERSON'S 2020 GXG REGULAR-SEASON STATISTICS (BEARS)

				KICKOFF RETURNS					Р	UNT RET	URNS				
DATE	OPPONENT	P/S	RET	YDS	AVG	LG	TD	NO	FC	YDS	AVG	LG	TD	W/L	SCORE
09/13	at Lions	Р	3	110	36.7	45	0	0	0	0	0.0	0	0	W	27-23
09/20	Giants	Р	3	83	27.7	30	0	0	0	0	0.0	0	0	W	17-13
09/27	at Falcons	P	3	91	30.3	40	0	0	0	0	0.0	0	0	W	30-26
10/04	Colts	P	3	65	21.7	26	0	0	0	0	0.0	0	0	L	11-19
10/08	Buccaneers	S	3	119	39.7	47	0	0	0	0	0.0	0	0	W	20-19
10/18	at Panthers	P	0	0	0.0	0	0	0	0	0	0.0	0	0	W	23-16
10/26	at Rams	Р	4	94	23.5	28	0	0	0	0	0.0	0	0	L	10-24
11/01	Saints	Р	3	44	14.7	32	0	0	0	0	0.0	0	0	L	23-26+
11/08	at Titans	S	2	46	23.0	26	0	0	0	0	0.0	0	0	L	17-24
11/16	Vikings	S	2	135	67.5	104t	1	0	0	0	0.0	0	0	L	13-19
11/29	at Packers	Р	2	41	20.5	21	0	0	0	0	0.0	0	0	L	25-41
12/06	Lions	P	1	45	45.0	45	0	0	0	0	0.0	0	0	L	30-34
12/13	Texans	Р	0	0	0.0	0	0	0	0	0	0.0	0	0	W	36-7
12/20	at Vikings	P	3	69	23.0	30	0	0	0	0	0.0	0	0	W	33-27
12/27	at Jaguars	P	1	22	22.0	22	0	0	0	0	0.0	0	0	W	41-17
01/03	Packers	P	2	53	26.5	33	0	0	0	0	0.0	0	0	L	16-35
2020 T	OTALS	16-3	35	1,017	29.1	104T	1	0	0	0	0.0	0	0	8-8	

+ - Overtime

CORDARRELLE PATTERSON'S 2019 GXG REGULAR-SEASON STATISTICS (BEARS)

				KICKO	FF RETUR	INS			Р	UNIREI	URNS				
DATE	OPPONENT	P/S	RET	YDS	AVG	LG	TD	NO	FC	YDS	AVG	LG	TD	W/L	SCORE
09/05	Packers	Р	0	0	0.0	0	0	0	0	0	0.0	0	0	L	3-10
09/15	at Broncos	S	0	0	0.0	0	0	0	0	0	0.0	0	0	W	16-14
09/23	at Redskins	S	2	52	26.0	29	0	0	0	0	0.0	0	0	W	31-15
09/29	Vikings	S	0	0	0.0	0	0	0	0	0	0.0	0	0	W	16-6
10/06	at Raiders	P	3	93	31.0	39	0	0	0	0	0.0	0	0	L	21-24
10/20	Saints	P	4	163	40.8	102t	1	0	0	0	0.0	0	0	L	25-36
10/27	Chargers	Р	4	109	27.3	30	0	0	0	0	0.0	0	0	L	16-17
11/03	at Eagles	P	2	34	17.0	19	0	0	0	0	0.0	0	0	L	14-22
11/10	Lions	Р	4	101	25.3	33	0	0	0	0	0.0	0	0	W	20-13
11/17	at Rams	P	2	69	34.5	36	0	0	0	0	0.0	0	0	L	7-17
11/24	Giants	P	0	0	0.0	0	0	0	0	0	0.0	0	0	W	19-14
11/28	at Lions	P	2	90	45.0	57	0	0	0	0	0.0	0	0	W	24-20
12/05	Cowboys	P	2	44	22.0	32	0	0	0	0	0.0	0	0	W	31-24
12/15	at Packers	S	2	44	22.0	26	0	0	0	0	0.0	0	0	L	13-21
12/22	Chiefs	P	1	26	26.0	26	0	0	0	0	0.0	0	0	L	3-26
12/29	at Vikings	P	0	0	0.0	0	0	0	0	0	0.0	0	0	W	21-19
2019 T	OTALS	16-4	28	825	29.5	102T	1	0	0	0	0.0	0	0	8-8	

CORDARRELLE PATTERSON'S 2018 GXG REGULAR-SEASON STATISTICS (PATRIOTS)

				KICKOF	F RETURI	NS			Р	UNT RET	URNS				
DATE	OPPONENT	P/S	RET	YDS	AVG	LG	TD	NO	FC	YDS	AVG	LG	TD	W/L	SCORE
09/09	Texans	S	1	19	19.0	19	0	0	0	0	0.0	0	0	W	27-20
09/16	at Jaguars	Р	1	25	25.0	25	0	0	0	0	0.0	0	0	L	20-31
09/23	at Lions	Р	4	113	28.3	45	0	0	0	0	0.0	0	0	L	10-26
09/30	Dolphins	Р	0	0	0.0	0	0	0	0	0	0.0	0	0	W	38-7
10/04	Colts	Р	0	0	0.0	0	0	0	0	0	0.0	0	0	W	38-24
10/14	Chiefs	Р	1	30	30.0	30	0	0	0	0	0.0	0	0	W	43-40
10/21	at Bears	S	4	179	44.8	95t	1	0	0	0	0.0	0	0	W	38-31
10/29	at Bills	S	1	21	21.0	21	0	0	0	0	0.0	0	0	W	25-6
11/04	Packers	Р	2	64	32.0	36	0	0	0	0	0.0	0	0	W	31-17
11/11	at Titans	S	3	74	24.7	31	0	0	0	0	0.0	0	0	L	10-34
11/25	at Jets	Р	0	0	0.0	0	0	0	0	0	0.0	0	0	W	27-13
12/02	Vikings	Р	2	55	27.5	34	0	0	0	0	0.0	0	0	W	24-10
12/09	at Dolphins	S	1	30	30.0	30	0	0	0	0	0.0	0	0	L	33-34
12/16	at Steelers	Р	1	23	23.0	23	0	0	0	0	0.0	0	0	L	10-17
12/23	Bills	Р	2	30	15.0	18	0	0	0	0	0.0	0	0	W	24-12
12/30	Jets					С	N INA	CTIVE LI	ST					W	38-3
2018 T	OTALS	15-5	23	663	28.8	95T	1	0	0	0	0.0	0	0	11-5	

CORDARRELLE PATTERSON'S 2017 GXG REGULAR-SEASON STATISTICS (RAIDERS)

				RET VDS AVG LG T					P	UNT RET	URNS				
DATE	OPPONENT	P/S	RET	YDS	AVG	LG	TD	NO	FC	YDS	AVG	LG	TD	W/L	SCORE
09/10	at Titans	Р	1	41	41.0	41	0	0	0	0	0.0	0	0	W	26-16
09/17	Jets	P	3	70	23.3	31	0	0	0	0	0.0	0	0	W	45-20
09/24	at Redskins	Р	1	27	27.0	27	0	0	0	0	0.0	0	0	L	10-27
10/01	at Broncos	P	2	70	35.0	49	0	0	0	0	0.0	0	0	L	10-16
10/08	Ravens	Р	1	31	31.0	31	0	0	0	0	0.0	0	0	L	17-30
10/15	Chargers	Р	1	39	39.0	39	0	0	0	0	0.0	0	0	L	16-17
10/19	Chiefs	Р	1	19	19.0	19	0	0	0	0	0.0	0	0	W	31-30
10/29	at Bills	S	1	43	43.0	43	0	0	0	0	0.0	0	0	L	14-34
11/05	at Dolphins	Р	2	61	30.5	35	0	0	0	0	0.0	0	0	W	27-24
11/19	Patriots	Р	0	0	0.0	0	0	0	0	0	0.0	0	0	L	8-33
11/26	Broncos	Р	1	5	5.0	5	0	0	0	0	0.0	0	0	W	21-14
12/03	Giants	S	0	0	0.0	0	0	0	0	0	0.0	0	0	W	24-17
12/10	at Chiefs	Р	0	0	0.0	0	0	0	0	0	0.0	0	0	L	15-26
12/17	Cowboys	P	4	103	25.8	44	0	0	0	0	0.0	0	0	L	17-20
12/25	at Eagles	Р	0	0	0.0	0	0	0	0	0	0.0	0	0	L	10-19
12/31	at Chargers	Р	1	29	29.0	29	0	0	0	0	0.0	0	0	L	10-30
2017 T	OTALS	16-2	19	538	28.3	49	0	0	0	0	0.0	0	0	6-10	

CORDARRELLE PATTERSON'S 2016 GXG REGULAR-SEASON STATISTICS (VIKINGS)

				KICKO	FF RETUR	NS			Р	UNT RET	URNS				
DATE	OPPONENT	P/S	RET	YDS	AVG	LG	TD	NO	FC	YDS	AVG	LG	TD	W/L	SCORE
09/11	at Titans	Р	1	61	61.0	61	0	0	0	9	0.0	9	0	W	25-16
09/18	Packers	P	2	62	31.0	37	0	0	0	0	0.0	0	0	W	17-14
09/25	at Panthers	S	2	40	20.0	25	0	0	0	0	0.0	0	0	W	22-10
10/03	Giants	P	1	29	29.0	29	0	0	0	0	0.0	0	0	W	24-10
10/09	Texans	S	1	17	17.0	17	0	0	0	0	0.0	0	0	W	31-13
10/23	at Eagles	S	0	0	0.0	0	0	0	0	0	0.0	0	0	L	10-21
10/31	at Bears	Р	2	36	18.0	21	0	0	0	0	0.0	0	0	L	10-20
11/06	Lions	S	3	87	29.0	32	0	0	0	0	0.0	0	0	L	16-22+
11/13	at Redskins	Р	2	44	22.0	26	0	0	0	0	0.0	0	0	L	20-26
11/20	Cardinals	S	1	104	104.0	104t	1	0	0	0	0.0	0	0	W	30-24
11/24	at Lions	S	1	20	20.0	20	0	0	0	0	0.0	0	0	L	13-16
12/01	Cowboys	P	3	80	26.7	35	0	1	1	0	0.0	0	0	L	15-17
12/11	at Jaguars	S	1	53	53.0	53	0	0	0	0	0.0	0	0	W	25-16
12/18	Colts	P	4	124	31.0	40	0	0	0	0	0.0	0	0	L	6-34
12/24	at Packers	S	0	0	0.0	0	0	0	0	0	0.0	0	0	L	25-38
01/01	Bears	P	1	35	35.0	35	0	0	0	0	0.0	0	0	W	38-10
2016 T	OTALS	16-8	25	792	31.7	104T	1			9	9.0	9	0	8-8	

^{+ -} Overtime

	CORDARI	RELLE F	PATTER	ISON'S	2015	GXG F	EGU	LAR-S	EAS	ON ST	ATIST	ics (VIKI	NGS	
				KICKOF	F RETUR	NS			Р	UNT RET	URNS				
DATE	OPPONENT	P/S	RET	YDS	AVG	LG	TD	NO	FC	YDS	AVG	LG	TD	W/L	SCORE
09/14	at 49ers	Р	1	21	21.0	21	0	0	0	0	0.0	0	0	L	3-20
09/20	Lions	P	2	62	31.0	33	0	0	0	0	0.0	0	0	W	26-16
09/27	Chargers	Р	2	53	26.5	32	0	0	0	0	0.0	0	0	W	31-14
10/04	at Broncos	S	2	34	17.0	20	0	0	0	0	0.0	0	0	L	20-23
10/18	Chiefs	Р	2	51	25.5	33	0	0	0	0	0.0	0	0	W	16-10
10/25	at Lions	P	4	107	26.8	30	0	0	0	0	0.0	0	0	W	28-19
11/01	at Bears	P	2	43	21.5	26	0	0	0	0	0.0	0	0	W	23-20
11/08	Rams	Р	3	75	25.0	42	0	0	0	0	0.0	0	0	W	21-18+
11/15	at Raiders	P	1	93	93.0	93t	1	0	0	0	0.0	0	0	W	30-14
11/22	Packers	Р	3	103	34.3	52	0	0	0	0	0.0	0	0	L	13-30
11/29	at Falcons	Р	0	0	0.0	0	0	0	0	0	0.0	0	0	W	20-10
12/06	Seahawks	P	5	198	39.6	101t	1	0	0	0	0.0	0	0	L	7-38
12/10	at Cardinals	Р	3	93	31.0	41	0	0	0	0	0.0	0	0	L	20-23
12/20	Bears	P	0	0	0.0	0	0	0	0	0	0.0	0	0	W	38-17
12/27	Giants	Р	1	16	16.0	16	0	0	0	0	0.0	0	0	W	49-17
01/03	at Packers	Р	1	70	70.0	70	0	0	0	0	0.0	0	0	W	20-13
2015 T	OTALS	16-1	32	1,019	31.8	101T	2	0	0	0	0.0	0	0	11-5	

^{+ -} Overtime

CORDARRELLE PATTERSON'S 2014 GXG REGULAR-SEASON STATISTICS (VIKINGS)

				KICKOF	F RETURN	٧S			P	UNT RET	URNS				
DATE	OPPONENT	P/S	RET	YDS	AVG	LG	TD	NO	FC	YDS	AVG	LG	TD	W/L	SCORE
09/07	at Rams	S	2	48	24.0	29	0	0	0	0	0.0	0	0	W	34-6
09/14	Patriots	S	1	23	23.0	23	0	0	0	0	0.0	0	0	L	7-30
09/21	at Saints	Р	4	120	30.0	43	0	0	0	0	0.0	0	0	L	9-20
09/28	Falcons	S	2	86	43.0	49	0	0	0	0	0.0	0	0	W	41-28
10/02	at Packers	S	3	59	19.7	27	0	0	0	0	0.0	0	0	L	10-42
10/12	Lions	S	1	15	15.0	15	0	0	0	0	0.0	0	0	L	3-17
10/19	at Bills	Р	3	40	13.3	24	0	0	0	0	0.0	0	0	L	16-17
10/26	at Buccaneers	S	3	79	26.3	31	0	0	0	0	0.0	0	0	W	19-13+
11/02	Redskins	S	3	70	23.3	32	0	0	0	0	0.0	0	0	W	29-26
11/16	at Bears	Р	1	21	21.0	21	0	0	0	0	0.0	0	0	L	13-21
11/23	Packers	Р	2	75	37.5	42	0	0	0	0	0.0	0	0	L	21-24
11/30	Panthers	Р	1	28	28.0	28	0	0	0	0	0.0	0	0	W	31-13
12/07	Jets	Р	4	86	21.5	29	0	0	0	0	0.0	0	0	W	30-24+
12/14	at Lions	P	2	74	37.0	51	0	0	0	0	0.0	0	0	L	14-16
12/21	at Dolphins	Р	2	47	23.5	29	0	0	0	0	0.0	0	0	L	35-37
12/28	Bears	Р	0	0	0.0	0	0	0	0	0	0.0	0	0	W	13-9
2014 T	OTALS	16-7	34	871	25.6	51	0	0	0	0	0.0	0	0	7-9	

+ - Overtime

	CORDARA	RELLE	PATTER	SON'S	2013	GXG R	EGU	LAR-S	EAS	ON ST	ATIST	ics (VIKII	NGS]
				KICKOF	F RETUR	NS			Р	UNT RET	URNS				
DATE	OPPONENT	P/S	RET	YDS	AVG	LG	TD	NO	FC	YDS	AVG	LG	TD	W/L	SCORE
09/08	at Lions	Р	2	54	27.0	30	0	0	0	0	0.0	0	0	L	24-34
09/15	at Bears	Р	3	149	49.7	105t	1	0	0	0	0.0	0	0	L	30-31
09/22	Browns	Р	2	59	29.5	30	0	0	0	0	0.0	0	0	L	27-31
09/29	Steelers	Р	5	144	28.8	42	0	0	0	0	0.0	0	0	W	34-27
10/13	Panthers	Р	0	0	0.0	0	0	0	0	0	0.0	0	0	L	10-35
10/21	at Giants	P	1	69	69.0	69	0	0	0	0	0.0	0	0	L	7-23
10/27	Packers	P	5	228	45.6	109t	1	0	0	0	0.0	0	0	L	31-44
11/03	at Cowboys	Р	4	105	26.3	45	0	0	0	0	0.0	0	0	L	23-27
11/07	Redskins	P	2	37	18.5	23	0	0	0	0	0.0	0	0	W	34-27
11/17	at Seahawks	S	4	117	29.3	35	0	0	0	0	0.0	0	0	L	20-41
11/24	at Packers	Р	4	126	31.5	57	0	0	0	0	0.0	0	0	T	26-26+
12/01	Bears	S	0	0	0.0	0	0	0	0	0	0.0	0	0	W	23-20+
12/08	at Ravens	S	4	111	27.8	42	0	0	0	0	0.0	0	0	L	26-29
12/15	Eagles	S	0	0	0.0	0	0	0	1	0	0.0	0	0	W	48-30
12/22	at Bengals	S	4	143	35.8	48	0	0	0	0	0.0	0	0	L	14-42
12/29	Lions	S	3	51	17.0	23	0	0	0	0	0.0	0	0	W	14-13
2013 T	OTALS	16-6	43	1,393	32.4	109T	2	0	1	0	0.0	0	0	5-10	

+ - Overtime

CORDARRELLE PATTERSON'S 2020 GXG POSTSEASON STATISTICS (BEARS)


				KICKOF	F RETURI	٧S			P	UNT RET	URNS				
DATE O	PPONENT	P/S	RET	YDS	AVG	LG	TD	NO	FC	YDS	AVG	LG	TD	W/L	SCORE
01/10 at	t Saints	Р	2	68	34.0	42	0	0	0	0	0.0	0	0	L	9-21
2020 TOT	ΓALS	1-0	2	68	34.0	42	0	0	0	0	0.0	0	0	0-1	

	CORDAI	RRELLE	PATTE	RSON	'S 201	8 GX	G PO	STSE/	ISON	STAT	ISTICS	(PA	rrio	TS)	
				KICKOF	F RETURN	15			Р	UNT RET	URNS				
DATE	OPPONENT	P/S	RET	YDS	AVG	LG	TD	NO	FC	YDS	AVG	LG	TD	W/L	SCORE
01/13	Chargers	Р	1	23	23.0	23	0	0	0	0	0.0	0	0	W	41-28
01/20	at Chiefs	Р	3	80	26.7	38	0	0	0	0	0.0	0	0	W	37-31+
02/03	at Rams	Р	1	38	38.0	38	0	0	0	0	0.0	0	0	W	13-3
2018 T	OTALS	3-0	5	141	28.2	38	0	0	0	0	0.0	0	0	3-0	

+ - Overtime

CORDARRELLE PATTERSON'S 2015 GXG POSTSEASON STATISTICS (VIKINGS)

				KICKOF	F RETURN	۱S			Р	UNT RET	URNS				
DATE	OPPONENT	P/S	RET	YDS	AVG	LG	TD	NO	FC	YDS	AVG	LG	TD	W/L	SCORE
01/10								0	0	0	0.0	0	0	L	9-10
2015 T	OTALS	1-0	3	65	21.7	34	0	0	0	0	0.0	0	0	0-1	



FALCONS (2022)

- » Punted three times for 137 yards (45.7 avg.) placing threeof-three pints inside the 20 in Week 13 vs. Pittsburgh.
- Punted three times for 122 yards (40.7 net avg.) and did not allow a single return vs. Washington in Week 12.
- » Punted three times for 139 yards (46.3 avg.), placing oneof-three punts inside the 20 in Week 11 against Chicago.
- Punted five times for 174 yards (34.8 avg), placing two-offive punts inside the 20 in Week 10 vs. Carolina.
- Punted four times for 204 yards (51.0 net avg.) including a long of 57 yards in Week 9 vs. LA Chargers.
- Pinion punted four times for 210 yards (52.5 net avg.), placing three-of-four punts inside the 20 in Week 8 against Carolina. Pinion's 52.5 net punting average was the fourth-highest average of his career.
- Punted six times for 282 yards (47.0 gross avg; 40.3 net avg.) including one inside the 20-yard line in Week 7 against Cincinnati.
- Punted five times for 215 yards (43.0 gross avg.; 36.0 net avg.), including three inside the 20-yard line and one at the one-yard line in Week 6 vs. San Francisco.
- Punted six times for 290 yards (48.3 gross avg; 41.7 net), including three inside the 20-yard line in Week 5 against Tampa Bay.
- » Punted three times for 153 yards (51.0 net avg.) in Week 4 vs. Cleveland.
- Punted once for 73 yards (53 net avg.) in Week 3 vs. Seattle, marking the longest punt of Pinion's career and the third-longest punt in franchise history.
- » Punted one time for 44 yards in Week 2 vs. LA Rams.
- Punted four times for 180 yards and averaged 42.0 net yards per punt with two kicks downed inside the 20-yard line vs. New Orleans in Week 1.

CAREER

- Appeared in 111 games over seven seasons with the 49ers and Buccaneers and averaged 43.7 yards per punt (39.6 net avg.) on 502 punts, including 173 inside the 20-yard line before being signed by the Falcons.
- Played in 15 games for Tampa Bay last season and averaged 42.5 yards per punt on 56 punts, including 23 inside the 20-yard-line.
- Earned NFC Special Teams Player of the Week in Week 1 in 2021.
- Won Super Bowl LV as a member of the Buccaneers in 2020.
- Set an NFL single-season record in 2019 with 88 touchbacks on kickoffs. Posted the second-most ever touchbacks in 2020, with 85.

COLLEGE

- » Played three seasons (2012-14) at the University of Clemson.
- » Appeared in 34 games for the Tigers and punted 140 times for 5,754 yards (41.1 average), with 55 punts inside the 20 and a 39.2 net average.
- Declared for the NFL Draft following his junior season at Clemson.

PERSONAL

- » Attended Northwest Cabarrus High School (Concord, North Carolina), where he earned USA Today High School All-American honors.
- » Born Bradley Alexander Pinion on June 1, 1994, in Mecklenburg, North Carolina.

TRANSACTIONS

- » Originally selected by the San Francisco 49ers in the fifth round (165th overall) of the 2015 NFL Draft.
- Signed by the Tampa Bay Buccaneers as an unrestricted free agent on March 13, 2019.
- » Released by Tampa Bay on June 22, 2022.
- » Signed by the Atlanta Falcons on June 30, 2022.

	REGL	JLAR	SEASO	N COMPARI	SON: PUN1	TING - NEW	ORLEANS	SAINTS	
DATE	OPP	W/L	GP/GS	NO.	YDS.	AVG.	ТВ	120	LG
11/6/16	SF vs. NO	L	Р	2	85	42.5	0	0	51
10/6/19	TB @ NO	L	Р	6	263	43.8	0	2	48
11/17/19	TB vs. NO	L	Р	3	129	43.0	0	1	46
9/13/20	TB @ NO	L	Р	5	236	47.2	0	0	59
11/8/20	TB vs. NO	L	P	4	161	40.3	0	0	49
10/31/21	TB @ NO	L	Р	3	126	42.0	0	2	54
12/19/21	TB vs. NO	L	Р	8	336	42.0	0	3	53
9/11/22	ATL vs. NO	L	Р	4	180	45.0	0	2	51
TOTALS		0/8	8/0	35	1,516	43.3	0	10	59

	Pi	DSTSE	ASON	COMPARISO	IN: PUNTIN	IG - NEW OF	ILEANS SA	LINTS	
DATE	OPP	W/L	GP/GS	NO.	YDS.	AVG.	ТВ	120	LG
1/17/21	TB @ NO	W	Р	4	183	45.8	0	2	48
TOTALS		1/0	1/0	4	183	45.8	0	2	48

		BRA	DLEY P	INION'S	NFL RE	GULAR	SEASO	IN PUNTI	NG STA	TISTI	CS		
DATE	TEAM	GP	NO.	YDS.	AVG.	OPP. RET.	YDS.	NET YDS.	AVG.	ТВ	IN20	LG	BK
2022	Falcons	13	48	2,223	46.3	19	209	1,974	41.1	2	17	73	0
2021	Buccaneers	15	56	2,378	42.5	21	162	2,176	38.9	2	23	65	0
2020	Buccaneers	16	55	2,486	45.2	23	236	2,210	40.2	2	19	62	0
2019	Buccaneers	16	57	2,464	43.2	25	222	2,182	38.3	3	19	63	0
2018	49ers	16	68	2,973	43.7	23	195	2,698	39.1	4	22	64	1
2017	49ers	16	75	3,255	43.4	29	138	3,097	41.3	1	31	59	0
2016	49ers	16	100	4,402	44.0	37	345	3,977	39.8	4	28	65	0
2015	49ers	16	91	3,969	43.6	40	282	3,587	39.4	5	31	62	0
NFL TC	TALS	124	550	24,150	43.9	217	1,789	21,901	39.7	23	190	73	1

		В	RADLEY	PINION	'S NFL F	POSTSE	ASON	PUNTIN	G STAT	ISTICS	5		
DATE	TEAM	GP	NO.	YDS.	AVG.	OPP. RET.	YDS.	NET YDS.	AVG.	ТВ	IN20	LG	ВK
2021	Buccaneers	2	11	553	50.3	8	95	438	39.8	1	3	61	0
2020	Buccaneers	4	13	540	41.5	4	61	479	36.8	0	7	53	0
NFL TO	TALS	6	24	1,093	45.5	12	156	917	38.2	1	10	61	0

	BRADLEY PINION'S SING	SLE-GAME HIGHS: P	UNTER
Punts	9 vs. Seattle Seahawks, Nov 26, 2017 9 at Los Angeles Rams, Dec 24, 2016 3 more at 9.	Net Punting Avg	53.7 vs. Los Angeles Chargers, Oct 04, 2020 53.0 at Seattle Seahawks, Sep 25, 2022
Gross Punting Yard	s 433 at Chicago Bears, Dec 06, 2015 412 at St. Louis Rams, Nov 01, 2015 390 vs. Seattle Seahawks, Oct 22, 2015	Longest Punts	48.7 vs. Cleveland Browns, Oct 02, 2022 73 at Seattle Seahawks, Sep 25, 2022 65 vs. Dallas Cowboys, Sep 09, 2021
Gross Punting Avg	73.0 at Seattle Seahawks, Sep 25, 2022 57.0 vs. Los Angeles Chargers, Oct 04, 2020 54.7 vs. Oakland Raiders, Nov 01, 2018	Inside the 20	65 vs. Dallas Cowboys, Oct 02, 2016 4 at Arizona Cardinals, Oct 28, 2018 4 vs. Seattle Seahawks, Nov 26, 2017
Net Punting Yards	394 at St. Louis Rams, Nov 01, 2015 379 vs. Seattle Seahawks, Oct 22, 2015 341 at Chicago Bears, Dec 06, 2015	Special Teams Tackles	4 more at 4. s 1 vs. Los Angeles Chargers, Oct 04, 2020 1 at Tennessee Titans, Oct 27, 2019 4 more at 1.

BRADLEY PINION'S SINGLE-GAME HIGHS - POSTSEASON: PUNTER

Punts 7 vs. Philadelphia Eagles, Jan 16, 2022 4 vs. Los Angeles Rams, Jan 23, 2022

4 vs. Kansas City Chiefs, Feb 07, 2021 ...1 more at 4.

Gross Punting Yards 341 vs. Philadelphia Eagles, Jan 16, 2022 212 vs. Los Angeles Rams, Jan 23, 2022

183 at New Orleans Saints, Jan 17, 2021 53.0 vs. Los Angeles Rams, Jan 23, 2022 Gross Punting Avg 48.7 vs. Philadelphia Eagles, Jan 16, 2022 45.8 at New Orleans Saints, Jan 17, 2021

Net Punting Yards 306 vs. Philadelphia Eagles, Jan 16, 2022 150 vs. Kansas City Chiefs, Feb 07, 2021 132 vs. Los Angeles Rams, Jan 23, 2022

Net Punting Avg

Inside the 20

43.7 vs. Philadelphia Eagles, Jan 16, 2022 42.3 at Washington Football Team, Jan 09, 2021 37.5 vs. Kansas City Chiefs, Feb 07, 2021 **Longest Punts**

61 vs. Philadelphia Eagles, Jan 16, 2022 57 vs. Los Angeles Rams, Jan 23, 2022 53 at Washington Football Team, Jan 09, 2021

3 vs. Philadelphia Eagles, Jan 16, 2022 2 at Green Bay Packers, Jan 24, 2021 2 at New Orleans Saints, Jan 17, 2021 ...1 more at 2.

Special Teams Tackles 1 vs. Kansas City Chiefs, Feb 07, 2021

	BRAD	LEY P	INION'	S 202	2 GXG	REGU	LAR-S	EASOI	N STA	rist	ICS (F	ALC	DNS)	
						OPP.		NET							
DATE	OPPONENT		NO.	YDS.	AVG.	RET.	YDS.	YDS.	AVG	ТВ	IN20	LG	BK	W/L	SCORE
09/11	Saints	Р	4	180	45.0	1	12	168	42.0	0	2	51	0	L	26-27
09/18	at Rams	Р	1	44	44.0	1	-1	45	45.0	0	0	44	0	L	27-31
09/25	at Seahawks	Р	1	73	73.0	0	0	53	53.0	1	0	73	0	W	27-23
10/02	Browns	Р	3	153	51.0	2	7	146	48.7	0	0	54	0	W	23-20
10/09	at Buccaneers	Р	6	290	48.3	2	40	250	41.7	0	3	62	0	L	15-21
10/16	49ers	Р	5	215	43.0	1	35	180	36.0	0	3	52	0	W	28-14
10/23	at Bengals	Р	6	282	47.0	3	40	242	40.3	0	1	52	0	L	17-35
10/30	Panthers	Р	4	210	52.5	4	46	164	41.0	0	1	60	0	W	37-34+
11/06	Chargers	Р	4	204	51.0	3	29	175	43.8	0	0	57	0	L	17-20
11/10	at Panthers	Р	5	174	34.8	0	0	174	34.8	0	2	43	0	L	15-25
11/20	Bears	Р	3	139	46.3	0	0	119	39.7	1	1	50	0	W	27-24
11/27	at Commanders	Р	3	122	40.7	0	0	122	40.7	0	1	48	0	L	13-19
12/04	Steelers	Р	3	137	45.7	2	1	136	45.3	0	3	54	0	L	16-19
2022 T	OTALS	13	48	2,223	46.3	19	209	1,974	41.1	2	17	73	0	5-8	

^{+ -} Overtime

	BRADL	EY PIN	ION'S	2021 0	XG RE	GULA	R-SEA	SON S	TATIS	TICS	s (BUC	CAN	EER	IS)	
DATE	OPPONENT		NO.	YDS.	AVG.	OPP. RET.	YDS.	NET YDS.	AVG	ТВ	IN20	LG	ВК	W/L	SCORE
09/09	Cowboys	Р	4	197	49.3	2	14	183	45.8	0	3	65	0	W	31-29
09/19	Falcons	Р	4	189	47.3	2	11	178	44.5	0	2	57	0	W	48-25
09/26	at Rams	Р	4	145	36.3	1	9	136	34.0	0	1	53	0	L	24-34
10/03	at Patriots	Р	4	170	42.5	2	17	133	33.3	1	0	55	0	W	19-17
10/10	Dolphins	Р	1	41	41.0	0	0	41	41.0	0	1	41	0	W	45-17
10/14	at Eagles	Р	3	127	42.3	1	0	127	42.3	0	2	44	0	W	28-22
10/24	Bears	Р	4	161	40.3	2	13	128	32.0	1	1	49	0	W	38-3
10/31	at Saints	Р	3	126	42.0	1	12	114	38.0	0	2	54	0	L	27-36
11/14	at Football Team	Р	3	124	41.3	1	10	114	38.0	0	2	46	0	L	19-29
11/22	Giants	Р	3	136	45.3	0	0	136	45.3	0	2	55	0	W	30-10
11/28	at Colts	Р	4	164	41.0	3	22	142	35.5	0	1	55	0	W	38-31
12/05	at Falcons	Р	3	133	44.3	1	7	126	42.0	0	2	60	0	W	30-17
12/12	Bills	Р	5	196	39.2	2	9	187	37.4	0	1	55	0	W	33-27+
12/19	Saints	Р	8	336	42.0	3	38	298	37.3	0	3	53	0	L	0-9
12/26	at Panthers					C	N INACT	TIVE LIST						W	32-6
01/02	at Jets						DID NO	TPLAY						W	28-24
01/09	Panthers	Р	3	133	44.3	0	0	133	44.3	0	0	46	0	W	41-17
2021 T	OTALS	15	56	2,378	42.5	21	162	2,176	38.9	2	23	65	0	13-4	

^{+ -} Overtime

	BRADLEY	/ PIN	ION'S :	2020 (GXG RI	EGULA	R-SE/	ASON S	STATIS	STIC	s (BUC	CAN	IEEF	151	
DATE	OPPONENT		NO.	YDS.	AVG.	OPP. RET.	YDS.	NET YDS.	AVG	ТВ	IN20	LG		W/L	SCORE
09/13	at Saints	Р	5	236	47.2	4	59	177	35.4	0	0	59	0	L	23-34
09/20	Panthers	Р	4	168	42.0	2	-1	169	42.3	0	2	49	0	W	31-17
09/27	at Broncos	Р	5	219	43.8	0	0	199	39.8	1	3	58	0	W	28-10
10/04	Chargers	Р	3	171	57.0	1	10	161	53.7	0	2	58	0	W	38-31
10/08	at Bears	Р	3	140	46.7	1	6	134	44.7	0	1	56	0	L	19-20
10/18	Packers	Р	5	192	38.4	0	0	192	38.4	0	1	47	0	W	38-10
10/25	at Raiders	Р	3	128	42.7	0	0	128	42.7	0	1	49	0	W	45-20
11/02	at Giants	Р	3	126	42.0	1	11	115	38.3	0	1	49	0	W	25-23
11/08	Saints	Р	4	161	40.3	3	30	131	32.8	0	0	49	0	L	3-38
11/15	at Panthers	Р	0	0	0.0	0	0	0	0.0	0	0	0	0	W	46-23
11/23	Rams	Р	5	245	49.0	2	4	221	44.2	1	2	59	0	L	24-27
11/29	Chiefs	Р	4	208	52.0	4	20	188	47.0	0	1	62	0	L	24-27
12/13	Vikings	Р	3	151	50.3	2	15	136	45.3	0	1	61	0	W	26-14
12/20	at Falcons	Р	5	209	41.8	1	4	205	41.0	0	3	52	0	W	31-27
12/26	at Lions	Р	3	132	44.0	2	78	54	18.0	0	1	49	0	W	47-7
01/03	Falcons	Р	0	0	0.0	0	0	0	0.0	0	0	0	0	W	44-27
2020 T	OTALS	16	55	2,486	45.2	23	236	2,210	40.2	2	19	62	0	11-5	

	BRADL	EY PIN	ION'S	2019 6	XG RE	GULA	R-SEA	SON S	TATIS	TIC	s (BUC	CAN	EEF	lS)	
						OPP.		NET							
DATE	OPPONENT		NO.	YDS.	AVG.	RET.	YDS.	YDS.	AVG	TB	IN20	LG	BK	W/L	SCORE
09/08	49ers	Р	2	42	21.0	0	0	42	21.0	0	1	39	0	L	17-31
09/12	at Panthers	Р	6	295	49.2	4	39	256	42.7	0	2	63	0	W	20-14
09/22	Giants	Р	4	179	44.8	1	13	146	36.5	1	1	49	0	L	31-32
09/29	at Rams	Р	2	88	44.0	0	0	68	34.0	1	0	46	0	W	55-40
10/06	at Saints	Р	6	263	43.8	3	8	255	42.5	0	2	48	0	L	24-31
10/13	Panthers	Р	6	267	44.5	1	10	257	42.8	0	1	49	0	L	26-37
10/27	at Titans	Р	3	129	43.0	0	0	129	43.0	0	2	50	0	L	23-27
11/03	at Seahawks	Р	4	161	40.3	2	15	146	36.5	0	1	45	0	L	34-40+
11/10	Cardinals	Р	3	142	47.3	1	2	140	46.7	0	2	49	0	W	30-27
11/17	Saints	Р	3	129	43.0	3	32	97	32.3	0	1	46	0	L	17-34
11/24	at Falcons	Р	4	175	43.8	3	8	167	41.8	0	3	54	0	W	35-22
12/01	at Jaguars	Р	4	193	48.3	2	48	125	31.3	1	0	63	0	W	28-11
12/08	Colts	Р	2	91	45.5	2	34	57	28.5	0	0	46	0	W	38-35
12/15	at Lions	Р	3	109	36.3	0	0	109	36.3	0	2	40	0	W	38-17
12/21	Texans	Р	2	81	40.5	1	10	71	35.5	0	1	42	0	L	20-23
12/29	Falcons	Р	3	120	40.0	2	3	117	39.0	0	0	46	0	L	22-28+
2019 T	OTALS	16	57	2,464	43.2	25	222	2,182	38.3	3	19	63	0	7-9	
+ - Overt	ime														

	BF	RADLEY	PINION	'S 20:	21 GXG	POST	SEAS	DN ST	ATIST	ics (BUCC	ANE	RS]		
DATE	OPPONEN	T	NO.	YDS.	AVG.	OPP. RET.	YDS.	NET YDS.	AVG	ТВ	IN20	LG	ВK	W/L	SCORE
01/16	Eagles	Р	7	341	48.7	5	35	306	43.7	0	3	61	0	W	31-15
01/23	Rams	Р	4	212	53.0	3	60	132	33.0	1	0	57	0	L	27-30
2021 T	OTALS	2	11	553	50.3	8	95	438	39.8	1	3	61	0	1-1	
	BR	ADLEY	PINION	'S 202	20 GXG	POST	SEAS	ON ST	ATIST	ICS ((BUCC	ANE	ERS		
DATE	OPPONEN	Т	NO.	YDS.	AVG.	OPP. RET.	YDS.	NET YDS.	AVG	ТВ	IN20	LG	ВK	W/L	SCORE
01/09	at Football Team	Р	3	127	42.3	0	0	127	42.3	0	2	53	0	W	31-23
01/17	at Saints	P	4	183	45.8	3	61	122	30.5	0	2	48	0	W	30-20
01/04	at Packers	Р	2	80	40.0	0	0	80	40.0	0	2	46	0	W	31-26
01/24	at i acitois														
. ,	Chiefs	Р	4	150	37.5	1	0	150	37.5	0	1	40	0	W	31-9



MYCDI

Tight End

BIRTHDATE 03/24/92 HEIGHT 6'2"

WEIGHT 258 LBS NEL EXP.

ACQUIRED

7 YRS

PS-'22

HOMETOWN

SOUTH BEND. IND.

SOUTHERN ILLINOIS

FALCONS (2022)

- Tallied one reception for seven yards (7.0 avg.) and one touchdown, his third of the season and 10th of his career in Week 13 vs. Pittsburgh.
- Recorded two receptions for nine yards (4.5 avg.) and one touchdown, his second of the season and ninth of his career, vs. Washington in Week 12.
- Finished with one reception for 17 yards in Week 11 against Chicago.
- Tallied one reception for 6 yards in Week 10 vs. Carolina.
- Finished with one reception for 6 yards in Week 9 vs. LA Chargers.
- Contributed on offense in Weeks 7-8.
- Recorded a two-yard touchdown reception, his first as a Falcon, in Week 6 vs. San Francisco.
- Made Falcons debut and contributed on offense in Week 5 against Tampa Bay.

CAREER

- Tallied 46 receptions for 488 yards (10.6 avg.) and seven touchdowns in 79 games (27 starts) for the Vikings, Bears, Texans and Titans before being signed by the Falcons
- Set career highs for receptions (14), receiving yards (145) and touchdown receptions (three) in 16 games (nine starts) for the Titans in 2021.
- Appeared in 11 games (four starts) for Tennessee in 2020 and caught five passes for 49 yards (9.8 avg.) and two touchdowns.
- Totaled six receptions for 90 yards (15.0 avg.) and one touchdown in 16 games (career-high 10 starts) for

Tennessee in 2019.

- Caught nine passes for 102 yards (11.3 avg.) and one touchdown in 15 games (one start) for Tennessee in 2018.
- Tallied 12 receptions for 102 yards in 21 games over his first three seasons in the NFL with the Vikings, Bears and

COLLEGE

- » Played four seasons (2011-14) at Southern Illinois University in Carbondale, III.
- Named the best tight end in the history of the Missouri Valley Football Conference as part of the conference's 30year ánniversary.
- Finished his career as the Missouri Valley Football Conferences' all-time leader in career receptions (211) receiving yards (2,601) and receiving touchdowns (25) among tight ends.
- Named a consensus First-Team All-American following the 2013 and 2014 seasons.
- Twice named the CFPA's FCS Tight End of the Year (2013, 2014)
- Holds the Southern Illinois career record for receptions with 221
- Holds the Southern Illinois single-season record for receptions with 81.

PERSONAL

- Attended Kirkwood High School in Kirkwood, Mo.
- Named all-conference three times as a defensive end and as a tight end as a senior.
- Played volleyball, track and field and basketball in high school, leading his basketball team to a 2008-09 district

TRANSACTIONS

- Selected by the Minnesota Vikings in the fifth round (143rd overall) of the 2015 NFL Draft.
- Released by Minnesota on Nov. 8, 2016.
- Signed to the Vikings practice squad on Nov. 10, 2016.
- Signed to the Chicago Bears active roster on Dec. 13, 2016.
- Released by Chicago on Sept. 2, 2017.
- Signed to the Buffalo Bills practice squad on Sept. 4, 2017.
- Released from the Bills practice squad on Sept. 14, 2017.
- Signed to the Houston Texans pratice squad on Sept. 16, 2017.

- » Signed to Houston's active roster on Dec. 5, 2017.
- » Released by the Texans on Sept. 2, 2018.
- » Signed to Houston's practice squad on Sept. 4, 2018.
- » Signed to the Tennessee Titans active roster on Sept. 10, 2018.
- » Signed by the Titans as an unrestricted free agent on March 24, 2020.
- » Signed by the San Francisco 49ers as an unrestricted free agent on June 2, 2021.
- » Released by the 49ers on Aug. 31, 2021.
- » Signed to the Titans practice squad on Sept. 3, 2021.
- » Signed to Tennessee's active roster on Sept. 11, 2021.
- » Signed by the Atlanta Falcons on Aug. 8, 2022.
- » Released by the Falcons on Aug. 30, 2022.
- » Signed to Atlanta's practice squad on Aug. 31, 2022.
- » Signed to the Falcons active roster on Oct. 18, 2022.

	REGU	LAR S	SEASO	N COMPA	RISON: RI	CEIVING -	NEW DI	RLEANS	SAINTS	
DATE	OPP	W/L	GP/GS	REC	YDS.	AVG.	TD	LG	TGTS	YAC
12/22/19	TEN vs. NO	L	S	2	15	7.5	0	10	2	11
11/14/21	TEN vs. NO	W	S	1	2	2.0	1	2t	1	0
TOTALS		1/1	2/2	3	17	5.7	1	2t	3	11

	MYC	DLE PRUI	TT'S I	NFL RE	GULAR	SEASOI	N RUSI	ling/	RECEIV	ING ST	ATISTIC	S	
					REC	EIVING				RUS	HING		
DATE	TEAM	GP	GS	NO.	YDS.	AVG.	LG	TD	NO.	YDS.	AVG.	LG	TD
2022	Falcons	9	3	7	47	6.7	17	3	0	0	0.0	0	0
2021	Titans	15	8	14	145	10.4	22	3	0	0	0.0	0	0
				W	ent from S	an Francisc	o to Tenn	essee.					
2021	49ers	0	0	0	0	0.0	0	0	0	0	0.0	0	0
2021	TOTAL	15	8	14	145	10.4	22	3	0	0	0.0	0	0
2020	Titans	11	4	5	49	9.8	22t	2	0	0	0.0	0	0
2019	Titans	16	10	6	90	15.0	42	1	0	0	0.0	0	0
2018	Titans	15	1	9	102	11.3	27	1	0	0	0.0	0	0
					Went from	n Houston t	o Tennes	see.					
2018	Texans	0	0	0	0	0.0	0	0	0	0	0.0	0	0
2018	TOTAL	15	1	9	102	11.3	27	1	0	0	0.0	0	0
2017	Texans	1	0	0	0	0.0	0	0	0	0	0.0	0	0
					Went fro	om Buffalo	to Housto	n.					
2017	Bills	0	0	0	0	0.0	0	0	0	0	0.0	0	0
2017	TOTAL	1	0	0	0	0.0	0	0	0	0	0.0	0	0
2016	Bears	2	0	1	6	6.0	6	0	0	0	0.0	0	0
					Went fron	n Minnesot	a to Chica	igo.					
2016	Vikings	2	0	1	7	7.0	7	0	0	0	0.0	0	0
2016	TOTAL	4	0	2	13	6.5	7	0	0	0	0.0	0	0
2015	Vikings	16	3	10	89	8.9	32	0	0	0	0.0	0	0
NFL TO	OTALS	87	29	53	535	10.1	42	10	0	0	0.0	0	0

	M,	YCOLE PF	fUITT'	S NFL I	POSTSE	ASON F	RUSHII	NG/RE	CEIVIN	G STAT	ISTICS		
					REC	EIVING				RU:	SHING		
DATE	TEAM	GP	GS	NO.	YDS.	AVG.	LG	TD	NO.	YDS.	AVG.	LG	TD
2021	Titans	0	0	0	0	0.0	0	0	0	0	0.0	0	0
2020	Titans	1	0	0	0	0.0	0	0	0	0	0.0	0	0
2019	Titans	3	1	4	28	7.0	15	0	0	0	0.0	0	0
2015	Vikings	1	1	2	22	11.0	18	0	0	0	0.0	0	0
NFL TO	TALS	5	2	6	50	8.3	18	0	0	0	0.0	0	0

		MYCOLE	RUITT'	S NFL RE	GULA	R SEAS	SON RE	TURN !	STATIST	ics		
			KICKOFF	RETURNS					PUNT RETU	JRNS		
DATE	TEAM	RET.	YDS.	AVG.	LG	TD	NO.	FC	YDS.	AVG.	LG	TD
2022	Falcons	0	0	0.0	0	0	0	0	0	0.0	0	0
2021	Titans	0	0	0.0	0	0	0	0	0	0.0	0	0
				Went from	San Fran	icisco to T	Tennessee.					
2021	49ers	0	0	0.0	0	0	0	0	0	0.0	0	0
2021	TOTAL	0	0	0.0	0	0	0	0	0	0.0	0	0
2020	Titans	0	0	0.0	0	0	0	0	0	0.0	0	0
2019	Titans	0	0	0.0	0	0	0	0	0	0.0	0	0
2018	Titans	0	0	0.0	0	0	0	0	0	0.0	0	0
				Went fr	om Houst	on to Ten	nessee.					
2018	Texans	0	0	0.0	0	0	0	0	0	0.0	0	0
2018	TOTAL	0	0	0.0	0	0	0	0	0	0.0	0	0
2017	Texans	0	0	0.0	0	0	0	0	0	0.0	0	0
				Went	from Buff	alo to Ho	uston.					
2017	Bills	0	0	0.0	0	0	0	0	0	0.0	0	0
2017	TOTAL	0	0	0.0	0	0	0	0	0	0.0	0	0
2016	Bears	0	0	0.0	0	0	0	0	0	0.0	0	0
				Went fr	om Minne	esota to C	Chicago.					
2016	Vikings	0	0	0.0	0	0	0	0	0	0.0	0	0
2016	TOTAL	0	0	0.0	0	0	0	0	0	0.0	0	0
2015	Vikings	1	12	12.0	12	0	0	0	0	0.0	0	0
NFL TO	TALS		12	12.0	12	0	0	0	0	0.0	0	0

		MYCOL	E PRUIT	T'S NFL	POST!	SEASO	N RETU	RN ST	ATISTIC	S		
			KICKOFI	F RETURNS				PUNT RETU	JRNS			
DATE	TEAM	RET.	YDS.	AVG.	LG	TD	NO.	FC	YDS.	AVG.	LG	TD
2021	Titans	0	0	0.0	0	0	0	0	0	0.0	0	0
2020	Titans	0	0	0.0	0	0	0	0	0	0.0	0	0
2019	Titans	0	0	0.0	0	0	0	0	0	0.0	0	0
2015	Vikings	0	0	0.0	0	0	0	0	0	0.0	0	0
NFL TC	TALS	0	0	0.0	0	0	0	0	0	0.0	0	0

MYCOLE PRUITT'S SINGLE-GAME HIGHS: RUSHING/RECEIVING

	MIYGULE PRUITES SINGLE-L	AIVIE HIGHS: KUSHING	/KEGEIVING
Receptions	3 at Seattle Seahawks, Sep 19, 2021 2 at Washington Commanders, Nov 27, 2022 2 at Indianapolis Colts, Oct 31, 2021 9 more at 2.	Kickoff Returns Kickoff Return Yards Longest Kickoff Return Special Teams Tackles	1 at Oakland Raiders, Nov 15, 2015 12 at Oakland Raiders, Nov 15, 2015 12 at Oakland Raiders, Nov 15, 2015 1 at New York Jets, Oct 03, 2021
Receiving Yards	43 at Seattle Seahawks, Sep 19, 2021 42 at Oakland Raiders, Dec 08, 2019 36 at Arizona Cardinals, Dec 10, 2015	Most TDs	1 at Carolina Panthers, Nov 03, 2019 4 more at 1. 2 vs. Cleveland Browns, Dec 06, 2020
	14.3 at Seattle Seahawks, Sep 19, 2021 6 42 at Oakland Raiders, Dec 08, 2019 32 at Arizona Cardinals, Dec 10, 2015		1 vs. Pittsburgh Steelers, Dec 04, 2022 1 at Washington Commanders, Nov 27, 2022 7 more at 1.
Receiving TDs	27 vs. Washington Redskins, Dec 22, 2018 1 at Washington Commanders, Nov 27, 2022 1 vs. San Francisco 49ers, Oct 16, 20227 more at 1.	Longest Own Fumble Retu	rn 3 vs. Cleveland Browns, Dec 06, 2020
All-Purpose Yards	43 at Seattle Seahawks, Sep 19, 2021 42 at Oakland Raiders, Dec 08, 2019 36 at Arizona Cardinals, Dec 10, 2015		
	MYCOLE PRUITT'S SINGLE-GAN	NE HIGHS - POSTSE	ASON: RECEIVING
Receptions	2 at New England Patriots, Jan 04, 2020	Longest Reception	s 18 vs. Seattle Seahawks, Jan 10, 2016

	42 at Oakland Raiders, Dec 08, 2019 36 at Arizona Cardinals, Dec 10, 2015		
	MYCOLE PRUITT'S SINGLE-GAME	HIGHS - POSTSE	ASON: RECEIVING
Receptions	2 at New England Patriots, Jan 04, 2020 2 vs. Seattle Seahawks, Jan 10, 2016 1 at Kansas City Chiefs, Jan 19, 2020 1 more at 1.	,	s 18 vs. Seattle Seahawks, Jan 10, 2016 15 at Baltimore Ravens, Jan 11, 2020 9 at Kansas City Chiefs, Jan 19, 2020
Receiving Yards	1 more at 1. 5 22 vs. Seattle Seahawks, Jan 10, 2016 15 at Baltimore Ravens, Jan 11, 2020 9 at Kansas City Chiefs, Jan 19, 2020	All-Purpose Yards	22 vs. Seattle Seahawks, Jan 10, 2016 15 at Baltimore Ravens, Jan 11, 2020 9 at Kansas City Chiefs, Jan 19, 2020

MYCOLE PRUITT'S 2022 GXG REGULAR-SEASON STATISTICS (FALCONS) RECEIVING RUSHING TD W/L SCORE DATE OPPONENT P/S YDS. YDS. 09/11 Saints PRACTICE SQUAD 26-27 09/18 at Rams PRACTICE SQUAD L 27-31 09/25 at Seahawks PRACTICE SOUAD W 27-23 10/02 Browns PRACTICE SOUAD W 23-20 10/09 at Buccaneers PRACTICE SQUAD 15-21 L Р 2 2.0 0 0 0.0 0 10/16 49ers 1 2t 1 Λ W 28-14 10/23 at Bengals S 0 0 0.0 0 0 0 0 0.0 0 0 L 17-35 37-34+ 10/30 Panthers Ρ 0 0 0.0 0 0 0 0 0.0 0 0 W 11/06 Chargers Ρ 1 6 6.0 6 0 0 0 0.0 0 0 L 17-20 11/10 at Panthers 6 6.0 6 0 0 0 0.0 0 0 15-25 1 11/20 Bears Р 1 17 17.0 17 0 0 0 0.0 0 0 W 27-24 0 0 0 0 2 9 4.5 5 0.0 13-19 11/27 at S 1 1 Commanders 12/04 Steelers S 7.0 7t 0 0 0.0 0 0 16-19

3

47

8-3

2022 TOTALS + - Overtime

	MYCOL	E PRU	ITT'S 20	21 GX	G REGU	LAR-S	EASC	IN STA	TISTIC	S (49E	RS/T	ITAN	15)	
				REC	EIVING				RU:	SHING				
DATE	OPPONENT	P/S	NO.	YDS.	AVG.	LG	TD	NO.	YDS.	AVG.	LG	TD	W/L	SCORE
09/12	at Lions					DI	D NOT	PLAY					W	41-33
						Went fro	om 49er	s to Titan	IS.					
09/19	at Seahawks	Р	3	43	14.3	22	0	0	0	0.0	0	0	W	33-30+
09/26	Colts	P	1	7	7.0	7	0	0	0	0.0	0	0	W	25-16
10/03	at Jets	S	1	14	14.0	14	0	0	0	0.0	0	0	L	24-27+
10/10	at Jaguars	Р	1	14	14.0	14t	1	0	0	0.0	0	0	W	37-19
10/18	Bills	Р	0	0	0.0	0	0	0	0	0.0	0	0	W	34-31
10/24	Chiefs	Р	2	27	13.5	22	1	0	0	0.0	0	0	W	27-3
10/31	at Colts	S	2	22	11.0	14	0	0	0	0.0	0	0	W	34-31+
11/07	at Rams	S	0	0	0.0	0	0	0	0	0.0	0	0	W	28-16
11/14	Saints	S	1	2	2.0	2t	1	0	0	0.0	0	0	W	23-21
11/21	Texans	S	0	0	0.0	0	0	0	0	0.0	0	0	L	13-22
11/28	at Patriots	Р	1	10	10.0	10	0	0	0	0.0	0	0	L	13-36
12/12	Jaguars	Р	1	5	5.0	5	0	0	0	0.0	0	0	W	20-0
12/19	at Steelers	S	1	1	1.0	1	0	0	0	0.0	0	0	L	13-19
12/23	49ers	S	0	0	0.0	0	0	0	0	0.0	0	0	W	20-17
01/02	Dolphins	S	0	0	0.0	0	0	0	0	0.0	0	0	W	34-3
01/09	at Texans					INJU	JRED RE	SERVE					W	28-25
2021 T	OTALS	15-8	14	145	10.4	22	3	0	0	0.0	0	0	13-4	

^{+ -} Overtime

0 5-8

0.0

	M	YCOLE P	RUITT'S	2020	GXG R	EGUL/	AR-SE	ASON	STATI	STICS	(TITA	NS)		
				REC	EIVING				RUS	HING				
DATE	OPPONENT	P/S	NO.	YDS.	AVG.	LG	TD	NO.	YDS.	AVG.	LG	TD	W/L	SCORE
09/14	at Broncos	S	1	1	1.0	1t	1	0	0	0.0	0	0	W	16-14
09/20	Jaguars	P	0	0	0.0	0	0	0	0	0.0	0	0	W	33-30
09/27	at Vikings	Р	2	16	8.0	10	0	0	0	0.0	0	0	W	31-30
10/13	Bills					DI	D NOT	PLAY					W	42-16
10/18	Texans					DI	D NOT	PLAY					W	42-36+
10/25	Steelers	S	0	0	0.0	0	0	0	0	0.0	0	0	L	24-27
11/01	at Bengals	S	0	0	0.0	0	0	0	0	0.0	0	0	L	20-31
11/08	Bears	Р	0	0	0.0	0	0	0	0	0.0	0	0	W	24-17
11/12	Colts						INACTI	VE					L	17-34
11/22	at Ravens					ONI	INACTI	VE LIST					W	30-24+
11/29	at Colts						INACTI	VE					W	45-26
12/06	Browns	S	1	22	22.0	22t	1	0	0	0.0	0	0	L	35-41
12/13	at Jaguars	Р	0	0	0.0	0	0	0	0	0.0	0	0	W	31-10
12/20	Lions	P	1	10	10.0	10	0	0	0	0.0	0	0	W	46-25
12/27	at Packers	Р	0	0	0.0	0	0	0	0	0.0	0	0	L	14-40
01/03	at Texans	Р	0	0	0.0	0	0	0	0	0.0	0	0	W	41-38
2020 T	OTALS	11-4	5	49	9.8	22T	2	0	0	0.0	0	0	11-5	

^{+ -} Overtime

	MY	COLE I	PRUITT'S	s 2019	GXG R	EGUL	AR-SE	ASON	STATI	STICS ([TITA	NS)		
				RECI	EIVING				RUS	HING				
DATE	OPPONENT	P/S	NO.	YDS.	AVG.	LG	TD	NO.	YDS.	AVG.	LG	TD	W/L	SCORE
09/08	at Browns	Р	0	0	0.0	0	0	0	0	0.0	0	0	W	43-13
09/15	Colts	S	0	0	0.0	0	0	0	0	0.0	0	0	L	17-19
09/19	at Jaguars	Р	0	0	0.0	0	0	0	0	0.0	0	0	L	7-20
09/29	at Falcons	Р	0	0	0.0	0	0	0	0	0.0	0	0	W	24-10
10/06	Bills	S	0	0	0.0	0	0	0	0	0.0	0	0	L	7-14
10/13	at Broncos	S	0	0	0.0	0	0	0	0	0.0	0	0	L	0-16
10/20	Chargers	S	0	0	0.0	0	0	0	0	0.0	0	0	W	23-20
10/27	Buccaneers	S	0	0	0.0	0	0	0	0	0.0	0	0	W	27-23
11/03	at Panthers	S	0	0	0.0	0	0	0	0	0.0	0	0	L	20-30
11/10	Chiefs	S	0	0	0.0	0	0	0	0	0.0	0	0	W	35-32
11/24	Jaguars	Р	1	20	20.0	20	0	0	0	0.0	0	0	W	42-20
12/01	at Colts	Р	0	0	0.0	0	0	0	0	0.0	0	0	W	31-17
12/08	at Raiders	S	1	42	42.0	42	0	0	0	0.0	0	0	W	42-21
12/15	Texans	S	0	0	0.0	0	0	0	0	0.0	0	0	L	21-24
12/22	Saints	S	2	15	7.5	10	0	0	0	0.0	0	0	L	28-38
12/29	at Texans	Р	2	13	6.5	12	1	0	0	0.0	0	0	W	35-14
2019 T	OTALS	16-10	6	90	15.0	42	1	0	0	0.0	0	0	9-7	

		MYCOL	E PRUIT	T'S 20	21 GXG	POS	TSE/	ISON S1	TATIST	ics (ti	TANS)			
	RECEIVING RUSHING														
DATE	OPPONENT	P/S	NO.	YDS.	AVG.	LG	TD	NO.	YDS.	AVG.	LG	TD	W/L	SCORE	
01/22	Bengals					INJ	URED	RESERVE					L	16-19	
2021 T	OTALS	0-0	0	0	0.0	0	0	0	0	0.0	0	0	0-1		

	ı	/YCOLI	E PRUIT	T'S 20	20 GXC	POS	TSE/	ASON S	TATIST	ICS (TI	TANS	i)			
	RECEIVING RUSHING														
DATE	OPPONENT	P/S	NO.	YDS.	AVG.	LG	TD	NO.	YDS.	AVG.	LG	TD	W/L	SCORE	
01/10	Ravens	Р	0	0	0.0	0	0	0	0	0.0	0	0	L	13-20	
2020 T	OTALS	1-0	0	0	0.0	0	0	0	0	0.0	0	0	0-1		

MYCOLE PRUITT'S 2019 GXG POSTSEASON STATISTICS (TITANS) RECEIVING RUSHING YDS. AVG. TD NO. AVG. TD W/L SCORE DATE OPPONENT P/S 01/04 at Patriots 2 4 2.0 0 0 0 0.0 0 0 W 20-13 S 15 15.0 15 0 01/11 at Ravens 1 0 0 0.0 0 0 W 28-12 01/19 at Chiefs Р 1 9 9.0 9 0 0 0 0.0 0 0 L 24-35 2019 TOTALS 4 28 7.0 15 0 0 0.0 0 0 2-1 0



HEIGHT

WEIGHT

NEL EXP.

ACQUIRED

08/31/99

6'4"

202 LBS

Rookie

D3a - '22

HOMETOWN

LOUISVILLE. KY.

CINCINNATI

FALCONS (2022)

» Active but did not play in Weeks 1-13.

COLLEGE

- The 6-foot-4, 215-pound quarterback was the AAC's offensive player of the year in back-to-back seasons and led Cincinnati to the College Football Playoff in his final
- » Ridder finished his career at Cincinnati with the third-most wins by a quarterback in college football history at 44 and the Bearcats posted a perfect 26-0 mark at home with Ridder under center.
- The Louisville native was a four-year starter and threw for 10,239 yards on 810-of-1,304 passing (62.1 percent) with 87 touchdowns and 28 interceptions in 50 career games. He also added 501 rushes for 2,180 yards and 28 scores on the ground.
- In 2021, Ridder captained the Bearcats to their secondstraight AAC championship and a No. 4 national ranking.
- He completed 251-of-387 passes for 3,334 yards and 30 touchdowns while adding 355 yards and six scores on the
- The AAC leader in total touchdowns (113) finished eighth in Heisman Trophy voting and as a finalist for the Johnny Unitas Golden Arm Award, Semifinalist for the Maxwell Walter Camp, and Davey O'Brien Awards.

- » Ridder was a first-team All-AAC pick and the conference's offensive player of the year in 2020 after passing for 2,296 yards and 19 touchdowns while adding 592 yards and 12 touchdowns on the ground.
- His 12 rushing touchdowns ranked second among all FBS guarterbacks and he tied a school record with a 91-vard touchdown run.
- As a sophomore, he started 13 games and threw for 2,164 yards with 18 touchdowns to help lead the Bearcats to an
- » Ridder was the conference rookie of the year during his redshirt-freshman campaign, taking the starting job after coming in off the bench. He would go on to start 11 games that season, throwing for 2,445 yards with 20 touchdowns and rushing for 583 yards with five scores.

PERSONAL

- » Threw for 2,270 yards and 19 TDs and ran for 1,583 yards and 30 TDs during two seasons as a starter at St. Xavier high school where he helped lead his team to the Kentucky HS Athletic Association finals in 2016.
- » Completed 110 of 199 passes as a junior for 1,319 yards and nine touchdowns.
- Proud father to his daughter, Leighton, with his partner
- Earned his bachelor's degree on Dec. 12, 2020.

TRANSACTIONS

Selected by the Atlanta Falcons in the third round (74th overall) of the 2022 NFL Draft.

DESMOND RIDDER'S NFL REGULAR SEASON PASSING STATISTICS TEAM Falcons Λ Λ 0 0.00.0 0 Λ 0 0.0 0.0

		DESMOI	ND RID	DER'S NFL REGULAR SI	EASON RUSHING STA	TISTICS
DATE	TEAM	NO.	YDS.	AVG.	LG	TD
2022	Falcons	0	0	0.0	0	0
TOTAL	.S	0	0	0.0	0	0

DESMOND RIDDER'S NFL REGULAR SEASON PASSING/RUSHING STATISTICS

								PASSI	NG							RU:	SHING		
DATE	TEAM	GP	GS	ATT.	CMP.	PCT.	YDS	AVG.	TD	INT.	LG	SK	LST	RATE	NO.	YDS.	AVG.	LG	TD
2022	Falcons	0	0	0	0	0.0	0	0.0	0	0	0	0	0	0.0	0	0	0.0	0	0
TOTAL	.S	0	0	0	0	0.0	0	0.0	0	0	0	0	0	0.0	0	0	0.0	0	0

DESMOND RIDDER'S 2022 GXG REGULAR-SEASON STATISTICS (FALCONS)

							PA	SSING	i				F	RUSHII	NG			
DATE	OPPONENT	P/S	ATT	CMP	YDS	PCT	Y/A	Y/C	TD I	NT LG	SK/YD	RATE	ATT	YDS	LG	TD	W/L	SCORE
09/11	Saints						DIE	тои с	PLAY	(NON-	INJURY)						L	26-27
09/18	at Rams						DIE	тои с	PLAY	(NON-	INJURY)						L	27-31
09/25	at Seahawks						DIE	тои с	PLAY	(NON-	INJURY)						W	27-23
10/02	Browns						DIE	тои с	PLAY	(NON-	INJURY)						W	23-20
10/09	at Buccaneers						DIE	тои с	PLAY	(NON-	INJURY)						L	15-21
10/16	49ers						DIE	тои с	PLAY	(NON-	INJURY)						W	28-14
10/23	at Bengals						DIE	TON C	PLAY	(NON-	INJURY)						L	17-35
10/30	Panthers						DIE	тои с	PLAY	(NON-	INJURY)						W	37-34+
11/06	Chargers						DIE	тои с	PLAY	(NON-	INJURY)						L	17-20
11/10	at Panthers						DIE	тои с	PLAY	(NON-	INJURY)						L	15-25
11/20	Bears						DIE	тои с	PLAY	(NON-	INJURY)						W	27-24
11/27	at						DIE	тои с	PLAY	(NON-	INJURY)						L	13-19
	Commanders																	
12/04	Steelers						DIE	TON C	PLAY	(NON-	INJURY)						L	16-19
2022 T	OTALS	0-0	0	0	0	0.0	0.0	0.0	0	0 0	0/0	0.0	0	0	0	ol	5-8	



KEITH SMITH

Fullback

BIRTHDATE 04/08/92 HEIGHT **6'0"**

WEIGHT 235 LBS NFLEXP. 9 YRS ACQUIRED FA '19

HOMETOWN

COVINA. CALIF.

COLLEGE

SAN JOSE STATE

FALCONS (2022)

- Finished with one kickoff return for 10 yards in Week 13 vs. Pittsburgh.
- Contributed on offense and special teams in Weeks 10-12.
- Finished with one total tackle on special teams in Week 9 vs. LA Chargers.
- » Recorded one total tackle in Week 8 against Carolina.
- » Contributed on offense and special teams in Week 7 vs. Cincinnati.
- Finished with one reception for eight yards and one carry for two yards vs. San Francisco in Week 6.
- Contributed on offense and special teams Weeks 2-3 and 5
- Contributed on offense and special teams in Week 4 against Cleveland, where the offense acquired 200 rushing yards for the second time in four game 500 rushing yards for the second time in four games this season, marking the first time the Falcons have reached that mark in two of the first four games of a season since 2010.
- Saw action on offense and special teams vs. New Orleans in Week 1. Contributed to a rushing attack that totaled 201 vards.

CAREER

- Has seen action in 119 games (30 starts) with 36 special teams tackles. Has 22 carries for 53 yards and 35 receptions for 205 yards.
- Played in 17 games (eight starts), recording nine receptions for 56 yards, nine rushes for 31 yards (3.4 avg.) and five total special teams tackles in the 2021 season.
- » Recorded a career-high 11 receptions for 59 yards (5.4 avg.) and had four carries for seven yards in 16 games with eight starts in 2020.
- » Appeared in all 16 games in 2019 and led the team with

- eight special teams tackles and two special teams forced fumbles.
- Signed with the Dallas Cowboys as an undrafted free agent on May 11, 2014, and spent time on both the practice squad and active roster during the 2014 - 2015 seasons
- » During the 2016 season, he contributed to rookie running back Ezekiel Elliott winning the NFL rushing title, while finishing his first season as a fullback with two carries for five yards and three receptions for 20 receiving yards.
- After four seasons with the Cowboys, Smith signed with the Oakland Raiders on March 15, 2018.
- Played in all 16 games and made three starts for the Raiders in 2018.

COLLEGE

- » Four-year starter at linebacker.
- » Appeared in 49 games with 45 starts.
- » Four-time All-Conference linebacker; Western Athletic Conference (WAC) Freshman of the Year; 2010 Academic All-WEC honoree; 2011 San Jose State University Scholar-Athlete.
- Finished his career ninth in NCAA Division I Football Bowl Subdivision (FBS) history and second on the San Jose State list with 476 tackles
- First Spartan in five years with back-to-back seasons (2010 and 2011) with 100 or more tackles; 23 games with 10 or more tackles; set the San Jose State career record for forced fumbles (8).
- Played in the 2014 Medal of Honor All-Star Game in Charleson, SC.

PERSONAL

- » Communication Studies Major at San Jose State.
- » Attended Charter Oak High School in Covina, California.

IN THE COMMUNITY

Giving Back

- In his first season with the Falcons in 2019, Smith participated in First Down for Fighters, an event to honor cancer survivors and fighters for their battle and all they do to give back to their community.
- >> Last year, Smith also visited the Davis Middle School football team in Flowery Branch, Ga. and spoke with the team about the importance of character and teamwork.
- » As part of the Falcons' Hometown Huddle in 2019, Smith visited Children's Healthcare of Atlanta Scottish Rite, where players interacted with patients and their families.

TRANSACTIONS

- » Signed with the Dallas Cowboys as an undrafted free agent on May 11, 2014.
- » Entered the 2018 offseason as a restricted free agent.
- » Signed with the Oakland Raiders on March 15, 2018; released on August 31, 2019.
- » Signed with the Atlanta Falcons on September 2, 2019.

F	EGULAR S	SEAS	DN COI	MPAR	ISON:	RECE	VINC	:/RU	SHING	3 - NE	W ORL	EAN:	s sa	INTS	
					RU	SHING					REC	EIVING	j		
DATE	OPP	W/L	GP/GS	NO.	YDS.	AVG.	LG	TD	NO.	YDS.	AVG.	LG	TD	TGTS	YAC
11/28/19	ATL vs. NO	L	S	2	4	2.0	3	0	0	0	0	0	0	1	0
11/22/20	ATL @ NO	L	P	0	0	0	0	0	1	4	4.0	4	0	1	3
1/9/22	ATL vs. NO	L	Р	0	0	0	0	0	1	3	3.0	3	0	1	0
TOTALS		0/3	3/1	2	1	2.0	2	Λ	2	7	2.5	1	Λ	2	2

	KEIT	H SMIT	H'S N	FL REGI	JLAR S	EASON	RUSHI	NG/R	ECEIVIN	IG STA	TISTICS		
		_		_	RUS	SHING			_	REC	EIVING		
DATE	TEAM	GP	GS	NO.	YDS.	AVG.	LG	TD	NO.	YDS.	AVG.	LG	TD
2022	Falcons	13	4	1	2	2.0	2	0	1	8	8.0	8	0
2021	Falcons	17	8	9	31	3.4	8	0	9	56	6.2	11	0
2020	Falcons	16	8	4	7	1.8	3	0	11	59	5.4	13	0
2019	Falcons	16	5	5	8	1.6	3	0	1	13	13.0	13	0
2018	Raiders	16	3	1	0	0.0	0	0	5	23	4.6	8	0
2017	Cowboys	16	3	0	0	0.0	0	0	5	26	5.2	12	0
2016	Cowboys	16	1	2	5	2.5	3	0	3	20	6.7	14	0
2015	Cowboys	5	0	0	0	0.0	0	0	0	0	0.0	0	0
2014	Cowboys	10	0	0	0	0.0	0	0	0	0	0.0	0	0
NFL TO	OTALS	125	32	22	53	2.4	8	0	35	205	5.9	14	0

	KE	ITH SM	ITH'S	NFL PC	ISTSEA	SON RU	ISHIN	G/REC	CEIVING	STATIS	STICS		
					RU:	SHING				REC	EIVING		
DATE	TEAM	GP	GS	NO.	YDS.	AVG.	LG	TD	NO.	YDS.	AVG.	LG	TD
2016	Cowboys	1	0	0	0	0.0	0	0	0	0	0.0	0	0
2014	Cowboys	0	0	0	0	0.0	0	0	0	0	0.0	0	0
NFL TO	OTALS	1	0	0	0	0.0	0	0	0	0	0.0	0	0

		KEITH S	MITH'S	NFL REG	ULAR	SEASC	ON RETL	JRN S1	ATISTIC	CS		
			KICKOFF	RETURNS					PUNT RETU	JRNS		
DATE	TEAM	RET.	YDS.	AVG.	LG	TD	NO.	FC	YDS.	AVG.	LG	TD
2022	Falcons	2	21	10.5	11	0	0	0	0	0.0	0	0
2021	Falcons	2	26	13.0	16	0	0	0	0	0.0	0	0
2020	Falcons	0	0	0.0	0	0	0	0	0	0.0	0	0
2019	Falcons	0	0	0.0	0	0	0	0	0	0.0	0	0
2018	Raiders	0	0	0.0	0	0	0	0	0	0.0	0	0
2017	Cowboys	0	0	0.0	0	0	0	0	0	0.0	0	0
2016	Cowboys	0	0	0.0	0	0	0	0	0	0.0	0	0
2015	Cowboys	0	0	0.0	0	0	0	0	0	0.0	0	0
2014	Cowboys	0	0	0.0	0	0	0	0	0	0.0	0	0
NFL TC	TALS	4	47	11.8	16	0	0	0	0	0.0	0	0

		KEIT	н ѕміть	I'S NFL	POSTS	EASO	N RETU	RN ST	ATISTIC	5		
			KICKOF	F RETURNS	5				PUNT RE	TURNS		
DATE	TEAM	RET.	YDS.	AVG.	LG	TD	NO.	FC	YDS.	AVG.	LG	TD
2016	Cowboys	0	0	0.0	0	0	0	0	0	0.0	0	0
2014	Cowboys	0	0	0.0	0	0	0	0	0	0.0	0	0
NFL TO	TALS	0	0	0.0	0	0	0	0	0	0.0	0	0

KEITH SMITH'S SINGLE-GAME HIGHS: RUSHING/RECEIVING

	KELLU SIMILLU S SIMOLE-OMM	E NIONS. NOSNINO,	/ NEGEIVING
Rush Attempts	3 vs. New England Patriots, Nov 18, 2021 2 at Tampa Bay Buccaneers, Sep 19, 2021 2 vs. Philadelphia Eagles, Sep 12, 2021	All-Purpose Yards	32 vs. Tampa Bay Buccaneers, Dec 20, 2020 31 vs. Philadelphia Eagles, Sep 12, 2021 19 vs. New England Patriots, Nov 18, 2021
	1 more at 2.	Kickoff Returns	1 vs. New York Jets, Oct 10, 2021
Rushing Yards	13 vs. Philadelphia Eagles, Sep 12, 2021		1 at New York Giants, Sep 26, 2021
	8 vs. New England Patriots, Nov 18, 2021	Kickoff Return Yards	16 vs. New York Jets, Oct 10, 2021
	5 at Dallas Cowboys, Nov 14, 2021		11 at Carolina Panthers, Nov 10, 2022
Longest Runs	8 vs. Philadelphia Eagles, Sep 12, 2021		10 vs. Pittsburgh Steelers, Dec 04, 2022
	5 vs. New England Patriots, Nov 18, 2021		1 more at 10.
	5 at Dallas Cowboys, Nov 14, 2021	Longest Kickoff Return	n 16 vs. New York Jets, Oct 10, 2021
	1 more at 5.		11 at Carolina Panthers, Nov 10, 2022
Receptions	3 vs. Philadelphia Eagles, Sep 12, 2021		10 vs. Pittsburgh Steelers, Dec 04, 2022
	3 vs. Tampa Bay Buccaneers, Dec 20, 2020		1 more at 10.
	2 at Jacksonville Jaguars, Nov 28, 2021	Special Leams Lackles	s 3 vs. Carolina Panthers, Oct 11, 2020
	3 more at 2.		3 at Carolina Panthers, Nov 17, 2019
Receiving Yards	32 vs. Tampa Bay Buccaneers, Dec 20, 2020		2 vs. Denver Broncos, Dec 24, 2018
	18 vs. Philadelphia Eagles, Sep 12, 2021		4 more at 2.
	16 at Jacksonville Jaguars, Nov 28, 2021	Miscellaneous Tackles	s 1 at Tampa Bay Buccaneers, Sep 19, 2021
Receiving Average	10.7 vs. Tampa Bay Buccaneers, Dec 20, 2020		
	6.0 vs. Philadelphia Eagles, Sep 12, 2021		
Longest Reception	s 14 at San Francisco 49ers, Oct 02, 2016		
	13 vs. Tampa Bay Buccaneers, Dec 20, 2020		
	40 1 1 111 1 10 00 0040		

	IVE.		IITH'S 2		SHING	O E A II	-SEA	301(3		EIVING	LUUI	le j		
DATE	OPPONENT	P/S	NO.	YDS.	AVG.	LG	TD	NO.	YDS.	AVG.	LG	TD	W/L	SCORE
09/11	Saints	Р	0	0	0.0	0	0	0	0	0.0	0	0	Ĺ	26-27
09/18	at Rams	Р	0	0	0.0	0	0	0	0	0.0	0	0	L	27-31
09/25	at Seahawks	S	0	0	0.0	0	0	0	0	0.0	0	0	W	27-23
10/02	Browns	S	0	0	0.0	0	0	0	0	0.0	0	0	W	23-20
10/09	at Buccaneers	Р	0	0	0.0	0	0	0	0	0.0	0	0	L	15-21
10/16	49ers	Р	1	2	2.0	2	0	1	8	8.0	8	0	W	28-14
10/23	at Bengals	Р	0	0	0.0	0	0	0	0	0.0	0	0	L	17-35
10/30	Panthers	Р	0	0	0.0	0	0	0	0	0.0	0	0	W	37-34+
11/06	Chargers	Р	0	0	0.0	0	0	0	0	0.0	0	0	L	17-20
11/10	at Panthers	S	0	0	0.0	0	0	0	0	0.0	0	0	L	15-25
11/20	Bears	Р	0	0	0.0	0	0	0	0	0.0	0	0	W	27-24
11/27	at Commanders	Р	0	0	0.0	0	0	0	0	0.0	0	0	L	13-19
12/04	Steelers	S	0	0	0.0	0	0	0	0	0.0	0	0	L	16-19
2022 T	OTALS	13-4	1	2	2.0	2	0	1	8	8.0	8	0	5-8	

+ - Overtime

13 vs. Jacksonville Jaguars, Dec 22, 2019

	KEI	rh sn	AITH'S 2	D21 G)	(G REG	ULAR	-SEAS	ON ST	TATIST	ics (f <i>f</i>	ILCON	IS)		
				RUS	SHING				REC	EIVING				
DATE	OPPONENT	P/S	NO.	YDS.	AVG.	LG	TD	NO.	YDS.	AVG.	LG	TD	W/L	SCORE
09/12	Eagles	Р	2	13	6.5	8	0	3	18	6.0	9	0	L	6-32
09/19	at Buccaneers	S	2	3	1.5	3	0	0	0	0.0	0	0	L	25-48
09/26	at Giants	S	0	0	0.0	0	0	0	0	0.0	0	0	W	17-14
10/03	Football Team	Р	1	2	2.0	2	0	0	0	0.0	0	0	L	30-34
10/10	Jets	P	0	0	0.0	0	0	0	0	0.0	0	0	W	27-20
10/24	at Dolphins	S	0	0	0.0	0	0	1	6	6.0	6	0	W	30-28
10/31	Panthers	Р	0	0	0.0	0	0	0	0	0.0	0	0	L	13-19
11/07	at Saints	Р	0	0	0.0	0	0	0	0	0.0	0	0	W	27-25
11/14	at Cowboys	Р	1	5	5.0	5	0	0	0	0.0	0	0	L	3-43
11/18	Patriots	S	3	8	2.7	5	0	1	11	11.0	11	0	L	0-25
11/28	at Jaguars	S	0	0	0.0	0	0	2	16	8.0	10	0	W	21-14
12/05	Buccaneers	S	0	0	0.0	0	0	1	2	2.0	2	0	L	17-30
12/12	at Panthers	Р	0	0	0.0	0	0	0	0	0.0	0	0	W	29-21
12/19	at 49ers	Р	0	0	0.0	0	0	0	0	0.0	0	0	L	13-31
12/26	Lions	S	0	0	0.0	0	0	0	0	0.0	0	0	W	20-16
01/02	at Bills	S	0	0	0.0	0	0	0	0	0.0	0	0	L	15-29
01/09	Saints	P	0	0	0.0	0	0	1	3	3.0	3	0	L	20-30
2021 T	OTALS	17-8	9	31	3.4	8	0	9	56	6.2	11	0	7-10	
	KEIT	H SN	11TH'S 20)20 G)	XG REG	ULAR	-SEA	SON S	TATIST	ics (f <i>i</i>	ALCOI	NS)		
				RUS	SHING				RECI	EIVING				

			III									,		
				RU:	SHING				RECI	EIVING				
DATE	OPPONENT	P/S	NO.	YDS.	AVG.	LG	TD	NO.	YDS.	AVG.	LG	TD	W/L	SCORE
09/13	Seahawks	S	0	0	0.0	0	0	0	0	0.0	0	0	L	25-38
09/20	at Cowboys	S	1	2	2.0	2	0	1	1	1.0	1	0	L	39-40
09/27	Bears	S	0	0	0.0	0	0	1	3	3.0	3	0	L	26-30
10/05	at Packers	S	0	0	0.0	0	0	1	4	4.0	4	0	L	16-30
10/11	Panthers	Р	1	1	1.0	1	0	0	0	0.0	0	0	L	16-23
10/18	at Vikings	Р	0	0	0.0	0	0	1	3	3.0	3	0	W	40-23
10/25	Lions	Р	0	0	0.0	0	0	0	0	0.0	0	0	L	22-23
10/29	at Panthers	Р	0	0	0.0	0	0	0	0	0.0	0	0	W	25-17
11/08	Broncos	Р	1	1	1.0	1	0	0	0	0.0	0	0	W	34-27
11/22	at Saints	Р	0	0	0.0	0	0	1	4	4.0	4	0	L	9-24
11/29	Raiders	S	0	0	0.0	0	0	0	0	0.0	0	0	W	43-6
12/06	Saints	Р	0	0	0.0	0	0	0	0	0.0	0	0	L	16-21
12/13	at Chargers	Р	1	3	3.0	3	0	1	-2	-2.0	-2	0	L	17-20
12/20	Buccaneers	S	0	0	0.0	0	0	3	32	10.7	13	0	L	27-31
12/27	at Chiefs	S	0	0	0.0	0	0	2	14	7.0	7	0	L	14-17
01/03	at Buccaneers	S	0	0	0.0	0	0	0	0	0.0	0	0	L	27-44
2020 T	OTALS	16-8	4	7	1.8	3	0	11	59	5.4	13	0	4-12	

	KEI	TH SN	ЛІТН'S 2	019 G)	(G REG	ULAR	-SEA	SON SI	ATIST	ICS (FA	/LCON	15)		
				RUS	SHING				RECI	EIVING				
DATE	OPPONENT	P/S	NO.	YDS.	AVG.	LG	TD	NO.	YDS.	AVG.	LG	TD	W/L	SCORE
09/08	at Vikings	Р	0	0	0.0	0	0	0	0	0.0	0	0	L	12-28
09/15	Eagles	Р	0	0	0.0	0	0	0	0	0.0	0	0	W	24-20
09/22	at Colts	Р	0	0	0.0	0	0	0	0	0.0	0	0	L	24-27
09/29	Titans	Р	0	0	0.0	0	0	0	0	0.0	0	0	L	10-24
10/06	at Texans	Р	0	0	0.0	0	0	0	0	0.0	0	0	L	32-53
10/13	at Cardinals	P	1	2	2.0	2	0	0	0	0.0	0	0	L	33-34
10/20	Rams	S	0	0	0.0	0	0	0	0	0.0	0	0	L	10-37
10/27	Seahawks	S	0	0	0.0	0	0	0	0	0.0	0	0	L	20-27
11/10	at Saints	Р	0	0	0.0	0	0	0	0	0.0	0	0	W	26-9
11/17	at Panthers	S	1	3	3.0	3	0	0	0	0.0	0	0	W	29-3
11/24	Buccaneers	Р	0	0	0.0	0	0	0	0	0.0	0	0	L	22-35
11/28	Saints	S	2	4	2.0	3	0	0	0	0.0	0	0	L	18-26
12/08	Panthers	Р	0	0	0.0	0	0	0	0	0.0	0	0	W	40-20
12/15	at 49ers	S	0	0	0.0	0	0	0	0	0.0	0	0	W	29-22
12/22	Jaguars	Р	0	0	0.0	0	0	1	13	13.0	13	0	W	24-12
12/29	at Buccaneers	Р	1	-1	-1.0	-1	0	0	0	0.0	0	0	W	28-22+
2019 T	OTALS	16-5	5	8	1.6	3	0	1	13	13.0	13	0	7-9	

²⁰¹⁹ TOTALS + - Overtime



09/23/98

6'1"

194 LBS

NFL EXP.

3 YRS

ACQUIRED 01 '20

HOMETOWN

ATLANTA. GA.

CLEMSON

FALCONS (2022)

- Notched three total tackles (three solo) and two passes
- Finished with one total tackle (one solo) and one pass defensed vs. Washington in Week 12.
- Notched four total tackles (three solo) in Week 11 vs. Chicago
- Inactive Weeks 8-10.
- Finished with one total tackle against Cincinnati in Week
- Notched four total tackles (two solo), one pass defensed and his first-career fumble recovery against San Francisco in Week 6.
- Tallied two total tackles (one solo) in Week 5 vs. Tampa Bav.
- Recorded two total tackles in Week 4 against Cleveland.
- career high with three passes defensed, with all three
- defense vs. LA Rams in Week 2. Terrell's nine total tackles ties the second-highest total in a single game of his
- » Recorded five total tackles vs. New Orleans in Week 1.

- defensed against Pittsburgh in Week 13.

- Finished with six total tackles (six solo) and matched his coming in the first half in Week 3 vs. Seattle.
- » Finished with nine total tackles (six solo) and one pass

CAREER

» Has started 39 games tallying 29 passes defensed, four

- interceptions, 189 total tackles (137 solo), six tackles for loss, four forced fumbles, one fumble recovery, 1.0 sack and two quarterback hits.
- Started 16 games, recording 16 passess defended, three interceptions, 81 total tackles (52 solo), one forced fumble, three tackles for loss, 1.0 sacks and one quarterback hit last season.
- » Recorded 75 total tackles (62 solo), three tackles for loss, one interception, seven passes defensed and three forced fumbles in 14 games as a rookie in 2020.
- Became the first rookie cornerback to record an interception and three forced fumbles in franchise history.

HONORS

» Second-team AP All-Pro (2021)

COLLEGE

- » Played in 44 games with 30 starts.
 - » Recorded 107 career tackles (3.5 for loss), 29 pass breakups, six interceptions (returned for a total of 160 yards including a 44-yard touchdown) and two forced fumbles in his three-year career.
- First-team All-ACC selection (2019), Third-team All-ACC (2018).

PERSONAL

- » Attended Westlake High School in Atlanta, Georgia.
- Studied Sociology.

TRANSACTIONS

Selected by the Atlanta Falcons in the first round (16th overall) of the 2020 NFL Draft on April 23, 2020.

REGULAR SEASON COMPARISON: DEFENSIVE - NEW ORLEANS SAINTS MISC TACKLES QBH DATE OPP GP/GS TOT SOLO ASST SACK YDS INT TFI TD FR W/L 11/22/20 ATL@NO 6 5 0.0 0.0 Ω O n 0 O 0 12/6/20 ATL vs. NO ı S a 8 0.0 0.0 0 0 0 1 1 W S 0.0 0 11/7/21 ATL @ NO 5 4 0.0 0 3 0 1/9/22 ATL vs. NO S 6 4 2 0.0 0.0 0 0 0 0 0 0 9/11/22 ATL vs. NO S 5 Л 0.0 0.0 Λ 0 0 0 0 0 0 TOTALS 0.0 0.0

A.J. TERRELL'S NFL REGULAR SEASON DEFENSIVE STATISTICS INTERCEPTIONS S A TFL YDS SK YDS QBH NO YDS LG TD PD FF FR TD YDS TK S A FF FR S A DATE TEAM GP GS TK 2022 Falcons 10 10 37 27 10 Λ 0.0 0.0 0 0 0 0 0 8 0 0 21 0000000 2021 Falcons 16 16 81 52 29 3 7 1.0 2.0 1 3 42 35 0 16 1 0 0 0 0000000 2020 Falcons 74 61 13 3 4 0.0 0.0 0 0 0 7 3 0 0 0 0000 0 0 0 14 40 NEL TOTALS 40 192 140 52 11 1.0 2.0 4 42 35 O 31 4 1 0 00000000

A.J. TERRELL'S SINGLE-GAME HIGHS: DEFENSIVE 13 at Los Angeles Chargers, Dec 13, 2020 Forced Fumbles Total Tackles 1 vs. New York Jets. Oct 10, 2021 9 at Los Angeles Rams, Sep 18, 2022 1 at Los Angeles Chargers, Dec 13, 2020 9 vs. New England Patriots, Nov 18, 2021 ...2 more at 1. ...1 more at 9. Tackles For Loss 1 at Buffalo Bills, Jan 02, 2022 Solo Tackles 13 at Los Angeles Chargers, Dec 13, 2020 1 vs. Carolina Panthers, Oct 31, 2021 8 vs. New Orleans Saints, Dec 06, 2020 4 more at 1 6 at Seattle Seahawks, Sep 25, 2022 Interceptions 1 at Buffalo Bills, Jan 02, 2022 ...3 more at 6. 1 at Carolina Panthers, Dec 12, 2021 Sacks 1.0 at Buffalo Bills, Jan 02, 2022 ...2 more at 1. Passes Defensed 3 at Seattle Seahawks, Sep 25, 2022 Interception Return Yards 35 vs. New England Patriots, Nov 18, 2021 3 at Carolina Panthers, Dec 12, 2021 7 at Buffalo Bills, Jan 02, 2022

					TA	CKLE	S			INT	RCF	PTI	ON	S	F	UM	BLES	5	S	Г		MI	SC.		
DATE	OPPONENT	P/S	TK	S	A SK	YDS T	ΓFL Y	DS Q	вн	NO Y	DS	LG	ΓDΙ	PD	FF	FR	TD Y	DS	TK S A	FF	FR	S	Α	W/L	SCORE
09/11	Saints	S	5	4	1 0.0	0.0	0	0	0	0	0	0	0	0	0	0	0	0	000	0	0	0	0	L	26-27
09/18	at Rams	S	9	6	3 0.0	0.0	0	0	0	0	0	0	0	1	0	0	0	0	000	0	0	0	0	L	27-31
09/25	at Seahawks	S	6	6	0.00	0.0	0	0	0	0	0	0	0	3	0	0	0	0	000	0	0	0	0	W	27-23
10/02	Browns	S	2	0	2 0.0	0.0	0	0	0	0	0	0	0	0	0	0	0	0	0 0 0	0	0	0	0	W	23-20
10/09	at Buccaneers	S	2	1	1 0.0	0.0	0	0	0	0	0	0	0	0	0	0	0	0	000	0	0	0	0	L	15-21
10/16	49ers	S	4	2	2 0.0	0.0	0	0	0	0	0	0	0	1	0	1	0	21	000	0	0	0	0	W	28-14
10/23	at Bengals	S	1	1	0.00	0.0	0	0	0	0	0	0	0	0	0	0	0	0	000	0	0	0	0	L	17-35
10/30	Panthers									ON	INA	CTIV	/E L	IST	•									W	37-34+
11/06	Chargers									ON	INA	CTIV	/E L	IST										L	17-20
11/10	at Panthers										INA	CTI'	VΕ											L	15-25
11/20	Bears	S	4	3	1 0.0	0.0	0	0	0	0	0	0	0	0	0	0	0	0	000	0	0	0	0	W	27-24
11/27	at Commanders	S	1	1	0.0	0.0	0	0	0	0	0	0	0	1	0	0	0	0	0 0 0	0	0	0	0	L	13-19
12/04	Steelers	S	3	3	0.00	0.0	0	0	0	0	0	0	0	2	0	0	0	0	0 0 0	0	0	0	0	L	16-19

+ - Overtime

...1 more at 3.

	Ā.J.	TERF	8EL	Ľ				HEU	1111									CS				_			
					T	ACKL	ES				ERC			_			BLES		ST			MIS			
DATE	OPPONENT	P/S	TK	S				YDS (_					_				_	TK S A		_	_		W/L	SCOF
09/12	Eagles	S	7	-	1 0.0		1	3	0	0	0			0		-	0	0	000				0	L	6-32
09/19	at Buccaneers	S	2	0	2 0.0	0.0	0	0	0	0	0	0	0	2	0	0	0	0	000	0	0	0	0	L	25-4
09/26	at Giants									ON	INA	CTI	/E L	IST										W	17-14
10/03	Football Team	S	2	1	1 0.0	0.0	0	0	0	0	0	0	0	0	0	0	0	0	000	0	0	0	0	L	30-3
10/10	Jets	S	4	4	0.0	0.0	0	0	0	0	0	0	0	0	1	0	0	0	000	0	0	0	0	W	27-2
10/24	at Dolphins	S	6	2	4 0.0	0.0	0	0	0	0	0	0	0	1	0	0	0	0	000	0	0	0	0	W	30-2
10/31	Panthers	S	3	3	0.0	0.0	1	2	0	0	0	0	0	0	0	0	0	0	000	0	0	0	0	L	13-1
11/07	at Saints	S	5	4	1 0.0	0.0	0	0	0	0	0	0	0	3	0	0	0	0	000	0	0	0	0	W	27-2
11/14	at Cowboys	S	7	4	3 0.0	0.0	0	0	0	0	0	0	0	0	0	0	0	0	000	0	0	0	0	L	3-43
11/18	Patriots	S	9	4	5 0.0	0.0	0	0	0	1	35	35	0	1	0	0	0	0	000	0	0	0	0	L	0-25
11/28	at Jaguars	S	6	5	1 0.0	0.0	0	0	0	0	0	0	0	1	0	0	0	0	000	0	0	0	0	W	21-14
12/05	Buccaneers	S	3	2	1 0.0	0.0	0	0	0	0	0	0	0	1	0	0	0	0	000	0	0	0	0	L	17-3
12/12	at Panthers	S	4	1	3 0.0	0.0	0	0	0	1	0	0	0	3	0	0	0	0	000	0	0	0	0	W	29-2
12/19	at 49ers	S	4	3	1 0.0	0.0	0	0	0	0	0	0	0	2	0	0	0	0	000	0	0	0	0	L	13-3
12/26	Lions	S	6	3	3 0.0	0.0	0	0	0	0	0	0	0	0	0	0	0	0	000	0	0	0	0	W	20-1
01/02	at Bills	S	7	6	1 1.0	2.0	1	2	1	1	7	7	0	1	0	0	0	0	000	0	0	0	0	L	15-2
01/09	Saints	S	6	4	2 0.0	0.0	0	0	0	0	0	0	0	1	0	0	0	0	000	0	0	0	0	L	20-3
2021 T	OTALS	16-16	81	52	29 1.0	2.0	3	7	1	3	42	35	0	16	1	0	0	0	000	0	0	0	0	7-10	
	A.J.	TERR	EL	L'S	5 202	20 G	XG	REC	GUL	AR	-SE	AS	10	1 5	šT.	AT	IST	C!	s (FA	LŒ	:01	NS)		
					TA	ACKLE	S			INTI	RCE	PTI	ONS	5	F	UM	BLES		ST			MIS	SC		
DATE	OPPONENT	P/S	ΤK	S	A SK	YDS :	ΓFL Y	DS Q	ВН	NO Y	'DS I	.G 1	TD F	D	FF I	FR 1	DΥ	OS.	TK S A	FF	FR	S	Α	W/L	SCOF
09/13	Seahawks	S	6	5	1 0.0	0.0	0	0	0	0	0	0	0	0	0	0	0	0	000	0	0	0	0	L	25-3
09/20	at Cowboys	S	5	4	1 0.0	0.0	0	0	1	0	0	0	0	0	0	0	0	0	000	0	0	0	0	L	39-4
09/27	Bears									RESE	RVE,	/CC	VIE)-19	9									L	26-3
10/05	at Packers									RESE	RVE,	/CC	VIE)-19	9									L	16-3
10/11	Panthers	S	3	3	0.00	0.0	0	0	0	0	0	0	0	0	0	0	0	0	000	0	0	0	0	L	16-2
10/18	at Vikings	S	6	5	1 0.0	0.0	1	2	0	1	0	0	0	1	0	0	0	0	000	0	0	0	0	W	40-2
10/25	Lions	S	4		3 0.0		0	0	0	0	0	0	0	0	0	0	0	0	000	0	0	0	0	L	22-2
	at Panthers	S	5	4		0.0	0	0	0	0	0	0	0	0	0	0	0	0	0 0 0	0	0	0	0	W	25-1
10/29		S			3 0.0		0	0	0	0	0	0	0	1	0	0	0	0	000		0	0	-	W	34-2
10/29 11/08	Broncos								-	0	0	0	0	0	1	0	0	0	000		0		0	1	9-24
11/08	Broncos at Saints	S	6	5	1 0.0	0.0	0	0	0	U						-									
11/08 11/22			-	_			0	1	0	0	0	0	0	1	0	0	0	0	000	0	0	-	0	W	43-6
11/08 11/22 11/29	at Saints	S	-	_	1 0.0 1 0.0 1 0.0	0.0	-	-	-	-	-	-	-	1	0	0	0	0	000	0	-	0	-	_	43-
11/08 11/22 11/29 12/06	at Saints Raiders Saints	S S	4	3	1 0.0 1 0.0	0.0	1	1	0	0	0	0	0	- 1			-	-			0	0	0	W	
11/08 11/22 11/29 12/06 12/13	at Saints Raiders	S S S	4 9 13	3 8 13	1 0.0 1 0.0	0.0 0.0 0.0	1	1	0	0	0	0	0	1	1	0	0	0	000	0	0	0 0	0	W L	43-i
11/08 11/22 11/29 12/06	at Saints Raiders Saints at Chargers	S S S	4 9 13 5	3 8 13 5	1 0.0 1 0.0 0 0.0 0 0.0	0.0 0.0 0.0	1 1 0	1 1 0	0 0	0 0	0 0	0 0	0 0	1	1	0	0	0	000	0	0 0	0 0 0	0 0	W L L	43- 16-2 17-2

14-14 74 61 13 0.0 0.0 3 4 1 1 0 0 0 7 3 0 0 0 0 0 0 0 0 0 4-12



MYKAL Walker

Inside Linebacker

BIRTHDATE **08/28/97**

неібнт **6'3**" WEIGHT 232 LBS NFL EXP.

3 YRS

ACQUIRED **D4a '20**

HOMETOWN

SACRAMENTO, CALIF.

COLLEGE

FRESNO STATE

FALCONS (2022)

- Tallied eight total tackles (two solo) in Week 13 against Pittsburgh.
- » Notched nine total tackles (one solo), one interception and two passes defensed vs. Washington in Week 12.
- One of two players (Kansas City's Nick Bolton) with 90plus tackles and multiple interceptions this season.
- Finished with eight total tackles (three solo), a career-high two passes defensed and one tackle for loss in Week 11 vs. Chicago.
- » Tallied eight total tackles (five solo) in Week 10 against Carolina.
- Finished with nine total tackles (four solo) in Week 9 vs. LA Chargers.
- Tied a career-high with 11 total tackles (eight solo) and one tackle for loss in Week 8 against Carolina. Walker has equaled his career-high 11 total tackles three times this season.
- » Recorded four total tackles in Week 7 vs. Cincinnati.
- » Inactive Week 6.
- » Recorded 11 total tackles (seven solo) for the second straight week vs. Tampa Bay in Week 5, tying a career high, despite missing the second half due to injury.
- Finished with 11 total tackles (eight solo), both of which tied a career best in Week 4 vs. Cleveland.
- Finished with nine total tackles (eight solo) and one pass defense in Week 3 vs. Seattle. Walker's eight solo tackles on Sunday marked a career high.
- » Finished with seven tackles (five solo), one interception and one pass defense. His interception marks the second of his career.
- One of three defensive players with at least 1.0 sack, one

forced fumble and one interception this season.

» Recorded six total tackles (four solo), two tackles for loss, one sack, one forced fumble and one QB hit. The sack was the first of Walker's career.

CAREER

- » In 44 career games (19 starts) has recorded 160 total tackles (93 solo), five tackles for loss, four quaterback hits, two forced fumbles, one fumble recovery, three interceptions, 11 passes defensed and 13 total special teams tackles (seven solo).
- » Played in 17 games (two starts) recording 29 total tackles (15 solo), one fumble recovery, one quarterback hit, four passes defensed, one interception and seven total special teams tackles (one solo) in the 2021 season.
- Necorded 40 total tackles (26 solo), one tackle for loss, two quarterback hits, one pass defensed, one forced fumble and six special teams tackles in 16 games with six starts at linebacker as a rookle in 2020.

COLLEGE

- » Played in 26 games and recorded 183 tackles (94 solo), 23 tackles for loss, 7.0 sacks, three forced fumbles, three fumble recoveries, eight quarterback hits, one interception and two blocked kirks
- First team All-Mountain West linebacker (2019), All-Mountain West First-Team selection (2018).

PERSONAL

- » Attended Vacaville High School in Vacaville, CA where he was a three-sport athlete (football, basketball, track & field).
- » Has a twin brother, Malyk Walker.

TRANSACTIONS

» Selected by the Atlanta Falcons in the fourth round (119th overall) of the 2020 NFL Draft.

REGULAR SEASON COMPARISON: DEFENSIVE - NEW ORLEANS SAINTS MISC TACKLES DATE W/L GP/GS TOT SOLO ASST SACK YDS INT TFL QBH FF FR 11/22/20 ATL @ NO 0 0.0 0.0 Ω O n O 0 0 2 12/6/20 ATL vs NO S 4 3 0.0 0.0 0 0 0 0 0 0 W P 0 0 0 0 0 0 0 Ω 0.0 11/7/21 ATL @ NO 1 0.0 P 1/9/22 ATL vs. NO П 5 2 3 $\cap \cap$ 0.0 Λ Λ n 0 0 0 S 0 9/11/22 ATL vs. NO 6 4 2 1.0 9.0 2 1 0 TOTALS 5/3

		MYKAL	WAL	KEI	R'S	N	FL I	REG	UL/	AR S	SEA!	50I	1 DE	FEN	ISI	VE	5	ГА	TIS	STIC	S						
		TACKLES							INTERCEPTIONS FUMBLES ST											MISC							
DATE	TEAM	GP	GS	TK	S	Α	TFL	YDS	SK	YDS	QBH	NO	YDS	LG	TD	PD	FF	FR	TD	YDS	ΤK	S	Α	FF	FR	S	Α
2022	Falcons	12	12	101	54	47	4	23	1.0	9.0	1	2	33	21	0	6	1	0	0	0	0	0	0	0	0	0	0
2021	Falcons	17	2	28	15	13	0	0	0.0	0.0	1	1	66	66t	1	4	0	1	0	4	7	2	5	0	0	0	0
2020	Falcons	16	6	39	26	13	1	7	0.0	0.0	2	0	0	0	0	1	1	0	0	0	6	5	1	0	0	0	0
NFL TO	TALS	45	20	168	95	73	5	30	1.0	9.0	4	3	99	66T	1	11	2	1	0	4	13	7	6	0	0	0	0

MYKAL WALKER'S SINGLE-GAME HIGHS: DEFENSIVE

Total Tackles 11 vs. Carolina Panthers, Oct 30, 2022 **Tackles For Loss** 2 vs. New Orleans Saints, Sep 11, 2022 11 at Tampa Bay Buccaneers, Oct 09, 2022 1 vs. Chicago Bears, Nov 20, 2022 1 vs. Carolina Panthers, Oct 30, 2022 ...2 more at 11. Solo Tackles 8 vs. Carolina Panthers, Oct 30, 2022 ...1 more at 1. 8 vs. Cleveland Browns, Oct 02, 2022 Interceptions 1 at Washington Commanders, Nov 27, 2022 1 at Los Angeles Rams, Sep 18, 2022 ...1 more at 8. Sacks 1.0 vs. New Orleans Saints, Sep 11, 2022 ...1 more at 1. 66 at Carolina Panthers, Dec 12, 2021 Passes Defensed 2 at Washington Commanders, Nov 27, 2022 **Interception Return Yards** 2 vs. Chicago Bears, Nov 20, 2022 21 at Los Angeles Rams, Sep 18, 2022 1 at Seattle Seahawks, Sep 25, 2022 12 at Washington Commanders, Nov 27, 2022 ...6 more at 1. **Special Teams Tackles** 2 vs. Denver Broncos, Nov 08, 2020 Forced Fumbles 1 vs. New Orleans Saints, Sep 11, 2022 1 at Buffalo Bills, Jan 02, 2022 1 vs. Chicago Bears, Sep 27, 2020 1 at Jacksonville Jaguars, Nov 28, 2021 Fumble Recoveries 1 at Tampa Bay Buccaneers, Sep 19, 2021

...9 more at 1.

Longest Opponent's Fumble Return 4 at Tampa Bay Buccaneers, Sep 19, 2021

				TACKLES						INTERCEPTIONS					FUMBLES				ST			MISC				
DATE	OPPONENT	P/S	TK	S	A SK	YDS 1	ΓFL `	/DS QE	1 НЕ	NO Y	'DS	LG 1	TD F	PD	FF	FR T	TD YE	S	TK S A	FF F	R	S	Α	W/L	SCORE	
09/11	Saints	S	6	4	2 1.0	9.0	2	19	1	0	0	0	0	0	1	0	0	0	000	0	0	0	0	L	26-27	
09/18	at Rams	S	7	5	2 0.0	0.0	0	0	0	1	21	21	0	1	0	0	0	0	000	0	0	0	0	L	27-31	
09/25	at Seahawks	S	9	8	1 0.0	0.0	0	0	0	0	0	0	0	1	0	0	0	0	000	0	0	0	0	W	27-23	
10/02	Browns	S	11	8	3 0.0	0.0	0	0	0	0	0	0	0	0	0	0	0	0	000	0	0	0	0	W	23-20	
10/09	at Buccaneers	S	11	6	5 0.0	0.0	0	0	0	0	0	0	0	0	0	0	0	0	000	0	0	0	0	L	15-21	
10/16	49ers									ON I	NAC	TIV	E LI	ST										W	28-14	
10/23	at Bengals	S	4	0	4 0.0	0.0	0	0	0	0	0	0	0	0	0	0	0	0	000	0	0	0	0	L	17-35	
10/30	Panthers	S	11	8	3 0.0	0.0	1	1	0	0	0	0	0	0	0	0	0	0	000	0	0	0	0	W	37-34+	
11/06	Chargers	S	9	4	5 0.0	0.0	0	0	0	0	0	0	0	0	0	0	0	0	000	0	0	0	0	L	17-20	
11/10	at Panthers	S	8	5	3 0.0	0.0	0	0	0	0	0	0	0	0	0	0	0	0	000	0	0	0	0	L	15-25	
11/20	Bears	S	8	3	5 0.0	0.0	1	3	0	0	0	0	0	2	0	0	0	0	000	0	0	0	0	W	27-24	
11/27	at Commanders	S	9	1	8 0.0	0.0	0	0	0	1	12	12	0	2	0	0	0	0	000	0	0	0	0	L	13-19	
12/04	Steelers	S	8	2	6 0.0	0.0	0	0	0	0	0	0	0	0	0	0	0	0	000	0	0	0	0	L	16-19	

+ - Overtime

	MYKA	A VAL	A I <i>L</i>	(EI	ole s	n91	CY	C D	56	111 /	\D_(SE/	\e	1M	6	TΛ	TIC		re (E	ΛI	e	n N	e)		
	WITE	L VV	1	11-1		ACKLE		U N	-1.1		FRC						BLES	-	ST			MI:			
DATE	OPPONENT	P/S	ΤK	S	A SK			DS O	вн г									S	TK S A	FF				W/L	SCORE
09/12	Eagles	Р	1		1 0.0		0	0	0	0	0	0	0	0	0	0	0	0	10 1		0	_	0	Ĺ	6-32
09/19	at Buccaneers	Р	1	0	1 0.0	0.0	0	0	0	0	0	0	0	0	0	1	0	4	110	0	0	0	0	L	25-48
09/26	at Giants	Р	0	0	0.0	0.0	0	0	0	0	0	0	0	1	0	0	0	0	10 1	0	0	0	0	W	17-14
10/03	Football Team	Р	0	0	0.0	0.0	0	0	0	0	0	0	0	0	0	0	0	0	10 1	0	0	0	0	L	30-34
10/10	Jets	Р	0	0	0.0	0.0	0	0	0	0	0	0	0	0	0	0	0	0	000	0	0	0	0	W	27-20
10/24	at Dolphins	Р	0	0	0.0	0.0	0	0	0	0	0	0	0	0	0	0	0	0	000	0	0	0	0	W	30-28
10/31	Panthers	Р	0	0	0.0	0.0	0	0	0	0	0	0	0	0	0	0	0	0	000	0	0	0	0	L	13-19
11/07	at Saints	Р	1	0	1 0.0	0.0	0	0	0	0	0	0	0	0	0	0	0	0	000	0	0	0	0	W	27-25
11/14	at Cowboys	Р	2	2	0.0	0.0	0	0	0	0	0	0	0	0	0	0	0	0	000	0	0	0	0	L	3-43
11/18	Patriots	Р	1	0	1 0.0	0.0	0	0	0	0	0	0	0	0	0	0	0	0	10 1	0	0	0	0	L	0-25
11/28	at Jaguars	S	11	6	5 0.0	0.0	0	0	1	0	0	0	0	1	0	0	0	0	10 1	0	0	0	0	W	21-14
12/05	Buccaneers	Р	0	0	0.0	0.0	0	0	0	0	0	0	0	0	0	0	0	0	000	0	0	0	0	L	17-30
12/12	at Panthers	Р	0	0	0.0	0.0	0	0	0	1	66	66	1	1	0	0	0	0	000	0	0	0	0	W	29-21
12/19	at 49ers	P	0	0	0.0	0.0	0	0	0	0	0	0	0	0	0	0	0	0	000	0	0	0	0	L	13-31
12/26	Lions	Р	5	4	1 0.0	0.0	0	0	0	0	0	0	0	0	0	0	0	0	000	0	0	0	0	W	20-16
01/02	at Bills	S	1	1	0.0	0.0	0	0	0	0	0	0	0	1	0	0	0	0	110	0	0	0	0	L	15-29
01/09	Saints	Р	5	2	3 0.0	0.0	0	0	0	0	0	0	0	0	0	0	0	0	000	0	0	0	0	L	20-30
2021 T	OTALS	17-2	28	15 1	3 0.0	0.0	0	0	1	1	66	66T	1	4	0	1	0	4	7 2 5	0	0	0	0	7-10	
	МҮКА	I W/	MIK	(E)	'S 2	020	GX	(G R	EG	Ш	AD.	SF/	15	ON	15	TA	TIS	TI	CS (F	ΑL	.C	01	IS]		
										<u></u>	-111		_												
			171		T,	ACKLI	ES				TERC			5	F	UM	BLES		ST			MIS	SC		
DATE	OPPONENT	P/S	TK	S	T/ A SK					IN	TERC	EPTI	ON:	-				S	ST TK S A	FF				W/L	SCORE
DATE 09/13						YDS				IN	TERC	EPTI	ON:	-			D YD	S				S		W/L L	SCORE 25-38
09/13	OPPONENT	P/S	TK	1	A SK	YDS 0.0	TFL \	YDS C	QВН	IN ⁻ NO	TERC YDS	EPTI LG	ON:	D	FF	FR T	D YD 0	_	TK S A	0	FR	S	Α		
09/13	OPPONENT Seahawks	P/S P	TK	1	A SK 2 0.0	YDS 0.0 0.0	TFL \	YDS (QBH 0	IN ⁻ NO 0	TERC YDS 0	EPTI LG	ON: D F	0 0	FF O	FR O	0 0	0	TK S A	0	FR O	S 0 0	A 0	L	25-38
09/13 09/20	OPPONENT Seahawks at Cowboys	P/S P P	TK 3 6	1 3 6	A SK 2 0.0 3 0.0	YDS 0.0 0.0 0.0	0 0	YDS (Q BH 0 0	IN ⁻ NO 0	YDS 0	EPTI LG 0 0	ON: 0 0	0 0	FF 0	FR 0 0	0 0 0	0 0	TK S A 0 0 0 0 0 0	0 0 0	FR 0 0	S 0 0	A 0 0	L L	25-38 39-40
09/13 09/20 09/27	OPPONENT Seahawks at Cowboys Bears	P/S P P S	TK 3 6 8	1 3 6 2	A SK 2 0.0 3 0.0 2 0.0	O.0 0.0 0.0 0.0 0.0	0 0 1	YDS (0 0 0 7	0 0 0	IN ⁻ NO 0 0 0	YDS 0 0	EPTI LG 0 0	ON: 0 0 0	0 0 0	0 0 1	0 0 0	0 0 0 0	0 0 0	TK S A 0 0 0 0 0 0 0 0 0	0 0 0	FR 0 0	S 0 0 0	A 0 0 0 0	L L L	25-38 39-40 26-30
09/13 09/20 09/27 10/05	OPPONENT Seahawks at Cowboys Bears at Packers	P/S P P S S	TK 3 6 8 2	1 3 6 2 0	A SK 2 0.0 3 0.0 2 0.0 0 0.0	YDS 0.0 0.0 0.0 0.0 0.0	0 0 1 0	YDS (0 0 0 7 0	0 0 0 1	IN ⁻ NO 0 0 0 0	YDS 0 0 0	EPTI 0 0 0 0 0	ON: 0 0 0	0 0 0 0	0 0 1 0	0 0 0 0	0 0 0 0 0	0 0 0	TK S A 0 0 0 0 0 0 0 0 0 0 0 0 0 0 0	0 0 0	FR 0 0 0	S 0 0 0	A 0 0 0	L L L	25-38 39-40 26-30 16-30
09/13 09/20 09/27 10/05 10/11	OPPONENT Seahawks at Cowboys Bears at Packers Panthers	P/S P P S S P	TK 3 6 8 2	1 3 6 2 0	A SK 2 0.0 3 0.0 2 0.0 0 0.0 1 0.0	YDS 0.0 0.0 0.0 0.0 0.0 0.0	0 0 1 0	7DS (0 0 0 7 0	0 0 0 1 0	NO 0 0 0 0	YDS 0 0 0 0	EPTI 0 0 0 0 0 0	ON: 0 0 0 0 0	0 0 0 0	0 0 1 0	0 0 0 0	0 0 0 0 0	0 0 0 0	TK S A 0 0 0 0 0 0 0 0 0 0 0 0 0 0 0	0 0 0 0 0	0 0 0 0	S 0 0 0 0 0	A 0 0 0 0	L L L L	25-38 39-40 26-30 16-30 16-23
09/13 09/20 09/27 10/05 10/11 10/18	OPPONENT Seahawks at Cowboys Bears at Packers Panthers at Vikings	P/S P P S S S P	TK 3 6 8 2 1 0	1 3 6 2 0 0	A SK 2 0.0 3 0.0 2 0.0 0 0.0 1 0.0 0 0.0	YDS 0.0 0.0 0.0 0.0 0.0 0.0	0 0 1 0 0	7DS (0 0 7 0 0 0	0 0 1 0 0	NO 0 0 0 0 0 0 0 0	YDS 0 0 0 0 0	EPTI 0 0 0 0 0 0 0	ON: 0 0 0 0 0	0 0 0 0 0	0 0 1 0 0	0 0 0 0 0	0 0 0 0 0 0	0 0 0 0 0	TK S A 0 0 0 0 0 0 0 0 0 0 0 0 0 0 0 0 0 0 0 0 0	0 0 0 0 0	FR 0 0 0 0 0	S 0 0 0 0 0	A 0 0 0 0 0	L L L L	25-38 39-40 26-30 16-30 16-23 40-23
09/13 09/20 09/27 10/05 10/11 10/18 10/25	OPPONENT Seahawks at Cowboys Bears at Packers Panthers at Vikings Lions	P/S P P S S P S P	TK 3 6 8 2 1 0 3	1 3 6 2 0 0 2 0	A SK 2 0.0 3 0.0 2 0.0 0 0.0 1 0.0 1 0.0	YDS 0.0 0.0 0.0 0.0 0.0 0.0 0.0	TFL \ 0	7DS (0 0 7 0 0 0	0 0 1 0 0 1	IN 0 0 0 0 0 0	7DS 0 0 0 0 0 0 0 0 0 0 0 0 0 0 0 0 0 0 0	EPTI LG 0 0 0 0 0 0 0 0 0	ON: 0 0 0 0 0 0	0 0 0 0 0 0	FF 0 0 1 0 0 0 0 0	0 0 0 0 0 0	0 0 0 0 0 0 0	0 0 0 0 0 0	TK S A 0 0 0 0 0 0 0 0 0 0 0 0 0 0 0 0 0 0 0 0 0	0 0 0 0 0 0	FR 0 0 0 0 0 0 0 0	S 0 0 0 0 0	A 0 0 0 0 0 0 0	L L L L W	25-38 39-40 26-30 16-30 16-23 40-23 22-23
09/13 09/20 09/27 10/05 10/11 10/18 10/25 10/29	OPPONENT Seahawks at Cowboys Bears at Packers Panthers at Vikings Lions at Panthers	P/S P P S S P S P P P	TK 3 6 8 2 1 0 3 0	1 3 6 2 0 0 2 0	A SK 2 0.0 3 0.0 2 0.0 0 0.0 1 0.0 0 0.0 1 0.0 0 0.0	YDS 0.0 0.0 0.0 0.0 0.0 0.0 0.0 0.0 0.0 0.	TFL 0 0 0 1 0 0 0 0 0 0 0	7DS 0 0 0 7 0 0 0	0 0 0 1 0 0 1 0	NO 0 0 0 0 0 0 0 0 0 0 0 0 0 0 0 0 0 0 0	0 0 0 0 0 0 0	EPTI 0 0 0 0 0 0 0 0 0	ON: 0 0 0 0 0 0	0 0 0 0 0	FF 0 0 1 0 0 0 0 0 0	0 0 0 0 0 0 0	O O O O O O O O O O O O O O O O O O O	0 0 0 0 0 0 0	TK S A 0	0 0 0 0 0 0 0	FR 0 0 0 0 0 0 0 0 0	S 0 0 0 0 0 0 0	A 0 0 0 0 0 0 0	L L L W L W	25-38 39-40 26-30 16-30 16-23 40-23 22-23 25-17
09/13 09/20 09/27 10/05 10/11 10/18 10/25 10/29 11/08	OPPONENT Seahawks at Cowboys Bears at Packers Panthers at Vikings Lions at Panthers Broncos	P/S P P S S P S P P P P P	TK 3 6 8 2 1 0 3 0 1	1 3 6 2 0 0 2 0 1 2	A SK 2 0.0 3 0.0 2 0.0 0 0.0 1 0.0 0 0.0 1 0.0 0 0.0	YDS 0.0 0.0 0.0 0.0 0.0 0.0 0.0 0.0 0.0 0.	TFL 0 0 0 1 0 0 0 0 0 0 0	YDS 0 0 0 7 0 0 0 0 0 0 0	0 0 1 0 0 1 0 0	IN O O O O O O O O O	7DS 0 0 0 0 0 0 0	EPTI O O O O O O O O O	ON: 0 0 0 0 0 0 0	0 0 0 0 0 0	FF 0 0 0 1 0 0 0 0 0 0 0 0	FR 0 0 0 0 0 0 0 0 0 0 0 0 0 0 0 0 0 0 0	O O O O O O O O O O O O O O O O O O O	0 0 0 0 0 0 0	TK S A 0 0 0 0 0 0 0 0 0 0 0 0 0 0 0 0 0 0	0 0 0 0 0 0 0 0	FR 0 0 0 0 0 0 0 0 0 0 0	S 0 0 0 0 0 0 0 0	A 0 0 0 0 0 0 0 0 0 0 0 0 0 0 0	L L L W L W	25-38 39-40 26-30 16-30 16-23 40-23 22-23 25-17 34-27
09/13 09/20 09/27 10/05 10/11 10/18 10/25 10/29 11/08 11/22	OPPONENT Seahawks at Cowboys Bears at Packers Panthers at Vikings Lions at Panthers Broncos at Saints	P/S P P S S P P S P S P S P S P S	TK 3 6 8 2 1 0 3 0 1 2	1 3 6 2 0 0 2 0 1 2 0	A SK 2 0.0 3 0.0 2 0.0 0 0.0 1 0.0 0 0.0 0 0.0 0 0.0 0 0.0	YDS 0.0 0.0 0.0 0.0 0.0 0.0 0.0 0.0 0.0 0.	TFL 0 0 0 1 0 0 0 0 0 0 0 0 0	7DS C 0 0 7 0 0 0 0 0	0 0 1 0 0 1 0 0 0	IN 0 0 0 0 0 0 0 0 0 0 0 0 0 0 0 0 0 0 0	7DS 0 0 0 0 0 0 0 0	EPTI LG - 0 0 0 0 0 0 0 0 0 0 0 0 0 0 0 0 0 0	ON: 0 0 0 0 0 0 0 0 0	0 0 0 0 0 0 0 0 0	FF 0 0 1 0 0 0 0 0 0 0 0 0	FR 0 0 0 0 0 0 0 0 0 0 0 0 0 0 0 0 0 0 0	D YD 0 0 0 0 0 0 0 0 0 0 0 0 0 0 0 0 0 0	0 0 0 0 0 0 0 0	TK S A 0	0 0 0 0 0 0 0 0	FR 0 0 0 0 0 0 0 0 0 0 0	S 0 0 0 0 0 0 0 0	A 0 0 0 0 0 0 0 0 0 0 0 0 0 0 0 0 0 0 0	L L L L W L W	25-38 39-40 26-30 16-30 16-23 40-23 22-23 25-17 34-27 9-24
09/13 09/20 09/27 10/05 10/11 10/18 10/25 10/29 11/08 11/22 11/29	OPPONENT Seahawks at Cowboys Bears at Packers Panthers at Vikings Lions at Panthers Broncos at Saints Raiders	P/S P P S S P P S S P S P S S P S S S P S S S S P S	TK 3 6 8 2 1 0 3 0 1 2 0	1 3 6 2 0 0 2 0 1 2 0 3	A SK 2 0.0 3 0.0 2 0.0 0 0.0 1 0.0 0 0.0 0 0.0 0 0.0 0 0.0 0 0.0	YDS 0.0 0.0 0.0 0.0 0.0 0.0 0.0 0.0 0.0 0.	TFL 0 0 0 1 0 0 0 0 0 0 0 0 0	YDS (0 0 0 7 0 0 0 0 0	0 0 1 0 0 1 0 0 0	IN 0 0 0 0 0 0 0 0 0 0	YDS	EPTI LG - 0 0 0 0 0 0 0 0 0 0 0 0 0 0 0 0 0 0	ON: O O O O O O O O O O O O O O O O O O O	0 0 0 0 0 0 0 0 0	FF 0 0 0 1 0 0 0 0 0 0 0 0 0	0 0 0 0 0 0 0 0 0 0	O YD O O O O O O O O O O O O O O O O O O	0 0 0 0 0 0 0 0 0	TK S A 0	0 0 0 0 0 0 0 0 0	0 0 0 0 0 0 0 0 0	S 0 0 0 0 0 0 0 0 0	A 0 0 0 0 0 0 0 0 0 0 0	L L L L W L W W	25-38 39-40 26-30 16-30 16-23 40-23 22-23 25-17 34-27 9-24 43-6
09/13 09/20 09/27 10/05 10/11 10/18 10/25 10/29 11/08 11/22 11/29 12/06	OPPONENT Seahawks at Cowboys Bears at Packers Panthers at Vikings Lions at Panthers Broncos at Saints Raiders Saints	P/S P P S S P S P P S S S P S S S S S S	TK 3 6 8 2 1 0 3 0 1 2 0 4	1 3 6 2 0 0 2 0 1 2 0 3 4	A SK 2 0.0 3 0.0 2 0.0 0 0.0 1 0.0 0 0.0 0 0.0 0 0.0 0 0.0 1 0.0	YDS 0.0 0.0 0.0 0.0 0.0 0.0 0.0 0.0 0.0 0.	0 0 1 0 0 0 0 0 0 0 0	7DS 0 0 0 7 0 0 0 0 0 0	0 0 1 0 0 1 0 0 0 0 0 0	IN O O O O O O O O O O O O O O O O O O O	O 0 0 0 0 0 0 0 0 0 0 0 0 0 0 0 0 0 0 0	EPTI LG 0 0 0 0 0 0 0 0 0 0 0 0 0 0 0 0 0 0	ON! O O O O O O O O O O O O O O O O O O O	0 0 0 0 0 0 0 0 0 0 0	FF 0 0 0 1 0 0 0 0 0 0 0 0 0 0 0	FR 0 0 0 0 0 0 0 0 0 0 0 0 0 0 0 0 0 0 0	O YD O O O O O O O O O O O O O O O O O O	0 0 0 0 0 0 0 0 0 0 0	TK S A 0 1 1 0	0 0 0 0 0 0 0 0 0 0	FR 0 0 0 0 0 0 0 0 0 0 0 0 0 0 0 0 0 0 0	S 0 0 0 0 0 0 0 0 0 0 0	A 0 0 0 0 0 0 0 0 0 0 0 0 0 0 0 0 0 0 0	L L L W L W W W	25-38 39-40 26-30 16-30 16-23 40-23 22-23 25-17 34-27 9-24 43-6 16-21
09/13 09/20 09/27 10/05 10/11 10/18 10/25 10/29 11/08 11/22 11/29 12/06 12/13	OPPONENT Seahawks at Cowboys Bears at Packers Panthers at Vikings Lions at Panthers Broncos at Saints Raiders Saints at Chargers	P/S P P S S P S P S P P S P P P P P P P	TK 3 6 8 2 1 0 3 0 1 2 0 4 4	1 3 6 2 0 0 2 0 1 2 0 3 4	A SK 2 0.0 3 0.0 2 0.0 0 0.0 1 0.0 0 0.0 0 0.0 0 0.0 0 0.0 1 0.0 0 0.0	YDS 0.0 0.0 0.0 0.0 0.0 0.0 0.0 0.0 0.0 0.	0 0 0 0 0 0 0 0 0 0 0 0 0 0 0 0 0 0 0	YDS 0 0 0 7 0 0 0 0 0 0 0	0 0 1 0 0 1 0 0 0 0 0 0 0 0	INT NO 0 0 0 0 0 0 0 0 0 0 0 0 0 0 0 0 0 0	0 0 0 0 0 0 0 0 0 0 0 0 0 0 0 0 0 0 0	EPTI LG 0 0 0 0 0 0 0 0 0 0 0 0 0 0 0 0 0 0	ON! O	0 0 0 0 0 0 0 0 0 0 0 0 0	FF 0 0 0 1 0 0 0 0 0 0 0 0 0 0 0 0 0 0 0	FR 0 0 0 0 0 0 0 0 0 0 0 0 0 0 0 0 0 0 0	O YD O O O O O O O O O O O O O O O O O O	0 0 0 0 0 0 0 0 0 0 0	TK S A 0 1 1 0 1 1 0	0 0 0 0 0 0 0 0 0 0 0	FR 0 0 0 0 0 0 0 0 0 0 0 0 0 0 0 0 0 0 0	S 0 0 0 0 0 0 0 0 0 0 0 0	A 0 0 0 0 0 0 0 0 0 0 0 0 0 0 0 0 0 0 0	L L L W L W W L W	25-38 39-40 26-30 16-30 16-23 40-23 22-23 25-17 34-27 9-24 43-6 16-21 17-20

2020 TOTALS 16-6 39 26 13 0.0 0.0 1 7 2 0 0 0 0 1 1 0 0 0 6 5 1 0 0 0 0 4-12



AVERY WILLIAMS

Running Back

= }__

BIRTHDATE 07/15/98

HEIGHT **5'9"** WEIGHT 196 LBS NFLEXP.

2 YRS

ACQUIRED **D5c '21**

HOMETOWN

PASADENA, CALIF.

COLLEGE

BOISE STATE Recorded seven rushing yards on two carries and added

one reception for eight yards vs. New Orleans in Week 1. Also tallied 42 yards on three punt returns (14.0 yards per

FALCONS (2022)

- Finished with two kickoff returns for 45 yards (22.5 avg.) in Week 13 vs. Pittsburgh.
- Finished with three punt returns for 31 yards (10.3 avg.) in Week 11 vs. Chicago.
- » Rushed for 25 yards (6.3 avg.) on 4 carries and two punt returns for 23 yards (11.5 avg.) in Week 10 against Carolina.
- Tallied one reception for 2 yards (2.0 avg.) in Week 9 vs. LA Chargers.
- Caught two receptions for 7 yards (3.7 avg.) and one punt return for 19 yards in Week 8 vs. Carolina.
- Williams recorded a career-high 64 punt return vards on two returns (32.0 avg.), including a career-long 57-yard punt return to set up Younghoe Koo's 43-yard field goal to close out the first half against Cincinnati in Week 7. Williams' 57-yard punt return was the first time the Falcons have had a punt return of 50+ yards since Week 11 of 2019 at Carolina (Kenjon Barner returned a punt 78yards for a touchdown).
- » Returned two punts for 48 yards (24.0 avg.), including a career-long 29-yard punt return vs. San Francisco in Week 6.
- » Rushed for 11 yards and his first-career touchdown on three carries and caught two passes for 10 yards in Week 5 against Tampa Bay. Williams also recorded a 28-yard punt return and returned three kickoffs for 69 yards (23.0 avg.).
- Finished with one punt return for 18 yards and one special teams tackle against Cleveland in Week 4.
- » ecorded nine rushing yards on one carry and six yards for one punt return vs. Seattle in Week 3.
- Finished with one reception for six yards and one special teams tackle vs. LA Rams in Week 2.

return).

CARFFR

Played in 15 games (one start) totaling 15 total tackles (eight solo), three quarterback hits, one pass defensed, seven total special teams tackles (three solo), one special teams forced fumble and two special teams fumble recoveries. He also has returned 20 punts for 153 yards (7.7 avg.) and 23 kickoffs for 490 yards (21.3 avg.) as a rookie in 2021.

COLLEGE

- A four-year cornerback and return specialist who played 48 games at Boise State. Posted 152 career tackles, 26 passes defensed, four interceptions, and five fumble recoveries.
- On special teams, Williams totaled 38 kick returns for 1,042 yards, including three touchdowns while adding 82 punt returns for 948 yards, including six touchdowns.
- A former walk-on at Boise State, Williams was named the Mountain West Special Teams Player of the Year each of the past two seasons (2019-20).

PERSONAL

» Named Trinity League Co-MVP in 2015, his sole season for JSerra...ran for 1,175 yards and 14 touchdowns as a senior at JSerra...at 5t. Francis, helped lead team to Angelus League title and division playoffs with nine combined touchdowns (rushing/receiving/defense), three interceptions and four sacks...named All-Area as a junior and was a two-year starter at 5t. Francis before transferring to JSerra.

TRANSACTIONS

Selected by the Atlanta Falcons in the fifth round (183rd overall) of the 2021 NFL Draft.

	REGU	LAR S	SEASOI	N COMPA	RISON: RI	ECEIVING -	NEW D	RLEANS	SAINTS	
DATE	OPP	W/L	GP/GS	REC	YDS.	AVG.	TD	LG	TGTS	YAC
9/11/22	ATL vs. NO	L	Р	1	8	8.0	0	8	1	15
TOTALS		0/1	1/0	1	8	8.0	0	8	1	15

AVERY WILLIAMS' NFL REGULAR SEASON RUSHING/RECEIVING STATISTICS

	RUSHING									REC	EIVING		
DATE	TEAM	GP	GS	NO.	YDS.	AVG.	LG	TD	NO.	YDS.	AVG.	LG	TD
2022	Falcons	13	3	14	83	5.9	21	1	8	35	4.4	10	0
2021	Falcons	15	1	0	0	0.0	0	0	0	0	0.0	0	0
NFL TO	DTALS	28	4	14	83	5.9	21	1	8	35	4.4	10	0

AVERY WILLIAMS' NFL REGULAR SEASON RETURN STATISTICS

			KICKOFF	RETURNS				PUNT RETU	JRNS			
DATE	TEAM	RET.	YDS.	AVG.	TD	NO.	FC	YDS.	AVG.	LG	TD	
2022	Falcons	11	235	21.4	30	0	16	13	279	17.4	56	0
2021	Falcons	23	490	21.3	38	0	20	12	153	7.7	23	0
NFL T	OTALS	34	725	21.3	0	36	25	432	12.0	56	0	

AVERY WILLIAMS' SINGLE-GAME HIGHS: RUSHING/RECEIVING

			,
Rush Attempts	4 at Carolina Panthers, Nov 10, 2022 3 at Tampa Bay Buccaneers, Oct 09, 2022 2 vs. San Francisco 49ers, Oct 16, 2022	Longest Kickoff Return	38 at Carolina Panthers, Dec 12, 2021 36 vs. New Orleans Saints, Jan 09, 2022 33 at San Francisco 49ers, Dec 19, 2021
Rushing Yards	1 more at 2. 25 at Carolina Panthers, Nov 10, 2022 21 vs. Cleveland Browns, Oct 02, 2022	Fair Catches	3 vs. Los Angeles Chargers, Nov 06, 2022 2 at Washington Commanders, Nov 27, 2022
Longest Runs	11 at Tampa Bay Buccaneers, Oct 09, 2022 21 vs. Cleveland Browns, Oct 02, 2022 12 at Carolina Panthers, Nov 10, 2022	Punt Return Yards	2 vs. Carolina Panthers, Oct 30, 2022 4 more at 2. 64 at Cincinnati Bengals, Oct 23, 2022
Receptions	9 at Seattle Seahawks, Sep 25, 2022 2 vs. Carolina Panthers, Oct 30, 2022 2 at Tampa Bay Buccaneers, Oct 09, 2022	Longest Punt Return	48 vs. San Francisco 49ers, Oct 16, 2022 42 vs. New Orleans Saints, Sep 11, 2022 56 at Cincinnati Bengals, Oct 23, 2022
Receiving Yards	1 vs. San Francisco 49ers, Oct 16, 2022 2 more at 1. 10 at Tampa Bay Buccaneers, Oct 09, 2022	Punt Returns	29 vs. San Francisco 49ers, Oct 16, 2022 28 at Tampa Bay Buccaneers, Oct 09, 2022 3 vs. Chicago Bears, Nov 20, 2022
J	8 vs. New Orleans Saints, Sep 11, 2022 7 vs. Carolina Panthers, Oct 30, 2022	Punt Return Average	3 vs. New Orleans Saints, Sep 11, 20222 more at 3.
Longest Receptions	10 at Tampa Bay Buccaneers, Oct 09, 2022 8 vs. Carolina Panthers, Oct 30, 2022 8 vs. New Orleans Saints, Sep 11, 2022	Punt Return Average	14.0 vs. New Orleans Saints, Sep 11, 2022 10.3 vs. Chicago Bears, Nov 20, 2022 8.0 at New York Giants, Sep 26, 2021
All-Purpose Yards	118 at Tampa Bay Buccaneers, Oct 09, 2022 113 vs. New England Patriots, Nov 18, 2021 102 at San Francisco 49ers. Dec 19, 2021	Kickoff Return Average	28.3 vs. New Orleans Saints, Jan 09, 2022 26.3 at San Francisco 49ers, Dec 19, 2021 23.0 at Tampa Bay Buccaneers, Oct 09,
Kickoff Returns	5 vs. New England Patriots, Nov 18, 2021 4 vs. Carolina Panthers, Oct 30, 2022 4 at Jacksonville Jaguars, Nov 28, 2021	Special Teams Tackles	2022 1 vs. Cleveland Browns, Oct 02, 2022 1 at Los Angeles Rams, Sep 18, 2022
Kickoff Return Yards	1.1 more at 4. 102 vs. New England Patriots, Nov 18, 2021 91 at Jacksonville Jaguars, Nov 28, 2021 85 vs. New Orleans Saints, Jan 09, 2022	Most TDs	7 more at 1. 1 at Tampa Bay Buccaneers, Oct 09, 2022

AVERY WILLIAMS' SINGLE-GAME HIGHS: PUNTER

Rush Attempts 4 at Carolina Panthers, Nov 10, 2022 3 at Tampa Bay Buccaneers, Oct 09, 2022	Longest Runs	21 vs. Cleveland Browns, Oct 02, 2022 12 at Carolina Panthers, Nov 10, 2022
2 vs. San Francisco 49ers, Oct 16, 2022 1 more at 2. Rushing Yards 25 at Carolina Panthers, Nov 10, 2022		9 at Seattle Seahawks, Sep 25, 2022 1 vs. Cleveland Browns, Oct 02, 2022 1 at Los Angeles Rams, Sep 18, 2022
21 vs. Cleveland Browns, Oct 02, 2022 11 at Tampa Bay Buccaneers, Oct 09, 2022		7 more at 1.

AVERY WILLIAMS	5' 2022 GXG REGULAR-SEASON STATISTICS ((FALCONS)
----------------	---	-----------


				RUS	SHING				RECE	IVING				
DATE	OPPONENT	P/S	NO.	YDS.	AVG.	LG	TD	NO.	YDS.	AVG.	LG	TD	W/L	SCORE
09/11	Saints	Р	2	7	3.5	5	0	1	8	8.0	8	0	L	26-27
09/18	at Rams	Р	0	0	0.0	0	0	1	6	6.0	6	0	L	27-31
09/25	at Seahawks	Р	1	9	9.0	9	0	0	0	0.0	0	0	W	27-23
10/02	Browns	Р	1	21	21.0	21	0	0	0	0.0	0	0	W	23-20
10/09	at Buccaneers	S	3	11	3.7	8t	1	2	10	5.0	10	0	L	15-21
10/16	49ers	S	2	6	3.0	3	0	1	2	2.0	2	0	W	28-14
10/23	at Bengals	Р	1	4	4.0	4	0	0	0	0.0	0	0	L	17-35
10/30	Panthers	Р	0	0	0.0	0	0	2	7	3.5	8	0	W	37-34+
11/06	Chargers	Р	0	0	0.0	0	0	1	2	2.0	2	0	L	17-20
11/10	at Panthers	Р	4	25	6.3	12	0	0	0	0.0	0	0	L	15-25
11/20	Bears	Р	0	0	0.0	0	0	0	0	0.0	0	0	W	27-24
11/27	at Commanders	S	0	0	0.0	0	0	0	0	0.0	0	0	L	13-19
12/04	Steelers	P	0	0	0.0	0	0	0	0	0.0	0	0	L	16-19
2022 T	OTALS	13-3	14	83	5.9	21	1	8	35	4.4	10	0	5-8	

+ - Overtime

AVERY WILLIAMS' 2021 GXG REGULAR-SEASON STATISTICS (FALCONS)

				RUS	HING				RECI	EIVING				
DATE	OPPONENT	P/S	NO.	YDS.	AVG.	LG	TD	NO.	YDS.	AVG.	LG	TD	W/L	SCORE
09/12	Eagles	Р	0	0	0.0	0	0	0	0	0.0	0	0	L	6-32
09/19	at Buccaneers	Р	0	0	0.0	0	0	0	0	0.0	0	0	L	25-48
09/26	at Giants	Р	0	0	0.0	0	0	0	0	0.0	0	0	W	17-14
10/03	Football Team	Р	0	0	0.0	0	0	0	0	0.0	0	0	L	30-34
10/10	Jets					ON	INACTI	VE LIST					W	27-20
10/24	at Dolphins					ON	INACTI	VE LIST					W	30-28
10/31	Panthers	Р	0	0	0.0	0	0	0	0	0.0	0	0	L	13-19
11/07	at Saints	Р	0	0	0.0	0	0	0	0	0.0	0	0	W	27-25
11/14	at Cowboys	S	0	0	0.0	0	0	0	0	0.0	0	0	L	3-43
11/18	Patriots	Р	0	0	0.0	0	0	0	0	0.0	0	0	L	0-25
11/28	at Jaguars	Р	0	0	0.0	0	0	0	0	0.0	0	0	W	21-14
12/05	Buccaneers	Р	0	0	0.0	0	0	0	0	0.0	0	0	L	17-30
12/12	at Panthers	Р	0	0	0.0	0	0	0	0	0.0	0	0	W	29-21
12/19	at 49ers	Р	0	0	0.0	0	0	0	0	0.0	0	0	L	13-31
12/26	Lions	Р	0	0	0.0	0	0	0	0	0.0	0	0	W	20-16
01/02	at Bills	Р	0	0	0.0	0	0	0	0	0.0	0	0	L	15-29
01/09	Saints	Р	0	0	0.0	0	0	0	0	0.0	0	0	L	20-30
2021 T	OTALS	15-1	0	0	0.0	0	0	0	0	0.0	0	0	7-10	

									-		٠,٠,٠		-		
				KICKOF	F RETURN	1 S			Р	UNT RET	URNS				
DATE	OPPONENT	P/S	RET	YDS	AVG	LG	TD	NO	FC	YDS	AVG	LG	TD	W/L	SCORE
09/12	Eagles	P	1	4	4.0	4	0	2	0	11	5.5	7	0	L	6-32
09/19	at Buccaneers	Р	4	59	14.8	19	0	2	1	11	5.5	6	0	L	25-48
09/26	at Giants	P	0	0	0.0	0	0	3	0	24	8.0	15	0	W	17-14
10/03	Football Team	Р	0	0	0.0	0	0	2	0	6	3.0	4	0	L	30-34
10/10	Jets						ON INA	CTIVE LI	ST					W	27-20
10/24	at Dolphins						ON INA	CTIVE LI	ST					W	30-28
10/31	Panthers	Р	0	0	0.0	0	0	2	2	21	10.5	13	0	L	13-19
11/07	at Saints	P	0	0	0.0	0	0	0	1	0	0.0	0	0	W	27-25
11/14	at Cowboys	S	0	0	0.0	0	0	3	1	11	3.7	6	0	L	3-43
11/18	Patriots	P	5	102	20.4	27	0	1	2	11	11.0	11	0	L	0-25
11/28	at Jaguars	Р	4	91	22.8	26	0	1	1	3	3.0	3	0	W	21-14
12/05	Buccaneers	Р	1	30	30.0	30	0	1	1	7	7.0	7	0	L	17-30
12/12	at Panthers	P	1	38	38.0	38	0	0	1	0	0.0	0	0	W	29-21
12/19	at 49ers	P	3	79	26.3	33	0	1	1	23	23.0	23	0	L	13-31
12/26	Lions	P	0	0	0.0	0	0	1	1	13	13.0	13	0	W	20-16
01/02	at Bills	P	1	2	2.0	2	0	0	0	0	0.0	0	0	L	15-29
01/09	Saints	Р	3	85	28.3	36	0	1	0	12	12.0	12	0	L	20-30
2021 T	OTALS	15-1	23	490	21.3	38	0	20	12	153	7.7	23	0	7-10	



LOGAN WOODSIDE

Ouarterback

BIRTHDATE **01/27/95**

HEIGHT

WEIGHT 213 LBS NFL EXP.

ACQUIRED

3 YRS PS-'22 (TEN)

HOMETOWN

FRANKFORT, KY.

TOLEDO

CARFER

- » Appeared in 11 games for Tennessee (2020-2021) prior to joining the Falcons.
- » Registered one completion for seven yards in 2020 for the Titans.

COLLEGE

- Named the MAC's Offensive Player of the Year and earned the Vern Smith Leadership Award (MAC MVP) in 2017
- Finished his career at Toledo (2013-2017) holding school records in passing yards (10,514), touchdowns (93) and passing efficiency (162.87).
- Was a three-year starter and threw for 10,514 yards on 759-of-1,166 passing (65.0 percent) with 93 touchdowns and 25 interceptions in 43 career games. He also added four scores on the ground.
- In 2017, captained the Rockets to a MAC championship and was named Offensive Player of the Game for his performance in Toledo's 45-28 victory over Akron where he threw for 307 yards and four touchdowns.
- » In his final season, he also led the MAC in completion

- percentage (64.2), passing efficiency (162.2), TDs (28), yards (3,882), yards per completion (14.7), and yards per attempt (9.45).
- » Named First-team All-MAC in 2016 as he led the nation with 45 touchdown passes and broke the school record of 29 touchdown passes achieved twice by Bruce Gradkowski (2003 and 2005). His 45 passing touchdowns rank second all-time in MAC history.
- In 2016 he registered at least three touchdown passes in 12 of 13 games, and six games with at least four and one with five.
- In 2014, he ranked fourth in the MAC in passing efficiency (142.5), completion percentage (62.5) and 10th in passing yards (188.6). He threw for 2,263 yards on 185-of-296 passing (62.5 percent) with 19 touchdowns and added three more scores on the ground in his first year as a starter for the Rockets.

PERSONAL

- » Attended Franklin County High School in Frankfort, Kentucky.
- » Son of Jason Woodside and Emily Cleveland.
- Solution of 2016 with a degree in marketing.

TRANSACTIONS

- Originally selected by the Cincinnati Bengals in the seventh round (249th overall) of the 2018 NFL Draft.
- » Released by the Cincinnati Bengals on Sept. 1, 2018.
- » Signed to the Tennessee Titans practice squad on Sept. 3, 2018.
- » Released by the Tennessee Titans on Sept. 25, 2018.
- » Signed by the Tennessee Titans on April 8, 2019.
- » Released by the Tennessee Titans on Aug. 31, 2019.
- » Signed to the Tennessee Titans practice squad on Sept. 2, 2019.
- » Signed by the Tennessee Titans on Jan. 1, 2021.
- » Released by the Tennessee Titans on Aug. 30, 2022.
- » Signed to the Tennessee Titans practice squad on Aug. 31, 2022.
- Signed by the Atlanta Falcons on Dec. 12, 2022.

		LOGA	N V	VOOD!	SIDE'S	NFL RI	GULA	R SEA!	SON PA	SSIN	G STA	TIST	ICS		
DATE	TEAM	G	SP	GS	ATT.	CMP.	PCT.	YDS	AVG.	TD	INT.	LG	SK	LST	RATE
2022	Titans		0	0	0	0	0.0	0	0.0	0	0	0	0	0	0.0
2021	Titans		5	0	0	0	0.0	0	0.0	0	0	0	0	0	0.0
2020	Titans		6	0	3	1	33.3	7	2.3	0	0	7	0	0	42.4
2019	Titans		0	0	0	0	0.0	0	0.0	0	0	0	0	0	0.0
2017	Bengals		0	0	0	0	0.0	0	0.0	0	0	0	0	0	0.0
TOTAL	.S		11	0	3	1	33.3	7	2.3	0	0	7	0	0	42.4

		LOGA	N WOO	ODSIDE	'S NFL	POSTS	EASO	N PAS	SING	STATI	STIC	5		
DATE	TEAM	GP	GS	ATT.	CMP.	PCT.	YDS	AVG.	TD	INT.	LG	SK	LST	RATE
2021	Titans	0	0	0	0	0.0	0	0.0	0	0	0	0	0	0.0
2020	Titans	0	0	0	0	0.0	0	0.0	0	0	0	0	0	0.0
2019	Titans	0	0	0	0	0.0	0	0.0	0	0	0	0	0	0.0
TOTAL	S	0	0	0	0	0.0	0	0.0	0	0	0	0	0	0.0

		LOGAN	WOOD!	SIDE'S NFL REGULAR S	EASON RUSHING STA	TISTICS
DATE	TEAM	NO.	YDS.	AVG.	LG	TD
2022	Titans	0	0	0.0	0	0
2021	Titans	6	-6	-1.0	0	0
2020	Titans	7	10	1.4	18	0
2019	Titans	0	0	0.0	0	0
2017	Bengals	0	0	0.0	0	0
TOTAL	.S	13	4	0.3	18	0

		LOGA	N WOOI	DSIDE'S NFL POSTSEAS	ON RUSHING STATIS	STICS
DATE	TEAM	NO.	YDS.	AVG.	LG	TD
2021	Titans	0	0	0.0	0	0
2020	Titans	0	0	0.0	0	0
2019	Titans	0	0	0.0	0	0
TOTAL	.S	0	0	0.0	0	0

	LOGA	N WOOD	SIDE	'S NI	FL RE	GUL#	AR S	EASO	IN F	PASS	IN	G/A	USI	IING	STA'	TIST	ICS		
								PASSI	NG							RU:	SHING		
DATE	TEAM	GP	GS	ATT.	CMP.	PCT.	YDS	AVG.	TD	INT.	LG	SK	LST	RATE	NO.	YDS.	AVG.	LG	TD
2022	Titans	0	0	0	0	0.0	0	0.0	0	0	0	0	0	0.0	0	0	0.0	0	0
2021	Titans	5	0	0	0	0.0	0	0.0	0	0	0	0	0	0.0	6	-6	-1.0	0	0
2020	Titans	6	0	3	1	33.3	7	2.3	0	0	7	0	0	42.4	7	10	1.4	18	0
2019	Titans	0	0	0	0	0.0	0	0.0	0	0	0	0	0	0.0	0	0	0.0	0	0
2017	Bengals	0	0	0	0	0.0	0	0.0	0	0	0	0	0	0.0	0	0	0.0	0	0
TOTAL	S	11	0	3	1	33.3	7	2.3	0	0	7	0	0	42.4	13	4	0.3	18	0

	LOG	AN WOO	DDSI	DE'S	NFL I	POST	'SEA	SON	PA	SSIN	G/	RU!	SHIN	IG ST	ATIS	STICS	5		
								PASSI	NG							RU:	SHING		
DATE	TEAM	GP	GS	ATT.	CMP.	PCT.	YDS	AVG.	TD	INT.	LG	SK	LST	RATE	NO.	YDS.	AVG.	LG	TD
2021	Titans	0	0	0	0	0.0	0	0.0	0	0	0	0	0	0.0	0	0	0.0	0	0
2020	Titans	0	0	0	0	0.0	0	0.0	0	0	0	0	0	0.0	0	0	0.0	0	0
2019	Titans	0	0	0	0	0.0	0	0.0	0	0	0	0	0	0.0	0	0	0.0	0	0
TOTAL	S	0	0	0	0	0.0	0	0.0	0	0	0	0	0	0.0	0	0	0.0	0	0

LOGAN WOODSIDE'S SINGLE-GAME HIGHS: OUARTERBACK

2 at Green Bay Packers, Dec 27, 2020 Pass Attempts

1 at Baltimore Ravens, Nov 22, 2020

Yards Passing Long Passes

Pass Completions 1 at Baltimore Rayens, Nov 22, 2020 7 at Baltimore Ravens, Nov 22, 2020 7 at Baltimore Ravens, Nov 22, 2020 7 at Baltimore Ravens, Nov 22, 2020 Rush Attempts 3 vs. Jacksonville Jaguars, Dec 12, 2021 3 vs. Detroit Lions, Dec 20, 2020

...1 more at 3.

Rushing Yards 18 at Jacksonville Jaguars, Dec 13, 2020 Longest Runs 18 at Jacksonville Jaguars, Dec 13, 2020

LOGAN WOODSIDE'S 2022 GXG REGULAR-SEASON STATISTICS (TITANS) PASSING RUSHING DATE OPPONENT P/S ATT CMP YDS PCT Y/A Y/C TD INT LG SK/YD RATE ATT YDS LG TD W/L SCORE 09/19 at Bills PRACTICE SQUAD 7-41 1 09/25 Raiders 24-22 PRACTICE SOUAD ۱۸/ 10/02 at Colts PRACTICE SQUAD W 24-17 10/09 at PRACTICE SQUAD W 21-17 Commanders 10/23 Colts 19-10 W PRACTICE SQUAD 17-10 10/30 at Texans PRACTICE SQUAD W 17-20+ 11/06 at Chiefs PRACTICE SQUAD L 11/13 Broncos PRACTICE SQUAD W 17-10 at Packers W 27-17 11/17 PRACTICE SOUAD 11/27 Bengals PRACTICE SOUAD L 16-20 12/04 at Eagles PRACTICE SOUAD L 10-35 PRACTICE SQUAD 12/11 22-36 Jaguars 2022 TOTALS 0.0 0.0 0.0 0 0 0 0/0 0.0 0 0

^{+ -} Overtime

	LOGA	N WO	ODSII	JE'S	20	21 G	XG A	REGU	LAR	-SE	AS	ON S	FATIS	TICS	i (Ti	TAI	NS]		
							PA	SSING	;					R	IIHZU	NG			
DATE	OPPONENT	P/S	ATT (MP	YDS	PCT	Y/A	Y/C	TD	NT	LG	SK/YD	RATE	ATT	YDS	LG	TD	W/L	SCORE
09/12	Cardinals						DII	D NOT	PLA	(NC	I-NC	NJURY)						L	13-38
09/19	at Seahawks						DII	D NOT	PLA	(NC	I-NC	NJURY)						W	33-30+
09/26	Colts						DII	TON D	PLA	(NC	I-NC	NJURY)						W	25-16
10/03	at Jets						DII	D NOT	PLA	(NC	N-I	NJURY)						L	24-27+
10/10	at Jaguars						DII	TON D	PLA	(NC	I-NC	NJURY)						W	37-19
10/18	Bills						DII	D NOT	PLA	(NC	N-I	NJURY)						W	34-31
10/24	10/24 Chiefs P 0 0 0 0.0 0.0 0.0 0 0 0 0/0 0.0 1 -1 -1 0 W 27-3																		
10/31	at Colts	Р	0	0	0	0.0	0.0	0.0	0	0	0	0/0	0.0	1	-1	-1	0	W	34-31+
11/07	at Rams	Р	0	0	0	0.0	0.0	0.0	0	0	0	0/0	0.0	1	-1	-1	0	W	28-16
11/14	Saints						DII	D NOT	PLA	(NC	N-I	NJURY)						W	23-21
11/21	Texans						DII	D NOT	PLA	(NC	N-I	NJURY)						L	13-22
11/28	at Patriots								DID N	OT P	LAY							L	13-36
12/12	Jaguars	Р	0	0	0	0.0	0.0	0.0	0	0	0	0/0	0.0	3	-3	-1	0	W	20-0
12/19	at Steelers						DII	D NOT	PLA	(NC	N-I	NJURY)						L	13-19
12/23	49ers						DII	D NOT	PLA	(NC	N-I	NJURY)						W	20-17
01/02	Dolphins	Р	0	0	0	0.0	0.0	0.0	0	0	0	0/0	0.0	0	0	0	0	W	34-3
01/09	at Texans						DII	D NOT	PLA	(NC	N-I	NJURY)						W	28-25
2021 T	OTALS	5-0	0	0	0	0.0	0.0	0.0	0	0	0	0/0	0.0	6	-6	-1	0	12-5	
+ - Overf	ime																		

LOGAN WOODSIDE'S 2020 GXG REGULAR-SEASON STATISTICS (TITANS)

PRACTICE SQUAD W 16-14																				
PRACTICE SQUAD W 16-14								PAS	SSING						R	USHI	NG			
PRACTICE SQUAD W 33-30	DATE	OPPONENT	P/S	ATT (СМР	YDS	PCT	Y/A	Y/C	TD I	NT	LG :	SK/YD	RATE	ATT	YDS	LG	TD	W/L	SCORE
PRACTICE SQUAD W 31-30	09/14	at Broncos							PRA	CTIC	E SQ	UAD)						W	16-14
0/13 Bills PRACTICE SQUAD W 42-16 0/18 Texans PRACTICE SQUAD W 42-36 0/25 Steelers PRACTICE SQUAD L 24-72 1/01 at Bengals PRACTICE SQUAD L 20-31 1/101 at Bears PRACTICE SQUAD W 24-17 1/12 Colts P 0 0 0.0	09/20	Jaguars							PRA	CTIC	E SQ	UAD)						W	33-30
O/18 Texans PRACTICE SQUAD W 42-36 0/25 Steelers PRACTICE SQUAD L 24-27 1/01 at Bengals PRACTICE SQUAD L 20-33 1/08 Bears PRACTICE SQUAD W 24-17 1/12 Colts P 0	09/27	at Vikings							PRA	CTIC	E SQ	UAD)						W	31-30
O/25 Steelers PRACTICE SQUAD L 24-27 1/01 at Bengals PRACTICE SQUAD L 20-31 1/08 Bears PRACTICE SQUAD W 24-17 1/12 Colts P 0 0 0.0 0.0 0	10/13	Bills							PRA	CTIC	E SQ	UAD)						W	42-16
1/01 at Bengals	10/18	Texans							PRA	CTIC	E SQ	UAD)						W	42-36+
1/108 Bears PRACTICE SQUAD W 24-17	10/25	Steelers							PRA	CTIC	E SQ	UAD)						L	24-27
1/12 Colts P 0 0 0 0.0 0.0 0.0 0 0	11/01	at Bengals							PRA	CTIC	E SQ	UAD)						L	20-31
1/22 at Ravens P 1 1 7 100.0 7.0 7.0 0 0 7 0/0 95.8 0 0 0 0 0 W 30-24 1/29 at Colts P 0 0 0 0 0.0 0.0 0.0 0 0 0 0 0 0 0 0 3 -5 -1 0 W 45-26 1/29 at Solution P 0 0 0 0 0.0 0.0 0.0 0 0 0 0 0 0 0 0 0	11/08	Bears							PRA	CTIC	E SQ	UAD)						W	24-17
1/29 at Colts P 0 0 0.0	11/12	Colts	Р	0	0	0	0.0	0.0	0.0	0	0	0	0/0	0.0	0	0	0	0	L	17-34
2/06 Browns DID NOT PLAY (NON-INJURY) L 35-41 2/13 at Jaguars P 0 0 0.0 0.0 0.0 0 0/0 0.0 1 18 18 0 W 31-10 2/20 Lions P 0 0 0.0 0.0 0 0/0 0.0 3 -3 -1 0 W 46-25 2/27 at Packers P 2 0 0 0 0 0 0 39.6 0 0 0 L 14-40 01/03 at Texans DID NOT PLAY (NON-INJURY) W 41-38	11/22	at Ravens	Р	1	1	7	100.0	7.0	7.0	0	0	7	0/0	95.8	0	0	0	0	W	30-24+
2/13 at Jaguars P 0 0 0.0<	11/29	at Colts	Р	0	0	0	0.0	0.0	0.0	0	0	0	0/0	0.0	3	-5	-1	0	W	45-26
2/20 Lions P 0 0 0.0 </td <td>12/06</td> <td>Browns</td> <td></td> <td></td> <td></td> <td></td> <td></td> <td>DID</td> <td>NOT</td> <td>PLAY</td> <td>(NC</td> <td>N-IN</td> <td>IJURY)</td> <td></td> <td></td> <td></td> <td></td> <td></td> <td>L</td> <td>35-41</td>	12/06	Browns						DID	NOT	PLAY	(NC	N-IN	IJURY)						L	35-41
2/27 at Packers P 2 0 0 0.0 0.0 0 0 0/0 39.6 0	12/13	at Jaguars	Р	0	0	0	0.0	0.0	0.0	0	0	0	0/0	0.0	1	18	18	0	W	31-10
01/03 at Texans DID NOT PLAY (NON-INJURY) W 41-38	12/20	Lions	Р	0	0	0	0.0	0.0	0.0	0	0	0	0/0	0.0	3	-3	-1	0	W	46-25
	12/27	at Packers	Р	2	0	0	0.0	0.0	0.0	0	0	0	0/0	39.6	0	0	0	0	L	14-40
2020 TOTALS 6-0 3 1 7 33.3 2.3 7.0 0 0 7 0/0 42.4 7 10 18 0 11-5	01/03	at Texans						DID	NOT	PLAY	(NC	N-IN	IJURY)						W	41-38
	2020 T	OTALS	6-0	3	1	7	33.3	2.3	7.0	0	0	7	0/0	42.4	7	10	18	0	11-5	

^{+ -} Overtime

	LOGA	N WO	ODS	IDE'S	201	19 G)	KG A	REGU	LAR	-SEAS	ON S	TATIS	STICS	5 (TI	TAN	1S)		
							PA	SSING	i				R	USHII	NG			
DATE	OPPONENT	P/S	ATT	CMP	YDS	PCT	Y/A	Y/C	TD I	NT LG	SK/YD	RATE	ATT	YDS	LG	TD	W/L	SCORE
09/08	at Browns							Ε	DID NO	OT PLAY							W	43-13
09/15	Colts							PR.	ACTIO	E SQUA)						L	17-19
09/19	at Jaguars							PR.	ACTIO	E SQUA)						L	7-20
09/29	at Falcons							PR.	ACTIO	E SQUA)						W	24-10
10/06	Bills							PR.	ACTIO	E SQUA)						L	7-14
10/13	at Broncos							PR.	ACTIO	E SQUA)						L	0-16
10/20	Chargers							PR.	ACTIO	E SQUA)						W	23-20
10/27	Buccaneers							PR.	ACTIO	E SQUA)						W	27-23
11/03	at Panthers							PR.	ACTIO	E SQUA)						L	20-30
11/10	Chiefs							PR.	ACTIO	E SQUA)						W	35-32
11/24	Jaguars							N	10 TC	ROSTER	2						W	42-20
12/01	at Colts							N	10 TC	ROSTER	2						W	31-17
12/08	at Raiders							N	10 TC	ROSTER	2						W	42-21
12/15	Texans							PR.	ACTIO	E SQUA)						L	21-24
12/22	Saints							PR.	ACTIO	E SQUA)						L	28-38
12/29	at Texans							PR.	ACTIO	E SQUAI)						W	35-14
2019 T	OTALS	0-0	0	0	0	0.0	0.0	0.0	0	0 0	0/0	0.0	0	0	0	0	9-7	

						P.A	SSING	j .					R	USHII	NG			
DATE OPPONENT	P/S	ATT	CMP	YDS	PCT	Y/A	Y/C	TD	INT	LG	SK/YD	RATE	ATT	YDS	LG	TD	W/L	SCORE
01/22 Bengals						DI	D NO	Γ PLA	Y (N	ON-I	NJURY)						L	16-19
2021 TOTALS	0-0	0	0	0	0.0	0.0	0.0	0	0	0	0/0	0.0	0	0	0	0	0-1	

LOGAN W	/OODSIDE'S	2020 GXG	POSTSEASO	N STATISTICS	(TITANS)

						PA	SSINC	خ ر					К	RUSHII	٧G			
DATE OPPONENT	T P/S	ATT	CMP	YDS	PCT	Y/A	Y/C	TD	INT	LG	SK/YD	RATE	ATT	YDS	LG	TD	W/L	SCORE
01/10 Ravens						DI	D NO	T PLA	Y (N	ON-I	NJURY)						L	13-20
2020 TOTALS	0-0	0	0	0	0.0	0.0	0.0	0	0	0	0/0	0.0	0	0	0	0	0-1	

LOGAN WOODSIDE'S 2019 GXG POSTSEASON STATISTICS (TITANS) PASSING RUSHING DATE OPPONENT P/S ATT CMP YDS PCT Y/A Y/C TD INT LG SK/YD RATE ATT YDS LG TD W/L SCORE 01/04 at Patriots PRACTICE SQUAD W 20-13 01/11 at Ravens PRACTICE SQUAD W 28-12 01/19 at Chiefs PRACTICE SOUAD L 24-35 2019 TOTALS 0-0 0 0 0.0 0.0 0.0 0 0 0/0 0.0 0 0 0 0 2-1



DLAMIDE ZACCHEAUS

Wide Receiver

07/23/97

HEIGHT 5'8" WEIGHT 194 LBS NFLEXP.

4 YRS

CFA '19

HOMETOWN

PLAINFIELD, N.J.

COLLEGE

VIRGINIA

CAREER

- » Notched two receptions for 13 yards (6.5 avg.) in Week 13 vs. Pittsburgh.
- Tallied a season-high five receptions for a team-leading 91 receiving yards (18.2 avg.) vs. Washington in Week 12.
- » Rushed for 13 yards and caught one reception for 9 yards in Week 11 vs. Chicago.
- Caught two receptions for 34 yards (17.0 avg.) in Week 10 vs. Carolina.
- Tallied two receptions for 19 yards (9.5 avg.) and one total tackle in Week 9 vs. LA Chargers.
- » Finished with one pass for 10 yards in Week 8 vs. Carolina.
- » Notched three receptions for 31 yards (10.3 avg.) in Week 7 against Cincinnati.
- Finished with four receptions for a team-high 58 yards (14.5 avg.) against San Francisco in Week 6.
- » Recorded two receptions for 39 yards (19.5 avg.) and one touchdown, his second of the season and seventh of his career in Week 5 vs. Tampa Bay.
- Tallied two receptions for 55 yards (27.5 avg.), including a season-long 42-yard reception in Week 4 vs. Cleveland.
- Finished with two receptions for 49 yards (24.5 avg) in Week 3 vs Seattle.
- Finished with two receptions for 21 yards (10.5 avg) and one touchdown, his first this season and the sixth of his career, in Week 2 vs. LA Rams.
- » Recorded four receptions for 49 yards vs. New Orleans in Week 1.

CAREER

- Has appeared in 50 games (19 starts), producing 84 receptions for 1,260 yards (15.0 avg.) and seven touchdowns.
- » Played in 17 games (eight starts), setting single-season

- career highs for receptions (31) for receiving yards (406) and touchdowns (three) in 2021.
- » Recorded a career-high 20 receptions for 274 yards (13.7 avg.) and one touchdown in 11 games with two starts in 2020 before being placed on the Reserve/Injured list.
- Appeared in 10 games with three catches for 115 yards, including one receiving touchdown, and recovered a fumble in the end zone for a touchdown as a rookie in 2019.
- Recorded his first NFL catch during Week 14 against the Carolina Panthers. According to the Elias Sports Bureau, his 93-yard touchdown catch is the longest first-career reception in NFL history. It is the third-longest reception in Falcons' history behind a 98-yard reception by Michael Haynes (1993) and a 94-yard catch by Jamal Anderson (2001).
- In Week 16 with two seconds left in the game, the Falcons kicked off and the 49ers fumbled on a lateral pass that led to Olamide Zaccheaus recovering the ball in the end zone for a touchdown. The last fumble recovery for a touchdown on a kickeff in franchise history occurred on Nov. 13, 1994 (Eric Jack).

COLLEGE

- Played in 50 games throughout four seasons at Virginia, recording 250 receptions for 2,753 yards and 22 touchdowns with a career-long 86-yard reception.
- Saw career-highs during senior campaign, marking 93 receptions for 1,058 receiving yards and nine touchdowns.

PERSONAL

- Played running back and defensive back at St. Joseph's Prep for head coach Gabe Infante and was rated a threestar recruit by ESPN.com, Scout.com, Rivals.com, and 247Sports.com.
- » Part of USA Football's 2015 International Bowl roster.
- » Ran track in the AAU Junior Olympics and made it to nationals from 2007 to 2010.

IN THE COMMUNITY

Giving Back

- As part of the Falcons' Hometown Huddle in 2019, Zaccheaus painted and helped with landscaping at a Habitat for Humanity Build on the Westside alongside members of the Atlanta Police Department.
- » In his rookie season in 2019, Zaccheaus served dinner to pediatric cancer patients and their families at the Ronald McDonald House in Atlanta and packed food for families in need at the Atlanta Community Food Bank.
- » During Halloween last year, Zaccheaus and a group of teammates dressed up in Halloween costumes and surprised patients

TRANSACTIONS

» Signed by the Atlanta Falcons as a college free agent on April 29, 2019.

	REGULAR SEASON COMPARISON: RECEIVING - NEW ORLEANS SAINTS													
DATE	OPP	W/L	GP/GS	REC	YDS.	AVG.	TD	LG	TGTS	YAC				
11/28/19	ATL vs. NO	L	Р	0	0	0	0	0	1	0				
11/22/20	ATL @ NO	L	Р	1	10	10.0	0	10	1	-1				
11/7/21	ATL @ NO	W	Р	3	58	19.3	2	49	3	15				
1/9/22	ATL vs. NO	L	Р	3	47	15.7	0	28	3	8				
9/11/22	ATL vs. NO	L	S	4	49	12.3	0	22	4	10				
TOTALS		1/4	5/1	11	164	14.9	2	49	12	32				

	OLAMI	DE ZACC	HEAU	S' NFL	REGUL	AR SEA	SON RI	USHIN	IG/RECI	EIVING !	STATIST	rics	
	RECEIVING RUSHING												
DATE	TEAM	GP	GS	NO.	YDS.	AVG.	LG	TD	NO.	YDS.	AVG.	LG	TD
2022	Falcons	13	9	32	478	14.9	45	2	2	7	3.5	13	0
2021	Falcons	17	8	31	406	13.1	49	3	1	2	2.0	2	0
2020	Falcons	11	2	20	274	13.7	51t	1	1	0	0.0	0	0
2019	Falcons	10	0	3	115	38.3	93t	1	0	0	0.0	0	0
NFL TO	NFL TOTALS 51 19 86 1,273 14.8 93T 7 4 9 2.3 13 0												

		OLAMIDE :	ZACCHE	AUS' NF	L REGI	JLAR 9	SEASON	RETU	RN STA	TISTICS			
	KICKOFF RETURNS PUNT RETURNS												
DATE	TEAM	RET.	YDS.	AVG.	LG	TD	NO.	FC	YDS.	AVG.	LG	TD	
2022	Falcons	0	0	0.0	0	0	0	0	0	0.0	0	0	
2021	Falcons	2	41	20.5	24	0	3	2	36	12.0	17	0	
2020	Falcons	0	0	0.0	0	0	0	0	0	0.0	0	0	
2019	Falcons	0	0	0.0	0	0	0	0	0	0.0	0	0	
NFL TOTALS 2 41 20.5 24 0 3 2 36 12.0 17										0			

OLAMIDE ZACCHEAUS' SINGLE-GAME HIGHS: RUSHING/RECEIVING

Kickoff Return Yards 24 at San Francisco 49ers, Dec 19, 2021 **Rush Attempts** 1 vs. Tampa Bay Buccaneers, Dec 05, 2021 1 vs. Detroit Lions, Oct 25, 2020 17 vs. New England Patriots, Nov 18, 2021 **Rushing Yards** 2 vs. Tampa Bay Buccaneers, Dec 05, 2021 Longest Kickoff Return 24 at San Francisco 49ers, Dec 19, 2021 Longest Runs 13 vs. Chicago Bears, Nov 20, 2022 17 vs. New England Patriots, Nov 18, 2021 2 vs. Tampa Bay Buccaneers, Dec 05, 2021 Fair Catches 1 at Miami Dolphins, Oct 24, 2021 Receptions 8 at Green Bay Packers, Oct 05, 2020 1 vs. New York Jets, Oct 10, 2021 19 vs. New York Jets, Oct 10, 2021 5 at Washington Commanders, Nov 27, 2022 Punt Return Vards

4 vs. San Francisco 49ers, Oct 16, 2022 ...3 more at 4. Longest Punt Return 17 at Miami Dolphins, Oct 24, 2021 18 vs. New York Jets, Oct 10, 2021 18 vs. New York Jets, Oct 10, 2021 19 at Washington Commanders, Nov 27, 2022 19 2 vs. New York Jets, Oct 10, 2021 2 vs. New York Jets, Oct 24, 2021 2 vs. New York Jets, Oct 10, 2021 2 vs. New York

19.3 at New Orleans Saints, Nov 07, 2021 Special Teams Tackles 1 vs. Tampa Bay Buccaneers, Dec 05, 2021
18.2 at Washington Commanders. Nov 27, 2022 1 vs. New England Patriots. Nov 18, 2021

 Longest Receptions 93t vs. Carolina Panthers, Dec 08, 2019
 ...6 more at 1.

 51t vs. Denver Broncos, Nov 08, 2020
 Most TDs
 2 at New Orleans Saints, Nov 07, 2021

 49 at San Francisco 49ers, Dec 19, 2021
 1 at Tampa Bay Buccaneers, Oct 09, 2022

Seceiving TDs ## Saints, Nov 07, 2021 ## Los Angeles Rams, Sep 18, 2022 ## Los Angeles Rams, Sep 18, 2022 ## Los Angeles Rams, Sep 18, 2022 ## Miscellaneous Tackles 1 vs. Los Angeles Chargers, Nov 06, 2022 ## Los Angeles Rams, Sep 18, 2022

...3 more at 1.1 more at 1.

All-Purpose Yards 103 vs. Denver Broncos, Nov 08, 2020
93 vs. Carolina Panthers, Dec 08, 2019

91 at Washington Commanders, Nov 27, 2022

1 at San Francisco 49ers, Dec 19, 2021 1 vs. New England Patriots, Nov 18, 2021

Kickoff Returns

	OLAMIDE	ZACCHEAUS' 100-YA	ARD RECEIVING	GAMES (1): REG	ULAR SEASON	
DATE	TEAM	NO.	YDS.	AVG.	LG	TD
11/08/2	O BRONCOS	4	103	25.8	51t	1

					Z UAU	KEGU	LAH-S	SEASO	N STAT	ristics	i (FAL	.GUN	S J	
				REC	EIVING			RUSHING						
DATE	OPPONENT	P/S	NO.	YDS.	AVG.	LG	TD	NO.	YDS.	AVG.	LG	TD	W/L	SCORE
09/11	Saints	S	4	49	12.3	22	0	0	0	0.0	0	0	L	26-27
09/18	at Rams	S	2	21	10.5	11t	1	0	0	0.0	0	0	L	27-31
09/25	at Seahawks	P	2	49	24.5	26	0	0	0	0.0	0	0	W	27-23
10/02	Browns	P	2	55	27.5	42	0	0	0	0.0	0	0	W	23-20
10/09	at Buccaneers	S	2	39	19.5	20	1	0	0	0.0	0	0	L	15-21
10/16	49ers	S	4	58	14.5	37	0	0	0	0.0	0	0	W	28-14
10/23	at Bengals	P	3	31	10.3	12	0	0	0	0.0	0	0	L	17-35
10/30	Panthers	S	1	10	10.0	10	0	1	-6	-6.0	-6	0	W	37-34+
11/06	Chargers	S	2	19	9.5	15	0	0	0	0.0	0	0	L	17-20
11/10	at Panthers	S	2	34	17.0	28	0	0	0	0.0	0	0	L	15-25
11/20	Bears	S	1	9	9.0	9	0	1	13	13.0	13	0	W	27-24
,	at Commanders	S	5	91	18.2	45	0	0	0	0.0	0	0	L	13-19
12/04	Steelers	Р	2	13	6.5	10	0	0	0	0.0	0	0	L	16-19
2022 TC		13-9	32	478	14.9	45	2	2	7	3.5	13	0	5-8	

OLAMIDE ZACCHEAUS' 2021 GXG REGULAR-SEASON STATISTICS	

				REC	EIVING	RUSHING								
DATE	OPPONENT	P/S	NO.	YDS.	AVG.	LG	TD	NO.	YDS.	AVG.	LG	TD	W/L	SCORE
09/12	Eagles	Р	0	0	0.0	0	0	0	0	0.0	0	0	L	6-32
09/19	at Buccaneers	Р	2	22	11.0	12	0	0	0	0.0	0	0	L	25-48
09/26	at Giants	Р	3	32	10.7	14	1	0	0	0.0	0	0	W	17-14
10/03	Football Team	S	1	15	15.0	15	0	0	0	0.0	0	0	L	30-34
10/10	Jets	S	2	20	10.0	15	0	0	0	0.0	0	0	W	27-20
10/24	at Dolphins	Р	1	13	13.0	13	0	0	0	0.0	0	0	W	30-28
10/31	Panthers	S	1	12	12.0	12	0	0	0	0.0	0	0	L	13-19
11/07	at Saints	Р	3	58	19.3	49	2	0	0	0.0	0	0	W	27-25
11/14	at Cowboys	Р	2	22	11.0	13	0	0	0	0.0	0	0	L	3-43
11/18	Patriots	Р	3	23	7.7	9	0	0	0	0.0	0	0	L	0-25
11/28	at Jaguars	S	1	5	5.0	5	0	0	0	0.0	0	0	W	21-14
12/05	Buccaneers	S	3	44	14.7	30	0	1	2	2.0	2	0	L	17-30
12/12	at Panthers	Р	0	0	0.0	0	0	0	0	0.0	0	0	W	29-21
12/19	at 49ers	S	2	53	26.5	49	0	0	0	0.0	0	0	L	13-31
12/26	Lions	S	2	32	16.0	17	0	0	0	0.0	0	0	W	20-16
01/02	at Bills	S	2	8	4.0	8	0	0	0	0.0	0	0	L	15-29
01/09	Saints	Р	3	47	15.7	28	0	0	0	0.0	0	0	L	20-30
2021 T	OTALS	17-8	31	406	13.1	49	3	1	2	2.0	2	0	7-10	

OLAMIDE ZACCHEAUS' 2020 GXG REGULAR-SEASON STATISTICS (FALCONS)

				REC	EIVING				RUSHING					
DATE	OPPONENT	P/S	NO.	YDS.	AVG.	LG	TD	NO.	YDS.	AVG.	LG	TD	W/L	SCORE
09/13	Seahawks	Р	0	0	0.0	0	0	0	0	0.0	0	0	L	25-38
09/20	at Cowboys	Р	1	10	10.0	10	0	0	0	0.0	0	0	L	39-40
09/27	Bears	Р	4	41	10.3	13	0	0	0	0.0	0	0	L	26-30
10/05	at Packers	P	8	86	10.8	16	0	0	0	0.0	0	0	L	16-30
10/11	Panthers	S	1	13	13.0	13	0	0	0	0.0	0	0	L	16-23
10/18	at Vikings	Р	0	0	0.0	0	0	0	0	0.0	0	0	W	40-23
10/25	Lions	Р	0	0	0.0	0	0	1	0	0.0	0	0	L	22-23
10/29	at Panthers	Р	0	0	0.0	0	0	0	0	0.0	0	0	W	25-17
11/08	Broncos	S	4	103	25.8	51t	1	0	0	0.0	0	0	W	34-27
11/22	at Saints	Р	1	10	10.0	10	0	0	0	0.0	0	0	L	9-24
11/29	Raiders	Р	1	11	11.0	11	0	0	0	0.0	0	0	W	43-6
12/06	Saints					INJU	URED RE	SERVE					L	16-21
12/13	at Chargers					INJU	URED RE	SERVE					L	17-20
12/20	Buccaneers					INJU	URED RE	SERVE					L	27-31
12/27	at Chiefs					INJU	URED RE	SERVE					L	14-17
01/03	at Buccaneers					INJU	URED RE	SERVE					L	27-44
2020 T	OTALS	11-2	20	274	13.7	51T	1	1	0	0.0	0	0	4-12	

OLAMIDE ZACCHEAUS' 2019 GXG REGULAR-SEASON STATISTICS (FALCONS)

				REC	EIVING		RUSHING							
DATE	OPPONENT	P/S	NO.	YDS.	AVG.	LG	TD	NO.	YDS.	AVG.	LG	TD V	V/L	SCORE
09/08	at Vikings					ON	INACTIV	E LIST					L	12-28
09/15	Eagles						INACTIV	/E					W	24-20
09/22	at Colts						INACTIV	/E					L	24-27
09/29	Titans						INACTIV	/E					L	10-24
10/06	at Texans						INACTIV	/E					L	32-53
10/13	at Cardinals	Р	0	0	0.0	0	0	0	0	0.0	0	0	L	33-34
10/20	Rams						INACTIV	/E					L	10-37
10/27	Seahawks	Р	0	0	0.0	0	0	0	0	0.0	0	0	L	20-27
11/10	at Saints	Р	0	0	0.0	0	0	0	0	0.0	0	0	W	26-9
11/17	at Panthers	Р	0	0	0.0	0	0	0	0	0.0	0	0	W	29-3
11/24	Buccaneers	Р	0	0	0.0	0	0	0	0	0.0	0	0	L	22-35
11/28	Saints	Р	0	0	0.0	0	0	0	0	0.0	0	0	L	18-26
12/08	Panthers	Р	1	93	93.0	93t	1	0	0	0.0	0	0	W	40-20
12/15	at 49ers	Р	0	0	0.0	0	0	0	0	0.0	0	0	W	29-22
12/22	Jaguars	Р	0	0	0.0	0	0	0	0	0.0	0	0	W	24-12
12/29	at Buccaneers	Р	2	22	11.0	11	0	0	0	0.0	0	0	W	28-22+
2019 T	OTALS	10-0	3	115	38.3	93T	1	0	0	0.0	0	0 7	7-9	

^{+ -} Overtime