

# NEWORLEANS ALEANS ANS 2023

NEW ORLEANS SAINTS WEEKLY MEDIA INFORMATION GUIDE

NEW ORLEANS SAINTS at LOS ANGELES RAMS DECEMBER 21, 2023 @ SOFI STADIUM

GAME INFORMATION. ROSTERS. DEPTH CHART STATISTICS. MINIBIOS



# GAME RELEASE

# NEW ORLEANS SAINTS (7-7) AT LOS ANGELES RAMS (7-7)



THURSDAY, DECEMBER 21, 2023 – 7:15 P.M. (CST)
SoFi STADIUM – INGLEWOOD, CA.

**TV**: Amazon Prime Video (WDSU 6 locally) – Al Michaels (play-by-play), Kirk Herbstreit (color analyst) and Kaylee Hartung (sideline)

**LOCAL RADIO:** WWL (870 AM and 105.3 FM) – Mike Hoss (play-by-play), Deuce McAllister (color analyst) and Jeff Nowak (sideline)

**NATIONAL RADIO:** Westwood One – Spero Dedes (play-by-play) and Mike Golic (color analyst)

**SPANISH LANGUAGE RADIO:** KGLA (830 AM and 105.7 FM) – Mario Jerez (play-by-play), Juan Carlos Ramos and Victor Quinonez (color analysts)



### THE MATCHUP

Coming off a 24-6 win over the New York Giants on Sunday at the Caesars Superdome, the New Orleans Saints (7-7) will play at the Los Angeles Rams (7-7) at So-Fi Stadium on Thursday Night Football. The Rams lead the all-time regular season series 42-34. New Orleans is looking for their first road win at the Rams since 2009 and for their first road win on Thursday Night Football since 2019.

The Saints are tied with the Tampa Bay Buccaneers, their Week 17 opponent, for the first place in the NFC South and also tied with three other 7-7 clubs, including the Rams, in the thick of the Wild Card playoff race.

An energetic defense that did not surrender a touchdown for the second consecutive game, dominant special teams and an efficient offense that did not turn the ball over and scored touchdowns on both red zone trips, served as the formula for New Orleans' second consecutive victory.

New York quarterback Tommy DeVito faced a hostile Caesars Superdome crowd after winning his last three starts, as the Black and Gold defense harassed him into completing only 20-of-34 passes for 177 yards with zero

touchdowns and a 72.8 passer rating, dropping him seven times, a season-high in sacks for New Orleans. With a combination of stout defensive play and special teams units that gave New York unfavorable starting situations, the Giants never reached the red zone.

DE **Tanoh Kpassagnon** led the New Orleans pass rush, posting six tackles (five solo), three sacks for a loss of 20 yards, three stops for losses and four quarterback hits. Rookie DT **Bryan Bresee** added two quarterback takedowns of DeVito, while LB **Demario Davis** led the team with ten tackles (eight solo), one sack and two stops for loss, as he reached 100 stops for the seventh consecutive season. On special teams, DB **J.T. Gray** had one coverage stop, reaching ten tackles for the third consecutive season.

A consistent, complementary New Orleans offense converted 6-of-12 third down conversions as QB **Derek Carr** completed 23-of-28 passes for 218 yards with three touchdowns and zero interceptions, as he set season-highs for scoring throws, completion percentage (82.1) and passer rating (134.8). RB **Alvin Kamara** led New Orleans in both rushing and receiving with 16 carries for 66 yards and five receptions for 44 yards.

### THE COACHES

Dennis Allen was hired as the 17th head coach in New Orleans Saints history on February 8, 2022. Now in his 28th year coaching and 21st in the NFL, Allen has spent 13 seasons in New Orleans in two separate stints, including the six-and-a half campaigns (2015-21) as the team's defensive coordinator prior to being promoted to head coach. He succeeded Sean Payton, who coached the team for 16 seasons, including the 2009 campaign, when Allen was secondary coach and ended with the Super Bowl XLIV championship. When Allen took control of a Black and Gold defense in Week 11 of the 2015 season that was ranked 32nd both in opponent net yards per game and opponent points per game, he methodically molded a unit that has finished in the top 10 in both categories each of the last three years. From 2017 to the present, New Orleans is the only defense in the NFL to rank in the top five in the National Football League in both opponent rushing yards per game and sacks.

In his first year as head coach of the Saints, Allen guided New Orleans through the challenge of significant injuries at several positions to win three of their last four games after a Week 14 bye and give up 20 or fewer points in the final eight contests of the season, ten points apiece in the final three.

Carrying over to the 2023 season, Allen has helped the Saints establish complementary play on offense, defense and special teams, having New Orleans currently tied for first place in the NFC South heading into Thursday night's pivotal conference matchup at the Los Angeles Rams.

Before rejoining the Saints coaching staff in 2015, Allen served as head coach of the Oakland Raiders from 2012-14 and as defensive coordinator of the Denver Broncos in 2011. Prior to his first stint in New Orleans from 2006-10, where he served as assistant defensive line coach from 2006-07 and as secondary coach from 2008-10, Allen was also an assistant with the Atlanta Falcons from 2002-05, where he received his NFL coaching start.

Over the course of his coaching career in New Orleans, Allen has coached linebacker Demario Davis and defensive end Cameron Jordan to career seasons. Davis has led the team in tackles in every campaign since signing with the club as an unrestricted free agent in 2018 and has garnered *AP* All-Pro honors four straight times. Since Allen onship squads returned to New Orleans in 2015, Jordan's 88.5 sacks rank third in the NFL.

Allen played safety at Texas A&M from 1992-95, where he started the final 21 games of his college career before being signed as an undrafted free agent by the Buffalo Bills in 1996. Prior to entering the National Football League coaching ranks in 2002, Allen served as a graduate assistant at his alma mater from 1996-99 and as secondary

coach at the University of Tulsa from 2000-2001. He earned a bachelor of business administration degree and a master's in kinesiology from Texas A&M.

Raised in Hurst, Texas, Allen and his wife, Alisson, have a daughter, Layla and a son, Garrison.

Named the 23rd full-time head coach in franchise history on January 12, 2017, **Sean McVay** became the youngest head coach in modern history. The Rams finished 5-12 in 2022 after an injury-riddled team forced young players to step up. Those young players have combined with a veteran core in 2023, with McVay having the Rams at 7-7 in the thick of the NFC Wild Card playoff race.

The starts aligned in 2021 as McVay and the Rams went "all in" to win Super Bowl LVI. He finished the regular season 12-5 and became the youngest head coach in NFL history to win a Super Bowl. In 2020, McVay and the Rams posted a 10-6 record, his fourth straight winning steasing and earned his third playoff berth in his first four seasons. During the 2019 season the Rams posted a 9-7 record, the third straight winning season under McVay

In 2018, his second season as head coach, the Rams won 13 games, tied for the second-most single-season wins in franchise history, and competed in the organization's fourth Super Bowl. In his first season in 2017, the Rams won seven more games than the previous season, went from last in the league in scoring to first, and made their first postseason appearance in 13 years.

Prior to joining the Rams, McVay was the offensive coordinator (2014-16), tight ends coach (2011-13) and offensive assistant (2010) in Washington. McVay joined Washington prior to 2010 after an undefeated regular season with the Florida Tuskers of the United Football League. The Tuskers finished a perfect 6-0 before losing in the UFL's inaugural championship game. McVay originally entered the National Football League as an offensive assistant with the Tampa Bay Buccaneers.

McVay played wide receiver at Miami (Ohio). His grand-father, John McVay, served in various administrative roles, including director of research development for the New York Giants (1976) and vice president/director of football operations for the San Francisco 49ers (1983-94), as well as serving as general manager one year in San Francisco (1998-99). John McVay oversaw five Super Bowl championship squads and earned induction into the 49ers Hall of Fame in 2013

McVay was born on January 24, 1986 in Marietta, Ga.

# 2022 SAINTS - RAMS STATISTICAL COMPARISON

### **League Rankings**

	<u>Saints</u>	Rams
Record	7-7	7-7
Scoring Avg. (NFL Rank)	22.1 (12t)	23.4 (9)
Opp. Scoring Avg. (NFL Rank)	19.1 (6)	22.1 (19)
Total Off. (NFL Rank)	334.5 (14)	357.2 (9)
Rushing Off. (NFL Rank)	103.2 (19)	121.3 (11)
Passing Off. (NFL Rank)	231.3 (16)	235.9 (11)
Total Def. (NFL Rank)	311.9 (11)	336.9 (18)
Rushing Def. (NFL Rank)	126.4 (25)	110.8 (14)
Passing Def. (NFL Rank)	185.4 (6)	226.1 (21)
Kickoff Return Avg. (NFL Rank)	21.3 (23)	17.8 (31)
Punt Return Avg. (NFL Rank)	12.4 (5)	6.8 (28)
Turnover Margin (NFL Rank)	+5 (8t)	-2 (18t)
Penalties	85	81
Penalty Yards	780	659
Opp. Penalties	86	90
Opp. Penalty Yards	637	823

### **SERIES HISTORY**

The Saints and Rams have played 76 times in the regular season with Los Angeles holding a 42-34 edge, while the clubs have split two playoff contests. Former longtime foes in the NFC West, the Saints have played only the Atlanta Falcons (108) and the San Francisco 49ers (78) more often than the Rams.

In the 76 regular meetings of the series between the Saints and Rams there has been:

- 1,588 points scored by New Orleans, 1,732 allowed.
- A seven-game New Orleans winning streak from 1990-93.
- Two three-game New Orleans winning streaks in contests played at the Superdome from 1985-87 and 1990-92.
- 41 games decided by double-digits.
- Ten games decided by 21 or more points.
- 34 games decided by eight points or less.
- One 31-point win by New Orleans.
- A 31-point loss by New Orleans.

# NEW ORLEANS SAINTS-L.A. RAMS REGULAR SEASON SERIES FAST FACTS

### **TEAM**

**Saints' Largest Margin of Victory:** 31 (Saints 37, Rams 6, 10/3/93 at Anaheim Stadium)

Rams' Largest Margin of Victory: 31 (Rams 43, Saints 12, 11/28/99 at Trans World Dome)

Current Series Streak: Saints 1 (11/20/23-present)

Saints' Longest Win Streak: 7 (12/9/90-10/3/93)

**Rams' Longest Win Streak:** 5, Two times (10/26/75-10/16/77 and 9/11/83-11/3/85)

**Most Points by Saints:** 49, Rams 21 (11/27/16 at Mercedes-Benz Superdome)

**Most Points by Rams:** 45, Saints 28 (12/5/71 at Los Angeles Memorial Coliseum)

**Most Points, Both Teams:** 80 (Saints 45, Saints 35, 11/4/18 at Mercedes-Benz Superdome)

**Fewest Points by Saints:** 0, Rams 24 (9/22/74 at Los Angeles Memorial Coliseum)

**Fewest Points by Rams:** 0, last Saints 6 (11/9/86 at Louisiana Superdome)

**Fewest Points, Both Teams:** 6, (Saints 6, Rams 0, 11/9/86 at Louisiana Superdome)

### **INDIVIDUAL**

**Most Rushing Yards (Saints):** RB **George Rogers**, 162 yards on 29 carries (5.6 avg.) with one touchdown on 9/13/81 at Louisiana Superdome.

**Most Passing Yards (Saints):** QB **Drew Brees**, 393 yards on 30-of-56 passing with one touchdown on 12/15/13 at Edward Jones Dome.

**Most Receptions (Saints):** WR **Michael Thomas**, 12 receptions for 211 yards (17.6 avg.) with one touchdown on 11/4/18 at the Mercedes-Benz Superdome.

**Most Receiving Yards (Saints):** WR **Michael Thomas**, 211 yards on 12 receptions (17.6 avg.) with one touchdown on 11/4/18 at Mercedes-Benz Superdome.

**Most Rushing Yards (Rams):** RB **Willie Ellison**, 247 yards on 26 carries (9.5 avg.) with one touchdown on 12/5/71 at Los Angeles Coliseum.

### **CONTINUED FROM PREVIOUS PAGE-SAINTS-RAMS FAST FACTS**

Most Passing Yards (Rams): Quarterback Jim Everett, 454 yards on 29-of-51 passing with one touchdown on 11/26/89 (OT) at Louisiana Superdome.

Most Receptions (Rams): Wide receiver Flipper Anderson, 15 receptions for 336 yards (22.4 avg.) with one touchdown on 11/26/89 (OT) at Louisiana Superdome.

Most Receiving Yards (Rams): Anderson, 336 yards on 11/26/89 at Louisiana Superdome

### SAINTS-RAMS SUPERLATIVES

A look at the top individual performances for Saints players • WR Andre Hastings - Six receptions for 120 yards, @ the against the Rams in the previous 76 regular season meetings between the two clubs.

### RUSHING YARDAGE vs. RAMS (100+yards)

- RB George Rogers 30 carries for 162 yards, @ the Superdome, Sept. 13, 1981.
- RB George Rogers 24 carries for 161 yards, @ Los Angeles Memorial Coliseum, Nov. 8, 1981.
- RB Mark Ingram 14 carries for 146 yards and one touchdown, @ Superdome, Nov. 27, 2016.
- RB **Dalton Hilliard** 24 carries for 112 yards, @ the Superdome, Nov. 26, 1989.
- RB Chuck Muncie 15 carries for 109 yards, @ Los Angeles Memorial Coliseum, Nov. 28, 1976.
- RB **Aaron Stecker** 18 carries for 105 yards, @ Edward Jones Dome, Sept. 26, 2004.
- RB Mario Bates 22 carries for 106 yards, @ the Superdome, Oct. 29, 1995.
- RB **Gil Fenerty** 10 carries for 104 yards, @ Anaheim Stadium, Dec. 9, 1990.
- RB Tony Galbreath 20 carries for 100 yards, @ the Superdome, Oct. 30, 1977.

### PASSING YARDAGE vs. RAMS (300+yards)

- QB Drew Brees 39-of-56 for 393 yards, @ Edward Jones Dome, Dec. 15, 2013.
- QB **Drew Brees** 25-of-36 for 346 yards with four TDs , @ Mercedes-Benz Superdome, Nov. 4, 2018.
- QB Aaron Brooks 24-of-41 for 316 yards, @ Edward Jones Dome, Sept. 26, 2004.
- QB **Drew Brees** 28-of-36 for 310 yards with four TDs, @ Mercedes-Benz Superdome, Nov. 27, 2016.

### RECEIVING YARDAGE vs. RAMS (100+ yards)

- WR Michael Thomas 12 receptions for 211 yards and one TD, @ the Mercedes-Benz Superdome, Nov. 4, 2008.
- WR Willie Jackson Eight receptions for 156 yards, @ the Superdome, Dec. 17, 2001.
- WR Eric Martin Six receptions for 132 yards, @ the Superdome, Oct. 30, 1988.
- WR Margues Colston Eight receptions for 129 yards, @ the Superdome, Nov. 11, 2007.
- WR Joe Horn Eight receptions for 121 yards, @ Dome at America's Center, Oct. 28, 2001.
- Superdome, Dec. 7, 1997.
- WR Eric Martin Five receptions for 116 yards, @ Anaheim Stadium, Oct. 22, 1989.
- WR **Andre Hastings** Nine receptions for 113 yards, @ Trans World Dome, Nov. 28, 1999.
- WR Michael Thomas Nine receptions for 108 yards and two TDs, @ Mercedes-Benz Superdome, Nov. 26, 2016.
- WR Eric Martin Five receptions for 107 yards, @ the Superdome, Nov. 26, 1989.
- WR Eric Martin Six receptions for 103 yards, @ the Superdome, Oct. 11, 1992.
- WR Chris Olave Five receptions for 102 yards and one touchdown, @ Caesars Superdome, Dec. 17, 2023.
- RB Alvin Kamara Six receptions for 101 yards and one touchdown, @ L.A. Memorial Coliseum, Nov. 26, 2017.
- WR Az-Zahir-Hakim Six receptions for 100 yards, @ Edward Jones Dome, Oct. 23, 2005.

### SACKS vs. RAMS (3+)

- LB Pat Swilling Three sacks, @ Anaheim Stadium, Oct. 22, 1989.
- LB Pat Swilling Three sacks, @ Anaheim Stadium, Nov. 3. 1991.
- LB Rickey Jackson Three sacks, @ the Superdome, Oct. 11, 1992.
- DT La'Roi Glover Three sacks, @ the Superdome, Nov. 15, 1998.
- DT La'Roi Glover Three sacks, @ Trans World Dome, Nov. 26, 2000.
- DE Charles Grant Three sacks, @ Edward Jones Dome, Sept. 26, 2004.

### **SAINTS-RAMS CONNECTIONS**

Saints Pass Rush Specialist Brian Young was a fifth round draft pick of the Rams in 2000 and played for them from 2000-03...Rams Defensive Line/Run Game Coordinator **Eric Henderson** is a New Orleans native who prepped at Edna Karr HS...Saints Assistant Offensive Line Coach Kevin Carberry served as offensive line coach of the Rams from 2021-22. Carberry and Rams Running Backs Coach Ron Gould served on the same Stanford coaching staff in 2018...Rams Pass Game Specialist Jake Peetz served as as LSU's offensive coordinator and quarterbacks coach in 2021...Rams Area Scout Billy Johnson also served a post-graduate year as Tulane's long-snapper and is the son of former Saints Defensive Line Coach Bill Johnson...Saints Head Coach Dennis Allen and Tight Ends Coach Clancy Barone served on the same Atlanta staff with Rams Secondary Coach Chris Beake. Barone and Rams Defensive Assistant Mike Harris served on the same Chicago Bears coaching staff from 2019-21.. Saints S Jordan Howden prepped at Murrietta (Calif.) HS...Saints Secondary Coach Marcus Robertson prepped at John Muir (Pasadena, Calif.) HS and is a member of the Pasadena Sports Hall of Fame...New Orleans RB Jamaal Williams prepped at Summit (Fontana, Calif.) HS...Saints WR Michael Thomas prepped at Taft Charter (Woodland Hills, Calif.) HS as a senior and Oaks Christian (Westlake Village, Calif) HS as a freshman...Rams WR Cooper Kupp is the grandson of former New Orleans OL Jake Kupp, a member of the Saints All-50th team...Saints WR Chris Olave played at both Mission Hills (San Marcos, Calif.) HS and Eastlake (Chula Vista, Calif.) HS. Olave, Saints LB Pete Werner and Rams DB Jordan Fuller were college teammates at Ohio State...Saints WR Rashid Shaheed prepped at Mt. Carmel (San Diego, Calif.) HS. Shaheed and Rams DT Jonah Williams were college teammates at Weber State...Saints DB Lonnie Johnson Jr. and LB Monty Rice played for Rams Special Teams Coordinator Chase Blackburn in Tennessee in 2022. Robinson played for Marrone in Jacksonville in 2017. Rice and Rams DB **Derion Kendrick** were college teammates at Georgia... Rams Assistant Offensive Line Coach A.C. Carter is a New Orleans native who played at Nicholls State from 2012-15 and served on the same Eastern Illinois coaching staff with Saints Defensive Assistant Adam Gristick at Eastern Illinois in 2018...Holtz played with Rams DT Aaron Donald at Pittsburgh...Rams LB Justin Hollins and Saints OL Calvin Throckmorton were college teammates at Oregon...Saints Senior Defensive Assistant Peter Giunta was defensive backs coach for the Rams in 1997, then was the co-defensive coordinator during the 1998-1999 seasons and in 2000 was the defensive coordinator...Saints FB Adam Prentice and Rams LB Ernest Jones were college teammates at South Carolina in 2020...New Orleans DE Bryan Bresee and Rams TE Davis Allen were

teammates at Clemson...New Orleans RB Kendre Miller, Rams OL Steve Avila, RB Zach Evans and DB Tre Tomlinson were college teammates at TCU...Los Angeles OL Kevin Dotson was a standout at Louisiana-Lafayette...New Orleans CB Isaac Yiadom and Los Angeles S John Johnson III were college teammates at Boston College. Saints Defensive Coordinator Joe Woods tutored Johnson in Cleveland from 2021-22. Woods and Rams Defensive Coordinator Raheem Morris served on the same Tampa Bay Buccaneers coaching staff from 2004-05. Woods tutored Rams DB Ahkello Witherspoon as 49ers passing game coordinator in 2019...Saints LB D'Marco Jackson and Rams DB Shaun Jolly were college teammates at Appalachian State...New Orleans S Tyrann Mathieu, DT Khalen Saunders ad Rams WR Demarcus Robinson were teammates with the Kansas City Chiefs. Saints G/C Max Garcia and Robinson were college teammates at Florida...New Orleans DE Isaiah Foskey and Los Angeles TE Ben Skowronek and RB Kyren Williams were college teammates at Notre Dame...New Orleans WR A.T. Perry and Rams NT Kobie Turner were college teammates at Wake Forest...New Orleans CB Alontae Taylor and Rams OLB Byron Young were college teammates at Tennessee.

# TRANSACTIONS (Aug. 2 — 22)

### **AUGUST**

- **2 –** Signed G **Tommy Kraemer**. Awarded G **Chuck Filiaga** off waivers (Green Bay). Placed LB **Andrew Dowell** on Injured Reserve.
- 3 Placed T Scott Lashley on Injured Reserve.
- **4 –** Signed DE **Cameron Jordan** to two-year extension.
- **6 –** Signed WR **Jontre Kirklin** and placed RB **Eno Benjamin** on Injured Reserve.
- 9 Signed TE J.P. Holtz. Waived/injured G Koda Martin.
- 10 Placed G Koda Martin on Injured Reserve.
- **11 –** Signed LB **Jaylon Smith** and terminated contract of WR **Keke Coutee**.
- **13 –** Reached an injury settlement with G **Koda Martin**.
- **15 –** Signed RB **Darrel Williams** and terminated contract of WR **James Washington**.
- **22 –** Reached an injury settlement with T **Scott Lashley**. Waived WR **Bryan Edwards**.

# TRANSACTIONS (Aug. 29 — Oct. 19)

29 – Waived S Johnathan Abram, LB Nick Anderson, WRs Kawaan Baker, Lynn Bowden Jr., Shaq Davis and Jontre Kirklin, FB Jake Bargas, DL Jerron Cage, TE Lucas Krull, DE Niko Lalos, DT Prince Emili, OLs Mark Evans II and Lewis Kidd, G Chuck Filiaga, DB Adrian Frye, P Blake Gillikin, DT Jack Heflin, DB Anthony Johnson, GTommy Kraemer, LB Ellis Merriweather, S Smoke Monday, LB Anthony Orji, DE Kyle Phillips, OLs Alex Pihlstrom and Calvin Throckmorton and DB Troy Pride. Terminated contracts of LB Ryan Connelly, TEs J.P. Holtz and Jesse James, T Storm Norton, CB Bradley Roby, LB Jaylon Smith, LB Ty Summers and RB Darrel Williams. Traded K Wil Lutz to Denver in exchange for a 2024 seventh round pick. Placed QB Jake Haener on Reserve/Suspended By Commissioner.

- 30 Signed to practice squad; S Johnathan Abram, WR Lynn Bowden, LB Ryan Connely, WR Shaq Davis, OL Mark Evans DL Jack Heflin, DB Anthony Johnson, WR Jontre Kirklin, G Tommy Kraemer, DE Niko Lalos, RB Ellis Merriweather, T Storm Norton, LB Anfernee Orji, DE Kyle Phillips and LBs Jaylon Smith. and Ty Summers.
- 31 Terminated the practice squad contracts of RB Ellis Merriweather and LB Ty Summers and signed RBs Tony Jones Jr. and Jordan Mims to the practice squad.

### **SEPTEMBER**

- **4** Terminated practice squad contract of OL **Mark Evans II** and signed TE **Tommy Hudson** to the practice squad.
- **6** Placed QB **Jake Haener** on Reserve/Suspended By Commissioner.
- **9** Placed WR **Tre'Quan Smith** on Injured Reserve. Standard elevations of practice squad LB **Ryan Connelly** and RB **Tony Jones Jr**. Signed G/C **Cesar Ruiz** to a four-year contract extension.
- 12 Signed WR Lynn Bowden Jr. and DE Kyle Phillips to active roster from practice squad, signed DB Faion Hicks, TE Michael Jacobson and LBs Terrell Lewis and Ty Summers to practice squad, terminated practice squad contract of WR Jontre Kirklin, placed LB Ryan Connelly on practice squad injured Reserve and placed DE Payton Turner on Injured Reserve.
- **18** Standard elevations of practice squad LB **Ty Summers** and RB **Tony Jones Jr**.
- 19 Waived RB Kirk Merritt.
- 20 Signed RB Tony Jones Jr. to the active roster from

the practice squad, signed DB **Cameron Dantzler Sr.** to the practice squad and placed S **Marcus Maye** on Reserve/ Suspended by Commissioner.

- **21** S LB **Ty Summers** to the active roster from the practice squad and signed RB **Kirk Merritt** to the practice squad.
- 23 Placed RB Jamaal Williams on Injured Reserve, elevated S Johnathan Abram and DB Camron Dantzler Sr. to the active roster. Signed DE Carl Granderson to a four-year contract extension.
- **25** RB **Alvin Kamara** reinstated from Reserve/Suspended by Commissioner.
- 27 Released WR Tre'Quan Smith from Injured Reserve. T Storm Norton terminated practice squad contract (signed to Atlanta active roster). Terminated practice squad contract of RB Kirk Merritt. Signed QB Jake Luton from Carolina practice squad to active roster. Signed S Daniel Sorensen and OL Mark Evans to the practice squad.
- **30** Elevated S **Johnathan Abram** and DB **Camron Dant**z**-ler Sr.** to the active roster.

### **OCTOBER**

- 2 Terminated practice squad contract of LB **Terrell Lewis**
- **4** Signed T **Cameron Erving** to the practice squad.
- **7** Waived RB **Tony Jones Jr.**. Standard elevations of practice squad S **Johnathan Abram** and **Daniel Sorensen**. Signed practice squad G **Tommy Kraemer** to active roster.
- **9** Terminated practice squad contract of S **Anthony Johnson**, placed WR **Shaq Davis** on Practice Squad Injured Reserve and waived G **Tommy Kraemer**. Activated S **Marcus Maye** from Reserve/Suspended by Commissioner.
- **11** Signed TE **J.P. Holtz**, WR **Jontre Kirklin** and G **To**m**my Kraemer** to practice squad.
- **14** Placed FB **Adam Prentice** on Injured Reserve. Standard elevations of practice squad TE **J.P. Holtz** and **Daniel Sorensen**. Signed practice squad RB **Jordan Mims** to active roster.
- **16** Waived QB **Jake Luton**. Reinstated QB **Jake Haener** from Reserve/Suspended By Commissioner.
- **19** Signed G **Tommy Kraemer** to the active roster from the practice squad, standard practice squad elevations of T **Cameron Erving** and LB **Jaylon Smith**, waived RB **Jordan Mims** and activated RB **Jamaal Williams** from Injured Reserve.

# TRANSACTIONS (Oct. 20 — Dec. 16)

### **OCTOBER**

- 20 Waived G Tommy Kraemer.
- 23 Signed RB Jordan Mims to the practice squad.
- **24** Signed G **Tommy Kraemer** to the practice squad. Activated LB **Ryan Connelly** from Practice Squad Injured Reserve. Terminated practice squad contract of TE **J.P. Holtz**.

### **NOVEMBER**

- 2 LB **Jaylon Smith** terminated practice squad contract (signed to Las Vegas active roster). Signed LB **Cory Little-ton** to the practice squad. Placed LB **Ryan Connelly** on practice squad Injured Reserve.
- **4** Elevated LB **Cory Littleton** to the active roster.
- 6 Signed DE Jordan Willis to the practice squad.
- **8** LB **Cory Littleton** terminated practice squad contract (signed to Houston active roster).
- **11** Activated FB **Adam Prentice** from Injured Reserve. Waived WR **Keith Kirkwood**.
- 14 Waived FB Adam Prentice. Re-signed WR Keith Kirkwood. Terminated practice squad contract of DE Jordan Willis.
- **16** Signed FB **Adam Prentice** and DE **Jason Pierre-Paul** to practice squad.
- **21** Signed WR **Marquez Callaway** to the practice squad, signed DB **Cameron Dantzler** to the active roster from the practice squad and placed WR **Michael Thomas** on Injured Reserve.
- 25 Elevated DE Jason Pierre-Paul and FB Adam Prentice to the active roster from the practice squad (standard elevations) and placed CB Marshon Lattimore on Injured Reserve.
- **28** DE **Jason Pierre-Paul** terminated practice squad contract (signed to Miami active roster).
- **29** Signed DB **Shemarr Jean-Charles** to the practice squad.
- **30** Signed S **Johnathan Abram** to active roster from practice squad. Signed K **Austin Seibert** to practice squad.

### **DECEMBER**

2 – Elevated WR Marquez Callaway and FB Adam Prentice to the active roster from the practice squad (standard elevations).

- **5** Terminated practice squad contract of S **Daniel Sorensen**.
- **6** Awarded LB **Monty Rice** off waivers from Tennessee, signed DT **P.J. Mustipher** to the active roster from Denver practice squad and placed S **Marcus Maye** and DL **Malcolm Roach** on Injured Reserve.
- **7** Signed DT **John Penisini** to the practice squad. Terminated practice squad contract of K **Austin Seibert** and activated WR **Shaq Davis** from Practice Squad Injured Reserve.
- **9** Elevated DL **Jack Heflin** and WR **Marquez Callaway** to active roster from practice squad (standard elevations), signed FB **Adam Prentice** to active roster from practice squad and placed OL **Nick Saldiveri** on Injured Reserve.
- 13 Signed RB James Robinson to the practice squad.
- 16 Elevated T Cameron Erving and WR Marquez Callaway to active roster from practice squad (standard elevations).

# SAINTS PRONUNCIATION GUIDE

### **PLAYERS**

СВ	Paulson Adebo (uh-DEE-boh)
DB	Ugo Amadi (ooh-go uh-MAH-dee)

LB Zack **Baun** (BONN)
WR Lynn **Bowden** (BOH-den)
DT Bryan **Bresee** (bruh-ZEE)

WR **Marquez** Callaway (MAR-Kwez)
LB **Demario** Davis (duh-MAR-ee-oh)

DE Isaiah Foskey (FAW-skee)

K Blake Grupe (GROOP-ee)

RB Alvin Kamara (kuh-Mare-Uh)

DE **Tanoh Kpassagnon** (tawn-oh pass-N-yo) S **Tyrann Mathieu** (ty-REN MATH-you)

ΤE Foster Moreau (muh--ROH) WR Chris Olave (oh-LAH-vay) Т Andrus Peat (ann-druss pete) Т Ryan Ramczyk (RAM-check) DT Khalen Saunders (KAWL-en) LB Nephi Sewell (KNEE-fy soo-ul) CB Alontae Taylor (Alon-tay) WR Rashid Shaheed (rah-SHEED) ΤE Isaac Yiadom (YEAH-dum)

### **COACHES**

Senior Offensive Asst. Bob **Bicknell** (bick-NELL).

Senior Defensive Asst. Peter Giunta (GEN-ta)

### HALL OF FAME

### **EVANS SEMIFINALIST FOR PRO FOOTBALL HALL**

Former New Orleans Saints right guard Jahri Evans, currently serving as an offensive assistant on the coaching staff, is one of 25 Modern-Era Player Semifinalists for the Pro Football Hall of Fame's Class of 2024. Originally selected by New Orleans in the fourth round of the 2006 NFL Draft out of Division II Bloomsburg, Evans arrived in New Orleans and captured right guard duties in training camp. For his Black and Gold career, Evans started all 169 regular season games and ten postseason contests that he appeared in at right guard, finishing his career opening 14 contests at Green Bay in 2017. He was a five-time Associated Press All-Pro selection and was selected to six consecutive Pro Bowls from 2009-14. A 2010's selection to the All-Decade team, Evan's four first-team All-Pro selections are double that of any other player in Saints history.

# HONORS

### NFC SPECIAL TEAMS PLAYER OF THE WEEK

WEEK 5: K Blake Grupe

New Orleans Saints 34, New England Patriots 0 @ Gillette Stadium, Oct. 8, 2023

Finished two-for-two on field goal attempts with a career-long of 54 yards and a 53-yarder and went a perfect 4-for-4 on PAT attempts. Also had five kickoffs sail through the end zone for touchbacks. Grupe was the first Saints kicker to boot two field goals of at least 50 yards in a contest since John Carney (at St. Louis, 9/26/04), only the fifth Saints player to do so overall and only the sixth occurrence.

### NFC DEFENSIVE PLAYER OF THE WEEK

**WEEK 9: CB Paulson Adebo** 

New Orleans Saints 24, Chicago Bears 17 @ Caesars Stadium, Nov. 5, 2023

Finished with seven tackles (five solo), two interceptions, three passes defensed, a forced fumble and a fumble recovery. Adebo's two interceptions marked a single-game career best, bringing his total to four interceptions on season, also marking a career-high. Contest marked the first time in his career that Adebo has recorded an interception in back to back weeks. Adebo also set a new career mark in passes defensed in a season with 11 total after nine weeks of action. Adebo's efforts in the secondary helped lead the defense to force five turnovers for the first time since 2020 regular season finale at Carolina, where the Black and Gold had a five-interception performance.

### NEW ORLEANS SAINTS MAN OF THE YEAR: S TYRANN MATHIEU

2023 team winner and team nominee for Walter Payton NFL Man of the Year for dedication to the community and charitable endeavors and excellent play on the field.

# SCHEDULE/RESULTS

Date	Opponent	Result/Time/Network
Sept. 1	0 TENNESSEE TITANS	W, 16-15
Sept. 18	3 @ Carolina Panthers	W, 20-17
Sept. 23	B @ Green Bay Packers	L, 17-18
Oct. 1	TAMPA BAY BUCCAN	EERS L, 9-26
Oct. 8	@ New England Patriots	W, 34-0
Oct. 15	@ Houston Texans	L, 13-20
Oct. 19	JACKSONVILLE JAGU	ARS L, 24-31
Oct. 29	@ Indianapolis Colts	W, 38-27
Nov. 5	CHICAGO BEARS	W, 24-17
Nov. 12	@ Minnesota Vikings	L, 19-27
Nov. 19	BYE	
Nov. 26	@ Atlanta Falcons	L, 15-24
Dec. 3	DETROIT LIONS	L, 28-33
Dec. 10	CAROLINA PANTHERS	W, 28-6
Dec. 17	NEW YORK GIANTS	W, 24-6
Dec. 21	@ Los Angeles Rams	7:15/Amazon
Dec. 31	@ Tampa Bay Buccane	ers NOON/FOX
Jan. 6-7	7* ATLANTA FALCONS	TBD

# **HONORS**

### **FAMILY TIES**

Numerous Saints players, coaches and administrators are not the only members of their families to make a name for themselves in pro football. 23 Saints roster players on the active roster, coaches or front office staff have relatives who have played, coached or served in the front office in the NFL.

**Head Coach Dennis Allen** - Late father, Grady Allen, played linebacker for the Atlanta Falcons from 1968-72.

Offensive Coordinator Pete Carmichael - Late father, Pete, served as an NFL assistant from 1994-2003 following a long college coaching career, with the Jacksonville Jaguars (1994-99), Cleveland Browns (2000) and Chicago Bears (2002-03).

Senior Offensive Assistant Bob Bicknell - Father, Jack spent 13 seasons as a head coach in NFL Europe. Brother, Jack Jr. served as an assistant with the New York Giants, Kansas City Chiefs, Pittsburgh Steelers and Miami Dolphins.

Offensive Assistant D.J. Williams - Father, Doug, is a veteran of Washington's front office, who won Super Bowl XXII as their starting quarterback, the pinnacle of a storied 12-year pro football career, which includes him being in the Buccaneers Ring of Honor, also working in the Tampa Bay front office.

**VP/Assistant General Manager-College Personnel Jeff Ireland** – Stepson of Kansas City Chiefs Hall of Fame line-backer/center E.J. Holub. Grandson of Eagles running back and Bears personnel exec. Jim Parmer.

**National Scout Terry Wooden** - Brother, JoJo, is Director of Player Personnel for the Los Angeles Chargers.

**QB Derek Carr -** Older brother, David, was the No. 1 overall pick in 2002 by the Houston Texans and played 11 years with Houston, Carolina, the New York Giants and San Francisco. Uncle, Lon Boyett, played tight end for Tampa Bay, the Raiders and San Francisco.

**LB Demario Davis -** Late cousin Steve McNair was a former standout quarterback for the Houston Oilers/ Tennessee Titans (1995-2005) and Ravens (2006-07).

**QB Taysom Hill** - Brother-in-law, David Nixon played line-backer for the Raiders (2009), Texans (2010) and Rams (2010-11).

**DB Jordan Howden** - Cousin, Saldin Martin, played with the New York Giants, New York Jets and San Francisco 49ers. **LB D'Marco Jackson -** Cousin, Maurice Morris played running back for Seattle (2002-08) and Detroit (2009-11).

**DE Cameron Jordan -** Father, Steve, had a prolific 13-year career at tight end for the Vikings, with six Pro Bowl selections, being inducted into their Ring of Honor.

**TE Juwan Johnson -** Brother George, played defensive end for eight years in the NFL with the Tampa Bay Buccaneers, Minnesota Vikings, Detroit Lions and Saints.

**C/G Erik McCoy** - Cousin, Jorvoski Lane, played full-back for four years in the NFL with the Miami Dolphins and Tampa Bay Buccaneers.

**G/T Andrus Peat** - Father, Todd, played six NFL seasons with the Phoenix/Arizona Cardinals and the Raiders.

**LB Nephi Sewell** - One brother, Penei, was the No. 7 overall pick in the 2021 NFL Draft of the Detroit Lions, this week's opponent. A second brother, Noah, was a fifth round draft pick of the Chicago Bears, who the Saints played on November 5. Uncle Isaac Sopaga played in the NFL for nine years with the 49ers (2004-12), Patriots (2013) and Cardinals (2013) and another uncle, Richard Brown played for the Rams (1987-89), Chargers (1990), Browns (1991-93) and Vikings (1994-96).

**LB Pete Werner** - Father, Greg, played nine games for the New York Jets in 1989 and went to training camp with the Philadelphia Eagles in 1990.

**RB Jamaal Williams** - Cousin, Victor Butler, played line-backer for the Dallas Cowboys (2009-12), Saints (2013) and Indianapolis Colts (2014).

Senior Scouting Consultant Scott Campbell - Late father, Marion, played for the 49ers (1954-55) and Eagles (1956-61) as one of the league's last two-way players along the line as a two-time Pro Bowl selection and first-team All-Pro (1960), was a defensive assistant with the Patriots (1962-63), the Minnesota Vikings (1964-66), Los Angeles Rams (1967-68), Eagles (1977-82) and Atlanta Falcons (1969-74) and former head coach of the Eagles (1983-85) and Falcons (1987-89).

**Area Scout Joey Vitt** - The son of longtime NFL Coach Joe Vitt, who served as assistant head coach/linebackers with the Saints from 2006-16 and is currently assistant head coach of the Denver Broncos.

**Area Scout Matt Phillips** - The son of longtime Chicago Bears front office member and former team president, Ted Phillips.

**VP/Player Development Fred McAfee** - The cousin of former Los Angeles Rams running back Marcus Dupree.

### **TEAM NOTES**

### **2023 PRACTICE SQUAD**

The following players make up the New Orleans Saints practice squad:

Player	Pos.	School	Ex
Shaq Davis	WR	South Carolina State	Э
Niko Lalos	DE	Dartmouth	
Faion Hicks	DB	Wisconsin	
Michael Jacobson	TE	Iowa State	
Tommy Hudson	TE	Arizona State	
Jack Heflin	DL	Iowa	
Jontre Kirklin	WR	LSU	
John Penisini	DT	Utah	
Tommy Kraemer	G	Notre Dame	
Mark Evans	Т	Arkansas-Pine Bluff	
Marquez Callaway	WR	Tennessee	
Anthony Orji	LB	Vanderbilt	
Shemarr Jean-Charles	DB	Appalachian State	
Jordan Mims	RB	Fresno State	
James Robinson	RB	Illinois State	

### **ROSTER FACTS AND FIGURES**

Oldest Saints player: TE Jimmy Graham, 37, 11/24/86

Youngest Saint: RB Kendre Miller, 21, 6/11/02

Most Seasons as a Saint: DE Cameron Jordan - 13

Most NFL seasons: Jordan and Graham - 13

Most consecutive starts: LB Demario Davis, 33

Consecutive games played: LS Zach Wood, 112

Most playoff experience: Jordan and S Tyrann

Mathieu, 11 games

Heaviest Saint: T Landon Young, 321

Tallest Saint: Graham and Young, 6-7

Shortest Saint: K Blake Grupe, 5-7.

Former first round draft picks: 8 – S Johnathan Abram, Jordan, DT Bryan Bresee, Olave, T Trevor Penning, T Ryan Ramczyk, C/G Cesar Ruiz and QB Jameis Winston.

**Pro Bowlers:** 8 – Graham, DB J.T. Gray (special teams), LB Demario Davis, Jordan, RB Alvin Kamara, G/T Andrus

Peat, Mathieu and Winston.

Colleges with the most Saints: Three players from Mississippi State

10

sissippi State

Rookies and first-year players: 9

Players with three years or less NFL experience: 22

xp. Players age 25 or younger: 19

R Players age 30 or older: 9

Players drafted by New Orleans: 20

### MY HOMETOWN

Saints players come from 25 states, Australia and Canada. Of the players on the team's roster, California (quarterback Derek Carr, defensive end Isaiah Foskey, defensive end Carl Granderson, defensive back Jordan Howden, wide receiver Chris Olave, quarterback Jake Haener, fullback Adam Prentice wide receiver/return specialist Rashid Shabarah and program had been all Milliagues) also at the grand transfer of the second support of the sec

3 heed and running back Jamaal Williams) claims the most

with ten.

4

### **COACHES IN THE NFL**

Seven members of the 2023 Saints coaching staff have prior playing experience in the National Football League.

Offensive Line Coach **Doug Marrone** - Was a sixth round draft pick of the Los Angeles Raiders out of Syracuse in 1986, payed for the Miami Dolphins in 1987 and appeared in four games for the Saints in 1989.

Passing Game Coordinator/Quarterbacks Coach **Ronald Curry** - A seventh round draft pick (235th overall) of the Oakland Raiders in 2002 out of the University of North Carolina and played wide receiver for Oakland from 2002-08, appearing in 76 games with 32 starts, registering 193 receptions for 2,347 yards with 13 touchdowns.

Assistant Offensive Line Coach **Kevin Carberry** - Prior to entering the coaching ranks, Carberry competed in training camps of the Cleveland Browns (2005) and Carolina Panthers (2006) and spent the 2005 season on the Detroit Lions practice squad. He also played for the Berlin Thunder of NFL Europe in the spring of 2006. From 2007-08, Carberry played in the Arena Football League for the New York Dragons and Philadelphia Soul and was a member of the Soul's 2008 Arena Bowl Championship squad, starting his coaching career at Chicago high schools in the offseasons.

# **TEAM NOTES**

# CONTINUED FROM PREVIOUS PAGE-COACHES IN THE NFL

Offensive Assistant Jahri Evans - Evans was selected by the Saints in the fourth round (108th overall) of the 2006 NFL Draft and spent the first 11 seasons of his 12-year playing career with the Saints. Overall, he started 183 career regular season games at right guard for the Saints (2006-16) and Green Bay Packers (2017), 169 for the Black and Gold. Evans was a six-time Pro Bowl selection, a five-time Associated Press All-Pro and was named to the Pro Football Hall of Fame's 2020's All-Decade Team, as New Orleans finished in the Top Ten in total offense each of the 11 seasons he lined up for the Saints, while the 196 sacks surrendered by the offensive line over the period were the lowest in the NFC and second-lowest in the NFL. After being selected as a consensus All-Rookie in 2006. Evans was a Pro Bowl starter and consensus first-team All -Pro each season from 2009-12. He was inducted into the Saints Hall of Fame in 2020, the Louisiana Sports Hall of Fame in 2022, was a semifinalist for the Pro Football Hall of Fame's Class of 2023 and was just announced as a semifinalist for the Class of 2024.

Defensive Assistant **Matt Giordano** - Giordano was a fourth round draft pick of the Indianapolis Colts in 2005 and enjoyed a nine-year NFL career with the Colts (2005-08), Green Bay Packers (2009), Saints (2010), Oakland Raiders (2011-12) and St. Louis Rams (2013), starting 30-of-116 career games, accumulating 202 tackles, one sack, 11 interceptions, including two returned for touchdowns, 16 passes defensed, two forced fumbles, 52 special teams stop and one coverage fumble recovery. He also appeared in seven postseason games for the Colts and Packers and was a member of Indianapolis' Super Bowl XLI champion-ship team.

Secondary Coach **Marcus Robertson** - Robertson played in the NFL for 12 years with the Houston Oilers/Tennessee Titans (1991-00) and the Seattle Seahawks (2001-02) after entering the league with Houston as a fourth-round selection (102nd overall) in the 1991 NFL Draft out of Iowa State. Robertson was an *Associated Press* first-team All-Pro at free safety in 1993 and 1997. The Pasadena, Calif. native finished his playing career with the Seattle Seahawks from 2001-02.

Pass Rush Specialist **Brian Young** - Played in the National Football League from 2000-08 with the St. Louis Rams his first four seasons, who originally selected him in the fifth round of the 2000 NFL Draft (139th overall) from Texas-El Paso and final five campaigns with the Saints, playing in 124 games, recording 22.5 career sacks and eight fumble recoveries. career by appearing in 162 games (144

starts), collecting 24 interceptions, 72 passes defensed, 11 fumble recoveries, nine forced fumbles and 795 tackles (638 solo).

### **ROSTER ROLL CALL**

On the 53-player Saints active roster as of December 11, 31 were on the active roster, a reserve list or the practice squad at the end of the 2022 season. Among newcomers, the roster includes four unrestricted free agents, 14 veteran free agents, six draft picks, one waiver acquisition and four rookie free agents.

Of the players, 31 have less than four years of previous NFL experience, including eight players who were in their first training camp or preseason. The following is a breakdown of New Orleans' roster by years of experience (year entering): 13 years-2, 12 years-1, 11 years-1, 10 years-2, 9 years-3, 7 years-5, 6 years-3, 5 years-7, 4 years-6, 3 years-6, 2 years-6, 1 year-1 rookies-8.

### HIGHER EDUCATION

34 colleges and universities are represented on the Saints 53-man roster. 15 are represented by multiple Saints, three from Mississippi State and two from Fresno State, Kentucky, Notre Dame, LSU, Wisconsin, Ohio State, Miami (Fla.), Oregon, TCU, Stanford, BYU, and Tennessee.

### TURNOVER RATIO TURNAROUND

After finished 31st in the NFL at –11 in 2022, through week 15 of 2023, New Orleans is tied for eighth in turnover ratio.

### **2023 NFL TURNOVER DIFFERENTIAL LEADERS**

	Take	aways	(	Givea	ways		
<u>Team</u>	<u>Ints</u>	<u>Fum</u>	<u>Total</u>	<u>Ints</u>	<u>Fum</u>	<u>Total</u>	<u>Diff</u>
1. SF	19	6	25	7	5	12	+13
2t. Cin.	15	8	23	10	2	12	+11
2t. Dal.	13	8	21	8	4	12	+9
5. Hou.	12	8	20	6	6	12	+8
7. Pit.	13	8	21	9	5	14	+7
6t. TB	11	9	20	8	6	14	+6
6t. NYG.	13	9	22	5	11	16	+6
8t. NO	14	8	22	10	7	17	+5
8t. Den.	11	13	24	8	11	19	+5
8t. Bal.	11	10	21	7	9	16	+5

# **TEAM NOTES**

### IN THE NFL

The Saints have the second-best regular season record in the NFC and fifth-best in the NFL since 2006.

### **NFL REGULAR SEASON RECORDS SINCE 2006**

Team	W	L	T	Pct.
New England Patriots	202	86	0	.701
Green Bay Packers	180	106	2	.629
Pittsburgh Steelers	177	109	2	.618
Baltimore Ravens	176	112	0	.611
New Orleans Saints	173	115	0	.601

Since 2009, New Orleans' 148-92 regular season record is ranked second in the NFC and fourth in the NFL.

### **NFL REGULAR SEASON RECORDS SINCE 2009**

Team	W	L	T	Pct.
New England Patriots	162	78	0	.675
Green Bay Packers	153	85	2	.642
Pittsburgh Steelers	149	89	2	.625
New Orleans Saints	148	92	0	.617
Baltimore Ravens	147	93	0	.613

### **POINTS PER GAME**

Since 2006, the Saints have averaged 26.9 points per game (7,744 points) in 288 games, second in the NFL. Since 2006, they've scored 20 or more points in 216 contests (75.0%) and 30 or more in 120 (41.7%).

### **NFL POINTS PER GAME LEADERS SINCE 2006**

Team	Pts.	Pts./Gm.
1. New England	7,869	27.3
2. New Orleans	7,744	26.9
3. Green Bay	7,401	25.7

### **SHUTOUT CITY**

New Orleans rebounded from a 26-9 loss to Tampa Bay on October 1 with a 34-0 shutout victory over New England on October 8 with significant contributions on defense that played turnover free football, defense that forced three turnovers and special teams that won the field position battle. The shutout victory was the largest margin of victory in

a shutout at New England in their franchise's history. Including a 9-0 win at Tampa Bay on December 9, 2021 and a 24-0 win on October 30, 2022, the Saints are the only NFL team to have three shutouts in the past three seasons. Buffalo and New England (2) are the only other NFL teams to have multiple shutouts in the past three seasons.

### OPPONENT POINTS PER GAME

After ranking in the top 10 in opponent points per game in 2020 and 2021, New Orleans had slipped in 2022 to 31st (28.9 ppg.), going into the Week Eight contest vs. Las Vegas. Since that 24-0 shutout of the Raiders, New Orleans is ranked third in the NFL opponent points per game (17.2 ppg.), moving up to ninth overall to conclude 2022.

# NFL OPPONENT POINTS PER GAME LEADERS FROM OCT. 30, 2022 - PRESENT

Te	am	Pts.	Pts./Gm.
1.	San Francisco	378	15.8
2.	Baltimore	357	15.5
3.	New Orleans	412	17.2
4.	Kansas City	442	18.4
5.	Buffalo	459	19.1

After Sunday's 24-6 win over the New York Giants, the Saints are ranked tenth in the NFL in opponent points per game, having not surrendered a touchdown in four games this season, the only team to do so in 2023. It is the first time the Saints have not given up a touchdown in four contests since they did so in five in 1991.

# 2023 NATIONAL FOOTBALL LEAGUE OPPONENT POINTS PER GAME LEADERS

Te	am	Pts.	Pts./Gm.
1.	Baltimore	225	16.1
1.	San Francisco	234	16.7
3 .	Kansas City	228	16.8
4.	Buffalo	247	17.6
5.	Dallas	264	18.9
6.	New Orleans	267	19.1
7.	Minnesota	269	19.2

# CONTINUED FROM PREVIOUS PAGE-OPPONENT POINTS PER GAME

Since Head Coach **Dennis Allen**'s second full season in charge of the Saints defense in 2017, New Orleans has ranked first in the NFC and fourth in the NFL in opponent points per game.

### NFL OPP. POINTS PER GAME LEADERS SINCE 2017

Team	Pts.	Pts./Gm.
1. Baltimore	2,107	18.8
2. New England	2,148	19.2
3. Buffalo	2,189	19.6
4. New Orleans	2,304	20.6
5. Pittsburgh	2,307	20.6

# STREAKS IN NEW ORLEANS SAINTS HISTORY OF SURRENDERING 20 OR FEWER POINTS

- 1. 11 Games 11/13/22-9/24/23
- 2. 9 Games 9/8/91-11/10/91
- 3. 8 Games 12/16/91-10/11/92

### **ROAD WARRIORS**

Since 2006, the Saints have the best road record in the NFC, second-best in the NFL at 82-62 (.569).

### NFL REGULAR SEASON ROAD RECORDS SINCE 2006

Team	Record
1. New England	92-51
2. New Orleans	82-62
3. Pittsburgh	77-63-1
4. Dallas	76-65

Since 2009, with a 70-50 (.583) road mark, the Saints have the best record in the NFC and second-best in the NFL.

### **NFL SEASON ROAD RECORDS SINCE 2009**

Team	Record
1. New England	72-47
2. New Orleans	70-50
3. Pittsburgh	64-54-1
4. Dallas	64-55

Since 2018, with a 32-16 (.667) road mark, the Saints have the NFC's best road record away, second-best in the NFL.

13

### **NFL REGULAR SEASON ROAD RECORDS SINCE 2018**

Team	Record
1. Kansas City	38-11
2. New Orleans	32-16
3. Baltimore	31-17

### AT HOME IN THE DOME

Since 2008, the Saints have posted an 85-41 regular season home record, fifth in the NFL. In 2022, New Orleans improved upon their 2021 record at the Caesars Superdome of 2-5, going 4-4 and winning back to back contests at their home stadium for the first time since the middle of the 2020 campaign. The Saints are 4-3 in 2023, already clinching their first .500 home record since 2020 and looking with a win over Atlanta in the regular season finale to finish with a winning home record for the first time since 2020's 6-2 mark.

### **NFL REGULAR SEASON HOME RECORDS SINCE 2008**

Team	Record
1. New England	95-31
2. Green Bay	92-29-2
3. Baltimore	90-37
4. Pittsburgh	90-38-1
5. New Orleans	85-41

Below is a breakdown of the club's regular season record on their home turf since 2008:

Contember	16 10
September	
October	25-7
November	22-10
December	18-14
January	2-2
Playing at noon or before	45-29
Playing between 3:05-3:30	15-3
Playing on prime time	23-11
Played on Thursday	
Played on Friday	1-0
Played on Saturday	1-1
Played on Sunday	68-34
Played on Monday	11-6
Playing against the NFC South	30-17
Played against the NFC (non-NFC South)	
Played against the AFC	

### **CONTINUED FROM PREVIOUS PAGE-AT HOME IN** THE DOME

Vs. Arizona	2-0
Vs. Atlanta	10-5
Vs. Baltimore	0-2
Vs. Buffalo	1-1
Vs. Carolina	10-0
Vs. Chicago	3-0
Vs. Cincinnati	
Vs. Cleveland	1-1
Vs. Dallas	3-2
Vs. Denver	0-1
Vs. Detroit	3-3
Vs. Green Bay	3-
Vs. Indianapolis	2-(
Vs. Houston	2-
Vs. Jacksonville	1-
Vs. Kansas City	0-2
Vs. Las Vegas	2-
Vs. Los Angeles Chargers	3-0
Vs. Los Angeles Rams	4-0
Vs. Miami	1-
Vs. Minnesota	3-
Vs. New England	1-
Vs. New York Giants	4-′
Vs. New York Jets	2-0
Vs. Philadelphia	2-0
Vs. Pittsburgh	2-(
Vs. San Francisco	3-3
Vs. Seattle	3-0
Vs. Tampa Bay	10-
Vs. Tennessee	
Vs. Washington	2- <sup>-</sup>

Ending with Sunday's game against the Giants, this was the first time since 2014 and the 12th time overall that the team played three consecutive games in a season at their home stadium. The Saints finishing 2-1, winning decisions over Carolina and New York, finishing with a winning record in a three-game homestand for the fourth time in franchise history. In two of the prior three times (1992 and 2006), the Saints reached the playoffs with a winning record in the three-game homestand:

1967 - September 17-October 1 - 0-3 record October 29-November 12 - 1-2 record

1968 - September 15-29 - 1-2 record

1974 - November 10-25 - 1-2 record

1989 - October 1-15 - 1-2 record

1992 - November 23-December 3 - 3-0 record

1997 - October 12-26 - 0-3 record

1999 - October 31-November 14 - 1-2 record

2006 - October 8-29 - 2-1 record

2008 - September 28-October 12 - 2-1 record

2014 - November 9-24 - 0-3 record

2023 - December 3-17 - 2-1 record

### **BUCKING THE ODDS**

The Saints have a long tradition of finding players as free agents signed after the draft that make an impact immediately or developing their careers initially on the team's practice squad. Several undrafted Saints on the roster play key roles on offense, defense and special teams that the club developed.

Wide Receiver/Return Specialist Rashid Shaheed came to New Orleans as an undrafted free agent out of Weber State in 2022 after being one of the all-time best Division O FCS returners and after spending the first five weeks on the practice squad, made an immediate impact, becoming 1 the only Saint to score a touchdown in each of his first two 2 offensive touches. In the Dec. 18 win over Atlanta, he finished with three receptions for 95 yards, with a 68-yard touchdown grab from Taysom Hill, the longest play from scrimmage of the season for New Orleans and the fifthlongest receiving TD by a Saints rookie all-time. On the Christmas Eve win at Cleveland in challenging conditions, Shaheed led the team in receiving with four grabs for 41 yards. In the Jan. 1 victory at Philadelphia, he led the team in receiving for the third consecutive week, posting six receptions for 79 yards, including a 58-yard grab to set up a field goal. Overall, he carried four times for 57 yards with a 44-yard touchdown, caught 28 passes for 488 yards (17.4 avg.) with two TDs, returned 20 punts for 193 yards (9.7 avg.) and returned 14 kickoffs for 320 yards (22.9 avg.).

### LONGEST SAINTS ROOKIE RECEIVING TDS

Rk	. Rookie, Game	Yds
1.	Marques Colston, 10/1/06 at Car.	86t
2.	Kenny Stills, 12/29/13 vs. TB	76t
3.	Reggie Bush, 12/3/06 vs. SF	74
4.	Kenny Stills, 10/27/13 vs. Buf.	69t
Rashid Shaheed, 12/18/22 vs. Atl.		

# CONTINUED FROM PREVIOUS PAGE-BUCKING THE ODDS

In 2023, Shaheed is no longer a secret, as he has caught 36 passes for 570 yards (15.8 avg.) with three touchdown grabs, including six receptions of 40-or-more yards, while also carrying six times for 33 yards and ranking second in the NFC and third in the NFL in punt return average (14.0) and ninth in the league in all purpose yards (1,240) despite missing two contests with a quad injury. On Sept. 24 in Green Bay, he had his first career punt return for a touchdown, the second-longest scoring return in franchise history (76 yards). Oct. 1, vs. Tampa Bay, Shaheed had a 29-yard return, making him the first Saint to have a return of at least 25 yards in back to back contests since Darren Sproles (9/25-10/2/11).

Oct. 29, at Indianapolis, Shaheed had a breakout performance, catching three passes for 153 yards (51.0 avg.), including a 58-yard touchdown grab. Shaheed's 51.0 yards per reception average was ranked third in team history as he became only the third Saint to record 150+ yards receiving on three catches. Shaheed also added four punt returns for 46 yards to total 199 all-purpose yards.

### 2023 NFL ALL PURPOSE YARD LEADERS

Rk. Player	No.
1. Christian McCaffrey, SF	1,801
2. Tyreek Hill, Mia.	1,557
3. James Cook, Buf.	1,401
4. CeeDee Lamb, Dal.	1,393
5. Rachaad White, TB	1,306
6. A.J. Brown, Phi.*	1,258
7. Keenan Allen, LAC	1,249
8. Travis Etienne, Jax.	1,248
9. Rashid Shaheed, NO	1,169
10. Puka Nacua, LAR	1,217

<sup>\*</sup> Not including Monday night result

### 2023 NFL PUNT RETURN AVERAGE LEADERS

Rk. Player	Avg.
1. Derius Davis, LAC	16.4
2. Britain Covey, Phi.*	14.2
3. Rashid Shaheed, NO*	14.0

<sup>\*</sup> Not including Monday night result

TE **Juwan Johnson** led his position group with four touchdown receptions in 2021, converting to the position after playing wide receiver in college and starting his Black and Gold career in 2020 signing as an undrafted free agent from Oregon. In 2022, he led his position group in receiving with 42 grabs for 508 yards with a club-best and career high seven touchdowns, tied for third at the position in the NFL. Johnson leads the Saints with 13 receiving touchdowns over the past three seasons, tied for eighth among league tight ends.

### 2022 NFL TIGHT END RECEIVING TD LEADERS

Rk.	Tight End	No.
1.	Travis Kelce, KC	12
2.	George Kittle, SF	11
3t.	Juwan Johnson, NO	7
3t.	Cole Kmet, Chi.	7

Johnson leads the tight ends with 22 grabs for 190 yards with two touchdowns in 2023.

DE **Carl Granderson** played in 15 games in 2021 with three starts and posted 24 tackles and three sacks. In 2022, he posted 53 stops (30 solo) and a career-high 5.5 sacks, recovering the first fumble of his career, December 5 at Tampa Bay. In the Christmas Eve victory at Cleveland, Granderson, sacked Browns QB Deshaun Watson at the Saints 22-yard line on fourth down with 19 seconds remaining in the fourth quarter to secure the win. The following week on January 1, 2023 at Philadelphia, he posted two stops, 1.5 sacks of QB Gardner Minshew, one stop for loss and two quarterback hits, as Granderson posted at least half a takedown in three consecutive weeks for the first time in his career.

Earning the starting right defensive end position in 2023, Granderson has posted a career-high 65 tackles, leads the team with a career-best 7.5 sacks, had defended one pass and has forced a fumble and recovered one, signing a four-year contract extension on September 23.

P **Lou Hedley** was signed following the 2023 NFL Draft by the Saints out of the University of Miami, where he played from 2019-22 and punted 206 times for 9,315 yards with a 45.2 gross punting average and 77 inside-the-20. The Australia native, who won the punting job in a competition in training camp at 30 years old earned All-ACC second-team honors in 2021 and was selected as a semifinalist for the Ray Guy Award, honoring the nation's top punter. In 2020, Hedley was recognized with *AP* second-team All-American and as a Ray Guy Award finalist, as the Hurricanes ranked second in FBS in net punting average. In 2023, he's punted 63 times for 2,702 yards with a 42.9 gross punting average, a 39.6 net and 26 inside the 20-yard line.

K **Blake Grupe** was signed by New Orleans as an undrafted free agent out of Notre Dame, where he played his graduate campaign in 2022, after handling kicking duties at Arkansas State from 2017-21. In 2022, he led the Fighting Irish with 91 points on 14-of-19 field goals and a perfect 49 -for-49 in PATs. The Missouri native was Arkansas State's career record holder in scoring (354), field goals (64) and PATs (162).

In 13 games, Grupe has made 25 of 32 field goal attempts and all 30 PAT attempts to lead the team with 105 points, with 61 touchbacks on kickoffs, ranked fifth in the NFL.

Grupe enjoyed a standout performance in the Oct. 8 34-0 shutout at New England with a career-long 54-yard field goal and a 53-yarder and hitting all four PATs to go with five of his seven kickoffs sailing into the end zone for touchbacks. Grupe became the first Saint to boot two field goals of at least 50 yards in a contest since John Carney (at St Louis, 9/26/04), only the fifth Saint to do so overall and only the sixth occurrence. He earned NFC Special Teams Player of the Week.

On Nov. 26 at Atlanta, Grupe drilled a career-high five field goals, the ninth time a Saint has kicked five field goals, the first time a Saints rookie has, as he scored all of New Orleans' 15 points.

### 2023 NFL KICKOFF TOUCHBACK LEADERS

Rk	. Player	TOUCHBACKS
1.	Brandon Aubrey, Dal.	85
2.	Justin Tucker, Bal.	69
3.	Jason Sanders, Mia.	64
4.	Ethan Evans, LAR	62
5.	Blake Grupe, NO	61
6t.	Wil Lutz, NO	60
6t.	Harrison Butker, KC	60

Wide Receiver **Keith Kirkwood** originally joined the Saints as an undrafted free agent out of Temple in 2018. The New Jersey native spent the first two months of his rookie season on the New Orleans practice squad, before being signed to the active roster at midseason and recording 13 receptions for 209 yards (16.1 avg.) with two touchdowns. He added one more scoring grab in the NFC Divisional playoff win over Philadelphia to help the Saints advance to the NFC Championship. After spending most of the 2019 campaign on Injured Reserve and playing for Carolina from 2020-21, Kirkwood returned to New Orleans in 2022,

where he contributed on offense and special teams. In the 2023 preseason opening win over Kansas City, he caught a four-yard touchdown pass from QB Derek Carr. On Nov. 26 at Atlanta, he contributed with two grabs for 21 yards and had a special teams stop. On Sunday vs. The New York Giants, he started and caught a seven-yard touchdown pass, his first scoring grab since 2018.

16

# NEW ORLEANS SAINTS WHO HAVE JOINED THE TEAM AS UNDRAFTED ROOKIE FREE AGENTS

### (ON 53-MAN ROSTER)

PLAYER, SCHOOL	SEASON
DB J.T. Gray, Mississippi State	2018
WR Keith Kirkwood, Temple	2018
DE Carl Granderson, Wyoming	2019
TE Juwan Johnson, Oregon	2020
WR/RS Rashid Shaheed, Weber State	2022
LB Nephi Sewell, Utah	2022
K Blake Grupe, Notre Dame	2023
P Lou Hedley, Miami (Fla.)	2023

### SAINTS BY THE NUMBERS

- **0** Number of points surrendered by New Orleans in the Oct. 8 31-0 shutout at New England. With the defense under Head Coach Dennis Allen's supervision since 2016, the Saints have had four of the franchise's 17 shutouts. New Orleans is the only team to have three shutouts since 2021. The Saints have had at least one shutout in each of the past three seasons for the first time since the 1987-89 teams (1986-89)
- **1 –** With the Sept. 10 16-15 season-opening win over Tennessee, Allen became the first Saints head coach to win his first two season openers in charge of the team.
- **2 –** DE Cameron Jordan become only the second Saint to play in 200 regular season contests on Oct. 29 at Indianapolis. On Nov. 5, vs. Chicago, he became only the second Saint to open 200 regular season contests.
- **3 –** With a 76-yard punt return for a touchdown on Sept. 24 at Green Bay, WR/RS Rashid Shaheed had the third-longest touchdown return in franchise history. Also the number of 40+ yard receptions Shaheed had on Oct. 29 at Indianapolis, with his breakout performance of three grabs for 153 yards, including a 58-yard touchdown. He is currently ranked third in the National Football League in punt return average (14.0) and ninth in all-purpose yards (1,240).

# CONTINUED FROM PREVIOUS PAGE-SAINTS BY THE NUMBERS

- **4 –** The number of times New Orleans has posted a shutout since 2017 following the October 8, 34-0 win at New England. RB Alvin Kamara and QB Taysom Hill are also tied for the team lead with four touchdowns apiece. After Sunday's 24-6 win over the New York Giants, where the Saints did not yield a touchdown, it marks the league-leading fourth game this season where New Orleans kept an opponent out of the end zone.
- **5** The Saints have won a franchise-record five consecutive season openers dating back to 2019. The five-game winning streak for openers is the longest current running streak in the NFL. Also the career-high number of passes defensed CB Alontae Taylor had, Sept. 24 at Green Bay.
- **6 –** Running back Alvin Kamara leads the team with six touchdowns.
- **6.5** The career-high number of sacks in 2022 and 2023 by linebacker Demario Davis, who was selected to the Pro Bowl for the first time last year. Davis leads the linebackers in 2023 and ranks second on the team.
- **7 –** The number of Ring of Honor members, including LB Sam Mills who was inducted posthumously on Dec. 2, 2021 at halftime and was inducted into the Pro Football Hall of Fame in 2022 to join former Saints teammates in K Morten Andersen, Jackson and T William Roaf.
- **7.5 –** Team-leading and career-high number of sacks by DE Carl Granderson in 2023
- **8 –** The number of Pro Bowl selections by Jordan, the most in club history by a defensive player and second in club record books. Among defensive ends, only Reggie White, Bruce Smith and Gino Marchetti have been selected to more.
- **8.5** Number of sacks by Jordan in the last three games in 2021, the most in the NFL over that period. Also the team-leading number of sacks by Jordan in 2022 when he became the franchise's all-time leader (currently at 117.5).
- **9** Also the franchise-record number of consecutive games New Orleans surrendered 18 points or fewer from 11/27/22-9/24/23. With a career-high five field goals on Nov. 26 at Atlanta, rookie K Blake Grupe tied the franchise record, the ninth time a Saint has drilled five kicks in a contest, first since 2004.
- **10** With his second quarter two-yard touchdown reception from Derek Carr on Nov. 5, vs. Chicago, QB Taysom Hill became the first player since QB/HB Frank Gifford to have at least ten career rushing touchdowns, passing

touchdowns and receiving touchdowns.

- 11 Franchise-record number of consecutive games New Orleans surrendered 20 points or fewer from 11/13/22-9/24/23. For the first time in franchise history in 2022, the Saints had streaks of giving up 20 or fewer points in at least five straight games for three consecutive campaigns. Also after Jordan's three sacks on Jan. 1, 2023 at Philadelphia to up his season total to 8.5, he became the sixth player in NFL history to record at least seven takedowns in 11 consecutive seasons.
- **12 –** With three sacks against Atlanta, Nov. 22, 2020, upping his all-time total against the club to 21, Jordan became only the 12th player in NFL history to have 20 sacks against an opponent. Jordan now has 23 takedowns against the Falcons.
- **14** The number of interceptions by New Orleans in 2023, tied for fifth in the NFL, doubling their 2022 total of seven.
- **14.2 –** Punt return average by Shaheed, ranked third in the NFL.
- **15 –** With one sack vs. Tampa Bay, Oct. 31, 2021, Jordan became the 15th NFL player with at least 15 takedowns against two different teams. Jordan has 17 sacks against the Buccaneers, the second-most against an opponent.
- **17.4** Shaheed's 17.4 yards per catch average in 2022 ranked second in the NFC and third in the NFL among players with at least 28 receptions.
- **27 –** After the Jan. 1, 2023 three-sack performance against Philadelphia, the number of career multi-sack games by Jordan, tied with Jackson for first in club record books.
- **28** Number of opponents Jordan has a sack against. Jordan has not recorded a sack against Baltimore, Kansas City and the New York Jets.
- **34** The number of years since the club last had shutouts in at least three consecutive seasons (1986-89) after the club has posted shutouts in 2021, 2022 and on Oct. 8 at New England.
- **47 –** Number of players sacked by Jordan in his career after he dropped Bears signal-caller Tyson Bagent in the Nov. 5 24-17 win over Chicago.
- **49 –** The club opened 49th season at the Caesars Superdome on Sept. 10 against the Titans.
- **53** With his 53-yard receiving touchdown on Oct. 20, 2022 at Arizona following up a 44-yard rushing touchdown the prior week, Shaheed become the first Saint to score touchdowns on his first two career offensive touches.
- **54 –** The club record number of rushing touchdowns by RB Alvin Kamara, after scoring one on Dec. 10 vs. Carolina.

# CONTINUED FROM PREVIOUS PAGE-SAINTS BY THE NUMBERS

- 57 The club's in its 57th season of play.
- **58** The October 29 58-yard touchdown connection between QB Derek Carr and Shaheed is the longest offensive play from scrimmage on the season.
- 68 Kamara's 68 receptions lead NFL tailbacks.
- **78** Franchise-record number of total touchdowns by Kamara.
- **1,240 –** Shaheed ranks ninth in the National Football League through Week 15 with 1,240 all-purpose yards.
- **420 –** Franchise wins (regular season/postseason combined).
- **100** Davis was the only NFL linebacker in 2022 to play in 100% of his team's defensive snaps.
- **102** Team-leading tackles by LB Demario Davis in 2023, becoming only the second Saint to have 100 stops in six consecutive seasons, joining Joe Federspeil, has done so in seven straight seasons, all six as a Saint and in 10 of 12 campaigns overall.
- **105** Team-leading 2021 tackle total by Davis, as he became the first Saint since safety Roman Harper (2008-12) to have four straight seasons at the century mark and only the third Saint, joining Federspeil and S Roman Harper to have four straight campaigns exceeding 100 stops.
- **109 –** Team-leading number of tackles by Davis in 2022, who was selected to the Pro Bowl for the first time.
- **117.5** Career and franchise-record number of sacks by Jordan, first in team records and ranked 23th in National Football League. Jordan is four sacks from reaching 22nd, 4.5 from 21st and 5.5 from reaching the top 20.
- **156** Carr has started 156 career games, the most by a signal-caller since 2014.
- **233 –** Number of career touchdown passes by Carr, ranked 34th all-time, surpassing Steve Young on Sunday with three TD throws against the New York Giants.
- **1,316** Career number of tackles by Davis, joining Seattle LB Bobby Wagner and Tampa Bay LB Lavonte David as only the third active player with 1,300 stops.
- **310** With 310 yards passing at Indianapolis on Oct. 29, Carr threw for at least 300 yards in three straight games for the first time since Weeks One-Three of the 2021 season. Since coming into the NFL in 2014, Carr has thrown for at least 300 yards 38 times.

- 3,503 Career completions by Carr, ranked 20th all-time.
- **9,964 –** Club-record number of yards from scrimmage by Kamara, needing 36 on Sunday night vs. the Los Angeles Rams to become the first Saint to reach 10,000
- **38,320 –** Number of career passing yards by Carr, ranked 26th all-time. Carr is 192 passing yards away from surpassing Andy Dalton for 25th.

### PRO BOWL PLAYERS COACHED BY DENNIS ALLEN

Allen's coached 11 players who've earned 22 Pro Bowl selections as head coach, coordinator and position coach, three who are currently with the club.

# PRO BOWL PLAYERS COACHED BY ALLEN AS A HEAD COACH, COORDINATOR OR POSITION COACH

Player	Pro Bowls	Years
Champ Bailey	1	2011
<b>Demario Davis</b>	1	2022
Brian Dawkins	1	2011
Elvis Dumervil	1	2011
Roman Harper	2	2009-10
Cameron Jordan	6	2015, 2017-22
Marshon Lattimore	e 4	2017, 2019-21
Von Miller	1	2011
Marcel Reece	3	2012-14
Darren Sharper	1	2009
Will Smith	1	2006
	Champ Bailey Demario Davis Brian Dawkins Elvis Dumervil Roman Harper Cameron Jordan Marshon Lattimore Von Miller Marcel Reece Darren Sharper	Champ Bailey 1 Demario Davis 1 Brian Dawkins 1 Elvis Dumervil 1 Roman Harper 2 Cameron Jordan 6 Marshon Lattimore 4 Von Miller 1 Marcel Reece 3 Darren Sharper 1

### **SAINTS IN 2023 WHEN?**

Leading After First Quarter	2-2
Tied After First Quarter	4-2
Trailing After First Quarter	1-3
Leading at Halftime	5-1
Tied at Halftime	1-0
Trailing at Halftime	1-6
Leading After Third Quarter	6-1
Tied After Third Quarter	1-0
Trailing After Third Quarter	0-6
Saints Score First	2-3
Opponent Scores First	5-4
Saints 200+ Yards Passing	5-5
Saints 100+ Yards Rushing	3-3
+ 5 Turnover Margin	1-0
+ 3 Turnover Margin	1-0
+ 1 Turnover Margin	2-2
Even Turnover Margin	3-1
-1 Turnover Margin	0-2
-2 Turnover Margin	0-2
Recording 0 Takeaways	
Recording 1 Takeaway	2-3

# **TEAM NOTES**

# CONTINUED FROM PREVIOUS PAGE-SAINTS IN 2023 WHEN?

Recording 2 Takeaways	1-2
Recording 3 Takeaways	2-0
Recording 5 Takeaways	1-0
Defense Has 3+ Sacks	4-(
Indoors	5-6
Outdoors	2-^
Home Games	4-3
Road Games	3-4
On Artificial Turf	
On Grass	0-1
Allowing 20 Or Fewer Points	6-2
Scoring 20 Or More Points	6-2
Vs. The AFC	3-2
Vs. The NFC	4-5

### PRIME TIME POWER

Since 2006, the Saints have the fourth-best winning percentage in prime time contests. New Orleans defeated Carolina 20-17, Sept. 18 to even their all-time record on Monday Night Football (25-25). After dropping a 31-24 decision to Jacksonville on Thursday, October 19, the Saints will play their third scheduled prime time contest of 2023 on Thursday night at the Los Angeles Rams, trying to improve their record to 2-1.

### **TOP FIVE NFL PRIME TIME RECORDS SINCE 2006**

Team	W	L	T	Pct.
Seattle Seahawks	38	20	1	.653
Pittsburgh Steelers	53	30	0	.639
New England Patriots	49	28	0	.636
New Orleans Saints	39	26	0	.600
Green Bay Packers	47	37	0	.560

### PRACTICE MAKES PERFECT

A spot on the practice squad is another avenue to eventually get onto the active roster and have the opportunity to contribute. Below is an overview of seven key contributors players on the club's 53-man roster with extensive practice squad experience.

TE **Juwan Johnson** was signed by New Orleans out of Oregon, where he spent his graduate transfer season, following the 2020 NFL Draft as a wideout. Recording four receptions for 39 yards in seven contests, Johnson spent the majority of his rookie season on the practice squad. Con-

verted to tight end in 2021 and leading the position group with four touchdowns, Johnson took advantage of his first full offseason strength and conditioning program in 2022, led the tight ends group with 42 receptions for 508 yards with a club-best seven TD grabs, tied for third in the league at his position. In 2023, Johnson leads the tight ends with 22 grabs for 190 yards and two touchdowns despite missing four games with a calf injury.

After spending his first three seasons with the Seattle Seahawks, contributing on defense and special teams, DB **Ugo Amadi** split the 2022 campaign between the Titans active roster and the Kansas City Chiefs practice squad, also appearing in one contest for Super Bowl champion Kansas City. Possessing the versatility to play in multiple roles, Amadi secured a roster spot with the Saints in the preseason, recording eight tackles, one interception, two passes defensed and one coverage stop. He's contributed on defense with one tackle and two passes defensed and on special teams with one stop in all 14 contests.

After splitting his rookie season in 2018 between the practice squad and active roster, DB J.T. Gray enjoyed a breakthrough campaign in 2019, when he was selected AP second-team All-Pro when he recorded 16 special teams tackles, one blocked punt and one coverage fumble recovery. In 2021, he was selected as a first-team All-Pro and to his first career Pro Bowl (starter), when he led the NFL with 19 special teams tackles (league-leading 16 solo). Gray led the team with 12 special teams stops in 2022, despite missing three games with a hamstring, the third time in four seasons, he has led New Orleans in coverage tackles. He has a team-high ten special teams stops and one defensive tackle in 2023 despite missing three games with injuries. Backed by Gray's performance, leadership and knowledge, New Orleans is ranked second in the NFL in opponent punt return average (5.2).

WR/RS Rashid Shaheed came to New Orleans as one of the all-time best Division I-AA returners and after spending the first five weeks on the practice squad, made a quick impact on Oct. 16 vs. Cincinnati with a 44-yard rushing TD. With his 53-yard receiving TD on Oct. 20 at Arizona, Shaheed became the only Saint to score touchdowns on each of his first two career offensive touches. In addition to finishing with 28 grabs for 488 yards (17.4 avg.) with two TDs, Shaheed also handled return duties for New Orleans, bringing back 20 punts for 193 yards (9.7 avg.). He made contributions in the Sept. 10 opening win over Tennessee with a career-high 216 all-purpose yards, including five receptions for 89 yards, including a 19-yard touchdown and a late fourth quarter 41-yard grab to help secure the victory. In the Sept. 18 win over Carolina, he posted four catches for 63 yards (15.8 avg.), including a fourth quarter 45-yard grab. On Sept. 24 at Green Bay, Shaheed had a 76-yard punt return for a touchdown.

# **TEAM NOTES**

# CONTINUED FROM PREVIOUS PAGE-PRACTICE MAKES PERFECT

In 2023, Shaheed has caught 36 passes for 570 yards (15.8 avg.) with three touchdown receptions, including six grabs of 40-or-more yards, while also carrying six times for 33 yards and ranking third in the NFL in punt return average (14.2) and ninth in the league in all-purpose yards (1,240).

WR **Keith Kirkwood** originally joined the Saints as an undrafted free agent out of Temple in 2018. The New Jersey native spent the first two months of his rookie season on the New Orleans practice squad, before being signed to the active roster at midseason and recording 13 receptions for 209 yards (16.1 avg.) with two touchdowns. He added one more scoring grab in the NFC Divisional Playoff win over Philadelphia to help the Saints advance to the NFC Championship. After spending most of the 2019 campaign on Injured Reserve and playing for Carolina from 2020-21, Kirkwood returned to New Orleans in 2022, where he has contributed on both offense and special teams. He scored his first touchdown in five seasons, a seven-yard pass from QB Derek Carr in Sunday's 24-6 victory over the New York Giants.

LB **Nephi Sewell** was signed by New Orleans following the 2022 NFL Draft out of Utah and appeared in four games as a rookie, contributing on special teams, while spending the remainder of the campaign on the practice squad. Sewell has progressed on both defense and special teams and secured a spot on the 53-man roster in 2023, posting five coverage tackles and one forced fumble and nine defensive stops

Originally a third round draft pick of the Broncos in 2018 out of Boston College, CB **Isaac Yiadom** has played in 84 games with 25 starts for Denver, the Giants, Green Bay, Houston and New Orleans and has posted 130 tackles, a split sack, two interceptions, 25 passes defensed, one forced fumble and 26 special teams stops. After starting 2022 with the Texans, Yiadom joined the Saints practice squad midway through the season and upon being signed to the active roster, recorded two special teams stops in six appearances.

In 2023, Yiadom has contributed on both defense and special teams, playing in all 14 games with five starts, recording 23 tackles, one interception, a career-high 13 passes defensed to rank second on the team and six coverage stops to also rank second on the team, tying his career-high.

# OFFENSIVE NOTES

### IN THE NFL

New Orleans' 386.1 net yards per game since 2006 ranks first in the NFL.

# NATIONAL FOOTBALL LEAGUE NET YARDS PER GAME LEADERS SINCE 2006

Rk. Team	Yds.	Yds./Gm.
1. New Orleans	111,199	386.1
2. New England	106,690	370.5
3. Philadelphia	105.919*	369.1

<sup>\*</sup> Not including Monday night result

### YARDAGE RAMPAGE

Since 2006, the Saints have racked up the team's top nine highest single-game net yardage totals. Prior to 2006, New Orleans had only reached 500 yards in seven games. Since then, they've met the mark in 30 contests.

### TOP NINE SAINTS TOTAL NET YARDAGE GAMES

Rk.	Opponent	Yds.	Rush	Pass	Date
1.	vs. Dallas	625	242	383	11/10/13
2.	vs. Carolina	617	208	409	1/1/12
3.	vs. NYG	608	103	505	11/1/15
4.	vs. Cin.	595	91	504	11/19/06
5.	vs. Min.	583	264	319	12/25/20
6.	vs. NYG	577	205	172	11/28/11
7.	at Min.	573	161	412	12/18/11
8.	at SF	571	248	323	11/6/16
9.	at Dal.	562	116	446	12/23/12

### THROUGH THE AIR

New Orleans' 274.3 net passing yards per game lead the NFL since 2006.

### **NFL NET PASSING YARDS PER GAME SINCE 2006**

Rk. Team	Yds.	Yds./Gm.
1. New Orleans	79,009	274.3
2. LA Chargers	73,909	256.6
3. New England	72,369	251.3

# **TEAM NOTES**

### THIRD DOWN

Since 2006, the Saints are first in the NFL in third down conversion rate and third in the league in fourth down conversion rate. In 2023, New Orleans has been particularly effective on third down of late, converting a season-best 50.0% (6-of-12) in two of the last three weeks, vs. Detroit on Dec. 5 and on Sunday vs. the New York Giants.

### NFL THIRD DOWN PCT. LEADERS SINCE 2006

Rk	. Team	Conv./Att.	Pct.
1.	<b>New Orleans Saints</b>	1,680/3,752	44.8
2.	Los Angeles Chargers	1,634/3,768	43.4
3.	Dallas Cowboys	1,575/3,690	42.7

### **NFL FOURTH DOWN PCT. LEADERS SINCE 2006**

Rk	. Team	Conv./Att.	Pct.
1.	New England Patriots	167/288	58.0
2.	Cincinnati Bengals	158/278	56.8
3.	<b>New Orleans Saints</b>	159/285	55.8

### **FIRST DOWNS**

The Saints' 6,334 first downs since 2006 are ranked first in the NFC and second in the National Football League.

### **NFL FIRST DOWN LEADERS SINCE 2006**

Tea	am	Tot.	Rush	Pass	Pen	
1.	New England	6,368	2,093	3,707	568	
2.	New Orleans	6,334	1,873	4,026	435	
3.	Dallas	6,049	1,906	3,662	481	
4.	Philadelphia*	6,037	2,086	3,457	495	

<sup>\*</sup> Not including Monday night result

### **HOLDING THE LINE**

Since 2006 the Saints have allowed the fewest sacks in the NFL, surrendering only 472 takedowns.

### SACKS ALLOWED IN THE NFL FROM 2006-PRESENT

Rk.	Team	Sacks
1.	New Orleans	472
2.	Indianapolis	551
3.	New England	554

Since October 8 the Saints have allowed the secondfewest sacks in the NFL and the lowest total in the NFC, surrendering only 14 takedowns. The 28 sacks surrendered on the season overall by the Saints ranks eight in the NFL.

### **SACKS ALLOWED IN THE NFL SINCE OCTOBER 8**

Rk.	Team	Sacks
1.	Buffalo	10
2.	New Orleans	14
3.	L.A. Rams	18
4t.	Kansas City	16
4t.	Pittsburgh	16

On the following pages are a synopsis of several returning players and newcomers through the draft and free agency to the 2023 Saints offensive line:

**Right Tackle Ryan Ramczyk** - The Black and Gold used their second first round selection in the 2017 NFL Draft to snag Ramczyk out of Wisconsin, one of the best offensive linemen in the entire draft. After opening all 16 games and both postseason contests in 2017 and being selected as a PFWA All-Rookie, he has been selected as an *AP* All-Pro selection three times since. After missing seven contests in 2021, Ramczyk rebounded to open the first 16 games in 2022 and continues to anchor the right side of the line, opening 12 contests in 2023.

Tackle/Guard James Hurst - A nine-year National Football League veteran who was signed as a free agent from Baltimore in 2020, Hurst has 146 career regular season appearances with 91 starts at four different positions on the inside and outside. His versatility came in handy in 2020, as he started two contests at left tackle and one at left guard, while the Saints gained over 200 yards rushing each time. In 2021, Hurst moved into the starting lineup for eight games at left tackle in place of an injured Armstead, two at left guard in place of an injured Andrus Peat and three at right tackle for an injured Ryan Ramczyk. Hurst started 15 games at left tackle and one at left guard in 2022. In 2023, Hurst has opened ten games at left guard, including the last six contests, one at left tackle and one at right guard.

# **OFFENSIVE NOTES**

# CONTINUED FROM PREVIOUS PAGE-HOLDING THE LINE

Tackle/Guard Andrus Peat - A first round selection (13th overall) in the 2015 NFL Draft out of Stanford, Peat was considered one of the top college linemen in 2014. In nine seasons, he's played in 108 regular season games with 99 starts, opening a contest at every position except center. In 2020, he opened 13 contests at left guard as he was part of the NFC Pro squad for the third consecutive season. In 2021, he opened the first six contests, where New Orleans got off to a 4-2 start before suffering a season-ending pectoral injury. In his return to to the starting lineup in the 2022 season opener in Atlanta, New Orleans rushed for 151 yards. In back-to-back weeks, Peat was a part of rushing efforts of 200-yards plus by the club for the first time since 2020. In 2023, Peat has started one contest at left guard and the last eight at left tackle as the offensive line has solidified with his return to the starting lineup.

Center/Guard Erik McCoy - New Orleans traded up in the second round of the 2019 NFL Draft to select this standout from Texas A&M, who was a three-year starter, anchoring the middle of the Aggies line. In 2018, he was a team captain who paved the way for the SEC's leading rusher and in 2019 was the first Saint in franchise history to start at center in Week One, opening all 16 contests. McCoy has opened all 71 contests he has appeared in at center and signed a five-year contract extension with the team in 2022.

Guard/Center Cesar Ruiz - The hard-working, talented and intelligent lineman is a perfect fit for New Orleans' culture. He was selected with the 24th pick in the 2020 NFL Draft out of the University of Michigan. The three-year letterman played in 36 games in college, starting his last 31 including the final 26 at center, earning All-Big Ten in 2019. Ruiz settled in at right guard in the last 15 games, with nine starts, as well as both postseason contests. When McCoy suffered a lower leg injury in the first quarter of the 2021 opening win over Green Bay, Ruiz transitioned over to his natural position, where the Saints did not give up a sack in his four starts at center. He returned to right guard on Oct. 25 at Seattle and was the only lineman in 2021 to not miss a start. Ruiz opened 13 games at right guard and one at center in 2022 before suffering a seasonending foot injury Dec. 18, vs. Atlanta. The 46 consecutive starts for Ruiz at the time of his injury was the longest active streak for a Saint. Following an ardent rehab, Ruiz returned to the starting lineup for the season opener on September 10, the day after signing a four-year contract extension.

Tackle Landon Young - A mainstay at left tackle for

his college career at the University of Kentucky, Young played in 49 contests with 30 starts in his college career. The Lexington, Ky. native was selected by New Orleans in the sixth round of the 2021 NFL Draft and held up to the competition in training camp to snare a roster spot. Young opened one contest at right tackle in 2021 and serves as Ramczyk's backup on the right side, also playing jumbo tight end. In 2022, Young showed versatility. On October 13 at Pittsburgh, he slide over to left tackle for the second half to replace Hurst (concussion) and opened this the November 20 win over the Rams at one of the league's most challenging positions. In the January 1, 2023 win at Philadelphia, Young played the final three quarters in place of Ramczyk (hip) and then started the following week's finale vs. Carolina. This past Sunday, he opened the win over the New York Giants at right tackle in place of Ramczyk (knee).

**Guard/Center Max Garcia -** The nine-year National Football League veteran was signed as a free agent at the start of training camp. This versatile lineman has played in 119 regular season games with 62 starts for New Orleans, Arizona and Denver, including opening the three contests at left guard in 2023. Originally a fourth round draft pick of Denver out of the University of Florida in 2015, who started five contests as a rookie for the Super Bowl 50 champions, Garcia has opened 46 games at right guard, 12 at left guard and four at center.

# **DEFENSIVE NOTES**

### IN THE NFL

After finishing ranked seventh in the NFL in 2021, surrendering 318.2 net yards per game, the Saints defense returned to the top five again in 2022, ranking fifth, while giving up 314.8 net yards per game. In 2023, they are ranked 11th, giving up 311.9 net yards per game. New Orleans and San Francisco are the only two teams to rank in the top ten each of the last three seasons and this marked the third time the Saints have ranked in the top ten in total defense for three straight seasons (1982-84 and 1991-93).

### **NFL TOTAL DEFENSE LEADERS IN 2022**

Team	Yds.	Yds./Gm.
1. San Francisco	5,110	300.6
2. Philadelphia	5,125	301.5
3. Washington	5,178	304.6
4. New York Jets	5,288	311.1
5. New Orleans	5,352	314.8

# **DEFENSIVE NOTES**

### CONTINUED FROM PREVIOUS PAGE-IN THE NFL

# NATIONAL FOOTBALL LEAGUE TOTAL DEFENSE LEADERS IN 2023

Team	Yds.	Yds./Gm.
1. Cleveland	3,655	261.1
2 Baltimore	4,030	287.9
3. Carolina	4,083	291.6
4. Kansas City	4,105	293.2
5. Miami	4,108	293.4
6. Dallas	4,120	294.3
7. New York Jets	4,177	298.4
8. New England	4,316	308.3
9. San Francisco	4,341	310.1
10. Atlanta	4,364	311.7
11. New Orleans	4,366	311.9

Since 2017, Allen's second full season in charge of the Saints defense, the team has ranked fourth in the NFL in opponent net yards per game.

### **NFL TOTAL DEFENSE LEADERS SINCE 2017**

Team	Yds.	Yds./Gm.
1. Buffalo	34,923	314.6
2. San Francisco	35,431	316.3
3. Baltimore	35,694	318.7
4. New Orleans	36,400	325.0

### STOPPING THE RUN

Team

New Orleans has ranked sixth in the NFL in opponent rushing yards per game since 2017.

### 2017- NFL OPPONENT RUSHING YARDS PER GAME

Opp. Rush Yards/Game

. •		oppiitasii tarasioa	
1.	Bal.		96.2
2.	Tenn.		100.1
3.	ТВ		100.9
4.	Phi.*		102.7
5.	SF		102.8
6.	NO		103.7

<sup>\*</sup> Not including Monday night result

### YARDAGE LOW

New Orleans' 156 total net yards surrendered in the Oct. 8 34-0 shutout victory at New England were the 19th fewest surrendered in franchise history and the eighth-lowest total given up by a team in 2023. It was the lowest surrendered by a road team in 2023.

# 2023 NFL LOWEST SINGLE GAME YARDAGE TOTALS SURRENDERED

Game Net	Yards
1. Cleveland vs. Arizona, 11/5	58
2. Cleveland vs. Tennessee, 9/24	94
3. Miami vs. New York Jets, 12/17	103
4. New York Jets vs. Houston, 12/10	135
5. Cleveland vs. Cincinnati, 9/10	142
6. San Francisco vs. New York Giants, 9/2	1 150
7. Baltimore vs. Seattle, 11/5	151
8. Buffalo vs. New York Jets, 11/19	155
9. New Orleans at New England, 10/8	156
10. Detroit vs. Las Vegas, 10/30	157

### **AGAINST THE PASS**

In 2023, the Saints are sixth in the NFL in the opponent net passing yards per game (189.5) and second in opponent passer rating (77.4).

### **NFL PASS DEFENSE LEADERS IN 2023**

Team	Pass Yds.	Pass Yds./Gm.
1. Cleveland	2,224	158.9
2. NYJ	2,386	170.4
3. Carolina	2,432	173.7
4. Dallas	2,476	176.9
5. Kansas City	2,559	182.8
6. New Orleans	2,596	185.4
7. Baltimore	2,600	185.7

### 2023 NFL OPPONENT PASSER RATING LEADERS

LULU III E OI I OILEIT I AGOER HATIITO ELADEIR	
Team	Rating
1. Cleveland	72.9
2. New Orleans	74.4
3. Baltimore	75.8
4. San Francisco	78.0

# **DEFENSIVE NOTES**

# CONTINUED FROM PREVIOUS PAGE-AGAINST THE PASS

Competitiveness against opposing quarterbacks and receivers has become a mantra of Allen, Defensive Coordinator Joe Woods and the coaching staff. New Orleans' 87 passes defensed (press box totals) are ranked first in the NFL with third-year CB Paulson Adebo tied for fifth in the NFL with a career-high and team-best and career-high 15 and CB Isaac Yiadom tied for eighth with 13 pass.

# 2023 NFL PASS DEFENSED LEADERS (PRESS BOX TOTALS)

Team	Passes Defensed		
1. New Orleans	87		
2. San Francisco	75		
3t. Baltimore	74		
3t. Miami	74		

Interceptions have also been a priority of Allen and Woods in 2023, with the club's 14 picks having already doubled the team's 2022 total of seven, tied for fifth in the National Football League. Adebo is tied for fourth in the league with a career-high four picks

### **SACK ATTACK**

Since 2017, New Orleans' 311 sacks are ranked second in the NFL after recording a season-high seven on Sunday vs. the New York Giants.

### **NFL SACK LEADERS FROM 2017-**

	Team	Sacks
1.	Pittsburgh	352
2.	New Orleans	304
3t.	Philadelphia*	310
3t.	Los Angeles Rams	310

<sup>\*</sup> Not including Monday night result

### THIRD DOWN DEFENSE

New England's 7.1 third down percentage (1-of-14) in the Saints' Oct. 8 34-0 shutout win at Gillette Stadium was the sixth-lowest third down percentage total in 2023. Currently the Saints are ranked fourth in the National Football League in opponent third down percentage (34.9) and first

in third and short situations (44.2 percent in third and four and lower). In Sunday's win over the New York Giants, New York only managed to convert 2-of-16 third down attempts against New Orleans, tied for the 18th lowest total in 2023 in a single game.

# 2023 NFL LOWEST OPPONENT SINGLE GAME THIRD DOWN PERCENTAGE TOTALS

	Game (	Opp. Third	Down %
1t.	Buffalo vs. New York Jets, 11/19		0.0 (0-11)
1t.	Dallas vs. New York Giants, 11/12	2	0.0 (0-12)
1t.	Denver at Los Angeles Chargers,	12/10	0.0 (0-12)
1t.	Houston vs. Denver, 12/3		0.0 (0-11)
5.	New York Giants vs. Washington,	10/22	6.7 (1-15)
6.	New Orleans at New England, 1	0/8	7.1 (1-14)

# 2023 NFL OPPONENT THIRD AND SHORT (THIRD AND FOUR OR LOWER) CONVERSION PERCENTAGE LEADERS

Team	Opp. Third and Short %		
1. New Orleans	44.2		
2. Tennessee	46.9		
3. Detroit	50.0		
4. Miami	50.9		
5. Cleveland	51.2		

# 2023 NATIONAL FOOTBALL LEAGUE OPPONENT THIRD DOWN CONVERSION PCT. LEADERS

	Team	Opp. Third Down %
1.	Cleveland	28.3
2.	Denver	33.3
3.	Atlanta	33.5
4.	New Orleans	34.9
5.	Baltimore	35.4
6.	Jacksonville	35.8

# SPECIAL TEAMS NOTES

### **TOUCHDOWN TEAMS**

In 2023, New Orleans has recorded two touchdowns on special teams for the first time since the 2017 campaign.

WR/RS Rashid Shaheed had a 76-yard punt return for a touchdown at Green Bay on Sept. 24, the team's first punt return for a touchdown since 2019. On Dec. 10, vs. Carolina, LB Nephi Sewell forced Panthers P Johnny Hekker to fumble on a punt play, which was recovered by LB D'Marco Jackson for an eight-yard touchdown. The last time the Saints had three special teams touchdowns in a season was in 2008, when RB Reggie Bush returned three punts for touchdowns.

### **RETURN GAME**

Shaheed has provided a spark to the New Orleans punt return game. Signed as an undrafted free agent in 2023 out of FCS Weber State, Shaheed ranks second in the NFC and third in the NFL in punt return average

# 2023 NATIONAL FOOTBALL LEAGUE PUNT RETURN LEADERS

Rk.	Player	Ret.	Yds.	TD	Avg.
1.	Derius Davis	122	360	1	16.4
2.	Britain Covey*	22	313	0	14.2
3.	Rashid Shaheed	21	294	1	14.0

<sup>\*</sup> Not including Monday night result

### **COVERAGE UNITS**

New Orleans' coverage and block units in 2023 are led by defensive team co-captain DB **J.T. Gray**. Signed by the Saints following the 2018 NFL Draft out of Mississippi State, Gray enjoyed a banner campaign in 2021. Voted by teammates as the club's special teams captain for the first time, Gray led the NFL with 19 tackles in 16 games, as he was selected as a Pro Bowl starter and as the team's only first-team *Associated Press* All-Pro. Playing in 78 career games, Gray has career totals of 66 special teams stops, a blocked punt, three fumble recoveries and ten defensive tackles, 2.5 sacks and a pass defense, ranked first on the team with 12 coverage stops in 2022 despite missing three games (hamstring). In 2023, he has ten coverage stops to lead the team and tie for eighth in the NFL, despite missing three contests.

# 2023 SAINTS SPECIAL TEAMS TACKLES LEADERS (PRESS BOX TOTALS)

Rk. Saint	Tackles
1. J.T. Gray	10
2. D'Marco Jackson	7
3. Isaac Yiadom	6
4t. Nephi Sewell	5
4t I onnie Johnson Jr	5

# 2021 NFL SPECIAL TEAMS TACKLES LEADERS (PRESS BOX TOTALS)

Rk. Player/Team	Tackles
1. J.T. Gray, NO	19
2. Ashton Dulin, Ind.	17
3t. Nick Bellore, Sea.	15
3t. Cody Davis, NE	15

# 2021 NFL SOLO SPECIAL TEAMS TACKLES LEADERS (PRESS BOX TOTALS)

Rk. Player/Team	Solo Tackles	
1. J.T. Gray, NO	16	
2. Ashton Dulin, Ind.	12	
3. Henry Black, GB	11	

Gray's 66 tackles since 2018 are ranked third in the league despite missing three contests in 2022 with a hamstring injury and three in 2023.

# 2018-PRESENT SPECIAL TEAMS TACKLES LEADERS (PRESS BOX TOTALS)

Rk	. Player/Team	Tackles
1.	George Odum, IndSF	76
2.	Nick Bellore, Sea.*	68
3.	J.T. Gray, NO	65
4.	Justin Bethel, AtlBalNE-Mia.	63
5t.	Tyler Matakevich, PitBuf.	56
5t.	Miles Killebrew, DetPit.	56

<sup>\*</sup> Not including Monday night result

# SPECIAL TEAMS NOTES

# CONTINUED FROM PREVIOUS PAGE-COVERAGE UNITS

A third round draft pick of the Denver Broncos in 2018 out of Boston College, in addition to starting 25 of his 84 career contests on defense and posting 130 tackles, a split sack, two interceptions, 25 passes defensed and one forced fumble, **Isaac Yiadom** has recorded 26 career coverage stops for five teams. Brought up to the active roster during Gray's injury, Yiadom brought a boost to the Saints coverage units with three stops, remaining an integral part of the group after Gray's return to the lineup and re-signing in the offseason. In 2023, Yiadom is ranked third on the team with six special teams tackles, tying his career-high. On Oct. 29, at Indianapolis, Yiadom downed a punt at the Colts three-yard line in the third quarter. In the Nov. 5 win over Chicago, Yiadom played a key role on a punt with the Bears starting field position at their two-yard line.

One of the club's two third round draft picks in 2020, **Zack Baun**, a former Wisconsin standout, has embraced work on the team's special teams units. He has recorded 21 tackles on coverage, one blocked field goal and 60 defensive stops, one sack, one interception and one pass defense. On Sept. 10 at Tennessee, Baun got his hands on a punt that went out of bounds one yard past the line of scrimmage, a game-changing play.

Selected in the fifth round of the 2022 NFL Draft by the Saints out of Appalachian State, LB **D'Marco Jackson** came to New Orleans as the only Football Bowl Subdivision player with more than 200 tackles and 25 stops for loss in the 2020 and 2021 seasons combined. After missing his entire rookie campaign with a hamstring injury, Jackson's hard-working and hard-hitting mentality has proven to be a good fit on the team's coverage units as he is ranked second on the team with seven stops and the fumble recovery for a touchdown.

DB **Lonnie Johnson** was signed by New Orleans as an free agent in the offseason after spending his first three seasons with the Houston Texans and the 2022 campaign with the Tennessee Titans. Johnson has posted 19 career special teams stops, including five with New Orleans in 2023. On Oct. 19, at Jacksonville, Johnson had a fumble recovery off a muffed punt for his first career special teams takeaway.

Signed as an undrafted free agent in 2022 out of Utah, Sewell appeared in four games on special teams as a rookie. In 2023, the sure tackler secured a spot on the team's coverage units and is tied fourth on the team with five stops to go with nine defensive tackles and the Dec. 10 special teams forced fumble on a punt play.

The success of the team's coverage units have allowed New Orleans to rank first in the NFL in opponent punt return average.

### 2023 OPPONENT PUNT RETURN AVERAGE LEADERS

Rk. Team	Opp. Punt Return Avg.
1. New Orleans	5.2
2. New York Giants	5.6
3. Houston	5.8
4. Cincinnati	6.2

# **QUARTERBACKS**

### **DEREK CARR**

- On March 6, 2023 the Saints agreed to terms with Derek Carr on a four-year contract to solidify the quarterback position, He spent the first nine seasons of his NFL career with the Oakland/Las Vegas Raiders. Originally selected in the second round (36th overall) of the 2014 NFL Draft by the Raiders out of Fresno State, the Bakersfield, Calif. native has started all 156 career regular season games he has played in, completing 3,503-of-5,406 passes (64.8 percent) for 38,320 yards with 233 touchdown passes, 106 interceptions and a 91.8 passer rating, while adding 880 rushing yards and six touchdowns. From 2014-22 as a member of the Raiders, Carr was selected to four Pro Bowl Games (2015-17, 2022) and set numerous team passing records including the franchise's career passing yardage and touchdown pass marks and single-season mark in passing yards (4,804 in 2021), as the only signal-caller in the team's history with multiple seasons reaching the 4,000 yard mark. He also holds franchise records from his Raiders tenure for multiple-touchdown pass games (69), contests with a passer rating of at least 100.0 (47) and 300yard passing performances (33).
- Since entering the league in 2014, Carr ranks second in the NFL in completions, fourth in passing yardage and seventh in passing touchdowns. He became the third quarterback in history to pass for 3,000-plus yards in each of his first ten seasons, joining Pro Football Hall of Fame signal-caller Peyton Manning and Russell Wilson. He is just the fourth player in NFL history to reach 35,000 passing yards in his first nine seasons. He has completed 299 passes of 25+ yards since he entered the league in 2014, the fourthmost in the NFL over that span. His 156 starts are the most by a quarterback since 2014.
- Carr enjoyed a successful Saints debut in the Sept. 10 win over Tennessee, when he completed 23-of-33 passes (69.7%) for 305 yards with one touchdown, one interception and a 96.1 passer rating.
- Carr helped lead New Orleans to a 20-17 victory at Carolina on Monday Night Football on Sept. 18, when in the second half, he completed a 42-yard pass to Chris Olave and a 45-yard pass to Rashid Shaheed to set up the Saints' two touchdowns.

- On Sept. 24 at Green Bay, Carr had completed 13-of-18 (72.2%) of his passes for 103 yards with an eight-yard scoring throw to TE Jimmy Graham and a 104.6 passer rating to help put New Orleans ahead 17-0 over the Packers before being forced to leave in the third quarter with a sprained AC joint injury.
- Carr was a model of efficiency in the Oct. 8 34-0 shutout of New England, completing 18-of-26 passes (69.2%) for 183 yards with two touchdowns, zero interceptions and a 114.7 passer rating, his highest as a Saint to date.
- On Oct. 15 at Houston, Carr finished 32-of-50 passing (64.0 pct.) for 353 yards, one touchdown and one interception, also carrying two yards for a first down. It was the tenth-highest passing yardage total of Carr's career and his highest total as a Saint to date.
- On Oct. 19 vs. Jacksonville, Carr completed 33-of-55 passes for 301 yards with a 17-yard touchdown to Michael Thomas, as he became the first Saints passer to have back -to-back weeks of at least 300 yards passing since Drew Brees in Weeks 14 and 15 of the 2019 campaign.
- In the Oct. 29 win at Indianapolis, Carr was in complete control, as he completed 19-of-27 passes for 310 yards with two touchdowns, including a 58-yard touchdown pass to Shaheed, one of two completions of 50-yards or more to the speedster, as he became the first Saints passer to have three consecutive weeks of at least 300 yards passing since Brees did so in four straight from Dec. 21, 2015-Sept. 11, 2016. It was also the first time Carr threw for 300 yards in three straight contests since Weeks One-Three of 2021.
- In the Nov. 5 24-17 win over Chicago, Carr completed 25-of-34 passes (73.5%) for 211 yards, two TDs and a 108.8 passer rating. Carr engineered a fourth quarter, go-ahead, game-winning drive, where he completed both passing attempts for 18 yards,.
- On Nov. 26, at Atlanta, Carr completed 24-of-38 passes for 304 yards with three completions of 25 yards or more for his fifth performance of at least 300 yards of the season.
- On Dec. 3, vs. Detroit, Carr completed 17-of-22 passes (77.3%) for 226 yards with one touchdown and a 105.5 passer rating, as he completed his final 15 attempts.
- On Dec. 10, vs. Carolina, Carr completed 18-of-26 passes for 119 yards with touchdown passes to Jimmy Graham and Chris Olave to help New Orleans to the season sweep over the Panthers.
- •On Dec. 17, vs. the New York Giants, despite the absence of the team's top two wide receivers on the depth chart, Carr completed passes to ten different teammates, going 23-of-28 for 218 yards with three touchdowns, zero interceptions and a 134.8 passer rating to lead the Saints to their second straight victory. Carr set season-highs in completion percentage (82.1), scoring throws and passer rating.

# WHERE HE RANKS

Since entering the National Football League in 2014, Carr's totaled 38,102 passing yards, fourth-best mark in the NFL over that span.

### **PASSING YARDS SINCE 2014**

Yards	QB	Teams
40,065	Tom Brady	NE/TB
39,320	Matt Ryan	Atl./Ind.
38 330	Derek Carr	Rai./NO
30,320	Delek Call	Ital./ITO
•	Kirk Cousins	Was./Min

Carr's 38 career games of at least 300 yards passing are eighth in the NFL since 2014

### 300-YARD PASSING GAMES SINCE 2014

300-Yard Gam	es Quarterback
54	Tom Brady
52	Matt Ryan
48	Kirk Cousins
45	Drew Brees
43	Patrick Mahomes
40	Philip Rivers
40	Ben Roethlisberger
38	Derek Carr

His 230 touchdown passes since 2014 are also the sixth-most in the NFL over that span.

### **TOUCHDOWN PASSES SINCE 2014**

Touchdowns	Quarterback
290	Tom Brady
287	Aaron Rodgers
280	Russell Wilson
262	Kirk Cousins
245	Matthew Stafford
233	Derek Carr
228	Matt Ryan
217	Patrick Mahomes

# WHERE HE RANKS

His 3,503 completions since 2014 are also the secondmost in the NFL over that span and ranked 20th in NFL record books.

### **COMPLETIONS SINCE 2014**

Completions	Quarterback
3,575	Tom Brady
3,503	Derek Carr
3,458	Matt Ryan

# 20+ TDS

With 24 touchdown passes in 2022, Derek Carr notched his eighth career season with 20+ passing touchdowns, tied for the third-most 20-touchdown seasons by NFL signal-callers since 2014. Carr needs four more passing touchdowns in 2023 to tie for first.

# SEASONS WITH 20+ PASSING TOUCHDOWNS-SINCE 2014

Rk. Quarterback	Seasons
1t. Tom Brady	9
1t. Russell Wilson	9
3t. Derek Carr	8
3t. Matt Ryan	8
3t. Aaron Rodgers	8
3t. Kirk Cousins	8

Carr's only the sixth player in NFL history to have eight or more campaigns with 20+ passing touchdowns in their first nine seasons, seeking to make it ten of ten in 2023 with four more.

# SEASONS WITH 20+ PASSING TOUCHDOWNS-FIRST 9 NFL SEASONS

asons

Carr is also currently one of only six quarterbacks with 20+ passing touchdowns in each of the last four seasons (2019 -22), joining Josh Allen, Tom Brady, Patrick Mahomes, Aaron Rodgers and Kirk Cousins, seeking to do so in the fifth consecutive season in 2023 and join Allen and Mahomes.

# **MULTI-TD GAMES**

Carr's 74 career games with multiple passing touchdowns are ranked sixth since entering the league in 2014.

### **GAMES WITH MULTIPLE TD PASSES SINCE 2014**

Rk. Quarterback	No.
1. Aaron Rodgers	92
2. Tom Brady	89
3. Russell Wilson	85
4. Kirk Cousins	82
5. Matthew Stafford	77
6. Derek Carr	74

# 3,000 X 10

Carr's one of just three quarterbacks in National Football League history to pass for at least 3,000 yards in each of his first ten seasons in the league.

### QBS W/10 3,000 YARD SEASONS TO START CAREER

Quarterback	Years
Derek Carr	2014-23
Peyton Manning	1998-2007
Russell Wilson	2012-21

# 35,000+ IN 9

Carr is one of just four players in NFL record books to reach 35,000 yards in their first nine seasons.

### **PASSING YARDS - FIRST NINE SEASONS**

Rk. Quarterback		Yards
1.	Matt Ryan	37,701
2.	Peyton Manning	37,586
3.	Dan Marino	35,386
4.	Derek Carr	35,222

# CLUTCH CARR

Carr has now thrown three passing touchdowns in overtime in his career. Since overtime began in the NFL in 1974, his three passing touchdowns are tied for the second most, only behind Drew Bledsoe's four.

### **OVERTIME PASSING TOUCHDOWNS-SINCE 1974**

Rk. Quarterback	
Drew Bledsoe	4
Derek Carr	3
Dak Prescott	3
Terry Bradshaw	3
	Quarterback Drew Bledsoe Derek Carr Dak Prescott Terry Bradshaw

# **CHUNK PLAYS**

Carr owns 314 completions of 20 yards or more over the last six seasons (2018-23), the third-most in the NFL over that span.

### 20+ YARD COMPLETIONS - SINCE 2018

Rk. Quarterback	No.
1. Patrick Mahomes	366
2. Jared Goff	337
3. Derek Carr	314
4. Tom Brady	301

Carr owns 299 completions of 25 yards or more over his ten-year career, the fourth-most in the National Football League over that span.

25+ YARD COMPLETIONS - SINCE 2014

Rk. Quarterback	No.
1. Russell Wilson	319
2. Tom Brady	309
3. Kirk Cousins	306
4. Derek Carr	299
5. Aaron Rodgers	288

Carr owns 90 completions of 40 yards or more in his career, the fourth-most in the National Football League over that span (2014).

40+ YARD COMPLETIONS - SINCE 2014

29

Rk. Quarterback	No.
1. Russell Wilson	104
2. Matthew Stafford	95
3. Aaron Rodgers	93
4. Derek Carr	90
5. Kirk Cousins	87
6. Ben Roethlisberger	84
7. Tom Brady	82

In 2022, Carr led the NFL with 10 touchdown passes for 30+ yards. His 54 career 30-yard touchdown passes since 2014 are the most over that span.

### 30+ YARD PASSING TDs - 2022 SEASON

Rk. Quarterback	
1. Derek Carr	10
2t. Joe Burrow	8
2t. Jalen Hurts	8
2t. Tua Tagovailoa	8
2t. Geno Smith	8

### **JAMEIS WINSTON**

- The 2013 Heisman Trophy winner at Florida State and the first pick in the 2015 NFL Draft, Winston has appeared in 92 games with 80 starts, completing 1,763-of-2,882 passes (61.2%) for 22,104 yards with 141 touchdowns, 99 interceptions and an 87.0 rating, adding 1,214 rushing yards and 11 touchdowns. In 2021, before suffering a season-ending knee injury in Week Eight, Winston completed 95-of-161 passes for 1,170 yards, 14 touchdowns, three interceptions and a 102.8 passer rating, ranked first in the NFL at the time of his injury in touchdown percentage (8.7).
- Serving as the backup to Carr with extensive starting experience, Winston has completed 25-of-47 passes for 264 yards with two touchdowns and three interceptions.

### **TAYSOM HILL**

- Hill's brought unheralded versatility to the Saints offense and special teams. A constant participant on special teams from midseason in 2017, as well as the backup signal-caller and as a runner and receiver, Hill has played in 94 regular season games with 40 starts at several positions. He has carried 388 times for 2,105 yards, the most by a Saint not to play running back, with 27 touchdowns, tied for seventh in club records, caught 70 passes for 698 yards with ten touchdowns, completed 190-of-296 passes (64.2%) for 2,337 yards with 11 touchdowns, returned 19 kickoffs for 447 yards, made 15 special teams tackles and one blocked punt.
- In 2022, Hill assisted the Black and Gold offense in multiple facets. He contributed on both offense and special teams in the season opener at Atlanta, Hill carried four times for a club-best 81 yards (20.3 avg.), including a career-long 57-yard carry, as well as an 11-yard rushing touchdown on the same first quarter drive of his long run. Hill also caught a pass for a two-yard gain and contributed on multiple special teams units both on the coverage and return teams. Overall, he ranked second on the team in rushing with 96 carries for a career-high 575 yards (clubbest 6.0 avg.) with a club-best seven rushing touchdowns, nine catches for 75 yards with two scores, leading the team in total touchdowns, while completing 13-of-19 passes for 240 yards with two touchdown throws and a 146.3 passer rating.
- In 2023, Hill ranks second on the team in rushing with 71 carries for 347 yards (4.9 avg.) with four touchdowns, has caught a career-high 27 passes for 233 yards with one touchdown, has completed five of nine passes for 72 yards with one touchdown with a 118.8 passer rating, has returned a kickoff 18 yards and has one special teams tackle.

RENAISSANCE MAN

Hill enjoyed an all-around standout versatile performance in the November 5 win over Chicago, when he led the team in rushing, carrying 11 times for 52 yards (4.7 avg.), completed a three-yard touchdown pass to tight end Juwan Johnson and caught four passes for 13 yards with one touchdown. With his touchdown reception from Carr, the tenth of his career, Hill became the first player since the 1970 AFL-NFL merger and the first player since quarterback/halfback Frank Gifford to have at least ten career rushing touchdowns, passing touchdowns and receiving touchdowns. Hill has 27 rushing touchdowns, 11 touchdown passes and ten touchdowns in his career and became the second player in

NFL history with at least 25 rushing touchdowns, ten touchdown passes and ten touchdown receptions, joining Gifford (34 rushing touchdowns, 14 touchdown passes and 43 touchdown receptions. Given the historical element of Hill's accomplishments, the Pro Football Hall of Fame has requested several items that were worn and used by Hill in his historic performance that now stands as an exhibit to fans at the museum.

# **RUNNING BACKS**

### **ALVIN KAMARA**

- A talented runner and receiver with a 5-10, 215-pound frame who was selected by the Saints in the third round of the 2017 NFL Draft out of the University of Tennessee, Kamara enjoyed an outstanding rookie campaign. He ranked first on the club and sixth in the NFL in yards from scrimmage (1,554), second on the team in rushing and receiving, carrying 120 times for 728 yards (6.1 avg.) with eight TDs and a two-point conversion, catching 81 passes for 826 yards (10.2 avg.) with five TDs and a kickoff return for a TD for a club rookie record 14 total scores, tied for second in the NFL. Kamara finished first in the NFL in yards per carry.
- •Kamara was the first Saints offensive rookie selected to the Pro Bowl since Rueben Mayes (1986), as an *AP* second team All-Pro (flex), the clubs' first rookie All-Pro since 1993. He was named *The Sporting News* NFL Rookie of the Year and *AP* NFL Offensive Rookie of the Year.
- •In 11 games in 2023, Kamara leads New Orleans in rushing with 161 carries for 630 yards and a club-best five touchdowns, leading NFL running backs in receiving with 68 receptions for 446 yards with one touchdown for a club-best 1,076 total yards from scrimmage.

# **SCRIMMAGE LEADER**

Since entering the NFL in 2017, Kamara ranks third in the league in total yards from scrimmage (9,964). Kamara is the first NFL player since Julio Jones (2014-19) to have six consecutive seasons of at least 1,300 total yards from scrimmage.

### **NFL YARDS FROM SCRIMANGE LEADERS SINCE 2017**

3	Alvin Kamara	9.964
2.	Derrick Henry	10,039
1.	Christian McCaffrey	10,283
Rk.	Player	No.

# RENAISSANCE MAN

Dec. 3 vs. Detroit, Kamara surpassed WR Marques Colston to become the franchise's yards from scrimmage leader. With 9,964 yards from scrimmage, Kamara needs 36 on Thursday night at the Los Angeles Rams to reach 10,000.

# SAINTS CAREER TOTAL YARDS FROM SCRIMMAGE LEADERS

Rk. Saint		No.
1.	Alvin Kamara, 2017-	9,964
2.	Marques Colston, 2006-15	9,766
3.	Deuce McAllister, 2001-08	8,304

# ALL-PURPOSE LEADER

The franchise's all-purpose yardage (rushing, receiving, kickoff return and punt return yardage) leader, in the October 29 win at Indianapolis, Kamara became the first Saint with 10,000 career all-purpose yards.

### SAINTS CAREER ALL-PURPOSE YARDAGE LEADERS

Rk. Saint		No.
1.	Alvin Kamara, 2017-	10,632
2.	Marques Colston, 2006-15	9,766
3.	Deuce McAllister, 2001-08	8,931

# **TOUCHDOWN LEADER**

In the Saints' 2020 Christmas Day 52-33 win over Minnesota, Kamara tied the NFL record for total touchdowns and rushing touchdowns (6), as he carried 22 times for a career -high 155 yards (7.0 avg.), adding three receptions for 17 yards for 172 yards from scrimmage. The rushing touchdowns record tied the record held by Ernie Nevers of the Chicago Cardinals since Nov. 28, 1929, while for total touchdowns, Kamara joins Nevers, Cleveland's Dub Jones (Nov. 25, 1951) and Chicago's Gayle Sayers (Dec. 12, 1965). The performance catapulted Kamara to the NFL's touchdown lead, as he joined running back Dalton Hilliard as only the second Saint to lead the league in touchdowns.

### 2020 NFL TOUCHDOWN LEADERS

Rk.	Player	No.	
1.	Alvin Kamara, NO	21.	
2t.	Tyreek Hill, KC	17	
2t.	Dalvin Cook, Min.	17	
2t.	Davante Adams, GB	17	

### SAINTS SINGLE SEASON TOUCHDOWN LEADERS

31

Rk. Saint		No.
1.	Alvin Kamara, 2020	21
2t.	Alvin Kamara, 2018	18
2t.	Dalton Hilliard, 1989	18

Through his first seven seasons since being drafted, Kamara is the club's all-time leader in multiple touchdown performances with two multi-score games in 2023

### SAINTS CAREER MULTI-TOUCHDOWN GAMES

Rk. Saint		No.
1.	Alvin Kamara, 2017-	22
2t.	Marques Colston, 2006-15	15
2t.	Deuce McAllister, 2001-09	15

With a two-yard rushing touchdown at the start of the second quarter in the October 8 34-0 shutout victory over New England at Gillette Stadium, Kamara became the franchise's all-time leader with his 73rd career score, doing so in only his seventh season. In NFL record books, Kamara is tied with RB Eddie George, HB/QB Frank Gifford and RB Steven Jackson for 74th all-time in total touchdowns.

### **NEW ORLEANS SAINTS CAREER TOTAL TD LEADERS**

Rk. Saint	
1. Alvin Kamara, 2017-	78
2. Marques Colston, 2006-15	72
3. Mark Ingram, 2011-18, 21-	57

# THIRD THROUGH FIVE

After Kamara's two-touchdown performance in the 2021 Week Five win over Washington, Kamara's 19 career games with at least two touchdowns are tied with four players for the third-most such games by a player in his first five seasons in NFL history. Only Pro Football Hall of Famers Ladainian Tomlinson (21) and Emmitt Smith (20) had more than Kamara's total from 2017-21.

# TEN OF ONE OF EACH

With the one rushing TD, two receiving TD performance in an Oct. 30, 2022 victory over Las Vegas, Kamara along with Christian McCaffrey on the same day became the first two players in NFL history to have at least 10 games with at least one rushing and one receiving TD in their first seven seasons. Only Marshall Faulk (15), McCaffrey (13) and Brian Westbrook (12) have more in league records.

# 67 THROUGH 70

Kamara in his first game returning from a knee injury in the December 12, 2021 30-9 win at the New York Jets rushed 27 times for 120 yards with a score and caught 4 passes for 25 yards. Kamara's touchdown run in the second quarter was the 67<sup>th</sup> score of his career and tied him for the second-most touchdowns in a player's first 70 games since the league merger behind LaDainian Tomlinson's 68 touchdowns in 67 career games.

# TWO-POINT LEADER

With two, two-point conversions on Nov. 12 at Minnesota, Kamara is now tied for first in NFL record books with Pro Football Hall of Fame RB and New Orleans native Marshall Faulk, needing one more to become the NFL's all-time record holder. Kamara has three two-point conversions in 2023, needing one to tie Baltimore TE Todd Heap for the NFL's single-season record.

# ON THE RUN

Kamara finished 2018 ranked second in the NFL with a club-record 14 rushing touchdowns and tied for second with a franchise-best 16 scores on the ground in 2020.

### 2018 NFL RUSHING TOUCHDOWN LEADERS

Rk.	Player	No.
1.	Todd Gurley, LAR	17
2.	Alvin Kamara, NO	14

### 2020 NFL RUSHING TOUCHDOWN LEADERS

Rk.	Player	No.
1.	Derrick Henry, Ten.	17
2t.	Alvin Kamara, NO	16
2t.	Dalvin Cook, Min.	16
2t.	Dalvin Cook, Min.	16

Kamara became the franchise's all-time rushing touchdown leader on Dec. 3 vs. Detroit and padded the record in the Dec. 10 win over Carolina.

### SAINTS CAREER RUSHING TOUCHDOWN LEADERS

Rk. Saint	No.	
1. Alvin Kamara, 2017-	54	
2. Mark Ingram, 2011-18, 2021-22	52	

The 54 rushing touchdowns since coming into the league in 2017 are ninth over that period.

32

### **RUSHING TOUCHDOWNS SINCE 2017**

Rk. Player	No.
1. Derrick Henry, Ten	83
2. Ezekiel Elliott	55
3. Alvin Kamara, NO	54
4t. Christian McCaffrey	51
4t. Todd Gurley, LAR/Atl.	51

# **DUAL THREAT**

Kamara has posted double-digit catch performances in the same season for the first time in 2023. Kamara's seven career games of ten or more catches is tied for second in NFL history.

# MOST GAMES WITH 10-PLUS RECEPTIONS, RUNNING BACKS, NFL HISTORY

Rk.	Player	Games
1.	Christian McCaffrey, Car./SF	11
2t.	Alvin Kamara, NO	7
2t.	Austin Ekeler, LAC	7
3t.	LaDainian Tomlinson, SD	6
3t.	Larry Centers, Ari./Was./Buf./NE	6

The dual-threat weapon also has 11 career games with a rushing and receiving touchdown after having one of each on Oct. 29 at Indianapolis, tied for No. 5 in NFL history with Pro Football Hall of Fame running back Jim Brown and and the only player to do so in Saints history.

# MOST GAMES WITH A RUSHING TOUCHDOWN AND RECEIVING TOUCHDOWN, NFL HISTORY

Rk.	Player	Games
1.	Marshall Faulk, Ind./StL	15
2.	Christian McCaffrey, Car./SF	14
3t.	Brian Westbrook, Phi./SF	12
3t.	Lenny Moore, Bal. Colts	12
5t.	Alvin Kamara, NO	11
5t.	Jim Brown, Cle.	11
7.	Austin Ekeler, LAC	10

# RECEIVING LEADER

In 2018, Kamara's 81 receptions in only 15 games played after sitting out the regular season finale were ranked fourth in the NFL among running backs.

### **MOST RECEPTIONS BY RB-NFL (2018)**

	Player	Rec.	Yds.	Avg.	TDs
1.	Christian McCaffrey, Car.	107	867	8.1	6
2.	Saquon Barkley, NYG	91	721	7.9	4
3.	James White, NE	87	751	8.6	7
4.	Alvin Kamara, NO	81	709	8.8	4

In 14 games in 2019, Kamara finished third in the NFL in receptions by running backs (81). He led New Orleans in rushing, carrying 171 times for 797 yards (4.7 avg.) and five TDs. With 1,330 yards from scrimmage, Kamara joined Deuce McAllister (2002-04) as the second Saint to have 1,300 yards from scrimmage in three consecutive seasons.

### **MOST RECEPTIONS BY RB-NFL (2019)**

	Player	Rec.	Yds.	Avg.	TDs
1.	Christian McCaffrey, Car.	116	1,005	8.7	4
2.	Austin Ekeler, LAC	92	993	10.8	8
3.	Alvin Kamara, NO	81	533	6.6	1

In 2020, Kamara led NFL running backs in receiving with a club-best 83 receptions for 756 yards and five TDs, first in yards after the catch (742), third in total yards from scrimmage (1,516) and second in first downs (83).

### **MOST RECEPTIONS BY RUNNING BACK-NFL (2020)**

	Running Back	Rec.	Yds.	Avg.	TDs
1.	Alvin Kamara, NO	83	756	9.1	5
2.	J.D. McKissic, Was.	80	589	7.4	2

### 2020 NFL YARDS AFTER THE CATCH LEADERS

Rk.	. Player	No.
1.	Alvin Kamara, NO	742
2.	Darren Waller, LV	576

In ten games in 2023, Kamara leads NFL running backs in receiving with 68 receptions for 446 yards with one TD.

### **MOST RECEPTIONS BY RUNNING BACK-NFL (2023)**

33

Running Back		Rec.	Yds.	Avg.	TDs
1.	Alvin Kamara, NO	68	446	6.6	1
2.	Christian McCaffrey, SF	57	509	8.9	7
3.	Breece Hall, NYJ	53	441	8.3	3

Kamara ranks first in Saints history among running backs in receptions, receiving yards and receiving touchdowns.

### **RB RECEPTIONS IN NEW ORLEANS SAINTS HISTORY**

Player Alvin Kamara	Seasons 2017-	Receptions 498
Pierre Thomas	2007-14	327

### **RB RECEIVING YARDS IN SAINTS HISTORY**

Player Alvin Kamara	Seasons 2017-	Receiving Yards 4.199
Pierre Thomas	2007-14	2.608
FIGHT HIUHIAS	2007-14	2,000

### **RB TOUCHDOWN RECEPTIONS IN SAINTS HISTORY**

Player	Seasons	Receiving TDs
Alvin Kamara	2017-	23
Darren Sproles	2011-13	16

Since entering the league in 2017, Kamara's 498 receptions and 4,199 receiving yards rank second among running backs, while his 23 receiving touchdowns are third.

### **RUNNING BACK RECEPTIONS SINCE 2017**

Player	Team	Receptions
Christian McCaffrey	Carolina-SF	499
Alvin Kamara	New Orleans	498

### **RUNNING BACK RECEIVING YARDS SINCE 2017**

Player	i eam	Receiving Yards
Christian McCaffrey	Carolina	4,165
Alvin Kamara	New Orleans	4,199

### **RB RECEIVING TOUCHDOWNS SINCE 2017**

<b>Player</b> Austin Ekeler	<b>Team</b> LA Chargers	Receiving TDs 30
Christian McCaffrey	Carolina	29
Alvin Kamara	New Orleans	23

# **VERSATILE THREAT**

In 2020, Kamara carried 187 times for a club-best and career-high 932 yards (5.0 avg.) with a franchise-record 16 TDs, becoming the second Saint to reach double-digits in rushing scores in two seasons. He caught a team-high 83 passes for a club-best 756 yards and five TDs, leading the team in rushing, receiving and receiving yardage.

### 2020 NFL YARDS FROM SCRIMMAGE LEADERS

	Player	Team	Total Yds.	Rush	Rec.
1.	Derrick Henry	Ten.	2,141	2,027	114
2.	Dalvin Cook	Min.	1,918	1,557	361
3.	Alvin Kamara	NO	1,688	932	756

# SAINTS SINGLE SEASON YARDS FROM SCRIMMAGE LEADERS

,	Saint	Year	Total Yds.	Rush	Rec.
1.	Deuce McAllister	2003	2,157	1,641	516
2.	George Rogers	1981	1,800	1,674	126
3.	Dalton Hilliard	1989	1776	1,262	514
4.	Ricky Williams	2001	1,756	1,245	511
5.	Deuce McAllister	2002	1,740	1,388	352
6.	Michael Thomas	2019	1,716	1,725	-9
7.	Alvin Kamara	2020	1,688	932	756

### 2020 NFL FIRST DOWNS LEADERS

I	Player	Team	First Dns.	Rush	Receive
1.	Dalvin Cook	Min.	108	91	17
2.	Derrick Henry	Ten.	102	98	4
3.	Alvin Kamara	NO	93	58	35

### **NFL 2020 ALL-PURPOSE YARD LEADERS**

Rk	. Player	No.
1.	Derrick Henry, Ten	2,141
2.	Dalvin Cook	1,918
3.	Alvin Kamara, NO	1,732

Kamara's 49 regular season games of 100+ scrimmage

yards since 2017 are ranked second in the NFL:

# MOST 100+ TOTAL YARDS FROM SCRIMMAGE GAMES SINCE 2017

Rk. Player		
1.	Christian McCaffrey, CarSF	54
2.	Alvin Kamara, NO	49
3.	Derrick Henry, Ten	47

### **JAMAAL WILLIAMS**

- Signed by the Saints as an unrestricted free agent from Detroit in the offseason, Williams is a talented runner who had a breakout season in 2022, as he led the National Football League and set a Lions single-season franchise record for rushing touchdowns with 17. In 17 games with nine starts for Detroit, Williams added on 262 attempts for 1,066 rushing yards and 12 receptions for 73 yards, producing the first 1,000 yard rushing season of his career.
- The former BYU star's talent came consistently all over the field, as well as in short bursts, as ten of his rushing touchdowns in 2022 came from exactly one yard out, tied for third-most in NFL history. A sound ballcarrier, he went 752 career touches before fumbling the ball and became the league's first active running back to reach 600 carries before fumbling.
- Since being drafted by Green Bay in the fourth round (134th overall) of the 2017 NFL Draft, Williams has played in 100 games with 43 starts, totaling 986 attempts for 3,866 yards and 30 touchdowns, while adding 170 receptions for 1,227 yards and eight touchdowns against only five fumbles.

# 2022 NATIONAL FOOTBALL LEAGUE RUSHING TOUCHDOWN LEADERS

Rk.	Player	No.	
1.	Jamaal Williams	17.	
2t.	Austin Ekeler	13	
2t.	Derrick Henry	13	
2t.	Jalen Hurts	13	

• In the first two games of 2023, Williams rushed for 74 yards and caught a pass for eight yards before being put on Injured Reserve with a hamstring injury. After a return to action in Week Seven, Williams overall has played in ten games with three starts and rushed for 214 yards, forming a rushing trio with Kamara and his former college teammate, Hill.

# **WIDE RECEIVERS**

### **CHRIS OLAVE**

- · A talented wide receiver who became one of the most prolific receivers in Buckeyes history, Olave played in 47 games and caught 176 passes for 2,711 yards (15.4 avg.) with 35 touchdowns. Olave's 35 career touchdown receptions set an Ohio State program record and ranks fourth in Big Ten history. His 11 career 100-yard games also ranks second in school history. Olave entered the starting lineup in 2019 with immediate results. He helped lead the Buckeyes to three consecutive Big Ten championships (2018-2020) and back-to-back College Football Playoff appearances (2019, 2020). In the 2020 CFP Semifinal vs. Clemson, Olave had a career night, hauling in six passes for 132 yards and two touchdowns in a 49-28 win, securing a bid to play in the championship game. Olave seamlessly integrated into the Saints offense following a standout senior campaign, where he caught 65 passes for 936 yards (14.4 avg.) and 13 touchdowns, tied for sixth nationally, as he was selected as an AFCA first-team All-American and a consensus second-team All-American.
- •Following a September, where he captured NFL Offensive Rookie of the Month honors with 17 grabs for a league rookie-best 268 yards, including scoring receiving touchdowns in back to back contests, Olave led the team in receiving, yards per catch and receiving yardage with 72 grabs for 1,042 yards (14.5 avg.) with four touchdowns along with a successful two-point conversion, ranking second among rookies in receiving yardage and tied for second in catches and third down grabs (26). Olave became the first Saints rookie since Danny Abramowicz (1967) to lead the team in receiving, receiving yardage and yards per catch in his first campaign. The receiving yardage total was second all-time among Saints rookies, as he was only the third Black and Gold rookie to reach 1,000.

## 1,000 CLUB

Chris Olave became the 24th player since the 1970 AFL-NFL merger to record 1,000 receiving yards in his rookie season in 2022, recording 1,042.

Player/Season	Receiving Yards
Ja'Marr Chase, 2021	1,455
Justin Jefferson, 2020	1,400
Anquan Boldin, 2003	1,377
Randy Moss, 1998	1,317
Odell Beckham Jr. 2014	1,305

Player/Season	Receiving Yards
Michael Clayton, 2004	1,193
Michael Thomas, 2016	1,137
Terry Glenn, 1996	1,132
Bill Brooks, 1986	1,131
Garrett Wilson, 2022	1,103
Amari Cooper, 2015	1,070
Ernest Givins, 1986	1,062
A.J. Green, 2011	1,057
Mike Evans, 2014	1,051
A.J. Brown, 2019	1,051
Keenan Allen, 2013	1,046
Chris Olave, 2022	1,042
Joey Galloway, 1995	1,039
Marques Colston, 2006	1,038
Kyle Pitts, 2021	1,026
Jaylen Waddle, 2021	1,015
Cris Collinsworth, 1981	1,009
Kelvin Benjamin, 2014	1,008
John Jefferson, 1978	1,001

# BY THE NUMBERS

- **2 -** With 72 receptions for 1,042 yards (14.5 avg.), Olave joined Danny Abramowicz (1967), as the second Saints rookie to lead the team in receiving, receiving yardage and yards per catch in his rookie campaign with the club. In 2023, Olave leads the team in receiving and receiving yardage with 72 catches for 918 yards (12.8 avg.) with four touchdowns, ranked 17th in the NFL in catches and 14th in receiving yardage.
- **3** With 82 yards on Thursday vs. the Los Angeles Rams, Olave will be looking to join WRs Marques Colston (2006-07) and Michael Thomas (2016-17) to become only the third Saint to open his career with back-to-back 1,000-yard receiving campaigns.
- **5.2** Olave's 5.2 receptions per game since entering the NFL in 2022, are the second-most by players drafted in 2022, to go with his 1,960 receiving yards, which are the most by a member of the 2022 class.

Saints at Rams: Week 16

## BY THE NUMBERS

- **7 -** Number of 100-yard receiving games by Olave, the most recent a season-high 119-yard effort on Dec. 3 vs. Detroit on five grabs. Consecutive games where Olave recorded at least four receptions and at least 50 receiving yards from Sept. 18-Nov. 7, 2022.
- 8 Number of career touchdown receptions by Olave.
- **9 -** Career-high number of receptions by Olave, who also had a career-best 147 receiving yards on Sept. 25, 2002 at Carolina.
- **11** Selected with the 11th overall pick in the 2022 NFL Draft out of Ohio State, Olave is the highest pick for a Saints wideout since Wes Chandler (third overall) in 1978.
- **12** Olave led all rookies with 12 games with 50-or-more receiving yards, tied for the third-most such games ever by a rookie, trailing only Michael Clayton (14 games in 2004) and Terry Glenn (13 in 1996).
- **26** Olave's 26 third down receptions were ranked second among NFL rookies in 2022 and was tied for ninth overall in the league.
- **69.5 -** Olave led all NFL rookies with 69.5 receiving yards per game in 2022.
- **72 -** With 72 receptions in 2022, Olave was tied for second among NFL rookies, the fourth-highest total by a Saints rookie all-time. With 72 in 2023, he will set a new careerhigh with his next catch.
- **345** With 345 fourth quarter receiving yards in 2022, Olave finished ranked second of all National Football League rookies and was ranked second in the NFC and fifth in the league overall.
- **1,042** With 1,042 receiving yards, Olave was ranked second among National Football League rookies and was the second-highest total all-time for a Saints rookie behind Michael Thomas' 1,137 yards (2016).
- **1,960 -** With 1,932 receiving yards, Olave is ranked first among draft picks through his first two seasons from the Class of 2022.

## **ROOKIE RANKS**

Olave ranked first among rookies in receiving yards per grab. He has 18 g game (69.5) and 50-or-more receiving yard games (12), second among in receiving yards (1,042) and fourth quarter receiving yards (345), tied for second in receptions (72) and third down receptions (26), third with 217 yards after the catch and ranked fourth in yards per catch (14.5).

#### 2022 NFL ROOKIE RECEIVING LEADERS

36

	Rookie	Rec.	Yds.	Avg.	TDs
1.	Garrett Wilson, NYJ	83	1,103	13.3.	4
2t.	Chris Olave, NO	72	1,042	14.5	4
2t.	Drake London, Atl.	72	866	12.0	4

## STARRY SOPHOMORE

Olave has picked up right where he left off from his rookie campaign in 2023, as he leads the team in receiving, receiving yardage and touchdown grabs with 72 receptions for 918 yards (12.8 avg.) with four touchdowns.

### **TIGHT ENDS**

#### **JUWAN JOHNSON**

- The former Penn State and Oregon wideout joined the Saints in 2020 following the NFL Draft and transitioned to tight end his second season. In 2022, the New Jersey native had a breakout campaign as he appeared in 16 games with 12 starts and finished with 42 receptions for 508 yards and a team-best seven touchdown grabs. Johnson's touchdown grab total was tied for third among National Football League tight ends.
- In eight games in 2023, Johnson has 22 receptions for 190 yards with two touchdowns to lead the tight end corps in receiving. After missing four contests with a calf injury, Johnson's returned to action Oct. 29 and has been an asset as a receiver and a blocker.

#### **FOSTER MOREAU**

- •This veteran tight end and New Orleans native enters his fifth National Football League season and first with the Black and Gold after spending his first four seasons with the Oakland/Las Vegas Raiders. In his career, Moreau has appeared in 73 regular season games with 42 starts and has recorded 109 receptions for 1,271 yards (11.7 avg.) with 13 touchdowns and has posted at least 30 catches in each of his last two campaigns. In 2022, the former Jesuit High School and LSU standout set career-highs in receptions (33) and receiving yards (420), while adding two touchdowns.
- Moreau got on the scoreboard for the first time as a Saint on Oct. 8 at New England with a fourth quarter six-yard grab. He has 18 grabs for 164 yards to rank second among Saints tight ends in receptions and receiving yardage, with one scoring grab.

Saints at Rams: Week 16

#### JIMMY GRAHAM

• New Orleans' third round draft choice in 2010 after playing four years of basketball and just one year of football at the University of Miami (Fla.). Graham broke out in his second year with the Saints totaling 99 catches for 1,310 yards with 11 touchdowns and went on to lead the team in receiving for four consecutive seasons. Graham's production has been among the top 10 in NFL history at the tight end position in all three major categories: receptions, yards, and receiving touchdowns. Graham posts career totals of 719 receptions, 8,545 yards, and 89 touchdowns. His 89 receiving touchdowns rank 4<sup>th</sup> all time among NFL tight ends, while his 55 touchdowns as a Saint rank 2<sup>nd</sup> in franchise history. He and Kansas City's Travis Kelce are the only two tight ends in NFL history to have multiple seasons of 1,200plus receiving yards and 10- plus receiving touchdowns. Graham returns to New Orleans, the location of his most personal and team success, after playing in seven campaigns with three other teams and is tied for the team lead with four scoring grabs

### RECEIVING LEADER

Graham's 89 career touchdown receptions rank fourth among tight ends all-time, his 719 receptions seventh and his 8,545 receiving yards eighth.

#### **CAREER TE RECEIVING TD TOTALS**

Tight End	Rec.	Yds.	Avg.	TD
1. Antonio Gates	955	11,841	12.4	116
2. Tony Gonzalez	1,325	15,127	11.4	111
3. Rob Gronkowski	621	9,286	15.0	92
4. Jimmy Graham	719	8,545	11.9	89
5t. Jason Witten	1,228	3 13,04	6 10.6	74
5t. Travis Kelce	899	11,26	8 12.5	74

# RECEPTIONS BY A TE IN SAINTS HISTORY (SINGLE SEASON)

Tight End, Year	Rec. Yds. Avg.	TD
1. Jimmy Graham, 2011	99 1,310 13.2	11
2. Jimmy Graham, 2013	86 1,215 14.1	16
3t. Jimmy Graham, 2014	85 889 10.5	10
3t. Jimmy Graham, 2012	85 982 11.6	9

# RECEPTIONS BY A TIGHT END IN SAINTS HISTORY (ALL-TIME)

37

Tight End	Rec. Yds. Avg.	TD
1. Jimmy Graham	392 4,792 12.3	55
2. Hoby Brenner	267 3,849 14.4	21

# TOUCHDOWN RECEPTIONS IN TEAM HISTORY BY A TIGHT END

	Tight End	Rec.	Yds. Avg.	TD
1.	Jimmy Graham	392	4,792 12.2	55
2.	Henry Childs	207	3,224 15.6	27

#### RECEIVING YARDS BY A TE IN TEAM HISTORY (ALL-TIME)

Tight End	Rec. Yds. Avg.	TD
1. Jimmy Graham	392 4,791 12.1	55
2. Hoby Brenner	267 3.849 14.4	21

**CAMERON JORDAN** 

# **DEFENSIVE LINE**

•New Orleans' first choice in the 2011 NFL Draft (24th overall) out of California, Jordan enjoyed another standout season in 2022, recording 66 tackles, a club-best 8.5 sacks for a loss of 67.5 yards, a team-high 12 stops for loss and 14 quarterback hits, two passes defensed and two forced fumbles to tie for the team lead.

## JORDAN SACK NOTES

• In 2023, Jordan has started every contest and has recorded 38 tackles (18 solo), two sacks, three passes defensed and one fumble recovery.

Jordan is now ranked first on the club's all-time sack list (117.5) and 23rd on the NFL's list.

#### SAINTS ALL-TIME SACK LEADERS

(Since 1982)

KK	NO.	
1.	Cameron Jordan, 2011-	<b>117.</b> 5
2.	Rickey Jackson, 1982-93	115.0
3.	Wayne Martin, 1989-99	82.5

## JORDAN SACK NOTES

After recording only one sack as a rookie in 2011, Jordan immediately picked up his production with eight takedowns in 2012. Jordan's 116.5 sacks since his second season (2012), leads the NFL over that span.

#### **MOST SACKS IN THE NFL SINCE 2012**

Rk. Player, Team No.		
1. Cameron Jordan, NO	116.5	
2t. Von Miller, DenLAR-Buf.	112	
2t. Chandler Jones, NE-AriLV	112	

With his three-sack performance on Jan. 1, 2023 at Philadelphia, Jordan became the sixth player since sacks became an official statistic in 1982 to record at least seven takedowns in 11 consecutive seasons, joining Reggie White (14 consecutive seasons), Chris Doleman (13), John Randle (12), Derrick Thomas (11) and Robert Mathis (11).

Jordan's 71 quarterback takedowns since 2017 are ranked second in the NFC and fourth in the NFL.

#### MOST SACKS IN THE NFL SINCE 2017

Rk. Player, Team	No.
1. T.J. Watt, Pit.	91.5
2. Myles Garrett, Cle.	87.5
3. Aaron Donald, LAR	81
4.Cameron Jordan, NO	71
5. Chris Jones, KC	70.5

Jordan's 117.5 career sacks are ranked second among active players.

#### LEADING ACTIVE NFL PLAYERS IN SACKS

Rk	. Player	No.
1.	Von Miller	123.5
2.	Cameron Jordan	117.5
3.	Justin Houston	112.0

## **MULTI-SACK GAMES**

Jordan has posted 117.5 career sacks and is the only active player to have 90 takedowns and 50 passes defensed. During this time, the Saints own a 57-23 regular season record when he corrals a signal-caller, and they boast a 24-3 mark in a multi-sack performance in the regular season,

including a three-sack performance on Jan. 1, 2023 at Philadelphia that made him the franchise's all-time leader in sacks, the same opponent of his first three-sack performance in 2012. With the three-takedown performance against the Eagles, Jordan's 27 multi-sack games are tied for first in franchise record books with Pro Football Hall of Fame linebacker Rickey Jackson's 27, with both of them leading the franchise with six performances of at least three sacks.

38

#### **CAMERON JORDAN'S MULTIPLE SACK GAMES**

<u>Date</u>	Opp.	<u>Tackles</u>	<u>Solo</u>	Asst.	<u>Sacks</u>	<u>Yards</u>
11/5/12	2 vs. Phi.	3	3	3	3	21
9/22/13	3 vs. Arz.	7	3	4	2	14
11/21/	13 @ Atl.	7	3	4	2.5	10.5
12/8/13	3 vs. Car	. 5	3	2	2	19
10/26/	14 vs. GE	3 4	3	1	2	15
12/28/	14 @ TE	3 6	4	2	1.5	9
10/15/	15 vs. Atl	. 7	6	1	3	12
10/25/	15 @ Inc	l. 3	2	1	2	12
10/15/	17 vs. Det	. 5	4	1	2	12
11/5/17	7 vs. TB	7	5	2	1.5	9
11/26/	17 @ LAF	₹ 4	4	0	2	20
12/24/	17 vs. Atl	. 3	3	0	2	10
9/16/18	3 vs. Cle.	2	2	0	2	11
9/23/18	3 at Atl.	5	4	1	2	8
11/22/	18 vs. Atl.	4	4	0	2	9
11/29/	18 @ Dal	. 7	3	4	2	10
12/9/18	8 @ TB.	4	4	0	2	21
10/13/	19 @Jax.	4	3	1	2	12
10/20/	19 @Chi.	2	2	0	2	16
11/17/	19@TB	3	1	2	1.5	12
11/28/	19@Atl.	5	1	6	4	19
11/22/2	20 vs.Atl.	4	0	4	3	14
12/19/2	21 at TB	5	0	5	2	13
12/27/2	21 vs. Mia	. 4	2	6	2	9
1/2/22	vs. Car.	8	6	2	3.5	21.5
10/9/22	2 vs. Sea.	3	3	0	2	23
1/1/23	at Phi.	5	5	0	3	16

JORDAN SACK NOTES				<u>Sacks</u>	<u>Yards</u>
Cameron Jordan has posted 117.5 sacks overall, first in			Indianapolis	2.0	12.0
club record books and 23rd in NFL records. Below is a			Denver	2.0	5.0
breakdown of them			Tennessee	1.5	3.5
BY CONFERENCE			Pittsburgh	1.5	3.5
	<u>Sacks</u>	<u>Yards</u>	New England	1.5	9.0
NFC	98.0	647.5	Buffalo	1.0	13.0
NFC SOUTH	53.5	362.0	N.Y. Giants	1.0	6.0
NFC WEST	14.5	117.5	Cincinnati	1.0	2.0
NFC NORTH	14.0	97.0	Las Vegas	0.5	2.5
NFC EAST	12.0	71.0			
AFC	23.5	132.5	Sacking Chicago QB Tyson Ba	•	Jordan has
AFC SOUTH	7.5	42.5	now dropped 47 different playe		
AFC EAST	6.5	50.0	BY PL		
AFC WEST	5.0	23.5		<u>Sacks</u>	<u>Yards</u>
AFC NORTH	4.5	16.5	Matt Ryan	23.0	118.0
			Jameis Winston	10.0	70.5
BY TEAM		Cam Newton	8.0	74.0	
	<u>Sacks</u>	<u>Yards</u>	Gardner Minshew	5.0	28.0
Atlanta	23.0	118.0	Jared Goff	4.0	37.0
Tampa Bay	17.0	131.5	Matthew Stafford	4.0	23.0
Carolina	13.5	112.5	Tom Brady	4.0	24.0
Philadelphia	7.0	39.0	Sam Darnold	3.5	21.5
Arizona	5.0	39.0	Josh Freeman	3.0	23.0
Chicago	4.5	23.0	Carson Palmer	3.0	23.0
L.A. Rams	4.0	37.0	Michael Vick	3.0	21.0
Detroit	4.0	23.0	Geno Smith	3.0	28.0
Minnesota	3.5	26.5	Kirk Cousins	2.5	24.5
Seattle	3.0	28.0	Mitchell Trubisky	2.5	20.5
San Francisco	2.5	13.5	Colin Kaepernick	2.5	13.5
L.A. Chargers	2.5	16.0	Ryan Tannehill	2.5	12.5
Green Bay	2.0	15.0	Dak Prescott	2.0	10.0
Cleveland	2.0	11.0	Tyrod Taylor	2.0	11.0
Dallas	2.0	10.0	Kyler Murray	2.0	16.0
Washington	2.0	16.0	Andrew Luck	2.0	12.0
Houston	2.0	15.0	Josh McCown	1.5	9.0
Miami	2.0	19.0	Baker Mayfield	1.0	10.0
Jacksonville 2.0 12.0		CONTINUED O	N NEXT PAGE		

Saints at Rams: Week 16

## JORDAN SACK NOTES

	<u>Sacks</u>	<u>Yards</u>
Brian Hoyer	1.0	10.0
Jacoby Brissett	1.0	0.0
Ben Roethlisberger	1.0	0.0
Jay Cutler	1.0	10.0
Thad Lewis	1.0	13.0
Kendall Hinton	1.0	1.0
Teddy Bridgewater	1.0	7.0
Eli Manning	1.0	6.0
Trevor Siemian	1.0	4.0
Sam Bradford	1.0	5.0
Andy Dalton	1.0	2.0
Alex Smith	1.0	6.0
Jalen Hurts	1.0	2.0
Philip Rivers	1.0	7.0
Tua Tagovailoa	1.0	9.0
Deshaun Watson	1.0	5.0
Will Grier	1.0	7.0
Nick Foles	1.0	8.0
Tyson Bagent	1.0	4.0
Justin Herbert	0.5	4.0
Derek Carr	0.5	2.5
Kenny Pickett	0.5	3.5
Mac Jones	0.5	4.0

#### MR. 200

Dec. 24, 2022 at Cleveland, Jordan played in his 200th career game (regular season/postseason combined) in a Black and Gold uniform, moving him into third place on the club's games played list. The following week at Philadelphia, Jan. 1, 2023, Jordan also started his 200th career game, joining Drew Brees as only the second player to start 200 games in Black and Gold uniform. On Sept. 24 at Green Bay, Jordan played in his 206th game, passing Thomas Morstead for sole possession of second in club record books. Oct. 29, at Indianapolis, Jordan became only the second Saint, first defensive Saint and 57th NFL defensive lineman to play in 200 career regular season contests. Nov. 5 vs. Chicago, he became only the second Saint to start 200 career regular season. Thursday night vs. Los

Angeles, Jordan is expected to appear in his 207th career regular season contest, moving into a tie for 37th all-time among league defensive linemen with Marco Coleman, Ryan Pickett and Bryan Robinson.

# MOST GAMES PLAYED IN SAINTS HISTORY (REGULAR SEASON AND POSTSEASON COMBINED)

Rk	k. Player	No.
1.	Drew Brees	245
2.	Cameron Jordan	217
3.	Thomas Morstead	205
4.	Morten Andersen	200

# MOST GAMES PLAYED IN SAINTS HISTORY (REGULAR SEASON)

Rk. Player		No.
1.	Drew Brees	228
2.	Cameron Jordan	206
3.	Morten Andersen	196

# MOST GAMES STARTED IN SAINTS HISTORY (REGULAR SEASON)

R	c. Player	No.
1.	Drew Brees	228
2.	Cameron Jordan	205

## **VERSATILE DEFENDER**

Jordan's the only NFL defender to record at least 300 tackles, 60 sacks, 75 stops for loss and 90 quarterback hits since 2017. Since 2017, Jordan has posted 378 stops, 71 sacks, 89 tackles for loss and 130 quarterback hits.

## **FOUR IN A ROW**

Jordan's had three consecutive contests of at least one sack in 2013, 2014, 2016, 2017-19 and 2021-22. With at least one sack in the final four contests of 2021, Jordan did so twice in a season for the first time. In the 2021 finale at Atlanta, when Jordan dropped Falcons QB Matt Ryan for the 23rd time, he finished the campaign with least one takedown in four consecutive games for the second time in his career, which matched a stretch from Oct. 6-27, 2019. In the Oct. 9, 2021 win vs. Seattle, with two sacks of QB Geno Smith, Jordan recorded takedowns in three consecutive games for the ninth season with his three-game streak in the 2022 campaign.

41

Saints at Rams: Week 16

## TACKLES FOR LOSS

Jordan's 89 tackles for loss since 2017 rank second in the NFC and is fourth in the NFL over that period.

#### MOST TACKLES FOR LOSS IN THE NFL SINCE 2017

Rk	. Player, Team	No.
1.	Aaron Donald, LAR	116
2.	T.J. Watt, Pit.	102
3.	Myles Garrett, Cle.	91
4.	Cameron Jordan, NO	89

### **IRON MAN**

Until missing the Dec. 12, 2021 contest at the New York Jets on the Reserve/COVID-19 list, Jordan had enjoyed the longest active games played streak among position players and the longest games started streak. Missing one contest in 2022 (eye), Jordan's played in at least 16 games in each of his 12 previous seasons, missing only two contests.

#### CONSECUTIVE REGULAR SEASON GAMES PLAYED BY ACTIVE DEFENSIVE LINEMEN THROUGH DEC. 9, 2021

Rk.	DL	Team	No.
1.	Cameron Jordan	NO	172
2t.	DaQuan Jones	Car.	60
2t.	B.J. Hill	Cin.	60

#### CONSECUTIVE REGULAR SEASON GAMES PLAYED BY ACTIVE POSITION PLAYERS THROUGH DEC. 9, 2021

Rk	. Defensive Player	Team	No.
1.	Cameron Jordan	NO	172
2.	Demario Davis	NYJ-NO	156

# CONSECUTIVE REGULAR SEASON GAMES STARTED AMONG ACTIVE DEFENSIVE ENDS THROUGH 12/9/21

Rk.	Defensive End	Team	No.
1.	Cameron Jordan	NO	157
2.	Maxx Crosby	LV.	36

In the 2020 regular season finale, Jordan's consecutive games started streak became the longest in Saints records.

# MOST CONSECUTIVE REGULAR SEASON GAMES STARTED BY NEW ORLEANS SAINTS PLAYERS

Rk. Saint		Dates	No.
1.	Cameron Jordan	(1/2/12-12/2/21)	157
2.	Wayne Martin	(9/19/91-1/2/99)	144
3.	Jahri Evans	(9/10/06-9/15/13)	114

# MOST CONSECUTIVE REGULAR SEASON GAMES PLAYED BY NEW ORLEANS SAINTS PLAYERS

Rk	. Saint	Dates	No.
1.	Cameron Jordan	(9/8/11-12/2/21)	172
2.	Jim Dombrowski	(10/25/87-11/3/96)	148

# PRO BOWL LEADER

With eight Pro Bowl appearances as a Saint, no defensive player has more selections than Jordan in franchise record books and Jordan is ranked second in team records

#### SAINTS ALL-TIME PRO BOWL SELECTIONS

Rk. Saint	<b>Pro Bowl Selections</b>
1. Drew Brees	12
2. Cameron Jordan	8
3 . William Roaf	7

## YEAR BY YEAR

In addition to being the franchise's all-time sack leader, Jordan has led the Saints in takedowns a franchise-best nine times (2012-13, 2015-19, 2021-22).

# MOST SEASONS LEADING NEW ORLEANS SAINTS IN SACKS

Seasons	Sacks
9	117.5
5	115
5	76.5
	<b>9</b> 5

# **LINEBACKERS**

Saints at Rams: Week 16

#### **DEMARIO DAVIS**

• This dependable and sure-tackling defender joined the New Orleans Saints in 2018 after spending his first six National Football League seasons with the New York Jets and Cleveland Browns. For his career, the Brandon, Miss. native has appeared in 191 career regular season games with 177 starts for the Jets (2012-15, 2017), Cleveland (2016) and the Saints (2018-), recording 1,316 stops (851 solo), 42.5 sacks, three interceptions, 55 passes defensed, four forced fumbles, seven fumble recoveries and 24 special teams tackles. In 2023, Davis joined Bobby Wagner and Lavonte David as only the third active NFL player with 1,300.

•In 2018, Davis opened all 16 contests and led the team with 110 stops (74 solo), five sacks to lead the linebackers, four passes defensed, two forced fumbles and one fumble recovery. Davis' abilities to diagnose and tackle played a key role in New Orleans ranking second in the NFL in opponent rushing yards per game and opponent rushing yards per play. Participating in the postseason for the first time, Davis led the defense with 22 stops (15 solo), an interception in the NFC Championship and a pass defense.

•In 2019, he posted 111 stops, ranked first on the club, four sacks, one interception and 11 passes defensed to help spur the league's fourth-ranked run defense.

•In 2020, Davis filled up the stat sheet with a team-leading 119 tackles (74 solo), four sacks and six passes defensed, becoming the first Saint to lead the team in tackles in three consecutive seasons since Jonathan Vilma (2008-10).

#### 2020 NEW ORLEANS SAINTS TACKLE LEADERS

Rk	. Saint	No.
1.	<b>Demario Davis</b>	119
2.	Malcolm Jenkins	91
3.	C.J. Gardner-Johnson	65

•In 2021 Davis led the team in tackles for the fourth consecutive season with 105 stops (70 solo), three sacks and seven passes defensed, With 105 stops in 2021, Davis became the first Saint to reach the century mark in four consecutive seasons since S Roman Harper (2008-12) and joined Joe Federspeil as only the second Saint to exceed

100 stops in four consecutive seasons.

#### 2021 NEW ORLEANS SAINTS TACKLE LEADERS

Rk	. Saint	No.
1.	Demario Davis	105
2.	Malcolm Jenkins	79
3.	Marcus Williams	74

• In 2022, Davis led the team in stops for the fifth straight season as he posted 109 tackles (53 solo), a career-high 6.5 sacks, one interception, six passes defensed and one fumble recovery as he was selected to the Pro Bowl Games for the first time in his career.

#### 2022 NEW ORLEANS SAINTS TACKLE LEADERS

Rk	. Saint	No.
1.	Demario Davis	109
2.	Tyrann Mathieu	91
3.	Pete Werner	79

• In 2023, Davis has started every contest and again leads the Black and Gold in tackles with 102 stops (65 solo), ranked second with 6.5 sacks and adding one forced fumble and four passes defensed. He joined Federspiel only the second Saint to have 100 stops in six straight seasons, has done so in his last seven campaigns and his tenth season overall of his 11-year National Football League career.

#### 2023 NEW ORLEANS SAINTS TACKLE LEADERS

Rk	No.	
1.	Demario Davis	102
2.	Pete Werner	75
3.	Carl Granderson	65
4.	Alontae Taylor	64
5.	Paulson Adebo	58

# CONSECUTIVE SEASONS W/ 100 TACKLES BY A SAINT

#### (SAINTS DID NOT TRACK TACKLES BEFORE 1975)

Player	Consec. Seasons	Tackles
<b>Demario Davis</b>	6 (2018-23)	656
Joe Federspiel	6 (1975-80)	818
Roman Harper	5 (2008-12)	573

Davis is one of the FL's three leading active tacklers.

#### **ACTIVE NFL TACKLE LEADERS**

Player	Seasons	Tackles
Bobby Wagner*	12 (2012-)	1,654
Lavonte David	12 (2012-)	1,629
<b>Demario Davis</b>	12 (2012-)	1,316

<sup>\*</sup> Not including Monday night result

#### **IRON MAN**

Davis who had never missed a game in his career until December 27, 2021 vs. Miami due to COVID-19 protocols, ranks as one of the league's most durable defenders, while pl ying one of the game's most physically demanding positions. His 158 consecutive games played streak was the longest in the NFL by a position player and his 79 straight games started were the most at his position. In 2022, Davis was one of three Black and Gold starting defenders to open every contest, joining safety Tyrann Mathieu and defensive tackle David Onyemata. More impressive, he was the only linebacker in the NFL to play in every defensive snap for his teams.

#### **PETE WERNER**

- New Orleans selected this three-year starter from Ohio State in the second round of the 2021 NFL Draft. The Indianapolis native finished his college career playing in 47 career games with 35 starts, recording 185 tackles (111 solo), 16 stops for loss, four sacks, 11 passes defensed, four forced fumbles and two fumble recoveries. Werner helped power the Buckeyes to the College Football Playoff championship game as a senior in 2020, when he was voted by Big Ten coaches as a first-team All-Conference selection and a Butkus Award semifinalist, posting 54 tackles, 2.5 stops for loss, one sack and two forced fumbles. Werner made his second career start Oct. 3 vs. the Giants and recorded a ten tackles. With 13 stops in Week Five at Washington, he became the first Saints rookie defender to reach double-digit totals in back-to-back games. He ranked fifth on the team with 59 tackles.
- Werner enjoyed a standout 2022 season, appearing in 12 games with 11 starts at weakside linebacker and ranked third on the team and second at the linebacker position, despite missing five games, with 79 tackles (55 solo), three stop for loss, three passes defensed, two forced fumbles and one special teams tackle.
- Werner got off to an impressive start for the 2023 season, finishing second on the team with eight stops in the Sept.

10 season-opening win over Tennessee, one stop for loss and a split sack, his first career takedown. He recorded his first career interception this on October 8 in a 34-0 shutout at New England. Leading or tying for the team lead in stops in the last three contests, Werner is ranked second on the team with 75 stops, a split sack, one interception, one pass defense and two fumble recoveries, the most recent which took place in the first half of Sunday's 28-6 win over Carolina.

## **SECONDARY**

#### **S TYRANN MATHIEU**

•This versatile, hard-hitting, playmaking safety and New Orleans native returned home, signing after the draft and brings extensive experience to the secondary. Mathieu was selected by the Arizona Cardinals in the third round (69th overall) in the 2013 NFL Draft out of LSU and has played for the Cardinals (2013-17), Houston Texans (2018), Kansas City Chiefs (2019-21) and now the Saints. In 11 NFL seasons, he has played in 160 regular season games with 151 starts and has posted career totals of 755 tackles (624 solo), 42 stops for loss, ten sacks for a loss of 78 yards, 32 interceptions for 427 returns yards, four brought back for touchdowns, 97 passes defensed, four forced fumbles, seven fumble recoveries and five special teams stops. Mathieu has been selected to three Pro Bowls, three Associated Press All-Pro teams and the Pro Football Hall of Fame's 2010's All-Decade Team.

### **SECONDARY**

Mathieu came to New Orleans after starting all 16 games he played in for Kansas City in 2021 and recording 76 tackles, one sack, a career-high three fumble recoveries, one sack and two interceptions to earn his second consecutive Pro Bowl selection. With a team-leading three picks and one fumble recovery, adding up to a team-best four takeaways to go with a career-high 91 tackles (club-best 64 solo) to rank third on the team and first in the secondary.

Mathieu's 32 picks since coming into the league in 2013 are tied for second in the National Football League after recording two picks for the fourth time in his career on November 26 at Atlanta. With three interceptions in 2023, Mathieu is second on the team.

#### **NFL INTERCEPTION LEADERS (2013-PRESENT)**

Interceptions
33
32
32

#### **CB PAULSON ADEBO**

- New Orleans' third round selection (76th overall) in the 2021 NFL Draft out of Stanford, Adebo overcame not playing college football in 2020 to make significant contributions to the Saints secondary in his first season with the club. The Texas native finished his college career playing in 22 games with 21 starts for Stanford and recording 97 tackles, 34 passes defensed and eight interceptions, earning All-Pac 12 honors in both 2018 and 2019.
- Adebo showed his development by opening opposite Lattimore in the 2021 regular season opening win vs. Green Bay and returning a pick 33 yards in the third quarter to become the first Saints defender to have an interception in his NFL debut since LB James Allen vs. Tampa Bay on September 8, 2002. He then added a second pick in the Week Five win at Washington. With a pick in the regular season finale at Atlanta, Adebo finished his rookie campaign ranked fifth on the club with 63 tackles (54 solo), tied for first with three picks and added eight passes defensed and two special teams stops.
- Adebo fought off injuries in 2022 and played in 13 games with 12 starts to lead the team's corners with 60 tackles (51 solo) and added seven passes defensed for the NFL's second-ranked club in opponent passing yards per game.
- •Sharpened by an extensive training camp competition, Adebo is enjoying a standout campaign despite missing two contests with a hamstring injury. Following a two interception, three total takeaway performance in The November 5 24-17 win over Chicago that earned him NFC Defensive Player of the Week, Adebo has 55 tackles, four interceptions, 16 passes defensed, two forced fumbles and two fumble recoveries. Adebo's four interceptions are tied for fourth in the NFL, while his six total takeaways are tied for second in the league with Baltimore Ravens S Geno Stone and Buffalo CB Rasul Douglas. His team-leading pass defense total for the team leading the NFL in passes defensed is tied for fifth in the league.

#### **CB ALONTAE TAYLOR**

.•Selected by the Saints in the second round (49<sup>th</sup> overall) of the 2022 NFL Draft out of Tennessee, Taylor shook off early injuries to play in 13 games with nine starts and posted 45 tackles (38 solo) and a club-best 11 passes defensed.

les and a career-high 12 passes defensed playing in the nickel, ranked third on the team and tied for 12th in the NFL.

## NOSE FOR THE BALL

Taylor's pass defense total was ranked fourth among NFL rookies.

## 2022 NFL ROOKIE PASS DEFENSED LEADERS

(Press Box Stats)

Rk	. Rookie, Team	PD
1.	Sauce Gardner, NYJ	20
2.	Tariq Woolen, Sea.	16
3.	Martin Emerson Jr., Cle.	15
4.	Alontae Taylor, NO	11

He was the first rookie since Lattimore to lead the Saints in pass breakups (11), and only the fourth rookie in team history to do so (Saints did not track passes defensed before 1980).

# NEW ORLEANS SAINTS ROOKIES TO LEAD DEFENSE IN PASSES DEFENSED

Player, Season	PD
Marshon Lattimore, 2017	18
Robert Massey, 1989	18
Dave Waymer, 1980	18
Alontae Taylor, 2022	11

#### S JORDAN HOWDEN

.• Originally a fifth round draft pick of the Saints out of the University of Minnesota, Howden has moved into the starting lineup following injuries in the secondary to Marcus Maye and has appeared in all 14 games with six starts, recording 35 tackles (10 solo), one sack, one forced fumble and four passes defensed. The San Diego, Calif. native enjoyed a breakout performance on Dec. 10 vs. Carolina with a team-high ten tackles, one sack, one forced fumble and one pass defensed.

• Moving to the nickel position in 2023, Taylor has 64 tack-

DE Tanoh Kpassagnon (UFA-KC)

FB Adam Prentice (Den.)

**WAIVERS** 

# HOW THE SAINTS WERE BUILT

• 2011 DRAFT • 2022 DE Cameron Jordan (1a) DRAFT WR Chris Olave (1a) T Trevor Penning (1b) 2015 DRAFT CB Alontae Taylor (2) Andrus Peat (1a) LB D'Marco Jackson (5) **FREE AGENTS** WR Keith Kirkwood (FA) • 2017 DRAFT S Tyrann Mathieu (FA) T Ryan Ramczyk (1b) WR Rashid Shaheed (Rookie FA) RB Alvin Kamara (3a) LB Nephi Sewell (Rookie FA) **FREE AGENTS** LB Ty Summers (FA) LS Zach Wood (FA) CB Isaac Yiadom (FA) **WAIVERS** QB Taysom Hill (GB) • 2023 DRAFT • 2018 DT Bryan Bresee (1) **FREE AGENTS** DE Isaiah Foskey (2) LB Demario Davis (UFA-NYJ) **RB Kendre Miller (3)** DB J.T. Gray (Rookie FA) QB Jake Haener (4b) DB Jordan Howden (5) WR A.T. Perry (6) 2019 **FREE AGENTS DRAFT** C/G Erik McCoy (2) S Johnathan Abram (UFA-Sea.) FREE AGENTS S Ugo Amadi (FA) DE Carl Granderson (Rookie FA) WR Lynn Bowden (FA) QB Derek Carr (FA) • 2020 DB Cameron Dantzler (FA) C/G Cesar Ruiz (1) G/C Max Garcia (FA) LB Zack Baun (3a) TE Jimmy Graham (FA) **FREE AGENTS** K Blake Grupe (Rookie FA) OL James Hurst (FA) P Lou Hedley (Rookie FA) TE Juwan Johnson (Rookie FA) DB Lonnie Johnson Jr. (UFA-Ten.) QB Jameis Winston (UFA-TB) TE Foster Moreau (FA) DT PJ Mustipher (FA) • 2021 DE Kyle Phillips (FA) DRAFT DT Khalen Saunders (UFA-KC) DT Nathan Shepherd (UFA-NYJ) LB Pete Werner (2) RB Jamaal Williams (UFA-GB) CB Paulson Adebo (3) T Landon Young (6) **WAIVERS FREE AGENTS** LB Monty Rice (Ten.)

Saints at Rams: Week 16

# PLAYER BIOS NOT IN MEDIA GUIDE

73 MAX GARCIA G/C

HEIGHT: 6-4 WEIGHT: 309

**COLLEGE: FLORIDA** 

**JOINED SAINTS: FA-23** 

**NFL EXPERIENCE: 9** 

BORN: 10/9/91

NFL CAREER – Garcia has played in 105 regular-season games with 59 starts and in 4 postseason games with one start and was a member of the Broncos team that won Super Bowl 50 in his rookie season after he was selected by Denver in the fourth round of the NFL Draft out of Florida. This versatile lineman has started 46 games at right guard, nine at left guard and four at center in the regular season with his lone playoff start coming at right guard, allowing him to compete at all three interior positions after signing with New Orleans at the start of training camp. In 2022, he appeared in 12 games with seven starts at right guard for Arizona.

CAREER TRANSACTIONS – Signed by the New Orleans Saints to a one-year contract, 7/25/23; Signed off the Giants' practice squad by the Arizona Cardinals, 9/10/22; Signed to the Giants practice squad, 9/2/22; Released by the Giants, 8/31/22; Signed by the Giants to a one-year contract (UFA-Arz.), 3/28/22; Re-signed by Arizona to a one-year contract, 3/25/21; Re-signed by Arizona to a one-year contract, 3/24/20; Activated by Arizona off PUPL, 11/6/19; Placed by Arizona on PUPL, 8/31/19; Signed by the Cardinals to a one-year contract (UFA-Den.), 3/14/19; Placed by Denver on Injured Reserve, 11/20/18; Signed by the Broncos to a four-year contract, 5/13/15; Selected by the Broncos in the fourth round (133<sup>rd</sup> overall) of the 2015 NFL Draft.

2022 - Spent the season with the Cardinals after being signed off the Giants' practice squad in week one. Appeared in 12 games with five starts at right guard and two at left guard, allowing only one sack...Received first start of season in Thursday Night victory vs. New Orleans, Oct. 22, when Cardinals rushed for 127 yards and two touchdowns. **2021** – Appeared in 15 games for Arizona with 11 starts, including seven at right guard and four at center. Opened NFC Wild Card Playoff loss at Los Angeles Rams at right guard, 1/17/22. **2020** – Appeared in 14 games for the Cardinals, seeing the majority of his snaps on special teams. 2019 - Appeared in seven games for Arizona after starting the season on PUP from a knee injury the prior season, seeing the majority of his snaps on special teams. 2018 -Saw action in nine games for the Denver Broncos, starting his last four appearances, allowing only one sack... Suffered a season-ending knee injury vs. Houston, Nov. 4.

2017 – Played and started all 16 games for Broncos at right guard. 2016 – Played and started all 16 games at left guard for Denver. 2015 – Played in 16 games for Denver in his rookie campaign, making five starts, including the last three regular season contests at left guard. Played in all three postseason contests.

COLLEGE – Began his collegiate career at Maryland before transferring to University of Florida...Played in 39 games with 37 starts at the two schools...Started at left-tackle, guard and center...In 2014, voted second-team All-SEC after starting all 13 games at center following offseason transition from tackle to left guard...Twice named SEC Lineman of the week...In his first season with Florida in 2013, started all 12 games and saw action at both left tackle and guard...Redshirted in 2012...Started 12 games at left tackle for Maryland in 2011...Majored in Family, Youth and Community Sciences.

**PERSONAL** – Attended Norcross (Ga.) HS, where he was named honorable mention Class 5A All-Georgia as a senior...Also competed in the shot put and discus events and traveled to Australia in the summer of 2009 to compete in a World Track meet.

80 JIMMY GRAHAM TE

HEIGHT: 6-7 WEIGHT: 265

COLLEGE: MIAMI (Fla.)
JOINED SAINTS: FA-23
NFL EXPERIENCE: 13

**BORN: 11/24/86** 

NFL CAREER - New Orleans' third round draft choice in 2010 after playing four years of basketball and just one year of football at the University of Miami (Fla.). Graham broke out in his second year with the Saints totaling 99 catches for 1,310 yards with 11 touchdowns and went on to lead the team in receiving for four consecutive seasons. Graham's production has been among the top 10 in NFL history at the tight end position in all three major categories: receptions, yards, and receiving touchdowns. Graham posts career totals of 713 receptions, 8,506 yards, and 85 touchdowns. His 85 receiving touchdowns rank 4th all time among NFL tight ends, while his 51 touchdowns as a Saint rank 2<sup>nd</sup> in franchise history. He and Kansas City's Travis Kelce are the only two tight ends in NFL history to have multiple seasons of 1200- plus receiving yards and 10- plus receiving touchdowns. Graham returns to New Orleans, the location of his most personal and team success

#### **CONTINUED ON NEXT PAGE**

#### CONTINUED FROM PREVIOUS PAGE-JIMMY GRAHAM

HONORS – 2020: Team nominee for Walter Payton NFL Man of the Year; 2017: Pro Bowl; 2016: Pro Bowl; 2014: Pro Bowl; 2013: Pro Bowl; First-team *AP* All-Pro; All-Pro (CBSSports.com, ESPN.com, *Sports Illustrated* and *The Sporting News*); PFWA All-NFL and All-NFC; NFC Offensive Player of the Week (Week 3); NFC Offensive Player of the Month (September). 2012: NFC Offensive Player of the Week (Week 10); 2011: Pro Bowl starter; Second-team *Associated Press* All-Pro; *Pro Football Weekly*/PFWA All-NFC; Ed Block Courage Award (Saints recipient).

CAREER TRANSACTIONS – Signed to a one-year contract by the Saints , 7/25/23; Signed to a two-year contract with the Bears. 3/18/20; Released by the Packers, 3/12/2020; Signed to a three-year contract with the Packers (UFA-Sea.), 3/16/18; Placed by Seahawks on Injured Reserve, 11/30/15; Traded to the Seahawks in exchange for C Max Unger and a first round draft pick, 3/10 2015; Resigned to a four- year contract by the Saints, 7/15/14; Designated franchise player by New Orleans, 3/3/14; Agreed to terms on a four-year contract with New Orleans, 7/28/10; Selected by the Saints in the third round (95<sup>th</sup> overall) of the 2010 NFL Draft.

2021 - Appeared in 15 games with six starts totaling 14 receptions for 167 yards (11.9 avg.) and three touchdowns in second season in Chicago...Caught a season-long 28yard pass at Pittsburgh, Nov. 8... Recorded a season-high 34 yards on two receptions and a touchdown against Detroit, Nov. 25...Posted two receptions for 30 yards and a touchdown in a win at Seattle, Dec. 26. 2020 - Appeared in all 16 games with 15 starts in his first season with Chicago; led the Bears with eight receiving touchdowns and was third on the team with 50 receptions for 456 yards...Walter Payton Man of the Year team nominee...Hauled in a season-high six catches for 60 yards and two touchdowns at Atlanta, Sept. 27...Posted six catches for 55 yards and a touchdown at Tennessee, Nov. 8...Recorded a seasonhigh 69 yards on four receptions, including a season-long 30 yard reception to go along with two touchdowns at Jacksonville, Dec. 27. The two TD receptions marked his 17th career multi-touchdown game. Reeled in two passes for 25 yards, including a 19-yard touchdown reception in the NFC Wild Card playoff at New Orleans, 1/10/21. 2019 - Appeared in all 16 games with ten starts in final season with Green Bay, racking up 38 receptions for 447 yards and three TDs...Posted a season-high six catches for 61 yards and a TD vs Philadelphia, Sept. 26...Recorded four catches for 65 yards and a TD against Detroit, Oct. 14...Played in both playoff games: Caught three passes for 49 yards in a divisional round victory against Seattle, 1/12/20...Had four receptions for 59 yards, including a long of 42 yards, in

NFC Championship at San Francisco, 1/19/20. 2018 - Appeared in all 16 games with 12 starts in his first season with Packers. Second on team with 55 receptions for 636 yards and two touchdowns...Recorded ninth-most receiving yards and catches among NFL tight ends. Led team in receiving with 95 yards on six catches against Minnesota, Sept. 16...Posted season-high 104 yards on five receptions vs. San Francisco, Oct. 15, his first 100 yard receiving game since 2016; Season-high 54 yard grab at the end of the first quarter...Hauled in season high eight receptions for 50 yards against Arizona, Dec. 2. 2017 - Played in all 16 games with 10 starts posting 57 receptions for 527 yards and 10 touchdowns in final season in Seattle...Led all NFL tight ends in TD receptions and earned fifth Pro Bowl selection...All 10 of his receiving touchdowns came inside the red zone, most in league... Recorded a seasonhigh 72 yards on seven catches at Tennessee, Sept. 24... Hauled in two touchdowns on six receptions at Arizona, Nov. 9...Tied season-high with seven catches for 58 yards and one touchdown against Atlanta, Nov. 20. 2016 - Appeared in all 16 games with 15 starts, setting Seattle tight end records with 65 receptions for 923 yards...ranked No. 1 among NFL tight ends in yards per catch with a careerhigh 14.2 average and No. 3 in receiving yards...Tied for second among NFL tight ends with three games of 100plus receiving yards...Was selected to his fourth career Pro Bowl...Started both playoff games totaling six receptions for 59 yards and a touchdown...Recorded six catches for 100 yards and a TD against San Francisco, Sept. 25... Eclipsed the 100-yard mark for the second straight game reeling in game highs with six catches and 113 yards at New York Jets, Oct. 2...Led the Seahawks with six receptions for 89 yards against Atlanta, Oct. 16...Posted a season-high eight catches for 103 yards and two touchdowns vs. Buffalo, Nov. 7, becoming the first TE in team history with eight-plus catches, 100-plus yards, and two TD catches in a game...Hauled in six passes for 63 yards and touchdown against Carolina, Dec. 4. 2015 - Started all 11 games he appeared in; his first season with the Seahawks was cut short (knee)...Caught 48 passes for 605 yards and two TDs...Recorded six receptions for 51 yards and one TD in Seahawks debut at St. Louis, Sept. 13...Led team with seven receptions for 83 yards and a touchdown against Chicago, Sept. 27...Posted season-high eight catches and tied franchise single-game record for a TE with 140 yards receiving vs. Carolina, Oct. 18... Team highs with seven receptions for 75 yards at Dallas, Nov. 1...Tied for second on team with four catches for 75 yards including a 36-yard reception against Pittsburgh, Nov. 29.

47

#### **CONTINUED ON NEXT PAGE**

#### CONTINUED FROM PREVIOUS PAGE-JIMMY GRAHAM

**2014** – Appeared in 16 games with 13 starts. Led team in receiving for fourth consecutive season and finished second in NFL in receiving among TEs with 85 catches for 889 yards and 10 TDs. Led team with eight receptions for 82 yards at Atlanta, Sept. 7...Tied career-high with 10 receptions for 118 yards and two TDs at Cleveland, Sept.14, his 10<sup>th</sup> multiple touchdown game and 13<sup>th</sup> career game with 100+ yards...Team-high eight receptions for game-high 86 yards and a TD at Dallas, Sept. 28...Second on team with five receptions for 59 yards and a 22-yard TD vs. Green Bay, Oct. 26...Had game-high seven receptions for 83 yards with a TD at Carolina, Oct. 30...Led team and tied career-high with 10 receptions for 76 yards and two TDs vs. San Francisco, Nov. 9...Hauled in six receptions for 47 yards and two TDs vs. Baltimore, Nov. 24...Tied for team lead with five receptions for game-high 87 yards at Chicago, Dec. 15... Tied for team lead with six receptions for 53 yards and a TD vs. Atlanta, Dec. 21. 51st career TD, gaining sole possession of second place on team's all-time list. First Saint to have three seasons with double-digit TD grabs...Started and led team with game-high six receptions for 54 yards at Tampa Bay, Dec. 28. 2013 - Enjoyed one of the most prolific campaigns for a TE, leading team in receiving for third consecutive season with 86 receptions for 1,215 yards (14.1 avg.) with team-record 16 TDs, second-highest receiving TD total for a tight end all-time, which led the NFL in scoring grabs, second in scoring among non -kickers...Led TDs in virtually every receiving category, while overall, ranked 13th in NFL in receptions, 15th in receiving yardage and tied for 11th in third down receptions (25). Tied club record for 100-yard receiving games (6), tied for most in NFL records for a TE...Started and caught four receptions for 45 yards and a TD vs. Atlanta, Sept. 8... Started and finished with ten receptions for career-high 179 yards with a TD at Tampa Bay, Sept. 15...Started and caught nine passes for game-high 134 yards and two TDs vs. Arizona, Sept. 22, earning NFC Offensive Player of the Week...Capped month hauling in four passes for 100 yards and two TDs as he became the first Saints TE to be named NFC Offensive Player of the Month, as his 413 receiving yards over the final three games of month is tied with Shannon Sharpe (1996) and Dave Kocourek (1961) for highest total by a TE in a three-game span...At Chicago, Oct. 6, hauled in ten receptions for 135 yards (13.5 avg.), as he tied NFL-record streak of four consecutive games with over 100-yards receiving by a TE. 548 receiving yards during streak were the most by a TE over any four-game span in a single season...Caught three passes for 37 yards and two TDs vs. Buffalo, Oct. 27...Started and posted nine receptions for 116 yards with two TDs to lead team in catches, vardage and TDs at N.Y. Jets, Nov. 3... Caught five passes

for 59 yards vs. Dallas, Nov. 10...Started and caught teamleading six passes for 41 yards vs. San Francisco, Nov. 17...Started and led team in receiving, catching five passes for 100 yards, including a 44-yard TD at Atlanta, Nov. 21. With sixth 100-yard receiving game of season, tied franchise record and NFL single-season mark for a tight end (Tony Gonzalez - 2000, 04)...Led team in receiving with 42 yards, while hauling in a TD to set then-team-mark with 12 scores at Seattle, Dec. 2...Had six receptions for 58 yards with two TDs, surpassing the 1,000 yards receiving mark for second time in three seasons vs. Carolina, Dec. 8... Started and tied for team receiving lead with five grabs for 73 yards, including a five-yard TD at Carolina, Dec. 22... Started and caught five passes for 71 yards and a TD vs. Tampa Bay, Dec. 29...In two postseason contests with one start, recorded four receptions for 52 yards (13.0 avg.). 2012 - Played in 15 games with nine starts and led team in receiving with 85 receptions for 982 yards with nine TDs. Third on team in receiving yardage and second in TD receptions. Tied for 13th in the NFL in receiving, third at his position. Among tight ends, yardage total ranked second and touchdown total tied for second. With at least one touchdown in the first three games, carrying over from the last three contests of 2011, Graham's six-game streak of touchdown receptions set a team record, while he tied for the longest streak in touchdowns. The six-game touchdown reception streak tied for second-longest among TEs since the 1970 AFL-NFL merger. 2012 - Vs. Washington, Sept. 9, started and tied for team-lead with six receptions for 85 yards (14.2 avg.) with a TD...Started at Carolina, Sept. 16 and caught seven passes for 71 yards with a TD...Started and hauled in four receptions for 16 yards with a TD vs. Kansas City, Sept. 23...Made seven receptions for 76 yards at Green Bay, Sept. 30...Inactive (ankle) at Tampa Bay, Oct. 21...At Denver, Oct. 28, made five receptions for 63 yards with a TD...Vs. Philadelphia, Nov. 5, led team with eight receptions for 72 yards and a TD...Most explosive game of career to date vs. Atlanta, Nov. 11, when he caught seven passes for 146 yards (20.9 avg.) and tied career-best with two TDs. Yardage total highest by Saints TE in a game. Named NFC Offensive Player of the Week for first time...Started and led team in receptions with six catches for 29 yards and a TD at Oakland, Nov. 18... Caught four passes for 59 yards (14.8 avg.) at Atlanta, Nov. 29...Finished with five receptions for 56 yards at N.Y. Giants, Dec. 9...Started and recorded five receptions for 69 yards (13.8 avg.) vs. Tampa Bay, Dec. 16...Hauled in seven passes for 88 yards at Dallas, Dec. 23, but his biggest play was when he recovered a fumble by Marques Colston in overtime that set up the game-winning field goal...In finale vs. Carolina, Dec. 30, led team in receiving with nine catches for 115 yards and a TD.

#### CONTINUED FROM PREVIOUS PAGE-JIMMY GRAHAM

2011 - Enjoyed the most prolific season by a TE in franchise history to date in all categories. Played in all 16 games with 11 starts, leading team in catches, yardage and scoring grabs with a then-club record 99 receptions for 1,310 yards (13.2 avg.) with 11 touchdowns as he was selected a Pro Bowl starter, second-team AP All-Pro and the team winner of the Ed Block Courage Award. Receiving touchdown total was tied for first in club record books at the time. Yardage total ranked fourth. Yardage total was ranked second all-time in NFL history for tight ends, while receptions total tied for third and scoring grab total was then tied for eighth. Also set team record for a tight end with seven or more receptions in seven games and at least six in 10 contests and set a club mark for all Saints by having at least 50 yards receiving in 14 games (now tied with Michael Thomas-2019). Contributed to an offense that produced an NFL-record 7,474 net yards and club record 416 first downs...In postseason, finished with 12 receptions for 158 yards (16.6 avg.) with a team-best three TDs...In NFL opener at Green Bay, Sept. 8, had four receptions for 56 yards, including a fourth quarter five-yard TD grab... Finished with six receptions for 79 yards (13.2 avg.) in home opener vs. Chicago, Sept. 18...Had first career 100yard game, when he finished with four grabs for a teambest 100 yards (25.0 avg.) with a TD vs. Houston, Sept. 25. Fourth quarter 27-yard scoring grab ignited a 23-point fourth quarter...Set career-highs in catches (has equaled four additional times), yardage (since broken) and receiving long at Jacksonville, Oct. 2, when he grabbed ten balls for 132 yards (13.2 avg.), including a 59-yard grab, with one TD...Became first Saints TE to have three straight 100yard games when he led New Orleans in receiving and yardage with eight grabs for 129 yards at Carolina, Oct. 9... Became the first Saint and only the second TE since the 1970 AFL-NFL merger to have four straight games of 100 yards receiving when he had seven grabs for a game-high 124 yards at Tampa Bay, Oct. 16. This capped a four-game period where Graham had 29 receptions for 485 yards with two TDs...Caught two TDs as part of six receptions for 54 yards vs. Indianapolis, Oct. 23, his second career multiple-TD game...Finished with seven receptions for 82 yards, including a second quarter 21-yard scoring grab at Atlanta, Nov. 13...Had second two-TD performance of the season and third of his career to date as he tied for the team lead with eight catches for 84 yards vs. N.Y. Giants, Nov. 28... Caught eight passes for 89 yards on Sunday night vs. Detroit, Dec. 4, to become the first Saints tight end to surpass 1,000 yards receiving...Shook off an early fumble to record seven receptions for 70 yards with a second quarter oneyard TD at Minnesota, Dec. 18...Had four receptions for 42 yards, including a second guarter nine-yard TD near the

end of the first half to give New Orleans a 21-10 halftime lead vs. Atlanta, Dec. 26. It was the tenth TD grab of the season for Graham, giving him the club record for a tight end...Vs. Carolina, 1/1/12, Graham had eight receptions for 97 yards and a TD. For a brief moment, Graham held the NFL record for receiving yards in a season by a TE (1,310) before New England's Rob Gronkowski caught a 23-yard pass in the final two minutes at Buffalo to up his season total to 1,327...In NFL postseason debut in the NFC Wild Card Playoff vs. Detroit, third quarter three-yard TD grab opened up a 24-14 lead. Tied for team lead in receiving with seven catches for 55 yards. Reception total was the highest by a Saints TE in a postseason contest...In the NFC Divisional playoff at San Francisco, Graham finished with five receptions for 103 yards with two TDs, the latter two being franchise playoff records for a TE. Graham's 66yard fourth quarter scoring reception, the longest for a Saints TE in a postseason contest, had given New Orleans a lead with under two minutes left...In the Pro Bowl, finished with five receptions for 74 yards, including a second quarter two-yard TD pass from Drew Brees. 2010 - Appeared in 15 games with five starts and had 31 receptions for 356 yards with five TDs...Added a three-yard rush and a special teams tackle...Reception and yardage total third all-time among Saints rookie tight ends and receiving TD total second...Caught four of his TDs in a three-week span from weeks 15-17...Recorded one special teams stop and made an athletic play to save a ball on a punt from going out of bounds that was recovered by LS Jason Kyle to set up a TD vs. Atlanta, Sept. 26...Converted a third down with a three-yard rush vs. Carolina, Oct. 3...Made first career start in two-TE set at Arizona, Oct. 10...Made first career catch, an 11-yard grab at Tampa Bay, Oct. 17...Caught four passes for 38 yards and recovered a fumble on a Saints punt return and advanced ball 20 yards vs. Cleveland, Oct. 24...Started and had three receptions for 49 yards, including his first career TD, a 19-yard grab, at Carolina, Nov. 7 field goal...Filled in for an injured Jeremy Shockey and had five receptions for 72 yards vs. Seattle, Nov. 21...Caught three passes for 72 yards, including a career-long 52-yard grab to set up a field goal before halftime at Cincinnati, Dec. 5...Had five receptions for 29 yards, including 18-yard and one-yard TD grabs in first multiple-score game at Baltimore, Dec. 19...Started in three-TE set and had game-winning six-yard TD with 3:24 left on Monday night at Atlanta, Dec. 27...Started and had two receptions for 15 yards, including a four-yard TD in regular season finale vs. Tampa Bay, 1/2/11, before departing with a season-ending ankle injury.

Saints at Rams: Week 16

# PLAYER BIOS NOT IN MEDIA GUIDE

#### CONTINUED FROM PREVIOUS PAGE-JIMMY GRAHAM

**COLLEGE** — Appeared in 13 games with one start in a multiple-TD set in only season of college football and made 17 receptions for 213 yards (12.5 avg.) with five TDs... Appeared in 120 games with 39 starts for basketball team as a four-year letterwinner and averaged 4.2 points per game and 4.2 rebounds per game, while his 104 blocked shots ranked eighth in school history when he finished his career...Two-time Academic All-ACC...Earned business degree with a double major in marketing and management.

PERSONAL - Attended Charis Preparatory (Goldsboro, N.C.) Academy, where he played basketball, football, baseball and tennis...On the hardwood, earned All-American honorable mention from Street & Smith Magazine, in addition to garnering All-State and conference and team Most 1.5 sacks and a pass defense. Became one of two undraft-Valuable Player honors...As a senior, averaged 20.7 points, 13.8 rebounds and 4.6 blocks per game...During his junior season, grabbed 15.1 rebounds and scored an average of 18.2 points per game...Earned his pilot's license in 2012; has earned several ratings and flies aero- COLLEGE - In his four years at Tennessee, Phillips apbatics, seaplanes and helicopters...The only two NFL games Graham had ever attended prior to being drafted by the Saints was a 2008 New Orleans-Oakland contest at the Superdome and Super Bowl XLIV...A former foster child, has provided both financial and in-person support to Boys Town Louisiana...Supported Second Harvest Food Bank of Greater New Orleans and the Toys for Tots program.

91 KYLE PHILLIPS DE

**HEIGHT: 6-4 WEIGHT: 277** 

**COLLEGE: TENNESSEE** 

JOINED SAINTS: FA-23

**NFL EXPERIENCE: 4** 

BORN: 10/20/95

**NFL CAREER** – Phillips was originally signed by the Jets as a rookie free agent in 2019, out of Tennessee. Nashville native played in 29 games with eight starts for Jets (2019-21) and has career totals of 68 tackles (44 solo), 2.5 sacks, 23 stops for loss and a pass defense. In 2019, snared a roster spot and played in 15 games with four starts. He recorded 42 tackles, including a team-leading 18 for loss (coaches stats) to go with 1.5 sacks. In 2021, Returned to action from a season-ending ankle injury in 2020 and finished with 15 tackles, one sack and two stops for loss in 2021.

**CAREER TRANSACTIONS** – Signed by Saints, 7/31/23; Activated by the Jets off Reserve/Non-Football Injury (COVID-19), 1/6/22; Placed by the Jets on Reserve/Non-Football Injury (COVID-19), 1/2/22; Activated off PUP, 11/17/21; Placed by the Jets on PUP, 8/31/21; Placed by the Jets on Injured Reserve (ankle), 10/28/20; Signed by New York Jets as undrafted free agent, 5/10/19.

50

**2021** – Appeared in seven games for Jets with one start, recording 15 tackles with a stop for loss and a sack... Dropped Taysom Hill for a nine-yard loss vs. New Orleans, Dec. 12, to go with three tackles (two solo). 2020 - Appeared in seven games for Jets, recording 11 tackles with three stops for loss. Week Seven ankle injury sidelined Phillips for rest of season. **2019** – Appeared in 15 games for the Jets with four starts, recording 42 tackles (31 solo), ed rookies to start at least four games for Jets. Had teamleading 18 tackles for loss.

peared in 41 games with 21 starts on the defensive line and recorded 114 total tackles, including 16 for loss, 8.0 sacks, nine passes defensed, one interception returned for a touchdown and one forced and recovered fumble during that time...As senior (2018), posted career-best 56 tackles and finished second on team in sacks (five) and tackles for loss (eight) after appearing in all 12 games and added four passes defensed, a forced fumble, a recovered fumble and a blocked kick...Three-time Academic All-SEC selection was named a semifinalist for the second annual Jason Witten Collegiate Man of the Year Award following his senior year, presented to a Division I football player that demonstrates leadership, sportsmanship and integrity on and off the field. Additionally, Phillips took part in a 13-day study abroad trip to Vietnam after he was inducted into the 2016-17 VOLeaders Academy Class...Graduated with a degree in Communication Studies.

PERSONAL - Attended Hillsboro (Nashville, Tenn.) HS, where as a senior he recorded 58 tackles (22.5 for loss) with 13 sacks and was named All-Midstate as well as one of The Tennessean...Four-star recruit and played in the 2015 All-American Bowl...Mother, Theresa, served as athletic director of Tennessee State from 2002-19, previously serving as their women's basketball coach from 1989-2000 after a playing career at Vanderbilt...In his time with Jets, Was selected by the Jets equipment staff as the 2019 Bill Hampton Award winner, which is given annually to a Jets rookie who displays the most friendly, courteous, and neat behavior in the locker room.

**59 MONTY RICE LB** 

HEIGHT:6-0 WEIGHT:233

COLLEGE: GEORGIA

**JOINED SAINTS: WAI-23 (TEN.)** 

**NFL EXPERIENCE: 4** 

**BORN: 1/8/99** 

**NFL CAREER** – Rice was originally drafted in the third round (92<sup>nd</sup> overall) by the Tennessee Titans in the 2021 NFL Draft. He appeared in 35 games with 10 starts for the Titans (2021-23) and has career totals of 128 tackles (70 solo), five tackles for loss, and two passes defended.

**CAREER TRANSACTIONS –** Awarded off waivers by New Orleans, 12/6/23. Waived by Tennessee, 12/5/23. Activated from Injured Reserve by Tennessee, 10/8/22; Placed on Injured Reserve by Tennessee, 8/24/22; Reinstated from Reserve/COVID-19 by Tennessee, 1/10/22; Placed on Reserve/COVID-19 by Tennessee, 1/4/22; Placed on Injured Reserve by Tennessee, 11/30/21; Signed a four year contract with the Titans, 7/26/21. Drafted in the third round (92<sup>nd</sup> overall) by the Titans, 4/30/21.

2023- Appeared in 12 games totaling 17 tackles, including a team-high nine special teams stops. Led the team with a career-best three special teams tackles at Pittsburgh, Nov. 2. Played linebacker and finished with a team leading eight tackles and a stop for loss at Jacksonville, Nov. 19... 2022 - Played in 13 games with six starts at linebacker, finishing fourth on the team in tackles with a career-high 63, four tackles for loss, and three special teams stops. Missed first four games before making his debut Oct. 9 at Washington. Started at linebacker and totaled 12 stops and a tackle for loss against Jacksonville, Dec. 11. Led the team with a career-best 13 tackles, stop for loss, and two quarterback pressures. 2021- Appeared in 10 games with four starts at linebacker as a rookie and registered 30 tackles and six special teams stops. Made his first career start at Indianapolis and posted seven tackles and a pass defensed, Oct. 10. Led the team with 10 tackles against New Orleans, Nov. 14.

**COLLEGE –** In four seasons at Georgia (2017-20), Rice appeared in 47 games with 28 starts, totaling 219 tackles, 10.5 stops for loss, two sacks, five passes defended, three forced fumbles and a fumble recovery returned for a touchdown. As a senior, he was a finalist for the Butkus Award, given to the nation's best linebacker. Earned All-SEC first-team honors by the Associated Press and All- America second-team recognition by the Athletic. As a junior, led Georgia in tackles with 89 while adding 14 pressures and three tackles for loss...Majored in sociology.

**PERSONAL** – A Native of Huntsville, Rice attended James Clemens High School where he earned Alabama Sports Writers Association Class 7A first team defense recognition. Posted 137 tackles and four interceptions, a blocked

punt for touchdown, and three offensive touchdowns as a senior. Rated a four-star prospect and no. 9 inside line-backer in the country on his way to a scholarship from the University of Georgia.

NEW ORLEANS SAINTS AL	PHARE	TICAL	ROSTI	FR (as of 1	2/18/2	3)	
No. Name	Pos.	Ht.	Wt.	Born	Exp.	College	H.S. Hometown
24 Abram, Johnathan	S	6-0	205	10/25/96	5	Mississippi State	Columbia, Miss.
29 Adebo, Paulson	СВ	6-1	192	7/3/99	3	Stanford	Mansfield, Texas
0 Amadi, Ugo	S	5-9	201	5/16/97	5	Oregon	Nashville, Tenn.
53 Baun, Zack 5 Bowden Jr., Lynn	LB WR	6-3 6-1	225 204	12/30/96 10/14/97	4 3	Wisconsin Kentucky	Brown Deer, Wis. Warren. Ohio
90 Bresee, Bryan	DT	6-5	305	10/14/97	R	Clemson	Damascus, Md.
4 Carr, Derek	QB	6-3	215	3/28/91	10	Fresno State	Bakersfield, Calif.
11 Dantzler Sr., Cameron	DB	6-2	188	9/3/98	4	Mississippi State	Hammond, La.
56 Davis, Demario	LB DE	6-2	248	1/11/89 10/30/00	12 R	Arkansas State	Brandon, Miss.
55 Foskey, Isaiah 73 Garcia, Max	G	6-5 6-4	265 309	11/9/91	9	Notre Dame Florida	Concord, Calif. Norcross, Ga.
80 Graham, Jimmy	TE	6-7	265	10/24/86	13	Miami (Fla.)	Goldsboro, N.C.
96 Granderson, Carl	DE	6-5	261	12/18/96	5	Wyoming	Sacramento, Calif.
48 Gray, J.T. 19 Grupe, Blake	DB K	6-0 5-7	202 156	1/18/96 11/5/98	6 R	Mississippi State Notre Dame	Clarksdale, Miss. Sedalia, Mo.
3 Haener, Jake	QB	6-1	200	3/10/99	R	Fresno State	Danville, Calif.
39 Hedley, Lou	P	6-4	220	6/27/93	R	Miami (Fla.)	Mandurah, Au.
7 Hill, Taysom	QB	6-2	221	8/23/90	7	Brigham Young	Pocatello, Idaho
31 Howden, Jordan	DB	6-0	209	5/14/00	R 10	Minnesota	San Diego, Calif.
74 Hurst, James 52 Jackson, D'Marco	OL LB	6-5 6-1	310 233	12/17/91 7/20/98	2	North Carolina Appalachian State	Plainfield, Ind. Spartanburg, S.C.
83 Johnson, Juwan	TE	6-4	231	9/13/96	4	Oregon	Glassboro, N.J.
28 Johnson Jr., Lonnie	СВ	6-2	213	11/4/95	5	Kentucky	Gary, Ind.
94 Jordan, Cameron	DE	6-4	287	7/10/89	13	California	Chandler, Ariz.
41 Kamara, Alvin 18 Kirkwood, Keith	RB WR	5-10 6-3	215 210	7/25/95 12/26/94	7 4	Tennessee Temple	Atlanta, Ga. Neptune Township, N.J.
92 Kpassagnon, Tanoh	DE	6-7	289	6/14/94	7	Villanova	Ambler, Pa.
32 Mathieu, Tyrann	S	5-9	190	5/13/92	11	LSU	New Orleans, La.
78 McCoy, Erik	C/G	6-4	303	8/27/97	5	Texas A&M	Lufkin, Texas
25 Miller, Kendre 87 Moreau, Foster	RB TE	6-0 6-4	220 250	6/11/02 5/6/97	R 5	TCU LSU	Mount Enterprise, Texas New Orleans, La.
54 Mustipher, P.J.	DT	6-4	315	11/10/99	R	Penn State	Owings Mills, Md.
12 Olave, Chris	WR	6-0	187	6/27/00	2	Ohio State	San Marcos, Calif.
75 Peat, Andrus	G/T	6-7	316	11/4/93	9	Stanford	Tempe, Ariz
70 Penning, Trevor	T	6-7	325	5/15/99	2	Northern Iowa	Mason City, Iowa
17 Perry, A.T. 91 Phillips, Kyle	WR DE	6-5 6-4	205 277	10/26/99 5/5/97	R 4	Wake Forest Tennessee	Lake Worth, Fla. Nashville, Tenn.
46 Prentice, Adam	FB	6-0	245	1/16/97	3	South Carolina	Clovis, Calif.
71 Ramczyk, Ryan	T	6-6	314	4/22/94	7	Wisconsin	Stevens Point, Wis.
59 Rice, Monty	LB	6-0	233	1/8/1999	3	Georgia	Huntsville, Ala.
51 Ruiz, Cesar 99 Saunders, Khalen	C/G DT	6-4 6-0	316 324	6/14/99 8/9/96	4 5	Michigan Western Illinois	Camden, N.J. St. Louis, Mo.
45 Sewell, Nephi	LB	6-0	228	12/19/98	1	Utah	St. George, Utah
22 Shaheed, Rashid	WR/RS		180	8/31/98	2	Weber State	San Diego, Calif.
93 Shepherd, Nathan	DT	6-4	315	10/9/93	6	Fort Hays State	Ajax, Ontario, Canada
42 Summers, Ty	LB CB	6-1 6-1	241 199	12/31/95 12/3/98	5 2	TCU Tennessee	San Antonio, Texas
1 Taylor, Alontae 20 Werner, Pete	LB	6-3	242	6/5/98	3	Ohio State	Manchester, Tenn. Indianapolis, Ind.
21 Williams, Jamaal	RB	6-0	224	4/3/95	7	Brigham Young	Fontana, Calif.
2 Winston, Jameis	QB	6-4	231	1/6/94	9	Florida State	Hueytown, Ala.
49 Wood, Zach 27 Yiadom, Isaac	LS CB	6-3 6-1	255 188	1/10/93 2/20/96	7 6	Southern Methodist Boston College	Rowlett, Texas Worcester, Mass.
67 Young, Landon	T	6-7	321	8/21/97	3	Kentucky	Lexington, Ky.
Players on Active Roster: (53)							
Practice Squad: (16)							
10 Callaway, Marquez	WR	6-2	204	3/27/98	4	Tennessee	Warner Robins, Ga.
88 Davis, Shaq	WR	6-5	215	2/8/00	R	South Carolina State	Summerville, S.C.
77 Erving, Cameron 68 Evans II. Mark	T OL	6-5 6-4	315 295	8/23/92 10/11/99	9 R	Florida State Arkansas Pine Bluff	Norman Park, Ga. Houston, Texas
95 Heflin, Jack	DT	6-3	304	3/8/98	2	lowa	Prophetstown, III.
30 Hicks, Faion	DB	5-10	192	9/2/98	1	Wisconsin	Pembroke Pines, Fla.
89 Hudson, Tommy	TE	6-5	255	2/22/97	2	Arizona State	San Jose, Calif.
86 Jacobson, Michael 38 Jean-Charles, Shemar	TE DB	6-7 5-10	244 184	4/4/97 6/20/98	1 3	Iowa State Appalachian State	Waukee, Iowa Miramar, Fla.
85 Kirklin, Jontre	WR	6-0	184	10/9/98	1	LSU	Lutcher, La.
62 Kraemer, Tommy	G	6-6	316	4/16/98	3	Notre Dame	Cincinnati, Ohio
57 Lalos, Niko	DE	6-5	269	6/25/97	2	Dartmouth	Akron, Ohio
33 Mims, Jordan 58 Orji, Anfernee	RB LB	6-0 6-2	205 230	6/16/99 10/6/00	R R	Fresno State Vanderbilt	Atherton, Calif. Rockwall, Texas
76 Penisini, John	NT	6-2	325	5/31/97	3	Utah	West Jordan, Utah
26 Robinson, James	RB	5-9	219	8/9/98	4	Illinois State	Rockford, III.
Reserve/Injured: (9)							
26 Benjamin, Eno	RB	5-9	207	4/13/99	3	Arizona State	Wylie, Texas
50 Dowell, Andrew	LB	6-1	225	11/16/96	4	Michigan State	Lakewood, Ohio
23 Lattimore, Marshon	СВ	6-0	192	5/20/96	7	Ohio State	Cleveland, Ohio
6 Maye, Marcus 97 Roach, Malcolm	S DL	6-0 6-3	207 290	3/9/93 6/9/98	7 4	Florida Texas	Melbourne, Fla. Baton Rouge, La.
64 Saldiveri, Nick	OL	6-6	316	8/14/00	R	Old Dominion	Monroe. N.C.
13 Thomas, Michael	WR	6-3	212	3/3/93	8	Ohio State	Woodland Hills, Calif.
98 Turner, Payton	DE	6-6	270	1/7/99	3	Houston	Houston, Texas
59 Turner, Trai	G	6-3	320	6/14/93	9	LSU	New Orleans, La.
Practice Squad Injured: (1) 43 Connelly, Ryan	LB	6-2	234	10/3/95	4	Wisconsin	Eden Prairie, Minn.

HEAD COACH: DENNIS ALLEN. Assistants: Clancy Barone (Tight Ends), Bob Bicknell (Senior Offensive Assistant), Kodi Burns (Wide Receivers), Kevin Carberry (Assistant Offensive Line), Pete Carmichael (Offensive Coordinator), Ronald Curry (Passing Game Coordinator)/Quarterbacks), Jahri Evans (Offensive Assistant), Phil Galiano (Assistant Special Teams), Matt Giordano (Defensive Assistant), Peter Giunta (Senior Defensive Assistant), Todd Grantham (Defensive Line), Adam Gristick (Defensive Assistant), Michael Hodges (Linebackers), Doug Marrone (Offensive Line), Mike Martinez (Assistant to the Head Coach), Kevin Petry (Offensive Assistant), Darren Rizzi (Assistant Head Coach/Special Teams Coordinator), Marcus Robertson (Secondary), Joel Thomas (Running Backs), Jordan Traylor (Offensive Assistant), D.J. Williams (Offensive Assistant), Joe Woods (Defensive Coordinator), Brian Young (Pass Rush Specialist).

NEW ORLEANS SAINTS NU	IMERIC	AL RO	STER	(as c	of 12	2/18/23)						
No. Name	Pos.	Ht.	Wt.			College	H.S. Hometown	How Acquired	GP	GS	DNP	IA
0 Ugo Amadi	S	5-9	201	26	5	Oregon	Nashville, Tenn.	FA-23	14	0	0	0
1 Alontae Taylor	CB	6-1	199	25	2	Tennessee	Manchester, Tenn.	D2-22	14	10	0	0
2 Jameis Winston 3 Jake Haener	QB QB	6-4 6-1	231 200	29 24	9 R	Florida State Fresno State	Hueytown, Ala. Danville, Calif.	UFA-20 (TB) D4b-23	6 0	0	8	0 7
4 Derek Carr	QB	6-3	215	32	10	Fresno State	Bakersfield, Calif.	FA-23	14	14	0	0
5 Lynn Bowden Jr.	WR	6-1	204	26	3	Kentucky	Warren, Ohio	FA-23	12	2	0	1
7 Taysom Hill	QB	6-2	221	33	7	Brigham Young	Pocatello, Idaho	WAI-17 (GB)	13	6	0	1
11 Cameron Dantzler Sr. 12 Chris Olave	DB WR	6-2 6-0	188 187	25 23	4 2	Mississippi State Ohio State	Hammond, La. San Marcos, Calif.	FA-23 D1a-22	2 13	0 10	2	2 1
17 A.T. Perry	WR	6-5	205	24	R	Wake Forest	Lake Worth, Fla.	D6-23	7	3	0	7
18 Keith Kirkwood	WR	6-3	210	28	4	Temple	Neptune Township, N.J.	FA-22	11	4	0	2
19 Blake Grupe	K	5-7	156	25	R 3	Notre Dame	Sedalia, Mo.	FA-23	14	0	0	0
20 Pete Werner 21 Jamaal Williams	LB RB	6-3 6-0	242 224	25 28	3 7	Ohio State Brigham Young	Indianapolis, Ind. Fontana, Calif.	D2-21 UFA-23 (DET)	13 10	13 3	0	1
22 Rashid Shaheed	WR/RS		180	25	2	Weber State	San Diego, Calif.	FA-22	12	7	0	2
24 Johnathan Abram	S	6-0	205	27	5	Mississippi State	Columbia, Miss.	UFA-23 (SEA)	6	1	0	0
25 Kendre Miller	RB	6-0	220	21	R	TCU	Mount Enterprise, Texas	D3-23	7	0	0	7
27 Isaac Yiadom 28 Lonnie Johnson Jr.	CB CB	6-1 6-2	188 213	27 28	6 5	Boston College Kentucky	Worcester, Mass. Gary, Ind.	FA-22 UFA-23 (TEN)	14 12	4 0	0	0 2
29 Paulson Adebo	CB	6-1	192	24	3	Stanford	Mansfield, Texas	D3-21	12	12	0	2
31 Jordan Howden	DB	6-0	209	23	R	Minnesota	San Diego, Calif.	D5-23	13	6	0	1
32 Tyrann Mathieu	S	5-9	190	31	11	LSU	New Orleans, La.	UFA-22 (KC)	14	14	0	0
39 Lou Hedley	P PP	6-4	220	30	R	Miami (Fla.) Tennessee	Mandurah, Au.	FA-23	14	0	0	0
41 Alvin Kamara 42 Ty Summers	RB LB	5-10 6-1	215 241	28 27	7 5	Tennessee TCU	Atlanta, Ga. San Antonio, Texas	D3a-17 FA-22	11 12	10 0	0	0
45 Nephi Sewell	LB	6-0	228	25	1	Utah	St. George, Utah	FA-22	14	0	0	0
46 Adam Prentice	FB	6-0	245	26	3	South Carolina	Clovis, Calif.	WAI-21 (DEN)	10	1	0	0
48 J.T. Gray	DB	6-0	202	27	6	Mississippi State	Clarksdale, Miss.	FA-18	11	0	0	3
49 Zach Wood 51 Cesar Ruiz	LS C/G	6-3 6-4	255 316	30 24	7 4	Southern Methodist Michigan	Rowlett, Texas Camden, N.J.	FA-17 D1-20	14 13	0 13	0	0
52 D'Marco Jackson	LB	6-4 6'1	233	25	2	Appalachian State	Spartanburg, S.C.	D5-22	14	0	0	0
53 Zack Baun	LB	6-3	225	26	4	Wisconsin	Brown Deer, Wis.	D3a-20	14	7	0	0
54 P.J. Mustipher	DT	6-4	315	24	R	Penn State	Owings Mills, Md.	FA-23	1	0	0	1
55 Isaiah Foskey 56 Demario Davis	DE LB	6-5 6-2	265 248	23 34	R 12	Notre Dame Arkansas State	Concord, Calif.	D2-23	9 14	0 14	0	5 0
59 Monty Rice	LB	6-0	233	24	3	Georgia	Brandon, Miss. Huntsville, Ala.	UFA-18 (NYJ) WAI-23 (TEN)	0	0	0	2
67 Landon Young	T	6-7	321	26	3	Kentucky	Lexington, Ky.	D6-21	11	2	0	3
70 Trevor Penning	Т	6-7	325	24	2	Northern Iowa	Mason City, Iowa	D1b-22	14	5	0	0
71 Ryan Ramczyk	T	6-6	314	29	7	Wisconsin	Stevens Point, Wis.	D1b-17	12	12	0	2
73 Max Garcia	G	6-4	309	32	9	Florida	Norcross, Ga.	FA-23	14	2	0	0
74 James Hurst 75 Andrus Peat	OL G/T	6-5 6-7	310 316	32 30	10 9	North Carolina Stanford	Plainfield, Ind. Tempe, Ariz.	FA-20 D1a-15	12 13	12 9	0	2 1
78 Erik McCoy	C/G	6-4	303	26	5	Texas A&M	Lufkin, Texas	D2-19	14	14	0	0
80 Jimmy Graham	TE	6-7	265	37	13	Miami (Fla.)	Goldsboro, N.C.	FA-23	10	0	0	4
83 Juwan Johnson	TE	6-4	231	27	4	Oregon	Glassboro, N.J.	FA-20	10	8	1	3
87 Foster Moreau 90 Bryan Bresee	TE DT	6-4 6-5	250 305	26 22	5 R	LSU Clemson	New Orleans, La. Damascus, Md.	FA-23 D1-23	12 14	10 1	0	2
91 Kyle Phillips	DE	6-4	277	26	4	Tennessee	Nashville, Tenn.	FA-23	3	0	1	9
92 Tanoh Kpassagnon	DE	6-7	289	29	7	Villanova	Ambler, Pa.	UFA-21 (KC)	14	0	0	0
93 Nathan Shepherd	DT	6-4	315	30	6	Fort Hays State	Ajax, Ontario, Canada	UFA-23 (NYJ)	14	14	0	0
94 Cameron Jordan 96 Carl Granderson	DE DE	6-4 6-5	287 261	34 27	13 5	California Wyoming	Chandler, Ariz. Sacramento. Calif.	D1a-11 FA-19	14 14	14 14	0	0
99 Khalen Saunders	DT	6-0	324	27	5	Western Illinois	St. Louis, Mo.	UFA-23 (KC)	14	14	0	0
Discours on Anthre Bandon (50)							,	,				
Players on Active Roster: (53)												
Practice Squad: (16) 10 Marquez Callaway	WR	6-2	204	25	4	Tennessee	Warner Robins, Ga.	FA-23	3	0	0	0
26 James Robinson	RB	5-9	219	25	4	Illinois State	Rockford, Ill.	FA-23	0	0	0	0
30 Faion Hicks	DB	5-10	192	25	1	Wisconsin	Pembroke Pines, Fla.	FA-23	0	0	0	0
33 Jordan Mims	RB	6-0	205	24	R	Fresno State	Atherton, Calif.	FA-23	1	0	0	0
38 Shemar Jean-Charles 57 Niko Lalos	DB DE	5-10 6-5	184 269	25 26	3 2	Appalachian State Dartmouth	Miramar, Fla. Akron, Ohio	FA-23 FA-23	0	0	0	0
58 Anfernee Orji	LB	6-2	230	23	R	Vanderbilt	Rockwall, Texas	FA-23	0	0	0	0
62 Tommy Kraemer	G	6-6	316	25	3	Notre Dame	Cincinnati, Ohio	FA-23	0	0	0	0
68 Mark Evans II	OL	6-4	295	24	R	Arkansas Pine Bluff	Houston, Texas	FA-23	0	0	0	0
76 John Penisini 77 Cameron Erving	NT T	6-2 6-5	325 315	26 31	3 9	Utah Florida State	West Jordan, Utah Norman Parl, Ga.	FA-23 FA-23	0 1	0 1	0 1	0
85 Jontre Kirklin	WR	6-0	184	25	1	LSU	Lutcher, La.	FA-23	0	0	0	0
86 Michael Jacobson	TE	6-7	244	26	1	Iowa State	Waukee, Iowa	FA-23	0	0	0	0
88 Shaq Davis	WR	6-5	215	23	R	South Carolina State	Summerville, S.C.	FA-23	0	0	0	0
89 Tommy Hudson 95 Jack Heflin	TE DT	6-5 6-3	255 304	26 25	2	Arizona State Iowa	San Jose, Calif. Prophetstown, III.	FA-23 FA-23	0 1	0 0	0	0
Reserve/Injured: (9)												
6 Marcus Maye	S	6-0	207	30	7	Florida	Melbourne, Fla.	UFA-22 (NYJ)	7	7	1	1
13 Michael Thomas	WR	6-3	212	30	8	Ohio State	Woodland Hills, Calif.	D2a-16	10	7	0	0
23 Marshon Lattimore	CB	6-0	192	27	7	Ohio State	Cleveland, Ohio	D1a-17	10	10	0	0
26 Eno Benjamin 50 Andrew Dowell	RB LB	5-9 6-1	207 225	24 27	3 4	Arizona State Michigan State	Wylie, Texas Lakewood, Ohio	WAI-22 (HOU) FA-19	0	0	0	0
59 Trai Turner	G	6-3	320	30	9	LSU	New Orleans, La.	FA-23	0	0	0	0
64 Nick Saldiveri	OL	6-6	316	23	R	Old Dominion	Monroe. N.C.	D4a-23	4	0	1	7
97 Malcolm Roach	DL	6-3	290	25	4	Texas	Baton Rouge, La.	FA-20	12	0	0	0
98 Payton Turner	DE	6-6	270	24	3	Houston	Houston, Texas	D1-21	1	0	0	0
Practice Squad Injured: (1) 43 Ryan Connelly	LB	6-2	234	28	4	Wisconsin	Eden Prairie, Minn.	FA-23	1	0	0	0
		-	_0-	_0	*					,	3	Ü

HEAD COACH: DENNIS ALLEN. Assistants: Clancy Barone (Tight Ends), Bob Bicknell (Senior Offensive Assistant), Kodi Burns (Wide Receivers), Kevin Carberry (Assistant Offensive Line), Pete Carmichael (Offensive Coordinator), Ronald Curry (Passing Game Coordinator/Quarterbacks), Jahri Evans (Offensive Assistant), Phil Galiano (Assistant Special Teams), Matt Giordano (Defensive Assistant), Peter Giunta (Senior Defensive Assistant), Todd Grantham (Defensive Line), Adam Gristick (Defensive Assistant), Michael Hodges (Linebackers), Doug Marrone (Offensive Line), Mike Martinez (Assistant to the Head Coach), Kevin Petry (Offensive Assistant), Darren Rizzi (Assistant Head Coach/Special Teams Coordinator), Marcus Robertson (Secondary), Joel Thomas (Running Backs), Jordan Traylor (Offensive Assistant), D.J. Williams (Offensive Assistant), Joe Woods (Defensive Coordinator), Brian Young (Pass Rush Specialist).

No. Name	Pos.	Ht.	Wt.	Birthdate	Eve	Collogo	U.C. Hometerin
80 Jimmy Graham	TE	<b>Ht.</b>	265	10/24/86	<b>Exp.</b> 13	College Miami (Fla.)	H.S. Hometown Goldsboro, N.C.
94 Cameron Jordan	DE	6-4	287	7/10/89	13	California	Chandler, Ariz.
56 Demario Davis	LB	6-2	248	1/11/89	12	Arkansas State	Brandon, Miss.
32 Tyrann Mathieu	S	5-9	190	5/13/92	11	LSU	New Orleans, La.
4 Derek Carr	QB	6-3	215	3/28/91	10	Fresno State	Bakersfield, Calif.
74 James Hurst 73 Max Garcia	OL G	6-5 6-4	310 309	12/17/91 11/9/91	10 9	North Carolina Florida	Plainfield, Ind. Norcross, Ga.
75 Andrus Peat	G/T	6-7	316	11/4/93	9	Stanford	Tempe, Ariz
2 Jameis Winston	QB	6-4	231	1/6/94	9	Florida State	Hueytown, Ala.
7 Taysom Hill	QB	6-2	221	8/23/90	7	Brigham Young	Pocatello, Idaho
41 Alvin Kamara	RB	5-10	215	7/25/95	7	Tennessee	Atlanta, Ga.
92 Tanoh Kpassagnon	DE	6-7	289	6/14/94	7	Villanova	Ambler, Pa.
71 Ryan Ramczyk	T	6-6	314	4/22/94	7	Wisconsin	Stevens Point, Wis.
21 Jamaal Williams 49 Zach Wood	RB LS	6-0 6-3	224 255	4/3/95 1/10/93	7 7	Brigham Young Southern Methodist	Fontana, Calif. Rowlett, Texas
48 J.T. Gray	DB	6-0	202	1/18/96	6	Mississippi State	Clarksdale, Miss.
93 Nathan Shepherd	DT	6-4	315	10/9/93	6	Fort Hays State	Ajax, Ontario, Canada
27 Isaac Yiadom	CB	6-1	188	2/20/96	6	Boston College	Worcester, Mass.
0 Ugo Amadi	S	5-9	201	5/16/97	5	Oregon	Nashville, Tenn.
24 Johnathan Abram	S	6-0	205	10/25/96	5	Mississippi State	Columbia, Miss.
96 Carl Granderson	DE	6-5	261	12/18/96	5	Wyoming	Sacramento, Calif.
78 Erik McCoy	C/G	6-4	303	8/27/97	5	Texas A&M	Lufkin, Texas
87 Foster Moreau 28 Lonnie Johnson Jr.	TE CB	6-4 6-2	250 213	5/6/97 11/4/95	5 5	LSU Kentucky	New Orleans, La. Gary, Ind.
99 Khalen Saunders	DT	6-0	324	8/9/96	5	Western Illinois	St. Louis, Mo.
42 Ty Summers	LB	6-1	241	12/31/95	5	TCU	San Antonio, Texas
53 Zack Baun	LB	6-3	225	12/30/96	4	Wisconsin	Brown Deer, Wis.
11 Cameron Dantzler Sr.	DB	6-2	188	9/3/98	4	Mississippi State	Hammond, La.
83 Juwan Johnson	TE	6-4	231	9/13/96	4	Oregon	Glassboro, N.J.
18 Keith Kirkwood	WR DE	6-3 6-4	210 277	12/26/94 5/5/97	4	Temple Tennessee	Neptune Township, N.J. Nashville, Tenn.
91 Kyle Phillips 51 Cesar Ruiz	C/G	6-4	316	6/14/99	4	Michigan	Camden, N.J.
29 Paulson Adebo	CB	6-1	192	7/3/99	3	Stanford	Mansfield, Texas
5 Lynn Bowden Jr.	WR	6-1	204	10/14/97	3	Kentucky	Warren, Ohio
46 Adam Prentice	FB	6-0	245	1/16/97	3	South Carolina	Clovis, Calif.
59 Monty Rice	LB	6-0	233	1/8/1999	3	Georgia	Huntsville, Ala.
20 Pete Werner	LB	6-3	242	6/5/98	3	Ohio State	Indianapolis, Ind.
67 Landon Young	T	6-7	321	8/21/97	3	Kentucky	Lexington, Ky.
52 D'Marco Jackson	LB WR	6-1 6-0	233 187	7/20/98	2	Appalachian State Ohio State	Spartanburg, S.C.
12 Chris Olave 70 Trevor Penning	T	6-7	325	6/27/00 5/15/99	2	Northern Iowa	San Marcos, Calif. Mason City, Iowa
22 Rashid Shaheed	WR/RS		180	8/31/98	2	Weber State	San Diego, Calif.
1 Alontae Taylor	СВ	6-1	199	12/3/98	2	Tennessee	Manchester, Tenn.
45 Nephi Sewell	LB	6-0	228	12/19/98	1	Utah	St. George, Utah
90 Bryan Bresee	DT	6-5	305	10/6/01	R	Clemson	Damascus, Md.
55 Isaiah Foskey	DE	6-5	265	10/30/00	R	Notre Dame	Concord, Calif.
19 Blake Grupe 3 Jake Haener	K QB	5-7 6-1	156 200	11/5/98 3/10/99	R R	Notre Dame Fresno State	Sedalia, Mo. Danville, Calif.
39 Lou Hedley	P	6-4	220	6/27/93	R	Miami (Fla.)	Mandurah, Au.
31 Jordan Howden	DB	6-0	209	5/14/00	R	Minnesota	San Diego, Calif.
25 Kendre Miller	RB	6-0	220	6/11/02	R	TCU	Mount Enterprise, Texas
54 P.J. Mustipher	DT	6-4	315	11/10/99	R	Penn State	Owings Mills, Md.
17 A.T. Perry	WR	6-5	205	10/26/99	R	Wake Forest	Lake Worth, Fla.
Players on Active Roster: (53)							
Practice Squad: (16)	т.	6-5	215	8/23/92	9	Elorido Stata	Norman Bark, Ca
77 Cameron Erving 10 Marquez Callaway	T WR	6-5	315 204	8/23/92 3/27/98	4	Florida State Tennessee	Norman Park, Ga. Warner Robins, Ga.
26 James Robinson	RB	5-9	219	8/9/98	4	Illinois State	Rockford, III.
38 Shemar Jean-Charles	DB		184	6/20/98	3	Appalachian State	Miramar, Fla.
62 Tommy Kraemer	G	6-6	316	4/16/98	3	Notre Dame	Cincinnati, Ohio
76 John Penisini	NT	6-2	325	5/31/97	3	Utah	West Jordan, Utah
95 Jack Heflin	DT TE	6-3	304 255	3/8/98	2	Iowa Arizona State	Prophetstown, III.
89 Tommy Hudson 57 Niko Lalos	DE	6-5 6-5	269	2/22/97 6/25/97	2	Dartmouth	San Jose, Calif. Akron, Ohio
30 Faion Hicks	DB		192	9/2/98	1	Wisconsin	Pembroke Pines, Fla.
86 Michael Jacobson	TE	6-7	244	4/4/97	1	Iowa State	Waukee, Iowa
85 Jontre Kirklin	WR	6-0	184	10/9/98	1	LSU	Lutcher, La.
88 Shaq Davis	WR	6-5	215	2/8/00	R	South Carolina State	Summerville, S.C.
68 Mark Evans II 33 Jordan Mims	OL	6-4	295	10/11/99	R	Arkansas Pine Bluff	Houston, Texas Atherton, Calif.
58 Anfernee Orji	RB LB	6-0 6-2	205 230	6/16/99 10/6/00	R R	Fresno State Vanderbilt	Rockwall, Texas
Reserve/Injured: (9)							
59 Trai Turner	G	6-3	320	6/14/93	9	LSU	New Orleans, La.
13 Michael Thomas	WR	6-3	212	3/3/93	8	Ohio State	Woodland Hills, Calif.
23 Marshon Lattimore	CB	6-0	192	5/20/96	7	Ohio State	Cleveland, Ohio
6 Marcus Maye	S	6-0	207	3/9/93	7	Florida	Melbourne, Fla.
50 Andrew Dowell	LB	6-1	225	11/16/96	4	Michigan State	Lakewood, Ohio
97 Malcolm Roach 26 Eno Benjamin	DL PR	6-3	290	6/9/98	4	Texas Arizona State	Baton Rouge, La. Wylie, Texas
	RB DE	5-9 6-6	207 270	4/13/99 1/7/99	3	Arizona State Houston	Wylie, Texas Houston, Texas
98 Payton Turner		0.0					
98 Payton Turner 64 Nick Saldiveri	OL	6-6	316	8/14/00	R	Old Dominion	Monroe. N.C.
		6-6	316	8/14/00	К	Old Dominion	Monroe. N.C.

HEAD COACH: DENNIS ALLEN. Assistants: Clancy Barone (Tight Ends), Bob Bicknell (Senior Offensive Assistant), Kodi Burns (Wide Receivers), Kevin Carberry (Assistant Offensive Line), Pete Carmichael (Offensive Coordinator), Ronald Curry (Passing Game Coordinator/Quarterbacks), Jahri Evans (Offensive Assistant), Phil Galiano (Assistant Special Teams), Matt Giordano (Defensive Assistant), Peter Giunta (Senior Defensive Assistant), Todd Grantham (Defensive Line), Adam Gristick (Defensive Assistant), Michael Hodges (Linebackers), Doug Marrone (Offensive Line), Mike Martinez (Assistant to the Head Coach), Kevin Petry (Offensive Assistant), Darren Rizzi (Assistant Head Coach/Special Teams Coordinator), Marcus Robertson (Secondary), Joel Thomas (Running Backs), Jordan Traylor (Offensive Assistant), D.J. Williams (Offensive Assistant), Joe Woods (Defensive Coordinator), Brian Young (Pass Rush Specialist).

NEW ORLEANS SAINTS A	GE ROS	STER (a	ıs of	1 <u>2/</u> 18	/23)			
No. Name	Pos.	Ht.				College	H.S. Hometown	How Acquired
80 Jimmy Graham	TE	6-7	265	37	13	Miami (Fla.)	Goldsboro, N.C.	FA-23
56 Demario Davis	LB	6-2 6-4	248	34	12	Arkansas State	Brandon, Miss.	UFA-18 (NYJ)
94 Cameron Jordan 7 Taysom Hill	DE QB	6-2	287 221	34 33	13 7	California Brigham Young	Chandler, Ariz. Pocatello, Idaho	D1a-11 WAI-17 (GB)
4 Derek Carr	QB	6-3	215	32	10	Fresno State	Bakersfield, Calif.	FA-23
73 Max Garcia	G	6-4	309		9	Florida	Norcross, Ga.	FA-23
74 James Hurst 32 Tyrann Mathieu	OL S	6-5 5-9	310 190	32 31	10 11	North Carolina LSU	Plainfield, Ind. New Orleans, La.	FA-20 UFA-22 (KC)
49 Zach Wood	LS	6-3	255	30	7	Southern Methodist	Rowlett, Texas	FA-17
39 Lou Hedley	Р	6-4	220	30	R	Miami (Fla.)	Mandurah, Au.	FA-23
93 Nathan Shepherd	DT	6-4	315	30	6	Fort Hays State	Ajax, Ontario, Canada	UFA-23 (NYJ)
75 Andrus Peat 2 Jameis Winston	G/T QB	6-7 6-4	316 231	30 29	9	Stanford Florida State	Tempe, Ariz Hueytown, Ala.	D1a-15 UFA-20 (TB)
71 Ryan Ramczyk	T	6-6	314	29	7	Wisconsin	Stevens Point, Wis.	D1b-17
92 Tanoh Kpassagnon	DE	6-7	289	29	7	Villanova	Ambler, Pa.	UFA-21 (KC)
18 Keith Kirkwood	WR	6-3	210		4	Temple	Neptune Township, N.J.	FA-22
21 Jamaal Williams 41 Alvin Kamara	RB RB	6-0 5-10	224 215	28 28	7 7	Brigham Young Tennessee	Fontana, Calif. Atlanta, Ga.	UFA-23 (DET) D3a-17
28 Lonnie Johnson Jr.	СВ	6-2	213		5	Kentucky	Gary, Ind.	UFA-23 (TEN)
42 Ty Summers	LB	6-1	241		5	TCU	San Antonio, Texas	FA-22 `
48 J.T. Gray	DB	6-0	202		6	Mississippi State	Clarksdale, Miss.	FA-18
27 Isaac Yiadom 99 Khalen Saunders	CB DT	6-1 6-0	188 324		6 5	Boston College Western Illinois	Worcester, Mass. St. Louis, Mo.	FA-22 UFA-23 (KC)
83 Juwan Johnson	TE	6-4	231		4	Oregon	Glassboro, N.J.	FA-20
24 Johnathan Abram	S	6-0	205	27	5	Mississippi State	Columbia, Miss.	UFA-23 (SEA)
96 Carl Granderson	DE	6-5	261		5	Wyoming	Sacramento, Calif.	FA-19
53 Zack Baun 46 Adam Prentice	LB FB	6-3 6-0	225 245	26 26	4	Wisconsin South Carolina	Brown Deer, Wis. Clovis, Calif.	D3a-20 WAI-21 (DEN)
91 Kyle Phillips	DE	6-4	277	26	4	Tennessee	Nashville, Tenn.	FA-23
87 Foster Moreau	TE	6-4	250	26	5	LSU	New Orleans, La.	FA-23
0 Ugo Amadi	S	5-9	201	26	5	Oregon	Nashville, Tenn.	FA-23
67 Landon Young	T	6-7	321	26	3	Kentucky	Lexington, Ky.	D6-21
78 Erik McCoy 5 Lynn Bowden Jr.	C/G WR	6-4 6-1	303 204	26 26	5 3	Texas A&M Kentucky	Lufkin, Texas Warren, Ohio	D2-19 FA-23
20 Pete Werner	LB	6-3	242		3	Ohio State	Indianapolis, Ind.	D2-21
52 D'Marco Jackson	LB	6-1	233	25	2	Appalachian State	Spartanburg, S.C.	D5-22
22 Rashid Shaheed	WR/RS DB	6-0 6-2	180 188	25 25	2	Weber State	San Diego, Calif.	FA-22
11 Cameron Dantzler Sr. 19 Blake Grupe	K	5-7		25	R	Mississippi State Notre Dame	Hammond, La. Sedalia, Mo.	FA-23 FA-23
1 Alontae Taylor	СВ	6-1	199	25	2	Tennessee	Manchester, Tenn.	D2-22
45 Nephi Sewell	LB	6-0	228	25	1	Utah	St. George, Utah	FA-22
59 Monty Rice	LB	6-0	233		3	Georgia	Huntsville, Ala.	WAI-23 (TEN)
3 Jake Haener 70 Trevor Penning	QB T	6-1 6-7	200 325	24	R 2	Fresno State Northern Iowa	Danville, Calif. Mason City, Iowa	D4b-23 D1b-22
51 Cesar Ruiz	C/G	6-4	316	24	4	Michigan	Camden, N.J.	D1-20
29 Paulson Adebo	CB	6-1	192		3	Stanford	Mansfield, Texas	D3-21
54 P.J. Mustipher	DT	6-4	315		R	Penn State	Owings Mills, Md.	FA-23
17 A.T. Perry 31 Jordan Howden	WR DB	6-5 6-0	205 209	24 23	R R	Wake Forest Minnesota	Lake Worth, Fla. San Diego, Calif.	D6-23 D5-23
12 Chris Olave	WR	6-0	187	23	2	Ohio State	San Marcos, Calif.	D1a-22
55 Isaiah Foskey	DE	6-5		23	R	Notre Dame	Concord, Calif.	D2-23
90 Bryan Bresee 25 Kendre Miller	DT RB	6-5 6-0	305 220	22	R R	Clemson TCU	Damascus, Md. Mount Enterprise, Texas	D1-23 D3-23
	ND	0-0	220	21	11	100	Would Enterprise, Texas	D3-23
Players on Active Roster: (53)								
Practice Squad: (16) 77 Cameron Erving	Т	6-5	315	31	9	Florida State	Norman Parl, Ga.	FA-23
89 Tommy Hudson	TE	6-5		26	2	Arizona State	San Jose, Calif.	FA-23
86 Michael Jacobson	TE	6-7	244	26	1	Iowa State	Waukee, Iowa	FA-23
76 John Penisini 57 Niko Lalos	NT DE	6-2 6-5	325 269	26	3 2	Utah Dartmouth	West Jordan, Utah Akron, Ohio	FA-23 FA-23
95 Jack Heflin	DT	6-3		25	2	lowa	Prophetstown, III.	FA-23
10 Marquez Callaway	WR	6-2	204		4	Tennessee	Warner Robins, Ga.	FA-23
62 Tommy Kraemer	G	6-6	316		3	Notre Dame	Cincinnati, Ohio	FA-23
38 Shemar Jean-Charles 26 James Robinson	DB RB	5-10 5-9	184 219		3	Appalachian State Illinois State	Miramar, Fla. Rockford, Ill.	FA-23 FA-23
30 Faion Hicks	DB	5-10	192		1	Wisconsin	Pembroke Pines, Fla.	FA-23
85 Jontre Kirklin	WR	6-0	184	25	1	LSU	Lutcher, La.	FA-23
33 Jordan Mims	RB	6-0	205		R	Fresno State	Atherton, Calif.	FA-23
68 Mark Evans II 88 Shaq Davis	OL WR	6-4 6-5	295 215		R R	Arkansas Pine Bluff South Carolina State	Houston, Texas Summerville, S.C.	FA-23 FA-23
58 Anfernee Orji	LB	6-2	230		R	Vanderbilt	Rockwall, Texas	FA-23
Reserve/Injured: (9)								
13 Michael Thomas	WR	6-3	212		8	Ohio State	Woodland Hills, Calif.	D2a-16
6 Marcus Maye 59 Trai Turner	S G	6-0 6-3	207	30 30	7	Florida LSU	Melbourne, Fla.	UFA-22 (NYJ)
23 Marshon Lattimore	G CB	6-0	320 192		9 7	Ohio State	New Orleans, La. Cleveland, Ohio	FA-23 D1a-17
50 Andrew Dowell	LB	6-1	225		4	Michigan State	Lakewood, Ohio	FA-19
97 Malcolm Roach	DL	6-3	290	25	4	Texas	Baton Rouge, La.	FA-20
98 Payton Turner	DE	6-6	270		3	Houston	Houston, Texas	D1-21
26 Eno Benjamin 64 Nick Saldiveri	RB OL	5-9 6-6	207 316		3 R	Arizona State Old Dominion	Wylie, Texas Monroe. N.C.	WAI-22 (HOU) D4a-23
	OL.	5-0	010	20		C.G Dominion		574-20
Practice Squad Injured: (1)	I D	6.2	224	20	4	Wissonsin	Edon Brairio Minn	EA 22
43 Ryan Connelly	LB	6-2	234	20	4	Wisconsin	Eden Prairie, Minn.	FA-23

HEAD COACH: DENNIS ALLEN. Assistants: Clancy Barone (Tight Ends), Bob Bicknell (Senior Offensive Assistant), Kodi Burns (Wide Receiver Carberry (Assistant Offensive Line), Pete Carmichael (Offensive Coordinator), Ronald Curry (Passing Game Coordinator)Quarterbacks), Jahri Eva (Offensive Assistant), Phil Galiano (Assistant Special Teams), Matt Giordano (Defensive Assistant), Peter Giunta (Senior Defensive Assistant), Tor Grantham (Defensive Line), Adam Gristic (Defensive Assistant), Michael Hodges (Linebackers), Doug Marrone (Offensive Line), Mike Martinez to the Head Coach), Kevin Petry (Offensive Assistant), Darren Rizzi (Assistant Head Coach)/Special Teams Coordinator), Marcus Robertson (Seco Joel Thomas (Running Backs), Jordan Traylor (Offensive Assistant), D.J. Williams (Offensive Assistant), Joe Woods (Defensive Coordinator), Bri (Pass Rush Specialist).

#### New Orleans Saints Unofficial Depth Chart (as of 12/18/23)

#### **OFFENSE**

WR	22 Rashid Shaheed	17 <u>A.T. Perry</u>		
LT	75 Andrus Peat	70 Trevor Penning	67 Landon Young	
LG	74 James Hurst			
С	78 Erik McCoy	73 Max Garcia		
RG	51 Cesar Ruiz			
RT	71 Ryan Ramczyk	67 Landon Young		
TE	83 Juwan Johnson	87 Foster Moreau	80 Jimmy Graham	
WR	12 Chris Olave	18 Keith Kirkwood	5 Lynn Bowden Jr.	
QB	4 Derek Carr	2 Jameis Winston	7 Taysom Hill	3 <u>Jake Haener</u>
RB	41 Alvin Kamara	21 Jamaal Williams	25 <u>Kendre Miller</u>	
FB	46 Adam Prentice			
DEFENSE				
RDE	96 Carl Granderson	55 <u>Isaiah Foskey</u>	91 Kyle Phillips	
DT	99 Khalen Saunders	54 P.J. Mustipher		
DT	93 Nathan Shepherd	90 <u>Bryan Bresee</u>		
LDE	94 Cameron Jordan	92 Tanoh Kpassagnon		
WILL	20 Pete Werner	45 Nephi Sewell		
MLB	56 Demario Davis	52 D'Marco Jackson	59 Monty Rice	
SAM	53 Zack Baun	42 Ty Summers		
LCB	29 Paulson Adebo	11 Cameron Dantzler Sr.		
SS	31 <u>Jordan Howden</u>	48 J.T. Gray	24 Johnathan Abram	
FS	32 Tyrann Mathieu	28 Lonnie Johnson Jr.	0 Ugo Amadi	
RCB	27 Isaac Yiadom	1 Alontae Taylor		
SPECIAL TE	AMS			
В	20 Lou Hadlay			

P	39 Lou Hedley
K	19 Blake Grupe
KO	19 Blake Grupe
LS	49 Zach Wood
Н	39 Lou Hedley
PR	22 Rashid Shaheed
KR	22 Rashid Shaheed

2023 NATIONAL	FOOTB	ALL LE	AGUE	•						
NEW ORLEANS SAIN		, LOST 7								RUSHING
DATE	RESULT		OPP				Т	IME/AT		Kamara
W1- 9/10	W 16-15		TENI						70,024	Hill
W2- 9/18	W 20-17		at Ca						72,709	Williams
W3- 9/24	L 17-18		at Gr		-				78,043	Miller
W4- 10/1	L 9-26		TAM						70,003	Jones (TM)
W5- 10/8	W 34-0				ngland				64,628	Carr
W6- 10/15	L 13-20		at Ho						71,810	Bowden
W7- 10/19	L 24-31				NVILLE				70,009	Shaheed
W8- 10/29	W 38-27		at Inc						55,427	Prentice
W9- 11/5	W 24-17		CHIC						70,006	Robinson (LG)
W10- 11/12	L 19-27		at Mi						66,933	Winston
W12- 11/26	L 15-24		at Atl						70,166	TEAM
W13- 12/3	L 28-33		DETI						70,003	OPPONENTS
W14- 12/10	W 28-6		CAR			ITC			70,009	RECEVING
W15- 12/17	W 24-6				RK GIAN				70,038	Olave
W16- 12/21			at Lo	s An	geles Ra	ams		8:15	pm ET	Shaheed
W17- 12/31			at Ta	mpa	Bay			1:00	pm ET	Thomas
W18- 1/7			ATLA	ATA	١			10:00	am ET	Kamara
TEAM TOTALS						EAM		OPPON		Hill
FIRST DOWNS						272		0 0	250	J. Johnson
Passing						157			128	Moreau
Rushing						92			92	Perry
Penalty						23			30	Miller
3rd Downs				75	-196 (38		6	8-195 (3		Bowden
4th Downs					- 196 (36 8-15 (53	,	0	o- 195 (3 9-23 (3	,	Graham
AVG. POSSESSION P	DED SO MINI	2		,		0:59		9-23 (C	29:01	Williams
TOTAL NET YARDS	LIX OU WIIIN	3				4683			4366	Kirkwood
Avg. Per Game						34.5			311.9	Jones (TM)
Total Plays					J	927			877	Prentice
Avg. Per Play						5.1			5.0	Robinson (LG)
NET YARDS RUSHING	G					1445			1770	TEAM
Avg. Per Game	G					03.2			126.4	OPPONENTS
Attempts					'	394			390	INTERCEPTIONS
NET YARDS PASSING	2					3238			2596	Adebo
	3					31.3			185.4	Mathieu
Avg. Per Game Sacks/Yards Lost						/196			30/217	Maye
								•		Baun
Gross Yards				222		3434	26	0 457 (5	2813	L. Johnson
Att-Comp				332-	-504 (65	.9%) 10	20.	2-457 (5	14	Lattimore
Had Intercepted					62			6		Werner
PUNTS/AVERAGE	_					42.9			1/45.6	Yiadom
PUNTS/NET AVERAG	E					39.6			1/39.6	TEAM
PENALTIES/YARDS					85	780		8	36/637	OPPONENTS
FUMBLES/LOST						11/7			13/8	PUNTING
TOUCHDOWNS						33			27	Hedley
Rushing						11			9	TEAM
Passing						19			16	OPPONENTS
Returns			_			3	<u> </u>		2	PUNT RETURNS
SCORE BY PERIOD			Q1		Q2	Q3	Q4	OT	TOT	Shaheed
TEAM			60		84	74	91	0	309	Bowden
OPPONENTS			71	1	94	25	77	0	267	TEAM
		LOUCHDO			V-514					OPPONENTS
SCORING	TOT	RU	PA	RT	XPK	XP2	FG	SAF	PTS	KICKOFF RETURNS
Grupe	0	0	0	0	30/30	0	25/32	0	105	Shaheed
Kamara	6	5	1	0	0/0	3	0/0	0	42	Bowden
Hill	5	4	1	0	0/0	0	0/0	0	30	Hill
Graham	4	0	4	0	0/0	0	0/0	0	24	TEAM
Olave	4	0	4	0	0/0	0	0/0	0	24	OPPONENTS
Shaheed	4	0	3	1	0/0	0	0/0	0	24	FIELD GOALS
J. Johnson	2	0	2	0	0/0	0	0/0	0	12	Grupe
Jones (TM)	2	2	0	0	0/0	0	0/0	0	12	Seibert (LG)
Jackson	1	0	0	1	0/0	0	0/0	0	6	TEAM
Kirkwood	1	0	1	0	0/0	0	0/0	0	6	OPPONENTS
Mathieu	1	0	0	1	0/0	0	0/0	0	6	FIELD GOAL ATTEMPTS
Moreau	1	0	1	0	0/0	0	0/0	0	6	Grupe: W1-26G,33G,52G
Perry	1	0	1	0	0/0	0	0/0	0	6	W6-52N,48G,45G,29N; W
Thomas	1	0	1	0	0/0	0	0/0	0	6	25G,52G,41G,45G,39G,5
Seibert (LG)	0	0	0	0	1/1	0	1/1	0	4	Seibert (LG): W2-34G
Defensive 2-Pt Runbac	ck: TM-0	; OPP- 0								TEAM: W1-26G,33G,52G
Safety On Try After TD	): TM-0	; OPP- 0								W6-52N,48G,45G,29N; W
TEAM	33	11	19	3	30/30	3-3	25/32	0	309	25G,52G,41G,45G,39G,5 OPPONENTS: W1-50G,2
ODDONENTS	27	0	16	2	22/22	2.4	26/20	0	267	OI 1 OINLIN 13. W 1-30G,2

TEAM 33 11 19 3 30/30 3-3 25/32 0 30 OPPONENTS 27 9 16 2 23/23 2-4 26/30 0 20 SACKS

SACKS

Granderson- 7.5; D. Davis- 6.5; Bresee- 3.5; Kpassagnon- 3.5; Jordan- 2.0; Shepherd- 2.0; Baun- 1.0; Howden- 1.0; Maye- 1.0; Taylor- 1.0; Foskey- 0.5; Werner- 0.5; TM- 30.0; OPP- 29.0

FUMBLES/LOST

Carr- 6/3; Baun- 1/1; Hill- 1/1; Prentice- 1/1; Shaheed- 1/1; Williams- 1/0; TM- 11/7; OPP- 13/8

ND   Kamara	Mamara									
Hill	Hill		RUSHING		AT.	Г	YDS	AVG	LONG	TD
Williams	Williams	ND	Kamara		16	1	630	3.9	17	5
Miller   28	Mailler	024	Hill		7	1	347	4.9	21	4
003 Jones (TM) 21 70 3.3 19 10 1888 28 Carr 26 35 1.3 10 10 1898 28 Carr 27 29 1 17 20 20 2 19 20 20 20 20 20 20 20 20 20 20 20 20 20	1003	709	Williams		7	1	214	3.0	12	0
Carr	228	043	Miller		28	3	83	3.0	10	0
Blowden	Bowden	003	Jones (TM)		2	1	70	3.3	19	2
Shaheed   6   33   5.5   12   12   12   12   12   13   13   13	Shaheed	328	Carr		20	3	35	1.3	10	0
Shaheed   6   33   5.5   12	Shaheed	310	Bowden			4	34	8.5	29	0
Prentice	Prentice									0
Robinson (LG)	Montage   Mont									0
Winston	Minston									0
TEAM	TEAM		` '							0
OPPONENTS   390   1770   4.5   48   48   48   49   49   49   49   49	OPPONENTS   390   1770   4.5   48   48   48   48   49   48   48   49   48   48									
RECEVING	RECEVING		· <del></del> ····							9
Olave	Jane									
ET Shaheed 36 570 15.8 58k 51  Thomas 39 448 11.5 31  Thomas 68 446 6.6 25  Hill 27 233 8.6 36  Moreau 18 64 9.1 23  Moreau 18 64 9.1 23  Moreau 18 64 9.1 23  Miller 9 111 12.3 33  Moreau 18 64 9.1 23  Miller 9 111 12.3 33  Miller 9 111 12.3 30  Miller 9 111 12.3 33  Miller 9 111 12.3 30  Miller 9 111 12.0 10  Miller 9 111 12.0	Shaheed   36   570   15.8   58k									
Thomas	Thomas									4
Kamara	Kamara	ΕI								3
Fig.	ET Hill 27 233 8.6 36 125 126	ET								1
Johnson   22   190   8.6   27   27   27   27   28   27   28   28	Johnson   22   190   8.6   27	ET								1
250   Moreau	Moreau									1
Moreau	Moreau   18									2
92 Miller 9 111 12.3 33 1 1 1 1 1 1 1 1 1 1 1 1 1 1 1 1 1	Miller   9									1
Seminary	Seminary		•							1
Strong   Street   S	1966   1972   1972   1973   1974   1975									C
			Bowden					8.0		C
Williams	Williams	,			(	3	39	6.5	12	4
NIRWOOD	All	,	Williams		10	)	36	3.6	8	C
1.19   Prentice	1.9 Prentice		Kirkwood			4	28	7.0	13	1
1.9   Prentice	1.9   Prentice	366	Jones (TM)			4	21	5.3	10	C
Robinson (LG)	TEAM	1.9				1	5	5.0	5	C
TEAM 332 3434 10.3 58t 11: OPPONENTS 262 2813 10.7 48 11: OPPONENTS 10262 2813 10.7 48 11: OPPONENTS 1NT YDS AVG LONG TE Mathieu 3 48 16.0 27; Maye 2 5 5 2.5 5 5 11:  Maye 2 5 5 2.5 5 5 11:  L Johnson 1 1 10 10.0 10 10 10:  L Johnson 1 0 0.0 0 0 0 10:  Werner 1 0 0.0 0 0 0 0 10:  Yadom 1 0 0.0 0 0 0 0 10:  TEAM 14 95 6.8 27; OPPONENTS 10 160 16.0 92t 11:  Hedley 63 2702 42.9 39.6 4 26 62 0  PUNTING TOT YDS AVG NAV TB IN20 LONG BLF Hedley 63 2702 42.9 39.6 4 26 62 0  OPPONENTS 61 2783 45.6 39.6 1 26 63 0  OPPONENTS 61 2783 45.6 39.6 1 26 63 0  PUNTRETURNS RET FC YDS AVG LONG TE Shaheed 21 22 294 14.0 76t OPPONENTS 25 21 130 52 14 0  OPPONENTS 11 222 20.2 24 0  OPPONENTS 00 00 00 00 00 00 00 00 00 00 00 00 00	TEAM 332 3434 10.3 58t 11 OPPONENTS 262 2813 10.7 48 11 OPPONENTS INT YDS AVG LONG TI Adebo 4 32 8.0 27 Mathieu 3 48 16.0 27t Maye 2 5 5 2.5 5 Maye 2 5 5 2.5 5 Maye 1 1 10 10.0 10 Mayer 1 1 10 10.0 10 Mayer 1 1 0 0.0 0 0 Mathieu 1 0 0.0 0 0 0 0 Mathieu 1 0 0 0.0 0 0 0 Mathieu 1 0 0.0 0 0 0 0 Mathieu 1 0 0 0.0 0 0 Mathieu 1 0 0 0.0 0 0 Mathieu 1 0 0 0.0 0 0 0 Mathieu 1 0 0 0.0 0 Mathieu 1 0 0 0.0 0 0 Mathieu 1 0 0 0.0 0 Mathieu 1 0 0 0	377								C
770 OPPONENTS 262 2813 10.7 48 10 304 Alebo	OPPONENTS   262   2813   10.7   48   10.8	5.0	· ·							19
INTERCEPTIONS	INTERCEPTIONS	770								16
Adebo	Adebo	6.4								
Mathieu	Mathieu 3 48 16.0 27t Maye 2 5 2.5 5  Baun 1 10 10.0 10  Lattimore 1 0 0.0 0 0  Merner 1 0 0 0.0 0  Merner 1 0 0 0	390								0
Maye	5.4 Maye 2 5 5 2.5 5 1 1 1 1 1 1 1 1 1 1 1 1 1 1 1 1 1 1	596								1
Baun 1 1 10 10.0 10 10 10 10 10 10 10 10 10 10 10 10 10	Baun	5.4								
Balli Johnson 1 0 0.0 0 0 0 0 0 0 0 0 0 0 0 0 0 0 0 0	Bauli	217	•							0
1	Lattimore 1 0 0.0 0 0 1 1 1 1 1 1 1 1 1 1 1 1 1 1									0
Lattinide  Verner  1 0 0.0 0 0  15.6 Yiadom  1 0 0.0 0 0  16.6 TEAM  14 95 6.8 27t  3/8 PUNTING  TOT YDS AVG NAV TB IN20 LONG BLV  9 TEAM  63 2702 42.9 39.6 4 26 62 0  9 TEAM  63 2702 42.9 39.6 4 26 62 0  16 OPPONENTS  61 2783 45.6 39.6 1 26 63 0  17 COT Shaheed  2 PUNT RETURNS  RET FC YDS AVG LONG  10 Shaheed  21 22 294 14.0 76t  10 OPPONENTS  10 153 7.6 16 0  10 OPPONENTS  10 153 7.6 16 0  10 OPPONENTS  11 53 7.6 16 0  10 OPPONENTS  11 53 7.6 16 0  10 OPPONENTS  11 1 22 29.4 14.0 76t  11 Shaheed  12 1 22 294 14.0 76t  13 0PPONENTS  14 28 23 347 12.4 76t  15 OPPONENTS  16 16 343 21.4 28 0  17 EAM  18 Shaheed  19 TEAM  10 343 21.4 28 0  10 OPPONENTS  10 1 1 1 1 1 1 1 1 1 1 1 1 1 1 1 1 1 1	Lattinio									0
Welfiel	Wellie	,								0
1 TEAM 14 95 6.8 27t 10 POPONENTS 10 160 16.0 92t 11 10 160 16.0 92t 12 Hedley 63 2702 42.9 39.6 4 26 62 62 62 63 63 64 26 62 63 64 26 62 62 63 64 26 62 64 26 62 64 26 26 26 26 26 26 26 26 26 26 26 26 26	1 Haddiii 1									0
037 OPPONENTS 10 160 16.0 92t : 10 160 16.0 92t	10 160 16.0 92t  PUNTING TOT YDS AVG NAV TB IN20 LONG BLI Hedley 63 2702 42.9 39.6 4 26 62  PERM 63 2702 42.9 39.6 4 26 62  PUNT RETURNS RET FC YDS AVG LONG TI Shaheed 21 22 294 14.0 76t  Bowden 7 1 53 7.6 16  TEAM 28 23 347 12.4 76t  OPPONENTS 25 21 130 5.2 14  KICKOFF RETURNS RET YDS AVG LONG TI Shaheed 16 343 21.4 28  Bowden 3 64 21.3 28  Hill 1 1 18 18.0 18  HILL WILL SAME 11 22 20.2 24  FIELD GOALS <20 20.29 30.39 40.49 50+ TO  Grupe 0/0 7/9 5/5 7/9 6/9 25/3  Seibert (LG) 0/0 0/0 1/1 0/0 0/0 1/  TEAM 0/0 7/9 5/5 7/9 6/9 25/3  OPPONENTS 0/0 8/8 7/7 6/9 5/6 26/3  FIELD GOAL ATTEMPTS  Grupe: W1-26G,33G,52G; W2-28G,23G; W3-25G,46N; W4-37G,32G,44G; W5-54G,53G; W6-52N,48G,45G,29N; W7-51N,23G,35G,42G; W8-27G; W9-55G,47N; W10-48G; W12-25G,52G,41G,45G,39G,54N; W14-29N; W15-50G  Seibert (LG): W2-34G  TEAM: W1-26G,33G,52G; W2-28G,23G; W3-25G,46N; W4-37G,32G,44G; W5-54G,53G; W6-52N,48G,45G,29N; W7-51N,23G,35G,42G; W8-27G; W9-55G,47N; W10-48G; W12-25G,52G,41G,45G,39G,54N; W14-29N; W15-50G  Seibert (LG): W2-34G  TEAM: W1-26G,33G,52G; W2-28G,23G; W3-25G,46N; W4-37G,32G,44G; W5-54G,53G; W6-52N,48G,45G,29N; W7-51N,23G,35G,42G; W8-27G; W9-55G,47N; W10-48G; W12-25G,52G,41G,45G,39G,54N; W14-29N; W15-50G; W16-; W17-; W18-  OPPONENTS: W1-500,27G,31G,45G,29G; W2-52G,54G,36G; W3-38G; W4-51G,28G; W5-48N; W6-24G,22G; W7-43G; W8-27G; W9-55G,47N; W10-48G; W12-25G,52G,41G,45G,39G,54N; W14-29N; W15-50G; W16-; W17-; W18-  OPPONENTS: W1-500,27G,31G,45G,29G; W2-52G,54G,36G; W3-38G; W4-51G,28G; W5-48N; W6-24G,22G; W7-43G; W8-27G; W9-55G,47N; W10-48G; W12-25G,52G,41G,45G,39G,54N; W14-29N; W15-50G; W16-; W17-; W18-									0
10	OFFONENTS   10   10.0   921									1
PONTING 101 103 AVG NAV 18 INVECTION BET 105 AVG NAV 105 A	27 Hedley 63 2702 42.9 39.6 4 26 62 9 TEAM 63 2702 42.9 39.6 4 26 62 16 OPPONENTS 61 2783 45.6 39.6 1 26 63 17 Shaheed 21 22 294 14.0 76t 18 Bowden 7 1 53 7.6 16 18 COPPONENTS 28 23 347 12.4 76t 19 OPPONENTS 25 21 130 5.2 14 10 OPPONENTS 25 21 130 5.2 14 11 Shaheed 16 343 21.4 28 11 Bowden 3 64 21.3 28 12 FIELD GOALS 20 20-29 30-39 40-49 50+ TO 12 Grupe 0/0 7/9 5/5 7/9 6/9 25/3 12 Seibert (LG) 0/0 0/0 1/1 0/0 0/0 1/1 12 EAM 0/0 7/9 5/5 7/9 6/9 25/3 13 FIELD GOAL ATTEMPTS 14 Grupe: W1-26G,33G,52G; W2-28G,23G; W3-25G,46N; W4-37G,32G,44G; W5-54G,53G; W6-52N,48G,45G,29N; W7-51N,23G,35G,42G; W8-27G; W9-55G,47N; W10-48G; W12-25G,52G,41G,45G,39G,54N; W14-29N; W15-50G 267 TEAM: W1-26G,33G,52G; W2-28G,23G; W3-25G,46N; W4-37G,32G,44G; W5-54G,53G; W6-52N,48G,45G,29N; W7-51N,23G,35G,42G; W8-27G; W9-55G,47N; W10-48G; W12-25G,52G,41G,45G,39G,54N; W14-29N; W15-50G 267 TEAM: W1-26G,33G,52G; W2-28G,23G; W3-25G,46N; W4-37G,32G,44G; W5-54G,53G; W6-52N,48G,45G,29N; W7-51N,23G,35G,42G; W8-27G; W9-55G,47N; W10-48G; W12-25G,52G,41G,45G,39G,54N; W14-29N; W15-50G 267 TEAM: W1-26G,33G,52G; W2-28G,23G; W3-25G,46N; W4-37G,32G,44G; W5-54G,53G; W6-52N,48G,45G,29N; W7-51N,23G,35G,42G; W8-27G; W9-55G,47N; W10-48G; W12-25G,52G,41G,45G,39G,54N; W14-29N; W15-50G 267 TEAM: W1-26G,33G,52G; W2-28G,23G; W3-25G,46N; W4-37G,32G,44G; W5-54G,53G; W6-52N,48G,45G,29N; W7-51N,23G,35G,42G; W8-27G; W9-55G,47N; W10-48G; W12-25G,52G,41G,45G,39G,54N; W14-29N; W15-50G 267 TEAM: W1-26G,33G,52G; W2-28G,23G; W3-25G,46N; W4-37G,32G,44G; W5-54G,53G; W6-52N,48G,45G,29N; W7-51N,23G,35G,42G; W8-27G; W9-55G,47N; W10-48G; W12-25G,52G,41G,45G,39G,54N; W13-29N; W15-50G 267 TEAM: W1-26G,33G,52G; W2-28G,23G; W3-25G,46N; W4-37G,32G,44G; W5-54G,53G; W6-52N,48G,45G,29N; W7-51N,23G,35G,42G; W8-27G; W9-55G,47N; W10-48G; W12-25G,52G,41G,45G,39G,54N; W13-29N; W15-50G,54G,54G; W3-27G; W3-25G,44G; W5-54G,53G; W3-26G,32G; W3-26G,32G; W3-25G,54G; W3-27G; W3-25G,54N; W12-39G; W13-26G,32G; W14-47G,									2
TEAM 63 2702 42.9 39.6 4 26 62 0 OPPONENTS 61 2783 45.6 39.6 1 26 63 0 PUNT RETURNS RET FC YDS AVG LONG TI Shaheed 21 22 294 14.0 76t Bowden 7 1 53 7.6 16 0 OPPONENTS 25 21 130 5.2 14 0 OPPONENTS 16 343 21.4 28 0 OPPONENTS 16 343 21.4 28 0 OPPONENTS 17 1 1 1 1 1 1 1 1 1 1 1 1 1 1 1 1 1 1	9 TEAM 63 2702 42.9 39.6 4 26 62 OPPONENTS 61 2783 45.6 39.6 1 26 63  PUNT RETURNS RET FC YDS AVG LONG TI Shaheed 21 22 294 14.0 76t Bowden 7 1 53 7.6 16 OPPONENTS 25 21 130 5.2 14  PUNT RETURNS RET YDS AVG LONG TI Shaheed 21 22 294 14.0 76t OPPONENTS 25 21 130 5.2 14  PUNT RETURNS RET YDS AVG LONG TI SHAM 28 23 347 12.4 76t OPPONENTS 25 21 130 5.2 14  PUNT RETURNS RET YDS AVG LONG TI SHAM 28 23 347 12.4 28  PUNT RETURNS RET YDS AVG LONG TI SHAM 28 23 347 12.4 76t OPPONENTS 25 21 130 5.2 14  PUNT RETURNS RET YDS AVG LONG TI SHAM 20 425 21.3 28  BOWDER 3 64 21.3 28  BOWDER 3 64 21.3 28  BOWDER 3 64 21.3 28  FIELD GOALS 20 20-29 30-39 40-49 50+ TO GRUPE O/O 7/9 5/5 7/9 6/9 25/3  COPPONENTS 0/O 8/8 7/7 6/9 5/6 26/3  FIELD GOAL ATTEMPTS  GRUPE W1-26G,33G,52G; W2-28G,23G; W3-25G,46N; W4-37G,32G,44G; W5-54G,53G; W6-52N,48G,45G,29N; W7-51N,23G,35G,42G; W8-27G; W9-55G,47N; W10-48G; W12-25G,52G,41G,45G,39G,54N; W14-29N; W15-50G  Seibert (LG): W2-34G  TEAM: W1-26G,33G,52G; W2-28G,23G; W3-25G,46N; W4-37G,32G,44G; W5-54G,53G; W6-52N,48G,45G,29N; W7-51N,23G,35G,42G; W8-27G; W9-55G,47N; W10-48G; W12-25G,52G,41G,45G,39G,54N; W14-29N; W15-50G  Seibert (LG): W2-34G  TEAM: W1-26G,33G,52G; W2-28G,23G; W3-25G,46N; W4-37G,32G,44G; W5-54G,53G; W6-52N,48G,45G,29N; W7-51N,23G,35G,42G; W8-27G; W9-55G,47N; W10-48G; W12-25G,52G,41G,45G,39G,54N; W14-29N; W15-50G  Seibert (LG): W2-34G  TEAM: W1-26G,33G,52G; W2-28G,23G; W3-25G,46N; W4-37G,32G,44G; W5-54G,53G; W6-52N,48G,45G,39G,54N; W14-29N; W15-50G  Seibert (LG): W2-34G  TEAM: W1-26G,33G,52G; W2-28G,23G; W3-25G,46N; W4-37G,32G,44G; W5-54G,53G; W6-52N,48G,45G,39G,54N; W14-29N; W15-50G  Seibert (LG): W2-34G  TEAM: W1-26G,33G,52G; W2-28G,23G; W3-25G,46N; W4-37G,32G,44G; W5-54G,53G; W6-52N,48G,45G,39G,54N; W13-39G; W3-55G,54G,36G; W3-38G; W4-51G,28G; W5-48N; W6-24G,22G; W7-43G; W8-20G,42G; W9-40N,31G; W10-40G,33G,54N; W12-39G; W13-26G,32G; W14-47G,29G,41N; W15-56G,40G; W16-; W17-; W18-									BLK
16 OPPONENTS 61 2783 45.6 39.6 1 26 63 (OPPONENTS) 61 2783 45.6 39.6 1 26 63 (OPPONENTS) RET FC YDS AVG LONG TO Shaheed 21 22 294 14.0 76t Bowden 7 1 53 7.6 16 (OPPONENTS) 25 21 130 5.2 14 (OPPONENTS) 16 343 21.4 28 (OPPONENTS) 16 343 21.4 28 (OPPONENTS) 17 1 18 18.0 18 (OPPONENTS) 18 18 18.0 18 (OPPONENTS) 19 18 18 18.0 18 (OPPONENTS) 11 222 20.2 24 (OP	16 OPPONENTS 61 2783 45.6 39.6 1 26 63 2 PUNT RETURNS RET FC YDS AVG LONG TI 309 Bowden 7 1 53 7.6 16 309 TEAM 28 23 347 12.4 76t OPPONENTS 25 21 130 5.2 14  VICKOFF RETURNS RET YDS AVG LONG TI 505 Shaheed 16 343 21.4 28 506 Bowden 3 64 21.3 28 507 Bowden 3 64 21.3 28 508 Hill 1 1 18 18.0 18 509 Hill 1 1 18 18.0 18 509 Hill 1 1 18 18.0 18 500 Hill 1 1 1 1 1 1 1 1 1 1 1 1 1 1 1 1 1 1		-							0
PUNT RETURNS RET FC YDS AVG LONG TI Shaheed 21 22 294 14.0 76t  Shaheed 7 1 53 7.6 16  PTS KICKOFF RETURNS RET YDS AVG LONG TI Shaheed 16 343 21.4 28  Bowden 7 1 1 53 7.6 16  OPPONENTS 25 21 130 5.2 14  (ICKOFF RETURNS RET YDS AVG LONG TI Shaheed 16 343 21.4 28  Bowden 3 64 21.3 28  Hill 1 1 18 18.0 18  TEAM 20 425 21.3 28  OPPONENTS 11 222 20.2 24  OPPONENTS 11 222 20.2 24  FIELD GOALS <20 20-29 30-39 40-49 50+ TO  Grupe 0/0 7/9 5/5 7/9 6/9 25/3:  Seibert (LG) 0/0 0/0 1/1 0/0 0/0 1/  TEAM 0/0 7/9 5/5 7/9 6/9 25/3:  Seibert (LG) 0/0 8/8 7/7 6/9 5/6 26/3  FIELD GOAL ATTEMPTS  Grupe: W1-26G,33G,52G; W2-28G,23G; W3-25G,46N; W4-37G,32G,44G; W5-54G,53G; W6-52N,48G,45G,29N; W7-51N,23G,35G,42G; W8-27G; W9-55G,47N; W10-48G; W12-25G,52G,41G,45G,39G,54N; W14-29N; W15-50G  Seibert (LG): W2-34G  TEAM: W1-26G,33G,52G; W2-28G,23G; W3-25G,46N; W4-37G,32G,44G; W5-54G,53G; W6-52N,48G,45G,29N; W7-51N,23G,35G,42G; W8-27G; W9-55G,47N; W10-48G; W12-25G,52G,41G,45G,39G,54N; W14-29N; W15-50G  Seibert (LG): W2-34G  TEAM: W1-26G,33G,52G; W2-28G,23G; W3-25G,46N; W4-37G,32G,44G; W5-54G,53G; W6-52N,48G,45G,29N; W7-51N,23G,35G,42G; W8-27G; W9-55G,47N; W10-48G; W12-25G,52G,41G,45G,39G,54N; W13-; W14-29N; W15-50G; W16-; W17-; W18-  OPPONENTS: W1-50G,27G,31G,45G,29G; W2-52G,54G,36G; W3-38G; W4-51G,28G; W5-48N; W6-24G,22G; W7-43G; W8-20G,42G; W9-40N,31G; W10-40G,33G,54N; W12-39G; W13-26G,32G; W14-47G,29G,41N; W15-56G,40G; W16-; W17-; W18-  TEAM: W6-24G,22G; W7-43G; W8-20G,42G; W9-40N,31G; W10-40G,33G,54N; W12-39G; W13-26G,32G; W14-47G,29G,41N; W15-56G,40G; W16-; W17-; W18-	PUNT RETURNS RET FC YDS AVG LONG TI Shaheed 21 22 294 14.0 76t Bowden 7 1 53 7.6 16 TEAM 28 23 347 12.4 76t OPPONENTS 25 21 130 5.2 14 KICKOFF RETURNS RET YDS AVG LONG TI Shaheed 16 343 21.4 28 Bowden 3 64 21.3 28 Bowden 3 64 21.3 28 Hill 1 1 18 18.0 18 TEAM 20 425 21.3 28 OPPONENTS 11 222 20.2 24 FIELD GOALS <20 20-29 30-39 40-49 50+ TO Grupe 0/0 7/9 5/5 7/9 6/9 25/3 Seibert (LG) 0/0 0/0 1/1 0/0 0/0 1/ TEAM 0/0 7/9 5/5 7/9 6/9 25/3 OPPONENTS 0/0 8/8 7/7 6/9 5/6 26/3 FIELD GOAL ATTEMPTS Grupe: W1-26G,33G,52G; W2-28G,23G; W3-25G,46N; W4-37G,32G,44G; W5-54G,53G; W6-52N,48G,45G,29N; W7-51N,23G,35G,42G; W8-27G; W9-55G,47N; W10-48G; W12-25G,52G,41G,45G,39G,54N; W14-29N; W15-50G Seibert (LG): W2-34G TEAM: W1-26G,33G,52G; W2-28G,23G; W3-25G,46N; W4-37G,32G,44G; W5-54G,53G; W6-52N,48G,45G,29N; W7-51N,23G,35G,42G; W8-27G; W9-55G,47N; W10-48G; W12-25G,52G,41G,45G,39G,54N; W14-29N; W15-50G Seibert (LG): W2-34G TEAM: W1-26G,33G,52G; W2-28G,23G; W3-25G,46N; W4-37G,32G,44G; W5-54G,53G; W6-52N,48G,45G,29N; W7-51N,23G,35G,42G; W8-27G; W9-55G,47N; W10-48G; W12-25G,52G,41G,45G,39G,54N; W13-; W15-50G; W16-; W17-; W18-0PPONENTS: W1-50G,27G,31G,45G,29G; W2-52G,54G,36G; W3-38G; W4-51G,28G; W5-48N; W6-24G,22G; W7-43G; W8-20G,42G; W9-40N,31G; W10-40G,33G,54N; W12-39G; W13-26G,32G; W14-47G,29G,41N; W15-56G,40G; W16-; W17-; W18-0PPONENTS: W1-50G,27G,31G,45G,29G; W9-40N,31G; W10-40G,33G,54N; W12-39G; W13-26G,32G; W14-47G,29G,41N; W15-56G,40G; W16-; W17-; W18-0PPONENTS: W1-50G,27G,31G,45G,29G; W2-52G,54G,36G; W3-38G; W4-51G,28G; W5-48N; W6-24G,22G; W7-43G; W8-20G,42G; W9-40N,31G; W10-40G,33G,54N; W12-39G; W13-26G,32G; W14-47G,29G,41N; W15-56G,40G; W16-; W17-; W18-0PPONENTS: W1-50G,27G,31G,45G,29G; W2-52G,54G,36G; W3-38G; W4-51G,28G; W5-48N; W6-24G,22G; W7-43G; W8-20G,42G; W9-40N,31G; W10-40G,33G,54N; W12-39G; W13-26G,33G; W14-47G,29G,41N; W15-56G,40G; W16-; W17-; W18-0PPONENTS: W15-56G,40G; W16-; W17-; W18-0PPONENTS: W15-56G,40G; W16-; W17-; W18-0PPONENTS: W15-56G,40G; W16-; W17-; W18-0PPONENTS: W15-56G,40G; W15-5 W17-; W18-0PPONENTS: W15		TEAM	63	2702	42.9	39.6		26 62	C
Shaheed 21 22 294 14.0 76t 86wden 7 1 53 7.6 16 6 6 6 6 6 6 6 6 6 6 6 6 6 6 6 6 6	Shaheed 21 22 294 14.0 76t 88wden 7 1 53 7.6 16 8wden 7 1 53 7.6 16 8wden 7 1 53 7.6 16 9PONENTS 25 21 130 5.2 14 9Wden 105 8haheed 16 343 21.4 28 8wden 3 64 21.3 28 9wden 3 64 21.3 28 9wden 3 64 21.3 28 9wden 1 1 8 8wden 1 1 8 8wden 1 8 9Wden 1 1 8 8wden 1 1 8 8wden 1 8 9Wden 1 1 8 8wden 1 8 9Wden 1 1 8 8wden 1 8 9Wden 1 1 8 9Wden 1 1 8 9Wden 1 1 9Wden 1 9Wden 1 1 9Wden 1 9Wde						39.6		26 63	C
State	Standard		PUNT RETURNS	RET	F	;	YDS	AVG	LONG	TD
TEAM 28 23 347 12.4 76t OPPONENTS 25 21 130 5.2 14 6 16 16 16 16 16 16 16 16 16 16 16 16 1	TEAM 28 23 347 12.4 76t  OPPONENTS 25 21 130 5.2 14  KICKOFF RETURNS RET YDS AVG LONG TI  Shaheed 16 343 21.4 28  Bowden 3 64 21.3 28  Hill 1 1 18 18.0 18  TEAM 20 425 21.3 28  OPPONENTS 11 222 20.2 24  FIELD GOALS <20 20-29 30-39 40-49 50+ TO  Grupe 0/0 7/9 5/5 7/9 6/9 25/3  Seibert (LG) 0/0 0/0 1/1 0/0 0/0 1/  TEAM 0/0 7/9 5/5 7/9 6/9 25/3  Seibert Seibe		Shaheed	21	2:	2	294	14.0	76t	1
PTS KICKOFF RETURNS	PTS KICKOFF RETURNS		Bowden	7		1	53	7.6	16	C
KICKOFF RETURNS  RET YDS AVG LONG TI  Shaheed  16 343 21.4 28 0  Bowden  3 64 21.3 28 0  Hill  1 18 18.0 18 0  TEAM  20 425 21.3 28 0  OPPONENTS  11 222 20.2 24 0  FIELD GOALS  Crupe  0/0 7/9 5/5 7/9 6/9 25/3  Seibert (LG)  0/0 0/0 0/0 1/1 0/0 0/0 1/1  TEAM  0/0 7/9 5/5 7/9 6/9 25/3  6 OPPONENTS  0/0 8/8 7/7 6/9 5/6 26/3  FIELD GOAL ATTEMPTS  Grupe: W1-26G,33G,52G; W2-28G,23G; W3-25G,46N; W4-37G,32G,44G; W5-54G,53G; W6-52N,48G,45G,29N; W7-51N,23G,35G,42G; W8-27G; W9-55G,47N; W10-48G; W12-25G,52G,41G,45G,39G,54N; W14-29N; W15-50G  4 Seibert (LG): W2-34G  TEAM: W1-26G,33G,52G; W2-28G,23G; W3-25G,46N; W4-37G,32G,44G; W5-54G,53G; W6-52N,48G,45G,29N; W7-51N,23G,35G,42G; W8-27G; W9-55G,47N; W10-48G; W12-25G,52G,41G,45G,39G,54N; W14-29N; W15-50G  4 Seibert (LG): W2-34G  TEAM: W1-26G,33G,52G; W2-28G,23G; W3-25G,46N; W4-37G,32G,44G; W5-54G,53G; W6-52N,48G,45G,29N; W7-51N,23G,35G,42G; W8-27G; W9-55G,47N; W10-48G; W12-25G,52G,41G,45G,39G,54N; W13-3F,00PONENTS: W1-50G,27G,31G,45G,29G; W2-52G,54G,36G; W3-38G; W4-51G,28G; W5-48N; W6-24G,22G; W7-43G; W8-20G,42G; W9-40N,31G; W10-40G,33G,54N; W12-39G; W13-26G,32G; W14-47G,29G,41N; W15-56G,40G; W16-; W17-; W18-  OPPONENTS: W1-47G,29G,41N; W15-56G,40G; W16-; W17-; W18-  OPPONENTS: W1-47G,29G,41N; W15-56G,40G; W16-; W17-; W18-	KICKOFF RETURNS RET YDS AVG LONG TI Shaheed 16 343 21.4 28 Bowden 3 64 21.3 28 Hill 1 1 18 18.0 18 TEAM 20 425 21.3 28 OPPONENTS 11 222 20.2 24 FIELD GOALS <20 20-29 30-39 40-49 50+ TO Grupe 0/0 7/9 5/5 7/9 6/9 25/3 Seibert (LG) 0/0 0/0 1/1 0/0 0/0 1/ TEAM 0/0 7/9 5/5 7/9 6/9 25/3 Seibert (LG) 0/0 8/8 7/7 6/9 5/6 26/3 FIELD GOAL ATTEMPTS Grupe: W1-26G,33G,52G; W2-28G,23G; W3-25G,46N; W4-37G,32G,44G; W5-54G,53G; W6-52N,48G,45G,29N; W7-51N,23G,35G,42G; W8-27G; W9-55G,47N; W10-48G; W12-25G,52G,41G,45G,39G,54N; W14-29N; W15-50G Seibert (LG): W2-34G TEAM: W1-26G,33G,52G; W2-28G,23G; W3-25G,46N; W4-37G,32G,44G; W5-54G,53G; W6-52N,48G,45G,29N; W7-51N,23G,35G,42G; W8-27G; W9-55G,47N; W10-48G; W12-25G,52G,41G,45G,39G,54N; W14-29N; W15-50G Seibert (LG): W2-34G TEAM: W1-26G,33G,52G; W2-28G,23G; W3-25G,46N; W4-37G,32G,44G; W5-54G,53G; W6-52N,48G,45G,29N; W7-51N,23G,35G,42G; W8-27G; W9-55G,47N; W10-48G; W12-25G,52G,41G,45G,39G,54N; W13-37G,32G,44G; W5-54G,53G; W6-52N,48G,45G,29N; W7-51N,23G,35G,42G; W8-27G; W9-55G,47N; W10-48G; W12-25G,52G,41G,45G,39G,54N; W13-3H-29N; W15-50G; W16-; W17-; W18-0PPONENTS: W1-50G,27G,31G,45G,29G; W2-52G,54G,36G; W3-38G; W4-51G,28G; W5-48N; W6-24G,22G; W7-43G; W8-20G,42G; W9-40N,31G; W10-40G,33G,54N; W12-39G; W13-26G,32G; W14-47G,29G,41N; W15-56G,40G; W16-; W17-; W18-	267	TEAM	28	2	3	347	12.4	76t	1
North Returns Ret 16 343 21.4 28 64	Non-Freithins Rei 105 Ave Long 11  Shaheed 16 343 21.4 28  Bowden 3 64 21.3 28  Hill 1 1 18 18.0 18  TEAM 20 425 21.3 28  OPPONENTS 11 222 20.2 24  FIELD GOALS <20 20-29 30-39 40-49 50+ TO  Grupe 0/0 7/9 5/5 7/9 6/9 25/3  Seibert (LG) 0/0 0/0 1/1 0/0 0/0 1/  TEAM 0/0 7/9 5/5 7/9 6/9 25/3  Seibert (LG) 0/0 0/0 1/1 0/0 0/0 1/  TEAM 0/0 7/9 5/5 7/9 6/9 25/3  OPPONENTS 0/0 8/8 7/7 6/9 5/6 26/3  FIELD GOAL ATTEMPTS  Grupe: W1-26G,33G,52G; W2-28G,23G; W3-25G,46N; W4-37G,32G,44G; W5-54G,53G; W6-52N,48G,45G,29N; W7-51N,23G,35G,42G; W8-27G; W9-55G,47N; W10-48G; W12-25G,52G,41G,45G,39G,54N; W14-29N; W15-50G  Seibert (LG): W2-34G  TEAM: W1-26G,33G,52G; W2-28G,23G; W3-25G,46N; W4-37G,32G,44G; W5-54G,53G; W6-52N,48G,45G,29N; W7-51N,23G,35G,42G; W8-27G; W9-55G,47N; W10-48G; W12-25G,52G,41G,45G,39G,54N; W14-29N; W15-50G; W16-; W17-; W18-0PPONENTS: W1-50G,27G,31G,45G,29G; W2-52G,54G,36G; W3-38G; W4-51G,28G; W5-48N; W6-24G,22G; W7-43G; W8-20G,42G; W9-40N,31G; W10-40G,33G,54N; W12-39G; W13-26G,32G; W14-47G,29G,41N; W15-56G,40G; W16-; W17-; W18-		OPPONENTS	25	2	1	130	5.2	14	0
42 Bowden 3 64 21.3 28 64 21.3 28 64 21.3 28 64 21.3 28 64 21.3 28 64 21.3 28 64 21.3 28 64 21.3 28 64 21.3 28 64 21.3 28 64 21.3 28 64 21.3 28 65 21.3 28	42 Bowden 3 64 21.3 28  30 Hill 1 1 18 18.0 18  24 TEAM 20 425 21.3 28  25 OPPONENTS 11 222 20.2 24  26 FIELD GOALS <20 20-29 30-39 40-49 50+ TO  27 Grupe 0/0 7/9 5/5 7/9 6/9 25/3  28 Seibert (LG) 0/0 0/0 1/1 0/0 0/0 1/1  29 TEAM 0/0 7/9 5/5 7/9 6/9 25/3  20 OPPONENTS 0/0 8/8 7/7 6/9 5/6 26/3  20 OPPONENTS 0/0 8/8 7/7 6/9 5/6 26/3  21 FIELD GOAL ATTEMPTS  22 Grupe: W1-26G,33G,52G; W2-28G,23G; W3-25G,46N; W4-37G,32G,44G; W5-54G,53G; W6-52N,48G,45G,29N; W7-51N,23G,35G,42G; W8-27G; W9-55G,47N; W10-48G; W12-25G,52G,41G,45G,39G,54N; W14-29N; W15-50G  23 Seibert (LG): W2-34G  24 TEAM: W1-26G,33G,52G; W2-28G,23G; W3-25G,46N; W4-37G,32G,44G; W5-54G,53G; W6-52N,48G,45G,29N; W7-51N,23G,35G,42G; W8-27G; W9-55G,47N; W10-48G; W12-25G,52G,41G,45G,39G,54N; W14-29N; W15-50G; W16-; W17-; W18-0PPONENTS: W1-50G,27G,31G,45G,29G; W2-52G,54G,36G; W3-38G; W4-51G,28G; W5-48N; W6-24G,22G; W7-43G; W8-20G,42G; W9-40N,31G; W10-40G,33G,54N; W12-39G; W13-26G,32G; W14-47G,29G,41N; W15-56G,40G; W16-; W17-; W18-0PPONENTS: W1-50G,27G,31G,45G,29G; W2-40N,31G; W10-40G,33G,54N; W12-39G; W13-26G,32G; W14-47G,29G,41N; W15-56G,40G; W16-; W17-; W18-0PPONENTS: W1-50G,27G,31G,45G,29G; W2-52G,54G,36G; W3-38G; W4-51G,28G; W5-48N; W6-24G,22G; W7-43G; W8-20G,42G; W9-40N,31G; W10-40G,33G,54N; W12-39G; W13-26G,32G; W14-47G,29G,41N; W15-56G,40G; W16-; W17-; W18-0PPONENTS: W1-50G,27G,31G,45G,29G; W2-52G,54G,36G; W3-38G; W4-51G,28G; W5-48N; W6-24G,22G; W7-43G; W8-20G,42G; W9-40N,31G; W10-40G,33G,54N; W12-39G; W13-26G,32G; W14-47G,29G,41N; W15-56G,40G; W16-; W17-; W18-0PPONENTS: W1-50G,29G,41N; W15-56G,40G; W16-; W17-; W18-0PPONENTS: W1-50G,29G,41N; W15-56G,40G; W16-; W17-; W18-0PPONENTS: W1-50G,29G,41N; W15-56G,40G; W16-; W17-; W18-0PPONENTS: W1-50G,59G,41N; W15-56G,40G; W16-; W17-; W18-		KICKOFF RETURNS		RE'	Γ	YDS	AVG	LONG	TD
Bowden 3 64 21.3 28 6  Hill 1 1 18 18.0 18 6  TEAM 20 425 21.3 28 6  OPPONENTS 11 222 20.2 24 7  FIELD GOALS <20 20-29 30-39 40-49 50+ TO'  Grupe 0/0 7/9 5/5 7/9 6/9 25/3:  Seibert (LG) 0/0 0/0 1/1 0/0 0/0 1/  TEAM 0/0 7/9 5/5 7/9 6/9 25/3:  OPPONENTS 0/0 8/8 7/7 6/9 5/6 26/3(  FIELD GOAL ATTEMPTS  Grupe: W1-26G,33G,52G; W2-28G,23G; W3-25G,46N; W4-37G,32G,44G; W5-54G,53G; W6-52N,48G,45G,29N; W7-51N,23G,35G,42G; W8-27G; W9-55G,47N; W10-48G; W12-25G,52G,41G,45G,39G,54N; W14-29N; W15-50G  Seibert (LG): W2-34G  TEAM: W1-26G,33G,52G; W2-28G,23G; W3-25G,46N; W4-37G,32G,44G; W5-54G,53G; W6-52N,48G,45G,29N; W7-51N,23G,35G,42G; W8-27G; W9-55G,47N; W10-48G; W12-25G,52G,41G,45G,39G,54N; W14-29N; W15-50G  W6-52N,48G,45G,29N; W7-51N,23G,35G,42G; W8-27G; W9-55G,47N; W10-48G; W12-25G,52G,41G,45G,39G,54N; W13-; W14-29N; W15-50G; W16-; W17-; W18-OPPONENTS: W1-50G,27G,31G,45G,29G; W2-52G,54G,36G; W3-38G; W4-51G,28G; W5-48N; W6-24G,22G; W7-43G; W8-20G,42G; W9-40N,31G; W10-40G,33G,54N; W12-39G; W13-26G,32G; W14-47G,29G,41N; W15-56G,40G; W16-; W17-; W18-	Bowden 3 64 21.3 28  Hill 1 1 18 18.0 18  TEAM 20 425 21.3 28  OPPONENTS 11 222 20.2 24  FIELD GOALS <20 20-29 30-39 40-49 50+ TO'  Grupe 0/0 7/9 5/5 7/9 6/9 25/3  Seibert (LG) 0/0 0/0 1/1 0/0 0/0 1/  TEAM 0/0 7/9 5/5 7/9 6/9 25/3  OPPONENTS 0/0 8/8 7/7 6/9 5/6 26/3  FIELD GOAL ATTEMPTS  Grupe: W1-26G,33G,52G; W2-28G,23G; W3-25G,46N; W4-37G,32G,44G; W5-54G,53G; W6-52N,48G,45G,29N; W7-51N,23G,35G,42G; W8-27G; W9-55G,47N; W10-48G; W12-25G,52G,41G,45G,39G,54N; W14-29N; W15-50G  Seibert (LG): W2-34G  TEAM: W1-26G,33G,52G; W2-28G,23G; W3-25G,46N; W4-37G,32G,44G; W5-54G,53G; W6-52N,48G,45G,29N; W7-51N,23G,35G,42G; W8-27G; W9-55G,47N; W10-48G; W12-25G,52G,41G,45G,39G,54N; W14-29N; W15-50G  W6-52N,48G,45G,29N; W7-51N,23G,35G,42G; W8-27G; W9-55G,47N; W10-48G; W12-25G,52G,41G,45G,39G,54N; W13-; W14-29N; W15-50G; W16-; W17-; W18-OPPONENTS: W1-50G,27G,31G,45G,29G; W2-52G,54G,36G; W3-38G; W4-51G,28G, W5-48N; W6-24G,22G; W7-43G; W8-20G,42G; W9-40N,31G; W10-40G,33G,54N; W12-39G; W13-26G,32G; W14-47G,29G,41N; W15-56G,40G; W16-; W17-; W18-		Shaheed		10	3	343	21.4	28	C
Hill 1 1 18 18.0 18 0  TEAM 20 425 21.3 28 0  OPPONENTS 11 222 20.2 24 0  FIELD GOALS <20 20-29 30-39 40-49 50+ TO'  Grupe 0/0 7/9 5/5 7/9 6/9 25/3:  Seibert (LG) 0/0 0/0 1/1 0/0 0/0 1/  TEAM 0/0 7/9 5/5 7/9 6/9 25/3:  OPPONENTS 0/0 8/8 7/7 6/9 5/6 26/3:  FIELD GOAL ATTEMPTS  Grupe: W1-26G,33G,52G; W2-28G,23G; W3-25G,46N; W4-37G,32G,44G; W5-54G,53G; W6-52N,48G,45G,29N; W7-51N,23G,35G,42G; W8-27G; W9-55G,47N; W10-48G; W12-25G,52G,41G,45G,39G,54N; W14-29N; W15-50G  Seibert (LG): W2-34G  TEAM: W1-26G,33G,52G; W2-28G,23G; W3-25G,46N; W4-37G,32G,44G; W5-54G,53G; W6-52N,48G,45G,29N; W7-51N,23G,35G,42G; W8-27G; W9-55G,47N; W10-48G; W12-25G,52G,41G,45G,39G,54N; W14-29N; W15-50G  W6-52N,48G,45G,29N; W7-51N,23G,35G,42G; W8-27G; W9-55G,47N; W10-48G; W12-25G,52G,41G,45G,39G,54N; W13-; W14-29N; W15-50G; W16-; W17-; W18-OPPONENTS: W1-50G,27G,31G,45G,29G; W2-52G,54G,36G; W3-38G; W4-51G,28G; W5-48N; W6-24G,22G; W7-43G; W8-20G,42G; W9-40N,31G; W10-40G,33G,54N; W12-39G; W13-26G,32G; W14-47G,29G,41N; W15-56G,40G; W16-; W17-; W18-	Hill 1 1 18 18.0 18  TEAM 20 425 21.3 28  OPPONENTS 11 222 20.2 24  FIELD GOALS <20 20-29 30-39 40-49 50+ TO'  Grupe 0/0 7/9 5/5 7/9 6/9 25/3  Seibert (LG) 0/0 0/0 1/1 0/0 0/0 1/  TEAM 0/0 7/9 5/5 7/9 6/9 25/3  OPPONENTS 0/0 8/8 7/7 6/9 5/6 26/3  FIELD GOAL ATTEMPTS  Grupe: W1-26G,33G,52G; W2-28G,23G; W3-25G,46N; W4-37G,32G,44G; W5-54G,53G; W6-52N,48G,45G,29N; W7-51N,23G,35G,42G; W8-27G; W9-55G,47N; W10-48G; W12-25G,52G,41G,45G,39G,54N; W14-29N; W15-50G  Seibert (LG): W2-34G  TEAM: W1-26G,33G,52G; W2-28G,23G; W3-25G,46N; W4-37G,32G,44G; W5-54G,53G; W6-52N,48G,45G,29N; W7-51N,23G,35G,42G; W8-27G; W9-55G,47N; W10-48G; W12-25G,52G,41G,45G,39G,54N; W14-29N; W15-50G  W6-52N,48G,45G,29N; W7-51N,23G,35G,42G; W8-27G; W9-55G,47N; W10-48G; W12-25G,52G,41G,45G,39G,54N; W13-; W14-29N; W15-50G; W16-; W17-; W18-OPPONENTS: W1-50G,27G,31G,45G,29G; W2-52G,54G,36G; W3-38G; W4-51G,28G; W5-48N; W6-24G,22G; W7-43G; W8-20G,42G; W9-40N,31G; W10-40G,33G,54N; W12-39G; W13-26G,32G; W14-47G,29G,41N; W15-56G,40G; W16-; W17-; W18-									C
TEAM 20 425 21.3 28 0  OPPONENTS 11 222 20.2 24 0  FIELD GOALS <20 20-29 30-39 40-49 50+ TO  Grupe 0/0 7/9 5/5 7/9 6/9 25/3  Seibert (LG) 0/0 0/0 1/1 0/0 0/0 1/  TEAM 0/0 7/9 5/5 7/9 6/9 25/3  OPPONENTS 0/0 8/8 7/7 6/9 5/6 26/3  FIELD GOAL ATTEMPTS  Grupe: W1-26G,33G,52G; W2-28G,23G; W3-25G,46N; W4-37G,32G,44G; W5-54G,53G; W6-52N,48G,45G,29N; W7-51N,23G,35G,42G; W8-27G; W9-55G,47N; W10-48G; W12-25G,52G,41G,45G,39G,54N; W14-29N; W15-50G  Seibert (LG): W2-34G  TEAM: W1-26G,33G,52G; W2-28G,23G; W3-25G,46N; W4-37G,32G,44G; W5-54G,53G; W6-52N,48G,45G,29N; W7-51N,23G,35G,42G; W8-27G; W9-55G,47N; W10-48G; W12-25G,52G,41G,45G,39G,54N; W14-29N; W15-50G  W6-52N,48G,45G,29N; W7-51N,23G,35G,42G; W8-27G; W9-55G,47N; W10-48G; W12-25G,52G,41G,45G,39G,54N; W13-; W14-29N; W15-50G; W16-; W17-; W18-OPPONENTS: W1-50G,27G,31G,45G,29G; W2-52G,54G,36G; W3-38G; W4-51G,28G; W5-48N; W6-24G,22G; W7-43G; W8-20G,42G; W9-40N,31G; W10-40G,33G,54N; W12-39G; W13-26G,32G; W14-47G,29G,41N; W15-56G,40G; W16-; W17-; W18-	TEAM 20 425 21.3 28  OPPONENTS 11 222 20.2 24  FIELD GOALS <20 20-29 30-39 40-49 50+ TO  Grupe 0/0 7/9 5/5 7/9 6/9 25/3  Seibert (LG) 0/0 0/0 1/1 0/0 0/0 1/  TEAM 0/0 7/9 5/5 7/9 6/9 25/3  OPPONENTS 0/0 8/8 7/7 6/9 5/6 26/3  FIELD GOAL ATTEMPTS  Grupe: W1-26G,33G,52G; W2-28G,23G; W3-25G,46N; W4-37G,32G,44G; W5-54G,53G; W6-52N,48G,45G,29N; W7-51N,23G,35G,42G; W8-27G; W9-55G,47N; W10-48G; W12-25G,52G,41G,45G,39G,54N; W14-29N; W15-50G  Seibert (LG): W2-34G  TEAM: W1-26G,33G,52G; W2-28G,23G; W3-25G,46N; W4-37G,32G,44G; W5-54G,53G; W6-52N,48G,45G,29N; W7-51N,23G,35G,42G; W8-27G; W9-55G,47N; W10-48G; W12-25G,52G,41G,45G,39G,54N; W14-29N; W15-50G  W6-52N,48G,45G,29N; W7-51N,23G,35G,42G; W8-27G; W9-55G,47N; W10-48G; W12-25G,52G,41G,45G,39G,54N; W13-; W14-29N; W15-50G; W16-; W17-; W18-OPPONENTS: W1-50G,27G,31G,45G,29G; W2-52G,54G,36G; W3-38G; W4-51G,28G; W5-48N; W6-24G,22G; W7-43G; W8-20G,42G; W9-40N,31G; W10-40G,33G,54N; W12-39G; W13-26G,32G; W14-47G,29G,41N; W15-56G,40G; W16-; W17-; W18-									C
24 OPPONENTS 11 222 20.2 24 10 24 FIELD GOALS	24 OPPONENTS 11 222 20.2 24  FIELD GOALS <20 20-29 30-39 40-49 50+ TO' Grupe 0/0 7/9 5/5 7/9 6/9 25/3  25 eibert (LG) 0/0 0/0 1/1 0/0 0/0 1/ TEAM 0/0 7/9 5/5 7/9 6/9 25/3  OPPONENTS 0/0 8/8 7/7 6/9 5/6 26/3  FIELD GOAL ATTEMPTS Grupe: W1-26G,33G,52G; W2-28G,23G; W3-25G,46N; W4-37G,32G,44G; W5-54G,53G; W6-52N,48G,45G,29N; W7-51N,23G,35G,42G; W8-27G; W9-55G,47N; W10-48G; W12-25G,52G,41G,45G,39G,54N; W14-29N; W15-50G  Seibert (LG): W2-34G TEAM: W1-26G,33G,52G; W2-28G,23G; W3-25G,46N; W4-37G,32G,44G; W5-54G,53G; W6-52N,48G,45G,29N; W7-51N,23G,35G,42G; W8-27G; W9-55G,47N; W10-48G; W12-25G,52G,41G,45G,39G,54N; W14-29N; W15-50G  W6-52N,48G,45G,29N; W7-51N,23G,35G,42G; W8-27G; W9-55G,47N; W10-48G; W12-25G,52G,41G,45G,39G,54N; W13-; W14-29N; W15-50G; W16-; W17-; W18-0PPONENTS: W1-50G,27G,31G,45G,29G; W2-52G,54G,36G; W3-38G; W4-51G,28G; W5-48N; W6-24G,22G; W7-43G; W8-20G,42G; W9-40N,31G; W10-40G,33G,54N; W12-39G; W13-26G,32G; W14-47G,29G,41N; W15-56G,40G; W16-; W17-; W18-									C
FIELD GOALS <20 20-29 30-39 40-49 50+ TO  Grupe	FIELD GOALS <20 20-29 30-39 40-49 50+ TO Grupe	24								C
12 Grupe 0/0 7/9 5/5 7/9 6/9 25/3: 12 Seibert (LG) 0/0 0/0 1/1 0/0 0/0 1/ 6 TEAM 0/0 7/9 5/5 7/9 6/9 25/3: 6 OPPONENTS 0/0 8/8 7/7 6/9 5/6 26/3! 6 FIELD GOAL ATTEMPTS 6 Grupe: W1-26G,33G,52G; W2-28G,23G; W3-25G,46N; W4-37G,32G,44G; W5-54G,53G; W6-52N,48G,45G,29N; W7-51N,23G,35G,42G; W8-27G; W9-55G,47N; W10-48G; W12-25G,52G,41G,45G,39G,54N; W14-29N; W15-50G 4 Seibert (LG): W2-34G TEAM: W1-26G,33G,52G; W2-28G,23G; W3-25G,46N; W4-37G,32G,44G; W5-54G,53G; W6-52N,48G,45G,29N; W7-51N,23G,35G,42G; W8-27G; W9-55G,47N; W10-48G; W12-25G,52G,41G,45G,39G,54N; W13-3H,2429N; W15-50G; W16-; W17-; W18-0PPONENTS: W1-50G,27G,31G,45G,29G; W2-52G,54G,36G; W3-38G; W4-51G,28G; W5-48N; W6-24G,22G; W7-43G; W8-20G,42G; W9-40N,31G; W10-40G,33G,54N; W12-39G; W13-26G,32G; W14-47G,29G,41N; W15-56G,40G; W16-; W17-; W18-	12 Grupe 0/0 7/9 5/5 7/9 6/9 25/3  Seibert (LG) 0/0 0/0 1/1 0/0 0/0 1/  TEAM 0/0 7/9 5/5 7/9 6/9 25/3  OPPONENTS 0/0 8/8 7/7 6/9 5/6 26/3  FIELD GOAL ATTEMPTS  Grupe: W1-26G,33G,52G; W2-28G,23G; W3-25G,46N; W4-37G,32G,44G; W5-54G,53G; W6-52N,48G,45G,29N; W7-51N,23G,35G,42G; W8-27G; W9-55G,47N; W10-48G; W12-25G,52G,41G,45G,39G,54N; W14-29N; W15-50G  Seibert (LG): W2-34G  TEAM: W1-26G,33G,52G; W2-28G,23G; W3-25G,46N; W4-37G,32G,44G; W5-54G,53G; W6-52N,48G,45G,29N; W7-51N,23G,35G,42G; W8-27G; W9-55G,47N; W10-48G; W12-25G,52G,41G,45G,39G,54N; W13-; W14-29N; W15-50G; W16-; W17-; W18-0PPONENTS: W1-50G,27G,31G,45G,29G; W2-52G,54G,36G; W3-38G; W4-51G,28G; W5-48N; W6-24G,22G; W7-43G; W8-20G,42G; W9-40N,31G; W10-40G,33G,54N; W12-39G; W13-26G,32G; W14-47G,29G,41N; W15-56G,40G; W16-; W17-; W18-	24		<20						
12 Seibert (LG) 0/0 0/0 1/1 0/0 0/0 1/1 6 TEAM 0/0 7/9 5/5 7/9 6/9 25/3: 6 OPPONENTS 0/0 8/8 7/7 6/9 5/6 26/3! 6 FIELD GOAL ATTEMPTS 6 Grupe: W1-26G,33G,52G; W2-28G,23G; W3-25G,46N; W4-37G,32G,44G; W5-54G,53G; W6-52N,48G,45G,29N; W7-51N,23G,35G,42G; W8-27G; W9-55G,47N; W10-48G; W12-25G,52G,41G,45G,39G,54N; W14-29N; W15-50G 4 Seibert (LG): W2-34G TEAM: W1-26G,33G,52G; W2-28G,23G; W3-25G,46N; W4-37G,32G,44G; W5-54G,53G; W6-52N,48G,45G,29N; W7-51N,23G,35G,42G; W8-27G; W9-55G,47N; W10-48G; W12-25G,52G,41G,45G,39G,54N; W13-; W14-29N; W15-50G; W16-; W17-; W18-0PPONENTS: W1-50G,27G,31G,45G,29G; W2-52G,54G,36G; W3-38G; W4-51G,28G; W5-48N; W6-24G,22G; W7-43G; W8-20G,42G; W9-40N,31G; W10-40G,33G,54N; W12-39G; W13-26G,32G; W14-47G,29G,41N; W15-56G,40G; W16-; W17-; W18-	12 Seibert (LG) 0/0 0/0 1/1 0/0 0/0 1/1  TEAM 0/0 7/9 5/5 7/9 6/9 25/3  OPPONENTS 0/0 8/8 7/7 6/9 5/6 26/3  FIELD GOAL ATTEMPTS  Grupe: W1-26G,33G,52G; W2-28G,23G; W3-25G,46N; W4-37G,32G,44G; W5-54G,53G; W6-52N,48G,45G,29N; W7-51N,23G,35G,42G; W8-27G; W9-55G,47N; W10-48G; W12-25G,52G,41G,45G,39G,54N; W14-29N; W15-50G  Seibert (LG): W2-34G  TEAM: W1-26G,33G,52G; W2-28G,23G; W3-25G,46N; W4-37G,32G,44G; W5-54G,53G; W6-52N,48G,45G,29N; W7-51N,23G,35G,42G; W8-27G; W9-55G,47N; W10-48G; W12-25G,52G,41G,45G,39G,54N; W13-; W14-29N; W15-50G; W16-; W17-; W18-0PPONENTS: W1-50G,27G,31G,45G,29G; W2-52G,54G,36G; W3-38G; W4-51G,28G; W5-48N; W6-24G,22G; W7-43G; W8-20G,42G; W9-40N,31G; W10-40G,33G,54N; W12-39G; W13-26G,32G; W14-47G,29G,41N; W15-56G,40G; W16-; W17-; W18-	12								
6 TEAM 0/0 7/9 5/5 7/9 6/9 25/3: 6 OPPONENTS 0/0 8/8 7/7 6/9 5/6 26/3! 6 FIELD GOAL ATTEMPTS 6 Grupe: W1-26G,33G,52G; W2-28G,23G; W3-25G,46N; W4-37G,32G,44G; W5-54G,53G; W6-52N,48G,45G,29N; W7-51N,23G,35G,42G; W8-27G; W9-55G,47N; W10-48G; W12-25G,52G,41G,45G,39G,54N; W14-29N; W15-50G 4 Seibert (LG): W2-34G TEAM: W1-26G,33G,52G; W2-28G,23G; W3-25G,46N; W4-37G,32G,44G; W5-54G,53G; W6-52N,48G,45G,29N; W7-51N,23G,35G,42G; W8-27G; W9-55G,47N; W10-48G; W12-25G,52G,41G,45G,39G,54N; W13-; W14-29N; W15-50G; W16-; W17-; W18-OPPONENTS: W1-50G,27G,31G,45G,29G; W2-52G,54G,36G; W3-38G; W4-51G,28G; W5-48N; W6-24G,22G; W7-43G; W8-20G,42G; W9-40N,31G; W10-40G,33G,54N; W12-39G; W13-26G,32G; W14-47G,29G,41N; W15-56G,40G; W16-; W17-; W18-	6 Seibert (LG): 0/0 0/0 7/9 5/5 7/9 6/9 25/3 6 OPPONENTS 0/0 8/8 7/7 6/9 5/6 26/3 6 FIELD GOAL ATTEMPTS 6 Grupe: W1-26G,33G,52G; W2-28G,23G; W3-25G,46N; W4-37G,32G,44G; W5-54G,53G; W6-52N,48G,45G,29N; W7-51N,23G,35G,42G; W8-27G; W9-55G,47N; W10-48G; W12-25G,52G,41G,45G,39G,54N; W14-29N; W15-50G 4 Seibert (LG): W2-34G TEAM: W1-26G,33G,52G; W2-28G,23G; W3-25G,46N; W4-37G,32G,44G; W5-54G,53G; W6-52N,48G,45G,29N; W7-51N,23G,35G,42G; W8-27G; W9-55G,47N; W10-48G; W12-25G,52G,41G,45G,39G,54N; W13-; W14-29N; W15-50G; W16-; W17-; W18-OPPONENTS: W1-50G,27G,31G,45G,29G; W2-52G,54G,36G; W3-38G; W4-51G,28G; W5-48N; W6-24G,22G; W7-43G; W8-20G,42G; W9-40N,31G; W10-40G,33G,54N; W12-39G; W13-26G,32G; W14-47G,29G,41N; W15-56G,40G; W16-; W17-; W18-	12	•							
6 OPPONENTS 0/0 8/8 7/7 6/9 5/6 26/30 6 FIELD GOAL ATTEMPTS 6 Grupe: W1-26G,33G,52G; W2-28G,23G; W3-25G,46N; W4-37G,32G,44G; W5-54G,53G; 6 W6-52N,48G,45G,29N; W7-51N,23G,35G,42G; W8-27G; W9-55G,47N; W10-48G; W12- 25G,52G,41G,45G,39G,54N; W14-29N; W15-50G 4 Seibert (LG): W2-34G TEAM: W1-26G,33G,52G; W2-28G,23G; W3-25G,46N; W4-37G,32G,44G; W5-54G,53G; W6-52N,48G,45G,29N; W7-51N,23G,35G,42G; W8-27G; W9-55G,47N; W10-48G; W12- 25G,52G,41G,45G,39G,54N; W13-; W14-29N; W15-50G; W16-; W17-; W18- OPPONENTS: W1-50G,27G,31G,45G,29G; W2-52G,54G,36G; W3-38G; W4-51G,28G; W5- 48N; W6-24G,22G; W7-43G; W8-20G,42G; W9-40N,31G; W10-40G,33G,54N; W12-39G; W13-26G,32G; W14-47G,29G,41N; W15-56G,40G; W16-; W17-; W18-	6 OPPONENTS 0/0 8/8 7/7 6/9 5/6 26/3 6 FIELD GOAL ATTEMPTS 6 Grupe: W1-26G,33G,52G; W2-28G,23G; W3-25G,46N; W4-37G,32G,44G; W5-54G,53G; 6 W6-52N,48G,45G,29N; W7-51N,23G,35G,42G; W8-27G; W9-55G,47N; W10-48G; W12- 6 25G,52G,41G,45G,39G,54N; W14-29N; W15-50G 8 Seibert (LG): W2-34G TEAM: W1-26G,33G,52G; W2-28G,23G; W3-25G,46N; W4-37G,32G,44G; W5-54G,53G; W6-52N,48G,45G,29N; W7-51N,23G,35G,42G; W8-27G; W9-55G,47N; W10-48G; W12- 25G,52G,41G,45G,39G,54N; W13-; W14-29N; W15-50G; W16-; W17-; W18- 0PPONENTS: W1-50G,27G,31G,45G,29G; W2-52G,54G,36G; W3-38G; W4-51G,28G; W5- 48N; W6-24G,22G; W7-43G; W8-20G,42G; W9-40N,31G; W10-40G,33G,54N; W12-39G; W13-26G,32G; W14-47G,29G,41N; W15-56G,40G; W16-; W17-; W18-		, ,							
6 FIELD GOAL ATTEMPTS 6 Grupe: W1-26G,33G,52G; W2-28G,23G; W3-25G,46N; W4-37G,32G,44G; W5-54G,53G; W6-52N,48G,45G,29N; W7-51N,23G,35G,42G; W8-27G; W9-55G,47N; W10-48G; W12-25G,52G,41G,45G,39G,54N; W14-29N; W15-50G 4 Seibert (LG): W2-34G TEAM: W1-26G,33G,52G; W2-28G,23G; W3-25G,46N; W4-37G,32G,44G; W5-54G,53G; W6-52N,48G,45G,29N; W7-51N,23G,35G,42G; W8-27G; W9-55G,47N; W10-48G; W12-25G,52G,41G,45G,39G,54N; W13-; W14-29N; W15-50G; W16-; W17-; W18-OPPONENTS: W1-50G,27G,31G,45G,29G; W2-52G,54G,36G; W3-38G; W4-51G,28G; W5-48N; W6-24G,22G; W7-43G; W8-20G,42G; W9-40N,31G; W10-40G,33G,54N; W12-39G; W13-26G,32G; W14-47G,29G,41N; W15-56G,40G; W16-; W17-; W18-	FIELD GOAL ATTEMPTS  Grupe: W1-26G,33G,52G; W2-28G,23G; W3-25G,46N; W4-37G,32G,44G; W5-54G,53G; W6-52N,48G,45G,29N; W7-51N,23G,35G,42G; W8-27G; W9-55G,47N; W10-48G; W12-25G,52G,41G,45G,39G,54N; W14-29N; W15-50G  Seibert (LG): W2-34G  TEAM: W1-26G,33G,52G; W2-28G,23G; W3-25G,46N; W4-37G,32G,44G; W5-54G,53G; W6-52N,48G,45G,29N; W7-51N,23G,35G,42G; W8-27G; W9-55G,47N; W10-48G; W12-25G,52G,41G,45G,39G,54N; W13-; W14-29N; W15-50G; W16-; W17-; W18-OPPONENTS: W1-50G,27G,31G,45G,29G; W2-52G,54G,36G; W3-38G; W4-51G,28G; W5-48N; W6-24G,22G; W7-43G; W8-20G,42G; W9-40N,31G; W10-40G,33G,54N; W12-39G; W13-26G,32G; W14-47G,29G,41N; W15-56G,40G; W16-; W17-; W18-									
6 Grupe: W1-26G,33G,52G; W2-28G,23G; W3-25G,46N; W4-37G,32G,44G; W5-54G,53G; W6-52N,48G,45G,29N; W7-51N,23G,35G,42G; W8-27G; W9-55G,47N; W10-48G; W12-25G,52G,41G,45G,39G,54N; W14-29N; W15-50G  4 Seibert (LG): W2-34G  TEAM: W1-26G,33G,52G; W2-28G,23G; W3-25G,46N; W4-37G,32G,44G; W5-54G,53G; W6-52N,48G,45G,29N; W7-51N,23G,35G,42G; W8-27G; W9-55G,47N; W10-48G; W12-25G,52G,41G,45G,39G,54N; W13-; W14-29N; W15-50G; W16-; W17-; W18-0PPONENTS: W1-50G,27G,31G,45G,29G; W2-52G,54G,36G; W3-38G; W4-51G,28G; W5-48N; W6-24G,22G; W7-43G; W8-20G,42G; W9-40N,31G; W10-40G,33G,54N; W12-39G; W13-26G,32G; W14-47G,29G,41N; W15-56G,40G; W16-; W17-; W18-	6 Grupe: W1-26G,33G,52G; W2-28G,23G; W3-25G,46N; W4-37G,32G,44G; W5-54G,53G; W6-52N,48G,45G,29N; W7-51N,23G,35G,42G; W8-27G; W9-55G,47N; W10-48G; W12-25G,52G,41G,45G,39G,54N; W14-29N; W15-50G  4 Seibert (LG): W2-34G  TEAM: W1-26G,33G,52G; W2-28G,23G; W3-25G,46N; W4-37G,32G,44G; W5-54G,53G; W6-52N,48G,45G,29N; W7-51N,23G,35G,42G; W8-27G; W9-55G,47N; W10-48G; W12-25G,52G,41G,45G,39G,54N; W13-; W14-29N; W15-50G; W16-; W17-; W18-OPPONENTS: W1-50G,27G,31G,45G,29G; W2-52G,54G,36G; W3-38G; W4-51G,28G; W5-48N; W6-24G,22G; W7-43G; W8-20G,42G; W9-40N,31G; W10-40G,33G,54N; W12-39G; W13-26G,32G; W14-47G,29G,41N; W15-56G,40G; W16-; W17-; W18-			0/0	0/0	)	1/1	0/9	3/0	20/30
OPPONENTS: W1-50G,27G,31G,45G,29G; W2-52G,54G,36G; W3-38G; W4-51G,28G; W5-48N; W6-24G,22G; W7-43G; W8-20G,42G; W9-40N,31G; W10-40G,33G,54N; W12-39G; W13-26G,32G; W14-47G,29G,41N; W15-56G,40G; W16-; W17-; W18-;	OPPONENTS: W1-50G,27G,31G,45G,29G; W2-52G,54G,36G; W3-38G; W4-51G,28G; W5-48N; W6-24G,22G; W7-43G; W8-20G,42G; W9-40N,31G; W10-40G,33G,54N; W12-39G; W13-26G,32G; W14-47G,29G,41N; W15-56G,40G; W16-; W17-; W18-	6 6	Grupe: W1-26G,33G,52G; W6-52N,48G,45G,29N; W7 25G,52G,41G,45G,39G,54 Seibert (LG): W2-34G TEAM: W1-26G,33G,52G; W6-52N,48G,45G,29N; W7	7-51N,23G N; W14-29 W2-28G,2 7-51N,23G	,35G,42G 9N; W15-{ 3G; W3-2 ,35G,42G	6; W8-2 50G 25G,46 6; W8-2	27G; W9- 6N; W4-37 27G; W9-	55G,47N; G,32G,44 55G,47N;	W10-48G; W1 G; W5-54G,53 W10-48G; W1	2- iG;
			OPPONENTS: W1-50G,27 48N; W6-24G,22G; W7-43	G,31G,450 G; W8-200	G,29G; W G,42G; W	'2-52G 9-40N,	,54G,36G 31G; W10	; W3-38G )-40G,330	; W4-51G,28G	
			.,,	,, •	,	, •	,	, =		

PASSING	ATT	COMP	YDS	COMP%	YDS/ATT	TD	TD%	INT	INT%	LONG	SAC/LST	RATING
Carr	448	302	3098	67.4	6.92	16	3.6	7	1.6	58t	26/180	92.5
Winston	47	25	264	53.2	5.62	2	4.3	3	6.4	30	2/13	57.4
Hill	9	5	72	55.6	8.00	1	11.1	0	0.0	44	1/3	118.8
TEAM	504	332	3434	65.9	6.81	19	3.8	10	2.0	58t	29/196	89.7
OPPONENTS	457	262	2813	57.3	6.16	16	3.5	14	3.1	48	30/217	74.4



# New Orleans Saints 2023 Defensive Stats

				Regular	Defens	ive Pl	ays						Spec	cial Te	eams		N	/liscella	neou	s
Name	TKL	AST	TOT	SACK	YDS	TFL	QH	IN	PD	FF	FR	TKL	AST	FF	FR	BL	TKL	AST	FF	FR
Davis, Demario	65	37	102	6.5	38.5	9	12	0	4	1	0	0	0	0	0	0	0	0	0	0
Werner, Pete	48	27	75	0.5	4	1	1	1	1	0	2	0	0	0	0	0	0	0	0	0
Granderson, Carl	37	28	65	7.5	52	12	18	0	1	1	1	0	0	0	0	0	0	0	0	0
Taylor, Alontae	47	17	64	1	14	5	1	0	12	1	0	0	0	0	0	0	0	0	0	0
Mathieu, Tyrann	40	18	58	0	0	0	1	3	7	0	0	0	0	0	0	0	0	0	0	0
Adebo, Paulson	44	11	55	0	0	0	0	4	15	2	2	0	0	0	0	0	0	0	0	0
Lattimore, Marshon	39	9	48	0	0	2	0	1	8	0	0	0	0	0	0	0	0	0	0	0
Saunders, Khalen	20	26	46	0	0	1	2	0	1	0	0	0	0	0	0	0	0	0	0	0
Shepherd, Nathan	20	22	42	2	13	2	5	0	0	0	0	0	0	0	0	0	0	0	0	0
Roach, Malcolm	13	26	39	0	0	3	1	0	3	0	0	0	0	0	0	0	0	0	0	0
Jordan, Cameron	18	20	38	2	8	3	6	0	3	0	1	0	0	0	0	0	0	0	0	0
Maye, Marcus	27	10	37	1	0	3	0	2	2	0	0	0	0	0	0	0	0	0	0	0
Howden, Jordan	20	15	35	1	12	0	1	0	4	1	0	0	0	0	0	0	0	0	0	0
Yiadom, Isaac	15	8	23	0	0	0	0	1	13	0	0	5	1	0	0	0	0	0	0	0
Baun, Zack	14	8	22	1	8	3	2	1	1	0	0	0	1	0	0	0	0	0	0	0
Bresee, Bryan	11	10	21	3.5	32	6	8	0	6	0	0	0	0	0	0	0	0	0	0	0
Kpassagnon, Tanoh	11	6	17	3.5	24	4	9	0	1	0	0	0	0	0	0	0	0	0	0	0
Sewell, Nephi	7	3	10	0	0	2	0	0	0	0	0	4	1	1	0	0	0	0	0	0
Foskey, Isaiah	5	5	10	0.5	1.5	1	1	0	1	0	0	0	0	0	0	0	0	0	0	0
Abram, Johnathan	4	5	9	0	0	1	0	0	0	0	0	0	2	0	0	0	0	0	0	0
Johnson Jr., Lonnie	3	1	4	0	0	0	0	1	2	0	0	5	0	0	1	0	0	0	0	0
Phillips, Kyle	1	1	2	0	0	0	0	0	0	0	0	0	0	0	0	0	0	0	0	0
Pierre-Paul, Jason	1	1	2	0	0	0	0	0	0	0	0	0	0	0	0	0	0	0	0	0
Amadi, Ugo	1	0	1	0	0	0	0	0	2	0	0	0	0	0	0	0	0	0	0	0
Gray, J.T.	0	1	1	0	0	0	0	0	0	0	0	6	4	0	0	0	0	0	0	0
Heflin, Jack	0	1	1	0	0	0	0	0	0	0	0	0	0	0	0	0	0	0	0	0
Turner, Payton	0	1	1	0	0	0	0	0	0	0	0	0	0	0	0	0	0	0	0	0
Hill, Taysom	0	0	0	0	0	0	0	0	0	0	0	2	0	0	0	0	0	0	0	0
Jackson, D'Marco	0	0	0	0	0	0	0	0	0	0	0	2	5	0	1	0	0	0	0	0
Wood, Zach	0	0	0	0	0	0	0	0	0	0	0	0	2	0	0	0	0	0	0	0
Summers, Ty	0	0	0	0	0	0	0	0	0	0	0	1	1	0	0	0	0	0	0	0
Kirkwood, Keith	0	0	0	0	0	0	0	0	0	0	0	1	0	0	0	0	0	0	0	0
Mims, Jordan	0	0	0	0	0	0	0	0	0	0	0	0	1	0	0	0	0	0	0	0
Prentice, Adam	0	0	0	0	0	0	0	0	0	0	0	1	3	0	0	0	0	0	0	0
Erving, Cameron	0	0	0	0	0	0	0	0	0	0	0	0	0	0	0	0	0	0	0	1
Hurst, James	0	0	0	0	0	0	0	0	0	0	0	0	0	0	0	0	1	0	0	0
Johnson, Juwan	0	0	0	0	0	0	0	0	0	0	0	0	0	0	0	0	1	0	0	0
Jones Jr., Tony	0	0	0	0	0	0	0	0	0	0	0	0	0	0	0	0	1	0	0	0
McCoy, Erik	0	0	0	0	0	0	0	0	0	0	0	0	0	0	0	0	1	0	0	0
Olave, Chris	0	0	0	0	0	0	0	0	0	0	0	0	0	0	0	0	1	0	0	0
Perry, A.T.	0	0	0	0	0	0	0	0	0	0	0	0	0	0	0	0	1	0	0	1
Ruiz, Cesar	0	0	0	0	0	0	0	0	0	0	0	0	0	0	0	0	0	0	0	1
Thomas, Michael	0	0	0	0	0	0	0	0	0	0	0	0	0	0	0	0	1	0	0	0
Williams, Jamaal	0	0	0	0	0	0	0	0	0	0	0	0	0	0	0	0	0	0	0	1
Totals	511	317	828	30	207	58		14	87	6	6	27	21	0	2	0	7	0	0	4
Defense: TKL: tackle, A																		_ ~	•	_

Defense: TKL: tackle, AST: assist, TOT: total, INT: interception, PD: pass defense, FF: forced fumble, FR: fumble recovery

Special Teams: BL: kicks blocked.

			20	23 N	ew C	rlear	ıs Sa	ints	Gan	ne Pa	artic	lpati	on					
	9/10	9/18	9/24	10/1	10/8	10/15	10/19	10/29	11/5	11/12	11/26	12/3	12/10	12/17	12/21	12/31	TBD	Regular Season
Name	TEN	@CAR	@GB	TB	@NE	@HOU	JAX	@IND	CHI	@MIN	@ATL	DET	CAR	NYG	@LAR	@TB	ATL	GP-GS-DNP-IA
Abram, Johnathan Adebo, Paulson	PS ST	PS ST	PL IA	ST	PL ST	PS ST	PS ST	PS ST	PS ST	PS ST	PS ST	PL ST	PL ST	PS ST				5-1-0-0 12-12-0-2
Amadi, Ugo	PL	PL	PL	PL	PL	PL	PL	PL	PL	PL	PL	PL	PL	PL				14-0-0-0
Baun, Zack	ST	ST	PL	ST	PL	ST	PL	PL	ST	PL	PL	ST	PL	PL				14-6-0-0
Benjamin, Eno Bowden Jr., Lynn	IR PS	IR IA	IR PL	IR PL	IR PL	IR PL	IR PL	IR PL	IR PL	IR PL	IR PL	IR PL	IR ST	IR ST				0-0-0-0 12-2-0-1
Bresee, Bryan	PL	PL	PL	PL	PL	PL	PL	PL	PL	PL	PL	PL	PL	PL				14-0-0-0
Callaway, Marquez	XXX	XXX	XXX	XXX	XXX	XXX	XXX	XXX	XXX	XXX	PS	PL	PL	PL				3-0-0-0
Carr, Derek	ST	ST	ST	ST	ST	ST	ST	ST	ST	ST	ST	ST	ST	ST				14-14-0-0
Connelly, Ryan Dantzler, Cameron	PL XXX	IR XXX	IR PL	IR PL	IR PS	IR PS	IR PS	PS PS	PS PS	IR PS	IR DNP	IR IA	IR DNP	IR IA				1-0-0-0 2-0-2-2
Davis, Demario	ST	ST	ST	ST	ST	ST	ST	ST	ST	ST	ST	ST	ST	ST				14-14-0-0
Davis, Shaq	PS	PS	PS	PS	PS	IR	PS	PS				0-0-0-0						
Dowell, Andrew	IR XXX	IR XXX	IR XXX	IR XXX	IR PS	IR PS	IR ST	IR PS	IR PS	IR PS	IR PS	IR PS	IR PS	IR DNP				0-0-0-0 1-1-1-0
Erving, Cameron Evans II, Mark	XXX	XXX	XXX	PS	PS	PS	PS	PS	PS	PS	PS	PS	PS	PS				0-0-0-0
Foskey, Isaiah	IA	PL	PL	PL	PL	PL	PL	PL	PL	IA	IA	PL	IA	IA				9-0-0-5
Garcia, Max	PL	PL	PL	PL	PL	ST	ST	ST	PL	PL	PL	PL	PL	PL				14-3-0-0
Graham, Jimmy Granderson, Carl	PL ST	PL ST	PL ST	ST ST	PL ST	PL ST	PL ST	ST	IA ST	IA ST	IA ST	PL ST	PL ST	PL ST				10-1-0-4 14-14-0-0
Gray, J.T.	IA	PL	PL	PL	PL	IA	IA	PL				11-0-0-3						
Grupe, Blake	PL	PL	PL	PL	PL	PL	PL	PL	PL	PL	PL	PL	PL	PL				14-0-0-0
Haener, Jake	SUSP	SUSP	SUSP	SUSP	SUSP	SUSP	RE PL	IA PL				0-0-0-7 14-0-0-0						
Hedley, Lou Heflin, Jack	PS	PS	PS	PS	PS	PS	PS	PS	PS	PS	PS	PS	PL	PS				2-0-0-0
Hicks, Faion	XXX	PS	PS	PS	PS	PS	PS	PS	PS	PS	PS	PS	PS	PS				0-0-0-0
Hill, Taysom	PL	ST	PL	ST	PL	ST	ST	ST	PL	ST	PL	PL	IA	PL				13-6-0-1
Holtz, J.P. Howden, Jordan	XXX PL	XXX PL	XXX	IA	XXX	PL PL	PS PL	XXX	XXX PL	XXX PL	XXX PL	XXX	XXX	XXX				1-0-0-0 13-6-0-1
Hudson, Tommy	PS	PS	PS	PS	PS	PS	PS	PS	PS	PS	PS	PS	PS	PS				0-0-0-0
Hurst, James	ST	ST	ST	ST	ST	ST	IA	IA	ST	ST	ST	ST	ST	ST				12-12-0-2
Jackson, D'Marco	PL XXX	PL PS	PL PS	PL PS	PL PS	PL PS	PL PS	PL	PL PS	PL	PL PS	PL PS	PL PS	PL PS				14-0-0-0 0-0-0-0
Jacobson, Michael Jean-Charles, Shemar	XXX	XXX	XXX	XXX	XXX	XXX	XXX	PS XXX	XXX	PS XXX	XXX	PS	PS	PS				0-0-0-0
Johnson Jr., Lonnie	PL	PL	PL	PL	IA	IA	PL				12-0-0-2							
Johnson, Anthony	PS	PS	PS	PS	PS	XXX				0-0-0-0								
Johnson, Juwan Jones Jr., Tony	ST PL	ST PL	ST ST	DNP	IA XXX	IA XXX	IA XXX	ST	ST	ST	ST	ST	PL XXX	PL XXX				10-8-1-3 4-1-0-0
Jordan, Cameron	ST	ST	ST	ST	ST	ST	ST	ST	ST	ST	ST	ST	ST	ST				14-14-0-0
Kamara, Alvin	SUSP	SUSP	SUSP	ST	ST	ST	ST	ST	ST	ST	ST	ST	ST	PL				12-11-0-0
Kirklin, Jontre	PS	XXX	XXX	XXX	XXX	PS PL	PS				0-0-0-0							
Kirkwood, Keith Kpassagnon, Tanoh	PL PL	PL PL	ST PL	ST PL	PL PL	PL	PL PL	IA PL	IA PL	XXX PL	PL PL	PL PL	ST PL	ST PL				11-4-0-2 14-0-0-0
Kraemer, Tommy	PS	PS	PS	PS	PL	PS	PL	PS				2-0-0-0						
Lalos, Niko	PS	PS	PS	PS	PS	PS	PS	PS	PS	PS	PS	PS	PS	PS				0-0-0-0
Lattimore, Marshon Litteton, Cory	ST	ST	ST	ST	ST	ST	ST	ST	ST PS	ST	IR XXX	IR XXX	IR XXX	IR XXX				10-10-0-0 0-0-0-0
Luton, Jake	XXX	XXX	XXX	IA	IA	IA	XXX				0-0-0-3							
Mathieu, Tyrann	ST	ST	ST	ST	ST	ST	ST	ST	ST	ST	ST	ST	ST	ST				14-14-0-0
Maye, Marcus McCoy, Erik	ST	ST ST	SUSP	SUSP	SUSP	ST ST	ST	DNP	ST	ST	ST	IA ST	IR ST	IR ST				7-7-1-1 14-14-0-0
Merritt, Kirk	PL	IA	PS	XXX	XXX	XXX	XXX	XXX	XXX	XXX	XXX	XXX	XXX	XXX				1-0-0-1
Miller, Kendre	IA	IA	PL	PL	PL	PL	PL	PL	PL	IA	IA	IA	IA	IA				7-0-0-7
Mims, Jordan	PS	PS	PS	PS	PS	PL PL	XXX	PS	PS	PS	PS PL	PS	PS	PS				1-0-0-0
Moreau, Foster Mustipher, P.J.	ST	ST	IA XXX	IA XXX	ST	XXX	ST	ST	PL XXX	PL XXX	XXX	ST	ST	ST PL				12-8-0-2 1-0-0-1
Norton, Storm	PS	PS	PS	XXX	XXX	XXX	XXX	XXX	XXX	XXX	XXX	XXX	XXX	XXX				0-0-0-0
Olave, Chris	ST	PL	PL	ST	ST	ST	ST	ST	ST	ST	ST	ST	PL	IA				13-1-0-1
Orji, Anfernee Peat, Andrus	PS PL	PS PL	PS PL	PS ST	PS IA	PS PL	PS ST				0-0-0-0 13-9-0-1							
Penning, Trevor	ST	ST	ST	ST	ST	PL				14-5-0-0								
Perry, A.T.	IA	IA	IA	IA	IA	IA	IA	PL	PL	PL	PL	ST	ST	ST				7-3-0-7
Phillips, Kyle Pierre Paul, Jason	PS XXX	IA XXX	IA XXX	IA XXX	IA XXX	IA XXX	IA XXX	IA XXX	IA XXX	PL XXX	IA PL	DNP	PL XXX	PL XXX				3-0-1-9 1-0-0-0
Prentice, Adam	PL	PL	ST	PL	PL	IR	IR	IR	IR	PL	PL	PL	PL	PL				10-1-0-0
Ramczyk, Ryan	ST	ST	ST	ST	ST	ST	IA	ST	ST	ST	ST	ST	ST	IA				12-12-0-2
Rice, Monty Roach, Malcolm	XXX PL	XXX PL	XXX PL	PL	PL	XXX PL	IA IR	IA IR				0-0-0-2 12-0-0-0						
Ruiz, Cesar	ST	ST	ST	IA	ST	ST	ST	ST	ST	ST	ST	ST	ST	ST				13-13-0-1
Saldiveri, Nick	IA	IA	IA	PL	PL	PL	PL	DNP	IA	IA	IA	IA	IR	IR				4-0-1-7
Saunders, Khalen	ST	ST	ST	ST	ST	ST	ST	ST	ST	ST	ST	ST	ST	ST				14-14-0-0 0-0-0-0
Seibert, Austin Sewell, Nephi	PL	PL	PL	PL	PL	XXX PL	XXX PL	XXX PL	XXX PL	XXX PL	XXX PL	PS PL	XXX PL	PL				14-0-0-0
Shaheed, Rashid	PL	PL	ST	PL	ST	ST	PL	PL	ST	PL	ST	IA	IA	PL				12-5-0-2
Shepherd, Nathan	ST	ST	ST	ST	ST	ST	ST	ST	ST	ST	ST	ST	ST	ST				14-14-0-0
Smith, Jaylon Smith, Tre'Quan	PS IR	PS IR	PS IR	PS XXX	PS	PS XXX	DNP	PS XXX	XXX	XXX	XXX	XXX	XXX	XXX				0-0-1-0 0-0-0-0
Sorensen, Daniel	XXX	XXX	XXX	PS	PS	PL	PS	PS	PS	PS	PS	PS	XXX	XXX				1-0-0-0
Summers, Ty	XXX	PL	PL	PL	PL	PL	PL	PL	IA	PL	PL	PL	PL	PL				12-0-0-1
Taylor, Alontae	PL	PL	ST	ST	ST	PL	ST	ST	PL	ST	ST	ST	ST	ST				14-10-0-0
Thomas, Michael Turner, Payton	ST PL	ST IR	PL IR	PL IR	ST	ST IR	ST IR	PL IR	ST	ST IR	IR IR	IR IR	IR IR	IR IR				10-7-0-0 1-0-0-0
Turner, Trai	IR	IR	IR	IR	IR	IR	IR	IR	IR	IR	IR	IR	IR	IR				0-0-0-0
Werner, Pete	ST	ST	ST	ST	ST	ST	ST	ST	ST	ST	ST	IA	ST	ST				13-13-0-1
Williams, Jamaal Willis, Jordan	ST	ST	IR XXX	IR XXX	IR XXX	IR XXX	PL XXX	PL XXX	PL XXX	PL PS	PL XXX	PL XXX	PL XXX	ST				10-3-0-0 0-0-0-0
Winston, Jameis	DNP	DNP	PL	PL	PL	DNP	DNP	DNP	DNP	PS PL	DNP	PL	PL	DNP				6-0-8-0
Wood, Zach	PL	PL	PL	PL	PL	PL	PL	PL	PL	PL	PL	PL	PL	PL				14-0-0-0
Yiadom, Isaac	PL	PL	ST	PL	PL	PL	PL	PL	PL	PL	ST	ST	ST	ST				14-5-0-0
Young, Landon	PL	PL	PL	PL	IA GENI	IA	IA	PL	PL	PL	ST	PL	PL	ST				11-2-0-3

| Company | Comp

#### 2023 New Orleans Saints Game-By-Game Starters

Date	Орр.	WR	LT	LG	С	RG	RT	TE	WR	QB	RB	FB
9/10	TEN	Thomas	Penning	Hurst	McCoy	Ruiz	Ramczyk	Johnson	Olave	Carr	Williams	Moreau (TE)
9/18	@CAR	Thomas	Penning	Hurst	McCoy	Ruiz	Ramczyk	Johnson	Hill (TE)	Carr	Williams	Moreau (TE)
9/24	@GB	Kirkwood	Penning	Hurst	McCoy	Ruiz	Ramczyk	Johnson	Shaheed	Carr	Jones Jr.	Prentice
10/1	TB	Kirkwood	Penning	Peat	McCoy	Hurst	Ramczyk	Graham	Olave	Carr	Kamara	Hill (TE)
10/8	@NE	Thomas	Penning	Hurst	McCoy	Ruiz	Ramczyk	Moreau	Olave	Carr	Kamara	Shaheed (WR)
10/15	@HOU	Thomas	Hurst	Garcia	McCoy	Ruiz	Ramczyk	Hill	Olave	Carr	Kamara	Shaheed (WR)
10/19	JAX	Thomas	Peat	Garcia	McCoy	Ruiz	Irving	Hill	Olave	Carr	Kamara	Moreau (TE)
10/29	@IND	Hill (TE)	Peat	Garcia	McCoy	Ruiz	Ramczyk	Johnson	Olave	Carr	Kamara	Moreau (TE)
11/5	CHI	Thomas	Peat	Hurst	McCoy	Ruiz	Ramczyk	Johnson	Olave	Carr	Kamara	Shaheed (WR)
11/12	@MIN	Thomas	Peat	Hurst	McCoy	Ruiz	Ramczyk	Johnson	Olave	Carr	Kamara	Hill (TE)
11/26	@ATL	Shaheed	Peat	Hurst	McCoy	Ruiz	Ramczyk	Johnson	Olave	Carr	Kamara	Young (T)
12/3	DET	Perry	Peat	Hurst	McCoy	Ruiz	Ramczyk	Moreau	Kirkwood	Carr	Kamara	Bowden (WR)
12/10	CAR	Perry	Peat	Hurst	McCoy	Ruiz	Young	Moreau	Kirkwood	Carr	Williams	Bowden (WR)
12/17	NYG											
12/21	@LAR											
12/31	@TB											
TBD	ATL											

							DEFENSE					
Date	Орр.	LDE	LDT	RDT	RDE	WLB	MLB	SAM	LCB	RCB	SS	FS
9/10	TEN	Jordan	Saunders	Shepherd	Granderson	Werner	Davis	Baun	Adebo	Lattimore	Maye	Mathieu
9/18	@CAR	Jordan	Saunders	Shepherd	Granderson	Werner	Davis	Baun	Adebo	Lattimore	Maye	Mathieu
9/24	@GB	Jordan	Saunders	Shepherd	Granderson	Werner	Davis	Taylor (CB)	Yiadom	Lattimore	Howden	Mathieu
10/1	TB	Jordan	Saunders	Shepherd	Granderson	Werner	Davis	Baun	Taylor	Lattimore	Abram	Mathieu
10/8	@NE	Jordan	Saunders	Shepherd	Granderson	Werner	Davis	Taylor (CB)	Adebo	Lattimore	Howden	Mathieu
10/15	@HOU	Jordan	Saunders	Shepherd	Granderson Werner		Davis	Baun	Adebo	Lattimore	Maye	Mathieu
10/19	JAX	Jordan	Saunders	Shepherd	Granderson Werner Granderson Werner		Davis	Taylor (CB)	Adebo	Lattimore	Maye	Mathieu
10/29	@IND	Jordan	Saunders	Shepherd	Granderson	Werner	Davis	Taylor (CB)	Adebo	Lattimore	Howden	Mathieu
11/5	СНІ	Jordan	Saunders	Shepherd	Granderson	Werner	Davis	Baun	Adebo	Lattimore	Maye	Mathieu
11/12	@MIN	Jordan	Saunders	Shepherd	Granderson	Werner	Davis	Taylor (CB)	Adebo	Lattimore	Maye	Mathieu
11/26	@ATL	Jordan	Saunders	Shepherd	Granderson	Werner	Davis	Taylor (CB)	Adebo	Yiadom	Maye	Mathieu
12/3	DET	Jordan	Saunders	Shepherd	Granderson	Baun	Davis	Taylor (CB)	Adebo	Yiadom	Howden	Mathieu
12/10	CAR	Jordan	Saunders	Shepherd	Granderson	Werner	Davis	Taylor (CB)	Adebo	Yiadom	Howden	Mathieu
12/17	NYG	Jordan	Saunders	Shepherd	Granderson	Werner	Davis	Taylor (CB)	Adebo	Yiadom	Howden	Mathieu
12/21	@LAR											
12/31	@TB											
TBD	ATL								·			

					INACTIV	E5			
Date	Орр.	Inactive	Inactive	Inactive	Inactive	Inactive	Inactive	Inactive	Inactive
9/10	TEN	Perry	Miller	Gray	Foskey	Saldiveri			
9/18	@CAR	Perry	Miller	Merritt	Phillips	Saldiveri	Bowden		
9/24	@GB	Adebo	Perry	Moreau	Phillips	Saldiveri			
10/1	TB	Adebo	Perry	Moreau	Phillips	Ruiz	Howden	Luton	
10/8	@NE	Johnson	Perry	Johnson Jr.	Young	Peat	Phillips	Luton	
10/15	@HOU	Johnson	Perry	Johnson Jr.	Phillips	Young	Gray	Luton	
10/19	JAX	Johnson	Perry	Gray	Hurst	Young	Phillips	Ramczyk	
10/29	@IND	Haener	Kirkwood	Hurst	Graham	Phillips			
11/5	CHI	Haener	Kirkwood	Summers	Graham	Saldiveri	Phillips		
11/12	@MIN	Haener	Miller	Saldiveri	Foskey	Graham			
11/26	@ATL	Haener	Miller	Saldiveri	Foskey	Graham	Phillips		
12/3	DET	Haener	Miller	Saldiveri	Dantzler	Maye	Werner	Shaheed	
12/10	CAR	Haener	Miller	Hill	Foskey	Mustipher	Rice	Shaheed	
12/17	NYG	Haener	Miller	Dantzler	Foskey	Rice	Olave	Ramczyk	
12/21	@LAR								
12/31	@TB								
TBD	ATL								

#### 2023 New Orleans Saints Game-By-Game

																		S	aint	S																			
			First D	own:	s		c	Offense		N	et Rushi	ng			Net P	assing	9			Fur	nb.	P	en.		Punt	s			Ret	turns				TD's		PAT	FG	2P	ТОР
Game	Pts	т	R	Pa	Pe	,	Att	Yards	Avg.	Att	Yards	Avg.	Α	С	Yds	TD	Int	Sk	Yds	#	Lst	#	Yds	#	Yds	Avg.	Р	Yds	ко	Yds	Int	Yds	Ru	Pa	Ret	M/A	M/A	M/A	
TEN	16	15	2	12	1		64	351	5.5	27	69	2.6	33	23	282	1	1	4	23	2	1	7	45	5	241	48.2	2	6	5	110	3	5	0	1	0	1/1	3/3	0/0	28:40
@CAR	20	23	10	11	2		74	341	4.6	33	134	4.1	37	22	207	0	1	4	29	0	0	3	32	5	210	42.0	1	16	2	47	0	0	2	0	0	2/2	2/2	0/0	32:49
@GB	17	15	5	9	1		60	252	4.2	22	77	3.5	34	23	175	1	0	4	29	0	0	7	102	7	293	41.9	1	76	2	32	1	0	0	1	1	2/2	1/2	0/0	27:25
TB	9	16	4	9	3		61	197	3.2	19	70	3.7	39	24	127	0	1	3	13	2	2	7	58	4	162	40.5	2	45	2	39	1	0	0	0	0	0/0	3/3	0/0	28:49
@NE	34	17	6	11	0		70	304	4.3	42	136	3.2	26	18	168	2	0	2	15	0	0	12	86	7	307	43.9	3	22	1	18	2	27	1	2	1	4/4	2/2	0/0	39:34
@HOU	13	24	9	13	2		78	430	5.5	25	89	3.6	51	33	341	1	1	2	16	1	1	7	83	3	126	42.0	0	0	1	19	1	10	0	1	0	1/1	2/4	0/0	31:33
JAX	24	25	8	15	2		87	407	4.7	31	112	3.6	55	33	295	1	1	1	6	1	0	3	34	4	169	42.3	0	0	0	0	0	0	1	1	0	1/1	3/4	1/1	36:10
@ND	38	24	10	12	2		66	511	7.7	36	161	4.5	29	20	350	2	0	1	4	1	1	8	73	4	158	39.5	4	46	0	0	1	27	3	2	0	5/5	1/1	0/0	30:09
CHI	24	18	6	11	1		62	301	4.9	27	87	3.2	35	26	214	3	0	0	0	0	0	1	5	4	164	41.0	2	20	1	24	3	5	0	3	0	3/3	1/2	0/0	29:20
@MN	19	16	4	10	2	-	61	280	4.6	15	65	4.3	43	26	215	2	2	3	17	1	0	9	74	6	279	46.5	2	22	2	54	0	0	0	2	0	0/0	1/1	2/2	26:54
@ATL	15	22	6	13	3	-	67	444	6.6	28	148	5.3	38	24	296	0	1	1	8	2	1	6	50	1	46	46.0	1	6	0	0	2	21	0	0	0	0/0	5/6	0/0	31:34
DET	28	23	10	12	1	-	67	362	5.4	36	113	3.1	29	19	249	1	1	2	18	1	1	6	50	4	180	45.0	5	30	1	18	0	0	3	1	0	4/4	0/0	0/0	32:10
CAR	28	14	5	8	1		52	207	4.0	25	97	3.9	26	18	110	2	1	1	9	0	0	3	30	5	200	40.0	2	23	1	28	0	0	1	2	1	4/4	0/1	0/0	25:10
NYG	24	20	7	11	2		58	296	5.1	28	87	3.1	29	23	209	3	0	1	9	0	0	6	58	4	167	41.8	3	35	2	36	0	0	0	3	0	3/3	1/1	0/0	33:27
@LAR	0	0	0	0	0		0	0	0.0	0	0	0.0	0	0	0	0	0	0	0	0	0	0	0	0	0	0.0	0	0	0	0	0	0	0	0	0	0/0	0/0	0/0	00:00
@ТВ	0	0	0	0	0		0	0	0.0	0	0	0.0	0	0	0	0	0	0	0	0	0	0	0	0	0	0.0	0	0	0	0	0	0	0	0	0	0/0	0/0	0/0	00:00
ATL	0	0	0	0	0		0	0	0.0	0	0	0.0	0	0	0	0	0	0	0	0	0	0	0	0	0	0.0	0	0	0	0	0	0	0	0	0	0/0	0/0	0/0	00:00
Totals	309	272	92	157	23	9	927	4683	5.1	394	1445	3.7	504	332	3238	19	10	29	196	11	7	85	780	63	2702	42.9	28	347	20	425	14	95	11	19	3	30/30	25/32	3/3	30:47

																0	)pp	one	ent	В																		
			First D	owns			Offense		N	et Rushi	ng			Net P	assin	g			Fu	mb.	P	en.		Punt	s			Ret	urns				TD's		PAT	FG	2P	ТОР
Game	Pts	т	R	Pa	Pe	Att	Yards	Avg.	Att	Yards	Avg.	Α	С	Yds	TD	Int	Sk	Yds	#	Lst	#	Yds	#	Yds	Avg.	Р	Yds	ко	Yds	Int	Yds	Ru	Pa R	et	M/A	M/A	M/A	
TEN	15	16	5	8	3	59	285	4.8	22	104	4.7	34	16	181	0	3	3	17	0	0	6	45	3	107	35.7	4	37	0	0	1	10	0	0	)	0/0	5/5	0/0	31:20
@CAR	17	14	4	8	2	56	239	4.3	19	100	5.3	33	22	139	1	0	4	14	1	1	6	35	5	239	47.8	2	15	0	0	1	11	0	1 (	)	0/0	3/3	1/1	27:11
gGB	18	21	5	13	3	71	340	4.8	26	95	3.7	44	22	245	1	1	1	14	1	0	11	90	4	153	38.3	3	4	1	24	0	0	1	1 (	)	1/1	1/1	1/1	32:35
ТВ	26	21	6	13	2	67	353	5.3	33	114	3.5	33	25	239	3	1	1	7	0	0	11	91	4	190	47.5	1	7	0	0	1	4	0	3	)	2/2	2/2	0/1	31:11
gne	0	8	1	4	3	51	156	3.1	18	45	2.5	31	15	111	0	2	2	21	2	1	5	30	8	353	44.1	2	1	2	42	0	0	0	0	)	0/0	0/1	0/0	20:26
енои	20	19	7	9	3	60	297	5.0	31	120	3.9	27	13	177	2	1	2	22	0	0	3	29	5	237	47.4	0	0	1	18	1	0	0	2	)	2/2	2/2	0/0	28:27
JAX	31	18	7	9	2	56	330	5.9	26	113	4.3	30	21	217	1	0	0	0	2	2	5	42	5	224	44.8	2	9	0	0	1	24	2	1	1	4/4	1/1	0/0	23:50
@ND	27	19	6	10	3	67	371	5.5	24	164	6.8	41	23	207	2	1	2	0	0	0	6	30	5	258	51.6	1	7	0	0	0	0	1	2	)	3/3	2/2	0/0	29:51
CHI	17	20	7	13	0	64	368	5.8	32	156	4.9	30	18	212	2	3	2	8	3	2	8	71	2	95	47.5	0	0	0	0	0	0	0	2	)	2/2	1/2	0/0	30:40
@MIN	27	23	8	12	3	68	388	5.7	33	125	3.8	34	23	263	1	0	1	5	0	0	5	35	6	258	43.0	2	12	0	0	2	4	2	1	)	3/3	2/3	0/0	33:06
@ATL	24	25	15	9	1	62	396	6.4	41	228	5.6	21	13	168	1	2	0	0	0	0	5	35	2	91	45.5	1	9	2	43	1	92	1	1	1	3/3	1/1	0/0	28:26
DET	33	18	7	9	2	56	347	6.2	30	142	4.7	25	16	205	2	0	1	8	1	0	6	45	5	254	50.8	2	13	3	58	1	13	2	2	)	3/3	2/2	0/1	27:50
CAR	6	16	11	4	1	79	303	3.8	39	204	5.2	36	13	99	0	0	4	38	3	2	4	27	2	86	43.0	2	1	2	37	1	2	0	0	)	0/0	2/3	0/0	34:50
NYG	6	12	3	7	2	61	193	3.2	16	60	3.8	38	22	133	0	0	7	57	0	0	5	32	5	238	47.6	2	15	0	0	0	0	0	0	)	0/0	2/2	0/0	26:33
@LAR	0	0	0	0	0	0	0	0.0	0	0	0.0	0	0	0	0	0	0	0	0	0	0	0	0	0	0.0	0	0	0	0	0	0	0	0	)	0/0	0/0	0/0	00:00
етв	0	0	0	0	0	0	0	0.0	0	0	0.0	0	0	0	0	0	0	0	0	0	0	0	0	0	0.0	0	0	0	0	0	0	0	0	)	0/0	0/0	0/0	00:00
ATL	0	0	0	0	0	0	0	0.0	0	0	0.0	0	0	0	0	0	0	0	0	0	0	0	0	0	0.0	0	0	0	0	0	0	0	0	)	0/0	0/0	0/0	00:00
Totals	267	250	92	128	30	877	4366	5.0	390	1770	4.5	457	262	2596	16	14	30	211	13	8	86	637	61	2783	45.6	24	130	11	222	10	160	9	16	2 2	23/23	26/30	2/4	29:13

#### **2023 SUPERLATIVES**

2020 001 21(2)(111720					
NEW ORLEANS SAINTS					
Category		High		Low	
POINTS	38	at IND, 10/29/23	9	vs TB, 10/1/23	
TOTAL FIRST DOWNS	25	vs JAX, 10/19/23	14	vs CAR, 12/10/23	
RUSHING FIRST DOWNS	10	3x, Last vs DET, 12/3/23	2	vs TEN, 9/10/23	
PASSING FIRST DOWNS	15	vs JAX, 10/19/23	8	vs CAR, 12/10/23	
PENALTY FIRST DOWNS	3	2x, Last at ATL, 11/26/23	0	at NE, 10/8/23	
3RD DOWN CONVERSIONS	7	3x, Last vs CHI, 11/5/23	3	2x, Last vs CAR, 12/10/23	
4TH DOWN CONVERSIONS	4	vs JAX, 10/19/23	0	8x, Last vs NYG, 12/17/23	
TOTAL NET YARDS	511	at IND, 10/29/23	207	vs CAR, 12/10/23	
TOTAL PLAYS	87	vs JAX, 10/19/23	52	vs CAR, 12/10/23	
NET RUSHING YARDS	161	at IND, 10/29/23	65	at MIN, 11/12/23	
RUSHING ATTEMPTS	42	at NE, 10/8/23	15	at MIN, 11/12/23	
NET PASSING YARDS	350	at IND, 10/29/23	110	vs CAR, 12/10/23	
PASS ATTEMPTS	55	vs JAX, 10/19/23	26	at NE, 10/8/23	
PASS COMPLETIONS	33	2x, Last vs JAX, 10/19/23	18	2x, Last vs CAR, 12/10/23	
INTERCEPTIONS	2	at MIN, 11/12/23	0	5x, Last vs NYG, 12/17/23	
TIMES SACKED	4	3x, Last at GB, 9/24/23	0	vs CHI, 11/5/23	
PUNTS	7	2x, Last at NE, 10/8/23	1	at ATL, 11/26/23	
PENALTIES	12	at NE, 10/8/23	1	vs CHI, 11/5/23	
PENALTY YARDS	102	at GB, 9/24/23	5	vs CHI, 11/5/23	
FUMBLES	2	3x, Last at ATL, 11/26/23	0	6x, Last vs NYG, 12/17/23	
FUMBLES LOST	2	vs TB, 10/1/23	0	8x, Last vs NYG, 12/17/23	
TOUCHDOWNS	5	at IND, 10/29/23	0	2x, Last at ATL, 11/26/23	
RUSHING	3	2x, Last vs DET, 12/3/23	0	8x, Last vs NYG, 12/17/23	
PASSING	3	2x, Last vs NYG, 12/17/23	0	3x, Last at ATL, 11/26/23	
RETURNS	1	3x, Last vs CAR, 12/10/23	 0	10x, Last vs DET, 12/3/23	
TIME OF POSSESSION	39:24	at NE, 10/8/23	 25:10	vs CAR, 12/10/23	

OPPONENTS					
Category		High		Low	
POINTS	33	vs DET, 12/3/23	0	at NE, 10/8/23	
TOTAL FIRST DOWNS	25	at ATL, 11/26/23	8	at NE, 10/8/23	
RUSHING FIRST DOWNS	15	at ATL, 11/26/23	1	at NE, 10/8/23	
PASSING FIRST DOWNS	13	3x, Last vs CHI, 11/5/23	4	2x, Last vs CAR, 12/10/23	
PENALTY FIRST DOWNS	3	6x, Last at MIN, 11/12/23	0	vs CHI, 11/5/23	
3RD DOWN CONVERSIONS	8	3x, Last vs CAR, 12/10/23	1	at NE, 10/8/23	
4TH DOWN CONVERSIONS	3	vs NYG, 12/17/23	0	6x, Last at ATL, 11/26/23	
TOTAL NET YARDS	396	at ATL, 11/26/23	156	at NE, 10/8/23	
TOTAL PLAYS	79	vs CAR, 12/10/23	51	at NE, 10/8/23	
NET RUSHING YARDS	228	at ATL, 11/26/23	45	at NE, 10/8/23	
RUSHING ATTEMPTS	41	at ATL, 11/26/23	18	at NE, 10/8/23	
NET PASSING YARDS	263	at MIN, 11/12/23	111	at NE, 10/8/23	
PASS ATTEMPTS	44	at GB, 9/24/23	21	at ATL, 11/26/23	
PASS COMPLETIONS	25	vs TB, 10/1/23	13	3x, Last vs CAR, 12/10/23	
INTERCEPTIONS	3	2x, Last vs CHI, 11/5/23	0	5x, Last vs NYG, 12/17/23	
TIMES SACKED	7	vs NYG, 12/17/23	0	vs JAX, 10/19/23	
PUNTS	8	at NE, 10/8/23	2	2x, Last vs CAR, 12/10/23	
PENALTIES	11	2x, Last vs TB, 10/1/23	3	at HOU, 10/15/23	
PENALTY YARDS	91	vs TB, 10/1/23	27	vs CAR, 12/10/23	
FUMBLES	3	2x, Last vs CAR, 12/10/23	0	7x, Last vs NYG, 12/17/23	
FUMBLES LOST	2	3x, Last vs CAR, 12/10/23	0	9x, Last vs NYG, 12/17/23	
TOUCHDOWNS	4	2x, Last vs DET, 12/3/23	0	4x, Last vs NYG, 12/17/23	
RUSHING	2	3x, Last vs DET, 12/3/23	0	6x, Last vs NYG, 12/17/23	
PASSING	3	vs TB, 10/1/23	0	4x, Last vs NYG, 12/17/23	
RETURNS	1	2x, Last at ATL, 11/26/23	0	12x, Last vs NYG, 12/17/23	
TIME OF POSSESSION	34:50	vs CAR, 12/10/23	20:26	at NE, 10/8/23	

CATEGORY	SAINTS			OPPO	NENTS	
PASS ATTEMPTS	55	Derek Carr	vs JAX, 10/19/23	44	Jordan Love	at GB, 9/24/23
PASS COMPLETIONS	33	Derek Carr	vs JAX, 10/19/23	25	Baker Mayfield	vs TB, 10/1/23
ROSS PASSING YARDS	353	Derek Carr	at HOU, 10/15/23	268	Joshua Dobbs	vs TEN, 9/10/23
COMPLETION PERCENTAGE	82.1%	Derek Carr	vs NYG, 12/17/23	78.1%	Baker Mayfield	vs TB, 10/1/23
OUCHDOWN PASSES	3	Derek Carr	vs NYG, 12/17/23	3	Baker Mayfield	vs TB, 10/1/23
ASSES HAD INTERCEPTED	2	Jameis Winston	at MIN, 11/12/23	3	R. Tannehill/ T. Bagent	2x, Last vs CHI, 11/5/23
USHING ATTEMPTS	22	Alvin Kamara	at NE, 10/8/23	23	Chuba Hubbard	vs CAR, 12/10/23
ARDS RUSHING	80	Alvin Kamara	at NE, 10/8/23	95	Jonathan Taylor	at IND, 10/29/23
USHING TOUCHDOWNS	2	T. Jones Jr./ T. Hill/ A. Kamara	3x, Last vs DET, 12/3/23	2	Travis Etienne	vs JAX, 10/19/23
ONGEST RUN FROM SCRIMMAGE	29	Lynn Bowden Jr.	at ATL, 11/26/23	48	Miles Sanders	vs CAR, 12/10/23
ECEPTIONS	13	Alvin Kamara	vs TB, 10/1/23	11	T.J. Hockenson	at MIN, 11/12/23
ECEIVING YARDS	153	Rashid Shaheed	at IND, 10/29/23	140	Sam LaPorta	vs DET, 12/3/23
RECEIVING TOUCHDOWNS	1	)/ C. Olave (4x)/ F. Moreau/ M. Thomas/A. Kamara/ J. Johnson (2x	12x, Last vs NYG, 12/17/23	2	Cole Kmet	vs CHI, 11/5/23
ONGEST PASS RECEPTION	58	Rashid Shaheed	at IND, 10/29/23	48	Sam LaPorta	vs DET, 12/3/23
OTAL YARDS FROM SCRIMMAGE	153	A. Kamara/R. Shaheed	2x, Last at IND, 10/29/23	123	Bijon Robinson	at ATL, 11/26/23
TELD GOALS	5	Blake Grupe	at ATL, 11/26/23	5	Nick Folk	vs TEN, 9/10/23
ONGEST FIELD GOAL ATTEMPT	55	Blake Grupe	vs CHI, 11/5/23	54	Eddie Pineiro	at CAR, 9/18/23
ONGEST FIELD GOAL MADE	55	Blake Grupe	vs CHI, 11/5/23	54	Eddie Pineiro	at CAR, 9/18/23
PUNTS	7	Lou Hedley (2x)	2x, Last at NE, 10/8/23	8	Bryce Baringer	at NE, 10/8/23
ONGEST PUNT	62	Lou Hedley	vs JAX, 10/19/23	63	J. Camarda/ C. Johnston	2x, Last at HOU, 10/15/23
ONGEST PUNT RETURN	76	Rashid Shaheed	at GB, 9/24/23	14	Kearis Jackson	vs TEN, 9/10/23
ONGEST KICKOFF RETURN	28	R. Shaheed/ L. Bowden	2x, Last vs CAR, 12/10/23	24	K. Nixon/ R. Blackshear	2x, Last vs CAR, 12/10/23
ACKLES	12	Demario Davis	at IND, 10/29/23	15	B. Cashman/ T. Edwards	2x, Last vs CHI, 11/5/23
NTERCEPTIONS	2	P. Adebo/ T. Mathieu	2x, Last at ATL, 11/26/23	1	/ D. Delaney/ S. Nelson/ F. Oluokun/ B. Murphy, M. Blackmon/ J	8x, Last vs DET, 12/3/23
ONGEST INTERCEPTION RETURN	27	T. Mathieu/ P. Adebo	2x, Last at IND, 10/29/23	92	Jessie Bates	at ATL, 11/26/23
LONGEST FUMBLE RETURN	8	D'Marco Jackson	vs CAR, 12/10/23	0	A. Hooker/ V. Vea, A. Winfield/ A. Huggins/ J. Paschal	4x, Last vs DET, 12/3/23

#### 2023 BIG GAMES

*****		100 M 1 D 1		400 M . I B . I	
300-Yard Passers		100-Yard Rushers		100-Yard Receivers	
Derek Carr vs TN, 9/10/23	305		112	Chris Olave	vs TEN, 9/10/23
Derek Carr at HOU, 10/15/23	353		104	Chris Olave	at GB, 9/24/23
Derek Carr vs JAX, 10/19/23	301		153	Rashid Shaheed	at IND, 10/29/23
Derek Carr at IND, 10/29/23	310		114	Chris Olave	at ATL, 11/26/23
Derek Carr at ATL, 11/26/23	304		119	Chris Olave	vs DET, 12/3/23
PONENTS					
300-Yard Passers		100-Yard Rushers		100-Yard Receivers	
			114	Chris Godwin	vs TB, 10/1/23
			134	T.J. Hockenson	at MIN, 11/12/23
			140	Sam LaPorta	vs DET, 12/3/23
·		•			
•					

#### 2023 NEW ORLEANS SAINTS SUPPLEMENTAL STATISTICS

#### DRIVE ENGINEERING

SAIN	TS														
Date	Орр.	Drives	TD	FG	Miss FG	Punt	<b>Bk Punt</b>	Fumble	INT	Downs	Safety	Half	Game	Off.Pts.	Score Pct.
9/10	TEN	12	1	3	0	5	0	1	1	0	0	0	0	16	33.3%
9/18	@CAR	11	2	2	0	5	0	0	1	0	0	0	1	20	36.4%
9/24	@GB	10	1	1	1	7	0	0	0	0	0	0	0	10	20.0%
10/1	TB	11	0	3	0	4	0	2	1	0	0	1	0	9	27.3%
10/8	@NE	14	3	2	0	7	0	0	0	0	0	1	1	27	35.7%
10/15	@HOU	10	1	2	2	3	0	0	1	1	0	0	0	13	30.0%
10/19	JAX	14	2	3	1	4	0	0	1	2	0	1	0	24	35.7%
10/29	@IND	12	5	1	0	4	0	1	0	0	0	1	0	38	50.0%
11/5	CHI	11	2	1	1	2	0	2	3	0	0	0	0	17	27.3%
11/12	@MIN	13	2	1	0	6	0	0	2	0	0	1	1	19	23.1%
11/26	@ATL	10	0	5	1	1	0	1	1	0	0	1	0	15	50.0%
12/3	DET	12	4	0	0	4	0	1	1	1	0	1	0	28	33.3%
12/10	CAR	11	3	0	1	5	0	0	1	0	0	0	1	21	27.3%
12/17	NYG	9	3	1	0	4	0	0	0	0	0	0	1	24	44.4%
12/21	@LAR	0	0	0	0	0	0	0	0	0	0	0	0	0	#DIV/0!
12/31	@TB	0	0	0	0	0	0	0	0	0	0	0	0	0	#DIV/0!
TBD	ATL	0	0	0	0	0	0	0	0	0	0	0	0	0	#DIV/0!
То	tals	160	29	25	7	61	0	8	13	4	0	7	5	281	33.8%

OPPO	ONENT	S													
Date	Орр.	Drives	TD	FG	Miss FG	Punt	<b>Bk Punt</b>	Fumble	INT	Downs	Safety	Half	Game	Off.Pts.	Score Pct.
9/10	TEN	12	0	5	0	3	1	0	3	0	0	0	0	15	41.7%
9/18	@CAR	11	1	3	0	5	0	1	0	0	0	1	0	17	36.4%
9/24	@GB	12	2	1	0	4	0	0	1	2	0	1	1	18	25.0%
10/1	TB	11	3	2	0	0	0	0	1	0	0	0	1	26	45.5%
10/8	@NE	14	0	0	1	8	0	1	2	2	0	0	0	0	0.0%
10/15	@HOU	12	2	2	0	5	0	0	1	0	0	1	1	20	33.3%
10/19	JAX	12	3	1	0	5	0	1	0	1	0	0	1	24	33.3%
10/29	@IND	12	3	2	0	5	0	0	1	0	0	0	1	27	41.7%
11/5	CHI	11	3	1	1	4	0	0	0	1	0	1	1	24	36.4%
11/12	@MIN	12	3	2	1	6	0	0	0	0	0	0	0	27	41.7%
11/26	@ATL	9	2	1	0	2	0	0	2	1	0	0	1	17	33.3%
12/3	DET	12	4	2	0	5	0	0	0	0	0	0	1	33	50.0%
12/10	CAR	12	0	2	1	2	0	2	0	5	0	0	0	6	16.7%
12/17	NYG	9	0	2	0	5	0	0	0	2	0	0	0	6	22.2%
12/21	@LAR	0	0	0	0	0	0	0	0	0	0	0	0	0	#DIV/0!
12/31	@TB	0	0	0	0	0	0	0	0	0	0	0	0	0	#DIV/0!
TBD	ATL	0	0	0	0	0	0	0	0	0	0	0	0	0	#DIV/0!
To	tals	161	26	26	4	59	1	5	11	14	0	4	8	260	32.3%

#### INSIDE THE RED ZONE

SAIN															
Date	Opp.	No.	TD	FG	MFG	INT	Fumble	Downs	Punt	Half	End Reg	Game	TD%	Score Pct.	Points
9/10	TEN	4	1	2	0	0	0	0	0	0	0	1	25%	75%	13
9/18	@CAR	4	2	2	0	0	0	0	0	0	0	0	50%	!00%	20
9/24	@GB	2	1	1	0	0	0	0	0	0	0	0	50%	100%	10
10/1	TB	2	0	2	0	0	0	0	0	0	0	0	0%	100%	6
10/8	@NE	4	3	0	0	0	0	0	0	0	0	1	75%	75%	21
10/15	@HOU	3	0	1	1	0	0	1	0	0	0	0	0%	33.33%	3
10/19	JAX	5	2	2	0	0	0	1	0	0	0	0	40%	80%	21
10/29	@IND	4	3	1	0	0	0	0	0	0	0	0	75%	100%	24
11/5	CHI	5	3	0	0	0	0	1	0	0	1	0	60%	60%	21
11/12	@MIN	2	2	0	0	0	0	0	0	0	0	0	100%	100%	16
11/26	@ATL	5	0	3	0	1	1	0	0	0	0	0	0%	60%	9
12/3	DET	4	4	0	0	0	0	0	0	0	0	0	100%	100%	28
12/10	CAR	4	3	0	1	0	0	0	0	0	0	0	75%	75%	21
12/17	NYG	2	2	0	0	0	0	0	0	0	0	0	100%	100%	14
12/21	@LAR	0	0	0	0	0	0	0	0	0	0	0	0	0	0
12/31	@TB	0	0	0	0	0	0	0	0	0	0	0	0	0	0
TBD	ATL	0	0	0	0	0	0	0	0	0	0	0	0	0	0
То	tals	50	26	14	2	1	1	3	0	0	1	2	52.0%	80.0%	227

OPPO	DNENT	s													
Date	Орр.	No.	TD	FG	MFG	INT	Fumble	Downs	Punt	Half	End Reg	Game	TD%	Score Pct.	Points
9/10	TEN	3	0	3	0	0	0	0	0	0	0	0	0%	100%	9
9/18	@CAR	3	1	1	0	0	1	0	0	0	0	0	33.33%	66.67%	11
9/24	@GB	3	2	0	0	0	0	1	0	0	0	0	66.67%	66.67%	15
10/1	TB	4	3	1	0	0	0	0	0	0	0	0	75%	100%	26
10/8	@NE	0	0	0	0	0	0	0	0	0	0	0	0	0	0
10/15	@HOU	4	2	2	0	0	0	0	0	0	0	0	50%	100%	20
10/19	JAX	2	2	0	0	0	0	0	0	0	0	0	100%	100%	14
10/29	@IND	3	2	1	0	0	0	0	0	0	0	0	66.67%	100%	17
11/5	CHI	4	2	1	1	0	0	1	0	0	0	1	50%	75%	17
11/12	@MIN	3	2	1	0	0	0	0	0	0	0	0	66.67%	100%	17
11/26	@ATL	2	1	0	0	1	0	0	0	0	0	0	50%	50%	7
12/3	DET	5	3	2	0	0	0	0	0	0	0	0	60%	100%	27
12/10	CAR	2	0	1	1	0	0	0	0	0	0	0	0%	50%	3
12/17	NYG	0	0	0	0	0	0	0	0	0	0	0			0
12/21	@LAR	0	0	0	0	0	0	0	0	0	0	0	0	0	
12/31	@TB	0	0	0	0	0	0	0	0	0	0	0	0	0	
TBD	ATL	0	0	0	0	0	0	0	0	0	0	0	0	0	
To	tals	38	20	13	2	1	1	2	0	0	0	1	52.6%	86.8%	183

#### 2023 NEW ORLEANS SAINTS SCORING PLAYS

Opp	Qtr	Time	Disc	Diama	Yards	Time	Saints	
vs TEN	1		B. Grupe 26 vd. Field Goal	9	67	3:22	3	1
vs TEN	2		B. Grupe 33 vd. Field Goal	7	14	2:17	6	۰
/s TEN	3		B. Grupe 53 yd. Field Goal	7	60	3:30	9	т
s TEN	3		R. Shaheed 19 yd. pass from D. Carr	5	33	1:45	16	Н
t CAR	1		B. Grupe 28 yd. Field Goal	15	65	6:28	3	Н
t CAR	2		B. Grupe 28 vd. Field Goal	12	51	4:23	6	+
t CAR	3		B. Grupe 23 yd. Field Goal T. Jones Jr. 2 vd run	10	75	4:23 6:14	13	+
t CAR	4		T. Jones Jr. 2 yd run	6	79	2:16	20	+
								_
t GB	1		J. Graham 8 yd. pass from D. Carr	9	56	4:04	7	+
t GB	2		R. Shaheed 76 yd. Punt Return				14	+
t GB	2		B. Grupe 25 yd. Field Goal	14	82	4:24	17	1
s TB	1		B. Grupe 37 yd. Field Goal	11	56	5:40	3	1
s TB	3		B. Grupe 32 yd. Field Goal	12	57	7:09	6	
s TB	4		B. Grupe 44 yd. Field Goal	14	49	5:02	9	
t NE	1		T. Mathieu 27 yd. interception return				7	Т
t NE	2	14:23	A. Kamara 2 yd. run	8	62	4:16	14	Т
NE.	2	10:47	C. Olave 5 yd. pass from D. Carr	5	59	2:35	21	Т
NE.	3	11:34	B. Grupe 54 yd. Field Goal	4	6	2:26	24	t
NE	4	13:03	F. Moreau 6 yd pass from D. Carr	6	31	3:04	31	T
NE	4		B. Grupe 53 yd. Field Goal	4	2	1:32	34	t
HOU	1	0:13	R. Shaheed 34 yd. pass from D. Carr	9	75	3:28	7	t
HOU	2		B. Grupe 48 yd. Field Goal	13	46	2:38	10	t
HOU	3		B. Grupe 45 yd. Field Goal	10	48	4:44	13	t
JAX	1		B. Grupe 23 vd. Field Goal	6	12	2:10	3	t
JAX	2		B. Grupe 35 vd. Field Goal	8	29	3:44	6	+
JAX	3	9:49	B. Grupe 42 yd. Field Goal	11	52	5:11	9	+
								+
JAX	4	14:21 6:38	T. Hill 1 yd. run M. Thomas 17 yd. Pass from D. Carr (D. Carr- A. Kamara Pass)	16	75	7:26 0:51	16 24	+
				3	53			4
IND	1		A. Kamara 18 yd. Pass from D. Carr	7	75	3:12	7	4
IND	2		T. Hill 20 yd. run	8	75	4:11	14	1
IND	2		R. Shaheed 58 yd. Pass from D. Carr	2	63	0:42	21	1
IND	3		A. Kamara 16 yd. run	7	71	3:37	28	
IND	4		T. Hill 1 yd. run	8	76	3:53	35	
IND	4		B. Grupe 27 yd. Field Goal	9	58	3:24	38	
CHI	- 1	0:44	C. Olave 8 yd. Pass from D. Carr	10	45	5:04	7	T
CHI	2	6:05	T. Hill 2 yd. Pass from D. Carr	11	75	6:47	14	T
CHI	3	11:43	B. Grupe 55 yd. Field Goal	4	2	1:16	17	Ť
s CHI	4	11:05	J. Johnson 3 yd. Pass from T. Hill	5	47	2:54	24	Ť
MIN	1	1:19	B. Grupe 48 yd. Field Goal	10	46	4:58	3	Ť
MIN	3		C. Olave 14 yd. Pass from J. Winston (A. Kamara Run)	10	75	4:43	11	t
MIN	4	11:40	A. Perry 15 yd. Pass from J. Winston (A. Kamara Run)	9	56	3:15	19	t
ATL	1		B. Grupe 25 yd. Field Goal	10	77	3:58	3	t
ATL	2		B. Grupe 52 vd. Field Goal	7	41	2:30	6	+
ATL	2		B. Grupe 41 yd. Field Goal	12	52	5:02	9	+
ATL	3		B. Grupe 45 yd. Field Goal	14	65	8:13	12	t
ATL	4		B. Grupe 39 yd. Field Goal	8	54	3:33	15	+
DET	2		J. Graham 6 yd. Pass from D. Carr	13	84	6:39	7	+
DET	3			10	75	4:56	14	4
DET	3		A. Kamara 2 yd. run	7	62	4:56 3:37	21	+
DET	4		T. Hill 1 yd. run	12	75	6:37	21	4
			A. Kamara 1 yd. run					4
CAR	2		A. Kamara 9 yd. run	6	44	3:12	7	1
CAR	2		D. Jackson 8 yd. fumble return				14	1
CAR	4		C. Olave 7 yd. Pass from D. Carr	5	64	2:13	21	1
CAR	4		J. Graham 4 yd. Pass from D. Carr	4	24	0:58	28	
NYG	1	0:29	K. Kirkwood 7 yd. pass from D. Carr	11	68	6:35	7	T
NYG	3	8:39	J. Johnson 23 yd. Pass from D. Carr	10	68	6:21	14	Τ
NYG	3	4:17	B. Grupe 50 yd. Field Goal	5	25	2:03	17	T
s NYG	4		J. Graham 1 yd. Pass from D. Carr	11	65	7:02	24	t
	Totale:		16 pass, 11 rush, 3 return, 0 safeties), 25 FGs - 309 pts				+	t

pp	Qtr	Time	Play	Plays	Yards	Time	Saints	S
s TEN	1	13:40	N. Folk 50 yd. Field Goal	4	-8	1:16	0	т
s TEN	1	3:07	N. Folk 27 yd. Field Goal	11	66	7:11	3	T
s TEN	2		N. Folk 31 yd. Field Goal	7	57	2:49	6	Т
TEN	4	11:12	N. Folk 45 yd. Field Goal	12	48	5:11	16	٦
s TEN	4	2:17	N. Folk 29 yd. Field Goal	9	62	4:25	16	7
CAR	1	7:04	E. Piniero 52 yd. Field Goal	9	31	4:53	0	ī
CAR	3	9:10	E. Piniero 54 yd. Field Goal	4	5	1:15	6	7
CAR	4	5:30	E. Pineiro 36 yd. Field Goal	11	62	7:17	13	
CAR	4	1:16	A. Thielen 3 yd. pass from B. Young (B. young- A. Thielen Pass)	11	75	1:58	20	
GB	4	11:00	A Carlson 38 yd. Field Goal	7	46	1:50	17	
GB	4	6:58	J. Love 1 yd. run (J. Love- S. Toure Pass)	7	80	1:29	17	١
GB	4	2:56	R. Doubs 8 yd. pass from J. Love	9	80	2:27	17	
ТВ	2	5:19	C. Otton 4 vd. pass from B. Mayfield	17	87	8:51	3	•
ТВ	2	0:19	T. Palmer 1 vd. pass from B. Mavfield	2	6	0:10	3	١
ТВ	4	13:31	C. McLaughlin 51 vd. Field Goal	6	42	2:18	6	٠
ТВ	4	3:44	D. Thompkins 5 vd. pass from B. Mayfield (Pass Failed)	10	75	4:45	9	١
TB	4	2:24	C. McLauchlin 28 vd. Field Goal	4	9	0:58	9	٠
HOU	1	3:41	D. Schultz 1 vd. pass from C.J. Stroud	6	59	2:15	0	۰
HOU	2	10:28	K. Fairbaim 24 vd. Field Goal	11	70	4:45	7	٠
HOU	2		R. Woods 6 yd. pass from C.J. Stroud	10	65	6:11	7	٠
HOU	3	7:01	K. Fairbairn 22 vd. Field Goal	6	46	2:09	10	
JAX	1	9:44	T. Etienne 2 vd. run	10	75	5:16	0	۰
JAX	2	13:09	T. Etienne 17 vd. run	7	75	3:17	3	
JAX	2	0:32	B. McManus 43 yd. Field Goal	10	50	1:25	6	
JAX	3	6:47	F. Oluokun 24 vd. Interception return	1			9	
JAX	4	3:08	C. Kirk 44 yd. pass from T. Lawrence	2	46	0:37	24	
IND	- 1	6:56	M. Pittman 10 yd. Pass from G. Minshew	7	81	4:19	0	
IND	2		M. Gay 20 yd. Field Goal	9	73	3:55	7	
IND	2		Z. Moss 1 yd. run	6	30	2:36	7	
IND	2	0:21	M. Gay 42 vd. Field Goal	13	51	5:21	21	٠
IND	4		A. Ogletree 33 yd. Pass from G. Minshew	6	75	2:30	35	
CHI	1		C. Kmet 18 vd. Pass from T. Bagent	9	75	3:39	0	۰
CHI	2		C. Kmet 9 yd. Pass from T. Begent	6	75	2:52	7	
CHI	3		C. Santos 31 yd. Field Goal	13	62	8:16	17	
MIN	1		G. Joseph 40 yd. Field Goal	8	53	4:13	0	
MIN	2		T. Chandler 2 vd. run	11	75	6:05	3	
MIN	2	3:30	J. Dobbs 7 yd. run	9	82	4:41	3	
MIN	2		T. Hockenson 28 vd. Pass from J. Dobbs	7	76	1:31	3	
MIN	3		G. Joseph 33 yd. Field Goal	7	49	2:47	3	
ATL	1		J. Bates 92 vd. Interception return	1			3	۰
ATL	2		B. Robinson 10 vd. run	10	78	5:20	6	•
ATL	4	9:57	B. Robinson 26 vd. pass from D. Ridder	9	95	5:03	12	٠
ATL	4	1:47	Y. Koo 39 vd. Field Goal	10	54	4:37	15	٠
DET	1		D. Montgomery 2 vd. run	7	80	3:45	0	۰
DET	1		S. LaPorta 13 vd. Pass from J. Godd	3	17	0:40	0	٠
DET	1	8:15	A. St. Brown 25 vd. Pass from J. Goff	3	54	1:19	0	٠
DET	2		R. Patterson 26 vd. Field Goal	12	62	5:16	7	•
DET	3		R. Patterson 32 vd. Field Goal	7	65	4:34	21	٠
DET	4		J. Williams 19 yd. run (Pass Failed)	2	26	0:49	21	٠
CAR	2		E. Pineiro 47 vd. Field Goal	12	46	5:39	7	٠
CAR	3		E. Pineiro 47 yd. Field Goal	12	75	6:16	14	٠
NYG	1		R. Bullock 56 vd. Field Goal	9	37	5:00	0	۰
NYG	2	0:00		13	39	2:55	7	•

#### GOAL-TO-GO SITUATIONS

SAINTS															
Date	Opp.	No.	TD	FG	MFG	INT	Fumble	Downs	Punt	Half	End Reg	Game	TD%	Score Pct.	Points
9/10	TEN	1	0	0	0	0	0	0	0	0	0	1	0.0%	0.0%	0
9/18	@CAR	3	2	1	0	0	0	0	0	0	0	0	66.7%	100.0%	17
9/24	@GB	1	0	1	0	0	0	0	0	0	0	0	0.0%	100.0%	3
10/1	TB	0	0	0	0	0	0	0	0	0	0	0			0
10/8	@NE	3	3	0	0	0	0	0	0	0	0	0	100.0%	100.0%	21
10/15	@HOU	0	0	0	0	0	0	0	0	0	0	0			0
10/19	JAX	3	1	1	0	0	0	1	0	0	0	0	33.3%	66.7%	10
10/29	@IND	2	1	1	0	0	0	0	0	0	0	0	50.0%	100.0%	10
11/5	CHI	4	3	0	0	0	0	0	0	0	0	1	75.0%	75.0%	21
11/12	@MIN	0	0	0	0	0	0	0	0	0	0	0			0
11/26	@ATL	1	0	1	0	0	0	0	0	0	0	0	0.0%	100.0%	3
12/3	DET	4	4	0	0	0	0	0	0	0	0	0	100.0%	100.0%	28
12/10	CAR	2	2	0	0	0	0	0	0	0	0	0	100.0%	100.0%	14
12/17	NYG	1	1	0	0	0	0	0	0	0	0	0	100.0%	100.0%	7
12/21	@LAR														
12/31	@TB														
TBD	ATL														
Tota	ıls	25	17	5	0	0	0	1	0	0	0	2	68.0%	88.0%	134

<b>OPPONE</b>	NTS														
Date	Opp.	No.	TD	FG	MFG	INT	Fumble	Downs	Punt	Half	End Reg	Game	TD%	Score Pct.	Points
9/10	TEN	0	0	0	0	0	0	0	0	0	0	0			0
9/18	@CAR	1	1	0	0	0	0	0	0	0	0	0	100.0%	100.0%	8
9/24	@GB	1	1	0	0	0	0	0	0	0	0	0	100.0%	100.0%	8
10/1	TB	3	3	0	0	0	0	0	0	0	0	0	100.0%	100.0%	20
10/8	@NE	0	0	0	0	0	0	0	0	0	0	0			0
10/15	@HOU	3	2	1	0	0	0	0	0	0	0	0	66.7%	100.0%	17
10/19	JAX	2	2	0	0	0	0	0	0	0	0	0	100.0%	100.0%	14
10/29	@IND	1	1	0	0	0	0	0	0	0	0	0	100.0%	100.0%	7
11/5	CHI	1	1	0	0	0	0	0	0	0	0	0	100.0%	100%	7
11/12	@MIN	1	1	0	0	0	0	0	0	0	0	0	100.0%	100.0%	7
11/26	@ATL	1	0	0	0	1	0	0	0	0	0	0	0.0%	0.0%	0
12/3	DET	1	1	0	0	0	0	0	0	0	0	0	100.0%	100.0%	7
12/10	CAR	1	0	1	0	0	0	0	0	0	0	0	0.0%	100.0%	3
12/17	NYG	0	0	0	0	0	0	0	0	0	0	0			0
12/21	@LAR														
12/31	@TB														
TBD	ATL														
Tota	ls	16	13	2	0	1	0	0	0	0	0	0	81.3%	93.8%	98

		TAKE	AWAYS		GIVE	AWAY	S		
		INT	Fum	Total	INT	Fum	Total	+/-	Rec
9/10	TEN	3	0	3	1	1	2	1	W
9/18	@CAR	0	1	1	1	0	1	0	W
9/24	@GB	1	0	1	0	0	0	1	L
10/1	TB	1	0	1	1	2	3	-2	L
10/8	@NE	2	1	3	0	0	0	3	W
10/15	@HOU	1	0	1	1	1	2	-1	L
10/19	JAX	0	2	2	1	0	1	1	L
10/29	@IND	1	0	1	0	1	1	0	W
11/5	CHI	3	2	5	0	0	0	5	W
11/12	@MIN	0	0	0	2	0	2	-2	L
11/26	@ATL	2	0	2	1	1	2	0	L
12/3	DET	0	0	0	1	1	2	-2	L
12/10	CAR	0	2	2	1	0	1	1	W
12/17	NYG	0	0	0	0	0	0	0	W
12/21	@LAR								
12/31	@TB								
TBD	ATL								
Tota	ls	14	8	22	10	7	17	5	(7-7)

3rd DOW	N CON	/ERSION	IS
SAINTS			
3rd &	Made	Att.	Percent
1	14	20	70.0%
2	8	13	60.0%
3	11	20	55.0%
4	5	13	38.5%
5	5	16	31.3%
6	6	18	33.3%
7	8	17	47.1%
8	7	19	36.8%
9	3	16	18.8%
10+	10	45	22.2%
Totals	77	197	39.1%

OPPONE	NTS		
3rd &	Made	Att.	Percent
1	11	17	64.7%
2	4	15	26.7%
3	4	11	36.4%
4	7	14	50.0%
5	6	17	35.3%
6	10	20	50.0%
7	9	22	40.9%
8	3	12	25.0%
9	3	11	27.3%
10+	11	56	19.6%
Totals	68	195	34.9%

# BLOCKS FGs PATs Punts Total Saints 0 0 1 1 Opp. 0 0 0 0

4th DOW	N CON	/ERSI	ONS
	Made	Att.	Pct.
Saints	8	15	53.3%
Opp.	9	23	39.1%

#### SCORING BY QUARTERS

SAINTS								OPPONE	NTS						
Date	Орр.	1st	2nd	3rd	4th	OT	Total	Date	Орр.	1st	2nd	3rd	4th	ОТ	Total
9/10	TEN	3	3	10	0		16	9/10	TEN	6	3	0	6		15
9/18	@CAR	3	3	7	7		20	9/18	@CAR	3	0	3	11		17
9/24	@GB	7	10	0	0		17	9/24	@GB	0	0	0	18		18
10/1	TB	3	0	3	3		9	10/1	TB	0	14	0	12		26
10/8	@NE	7	14	3	10		34	10/8	@NE	0	0	0	0		0
10/15	@HOU	7	3	3	0		13	10/15	@HOU	7	10	3	0		20
10/19	JAX	3	3	3	15		24	10/19	JAX	7	10	7	7		31
10/29	@IND	7	14	7	10		38	10/29	@IND	7	13	0	7		27
11/5	CHI	7	7	3	7		24	11/5	CHI	7	7	3	0		17
11/12	@MIN	3	0	8	8		19	11/12	@MIN	3	21	3	0		27
11/26	@ATL	3	6	3	3		15	11/26	@ATL	7	7	0	10		24
12/3	DET	0	7	14	7		28	12/3	DET	21	3	3	6		33
12/10	CAR	0	14	0	14		28	12/10	CAR	0	3	3	0		6
12/17	NYG	7	0	10	7		24	12/17	NYG	3	3	0	0		6
12/21	@LAR						0	12/21	@LAR						0
12/31	@TB						0	12/31	@TB						0
TBD	ATL						0	TBD	ATL						0
Totals		60	84	74	91	0	309	Totals		71	94	25	77	0	267

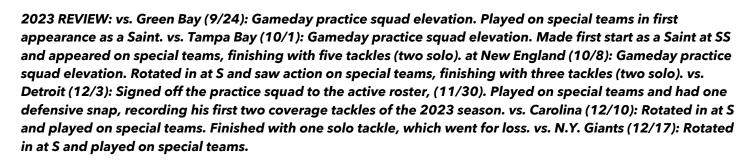
#### 2023 NEW ORLEANS SAINTS TURNOVER TABLE

PPONE		Turnover	Spot*	Result
TEN	2	R. Tannehill intercepted by M. Lattimore	NO 41	Punt
TEN		R. Tannehill intercepted by M. Maye	NO 1	Field Goal
TEN		R. Tannehill intercepted by M. Maye	TEN 33	Touchdown
CAR		B. Young fumble (C. Granderson), recovered by P. Adebo	NO 23	Punt
GB		J. Love intercepted by L. Johnson Jr.	NO 38	Punt
TB		B. Mayfield intercepted by I. Yiadom	NO 1	Fumble
		, ,	NE 27	
NE	1	M. Jones intercepted by T. Mathieu, returned for 27 yd. Touchdown		Touchdown
NE		M. Jones fumble (aborted), recovered by C. Jordan	NE 29	Field Goal
NE	3	M. Jones intercepted by P. Werner	NE 31	Touchdown
HOU	1	C.J. Stroud intercepted by Z. Baun	NO 45	Fumble
JAX	1	C. Kirk fumble (P. Adebo), recovered by C. Granderson	NO 40	Punt
JAX	1	T. Campbell muff punt, recovered by L. Johnson	JAX 19	Field Goal
IND	3	G. Minshew intercepted by P. Adebo	NO 2	Touchdown
CHI	1	T. Bagent intercepted by P. Adebo	50	Touchdown
CHI	3	D. Moore fumble (P. Adebo), recovered by P. Adebo	CHI 39	Field Goal
CHI	4	T. Bagent intercepted by M. Maye	CHI 38	Downs
CHI	4	T. Bagent intercepted by P. Adebo	CHI 46	Punt
CHI	4	T. Bagent fumble (D. Davis), recovered by P. Werner	CHI 20	End of Game
ATL		D. Ridder intercepted by T. Mathieu	NO 1	End of Half
ATL	3	D. Ridder intercepted by T. Mathieu	NO 28	Fumble
CAR	1	B. Young fumble (J. Howden), recovered by P. Werner	CAR 37	Punt
CAR	2	J. Hekker fumble (N. Sewell), recovered by D. Jackson , returned for 8 yd. Touchdown	CAR 8	Touchdown
aints Ta	kea	way Totals: 22 Takeaways (14 interceptions, 7 fumbles, 1 muffed kicks), 54 points	(6 TDs. 4	FG)
		way Totals: 22 Takeaways (14 interceptions, 7 fumbles, 1 muffed kicks), 54 points  EAWAYS	(6 TDs, 4	FG)
AINTS	GIVI	way Totals: 22 Takeaways (14 interceptions, 7 fumbles, 1 muffed kicks), 54 points EAWAYS Turnover		FG)
AINTS pp	GIVI Qtr	Turnover Turnover	Spot*	Result
AINTS pp TEN	GIVI Qtr 1	AWAYS Turnover  R. Shaheed fumble (A. Hooker), recovered by A. Hooker	Spot* NO 24	Result Field Goal
AINTS op TEN TEN	Qtr 1 2	Turnover R. Shaheed fumble (A. Hooker), recovered by A. Hooker D. Carr intercepted by A. Hooker	Spot* NO 24 TEN 12	Result Field Goal End of Half
AINTS pp s TEN s TEN CAR	GIV Qtr 1 2	Turnover  R. Shaheed fumble (A. Hooker), recovered by A. Hooker  D. Carr intercepted by A. Hooker  D. Carr intercepted by V. Bell	Spot* NO 24 TEN 12 NO 37	Result Field Goal End of Half Fumble
AINTS  OP  TEN  TEN  CAR  TB	Qtr 1 2 2	Turnover  R. Shaheed fumble (A. Hooker), recovered by A. Hooker  D. Carr intercepted by A. Hooker  D. Carr intercepted by V. Bell  A. Prentice fumble (A. Winfield), recovered by A. Winfield	Spot* NO 24 TEN 12 NO 37 NO 6	Result Field Goal End of Half Fumble Touchdown
AINTS  pp  TEN  TEN  CAR  TB	Qtr 1 2 2 4	Turnover  R. Shaheed fumble (A. Hooker), recovered by A. Hooker  D. Carr intercepted by A. Hooker  D. Carr intercepted by V. Bell  A. Prentice fumble (A. Winfield), recovered by A. Winfield  D. Carr fumble (V. Vea), recovered by L. Hall	Spot* NO 24 TEN 12 NO 37 NO 6 NO 19	Result Field Goal End of Half Fumble Touchdown Field Goal
AINTS OP TEN TEN CAR TB TB	1 2 2 4 4	Turnover  R. Shaheed fumble (A. Hooker), recovered by A. Hooker  D. Carr intercepted by A. Hooker  D. Carr intercepted by V. Bell  A. Prentice fumble (A. Winfield), recovered by A. Winfield  D. Carr fumble (V. Vea), recovered by L. Hall  J. Winston intercepted by D. Delaney	Spot* NO 24 TEN 12 NO 37 NO 6 NO 19 TB 42	Result Field Goal End of Half Fumble Touchdown Field Goal End of Game
AINTS pp 5 TEN 6 TEN CAR 5 TB 6 TB 6 TB 6 TB	Qtr 1 2 2 2 4 4	Turnover  R. Shaheed fumble (A. Hooker), recovered by A. Hooker  D. Carr intercepted by A. Hooker  D. Carr intercepted by V. Bell  A. Prentice fumble (A. Winfield), recovered by A. Winfield  D. Carr fumble (V. Vea), recovered by L. Hall  J. Winston intercepted by D. Delaney  Z. Baun fumble (N. Collins), recovered by T. Howard	Spot* NO 24 TEN 12 NO 37 NO 6 NO 19 TB 42 HOU 45	Result Field Goal End of Half Fumble Touchdown Field Goal End of Game Touchdown
TEN TEN CAR TB TB TB TB HOU HOU	Qtr 1 2 2 4 4 4	Turnover  R. Shaheed fumble (A. Hooker), recovered by A. Hooker  D. Carr intercepted by A. Hooker  D. Carr intercepted by V. Bell  A. Prentice fumble (A. Winfield), recovered by A. Winfield  D. Carr fumble (V. Vea), recovered by L. Hall  J. Winston intercepted by D. Delaney  Z. Baun fumble (N. Collins), recovered by T. Howard  D. Carr intercepted by S. Nelson	Spot* NO 24 TEN 12 NO 37 NO 6 NO 19 TB 42 HOU 45 HOU 2	Result Field Goal End of Half Fumble Touchdown Field Goal End of Game Touchdown End of Game
AINTS OP TEN TEN CAR TB TB TB TB HOU HOU	Qtr 1 2 2 4 4 1 4	Turnover  R. Shaheed fumble (A. Hooker), recovered by A. Hooker  D. Carr intercepted by A. Hooker  D. Carr intercepted by V. Bell  A. Prentice fumble (A. Winfield), recovered by A. Winfield  D. Carr fumble (V. Vea), recovered by L. Hall  J. Winston intercepted by D. Delaney  Z. Baun fumble (N. Collins), recovered by T. Howard  D. Carr intercepted by S. Nelson  D. Carr intercepted by F. Oluokun, returned for 24 yd. Touchdown	Spot* NO 24 TEN 12 NO 37 NO 6 NO 19 TB 42 HOU 45 HOU 2 NO 24	Result Field Goal End of Half Fumble Touchdown Field Goal End of Game Touchdown End of Game Touchdown
AINTS OP TEN	9 Color	R. Shaheed fumble (A. Hooker), recovered by A. Hooker D. Carr intercepted by A. Hooker D. Carr intercepted by V. Bell A. Prentice fumble (A. Winfield), recovered by A. Winfield D. Carr fumble (V. Vea), recovered by L. Hall J. Winston intercepted by D. Delaney Z. Baun fumble (N. Collins), recovered by T. Howard D. Carr intercepted by S. Nelson D. Carr intercepted by F. Oluokun, returned for 24 yd. Touchdown D. Carr fumble (D. Buckner), recovered by D. Odeyingbo	Spot* NO 24 TEN 12 NO 37 NO 6 NO 19 TB 42 HOU 45 HOU 2 NO 24 NO 30	Result Field Goal End of Half Fumble Touchdown Field Goal End of Game Touchdown End of Game Touchdown Touchdown Touchdown
TEN CAR TB TB HOU HOU JAX IND MIN	Qtr 1 2 2 2 4 4 4 3 2 4	Turnover  R. Shaheed fumble (A. Hooker), recovered by A. Hooker  D. Carr intercepted by A. Hooker  D. Carr intercepted by V. Bell  A. Prentice fumble (A. Winfield), recovered by A. Winfield  D. Carr fumble (V. Vea), recovered by L. Hall  J. Winston intercepted by D. Delaney  Z. Baun fumble (N. Collins), recovered by T. Howard  D. Carr intercepted by S. Nelson  D. Carr intercepted by F. Oluokun, returned for 24 yd. Touchdown  D. Carr fumble (D. Buckner), recovered by D. Odeyingbo  J. Winston intercepted by M. Blackmon	Spot* NO 24 TEN 12 NO 37 NO 6 NO 19 TB 42 HOU 45 HOU 2 NO 24 NO 30 MIN 18	Result Field Goal End of Half Fumble Touchdown Field Goal End of Game Touchdown End of Game Touchdown Touchdown Touchdown Punt
AINTS OP TEN	Qtr 1 2 2 2 4 4 4 3 2 4	Turnover  R. Shaheed fumble (A. Hooker), recovered by A. Hooker  D. Carr intercepted by A. Hooker  D. Carr intercepted by V. Bell  A. Prentice fumble (A. Winfield), recovered by A. Winfield  D. Carr fumble (V. Vea), recovered by L. Hall  J. Winston intercepted by D. Delaney  Z. Baun fumble (N. Collins), recovered by T. Howard  D. Carr intercepted by S. Nelson  D. Carr intercepted by F. Oluokun, returned for 24 yd. Touchdown  D. Carr fumble (D. Buckner), recovered by D. Odeyingbo  J. Winston intercepted by M. Blackmon  J. Winston intercepted by B. Murphy	Spot* NO 24 TEN 12 NO 37 NO 6 NO 19 TB 42 HOU 45 HOU 2 NO 24 NO 30	Result Field Goal End of Half Fumble Touchdown Field Goal End of Game Touchdown End of Game Touchdown Touchdown Touchdown
AINTS DP GTEN GTEN GTEN GTEN GTEN GTEN GTEN GTEN	Qtr 1 2 2 2 4 4 4 3 2 4	Turnover  R. Shaheed fumble (A. Hooker), recovered by A. Hooker  D. Carr intercepted by A. Hooker  D. Carr intercepted by V. Bell  A. Prentice fumble (A. Winfield), recovered by A. Winfield  D. Carr fumble (V. Vea), recovered by L. Hall  J. Winston intercepted by D. Delaney  Z. Baun fumble (N. Collins), recovered by T. Howard  D. Carr intercepted by S. Nelson  D. Carr intercepted by F. Oluokun, returned for 24 yd. Touchdown  D. Carr fumble (D. Buckner), recovered by D. Odeyingbo  J. Winston intercepted by M. Blackmon  J. Winston intercepted by B. Murphy  D. Carr intercepted by J. Bates, returned for 92 yd. Touchdown	Spot* NO 24 TEN 12 NO 37 NO 6 NO 19 TB 42 HOU 45 HOU 2 NO 24 NO 30 MIN 18	Result Field Goal End of Half Fumble Touchdown Field Goal End of Game Touchdown End of Game Touchdown Touchdown Punt Punt Touchdown
TEN TEN TEN TEN TEN THE	9 Qtr 1 2 2 2 4 4 4 3 2 4 4 4 4 4 4 4 4 4 4 4 4	Turnover  R. Shaheed fumble (A. Hooker), recovered by A. Hooker  D. Carr intercepted by A. Hooker  D. Carr intercepted by V. Bell  A. Prentice fumble (A. Winfield), recovered by A. Winfield  D. Carr fumble (V. Vea), recovered by L. Hall  J. Winston intercepted by D. Delaney  Z. Baun fumble (N. Collins), recovered by T. Howard  D. Carr intercepted by S. Nelson  D. Carr intercepted by F. Oluokun, returned for 24 yd. Touchdown  D. Carr fumble (D. Buckner), recovered by D. Odeyingbo  J. Winston intercepted by M. Blackmon  J. Winston intercepted by B. Murphy	Spot* NO 24 TEN 12 NO 37 NO 6 NO 19 TB 42 HOU 45 HOU 2 NO 24 NO 30 MIN 18 MIN 9	Result Field Goal End of Half Fumble Touchdown Field Goal End of Game Touchdown End of Game Touchdown Touchdown Punt Punt
AINTS OP TEN TEN TEN TEN THE	Qtr 1 2 2 2 4 4 1 4 3 2 4 4	Turnover  R. Shaheed fumble (A. Hooker), recovered by A. Hooker  D. Carr intercepted by A. Hooker  D. Carr intercepted by V. Bell  A. Prentice fumble (A. Winfield), recovered by A. Winfield  D. Carr fumble (V. Vea), recovered by L. Hall  J. Winston intercepted by D. Delaney  Z. Baun fumble (N. Collins), recovered by T. Howard  D. Carr intercepted by S. Nelson  D. Carr intercepted by F. Oluokun, returned for 24 yd. Touchdown  D. Carr fumble (D. Buckner), recovered by D. Odeyingbo  J. Winston intercepted by M. Blackmon  J. Winston intercepted by B. Murphy  D. Carr intercepted by J. Bates, returned for 92 yd. Touchdown	Spot* NO 24 TEN 12 NO 37 NO 6 NO 19 TB 42 HOU 45 HOU 2 NO 24 NO 30 MIN 18 MIN 9 ATL 8	Result Field Goal End of Half Fumble Touchdown Field Goal End of Game Touchdown End of Game Touchdown Touchdown Punt Punt Touchdown
TEN TEN TEN TB TB TB HOU HOU JAX IND MIN MIN ATL ATL DET	1 2 2 4 4 1 3 2 4 4 1 3 3	Turnover  R. Shaheed fumble (A. Hooker), recovered by A. Hooker  D. Carr intercepted by A. Hooker  D. Carr intercepted by V. Bell  A. Prentice fumble (A. Winfield), recovered by A. Winfield  D. Carr fumble (V. Vea), recovered by L. Hall  J. Winston intercepted by D. Delaney  Z. Baun fumble (N. Collins), recovered by T. Howard  D. Carr intercepted by S. Nelson  D. Carr intercepted by F. Oluokun, returned for 24 yd. Touchdown  D. Carr fumble (D. Buckner), recovered by D. Odeyingbo  J. Winston intercepted by M. Blackmon  J. Winston intercepted by B. Murphy  D. Carr intercepted by J. Bates, returned for 92 yd. Touchdown  T. Hill fumble (J. Bates), recovered by A. Huggins  D. Carr intercepted by B. Branch	Spot* NO 24 TEN 12 NO 37 NO 6 NO 19 TB 42 HOU 45 HOU 2 NO 24 NO 30 MIN 18 MIN 9 ATL 8 ATL 5	Result Field Goal End of Half Fumble Touchdown Field Goal End of Game Touchdown End of Game Touchdown Touchdown Punt Punt Touchdown Touchdown
TEN TEN TEN TB TB TB HOU HOU JAX IND MIN MIN ATL ATL DET	Qtr 1 2 2 4 4 4 1 3 2 4 4 1 3 1 1	Turnover  R. Shaheed fumble (A. Hooker), recovered by A. Hooker  D. Carr intercepted by A. Hooker  D. Carr intercepted by V. Bell  A. Prentice fumble (A. Winfield), recovered by A. Winfield  D. Carr fumble (V. Vea), recovered by L. Hall  J. Winston intercepted by D. Delaney  Z. Baun fumble (N. Collins), recovered by T. Howard  D. Carr intercepted by S. Nelson  D. Carr intercepted by F. Oluokun, returned for 24 yd. Touchdown  D. Carr fumble (D. Buckner), recovered by D. Odeyingbo  J. Winston intercepted by M. Blackmon  J. Winston intercepted by B. Murphy  D. Carr intercepted by J. Bates, returned for 92 yd. Touchdown  T. Hill fumble (J. Bates), recovered by A. Huggins  D. Carr fumble, recovered by J. Paschal	Spot* NO 24 TEN 12 NO 37 NO 6 NO 19 TB 42 HOU 45 HOU 2 NO 24 NO 30 MIN 18 MIN 9 ATL 8 ATL 5 NO 30 NO 26	Result Field Goal End of Half Fumble Touchdown Field Goal End of Game Touchdown End of Game Touchdown Touchdown Punt Punt Touchdown Touchdown Touchdown Touchdown Touchdown Touchdown Touchdown Touchdown Touchdown
TEN TEN TEN TEN TB TD	Qtr 1 2 2 4 4 4 1 3 3 1 4	Turnover  R. Shaheed fumble (A. Hooker), recovered by A. Hooker  D. Carr intercepted by A. Hooker  D. Carr intercepted by V. Bell  A. Prentice fumble (A. Winfield), recovered by A. Winfield  D. Carr fumble (V. Vea), recovered by L. Hall  J. Winston intercepted by D. Delaney  Z. Baun fumble (N. Collins), recovered by T. Howard  D. Carr intercepted by S. Nelson  D. Carr intercepted by F. Oluokun, returned for 24 yd. Touchdown  D. Carr fumble (D. Buckner), recovered by D. Odeyingbo  J. Winston intercepted by M. Blackmon  J. Winston intercepted by B. Murphy  D. Carr intercepted by J. Bates, returned for 92 yd. Touchdown  T. Hill fumble (J. Bates), recovered by A. Huggins  D. Carr intercepted by B. Branch	Spot* NO 24 TEN 12 NO 37 NO 6 NO 19 TB 42 HOU 45 HOU 2 NO 24 NO 30 MIN 18 MIN 9 ATL 8 ATL 5 NO 30	Result Field Goal End of Half Fumble Touchdown Field Goal End of Game Touchdown End of Game Touchdown Touchdown Punt Punt Touchdown Touchdown Touchdown Touchdown Touchdown Touchdown Touchdown
TEN TEN TEN TEN TB TD	Qtr 1 2 2 4 4 4 1 3 3 1 4	Turnover  R. Shaheed fumble (A. Hooker), recovered by A. Hooker  D. Carr intercepted by A. Hooker  D. Carr intercepted by V. Bell  A. Prentice fumble (A. Winfield), recovered by A. Winfield  D. Carr fumble (V. Vea), recovered by L. Hall  J. Winston intercepted by D. Delaney  Z. Baun fumble (N. Collins), recovered by T. Howard  D. Carr intercepted by S. Nelson  D. Carr intercepted by F. Oluokun, returned for 24 yd. Touchdown  D. Carr fumble (D. Buckner), recovered by D. Odeyingbo  J. Winston intercepted by M. Blackmon  J. Winston intercepted by B. Murphy  D. Carr intercepted by J. Bates, returned for 92 yd. Touchdown  T. Hill fumble (J. Bates), recovered by A. Huggins  D. Carr fumble, recovered by J. Paschal	Spot* NO 24 TEN 12 NO 37 NO 6 NO 19 TB 42 HOU 45 HOU 2 NO 24 NO 30 MIN 18 MIN 9 ATL 8 ATL 5 NO 30 NO 26	Result Field Goal End of Half Fumble Touchdown Field Goal End of Game Touchdown End of Game Touchdown Touchdown Punt Punt Touchdown Touchdown Touchdown Touchdown Touchdown Touchdown Touchdown Touchdown Touchdown
TEN TEN TEN TEN TEN TEN THOU THOU THOU THOU THOU THOU THOU THOU	Qtr 1 2 2 4 4 4 1 3 3 1 4	Turnover  R. Shaheed fumble (A. Hooker), recovered by A. Hooker  D. Carr intercepted by A. Hooker  D. Carr intercepted by V. Bell  A. Prentice fumble (A. Winfield), recovered by A. Winfield  D. Carr fumble (V. Vea), recovered by L. Hall  J. Winston intercepted by D. Delaney  Z. Baun fumble (N. Collins), recovered by T. Howard  D. Carr intercepted by S. Nelson  D. Carr intercepted by F. Oluokun, returned for 24 yd. Touchdown  D. Carr fumble (D. Buckner), recovered by D. Odeyingbo  J. Winston intercepted by M. Blackmon  J. Winston intercepted by B. Murphy  D. Carr intercepted by J. Bates, returned for 92 yd. Touchdown  T. Hill fumble (J. Bates), recovered by A. Huggins  D. Carr fumble, recovered by J. Paschal	Spot* NO 24 TEN 12 NO 37 NO 6 NO 19 TB 42 HOU 45 HOU 2 NO 24 NO 30 MIN 18 MIN 9 ATL 8 ATL 5 NO 30 NO 26	Result Field Goal End of Half Fumble Touchdown Field Goal End of Game Touchdown End of Game Touchdown Touchdown Punt Punt Touchdown Touchdown Touchdown Touchdown Touchdown Touchdown Touchdown Touchdown Touchdown
TEN TEN TEN TEN TEN TEN THOU THOU THOU THOU THOU THOU THOU THOU	Qtr 1 2 2 4 4 4 1 3 3 1 4	Turnover  R. Shaheed fumble (A. Hooker), recovered by A. Hooker  D. Carr intercepted by A. Hooker  D. Carr intercepted by V. Bell  A. Prentice fumble (A. Winfield), recovered by A. Winfield  D. Carr fumble (V. Vea), recovered by L. Hall  J. Winston intercepted by D. Delaney  Z. Baun fumble (N. Collins), recovered by T. Howard  D. Carr intercepted by S. Nelson  D. Carr intercepted by F. Oluokun, returned for 24 yd. Touchdown  D. Carr fumble (D. Buckner), recovered by D. Odeyingbo  J. Winston intercepted by M. Blackmon  J. Winston intercepted by B. Murphy  D. Carr intercepted by J. Bates, returned for 92 yd. Touchdown  T. Hill fumble (J. Bates), recovered by A. Huggins  D. Carr fumble, recovered by J. Paschal	Spot* NO 24 TEN 12 NO 37 NO 6 NO 19 TB 42 HOU 45 HOU 2 NO 24 NO 30 MIN 18 MIN 9 ATL 8 ATL 5 NO 30 NO 26	Result Field Goal End of Half Fumble Touchdown Field Goal End of Game Touchdown End of Game Touchdown Touchdown Punt Punt Touchdown Touchdown Touchdown Touchdown Touchdown Touchdown Touchdown Touchdown Touchdown
AINTS	Qtr 1 2 2 4 4 4 1 3 3 1 4	Turnover  R. Shaheed fumble (A. Hooker), recovered by A. Hooker  D. Carr intercepted by A. Hooker  D. Carr intercepted by V. Bell  A. Prentice fumble (A. Winfield), recovered by A. Winfield  D. Carr fumble (V. Vea), recovered by L. Hall  J. Winston intercepted by D. Delaney  Z. Baun fumble (N. Collins), recovered by T. Howard  D. Carr intercepted by S. Nelson  D. Carr intercepted by F. Oluokun, returned for 24 yd. Touchdown  D. Carr fumble (D. Buckner), recovered by D. Odeyingbo  J. Winston intercepted by M. Blackmon  J. Winston intercepted by B. Murphy  D. Carr intercepted by J. Bates, returned for 92 yd. Touchdown  T. Hill fumble (J. Bates), recovered by A. Huggins  D. Carr fumble, recovered by J. Paschal	Spot* NO 24 TEN 12 NO 37 NO 6 NO 19 TB 42 HOU 45 HOU 2 NO 24 NO 30 MIN 18 MIN 9 ATL 8 ATL 5 NO 30 NO 26	Result Field Goal End of Half Fumble Touchdown Field Goal End of Game Touchdown End of Game Touchdown Touchdown Punt Punt Touchdown Touchdown Touchdown Touchdown Touchdown Touchdown Touchdown Touchdown Touchdown
AINTS PP G TEN G TEN G TEN G TB	Qtr 1 2 2 4 4 4 1 3 3 1 4	Turnover  R. Shaheed fumble (A. Hooker), recovered by A. Hooker  D. Carr intercepted by A. Hooker  D. Carr intercepted by V. Bell  A. Prentice fumble (A. Winfield), recovered by A. Winfield  D. Carr fumble (V. Vea), recovered by L. Hall  J. Winston intercepted by D. Delaney  Z. Baun fumble (N. Collins), recovered by T. Howard  D. Carr intercepted by S. Nelson  D. Carr intercepted by F. Oluokun, returned for 24 yd. Touchdown  D. Carr fumble (D. Buckner), recovered by D. Odeyingbo  J. Winston intercepted by M. Blackmon  J. Winston intercepted by B. Murphy  D. Carr intercepted by J. Bates, returned for 92 yd. Touchdown  T. Hill fumble (J. Bates), recovered by A. Huggins  D. Carr fumble, recovered by J. Paschal	Spot* NO 24 TEN 12 NO 37 NO 6 NO 19 TB 42 HOU 45 HOU 2 NO 24 NO 30 MIN 18 MIN 9 ATL 8 ATL 5 NO 30 NO 26	Result Field Goal End of Half Fumble Touchdown Field Goal End of Game Touchdown End of Game Touchdown Touchdown Punt Punt Touchdown Touchdown Touchdown Touchdown Touchdown Touchdown Touchdown Touchdown Touchdown
AINTS DP TEN TEN TEN TEN THOU THOU THOU THOU THOU THOU THOU THOU	Qtr 1 2 2 4 4 4 1 3 3 1 4	Turnover  R. Shaheed fumble (A. Hooker), recovered by A. Hooker  D. Carr intercepted by A. Hooker  D. Carr intercepted by V. Bell  A. Prentice fumble (A. Winfield), recovered by A. Winfield  D. Carr fumble (V. Vea), recovered by L. Hall  J. Winston intercepted by D. Delaney  Z. Baun fumble (N. Collins), recovered by T. Howard  D. Carr intercepted by S. Nelson  D. Carr intercepted by F. Oluokun, returned for 24 yd. Touchdown  D. Carr fumble (D. Buckner), recovered by D. Odeyingbo  J. Winston intercepted by M. Blackmon  J. Winston intercepted by B. Murphy  D. Carr intercepted by J. Bates, returned for 92 yd. Touchdown  T. Hill fumble (J. Bates), recovered by A. Huggins  D. Carr fumble, recovered by J. Paschal	Spot* NO 24 TEN 12 NO 37 NO 6 NO 19 TB 42 HOU 45 HOU 2 NO 24 NO 30 MIN 18 MIN 9 ATL 8 ATL 5 NO 30 NO 26	Result Field Goal End of Half Fumble Touchdown Field Goal End of Game Touchdown End of Game Touchdown Touchdown Punt Punt Touchdown Touchdown Touchdown Touchdown Touchdown Touchdown Touchdown Touchdown Touchdown
TEN TEN TEN TEN TB TB TB HOU HOU JAX IND MIN MIN ATL ATL DET CAR	Qtr 1 2 2 4 4 1 1 3 3 1 4 2 2	Turnover  R. Shaheed fumble (A. Hooker), recovered by A. Hooker  D. Carr intercepted by A. Hooker  D. Carr intercepted by V. Bell  A. Prentice fumble (A. Winfield), recovered by A. Winfield  D. Carr fumble (V. Vea), recovered by L. Hall  J. Winston intercepted by D. Delaney  Z. Baun fumble (N. Collins), recovered by T. Howard  D. Carr intercepted by S. Nelson  D. Carr intercepted by F. Oluokun, returned for 24 yd. Touchdown  D. Carr fumble (D. Buckner), recovered by D. Odeyingbo  J. Winston intercepted by M. Blackmon  J. Winston intercepted by B. Murphy  D. Carr intercepted by J. Bates, returned for 92 yd. Touchdown  T. Hill fumble (J. Bates), recovered by A. Huggins  D. Carr fumble, recovered by J. Paschal	Spot* NO 24 TEN 12 NO 37 NO 6 NO 19 TB 42 HOU 45 HOU 2 NO 24 NO 30 MIN 18 MIN 9 ATL 8 ATL 5 NO 30 NO 26 NO 47	Result Field Goal End of Half Fumble Touchdown Field Goal End of Game Touchdown End of Game Touchdown Touchdown Punt Punt Touchdown

#### 24 Johnathan Abram

Pos.: S Ht.: 6-0 Wt.: 205 Exp.: 5 College: Mississippi State

Regular Season Career GP/GS: (49/37); 2023: (6/1)



ADDITIONAL STATS: Special Teams Tackles - (2020, 7), (2021, 2), (2022, 2), (2023, 2); Total: 13.

CAREER HIGHS: Tackles – 13, at Carolina (9/13/20); Solo Tackles – 9 (2x), last vs. LA Chargers (9/11/22); Fumble Recoveries – 1 (2x), last vs. Philadelphia (10/24/21); Special Teams Tackles – 3, at LA Chargers (11/8/20); Passes Defensed – 1 (14x), last at NY Jets (1/1/23); Interceptions – 1 (3x), last at Denver (10/17/21).

24 S J	24 S Jonathan Abram													
Date	Орр.	GP	ST	Solo	Ast	Total	Sac	k/Yds	INT	/Yds	PD	FF	FR	
9/24	@GB	Χ		0	0	0	0.0	0.0	0	0	0	0	0	
10/1	ТВ	Χ	Х	1	4	5	0.0	0.0	0	0	0	0	0	
10/8	@ NE	Х		2	1	3	0.0	0.0	0	0	0	0	0	
12/3	DET	Χ		0	0	0	0.0	0.0	0	0	0	0	0	
12/10	CAR	Χ		1	0	1	0.0	0.0	0	0	0	0	0	
12/17	NYG	Χ		0	0	0	0.0	0.0	0	0	0	0	0	
2023	Season	6	1	4	5	9	0.0	0.0	0	0	0	0	0	
Saints	s Career	6	1	4	5	9	0.0	0.0	0	0	0	0	0	
Caree	er Totals	49	37	166	99	265	0.0	0.0	3	35	14	0	2	

29 Paulson Adebo

Pos.: CB Ht.: 6-1 Wt.: 192 Exp.: 3 College: Stanford

Regular Season Career GP/GS: (42/41); 2023: (12/12)

2023 REVIEW: vs. Tennessee (9/10): Started at LCB. Recorded two solo tackles, a pass defense, and delivered a crucial interception off QB Ryan Tannehill in the second half, as the secondary helped force Tannehill to have a career-low 28.8 passer rating. at Carolina (9/18): Started at LCB and recorded four tackles (three solo) and had his first career fumble recovery off a strip sack by DE Carl Granderson. at Green Bay (9/24): Inactive (hamstring). vs. Tampa Bay (10/1): Inactive (hamstring). at New England (10/8): Started at LCB, recording three solo tackles and two pass breakups. Helped lead the Saints defense to a 34-0 shutout win against the Patriots in their own stadium in franchise history with New Orleans surrendering only 111 net passing yards. at Houston (10/15): Started at LCB, recording one solo tackle. vs. Jacksonville (10/19): Started at LCB. Finished with a team-high seven tackles (five solo), two pass breakups, and forced his first career fumble. at Indianapolis (10/29): Started at LCB. Finished with three pass breakups.





Adebo's third quarter interception, the fifth of his career, set-up a key touchdown drive to help the Saints pull away from Indianapolis. vs. Chicago (11/5): Started at LCB and had a career day, finishing with seven tackles (five solo), two interceptions, three passes defensed, a forced fumble and a fumble recovery. Adebo's two interceptions marked a single-game career best, bringing his total to four interceptions on the 2023 season, also marking a career-high. Contest marked the first time in his career that Adebo has recorded an interception in back to back weeks. Adebo also set a new career mark in passes defensed in a season with 11 total after nine weeks of action. Adebo's efforts helped lead the defense to force five turnovers for the first time since 2020 regular season finale at Carolina, where the Black and Gold had a five-interception performance. Named NFC Defensive Player of the Week. at Minnesota (11/12): Started at LCB, finishing with a career-high nine tackles (five solo) and two pass breakups. at Atlanta (11/26): Started at LCB, recorded four solo tackles. vs. Detroit (12/3): Started at LCB, finishing with eight tackles (six solo) with one pass breakup. vs. Carolina (12/10): Started at LCB, recording five solo tackles. vs. N.Y. Giants (12/17): Started at LCB, finished with two solo tackles and two pass breakups. Adebo now has 16 pass breakups on the season after recording 15 total in his first two seasons, extending his career-best mark.

ADDITIONAL STATS: Special Teams Tackles - (2021, 3); Total: 3.

CAREER HIGHS: Tackles – 9, at Minnesota (11/12/23); Solo Tackles – 8, vs. Minnesota (10/2/22); Special Teams Tackles – 1 (3x), last vs. Miami (12/27/21); Passes Defensed – 3 (2x), vs. Chicago (11/5/23) and at Indianapolis (10/29/23); Interceptions – 2, vs. Chicago (11/5/23); Forced Fumbles – 1 (2x), vs. Chicago (11/5/23) and vs. Jacksonville (10/19/23); Fumble Recoveries – 1 (2x), vs. Chicago (11/5/23) and at Carolina (9/18/23).

29 CB	Paulson A	debo												
Date	Орр.	GP	ST	Solo	Ast	Total	Sac	k/Yds	INT	Yds	PD	FF	FR	
9/10	TEN	X	X	2	0	2	0.0	0.0	1	0	1	0	0	
9/18	@ CAR	X	X	3	1	4	0.0	0.0	0	0	0	0	1	
9/24	@GB						Ì	nactive	•					
10/1	TB		Inactive											
10/8	@ NE	X	X	3	0	3	0.0	0.0	0	0	2	0	0	
10/15	@ HOU	X	X	1	0	1	0.0	0.0	0	0	0	0	0	
10/19	JAX	X	X	5	2	7	0.0	0.0	0	0	2	1	0	
10/29	@ IND	X	X	3	0	3	0.0	0.0	1	31	3	0	0	
11/5	СНІ	X	X	5	2	7	0.0	0.0	2	5	3	1	1	
11/12	@ MIN	X	X	5	4	9	0.0	0.0	0	0	2	0	0	
11/26	@ATL	Х	X	4	0	4	0.0	0.0	0	0	0	0	0	
12/3	DET	X	X	6	2	8	0.0	0.0	0	0	1	0	0	
12/10	CAR	X	X	5	0	5	0.0	0.0	0	0	0	0	0	
12/17	NYG	Х	X	2	0	2	0.0	0.0	0	0	2	0	0	
2023	Season	12	12	44	11	55	0.0	0.0	4	36	16	2	2	
Caree	r Totals	42	41	149	29	178	0.0	0.0	7	86	31	2	2	

0 Ugo Amadi

Pos.: S Ht.: 5-9 Wt.: 205 Exp.: 5 College: Oregon

Regular Season Career GP/GS: (64/12); 2023: (14/0)



2023 REVIEW: vs. Tennessee (9/10): Rotated in at nickel in his first game action with the Saints and recorded one pass defense. at Carolina (9/18): Played on special teams. at Green Bay (9/24): Played on special teams. vs.

Tampa Bay (10/1): Played on special teams. at New England (10/8): Played at S and on special teams. at Houston (10/15): Appeared on special teams. vs. Jacksonville (10/19): Rotated in at S and appeared on special teams, recording first tackle on season. at Indianapolis (10/29): Rotated in at S and appeared on special teams. Registered second pass breakup on season. vs. Chicago (11/5): Rotated in at S and appeared on special teams. at Minnesota (11/12): Played on special teams. at Atlanta (11/26): Rotated in at S and appeared on special teams. vs. Detroit (12/3): Appeared on special teams. vs. Carolina (12/10): Played on special teams and recorded one tackle, his first special teams stop of the season. vs. N.Y. Giants (12/17): Played on special teams.

ADDITIONAL STATS: Special Teams Tackles – (2019, 10), (2020, 5), (2021, 3), (2022, 1), (2023, 1); Total: 20.

CAREER HIGHS: Tackles – 9, vs. Jacksonville (10/31/21); Solo Tackles – 8 (2x), last vs. Jacksonville (10/31/21); Special Teams Tackles – 2, vs. Arizona (12/22/19); Passes Defensed – 2 (4x), last at Houston (12/21/21); Interceptions – 1, vs. Detroit (1/2/22).

0 S Ug	o Amadi												
Date	Орр.	GP	ST	Solo	Ast	Total	Sac	k/Yds	INT.	/Yds	PD	FF	FR
9/10	TEN	Х		0	0	0	0.0	0.0	0	0	1	0	0
9/18	@CAR	Х		0	0	0	0.0	0.0	0	0	0	0	0
9/24	@GB	Х		0	0	0	0.0	0.0	0	0	0	0	0
10/1	ТВ	Х		0	0	0	0.0	0.0	0	0	0	0	0
10/8	@ NE	Х		0	0	0	0.0	0.0	0	0	0	0	0
10/15	@HOU	Х		0	0	0	0.0	0.0	0	0	0	0	0
10/19	JAX	Х		1	0	1	0.0	0.0	0	0	0	0	0
10/29	@IND	Х		0	0	0	0.0	0.0	0	0	1	0	0
11/5	CHI	Х		0	0	0	0.0	0.0	0	0	0	0	0
11/12	@MIN	Х		0	0	0	0.0	0.0	0	0	0	0	0
11/26	@ATL	Х		0	0	0	0.0	0.0	0	0	0	0	0
12/3	DET	Х		0	0	0	0.0	0.0	0	0	0	0	0
12/10	CAR	Х		0	0	0	0.0	0.0	0	0	0	0	0
12/17	NYG	Х		0	0	0	0.0	0.0	0	0	0	0	0
2023	Season	14	0	1	0	1	0.0	0.0	0	0	2	0	0
Saints	Career	14	0	1	0	1	0.0	0.0	0	0	2	0	0
Caree	r Totals	64	12	93	20	113	0.0	0.0	1	12	15	2	0

53 Zack Baun

Pos.: LB Ht.: 6-3 Wt.: 225 Exp.: 4 College: Wisconsin

Regular Season Career GP/GS: (59/14); 2023: (14/6)

**₹** 

2023 REVIEW: vs. Tennessee (9/10): Started at SLB and played on special teams. Put his hands on the ball to set up a one-yard punt. at Carolina (9/18): Started at SLB and played on special teams. at Green Bay (9/24): Rotated in at SLB and on special teams. vs. Tampa Bay (10/1): Started at SLB and played on special teams. Finished with four tackles (three solo). at New England (10/8): Played in 50<sup>th</sup> NFL game, rotating in at LB and on special teams. at Houston (10/15): Started at SLB, finishing with five tackles (two solo), his first career pass breakup, and recorded his first career interception off QB C.J. Stroud, also losing a fumble on the interception return. vs. Jacksonville (10/19): Rotated in at LB and appeared on special teams. Finished with three tackles (two solo). at Indianapolis (10/29): Rotated in at LB and saw action on special teams. Finished with two solo tackles. at Minnesota (11/12): Rotated in at LB and saw action on special teams, finishing with two tackles. at Atlanta (11/26): Rotated in at LB and saw action on special

teams. Finished with two tackles (one solo) including one tackle for loss. vs. Detroit (12/3): Started at SLB and saw action on special teams. Recorded one tackle, his first career NFL sack, and one special teams tackle, his first of the 2023 campaign. vs. Carolina (12/10): Rotated in at SLB and saw action on special teams. Finished with two solo tackles, including one tackle for loss and one QB hit. vs. N.Y. Giants (12/17): Rotated in at SLB and played on special teams, finishing with one solo tackle.

ADDITIONAL STATS: Special Teams Tackles – (2020, 4), (2021, 8) (2022, 8), (2023, 1); Total: 21; Blocked Field Goal Recoveries – (2021, 1).

CAREER HIGHS: Tackles – 7 (2x), last vs. Miami (12/27/21); Solo Tackles – 6, last vs. Miami (12/27/21); Sacks – 1, vs. Detroit, (12/3/23); Special Teams Tackles – 2 (3x), last vs. Cincinnati (10/16/22); Passes Defensed – 1, at Houston (10/15/23); Interceptions – 1, at Houston (10/15/23).

53 LB Zack Baun													
Date	Орр.	GP	ST	Solo	Ast	Total	Sac	k/Yds	INT.	/Yds	PD	FF	FR
9/10	TEN	Χ	Χ	0	0	0	0.0	0.0	0	0	0	0	0
9/18	@CAR	Χ	Х	0	0	0	0.0	0.0	0	0	0	0	0
9/24	@GB	Χ		0	0	0	0.0	0.0	0	0	0	0	0
10/1	TB	Х	Х	3	1	4	0.0	0.0	0	0	0	0	0
10/8	@ NE	Χ		0	0	0	0.0	0.0	0	0	0	0	0
10/15	@HOU	Х	Χ	2	3	5	0.0	0.0	1	10	1	0	0
10/19	JAX	Χ		2	1	3	0.0	0.0	0	0	0	0	0
10/29	@IND	Х		0	0	0	0.0	0.0	0	0	0	0	0
11/5	CHI	Х	Х	2	0	2	0.0	0.0	0	0	0	0	0
11/12	@MIN	Х		0	2	2	0.0	0.0	0	0	0	0	0
11/26	@ATL	Х		1	1	2	0.0	0.0	0	0	0	0	0
12/3	DET	Χ	Х	1	0	1	1.0	8.0	0	0	0	0	0
12/10	CAR	Х		2	0	2	0.0	0.0	0	0	0	0	0
12/17	NYG	Χ		1	0	1	0.0	0.0	0	0	0	0	0
2023	Season	14	6	14	8	22	1.0	8.0	1	10	1	0	0
Caree	r Totals	59	14	39	21	60	1.0	8.0	1	10	1	0	0

5 Lynn Bowden Jr.

Pos.: WR Ht.: 6-1 Wt.: 204 Exp.: 3 College: Kentucky

Regular Season Career GP/GS: (23/6); 2023: (12/2)

2023 REVIEW: at Carolina (9/18): Signed off the practice squad to the active roster, (9/13). Inactive. vs. Green Bay (9/24): Saw action on special teams in his first appearance as a Saint. vs. Tampa Bay (10/1): Rotated in at WR and saw action on special teams. at New England (10/8): Rotated in at WR and saw action on special teams. at Houston (10/15): Rotated in at WR and saw action on special teams. vs. Jacksonville (10/19): Rotated in at WR and saw action on special teams. vs. Chicago (11/5): Rotated in at WR and saw action on special teams. at Minnesota (11/12): Rotated in at WR and saw action on special teams, finishing with one catch for twelve yards, his first catch as a Saint. at Atlanta (11/26): Rotated in at WR and saw action on special teams, handling the punt return duties in place of the injured Rashid Shaheed. Finished with a career-high 40 rushing yards on two attempts. vs. Detroit (12/3): Rotated in at WR and handled returns. Finished with one five-yard reception, two carries for negative-six yards, five punt returns for 30 yards, and one kickoff return for 18 yards. vs. Carolina (12/10): Made his first start as a Saint at WR and handled returns. Tied for a team-high four catches for 24 yards, returned two punts for 23 yards

and a kickoff for 28 yards. vs. N.Y. Giants (12/17): Started at WR and handled kick returns. Caught three passes for a season-best 31 yards and returned one kick for 18 yards.

ADDITIONAL STATS: Rushing Yards – (2020, 32), (2023, 40); Total: 72; Punt Return Yards – (2023, 53); Total: 53; Kick Return Yards – (2023, 64); Total: 64.

CAREER HIGHS: Receptions – 8, at Buffalo (1/3/21); Receiving Yards – 82, vs. Kansas City (12/13/20); Long Reception – 22, vs. Kansas City (12/13/22); Rushing Yards – 40, at Atlanta (11/26/23); Long Rush – 29, at Atlanta (11/26/23); Punt Returns – 5, vs. Detroit (12/3/23); Punt Return Yards – 30, vs. Detroit (12/3/23); Long Punt Return – 16, vs. Detroit (9/24/23); Kickoff Returns – 2, vs. Carolina (12/10/23); Kickoff Return Yards – 18, vs. Detroit (12/3/23); Long Kickoff Return – 28, vs. Carolina (12/10/23); All-Purpose Yards (Rushing, Receiving, Kickoff Return, Punt Return) – 82, vs. Kansas City (12/13/20).

5 WR L	ynn Bow	den Jr						
					Rec	eiving		
Date	Opp.	GP	ST	Rec	Yds	Avg.	Lg	TD
9/18	@CAR			I	nactive	)		
9/24	@GB	Х		0	0	0.0	0	0
10/1	ТВ	Х		0	0	0.0	0	0
10/8	@NE	Х		0	0	0.0	0	0
10/15	@HOU	Х		0	0	0.0	0	0
10/19	JAX	Х		0	0	0.0	0	0
10/29	@IND	Х		0	0	0.0	0	0
11/5	CHI	Х		0	0	0.0	0	0
11/12	@MIN	Х		1	12	12.0	12	0
11/26	@ATL	Х		0	0	0.0	0	0
12/3	DET	Х		1	5	5.0	5	0
12/10	CAR	Х	Х	4	24	6.0	15	0
12/17	NYG	Х	Х	3	31	10.3	17	0
2023 5	Season	12	2	9	72	8.0	17	0
Saints	Career	12	2	9	72	8.0	17	0
Career	Totals	23	6	37	283	7.6	22	0

90 Bryan Bresee

Pos.: DT Ht.: 6-5 Wt.: 305 Exp.: R College: Clemson

Regular Season Career GP/GS: (14/0); 2023: (14/0)



2023 REVIEW: vs. Tennessee (9/10): Played at DT in debut, recording an assisted tackle, two QB hurries and a half-sack. at Carolina (9/18): Registered a QB hurry. at Green Bay (9/24): Played at DT and on special teams. Registered two solo tackles and a pass defense. vs. Tampa Bay (10/1): Finished with four tackles (three solo), three stops for loss, a QB hit and his first full sack. at New England (10/8): Rotated in at DT. at Houston (10/15): Rotated in at DT. vs. Jacksonville (10/19): Rotated in at DT, finishing with a pass breakup. at Indianapolis (10/29): Rotated at DT, recording two tackles (one solo) and a season-high two pass breakups. vs. Chicago (11/5): Rotated at DT, finishing with three tackles (one solo) and a pass breakup. at Minnesota (11/12): Rotated at DT, finishing with a solo tackle for loss. at Atlanta (11/26): Rotated in at DT, recording three tackles and a pass breakup. vs. Detroit (12/3): Rotated in at DT and on special teams, finishing with two tackles (one solo). vs.

Carolina (12/10): Rotated in at DT, finishing with two QB hits. vs. N.Y. Giants (12/17): Rotated in at DT, recording three tackles (two solo), two stops for loss, and a career-high two sacks.

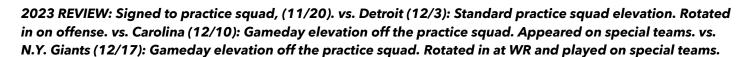
CAREER HIGHS: Tackles – 4, vs. Tampa Bay (10/1/23); Solo Tackles – 3, vs. Tampa Bay (10/1/23); Tackles For Loss – 3, vs. Tampa Bay (10/1/23); Sacks – 2, vs. N.Y. Giants (12/17/23); Passes Defensed – 2, at Indianapolis (10/29/23).

90 DT	Bryan Bre	see											
Date	Орр.	GP	ST	Solo	Ast	Total	Sac	k/Yds	INT.	/Yds	PD	FF	FR
9/10	TEN	Х		0	1	1	0.5	4.0	0	0	0	0	0
9/18	@CAR	Х		0	0	0	0.0	0.0	0	0	0	0	0
9/24	@GB	Х		2	0	2	0.0	0.0	0	0	1	0	0
10/1	TB	Х		3	1	4	1.0	7.0	0	0	0	0	0
10/8	@ NE	Х		0	0	0	0.0	0.0	0	0	0	0	0
10/15	@HOU	Х		0	0	0	0.0	0.0	0	0	0	0	0
10/19	JAX	Х		0	0	0	0.0	0.0	0	0	1	0	0
10/29	@IND	Х		1	1	2	0.0	0.0	0	0	2	0	0
11/5	CHI	Х		1	2	3	0.0	0.0	0	0	1	0	0
11/12	@MIN	Х		1	0	1	0.0	0.0	0	0	0	0	0
11/26	@ATL	Х		0	3	3	0.0	0.0	0	0	1	0	0
12/3	DET	Х		1	1	2	0.0	0.0	0	0	0	0	0
12/10	CAR	Х		0	0	0	0.0	0.0	0	0	0	0	0
12/17	NYG	Х		2	1	3	2.0	21.0	0	0	0	0	0
2023	Season	14	0	11	10	21	3.5	32.0	0	0	6	0	0
Caree	r Totals	14	0	11	10	21	3.5	32.0	0	0	6	0	0

10 Marquez Callaway

Pos.: WR Ht.: 6-2 Wt.: 204 Exp.: 4 College: Tennessee

Regular Season Career GP/GS: (45/17); 2023: (3/0)



ADDITIONAL STATS: Punt Return Yards – (2021, 122), (2022, 27); Total: 149; Special Teams Tackles – (2020, 1); Special Teams Fumble Recoveries – 2, vs. San Francisco (11/15/20).

CAREER HIGHS: Receptions – 8, vs. Carolina (10/25/20); Receiving Yards – 112, at Tampa Bay (12/19/21); Long Reception – 58, vs. N.Y. Giants (10/3/21); Receiving TDs – 2, at Washington (10/10/21); Punt Returns – 6, vs. L.A. Chargers (10/12/20); Long Punt Return – 19 (2x), last at Denver (11/29/20); Kickoff Returns – 2, vs. L.A. Chargers (10/12/20); Kickoff Return Yards – 57, vs. L.A. Chargers (10/12/20); Long Kickoff Return – 29, vs. L.A. Chargers (10/12/20); All Purpose Yards – 160, vs. L.A. Chargers (10/12/20); Special Teams Tackles – 1, vs. Atlanta (11/22/20); Special Teams Fumble Recoveries – 2, vs. San Francisco (11/15/20).

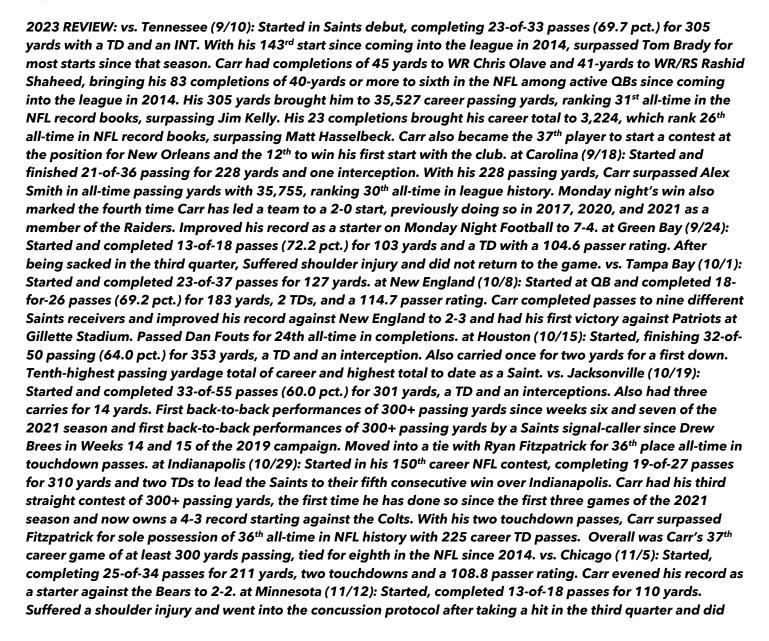


10 WR	Marque	z Call	lawa	У				
					Rec	eiving	l	
Date	Орр.	GP	ST	Rec	Yds	Avg.	Lg	TD
12/3	DET	Х		0	0	0.0	0	0
12/10	CAR	Х		0	0	0.0	0	0
12/17	NYG	Х		0	0	0.0	0	0
2023 5	Season	3	0	0	0	0.0	0	0
Career	Totals	45	17	83	1,069	12.9	58	7

4 Derek Carr

Pos.: QB Ht.: 6-3 Wt.: 215 Exp.: 10 College: Fresno State







not return. Carr's 13 completions on the afternoon gave him 3,421 for his career, surpassing Pro Football Hall of Fame QB Joe Montana for 22<sup>nd</sup> all time. at Atlanta (11/26): Started, completing 24-of-38 passes for 304 yards and an interception. vs. Detroit (12/3): Started, finishing 17-of-22 passing for 226 yards, a TD and an interception for a 105.5 passer rating, completing his last 15 attempts. Carr left the game in the fourth quarter (shoulder, back, concussion protocol). vs. Carolina (12/10): Started, finishing 18-of-26 passing for 119 yards, 2 touchdowns and an interception. Carr's record against the Panthers is now 4-0, having won his two starts against Carolina as a member of the Raiders in 2016 and 2021 and led New Orleans to both wins over Carolina this season. vs. N.Y. Giants (12/17): Started, completing 23-of-28 passes for 218 yards and 3 TDs in his most efficient performance as a Saint. With the win, Carr's record against the Giants improved to 2-1, having split his two starts against them as a member of the Oakland/Las Vegas Raiders. Carr now has 233 career touchdown passes, surpassing Pro Football Hall of Fame passer Steve Young for 34th all-time. Carr also surpassed former Saint Kerry Collins in all-time completions, moving into the top 20 with 3,503 career completions. Additionally, Carr surpassed QB Dave Krieg for 26th place in all-time passing yards (38,365) and joined Peyton Manning (1998-2010) and Russell Wilson (2012-21) as only the third quarterback to pass for 3,000 yards in each of his first ten seasons.

CAREER HIGHS: Attempts – 59, at Tampa Bay (10/30/16); Completions – 40, at Tampa Bay (10/30/16); Completion Pct. – 91.20 (31-for-34), vs. Philadelphia (10/24/21); Passing Yards – 513, at Tampa Bay (10/30/16); Long Pass – 87, at LA Chargers (12/31/17); Interceptions – 3 (4x), last at Pittsburgh (12/24/22); Passing TDs – 4 (6x), last vs. Cleveland (9/30/18); Passer Rating – 140.2, vs. San Francisco (12/7/14); Rushes – 7 (2x), last vs. Denver (10/2/22); Rushing Yards – 58, vs. Houston (9/14/14); Long Rush – 41, vs. Houston (9/14/14); Rushing TDs – 1 (6x), last vs. Miami (12/26/20).

4 QB D	erek Carr															
							Passing							Rushing		
Date	Орр.	GP	ST	Comp	Att	Pct.	Yards	TD	INT	Lg	Rating	Att	Yds	Avg.	Lg	TD
9/10	TEN	X	X	23	33	69.7%	305	1	1	45	96.1	3	4	1.3	7	0
9/18	@CAR	X	X	21	36	58.3%	228	0	1	45	65.5	3	-4	-0.8	-1	0
9/24	@GB	Х	X	13	18	72.2%	103	1	0	27	104.6	0	0	0.0	0	0
10/1	ТВ	Х	Х	23	37	62.2%	127	0	0	20	68.2	2	1	0.5	2	0
10/8	@NE	Х	Х	18	26	69.2%	183	2	0	33	114.7	2	4	2.0	5	0
10/15	@HOU	Х	Х	32	50	64.0%	353	1	1	51	83.2	1	2	2.0	2	0
10/19	JAX	Х	Х	33	55	60.0%	301	1	1	21	73.4	3	14	4.7	10	0
10/29	@IND	Х	Х	19	27	70.4%	310	2	0	58t	133.3	1	-1	-1.0	-1	0
11/5	СНІ	X	X	25	34	73.5%	211	2	0	31	108.8	3	3	1.0	4	0
11/12	@MIN	Х	X	13	18	72.2%	110	0	0	23	87.7	1	10	10.0	10	0
11/26	@ATL	X	X	24	38	63.2%	304	0	1	51	77.1	2	7	3.5	8	0
12/3	DET	Х	Х	17	22	77.3%	226	1	1	33	105.5	2	-1	-0.5	0	0
12/10	CAR	Х	Х	18	26	69.2%	119	2	1	44	88.5	0	0	0.0	0	0
12/17	NYG	Х	Х	23	28	82.1%	218	3	0	23	134.8	3	-4	-1.3	-1	0
2023	Season	14	14	302	448	67.4%	3,098	16	7	58t	89.4	26	35	1.3	10	0
Saints	S Career	14	14	302	448	67.4%	3,098	16	7	58t	89.4	26	35	1.3	10	0
Caree	r Totals	156	156	3,503	5,406	64.8%	38,320	233	106	87	91.6	304	880	2.9	41	6

### 43 Ryan Connelly

Pos.: LB Ht.: 6-2 Wt.: 234 Exp.: 4 College: Wisconsin



Regular Season Career GP/GS: (32/3); 2023: (1/1)

2023 REVIEW: vs. Tennessee (9/10): Gameday elevation from the practice squad. Rotated in at LB and on special teams. Placed on Practice Squad Injured Reserve (knee), 9/13.

ADDITIONAL STATS: Special Teams Tackles - (2020, 5), (2021, 3); Total: 8.

43 LB I	Ryan Conne	elly											
Date	Орр.	GP	ST	Solo	Ast	Total	Sac	k/Yds	INT	Yds	PD	FF	FR
9/10	TEN	Х		0	0	0	0.0	0.0	0	0	0	0	0
2023	Season	1	0	0	0	0	0.0	0.0	0	0	0	0	0
Saints	Career	1	0	0	0	0	0.0	0.0	0	0	0	0	0
Caree	er Totals	32	3	11	10	21	1.0	2.0	2	18	2	0	0

### 11 Cameron Dantzler

Pos.: CB Ht.: 6-2 Wt.: 188 Exp.: 4 College: Mississippi State



Regular Season Career GP/GS: (37/26); 2023: (2/0)

2023 REVIEW: vs. Green Bay (9/24): Signed to practice squad, (9/20). Gameday practice squad elevation. Played on special teams. vs. Tampa Bay (10/1): Gameday practice squad elevation. Appeared on special teams. vs. Atlanta (11/26): Signed off the practice squad to the active roster, (11/21). Dressed but did not play. vs. Detroit (12/3): Inactive. vs. Carolina (12/10): Dressed but did not play. vs. N.Y. Giants (12/17): Inactive.

CAREER HIGHS: Tackles – 7, at Tampa Bay (9/22/19); Solo Tackles – 3 (2x), last vs. Washington (9/29/19); Interceptions – 1 (2x), last vs. Washington (9/29/19); Passes Defensed – 3, at New Orleans (10/2/22-London).

11 CB (	Cameron Da	ntzler													
Date	Орр.	GP	ST	Solo	Ast	Total	Sac	k/Yds	INT	<b>Yds</b>	PD	FF	FR		
9/24	@GB	Χ		0	0	0	0.0	0.0	0	0	0	0	0		
10/1	ТВ	Χ		0	0	0	0.0	0.0	0	0	0	0	0		
11/26	@ATL					Dre	essed	but dic	not	play					
12/3	DET							nactive	;						
12/10	CAR					Dre	essed	but dic	l not	play		, , , , ,			
12/17	NYG							nactive	•						
2023	Season	2	0	0	0	0	0.0	0.0	0	0	0	0	0		
Saints	s Career	2	0	0	0	0	0.0	0.0	0	0	0	0	0		
Caree	er Totals	37	26	125	23	148	0.0	0.0	3	0	17	3	2		

#### 56 Demario Davis

Pos.: LB Ht.: 6-2 Wt.: 248 Exp.: 12 College: Arkansas

Regular Season Career GP/GS: (191/177); 2023: (14/14)



2023 REVIEW: vs. Tennessee (9/10): Started at MLB, recording a team-high 10 tackles (9 solo), including a stop for loss. at Carolina (9/18): Started at MLB and tied for a team-high with seven tackles (4 solo), a fourth quarter third down sack, tackle for loss, and a QB hurry. Davis led the way for the Saints defense to hold Carolina to 17 points, marking the tenth consecutive game in which the defense held an opponent to less than 20 points, a franchise record. at Green Bay (9/24): Started at MLB and recorded three tackles (one solo) and a QB hurry. Lone solo tackle brought his career total to 800. vs. Tampa Bay (10/1): Started at MLB and finished with five tackles (two solo). at New England (10/8): Started at MLB and finished with six tackles (three solo) and one pass breakup. Helped lead Saints defense to a 34-0 shutout win over the Patriots, where they surrendered only 156 total net yards. at Houston (10/15): Started at MLB, finishing with a team-high seven tackles (four solo), two stops for loss, two QB hurries, a pass breakup, and a sack. vs. Jacksonville (10/19): Started at MLB, recording four tackles (three solo). at Indianapolis (10/29): Started at MLB and led team in tackles, recording a season-high 13 stops (six solo), one quarterback hit and one pass defense. Surpassed 600 tackles in his Saints career. vs. Chicago (11/5): Made 90th start as a Saint at MLB, finishing with team-high nine tackles (seven solo), a stop for loss, a QB hit and a sack/forced fumble. Davis' fourth quarter sack/forced fumble was his first of 2023, helping clinch a victory. at Minnesota (11/12): Started at MLB, tying for a team-high nine tackles (six solo) with a sack. at Atlanta (11/26): Started at MLB, recording six tackles (four solo). vs. Detroit (12/3): Made his 175th career start at MLB and had one special teams snap, recording four tackles (three solo). vs. Carolina (12/10): Started at MLB, finishing with nine tackles (five solo), a tackle for loss, pass breakup, three QB hits and 1.5 sacks, a new seasonbest. Davis now has 1,306 career tackles, joining LB Bobby Wagner and LB Lavonte David among active players with 1,300 career tackles. vs. N.Y. Giants (12/17): Started at MLB, finishing with a team-high ten tackles (eight solo), two tackles for loss, one QB hit, and a sack, marking the first time this season Davis has recorded double digit stops and a sack in back-to back weeks. Davis now has 102 tackles on the season, marking his tenth season and seventh consecutive campaign where he's hit the century mark in the category.

ADDITIONAL STATS: Special Teams Tackles - (2012, 16); (2013, 6); (2014, 2); Total: 24.

CAREER HIGHS: Tackles – 15, vs. Kansas City (12/20/20); Solo Tackles – 11 (2x), vs. Pittsburgh (11/9/14) and vs. Miami (9/24/17); Sacks – 2 (4x), last vs. Cincinnati (10/16/22); Interceptions – 1 (3x), last at Tampa Bay (12/5/22); Passes Defensed – 4, at Tampa Bay (11/17/19); Forced Fumbles – 1 (3x), last vs. Atlanta (11/22/18); Fumble Recoveries – 1 (7x), last vs. Tampa Bay (9/18/22).

56 LB	Demario D	avis											
Date	Орр.	GP	ST	Solo	Ast	Total	Sac	k/Yds	INT	Yds	PD	FF	FR
9/10	TEN	Χ	Χ	9	1	10	0.0	0.0	0	0	0	0	0
9/18	@CAR	Χ	Χ	4	3	7	1.0	5.0	0	0	0	0	0
9/24	@GB	Χ	Χ	1	2	3	0.0	0.0	0	0	0	0	0
10/1	TB	Х	Х	2	3	5	0.0	0.0	0	0	0	0	0
10/8	@ NE	Χ	Х	3	3	6	0.0	0.0	0	0	1	0	0
10/15	@HOU	Х	Х	4	3	7	1.0	12.0	0	0	1	0	0
10/19	JAX	Χ	Χ	3	1	4	0.0	0.0	0	0	0	0	0
10/29	@IND	Х	Х	6	7	13	0.0	0.0	0	0	1	0	0
11/5	CHI	Х	Х	7	2	9	1.0	4.0	0	0	0	1	0
11/12	@MIN	Х	Х	6	3	9	1.0	5.0	0	0	0	0	0
11/26	@ATL	Х	Х	4	2	6	0.0	0.0	0	0	0	0	0
12/3	DET	Х	Х	3	1	4	0.0	0.0	0	0	0	0	0
12/10	CAR	Х	Х	5	4	9	1.5	14.5	0	0	1	0	0
12/17	NYG	Х	Х	8	2	10	1.0	8.0	0	0	0	0	0
2023	Season	14	14	65	37	102	6.5	48.5	0	0	4	1	0
Saints	Career	95	95	422	234	656	29.0	222.0	2	5	38	3	2
Caree	r Totals	191	177	851	465	1316	42.5	313.5	3	5	55	4	7

77 Cameron Erving

Pos.: T Ht.: 6-5 Wt.: 315 Exp.: 9 College: Florida State



2023 REVIEW: Signed to the practice squad, (10/4). vs. Jacksonville (10/19): Standard gameday practice squad elevation. Made his first start as a Saint at RT. vs. N.Y. Giants (12/17): Standard gameday practice squad elevation. Dressed but did not play.

55 Isaiah Foskey

Pos.: DE Ht.: 6-5 Wt.: 265 Exp.: R College: Notre Dame

Regular Season Career GP/GS: (9/0); 2023: (9/0)

2023 REVIEW: vs. Tennessee (9/10): Inactive. at Carolina (9/18): Played on defense and special teams in NFL debut. at Green Bay (9/24): Rotated in at DE and played on special teams. Recorded first NFL stats, finishing with four tackles (three solo). vs. Tampa Bay (10/1): Played on defense and on special teams, recording three tackles (one solo). at New England (10/8): Played on defense and special teams, recording one assisted tackle. at Houston (10/15): Rotated in at DE and saw action on special teams. vs. Jacksonville (10/19): Rotated in at DE and appeared on special teams. at Indianapolis (10/29): Rotated in at DE and saw action on special teams, finishing with one pass breakup, the first of his career. Also recorded the first half-sack of his career. vs. Chicago (11/5): Rotated in at DE and on special teams. Left in first quarter (thigh) and did not return. at Minnesota (11/12): Inactive. at Atlanta (11/26): Inactive. vs. Detroit (12/3): Rotated in at DE and on special teams, finishing with one

CAREER HIGHS: Tackles -4, at Green Bay (9/24/23); Solo Tackles -3, at Green Bay (9/24/23); Sacks -0.5, at Indianapolis (10/29/23); Passes Defensed -1, at Indianapolis (10/29/23).

solo tackle. vs. Carolina (12/10): Inactive (quad). vs. N.Y. Giants (12/17): Inactive (quad).





55 DE	Isaiah Fos	key											
Date	Орр.	GP	ST	Solo	Ast	Total	Sac	k/Yds	INT.	Yds	PD	FF	FR
9/10	TEN							nactive	•				
9/18	@CAR	Х		0	0	0	0.0	0.0	0	0	0	0	0
9/24	@GB	Χ		3	1	4	0.0	0.0	0	0	0	0	0
10/1	ТВ	Х		1	2	3	0.0	0.0	0	0	0	0	0
10/8	@ NE	Х		0	1	1	0.0	0.0	0	0	0	0	0
10/15	@ HOU	Х		0	0	0	0.0	0.0	0	0	0	0	0
10/19	JAX	Х		0	0	0	0.0	0.0	0	0	0	0	0
10/29	@IND	Х		0	1	1	0.5	1.5	0	0	1	0	0
11/5	CHI	Х		0	0	0	0.0	0.0	0	0	0	0	0
11/12	@MIN		-				ĺ	nactive	)		-	-	
11/26	@ATL							nactive	)				
12/3	DET	Х		1	0	1	0.0	0.0	0	0	0	0	0
12/10	CAR							nactive	•				
12/17	NYG							nactive	•				
2023	Season	9	0	5	5	10	0.5	1.5	0	0	1	0	0
Caree	er Totals	9	0	5	5	10	0.5	1.5	0	0	1	0	0

73 Max Garcia

Pos.: G Ht.: 6-4 Wt.: 309 Exp.: 9 College: Florida

Regular Season Career GP/GS: (119/62); 2023: (14/3)

2023 REVIEW: vs. Tennessee (9/10): Saw action on special teams. at Carolina (9/18): Played on special teams. at Green Bay (9/24): Saw action on special teams. vs. Tampa Bay (10/1): Rotated in at RG and saw action on special teams. at New England (10/8): Rotated in at T in the jumbo package, RG and also saw action on special teams. at Houston (10/15): Made his first start as a Saint at LG. vs. Jacksonville (10/19): Started at LG. at Indianapolis (10/29): Started at LG, blocking for a unit that gained a season-high 511 total net yards and 161 yards rushing. vs. Chicago (11/5): Saw action on special teams. at Minnesota (11/12): Saw action on special teams. at Atlanta (11/26): Rotated in at C in place of an injured Erik McCoy and saw action on special teams. vs. Detroit (12/3): Saw action on special teams and rotated in at T in the jumbo package. vs. Carolina (12/10): Saw action on special teams.

80 Jimmy Graham

Pos.: TE Ht.: 6-7 Wt.: 265 Exp.: 13 College: Miami (Fla.)

Regular Season Career GP/GS: (194/133); 2023: (10/1)

2023 REVIEW: vs. Tennessee (9/10): Rotated in at TE. at Carolina (9/18): Rotated in at TE. at Green Bay (9/24): Rotated in at TE and made his first catch as a Saint since 2014, a first quarter eight-yard TD catch. Graham's touchdown catch brought him to 53<sup>rd</sup> all-time in receptions (714) and 17<sup>th</sup> all-time in touchdown receptions (86), passing Lance Alworth, Hines Ward, and Paul Warfield. Graham's TD reception was his first since Dec. 2014 against Atlanta, spanning 8 years, 277 days, the fourth-longest span in team history between touchdowns. vs. Tampa Bay (10/1): Made his first start of the season at tight end. at New England (10/8): Rotated in at tight end. at Houston (10/15): Rotated in at tight end. vs. Jacksonville (10/19): Rotated in at tight end. at Indianapolis (10/29): Inactive. vs. Chicago (11/5): Inactive. at Minnesota (11/12): Inactive. at Atlanta (11/26): Inactive. vs. Detroit (12/3): Rotated in on offense, catching one pass for a six-yard touchdown. vs. Carolina (12/10): Rotated





in on offense. Finished with two catches for 16 yards and a touchdown. Graham's TD reception brought career total to 88, moving into a tie for 16<sup>th</sup> all-time with former New York Jets WR Don Maynard. vs. N.Y. Giants (12/17): Rotated in on offense, finishing with two catches for nine yards and a touchdown. Sunday marked the third consecutive game Graham's caught a TD, doing so for the first time since a four-game stretch from Nov. 9-Dec. 3, 2017 as a member of the Seattle Seahawks. Graham's 89 career touchdown receptions moves him to 16<sup>th</sup> all-time in league history, passing Maynard.

CAREER HIGHS: Receptions – 10 (5x), last vs. San Francisco (11/9/14); Receiving Yards – 179, at Tampa Bay (9/15/13); Long Reception – 59, at Jacksonville (10/2/11); Receiving TDs – 2 (17x), last at Jacksonville (12/27/20).

80 TE Ji	mmy Gra	aham								
					Rec	eiving				
Date	Орр.	GP	ST	Rec	Yds	Avg.	Lg	TD		
9/10	TEN	Х		0	0	0.0	0	0		
9/18	@CAR	Х		0	0	0.0	0	0		
9/24	@GB	Х		1	8	8.0	8	1		
10/1	ТВ	Х	Х	0	0	0.0	0	0		
10/8	@NE	Х		0	0	0.0	0	0		
10/15	@HOU	Х		0	0	0.0	0	0		
10/19	JAX	Х		0	0	0.0	0	0		
10/29										
11/5	CHI			li	nactive					
11/12	@MIN			lı	nactive					
11/26	@ATL			lı	nactive					
12/3	DET	Х		1	6	6.0	6	1		
12/10	CAR	Х		2	16	8.0	12	1		
12/17	NYG	Х		2	9	4.5	7	1		
2023 S	eason	10	1	6	39	6.5	12	4		
Saints	Career	88	51	387	4,760	12.3	59	59		
Career	Totals	194	133	714	8,545	11.9	59	89		

96 Carl Granderson

Pos.: DE Ht.: 6-5 Wt.: 261 Exp.: 5 College: Wyoming

Regular Season Career GP/GS: (68/21); 2023: (14/14)

2023 REVIEW: vs. Tennessee (9/10): Started at RDE, recording three tackles (1 solo), 1.5 sacks, a tackle for loss, and four QB hurries. at Carolina (9/18): Started at RDE, recording two solo tackles, a sack, 2 QB hurries, a tackle for loss, and a sack/forced fumble on QB Bryce Young. at Green Bay (9/24): Started at RDE and saw action on special teams, recording four tackles (two solo). vs. Tampa Bay (10/1): Started at RDE and saw action on special teams, finishing with four tackles (two solo). at New England (10/8): Started at RDE, finishing with four tackles (three solo), three tackles for loss, two QB hits, and a sack. Helped lead the Saints defense to a 34-0 shutout win over the Patriots, while surrendering only 156 total net yards. at Houston (10/15): Started at RDE, recording six tackles (three solo), two stops for loss, a QB hit, and a sack. vs. Jacksonville (10/19): Started at RDE, recording six tackles (tied a career high with five solo stops), a tackle for loss, and recovered his first fumble of the season. at Indianapolis (10/29): Started at RDE, finishing with five tackles (three solo), a tackle for loss, three QB hits, and a sack. Granderson leads the Black and Gold with 5.5 sacks in the 2023 campaign, tying a career-best after only eight weeks. vs. Chicago (11/5): Started at RDE and finished with six tackles (four solo), a tackle for loss, and a QB hit. at Minnesota (11/12): Started at RDE and saw action on special teams and recorded four tackles (one



solo) with a QB hit. at Atlanta (11/26): Started at RDE and saw action on special teams and led the defense in tackles, finishing with a career-high ten tackles (four solo). vs. Detroit (12/3): Started at RDE and saw action on special teams and recorded three tackles (one solo), two QB hits, and a pass breakup, his first of the 2023 season. vs. Carolina (12/10): Started at RDE and saw action on special teams, finishing with five tackles (four solo), a tackle for loss, QB hit, and a sack. vs. N.Y. Giants (12/17): Started at RDE and saw action on special teams, recording three tackles (two solo), a tackle for loss, QB hit, and a sack. Granderson now has 7.5 sacks on the season, extending his career-high mark.

ADDITIONAL STATS: Blocked Field Goals – (2021, 1); Total: 1; Special Teams Tackles – (2021, 1); Total: 1.

CAREER HIGHS: Tackles – 10, at Atlanta (11/26/23); Solo Tackles – 5 (2x), vs. Jacksonville (10/19/23) and vs. Cleveland (12/24/22); Tackles for Loss – 3 (2x), last at New England (10/8/23); Sacks – 2, at Carolina (1/3/21). Forced Fumbles – 1 (3x), vs. Tampa Bay (9/13/20), at Atlanta (12/6/20) and at Carolina (9/18/23); Fumble Recoveries – 1 (2x), vs. Jacksonville (10/19/23) and at Tampa Bay (12/5/22); Passes Defensed – 1 (2x), vs. Detroit (12/3/23) and vs. Green Bay, (9/27/20). Blocked Field Goals – 1, at Carolina (9/19/21).

96 DE	Carl Grand	lersor	1										
Date	Орр.	GP	ST	Solo	Ast	Total	Sac	k/Yds	INT	/Yds	PD	FF	FR
9/10	TEN	Х	Χ	1	2	3	1.5	9.0	0	0	0	0	0
9/18	@CAR	Х	Χ	2	0	2	1.0	3.0	0	0	0	1	0
9/24	@GB	Х	Χ	2	2	4	0.0	0.0	0	0	0	0	0
10/1	ТВ	Х	Χ	2	2	4	0.0	0.0	0	0	0	0	0
10/8	@ NE	Х	Χ	3	1	4	1.0	13.0	0	0	0	0	0
10/15	@ HOU	Х	Χ	3	3	6	1.0	10.0	0	0	0	0	0
10/19	JAX	Х	Χ	5	1	6	0.0	0.0	0	0	0	0	1
10/29	@IND	Х	Χ	3	2	5	1.0	3.0	0	0	0	0	0
11/5	CHI	Х	Χ	4	2	6	0.0	0.0	0	0	0	0	0
11/12	@MIN	Х	Χ	1	3	4	0.0	0.0	0	0	0	0	0
11/26	@ATL	Х	Χ	4	6	10	0.0	0.0	0	0	0	0	0
12/3	DET	Х	Χ	1	2	3	0.0	0.0	0	0	1	0	0
12/10	CAR	Х	Χ	4	1	5	1.0	6.0	0	0	0	0	0
12/17	NYG	Х	Χ	2	1	3	1.0	8.0	0	0	0	0	0
2023	Season	14	14	37	28	65	7.5	52.0	0	0	1	1	1
Caree	r Totals	68	21	96	70	166	22.0	148.5	0	0	2	3	2

48 J.T. Gray

Regular Season Career GP/GS: (79/0); 2023: (12/0)

Pos.: DB Ht.: 6-0 Wt.: 202 Exp.: 6 College: Mississippi State

2023 REVIEW: vs. Tennessee (9/10): Inactive (shoulder). at Carolina (9/18): Made season debut on special teams, recording one tackle. at Green Bay (9/24): Played on special teams and recorded two tackles. vs. Tampa Bay (10/1): Played at S and on special teams, finishing with one assisted tackle. at New England (10/8): Played on special teams before departing in third quarter (hamstring). at Houston (10/15): Inactive (hamstring). vs. Jacksonville (10/19): Inactive (hamstring). at Indianapolis (10/29): Played on special teams, recording one tackle. vs. Chicago (11/5): Played on special teams. at Minnesota (11/12): Played on special teams. at Atlanta (11/26): Played on special teams in his 75th career NFL appearance, finishing with two tackles. vs. Detroit (12/3): Played on special teams and had one defensive snap, recording one coverage tackle. vs. Carolina (12/10):

Played on special teams and recorded two tackles. vs. N.Y. Giants (12/17): Played on special teams and recorded

one tackle, bringing his total to 10 on the season. Gray has now reached double digit special teams stops for the fourth time in his career and for the third consecutive season. He joins 49ers S George Odum (2020-2023) as only the second player with at least ten coverage stops each of the last three seasons. Gray also joins current Vice President of Player Development and former special teams ace Fred McAfee (2000-05), S Steve Gleason (2002-06), WR Courtney Roby (2009-12) and LB Marvin Mitchell (2007-10) as only the fifth Saint to have double-digit totals in four seasons since 1989 and joins those five players and S Je'Rod Cherry (1997-99) as well, as the sixth Saint to do so in three consecutive seasons since 1989.

ADDITIONAL STATS: Special Teams Tackles – (2018, 2); (2019, 16); (2020, 7), (2021, 19), (2022, 12), (2023, 10); Total: 66; Special Teams Fumble Recoveries – (2019, 1); Total: 1.

CAREER HIGHS: Tackles – 2 (2x), last at Carolina (9/25/22); Solo Tackles – 1 (6x), last vs. Carolina (1/8/23); Passes Defensed – 1, at Carolina (1/3/21); Sacks – 1 (2x), vs Seattle (10/9/22) and vs. Carolina (1/8/23); Special Teams Tackles – 3 (2x), last vs. Minnesota (10/2/2); Blocked Punts – 1, at Chicago (10/20/19); Special Teams Fumble Recoveries – 1, vs. Carolina (11/24/19).

48 DB	J.T. Gray												
Date	Орр.	GP	ST	Solo	Ast	Total	Sac	k/Yds	INT	Y ds	PD	FF	FR
9/10	TEN							nactive	)				
9/18	@CAR	Х		0	0	0	0.0	0.0	0	0	0	0	0
9/24	@GB	Х		0	0	0	0.0	0.0	0	0	0	0	0
10/1	ТВ	Х		0	1	1	0.0	0.0	0	0	0	0	0
10/8	@ NE	Х		0	0	0	0.0	0.0	0	0	0	0	0
10/15	@HOU						j	nactive				•	
10/19	JAX						I	nactive	)				
10/29	@IND	Х		0	0	0	0.0	0.0	0	0	0	0	0
11/5	CHI	Х		0	0	0	0.0	0.0	0	0	0	0	0
11/12	@MIN	Х		0	0	0	0.0	0.0	0	0	0	0	0
11/26	@ATL	Х		0	0	0	0.0	0.0	0	0	0	0	0
12/3	DET	Х		0	0	0	0.0	0.0	0	0	0	0	0
12/10	CAR	Х		0	0	0	0.0	0.0	0	0	0	0	0
12/17	NYG	Х		0	0	0	0.0	0.0	0	0	0	0	0
2023	Season	11	0	0	1	1	0.0	0.0	0	0	0	0	0
Caree	r Totals	78	0	6	5	11	2.5	12.5	0	0	1	0	0

19 Blake Grupe

Pos.: K Ht.: 5-7 Wt.: 156 Exp.: R College: Notre Dame

Regular Season Career GP: (14); 2023: (14)

2kg

2023 REVIEW: vs. Tennessee (9/10): Handled the kicking duties in his NFL debut. Finished a perfect three-for-three on field goal attempts, with a long of 52 yards, and made his lone extra point attempt. Became first Saints rookie to kick three field goals in NFL debut. Had all five kickoffs sail through the end zone for touchbacks. at Carolina (9/18): Handled the kicking duties. Finished a perfect two-for-two on FG attempts with a long of 28 yards and made both PAT attempts. Also had all five kickoffs sail through the end zone for touchbacks. at Green Bay (9/24): Handled the kicking duties. Finished one-for-two on field goal attempts with a long of 25 yards and made both PAT attempts. Also had three of his four kickoffs sail through the end zone for touchbacks. vs. Tampa Bay (10/1): Handled kicking duties. Finished three-of-three on field goal attempts with a long of 44 yards. Also had all four of his kickoffs sail through the end zone for touchbacks. at New England (10/8): Handled the kicking

duties. Finished two-for-two on field goal attempts with a long of 54 yards, setting a new career-long, and went a perfect 4-for-4 on PAT attempts. Also had five kickoffs sail through the end zone for touchbacks. First Saint since John Carney (9/26/04 at St. Louis) to kick two field goals of at least 50 yards in a contests, fifth Saint over and sixth occurrence in franchise history. Selected as NFC Special Teams Player of the Week. at Houston (10/15): Handled kicking duties. Finished two-for-four on field goal attempts with a long of 48 yards, and went one-forone on his Ione PAT attempt. Had three kickoffs sail through the end zone for touchbacks. vs. Jacksonville (10/19): Handled kicking duties. Finished three-for-four on field goal attempts with a long of 42 yards, and went one-for-one on his lone PAT attempt. Had six kickoffs sail through the end zone for touchbacks. at Indianapolis (10/29): Handled kicking duties. Drilled his lone field goal attempt from 27 yards out and went five-for-five on PAT attempts. Also had a season-high seven kickoffs sail through the end zone for touchbacks. vs. Chicago (11/5): Handled kicking duties. Finished one-of-two on field goal attempts with a career-long of 55 yards, and finished three-of-three on PATs. Had five kickoffs sail through the end zone for touchbacks. at Minnesota (11/12): Handled the kicking duties. Finished one-for-one on his lone field goal attempt from 48 yards out. Also had all four kickoffs sail through the end zone for touchbacks. at Atlanta (11/26): Handled the kicking duties and finished a career best 5-of-6 on field goal attempts with a long of 52 yards. Also had four of his kickoffs sail through the end zone for touchbacks. Grupe's five field goal performance on Sunday tied a club record, marking the ninth time in franchise history a kicker has made five field goals in a game, the first time it's been done since John Carney made five field goals at St. Louis (9/26/04). Grupe became the first Saints rookie kicker to ever make five field goals in a game. vs. Detroit (12/3): Handled the kicking duties. Finished 4-for-4 on his PAT attempts and had two kickoffs go for touchbacks. vs. Carolina (12/10): Handled the kicking duties. Finished 0for-1 on FG attempts and 4-for-4 on his PAT attempts. Also had three kickoffs go for touchbacks. vs. N.Y. Giants (12/17): Handled the kicking duties. Made his lone 50-yard FG attempt, 3-for-3 on PAT attempts, and had five kickoffs sail through the endzone for touchbacks. Grupe now has 104 points, joining Wil Lutz (2016) to become only the second player in franchise history to score 100 points in his rookie season.

ADDITIONAL STATS: Touchbacks – (2023, 61); Total: 61.

CAREER HIGHS: Field Goals Made – 5, at Atlanta (11/26/23); Field Goal Attempts – 6, last at Atlanta (11/26/23); Longest Field Goal Made – 55, vs. Chicago (11/5/23); PATs Made – 5, at Indianapolis (10/29/23); PATs Attempted – 5, at Indianapolis (10/29/23); Points – 15, at Atlanta (11/26/23); Touchbacks – 7, at Indianapolis (10/29/23).

19 K Bla	ke Grupe																			
				F	ield Goals			1-	19	20-	29	30	)-39	40	-49	50	)+	PA	Ts	
Date	Орр.	GP	M	Α	Pct.	Lg	Blk	М	Α	M	Α	M	Α	М	Α	М	Α	M	Α	Pts
9/10	TEN	Х	3	3	100.0%	52	0	0	0	1	1	1	1	0	0	1	1	1	1	10
9/18	@CAR	Х	2	2	100.0%	28	0	0	0	2	2	0	0	0	0	0	0	2	2	8
9/24	@GB	Х	1	2	50.0%	25	0	0	0	1	1	0	0	0	1	0	0	2	2	5
10/1	ТВ	Х	3	3	100.0%	44	0	0	0	0	0	2	2	1	1	0	0	0	0	9
10/8	@NE	Х	2	2	100.0%	54	0	0	0	0	0	0	0	0	0	2	2	4	4	10
10/15	@HOU	Х	2	4	50.0%	48	0	0	0	0	1	0	0	2	2	0	1	1	1	7
10/19	JAX	Х	3	4	75.0%	42	0	0	0	1	1	1	1	1	1	0	1	1	1	10
10/29	@IND	Х	1	1	100.0%	27	0	0	0	1	1	0	0	0	0	0	0	5	5	8
11/5	СНІ	Х	1	2	50.0%	55	0	0	0	0	0	0	0	0	1	1	1	3	3	6
11/12	@MIN	Х	1	1	100.0%	48	0	0	0	0	0	0	0	1	1	0	0	0	0	3
11/26	@ATL	Х	5	6	83.3%	52	0	0	0	1	1	1	1	2	2	1	1	0	0	15
12/3	DET	Х	0	0	0.0%	0	0	0	0	0	0	0	0	0	0	0	0	4	4	4
12/10	CAR	Х	0	1	0.0%	0	0	0	0	0	1	0	0	0	0	0	0	4	4	4
12/17	NYG	Х	1	1	100.0%	50	0	0	0	0	0	0	0	0	0	1	1	2	2	5
2023	Season	14	25	32	78.1%	55	0	0	0	7	9	5	5	7	9	6	8	29	29	104
Caree	r Totals	14	25	32	78.1%	55	0	0	0	7	9	5	5	7	9	6	8	29	29	104

3 Jake Haener

Pos.: QB Ht.: 6-1 Wt.: 200 Exp.: R College: Fresno State



Regular Season Career GP: (0); 2023: (0)

2023 REVIEW: vs. Tennessee (9/10): Placed on Reserve/Suspended by Commissioner list, (9/8). vs. Jacksonville (10/19): Activated off Reserve/Suspended By Commissioner, (10/16), with team holding roster exemption through Week Seven. at Indianapolis (10/29): Inactive. vs. Chicago (11/5): Inactive. at Minnesota (11/12): Inactive. at Atlanta (11/26): Inactive. vs. Detroit (12/3): Inactive. vs. Carolina (12/10): Inactive (Designated 3<sup>rd</sup> QB). vs. N.Y. Giants (12/17): Inactive.

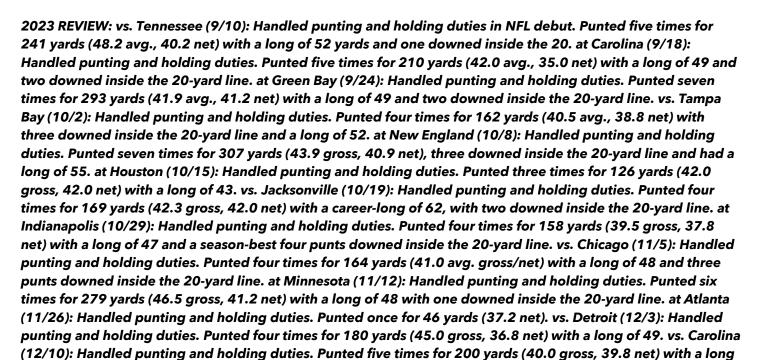
3 QB Ja	ke Haene	r														
							Passing						F	Rushing	_	
Date	Орр.	GP	ST	Comp	Att	Pct.	Yards	TD	INT	Lg	Rating	Att	Yds	Avg.	Lg	TD
9/10	TEN					Re	serve/Suspe	nded b	y Com	missi	oner					
9/18	@CAR					Res	serve/Suspe	nded b	y Com	missi	oner					
9/24	@GB					Re	serve/Suspe	nded b	y Com	missi	oner					
10/1	ТВ					Re	serve/Suspe	nded b	y Com	missi	oner					
10/8	@NE					Res	serve/Suspe	nded b	y Com	missi	oner					
10/15	@HOU					Res	serve/Suspe	nded b	y Com	missi	oner					
10/19	JAX						Rost	er Exen	nption							
10/29	@IND							Inactiv	е							
11/5	CHI							Inactiv	е							
11/12	@MIN							Inactiv	е							
11/26	@ATL							Inactiv	е							
12/3	DET							Inactiv	е							
12/10	CAR							Inactiv	е							
12/17	NYG							Inactiv	е							
2023	Season	0	0	0	0	#DIV/0!	0	0	0	0	0.0	0	0	#DIV/0!	0	0
Caree	r Totals	0	0	0	0	#DIV/0!	0	0	0	0	0.0	0	0	#DIV/0!	0	0

39 Lou Hedley

the-20 yard-line.

Pos.: P Ht.: 6-4 Wt.: 220 Exp.: R College: Miami (Fla.)

Regular Season Career GP: (14); 2023: (14)



CAREER HIGHS: Punts - 7 (2x), at New England (10/8/23) and at Green Bay (9/24/23); Yards - 307, at New England (10/8/23); Gross Punting Average - 48.2, at Tennessee (9/10/23); Net Punting Average - 42.0, at Houston (10/15/23). Punts Inside the 20-Yard Line - 4, at Indianapolis (10/29/23); Longest Punt - 62, vs. Jacksonville (10/19/23).

of 46. Also had three punts downed inside the 20-yard line. vs. N.Y. Giants (12/17): Handled punting and

holding duties. Punted four times for 167 yards (41.8 gross, 38.0 net) with a long of 47 and two downed inside-



39 P Lo	u Hedley									
Date	Орр.	GP	No	Yds	Avg	Net	TB	In20	Lg	Blk
9/10	TEN	Х	5	241	48.2	40.2	0	1	52	0
9/18	@CAR	Х	5	210	42.0	35.0	1	2	49	0
9/24	@GB	Х	7	293	41.9	41.2	0	2	49	0
10/1	ТВ	Х	4	162	40.5	38.8	0	3	52	0
10/8	@NE	Х	7	307	43.9	40.9	1	3	55	0
10/15	@HOU	Х	3	126	42.0	42.0	0	0	43	0
10/19	JAX	Х	4	169	42.3	42.0	0	2	62	0
10/29	@IND	Х	4	158	39.5	37.8	0	4	47	0
11/5	CHI	Х	4	164	41.0	41.0	0	3	48	0
11/12	@MIN	Х	6	279	46.5	41.2	1	1	48	0
11/26	@ATL	Х	1	46	46.0	37.2	0	0	46	0
12/3	DET	Х	4	180	45.0	36.8	1	0	49	0
12/10	CAR	Х	5	200	40.0	39.8	0	3	46	0
12/17	NYG	Х	4	167	41.8	38.0	0	2	47	0
2023	Season	14	63	2,702	42.9	39.4	4	26	62	0
Caree	r Totals	14	63	2,702	42.9	39.4	4	26	62	0

95 Jack Heflin

Pos.: DT Ht.: 6-3 Wt.: 304 Exp.: 2 College: Iowa

Regular Season Career GP/GS: (5/0); 2023: (0/0)

2023 REVIEW: Signed to the practice squad, (8/30). vs. Carolina (12/10): Gameday elevation off the practice squad. Rotated in at DT, finishing with one tackle.

95 DT	Jack Heflir	)											
Date	Орр.	GP	ST	Solo	Ast	Total	Sac	k/Yds	INT	/Yds	PD	FF	FR
12/10	CAR	X		0	1	1	0	0	0	0	0	0	0
2023	Season	1	0	0	1	1	0.0	0.0	0	0	0	0	0
Saints	Career	1	0	0	1	1	0.0	0.0	0	0	0	0	0
Caree	r Totals	6	0	0	2	2	0.0	0.0	0	0	0	0	0

7 Taysom Hill

Pos.: QB Ht.: 6-2 Wt.: 221 Exp.: 7 College: Brigham Young

Regular Season Career GP/GS: (94/40); 2023: (13/6)

2023 REVIEW: vs. Tennessee (9/10): Rotated in at QB and saw action on special teams. Rushed three times for four yards and recorded one special teams tackle. at Carolina (9/18): Started at WR and saw action at QB, RB, TE, and on special teams. Finished the game 1-for-1 passing for 8 yards, had nine carries for 75 yards, and caught one pass for -1 yards. at Green Bay (9/24): Saw action on offense and special teams, appearing at QB, RB, and TE. Rushed four times for 12 yards and caught one pass for 9 yards. vs. Tampa Bay (10/1): Started at WR and appeared at QB, TE and special teams. Rushed four times for ten yards, caught one pass for seven yards, and completed his lone pass attempt for 13 yards. at New England (10/8): Rotated in at QB, TE, and on special teams. Caught one pass for one yard and rushed three times for 19 yards. at Houston (10/15): Started at TE and appeared at QB, WR, and on special teams. Finished one-of-one passing for four yards, rushed once for two yards and caught a career-best seven passes for 49 yards. vs. Jacksonville (10/19): Started at WR and appeared on offense and special teams. Finished with five carries for 18 yards and a TD, his first of the season, and caught





four passes for 50 yards. Hill's touchdown run was the 24th of his career, ranked eighth all-time in franchise history. at Indianapolis (10/29): Started at TE and appeared at QB, WR, and on special teams. Had nine rushing attempts for a season-best and team-best 63 yards with a season-and-team best two rushing TDs. Also caught one pass for 14 yards, and went one-of-two passing for 44 yards, finding WR/RS Rashid Shaheed for a 44-yard completion to set up a touchdown. Hill's touchdown second quarter 20-yard touchdown run was the longest run on the season by a Saints rusher. Hill's two touchdown runs marked the sixth time he has had multiple touchdown rushes in a game, his first since 2021 (12/19/21 vs. N.Y. Jets). vs. Chicago (11/5): Saw action at QB, WR, TE, and on special teams. Hill became the first player to have at least ten career rushing touchdowns, passing touchdowns and career receiving touchdowns since QB/HB Frank Gifford. Overall, Hill led New Orleans in rushing with 11 carries for 52 yards, had four receptions for 13 yards and tossed the three-yard go-ahead touchdown in the fourth quarter to TE Juwan Johnson. Hill's 20 receptions on the season are a career-high. at Minnesota (11/12): Started at TE, seeing action at QB and on special teams. Finished with two catches for 17 yards one run for 10 yards. at Atlanta (11/26): Rotated in at QB, TE, and saw action on special teams, handling the kick return duties in the second half in place of the injured Rashid Shaheed. Finished with two receptions for 55 yards, including a season-long 36-yard reception in the first half, and rushed seven times for 26 yards with a fumble. vs. Detroit (12/3): Appeared at QB, WR, TE, and on special teams. Finished 0-of-2 passing, had two catches for 15 yards, and rushed 13 times for a team-high 59 yards and a TD. Hill also recorded one coverage tackle. Now holds the club record for most rushing yards by a non-running back (2,073), surpassing QB Archie Manning, and his rushing touchdown moved him into a tie with RB Tony Galbreath (27) for sixth-most in franchise history. vs. Carolina (12/10): Inactive (foot/hand). vs. N.Y. Giants (12/17): Saw action at QB, WR, TE, and played on special teams. Finished 0-for-1 passing, rushed one times for one yard, caught one pass for four yards, and returned one kickoff for 18 yards.

ADDITIONAL STATS: Special Teams Tackles – (2017, 4), (2018, 6), (2019, 2), (2021, 1); (2023, 2); Total: 15; Blocked Punts – (2018, 1); Total: 1.

CAREER HIGHS: Passing Attempts – 41, vs. Dallas (12/2/21); Completions – 28, at Philadelphia (12/13/20); Passing Yards – 291, at Philadelphia (12/13/20); Long Completion – 70, vs. Dallas (12/2/21); Passing TDs – 2 (3x), last vs. Dallas (12/2/21); Interceptions – 4, vs. Dallas (12/2/21); Receptions – 7, at Houston (10/15/23); Receiving Yards – 63, vs. Arizona (10/27/19); Long Reception – 45, at Carolina (12/29/19); Receiving TDs – 1 (11x), last vs. Chicago (11/5/23); Rushes – 14, at Atlanta (12/6/20); Rushing Yards – 112, vs. Seattle (10/9/22); Long Rush – 60, vs. Seattle (10/9/22); Rushing TDs – 3, vs. Seattle (10/9/22); Kickoff Returns – 3 (2x), vs. Seattle (10/9/22) and at Atlanta (9/23/18); Kickoff Return Yards – 69, vs. Seattle (10/9/22); Long Kickoff Return – 47, vs. Cleveland (10/6/18); Special Teams Tackles – 2 (2x), last at Baltimore (10/21/18); Special Teams Fumble Recoveries – 1, vs. Seattle (10/9/22); Total: 1; Blocked Punts – 1, at Tampa Bay (12/9/18).

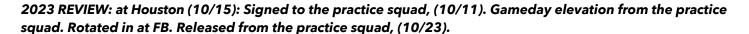
# MINI BIOS &

7 QB Ta	aysom Hi	II																			
					R	ushing				Rec	eiving						Pas	sing			
Date	Орр.	GP	ST	Att	Yds	Avg.	Lg	TD	Rec	Yds	Avg.	Lg	TD	Comp	Att	Pct.	Yards	TD	INT	Lg	Rating
9/10	TEN	X		3	4	1.3	4	0	0	0	0.0	0	0	0	0	0%	0	0	0	0	0
9/18	@CAR	Х	Х	9	75	8.3	19	0	1	-1	-1.0	-1	0	1	1	100%	8	0	0	8	100
9/24	@GB	Х		4	12	3.0	6	0	1	9	9.0	9	0	0	0	0%	0	0	0	0	0
10/1	TB	Χ	Х	4	10	2.5	4	0	1	7	7.0	7	0	1	1	100%	13	0	0	13	118.8
10/8	@NE	X		3	19	6.3	12	0	1	1	1.0	1	0	0	0	0%	0	0	0	0	0
10/15	@HOU	Χ	Х	1	2	2.0	2	0	7	49	7.0	11	0	1	1	100%	4	0	0	4	83.3
10/19	JAX	X	X	5	18	3.6	6	1	4	50	12.5	19	1	0	0	0%	0	0	0	0	0
10/29	@IND	Χ	Х	9	63	7.0	20	2	1	14	14.0	14	0	1	2	50%	44	0	0	44	95.8
11/5	CHI	X		11	52	4.7	14	0	4	13	3.3	6	1	1	1	100%	3	1	0	3t	118.8
11/12	@MIN	Χ	Х	1	6	6.0	6	0	2	17	8.5	11	0	0	0	0%	0	0	0	0	0
11/26	@ATL	X		7	26	3.7	10	0	2	55	27.5	36	0	0	0	0%	0	0	0	0	0
12/3	DET	Х		13	59	4.5	21	1	2	15	7.5	18	0	0	2	0%	0	0	0	0	39.6
12/10	CAR											Ina	activ	е							
12/17	NYG	Х		1	1	1.0	1	0	1	4	4.0	4	0	0	1	0%	0	0	0	0	0
2023 S	eason	13	6	71	347	4.9	21	4	27	233	8.6	36	2	5	9	56%	72	1	0	44	131.3
Career	Totals	94	40	388	2,105	5.4	60t	27	70	698	10.0	45t	11	190	296	64.2%	2,337	11	8	70t	89.9

84 J.P. Holtz

Pos.: TE Ht.: 6-3 Wt.: 255 Exp.: 5 College: Pittsburgh

Regular Season Career GP/GS: (51/10); 2023: (1/0)



84 TE J.	P. Holtz							
					Rec	eiving		
Date	Opp.	GP	ST	Rec	Yds	Avg.	Lg	TD
10/15	@HOU	Х		0	0	0.0	0	0
2023 5	Season	1	0	0	0	0.0	0	0
Saints	Career	7	2	0	0	0.0	0	0
Career	Totals	51	10	7	91	13.0	30	0

31 Jordan Howden

Pos.: DB Ht.: 6-0 Wt.: 209 Exp.: R College: Minnesota

Regular Season Career GP/GS: (14/6); 2023: (14/6)



2023 REVIEW: vs. Tennessee (9/10): Rotated in at S and played on special teams. at Carolina (9/18): Rotated in at S and played on special teams. at Green Bay (9/24): Made his first career start at SS. Recorded four tackles (one solo). vs. Tampa Bay (10/1): Inactive (finger). at New England (10/8): Started at SS and played on special teams, finishing with one solo tackle and two pass breakups, including one to set up an interception. Helped lead the Saints to a 34-0 shutout win at New England, surrendering only 111 net passing yards. at Houston (10/15): Rotated in at S and played on special teams. Finished with two tackles (one solo). vs. Jacksonville (10/19): Rotated in at S and played on special teams, finishing with one tackle. at Indianapolis (10/29): Started at SS and

appeared on special teams. Finished with a eight tackles (four solo) and a pass breakup. vs. Chicago (11/5): Rotated in at S and played on special teams. at Minnesota (11/12): Played on special teams. at Atlanta (11/26): Rotated in at S and on special teams, finishing with one assisted tackle. vs. Detroit (12/3): Started at SS and played on special teams, finishing with four tackles (three solo) and a QB hit. vs. Carolina (12/10): Started at SS, finishing with a season-high ten tackles (seven solo), a pass breakup, and recorded his first career sack and forced his first career fumble. vs. N.Y. Giants (12/17): Started at SS, recording four tackles (three solo).

CAREER HIGHS: Tackles – 10, vs. Carolina (12/10/23); Solo Tackles – 7, vs. Carolina (12/10/23); Passes Defensed – 2, at New England, (10/29/23); Sacks – 1, vs. Carolina (12/10/23); Forced Fumbles – 1, vs. Carolina (12/10/23).

31 DB	Jordan Ho	wden											
Date	Орр.	GP	ST	Solo	Ast	Total	Sac	k/Yds	INT.	/Yds	PD	FF	FR
9/10	TEN	Х		0	0	0	0.0	0.0	0	0	0	0	0
9/18	@CAR	Х		0	0	0	0.0	0.0	0	0	0	0	0
9/24	@GB	Х	Χ	1	3	4	0.0	0.0	0	0	0	0	0
10/1	ТВ							nactive	)				
10/8	@ NE	Х	Χ	1	0	1	0.0	0.0	0	0	2	0	0
10/15	@ HOU	Х		1	1	2	0.0	0.0	0	0	0	0	0
10/19	JAX	Х		0	1	1	0.0	0.0	0	0	0	0	0
10/29	@IND	Х	Χ	4	4	8	0.0	0.0	0	0	1	0	0
11/5	CHI	Х		0	0	0	0.0	0.0	0	0	0	0	0
11/12	@MIN	Х		0	0	0	0.0	0.0	0	0	0	0	0
11/26	@ATL	Х		0	1	1	0.0	0.0	0	0	0	0	0
12/3	DET	Х	Χ	3	1	4	0.0	0.0	0	0	0	0	0
12/10	CAR	Χ	Χ	7	3	10	1.0	12.0	0	0	1	1	0
12/17	NYG	Χ	Χ	3	1	4	0.0	0.0	0	0	0	0	0
2023	Season	14	6	20	15	35	1.0	12.0	0	0	4	1	0
Caree	er Totals	14	6	20	15	35	1.0	12.0	0	0	4	1	0

74 James Hurst

Pos.: OL Ht.: 6-5 Wt.: 310 Exp.: 10 College: North Carolina

**€** 

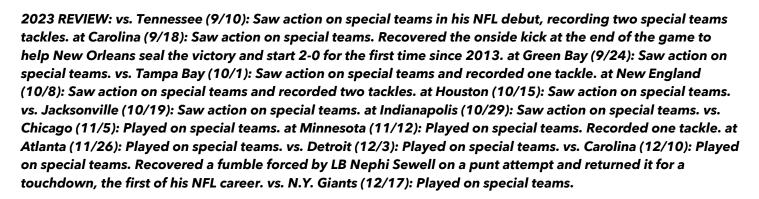
Regular Season Career GP/GS: (147/92); 2023: (12/12)

2023 REVIEW: vs. Tennessee (9/10): Started at LG and saw action on special teams. at Carolina (9/18): Started at LG and saw action on special teams, blocking for a rushing attack that gained 134 yards and two touchdowns. at Green Bay (9/24): Started at LG and saw action on special teams. Moved to RG for the remainder of the contest during the second quarter after Cesar Ruiz left (concussion). vs. Tampa Bay (10/1): Started at RG and saw action on special teams. at New England (10/8): Started at LG and saw action on special teams. at Houston (10/15): Started at LT and saw action on special teams. Left the game with an ankle injury in the second quarter. vs. Jacksonville (10/19): Inactive (ankle). at Indianapolis (10/29): Inactive (ankle). vs. Chicago (11/5): Returned to action and started at LG and saw action on special teams. at Minnesota (11/12): Started at LG and saw action on special teams. at Atlanta (11/26): Started at LG and saw action on special teams. vs. Detroit (12/3): Started at LG and saw action on special teams. vs. N.Y. Giants (12/17): Started at LG and saw action on special teams. vs. N.Y.

#### 52 D'Marco Jackson

Pos.: LB Ht.: 6-1 Wt.: 233 Exp.: 2 College: Appalachian State

Regular Season Career GP/GS: (14/0); 2023: (14/0)



ADDITIONAL STATS: Special Teams Tackles – (2023, 7); Total: 7; Special Teams Fumble Recoveries – (2023, 1); Total: 1; Special Teams Touchdowns – (2023, 1); Total: 1.

52 LB I	D'Marco Ja	acksor	1										
Date	Орр.	GP	ST	Solo	Ast	Total	Sac	k/Yds	INT	/Yds	PD	FF	FR
9/10	TEN	Х		0	0	0	0.0	0.0	0	0	0	0	0
9/18	@CAR	Х		0	0	0	0.0	0.0	0	0	0	0	0
9/24	@GB	Х		0	0	0	0.0	0.0	0	0	0	0	0
10/1	ТВ	Х		0	0	0	0.0	0.0	0	0	0	0	0
10/8	@ NE	Х		0	0	0	0.0	0.0	0	0	0	0	0
10/15	@HOU	Х		0	0	0	0.0	0.0	0	0	0	0	0
10/19	JAX	Х		0	0	0	0.0	0.0	0	0	0	0	0
10/29	@IND	Х		0	0	0	0.0	0.0	0	0	0	0	0
11/5	CHI	Х		0	0	0	0.0	0.0	0	0	0	0	0
11/12	@MIN	Х		0	0	0	0.0	0.0	0	0	0	0	0
11/26	@ATL	Х		0	0	0	0.0	0.0	0	0	0	0	0
12/3	DET	Х		0	0	0	0.0	0.0	0	0	0	0	0
12/10	CAR	Х		0	0	0	0.0	0.0	0	0	0	0	0
12/17	NYG	Х		0	0	0	0.0	0.0	0	0	0	0	0
2023	Season	14	0	0	0	0	0.0	0.0	0	0	0	0	0
Caree	er Totals	14	0	0	0	0	0.0	0.0	0	0	0	0	0

83 Juwan Johnson

Pos.: TE Ht.: 6-4 Wt.: 233 Exp.: 4 College: Oregon

Regular Season Career GP/GS: (47/26); 2023: (10/8)

**₹** 

2023 REVIEW: vs. Tennessee (9/10): Started in opener, catching three passes for 36 yards. at Carolina (9/18): Started and caught two passes for 13 yards. at Green Bay (9/24): Started and caught two passes for 12 yards. vs. Tampa Bay (10/1): Dressed but did not play due to a calf injury. at New England (10/8): Inactive (calf). at Houston (10/15): Inactive (calf). vs. Jacksonville (10/19): Inactive (calf). at Indianapolis (10/29): Started and finished with a five-yard catch. vs. Chicago (11/5): Started, finishing with five receptions for 29 yards and a TD. Five receptions

tied a single-game career best. at Minnesota (11/12): Started, finished with one three-yard catch. at Atlanta (11/26): Made his 25<sup>th</sup> career start, finishing with four receptions for a season-high 45 yards. vs. Detroit (12/3): Started on offense. vs. Carolina (12/10): Rotated in on offense, finishing with two receptions for 10 yards. vs. N.Y. Giants (12/17): Rotated in on offense, finishing with two receptions for 38 yards and a TD.

ADDITIONAL STATS: Special Teams Tackles – (2022, 1); Total: 1.

CAREER HIGHS: Receptions – 5 (4x), last vs. Chicago (11/5/23); Receiving Yards – 67, vs. Atlanta (12/18/22); Long Reception – 41, vs. Baltimore (11/7/22); TD Receptions – 2 (3x), last vs. Atlanta (12/18/22). Special Teams Tackles – 1, at Carolina (9/25/22).

83 TE J	uwan Joh	nson						
					Rec	eiving		
Date	Opp.	GP	ST	Rec	Yds	Avg.	Lg	TD
9/10	TEN	Х	Х	3	36	12.0	27	0
9/18	@CAR	Х	Х	2	13	6.5	8	0
9/24	@GB	Х	Х	2	12	6.0	7	0
10/1	ТВ		Dre	ssed	but did	not p	lay	
10/8	@NE			I	nactive	)		
10/15	@HOU			I	nactive	)		
10/19	JAX			I	nactive	)		
10/29	@IND	Х	Х	1	5	5.0	5	0
11/5	CHI	Х	Х	5	29	5.8	14	1
11/12	@MIN	Х	Х	1	3	3.0	3	0
11/26	@ATL	Х	Х	4	45	11.3	23	0
12/3	DET	Х	Х	0	0	0.0	0	0
12/10	CAR	Х		2	10	5.0	7	0
12/17	NYG	Х		2	28	14.0	23t	1
2023 S	eason	10	8	22	181	8.2	27	2
Career	Totals	47	26	81	887	11.0	42	13

28 Lonnie Johnson Jr.

Pos.: CB Ht.: 6-2 Wt.: 213 Exp.: 5 College: Kentucky

Regular Season Career GP/GS: (68/19); 2023: (12/0)

Carolina (9/18): Saw action on special teams, recording one tackle. at Green Bay (9/24): Saw action on special teams and rotated in at safety. Recorded one assisted tackle, one pass defense, and an interception, the first of his Saints tenure. vs. Tampa Bay (10/1): Rotated in at safety and saw action on special teams, recording one pass defense. Left with (hamstring) in second quarter. at New England (10/8): Inactive (hamstring). at Houston (10/15): Inactive (hamstring). vs. Jacksonville (10/19): Saw action on special teams, finishing with a fumble recovery. at Indianapolis (10/29): Rotated in at FS and saw action on special teams. vs. Chicago (11/5): Saw action at S and on special teams. Finished with one

2023 REVIEW: vs. Tennessee (9/10): Saw action on special teams in his Saints debut, recording one tackle. at

solo tackle. at Atlanta (11/26): Saw action at S and on special teams. Finished with one coverage tackle. vs. Detroit (12/3): Played in the secondary and on special teams. vs. Carolina (12/10): Saw action at S and on special teams. Recorded one solo tackle and two coverage stops. vs. N.Y. Giants (12/17): Saw action at S and on special teams, recording one solo tackle.



ADDITIONAL STATS: Special Teams Tackles – (2019, 3); (2020, 6), (2021, 4), (2022, 2); (2023, 5); Total: 20; Special Teams Fumble Recoveries – (2023, 1); Total: 1.

CAREER HIGHS: Tackles – 11, vs. Cincinnati (12/27/20); Solo Tackles – 7 (2x), at Indianapolis (10/20/19) and at Indianapolis (12/20/20); Interceptions – 1 (4x), last at Green Bay (9/24/23); Long Interception Return – 32, at Buffalo (10/3/21); Passes Defensed – 2, at Kansas City (10/13/19); Special Teams Tackles – 2 (2x), last at Chicago (12/13/20); Special Teams Fumble Recoveries – 1, vs. Jacksonville (10/19/23).

28 CB	Lonnie Joh	nson	Jr.										
Date	Орр.	GP	ST	Solo	Ast	Total	Sac	k/Yds	INT.	/Yds	PD	FF	FR
9/10	TEN	Χ		0	0	0	0.0	0.0	0	0	0	0	0
9/18	@CAR	Χ		0	0	0	0.0	0.0	0	0	0	0	0
9/24	@GB	Χ		0	1	1	0.0	0.0	1	0	1	0	0
10/1	ТВ	Χ		0	0	0	0.0	0.0	0	0	1	0	0
10/8	@ NE						İ	nactive	•				
10/15	@HOU							nactive	)				
10/19	JAX	Х		0	0	0	0	0	0	0	0	0	0
10/29	@IND	Χ		0	0	0	0.0	0.0	0	0	0	0	0
11/5	CH	Χ		0	0	0	0.0	0.0	0	0	0	0	0
11/12	@MIN	Χ		1	0	1	0.0	0.0	0	0	0	0	0
11/26	@ATL	Χ		0	0	0	0.0	0.0	0	0	0	0	0
12/3	DET	Х		0	0	0	0.0	0.0	0	0	0	0	0
12/10	CAR	Х		1	0	1	0.0	0.0	0	0	0	0	0
12/17	NYG	Х		1	0	1	0.0	0.0	0	0	0	0	0
2023	Season	12	0	3	1	4	0.0	0.0	1	0	2	0	0
Saints	Career	12	0	3	1	4	0.0	0.0	1	0	2	0	0
Caree	r Totals	68	19	125	47	172	0.0	0.0	4	47	15	0	0

34 Tony Jones Jr.

Pos.: RB Ht.: 5-11 Wt.: 224 Exp.: 3 College: Notre Dame

Regular Season Career GP/GS: (22/6); 2023: (4/1)

2023 REVIEW: vs. Tennessee (9/10): Played at RB, rushing one time for five yards. at Carolina (9/18): Played at RB after a hamstring injury to Jamaal Williams, rushing 12 times for 34 yards with two TDs, the first two scores of his NFL career. at Green Bay (9/24): Signed off the practice squad to the active roster, (9/20). Made his first start of season, rushing eight times for 31 yards. He also had a career-best day as a pass catcher, hauling in four passes for 21 yards. vs. Tampa Bay (10/1): Rotated in at RB and saw action on special teams. Waived, (10/7).

ADDITIONAL STATS: Miscellaneous Tackles – (2023, 1); Total: 1.

CAREER HIGHS: Rushes – 16, vs. Buffalo (11/25/21); Rushing Yards – 50, vs. Green Bay (9/12/21); Long Rush – 19, at Green Bay (9/24/23); Rushing TDs – 2, at Carolina (9/18/23); Receptions – 4, at Green Bay (9/24/23); Receiving Yards – 21, at Green Bay (9/24/23); Long Reception – 19, at N.Y. Jets (12/12/21).



34 RB	Tony Jor	nes Jr											
					F	Rushing				Rec	eiving	J	
Date	Орр.	GP	ST	Att	Yds	Avg.	Lg	TD	Rec	Yds	Avg.	Lg	TD
9/10	TEN	X		1 5 5.0 5 0 0 0 0.0 0									
9/18	@CAR	Х		12	34	2.8	6	2	0	0	0.0	0	0
9/24	@GB	Х	Х	8	31	3.9	19	0	4	21	5.3	10	0
10/1	ТВ	X		0	0	0.0	0	0	0	0	0.0	0	0
2023 5	Season	4	1	21	70	3.3	19	2	4	21	5.3	10	0
Saints	Career	18	6	80	233	2.9	19	2	11	62	5.6	19	0
Career	e Opp. 10 TEN 18 @CAR 24 @GB		6	88	249	2.8	19	2	14	80	5.7	19	0

94 Cameron Jordan

Pos.: DE Ht.: 6-4 Wt.: 287 Exp.: 13 College: California

Regular Season Career GP/GS: (206/205); 2023: (14/14)



2023 REVIEW: vs. Tennessee (9/10): Started at LDE, recording five tackles (2 solo), a half sack, two pass defenses and a QB hurry, leading a defensive line that forced Titans QB Ryan Tannehill into a career-low 28.8 passer rating. at Carolina (9/18): Started at LDE and played in his 205th career game (regular season/postseason combined), moving him into a tie with P Thomas Morstead for second place on the team's games played list. Finished Monday night's contest with four tackles (one solo) along with a QB hurry. at Green Bay (9/24): Started at LDE. Sunday's contest marked Jordan's 206th game as a Saint (regular season/postseason combined), passing Morstead for sole possession of second place on the franchise's all-time games played list. Also made his 195th regular season appearance in Green Bay, putting him in a tie for third with Pro Football Hall of Fame LB Rickey Jackson for regular season games played by a Saint. vs. Tampa Bay (10/1): Started at LDE and registered four tackles (four solo) and a QB hit. Made his 196th regular season appearance, the most by a Saints defender and tied for second in franchise history with Pro Football Hall of Fame K Morten Andersen. at New England (10/8): Started at LDE, recording two tackles, a half sack, a QB hit, and a fumble recovery, his first of the 2023 campaign. Patriots QB Mac Jones is the 46<sup>th</sup> player Jordan has dropped. Helped lead the Saints defense to a 34-0 shutout win at New England, surrendering only 156 total net yards. at Houston (10/15): Started at LDE, recording two tackles (one solo) with one stop for loss, reaching 750 career stops. vs. Jacksonville (10/19): Started at LDE, recording two assisted tackles and a pass breakup. at Indianapolis (10/29): Started at LDE in his 200th career regular season game, becoming the second Saint in franchise history along with QB Drew Brees (228) to reach the milestone. Jordan also became only the  $57^{th}$  defensive lineman to appear in 200 career regular season contests. Finished with five tackles (three solo). vs. Chicago (11/5): Started at LDE, finishing with seven tackles (three solo). Jordan joined QB Drew Brees (228) as only the second Saint to start 200 career regular season games and only the 57th defensive lineman to appear in 200 contests. With his sack of Chicago QB Tyson Bagent, Jordan has now sacked 47 different quarterbacks in his career. at Minnesota (11/12): Started at LDE, recorded two solo tackles. at Atlanta (11/26): Stared at LDE, recording one tackle. Left the game with a shin injury in the fourth quarter and did not return. vs. Detroit (12/3): Started, finishing with two tackles (one solo) with a tackle for loss. vs. Carolina (12/10): Started, finishing with two solo tackles. vs. N.Y. Giants (12/17): Made his 205th career start. Jordan has now played in 206 regular season games, putting him in a tie for 40th alltime with Sam Adams and Julius Adams.

ADDITIONAL STATS: Blocked Field Goals – (2015, 1); Total: 1.

CAREER HIGHS: Tackles – 13, vs. Washington (9/9/12); Sacks – 4, at Atlanta (11/28/19); Interceptions – 1 (2x), last vs. Detroit (10/15/17); Long Interception Return – 6, at Pittsburgh (11/30/14); Interception Return TDs – 1, vs. Detroit (10/15/17); Passes Defensed – 4, vs. N.Y. Jets (12/17/17); Forced Fumbles – 1 (15x), last at Philadelphia (1/1/23); Fumble Recoveries – 1 (11x), last at New England (10/8/23); Blocked Field Goals – 1, vs. Atlanta (1/3/16).

94 DE	Cameron J	ordar											
Date	Орр.	GP	ST	Solo	Ast	Total	Sack	:/Yds	INT	Yds	PD	FF	FR
9/10	TEN	Χ	Χ	2	თ	5	0.5	0.0	0	0	2	0	0
9/18	@CAR	Χ	Χ	1	თ	4	0.0	0.0	0	0	0	0	0
9/24	@GB	Х	Χ	0	0	0	0.0	0.0	0	0	0	0	0
10/1	ТВ	Х	Χ	3	1	4	0.0	0.0	0	0	0	0	0
10/8	@ NE	Х	Х	0	2	2	0.5	4.0	0	0	0	0	1
10/15	@ HOU	Χ	Χ	1	1	2	0.0	0.0	0	0	0	0	0
10/19	JAX	Х	Χ	0	2	2	0.0	0.0	0	0	1	0	0
10/29	@IND	Х	Χ	3	2	5	0.0	0.0	0	0	0	0	0
11/5	CHI	Χ	Х	3	4	7	1.0	4.0	0	0	0	0	0
11/12	@MIN	Х	Χ	2	0	2	0.0	0.0	0	0	0	0	0
11/26	@ATL	Χ	Χ	0	1	1	0.0	0.0	0	0	0	0	0
12/3	DET	Х	Χ	1	1	2	0.0	0.0	0	0	0	0	0
12/10	CAR	Х	Χ	2	0	2	0.0	0.0	0	0	0	0	0
12/17	NYG	Х	Χ	0	0	0	0.0	0.0	0	0	0	0	0
2023	Season	14	14	18	20	38	2.0	8.0	0	0	3	0	1
Caree	er Totals	206	205	477	294	771	117.5	779.5	2	6	63	15	11

### 62 Tommy Kraemer

Pos.: G Ht.: 6-6 Wt.: 316 Exp.: 3 College: Notre Dame

Regular Season Career GP/GS: (11/3); 2023: (2/0)

2023 REVIEW: at New England (10/8): Signed off the practice squad to the active roster, (10/7). Rotated in at LG and saw action on special teams in his Saints debut. Waived, (10/10). Re-signed to the practice squad, (10/11). vs. Jacksonville (10/19): Signed off the practice squad to the active roster, (10/19). Appeared on special teams. Waived, (10/20). Re-signed to the practice squad, (10/24).

#### 41 Alvin Kamara

Pos.: RB Ht.: 5-10 Wt.: 215 Exp.: 7 College: Tennessee

Regular Season Career GP/GS: (99/68); 2023: (11/10)

2023 REVIEW: vs. Tennessee (9/10): Placed on Reserve/Suspended by Commissioner, (9/3). vs. Tampa Bay (10/1): Activated off the Suspension list, (9/25). Started at RB in his season debut, rushing 11 times for 51 yards and caught a team-high 13 passes for 33 yards. Moved past WR Quinn Early into tenth place in club record books in receiving yardage (3,786). at New England (10/8): Started at RB, rushing 22 times for 80 yards, a TD, and also caught three passes for 17 yards. With his rushing TD, Kamara became the Saints all-time leader with 73 career touchdowns, passing RB Deuce McCallister and joined RB Mark Ingram II as the second Saint in franchise history to record 50 rushing touchdowns. at Houston (10/15): Started at RB, rushing 19 times for 68 yards and caught seven passes for 36 yards. Became franchise's all-time all-purpose yardage (9,831) leader, surpassing WR Marques Colston. vs. Jacksonville (10/19): Started at RB, rushing 17 times for 62 yards and



caught twelve passes for 91 yards, as well as a two-point conversion reception in the fourth quarter. With a 153 total yards from scrimmage effort, Kamara now has 45 games with at least 100 yards from scrimmage since entering the league in 2017, good for second in the NFL. For the first time in his career, Kamara has recorded double-digit receptions in multiple contests in the same season, with 13 against Tampa Bay and 12 against Jacksonville. Additionally, Kamara's two-point conversion reception was the fifth of his career, making him the franchise leader in that category, passing RB Mark Ingram II. at Indianapolis (10/29): Started, rushing 17 times for 59 yards and a TD. Also caught four passes for 51 yards and a TD, racking up 110 all-purpose yards. After his first quarter touchdown reception, Kamara surpassed 10,000 all-purpose yards for his career, extending his club record, and became the ninth Saint in franchise history to record 4,000 career receiving yards. Kamara has also recorded eleven games with a rushing and receiving touchdown, moving into a tie with Pro Football Hall of Fame RB Jim Brown for fifth all-time in NFL history. vs. Chicago (11/5): Started, rushing nine times for 26 yards and caught four passes for 44 yards. With his four receptions, he surpassed Thurman Thomas for 23rd all-time among running backs. at Minnesota (11/12): Started, finishing with nine rushes for 42 yards and caught seven passes for 33 yards. Converted both two-point attempts to help the Saints pull within one possession in the second half. With seven career successful two-point attempts, tied for first in NFL records with Pro Football Hall of Fame RB Marshall Faulk. at Atlanta (11/26): Started, finishing with 15 carries for 69 yards and four receptions for 50 yards. vs. Detroit (12/3): Started, finishing with 14 carries for 51 yards and 2 TDS, along with a team-high six receptions for 58 yards. Kamara's two rushing touchdowns set a new club career record (53), surpassing Ingram. Surpassed Colston to become team's leader in yards from scrimmage (9,807). vs. Carolina (12/10): Started, finishing with 12 carries for 56 yards and a TD and caught three passes for -11 yards. Kamara now has 493 career receptions, surpassing PFHOF RB Walter Payton for 18th all-time. vs. N.Y. Giants (12/17): Led the team in rushing, finishing with 16 carries for 66 yards and caught five passes for 44 yards. Kamara surpassed 1,000 yards from scrimmage for the season (1,076), becoming just the 16th RB in #NFL history to have 1,000 $\pm$ scrimmage yds in each of their first 7 seasons. Eight of those RB's reaching the PFHOF. Kamara now has 68 receptions on the season, making him only the second player in Saints history to record six seasons with at least 65 grabs. He joins Colston, who notched seven seasons with at least 65 receptions.

ADDITIONAL STATS: Kickoff Returns for Touchdowns – (2017, 1); Total: 1; Two-Point Conversions – (2017, 1), (2018, 3), (2023, 3); Total: 7.

CAREER HIGHS: Receptions – 15, at Atlanta (9/23/18); Receiving Yards – 139, vs. Green Bay (9/27/20); Long Reception – 54, vs. Seattle (10/9/22); Receiving TDs – 2 (2x), vs. Green Bay (9/27/20) and vs. Las Vegas (10/30/22); Rushes – 30, at Atlanta (1/9/22); Rushing Yards – 155, vs. Minnesota (12/25/20); Long Rush – 74, at L.A. Rams (11/26/17); Rushing TDs – 6-Tied NFL Record, vs. Minnesota (12/25/20); Total TDs – 6 - Tied NFL Record, vs. Minnesota (12/25/20); Punt Returns – 3 (4x), last at Washington (10/10/21); Punt Return Yards – 32, at Tampa Bay (11/17/19); Long Punt Return – 27, at Tampa Bay (11/17/19); Kickoff Returns – 4, at Tampa Bay (12/31/17); Kickoff Return Yards – 155, at Tampa Bay (12/31/17); Long Kickoff Return – 106t, at Tampa Bay (12/31/17); Total TDs – 6-Tied NFL Record, vs. Minnesota (12/25/20).

41 RB A	Alvin Kam	nara											
					Rus	hing				R	Receiving		
Date	Орр.	GP	ST	Att	Yds	Avg.	Lg	TD	Rec	Yds	Avg.	Lg	TD
9/10	TEN				Reser	ve/Su	spend	led by	y Comr	nissione	r		
9/18	@CAR				Reser	ve/Su	spend	led by	y Comr	nissione	r		
9/24	@GB				Reser	ve/Su	spend	led by	y Comr	nissione	r		
10/1	ТВ	Х	Х	11	51	4.6	13	0	13	33	2.5	12	0
10/8	@NE	Х	== 00 010 10 1 0 11 011 1=								0		
10/15	@HOU	Х	X 19 68 3.6 13 0 7 36 5.1 15										0
10/19	JAX	Х	Х	17	62	3.6	17	0	12	91	7.6	21	0
10/29	@IND	Х	Х	17	59	3.5	16t	1	4	51	12.8	25	1
11/5	CHI	Х	Х	9	26	2.9	13	0	4	44	11.0	17	0
11/12	@MIN	Х	Х	9	42	4.7	9	0	7	33	4.7	13	0
11/26	@ATL	Х	Х	15	69	4.6	16	0	4	50	12.5	20	0
12/3	DET	Х	Х	14	51	3.6	16	2	6	58	9.7	13	0
12/10	CAR	Х	Х	12	56	4.7	9t	1	3	-11	-3.7	5	0
12/17	NYG	Х		16	66	4.1	15	0	5	44	8.8	17	0
2023 5	Season	11	10	161	630	3.9	17	5	68	446	6.6	25	1
Career	Totals	99	68	1,296	5,765	4.4	74	54	498	4,199	8.4	54	23

18 Keith Kirkwood

Pos.: WR Ht.: 6-3 Wt.: 210 Exp.: 4 College: Temple

Regular Season Career GP/GS: (29/6); 2023: (11/4)

2023 REVIEW: vs. Tennessee (9/10): Played at WR. at Carolina (9/18): Played at WR. at Green Bay (9/24): Started and played on special teams. vs. Tampa Bay (10/1): Started and played on special teams. at New England (10/8): Played at WR and on special teams. Caught a pass for one yard. at Houston (10/15): Played at WR and on special teams. vs. Jacksonville (10/19): Played at WR and on special teams. at Indianapolis (10/29): Inactive. vs. Chicago (11/5): Inactive. Waived, (11/11). Re-signed to active roster (11/14). at Atlanta (11/26): Rotated in on offense and appeared on special teams, finishing with two catches for 20 yards and one coverage tackle. vs. Detroit (12/3): Rotated in on offense and appeared on special teams. vs. Detroit (12/3): Rotated in on offense and had one special teams snap. vs. Carolina (12/10): Started in his 25<sup>th</sup> appearance with the Black and Gold. vs. N.Y. Giants (12/17): Started, catching one pass for a seven-yard touchdown, his first of 2023.

ADDITIONAL STATS: Special Teams Tackles - (2018, 1), (2023, 1); Total: 2.

CAREER HIGHS: Receptions – 3 (2x), last at N.Y. Giants (10/24/21); Receiving Yards – 45, at Cincinnati (11/18/18); Long Reception – 42, at Cincinnati (11/11/18); Receiving TDs – 1 (3x), last vs. N.Y. Giants (12/17/23); Special Teams Tackles – 1, at Cincinnati (11/18/18).

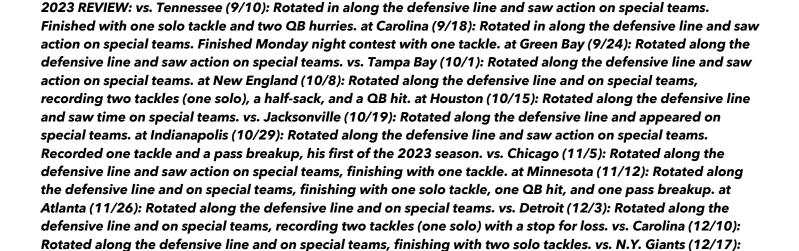


18 WR	Keith Kir	kwoo	d								
					Rec	eiving					
Date	Орр.	GP	ST	Rec	Yds	Avg.	Lg	TD			
9/10	TEN	Χ		0	0	0.0	0	0			
9/18	@CAR	Х		0	0	0.0	0	0			
9/24	@GB	Х	Х	0	0	0.0	0	0			
10/1	TB	Х	Х	0	0	0.0	0	0			
10/8	@NE	X 1 1 1.0 1 0									
10/15	@HOU	X 0 0 0.0 0 0									
10/19	JAX	Χ		0	0	0.0	0	0			
10/29	@IND			I	nactive						
11/5	CHI			I	nactive	)					
11/26	@ATL	Х		2	20	10.0	13	0			
12/3	DET	Χ		0	0	0.0	0	0			
12/10	CAR	Х	Х	0	0	0.0	0	0			
12/17	NYG	Х	Х	1	7	7.0	7t	1			
2023 S	eason	11	4	4	28	7.0	13	1			
Saints	Career	26	6	20	268	13.4	42	3			
Career	Totals	29	6	23	285	12.4	42	3			

92 Tanoh Kpassagnon

Pos.: DE Ht.: 6-7 Wt.: 289 Exp.: 7 College: Villanova

Regular Season Career GP/GS: (98/34); 2023: (14/0)



Rotated along the defensive line and played on special teams. Played his best game as a Saint, finishing with six tackles (tied a career-best five solo stops), three tackles for loss, four QB hits, and a career-high three sacks, his

ADDITIONAL STATS: Special Teams Tackles - (2017, 1); Total: 1; Blocked Field Goals - (2019, 1); Total: 1.

first multi-sack performance since the 2017 season as a member of the Kansas City Chiefs.

CAREER HIGHS: Tackles – 7, at Denver (12/31/17); Solo Tackles – 5 (2x), vs. N.Y. Giants (12/17/23) and vs. Baltimore (11/7/22); Sacks – 3, vs. N.Y. Giants (12/17/23); Passes Defensed – 1 (9x), last at Minnesota (11/12/23); Forced Fumbles – 1, at Oakland (11/29/18); Fumble Recoveries – 1, at Tennessee (11/10/19); Special Teams Tackles – 1, at N.Y. Jets (12/3/17).

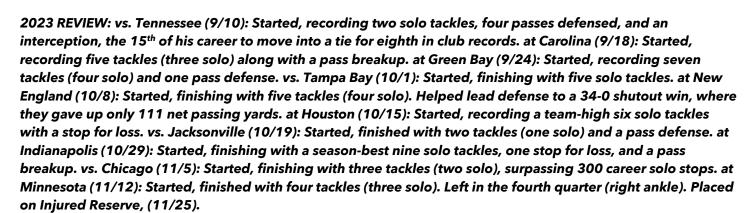


92 DE	Tanoh Kpa	ssagn	on										
Date	Орр.	GP	ST	Solo	Ast	Total	Sac	k/Yds	INT.	/Yds	PD	FF	FR
9/10	TEN	Х		1	0	1	0.0	0.0	0	0	0	0	0
9/18	@CAR	Х		0	1	1	0.0	0.0	0	0	0	0	0
9/24	@GB	Х		0	0	0	0.0	0.0	0	0	0	0	0
10/1	ТВ	Х		0	0	0	0.0	0.0	0	0	0	0	0
10/8	@ NE	Х		1	1	2	0.5	4.0	0	0	0	0	0
10/15	@HOU	Х		0	0	0	0.0	0.0	0	0	0	0	0
10/19	JAX	Х		0	0	0	0.0	0.0	0	0	0	0	0
10/29	@IND	Х		0	1	1	0.0	0.0	0	0	1	0	0
11/5	CHI	Х		0	1	1	0.0	0.0	0	0	0	0	0
11/12	@MIN	Х		1	0	1	0.0	0.0	0	0	1	0	0
11/26	@ATL	Х		0	0	0	0.0	0.0	0	0	0	0	0
12/3	DET	Χ		1	1	2	0.0	0.0	0	0	0	0	0
12/10	CAR	Χ		2	0	2	0.0	0.0	0	0	0	0	0
12/17	NYG	Х		5	1	6	3.0	20.0	0	0	0	0	0
2023	Season	14	0	11	6	17	3.5	24.0	0	0	2	0	0
Saints	s Career	37	10	40	23	63	9.5	75.0	0	0	4	1	0
Caree	er Totals	98	34	91	46	137	16.5	142.0	0	0	9	2	1

23 Marshon Lattimore

Pos.: CB Ht.: 6-0 Wt.: 192 Exp.: 7 College: Ohio State

Regular Season Career GP/GS: (90/90); 2023: (10/10)



CAREER HIGHS: Tackles – 12, at Seattle (9/22/19); Solo Tackles – 10, at. Seattle (9/22/19); Interceptions – 1 (15x), last vs. Tennessee (9/10/23); Long Interception Return – 33, at Atlanta (12/7/17); Passes Defensed – 6, at Washington (10/10/21); Forced Fumbles – 1 (5x), last at Tampa Bay (11/29/18); Fumble Recoveries – 1 (5x), last at Tampa Bay (12/19/21).



23 CB	Marshon I	_attim	ore										
Date	Орр.	GP	ST	Solo	Ast	Total	Sac	k/Yds	INT	Yds	PD	FF	FR
9/10	TEN	Х	Х	2	0	2	0.0	0.0	1	0	4	0	0
9/18	@CAR	Х	Х	3	2	5	0.0	0.0	0	0	1	0	0
9/24	@GB	Х	Х	4	3	7	0.0	0.0	0	0	1	0	0
10/1	TB	Х	Х	5	0	5	0.0	0.0	0	0	0	0	0
10/8	@ NE	Х	Х	4	1	5	0.0	0.0	0	0	0	0	0
10/15	@ HOU	Х											0
10/19	JAX	X X 1 1 2 0.0 0.0 0 0 1 0 0										0	
10/29	@IND	Х	Х	9	0	9	0.0	0.0	0	0	1	0	0
11/5	CHI	Х	Х	2	1	3	0.0	0.0	0	0	0	0	0
11/12	@MIN	Х	Х	3	1	4	0.0	0.0	0	0	0	0	0
11/26	@ATL						Rese	erve/Inj	ured				
12/3	DET						Rese	erve/lnj	ured				
12/10	CAR						Rese	erve/Inj	ured				
12/17	NYG						Rese	erve/Inj	ured				
2023	Season	10	10	39	9	48	0.0	0.0	1	0	8	0	0
Caree	r Totals	90	90	304	71	375	0.0	0.0	15	145	86	5	5

**54 Cory Littleton** 

Pos.: LB Ht.: 6-3 Wt.: 225 Exp.: 8 College: Washington

Regular Season Career GP/GS: (117/71); 2023: (7/0)

2023 REVIEW: Signed to practice squad, (11/2). vs. Chicago (11/5): Gameday practice squad elevation. Saw action on special teams. Signed off the practice squad by Houston, (11/8).

54 LB (	Cory Little	ton											
Date	Орр.	GP	ST	Solo	Ast	Total	Sac	k/Yds	INT	Yds	PD	FF	FR
11/5	CHI	Х		0	0	0	0.0	0.0	0	0	0	0	0
2023	Season	7	0	0	1	0	0.0	0.0	0	0	0	0	0
Saints	Career	1	0	0	1	1	0.0	0.0	0	0	0	0	0
Caree	r Totals	117	71	320	199	519	9.5	76.5	6	82	32	3	5

16 Jake Luton

Pos.: QB Ht.: 6-6 Wt.: 224 Exp.: 1 College: Oregon State

Regular Season Career GP/GS: (3/3); 2023: (0/0)

2023 REVIEW: vs. Tampa Bay (10/1): Signed off Carolina practice squad to active roster, (9/26). Inactive. at New England (10/8): Inactive. at Houston (10/15): Inactive. Waived, (10/16).



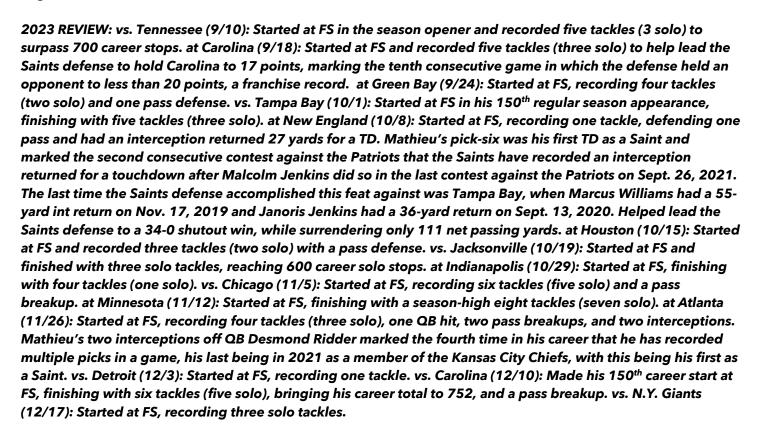


16 QB.	lake Luton															
							Passing						F	Rushing		
Date	Opp.	GP	ST	Comp	Att	Pct.	Yards	TD	INT	Lg	Rating	Att	Yds	Avg.	Lg	TD
10/1	ТВ				Inactive											
10/8	@NE			Inactive												
10/15	@HOU							Inactiv	е							
2023	Season	0	0	0	0	#DIV/0!	0	0	0	0	0.0	0	0	#DIV/0!	0	0
Saints	s Career	0	0	0	0	#DIV/0!	0	0	0	73t	0.0	0	0	#DIV/0!	0	0
Caree	r Totals	3	3	60	110	54.5%	624	2	6	73t	54.5	1	13	13.0	13	0

32 Tyrann Mathieu

Pos.: S Ht.: 5-9 Wt.: 190 Exp.: 11 College: Louisiana State





ADDITIONAL STATS: Special Teams Tackles - (2013, 1), (2017, 4); Total: 5.

CAREER HIGHS: Tackles – 13, at San Francisco (11/25/15); Solo Tackles – 11 (2x), at San Francisco (11/25/15) and vs. San Francisco (10/1/17); Tackles for Loss – 3, vs. Baltimore (10/26/15); Sacks – 1 (11x), last vs. Atlanta (12/18/22); Interceptions – 2 (4x), last at Atlanta (11/26/23); Interceptions Returned for Touchdowns – 1 (4x), last at New England (10/8/23); Passes Defensed – 3 (5x), last at Baltimore (9/19/21); Forced Fumbles – 1 (5x), last vs. Carolina (1/8/23); Fumble Recoveries – 1 (7x), last at Atlanta (9/11/22); Special Teams Tackles - 1 (5x), last at Seattle (12/31/17).

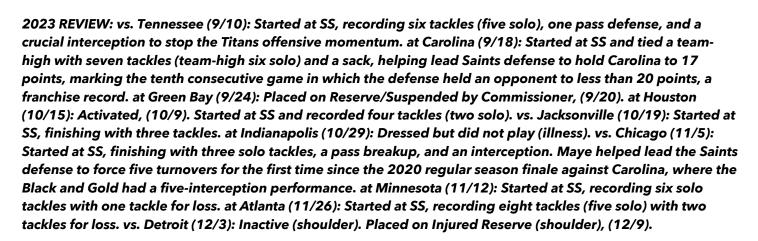


32 S T	yrann Mat	hieu											
Date	Орр.	GP	ST	Solo	Ast	Total	Sac	k/Yds	11	VT/Yds	PD	FF	FR
9/10	TEN	Χ	Χ	3	2	5	0.0	0.0	0	0	0	0	0
9/18	@CAR	Χ	Х	3	2	5	0.0	0.0	0	0	0	0	0
9/24	@GB	Χ	Χ	2	2	4	0.0	0.0	0	0	1	0	0
10/1	ТВ	Χ	Х	3	2	5	0.0	0.0	0	0	0	0	0
10/8	@ NE	Χ	Х	0	1	1	0.0	0.0	1	27	1	0	0
10/15	@ HOU	Χ	Х	2	1	3	0.0	0.0	0	0	1	0	0
10/19	JAX	Χ	Х	3	0	3	0.0	0.0	0	0	0	0	0
10/29	@IND	Χ	Х	1	3	4	0.0	0.0	0	0	0	0	0
11/5	CHI	Χ	Х	5	1	6	0.0	0.0	0	0	1	0	0
11/12	@MIN	Χ	Х	7	1	8	0.0	0.0	0	0	0	0	0
11/26	@ATL	Χ	Х	3	1	4	0.0	0.0	2	18	2	0	0
12/3	DET	Х	Х	0	1	1	0.0	0.0	0	0	0	0	0
12/10	CAR	Χ	Х	5	1	6	0.0	0.0	0	0	1	0	0
12/17	NYG	Χ	Χ	3	0	3	0.0	0.0	0	0	0	0	0
2023	Season	14	14	40	18	58	0.0	0.0	3	45	7	0	0
Saints	s Career	31	31	104	45	149	1.0	0.0	6	89	15	1	1
Caree	er Totals	160	151	624	131	755	11.0	78.0	32	424	97	5	7

6 Marcus Maye

Pos.: S Ht.: 6-0 Wt.: 207 Exp.: 7 College: Florida

Regular Season Career GP/GS: (77/77); 2023: (7/7)



CAREER HIGHS: Tackles – 12, at New England (10/24/21); Solo Tackles – 8 (3x), last at Tampa Bay (12/5/22); Sacks – 2, at Buffalo (9/13/20); Tackles for Loss – 2 (3x), last at Atlanta (11/26/23); Interceptions – 1 (8x), last vs. Chicago (11/5/23); Passes Defensed – 2 (5x), last vs. Atlanta (12/18/22); Forced Fumbles – 1 (5x), last at Atlanta (9/11/22); Fumble Recoveries – 1, vs. Las Vegas (12/6/20).



6 S Ma	arcus Maye	e											
Date	Орр.	GP	ST	Solo	Ast	Total	Sac	k/Yds	INT	Mds	PD	FF	FR
9/10	TEN	Χ	Х	5	1	6	0.0	0.0	1	5	1	0	0
9/18	@CAR	Х	Х	6	1	7	1.0	0.0	0	0	0	0	0
9/24	@GB				Res	erve/S	usper	nded by	/ Cor	nmis	sioner		
10/1	ТВ				Res	erve/S	usper	nded by	/ Cor	nmis	sioner		
10/8	@ NE				Res	erve/S	usper	nded by	/ Cor	nmis	sioner		
10/15	@HOU	Χ											
10/19	JAX	Х	X X 0 3 3 0.0 0.0 0 0 0 0 0  Dressed but did not play										0
10/29	@IND					Dre	essed	but did	not	play		-	
11/5	CHI	Χ	Х	3	0	3	0.0	0.0	1	0	1	0	0
11/12	@MIN	Х	Х	6	0	6	0.0	0.0	0	0	0	0	0
11/26	@ATL	Χ	Х	5	3	8	0.0	0.0	0	0	0	0	0
12/3	DET							nactive	•				
12/10	CAR						Rese	erve/lnj	ured				
12/17	NYG						Rese	erve/lnj	ured				
2023	Season	7											
Saints	s Career	17	17	69	28	97	1.0	0.0	2	5	4	1	0
Caree	r Totals	77	77	290	115	405	4.5	19.0	8	153	28	5	1

78 Erik McCoy

Pos.: C/G Ht.: 6-4 Wt.: 315 Exp.: 5 College: Texas A&M

Regular Season Career GP/GS: (71/71); 2023: (14/14)

2023 REVIEW: vs. Tennessee (9/10): Started at C. at Carolina (9/18): Started at C, blocking for a rushing attack that gained 134 yards and two touchdowns. at Green Bay (9/24): Started at C. vs. Tampa Bay (10/1): Started at C. at New England (10/8): Started at C. at Houston (10/15): Started at C. vs. Jacksonville (10/19): Started at C. at Indianapolis (10/29): Started at C, blocking for a unit that gained a season-high 511 total net yards and 161 rushing yards. vs. Chicago (11/5): Started at C. at Minnesota (11/12): Started at C. at Atlanta (11/26): Started at C. vs. Detroit (12/3): Started at C. vs. Carolina (12/10): Started at C. vs. N.Y. Giants (12/17): Started at C.

ADDITIONAL STATS: Miscellaneous Tackles – (2023, 1); Total: 1.

33 Kirk Merritt

Pos.: RB Ht.: 6-1 Wt.: 214 Exp.: 1 College: Arkansas State

Regular Season Career GP/GS: (8/0); 2023: (1/0)

2023 REVIEW: vs. Tennessee (9/10): Saw action on special teams. at Carolina (9/18): Inactive. Waived, (9/19). Re-signed to the practice squad, (9/21). Practice Squad contract terminated, (9/26).



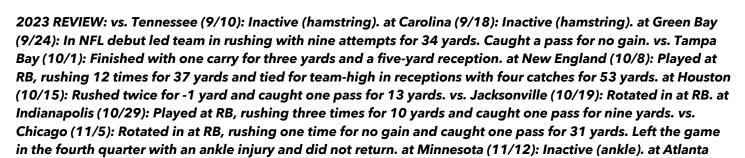
33 RB k	(irk Merr	ritt											
					F	Rushing				Rec	eiving		
Date	Орр.	GP	ST	Att	Yds	Avg.	Lg	TD	Rec	Yds	Avg.	Lg	TD
9/10	TEN	Х		0	0	0.0	0	0	0	0	0.0	0	0
9/18 @CAR Inactive													
2023 S	eason	1	0	0	0	0.0	0	0	0	0	0.0	0	0
Saints	Career	5	0	0	0	0.0	0	0	0	0	0.0	0	0
Career	Totals	8	0	0	0	0.0	0	0	1	13	13.0	13	0

25 Kendre Miller

(12/17): Inactive (ankle).

Pos.: RB Ht.: 6-0 Wt.: 220 Exp.: R College: TCU





(11/26): Inactive (ankle). vs. Detroit (12/3): Inactive (ankle). vs. Carolina (12/10): Inactive (ankle). vs. N.Y. Giants

CAREER HIGHS: Rushes – 12, at New England (10/8/23); Rushing Yards – 37, at New England (10/8/23); Long Rush – 10, at Green Bay (9/24/23); Receptions – 4, at New England (10/8/23); Receiving Yards – 53, at New England (10/8/23); Long Reception – 33, at New England (10/8/23).

25 RB K	Kendre M	liller											
					F	Rushing				Rec	eiving		
Date	Орр.	GP	ST	Att	Yds	Avg.	Lg	TD	Rec	Yds	Avg.	Lg	TD
9/10	TEN						Inact	ive					
9/18	@CAR						Inact	ive					
9/24	@GB	Χ		9	34	3.8	10	0	1	0	0.0	0	0
10/1	ТВ	Χ		1	3	3.0	3	0	1	5	5.0	5	0
10/8	@NE										0		
10/15	@HOU	X 2 -1 -0.5 3 0 1 13 13.0 13									0		
10/19	JAX	7 2 30 0 0 1 10 100 10										0	
10/29	@IND	Χ		3	10	3.3	7	0	1	9	9.0	9	0
11/5	CHI	Χ		1	0	0.0	0	0	1	31	31.0	31	0
11/12	@MIN						Inact	ive					
11/26	@ATL						Inact	ive					
12/3	DET						Inact	ive					
12/10	CAR						Inact	ive					
12/17	NYG						Inact	ive					
2023 S	eason	7	0	28	83	3.0	10	0	9	111	12.3	33	0
Career	Totals	7	0	28	83	3.0	10	0	9	111	12.3	33	0



#### 33 Jordan Mims

Pos.: RB Ht.: 6-0 Wt.: 205 Exp.: R College: Fresno State

Regular Season Career GP/GS: (1/0); 2023: (1/0)

2023 REVIEW: at Houston (10/15): Signed off the practice squad to the active roster, (10/14). Saw action on special teams and recorded one tackle. Waived, (10/19). Re-signed to the practice squad, (10/23).

ADDITIONAL STATS: Special Teams Tackles - (2023, 1); Total: 1.

33 RB J	ordan M	ims											
						Rushing				Rec	eiving		
Date	Орр.	GP	ST	Att	Yds	Avg.	Lg	TD	Rec	Yds	Avg.	Lg	TD
10/15	@HOU	Х		0	0	0.0	0	0	0	0	0.0	0	0
2023 S	eason	1	0	0	0	0.0	0	0	0	0	0.0	0	0
Career	Totals	1	0	0	0	0.0	0	0	0	0	0.0	0	0

### 87 Foster Moreau

Pos.: TE Ht.: 6-4 Wt.: 250 Exp.: 5 College: Louisiana State

Regular Season Career GP/GS: (73/42); 2023: (12/8)

2023 REVIEW: vs. Tennessee (9/10): Started. at Carolina (9/18): Started and caught two passes for 20 yards. at Green Bay (9/24): Inactive (ankle). vs. Tampa Bay (10/1): Inactive (ankle). at New England (10/8): Started, catching one pass for a six-yard TD, his first as a Saint. at Houston (10/15): Rotated in at TE, finishing with four receptions for 33 yards. vs. Jacksonville (10/19): Started, recording three catches for 33 yards. at Indianapolis (10/29): Started. vs. Chicago (11/5): Rotated in on offense, finishing with one catch for a season-long 23 yards. at Minnesota (11/12): Rotated in on offense. at Atlanta (11/26): Rotated in on offense. vs. Detroit (12/3): Started, finishing with two catches for 27 yards. vs. Carolina (12/10): Started, finishing with two catches for eight yards. vs. N.Y. Giants (12/17): Started, finishing with three receptions for 13 yards.

ADDITIONAL STATS: Special Teams Tackles - (2019, 3), (2020, 2), (2021, 2); Total: 7.

CAREER HIGHS: Receptions – 7, at Cleveland (12/20/21); Receiving Yards – 67, vs. Denver (12/26/21); Long Reception – 47t, vs. Indianapolis (12/13/20); Receiving TDs – 1 (13x), last at New England (10/8/23).



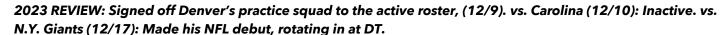


87 TE F	oster Mc	reau						
					Rec	eiving		
Date	Орр.	GP	ST	Rec	Yds	Avg.	Lg	TD
9/10	TEN	Х	Х	0	0	0.0	0	0
9/18	@CAR	Х	Х	2	20	10.0	14	0
9/24	@GB			ı	nactive			
10/1	ТВ			I	nactive			
10/8	@NE	Х	Х	1	6	6.0	6t	1
10/15	@HOU	Х		4	33	8.3	17	0
10/19	JAX	Х	Х	3	33	11.0	18	0
10/29	@IND	Х	Х	0	0	0.0	0	0
11/5	СНІ	Х		1	23	23.0	23	0
11/12	@MIN	Х		0	0	0.0	0	0
11/26	@ATL	Х		0	0	0.0	0	0
12/3	DET	Х	Х	2	28	14.0	19	0
12/10	CAR	Х	Х	2	8	4.0	7	0
12/17	NYG	Х	Х	3	13	4.3	8	0
2023 5	Season	12	8	18	164	9.1	23	1
Saints	Career	12	8	18	164	9.1	23	1
Career	Totals	73	42	109	1,271	11.7	47t	13

54 P.J. Mustipher

Pos.: DT Ht.: 6-4 Wt.: 318 Exp.: R College: Penn State

Regular Season Career GP/GS: (1/0); 2023: (1/0)



54 DT	P.J. Musti <sub>l</sub>												
Date	Орр.	GP	ST	Solo	Ast	Total	Sac	k/Yds	INT	/Yds	PD	FF	FR
12/10	CAR							nactive	•				
12/17	NYG	Х											
2023	Season	1	0	0	0	0	0.0	0.0	0	0	0	0	0
Saints	Career	1	0	0	0	0	0.0	0.0	0	0	0	0	0
Caree	r Totals	1	0	0	0	0	0.0	0.0	0	0	0	0	0

12 Chris Olave

Pos.: WR Ht.: 6-0 Wt.: 187 Exp.: 2 College: Ohio State

Regular Season Career GP/GS: (28/20); 2023: (13/11)

2023 REVIEW: vs. Tennessee (9/10): Started and led team in receiving, hauling in eight passes for 112 yards. at Carolina (9/18): Started and caught six passes for a team-high 86 yards, including a third quarter 42-yard grab. at Green Bay (9/24): Led team in receiving with eight catches for 104 yards, his second game 100-yard game of 2023 and fifth career. vs. Tampa Bay (10/1): Started and finished with a four-yard catch. at New England (10/8): Started, recording two catches for 12 yards and a TD. at Houston (10/15): Started and led the team in receiving, finishing with seven catches for 96 yards. vs. Jacksonville (10/19): Started and finished with seven catches for 57 yards. at Indianapolis (10/29): Started, finishing with a team-best five receptions for 46 yards. vs. Chicago (11/5): Started and led team in receiving, finishing with six catches for 46 yards and a TD. at Minnesota (11/12): Started his 25<sup>th</sup> career game, finishing with six catches for a team-high 94 yards and a TD, his third of the season.





at Atlanta (11/26): Started, led the team in receiving with seven catches for a team-leading 114 yards. Left the game in the third quarter (concussion protocol) and did not return. vs. Detroit (12/3): Started, finishing with five catches for a team-leading and season-high 119 yards. vs. Carolina (12/10): Led the team in receiving with four catches for 28 yards and a TD. Olave now has 72 catches this season, joining WR Marques Colston, RB Reggie Bush (both 2006-07) and WR Michael Thomas (2016-17) as only the fourth Saint to have at least 70 receptions in each of his first two seasons. Olave now has 918 receiving yards, 72 yards shy from joining Colston and Thomas as only the third Saint to have 1,000 receiving yards in each of his first two seasons. vs. N.Y. Giants (12/17): Inactive (ankle).

ADDITIONAL STATS: Two-Point Conversions – (2022, 1); Total: 1; Miscellaneous Tackles – (2023, 1); Total: 1.

CAREER HIGHS: Receptions – 9, at Carolina (9/25/22); Receiving Yards – 147, at Carolina (9/25/22); Long Reception - 53, vs. Los Angeles Rams (11/20/22); Receiving TDs - 1 (8x), last vs. Carolina (12/10/23).

12 WR Chris Olave								
				Receiving				
Date	Орр.	GP	ST	Rec	Yds	Avg.	Lg	TD
9/10	TEN	Х	Х	8	112	14.0	45	0
9/18	@CAR	Х	Х	6	86	14.3	42	0
9/24	@GB	Х		8	104	13.0	28	0
10/1	ТВ	Х	Х	1	4	4.0	4	0
10/8	@NE	Х	Х	2	12	6.0	7	1
10/15	@HOU	Х	Х	7	96	13.7	24	0
10/19	JAX	Х	Х	7	57	8.1	14	0
10/29	@IND	Х	Х	5	46	9.2	15	0
11/5	CHI	Х	Х	6	46	7.7	14	1
11/12	@MIN	Х	Х	6	94	15.7	26	1
11/26	@ATL	Х	Х	7	114	16.3	51	0
12/3	DET	Х	Х	5	119	23.8	33	0
12/10	CAR	Х		4	28	7.0	8	1
12/17 NYG		Inactive						
2023 Season		13	11	72	918	12.8	51	4
Career Totals		28	20	144	1,960	13.6	53t	8

**75 Andrus Peat** 

Regular Season Career GP/GS: (108/99); 2023: (13/9)

Pos.: G/T Ht.: 6-7 Wt.: 316 Exp.: 9 College: Stanford



2023 REVIEW: vs. Tennessee (9/10): Saw action on special teams. at Carolina (9/18): Saw action on offense and special teams. at Green Bay (9/24): Saw action along offensive line and on special teams. Shifted to LG in second quarter after Cesar Ruiz left game. vs. Tampa Bay (10/1): Made first start of 2023 campaign at LG. Left game in third quarter (concussion). at New England (10/8): Inactive (concussion). at Houston (10/15): Rotated in at LG and played on special teams in 100th career NFL game. vs. Jacksonville (10/19): Started at LT for first time since 2018. at Indianapolis (10/29): Started at LT, blocking for a unit that gained a season-high 511 total net yards and 161 yards rushing. vs. Chicago (11/5): Started at LT. at Minnesota (11/12): Started at LT. at Atlanta (11/26): Started at LT. vs. Detroit (12/3): Started at LT and saw action on special teams. Left game (hand) and returned. vs. Carolina (12/10): Started at LT. vs. N.Y. Giants (12/17): Started at LT.

### 70 Trevor Penning

Pos.: T Ht.: 6-7 Wt.: 325 Exp.: 2 College: Northern Iowa

Regular Season Career GP/GS: (20/6); 2023: (14/5)

2023 REVIEW: vs. Tennessee (9/10): Started at LT. at Carolina (9/18): Started at LT. at Green Bay (9/24): Started at LT. vs. Tampa Bay (10/1): Started at LT. at New England (10/8): Started at LT. at Houston (10/15): Played at LT after James Hurst left in second quarter. vs. Jacksonville (10/19): Rotated in at T in jumbo package and played on special teams. at Indianapolis (10/29): Rotated in at T in the jumbo package and played on special teams. vs. Chicago (11/5): Played on special teams. at Minnesota (11/12): Rotated at T in the jumbo package and played on special teams. at Atlanta (11/26): Played on special teams. vs. Detroit (12/3): Played on special teams. vs. Carolina (12/10): Played on special teams. vs. N.Y. Giants (12/17): Played on special teams.

### 17 A.T. Perry

Pos.: WR Ht.: 6-5 Wt.: 205 Exp.: R College: Wake Forest

Regular Season Career GP/GS: (7/3); 2023: (7/3)

2023 REVIEW: vs. Tennessee (9/10): Inactive. at Carolina (9/18): Inactive. at Green Bay (9/24): Inactive. vs. Tampa Bay (10/1): Inactive. at New England (10/8): Inactive. at Houston (10/15): Inactive. vs. Jacksonville (10/19): Inactive. at Indianapolis (10/29): Saw offensive action in first NFL appearance. vs. Chicago (11/5): Rotated on offense. at Minnesota (11/12): Rotated on offense, recording first two career catches for 38 yards and a TD. at Atlanta (11/26): Rotated on offense, finishing with one seven-yard catch and a fumble recovery off a Derek Carr run. vs. Detroit (12/3): Made first career NFL start, finishing with one 30-yard catch. vs. Carolina (12/10): Started, caught one pass for a career-long 44 yards. vs. N.Y. Giants (12/17): Started, recording two catches for 34 yards.

ADDITIONAL STATS: Miscellaneous Tackles – (2023, 1); Total: 1; Miscellaneous Fumble Recoveries – (2023, 1); Total: 1.

CAREER HIGHS: Receptions – 2, at Minnesota (11/12/23); Receiving Yards – 44, vs. Carolina (12/10/23); Long Reception – 44, vs. Carolina (12/20/23); Receiving TDs – 1, last at Minnesota (11/12/23).



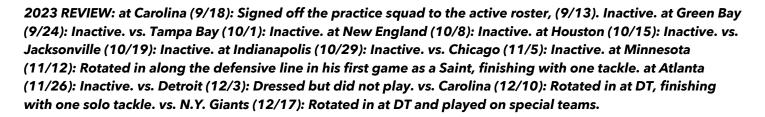


17 WR	A.T. Perr	у										
					Rec	eiving						
Date	Орр.	GP	ST	Rec	Yds	Avg.	Lg	TD				
9/10	TEN			I	nactive	)						
9/18	@CAR			I	nactive	)						
9/24	@GB			I	nactive	)						
10/1	ТВ			I	nactive	)						
10/8	10/8 @NE Inactive											
10/15	@HOU			I	nactive	)						
10/19	JAX			I	nactive	)						
10/29	@IND	Х		0	0	0.0	0	0				
11/5	CHI	Х		0	0	0.0	0	0				
11/12	@MIN	Х		2	38	19.0	26	1				
11/26	@ATL	Х		1	7	7.0	7	0				
12/3	DET	Х	Х	1	30	30.0	30	0				
12/10	CAR	Х	Х	1	44	44.0	44	0				
12/17	NYG	Х	Х	2	34	17.0	18	0				
2023 S	eason	7	3	7	153	21.9	44	1				
Career	Totals	7	3	7	153	21.9	44	1				

91 Kyle Phillips

Pos.: DE Ht.: 6-4 Wt.: 277 Exp.: 4 College: Tennessee

Regular Season Career GP/GS: (32/8); 2023: (3/0)



CAREER HIGHS: Tackles – 7 (2x), vs. Dallas (10/13/19) and vs. New England (10/21/19); Solo Tackles – 4, vs. New England (10/21/19); Passes Defensed – 1, at Philadelphia (10/6/19).



91 DE	Kyle Phillip	os											
Date	Орр.	GP	ST	Solo	Ast	Total	Sac	k/Yds	INT.	/Yds	PD	FF	FR
9/18	@CAR							nactive	)			•	
9/24	@GB							nactive	)				
10/1	ТВ							nactive	)				
10/8	@ NE							nactive	;				
10/15	@ HOU							nactive	)				
10/19	JAX							nactive	•				
10/29	@IND		Inactive Inactive										
11/5	CHI							nactive	)				
11/12	@MIN	Χ		0	1	1	0.0	0.0	0	0	0	0	0
11/26	@ATL							nactive	•				
12/3	DET					Dre	essed	but did	not	play			
12/10	CAR	Х		1	0	1	0.0	0.0	0	0	0	0	0
12/17	NYG	Х		0	0	0	0.0	0.0	0	0	0	0	0
2023	Season	3	0	1	1	2	0.0	0.0	0	0	0	0	0
Saints	s Career	3	0	1	1	2	0.0	0.0	0	0	0	0	0
Caree	er Totals	32	8	35	32	67	2.5	14.0	0	0	1	0	0

54 Jason Pierre-Paul

Pos.: DE Ht.: 6-5 Wt.: 270 Exp.: 14 College: South Florida



Regular Season Career GP/GS: (180/150); 2023: (1/0)

2023 REVIEW: Signed to the practice squad, (11/16). at Atlanta (11/26): Gameday elevation from the practice squad. Made his Saints debut, finishing with two tackles (one solo). Signed to Miami active roster, (11/27).

ADDITIONAL STATS: Special Teams Tackles – (2010, 8), (2011, 1); Total: 9; Kick Return Yards – (2012, 12); Total: 12.

CAREER HIGHS: Tackles – 16, vs. Washington (12/18/11); Solo Tackles – 11, vs. Washington (12/18/11); Sacks – 3 (3x), last vs. Houston (12/21/19); Interceptions – 1 (5x), last vs. Carolina (11/20/22); Passes Defensed – 2 (13x), last vs. Cincinnati (10/9/19); Forced Fumbles – 2, vs. Jacksonville (11/28/10); Fumble Recoveries – 1 (10x), last vs. Minnesota (12/13/20).

54 DE J	ason Pierre	-Paul											
Date	Орр.	GP	ST	Solo	Ast	Total	Sac	k/Yds	INT	Yds	PD	FF	FR
11/26	@ATL	Х		1	1	2	0.0	0.0	0	0	0	0	0
2023	Season	1	0	1	1	2	0.0	0.0	0	0	0	0	0
Saints	Career	1	0	1	1	2	0.0	0.0	0	0	0	0	0
Caree	r Totals	180	150	448	174	622	94.5	638.5	5	70	66	21	10

**46 Adam Prentice** 

Pos.: RB Ht.: 6-0 Wt.: 245 Exp.: 3 College: South Carolina

26

Regular Season Career GP/GS: (28/6); 2023: (10/1)

2023 REVIEW: vs. Tennessee (9/10): Saw action on offense and special teams. Recorded one tackle. at Carolina (9/18): Saw action on offense and special teams. at Green Bay (9/24): Made his first start of the 2023 campaign

at FB and saw action on special teams. vs. Tampa Bay (10/1): Appeared at FB and on special teams, finishing with one carry for five yards and a fumble. at New England (10/8): Saw action at FB and on special teams before departing in third quarter (knee). Placed on Injured Reserve, (10/14). at Minnesota (11/12): Activated off Injured Reserve, (11/11). Rotated in on offense and played on special teams. Waived, (11/14). Re-signed to the practice squad, (11/16). at Atlanta (11/26): Gameday elevation from the practice squad. Rotated in on offense and played on special teams, finishing with one special teams tackle. vs. Detroit (12/3): Gameday elevation from the practice squad. Rotated in on offense and appeared on special teams, recording one tackle. vs. Carolina (12/10): Signed off the practice squad to the active roster, (12/9). Rotated in on offense and played on special teams. vs. N.Y. Giants (12/17): Rotated in on offense and played on special teams. Recorded his fourth special teams tackle of the 2023 season, setting a new career mark.

ADDITIONAL STATS: Miscellaneous Tackles – (2021, 1); Total: 1; Special Teams Tackles – (2021, 1); (2022, 3) (2023, 4); Total: 8.

CAREER HIGHS: Receptions – 1, (6x) last at Philadelphia (1/1/23); Receiving Yards – 10, vs. Buffalo (11/25/21); Long Reception – 10, vs. Buffalo (11/25/21); Rushes – 2, at Cleveland (12/24/22); Rushing Yards – 5 (2x), at Cleveland (12/24/22) and vs. Tampa Bay (10/2/23); Long Rush – 5, vs. Tampa Bay (10/1/23); Rushing TDs – 0; Total Yards From Scrimmage – 10, vs. Buffalo (11/25/21).

46 RB A	Adam Pre	ntice											
					F	Rushing				Rec	eiving		
Date	Орр.	GP	ST	Att	Yds	Avg.	Lg	TD	Rec	Yds	Avg.	Lg	TD
9/10	TEN	Х		0	0	0.0	0	0	0	0	0.0	0	0
9/18	@CAR	Х		0	0	0.0	0	0	0	0	0.0	0	0
9/24	@GB	Х	Χ	0	0	0.0	0	0	0	0	0.0	0	0
10/1	ТВ	Х	X 0 0 0.0 0 0 0 0 0 0 0										
10/8	@NE	Х											
10/15	@HOU		X   0 0 0 0.0 0 0 0 0 0 0 0.0 0 0 0  Reserve/Injured  Reserve/Injured										
10/19	JAX					Res	erve/	Injur	ed				
10/29	@IND					Res	erve/	Injur	ed				
11/5	CHI					Res	erve/	Injur	ed				
11/12	@MIN	Х		0	0	0.0	0	0	0	0	0.0	0	0
11/26	@ATL	Х		0	0	0.0	0	0	0	0	0.0	0	0
12/3	DET	Х		0	0	0.0	0	0	0	0	0.0	0	0
12/10	CAR	Х		0	0	0.0	0	0	0	0	0.0	0	0
12/17	NYG	Х		0	0	0.0	0	0	0	0	0.0	0	0
2023 S	eason	10	1	1	5	5.0	5	0	0	0	0.0	0	0
Career	Totals	28	6	8	19	2.4	5	0	6	25	4.2	0	0

71 Ryan Ramcyzk

Pos.: T Ht.: 6-6 Wt.: 314 Exp.: 7 College: Wisconsin

**€** 

Regular Season Career GP/GS: (101/101); 2023: (12/12)

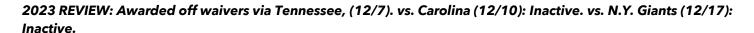
2023 REVIEW: vs. Tennessee (9/10): Started at RT. at Carolina (9/18): Started at RT, blocking for a rushing attack that gained 134 yards and two TDs. at Green Bay (9/24): Started at RT. vs. Tampa Bay (10/1): Started at RT. at New England (10/8): Started at RT. at Houston (10/15): Started at RT. Left game at end of fourth quarter after being evaluated for a concussion. vs. Jacksonville (10/19): Inactive (concussion). at Indianapolis (10/29): Started at RT, blocking for a unit that gained a season-high 511 total net yards and 161 yards rushing. vs. Chicago

(11/5): Started at RT. at Minnesota (11/12): Started at RT. at Atlanta (11/26): Started at RT. vs. Detroit (12/3): Made his 100<sup>th</sup> career NFL start at RT. Ramcyzk became the 62<sup>nd</sup> Saint to appear in 100 contests. vs. Carolina (12/10): Started at RT. vs. N.Y. Giants (12/17): Inactive (knee).

#### **59 Monty Rice**

Pos.: LB Ht.: 6-0 Wt.: 233 Exp.: 3 College: Georgia

Regular Season Career GP/GS: (35/10); 2023: (12/0)



ADDITIONAL STATS: Special Teams Tackles - (2022, 3), (2023, 5); Total: 8.

CAREER HIGHS: Tackles – 13, vs. Dallas (12/29/22); Solo Tackles – 8, vs. Dallas (12/29/22); Special Teams Tackles – 3, at Pittsburgh (11/2/23); Passes Defensed – 1 (2x), at L.A. Chargers (12/18/22) and at Indianapolis (10/31/21).

59 LB I	Monty Rice	е											
Date	Орр.	GP	ST	Solo	Ast	Total	Sac	k/Yds	INT	/Yds	PD	FF	FR
12/10 CAR Inactive													
12/17 NYG Inactive													
2023	Season	12	0	0	0	0	0.0	0.0	0	0	0	0	0
Saints	Career	0	0	0	0	0	0.0	0.0	0	0	0	0	0
Caree	r Totals	35	10	59	51	110	0.0	0.0	0	0	2	0	0

#### 97 Malcolm Roach

Pos.: DL Ht.: 6-3 Wt.: 290 Exp.: 4 College: Texas

Regular Season Career GP/GS: (41/5); 2023: (12/0)

2023 REVIEW: vs. Tennessee (9/10): Rotated on defense and special teams, recording two assisted tackles. at Carolina (9/18): Rotated on defense and special teams, recording two assisted tackles. at Green Bay (9/24): Rotated on defense and special teams, recording two tackles (one solo) with a stop for loss. vs. Tampa Bay (10/1): Rotated on defense and special teams, finishing with career-high eight tackles (two solo), a QB hit, and a stop for loss. at New England (10/8): Rotated on defense and special teams, recording two tackles and a pass defense, the second of his career in 34-0 shutout. at Houston (10/15): Rotated on defense and special teams. vs. Jacksonville (10/19): Rotated on defense and special teams, finishing with four tackles (three solo), including a stop for loss. at Indianapolis (10/29): Rotated on defense and special teams, finishing with three tackles (one solo). vs. Chicago (11/5): Rotated on defense and special teams, finishing with two tackles (one solo). at Minnesota (11/12): Rotated on defense and special teams, recording five tackles (three solo) with a pass breakup. at Atlanta (11/26): Rotated on defense and special teams, finishing with tire tackles (one solo) with a pass breakup. vs. Detroit (12/3): Rotated on defense and special teams, finishing with three tackles (one solo). Left the game in the fourth quarter with a knee injury and did not return. Placed on Injured Reserve (knee), (12/7).



CAREER HIGHS: Tackles – 8, vs. Tampa Bay (10/1/23); Solo Tackles – 5, at Pittsburgh (11/13/22); Sacks – 1, at Pittsburgh (11/13/22); Interceptions – 1, at Carolina (9/19/21); Passes Defensed – 1 (4x), last at Atlanta (11/26/23).

97 DL	Malcolm R	oach											
Date	Орр.	GP	ST	Solo	Ast	Total	Sac	k/Yds	INT.	/Yds	PD	FF	FR
9/10	TEN	Χ		0	2	2	0.0	0.0	0	0	0	0	0
9/18	@CAR	X		0	2	2	0.0	0.0	0	0	0	0	0
9/24	@GB	Χ		1	1	2	0.0	0.0	0	0	0	0	0
10/1	ТВ	Χ		2	6	8	0.0	0.0	0	0	0	0	0
10/8	@ NE	Х		0	2	2	0.0	0.0	0	0	1	0	0
10/15	@HOU	Х		0	0	0	0.0	0.0	0	0	0	0	0
10/19	JAX	Х		3	1	4	0.0	0.0	0	0	0	0	0
10/29	@IND	Χ		1	2	3	0.0	0.0	0	0	0	0	0
11/5	CHI	Χ		1	1	2	0.0	0.0	0	0	0	0	0
11/12	@MIN	Х		3	2	5	0.0	0.0	0	0	1	0	0
11/26	@ATL	Х		1	5	6	0.0	0.0	0	0	1	0	0
12/3	DET	Х		1	2	3	0.0	0.0	0	0	0	0	0
12/10	CAR					•	Rese	erve/Inj	ured			•	
12/17	NYG		,		·		Rese	erve/Inj	ured	·	•		
2023	Season	12	0	13	26	39	0.0	0.0	0	0	3	0	0
Caree	r Totals	41	5	38	53	91	1.0	3.0	1	5	4	0	0

51 Cesar Ruiz

Pos.: C/G Ht.: 6-4 Wt.: 316 Exp.: 4 College: Michigan

Regular Season Career GP/GS: (59/53); 2023: (13/13)

2023 REVIEW: vs. Tennessee (9/10): Started at RG. at Carolina (9/18): Started at RG. at Green Bay (9/24): Started at RG. Left the game in second quarter after suffering a concussion. vs. Tampa Bay (10/1): Inactive (concussion). at New England (10/8): Started at RG in his 50th career NFL game. at Houston (10/15): Started at RG and also saw action at RT after Ryan Ramczyk exited (concussion). vs. Jacksonville (10/19): Started at RG. at Indianapolis (10/29): Started at RG, blocking for a unit that gained a season-high 511 total net yards and 161 yards rushing. vs. Chicago (11/5): Started at RG. at Minnesota (11/12): Started at RG. at Atlanta (11/26): Made his 50th career start at RG. vs. Detroit (12/3): Started at RG. vs. Carolina (12/10): Started at RG. vs. N.Y. Giants (12/17): Started at RG.

64 Nick Saldiveri

Pos.: OL Ht.: 6-6 Wt.: 316 Exp.: R College: Old Dominion

Regular Season Career GP/GS: (4/0); 2023: (4/0)



2023 REVIEW: vs. Tennessee (9/10): Inactive. at Carolina (9/18): Inactive. at Green Bay (9/24): Inactive. vs. Tampa Bay (10/1): Made his NFL debut, appearing on special teams. at New England (10/8): Appeared on offense for the first time at T in the jumbo package and rotated in on special teams. at Houston (10/15): Played at RG late in the fourth quarter and also saw action on special teams. vs. Jacksonville (10/19): Rotated in at T in the jumbo package and also saw action on special teams. at Indianapolis (10/29): Dressed but did not play. vs. Chicago (11/5): Inactive. at Minnesota (11/12): Inactive. at Atlanta (11/26): Inactive. vs. Detroit (12/3): Inactive. Placed on Injured Reserve (shoulder), (12/9).

#### 99 Khalen Saunders

Pos.: DT Ht.: 6-0 Wt.: 324 Exp.: 5 College: Western Illinois



Regular Season Career GP/GS: (52/19); 2023: (14/14)

2023 REVIEW: vs. Tennessee (9/10): Started at DT in Saints debut and recorded a solo tackle. at Carolina (9/18): Started at DT and recorded four tackles (three solo). at Green Bay (9/24): Started at DT, recording four tackles and a QB hurry. vs. Tampa Bay (10/1): Started at DT, recording five assisted tackles. at New England (10/8): Started at DT, recording two tackles (one solo). Helped lead Saints defense to 34-0 shutout where they gave up only 45 rushing yards on 18 attempts (2.5 avg.). at Houston (10/15): Started at DT and recorded five tackles (three solo). vs. Jacksonville (10/19): Started at DT and saw action at FB on offense in red zone package. Finished with one solo tackle. at Indianapolis (10/29): Started at DT and saw action at FB on offense in goal line package. Paved the way for a key fourth-quarter TD run by Taysom Hill. vs. Chicago (11/5): Started at DT and saw action at FB on offense in the goal line package. Finished with five tackles (two solo), tying a season-high. at Minnesota (11/12): Started at DT, finishing with two solo tackles, a QB hit, and a tackle for loss. at Atlanta (11/26): Started at DT, recording five tackles (two solo). vs. Detroit (12/3): Started at DT and rotated in at FB in his 50th career NFL appearance, finishing with four tackles (one solo). vs. Carolina (12/10): Started at DT, finishing with five tackles (two solo). vs. N.Y. Giants (12/17): Started at DT, recording three tackles (two solo) and a pass breakup, his first as a Saint.

CAREER-HIGHS: Tackles – 8, at Indianapolis (9/5/22); Solo Tackles – 3 (4x), last vs. Carolina (12/10/23); Sacks – 1 (4x), last vs. Denver (1/1/23); Interceptions – 0; Passes Defensed – 1 (3x), last vs. N.Y. Giants (12/17/23).

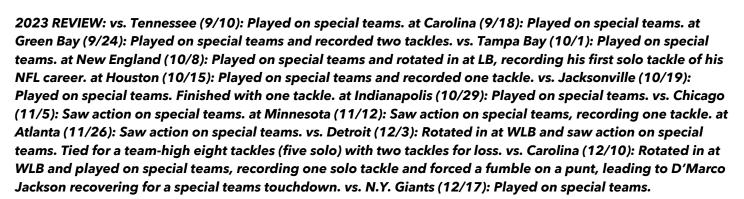
99 DT	Khalen Sa	ınder	s										
Date	Орр.	GP	ST	Solo	Ast	Total	Sac	k/Yds	INT	Yds	PD	FF	FR
9/10	TEN	Χ	Χ	1	0	1	0.0	0.0	0	0	0	0	0
9/18	@CAR	Χ	Χ	3	1	4	0.0	0.0	0	0	0	0	0
9/24	@GB	Χ	Χ	0	4	4	0.0	0.0	0	0	0	0	0
10/1	TB	Χ	Χ	0	5	5	0.0	0.0	0	0	0	0	0
10/8	@ NE	Χ	Χ	1	1	2	0.0	0.0	0	0	0	0	0
10/15	@HOU	Χ	Χ	3	2	5	0.0	0.0	0	0	0	0	0
10/19	JAX	Χ	Χ	1	0	1	0.0	0.0	0	0	0	0	0
10/29	@IND	Χ	Χ	0	0	0	0.0	0.0	0	0	0	0	0
11/5	CHI	Χ	Χ	2	3	5	0.0	0.0	0	0	0	0	0
11/12	@MIN	Χ	Χ	2	0	2	0.0	0.0	0	0	0	0	0
11/26	@ATL	Χ	Χ	2	3	5	0.0	0.0	0	0	0	0	0
12/3	DET	Χ	Χ	1	3	4	0.0	0.0	0	0	0	0	0
12/10	CAR	Χ	Χ	2	3	5	0.0	0.0	0	0	0	0	0
12/17	NYG	Χ	Χ	2	1	3	0.0	0.0	0	0	1	0	0
2023	Season	14	14	20	26	46	0.0	0.0	0	0	1	0	0
Saints	Career	14	14	20	26	46	0.0	0.0	0	0	1	0	0
Caree	r Totals	52	19	60	67	127	4.5	22.5	0	0	3	0	0

# MINI BIOS &

45 Nephi Sewell

Pos.: LB Ht.: 6-0 Wt.: 228 Exp.: 1 College: Utah

Regular Season Career GP/GS: (18/0); 2023: (14/0)



ADDITIONAL STATS: Special Teams Tackles – (2023, 5); Total: 5; Special Teams Forced Fumbles – (2023, 1); Total: 1.

CAREER HIGHS: Tackles – 8, vs. Detroit (12/3/23); Solo Tackles – 5, vs. Detroit (12/3/23); Tackles for Loss – 2, vs. Detroit (12/3/23); Special Teams Tackles – 2, at Green Bay (9/24/22).

45 LB I	Nephi Sew	rell											
Date	Орр.	GP	ST	Solo	Ast	Total	Sac	k/Yds	INT.	Yds	PD	FF	FR
9/10	TEN	Χ		0	0	0	0.0	0.0	0	0	0	0	0
9/18	@CAR	Χ		0	0	0	0.0	0.0	0	0	0	0	0
9/24	@GB	Χ		0	0	0	0.0	0.0	0	0	0	0	0
10/1	TB	Χ		0	0	0	0.0	0.0	0	0	0	0	0
10/8	@ NE	Χ		1	0	1	0.0	0.0	0	0	0	0	0
10/15	@HOU	Χ		0	0	0	0.0	0.0	0	0	0	0	0
10/19	JAX	Χ		0	0	0	0.0	0.0	0	0	0	0	0
10/29	@IND	Χ		0	0	0	0.0	0.0	0	0	0	0	0
11/5	ᆵ	Χ		0	0	0	0.0	0.0	0	0	0	0	0
11/12	@MIN	Χ		0	0	0	0.0	0.0	0	0	0	0	0
11/26	@ATL	Χ		0	0	0	0.0	0.0	0	0	0	0	0
12/3	DET	Χ		5	3	8	0.0	0.0	0	0	0	0	0
12/10	CAR	Χ		1	0	1	0.0	0.0	0	0	0	0	0
12/17	NYG	Χ		0	0	0	0.0	0.0	0	0	0	0	0
2023	Season	14	0	7	3	10	0.0	0.0	0	0	0	0	0
Caree	r Totals	18	0	7	3	10	0.0	0.0	0	0	0	0	0

22 Rashid Shaheed

Pos.: WR Ht.: 6-0 Wt.: 180 Exp.: 2 College: Weber State

Regular Season Career GP/GS: (24/11); 2023: (12/5)



2023 REVIEW: vs. Tennessee (9/10): Rotated in at WR and handled the return duties. Caught five passes for 89 yards with a TD, rushed two times for 11 yards, returned two punts for six yards and five kickoffs for 110 yards

for a career-high 216 all-purpose yards. at Carolina (9/18): Rotated in at WR and handled the return duties, catching four passes for 63 yards, returning two kicks for 47 yards and returning a punt for 16 yards. at Green Bay (9/24): Started at WR and handled the return duties. Rushed one time for no gain, returned two kicks for 32 yards, and returned one punt for a 76-yard touchdown. Shaheed's punt return was the first by a Saint since a 53yard return by Deonte Harty at Seattle in 2019. Shaheed's punt return was also the third longest in franchise history behind Michael Lewis (Oct. 13, 2002 at Washington) and Tyrone Hughes (Dec. 26, 1993 at Philadelphia), who are tied for the franchise lead with 83-yard TD returns. vs. Tampa Bay (10/1): Rotated at WR and handled the return duties. Caught three passes for 33 yards, returned two kicks for 39 yards, and two punts for 45 yards, including a 29-yard run back. at New England (10/8): Rotated in at WR and handled return duties. Finished with two catches for 28 yards, returned three punts for 22 yards, and had a 18-yard kickoff return. at Houston (10/15): Started at WR and handled the return duties. Finished with two catches for 85 yards, including a 51-yard TD grab, along with a career-high two carries for 18 yards and one kick return for 19 yards. Shaheed led the Saints offense with 122 all-purpose yards. vs. Jacksonville (10/19): Rotated in at WR and handled the return duties. Caught four passes for 28 yards and rushed one time for 4 yards. at Indianapolis (10/29): Had best offensive performance of career, recording three catches for 153 yards and a TD, with all catches going for over 40 yards. Shaheed became the third Saint ever to record over 150 receiving yards on just three receptions, joining WR's Heath Poole and Eric Martin, his 51.0 yards per catch average third in club history. Also returned four punts for 46 yards for a total of 199 all-purpose yards. vs. Chicago (11/5): Made his 10th career start at WR and handled the return duties. Recorded three receptions for 22 yards, returned two punts 20 yards and brought back a kickoff for 24 yards. at Minnesota (11/12): Started at WR and handled the return duties. Finished with five receptions for 24 yards, returned two punts for 22 yards, and returned two kickoffs for 54 yards. at Atlanta (11/26): Started at WR and handled the return duties. Finished with two receptions for nine yards and had one punt return for six yards. Left the game in the second quarter with a leg injury and did not return. vs. Detroit (12/3): Inactive (quad). vs. Carolina (12/10): Inactive (quad). vs. N.Y. Giants (12/17): Rotated in at WR and handled the punt return duties in his first game back from injury. Finished with three catches for 36 yards and returned three punts for 35 yards.

ADDITIONAL STATS: Punt Returns TDs – (2023, 1); Total: 1.

CAREER HIGHS: Receptions – 6, vs. Philadelphia (1/1/23); Receiving Yards – 153, at Indianapolis (10/29/23); Long Reception – 68t, vs. Atlanta (12/18/22); Receiving TDs – 1 (5x), last at Indianapolis (10/29/23); Rushing Attempts – 2, at Houston (10/15/23), Rushing Yards – 44, vs. Cincinnati (10/16/22); Punt Returns – 4 (2x), last at Indianapolis (10/29/23); Punt Return Yards – 76, at Green Bay (9/24/23); Long Punt Return – 76t, at Green Bay (9/24/23); Kickoff Returns – 4, at Pittsburgh (11/13/22); Kickoff Return Yards – 93, at Pittsburgh (11/13/22); Long Kickoff Return – 31, at Pittsburgh (11/13/22); All-Purpose Yards (Rushing, Receiving, Kickoff Return, Punt Return) – 216, vs. Tennessee (9/10/23).

22 WR	Rashid Sh	aheed	1																				
					ı	Rushing				Rec	eiving				Punt	Return	S			Kicko	ff Retu	rns	
Date	Орр.	GP	ST	Att	Yds	Avg.	Lg	TD	Rec	Yds	Avg.	Lg	TD	Ret	Yds	Avg.	Lg	TD	Ret	Yds	Avg.	Lg	TD
9/10	TEN	Х		2	11	5.5	6	0	5	89	17.8	41	1	2	6	3.0	6	0	5	110	22.0	27	0
9/18	@CAR	Х		0	0	0.0	0	0	4	63	15.8	45	0	1	16	16.0	16	0	2	47	23.5	25	0
9/24	@GB	Х	Х	1	0	0.0	0	0	0	0	0.0	0	0	1	76	76.0	76t	1	2	32	16.0	17	0
10/1	ТВ	Х		0	0	0.0	0	0	3	33	11.0	12	0	2	45	22.5	29	0	2	39	19.5	22	0
10/8	@NE	Х	Х	0	0	0.0	0	0	2	28	14.0	25	0	3	22	7.3	12	0	1	18	18.0	18	0
10/15	@HOU	Х	Х	2	18	9.0	12	0	2	85	42.5	51	1	0	0	0.0	0	0	1	19	19.0	19	0
10/19	JAX	Х		1	4	4.0	4	0	4	28	7.0	12	0	0	0	0.0	0	0	0	0	0.0	0	0
10/29	@IND	Х		0	0	0.0	0	0	3	153	51.0	58t	1	4	46	11.5	15	0	0	0	0.0	0	0
11/5	CHI	Х	Х	0	0	0.0	0	0	3	22	7.3	12	0	2	20	10.0	14	0	1	24	24.0	24	0
11/12	@MIN	Х		0	0	0.0	0	0	5	24	4.8	15	0	2	22	11.0	12	0	2	54	27.0	28	0
11/26	@ATL	Х	Х	0	0	0.0	0	0	2	9	4.5	5	0	1	6	6.0	6	0	0	0	0.0	0	0
12/3	DET											Ina	ctive	9									
12/10	CAR											Ina	ctive	9									
12/17	NYG	Х		0	0	0.0	0	0	3	36	12.0	19	0	3	35	11.7	14	0	0	0	0.0	0	0
2023	Season	12	5	6	33	5.5	12	0	36	570	15.8	58t	3	21	294	14.0	76	1	16	343	21.4	28	0
Caree	r Totals	24	11	10	90	9.0	44t	1	64	1,058	16.5	68t	5	41	487	11.9	76	1	30	663	22.1	31	0

93 Nathan Shepherd

Pos.: DT Ht.: 6-4 Wt.: 315 Exp.: 6 College: Fort Hayes State

**€** 

Regular Season Career GP/GS: (87/26); 2023: (14/14)

2023 REVIEW: vs. Tennessee (9/10): Started. at Carolina (9/18): Started, recording two tackles, two QB hurries, a stop for loss, and a sack. at Green Bay (9/24): Started, recording one tackle. vs. Tampa Bay (10/1): Started, recording four tackles (one solo). at New England (10/8): Started, recording two tackles (one solo). Helped lead defense to 34-0 shutout. at Houston (10/15): Started. Finished with four tackles (one solo). vs. Jacksonville (10/19): Started. Recorded a solo tackle. at Indianapolis (10/29): Started, finishing with three tackles, a stop for loss, two QB hits, and a half-sack. vs. Chicago (11/5): Started, finishing with five tackles (three solo). at Minnesota (11/12): Started at DT, finishing with three tackles (two solo). at Atlanta (11/26): Started at DT, finishing with two tackles (one solo). vs. Detroit (12/3): Started at DT, finished with five tackles (two solo). vs. Carolina (12/10): Made his 25<sup>th</sup> NFL start at DT, recording a career-high seven tackles (four solo), a half-sack, and a QB hit. vs. N.Y. Giants (12/17): Started at DT, finishing with three solo tackles.

CAREER HIGHS: Tackles – 7, vs. Carolina (12/10/23); Solo Tackles – 4, vs. Carolina (12/10/23); Tackles for Loss – 3, vs. N.Y. Giants (11/10/19); Sacks – 1 (6x), last at Carolina (9/18/23).

93 DT	Nathan Sh	ephei	<sup>r</sup> d										
Date	Орр.	GP	ST	Solo	Ast	Total	Sac	k/Yds	INT.	/Yds	PD	FF	FR
9/10	TEN	Х	Χ	0	0	0	0.0	0.0	0	0	0	0	0
9/18	@CAR	Х	Χ	1	1	2	1.0	6.0	0	0	0	0	0
9/24	@GB	Χ	Χ	0	1	1	0.0	0.0	0	0	0	0	0
10/1	ТВ	Χ	Χ	1	3	4	0.0	0.0	0	0	0	0	0
10/8	@ NE	Χ	Х	1	1	2	0.0	0.0	0	0	0	0	0
10/15	@ HOU	Χ	Х	1	3	4	0.0	0.0	0	0	0	0	0
10/19	JAX	Χ	Χ	1	0	1	0.0	0.0	0	0	0	0	0
10/29	@IND	Х	Х	0	3	3	0.5	1.5	0	0	0	0	0
11/5	CHI	Χ	Х	3	2	5	0.0	0.0	0	0	0	0	0
11/12	@MIN	Χ	Х	2	1	3	0.0	0.0	0	0	0	0	0
11/26	@ATL	Х	Х	1	1	2	0.0	0.0	0	0	0	0	0
12/3	DET	Χ	Х	2	3	5	0.0	0.0	0	0	0	0	0
12/10	CAR	Х	Х	4	3	7	0.5	5.5	0	0	0	0	0
12/17	NYG	Χ	Х	3	0	3	0.0	0.0	0	0	0	0	0
2023	Season	14	14	20	22	42	2.0	13.0	0	0	0	0	0
Saints	Career	14	14	20	22	42	2.0	13.0	0	0	0	0	0
Caree	r Totals	87	26	72	74	146	8.0	68.0	0	0	0	0	0

54 Jaylon Smith

Pos.: LB Ht.: 6-2 Wt.: 240 Exp.: 7 College: Notre Dame

Regular Season Career GP/GS: (87/69); 2023: (0/0)

2023 REVIEW: Signed to the practice squad, (8/30). vs. Jacksonville (10/19): Gameday elevation from the practice squad. Dressed but did not play. Signed off the practice squad to Raiders active roster, (11/2).

54 LB	Jaylon Sn	nith											
Date	Орр.	GP	ST	Solo	Ast	Total	Sac	k/Yds	INT	Yds	PD	FF	FR
10/19	JAX					Dre	ssed	but dic	not	play		-	
2023	Season	0	0	0	0	0	0.0	0.0	0	0	0	0	0
Saints	Career	0	0	0	0	0	0.0	0.0	0	0	0	0	0
Caree	r Totals	87	69	376	248	624	11.0	67.5	2	43	21	6	6

26 Daniel Sorensen

Pos.: S Ht.: 6-1 Wt.: 208 Exp.: 10 College: BYU

Regular Season Career GP/GS: (130/41); 2023: (2/0)

2023 REVIEW: Signed to practice squad, (9/27). at New England (10/8): Gameday practice squad elevation. Rotated in on special teams. at Houston (10/15): Gameday practice squad elevation. Played on special teams. Released, (12/5).

ADDITIONAL STATISTICS: Special Teams Tackles – (2014, 7); (2015, 7); (2016, 9); (2017, 1); (2019, 5); (2022, 7), Total: 36; Special Teams Fumble Recoveries – (2016, 1), Total: 1; Blocked Field Goals – (2015, 1), Total: 1





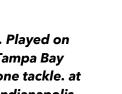
## MINI BIOS &

26 S D	aniel Sor	ensen											
Date	Орр.	GP	ST	Solo	Ast	Total	Sac	k/Yds	INT.	Yds	PD	H	FR
10/8	@ NE	Х		0	0	0	0.0	0.0	0	0	0	0	0
10/15	@ HOU	Х		0	0	0	0.0	0.0	0	0	0	0	0
2023	Season	2	0	0	0	0	0.0	0.0	0	0	0	0	0
Saints	Career	19	2	10	7	17	0.0	0.0	2	50	3	0	0
Caree	r Totals	130	41	298	97	395	4.5	38.0	14	303	36	4	4

**42 Ty Summers** 

Pos.: LB Ht.: 6-1 Wt.: 241 Exp.: 5 College: TCU

Regular Season Career GP/GS: (64/1); 2023: (12/0)



2023 REVIEW: at Carolina (9/18): Signed to practice squad, (9/13), and elevated to active roster. Played on special teams. at Green Bay (9/24): Signed to active roster, (9/21). Played on special teams. vs. Tampa Bay (10/1): Appeared on special teams. at New England (10/8): Played on special teams, recording one tackle. at Houston (10/15): Played on special teams. vs. Jacksonville (10/19): Played on special teams. at Indianapolis (10/29): Played on special teams. vs. Chicago (11/5): Inactive (concussion/hamstring). at Minnesota (11/12): Played on special teams. at Atlanta (11/26): Played on special teams. vs. Detroit (12/3): Played on special teams and recorded one tackle. vs. Carolina (12/10): Played on special teams. vs. N.Y. Giants (12/17): Played on special teams.

ADDITIONAL STATS: Special Teams Tackles - (2019, 4), (2020, 12), (2021, 5), (2022, 6), (2023, 2); Total: 29.

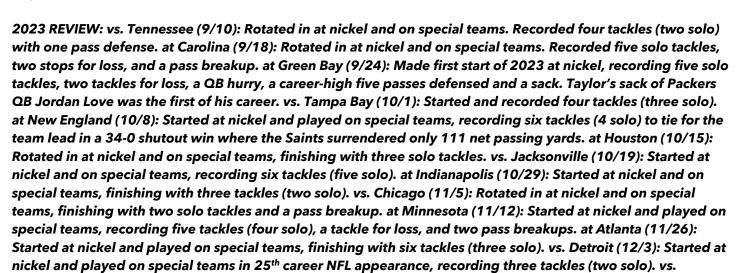
CAREER HIGHS: Tackles - 9, at New Orleans (9/27/20); Solo Tackles - 6 (2x), at New Orleans (9/27/20) and at Atlanta (10/5/20); Special Teams Tackles - 3, vs. Carolina (12/19/20); Passes Defensed - 1, vs. Tennessee (12/27/20); Fumble Recoveries – 1, at Arizona (10/28/21).

42 LB	Ty Summe	rs											
Date	Орр.	GP	ST	Solo	Ast	Total	Sac	k/Yds	INT	/Yds	PD	FF	FR
9/18	@CAR	Х		0	0	0	0.0	0.0	0	0	0	0	0
9/24	@GB	Х		0	0	0	0.0	0.0	0	0	0	0	0
10/1	ТВ	Х		0	0	0	0.0	0.0	0	0	0	0	0
10/8	@ NE	Х		0	0	0	0.0	0.0	0	0	0	0	0
10/15	@ HOU	Х		0	0	0	0.0	0.0	0	0	0	0	0
10/19	JAX	Х		0	0	0	0.0	0.0	0	0	0	0	0
10/29	@IND	Х		0	0	0	0.0	0.0	0	0	0	0	0
11/5	CHI							nactive	)				
11/12	@MIN	Х		0	0	0	0.0	0.0	0	0	0	0	0
11/26	@ATL	Х		0	0	0	0.0	0.0	0	0	0	0	0
12/3	DET	Х		0	0	0	0.0	0.0	0	0	0	0	0
12/10	CAR	Х		0	0	0	0.0	0.0	0	0	0	0	0
12/17	NYG	Х		0	0	0	0.0	0.0	0	0	0	0	0
2023	Season	12	0	0	0	0	0.0	0.0	0	0	0	0	0
Saints	s Career	15	0	0	0	0	0.0	0.0	0	0	0	0	0
Caree	er Totals	64	1	23	8	31	0.0	0.0	0	0	1	0	1

#### 1 Alontae Taylor

Pos.: CB Ht.: 6-1 Wt.: 199 Exp.: 2 College: Tennessee

Regular Season Career GP/GS: (27/19); 2023: (14/10)



ADDITIONAL STATS: Special Teams Tackles - (2022, 1); Total: 1.

CAREER HIGHS: Tackles -8, at Tampa Bay (12/5/22); Solo Tackles -6 (2x), last at Tampa Bay (12/5/22); Tackles for Loss -2 (2x), at Green Bay (9/24/23) and at Carolina (9/18/23); Passes Defensed -5, at Green Bay (9/24/23); Sacks -1, at Green Bay (9/24/23); Special Teams Tackles -1, at Cleveland (12/24/22).

Carolina (12/10): Started at nickel, finishing with six tackles (three solo), two pass breakups, and forced first career fumble. vs. N.Y. Giants (12/17): Started at nickel, recording six tackles (four solo) with one stop for loss.

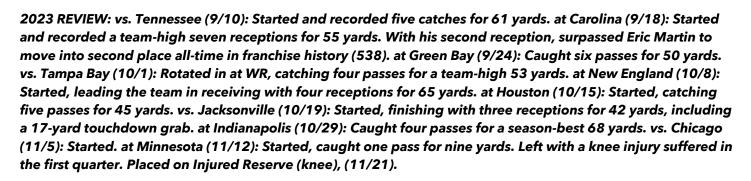
1 CB A	lontae Tay	/lor											
Date	Орр.	GP	ST	Solo	Ast	Total	Sac	k/Yds	INT	/Yds	PD	FF	FR
9/10	TEN	Х		2	2	4	0.0	0.0	0	0	1	0	0
9/18	@CAR	Х		5	0	5	0.0	0.0	0	0	1	0	0
9/24	@GB	Х	Х	5	0	5	1.0	14.0	0	0	5	0	0
10/1	ТВ	Х	Х	3	1	4	0.0	0.0	0	0	0	0	0
10/8	@ NE	Х	Х	4	2	6	0.0	0.0	0	0	0	0	0
10/15	@ HOU	Х		3	0	3	0.0	0.0	0	0	0	0	0
10/19	JAX	Х	Х	5	1	6	0.0	0.0	0	0	0	0	0
10/29	@IND	Х	Х	2	1	3	0.0	0.0	0	0	0	0	0
11/5	СНІ	Х		2	0	2	0.0	0.0	0	0	1	0	0
11/12	@MIN	Х	Х	4	1	5	0.0	0.0	0	0	2	0	0
11/26	@ATL	Х	Х	3	3	6	0.0	0.0	0	0	0	0	0
12/3	DET	Х	Х	2	1	3	0.0	0.0	0	0	0	0	0
12/10	CAR	Х	Х	3	3	6	0.0	0.0	0	0	2	0	0
12/17	NYG	Х	Х	4	2	6	0.0	0.0	0	0	0	0	0
2023	Season	14	10	47	17	64	1.0	14.0	0	0	12	0	0
Caree	er Totals	27	19	85	24	109	1.0	14.0	0	0	23	0	0



#### 13 Michael Thomas

Pos.: WR Ht.: 6-3 Wt.: 212 Exp.: 8 College: Ohio State

Regular Season Career GP/GS: (83/72); 2023: (10/7)



13 WR	13 WR Michael Thomas										
					Rec	eiving					
Date	Opp.	GP	ST	Rec	Yds	Avg.	Lg	TD			
9/10	TEN	Χ	Х	5	61	12.2	25	0			
9/18	@CAR	Х	Х	7	55	7.9	19	0			
9/24	@GB	Х		6	50	8.3	18	0			
10/1	ТВ	Χ		4	53	13.3	20	0			
10/8	@NE	Χ	Х	4	65	16.3	26	0			
10/15	@HOU	Χ	Х	5	45	9.0	16	0			
10/19	JAX	Χ	Х	3	42	14.0	17t	1			
10/29	@IND	Χ		4	68	17.0	31	0			
11/5	CHI	Χ	Х	0	0	0.0	0	0			
11/12	@MIN	Χ	Х	1	9	9.0	9	0			
11/26	@ATL			Rese	erve/Inj	ured					
12/3	DET			Rese	erve/Inji	ured					
12/10	CAR	Reserve/Injured									
12/17	NYG			Rese	erve/Inj	ured					
2023 5	Season	10	7	39	448	11.5	31	1			
Career Totals   83   72   565   6,569   11.6   72t   3								36			

98 Payton Turner

Pos.: DE Ht.: 6-6 Wt.: 270 Exp.: 3 College: Houston

Regular Season Career GP/GS: (14/0); 2023: (1/0)

2023 REVIEW: vs. Tennessee (9/10): Rotated in at DE and saw action on special teams. Recorded one tackle before a toe injury in the second quarter knocked him out of the game. Placed on Injured Reserve (toe), (9/13).

ADDITIONAL STATS: Blocked Field Goals – (2022, 1); Total: 1.

CAREER HIGHS: Tackles – 5 (2x), at Carolina (9/19/21) and at Pittsburgh (11/13/22); Solo Tackles – 4, at Carolina (9/19/21) and at Pittsburgh (11/13/22); Sacks – 2, vs. Las Vegas (10/30/22).





98 DE	Payton Tu	rner											
Date	Орр.	GP	ST	Solo	Ast	Total	Sac	k/Yds	INT.	Yds	PD	FF	FR
9/10	TEN	1	0	0	1	1	0.0	0.0	0	0	0	0	0
9/18	@CAR						Rese	erve/Inj	ured				
9/24	@GB		Reserve/Injured										
10/1	ТВ		Reserve/Injured										
10/8	@ NE		Reserve/Injured										
10/15	@HOU		Reserve/Injured										
10/19	JAX						Rese	erve/Inj	ured				
10/29	@IND						Rese	erve/Inj	ured				
11/5	CHI						Rese	erve/Inj	ured				
11/12	@MIN						Rese	erve/Inj	ured				
11/26	@ATL						Rese	erve/Inj	ured				
12/3	DET						Rese	erve/Inj	ured				
12/10	CAR		Reserve/Injured										
12/17	NYG	Reserve/Injured											
2023	Season	1	0	0	1	1	0.0	0.0	0	0	0	0	0
Caree	er Totals	14	14 0 20 9 29 3.0 19.0 0 0 11 0 0										

20 Pete Werner

Pos.: LB Ht.: 6-3 Wt.: 242 Exp.: 3 College: Ohio State

Regular Season Career GP/GS: (40/32); 2023: (13/13)



ADDITIONAL STATS: Special Teams Tackles – (2021, 2), (2022, 1); Total: 3.

CAREER HIGHS: Tackles – 13, at Washington (10/10/21); Solo Tackles – 11, at Atlanta (9/11/22); Passes

Defensed – 1 (3x), last vs. Las Vegas (10/30/22); Interceptions – 1, at New England (10/8/23); Forced Fumbles – 1 (2x), last vs. Seattle (10/9/22); Fumble Recoveries – 1 (2x), vs. Carolina (12/10/23) and vs. Chicago (11/5/23).



20 LB F	ete Werne	r											
Date	Орр.	GP	ST	Solo	Ast	Total	Sac	k/Yds	INT.	/Yds	PD	FF	FR
9/10	TEN	Х	Х	3	5	8	0.5	4.0	0	0	0	0	0
9/18	@CAR	Х	Х	3	4	7	0.0	0.0	0	0	0	0	0
9/24	@GB	Х	Х	7	4	11	0.0	0.0	0	0	0	0	0
10/1	ТВ	Х	Х	5	3	8	0.0	0.0	0	0	0	0	0
10/8	@ NE	Х	Х	2	1	3	0.0	0.0	1	0	1	0	0
10/15	@ HOU	Х	Х	4	2	6	0.0	0.0	0	0	0	0	0
10/19	JAX	Х	Х	4	0	4	0.0	0.0	0	0	0	0	0
10/29	@IND	Х	Х	2	1	3	0.0	0.0	0	0	0	0	0
11/5	CHI	Х	Х	3	0	3	0.0	0.0	0	0	0	0	1
11/12	@MIN	Х	Х	3	3	6	0.0	0.0	0	0	0	0	0
11/26	@ATL	Х	Х	7	1	8	0.0	0.0	0	0	0	0	0
12/3	DET							nactive	9				
12/10	CAR	Х	Х	2	0	2	0.0	0.0	0	0	0	0	1
12/17	NYG	Х	Х	3	3	6	0.0	0.0	0	0	0	0	0
2023	Season	13	13   13   48   27   75   0.5						1	0	1	0	2
Caree	r Totals	40	32	139	74	213	0.5	4.0	1	0	4	2	2

#### 21 Jamaal Williams

Pos.: RB Ht.: 6-0 Wt.: 224 Exp.: 7 College: Brigham Young

Regular Season Career GP/GS: (100/42); 2023: (10/2)

2023 REVIEW: vs. Tennessee (9/10): Started in his Saints debut. Rushed 18 times for 45 yards and caught two passes for seven yards. at Carolina (9/18): Started and rushed nine times for 29 yards before leaving the game (hamstring) in second quarter. at Green Bay (9/24): Placed on Injured Reserve (hamstring), (9/23). vs. Jacksonville (10/19): Activated off Injured Reserve, (10/19). Rotated in at RB, rushing five times for 14 yards. at Indianapolis (10/29): Rotated in at RB, rushing six times for 30 yards and caught one pass for eight yards. vs. Chicago (11/5): Rotated in at RB, rushing three times for six yards and caught two passes for six yards. at Minnesota (11/12): Rotated in at RB, rushing four times for seven yards and caught one pass for three yards. at Atlanta (11/26): Rotated in at RB, rushing two times for six yards and caught two passes for four yards. vs. Detroit (12/3): Rotated in at RB, rushing five times for 10 yards and caught one pass for six yards. vs. Carolina (12/10): Rotated in at RB, rushing 11 times for 43 yards. vs. N.Y. Giants (12/17): Rotated in at RB in his 100<sup>th</sup> career NFL game, rushing eight times for 24 yards and caught one pass for two yards.

ADDITIONAL STATS: Two-Point Conversions – (2020, 2), (2022, 1); Total: 3.

CAREER HIGHS: Receptions – 8 (2x), vs. Atlanta (10/5/20) and vs. San Francisco (9/12/21); Receiving Yards – 95, vs. Atlanta (10/5/20); Long Reception – 54t, at Pittsburgh (11/26/17); Receiving TDs – 1 (8x), last at Indianapolis (11/22/20); Rushes – 24, vs. Green Bay (11/6/22); Rushing Yards – 144, vs. Chicago (1/1/23); Long Rush – 58, vs. Chicago (1/1/23); Rushing TDs – 3, at N.Y. Giants (11/20/22); Total TDs – 3, at N.Y. Giants (11/20/22); Total Yards From Scrimmage – 157, vs. Chicago (1/1/23).



21 RB J	amaal W	'illiam	S										
					R	ushing				Rec	eiving		
Date	Opp.	GP	ST	Att	Yds	Avg.	Lg	TD	Rec	Yds	Avg.	Lg	TD
9/10	TEN	Х	Х	18	45	2.5	11	0	2	7	3.5	5	0
9/18	@CAR	Х	Х	9	29	3.2	7	0	0	0	0.0	0	0
9/24	@GB		Reserve/Injured										
10/1	ТВ					Rese	rve/l	njure	ed				
10/8	@NE					Rese	rve/l	njure	ed				
10/15	@HOU		Reserve/Injured										
10/19	JAX	Х		5	14	2.8	4	0	0	0	0.0	0	0
10/29	@IND	Х		6	30	5.0	10	0	1	8	8.0	8	0
11/5	CHI	Х		3	6	2.0	3	0	2	6	3.0	4	0
11/12	@MIN	Х		4	7	1.8	3	0	1	3	3.0	3	0
11/26	@ATL	Х		2	6	3.0	3	0	2	4	2.0	4	0
12/3	DET	Х		5	10	2.0	4	0	1	6	6.0	6	0
12/10	CAR	Х		11	43	3.9	12	0	0	0	0.0	0	0
12/17	NYG	Х	X 8 24 3.0 8 0 1 2 2.0 2 0										
2023 S	Season	10	10 2 71 214 3.0 12 0 10 36 3.6 8 0										
Saints	Career	10	2	71	214	3.0	12	0	10	36	3.6	8	0
Career	Totals	100	00 42 986 3,866 3.9 58 30 170 1,227 7.2 54t 8										

2 Jameis Winston

Pos.: QB Ht.: 6-4 Wt.: 231 Exp.: 9 College: Florida State



Regular Season Career GP/GS: (92/80); 2023: (6/0)

2023 REVIEW: vs. Tennessee (9/10): Dressed but did not play. at Carolina (9/18): Dressed but did not play. at Green Bay (9/24): Saw first action of 2023 after Derek Carr suffered shoulder injury in third quarter. Finished 10-of-16 for 101 yards with a 80.5 passer rating. vs. Tampa Bay (10/1): Rotated in at QB, throwing an interception in only attempt. at New England (10/8): Played QB in fourth quarter. Had three kneel downs for -4 yards. at Houston (10/15): Dressed but did not play. vs. Jacksonville (10/19): Dressed but did not play. at Indianapolis (10/29): Dressed but did not play. vs. Chicago (11/5): Dressed but did not play. at Minnesota (11/12): Relieved an injured Carr in third quarter. Finished 13-of-25 passing for 122 yards, two TDs and two interceptions. at Atlanta (11/26): Dressed but did not play. vs. Detroit (12/3): Relieved an injured Carr in fourth quarter. Finished 2-of-5 for 41 yards. vs. Carolina (12/10): Handled the closing knee-downs. vs. N.Y. Giants (12/17): Dressed but did not play.

CAREER HIGHS: Attempts – 58, vs. L.A. Rams (9/25/16); Completions – 36, vs L.A. Rams (9/25/16); Completion Pct. – 80.0 (16-for-20), at Chicago (9/30/18); Passing Yards – 458, at Detroit (12/15/19); Long Pass – 72, at Washington (10/10/21); Consecutive Completions – 12 (2x), last vs. N.Y. Giants (10/3/21); Interceptions – 5, vs. Carolina (10/13/19); Passing TDs – 5 (2x), last vs. Green Bay (9/12/21); Passer Rating – 131.6, at Philadelphia (11/22/15); Rushes – 10, vs. Cleveland (10/21/18); Rushing Yards – 55, vs. Cleveland (10/21/18); Long Rush – 26, vs. Arizona (11/10/19); Rushing TDs – 1 (11x), last vs. Carolina (9/19/21).

2 QB Ja	meis Wins	ston														
							Passing						F	Rushing		
Date	Орр.	GP	ST	Comp	Att	Pct.	Yards	TD	INT	Lg	Rating	Att	Yds	Avg.	Lg	TD
9/10	TEN						Dressed	but did	d not p	olay						
9/18	@CAR						Dressed	but did	d not p	olay						
9/24	@GB	Х		10	16	62.5%	101	0	0	28	80.5	0	0	0.0	0	0
10/1	тв	Х	0 1 0.0% 0 0 1 0 0.0 0 0 0.0 0													
10/8	@NE	Х		0	0	0.0%	0	0	0	0	0.0	3	-4	-1.3	-1	0
10/15	@HOU						Dressed	but die	d not p	olay						
10/19	JAX		Dressed but did not play													
10/29	@IND						Dressed	but die	d not p	olay						
11/5	СНІ						Dressed	but di	d not p	olay						
11/12	@MIN	Х		13	25	52.0%	122	2	2	26	59.1	0	0	0.0	0	0
11/26	@ATL		•			•	Dressed	but di	d not p	olay						
12/3	DET	Х		2	5	40.0%	69	0	0	30	69.6	0	0	0.0	0	0
12/10	CAR	Х		0	0	0.0%	0	0	0	0	0.0	2	-2	-1.0	-1	0
12/17	NYG						Dressed	but die	d not p	olay					•	
2023	Season	6	0	25	47	53.2%	292	2	3	30	57.4	5	-6	-1.2	0	0
Saints	s Career	20	10	200	334	59.9%	2,395	20	11	72t	87.7	50	170	3.4	20	1
Caree	r Totals	92	92 80 1,763 2,882 61.2% 22,132 141 99 72t 87.0 298 1,214 4.1 26 11													

49 Zach Wood

Pos.: LS Ht.: 6-3 Wt.: 255 Exp.: 7 College: Southern Methodist



Regular Season Career GP: (112); 2023: (14)

2023 REVIEW: vs. Tennessee (9/10): Handled the snapping duties and recorded one special teams tackle. at Carolina (9/18): Handled the snapping duties in his 100<sup>th</sup> career game. at Green Bay (9/24): Handled snapping duties. vs. Tampa Bay (10/1): Handled snapping duties and recorded one special teams tackle. at New England (10/8): Handled snapping duties. at Houston (10/15): Handled snapping duties. vs. Jacksonville (10/19): Handled snapping duties. at Indianapolis (10/29): Handled snapping duties. vs. Chicago (11/5): Handled snapping duties. at Minnesota (11/12): Handled snapping duties. Played in his 108<sup>th</sup> career game on Sunday, moving Wood into a tie with RB Dalton Hilliard and K John Carney for 39<sup>th</sup> on the club's games played list. at Atlanta (11/26): Handled the snapping duties. vs. Detroit (12/3): Handled snapping duties in his 110<sup>th</sup> career appearance, moving him into a tie with P Tommy Barnhardt for 36th on the Saints' all-time games played list. vs. Carolina (12/10): Handled snapping duties. vs. N.Y. Giants (12/17): Handled snapping duties.

ADDITIONAL STATS: Special Teams Tackles - (2018, 1), (2022, 4), (2023, 2); Total: 7.

27 Isaac Yiadom

Pos.: CB Ht.: 6-1 Wt.: 188 Exp.: 6 College: Boston College



Regular Season Career GP/GS: (84/25); 2023: (14/5)

2023 REVIEW: vs. Tennessee (9/10): Rotated in at CB and on special teams. Recorded one special teams tackle and one pass defense, which led to an interception. at Carolina (9/18): Played on defense and special teams. at Green Bay (9/24): Made first start as a Saint at CB in place of injured Paulson Adebo and played on special

teams. Recorded five tackles (two solo), a career-best four passes defensed, and made a special teams stop. vs. Tampa Bay (10/1): Rotated in at CB and on special teams. Finished with six tackles (five solo), defended two passes, and had his first interception as Saint. at New England (10/8): Rotated in at CB and on special teams, recording a special teams tackle. at Houston (10/15): Rotated in at CB and on special teams, recording one solo tackle and one special teams stop. vs. Jacksonville (10/19): Rotated in at CB and appeared on special teams, recording one solo tackle. at Indianapolis (10/29): Rotated in at CB and appeared on special teams, recording one tackle. Downed a third quarter punt at the Colts three-yard line. vs. Chicago (11/5): Rotated in at CB and appeared on special teams. Downed a fourth quarter punt at the Bears two-yard line. at Minnesota (11/12): Rotated in at CB in place of injured Marshon Lattimore and played on special teams. at Atlanta (11/26): Started at CB and appeared on special teams, finishing with one defensive tackle and one coverage stop. vs. Detroit (12/3): Started at CB and appeared on special teams, recording three solo tackles and one coverage stop. vs. Carolina (12/10): Started at CB and appeared on special teams, finishing with two tackles (one solo) with three pass breakups. vs. N.Y. Giants (12/17): Made his 25th NFL start at CB and played on special teams, recording three tackles (two solo) and three pass breakups. Yiadom has finished with three pass breakups in back-to back weeks and now has 13 in the 2023 season, extending his career-best mark.

ADDITIONAL STATS: Special Teams Tackles – (2018, 6), (2019, 5), (2020, 1), (2021, 3), (2022, 2), (2023, 6); Total: 26.

CAREER HIGHS: Tackles – 8 (3x), last vs. Tampa Bay (11/2/20); Solo Tackles – 8, at Tampa Bay (11/2/20); Sacks – 0.5, at Washington (11/8/20); Passes Defensed – 4, at Green Bay (9/24/23); Forced Fumbles – 1, at Los Angeles Rams (10/4/20); Interceptions – 1 (2x), vs. Los Angeles Chargers (12/30/18) and vs. Tampa Bay (10/1/23).

27 CB	Isaac Yiad	om											
Date	Орр.	GP	ST	Solo	Ast	Total	Sac	k/Yds	INT.	Yds	PD	FF	FR
9/10	TEN	Х		0	0	0	0.0	0.0	0	0	1	0	0
9/18	@CAR	Х		0	0	0	0.0	0.0	0	0	0	0	0
9/24	@GB	Χ	Х	2	3	5	0.0	0.0	0	0	4	0	0
10/1	TB	Х		5	1	6	0.0	0.0	1	0	2	0	0
10/8	@ NE	Х		0	0	0	0.0	0.0	0	0	0	0	0
10/15	@HOU	Χ		1	0	1	0.0	0.0	0	0	0	0	0
10/19	JAX	Χ		1	0	1	0.0	0.0	0	0	0	0	0
10/29	@IND	Χ		0	1	1	0.0	0.0	0	0	0	0	0
11/5	CHI	Х		0	0	0	0.0	0.0	0	0	0	0	0
11/12	@MIN	Х		0	0	0	0.0	0.0	0	0	0	0	0
11/26	@ATL	Χ	Х	0	1	1	0.0	0.0	0	0	0	0	0
12/3	DET	Х	Х	3	0	3	0.0	0.0	0	0	0	0	0
12/10	CAR	Х	Х	1	1	2	0.0	0.0	0	0	3	0	0
12/17	NYG	Χ	Х	2	1	3	0.0	0.0	0	0	3	0	0
2023	Season	14	5	15	8	23	0.0	0.0	1	0	13	0	0
Saints	Career	20	5	15	8	23	0.0	0.0	1	0	13	0	0
Caree	r Totals	84	25	91	39	130	0.5	7.5	2	4	25	1	0

#### **67 Landon Young**

Pos.: T Ht.: 6-7 Wt.: 321 Exp.: 3 College: Kentucky



Regular Season Career GP/GS: (38/5); 2023: (12/2)

2023 REVIEW: vs. Tennessee (9/10): Played on special teams. at Carolina (9/18): Played on offense and special teams. at Green Bay (9/24): Played at T in the jumbo package and on special teams. vs. Tampa Bay (10/1): Played at T in jumbo package and on special teams. at New England (10/8): Inactive (hip). at Houston (10/15): Inactive (hip). vs. Jacksonville (10/19): Inactive (hip). at Indianapolis (10/29): Rotated in at T in the jumbo package and Played on special teams in his return from injury. vs. Chicago (11/5): Rotated in at T in the jumbo package and saw action on special teams. at Minnesota (11/12): Rotated in at T in the jumbo package and saw action on special teams. vs. Detroit (12/3): Rotated in on offense at LT, in the jumbo package at T, and saw action on special teams. vs. Carolina (12/10): Rotated in at T in the jumbo package and saw action on special teams. vs. N.Y. Giants (12/17): Started at RT in place of the injured Ryan Ramczyk and saw action on special teams.



19

21

25

27

29

73

79

72

EVAN NEAL .....T 

TYRE PHILLIPS ..... G GUNNER OLSZEWSKI.....WR

DANIEL BELLINGER ..... TE LAWRENCE CAGER ..... TE

DARIUS SLAYTON .....WR A'SHAWN ROBINSON..... DL

RAKEEM NUÑEZ-ROCHES..... DL JORDON RILEY ..... DT

DEXTER LAWRENCE II . . . . . . DL D.J. DAVIDSON......DL

GIANTS PRACTICE SQUAD

MATT BARKLEY.....QB

DEON JACKSON ..... RB

STANTLEY THOMAS-OLIVER III . . CB

KALEB HAYES.....DB DARRIAN BEAVERS . . . . . . . . . ILB

TOMON FOX . . . . . . . . . OLB

RYAN JONES..... TE

DYONTAE JOHNSON.....ILB

JALEN MAYFIELD..... G

YODNY CAJUSTE.....T

TYREE JACKSON..... TE

DYLAN DRUMMOND . . . . . . . . WR

DENNIS HOUSTON . . . . . . . . . WR

RYDER ANDERSON ..... DL

CADE YORK . . . . . . . . . . . . K



### NEW YORK GIANTS AT NEW ORLEANS SAINTS

DECEMBER 17. 2023 · CAESARS SUPERDOME · NEW ORLEANS, LA · 12:00 PM CT





**New Orleans Saints** 

#### It's what we do! PAPER. NEW YORK GIANTS SAINTS defense No. Name ..... Pos. PARRIS CAMPBELL .....WR RDE 96 CARLGRANDERSON 55 Isaiah Foskev 91 Kyle Phillips TYROD TAYLOR......QB STERLING SHEPARD .....WR DT 99 KHALEN SAUNDERS 54 P.J. Mustipher KAYVON THIBODEAUX . . . . . . OLB JAMIE GILLAN..... P DT 93 NATHAN SHEPHERD 90 Bryan Bresee JALIN HYATT.....WR TOMMY DEVITO .....QB LDE 94 CAMERON JORDAN 92 Tanoh Kpassagnon WAN'DALE ROBINSON......WR ISAIAH HODGINS . . . . . . . . WR ISAIAH SIMMONS . . . . . . . . . S/ILB WILL 20 PETE WERNER 45 Nephi Sewell ERIC GRAY.....RB BOBBY McCain . . . . . . . . . . S MLB 56 DEMARIO DAVIS 52 D'Marco Jackson 59 Monty Rice ADOREE' JACKSON ..... CB DANE BELTON ..... S SAM 53 ZACK BAUN 42 Ty Summers DEONTE BANKS ..... CB SAQUON BARKLEY ..... RB LCB 29 PAULSON ADEBO 11 Cameron Dantzler Sr. JASON PINNOCK . . . . . . . . . . . . S COR'DALE FLOTT . . . . . . . . . CB SS 31 JORDAN HOWDEN 48 J.T. Gray 24 Johnathan Abram XAVIER MCKINNEY . . . . . . . . . . S FS 32 TYRANN MATHIEU 28 Lonnie Johnson Jr. 0 Ugo Amadi MATT BREIDA . . . . . . . . . . RB JASHAUN CORBIN . . . . . . . RB TRE HAWKINS III......CB **RCB 27 ISAAC YIADOM** 1 Alontae Taylor MICAH MCFADDEN . . . . . . . . ILB offense NICK McCLOUD ..... CB BOOGIE BASHAM .....OLB WR 13 JALIN HYATT 18 Isaiah Hodgins RANDY BULLOCK ..... K CAM BROWN .....ILB WR 17 WAN'DALE ROBINSON 0 Parris Campbell BENTON WHITLEY . . . . . OLB AZEEZ OJULARI .....OLB RT 73 EVAN NEAL 79 Tyre Phillips CARTER COUGHLIN . . . . . . . . ILB JIHAD WARD .....OLB RG 68 BEN BREDESON 64 Mark Glowinski 60 Marcus McKethan BOBBY OKEREKE . . . . . . . . . ILB CASEY KREITER . . . . . LS 61 JOHN MICHAELSCHMITZJR. 68 Ben Bredeson 65 Sean Harlow MARCUS McKethan.....OL JOHN MICHAEL SCHMITZ JR. . . . . C LG 67 JUSTIN PUGH 64 Mark Glowinski MARK GLOWINSKI......G LT 78 ANDREW THOMAS 79 Tyre Phillips JUSTIN PUGH . . . . . . . . . . . G BEN BREDESON . . . . . . . . . . G RB 26 SAQUON BARKLEY 31 Matt Breida 35 Jashaun Corbin

### **GIANTS** specialists

2 Tyrod Taylor

LS 59 CASEY KREITER **6 JAMIE GILLAN 6 JAMIE GILLAN** 

QB 15 TOMMY DeVITO

80 GUNNER OLSZEWSKI 86 Darius Slayton

WR 86 DARIUS SLAYTON 3 Sterling Shepard

TE 82 DANIEL BELLINGER 83 Lawrence Cager

KOR 0 PARRIS CAMPBELL 30 Darnay Holmes

**46 RANDY BULLOCK** 

### pronunciations

RB Saquon Barkley (SAY-quaan) G Ben Bredeson (BREAD-eh-sun) RB Jashuan Corbin (jay-shaun) CB Cor'Dale Flott (coor-dale) I S Casey Kreiter (CRY-ter) S Xavier McKinney (ZAY-vier) DL Rakeem Nunez-Roches (NOON-yez RO-ches)

OLB Azeez Ojulari (ah-ZEEZ oju-LAHR-ee) II R Bobby Okereke (oh-care-uh-KAY) WR Gunner Olszewski (O-sheh-ski) S Jason Pinnock (pin-NOCK) WR Wan'Dale Robinson (WAN-Dale) **OLB** Kayvon Thibodeaux (ti-buh-dough) OLB Jihad Ward (Juh-hodd)

### GAME OFFICIALS

20 Eric Gray

30 Darnay Holmes

Referee: Carl Cheffers (51); Umpire: Brandon Kevin Brown; Replay Assistant: Karlton Derrick.

### **SAINTS** pronunciations

CB Paulson Adebo (uh-DEE-boh)
DB Ugo Amadi (ooh-go ah-MAH-dee)
LB Zack Baun (BAWN)
DT Brons Proces (bark) DT Bryan Bresee (bruh-ZEE)
WR Marquez Callaway (mar-QWEZ)
LB Demario Davis (duh-MAR-ee-oh)
K Blake Grupe (GROOP-ee) QB Jake Haener (HAY-ner) RB Alvin Kamara (Kuh-MAIR-Uh) QB Jane Hasha. (Kuh-MAIR-Un)
DE Tanoh Koassagnon (Tawn-oh/Pass-en-yoh)
S Tyrann Mathieu (Ty-ren / MATH-you)

TE Foster Moreau (Muh-ROH)
WR Chris Olave (O-LAH-vay)
G/T Andrus Peat (ANN-druss / PEET)
T Ryan Ramczyk (Ram-check)
C/G Cesar Ruiz (Caesar Roo-ease)
DT Khalen Saunders (KAWL-en)
LB Nephi Sewell (NEE-fy/SOO-uhl)
WR Paebid Shabed WR Rashid Shaheed (rah-SHEED / shah-HEED) CB Alontae Taylor (uh-LAWN-tay)
CB Isaac Yiadom (YEAH-dumm)

		SAIN	W .	r 🧢 опеих	U	
WR	22	RASHID SHAHEED	17	A.T. Perry		
LT	75	ANDRUS PEAT	70	Trevor Penning	67	Landon Young
LG	74	JAMES HURST				
С	78	ERIK McCOY	73	Max Garcia		
RG	51	CESAR RUIZ				
RT	71	RYAN RAMCZYK	67	Landon Young		
TE	83	JUWAN JOHNSON	87	Foster Moreau	80	Jimmy Graham
WR	12	CHRIS OLAVE	18	Keith Kirkwood	5	Lynn Bowden Jr
QB	4	DEREK CARR	2	Jameis Winston	7	Taysom Hill
					3	Jake Haener
RB	41	ALVIN KAMARA	21	Jamaal Williams	25	Kendre Miller
FB	46	ADAM PRENTICE				

				<b>rs</b> defens	e	
NT	97	DEXTER LAWRENCE II	93	Rakeem Nuñez-Roches	95	Jordon Riley
DT	91	A'SHAWN ROBINSON	98	D.J. Davidson		
DE	51	AZEEZ OJULARI	55	Jihad Ward	48	Benton Whitley
RUSI	H 5	KAYVONTHIBODEAUX	45	Boogie Basham		
MLB	58	BOBBY OKEREKE	52	Carter Coughlin		
WILL	.41	MICAH MCFADDEN	19	Isaiah Simmons	47	Cam Brown
LCB	22	ADOREE' JACKSON	44	Nick McCloud	37	Tre Hawkins III
RCB	25	DEONTE BANKS	28	Cor'Dale Flott		
NCB	28	COR'DALE FLOTT	30	Darnay Holmes	44	Nick McCloud
SS	27	JASON PINNOCK	24	Dane Belton	21	Bobby McCain
FS	29	XAVIER MCKINNEY	39	Gervarrius Owens		

### **SAINTS** specialists

•	39	LOU HEDLEY
(	19	<b>BLAKE GRUPE</b>
(0	19	BI AKE GRUPE

**BLAKE GRUPE** 

LS 49 ZACH WOOD н 39 LOU HEDLEY

PR 22 RASHID SHAHEED

KR 22 RASHID SHAHEED

Underlined = Rookie

No.	Name	Pos
0	Ugo Amadi	\$
1	ALONTAE TAYLOR	CI
2	JAMEIS WINSTON	QE
3	JAKE HAENER	QE
4	DEREK CARR	
5	LYNN BOWDEN JR	WF
7	TAYSOM HILL	QE
11	CAMERON DANTZLER SR	DE
12	CHRIS OLAVE	WI
17	A.T. PERRY	WF
18	KEITH KIRKWOOD	WF
19	BLAKE GRUPE	
20	PETE WERNER	LE
21	JAMAAL WILLIAMS	
22	RASHID SHAHEED W	R/R
24	JOHNATHAN ABRAM	\$
25	KENDRE MILLER	RE
27	ISAAC YIADOM	CI
28	LONNIE JOHNSON JR	
29	PAULSON ADEBO	CI
31	JORDAN HOWDEN	DE
32	TYRANN MATHIEU	\$
39	LOU HEDLEY	1
41	ALVIN KAMARA	RI
42	TY SUMMERS	LE
45	NEPHI SEWELL	
46	ADAM PRENTICE	FE
48	J.T. GRAY	DE
49	ZACH WOOD	
51	CESAR RUIZ	. C/0
52	D'MARCO JACKSON	LE
53	ZACK BAUN	
54	P.J. MUSTIPHER	
55	ISAIAH FOSKEY	DI
56	DEMARIO DAVIS	
59	MONTY RICE	LE
67	LANDON YOUNG	
70	TREVOR PENNING	
71	RYAN RAMCZYK	
73	Max Garcia	0
74	JAMES HURST	O
75	ANDRUS PEAT	G/
78	ERIK McCoy	. C/0
80	JIMMY GRAHAM	
83	JUWAN JOHNSON	
87	FOSTER MOREAU	TI
90	BRYAN BRESEE	
91	KYLE PHILLIPS	DI
92	TANOH KPASSAGNON	
93	NATHAN SHEPHERD	
94	CAMERON JORDAN	
96	CARL GRANDERSON	
99	KHALEN SAUNDERS	D
10	MARQUEZ CALLAWAY	\^/
10 26	MARQUEZ CALLAWAY	
26 30	JAMES ROBINSON	
33	FAION HICKS	
38	SHEMAR JEAN-CHARLES	
57	NIKO LALOS	
57 58	ANFERNEE ORJI	
58 62	TOMMY KRAEMER	
υZ	I OWINIT INKAEWEK	🕻

MARK EVANS II......

JOHN PENISINI ..... NT

CAMERON ERVING.....T

JONTRE KIRKLIN . . . . . . . . . WR

MICHAEL JACOBSON . . . . . TE

SHAQ DAVIS.....WR

TOMMY HUDSON . . . . . TE

JACK HEFLIN . . . . . . . . . DT

76

77

89

Cruse (22); Down Judge: Mike Carr (63); Line Judge: Thomas Eaton (87); Field Judge: Sean Petty (28); Side Judge: Eugene Hall (103); Back Judge: Martin Hankins (133); Replay Official:

#### New York GIANTS

No.	Name Pos.
25	BANKS, DEONTE
26	BARKLEY, SAQUON RB
45	BASHAM, BOOGIE OLB
82	BELLINGER, DANIEL TE
24	BELTON, DANE
68	Bredeson, Ben G
31	BREIDA, MATT RB
47	Brown, Cam ILB
46	BULLOCK, RANDY K
83	CAGER, LAWRENCE TE
0	CAMPBELL, PARRISWR
35	CORBIN, JASHAUN RB
52	COUGHLIN, CARTERILB
98	DAVIDSON, D.J DL
15	DEVITO, TOMMY QB
28	FLOTT, COR'DALE CB
6	GILLAN, JAMIE
64	GLOWINSKI, MARK G
20	GRAY, ERIC RB
65	HARLOW, SEAN C
37	HAWKINS III, TRE CB
18	Hodgins, IsaiahWR
30	HOLMES, DARNAY
13	HYATT, JALINWR
22	JACKSON, ADOREE'CB
59	KREITER, CASEY LS
97	LAWRENCE II, DEXTER DL
21	McCain, BobbyS
44	McCLOUD, NICKCB
41	McFadden, MicahILB
60	McKethan, Marcus OL
29	McKinney, XavierS
73	NEAL, EVAN
93	NUÑEZ-ROCHES, RAKEEM DL
51	OJULARI, AZEEZ OLB
58	OKEREKE, BOBBYILB
80	OLSZEWSKI, GUNNERWR
39	OWENS, GERVARRIUSS
79	PHILLIPS, TYRE G
27	PINNOCK, JASONS
67	Pugh, Justin G
95	RILEY, JORDON DT
91	ROBINSON, A'SHAWN DL
17	ROBINSON, WAN'DALE WR
61	SCHMITZ JR., JOHN MICHAEL C
3	SHEPARD, STERLING WR
19	SIMMONS, ISAIAH S/ILB
86	SLAYTON, DARIUSWR
2	TAYLOR, TYROD QB
5	THIBODEAUX, KAYVONOLB
78	THOMAS, ANDREWT
55	WARD, JIHAD OLB
48	WHITLEY, BENTONOLB

	GIANTS PRACTICE SQUAD
90	ANDERSON, RYDER D
9	BARKLEY, MATT Q
43	BEAVERS, DARRIANIL
72	CAJUSTE, YODNY
87	DRUMMOND, DYLANW
49	Fox, TomonOL
38	HAYES, KALEB D
88	HOUSTON, DENNISW
34	JACKSON, DEONR
84	JACKSON, TYREE T
54	JOHNSON, DYONTAE IL
49	JONES, RYAN T
62	MAYFIELD, JALEN
77	MILES, JOSHUA

THOMAS-OLIVER III, STANTLEY . CB

### **NEW YORK GIANTS**

No.	Name	Pos.	Ht.	Wt.	Age	Ехр.	College	H.S. Hometown
0	Parris Campbell	WR	6-1	205	26	5	Ohio State	Akron, Ohio
2	Tyrod Taylor	QB	6-1	217	34	13	Virginia Tech	Hampton, Va.
3	Sterling Shepard	WR	5-10	198	30	8	Oklahoma	Oklahoma City, Okla.
5	Kayvon Thibodeaux	OLB	6-5	258	23	2	Oregon South Cent	ral Los Angeles, Calif.
6	Jamie Gillan	P	6-1	207	26	5	Arkansas-Pine Bluff	Leonardtown, Md.
13	Jalin Hyatt	WR	6-0	185	22	R	Tennessee	Irmo, S.C.
15	Tommy DeVito	QB	6-2	210	25	R	Illinois	Cedar Grove, N.J.
17	Wan'Dale Robinson	WR	5-8	185	22	2	Kentucky	Frankfort, Ky.
18	Isaiah Hodgins	WR	6-3	200	25	3	Oregon State	San Jose, Calif.
19	Isaiah Simmons	S/ILB	6-4	238	25	4	Clemson	Olathe, Kan.
20	Eric Gray	RB	5-10	211	24	R	Oklahoma	Memphis, Tenn.
21	Bobby McCain	s	5-9	196	30	9	Memphis	Sylacauga, Ala.
22	Adoree' Jackson	СВ	5-11	185	28	7	USC	Belleville, III.
24	Dane Belton	S	6-1	190	23	2	Iowa	Tampa, Fla.
25	Deonte Banks	СВ	6-2	200	22	R	Maryland	Baltimore, Md.
26	Saguon Barkley	RB	6-0	232	26	6	Penn State	Coplay, Pa.
27	Jason Pinnock	s	6-0	200	24	3	Pittsburgh	Windsor, Conn.
28	Cor'Dale Flott	СВ	6-2	175	22	2	LSU	Saraland, Ala.
29	Xavier McKinney	S	6-0	201	24	4	Alabama	Roswell, Ga.
30	Darnay Holmes	СВ	5-10	195	25	4	UCLA	Pasadena, Calif.
31	Matt Breida	RB	5-10	195	28	7	Georgia Southern	Brooksville, Fla.
35	Jashaun Corbin	RB	5-11	200	23	1	Florida State	Rockledge, Fla.
37	Tre Hawkins III	СВ	6-3	195	23	R	Old Dominion	Temple, Texas
39	Gervarrius Owens	S	6-0	200	24	R	Houston	Moore, Okla.
41	Micah McFadden	ILB	6-2	232	23	2	Indiana	Tampa, Fla.
44	Nick McCloud	СВ	6-0	193	25	3	Notre Dame	Rock Hill, S.C.
45	Boogie Basham	OLB	6-3	274	26	3	Wake Forest	Roanoke, Va.
46	Randy Bullock	K	5-9	210	34	11	Texas A&M	Klein, Texas
47	Cam Brown	ILB	6-5	235	25	4	Penn State	Burtonsville, Md.
48	Benton Whitley	OLB	6-3	260	24	2	Holy Cross	Springfield, Mass.
51	Azeez Ojulari	OLB	6-3	240	23	3	Georgia	Austell, Ga.
52	Carter Coughlin	ILB	6-3	240	26	4	Minnesota	Eden Prairie, Minn.
55	Jihad Ward	OLB	6-5	285	29	8	Illinois	Philadelphia, Pa.
58	Bobby Okereke	ILB	6-2	235	27	5	Stanford	Santa Ana, Calif.
59	Casey Kreiter	LS	6-1	250	33	8	lowa	DeWitt, Iowa
60	Marcus McKethan	OL	6-7	335	23	2	North Carolina	Barnwell, S.C.
61	John Michael Schmitz Jr.		6-4	320	24	R	Minnesota	Flossmoor, III.
64	Mark Glowinski	G	6-4	310	31	9	West Virginia	Wilkes-Barre, Pa.
65	Sean Harlow	С	6-4	298	28	3	Oregon State	San Clemente, Calif.
67	Justin Pugh	G	6-5	311	33	11	Syracuse	Holland, Pa.
68	Ben Bredeson	G	6-5	310	25	4	Michigan	Hartland, Wisc.
73	Evan Neal	T	6-7	340	23	2	Alabama	Okeechobee, Fla.
78	Andrew Thomas	T	6-5	315	24	4	Georgia	Lithonia, Ga.
79	Tyre Phillips	G	6-5	325	26	4	Mississippi State	Grenada, Miss.
80	Gunner Olszewski	WR	6-0	190	27	5	Bemidji State	Alvin, Texas
82	Daniel Bellinger	TE	6-6	255	23	2	San Diego State	Las Vegas, Nev.
83	Lawrence Cager	TE	6-5	220	26	3	Georgia	Baltimore, Md.
86	Darius Slayton	WR	6-1	198	26	5	Auburn	Norcross, Ga.
91	A'Shawn Robinson	DL	6-4	330	28	8	Alabama	Fort Worth, Texas
93	Rakeem Nuñez-Roches		6-2	305	30	9	Southern Miss	Phenix City, Ala.
95	Jordon Riley	DT	6-5	315	25	R	Oregon	New Bern, N.C.
97	•		6-4	340	26	5	Clemson	Wake Forest, N.C.
	Dexter Lawrence II	υL	0-4					
98	Dexter Lawrence II  D.J. Davidson	DL DL	6-5	320	24	2	Arizona State	Mesa, Ariz.

#### New Orleans Saints

No.	Name	Pos.	Ht.	Wt.	Age	Ехр.	College	H.S. Hometown
0	Ugo Amadi	S .	5-9	201	26	5	Oregon	Nashville, Tenn.
1	Alontae Taylor	СВ	6-1	199	25	2	Tennessee	Manchester, Tenn.
2	Jameis Winston	QB	6-4	231	29	9	Florida State	Hueytown, Ala.
3	Jake Haener	QB	6-1	200	24	R	Fresno State	Danville, Calif.
4	Derek Carr	QB	6-3	215	32	10	Fresno State	Bakersfield, Calif.
5	Lynn Bowden Jr.	WR	6-1	204	26	3	Kentucky	Warren, Ohio
7	Taysom Hill	QB	6-2	221	33	7	Brigham Young	Pocatello, Idaho
11	Cameron Dantzler Sr.		6-2	188	25	4	Mississippi State	Hammond, La.
12	Chris Olave	WR	6-0	187	23	2	Ohio State	San Marcos, Calif.
17	A.T. Perry	WR	6-5	205	24	R	Wake Forest	Lake Worth, Fla.
18	Keith Kirkwood	WR	6-3	210	28	4	Temple N	eptune Township, N.J.
19	Blake Grupe	K	5-7	156	25	R	Notre Dame	Sedalia, Mo.
20	Pete Werner	LB	6-3	242	25	3	Ohio State	Indianapolis, Ind.
21	Jamaal Williams	RB	6-0	224	28	7	Brigham Young	Fontana, Calif.
22	Rashid Shaheed	WR/RS	6-0	180	25	2	Weber State	San Diego, Calif.
24	Johnathan Abram	s	6-0	205	27	5	Mississippi State	Columbia, Miss.
25	Kendre Miller	RB	6-0	220	21	R	TCU Mo	ount Enterprise, Texas
27	Isaac Yiadom	СВ	6-1	188	27	6	Boston College	Worcester, Mass.
28	Lonnie Johnson Jr.	СВ	6-2	213	28	5	Kentucky	Gary, Ind.
29	Paulson Adebo	СВ	6-1	192	24	3	Stanford	Mansfield, Texas
31	Jordan Howden	DB	6-0	209	23	R	Minnesota	San Diego, Calif.
32	Tyrann Mathieu	s	5-9	190	31	11	LSU	New Orleans, La.
39	Lou Hedley	Р	6-4	220	30	R	Miami (Fla.)	Mandurah, Au.
41	Alvin Kamara	RB	5-10	215	28	7	Tennessee	Atlanta, Ga.
42	Ty Summers	LB	6-1	241	27	5	TCU	San Antonio, Texas
45	Nephi Sewell	LB	6-0	228	24	1	Utah	St. George, Utah
46	Adam Prentice	FB	6-0	245	26	3	South Carolina	Clovis, Calif.
48	J.T. Gray	DB	6-0	202	27	6	Mississippi State	Clarksdale, Miss.
49	Zach Wood	LS	6-3	255	30	7	Southern Methodis	t Rowlett, Texas
51	Cesar Ruiz	C/G	6-4	316	24	4	Michigan	Camden, N.J.
52	D'Marco Jackson	LB	6'1	233	25	2	Appalachian State	Spartanburg, S.C.
53	Zack Baun	LB	6-3	225	26	4	Wisconsin	Brown Deer, Wis.
54	P.J. Mustipher	DT	6-4	315	24	R	Penn State	Owings Mills, Md.
55	Isaiah Foskey	DE	6-5	265	23	R	Notre Dame	Concord, Calif.
56	Demario Davis	LB	6-2	248	34	12	Arkansas State	Brandon, Miss.
59	Monty Rice	LB	6-0	233	24	3	Georgia	Huntsville, Ala.
67	Landon Young	Т	6-7	321	26	3	Kentucky	Lexington, Ky.
70	Trevor Penning	Т	6-7	325	24	2	Northern Iowa	Mason City, Iowa
71	Ryan Ramczyk	Т	6-6	314	29	7	Wisconsin	Stevens Point, Wis.
73	Max Garcia	G	6-4	309	32	9	Florida	Norcross, Ga.
74	James Hurst	OL	6-5	310	32	10	North Carolina	Plainfield, Ind.
75	Andrus Peat	G/T	6-7	316	30	9	Stanford	Tempe, Ariz.
78	Erik McCoy	C/G	6-4	303	26	5	Texas A&M	Lufkin, Texas
80	Jimmy Graham	TE	6-7	265	37	13	Miami (Fla.)	Goldsboro, N.C.
83	Juwan Johnson	TE	6-4	231	27	4	Oregon	Glassboro, N.J.
87	Foster Moreau	TE	6-4	250	26	5	LSU	New Orleans, La.
90	Bryan Bresee	DT	6-5	305	22	R	Clemson	Damascus, Md.
91	Kyle Phillips	DE	6-4	277	26	4	Tennessee	Nashville, Tenn.
92	Tanoh Kpassagnon	DE	6-7	289	29	7	Villanova	Ambler, Pa.
93	Nathan Shepherd	DT	6-4	315	30	6	Fort Hays State	Ajax, Ontario, Canada
94	Cameron Jordan	DE	6-4	287	34	13	California	Chandler, Ariz.
96	Carl Granderson	DE	6-5	261	26	5	Wyoming	Sacramento, Calif.
99	Khalen Saunders	DT	6-0	324	27	5	Western Illinois	St. Louis, Mo.

Assistant Coaches: Mike Kafka (Offensive Coordinator), Don "Wink" Martindale (Defensive Coordinator), Thomas McGaughey (Special Teams Coordinator), Mike Adams (Assistant Special Teams), Angela Baker (Offensive Assistant), Andy Bischoff (Tight Ends), Ben Burress (Defensive Assistant), Bryan Cox (Assistant Defensive Line), Christian Daboll (Offensive Assistant), John Egorugwu (Inside Linebackers), Mike Groh (Wide Receivers), Jerome Henderson (Defensive Backs), Bobby Johnson (Offensive Line), Christian Jones (Assistant Quarterbacks), Cade Knox (Offensive Assistant/Game Manager), Jeff Nixon (Running Backs), Andre Patterson (Defensive Line), Chris Smith (Assistant 

#### • HEAD COACH: DENNIS ALLEN

Assistant Coaches: Clancy Barone (Tight Ends), Bob Bicknell (Senior Offensive Assistant), Kodi Burns (Wide Receivers), Kevin Carberry (Assistant Offensive Line), Pete Carmichael (Offensive Coordinator), Ronald Curry (Passing Game Coordinator/Quarterbacks), Jahri Evans (Offensive Assistant), Phil Galiano (Assistant Special Teams), Matt Giordano (Defensive Assistant), Peter Giunta (Senior Defensive Assistant), Todd Grantham (Defensive Line), Adam Gristick (Defensive Assistant), Michael Hodges (Linebackers), Doug Marrone (Offensive Line), Mike Martinez (Assistant to the Head Coach), **Kevin Petry** (Offensive Assistant), **Darren Rizzi** (Assistant Head Coach/Special Teams Coordinator), **Marcus Robertson** (Secondary), **Joel Thomas** (Running Backs), **Jordan Traylor** (Offensive Assistant), **D.J. Williams** (Offensive Assistant), **Joe Woods** (Defensive Coordinator), **Brian Young** (Pass Rush Specialist).

#### **New Orleans Saints**

No.	NAME	Pos
24	ABRAM, JOHNATHAN	
29	ADEBO, PAULSON	C
0	<b>A</b> MADI, <b>U</b> GO	
53	Baun, Zack	
5	BOWDEN JR., LYNN	. W
90	Bresee, Bryan	D
4	CARR, DEREK	
11	DANTZLER SR., CAMERON	
56	Davis, DEMARIO	
55	FOSKEY, ISAIAH	
73	GARCIA, MAX	
30	GRAHAM, JIMMY	
96	GRANDERSON, CARL	
18	Gray, J.T	
19	GRUPE, BLAKE	
3	Haener, Jake	
39	HEDLEY, LOU	. •
7	HILL, TAYSOM	
31	HOWDEN, JORDAN	. Q
74	Hurst, James	
52	Jackson, D'Marco	
33	JOHNSON, JUWAN	
28	JOHNSON JR., LONNIE	
94	JORDAN, CAMERON	
11	KAMARA, ALVIN	
18	KIRKWOOD, KEITH	
92		
32 32	KPASSAGNON, TANOH	υ
78	MATHIEU, TYRANN	
78 25	McCoy, Erik	
	MILLER, KENDRE	
37	MOREAU, FOSTER	
54	Mustipher, P.J	
12	OLAVE, CHRIS	. w
75	PEAT, ANDRUS	
70	PENNING, TREVOR	
17	PERRY, A.T	
91	PHILLIPS, KYLE	D
16	PRENTICE, ADAM	F
71	RAMCZYK, RYAN	
59	RICE, MONTY	L
51	Ruiz, Cesar	
99	SAUNDERS, KHALEN	
15	SEWELL, NEPHI	L
22	SHAHEED, RASHID W	/R/R
93	SHEPHERD, NATHAN	
12	SUMMERS, TY	L
1	TAYLOR, ALONTAE	C
20	WERNER, PETE	
21	WILLIAMS, JAMAAL	
2	WINSTON, JAMEIS	
19	Wood, Zach	
27	YIADOM, ISAAC	C
67	Young, Landon	



SAINTS PRACTICE SQUAD	
Callaway, Marquez	١
Davis, Shaq	١

88	DAVIS, SHAQWR
77	ERVING, CAMERON T
68	EVANS II, MARK OL
95	HEFLIN, JACKDT
30	HICKS, FAION DB
89	Hudson, Tommy TE
86	JACOBSON, MICHAEL TE
38	JEAN-CHARLES, SHEMARDB
85	KIRKLIN, JONTREWR
62	KRAEMER, TOMMY G
57	Lalos, Niko DE
33	Mims, Jordan RB
58	Orji, AnferneeLB
76	PENISINI, JOHN NT
26	ROBINSON, JAMES RB

### **National Football League Game Summary**

NFL Copyright © 2023 by The National Football League. All rights reserved. This summary and play-by-play is for the express purpose of assisting media in their coverage of the game; any other use of this material is prohibited without the written permission of the National Football League.

coverage of the game; any other use of this material is prohibited without the written permission of the National Football League. Start Time: 12:02 PM CST Date: Sunday, 12/17/2023 **New York Giants at New Orleans Saints** at Caesars Superdome, New Orleans, LA Game Day Weather -Temp: 56° F (13.3° C) Humidity: 80%, Wind: NNW 11 mph Game Weather: Cloudy Closed Stadium on UBU Speed Series S5 Turf Outdoor Weather: Cloudy Officials -Referee: Cheffers, Carl (51) Umpire: Cruse, Brandon (22) Down Judge: Carr, Mike (63) Field Judge: Petty, Sean (28) Side Judge: Hall, Eugene (103) Line Judge: Eaton, Thomas (87) Back Judge: Hankins, Martin (133) Replay Official: Brown, Kevin (0) Lineups **New York Giants New Orleans Saints** Offense Offense Defense Defense WR 13 J.Hvatt 97 D.Lawrence 87 F.Moreau 96 C.Granderson TE 5 L.Bowden WR 17 W.Robinson 91 As.Robinson WR 99 K.Saunders 78 A.Thomas 75 A.Peat 93 N.Shepherd ΙT 51 A.Ojulari IT **RUSH** 74 J.Hurst 94 C.Jordan 67 J.Pugh 5 K.Thibodeaux DF 61 J.Schmitz MI B 58 B.Okereke 78 E.McCoy 56 D.Davis RG 68 B.Bredeson WILL 41 M.McFadden 20 P.Werner RG 51 C.Ruiz LB RT 79 T.Phillips I CB 22 A.Jackson RT 67 L.Young 31 J.Howden 25 D.Banks 82 D.Bellinger RCB WR 18 K.Kirkwood CB 27 I.Yiadom 86 D.Slayton NB 28 C.Flott WR 17 A.Perry CB 29 P.Adebo QB 15 T.DeVito SS 27 J.Pinnock QB 4 D.Carr NB 1 A.Taylor RB 26 S.Barkley RB 21 J.Williams FS 32 T.Mathieu FS 29 X.McKinney **Substitutions Substitutions** QB 2 T.Taylor, WR 3 S.Shepard, P 6 J.Gillan, TE 12 D.Waller, WR 18 S 0 U.Amadi, QB 7 T.Hill, WR 10 M.Callaway, K 19 B.Grupe, WR/RS 22 I.Hodgins, S/LB 19 I.Simmons, RB 20 E.Gray, S 24 D.Belton, CB 30 D.Holmes, R.Shaheed, S 24 J.Abram, CB 28 L.Johnson, P 39 L.Hedley, RB 41 A.Kamara, RB 31 M.Breida, CB 37 T.Hawkins, CB 44 N.McCloud, K 46 R.Bullock, ILB 47 LB 42 T.Summers, LB 45 N.Sewell, FB 46 A.Prentice, DB 48 J.Gray, LS 49 C.Brown, LB 48 B.Whitley, ILB 52 C.Coughlin, OLB 55 J.Ward, LS 59 C.Kreiter, Z.Wood, LB 52 D.Jackson, LB 53 Z.Baun, DT 54 P.Mustipher, OT 70 T.Penning, OL 60 M.McKethan, G 64 M.Glowinski, OL 65 S.Harlow, WR 80 G.Olszewski, TE G 73 M.Garcia, TE 80 J.Graham, TE 83 J.Johnson, DT 90 B.Bresee, DE 91 83 L.Cager, DL 93 R.Nunez-Roches, DL 95 J.Riley, DL 98 D.Davidson K.Phillips, DE 92 T.Kpassagnon Did Not Play Did Not Play — QB 2 J.Winston, G 77 C.Erving Not Active Not Active QB 3 J.Haener, CB 11 C.Dantzler, WR 12 C.Olave, RB 25 K.Miller, DE 55 WR 0 P.Campbell, RB 35 J.Corbin, S 39 G.Owens, OLB 45 C.Basham, T 73 I.Foskey, OLB 59 M.Rice, T 71 R.Ramczyk F.Neal Field Goals (made () & missed) \_ (50)R.Bullock (56)**B.Grupe** J.Gillan (40)2 3 OT **Total** 1 4 3 3 0 0 0 VISITOR: New York Giants 6 7 0 10 7 0 24 HOME: **New Orleans Saints Scoring Plays** Time Play Description (Extra Point) (Drive Info) Visitor **Team** Qtr Home 10:00 R.Bullock 56 yd. Field Goal (9-37, 5:00) 3 Giants 1 0 3 7 Saints 1 0:29 K.Kirkwood 7 yd. pass from D.Carr (B.Grupe kick) (11-68, 6:35) Giants 2 0:00 J.Gillan 40 yd. Field Goal (13-39, 2:55) 6 7 3 8:39 J.Johnson 23 yd. pass from D.Carr (B.Grupe kick) (10-68, 6:21) 6 Saints 14 Saints 3 4:17 B.Grupe 50 yd. Field Goal (5-25, 2:03) 6 17 Saints 10:47 J.Graham 1 yd. pass from D.Carr (B.Grupe kick) (11-65, 7:02) 6 24

Time: 2:51

Paid Attendance: 70,038

### **Final Individual Statistics**

T.DeVilto		Ne	w Yor	k Gia	nts								New	<i>O</i> rle	ans S	aints			
Sharkley   9 14 1.6 4 9 0 1.4   1.6 3 9 0 1.4	RUSHING			ATT	YDS	AVG		LG	TD	RUSH	IING				ATT	YDS	AVG	LG	TD
Mereidal	T.DeVito			4	36	9.0		14	0	A.Kan	nara				16	66	4.1	15	0
Note   1.00	S.Barkley			9	14	1.6		4	0	J.Willi	ams				8	24	3.0	8	0
Net to the proper passing the p	M.Breida			3	10	3.3		5	0	T.Hill					1	1	1.0	1	. 0
PASSING										D.Carı	r				3	-4	-1.3	-1	. 0
Tuby	Total			16	60	3.8		14	0	Total					28	87	3.1	15	0
T.Taylor	PASSING	ATT	СМР	YDS	SK/YD	TD	LG	IN	RT	PASS	ING		ATT	СМР	YDS	SK/YD	TD	LG IN	RT
Total 38 22 190 7/57 0 33 0 71.2 70.2 10.2 1 1.2 10.2 10.2 10.2 10.2 10.2	T.DeVito	34	20	177	7/57	0	33	0	72.8	D.Carı	r		28	23	218	1/9	3	<b>23</b> 0	134.8
PASS RECEIVING	T.Taylor	4	2	13	0/0	0	8	0	57.3	T.Hill			1	0	0	0/0	0	0 0	39.6
D.Slayton D.Sla	Total	38	22	190	7/57	0	33	0	71.2	Total			29	23	218	1/9	3	23 0	132.5
D.Waller	PASS RECEIVING		TAR	REC	YDS	AVG		LG	TD	PASS	RECE	IVING		TAR	REC	YDS	AVG	LG	TD
M.Robinson	D.Slayton		8	4	63	15.8		33	0	A.Kam	nara			5	5	44	8.8	17	0
E.Gray	D.Waller		6	4	40	10.0		29	0	R.Sha	heed			4	3	36	12.0	19	0
S.Barkley	W.Robinson		4	4	25	6.3		13	0	L.Bow	den			5	3	31	10.3	17	0
D.Bellinger	E.Gray		4	3	6	2.0		3	0	F.Mor	eau			5	3	13	4.3	8	0
M.Breida 3 2 11 5.5 8 0 1.5 1.5 1.5 1.5 1.5 1.5 1.5 1.5 1.5 1.5	S.Barkley		2	2	23	11.5		17	0	J.Johr	son			2	2	38	19.0	23	1
M.Breida 3 2 11 5.5 8 0 1.6	D.Bellinger		2	2	13	6.5		8	0	A.Perr	У			2	2	34	17.0	18	0
LCager 1 1 1 9 9.0 9 0 K.Kirk → 1 1 1 1 7 7.0 7 1 1.Hydt 3 0 0 0.0 0 0 0 T.Hill 1 1 4 4.0 4 0 1 1.Hodgins 1 0 0 0.0 0 0 0 0 0 0 0 0 0 0 0 0 0 0 0	M.Breida		3	2	11	5.5		8	0		•			2	2	9	4.5	8	1
1. Hydtide	L.Cager		1	1	9	9.0		9	0	K.Kirk	wood			1	1	7	7.0	7	1
LHodgins       1       0       0       0       0       0       July 1       July 1       July 2       20       2       0       2       0       0       July 1       July 2       20       2       0       2       0       0       0       1       1       1       2       2.0       2       0       3       3       3       3       3       1       1       1       2       2.0       2       3       3       3       3       3       3       1       2       2.0       2       2       3       3       3       3       3       1       1       2       2.0       2       2       2       3       3       3       3       3       1       3       3       3       1       3       3       1       1       1       2       2.0       2       4       1       3       3       1       1       0 <t< td=""><td>-</td><td></td><td>3</td><td>0</td><td>0</td><td>0.0</td><td></td><td>0</td><td>0</td><td>T.Hill</td><td></td><td></td><td></td><td>1</td><td>1</td><td>4</td><td>4.0</td><td>4</td><td>0</td></t<>	-		3	0	0	0.0		0	0	T.Hill				1	1	4	4.0	4	0
Total 34 22 190 8.6 33 0 Total 28 23 218 9.5 23 3  INTERCEPTIONS NO YDS AVG LG TD Total 0 0 0 0 0 Total 0 0 0 0 0 0 0 0 0 0 0 0 0 0 0 0 0 0 0	•		1	0	0	0.0		0	0		ams			1	1	2	2.0	2	0
Total   0 0 0 0 0 0 0 0 0 0 0 0 0 0 0 0 0 0	Total			22	190				0					28					
PUNTING   NO YDS   AVG   NET   TB   IN20   LG   PUNTING   NO YDS   AVG   NET   TB   IN20   LG	INTERCEPTIONS			NO	YDS	AVG		LG	TD	INTE	RCEP	TIONS			NO	YDS	AVG	LG	TD
1.   1.   1.   1.   1.   1.   1.   1.	Total			0	0	0		0	0	Total					0	0	0	0	0
Total	PUNTING	NO	YDS	AVG	NET	ТВ	I	N20	LG	PUNT	ING		NO	YDS	AVG	NET	ТВ	IN20	LG
Total	J.Gillan	5	238	47.6	40.6	0		1	53	L.Hed	lev		4	167	41.8	38.0	0	2	47
GOIszewski   2   15   7.5   1   13   0     R.Shaheed   3   35   11.7   2   14   0     10   0.0   0   0   0   0   0   0   0   0	Total	5		47.6	40.6	0		1			,		4		41.8	38.0	0	2	47
Total   1	PUNT RETURNS		NO	YDS	AVG	FC		LG	TD	PUNT	RETU	JRNS		NO	YDS	AVG	FC	LG	TD
Total 2 15 7.5 1 13 0 Total 3 35 11.7 2 14 0    KICKOFF RETURNS   NO   YDS   AVG   FC   LG   TD   KICKOFF RETURNS   NO   YDS   AVG   FC   LG   TD	G.Olszewski		2	15	7.5	1		13	0	R.Sha	heed			3	35	11.7	2	14	0
Total 2 15 7.5 1 13 0 Total 3 35 11.7 2 14 0    KICKOFF RETURNS   NO   YDS   AVG   FC   LG   TD   KICKOFF RETURNS   NO   YDS   AVG   FC   LG   TD	[DOWNED]		1	0	0.0	0		0	0										
TOUCHBACK   5	Total		2	15	7.5	1		13	0	Total				3	35	11.7	2	14	0
Total	KICKOFF RETURNS		NO	YDS	AVG	FC		LG	TD	кіск	OFF R	ETURNS		NO	YDS	AVG	FC	LG	TD
New York Giants   FUM LOST   OWN-REC YDS   TD   FORCED   OPP-REC YDS   TD   OUT-BDS	[TOUCHBACK]		5	0	0.0	0		0	0	L.Bow	den			1	18	18.0	0	18	0
New York Giants FUMBLES FUM LOST OWN-REC YDS TD FORCED OPP-REC YDS TD OUT-BDS  Total 0 0 0 0 0 0 0 0 0 0 0 0 0  New Orleans Saints FUMBLES FUM LOST OWN-REC YDS TD FORCED OPP-REC YDS TD OUT-BDS										T.Hill				1	18	18.0	0	18	0
FUMBLES FUM LOST OWN-REC YDS TD FORCED OPP-REC YDS TD OUT-BDS  Total 0 0 0 0 0 0 0 0 0 0 0 0 0  New Orleans Saints FUMBLES FUM LOST OWN-REC YDS TD FORCED OPP-REC YDS TD OUT-BDS	Total		0	0	0.0	0		0	0	Total				2	36	18.0	0	18	0
Total 0 0 0 0 0 0 0 0 0 0 0 0 0 0 0 0 0 New Orleans Saints FUMBLES FUM LOST OWN-REC YDS TD FORCED OPP-REC YDS TD OUT-BDS		iants			FUM		-	014	VN DEC	VDC	TD	FORCER	ODD	DEC	VDC	TD	OUT	BDC	
New Orleans Saints FUMBLES FUM LOST OWN-REC YDS TD FORCED OPP-REC YDS TD OUT-BDS								UV					UPP				JUI		
FUMBLES FUM LOST OWN-REC YDS TD FORCED OPP-REC YDS TD OUT-BDS					C	,	U		U	U	U	U		U	U	U		U	
Total 0 0 0 0 0 0 0 0 0		s Saints	•		FUM	LOS	ST.	ov	VN-REC	YDS	TD	FORCED	ОРР	-REC	YDS	TD	OUT	-BDS	
	 Total				C	)	0		0	0	0	0		0	0	0		0	

### **Final Team Statistics**

	Visitor Giants	Home Saints
TOTAL FIRST DOWNS	12	20
By Rushing	3	7
By Passing	7	11
By Penalty	2	2
THIRD DOWN EFFICIENCY	2-16-12.5%	6-12-50.0%
FOURTH DOWN EFFICIENCY	3-5-60.0%	0-0-0.0%
TOTAL NET YARDS	193	296
Total Offensive Plays (inc. times thrown passing)	61	58
Average gain per offensive play	3.2	5.1
NET YARDS RUSHING	60	87
Total Rushing Plays	16	28
Average gain per rushing play	3.8	3.1
Tackles for a loss-number and yards	1-2	1-1
NET YARDS PASSING	133	209
Times thrown - yards lost attempting to pass	7-57	1-9
Gross yards passing	190	218
PASS ATTEMPTS-COMPLETIONS-HAD INTERCEPTED	38-22-0	29-23-0
Avg gain per pass play (inc.# thrown passing)	3.0	7.0
KICKOFFS Number-In End Zone-Touchbacks	2-0-0	5-5-5
PUNTS Number and Average	5-47.6	4-41.8
Had Blocked	0	0
FGs - PATs Had Blocked	0-0	0-0
Net Punting Average	40.6	38.0
TOTAL RETURN YARDAGE (Not Including Kickoffs)	15	35
No. and Yards Punt Returns	2-15	3-35
No. and Yards Kickoff Returns	0-0	2-36
No. and Yards Interception Returns	0-0	0-0
PENALTIES Number and Yards	5-32	6-58
FUMBLES Number and Lost	0-0	0-0
TOUCHDOWNS	0	3
Rushing	0	0
Passing	0	3
EXTRA POINTS Made-Attempts	0-0	3-3
Kicking Made-Attempts	0-0	3-3
FIELD GOALS Made-Attempts	2-2	1-1
RED ZONE EFFICIENCY	0-0-0%	2-2-100%
GOAL TO GO EFFICIENCY	0-0-0%	1-1-100%
SAFETIES	0	0
FINAL SCORE	6	24
TIME OF POSSESSION	26:33	33:27

### **Ball Possession And Drive Chart**

lew			

#	Time Recd	Time Lost		How Ball Obtained	Drive Began	# Play	Yds Gain	Yds Pen	Net Yds	1st Down	Last Scrm	How Given Up
1	15:00	10:00	5:00	Kickoff	NYG 25	9	31	6	37	2	NO 38	Field Goal
2	8:31	7:04		Punt	NYG 32	3	-3	0	-3	0	NYG 29	Punt
3	0:29	14:08		Kickoff	NYG 25	3	-10	0	-10	0	NYG 15	Punt
4	10:25	5:28	4:57	Punt	NYG 10	9	45	0	45	3	NO 45	Punt
5	2:55	0:00	2:55	Punt	NYG 40	13	36	3	39	3	NO 21	Field Goal
6	8:39	6:20	2:19	Kickoff	NYG 25	3	3	-10	-7	0	NYG 18	Punt
7	4:17	2:49		Kickoff	NYG 25	3	-1	0	-1	0	NYG 24	Punt
8	10:47	6:48		Kickoff	NYG 25	9	31	0	31	2	NO 44	Downs
9	5:03	1:56	3:07	Punt	NYG 8	11	61	0	61	2	NO 31	Downs

(215) Average NYG 24

New	Orla	anc	Cai	ntc

		ins sam										
#	Time Recd	Time Lost		How Ball Obtained	Drive Began	# Play	Yds Gain	Yds Pen	Net Yds	1st Down	Last Scrm	How Given Up
1	10:00	8:31	1:29	Kickoff	NO 20	3	7	0	7	0	NO 27	Punt
2	7:04	0:29	6:35	Punt	NO 32	11	68	0	68	5	* NYG 7	Touchdown
3	14:08	10:25	3:43	Punt	NO 32	5	13	0	13	1	NO 45	Punt
4	5:28	2:55	2:33	Punt	NO 14	6	24	-12	12	1	NO 26	Punt
5	15:00	8:39	6:21	Kickoff	NO 32	10	78	-10	68	5	NYG 23	Touchdown
6	6:20	4:17	2:03	Punt	NO 43	5	25	0	25	1	NYG 32	Field Goal
7	2:49	10:47		Punt	NO 35	11	70	-5	65	6	* NYG 1	Touchdown
8	6:48	5:03	1:45	Downs	NO 45	5	15	0	15	1	NYG 40	Punt
9	1:56	0:00	1:56	Downs	NO 32	3	-4	0	-4	0	NO 30	End of Game

(285) Average NO 32

<sup>\*</sup> inside opponent's 20

Time of	Possession by Quarter	1st	2nd	3rd	4th	ОТ	Total
Visitor	New York Giants	6:56	8:44	3:47	7:06		26:33
Home	New Orleans Saints	8:04	6:16	11:13	7:54		33:27

**Kickoff Drive No.-Start Average** Giants: 5 - NYG 25 Saints: 2 - NO 26

### **Final Defensive Statistics**

<b>New York Giants</b>			R	egular	Defens	ive P	lays					S	Special '	Team	ıs			Misc		
	TKL	AST	СОМВ	SK	/ YDS	TFL	Q	IN	PD	FF	FR	TKL	AST	FF	FR	BL	TKL	AST	FF	FR
J.Pinnock	7	1	8	1	9	1	. 1	0	0	0	0	0	0	0	0	0	0	0	0	0
As.Robinson	7	1	8	0	0	0	0	0	0	0	0	0	0	0	0	0	0	0	0	0
M.McFadden	5	1	6	0	0	1	. 0	0	0	0	0	0	0	0	0	0	0	0	0	0
A.Jackson	3	2	5	0	0	0	0	0	0	0	0	0	0	0	0	0	0	0	0	0
X.McKinney	3	1	4	0	0	0	0	0	0	0	0	0	0	0	0	0	0	0	0	0
R.Nunez-Roches	1	3	4	0	0	0	0	0	0	0	0	0	0	0	0	0	0	0	0	0
D.Banks	3	0	3	0	0	0	0	0	0	0	0	0	0	0	0	0	0	0	0	0
B.Okereke	2	1	3	0	0	0	1	0	0	0	0	0	0	0	0	0	0	0	0	0
C.Flott	2	1	3	0	0	0	0	0	0	0	0	0	0	0	0	0	0	0	0	0
A.Ojulari	2	1	3	0	0	0	0	0	0	0	0	0	0	0	0	0	0	0	0	0
D.Lawrence	1	1	2	0	0	0	0	0	0	0	0	0	0	0	0	0	0	0	0	0
J.Riley	1	1	2	0	0	0	0	0	0	0	0	0	0	0	0	0	0	0	0	0
I.Simmons	0	2	2	0	0	0	0	0	0	0	0	1	0	0	0	0	0	0	0	0
K.Thibodeaux	1	0	1	0	0	0	0	0	0	0	0	0	0	0	0	0	0	0	0	0
D.Belton	1	0	1	0	0	0	0	0	0	0	0	0	0	0	0	0	0	0	0	0
C.Coughlin	0	0	0	0	0	0	0	0	0	0	0	2	0	0	0	0	0	0	0	0
M.Breida	0	0	0	0	0	0	0	0	0	0	0	1	0	0	0	0	0	0	0	0
C.Kreiter	0	0	0	0	0	0	0	0	0	0	0	1	0	0	0	0	0	0	0	0
D.Bellinger	0	0	0	0	0	0	0	0	0	0	0	0	1	0	0	0	0	0	0	0
Total	39	16	55	1	9	2	2	0	0	0	0	5	1	0	0	0	0	0	0	0

TKL = Tackle AST = Assist COMB = Combined QH=QB Hit IN = Interception PD = Pass Defense FF = Forced Fumble FR = Fumble Recovery

<b>New Orleans Saints</b>		Regular Defensive Plays											Special Teams					Misc				
	TKL	AST	СОМВ	SK	/ YDS	TFL	QH	IN	PD	FF	FR	TKL	AST	FF	FR	BL	TKL	AST	FF	FR		
D.Davis	8	2	10	1	8	2	1	0	0	0	0	0	0	0	0	0	0	0	0	0		
T.Kpassagnon	5	1	6	3	20	3	4	0	0	0	0	0	0	0	0	0	0	0	0	0		
A.Taylor	4	2	6	0	0	1	0	0	0	0	0	0	0	0	0	0	0	0	0	0		
P.Werner	3	3	6	0	0	0	0	0	0	0	0	0	0	0	0	0	0	0	0	0		
J.Howden	3	1	4	0	0	0	0	0	0	0	0	0	0	0	0	0	0	0	0	0		
N.Shepherd	3	0	3	0	0	0	0	0	0	0	0	0	0	0	0	0	0	0	0	0		
T.Mathieu	3	0	3	0	0	0	0	0	0	0	0	0	0	0	0	0	0	0	0	0		
B.Bresee	2	1	3	2	21	2	2	0	0	0	0	0	0	0	0	0	0	0	0	0		
C.Granderson	2	1	3	1	8	1	1	0	0	0	0	0	0	0	0	0	0	0	0	0		
I.Yiadom	2	1	3	0	0	0	0	0	3	0	0	0	0	0	0	0	0	0	0	0		
K.Saunders	2	1	3	0	0	0	0	0	1	0	0	0	0	0	0	0	0	0	0	0		
P.Adebo	2	0	2	0	0	0	0	0	1	0	0	0	0	0	0	0	0	0	0	0		
Z.Baun	1	0	1	0	0	0	0	0	0	0	0	0	0	0	0	0	0	0	0	0		
L.Johnson	1	0	1	0	0	0	0	0	0	0	0	0	0	0	0	0	0	0	0	0		
J.Gray	0	0	0	0	0	0	0	0	0	0	0	1	0	0	0	0	0	0	0	0		
A.Prentice	0	0	0	0	0	0	0	0	0	0	0	1	0	0	0	0	0	0	0	0		
Total	41	13	54	7	57	9	8	0	5	0	0	2	0	0	0	0	0	0	0	0		

### **First Half Summary**

PERIOD SCORES

TIME OF POSSESSION

		Scoring Flays	
		Scoring Plays —	
Saints	7 0 = 7	Saints	14:20
Giants	3 3 = 6	Giants	15:40

Team	Qtr	Time	Play Description (Extra Point) (Drive Info)	Visitor	Home
Giants	1	10:00	R.Bullock 56 yd. Field Goal (9-37, 5:00)	3	0
Saints	1	0:29	K.Kirkwood 7 yd. pass from D.Carr (B.Grupe kick) (11-68, 6:35)	3	7
Giants	2	0:00	J.Gillan 40 yd. Field Goal (13-39, 2:55)	6	7

	New York Giants	New Orleans Saints
TOTAL FIRST DOWNS	8	7
First Downs Rushing-Passing-by Penalty	3 - 3 - 2	3 - 4 - 0
THIRD DOWN EFFICIENCY	1-9-11.1%	3-6-50.0%
TOTAL NET YARDS	99	112
Total Offensive Plays	35	25
NET YARDS RUSHING	46	37
NET YARDS PASSING	53	75
Gross Yards Passing	86	84
Times thrown-yards lost attempting to pass	4-33	1-9
Pass Attempts-Completions-Had Intercepted	20 - 11 - 0	14 - 11 - 0
Punts-Number and Average	3 - 45.7	3 - 45.0
Penalties-Number and Yards	1 - 12	3 - 33
Fumbles-Number and Lost	0 - 0	0 - 0
Red Zone Efficiency	0-0-0%	1-1-100%
Average Drive Start	NYG 26	NO 24

	N	ew Yor	k Gian	ts						New	v Orlea	ns Sair	nts				
RUSHING			ATT	YDS	AVG	3	LG	TD	RUSHING			ATT	YDS	AVG	3	LG	TD
T.DeVito			4	36	9.0	0	14	0	A.Kamara			6	26	4.3	3	11	0
S.Barkley			6	8	1.3	3	4	0	J.Williams			3	10	3.3	3	4	0
M.Breida			1	2	2.0	0	2	0	T.Hill			1	1	1.0	)	1	0
Total			11	46	4.2	2	14	0	Total			10	37	3.7	7	11	0
PASSING	ATT	СМР	YDS	SK/YD	TD	LG	IN	RT	PASSING	ATT	СМР	YDS	SK/YD	TD	LG	IN	RT
T.DeVito	16	9	73	4/33	0	29	0	68.0	D.Carr	13	11	84	1/9	1	17	0	119.2
T.Taylor	4	2	13	0/0	0	8	0	57.3	T.Hill	1	0	0	0/0	0	0	0	39.6
Total	20	11	86	4/33	0	29	0	65.8	Total	14	11	84	1/9	1	17	0	115.5
PASS RECEIVING		TAR	REC	YDS	AVG	3	LG	TD	PASS RECEIVING		TAR	REC	YDS	AVG	3	LG	TD
D.Waller		3	2	30	15.0	0	29	0	L.Bowden		4	3	31	10.3	3	17	0
S.Barkley		2	2	23	11.5	5	17	0	A.Kamara		2	2	15	7.5	5	9	0
D.Bellinger		2	2	13	6.5	5	8	0	J.Johnson		1	1	15	15.0	)	15	0
M.Breida		3	2	11	5.5	5	8	0	K.Kirkwood		1	1	7	7.0	)	7	1
W.Robinson		2	2	4	2.0	0	5	0	R.Shaheed		1	1	6	6.0	0	6	0
D.Slayton		4	1	5	5.0	0	5	0	F.Moreau		2	1	4	4.0	)	4	0
J.Hyatt		2	0	0	0.0	0	0	0	T.Hill		1	1	4	4.0	)	4	0
									J.Williams		1	1	2	2.0	)	2	0
Total		18	11	86	7.8	8	29	0	Total		13	11	84	7.6	5	17	1

New York Giants	Regular Defensive Plays							Special Teams								Misc				
	TKL	AST	СОМВ	SK	/ YDS	TFL	Q	IN	PD	FF	FR	TKL	AST	FF	FR	BL	TKL	AST	FF	FR
J.Pinnock	4	0	4	1	9	1	1	0	0	0	0	0	0	0	0	0	0	0	0	0
C.Flott	2	1	3	0	0	0	0	0	0	0	0	0	0	0	0	0	0	0	0	0
A.Ojulari	2	1	3	0	0	0	0	0	0	0	0	0	0	0	0	0	0	0	0	0
As.Robinson	2	0	2	0	0	0	0	0	0	0	0	0	0	0	0	0	0	0	0	0
Total	10	2	12	1	9	1	1	0	0	0	0	0	0	0	0	0	0	0	0	0

### **First Half Summary**

<b>New Orleans Saints</b>			R	egular	Defens	ive Pla	ays				Special Teams							Misc			
	TKL	AST	СОМВ	SK	/ YDS	TFL	QН	IN	PD	FF	FR	TKL	AST	FF	FR	BL	TKL	AST	FF	FR	
D.Davis	5	2	7	1	8	2	1	0	0	0	0	0	0	0	0	0	0	0	0	0	
A.Taylor	3	1	4	0	0	1	0	0	0	0	0	0	0	0	0	0	0	0	0	0	
P.Werner	2	2	4	0	0	0	0	0	0	0	0	0	0	0	0	0	0	0	0	0	
C.Granderson	2	0	2	1	8	1	1	0	0	0	0	0	0	0	0	0	0	0	0	0	
Total	12	5	17	2	16	4	2	0	0	0	0	0	0	0	0	0	0	0	0	0	

Play By Play First Quarter 12/17/2023

NO wins the coin toss and elects to defer. NYG elects to Receive, and NO elects to defend the south goal.

B.Grupe kicks 65 yards from NO 35 to end zone, Touchback.

#### New York Giants at 15:00

1-10-NYG 25	(15:00) (Shotgun) T.DeVito pass incomplete deep right to D.Slayton (P.Adebo).	
2-10-NYG 25	(14:54) (Shotgun) S.Barkley left guard to NYG 26 for 1 yard (K.Saunders, P.Werner).	
3-9-NYG 26	(14:14) (Shotgun) T.DeVito pass short left to D.Bellinger to NYG 34 for 8 yards (A.Taylor).	
4-1-NYG 34	(13:30) J.Gillan punts 57 yards to NO 9, Center-C.Kreiter, fair catch by R.Shaheed.	
	PENALTY on NO-J.Gray, Running Into the Kicker, 6 yards, enforced at NYG 34 - No Play.	X1
<u>1-10-NYG 40</u>	(13:22) S.Barkley right tackle to NYG 40 for no gain (N.Shepherd).	
2-10-NYG 40	(12:44) (Shotgun) T.DeVito pass short right to S.Barkley pushed ob at NO 43 for 17 yards (T.Mathieu).	P2
<u>1-10-NO 43</u>	(12:10) (Shotgun) T.DeVito pass short left to D.Waller to NO 42 for 1 yard (D.Davis).	
2-9-NO 42	(11:29) (Shotgun) M.Breida left tackle to NO 40 for 2 yards (D.Davis).	
3-7-NO 40	(10:48) (Shotgun) T.DeVito scrambles up the middle to NO 38 for 2 yards (P.Werner).	
4-5-NO 38	(10:06) R.Bullock 56 yard field goal is GOOD, Center-C.Kreiter, Holder-J.Gillan.	
Timeout at 10:00.		

#### NYG 3 NO 0, 9 plays, 37 yards, 1 penalty, 5:00 drive, 5:00 elapsed

R.Bullock kicks 63 yards from NYG 35 to NO 2. L.Bowden to NO 20 for 18 yards (M.Breida).

#### New Orleans Saints at 10:00, (1st play from scrimmage 9:55)

1-10-NO 20	(9:55) (Shotgun) D.Carr pass short left to L.Bowden to NO 23 for 3 yards (C.Flott).
2-7-NO 23	(9:24) D.Carr pass incomplete short right to F.Moreau.
3-7-NO 23	(9:18) (Shotgun) D.Carr pass short right to T.Hill to NO 27 for 4 yards (A.Ojulari).
4-3-NO 27	$(8:38)\ L. Hedley\ punts\ 41\ yards\ to\ NYG\ 32, Center-Z. Wood,\ fair\ catch\ by\ G. Olszewski.$

Timeout at 08:31.

#### New York Giants at 8:31

1-10-NYG 32	(8:31) T.DeVito sacked at NYG 24 for -8 yards (D.Davis).
2-18-NYG 24	(7:51) (Shotgun) T.DeVito pass incomplete short middle to D.Waller (K.Saunders).
3-18-NYG 24	(7:48) (Shotgun) T.DeVito pass short left to D.Slayton to NYG 29 for 5 yards (C.Granderson, D.Davis). INJURY UPDATE: NY 46-R.Bullock, hamstring, QUESTIONABLE to return.
4-13-NYG 29	(7:16) J.Gillan punts 53 yards to NO 18, Center-C.Kreiter. R.Shaheed to NO 32 for 14 yards (C.Kreiter).

Timeout at 07:04.

#### New Orleans Saints at 7:04

1-10-NO 32	(7:04) A.Kamara left tackle to NO 33 for 1 yard (R.Nunez-Roches).	
2-9-NO 33	(6:30) D.Carr pass short right to F.Moreau to NO 37 for 4 yards (X.McKinney).	
3-5-NO 37	(5:48) (Shotgun) D.Carr pass short left to R.Shaheed to NO 43 for 6 yards (C.Flott).	P1
<u>1-10-NO 43</u>	(5:12) A.Kamara right tackle to NYG 46 for 11 yards (K.Thibodeaux).	R2
1-10-NYG 46	(4:33) (Shotgun) T.Hill right end to NYG 45 for 1 yard (A.Ojulari).	
2-9-NYG 45	(3:48) M.Garcia reported in as eligible. D.Carr pass short left to J.Johnson to NYG 30 for 15 yards (J.Pinnock).	P3
<u>1-10-NYG 30</u>	(3:12) A.Kamara right end to NYG 30 for no gain (As.Robinson).	
	Timeout #1 by NYG at 02:32.	
2-10-NYG 30	(2:32) (Shotgun) D.Carr pass deep middle to L.Bowden to NYG 13 for 17 yards (J.Pinnock).	P4
<u>1-10-NYG 13</u>	(1:51) (Shotgun) A.Kamara left guard to NYG 10 for 3 yards (R.Nunez-Roches; D.Lawrence).	
2-7-NYG 10	(1:13) J.Williams right guard to NYG 7 for 3 yards (B.Okereke, C.Flott).	
3-4-NYG 7	(:34) (Shotgun) D.Carr pass short middle to K.Kirkwood for 7 yards, TOUCHDOWN.	P5
	B.Grupe extra point is GOOD, Center-Z.Wood, Holder-L.Hedley.	

Timeout at 00:29.

#### NYG 3 NO 7, 11 plays, 68 yards, 6:35 drive, 14:31 elapsed

B.Grupe kicks 65 yards from NO 35 to end zone, Touchback.

#### New York Giants at 0:29

1-10-NYG 25 (:29) S.Barkley left tackle to NYG 23 for -2 yards (D.Davis).

END OF QUARTER		Time	First Downs				Efficiencies	
	Score	Poss	R	P	X	T	3 Down	4 Down
New York Giants	3	6:56	0	1	1	2	0/3	0/0
New Orleans Saints	7	8:04	1	4	0	5	2/3	0/0

	New York Giants vs New Orleans Saints at Caesars Superdome	
Play By Play	Second Quarter	12/17/2023
New York Giants c	ontinued.	
2-12-NYG 23	(15:00) (Shotgun) T.DeVito pass incomplete short left to D.Slayton.	
3-12-NYG 23	(14:55) (Shotgun) T.DeVito sacked at NYG 15 for -8 yards (T.Kpassagnon).	
4-20-NYG 15	(14:15) J.Gillan punts 53 yards to NO 32, Center-C.Kreiter, fair catch by R.Shaheed.	
New Orleans Saint	ts at 14:08	
1-10-NO 32	(14:08) D.Carr pass short right to A.Kamara pushed ob at NO 41 for 9 yards (M.McFadden).	
2-1-NO 41	(13:12) A.Kamara left guard to NO 49 for 8 yards (A.Jackson; A.Ojulari).	R6
<u>1-10-NO 49</u>	(12:31) M.Garcia reported in as eligible. A.Kamara right guard to NYG 48 for 3 yards (D.Lawrence).	
2-7-NYG 48	(11:52) (Shotgun) D.Carr pass short left to J.Williams to NYG 46 for 2 yards (M.McFadden).	
3-5-NYG 46	(11:14) (Shotgun) D.Carr sacked at NO 45 for -9 yards (J.Pinnock).	
4-14-NO 45	(10:33) L.Hedley punts 47 yards to NYG 8, Center-Z.Wood. G.Olszewski pushed ob at NYG 10 for 2 yards (J.Gray).	
Timeout at 10:25.		
New York Giants	at 10:25	
1-10-NYG 10	(10:25) (Shotgun) T.DeVito pass incomplete short right to J.Hyatt.	
2-10-NYG 10	(10:21) (Shotgun) T.DeVito right end to NYG 24 for 14 yards (P.Adebo, A.Taylor).	R3
<u>1-10-NYG 24</u>	(9:43) (Shotgun) T.DeVito sacked at NYG 16 for -8 yards (C.Granderson).	
2-18-NYG 16	(8:59) (Shotgun) T.DeVito pass short left to S.Barkley to NYG 22 for 6 yards (J.Howden; D.Davis).	
	Penalty on NYG-W.Robinson, Offensive Pass Interference, declined.	
3-12-NYG 22	(8:30) (Shotgun) T.DeVito pass short middle to D.Waller to NO 49 for 29 yards (T.Mathieu).	P4
1-10-NO 49	(7:45) (Shotgun) T.DeVito right end pushed ob at NO 35 for 14 yards (T.Kpassagnon).	R5
<u>1-10-NO 35</u>	(7:04) (Shotgun) T.DeVito pass short left to W.Robinson to NO 36 for -1 yards (A.Taylor).	
2-11-NO 36	(6:22) (Shotgun) T.DeVito pass incomplete deep left to D.Slayton (I.Yiadom).	
3-11-NO 36	(6:17) (Shotgun) T.DeVito sacked at NO 45 for -9 yards (B.Bresee).	
4-20-NO 45	(5:35) J.Gillan punts 31 yards to NO 14, Center-C.Kreiter, fair catch by R.Shaheed.	
Timeout at 05:28.		
New Orleans Saint	ts at 5:28	
1-10-NO 14	(5:28) J.Williams left tackle to NO 17 for 3 yards (B.Okereke).	
2-7-NO 17	(4:48) (Shotgun) D.Carr pass short left to A.Kamara ran ob at NO 23 for 6 yards.	
3-1-NO 23	(4:10) M.Garcia reported in as eligible. J.Williams right guard to NO 27 for 4 yards (As.Robinson).	R7
<u>1-10-NO 27</u>	(3:30) (Shotgun) T.Hill pass incomplete short right to L.Bowden.	
	Timeout #1 by NO at 03:24.	
2-10-NO 27	(3:24) (Shotgun) D.Carr pass incomplete short right [B.Okereke].	
	PENALTY on NO-D.Carr, Intentional Grounding, 12 yards, enforced at NO 27.	
3-22-NO 15	(3:20) (Shotgun) D.Carr pass short left to L.Bowden to NO 26 for 11 yards (J.Pinnock, X.McKinney).	
	Penalty on NO-J.Johnson, Offensive Holding, declined.	
4-11-NO 26	(3:04) L.Hedley punts 47 yards to NYG 27, Center-Z.Wood. G.Olszewski pushed ob at NYG 40 for 13 yards (A.Prentice).	
Timeout at 02:55.		
New York Giants	at 2:55	
1-10-NYG 40	(2:55) (Shotgun) T.DeVito pass incomplete short left to J.Hyatt (I.Yiadom).	
2-10-NYG 40	(2:52) (Shotgun) T.DeVito pass incomplete short right.	
	PENALTY on NYG-T.DeVito, Intentional Grounding, 12 yards, enforced at NYG 40.	
3-22-NYG 28	(2:45) (Shotgun) T.DeVito pass short right to D.Bellinger to NYG 33 for 5 yards (A.Taylor).	
	PENALTY on NO-A.Taylor, Unnecessary Roughness, 15 yards, enforced at NYG 33.	X6
1-10-NYG 48	(2:20) (Shotgun) S.Barkley right end to NO 49 for 3 yards (D.Davis).	
Two-Minute Warni	ng	
2-7-NO 49	(2:00) (Shotgun) S.Barkley left guard to NO 47 for 2 yards (P.Werner).	
	Timeout #2 by NO at 01:25.	
3-5-NO 47	(1:25) (Shotgun) T.DeVito pass short left to M.Breida pushed ob at NO 44 for 3 yards (I.Yiadom).	
	Timeout #3 by NO at 01:19.	

Timeout #2 by NYG at 01:19.

	NYG 6 NO 7, 13 plays, 39 yards, 1 penalty, 2:55 drive, 15:00 elapsed	
4-2-NO 21	(:05) J.Gillan 40 yard field goal is GOOD, Center-C.Kreiter, Holder-G.Olszewski.	
3-2-NO 21	(:06) (No Huddle) T.Taylor spiked the ball to stop the clock.	
2-10-NO 29	(:28) (Shotgun) T.Taylor pass short middle to M.Breida to NO 21 for 8 yards (Z.Baun).	
<u>1-10-NO 29</u>	(:32) (Shotgun) T.Taylor pass incomplete short right to M.Breida.	
	Timeout #3 by NYG at 00:32.	
2-4-NO 34	(:39) (Shotgun) T.Taylor pass short right to W.Robinson to NO 29 for 5 yards (P.Werner; B.Bresee).	I
<u>1-10-NO 40</u>	(:57) (Shotgun) T.DeVito scrambles left end to NO 34 for 6 yards (I.Yiadom). NYG-T.DeVito was injured during the play.	
4-2-NO 44	(1:19) (Shotgun) S.Barkley left tackle to NO 40 for 4 yards (K.Saunders).	R

			-	•	•		• /	,
END OF QUARTER		Time	Time First Downs			Efficiencies		
	Score	Poss	R	P	X	T	3 Down	4 Down
New York Giants	6	8:44	3	2	1	6	1/6	1/1
New Orleans Saints	7	6:16	2	0	0	2	1/3	0/0

Play By Play Third Quarter 12/17/2023

NO elects to Receive, and NYG elects to defend the South goal.

J.Gillan kicks 51 yards from NYG 35 to NO 14. T.Hill to NO 32 for 18 yards (I.Simmons).

#### New Orleans Saints at 15:00, (1st play from scrimmage 14:57)

	/\ I •	
1-10-NO 32	(14:57) D.Carr pass incomplete short middle to L.Bowden.	
2-10-NO 32	(14:51) J.Williams right guard to NO 37 for 5 yards (As.Robinson; B.Okereke).	
	PENALTY on NO-A.Peat, Offensive Holding, 10 yards, enforced at NO 32 - No Play.	
2-20-NO 22	(14:23) D.Carr pass deep left to R.Shaheed to NO 41 for 19 yards (D.Banks).	
3-1-NO 41	(13:43) A.Kamara up the middle to NO 43 for 2 yards (J.Pinnock; B.Okereke).	R8
<u>1-10-NO 43</u>	(13:07) D.Carr pass short middle to F.Moreau to NYG 49 for 8 yards (X.McKinney).	
2-2-NYG 49	(12:26) J.Williams left tackle to NYG 49 for no gain (As.Robinson; R.Nunez-Roches).	
3-2-NYG 49	(11:43) (Shotgun) PENALTY on NO-J.Hurst, False Start, 5 yards, enforced at NYG 49 - No Play.	
3-7-NO 46	(11:22) (Shotgun) D.Carr pass incomplete deep right to J.Johnson.	
	PENALTY on NYG-A.Jackson, Defensive Holding, 5 yards, enforced at NO 46 - No Play.	X9
<u>1-10-NYG 49</u>	(11:17) A.Kamara right end pushed ob at NYG 44 for 5 yards (A.Jackson).	
2-5-NYG 44	(10:43) A.Kamara right guard to NYG 42 for 2 yards (As.Robinson, M.McFadden).	
3-3-NYG 42	(10:10) (Shotgun) D.Carr pass short right to J.Graham to NYG 34 for 8 yards (A.Jackson).	P10
<u>1-10-NYG 34</u>	(9:27) (Shotgun) D.Carr pass short right to R.Shaheed to NYG 23 for 11 yards (D.Banks).	P11
<u>1-10-NYG 23</u>	(8:44) M.Garcia reported in as eligible. D.Carr pass deep right to J.Johnson for 23 yards, TOUCHDOWN.	P12
	B.Grupe extra point is GOOD, Center-Z.Wood, Holder-L.Hedley.	

#### Timeout at 08:39.

#### NYG 6 NO 14, 10 plays, 68 yards, 1 penalty, 6:21 drive, 6:21 elapsed

B.Grupe kicks 65 yards from NO 35 to end zone, Touchback.

#### New York Giants at 8:39

1-10-NYG 25	(8:39) S.Barkley right tackle to NYG 28 for 3 yards (C.Jordan).
	PENALTY on NYG-M.Glowinski, Illegal Formation, 5 yards, enforced at NYG 25 - No Play.
1-15-NYG 20	(8:13) (Shotgun) PENALTY on NYG-J.Pugh, False Start, 5 yards, enforced at NYG 20 - No Play.
1-20-NYG 15	(7:52) (Shotgun) M.Breida right end to NYG 18 for 3 yards (P.Werner; K.Saunders).
2-17-NYG 18	(7:13) (Shotgun) S.Barkley right guard to NYG 18 for no gain (N.Shepherd).
3-17-NYG 18	(6:37) (Shotgun) T.DeVito pass incomplete short right [T.Kpassagnon].
4-17-NYG 18	(6:30) J.Gillan punts 49 yards to NO 33, Center-C.Kreiter. R.Shaheed to NO 43 for 10 yards (C.Coughlin).
Timeout at 06:20.	

#### New Orleans Saints at 6:20

1-10-NO 43	(6:20) D.Carr pass short right to A.Perry to NYG 39 for 18 yards (A.Jackson).	P13
<u>1-10-NYG 39</u>	(5:44) A.Kamara right tackle to NYG 39 for no gain (As.Robinson).	
2-10-NYG 39	(5:07) (Shotgun) D.Carr pass incomplete short left to F.Moreau. NYG-J.Pinnock was injured during the play.	
Timeout at 05:03.		
3-10-NYG 39	(5:03) (Shotgun) D.Carr pass short left to A.Kamara to NYG 32 for 7 yards (D.Belton, I.Simmons).	
4-3-NYG 32	(4:22) B.Grupe 50 yard field goal is GOOD, Center-Z.Wood, Holder-L.Hedley.	
Timeout at 04:17.		

#### NYG 6 NO 17, 5 plays, 25 yards, 2:03 drive, 10:43 elapsed

B.Grupe kicks 65 yards from NO 35 to end zone, Touchback.

#### New York Giants at 4:17

Tion Toll Gillio iii	•••
1-10-NYG 25	(4:17) T.DeVito pass incomplete short right to D.Slayton.
2-10-NYG 25	(4:11) (Shotgun) S.Barkley right guard to NYG 28 for 3 yards (N.Shepherd, T.Kpassagnon).
3-7-NYG 28	(3:34) (Shotgun) T.DeVito sacked at NYG 24 for -4 yards (T.Kpassagnon).
4-11-NYG 24	(3:01) J.Gillan punts 52 yards to NO 24, Center-C.Kreiter. R.Shaheed to NO 35 for 11 yards (C.Coughlin, D.Bellinger).
Timeout at 02:49.	

#### New Orleans Saints at 2:49

1-10-NO 35	(2:49) A.Kamara left tackle to 50 for 15 yards (J.Pinnock).	R14
1-10-50	(2:10) J.Williams up the middle to 50 for no gain (As.Robinson).	

 $2\text{-}10\text{-}50 \hspace{1.5cm} \text{(1:34) (Shotgun) D.Carr pass short left to A.Kamara pushed ob at NYG 33 for 17 yards (X.McKinney)}.$ 

1-10-NYG 33 (:50) (Shotgun) A.Kamara left tackle to NYG 29 for 4 yards (B.Okereke).

 $PENALTY\ on\ NO-A. Peat,\ Offensive\ Holding,\ 10\ yards,\ enforced\ at\ NYG\ 33-No\ Play.$ 

1-20-NYG 43 (:27) (Shotgun) D.Carr pass short middle to A.Kamara to NYG 38 for 5 yards (M.McFadden).

END OF QUARTER		Time	First Downs				Efficiencies		
	Score	Poss	R	P	$\mathbf{X}$	T	3 Down	4 Down	
New York Giants	6	3:47	0	0	0	0	0/2	0/0	
New Orleans Saints	17	11:13	2	5	1	8	2/3	0/0	

P15

Play By Play	Fourth Quarter	12/17/2023
New Orleans Saints	continued.	
2-15-NYG 38	(15:00) (Shotgun) A.Kamara left end to NYG 39 for -1 yards (M.McFadden).	
3-16-NYG 39	(14:22) (Shotgun) D.Carr pass short right to A.Perry to NYG 23 for 16 yards (A.Jackson; I.Simmons).	P16
1-10-NYG 23	(13:38) A.Kamara left tackle to NYG 15 for 8 yards (D.Banks).	
2-2-NYG 15	(13:04) A.Kamara left tackle to NYG 8 for 7 yards (M.McFadden).	R17
<u>1-8-NYG 8</u>	(12:20) A.Kamara left tackle to NYG 7 for 1 yard (As.Robinson).	
2-7-NYG 7	(11:39) D.Carr pass short right to F.Moreau to NYG 6 for 1 yard (J.Pinnock).	
3-6-NYG 6	(10:56) (Shotgun) D.Carr pass incomplete short left to A.Perry.	
	PENALTY on NYG-J.Pinnock, Defensive Pass Interference, 5 yards, enforced at NYG 6 - No Play.	X18
<u>1-1-NYG 1</u>	(10:51) M.Garcia reported in as eligible. D.Carr pass short right to J.Graham for 1 yard, TOUCHDOWN.	P19
	B.Grupe extra point is GOOD, Center-Z.Wood, Holder-L.Hedley.	
Timeout at 10:47.		
	NYG 6 NO 24, 11 plays, 65 yards, 1 penalty, 7:02 drive, 4:13 elapsed	
B.Grupe kicks 65 ya	ards from NO 35 to end zone, Touchback.	
New York Giants a	at 10:47	
1-10-NYG 25	(10:47) (Shotgun) T.DeVito pass short right to W.Robinson pushed ob at NYG 38 for 13 yards (P.Werner).	P9
1-10-NYG 38	(10:24) (Shotgun) M.Breida right guard to NYG 43 for 5 yards (D.Davis).	
2-5-NYG 43	(10:01) (No Huddle, Shotgun) T.DeVito pass incomplete deep right to D.Waller.	
3-5-NYG 43	(9:56) (Shotgun) S.Barkley left tackle to NYG 46 for 3 yards (T.Kpassagnon, C.Granderson).	
4-2-NYG 46	(9:15) (Shotgun) T.DeVito pass short left to W.Robinson to NO 46 for 8 yards (P.Adebo).	P10
<u>1-10-NO 46</u>	(8:40) (No Huddle, Shotgun) T.DeVito sacked at NYG 46 for -8 yards (T.Kpassagnon).	
2-18-NYG 46	(8:07) (Shotgun) T.DeVito pass short right to D.Waller to 50 for 4 yards (A.Taylor).	
3-14-50	(7:34) (Shotgun) T.DeVito pass short middle to D.Waller to NO 44 for 6 yards (J.Howden).	
4-8-NO 44	(6:53) (Shotgun) T.DeVito pass incomplete short right to J.Hyatt.	
Timeout at 06:48.		
New Orleans Saint	s at 6:48	
1-10-NO 45	(6:48) J.Williams right guard to NYG 47 for 8 yards (J.Riley).	
2-2-NYG 47 1-10-NYG 43	(6:04) M.Garcia reported in as eligible. J.Williams right guard to NYG 43 for 4 yards (J.Riley; R.Nunez-Roches). NYG-R.Nunez-Roches was injured during the play. (5:28) J.Williams right guard to NYG 41 for 2 yards (As.Robinson).	as R20
	Timeout #1 by NYG at 05:23.	
2-8-NYG 41	(5:23) (Shotgun) D.Carr pass incomplete deep left to R.Shaheed.	
3-8-NYG 41	(5:18) (Shotgun) A.Kamara left end to NYG 40 for 1 yard (J.Pinnock).	
	Timeout #2 by NYG at 05:12.	
4-7-NYG 40	(5:12) L.Hedley punts 32 yards to NYG 8, Center-Z.Wood, downed by NO-T.Summers.	
New York Giants a	at 5:03	
1-10-NYG 8	(5:03) (Shotgun) T.DeVito pass short right to E.Gray to NYG 11 for 3 yards (J.Howden).	
2-7-NYG 11	(4:41) (No Huddle, Shotgun) T.DeVito pass short right to D.Slayton to NYG 17 for 6 yards (J.Howden).	
3-1-NYG 17	(4:10) (No Huddle, Shotgun) T.DeVito pass short left to D.Slayton pushed ob at NYG 36 for 19 yards (L.Johnson).	P11
1-10-NYG 36	(4:03) (Shotgun) T.DeVito pass incomplete deep left to I.Hodgins (I.Yiadom).	
2-10-NYG 36	(3:59) (Shotgun) T.DeVito pass short left to E.Gray pushed ob at NYG 36 for no gain (T.Mathieu).	
3-10-NYG 36	(3:54) (Shotgun) T.DeVito pass incomplete short right.	
4-10-NYG 36	(3:48) (Shotgun) T.DeVito pass deep right to D.Slayton to NO 31 for 33 yards (D.Davis). NO-L.Johnson was injured during the play.	P12
Timeout at 03:31.		
1-10-NO 31	(3:24) (Shotgun) T.DeVito pass short left to E.Gray pushed ob at NO 28 for 3 yards (I.Yiadom; A.Taylor).	
2-7-NO 28	(3:16) (Shotgun) T.DeVito sacked at NO 40 for -12 yards (B.Bresee).	
3-19-NO 40	(2:40) (No Huddle, Shotgun) T.DeVito pass short right to L.Cager to NO 31 for 9 yards (D.Davis).	
4-10-NO 31	(2:04) (Shotgun) T.DeVito pass incomplete short left to E.Gray.	
Two-Minute Warnin		
New Orleans Saint		
Caronalo Dullit		

 $\left(1.56\right)$  M.Garcia reported in as eligible. D.Carr kneels to NO 31 for -1 yards.

1-10-NO 32

2-11-NO 31 (1:14) M.Garcia reported in as eligible. D.Carr kneels to NO 30 for -1 yards. 3-12-NO 30 (:35) M.Garcia reported in as eligible. D.Carr kneels to NO 28 for -2 yards.

END OF QUARTER Time **First Downs Efficiencies** Poss Score  $\mathbf{R}$ T 3 Down 4 Down **New York Giants** 6 7:06 0 0 4 1/5 2/4 2 2 5 1/3 0/0 **New Orleans Saints** 24 7:54 1

### **Miscellaneous Statistics Report**

#### New York Giants vs New Orleans Saints 12/17/2023 at Caesars Superdome

#### **Ten Longest Plays for New York Giants**

Yards	Qtr	Play Start	Play Description
33	4	4-10-NYG 36	(3:48) (Shotgun) T.DeVito pass deep right to D.Slayton to NO 31 for 33 yards (D.Davis). NO-L.Johnson was injured during the play.
29	2	3-12-NYG 22	(8:30) (Shotgun) T.DeVito pass short middle to D.Waller to NO 49 for 29 yards (T.Mathieu).
20	2	3-22-NYG 28	(2:45) (Shotgun) T.DeVito pass short right to D.Bellinger to NYG 33 for 5 yards (A.Taylor). PENALTY on NO-A.Taylor, Unnecessary Roughness, 15 yards, enforced at NYG 33.
19	4	3-1-NYG 17	(4:10) (No Huddle, Shotgun) T.DeVito pass short left to D.Slayton pushed ob at NYG 36 for 19 yards (L.Johnson).
17	1	2-10-NYG 40	(12:44) (Shotgun) T.DeVito pass short right to S.Barkley pushed ob at NO 43 for 17 yards (T.Mathieu).
14	2	2-10-NYG 10	(10:21) (Shotgun) T.DeVito right end to NYG 24 for 14 yards (P.Adebo, A.Taylor).
14	2	1-10-NO 49	(7:45) (Shotgun) T.DeVito right end pushed ob at NO 35 for 14 yards (T.Kpassagnon).
13	4	1-10-NYG 25	(10:47) (Shotgun) T.DeVito pass short right to W.Robinson pushed ob at NYG 38 for 13 yards (P.Werner).
9	4	3-19-NO 40	(2:40) (No Huddle, Shotgun) T.DeVito pass short right to L.Cager to NO 31 for 9 yards (D.Davis).
8	1	3-9-NYG 26	(14:14) (Shotgun) T.DeVito pass short left to D.Bellinger to NYG 34 for 8 yards (A.Taylor).

#### **Ten Longest Plays for New Orleans Saints**

Yards	Qtr	Play Start	Play Description
23	3	1-10-NYG 23	(8:44) M.Garcia reported in as eligible. D.Carr pass deep right to J.Johnson for 23 yards, TOUCHDOWN.
19	3	2-20-NO 22	(14:23) D.Carr pass deep left to R.Shaheed to NO 41 for 19 yards (D.Banks).
18	3	1-10-NO 43	(6:20) D.Carr pass short right to A.Perry to NYG 39 for 18 yards (A.Jackson).
17	1	2-10-NYG 30	(2:32) (Shotgun) D.Carr pass deep middle to L.Bowden to NYG 13 for 17 yards (J.Pinnock).
17	3	2-10-50	(1:34) (Shotgun) D.Carr pass short left to A.Kamara pushed ob at NYG 33 for 17 yards (X.McKinney).
16	4	3-16-NYG 39	(14:22) (Shotgun) D.Carr pass short right to A.Perry to NYG 23 for 16 yards (A.Jackson; I.Simmons).
15	1	2-9-NYG 45	(3:48) M.Garcia reported in as eligible. D.Carr pass short left to J.Johnson to NYG 30 for 15 yards (J.Pinnock).
15	3	1-10-NO 35	(2:49) A.Kamara left tackle to 50 for 15 yards (J.Pinnock).
11	1	1-10-NO 43	(5:12) A.Kamara right tackle to NYG 46 for 11 yards (K.Thibodeaux).
11	2	3-22-NO 15	(3:20) (Shotgun) D.Carr pass short left to L.Bowden to NO 26 for 11 yards (J.Pinnock, X.McKinney).

Touchdown Sco	ring Information	Offense	Defense	Special Teams
VISITOR	New York Giants	0	0	0
HOME	New Orleans Saints	3	0	0

#### **Player Scoring Information**

Club	Player	TD	Rush TD	Rec K TD	O TD	Punt II	nt TD	Fum TD	Misc TD	FG	ХP	2Pt Rush	2Pt Rec	Sfty	Points
NYG	R.Bullock	0	0	0	0	0	0	0	0	1	0	0	0	0	3
NYG	J.Gillan	0	0	0	0	0	0	0	0	1	0	0	0	0	3
NO	J.Johnson	0	0	1	0	0	0	0	0	0	0	0	0	0	6
NO	J.Graham	0	0	1	0	0	0	0	0	0	0	0	0	0	6
NO	K.Kirkwood	0	0	1	0	0	0	0	0	0	0	0	0	0	6
NO	B.Grupe	0	0	0	0	0	0	0	0	1	3	0	0	0	6

Possession Detail	First H	alf	Second I	Half	Game		
	Visitor	Home	Visitor	Home	Visitor	Home	
Largest Lead	3	4	0	18	3	18	
Drives Leading	1	2	0	5	1	7	
Time of Possession Leading	1:27	6:16	0:00	19:07	1:27	25:23	
Largest Deficit	-4	-3	-18	0	-18	-3	
Drives Trailing	3	2	4	0	7	2	
Time of Possession Trailing	9:13	8:04	10:53	0:00	20:06	8:04	
Times Score Tied Up		0		0		0	
Lead Changes		2		0		2	



#### **POSTGAME NOTES AND QUOTES**

### NEW YORK GIANTS VS. NEW ORLEANS SAINTS SUNDAY, DECEMBER 17, 2023 • CAESARS SUPERDOME SAINTS GAME NOTES

- •The Saints defeated the Giants 24-6, evening their record at 7-7. New Orleans is in a tie for first place in the NFC South with the Tampa Bay Buccaneers and faces the 7-7 Los Angeles Rams on Thursday Night Football at SoFi Stadium next in a contest available nationally on Amazon Prime Video and locally on WDSU 6.
- With the win, they improved their record at the Caesars Superdome in 2023 to 4-3 and their all-time home record to 220-220-1.
- They improved their all-time record against New York to 15-17 and their home mark against the Giants to 10-5.
- With another stellar defensive performance, the Saints have allowed fewer than 300 net passing yards in 40 consecutive contests, dating back to November 14, 2021 at Tennessee, the 40 games being the current longest active streak in the NFL and the longest since 52 consecutive games by Indianapolis from 2005-08. After holding the Giants to just 133 yards of net passing, the streak extended to 40 games and is tied for third in franchise history with a run from December 13, 1995-October 4, 1998.
- The Black and Gold defense set a season-high with seven sacks on the afternoon.
- The Saints converted 6-of-12 third down attempts (50%) while holding New York to just 2-of-16 (12.5%).
- New Orleans managed 296 total net yards offensively and held the Giants to just 193 on the afternoon.
- This was the second consecutive contest and fourth in 2023 that the Saints have not surrendered a touchdown. New Orleans is the only NFL team to not give up a touchdown in four contests in 2023. They have not given up a touchdown in two consecutive contests for the second time in three seasons. It is the first time the Saints have not given up a touchdown in four games in a season since the 1991 and 1988 seasons, when they held opponents without a touchdown in five cotnests.
- The Saints were effective against the run, holding standout RB **Saquon Barkley** to 14 yards rushing on nine carries.
- QB **Derek Carr** finished 23-of-28 for 218 yards and three touchdown passes. Carr had season-highs in completion percentage (82.1%), touchdown passes (three), and quarterback rating (134.8).
- Carr's three scores through the air puts his career touchdown total at 233, surpassing Pro Football Hall of Famer Steve Young for 34<sup>th</sup> place in league record books.
- His 23 completions Sunday moved him into the top 20 in league history with 3,503 in his career, surpassing former Saint and Giant Kerry Collins.
- Now at 38,320 passing yards for his career, Carr surpassed Dave Krieg for 26th place (38,147).
- With 3,098 passing yards in 2023, Carr joined Peyton Manning (1998-2010) and Russell Wilson (2012-21) as only the third quarterback to pass for 3,000 yards in each of his first ten seasons.
- RB **Alvin Kamara** had another 100 plus yards from scrimmage day, finishing with 110 as he led the Saints in both rushing yards (66) and receiving with a game-high five receptions for a team-best 44 receiving yards.
- With five grabs, Kamara's career receptions total is now 498 and ranks 17<sup>th</sup> all-time among running backs. With 68 catches in 2023, it is his sixth campaign with at least 65 receptions joining WR Marques Colston (seven) as only the second Saint to do so
- •. TE **Jimmy Graham** caught a seven-yard touchdown strike from Carr in the fourth quarter, his third straight game with a touchdown grab. It marks the first time Graham has scored in three straight contests since he did so in four straight from 11/9/17-12/3/17 with the Seattle Seahawks.
- With the score, Graham now has 89 career touchdown receptions and surpassed Pro

Football Hall of Fame WR Don Maynard for 16<sup>th</sup> in NFL history.

- TE **Juwan Johnson** added two grabs for 38 yards, including the longest reception of the day for the Saints offense, a 23-yard touchdown pass from Carr.
- WR **Keith Kirkwood** found the end zone as well for New Orleans on a seven-yard pass in the first quarter. It was his first regular season touchdown since a 30-yard strike from former Saints QB Drew Brees at Dallas on 11/29/18.
- LB **Demario Davis** led a stout New Orleans defensive performance, totaling a gamehigh 10 stops, two stops for loss, and a sack. The ten tackles pushed his season total to 102, marking his tenth season with at least 100 stops, seventh consecutive campaign, sixth overall and sixth straight as a Saint.
- With his takedown on Sunday, Davis tied his career-high of 6.5 sacks set in 2022.
- DE **Tanoh Kpassagnon** had his most productive game as a Saint against the Giants, finishing with a career-high three sacks and six tackles.
- Rookie DL Bryan Breese also added two sacks of his own and three stops.
- DE **Carl Granderson** came up with another sack against New York, pushing his career-high to 7.5 quarterback takedowns in 2023 and remaining as the team leader.
- CB **Isaac Yiadom** totaled three stops and a game-high three passes defended.
- DB **J.T. Gray** had a special teams stop on Sunday, pushing his season total to a team-leading ten coverage tackles in 2023. He reached double-digits for the fourth time in his career and for the third consecutive season. Gray joins San Francisco S George Odum (2020-2023) as only the second player with at least ten coverage stops each of the last three seasons. Gray also joins current Vice President of Player Development and former special teams ace Fred McAfee (2000-05), S Steve Gleason (2002-06), WR Courtney Roby (2009-12) and LB Marvin Mitchell (2007-10) as only the fifth Saint to have double-digit totals in four seasons since 1989 and joins those five players and S Je'Rod Cherry (1997-99) as well, as the sixth Saint to do so in three consecutive seasons since 1989.
- K **Blake Grupe** nailed a 50-yard field goal and all three extra point tries, pushing his season scoring total to 105 points and joining former Saints kicker Wil Lutz (2016) as only the second Saints rookie to score 100 points.
- P **Lou Hedley** dropped two punts inside the 20-yard line, including one downed at the eight-yard line to pin New York deep in their own territory in the fourth quarter.



#### **POSTGAME NOTES AND QUOTES**

### NEW YORK GIANTS VS. NEW ORLEANS SAINTS SUNDAY, DECEMBER 17, 2023 • CAESARS SUPERDOME NEW ORLEANS SAINTS HEAD COACH DENNIS ALLEN

(Opening statement) "It was a good team win. All three phases contributed to the win. I thought some of our veteran players stepped up and played really well in the game. I was proud of our guys to come out and play the way they did today. Now, we have to get ready on a short week to fly out to L.A. and play against the Rams."

(On if this is the best the team has looked across this season) "I thought our guys played well, offensively, defensively and the kicking game, I thought all three phases. There have been a couple other games – New England, whatever—where I feel like we put a complete game together. I do feel like this was a complete game for our team."

(On playing the entire game with the lead) "It was good. To be able to play with a lead for the entire game, that was good for our team. Our team's battled adversity and had to play from behind. For this game to start off with the lead, I thought that was good for our team. In third down, we were 6-of-11. They were 2-of-16 on third down. I thought that was a big factor in the game. Our red zone offense, again, we were two-of-two down there in the red area. Some things we said we need to get better at and improve on, we've done that."

(On what clicked this week to have a complete game): "We have a good veteran group, and they understand what's at stake. They had a good week of practice and went out and played well. I thought some guys had to step up—Landon Young having to step up to replace Ryan Ramczyk. Overall, I thought the protection was really good. I don't know if I'm going to get any questions about the quarterback [Derek Carr] this week, but I thought the quarterback played really well. Make sure we get that on record. It was an effective game in all three phases."

(On if this is the best game Carr has played all season) "Probably statistically. 218 yards. No one's jumping off the table with 218 yards but three touchdowns, no interceptions. I thought the protection, again, was outstanding in the game and gave (Carr) some opportunities to get the ball down the field. 134 (134.8) quarterback rating. I thought he played well, and the players around him played well."

(On the pass rush today) "Without really getting the chance to look at the tape, it is hard for me to say exactly. I thought our guys did a good job of understanding rush-lane integrity and how we had to rush this quarterback [Tommy DeVito]. When we did get him off the spot, guys were able to finish and get him on the group. I think that's really been the biggest difference when you look at the last two weeks. We've been able to finish much better on the quarterback when we've been able to get him off the spot. Certainly, this was probably our best day in terms of being able to get after the quarterback and being able to finish on the quarterback.

(On if plan and approach changed this week): "We had a significant amount of pressure. We had some four-man rush. We mixed our packages up just a little bit. Look, I thought we did some things on first and second down too where were able to affect the quarterback a little bit. I think on the back end, our guys for the most part-- They had a couple of plays in the last two-minute drive where the quarterback [DeVito] kind of extended a little bit and was able to find some guys late down the field. Overall, our ability to eliminate shots down the field was really good for us defensively."

(On if rhythm exists on defense): "I think momentum is a real thing. Confidence breeds confidence. When you go out there and make some plays you become more confident. Then, you tend to make more plays, which makes you more confident. I thought both sides of the ball had a little bit of that (going) about."

(On the criticism of Carr) "I just think it's unfair, my personal opinion. I know everybody's got the right to their own opinion. I thought (Carr) played really well in this game. Just like with everything else when you play that position, you are going to get your fair share of criticism. When someone plays really well, we need to recognize that he played well."

(On if the team played with a sense of urgency from start to finish) "Yeah, I did. It was a good game for us."

(On Alontae Taylor's personal foul penalty) "I really did not ask. I didn't agree with the call. I was more expressing my feelings than asking what they saw on the call. It was a big play in the game though, really. When you really look at it, that's a big play."

(On Carr's toughness) "I think he is mentally and physically tough, I do. I thought he stepped up today and made some plays and some throws. Obviously, it was not perfect. There are some plays that

could have been better. I thought some guys made some plays for him, too. There are 11 guys on the field on every single play and nobody does it by themselves. I thought the protection was really good in the game. I thought guys made some plays down the field when they had opportunities too. I thought Derek was doing a good job of getting through his reads and getting the ball to the right people."

(On the young receivers' play) "That's part of what this league is. Young guys are going to have to step up and make plays. I think on the long yardage situation with A.T. Perry being able to catch the ball – Again, that doesn't happen if you don't have good protection because it takes a little bit of time to get down the field—I thought he ran a good route, came back to the ball, caught it, was able to get north and south and advance it and was able to get the first down, which was a big play."

(On how close Chris Olave was to playing) "My plan was see where (Olave) was at this morning. If he felt good enough, I was going to get him out on the field and work him out. As he got here this morning, I don't think he felt like he was going to be able to go out and do the things he needed to do to be effective. Particularly with us playing a Thursday night game, trying to get him healthy and get him back in for that game went into that decision a little bit."

(On if the lack of practice went into the decision for Olave not to play) "I wouldn't say that we're going to try to make a habit of guys not practicing and then getting out there on the field and playing, but I felt like if he was able to go and he was able to provide something for us, even in a limited role, he was the option I thought gave us the best chance to win."

(On getting the tight ends involved) "Generally, when you face a team that's got a lot of exotic looks and things of that nature, it kind of calms down a little bit when you put a bigger grouping on the field. I think that was part of the game plan to see what we were getting. As we got into the game, I felt like there were some things we could do to have some success."

(On Juwan Johnson and Jimmy Graham) "I thought it was awesome to see him (Johnson) go and make that play. Obviously, the goal line play down there to Jimmy (Graham) from the half-yard line was a big play. I thought our tight ends stepped up and played well in the game.

(On the defense not allowing a touchdown) "We've played better the last two weeks. You're really only as good as your last outing. We need to go back and make whatever the corrections are that we need to make from this game and get ready for a really good LA Rams team."

(On Keith Kirkwood) "He is a guy that – he has kind of been up, he has been down, he has been back up. He comes to work every single day and works his tail off. He's appreciative of every opportunity he receives. For him to get an opportunity to go out there and make some plays is good to see."



#### POSTGAME NOTES AND QUOTES

#### NEW YORK GIANTS VS. NEW ORLEANS SAINTS SUNDAY, DECEMBER 17, 2023 ● CAESARS SUPERDOME NEW YORK GIANTS HEAD COACH BRIAN DABOLL

(On what went wrong today for his team) "Collectively, just not good enough. Pretty much take any area, (it) just wasn't good enough. Give them (the Saints) credit. They did well. (They) were efficient in the pass game. We weren't really efficient in the pass game. The run, the quarterback zone reads where really all of that was going...I think was 9 for 14, or somewhere around there. We couldn't get the run game going, had a number of sacks (allowed). They were pretty efficient, 6 of 12 on third down and 2 of 2 in the red zone. So, collectively, it just wasn't good enough."

(On the play of the coverage team not being as good today) "Nothing was where it needed to be today."

(On if the Saints did anything differently to defend Tommy DeVito) "They played well. They stopped the run. (They) were effective in the pass coverages. We had a couple of drops out there early that, I thought, could've helped us. Overall, (it was) not good enough."

(On why the stunts from the Saints gave the Giants trouble) "They did a good job running them, and we didn't do a good enough job blocking them."

(On the momentum swings in the game in the first half) "Yeah, it was 7-6. Jamie (Gillan) hit that field goal. Again, they did a better job than we did all of the way around."

(On Tommy DeVito not being able to escape pressure like in the last game) "I think that it's different. There's different rushes (each game). Every game is a little bit different. Like I said, not good enough all of the way around."

(On not being able to generate much pressure today) "They did a good job blocking us. They stayed on schedule. When you stay on schedule, there are better chances offensively. They were. I thought that (Derek) Carr did a great job. (He was) 23 of 28 or something like that. (He) was very efficient (and) effective. He got the ball out of his hands. (They) hit a couple of big ones. They did a good job. Give them credit."

(On if the message to the team is that there is still a chance for them to make the playoffs) "Yeah, we are all pros. You get ready to play. You get ready to play the next week. That is our job. We will look forward to the opportunity to play next week."

(On how long Randy Bullock may be out) "No, I don't know."

(On what the team would have done had Jamie Gillan had to exit the game then) "We talked about it at halftime. It almost got to that point, but Jamie toughed it out."

(On if he thought that Gillan could kick) "Yes, he did it in the preseason last year. You don't anticipate two guys possibly going down. So, give him credit, He fought threw it. He kicked off. We will see where we are at."

(On when Bullock injured himself) "I don't know exactly when it was. He kicked the fifty something (56) yarder, and then they told me it was his hamstring."



#### **POSTGAME NOTES AND QUOTES**

### NEW YORK GIANTS VS. NEW ORLEANS SAINTS SUNDAY, DECEMBER 17, 2023 • CAESARS SUPERDOME SAINTS PLAYERS

#### **S TYRANN MATHIEU**

(On if the defensive effort was as good as it's been all season) "Yeah, I thought we did a great job in the run game, and then obviously the coverage and pass rush working together was great. We could have had a turnover or two, but overall, it was a great defensive game."

(On if any momentum has been built in the past two weeks) "We are still a confident team and a confident group. When you get to the back end of the season, you want to be able to play well and win games. A lot of times it doesn't matter how you win it, just that you get wins."

(On how the defensive rush helped the secondary today) "Those guys up front are really able to control the game. I also think we have a lot of guys on the back end that make it tough for any offense. If we play like the way we played today, we will be ready for whatever is in front of us."

(On how good Demario Davis has been) "He is one of our best players and one of our best leaders. We feed off of his energy, and he was really fired up today."

(On how him and Jordan Howden work well together) "I think we work really well together. We both do most of the same things, and he is still learning and growing. He is going to be great in this league for a long time, and it is really cool to have someone like that next to you."

(On Paulson Adebo) "Debo is a good player. He is smart, physical, active, and I think he is going to make a lot of plays in this league. He is the guy that we count on to hold up outside, and he has been doing a great job of that."

#### **RB ALVIN KAMARA**

(On 1,000 scrimmage yards every year he has been in the league) "I feel great. It feels good to still be able to go out there and be productive. I don't feel any older than when I came in the league."

(On the team win today) "I think we played a complete game today. Special teams gunned them inside the 10 (yard line). The defense played amazing with Demario (Davis) and Tanoh (Kpassagnon) going out there and doing their thing. Then the offense, Derek (Carr) went out there and played great. We were able to come out with a big win."

(On Darek Carr's impressive game) "He was focused. He was extremely focused all week on the win and it showed. He really played a smooth game and did not try and force anything. That was one of his best games throwing the ball."

(On the offensive identity building) "These past two weeks have been good to go and put a stamp on the game. We put together a lot of positive yards, plays, and drives which help us score in the red zone and execute. We are definitely still building because we have more room to grow."

(On playing with a sizeable lead in the fourth quarter) "Anytime you go into the fourth with a lead like that it makes the game easy. You don't want to back off too much, but you still control the flow and take the game."

#### **DE TANOH KPASSAGNON**

(On if he thought the breakthrough was coming) "I definitely saw it coming. We have wanted results the past couple of weeks, and now we got them."

(On what the difference was for mobile QBs this game) "We have gotten pressure on quarterbacks, but we just kept tapping that rock. Eventually it is going to break, and today it broke. We were really able to finish today."

(On Dennis Allen's scheme and chemistry with his defensive line) "We have gotten really comfortable with each other because it was basically a brand new defensive line. Our chemistry has been building, and we just keep on tapping that rock."

(On stopping the run today) "Yeah. It is something we have been working on to try and get to the quarterback more. It is really why we got so many pressures and sacks today because we pumped the brakes on the running back."

(On Zach Baun and what he brings) "He is fast and athletic. It is a really cool thing to see in practice, and he is finally getting his opportunity to get pressures."

#### **QB DEREK CARR**

(On the offense being spread out today) "This game was really split with targets and guys' numbers being called. With Chris Olave down, it was a game that everyone had to contribute. He is a great player and he is hard to replace, but everyone else's workload gets bumped up. I'm really proud of the guys that stepped up. It wasn't perfect, but they were running their routes, getting open, and they were efficient. When they needed to be where I was throwing, they were there. This is what I've always dreamed of."

(On how important this game was for the offense) "It was the validation of the positivity we have been bringing (to work everyday). We don't just show up on Sunday and play a game together. There is a lot of work that goes on behind the scenes. The last three weeks in the red zone, we have been so much better. We went 50% on third down today on that defense, and that's definitely improvement. This performance is what we have earned."

(On how this game felt for him personally) "It felt good, it really did. You always want to put your best foot forward no matter what you do. The hard work pays off, and as a team and an offense, it makes you happy. I just want to win here."

(On how the protection was today) "It was unbelievable. I knew I was going to be tired after this one. The amount of personnel groups and checks you have to make against this defense is crazy. Ram (Ryan Ramczyk) is down, Landon (Young) stepped in, and Max (Garcia) went to the jumbo spot. There were so many moving parts, and I'm really proud of everyone. They did a fantastic job. "

(What he saw on the second touchdown pass to Juwan Johnson) "They were playing invert. I tried to pump and look him off over to Rashid (Shaheed), and it was great design by RC (Ronald Curry) and Pete (Carmichael). They put that route there because they knew that we would have a hole there. Very rarely does it happen like it does in practice but this time it did."



#### POSTGAME NOTES AND QUOTES

#### NEW YORK GIANTS VS. NEW ORLEANS SAINTS SUNDAY, DECEMBER 17, 2023 • CAESARS SUPERDOME NEW YORK GIANTS PLAYERS

#### **QB TOMMY DeVITO**

(On why it was hard to get things going) "We were just hurting ourselves in certain situations, some penalties, just not good."

(On the call to have him checked for a concussion) "Yeah, I guess they called from upstairs and said they had to check me but I felt good."

(On if he felt the hit was clean) "I don't know. It's football."

(On the difference from last week to today) "I think they did a good job defensively. Just their D-line just, I guess just watched their film from what happened last week. They're just ensuring that wasn't going to happen again. They did a good job and we'll be better on offense."

(On what the Saints did differently to slow them down) "Nothing too crazy. We just lacked execution on offense. We weren't good on third downs. We have to be better. I don't think we played with enough swagger. I put that on me because I'm like, I take that personally, as far as playing with energy, playing with juice. So I need to be better with that."

(On why there wasn't "swagger") "I just feel like we kind of got in a little bit of a lull at times. I think it just goes with the execution part. But just keep the energy high at all times."

(On the Saints defense sack celebrations) "I didn't know until you just said it but it comes what you see in all sports everything with someone just does something and something else happens or it's going to retaliate but it's all fun and games, part of game."

(On the atmosphere in the Caesars Superdome) "Yeah, it was cool atmosphere, I can say that. Obviously first time in the stadium. We anticipating it being loud, so we practiced a lot of loud music, especially that one song that was played. So that was... it was fun in that aspect of the game. But as far as we learned, just being more efficient on third downs. (The) Quarterback's jobs (is) to stay on the field, score points. So I need to find ways to keep those routes going."

(On the challenge of teams having more film on him now): "I think teams do that to everybody. I just so happened to play some more football, so I have some more film. But the NFL is not easy. It is not for everybody. But it's our job to go out there. It's part of the job description to go out there, be ready to play against what they have."

(On Brian Daboll stating he's starting next week) "He believes in me. I'm going to continue to try to earn his trust and all that each play that I'm on the field."

(On how he felt his performance was today) "Average. Two things I want back for sure. I guess I just need to be that spark for the offense and just get us to score points more."

(On the two things) "Probably the first one of the game to (Darius) Slayton. And then one to (Darren) Waller on the right side in the fourth quarter."

(On how critical he is of himself) "Very critical. I'm always harder on myself than anybody else but at the same time I'm realistic with myself. I don't want to try to beat myself up over things, but it's all learning experiences. A routine throw that I make 10 times out of 10 to Waller that I missed just cannot happen. So I'm going to beating myself up over that one for sure. But just watch the film, see what we could have done differently if I could have done anything different, then will go from there until next week."

(On what he makes of the seven sacks) "It's a little bit of everything. I mean at times sometimes it's just the pressure look, sometimes it's a cover sack, sometimes I can get the ball out and I'd maybe just missed somebody. I mean it's all three of those that goes into it, I think I've said in the past just when we've had a couple other sack games just it's not just on the offensive line. It's not just on the quarterback, not just on the receivers kind of a different scenario every time."

(On how hard it is to be taken off and taken to the locker room before going back in) "There was a little bumps in the road. I'll say just because I didn't get to have my halftime adjustments and all that and just like talk and just reset with the guys. But at the same time it's the job. You get thrown into it you're expected to play and do everything at your best which we got going at times, we just need to be more consistent."

#### LB BOBBY OKEREKE

(On how Derek Carr was running the Saints offense that made it difficult to stop) "He's a vet in this league and we didn't do a lot to get him off his rhythm. So, they were just executing. They were hitting their shots; they were hitting their check downs. Run game was bleeding on us. They just p layed a more complete game than we did."

(On not performing to expectations after a three-game win streak) "It is tough. It is just one game. We have three more left so we'll watch the film from this, get the corrections done and move onto the next."

(On if they felt like they had an opportunity to turn it around going into the second half) "Yeah we felt like we had an opportunity. Defensively we've been talking all week about embracing the challenge and really if we want to put our team in position to win it's got to be on us. Executing, creating turnovers, really just getting that momentum swinging coming out in the second half and having them go down and drive and score, that's not what we need. We just got to do better from that standpoint.

(On having no turnovers today and if they are sometimes just lucky): "Yeah it is just the flow of the game. But history tells if we get turnovers we'll win the game. So we just got to put an extra emphasis on that in practice, get out mindset right about that and we'll get a better result.