

#### NEWS RELEASE

ONE COWBOYS WAY 🛧 FRISCO, TEXAS 75034 🖈 P:972.497.4959 🖈 WWW.DALLASCOWBOYS.COM

REGULAR SEASON GAME #12 THURSDAY, NOVEMBER 29,2018 Dallas Cowboys vs New Orleans Saints AT&T STADIUM - 7:20 P.M. (CST)

#### **PUBLIC RELATIONS CONTACT**

	972-497-4953	rdalrymple@dallascowboys.net
Scott Agulnek	972-497-4956	sagulnek@dallascowboys.net
Joe Trahan	972-497-4552	jtrahan@dallascowboys.net
Dave Abbruzese	.972-497-4355	dabbruzese@dallascowboys.net
		erobbins@dallascowboys.net
Whitney Faulkner	.972-497-4955	wfaulkner@dallascowboys.net
Ryan Hoepner	.972-497-4252	rhoepner@dallascowboys.net

# 2018 COWBOYS MEDIA GUIDE

Visit the Dallas Cowboys media portal for updated schedules, game notes, game books, flip cards, etc: http://media.dallascowbovs.com. To download the Dallas Cowboys 2018 Media Guide in PDF form, go to the following link:

http://media.dallascowboys.com/media-quide/current-year-2018/

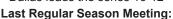
#### **QUICK FACTS:**



Dallas Cowboys (6-5) VS

### New Orleans Saints (10-1)

Series Record: Dallas leads the series 16-12



@ New Orleans 26, Dallas 20 (OT), Oct. 4, 2015

Last Regular Season Meeting in Dallas: Dallas 38, New Orleans 17, Sept. 28, 2014

Last Cowboys Regular Season Win: Dallas 38, New Orleans 17, Sept. 28, 2014

#### Series Streak:

New Orleans has won four of the last five.

#### **COWBOYS & SAINTS**

#### Series Notables:

- The Dallas Cowboys and New Orleans Saints have squared off 28 times with Dallas holding a 16-12 advantage.
  Dallas won 11 of the first 12 meetings against the Saints from
- 1967-1984.
- The Cowboys longest win streak in the series is six games, from 1973-84.
- Dallas won the first nine home games it hosted against New Orleans until the Saints first win in Dallas in 2004.
- Twelve of the last 18 games have been decided by less than 10 points.
- Of the 28 total meetings, 13 have been decided by two-or-more touchdowns.

#### RADIO & TELEVISION

#### **RADIO**

#### KRLD-FM - 105.3 The Fan

Play-by-Play: Brad Sham Analyst: Babe Laufenberg Sideline Reporter: Kristi Scales

Tune into 105.3 The Fan for pregame and postgame coverage before and after every Dallas Cowboys game.

KMVK-FM 107.5 Mega (Spanish) /illalba Analyst: Luis Perez Play-by-Play: Victor Villalba Sideline Reporter: Carlos Nava

Compass Media Network (National)

Play-by-Play: Kevin Ray

**TELEVISION** 





FOX Sports - KDFW FOX 4 in Dallas/Fort Worth - NFL Network/Amazon *Play-by-Play:* Joe Buck Analyst: Troy Aikman

Sideline Reporter: Erin Andrews & Kristina Pink

Cowboys Special Edition KTVT CBS11 in Dallas/Ft. Worth 11:00 p.m. Saturday night

The Jason Garrett Show KTVT CBS11 in Dallas/Ft. Worth Saturdays at 11:30 p.m.

Dallas Cowboys Postgame Show
KTVT CBS11 in Dallas/Ft. Worth
11:00 p.m. following every Cowboys game
Cowboys OT
TXA 21 in Dallas/Ft. Worth
T2:00 p.m. Company data

7:00 p.m. Game days

Somos Cowboys Telemundo 39 in DFW Saturday 10:30 p.m.

#### A Cowboys Win Would:

- Serve as Dallas' fourth straight win, longest since an 11-game win streak in 2016.
- Mark Dallas' second straight win at home against New Orleans, and improve to 11-4 overall at home against the Saints.
- Improve the Cowboys all-time NFC South record to 57-32.
- Up Dallas' overall record in the NFC to 6-3 in 2018.

#### THIS WEEK'S SCHEDULE

# Monday, Nov. 26 (Normal Thursday) 10:35 a.m. Coach Garrett p

Coach Garrett press conference

11:15 a.m. Practice - first portion open to local media

1:15 p.m. Coordinators available 1:30 p.m. Locker room open

Tuesday, Nov. 27 (Normal Friday)

Coach Garrett press conference 10:35 a.m.

11:15 a.m. Practice - first portion open to local media

12:45 p.m. Locker room open

Wednesday, Nov. 28

No availability

Thursday, Nov. 29

7:20 p.m. Friday, Nov. 30 Dallas vs. New Orleans

TBD Coach Garrett conference call

Saturday, Dec. 1 - Monday, Dec. 3

No availability

#### **★ DALLAS COWBOYS DIGITAL ★**

#### DallasCowboys.com



The Dallas Cowboys official website is your one-stop shop for all breaking news, analysis and opinion, along with unique X's and O's breakdown featured in written content, videos and radio podcasts. DallasCowboys.com offers the best collection of timely articles, press conferences and videos, combined with the best spot to purchase tickets and order merchandise from the Cowboys Pro Shop. From the latest news to the latest apparel, there is no better place to visit than DallasCowboys.com

#### **Daily Podcasts**

**Talkin' Cowboys** – True to its name, the "Talkin' Cowboys" podcast delivers knowledgeable, entertaining coverage of America's Team. Taylor Stern, Bryan Broaddus, Mickey Spagnola and Rob Phillips supply spirited debate, team updates and exclusive interviews weekdays during football season.

**Cowboys Break –** This daily show is serious about the Cowboys, without taking themselves too serious in the process. Also known as "The Lunch Break," this one-hour podcast enters Season 13 with Derek Eagleton and Nick Eatman, who are now joined by beat writer David Helman along with other featured guests. The crew discusses the current state of the team, including fan opinion from calls and social media, giving analysis on the day-to-day events with a mix of historical perspective.

**Hangin' with the Boys –** What do a former Dallas Cowboys Pro Bowler, a current Dallas Cowboys editor and a Dallas Cowboys programming guy have in common? Absolutely nothing. If you're looking for a show that's hard core football all the time, you might want to try another dallas-cowboys.com podcast. If you're looking for some guys that enjoy talking about Cowboys football but also enjoy giving each other a hard time and having fun, then this is the show for you. Join six-time Pro Bowler Nate Newton, along with Kurt Daniels and Shannon Gross.

#### Dallas Cowboys on Social Media







/dallascowboys



@dallascowboys



@dallascowboys



/dallascowboys









DALLAS COWBOYS (6-5) VS. NEW ORLEANS SAINTS (10-1) • THURSDAY, NOV. 29, 2018 7:20 P.M. CST

# Player Spotlight

# **9** AMARI COOPER

Amari Cooper caught eight passes for 180 yards on Thanksgiving against the Redskins, the most receiving yards by any Cowboys player in 51 Thanksgiving Day contests:

Most Receiving Yards on Thanksgiving Day, Cowboys History							
Date	Opponent	Player	Rec.	Yards	Avg.	TD	
11/22/18	Washington	Amari Cooper	8	180	22.5	2	
11/28/91	Pittsburgh	Michael Irvin	8	157	19.6	- 1	
11/26/09	Oakland	Miles Austin	7	145	20.7	- 1	
11/23/67	St. Louis	Lance Rentzel	5	145	29.0	2	
11/22/12	Washington	Dez Bryant	8	142	17.8	2	

Cooper has been a force at moving the chains for the Dallas offense since he arrived, and from Weeks 9-12 he ranks fifth in the NFL with a first down conversion rate of 86.4%, picking up a first down on 19-of-22 catches as a Cowboy. He trails only Chris Godwin (15-of-16), Robert Woods (12-of-13), Tre'Quan Smith (11-of-12) and Mike Evans (14-of-16).

Cooper recorded a 90-yard touchdown reception against Washington, tied for the third-longest reception by a Cowboys player in team history. Cooper's 121 yards after the catch are the second-most in the NFL in 2018 (Albert Wilson, 139, 10/14), and are the third-most single-game yards by a Cowboys receiver since 1992 (Miles Austin, 152, 10/11/09; Marion



Ezekiel Elliott has 18 games with at least 100 rushing yards since the Cowboys drafted him in the first round of the 2016 NFL Draft, the most in the NFL over that span. No other player has more than 12 games in the same time period. Elliott leads the NFL in rushing yards (1,074), is third in yards after contact (388), and ranks second in the league with a 15-plus yard rush on 41.3%\* of his carries (Saquan Barkley, 49.9%) in 2018.

The Cowboys defense has prevented the big play in 2018, allowing only 34 plays of 20-plus yards on the season, fourth-fewest in 2018. Dallas also ranks near the top of the league in forcing negative plays on defense, placing ninth with 74 forced negative plays (28 sacks, six negative passes and 40 negative rushes).

Byron Jones has shut down opposing receivers in 2018, allowing a passer rating of only 67.4 on throws against him, and is one-of-two players in 2018 to limit opposing receivers to a catch percentage of 50%-or-less (50.0%) and not allow a single touchdown in coverage (Brandon Carr, 49.1%).



#### 2018 UPCOMING MILESTONES AND CURRENT NOTES

With the second half of the 2018 season underway for the Dallas Cowboys, the following information pertains to the most current notes, rankings and upcoming milestones:

#### 2018 DALLAS COWBOYS CURRENT TEAM/PLAYER RANKINGS:

- \* The Cowboys rushing attack ranks fifth in the league with an average of 134.5 yards-per-game, led by Ezekiel Elliott, whose 1,074 rushing yards are tops in the league (RUSHING TO THE TOP page 15).

  \* Additionally, Dallas' 4.87 yards-per-carry is fifth in the NFL and 84 rushing first downs are sixth (RUSHING TO THE TOP page 15).

  \* The Cowboys have 45 "Big-Play" runs of 10-plus yards to place fifth in the NFL (BIG PLAY RUNS page 15).

  \* Dak Prescott leads the NFL in rushing touchdowns (five) and is fifth among NFL quarterbacks with 279 rushing yards (RAYNE MAN -

- page 12).
  Ezekiel Elliott has posted six 100-yard rushing games to tie the most in the NFL in 2018, and he has the most (18) from 2016-18 (KEEP
- IT 100 page 13).
  Elliott is tied for the league lead in the NFL with 31 "Big-Play" runs of 10-plus yards, and he also boasts the most (100) from 2016-18

- Elliott is fied for the league lead in the NFL with 31 "Big-Play" runs of 10-plus yards, and he also boasts the most (100) from 2010-18 (BIG PLAY ZEKE page 14).

  Elliott ranks second in the NFL with 1,437 total scrimmage yards (1,074 rush; 363 receiving) (ZEKE & DESTROY page 14).

  Elliott makes up 37% (1,437 total scrimmage yards) of the Cowboys offensive output (DIVIDING UP THE OFFENSIVE PIE page 14).

  Elliott is tied for third in the NFL in total first downs with 66 (ranks second in rushing first downs with 54) ('EZE' DOES IT page 15).

  In four games since acquiring Amari Cooper, he has posted the third-most receiving first downs (19), sixth-most receiving yards (349), tied for the sixth-most receiving touchdowns (three) and tied for the seventh-best receiving average (15.9) from Week 9-12 among all NFL receivers (THE AMARI EFFECT page 15).

  The Dallas offense has improved in multiple offensive categories since acquiring Cooper (CONTINUING THE AMARI EFFECT page 15).

  The Cowboys are holding opponents to 19.4 points-per-game (213 total points), fourth-fewest in the NFL (POINTS HARD TO COME RY page 16).

- BY page 16).

  The Dallas defense ranks eighth overall in total defense, limiting opponents to 331.1 yards-per-game (TOP TEN D page 16).

  The Cowboys defense is fifth in the redzone, allowing only 15 touchdowns in 31 offensive appearances (48.4) (RED DEFENSE RE-

#### 2018 DALLAS COWBOYS UPCOMING MILESTONES - INDIVIDUAL:

\* Amari Cooper (currently at 247) needs three receptions to reach 250 for his career.

- \* With at least 100 rushing yards against New Orleans, it will mark Ezekiel Elliott's fourth straight game over the century mark and tie the longest streak of his career (9/25/16-10/16/16).

  \* Elliott (currently at 18) needs one 100-yard rushing game to tie DeMarco Murray (19) for the fourth-most 100-yard rushing games by a Cowboys rusher in team history (THE BOOK OF EZEKIEL page 13).

  \* With a 100-yard game, Elliott would tie his career-high for a season with seven (2016).

  \* Elliott (currently at 28) needs two rushing touchdowns to become the eighth player in team history to reach 30 in a career.

  \* With at least 200 scrimmage yards, it would mark Elliott's fifth career game with 200 scrimmage yards to serve as the most by a Dallas Cowboy. It would also be Elliott's third such game of the season to establish a franchise record for the most games with at least 200 scrimmage yards in a season (ZEKE & DESTROY page 14).

  \* Elliott (currently at 995) needs five receiving yards to reach 1,000 for his career and become the 16th running back in team history to accomplish that feat.

  \* Elliott (currently at 363) needs one receiving vard to top his 2016 total (363) and catchlish a circle.

- Elliott (currently at 363) needs one receiving yard to top his 2016 total (363) and establish a single-season career-best.

  Elliott (currently at 47) needs three receptions to become the ninth running back in team history to reach 50 receptions in a season.

  Elliott (currently at two) needs one receiving touchdown to establish a single-season career-high.
- \* By playing against New Orleans (11/29), L.P. Ladouceur (currently fourth at 216) will tie Bill Bates (217) for the third-most games played in franchise history.
- DeMarcus Lawrence DE

  DeMarcus Lawrence (currently at 8.5) needs 1.5 sacks to reach 10.0 sacks on the season to mark the first time a Dallas defender has posted double-digit sacks in consecutive seasons since DeMarcus Ware had a streak of five seasons from 2007-11.

  Lawrence (currently at 32.0) needs 2.0 sacks to top Anthony Spencer (33.0) for eighth on the team's all-time sacks list. With 3.0 sacks he ties Charles Haley (34.0) for seventh.
- Brett Maher (currently at four) needs to make one 50-yard field goal to tie Dan Bailey's 2014 & 2015 totals for the second-most made in single season team history. With two he ties Bailey's 2013 total for the most made in a single season team history (NO PROBLEM FROM FIFTY page 17).
- Dak Prescott QB

  Dak Prescott (currently at 1,285) needs 24 pass attempts to top Craig Morton (1,308) for sixth all-time in franchise history (DAK TO THE FUTURE page 10).

  Prescott (currently at 58) needs 11 rushing attempts to top Quincy Carter (68 2003) for the most by a Cowboys quarterback in a
- single seàson.
- \* With a rushing touchdown against New Orleans, it will mark Prescott's fourth straight game to increase his career-long streak.

  \* Prescott (currently at five) needs one rushing touchdown to tie his 2016 and 2017 totals for the most rushing scores by a Cowboys quarterback in a single season in team history.
- <u>Jaylon Smith LB</u>
  Jaylon Smith (currently at 95) needs five tackles to establish a single-season career-high and cross the century mark in tackles for the first time in his career.
- Smith (currently at 194) needs six tackles to reach 200 for his career.
- Leighton Vander Esch LB
  Leighton Vander Esch (currently at 119) needs 18 stops to move past Dexter Coakley (136 1997) and take over as the all-time leader in tackles by a rookie (TACKLE LIKE A ROOKIE page 16).

#### 2018 POSTGAME NOTES - VS WASHINGTON (11/22)

#### 2018 DALLAS COWBOYS POSTGAME NOTES VS WASHINGTON (11/22) - TEAM:

- \* The Dallas Cowboys hosted their 51st game on Thanksgiving Day, and with the victory, Dallas improved its all-time Thanksgiving Day record to 31-19-1.
- The victory was also the eighth against the Redskins, first since 2016 most against any opponent on Turkey Day as Dallas upped its record against Washington to 8-1 during the teams' holiday-high ninth matchup.

  \* Dallas improved its 2018 record in the NFC East to 3-1, and 5-3 overall in the NFC.

- \* It was the Cowboys third win in a row, longest of the season, and the longest since a three-game streak last season (11/30-12/17).
- \* The Cowboys defense had three interceptions in the game the first time that has happened since the unit had three picks against Tampa Bay (12/18/16).
- \* Dallas has not allowed a single opposing rusher over 100 yards in eight straight games, and 10-of-11 games played this season. They have also held opposing teams to under 100 net yards rushing in three straight games.

DeMarcus Lawrence and Anthony Brown are the first Cowboys to record a sack statistic and an interception since Ronaldo McClain did it against Tennessee (9/14/14).

Dallas' offense notched 404 total net yards - third-highest output this season and the third time the offense has reached 400 yards in a game.

#### 2018 DALLAS COWBOYS POSTGAME NOTES VS WASHINGTON (11/22) - INDIVIDUAL:

#### Cole Beasley - WR

\* Cole Beasley reached 300 career receptions.

Amari Cooper - WR

\* Amari Cooper led the team with eight receptions for 180 yards and two touchdowns.

- \* Cooper's 180 receiving yards were the most by a Cowboy's receiver on Thanksgiving Day, and the most receiving yards by a Cowboy's receiver since Dez Bryant had 224 against New Orleans (12/23/12).
- \* It is also the first time Dallas has had a 100-yard receiver`since Cole Beasley posted 101 yards against Jacksonville (10/14/18).
- \* Cooper's 180 yards were the second-most of his career, and are tied for the fourth-most by any NFL receiver in a game this season (FLYING THE COOP - page 15).

Cooper's eight receptions tied for the fifth-most of his career.

\* His 90-yard touchdown reception set a career-long, and is the longest reception by any NFL receiver in 2018. It was also the longest since Jason Tucker had a 90-yard touchdown catch against the N.Y. Giants (1/2/00).

#### Ezekiel Elliott - RB

- \* Ezekiel Elliott rushed 26 times for 121 yards and a touchdown and caught five passes for 22 yards, for a total of 143 scrimmage yards. \* Elliott's 121 rushing yards allowed him to reach 1,000 on the season his second career 1,000-yard rushing season. With two 1,000-yard rushing season.
- yard rushing seasons, Elliott tied Calvin Hill (1972-73) and DeMarco Murray (2013-14) for the third-most in team history (GOOD FOR ANOTHER 1K - page 13).
- \* It was Elliott's 18th career 100-yard rushing game in the regular season, good for fourth all-time, and Dallas moved to 15-3 when he tops 100 yards on the ground, 5-1 in 2018 (THE BOOK OF EZEKIEL page 13).

  \* It was will Elliott's third straight game over the century marked tied the second-longest streak of his career (10/8/17-10/29/17).

\* Elliott became the first NFL runner this season to top 100 rushing yards against Washington.

- \* By totaling 26 carries, Elliott posted his 26th career game with at least 20 carries and the Cowboys improved to 20-6 in those games (THE BOOK OF EZEKIEL page 13).
- \* Èlliott had one rushing touchdown to´break a tie with Herschel Walker (27) and tie Ron Springs and DeMarco Murray (28) for eighth on the club's all-time list.
- \* Elliott's 28 rushing touchdowns are the second-most to Todd Gurley (32) by any NFL rusher since entering the league in 2016.

\* Elliott's 22 receiving yards gave him 363 on the season to tie his 2016 total.

\* It was Elliott's fourth straight game with 100 yards from scrimmage, tied for the fourth-longest streak of his career.

#### Zack Martin - G

\* Zack Martin played and started in his 75th career - and consecutive - game.

#### Dak Prescott - QB

- \* Dak Prescott completed 22 passes on 31 attempts for a season-high 289 yards with two touchdowns, no interceptions and a 121.6 rating - highest of the season. He also rushed six times for 18 yards and a touchdown.
- \* Prescott's 90-yard touchdown pass to Amari Cooper in the third quarter was the longest pass of his career, the second-longest pass play by any duo in the NFL this season and tied for the third-longest pass in Cowboys history (THROWING BOMBS - page 12).
- \* Prescott is the first Cowboys quarterback with two 40-yard touchdown passes in a single quarter since Tony Romo had two at Detroit (10/27/13).
- \* With two passing touchdowns and a rushing touchdown, Prescott posted his seventh such game in his career to break a tie with Roger Staubach for the most in team history (TDS BY LAND AND AIR - page 12).
- rIt was also Prescott's 12th career game with at least one passing touchdown and a rushing touchdown to break a tie with Steve Grogan for sole possession of the second-most by a player in his first three seasons in NFL history (TDS BY LAND AND AIR - page 12).

\* It was Prescott's third straight game with a rushing touchdown, the first time he has accomplished this in his career.

\* Prescott had six rushing attempts to give him 58 on the season to top both his 2016 and 2017 totals (both at 57) and establish a single-season career-best.

#### Leighton Vander Esch - LB

\* Leighton Vander Esch's 11 tackles gave him 119 on the season (according to coaches film) and allowed him to top Robert Jones (108 – 1992) and Michael Downs (110 - 1981) for the third-highest tackle total by a rookie in team history, since 1981 when the start started to be tracked by coaches film (TACKLE LIKE A ROOKIE - page 16).

# JASON GARRETT **Head Coach** 2011-2018



### **AWARDS & HONORS**

2016

NFL Coach of the Year

2007

**Pro Football Weekly's NFL Assistant Coach of the Year** 



**NFC East Division Titles** 



Different players selected to the Pro Bowl since 2010 for a total of 44 appearances.

#### TOP FINISHES

Since 2014, Jason Garrett has led the offense to the top of the rankings in several key categories:

Rush Yards-Per-Game (137.7)

Yards-Per-Rush (4.65)

Rushing Touchdowns (66)

Passing TD% (5.1%)

Passing Yards-Per-Attempt (7.48)



Jason Garrett is the first former Dallas Cowboys player to become the team's head coach.

### **HEAD COACHES**

#### JASON GARRETT (73-58, 8th Year)

Jason Garrett was named the eighth head coach in Dallas Cowboys history on January 5, 2011. Garrett became the first former Dallas Cowboys player to become the team's head coach. As a backup quarterback during his playing career in Dallas, he started nine-of-23 games played and was a member of teams that won six division titles and three Super Bowl championships.

Garrett was elevated to the Cowboys top job after taking over as the team's interim head coach midway through 2010. He guided the club to a 5-3 mark to finish the season after the team started 1-7. He led Dallas to an 8-8 record, narrowly missing the playoffs and an NFC East Division title in each his first three full seasons as head coach (2011-13). Garrett guided the 2014 squad to an NFL-best tying 12-4 record, the club's 22nd Division title - 18th NFC East title - 31st postseason appearance and 34th playoff win. His team fought through adversity in 2015, especially on the injury front where they endured injuries to Tony Romo, Dez Bryant and Orlando Scandrick amongst others, while slipping to 4-12 on the season. The team bounced back under Garrett in 2016, completing the club's largest one-season turnaround in franchise history with a nine-game difference, finishing with a 13-3 record in 2016. The record included beginning the season 0-1 and going on to win 11 straight games - the longest single-season win streak in team history. Garrett's Cowboys won their second division championship with him at the helm, while earning the NFC's top overall seed and hosting an NFC Divisional Playoff Game for the first time since 2007. He was named AP Coach of the Year for his team's 2016 accomplishments. The 2017 Cowboys finished 9-7, just missing the playoffs, but their record gave them back-to-back winning seasons for the first time since 2008-09.

From 2007-13, when Garrett was brought on board as the Cowboys offensive coordinator, the unit finished among the NFL's top-10 in total offense in five of his seven years at the helm: 2013 (10th), 2012 (6th), 2010 (10th), 2009 (2nd) and 2007 (2nd). The team has set single-season records in a handful of categories, including topping 6,000 net yards for the first four times in franchise history (2009- 6,390; 2011 - 6,008; 2014 - 6,138 and 2016 - 6,027). Since his arrival in 2007, not only has the team set single-season records in numerous offensive categories, but the club's cumulative numbers for gross passing yards (39,993) and total points (3,919) represent the best totals over a 10-year span in the history of the organization while the club's 58,567 total net yards are second.

SEAN PAYTON (122-77, 12th Year)
Since he was hired as head coach of the New Orleans Saints in 2006, Sean Payton has established himself as one of the most successful coaches in the NFL. Payton has led the Saints to six playoff berths, four NFC South division titles, and in 2009, captured the franchise's first World Championship with a 31-17 win over the Indianapolis Colts in Super Bowl

Payton has a 122-77 overall record (.613), including a 7-5 postseason mark (.583) after the franchise had won only one playoff game prior to his arrival. Payton holds the club's top win total and winning percentage for a head coach.

The 2017 Saints produced an 11-5 regular season record producing their first playoff berth since 2013. In running back Alvin Kamara and cornerback Marshon Lattimore, the 2017 Saints were the first team to have both the Associated Press NFL Offensive Rookie of the Year and

Defensive Rookie of the Year since 1967.

In 2009 en route to the Super Bowl XLIV title, Payton guided the Saints to the team's second NFC South title in four seasons with a 13-3 record. Along the way, the Saints set a franchise-record for most regular season wins in (13). Their 16 overall victories were the most in the club's history. The Saints also posted the franchise's longest winning streak and best start when they won their first 13 contests. Payton once again was named as the top head coach in the NFL by numerous media outlets and recognized football chapters.

Payton scrapped the traditional timetable for rebuilding a club in 2006. In his opening season as a head coach, the Saints jumped out to a 3-0 record - a first in team history, equaling the team's win total from the previous year - and clinched the NFC South title before the regular

Payton was hired as the 14th head coach in Saints history on Jan. 18, 2006 after serving as a member of the Dallas Cowboys coaching staff from 2003-05 under 2013 Pro Football Hall of Fame inductee Bill Parcells. Payton went to Dallas following four years with the New York Giants (1999-2002), the last three as offensive coordinator after spending his first season as quarterbacks coach.

Since his first year as a play-caller in 2000, every passer under Payton's guidance has thrown for over 3,000 yards.

#### **COWBOYS & BANK OF AMERICA**

Bank of America has supported the military and their families for over 90 years, and is committed to helping service members, veterans, and their families overcome unique challenges as they transition back into civilian life. Bank of America is proud to be the Official Bank of the Dallas Cowboys and a member of #CowboysNation. This year, in partnership with the Veterans Association of Real Estate Professionals (VAREP), Bank of America is presenting a house to a deserving military family during an on-field moment at the game. Learn more about Bank of America's commitment at BankofAmerica.com/militarysupport.

### **ALL-TIME WINNING TRADITION**

The Dallas Cowboys own the league's highest all-time regular season winning percentage by current NFL teams:

Highest Win Po	ercent	age - NFL	. Regu	lar Season
Team	W	L	T	Pct.
Dallas	. 508	379	6	.573
Green Bay	. 741	568	38	.566
Chicago	. 757	582	42	.565
New England	. 497	389	9	.561
Miami		357	4	.558

Dallas' combined winning percentage of .572 in both the regular and postseasons is also tops in the league:

<b>Highest Win Percentag</b>	je - NF	L Regula	ar Sea	son & Postseason
Team	W	L	Т	Pct.
Dallas	542	406	6	.572
Green Bay	775	590	38	.567
New England	531	409	9	.565
Chicago		600	42	.563
Miami		378	4	.554

\* Since 1972, ties have been calculated as half-win and half loss. Prior to 1972 tie games were ignored in calculating a team's winning percentage. Ties since 1972: Dallas (0), New England (0), Miami (1) Chicago (1), Green Bay (8).

#### A WINNING TREND

The Dallas Cowboys entered the 2018 season as one-of-12 teams in the league with at least 500 regular season wins. Last season at the N.Y. Giants (12/10/17), Dallas became just the 12th team with 500 regular season wins. The Cowboys are currently 12th on the NFL's all-time regular season wins list:

Chicago	757	LA Rams	565
Green Bay	741	Detroit	557
N.Y. Giants	690	Arizona	552
	090	Alizulia	JJZ
Pittsburgh	621	San Francisco	530
( Altropargi	~		
Washington	599	Indianapolis	512
Philadelphia	568	Dallas	508
Priliageibnia	200	Dallas	อบอ

#### **GETTING TO FIVE HUNDRED**

The Dallas Cowboys notched the franchise's 500th regular season win after a victory at the N.Y. Giants (12/10/17). Dallas reached that mark in 879 games, second-fastest all-time in NFL history only to Chicago's league-best 863 games. The win also served as Jerry Jones' 250th regular season win as the Dallas Cowboys Owner, President and General Manager:

#### Fastest to 500 Wins (Regular Season) - NFL History

			All-Tille
Founded	500th Win	Gms	Win Total
1920	11/17/85	863	757-582-42
1960	9/28/14	879	508-379-6
1950	10/20/13	929	530-469-14
1925	12/11/94	935	690-593-33
1953	12/5/16	946	512-458-7
1921	11/13/94	962	741-568-38
1937	11/18/07	969	565-560-21
1932	9/12/04	979	599-586-28
1933	9/16/07	998	621-540-21
1933	11/15/10	1,059	568-596-25
1930	10/2/11	1,125	557-655-32
1920	9/30/12	1,228	552-739-40
	1920 1960 1950 1955 1953 1937 1932 1933 1933 1930	1920 11/17/85 1960 9/28/14 1950 10/20/13 1925 12/11/94 1953 12/5/16 1921 11/13/94 1937 11/18/07 1932 9/12/04 1933 9/16/07 1933 11/15/10 1930 10/2/11	

#### **500 COMBINED WINS**

With the win against New Orleans (9/28/14), the Dallas Cowboys earned their 500th team win (including postseason), becoming the 11th team in NFL history (now at 13 teams) to reach that mark. They did it in 880 games, the second-fastest team to reach that total:

# Fastest to 500 Wins (Reg. & Postseason) - NFL History All-Time

Team	Founded	500th Win	Gms	Win Total
Chicago	1920	11/17/85	870	774-600-42
Dallas	1960	9/28/14	880	542-406-6
New England	11960	12/4/16	911	531-409-9
San Francisco	1950	10/9/11	937	560-489-14
N.Y. Giants	1925	10/17/93	941	714-618-33
Indianapolis .	1953	9/28/14	951	534-481-7
Green Bay	1921	10/10/93	960	775-590-38
Washington	1932	11/20/00	962	622-605-28
LA Rams	1937	12/5/04	964	584-585-21
Pittsburgh	1933	12/18/04	1,002	657-566-21
Philadelphia.	1933	12/28/04	1,068	590-617-25
Detroit	1930	12/12/10	1,135	564-668-32
Arizona	1920	12/11/11	1,234	559-748-40

#### **HEAD COACH WINS**

With the team's 6-5 record in 2018, Dallas Cowboys Head Coach Jason Garrett's current regular season record as the head coach of the Dallas Cowboys stands at 73-58 - the second-most wins all-time in team history:

Most Regular Se	ason Wins	by a Co	wboys F	lead C	oach
Coach	Years	Won	Loss	Tied	Pct
Tom Landry	. 1960-88	250	162	6	.605
Jason Garrett*	. 2010-18	73	58	0	.557
Jimmy Johnson	. 1989-93	44	36	0	.550
Barry Switzer	. 1994-97	40	24	0	.625
Bill Parcells		34	30	0	.531
Wade Phillips	. 2007-10	34	22	0	.607
Chan Gailey	. 1998-99	18	14	0	.563
Dave Campo	. 2000-02	15	33	0	.313

\*Record under Coach Garrett includes games as interim head coach in 2010 (5-3).

Among current NFL head coaches, Garrett ranks 10th in regular season wins:

Most Regular Season	Wins	<ul> <li>Current</li> </ul>	NFL He	ead Co	aches	
Coach	Yrs	Won	Loss	Tied	Pct	
Bill Belichick	23	258	121	0	.681	
Andy Reid	19	192	122	1	.611	
Mike McCarthy	12	125	76	2	.621	
Marvin Lewis		130	118	3	.524	
Mike Tomlin	11	123	63	1	.660	
Pete Carroll	12	118	84	1	.584	
Sean Payton	11	115	72	0	.615	
John Harbaugh	10	99	72	0	.579	
Jon Gruden		97	90	0	.519	
Jason Garrett	8	73	58	0	.557	

### PLAYER HIGHLIGHTS VS. SAINTS

#### Cole Beasley - WR

Has nine receptions for 94 yards in three games.

#### Amari Cooper - WR

In one game at New Orleans (9/11/16) while with Oakland, caught six passes for 137 yards.

#### Tyrone Crawford - DL

In two games made five stops, six quarterback pressures and a pass breakup.

#### Jeff Heath - S

Has 15 tackles and two pass breakups in three games. Registered a career-high 13 tackles at New Orleans (11/10/13).

#### Allen Hurns - WR

In one game at New Orleans (12/27/15) while with Jackson-ville, made eight receptions for 107 yards and two touchdowns.

In three games has a gross average of 45.8 and a net average of 41.8 on 17 punts, with nine downed inside the 20-yard line and a long of 56 yards.

#### DeMarcus Lawrence - DE

In one game at New Orleans (10/4/15), collected his first career regular season sack along with four tackles and three pres-

#### Damien Wilson - LB

Logged his first career defensive stats at New Orleans (10/4/15) with seven tackles, two tackles for loss and a quarterback pressure.

#### SERIES HISTORY

The Cowboys and Saints have squared off 28 times with Dallas holding a 16-12 series advantage. Below is a look at the results for each game of the series:

		Dal				Dal	
Date	Loc.	W/L	Score	Date	Loc.	W/L	Score
10/15/67	Dal	W	14-10	12/2/90	Dal	W	17-13
11/12/67	NO	W	27-10	12/8/91	Dal	W	23-14
11/3/68	NO	W	17-3	12/19/94	NO	W	24-16
9/28/69	NO	W	21-17	12/6/98	NO	L	3-22
11/9/69	Dal	W	33-17	12/24/99	NO	L	24-31
10/17/71	NO	L	14-24	12/28/03	NO	L	7-13
9/24/73	Dal	W	40-3	12/12/04	Dal	L	13-27
9/19/76	NO	W	24-6	12/10/06	Dal	L	17-42
11/19/78	Dal	W	27-7	12/19/09	NO	W	24-17
12/19/82	Dal	W	21-7	11/25/10	Dal	L	31-34
9/25/83	Dal	W	21-20	12/23/12	Dal	L(OT)	31-34
10/21/84	Dal	W(OT	30-27	11/10/13	NO	Ĺ	49-17
10/3/88	NO	Ĺ	17-20	9/28/14	Dal	W	38-17
9/10/89	NO	L	0-28	10/4/15	NO	L(OT)	20-26

<sup>\*</sup> NFC Divisional Playoffs

#### **DOWN SOUTH**

The Dallas Cowboys will face all teams from the NFC Souththis season. This week's game against the New Orleans Saints is the third of four games against NFC South foes, as they previously lost to Carolina in Week 1 and defeated the Atlanta Falcons in Week 11. Along with this week's game, they will also host Tampa Bay on Dec. 23

Overall, Dallas is 56-32 against the NFC South, and 16-12 against the Saints:

#### Dallas vs. NFC South

Team	W	L	т	Win%	Current Streak	
Tampa Bay	14	4	0	.777	W1	
Carolina	9	5	0	.642	L2	
Atlanta	17	11	0	.607	W1	
New Orleans	16	12	0	.571	L1	
Div. Totals	56	32	0	.636	W1	

#### **INSIDE THE SERIES HISTORY**

The series between the Dallas Cowboys and New Orleans Saints started in 1967. In total, there has been 28 games...

#### In the 28 games of the series there has been:

- 10 games decided by less than seven points
- Nine games decided by more than 14 points
- Thirteen games decided by double digits
  One season opener (1989) and one season finale (2003) both Dallas losses in New Orleans
- Five Sunday night games, two Monday night games, a Friday night game and two Saturday night games
- Three overtime games two New Orleans wins (2012, 2015) and one for Dallas (1984)
- A Christmas Eve game (1999) and a Thanksgiving Day game
- A 20-point win by Dallas biggest Cowboys win (11/19/78)
- A 32-point loss by Dallas biggest Cowboys loss (11/10/13)
- A 10-4 record when playing in Dallas
- A 6-8 Dallas record when playing in New Orleans
- 591 points scored by Dallas, 550 allowed
- Cowboys averaging 25.1 points-per-home game and yielding
- Dallas averaging 17.0 points-per-road game and yielding 20.1
- A 20-point home win biggest Cowboys home win (11/19/78)
- A 25-point home loss biggest Cowboys home loss (12/10/06)
- An 18-point road win biggest Cowboys road win (9/19/76)
- A 32-point road loss biggest Cowboys road loss (11/10/13)

#### ALL-TIME STAT COMPARISON

This week's game is the 29th regular season game between Dallas and New Orleans. Below is a look into the stats of the series:

	TEAM TOTALS	
	Cowboys	<u>Saints</u>
Wins	16	12
Points	591	550
Total Net Yards	9,332	9,195
Net Rushing Yards	3,681	3,064
Net Passing Yards	5,651	6,131

#### SINGLE-GAME TEAM-HIGHS

	<u>Cowboys</u>		<u>Saints</u>		
Points	40	9/24/73	54	10/18/70	
Points4	-57	10/3/88	625	11/10/13	
		11/25/10			
Net Rushing Yards2	213	9/28/69	242	11/10/13	
Net Passing Yards4	-06	10/23/12	446	12/23/12	

#### SINGLE-GAME INDIVIDUAL HIGHS Cowboys <u>Saints</u> **Passing Yards**

416- T. Romo 12/23/12 446- D. Brees 12/23/12 **Rushing Yards** 

152- T. Dorsett 11/19/78 166- G. Rogers 12/19/82

**Receiving Yards** 224- D. Bryant 12/23/12 153- M. Colston 12/23/12

#### FIRST TIME...LAST TIME

The first time these two clubs met, the Cowboys got off to a 3-1 start in the 1967 season. Dallas hosted New Orleans on Oct. 15 and improved to 4-1 after handing the Saints a 14-10 loss in front of 64,128 fans.

The last time these two teams met was during the 2015 season. Dallas traveled to New Orleans where they fell 26-20 in overtime to the Saints in front of 73,009 fans.

#### 2018 STATISTICAL COMPARISON

(league ranking)					
, ,	Cowboys	Saints			
Record	6-5	10-1			
Scoring Avg. (NFL rank)	21.2 (23)	37.1 (1)			
Opp. Scoring Avg. (NFL rank)	19.3 (4)	23.2 (15)			
Total Off. (NFL rank)		416.6 (5)			
Rushing Off. (NFL rank)	134.5 (5)	133.1 (6)			
Passing Off. (NFL rank)	199.5 (28)	283.5 (6)			
Total Def. (NFL rank)	331.1 (8)	358.9 (15)			
Rushing Def. (NFL rank)	93.6 (4t)	73.2 (1)			
Passing Def. (NFL rank)	237.5 (12)	285.7 (30)			
Kickoff Return Avg	23.7 (11)	22.8 (17)			
Punt Return Avg		5.3 (27)			
Turnover Margin	+3 (13t)	+8 (5t)			
Penalties	60	59			
Penalty Yards	508	575			
Opp. Penalties		55			
Opp. Penalty Yards	379	513			

#### DATING GAME

This week's game against the New Orleans Saints is being played on Nov. 29. In the 58 years of Cowboys football, there have been only two Nov. 29 games. The Cowboys hold a 1-1 record when playing on Nov. 29. The Cowboys have only faced Green Bay on Nov. 29, a 21-45 loss in 1964 and a 37-27 win in 2007:

	Opp/	Dal			Opp/	Dal	
Date	Loc.	W/L	Score	Date	Loc.	W/L	Score
11/29/64	GB	L	21-45	11/29/07	GB	W	37-27

#### PICK A DAY, ANY DAY

This week's game is Dallas' fifth Cowboys Night Record and final scheduled primetime game in 2018. This season is the 13th straight in which Dallas plays threeor-more primetime games.

In total, Dallas has played in 168 primetime kickoffs - 83 Monday

Monday	47-36
Monday Wednesday	1-0
Thursday	4-1
Friday	0-1
Saturday	6-6
Sunday	34-32
Total	92-76

night, five on Thursday, one each Wednesday and Friday, 12 Saturday and 66 on Sunday. The Cowboys hold a 92-76 record in primetime games. Dallas' longest primetime win streak was 11 games (2006-08) and its longest losing streak was six (2010-11). Dallas won 12 straight primetime road games from 2005-09. The Cowboys are 2-2 on primetime in 2018.

#### SOLD OUT STADIUMS

The Cowboys have played in front of sold out stadiums in 463 of their last 465 games (including playoffs) and in 265 consecutive games. They played in front of sold out crowds in 153 consecutive games at Texas Stadium (including playoffs) - dating back to Dec. 16, 1990 against Phoenix, their last home non-sellout. Dallas opened what is now named AT&T Stadium with the largest crowd to witness a regular season NFL game with 105,121 tickets distributed and have 79 straight sellouts (including playoffs). The Cowboys have sold out each of their last 230 home games.

On the road, Dallas has played in front of sold out crowds in 132 straight games (including playoffs), dating back to its last road non-sellout - at Arizona (10/20/02).

#### AT&T STADIUM RECORD WHEN...

In 2018 the Dallas Cowboys reached a milestone with their 10th season in what is now AT&T Stadium. This season the Cowboys have a 4-1 record at home.

Dallas' first game at the venue was on Sept. 20, 2009 - a 31-33 loss to the N.Y. Giants. The club's first win came a week later with a 21-7 decision over Carolina. Overall, Dallas owns a 41-36 regular season record - 2-1 postseason - and a 43-37 overall mark at home in AT&T Stadium. Below is a breakdown of the club's record on their home turf:

Regular season	.41-36
Postseason	2-1
Overall	.43-37

September	8-11 14-10	Post
January		2-1
Playing at noon Playing at 3:30 Playing in prime time	14-17	1-1 1-0
Thursday Saturday Sunday Monday	0-2 33-25	1-0 1-1
Fully closed stadium Fully open stadium. Roof open, doors closed Roof closed, doors open	2-4	2-1
Playing against the NFC EastPlaying against the NFC (non-NFC East) Playing against the AFC	14-14	1-0 1-1

Team-by-team							
Team W	L	Pct	Team W	L	Pct		
Arizona0	1	.000	Minnesota1	0	1.000		
Atlanta1	1	.500	New England0	1	.000		
Baltimore1	0	1.000	New Orleans 1	2	.333		
Buffalo1	0	1.000	N.Y. Giants5	2 5	.500		
Carolina1	1	.500	N.Y. Jets0	1	.000		
Chicago1	2	.333	Oakland2	0	1.000		
Cincinnati1	0	1.000	Philadelphia3	6	.333		
Cleveland1	0	1.000	Pittsburgh1	0	1.000		
Denver0	1	.000	San Francisco0	1	.000		
Detroit3	1	.750	Seattle2	2	.500		
Green Bay0	2	.000	Tampa Bay2	0	1.000		
Houston1	0	1.000	Tennessee0	2	.000		
Indianapolis1	0	1.000	Washington7	3	.700		
Jacksonville1	1	.500	_				
Kansas City1	0	1.000	Postseason				
LA/SD Chargers.0	2	.000	Detroit1	0	1.000		
LA/StL Rams2	1	.667	Green Bay0	1	.000		
Miami1	0	1.000	Philadelphia1	0	1.000		

The Cowboys posted a 7-1 home mark in 2016 - including a stadium-record seven-game win streak - for the best home record by a Cowboys team since the stadium opened in 2009:

#### Most Single Season Wins at AT&T Stadium - Dallas Cowboys

Season	Wins	Wins	
2016	7	7	7-1
2009	6	5	6-2
2011	5	4	5-3
2013	5	3	5-3

Dallas extended its home win streak to eight games from Sept. 25, 2016 through Sept. 10, 2017 to tie the fifth-longest home win streak in franchise history, longest at AT&T Stadium:

<b>Most Consecutive</b>	Home Wins - Dallas	Cowboys
Consec Wine	Dates	•

onsec. wins	Dates
18	12/20/98 - 12/12/99
11	9/29/91 - 11/1/92
10	10/11/71 - 11/12/72
9	11/23/75 - 11/25/76
8	11/18/96 - 11/16/97
8	12/20/98 - 12/12/99
R	9/25/16 - 9/10/17





Since 2016, Dak Prescott has produced the second-most game-winning drives in the NFL (12), behind only Matthew Stafford (13).

### **DAK TO THE FUTURE**

In his third pro season, Dak Prescott ranks sixth in completions (838) and seventh in wins (28), passing yards (9,418), passing touchdowns (58) and attempts (1,285) in team history:

#### Dallas Cowbovs All-Time QB Chart

Dallas Cowboys All-Time QB Chart				
WINS AS STARTER         Troy Aikman       94         Roger Staubach       85         Tony Romo       78         Danny White       62         Don Meredith       47         Craig Morton       32         Dak Prescott       28	PASSING YARDS         Tony Romo       34,183         Troy Aikman       32,942         Roger Staubach       22,700         Danny White       21,959         Don Meredith       17,199         Craig Morton       10,279         Dak Prescott       9,418			
ATTEMPTS Troy Aikman	PASSING TOUCHDOWNS           Tony Romo         247           Troy Aikman         165           Danny White         155           Roger Staubach         153           Don Meredith         135           Craig Morton         80           Dak Prescott         58			
COMPLETIONS         Troy Aikman       2,898         Tony Romo       2,829         Danny White       1,761         Roger Staubach       1,685         Don Meredith       1,170         Dak Prescott       838				

### **DAK'S RECORD WHEN...**

Since taking over as Dallas' starting quarterback in 2016, Dak Prescott has compiled a 28-15 regular season record in 43 career starts, and is 0-1 in the postseason.

Below is a look at Prescott's record under several different

circumstances:

Playing at home:		<b>Reg</b> ı 14-	ular	Post 0-1
Playing on the roa	ad:	14-	8	0-1
Playing indoors: Playing outdoors:		15- 13-	7 8	0-1
Playing against the Playin	ne NFC East: ne NFC (non- ne AFC:	11-( NFC East): 10-( 7-	5 6 4	0-1
Playing on artificing Playing on natural	al turf: Il grass:	17- <sup>-</sup> 11-4	11 I	0-1
Throws for over 3	00 yards:	24- 3- 20-	0	0-1 0-1
Throws more than	n one touchd	8- own:15- his passes:25-	4	0-1 0-1
Throws more that	ception: n one interce	2- ption:1-	3 7	0-1
Records at least	100.0 passer	rating:19-	1	0-1
Commits no turno	vers	23-	1	
		14-: 14-		0-1
October: November: December:		6- 9- 6- 0-	4 4 2	0-1
T	Team-	by-team		D-4
Team         W           Arizona         1           Atlanta         1           Baltimore         1           Carolina         0           Chicago         1           Cincinnati         1           Cleveland         1           Denver         0           Detroit         2           Green Bay         1           Houston         0           Jacksonville         1	L Pct 0 1.000 1 .500 0 1.000 0 1.000 0 1.000 1 .000 1 .000 1 .500 1 .500 1 .000 0 1.000 0 1.000 0 1.000 0 1.000 0 1.000 0 1.000 0 1.000 0 1.000 0 1.000 0 1.000 0 1.000 0 1.000 0 1.000 0 1.000 0 1.000 0 1.000 0 1.000 0 1.000	LA Rams	.1 0 .3 2 .1 0 .3 2 .1 0 .2 0 .0 2 .1 0	Pct .000   1.000   .600   1.000   .600   1.000   .600   1.000   1.000   .000   .000   .833
Kansas City1 LA Chargers0	0 1.000 1 .000	Postseason Green Bay	.0 1	.000

#### PRESCOTT TARGETS

In the midst of his young career, Dak Prescott has completed 838-of-1,285 passes for 9,418 yards with 58 touchdowns in 43 regular season games played behind center. Below is a breakdown of Dak's targets by position and player:

### Position Breakdown

	Comp.	Yds			Yds	TD
WR	491	6,159	42	RB153	1,389	6
TE	183	1,807		FB11	63	6 0

TE183	1,807	10	FB11	63	0			
Player Breakdown by Completions								
Player Com	Yds	TD	Player Com	Yds	TD			
C. Beasley 155	1,561	11	A. Morris9	53	0			
J. Witten 131	1,223	7	K. Smith8	46	0			
D. Bryant 119	1,634	14	T. Austin7	130	2			
E. Elliott 105	995	5	B. Jarwin 6	67	0			
T. Williams 97	1,162	3	N. Brown5	55	0			
G. Swaim33	328	1	R. Switzer5	39	0			
B. Butler30	533	6	J. Hanna4	88	1			
R. Smith 25	236	1	D. Schultz 4	32	0			
A. Cooper 22	349	3	G. Escobar3	23	1			
M. Gallup 18	304	1	R. Gathers 2	46	0			
A. Hurns17	228	2	L. Whitehead 2	40	0			
D. Thompson . 14	124	0	J. Olawale2	13	0			
L. Dunbar13	103	0	D. McFadden2	6	0			

Prescott has thrown 58 touchdown passes - good for seventh all-time in team history. Below is his individual touchdown totals:

Player	TDs	Player	TDs
Dez Bryant		Tavon Austin Allen Hurns	
Cole Béasley Jason Witten			
Brice Butler	6	Gavin Escobar	1
Ezekiel Elliott Amari Cooper		James Hanna Rod Smith	
Terrance Williams			

\*italics indicate current Cowboy

#### **QB 1'S TOUCHDOWN BREAKDOWN**

Dak Prescott has thrown 58 touchdown passes. Below is a look at Dak's touchdown totals by quarter, down and distance:

Quarter	Down	Distance
1st Quarter 9	1st Down 21	0-9 Yards22
2nd Quarter 22	2nd Down 22	10-19 Yards13
3rd Quarter 9	3rd Down 15	20-29 Yards 11
4th Quarter 17	4th Down 0	30-39 Yards3
OT 1		40-49 Yards2
		50+ Yards7

#### **4TH QUARTER FINISHER**

Dating back to his rookie season in 2016, Dak Prescott has proven himself to be a strong finisher of games in the fourth quarter. Since the start of 2016, Dak is responsible for 12 total touchdowns when the game is within seven points in the fourth quarter, tied for the fifth-most in the NFL over that span:

#### Most TDs in the 4th Quarter, +/- 7 Points - NFL, 2016-18

	Pass	Pass	Rush	Rush	Total	Total
Player	Yds	TD	Yds	TD	Yds	TD
R. Wilson, Sea	. 1,735	16	189	0	1,924	16
M. Ryan, Atl	1,772	14	46	1	1,818	15
D. Brees, NO	1,337	12	5	2	1,342	14
D. Carr, Oak	1,464	13	2	0	1,466	13
D. Prescott, Dal	1,540	9	87	3	1,627	12
E. Manning, NYG	1,768	12	-8	0	1,760	12
C. Newton, Car	1,374	10	206	2	1,580	12

### **QB'S MULTIPLE TDS**

In seven games in 2016, Dak Prescott tossed at least two touchdown scores to tie for fourth by a rookie in NFL history. He has four multi-touchdown passing games in 2018, and currently his 19 games rank seventh in franchise history for the most career games with at least two touchdown passes:

Multiple-touchdown games - Cowboys Career							
Player	Gameš	ı Player	Games				
Tony Romo	79	Don Meredith					
Roger Staubach	48	Craig Morton	21				
Danny White	44	Dak Prescott	19				
Trov Áikman	43						

Prescott also notched four games with three-plus touchdown passes in 2016 that tied the most by a rookie quarterback in NFL history. It also tied the eighth-most in the NFL in 2016 by any league quarterback.

After four more in 2017, his total currently places him sixth on the team's all-time three-touchdown games list:

Three-touchdown games - Cowboys Career							
Player	Games	<sub>l</sub> Player	Games				
Tony Romo	40	Don Meredith	14				
Danny White	20	Troy Aikman	10				
Roger Staubach		Dak Prescott	8				

#### **QB RATINGS AT 100.0**

Dak Prescott established the most games with a 100.0 rating by a Cowboys quarterback in a season in team history with 11:

Most Games with 100.0 QB Rati	ng - Dallas	Cowboys Season
Player	Games	Season
Dak Prescott*	11	2016
Tony Romo	10	2007
Toný Romo	10	2014
*denotes		

Prescott has four games in 2018, and his 20 total games with at least a 100.0 rating are seventh all-time in team history:

Games with 100.0 QB Rating - Cowboys Career							
Player		l Player	Games				
Tony Romo	67	Craig Morton	24				
Trov Aikman	44	Don Meredith	23				
Roger Staubach	37	Dak Prescott	20				
Danny White	33						

#### **QB WINS**

In three seasons as the starting quarterback of the Dallas Cowboys, Dak Prescott has proven to be a winner, as his 28 victories in the NFL are already the seventh-most in team history. His 13 wins in 2016 were the most by a rookie quarterback in NFL history, and he posted his second consecutive winning season in 2017 with a 9-7 record. Coupled with his 6-5 record in 2018 thus far, Prescott's 28 wins are tied for the third-most in the NFL from 2016-18:

Most Wins by Starting Q	B - NFL, 2016-18
Plaver	Wins
Tom Brady, NE Ben Roethlisberger, Pit	32
Ben Roethlisberger, Pit	t29
Dak Prescott, Dal	28
Drew Brees, NO	28
Drew Brees, ŃO Alex Smith, Was/KC	26

#### **RAYNE MAN**

Rayne Dakota "Dak" Prescott has proven to be a threat with his feet during his young career, and in his second season, his six rushing scores tied the most by an NFL quarterback in 2017. Additionally, his 29 first downs were third and his single-season quarterback franchise record 357 rushing yards were fifth.

In 2018 Prescott leads the league in rushing scores (five) and is fifth in yards (279) and rushing first downs (22) amongst all NFL quarterbacks:

Player	Att	Yards	Avg	Long	TD	1st
C. Newton, Car	85	417	4.9	29	4	29
M. Trubisky, Chi	51	363	7.1	39	3	25
L. Jackson, Bal	65	329	5.1	39	2	23
B. Bortles, Jax	50	325	6.5	41	1	25
D. Prescott, Dal	58	279	4.8	28	5	22

Prescott has notched 17 rushing scores since his rookie season in 2016, most by any NFL quarterback during that time:

Most Rush TDs - NFL	_QB, 2016-1
Player	Rush TDs
Dak Prescott, Dal	17
Cam Newton, Car	15
Tyrod Taylor, Buf/Cle	

Overall, Prescott is second in rushing scores (17), fourth in rushing yards (918) and fifth in carries (172) amongst Cowboys quarterbacks:

#### All-Time Dallas Cowboys QB Career Rushing Leaders - Yards Att **Player** Yards Long TD Roger Staubach ......410 2,264 33 20 Don Meredith......242 Troy Aikman .....327 1,216 28 15 5.0 1,016 3.1 25 9

Dak Prescott ......172

Prescott has set various rushing records by a Cowboys QB:

Dak Prescott QB Records - Rushing				
Team Record Set Total	Year			
Rush Yards by a QB, Single Season357	2017			
Rush TDs by a QB, Single Season6	16-17			
Rush Atts by a QB, Single Season57^	2016			
^indicates team rookie record				

# TDS BY LAND AND AIR

Dak Prescott owns a franchise-best seven career games with at least two passing touchdowns and one rushing touchdown:

Most Games w/2-Plus Pass TDs 8	& 1 Rush TD - Dallas Cowboys
Player	Games
Dak Prescott	7
Roger Staubach	6
Don Meredith	4

On the league level, Prescott's seven games are the most by any quarterback over the last three seasons:

Most Games w/2-Plus Pass TD	s & 1 Rush TD - NFL 2016-18
Player	Games
Dak Prescott, Dal	7
Cam Newton, Car.	5
Two QBs	4

Prescott has also posted 12 career games with at least one passing touchdown and one rushing touchdown for the second-most by a player in his first three seasons in NFL history:

Most Games w/Pass TDs & a R	ush TD - NFL QB, First 3 Yrs
Player	Games
Cam Newton	20
Dak Prescott	12

#### THROWING BOMBS

Against Washington (11/22), Dak Prescott connected with Amari Cooper in the third quarter for a 90-yard touchdown pass. It was the longest pass of Prescott's career, the second-longest pass play by any quarterback/receiver duo in the NFL this season and tied the third-longest forward pass in franchise history:

Longest Forward Pass - Dallas Cowboys, Single Game						
QB/Receiver	Opp	Date	Rec. Yds			
Meredith/Hayes	@Was	11/13/66	95 (TD)			
Staubach/Dorsett	BAL	9/4/78	91 (TD)			
Aikman/Harper	@SF	11/13/94	90 ` ´			
Aikman/Tucker		1/2/00	90 (TD)			
Prescott/Cooper	WAS	11/22/18	90 (TD)			

#### **FOURTH QUARTER WINS**

Since taking over as the Dallas Cowboys starting quarterback during the 2016 season, Dak Prescott has engineered his share of fourth quarter wins for the club. Included in his 28 wins as a starter are seven occasions in which he led the team to victory when the club was tied or trailing in the fourth quarter or overtime. Prescott's seven wins are sixth-most by a Dallas signal caller, with five of those wins coming as a rookie in 2016 and two this season:

Most 4th Quarter Wins - Dallas Cowboys QBs				
Quarterback	Wins	Quarterback		
Tony Romo	24	Danny White	11	
Troy Aikman	15	Don Meredith		
Roger Staubach		Dak Prescott	7	

Below is a look at each of Prescott's seven games in which the game was tied or trailed to pull out the win and his 4th quarter/OT stats:

			Time						Final
Date	Opp	Score	Left	Att	Com	Yds	TD	Int	Score
9/18/16	@Was	20-23	15:00	7	6	66	0	0	27-23
10/30/16	ΡΉΙ	13-23	7:48	20	11	135	2	0	29-23
11/13/16	@Pit	29-30	0:42	11	10	83	0	0	35-30
12/1/16	@Min	7-9	14:11	4	2	26	1	0	17-15
12/18/16	Τ̈́B	17-20	15:00	6	6	41	0	0	26-20
9/30/18	DET	23-24	2:17	11	7	99	0	0	26-24
11/18/18	@Atl	19-19	1:52	6	4	45	0	0	22-19

\*italics indicate overtime and are reflected in the stats totals

Prescott has also secured 12 game-winning drives in his career, good for fifth all-time:

Most Career Game Winning	<b>Drives - Dallas Cowboys QB</b>
Player	Drives
Tony Romo	29
Roger Staubach	21
Troy Aikman	
Danny White	14
Dak Prescott	

Amongst all NFL quarterbacks, Prescott has recorded the second-most game winning drives from 2016-18:

Most Game Winning Drives	- NFL QB, 2016-18
Player	Drives
Matthew Stafford, Det	13
Dak Prescott, Dal	12
Drew Brees, NO	10
Derek Carr. Oak	10





Elliott has recorded a first down on 25.7% of his career rushes, which ranks third among all running backs since 1994.

\*min 750 carries since 1994, when the research became available

### KING EZEKIEL

After leading the league in rushing as a rookie in 2016, Ezekiel Elliott finished 10th in the NFL in 2017 despite missing six games. He leads the NFL in rushing entering Week 13 of the 2018 season: 2040 NEL D. I.I. V. I. I. I. I.

2016 NFL Rusning Yards Leaders						
Player	Att	Yards	Avg	Lng	YPG	TD
Ezekiel Elliott. Dal	217	1.074	4.9	41	97.6	6
Todd Gurley, LAR	210	1,043	4.9	29	94.8	13
James Conner, Pit	186	849	4.6	30	77.2	10
Saguon Barkley, NYG	171	829	4.9	68t	75.4	8
Kareem Hunt, KC		824	4.6	45	74.9	7

Among all-time Dallas rushers, Elliott is tied for eighth in rushing touchdowns (28), is ninth in rushing yards (3,688) and is 11th in carries (781):

Dallas Cowboys All-Time Rushing Leaders - Yards							
Player	Years	Att	Yards	Avg	TD		
Emmitt Smith	. 1990-02	4,052	17,162	4.2	153		
Tony Dorset	. 1977-87	2,755	12,036	4.3	72		
Don Perkins	. 1961-68	1,500	6,217	4.1	42		
Calvin Hill	. 1969-74	1,166	5,009	4.3	39		
Robert Newhouse	. 1972-83	1,160	4,784	4.1	31		
DeMarco Murray,	. 2011-14	934	4,526	4.8	28		
Marion Barber III	. 2005-10	1,042	4,358	4.1	47		
Walt Garrison	. 1966-74	899	3,886	4.3	30		
Ezekiel Elliott	. 2016-18	781	3,688	4.7	28		

### **GOOD FOR ANOTHER 1K**

Ezekiel Elliott crossed the 1,000-yard rushing mark against Washington (11/22) for the second time of his career. He is now tied for the third-most in team history:

Most 1,000-Yard Rushing Seasons - Dallas Cowboys			
Player	Seasons		
Emmitt Smith	11		
Tony Dorsett	8		
Calvin Hill	2		
DeMarco Murray	2		
Ezekiel Elliott	2		

### THE BOOK OF EZEKIEL

For only the second time in franchise history, the Dallas Cowboys used a top-five pick on a running back when they chose Ezekiel Elliott out of Ohio State with the fourth overall selection in the 2016 NFL Draft. Dallas selected Tony Dorsett with the second pick in the 1977 NFL Draft.

After earning the NFL's rushing title as a rookie in 2016 with 1,631 yards, Elliott finished 10th in 2017 with 983 yards on 242

carries and seven touchdowns.

In his first season, Elliott produced seven 100-yard rushing games - most by a Cowboys rookie, tied for seventh by a league rookie all-time and tied for the most in the NFL in 2016. He added five more 100-yard outings in 2017, and with six in 2018, he owns 18 for his career to rank fourth all-time in team history.

Dallas is 15-3 when Elliott tops 100 yards on the ground:

### **Ezekiel Elliott 100-yard Rush Games**

			(10 t	Ulai)			
Yds	Opp	W/L	Date `	Yds	Opp	W/L	Date
159	. TB	W	12/18/16	127	@Sea	L	9/23/18
157	. @GB	W	10/16/16	121	WAS	W	11/22/18
152	. ĎET	W	9/30/18	122		W	11/18/18
151	. @Phi	W	11/11/18	116	GB	L	10/8/17
150	. @Was	s W	10/29/17	114	@Pit	W	11/13/16
147	. @SF	W	10/22/17	107	@NYG	L	12/11/16
140	. CHI	W	9/25/16	104	ŇYG	W	9/10/17
138	. @SF	W	10/2/16	106	JAX	W	10/14/18
134	ČIN	W	10/9/16	103	@Phi	W	12/31/17

#### Most Career 100-Yard Rushing Games - Dallas Cowboys Plaver 100-Yard Games

76
43
19
18

Elliott set a franchise rookie record with 12 games of 20-plus carries, which was also the most by any NFL rusher in 2016. He added nine games in 2017, and has five in 2018 to boast 26 career games with 20-plus carries - with Dallas 20-6 during those contests:

#### **Ezekiel Elliott 20-plus Carry Games** (26 total)

Opp Date	Att	Yds	Ŵ/L	Opp	Date	Att	Yds	W/L
@Was.10/19/17	33	150	W	JÀX	10/14/18	24	106	W
ČHI9/25/16	30	140	W	@SF .	10/2/16	23	138	W
GB10/8/17	29	116	L	ТВ	12/18/16	23	159	W
@GB10/16/16	28	157	W	@Atl.	11/18/18	23	122	W
@SF10/22/17	26	147	W	PHI	10/30/16	22	96	W
KC11/5/17	27	93	W	@Ari .	9/25/17	22	80	W
@Phi12/31/17	27	103	W	@Was	s.9/18/16	21	83	W
WAS11/22/18	26	121	W	@Pit	11/13/16	21	114	W
DET9/30/18	25	152	W	ĽAR	10/1/17	21	85	L
BAL11/20/16	25	97	W	NYG	9/11/16	20	51	L
@NYG12/11/16	24	107	L	WAS.	11/20/16	20	97	W
NYG9/10/17	24	104	W	@Min	12/1/16	20	86	W
SEA 12/24/17	24	97	L	@Ног	ı.10/7/18	20	54	L

#### **KEEP IT '100'**

Ezekiel Elliott topped the 100-yard rushing mark five times in 2017 to tie the third-most by an NFL rusher. In 2018 he has recorded the most 100-yard games with six:

Most 100-Yard Rushing	Games - NFL 2018
Player	Games
Ezekiel Elliott, Dal	<u>6</u>
James Conner, Pit	5
Todd Gurley, LAR	5

Elliott has posted 18 games with at least 100 rushing yards over the past three seasons - most in the NFL during that time:

Most 100-Yard Rushing G	ames - NFL, 2016-18
Player	Games
Ezékiel Elliott, Dal	18
Jordan Howard, Chi.	12
LeSean McCov	12

#### ZEKE & DESTROY

Ezekiel Elliott is a focal point of the Dallas Cowboys offense. His 1,252 total scrimmage yards (983 rush; 269 rec.) were tops on the team in 2017. Elliott once again leads his team in total scrimmage yards in 2018 with 1,437 (1,074 rush; 363 receiving) - good for second in the NFL:

2018 Scrimmage Yards Leaders - NFL

Player	Rush	Rec	Total	YPG
Todd Gurley, LAR	1,043	441	1,484	134.9
Ezekiel Elliott, Dal	1,074	363	1,437	130.6
Saguon Barkley, NYG.	829	581	1,410	128.2
Christian McCáffrey, C	ar.757	608	1,365	124.1
Julio Jones, Atl (WR)	12	1,305	1,317	119.7

At Atlanta (11/18), Elliott became the third player in NFL history with at least 4,500 scrimmage yards and 30 touchdowns in their fírst 35 games, joining Eric Dičkerson and Edgerrin James:

### Ezekiel Elliott......4,339 32

Elliott established a career-high with 240 total scrimmage yards (152 rush; 88 receiving) against Detroit (9/30). It was the seventh-most yards from scrimmage by a Dallas Cowboy -

fourth-highest by a running back.

Elliott posted 201 scrimmage yards at Atlanta (11/18) for his fourth-highest output, second-highest of the 2018 season:

#### Most Yards From Scrimmage - Single Game, Ezekiel Elliott Opp DET Date Rush Rec Total **9/30/18** 10/22/17 **152** 147 114 **240** 219 209 88 @SF @Pit

72 95 **79** 11/13/16 @Atl 11/18/18 122 201 29 12/18/16 159 188

Elliott has two games with at least 200 scrimmage yards in 2018, tied for the most by a player in a single-season in team history: ../000 DI

Most Games w/200-Plus Scrmg.	Yds - Dalla	s, Single Season
Player	Games	Season
Herschel Walker	2	1986
Emmitt Smith	2	1993
DeMarco Murray	2	2014
Ezekiel Elliott	2	2018

Elliott owns four career games with at least 200 yards from scrimmage, tied for the most by a player in team history:

#### Most Games With 200-Plus Scrimmage Yards - Dallas Cowboys Player Games Emmitt Smith .....4 DeMarco Murray .....4

Elliott was the first player in the NFL in 2018 to post 200 yards from scrimmage, and he has the most games with 200-plus scrimmage yards over the last three seasons:

Ezekiel Elliott.....4

# Most Games With 200-Plus Scrimmage Yards - NFL, 2016-18 Player Games

Elliott has compiled 25 games with 100-plus yards from scrim-mage over the last three seasons - most in the NFL:

Most 100-Yard Games from S	Scrimmage - NFL, 2016-18
Plaver	Games
Ezekiel Elliott, Dal	25
Four players	

Elliott also owns a league-best 32 games with at least 85 scrimmage yards over the same time period in the NFL:

Most 100-Yard Games from	Scrimmage - NFL, 2016-18
Player	Games <sup>*</sup>
Ezekiel Elliott, Da	<i>1</i> .32
Todd Gurlev. LAR	27
LeSean McCoy, Bu	ıf25

Elliott posted his fourth career game with at least 100 rushing yards and 50 receiving yards at Atlanta (11/18) to tie the most such games in a career in franchise history:

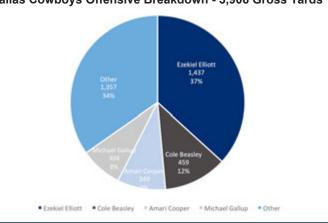
#### Most Games w/at least 100 Rush Yds & 50 Rec. Yds - Cowboys **Player** Games

Tony Dorsett	4
Tony DorsettHerschel Walker	4
Emmitt Smith	
Ezekiel Elliott	

### **DIVIDING UP THE OFFENSIVE PIE**

Through 11 games, the Dallas Cowboys offense has compiled 3,906 gross yards. Of that offensive pie, Ezekiel Elliott takes up a sizeable portion of Dallas' offense. In fact, his 1,437 yards are equivalent to 37 percent of the Cowboys offensive output:

Dallas Cowboys Offensive Breakdown - 3,906 Gross Yards



#### **FEED ZEKE**

In 2016 Ezekiel Elliott posted five multi-touchdown games for the Cowboys, the most by a rookie in team history, and tied for second overall by an NFL rookie rusher.

After posting three multi-touchdown games in 2017, and one in 2018, his nine games are tied for the third-most multi-score

games - second-most multi-rushing touchdown games (seven) in the NFL the last three seasons:

Most Multi-Touchdown	Games - NFL, 2016-18
Player	Games
Todd Gurley, LAR	11
David Johnson, A	ri 10
Ezekiel Elliott, D	al9
Alvin Kamara NC	9

Overall, Elliott has compiled 33 total touchdowns (28 rush; five receiving) since entering the league in 2016 for the third-most total scores by any player since then:

Most Touchdowns	- NFL, 2016-18
Player Todd Gurley Melvin Gordon	TDs
Todd Gurley	42
Melvin Gordon	37
Ezekiel Elliott	33
Three players	

#### **BIG-PLAY ZEKE**

At Philadelphia (11/11) Ezekiel Elliott registered five "big-play" rushes of 10-plus yards to tie the second-most he's notched in a single game in his career. It was also the seventh time he has recorded at least five carries of 10-plus yards in a game.

On the season, Elliott has logged and NFL-best 31 "big-play"

runs of 10-plus yards in 2018:

Wost Big Play Runs - 2	UIBNEL
Player Ezekiel Elliott, Dal	10+ Runs
Ezekiel Elliott, Dal	31
Todd Gurley, LAR	29
Matt Breida. SF	26
Melvin Gordon, LAC	26
James Conner, Pit	25

Since entering the league in 2016, Elliott has posted the most 'big-play" runs of 10-plus yards over the last three seasons:

Most Big Play Runs - 201 Player Ezekiel Elliott, Dal	6-18, NFL 10+ Runs 100
Jordan Howard, Chi	86
Todd Gurley LAR	85
Melvin Gordon I AC	84
LeSean McCoy, Buf	76

#### **'EZE' DOES IT**

Ezekiel Elliott has gathered 66 total first downs (54 rush; 12 receiving) to lead the Cowboys and tie for third in the NFL. Elliott is second in rushing first downs:

Leaders in First Downs - NFL					
Plaver	Rush		Total		
Todd Gurley LAR	56	19	75		
Alvin Kamara, NO	47	25	72		
James Conner, Pit	48	18	66		
Ezekiel Elliott, Dal		12	66		
Melvin Gordon, LAC		20	64		
Christian McCaffrey, Car	44	20	64		

### **RUSHING TO THE TOP**

Over the last few seasons, the Dallas Cowboys have established an identity on offense with their rushing attack, finishing second in the NFL in rushing yards-per-game in three of the last four seasons (2014, 2016, 2017).

In 2018 the Cowboys rank fifth entering Week 13:

2018 NFL Team	Rushii	ng Leade			
Team	Att	Yds	Avg	TD	Yds/Gm
Seattle	351	1,618	4.6	8	147.1
L.A. Rams	316	1.524	4.8	15	138.5
Carolina	287	1.522	5.3	13	138.4
San Francisco	307	1.484	4.8	6	134.9
Dallas		1,479	4.8	11	134.5

Additionally, Dallas' 4.87 yards-per-carry is fifth in the league, while compiling 84 rushing first downs to rank sixth.

#### **BIG-PLAY RUNS**

The Dallas Cowboys have made big-play runs of 10-plus yards a staple of their rushing attack, as the team finished in the top-five in three of the last four seasons (2017-t-4th; 2016-2nd;

2014-t-5th).
For the 2018 season, Dallas' 45 runs of 10-plus yards are fifth in the NFL:

2018 Big Rush Plays, Team	10+ Yards - NFL
Carolina	52
L.A. Chargers	51
San Frančisco .	51
Seattle	50
Dallac	15

#### **GIVE THEM 100**

The Dallas Cowboys offense has put a premium on its rushing attack, and since 2011, the unit has logged the most games with a 100-yard rusher in the NFL:

Most Games with a	100-Yard Rusher - NFL, 2011-18
Team	Games
	<b>46</b>
Housto	

During this time, Dallas has boasted five different rushers to reach the century mark from 2011-18, with DeMarco Murray leading the way (19 games), closely followed by Ezekiel Elliott (18).


#### FLYING THE COOP

Amari Cooper had a monster game against Washington (11/22) when he led the team with eight receptions for 180 yards and two touchdowns. Cooper's 180 receiving yards were the most by a Cowboys receiver on Thanksgiving Day, and the most receiving yards by a Cowboys receiver since Dez Bryant had 224 against New Orleans (12/23/12).

His 180 yards are the second-highest of his career and are tied for the fourth-most receiving yards by any NFL receiver in 2018:

2018:

	Single	Game Rec	eiving	Yards	Lead	ers	
Player (	Opp	Date	Rec	Yds	Avq	Lq	TD
Hill, KC(	@LAR	11/19/18	10	215	21.5	73t	2
Thomas, NOL	ĀR	11/4/18	12	211	17.6	72t	1
Smith-Schuster, Pit. (	@Den	11/25/18	13	189	14.5	97t	1
Cooper, Dal V	WAS	11/22/18	8	180	22.5	90t	2
Cook, OakL	_AR	9/10/18	9	180	20.0	45	0
Thomas, NO7	ГВ	9/9/18	16	180	11.3	35	1





Since Amari Cooper's trade to Dallas, he has converted 19-of-22 receptions for a first down, which 86.4% ranks fifth in the NFL over his time with the Cowboys (weeks

#### THE AMARI EFFECT

After trading for Amari Cooper with the Oakland Raiders on Oct. 22 for a first round draft choice in 2019, the Dallas Cowboys have seen immediate results in their offense. In four games since acquiring Cooper, the former fourth overall pick in the 2015 NFL Draft, has posted 22 receptions for 349 yards (15.9), 19 first downs and three touchdowns - most on the team, and good for the third-most receiving first downs, sixth-most receiving yards, tied for the sixth-most receiving touchdowns, tied for the seventh-best receiving yards average and tied for the 12th-most receptions from Week 9-12 in the NFL:

NFL Receiving Yards Leaders - Week 9-12						
Tqt	Rec	Yds	Avg	Lng '	TD 1	1st
44	31	493	15.9	3 <b>5</b> t	3	23
41	31	461	14.9	97t	2	18
				72t	4	21
	21			73t	4	14
	<u>1</u> 9	357	18.8	68t	2	15
				90t	3	
	Tgt 44 41 33 29 26	Tgt Rec 44 31 41 31 33 28 29 21 26 19	Tgt Rec Yds 44 31 493 41 31 461 33 28 411 29 21 401 26 19 357	Tgt Rec Yds Avg 44 31 493 15.9 41 31 461 14.9 33 28 411 14.7 29 21 401 19.1	Tgt         Rec         Yds         Avg         Lng           44         31         493         15.9         35t           41         31         461         14.9         97t           33         28         411         14.7         72t           29         21         401         19.1         73t           26         19         357         18.8         68t	Tgt         Rec         Yds         Avg         Lng         TD           44         31         493         15.9         35t         3           41         31         461         14.9         97t         2           33         28         411         14.7         72t         4           29         21         401         19.1         73t         4           26         19         357         18.8         68t         2

Additionally, Cooper has been especially lethal on third downs, as his seven first down receptions on third downs are tied for the most in the league, while his eight receptions are tied for second and 101 yards good for fifth during Week 9-12:

2018 3rd Down Rec. Leaders, NFL - 1st Downs, Week 9-12							
Player	Tgt	Rec	Yds		Ľg <i>40t</i>	TD	1st
Amari Cooper, Dal	11	8	101	12.6	4Ōt	1	7
Kenny Golladay, Det	14	8	124	15.5	36	1	7
Mohamed Sanu, Atl	11	8	100	12.5	16	0	7

#### CONTINUING THE AMARI EFFECT

The Dallas offense has made considerable strides since the team traded for Amari Cooper on Oct. 22:

(Chart reflects stats before trade for Cooper and stats in 4 games with Cooper)

	Before	After
Record	3-4	3-1
Scoring Avg. (NFL rank) Total Off. (NFL rank)	20.0 (26)	23.5 (15) 358.5 (15)
Total Off. (NFL rank)	320.0 (28)	358.5 (15)
Rushing Off (NFL rank)	136 9 (4)	130 3 (10) [
Passing Off. (NFL rank)	183.1 (29)	228.3 (16) 48.1 (7t)
Third Down Pct. (NFL rank)	31.9 (30)	48.1 (7t)





DeMarcus Lawrence has recorded 23.0 sacks since the start of 2017, which are the third-most by any defender over the last two seasons. Lawrence also has a pressure rate of 13.6% this season, which ranks seventh in the NFL, per PFF.

#### TANK ON A ROLL

Defensive end DeMarcus "Tank" Lawrence began the 2017 season on an absolute tear and tied for second in the NFL with a career-best 14.5 sacks by season's end.

Lawrence has 8.5 sacks to lead the team and ranks 13th in the league entering Week 13:

2018 NFL Sack Leaders - Ind	
Player	Sacks
Aaron Donald, LAR	14.5
Danielle Hunter, Min	11.5
Chandler Jones, Ari	11.0
Von Miller, Den	10.5
Jason Pierre-Paul, TB	10.5
Frank Clark, Sea	
Myles Garrett, Cle	
J.J. Watt, Hou	
T.J. Watt, Pit	10.0
Bradley Chubb, Den	9.0
Dee Ford, KC	9.0
Chris Jones, KC	
DeMarcus Lawrence, Dal	

Collectively, Lawrence's 23.0 sacks are third-most by any NFL defender in the last two seasons:

Most Sacks, Individual - NFL	2017-18
Player	Sacks
Chandler Jones, Ari	28.0
Aaron Donald, LAR	25.5
DeMarcus Lawrence Dal	23.0

### **TACKLE LIKE A ROOKIE**

The Dallas Cowboys used their 2018 first round draft selection (19th overall) on Boise State linebacker Leighton Vander Esch. The rookie immediately found his footing on the defense, and leads the team with 119 tackles while starting six-of-11 games played. He is only the sixth rookie to reach 100 tackles in a season - third-highest by a rookie in a single season - dating back to 1981 when the stat started to be tracked by Dallas coaches film:

Most Tackles By a Cowboys Rookie - Si	ngle Seaso	n, Since 1
Player	Tackles	Season
Dexter Coakley, LB	136	1997
Roy Williams, S	127	2002
Leighton Vander Esch, LB		2018
Michael Downs, S	110	1981
Robert Jones L'B		1992

Vander Esch has led or tied the team lead in tackles in eight games this season, and he has notched double-digit stops in sixgames. He totaled 18 stops to tie the second-most tackles by a rookie against Houston (10/7), then set the record with 19 tackles at Philadelphia (11/11):

Most Tackles by a Cowboys	Rookie	- Single Ga	ıme,	Since	1983
Player	Opp	Date	ST	AT	TT
Leighton Vander Esch, LB	. @Phi	11/11/18	15	4	19
Anthony Hitchens, LB	.@STL	9/21/14	12	6	18
Leighton Vander Esch, LB	.@Hou	10/7/18	12	6	18

Vander Esch has also showed abilities as a playmaker, as he has picked off two passes on the season to lead the team in interceptions. His two picks are also tied for the second-most picks by a rookie linebacker in team history:

Most IN Is by a Rookie LB -	Dallas Cov	vboys, Seaso	n
Player *	INTs	Season	
Lee Roy Jordan	3	1963	
Anthoný Dickerson	2	1980	
Sean Lée	2	2010	
Leighton Vander Esch	2	2018	

#### TOP TEN D

The defense of the Dallas Cowboys has announced its presence early to the NFL, limiting its opponents to 331.1 yards-pergame, good for the eighth-fewest in the league:

		n Defense -	
Team	Rush	Passing	Total
Baltimore	92.1	203.3	295.4
Buffalo	111.3	193.7	305.0
Minnesota	93.6	221.1	314.7
Chicago	80.8	235.3	316.1
Jacksonville	114.5	205.6	320.2
Pittsburgh	101.8	223.3	325.1
Houston		234.5	330.5
Dallas		237.5	331.1

Additionally, Dallas' rush defense is tied for the fourh-best in the NFL while its pass defense places 12th.

#### POINTS HARD TO COME BY

The Dallas Cowboys defense has limited opposing offenses to 19.4 points-per-game (213 points) in 2018 to rank fourth in the league:

Fewest Points Allowed -		fense
Team	Points	PPG
Baltimore	198	18.0
Tennessee	189	18.9
Chicago	211	19.2
Dallaš		19.4
L.A. Chargers	219	19.9

#### RED DEFENSE REDEMPTION

The Cowboys defense has taken a stand in defending its endzone. Entering Week 13, the unit ranks fifth in the redzone, allowing only 15 touchdowns in 31 offensive appearances (48.4):

Red Zone TD Effeciency Rate - NFL Defense 2018							
Team	Poss.	Pts	TD	TD%	FG	Score	s Pct
Tennessee	28	114	12	42.9	10	22	78.6
Minnesota	37	162	16	43.2	16	32	86.5
L.A. Chargers		144	16	45.7	11	27	77.1
Philadelphia	42	184	20	47.6	16	36	85.7
Dallas		139	<b>1</b> 5	48.4	12		87.1





Brett Maher is four-of-five (80.0%) from 50-plus yards in his first NFL season, which is tied for the third-highest percentage in a kicker's first season since the 1970 NFL Merger.

\*minimum five attempts of 50+ yards

#### **BRETT 'MONEY' MAHER**

The Dallas Cowboys made the decision to go with first-year pro Brett Maher at kicker in 2018. Maher has connected on 22-of-26 this season to tie the third-most field goals made in the NFL:

2018 Kicking Leaders	- Field	Goals	Made
Plaver	FGM	FGA	PCT
Jason Myers, NYJ	23	25	92.0
Aldrick Rosas, NYG	23	24	95.8
Brett Maher, Dal	22	26	84.6
Ka'imi Fairbairn, Hou		27	81.5
Robbie Gould, SF	22	23	95.7
Wil Lutz NO	. 22	23	95.7

#### FIELD GOALS FOR FOUR

For the second time this season, Brett Maher tallied four field goals, this time against Jacksonville (10/14). He also hit on all four field goal tries against Detroit (9/30). Maher is tied for the second-most games with four-or-more field goals in a season in team history (six players, eight times). Richie Cunnigham had three games in 1997.

Additionally, Maher's two career games with four field goals are already tied for fifth among all Cowboys kickers:

Most Games with 4+ Field Goals - Dallas Cowboys, Career					
Player					
Dan Bailey	10	2011-17			
Chris Boniol	4	1994-96			
Richie Cunningham	3	1997-99			
Eddie Murray					
Billy Cundiff	2	2002-05			
Nick Folk		2007-09			
Toni Fritsch	2	1971-73, 75			
Roger Ruzek	2	1987-99			
Rafael Septien		1978-86			
Brett Maher	2	2018			

#### KICKING IN GEAR

Through the first 11 games of his NFL career, Brett Maher has connected on 22 field goals - third-most by a kicker in team history during that time span:

Most Field Goals N		rst 10 (	Career G	ames, D	allas
Player	Year	GP	FGM	FGÁ	PCT
Player Richie Cunningham	1997	11	30	32	93.8
Dan Bailey	2011	11	27	28	96.4
Brett Maher		11	22	26	84.6

#### NO PROBLEM FROM FIFTY

In the win over Jacksonville (10/14), Brett Maher went four-offour on field goal tries, including converting two from 50-or-more. It marked the seventh time in franchise history a kicker hit multiple 50-yard field goals. Dan Bailey did it five times (last vs. Seattle, 12/24/17) and Eddie Murray did it once:

0-Yard Field	d Goals	- Dalla	as Cov	wboys
Date	Opp	FGM	FGA	LNĞ
. 12/12/93	@ Min	2	2	52
. 9/15/13	@ KC	2	2	53
. 10/27/13	@ Det	2	2	53
. 12/15/13	ĞB	2	2	50
. 9/11/16	NYG	2	2	56
. 12/24/17	SEA	2	2	51
. 10/14/18	JAX	2	2	55
	Date .12/12/93 .9/15/13 .10/27/13 .12/15/13 .9/11/16 .12/24/17	Date         Opp           .12/12/93         @ Min           .9/15/13         @ KC           .10/27/13         @ Det           .12/15/13         GB           .9/11/16         NYG           .12/24/17         SEA	Date         Opp         FGM           .12/12/93         @ Min         2           .9/15/13         @ KC         2           .10/27/13         @ Det         2           .12/15/13         GB         2           .9/11/16         NYG         2           .12/24/17         SEA         2	. 9/15/13

On the season, Maher is four-of-five on field goals from 50-yards-or-more - tied for the second-most in the NFL, and tied for the fourth most by a Cowboys kicker in team single-season history:

Most 50-Yard Player	FGs - Dallas	Cowbo	oys, Si	ngle Season
Player	Season	FGM	FGA	Pct
Dan Bailey	2013	6	7	85.7
Dan Bailey		5	6	83.3
Dan Bailey		5	7	71.4
Ken Willis		4	7	57.1
David Buehler		À	6	66.7
Brett Maher		4	5	80.0

#### THE PUNT-ISHER

Dallas Cowboys punter Chris Jones serves as a weapon in the kicking game, and for his career he boasts a 45.0 gross average and a net average of 40.4, with 157 punts downed inside the 20-yard line - good for third all-time in team history.

Jones is fourth all-time amongst NFL punters in percentage of punts downed inside the 20-yard line (min. 100 punts) at 39.75%:

Punts Downed Inside	the Opp 2	20-Yard L	₋ine - NI	FL History
Player	Years	Punts	In20	In20% <sup>*</sup>
Matt Haack^, Mia	2017-18	140	59	42.14
Jordan Berry <sup>^</sup> , Pit	2015-18	238	98	41.18
Dustin Colquitt <sup>^</sup> , KC	2005-18	1,062	436	41.05
Chris Jones^, Dal	2011-18	395	157	39.75
Johnny Hekker^, LAR	2012-18	524	208	39.69

^ indicates active player % Min. 100 punts



# $\star$ DALLAS COWBOYS 2018 STATISTICS $\star$

		Gan	ne 11				
RESULTS AND ATTENDANCE (6-5)	SCORE BY	QUARTERS 1	2	3 4	4 OT	Т	FIELD GOALS 11-19 20-29 30-39 40-49 50-
L 9/9 at Carolina 8-16 74,53		49		43 8	8	234	Maher 0-0 6-6 6-7 6-8 4-5
W 9/16 N.Y. GIANTS 20-13 90,5	2 Opponents	s 14	70	42 8	4 3	213	Cowboys 0-0 6-6 6-7 6-8 4-5
L 9/23 at Seattle 13-24 69,04	7						Opponents 1-1 8-9 4-4 3-4 2-2
W 9/30 DETROIT 26-24 90,19	5 RUSHING	ATT	YDS	AVG	LG	TD	
L 10/7 at Houston (OT) 16-19 72,00	8 Elliott	217	1,074	4.9	41	6	Maher: (47WR);(37,29);(50,35);(32,43,22,38);(27
W 10/14 JACKSONVILLE 40-7 90,70	7 Prescott	58	279	4.8	28	5	43,48);(50,46,32,55);(47,52LU);(38WR);(25,31,4
L 10/21 at Washington 17-20 66,30	<ol> <li>R. Smith</li> </ol>	20	56	2.8	9	0	WR);(21,50,42);(28)
10/28 BYE	Austin	6	55	9.2	18	0	Opp: (27);(28,38);(47);(33);(48WL,20,21,19,36);
L 11/5 TENNESSEE 14-28 90,40	6 J. Lewis	2	12	6.0	7	0	(21,25);(28LU);(56,26);(41,45,53,21);(31)
W 11/11 at Philadelphia 27-20 69,69	6 <u>Heath</u>	1	3	3.0	3	0	
W 11/18 at Atlanta 22-19 74,44	7 Cowboys	304	1,479	4.9	41	11	SCORING R P RT 2 PAT FG S T
W 11/22 WASHINGTON 31-23 92,0	6 Opponents	s 279	1,030	3.7	32	7	Maher 0 0 0 0 22/23 22/26 0 88
Thur. 11/29 NEW ORLEANS 7:20 p.m.							Elliott 6 2 0 0 0/0 0/0 0 48
Sun. 12/9 PHILADELPHIA 3:25 p.m.	RECEIVIN	IG REC	YDS	AVG	LG	TD	Prescott 5 0 0 1 0/0 0/0 0 32
Sun. 12/16 at Indianapolis 12:00 p.m.	Elliott	47	363	7.7	38t	2	Cooper 0 3 0 0 0/0 0/0 0 18
Sun. 12/22 TAMPA BAY 12:00 p.m.	Beasley	46	459	10.0	21	2	Austin 0 2 0 0 0/0 0/0 0 12
Sun. 12/30 @ N.Y. Giants 12:00 p.m.	Swaim	26	242	9.3	43	1	Beasley 0 2 0 0 0/0 0/0 0 12
	Cooper	22	349		90t	3	Hurns 0 2 0 0 0/0 0/0 0 12
	PP Gallup	18	304		49t	1	Gallup 0 1 0 0 0/0 0/0 0
First Downs		17	228		33	2	Swaim 0 1 0 0 0/0 0/0 0
Rushing84			124		15	0	Cowboys 11 13 0 1 22/23 22/26 0 234
Passing 111 15		7	130		64t	2	Opponents 7 15 1 * 0 21/22 18/20 0 213
Penalty1616		6	67		16	0	
Third Down-Made/Att55/145 62/14		5	30		14	0	*P. Smith 1-yd fumble return at WAS 10/21
Third Down Efficiency37.9% 44.0		4	32		17	0	
Fourth Down-Made/Att8/13		2	46		32	0	2-pt Conversions: Dallas 1/1, Opponents 0/1
Total Net Yards			18		12	0	0 1 1 0 0 1 1 1 0 11
Avg. Per Game		2	13		10	0	Sacks: Lawrence 8.5; T. Crawford 4.5; J. Smith
Total Plays		1	22		22	0	4.0; Gregory, 3.0; M. Collins 2.0; A. Woods 1.5;
Avg. Per Play		219	2,427		90t	13	, , , , ,
Net Yards Rushing		s 253	2,800	11.1	53t	15	Ross 1.0; Wilson 1.0; Lee, 0.5.; Armstrong 0.5;
Avg. Per Game		TIONS NO	VDC	AVC		, TD	Reid 0.5. <b>Total: 31.0</b>
Total Rushes		TIONS NO	YDS			TD	Fumbles: Proceett 0: Elliott 4: Hurne 1: Leoney
Avg. Per Rush4.9			56		28	0	Fumbles: Prescott, 9; Elliott, 4; Hurns, 1; Looney,
Net Yards Passing		2 1	15		15	0	1. Total: 15
Avg. Per Game		1	49 13		49 13	0	Fumbles Lost: Prescott, 4; Elliott, 1. Total: 5
Gross Yards		1	1		1	0	Opp. Fum. Recoveries: Lewis, 2; Charlton, 1;
Attempts/Completions337/219 366/29		7	134		49	0	Lawrence, 1; Lee 1; J. Smith 1. <b>Total: 6</b>
Pct. of Completions65.0			17		11	0	Lawrence, 1, Lee 1, 0. Smilli 1. Total. 0
Had Intercepted5		, ,	17	0.4		U	
Punts/Average		NO YDS	AVG 1	TB 20 I	G BI	NFT	
Net Punting Average39.239		46 2,052					
Punt Return/Avg 16/5.1 24/8		46 2,052		2 10			
Kickoff Return/Avg7/23.7 15/24		49 2,126					
Interception Return/Avg7/19.1 5/3		,					
Penalties/Yards60/508 53/3		TURNS NO	YDS	AVG F	C LO	TD	
Fumbles/Ball Lost15/5		10	58	5.8	6 22	0	
Touchdowns24	3 Beasley	6	24	4.0 1	2 7	0	
Rushing 11 11	7 Cowboys	16	82	5.1 1	8 22	2 0	
Passing13	5 Opponents	3 24	209	8.7 1	1 30	0	
Returns0	1						
Extra Points/Attempts22/23 21/2		ETURNS NO	YDS	AVG	LG	TD	
Two Point Conversion/Att1/1		6	147	24.5	35	0	
Field Goals/Atts22/26 18/2	· — · · · · · · · · · · · · · · · · · ·	1	19		19	0	
Avg. Time of Possession30:23 29:	,	7	166		35	0	
	Opponents	3 15	368	24.5	44	0	
		AVG	à	PCT		PCT	
PASSING ATT	COMP YDS	PCT AT			INT	INT	LG SKS/YDS RATING
Prescott 336	219 2,427	65.2 7.2	13	3.9	5	1.5	90t 38/232 93.2
Beasley 1	0 0	0.0 0.0	0	0.0	0	0.0	0 0/0 39.6
Cowboys 337	219 2,427	65.0 7.2		3.9	5	1.5	90t 38/232 92.9
Opponents 366	253 2,800	69.1 7.7	15	4.1	7	1.9	53t 31/188 97.3

	★ DAI	L/	AS (	;O\	NBO'	YS 2018 DE	FENSIVE	STATIS'	TICS	*	
						(from coaching	film)				
			Tack	es			Tkl/	QB		Pass	Fumbles
	Player Sol	0 -	Ast		Total	Sacks	Loss	Pres	Int	Def	ForRec.
1.	Vander Esch, Leighton86	-	33		119		2(-6)	4	2	6	
2.	Smith, Jaylon61	-	34		95	4.0(-4)	4(-12)	12		2	2-1
3.	Awuzie, Chidobe51	-	10		61					8	1-0
4.	Heath, Jeff40	-	16		56		3(-11)		1	5	1-0
5.	Jones, Byron41	-	14		55		1(-3)			11	
6.	Woods, Xavier30		19		49				2	7	
7.	Brown, Anthony28	-	8		36	1.0(-7)		2	1	3	1-0
8.	Lee, Sean23	-	12		35	0.5(-5)	1(-2)	2		1	0-1
9.	Lawrence, DeMarcus18	-	13		31	8.5(-63)	10(-19)	25	1		1-1
10.	Crawford, Tyrone13	-	14		27	4.5(-27)	1(-7)	18		4	
11.	Wilson, Damien14	-	- 11		25	1.0(-8)	2(-4)	4		1	1-0
12.	Woods, Antwaun8	-	16		24	1.5(-3)	1(-4)	5			
13.	Frazier, Kavon12	-	6		18	1.0(-11)	1(-3)	1		2	
14.	Charlton, Taco10	-	8		18	1.0(-13)	3(-5)	6		1	0-1
15.	Armstrong, Dorance4	-	9		13	0.5(-1)		6			
16.	Gregory, Randy7	-	4		11	3.0(-13)	1(-2)	18			
17.	Collins, Maliek5	-	6		11	2.0(-16)	3(-7)	9			
18.	Lewis, Jourdan5	-	2		7			1			0-2
19.	Reid, Caraun1	-	4		5	0.5(-1)		6			
	Ross, Daniel1		4		5	1.0(-6)	3(-9)	8			1-0
21.	Thomas, Joe4		0		4	• •	. ,	1			_
22.	Irving, David1	-	2		3	1.0(-3)	1(-1)	2		1	
23.	March-Lillard, Justin1	-	0		1	. ,					
24.	Jones, Datone							1			

QB PRESSURES	
1. Lawrence, DeMarcus25	
2. Crawford, Tyrone18	
Gregory, Randy18	
4. Smith, Jaylon12	
5. Collins, Maliek9	

PASSES DEFENSED	
1. Jones, Byron11	
2. Awuzie, Chidobe8	
3. Woods, Xavier7	
4. Vander Esch, Leighton6	
5. Heath, Jeff5	

SACKS		
1. Lawrence, DeMarcus8	3.5 (-63	3)
2. Crawford, Tyrone4	1.5 (-27	7)
3. Smith, Jaylon4	1.0 (-4)	)
4. Gregory, Randy3	3.0 (-13	3)
5. Collins, Maliek2	2.0 (-16	3)

FUMBLE RECOVERIES
1. Lewis, Jourdan2
2. Charlton, Taco1
Lawrence, DeMarcus1
Lee, Sean1
Smith Jaylon 1

	S	PE	CI	AL	ΤE	AMS		
		(fron	n c	coach	ing	film)		
				Tack	les		Fumbles	Block
						Total	ForRec.	Kick
1.	Olawale, Jamize	.10	-	1		11		
2.	Smith, Rod	8	-	1		9		
3.	Frazier, Kavon					6		
4.	Thomas, Joe	5	-	0		5		
5.	Heath, Jeff	4	-	1		5		
6.	March-Lillard, Justin	3	-	2		5		
7.	Wilson, Damien	1	-	3		4		
8.	Brown, Noah	2	-	1		3		
9.	Lenoir, Lance	1	-	2		3		
	Vander Esch, Leighton.	1	-	2		3		
11.	Brown, Anthony	2	-	0		2		
12.	Ladouceur, L.P	1	-	1		2		
13.	Goodwin, C.J	1	-	0		1		
	Jones, Chris	1	-	0		1		
	Swaim, Geoff	1	-	0		1		
16.	Covington, Chris	0	-	1		1		

TACKLES/LOSS	
1. Lawrence, DeMarcus10	(-19)
2. Smith, Jaylon4	(-12)
3. Heath, Jeff3	(-11)
Ross, Daniel3	(-9)
Collins, Maliek3	(-7)
Charlton Taco 3	(-5)

FORCED FUMBLES	
1. Smith, Jaylon2	
2. Awuzie, Chidobe1	
Brown, Anthony1	
Heath, Jeff1	
Lawrence, DeMarcus1	
Ross, Daniel1	
Wilson, Damien1	

INTERCEPTIONS
Vander Esch, Leighton2
Woods, Xavier2
3. Brown, Anthony1
Heath, Jeff1
Lawrence, DeMarcus1

#### lacktriangle 2018 unofficial dallas cowboys depth chart lacktriangle

WR	_	19 Amari Cooper	85	Noah Brown			
LT	_	77 Tyron Smith	75	Cameron Fleming			
LG	_	52 Connor Williams	76	Xavier Su'a-Filo			
С	_	73 Joe Looney	61	Adam Redmond			
RG	_	70 Zack Martin	61	Adam Redmond			
RT	_	71 La'el Collins	75	Cameron Fleming			
TE	_	87 Geoff Swaim	89	Blake Jarwin	80 Rico Gathers	<u>86</u>	<b>Dalton Schultz</b>
WR	_	11 Cole Beasley	10	Tavon Austin			
WR	_	17 Allen Hurns	<u>13</u>	Michael Gallup	14 Lance Lenoir		
QB	_	4 Dak Prescott	7	Cooper Rush	3 Mike White		
RB	_	21 Ezekiel Elliott	45	Rod Smith			
FB	_	49 Jamize Olawale					

#### **DEFENSE**

DE	_	90	DeMarcus Lawrence	94	Randy Gregory		
DT	_	96	Maliek Collins	51	Caraun Reid		
DT	_	99	Antwaun Woods	95	David Irving	93	Daniel Ross
DE	_	98	Tyrone Crawford	<u>92</u>	<b>Dorance Armstrong</b>	97	Taco Charlton
SLB	_	57	Damien Wilson	53	Justin March-Lillard	<u>59</u>	Chris Covington
MLB	_	54	Jaylon Smith	48	Joe Thomas		_
WLB	_	50	Sean Lee	<u>55</u>	Leighton Vander Esch		
CB	_	24	Chidobe Awuzie	30	Anthony Brown		
CB	_	31	Byron Jones	27	Jourdan Lewis		
SS	_	38	Jeff Heath	35	Kavon Frazier		
FS	_	25	Xavier Woods	20	Darian Thompson		

#### **SPECIAL TEAMS**

Р	_	6	Chris Jones	2	<b>Brett Mahe</b>
		_			Dictiviant

K – 2 Brett Maher

LS - 91 Louis Philippe Ladouceur

H – 6 Chris Jones KOR – 27 Jourdan Lewis

PR – 10 Tavon Austin 11 Cole Beasley

rookies underlined

#### **PRONUNCIATION GUIDE**

DORANCE Armstrong	DOOR-intz	Lance LENOIR	. luh-NORE
CHIDOBE AWUZIE	CHID-oh-bay ah-WOOZ-yay	Brett MAHER	. MAH-her
Parker Ehinger	EN-grr	Justin March-LILLARD	. LIL-erd
LA'EL Collins	luhEL	JAMIZE OLAWALE	. juh-MAZE oh-la-WALLY
KAVON Frazier	KAY-von	CARAUN Reid	. KUH-ron
DATONE Jones	DAY-tone	XAVIER SU'A-FILO	. ZAY-vee-er SUE-ah-fee-low
Louis-Philippe LADOUCEUR	LAH-doo-sahr	XAVIER Woods	. ECK-zav-vee-er

#### **COACHING STAFF**

**Head Coach:** Jason Garrett

Assistants: Ken Amato (defensive asst.) Brett Bech (strength and conditioning), Ben Bloom linebackers), Gary Brown (running backs), Stephen Brown (offensive asst.), Doug Colman (asst. special teams), Marc Colombo (offensive line), Judd Garrett (dir. advance scouting), Hudson Houck (senior asst./offensive line), Greg Jackson (safeties), Sanjay Lal (wide receivers), Leon Lett (defensive tackles), Scott Linehan (offensive coordinator), Rod Marinelli (defensive coordinator/defensive line), Kellen Moore (quarterbacks), Doug Nussmeier (tight ends), Keith O'Quinn (special teams coordinator), Markus Paul (strength and conditioning), Kris Richard (passing game coordinator/defensive backs), Kendall Smith (asst. strength and conditioning), Kyle Valero (asst. wide receivers), Mike Woicik (director of strength and conditioning).

# DALLAS COWBOYS 2018 ALPHABETICAL ROSTER (As of Nov. 25)

(As of Nov. 25)								
					BIRTH-	NFL		HIGH SCHOOL
NO	Armetrone Derence	POS	HGT	WGT	<u>DATE</u>	EXP	COLLEGE	HOMETOWN
92 10	Armstrong, Dorance Austin, Tavon	DE WR	6-4 5-8	255 180	6/10/97 3/15/90	R 6	Kansas West Virginia	Houston, Texas Baltimore, Md.
24	Awuzie, Chidobe	CB	6-0	202	5/24/95	2	Colorado	San Jose, Calif.
11	Beasley, Cole	WR	5-8	180	4/26/89	2 7	Southern Methodist	Little Elm, Texas
30	Brown, Anthony	CB	5-11	196	12/15/93	3	Purdue	Tampa, Fla.
85	Brown, Noah	WR	6-2	225	1/6/96	2	Ohio State	Flanders, N.J.
97 71	Charlton, Taco Collins, La'el	DE T	6-6 6-4	275 323	11/7/94 7/26/93	2 4	Michigan Louisiana State	Pickerington, Ohio Baton Rouge, La.
96	Collins, Maliek	ĎΤ	6-2	308	4/8/95	3	Nebraska	Kansas City, Mo.
19	Cooper, Amari	WR	6-1	210	6/17/94	4	Alabama	Miami, Fla.
59	Covington, Chris	LB	6-2	245	1/3/96	R	Indiana	Chicago, III.
98	Crawford, Tyrone	DL	6-4	285	11/22/89	7	Boise State	Windsor, Ontario
21	Elliott, Ezekiel	RB	6-0	228	7/22/95	3	Ohio State	St. Louis, Mo.
75 35	Fleming, Cameron	T S	6-5 6-0	320 223	9/3/92 8/11/94	5 3	Stanford	Fort Hood, Texas
13	Frazier, Kavon Gallup, Michael	WR	6-1	205	3/4/96	R	Central Michigan Colorado State	Grand Rapids, Mich. Monroe, Ga.
80	Gathers, Rico	TE	6-6	282	1/7/94	2	Baylor	Reserve, La.
94	Gregory, Randy	DE	6-5	242	11/23/92	2	Nebraska	Jacksonville, Fla.
38	Heath, Jeff	S	6-1	212	5/14/91	6	Saginaw Valley State	Lake Orion, Mich.
17	Hurns, Allen	WR	6-1	208	11/12/91	5	Miami	Miami, Fla.
95	Irving, David	DL	6-7	290	8/18/93	4	Iowa State	San Jacinto, Calif.
89 31	Jarwin, Blake	TE CB	6-5 6-1	260 200	7/16/94 9/26/92	2 4	Oklahoma State	Tuttle, Okla.
6	Jones, Byron Jones, Chris	Р	6-0	205	7/21/89	7	Connecticut Carson Newman	New Britain, Conn. Rome, Ga.
91	Ladouceur, Louis-Philippe		6-5	256	3/13/81	14	California	Pointe-Claire, Quebec
90	Lawrence, DeMarcus	DE	6-3	265	4/28/92	5	Boise State	Aiken, S.C.
50	Lee, Sean	LB	6-2	245	7/22/86	9	Penn State	Pittsburgh, Pa.
14	Lenoir Jr., Lance	WR	6-0	210	2/9/95	1	Western Illinois	Chicago, III.
27	Lewis, Jourdan	CB	5-10	195	8/31/95	2	Michigan	Detroit, Mich.
73	Looney, Joe	C	6-3	315	8/31/90	6	Wake Forest	Lake Worth, Fla.
2 53	Maher, Brett	K LB	6-0 5-11	180 228	11/21/89 7/5/93	1	Nebraska	Kearney, Neb.
70	March-Lillard, Justin Martin, Zack	G	6-4	315	11/20/90	4 5	Akron Notre Dame	Danville, III. Indianapolis, Ind.
49	Olawale, Jamize	FB	6-1	242	4/17/89	7	North Texas	Long Beach, Calif.
4	Prescott, Dak	QB	6-2	235	7/29/93	3	Mississippi State	Haughton, La.
61	Redmond, Adam	C	6-6	300	5/19/93	1	Harvard	Strongsville, Ohio
51	Reid, Caraun	DT	6-2	298	11/23/91	5	Princeton	Bronx, N.Y.
93	Ross, Daniel	DT	6-4	300	3/5/93	2	N.E. Mississippi C.C.	Louisville, Ky.
7	Rush, Cooper	QB	6-3	225	11/21/93	2	Central Michigan	Charlotte, Mich.
86 54	Schultz, Dalton Smith, Jaylon	TE LB	6-5 6-2	260 245	7/11/96 6/14/95	R 2	Stanford Notre Dame	South Jordan, Utah Fort Wayne, Ind.
45	Smith, Rod	RB	6-3	235	1/10/92	4	Ohio State	Joplin, Mo.
77	Smith, Tyron	T	6-5	320	12/12/90	8	Southern California	Moreno Valley, Calif.
76	Su'a-Filo, Xavier	G	6-4	310	1/1/91	5	UCLA	American Fork, Utah
87	Swaim, Geoff	TE	6-4	260	9/16/93	4	Texas	Chico, Calif.
48	Thomas, Joe	LB	6-1	232	5/6/91	4	South Carolina State	Blackville, S.C.
20	Thompson, Darian	S	6-2	211	9/22/93	3	Boise State	Lancaster, Calif.
55 3	Vander Esch, Leighton White, Mike	LB QB	6-4 6-5	255 220	2/8/96 3/25/95	R R	Boise State Western Kentucky	Riggins, Idaho Pembroke Pines, Fla.
52	Williams, Connor	G	6-5	310	5/12/97	R	Texas	Coppell, Texas
57	Wilson, Damien	LB	6-0	245	5/28/93	4	Minnesota	Gloster, Miss.
99	Woods, Antwaun	DT	6-1	312	1/3/93	1	Southern California	Los Angeles, Calif.
25	Woods, Xavier	S	5-11	205	7/26/95	2	Louisiana Tech	Monroe, La.
	Compos Jako	т	6.7	240	10/10/04	D	lowa Stata	West Des Maines James
63 46	Campos, Jake	T RB	6-7 6-0	310 230	10/18/94	R	Iowa State	West Des Moines, Iowa
18	Chunn, Jordan Davis, Reggie	WR	5-11	170	1/2/95 11/22/95	R 1	Troy Georgia	Gurley, Ala. Tallahassee, Fla.
34	Decoud, Treston	CB	6-3	210	8/1/93	2	Oregon State	Covington, La.
26	Jackson, Darius	RB	6-0	228	12/1/93	3	Eastern Michigan	Sparta, III.
32	Olumba, Donovan	CB	6-2	205	9/26/95	R	Portland State	Tucson, Ariz.
41	Queiro, Kyle	LB	6-2	230	12/18/94	R	Northwestern	Verona, N.J.
23	Robinson, Tyree	S_	6-2	215	4/14/94	R	Oregon	San Diego, Calif.
65	Shittu, Aziz	DT	6-2	288	7/27/94	1	Stanford	Merced, Calif.
78	Wichmann, Cody	G	6-5	325	3/2/92	3	Fresno State	Mariposa, Calif.
RESE	RVE/INJURED							
79	Ehinger, Parker	G	6-6	310	12/30/92	3	Cincinnati	Rockford, Mich.
72	Frederick, Travis	Č	6-4	320	3/18/91	6	Wisconsin	Sharon, Wis.
29	Goodwin, C.J.	ČВ	6-3	190	2/4/90	3	California (PA)	Wheeling, West Va.
56	Jones, Datone	DE	6-4	285	7/24/90	6	UCLA ` ´	Los Angeles, Calif.
60	Martin, Marcus	G	6-3	330	11/29/93	5	Southern California	Los Angeles, Calif.
28	Showers, Jameill	S	6-2	223	9/6/91	1	Texas-El Paso	Killeen, Texas
83 16	Williams, Terrance	WR	6-2	210	9/18/89	6	Baylor Boice State	Dallas, Texas
16	Wilson, Cedrick	WR	6-2	195	11/20/95	R	Boise State	Memphis, Tenn.
					0.4			

# DALLAS COWBOYS 2018 NUMERICAL ROSTER (As of Nov. 25)

					(As of N	IOV. 25)			
NO	NAME	POS	HGT	WGT	AGE	NFL EXP	COLLEGE	HOW ACQ	2018 GP-GS-DNP-IA
2	Brett Maher	K	6-0	180	29	1	Nebraska	FA-'18	11 - 0 - 0 - 0
3	Mike White	QB	6-5	220	23	R	Western Kentucky	D5-'18	0 - 0 - 0 -11
4	Dak Prescott	QB P	6-2	235	25	3	Mississippi State	D4b-'16	11 -11 - 0 - 0
6 7	Chris Jones Cooper Rush	QB	6-0 6-3	205 225	29 25	7 2	Carson Newman Central Michigan	FA-'11 FA-'17	11 - 0 - 0 - 0 1 - 0 - 10 - 0
10	Tavon Austin	WR	5-8	180	28	6	West Virginia	T(LAR)-'18	6 - 0 - 0 - 5
11	Cole Beasley	WR	5-8	180	29	7	Southern Methodist	FÀ-'12	11 - 3 - 0 - 0
13	Michael Gallup	WR	6-1	205	22	R	Colorado State	D3-'18	11 - 5 - 0 - 0
14 17	Lance Lenoir Jr. Allen Hurns	WR WR	6-0 6-1	210 208	23 27	1 5	Western Illinois Miami	FA-'17 FA-'18	3 - 0 - 0 - 0 11 - 6 - 0 - 0
19	Amari Cooper	WR	6-1	210	24	4	Alabama	T(Oak)-'18	10 -10 - 1 - 0
20	Darian Thompson	S	6-2	211	25	3	Boise State	FÀ-'18 <sup>°</sup>	5 - 0 - 0 - 0
21	Ezekiel Elliott	RB	6-0	228	23	3	Ohio State	D1-'16	11 -11 - 0 - 0
24 25	Chidobe Awuzie Xavier Woods	CB S	6-0 5-11	202 205	23 23	2	Colorado Louisiana Tech	D2-'17 D6a-'17	10 - 9 - 1 - 0 9 - 9 - 0 - 2
27	Jourdan Lewis	CB	5-10	195	23	2	Michigan	D3-'17	10 - 0 - 1 - 0
30	Anthony Brown	CB	5-11	196	24	3	Purdue	D6a-'16	11 - 7 - 0 - 0
31	Byron Jones	СВ	6-1	200	26	4	Connecticut	D1-'15	11 -11 - 0 - 0
35 38	Kavon Frazier Jeff Heath	S S	6-0 6-1	223 212	24 27	3 6	Central Michigan Saginaw Valley State	D6b-'16	11 - 2 - 0 - 0 11 -11 - 0 - 0
45	Rod Smith	RB	6-3	235	26	4	Ohio State	FA-'15	11 - 0 - 0 - 0
48	Joe Thomas	LB	6-1	232	27	4	South Carolina State	FA-'18	5 - 0 - 2 - 4
49	Jamize Olawale	FB	6-1	242	29	7	North Texas	T(Oak)-'18	11 - 4 - 0 - 0
50 51	Sean Lee Caraun Reid	LB DT	6-2 6-2	245 298	32 27	9 5	Penn State Princeton	D2-'10 FA-'18	5 - 5 - 0 - 6 6 - 1 - 0 - 2
52	Connor Williams	G	6-5	310	21	R	Texas	D2-'18	9 - 8 - 1 - 1
53	Justin March-Lillard	ĹB	5-11	228	25	4	Akron	FA-'17	11 - 0 - 0 - 0
54	Jaylon Smith	LB	6-2	245	23	2	Notre Dame	D2-'16	11 -11 - 0 - 0
55 57	Leighton Vander Esch	LB LB	6-4 6-0	255 245	22 25	R 4	Boise State	D1-'18 D4-'15	11 - 6 - 0 - 0 11 - 6 - 0 - 0
<del>57</del> 59	Damien Wilson Chris Covington	LB	6-2	245	22	<del>4</del> R	Minnesota Indiana	D6a-'18	5 - 0 - 3 - 3
61	Adam Redmond	С	6-6	300	25	1	Harvard	W(Buf)-'18	5 - 0 - 4 - 2
70	Zack Martin	G	6-4	315	28	5	Notre Dame	D1-'14	11 -11 - 0 - 0
71 73	La'el Collins	T C	6-4 6-3	323 315	25 28	4 6	Louisiana State Wake Forest	FA-'15	11 -11 - 0 - 0 11 -11 - 0 - 0
75	Joe Looney Cameron Fleming	Ť	6-5	320	26	5	Stanford	UFA(Ten)-'16 UFA(NE)-'18	9 - 1 - 2 - 0
76	Xavier Su'a-Filo	Ġ	6-4	310	27	5	UCLA	FA-'18 <sup>^</sup>	3 - 3 - 0 - 7
77	Tyron Smith	<u>T_</u>	6-5	320	27	8	Southern California	D1-'11	10 -10 - 1 - 0
80	Rico Gathers	TE WR	6-6 6-2	282	24 22	2	Baylor Objectate	D6d-'16 D7b-'17	10 - 3 - 0 - 1 3 - 0 - 0 - 0
85 86	Noah Brown Dalton Schultz	TE	6-5	225 260	22	R	Ohio State Stanford	D4b-'18	<u>3 - 0 - 0 - 0</u> 6 - 2 - 0 - 5
87	Geoff Swaim	ΤĒ	6-4	260	25	4	Texas	D7c-'15	9 - 9 - 0 - 2
89	Blake Jarwin	TE	6-5	260	24	2	Oklahoma State	FA-'17	11 - 2 - 0 - 0
90	DeMarcus Lawrence	DE	6-3	265	26	5	Boise State California	D2-'14	11 -10 - 0 - 0
91 92	Louis-Philippe Ladouce Dorance Armstrong	DE	6-5 6-4	256 255	<u>37</u> 21	<u>14</u> R	Kansas	FA-'05 D4a-'18	<u>11 - 0 - 0 - 0</u> 11 - 1 - 0 - 0
93	Daniel Ross	DT	6-4	300	25	2	N.E. Mississippi C.C.		8 - 0 - 1 - 2
94	Randy Gregory	DE	6-5	242	26	2	Nebraska	D2-'16	9 - 0 - 0 - 2
95	David Irving	DL	6-7	290	25	4	Iowa State	PS(KC)-'15	2 - 0 - 0 - 5
96 97	Maliek Collins Taco Charlton	DT DE	6-2 6-6	308 275	23 24	<u>3</u> 2	Nebraska Michigan	D3- <sup>2</sup> 16 D1- <sup>2</sup> 17	8 - 4 - 0 - 3 8 - 7 - 0 - 3
98	Tyrone Crawford	DL	6-4	285	29	7	Boise State	D3-'12	11 -11 - 0 - 0
99	Antwaun Woods	DT	6-1	312	25	1	Southern California	FA-'18	10 -10 - 0 - 1
	TICE COLLAD								
18	TICE SQUAD Reggie Davis	WR	5-11	170	23	1	Georgia	FA-'18	
23	Tyree Robinson	S	6-2	215	24	Ŕ	Oregon	FA-'18	0 - 0 - 2 - 0
26	Darius Jackson	RB	6-0	228	24	3	Eastern Michigan	FA-'18	
32	Donovan Olumba	CB	6-2	205	23	R	Portland State	FA-'18	
34 41	Treston Decoud Kyle Queiro	CB LB	6-3 6-2	210 230	25 23	2 R	Louisiana Northwestern	FA-'18 FA-'18	
46	Jordan Chunn	RB	6-0	230	23	R	Troy	FA-'18	
63	Jake Campos	T	6-7	310	24	R	Iowa State	FA-'18	
65	Aziz Shittu	DT	6-2	288	24	1	Stanford	FA-'18	
78	Cody Wichmann	G	6-5	325	26	3	Fresno State	FA-'18	
RESE	RVE/INJURED								
16	Cedrick Wilson	WR	6-2	195	23	R	Boise State	D6b-'18	
28	Jameill Showers	S	6-2	223	27	1	Texas-El Paso	FA-'15	
29 56	C.J. Goodwin Datone Jones	CB DE	6-3 6-4	190 285	28 28	3 6	California (PA) UCLA	PS(Cin)-'18 FA-'17	2 - 0 - 0 - 0 1 - 0 - 0 - 2
60	Marcus Martin	G	6-3	330	26 24	5	Southern California	UFA(Cle)-'18	1 - 0 - 0 - 2
72	Travis Frederick	С	6-4	320	27	6	Wisconsin	D1-'13	0 - 0 - 0 - 4
79	Parker Ehinger	G	6-6	310	25	3	Cincinnati	T(KC)-'18	0 0 0 1
83	Terrance Williams	WR	6-2	210	29	6	Baylor	D3a-'13	3 - 2 - 0 - 1
					_	_			

# DALLAS COWBOYS 2018 POSITIONAL ROSTER (As of Nov. 25)

(AS OI NOV. 25)							
NO NAME	POS	HGT	WGT	AGE	NFL EXP	COLLEGE	HOW ACQ
Quarterback (3) 3 Mike White 4 Dak Prescott 7 Cooper Rush	QB QB QB	6-5 6-2 6-3	220 235 225	23 25 25	R 3 2	Western Kentucky Mississippi State Central Michigan	D5-'18 D4b-'16 FA-'17
Running Back (3) 21 Ezekiel Elliott 45 Rod Smith 49 Jamize Olawale	RB RB FB	6-0 6-3 6-1	228 235 242	23 26 29	3 4 7	Ohio State Ohio State North Texas	D1-'16 FA-'15 T(Oak)-'18
Wide Receiver (7) 10 Tavon Austin 11 Cole Beasley 13 Michael Gallup 14 Lance Lenoir Jr. 17 Allen Hurns 19 Amari Cooper 85 Noah Brown	WR WR WR WR WR WR	5-8 5-8 6-1 6-0 6-1 6-1 6-2	180 180 205 210 208 210 225	28 29 22 23 27 24 22	6 7 R 1 5 4 2	West Virginia Southern Methodist Colorado State Western Illinois Miami Alabama Ohio State	T(LAR)-'18 FA-'12 D3-'18 FA-'17 FA-'18 T(Oak)-'18 D7b-'17
Tight End (4) 80 Rico Gathers 86 Dalton Schultz 87 Geoff Swaim 89 Blake Jarwin	TE TE TE TE	6-6 6-5 6-4 6-5	282 260 260 260	24 22 25 24	2 R 4 2	Baylor Stanford Texas Oklahoma State	D6d-'16 D4b-'18 D7c-'15 FA-'17
Offensive Line (8) 52 Connor Williams 61 Adam Redmond 70 Zack Martin 71 La'el Collins 73 Joe Looney 75 Cameron Fleming 76 Xavier Su'a-Filo 77 Tyron Smith	G C G T C T G T	6-5 6-6 6-4 6-4 6-3 6-5 6-4 6-5	310 300 315 323 315 320 310 320	21 25 28 25 28 26 27 27	R 1 5 4 6 5 5 8	Texas Harvard Notre Dame Louisiana State Wake Forest Stanford UCLA Southern California	D2-'18 W(Buf)-'18 D1-'14 FA-'15 UFA(Ten)-'16 UFA(NE)-'18 FA-'18 D1-'11
Defensive Line (10) 51 Caraun Reid 90 DeMarcus Lawrence 92 Dorance Armstrong 93 Daniel Ross 94 Randy Gregory 95 David Irving 96 Maliek Collins 97 Taco Charlton 98 Tyrone Crawford 99 Antwaun Woods	DT DE DE DT DE DL DT DE DL DT DE DL	6-2 6-4 6-4 6-5 6-7 6-2 6-6 6-4 6-1	298 265 255 300 242 290 308 275 285 312	27 26 21 25 26 25 23 24 29 25	5 5 R 2 2 4 3 2 7	Princeton Boise State Kansas N.E. Mississippi C.C. Nebraska Iowa State Nebraska Michigan Boise State Southern California	FA-'18 D2-'14 D4a-'18 PS(KC)-'17 D2-'16 PS(KC)-'15 D3-'16 D1-'17 D3-'12 FA-'18
Linebackers (7)  48 Joe Thomas  50 Sean Lee  53 Justin March-Lillard  54 Jaylon Smith  55 Leighton Vander Esch  57 Damien Wilson  59 Chris Covington	LB LB LB LB LB LB	6-1 6-2 6-0 6-2 6-4 6-0 6-2	232 245 228 245 255 245 245	27 32 25 23 22 25 25	4 9 4 2 R 4 R	South Carolina State Penn State Akron Notre Dame Boise State Minnesota Indiana	FA-'18 D2-'10 FA-'17 D2-'16 D1-'18 D4-'15 D6a-'18
Defensive Backs (8) 20 Darian Thompson 24 Chidobe Awuzie 25 Xavier Woods 27 Jourdan Lewis 30 Anthony Brown 31 Byron Jones 35 Kavon Frazier 38 Jeff Heath	S CB S CB CB CB S S	6-2 6-0 5-11 5-10 5-11 6-1 6-0 6-1	211 202 205 195 196 200 223 212	25 23 23 23 24 26 24 27	3 2 2 2 3 4 3 6	Boise State Colorado Louisiana Tech Michigan Purdue Connecticut Central Michigan Saginaw Valley State	FA-'18 D2-'17 D6a-'17 D3-'17 D6a-'16 D1-'15 D6b-'16 FA-'13
Specialists (3) 2 Brett Maher 6 Chris Jones 91 Louis-Philippe Ladouceur	K P LS	6-0 6-0 6-5	180 205 256	29 29 37	1 7 14	Nebraska Carson Newman California	FA-'18 FA-'11 FA-'05

### $\star$ 2018 TRANSACTIONS BY DATE $\star$

Signed Brian Brown, K.D. Cannon, Jarron Jones, Jameill Showers, Joe Vellano, Marquez White and Trey Williams to the Reserve/Future list. Signed Marqueston Huff to the Reserve/Future list. Signed Jason Thompson. Jan. 1 Jan. 10 Feb 8 March 5 March 7 .Designated **DeMarcus Lawrence** franchise player. Waived Benson Mayowa and Joe Vellano. Signed DeMarcus Lawrence. March 8 March 12 .Re-signed Brian Price. March 14 March 17 .Tendered David Irving. .Waived Orlando Scandrick. Re-signed L.P. Ladouceur.
Traded for Jamize Olawale.
Signed Joe Thomas and Deonte Thompson. March 19 March 20 March 22 March 24 Signed Allen Hurns. Re-signed Joe Looney. Signed Cameron Fleming and Marcus Martin. Signed Brett Maher and waived Brian Brown. March 26 April 4.... April 9 Signed Kony Ealy. April 13 April 16 Released Dez Bryant. Signed Scott Daly. Placed James Hanna on Reserve/Retired and executed fifth-year option on Byron Jones.
Drafted Leighton Vander Esch.
Drafted Connor Williams and Michael Gallup. April 20 April 26 April 27 April 28 Drafted **Dorance Armstrong**, **Dalton Schultz**, **Mike White**, **Chris Covington**, **Cedrick Wilson** and **Bo Scarbrough**. Acquired **Tavon Austin** in a trade with the L.A. Rams for a 2018 sixth round selection. Acquired **Jihad Ward** in a trade with Oakland for **Ryan Swizter**.
Signed **Dustin Stanton**. April 30. ...Signed Dustin Stanton.
Flaced Jason Witten on Reserve/Retired.
...Waived Jason Witten on Reserve/Retired.
...Waived Jason Thompson. Signed Jake Campos, Jordan Chunn, Malik Earl, James Hearns, Bryce Johnson, Kam Kelly, Joel Lanning, Austin Larkin, Marchie Murdock, Donovan Olumba, DeQuinton Osborne, Kyle Queiro, Jay Robertson, Tyree Robinson, Ed Shockley, Dalton Sturm, Charvarius Ward and David Wells. Signed the following draft picks Dorance Armstrong, Chris Covington, Bo Scarbrough, Dalton Schultz, Leighton Vander Esch, Mike White, Connor Williams and Cedrick Wilson. May 4 .... May 11... May 21 May 25 May 29 Waived Jarron Jones. Signed Damien Mama. Signed draft pick Michael Gallup. Waived Maliek Earl and Ed Shockley
Signed Eric Pinkins May 30 Waived DeQuinton Osborne and Jay Robertson. June 14 July 25... Aug. 1... Signed **Zack Martin** to a six-year contract extension through 2024.

Placed **David Irving** on Reserve/DNR. Placed **Maliek Collins** on Active/PUP. Placed **Kavon Frazier** and **Randy Gregory** on Active/NFI. **Randy Gregory** passed physical. Placed **Cedrick Wilson** Reserve/Injured. Signed **Ricky Jeune**. Kavon Frazier passed physical. Waived James Hearns and Trey Williams. Signed Korren Kirven and Joby Saint Fleur. Bryce Johnson waived/left squad. Aug. 3 Aug. 4 Aug. Re-signed Trey Williams Aug. .Maliek Collins passed physical. Placed Marcus Martin on Reserve/Injured and waived/injured Marchie Murdock. Signed Jacob Alsadek and Darren Car-...Waived Joby Saint Fleur. Signed Dres Anderson. .Placed Jameill Showers on Reserve/Injured and Waived/Injured Richard Ash. Signed Caraun Reid and Dominick Sanders. .Waived Jacob Alsadek and Dalton Sturm. Signed Jeron Johnson and Jacob Ohnesorge. Aug. 15. Aug. 21 Aug. 22 ...Waived Jacob Alsadek and Dalton Sturm. Signed Jeron Johnson and Jacob Oňnesorge.
...Waived Ricky Jeune and waived/injured Dustin Stanton. Signed Kyle Bosch, Matt Diaz and Korren Kirven.
...Acquired Parker Ehinger in a trade with Kansas City for Charvarius Ward.
...Waived Dres Anderson, Dan Bailey, Kyle Bosch, Jake Campos, K.D. Cannon, Darren Carrington, Jordan Chunn, Scott Daly, Matt Diaz, Kony Ealy, Chaz Green, Darius Jackson, Jeron Johnson, Tre'von Johnson, Kameron Kelly, Joel Lanning, Austin Larkin, Lance Lenoir, Damien Mama, Mekale McKay, Lewis Neal, Jacob Ohnesorge, Donovan Olumba, Eric Pinkins, Kyle Queiro, Caraun Reid, Dominick Sanders, Bo Scarbrough, Charles Tapper, Duke Thomas, Deonte Thompson, Jihad Ward, David Wells and Marquez White. Waived/Injured Marqueton Huff and Trey Williams.
..Waived Kadeem Edwards and Brian Price. Claimed Ibraheim Campbell and Adam Redmond off waivers. Signed Dres Anderson, Jake Campos, Jordan Chunn, Darius Jackson, Lance Lenoir, Donovan Olumba, Kyle Queiro and Charles Tapper to the practice squad.
..Placed Noah Brown on Reserve/Injured. Signed Deonte Thompson. Signed Bo Scarbrough to the practice squad.
..Signed Aziz Shittu to the practice squad.
..Signed Aziz Shittu to the practice squad.
..Placed Parker Ehinger on Reserve/Injured. Signed Kadeem Edwards.
..Waived Kadeem Edwards. Signed Xavier Su'a-Filo. Aug. 28. Aug. 31.. Sept. 1... Sept. 2 Sept. 3. Sept. 4 Sept. 5. Sept. 7. ...Waived Kadeem Edwards. Signed Xavier Su'a-Filo.
...Waived Tyree Robinson and released Aziz Shittu. Signed Brice Butler and signed Adolphus Washington to the practice squad.
...Released Dres Anderson from the practice squad and signed Tyree Robinson to the practice squad.
...Placed Datone Jones on Reserve/Injured. Signed Caraun Reid.
...Signed Christian Ringo to the practice squad.
...Placed Travis Frederick on Reserve/Non-Football Illness and Terrance Williams on Reserve/Injured. Activated David Irving from Reserve/Exempt. Released Sept. 11 Sept. 18. Sept. 25.. Sept. 26.. Oct. 6 .. Christian Ringo from the practice squad.

Signed Christian Ringo to the practice squad.

Waived Ibraheim Campbell and released Bo Scarbrough from the practice squad.

Signed C.J. Goodwin off Cincinnati's practice squad and Darian Thompson off Arizona's practice squad. Signed Darius Jackson to the practice squad.

Released Brice Butter. Acquired Amari Cooper in a trade with Oakland for a 2019 first round pick. Oct. 8 Oct. 9 ... Oct. 10 . Oct. 22 . Oct. 26 . Placed C.J. Goodwin on Reserve/Injured.

Activated Treston Decoud from the practice squad and signed Reggie Davis to the practice squad. Designated Noah Brown return to practice. Waived Treston Decoud and Deonte Thompson. Activated Noah Brown from Reserve/Injured and Lance Lenoir from the practice squad. Nov. 1 Nov. 9 ...Waived Neston Decoud and Decoule Hompson. Activated Noah Brown Hom...
Signed Aziz Shittu to the practice squad.
...Waived Darian Thompson. Activated Christian Ringo from the practice squad.
...Waived Christian Ringo. Signed Darian Thompson.
...Signed Christian Ringo to the practice squad. Nov. 14 Nov. 17 Nov. 19

Nov. 23......Christian Ringo signed with Cincinnati. Nov. 25.....Signed Treston Decoud to the practice squad.

# $\star$ 2018 TRANSACTIONS BY PLAYER $\star$

<b>* 2018</b>	IRAN
ALSADEK, Jacob - G 8/14Signed 8/22Waived ANDERSON, Dres - WR	HURNS, All 3/24
8/22Waived ANDERSON, Dres - WR	IRVING, Da
8/15Signed 9/1Waived	3/14 7/25
9/2Signed to practice squad 9/20Released ARMSTRONG, Dorance - DE	JACKSON, 5/30
ARMSTRONG, Dorance - DE 4/28Drafted in the fourth round	9/1
5/11Signed	1 9/3
ASH, Richard - DT 8/21Waived/Injured AUSTIN, Tavon - RB	10/10
AUSTIN, Tavon - RB 1/28Acquired in a trade with L.A. Rams BAILEY, Dan - K	8/28
4/1	
BOSCH, Kyle - G B/28Signed	JOHNSON, 8/22
BOSCH, Kyle - G 3/28Signed 9/1Waived BROWN, Brian - WR	JOHNSON,
//1Signed to Reserve/Future //4Waived BROWN, Noah - WR	I JONES. By
BROWN, Noah - WR 9/3Placed on Reserve/Injured	4/20
9/3Placed on Reserve/Injured 11/1Designated return to practice 11/9 Activated	9/25
11/9Activăted BRYANT, Dez - WR 1/13	1/1
4/13Released BUTLER, Brice - WR	KELLY, Kar
10/22Released	5/11 9/1
DAWIF DELL, IDRAILEIM - 5 D/2	8/3
3/17Signed 10/22Signed 10/22Signed 10/22Signed CAMPBELL, Ibraheim - S 3/2Claimed off Waivers (Houston) 10/9Waived CAMPOS, Jake - T 5/11. Signed	3/19
5/11Signed 9/1Waived	<b>LANNING</b> , 5/11
9/11Signed 9/1Signed to practice squad CANNON, K.D WR 1/1Signed to Reserve/Future	LARKIN. A
I/1Signed to Reserve/Future 0/1Waived	5/11 9/1\ <b>LAWRENC</b>
7/1	3/5
9/1	3/8 LENOIR, La
Signed	I 9/1\
//1	9/2
7/25Placed on Active/PUP	100NEY, J 3/26
COOPER, Amari - WR	MAHER, Br 4/4 MAMA, Dar
7/25Placed on Active/PUP 3/13Passed physical COOPER, Amari - WR 10/20Acquired in a trade with Oakland COVINGTON, Chris - LB 1/28Drafted in the sixth round	5/21
5/11 Signed	9/1\ MARTIN. M
DALY, Scott - LS 4/16Signed	3/26 8/14
9/1Wăived DAVIS. Reggie - WR	6/14
11/1Signed to the practice squad	MAYOWA, I
DALY, Scott - LS 4/16Signed 9/1Waived DAVIS, Reggie - WR 11/1Signed to the practice squad DECOUD, Treston - DB B/4Signed to the practice squad 11/1Signed to the active roster. 11/9Waived 11/25Signed to the practice squad	McKAY, Me 5/30
11/9Waived	9/1N
DIΔ7 Matthew - T	5/11
8/28Signed 8/1Waived EALY, Kony - DE 4/9Signed 8/1Waived EARL, Malik - WR	NEAL, Lew
EALT, NOTY - DE 4/9Signed	9/1 OHNESOR
9/1Waived EARL, Malik - WR	8/22
5/25 Waived	3/20
EDWARDS, Kadeem - G 0/2	I OLUMBA. [
9/7Signed 9/11	5/11 9/1 9/2
HINGED Darkor G	LOSBORNE
3/31Acquired in a trade with Kansas City 3/31Placed on Reserve/Injured FLEMING, Cameron - T Signed FRAZIER, Kavon - DB	5/11
1. Cameron - 1 1. Cameron - 1 1. Cameron - 1 1. Cameron - 1	5/29
	PRICE. Bria
REDERICK, Travis - C 0/6Placed on Reserve/Non-Football Illness GALLUP, Michael - WR	3/12 9/2
	QUEIRO, K
5/21Signed GOODWIN, C.J CB 10/10Signed off Cincinnati's practice squad 10/26Placed on Reserve/Injured	9/1
0/10Signed off Cincinnati's practice squad 0/26 Placed on Reserve/Injured	REDMOND 9/2
GREEN, Chaz - G/T	REID, Cara
GREEN, Chaz - G/T  //1Waived GREGORY, Randy - DE  //25Placed on Active/NFI	8/21 9/1 9/25
//25Placed on Active/NFI 3/1Passed physical HANNA, James - TE	RINGO, Ch
HANNA, James - LE 4/20Placed on Reserve/Retired	9/26
4/20	10/8
3/3Wāived HUFF, Marqueston - S	11/19\
1/10Signed to Reserve/Future 9/1Waived/Injured	11/23
	1

INANGACTIONS B	١
HURNS, Allen - WR	
3/24Signed IRVING, David - DL	
3/14 Tendered (second round) 7/25	
10/6Activated from Reserve/Exempt	
JACKSON, Darius - RB	
9/1Waived	
9/2Signed to practice squad	
9/2Signed to practice squad 9/3Signed with Green Bay 10/10Signed to practice squad	
JEUNE, Ricky - WR 8/28Waived	
I JOHNSON. Brvce - T	
5/11Signed 8/3Waived/Left Squad	
JOHNSON, Jeron - S 8/22Signed 9/1Waived	
9/1Waived	
JOHNSON, Tre'von - LB 9/1Waived_	
I JONES. Byron - CB	
4/20Exercised fifth-year option JONES, Datone - DT	
9/25Placed on Reserve/Injured JONES, Jarron - T	
JONES, Jarron - T 1/1 Signed to Reserve/Future	
1/1Signed to Reserve/Future 5/21Waived KELLY, Kam - DB	
5/11Signed	
5/11Signed 9/1Waived	
KIRVEN, KORREN - T 8/3Passed physical	
ADOUCEUR, L.P LS 3/19Re-signed	
LANNING, Joel - LB	
LANNING, Joel - LB 5/11Signed 9/1Waived	
5/11Signed 9/1Waived LAWRENCE, DeMarcus - DE	
LAWRENCE, DeMarcus - DE	
3/5Designated franchise player 3/8Signed	
3/8Signed LENOIR, Lance - WR	
9/1Waived 9/2Signed to practice squad	
11/9Signed to active roster	
9/2Signed to practice squad 11/9Signed to active roster LOONEY, Joe - C 3/26Re-signed	
MAHER, Brett - K 4/4Signed	
I MAMA. Damien - G	
5/21Signed 9/1Waived	
3/26Signed 8/14Placed on Reserve/Injured MARTIN, Zack - G 6/14Signed a six-year contract extension	
MARTIN, Zack - G	n
6/14Signed a six-year contract extension MAYOWA, Benson - DE	
McKAY Mekale - WR	
5/30Signed 9/1Waived MURDOCK, Marchie - WR 5/11Signed 8/14Waived/Injured	
MURDOCK, Marchie - WR	
5/11Śigned	
NEAL, Lewis - DL	
NEAL, Lewis - DL 9/1Waived OHNESORGE, Jacob - C	
8/22Signed 9/1Waived	
9/1VValved OLAWALE, Jamize - FB	
OLAWALE, Jamize - FB 3/20	
OLUMBA, Donovan - DB 5/11Signed	
9/1Signed 9/1Waived 9/2Signed to practice squad OSBORNE, DeQuinton - DT 5/11Signed F/30Waived	
OSBORNE, DeQuinton - DT	
5/11Signed 5/30 Waived	
5/30Wăived PINKINS, Eric - DB	
5/29Signed 9/1Waived PRICE, Brian - DT	
PRICE, Brian - DT	
9/2Waived	
QUEIRO, Kyle - LB	
9/1Waived	
1 9/2Signed to practice squad	
REDMOND, Adam - C	
REDMOND, Adam - C 9/2	
January Signed  January Signed	
8/21Signed 9/1Waived 9/25Signed RINGO, Christian - DT	
8/21Signed 9/1Waived 9/25Signed RINGO, Christian - DT 9/26Signed to practice squad	
8/21Signed 9/1Waived 9/25Signed RINGO, Christian - DT 9/26Signed to practice squad	
8/21Signed 9/1Waived 9/25Signed RINGO, Christian - DT 9/26Signed to practice squad	
8/21Signed 9/1Waived 9/25Signed RINGO, Christian - DT	

```
ROBERTSON, Jay - G
5/11......Signed
5/25.....Waived
ROBINSON, Tyree - DB
5/11....Signed
9/18.....Waived
9/20.....Signed to the practice squad
SAINT FLEUR, Joby - DE
8/3....Signed
8/15....Waived
8/15....Waived
SAINDES Den
   8/15.......Waived
SANDERS, Dominick - S
8/20......Signed
9/1......Waived
SCANDRICK, Orlando - CB
   3/17.......Waived
SCARBROUGH, Bo - RB
4/28.......Drafted in the seventh round
  4/28.......Drafted in the seventh roun
5/11.....Signed
9/1.....Waived
9/3.....Signed to practice squad
10/8.....Released
SCHULTZ, Dalton - TE
4/28....Drafted in the fourth round
5/11....Signed
5/11...Signed
5/11...Signed
5/25....Waived
SHITTU. Aziz - DT
    5/25......Walved
SHITTU, Aziz - DT
9/5......Signed to practice squad
9/18......Released
  9/18.......Released
11/14.......Signed to practice squad
SHOWERS, Jameill - S
1/1......Signed to Reserve/Future
8/20.......Placed on Reserve/Injured
STANTON, Dustin, G
4/30.......Signed
8/28......Waived/Injured
STURM Patton, OR
   8/28......Waived/Inj
STURM, Dalton - QB
5/11.....Signed
8/22.....Waived
   8/22......Walved
SU'A-FILO, Xavier - G
9/11......Signed
SWITZER, Ryan - WR
4/28....Traded to Oakland
TAPPER, Charles - DE
   THOMAS, Joe - LB
3/22....Signed
THOMPSON, Darian - S
10/10.....Signed off Arizona's practice squad
11/17....Waived
THOMPSON, Deonte - WR
   3/22.....Signed
9/1....Waived
9/3...Signed
11/9....Waived
  11/9......Waived
THOMPSON, Jason - S
2/8......Signed
5/11.......Waived
VANDER ESCH, Leighton - LB
4/26......Drafted in the first round
VELLANO, Joe - DT
1/1.......Signed to Reserve/Future
3/7........Waived
WARD, Charvarius - DB
5/11.....Signed
  WARD, Charvarius - DB
5/11........Signed
8/31......Traded to Kansas City
WARD, Jihad - DT
4/28....Acquired in a trade with Oakland
9/1.....Waived
WELLS, David - TE
5/11.....Signed
9/1......Waived
Welter, Jason - TE

5/11. Signed
9/1 Waived
WHITE, Marquez - CB
1/1 Signed to Reserve/Future
9/1 Waived
WHITE, Mike - QB
4/28. Drafted in the fifth round
5/11. Signed
WICHMANN, Cody - G
9/4. Signed to the practice squad
WILLIAMS, Connor, G
4/27. Drafted in the second round
5/11. Signed
WILLIAMS, Terrance - WR
10/6. Placed on Reserve/Injured
WILLIAMS, Trey - RB
1/1. Signed to Reserve/Future
8/3. Waived
8/3. Waived
8/5. Re-signed
9/1. Waived/Injured
WILSON, Cedrick - WR
4/28. Drafted in the sixth round
5/11. Signed
8/1. Signed
8/5. Re-signed
9/1. Waived/Injured
WITSON, Cedrick - WR
4/28. Drafted in the sixth round
5/11. Signed
8/1. Placed on Reserve//Injured
WITTEN, Jason - TE
5/4. Placed on Reserve/Retired
WOODS, Antwaun - NT
5/30. Signed
    5/30.....Signed
```