

# NEWORLEANS ALEANS 2023

# NEW ORLEANS SAINTS WEEKLY MEDIA INFORMATION GUIDE

NEW ORLEANS SAINTS at ATLANTA FALCONS NOVEMBER 26, 2023 @ MERCEDES-BENZ STADIUM

GAME INFORMATION. ROSTERS. DEPTH CHART STATISTICS. MINIBIOS

The number of the construction of the construc



# GAME RELEASE

# NEW ORLEANS SAINTS (5-5) AT ATLANTA FALCONS (4-6)

**GAME #11** 

SUNDAY, NOVEMBER 26, 2023 – 12:00 P.M. (CST)

MERCEDES-BENZ STADIUM – ATLANTA, GA.

**TV**: FOX (WVUE FOX 8 locally) – Joe Davis (play-by-play), Daryl Johnston (color analyst) and Pam Oliver (sideline)

**NATIONAL RADIO:** Compass Media Networks – Bill Rosinski (play-by -play) and Steve Beuerlein (color analyst)

**LOCAL RADIO:** WWL (870 AM and 105.3 FM) – Mike Hoss (play-by-play), Deuce McAllister (color analyst) and Jeff Nowak (sideline)

**SPANISH LANGUAGE RADIO:** KGLA (830 AM and 105.7 FM) – Mario Jerez (play-by-play) and Juan Carlos Ramos and Victor Quinonez (color analysts)



## **THE MATCHUP**

After a 27-19 loss at the Minnesota Vikings on November 12, followed by a Week 11 bye, the New Orleans Saints (5-5) return to division play in the rugged NFC South when they takes on the Atlanta Falcons (4-6) at Mercedes-Benz Stadium on Sunday afternoon. The Saints are a game ahead of the Falcons and Tampa Bay Buccaneers in an open NFC South divisional race.

Through the first ten games of the season, the offense has established itself with a group of proven playmakers in running back **Alvin Kamara**, quarterback **Taysom Hill** and second-year wide receivers **Chris Olave** and **Rashid Shaheed**. Kamara leads New Orleans in rushing and has become the franchise's all-time touchdown leader (75) with the team's yards from scrimmage record in sight. Hill's made an impact in both the run game and passing game in a season where he has made history, becoming the only player in the Super Bowl era with 10+ touchdowns passing, rushing and receiving. Olave leads the team in receiving with 56 grabs for 657 yards and three touchdowns. Shaheed is ranked third in the NFL with 1,154 all-purpose yards, making an impact on offense and special teams.

Through the midway point of the season, linebacker **Demario Davis** leads the team with 73 tackles and ranks second with four sacks. Defensive end **Carl Granderson** has a club-best 5.5 takedowns, while cornerback **Paulson Adebo** leads the team with six takeaways. New Orleans is ranked eighth in the league in both total defense and opponent points per game.

New Orleans' special teams have been off to a productive start. Rashid is ranked second in the NFL in punt return average. New Orleans ranks second in the league in opponent punt return average (5.1) with second-year linebacker **D'Marco Jackson** leading the unit with six stops. The rookie kicker/punter combination of **Blake Grupe** and **Lou Hedley** have continued to progress.

New Orleans will be looking for their fourth consecutive victory against the Falcons and their sixth straight in Mercedes-Benz Stadium. The Saints currently lead the all-time regular season series 54-53. In 2022, New Orleans swept the season series for the fourth time in five seasons.

This Week In The NFC South: The Tampa Bay Buccaneers play at the Indianapolis Colts and the Carolina Panthers play at the Tennessee Titans.

### THE COACHES

Dennis Allen was hired as the 17th head coach in New Orleans Saints history on February 8, 2022. Now in his 28th year coaching and 21st in the NFL, Allen has spent 13 seasons in New Orleans in two separate stints, including the six-and-a half campaigns (2015-21) as the team's defensive coordinator prior to being promoted to head coach. He succeeded Sean Payton, who coached the team for 16 seasons, including the 2009 campaign, when Allen was secondary coach and ended with the Super Bowl XLIV championship. When Allen took control of a Black and Gold defense in Week 11 of the 2015 season that was ranked 32nd both in opponent net yards per game and opponent points per game, he methodically molded a unit that has finished in the top 10 in both categories each of the last three years. From 2017 to the present, New Orleans is the only defense in the NFL to rank in the top five in the National Football League in both opponent rushing yards per game and sacks.

In his first year as head coach of the Saints, Allen guided New Orleans through the challenge of significant injuries at several positions to win three of their last four games after a Week 14 bye and give up 20 or fewer points in the final eight contests of the season, ten points apiece in the final three.

Carrying over to the 2023 season, a stingy Saints defense is tied for second in the NFL with 12 interceptions and ranked in opponent net yards per game, opponent net passing yards per game and opponent points per game, with New Orleans currently in first place in the NFC South heading into Sunday's pivotal division matchup.

Before rejoining the Saints coaching staff in 2015, Allen served as head coach of the Oakland Raiders from 2012-14 and as defensive coordinator of the Denver Broncos in 2011. Prior to his first stint in New Orleans from 2006-10, Allen was also an assistant with the Atlanta Falcons from 2002-05, where he received his NFL coaching start.

Over the course of his coaching career in New Orleans, Allen has coached linebacker Demario Davis and defensive end Cameron Jordan to career seasons. Davis has led the team in tackles in every campaign since signing with the club as an unrestricted free agent in 2018 and has garnered *AP* All-Pro honors four straight times. Since Allen returned to New Orleans in 2015, Jordan's 88.5 sacks rank third in the NFL.

Allen played safety at Texas A&M from 1992-95, where he started the final 21 games of his college career before being signed as an undrafted free agent by the Buffalo Bills in 1996. Prior to entering the National Football League coaching ranks in 2002, Allen served as a graduate assistant at his alma mater from 1996-99 and as secondary coach at the University of Tulsa from 2000-2001. He

earned a bachelor of business administration degree and a master's in kinesiology from Texas A&M.

Raised in Hurst, Texas, Allen and his wife, Alisson, have a daughter, Layla and a son, Garrison.

**Arthur Smith** was named the 18th head coach in Atlanta Falcons history on January 15, 2021 after serving as the Tennessee Titans offensive coordinator from 2019-20. In 2021, Smith helped the Falcons improve from a 4-12 record in 2020 to 7-10 marks in 2021 and 2022 and has Atlanta tied for second place in the NFC South in 2023.

Smith orchestrated one of the NFL's top offenses with the Titans from 2019-20, leading the league in red-zone touchdown percentage (75.2), ranking fifth in points per game (27.9) and total offense (379.6). He oversaw the NFL's second-ranked rushing attack, averaging 153.5 yards per game on the ground. The Titans were among the league's best in the red zone. The club's 75.6 (2019) and 75.0 (2020) red zone touchdown percentages are the fourth and fifth-best single-season marks by a team since 2000.

In 2020, Smith's offense averaged 30.7 points per game and 491 total points, good for fourth in the NFL and the second-highest marks in team history. He also oversaw one of the most potent rushing attacks in league history as Derrick Henry became just the eighth player in NFL history to rush for more than 2,000 yards in a single season. Henry's 2,027 rushing yards rank fifth all-time and paced the Titans to the league's second-best rushing offense in 2020. Tennessee's 168.1 yards per game on the ground set a club record and Henry eclipsed Chris Johnson's franchise record of 2,006 rushing yards set in 2009.

Smith served under four different Titans head coaches, working his way up from his 2011 position of defensive assistant/quality control coach. He also spent time as an offensive assistant/quality control coach (2012), offensive line/tight ends asst. (2013), and assistant tight ends coach (2014-15) before taking over as tight ends coach during the 2015 season and holding the position through 2018.

Prior to joining the Titans, Smith spent two years as the defensive quality control coach for the Washington Commanders from 2007-08 serving on legendary coach Joe Gibbs' staff. In addition to his coaching role, he also worked as a college scouting assistant in Washington in 2007. In 2010, Smith worked at the University of Mississippi as an administrative assistant/defensive intern, primarily working with the linebackers.

Smith graduated from North Carolina where he played offensive line and later joined the coaching staff as a graduate assistant (2006), working with the offensive line.

Born and raised in Memphis, Tenn., he went to high school at Georgetown Prep. Smith and his wife, Allison, have two sons, Tanner and Liam, and one daughter, Sophie.

# <u>NEW ORLEANS - ATLANTA</u> STATISTICAL COMPARISON

2023 NFL Rankings

	<u>Saints</u>	<u>Falcons</u>
Record	5-5	4-6
Scoring Avg. (NFL Rank)	21.4 (18)	18.9 (24)
Opp. Scoring Avg. (NFL Rank)	19.8 (8)	21.7 (18)
Total Off. (NFL Rank)	337.4 (13)	335.3 (15)
Rushing Off. (NFL Rank)	100.0 (22)	130.4 (7)
Passing Off. (NFL Rank)	237.4 (12)	204.9 (21)
Total Def. (NFL Rank)	312.7 (8)	308.8 (7)
Rushing Def. (NFL Rank)	113.6 (20)	108.4 (14)
Passing Def. (NFL Rank)	199.1 (8)	200.4 (9)
Kickoff Return Avg. (NFL Rank)	21.4 (17)	16.7 (32)
Punt Return Avg. (NFL Rank)	14.9 (3)	5.3 (32)
Turnover Margin (NFL Rank)	+6 (5t)	-6 (26t)
Penalties	64	54
Penalty Yards	592	493
Opp. Penalties	66	67
Opp. Penalty Yards	498	550

### <u>SERIES HISTORY</u>

The Saints lead the Falcons in the regular season series 54-53, with New Orleans holding a 24-10 advantage over the Falcons since 2006. Since 1991, 36 games have been decided by eight points or less. The Falcons had a 10-game winning streak from 1995-99, which remains the Saints' longest winless streak against an opponent. New Orleans took 13-of-16 in the rivalry from 1986-94 and Atlanta won nine-straight over the fledgling Saints from 1969-73. Atlanta's most recent mastery over a five-year period ended with a 21-19 win for New Orleans at the Georgia Dome on Nov. 22, 2000. Eight games in the series have gone into overtime.

# In the 107 regular season games of the series there has been:

- •2,281 points scored by New Orleans, 2,370 allowed.
- A ten-game Atlanta winning streak from 1995-99.
- A six-game win streak for New Orleans from 1986-89.
- 45 games decided by double-digits.
- 17 games decided by 21 or more points.
- 54 games decided by seven points or less.
- 4 games decided by one point.
- A 38-point win by Saints (11/1/87) Biggest Saints win.
- A 55-point loss by Saints (9/16/73) Biggest Saints loss.

- Four shutouts Two by each club, the most recent a 38-0 win in Atlanta on 11/1/87.
- Eight overtime games— four wins by each club.
- Six Monday night games, two Sunday night games and eight Thursday night games, including Thanksgiving night in 2018 and 2019.

### SERIES FAST FACTS

**Saints' Largest Margin of Victory:** 38 points, Saints won 38-0 on 11/01/87 at Atlanta-Fulton County Stadium.

4) **Falcons' Largest Margin of Victory:** 55 points, Falcons won 62-7 on 09/16/73 at Tulane Stadium.

**Current Series Streak:** Saints have won three straight, 1/9/22-.

Saints' Longest Win Streak: Six games, 12/14/86-11/19/89.

**Falcons' Longest Win Streak:** ten games, 9/17/95 12/05/99.

**Most Points by Saints in a Game:** 45 points (twice), most recent, Saints won 45-16 on 12/26/11 at the Mercedes-Benz Superdome.

**Most Points by Falcons in a Game:** 62 points, Falcons won 62-7 on 9/16/73 at Tulane Stadium.

**Most Combined Points (Both Teams):** 80 points, Saints won 43-37 on 9/23/18 at Mercedes-Benz Stadium.

Fewest Points by Saints in a Game: 0 points (twice), most recent, Falcons won 27-0 on 09/06/81 at Atlanta-Fulton County Stadium.

**Fewest Points by Falcons in a Game:** Zero points (twice), last, Saints won 30-0, 10/10/76 at Superdome.

**Fewest Combined Points (Both Teams):** 16 points, Saints won 13-3 on 10/20/74 at Atlanta Stadium.

### **SUPERLATIVES**

A look at the top individual performances for Saints players vs. Atlanta in the previous 107 regular season meetings.

### **RUSHING YARDAGE vs. FALCONS**

- RB Deuce McAllister 28 carries for 173 yards, @ the Louisiana Superdome, Nov. 16, 2003
- RB Chuck Muncie 22 carries for 161 yards, @ the Louisiana Superdome, Sept. 2, 1979
- RB Dalton Hilliard 29 carries for 158 yards, @ Atlanta-Fulton County Stadium, Nov. 19, 1989

### **SUPERLATIVES (CONT.)**

### **PASSING YARDAGE vs. FALCONS**

- QB Drew Brees 31-of-58 for 422 yards, @ Georgia Dome, Nov. 9, 2008
- QB Drew Brees 39-of-49 for 396 yards, @ Mercedes-Benz Stadium, Sept. 23, 2018
- QB Drew Brees 36-of-54 for 376 yards, @ the Mercedes-Benz Superdome, Sept. 26, 2016

### **RECEIVING YARDAGE vs. FALCONS**

- WR Wes Chandler Six receptions for 205 yards (club record), @ the Louisiana Superdome, Sept. 2, 1979
- WR Larry Burton Four receptions for 159 yards, @ the Louisiana Superdome, Nov. 2, 1975
- WR Devery Henderson Four receptions for 158 yards, @ Georgia Dome, Nov. 26, 2006

### SAINTS-FALCONS CONNECTIONS

New Orleans RB Alvin Kamara is an Atlanta native who prepped at Norcross (Ga.) HS, where he rushed for 2,264 yards and 26 touchdowns while averaging 7.5 yards per carry and added 22 receptions for 286 yards and five scores as a senior in 2012, earning Georgia Mr. Football honors from the Atlanta Journal-Constitution. Kamara and Atlanta linebacker Lorenzo Carter were high school teammates. Saints cornerback Isaac Yiadom and Carter were teammates with the New York Giants in 2020. Yiadom and Falcons guard Chris Lindstrom were college teammates at Boston College from 2015-17...Atlanta Defensive Coordinator Ryan Nielsen coached the Saints defensive line from 2017-20, served as Assistant Head Coach/Defensive Line in 2021 and as Co-Defensive Coordinator/Defensive Line in 2022...Falcons General Manager Terry Fontenot is a Lake Charles native and four-year letterman at Tulane who worked in the New Orleans front office from 2003-20, most recently serving as Vice President/assistant general manager/pro personnel during his final season in New Orleans...Saints Head Coach Dennis Allen's father, Grady, played for Atlanta from 1968-72. Allen served on the Falcons defensive coaching staff from 2002-05 before coming to New Orleans in 2006...Saints guard/center Max Garcia prepped at Norcross (Ga.) HS, where he also competed in the shot put and the discus...Saints CB Paulson Adebo and Falcons OL Drew Dalman were college teammates at Stanford...Saints wide receiver Chris Olave, linebacker Pete Werner and Falcons long snapper Liam McCullough and cornerback Jeff Odukah were college teammates at Ohio State. New Orleans running back Ja-

maal Williams and Odukah and Falcons cornerback Mike Hughes were teammates in Detroit from. New Orleans safety Tyrann Mathieu, defensive tackle Khalen Saunders and Hughes were teammates in Kansas City in 2021. Mathieu and Atlanta defensive end Calais Campbell were teammates in Arizona from 2013-15. Campbell played for New Orleans Offensive Line Coach Doug Marrone when he was head coach of the Jacksonville Jaguars from 2017-19...New Orleans quarterback Derek Carr played with Atlanta running back Cordarrelle Patterson in Oakland in 2017. New Orleans TE Jimmy Graham played with Patterson in Chicago in 2020...Saints Assistant Head Coach/Special Teams Coordinator Darren Rizzi and Atlanta Linebackers Coach Frank Bush served on the same Miami Dolphins coaching staff from 2017-18...New Orleans quarterback Jameis Winston and Falcons punter Bradley Pinion were teammates in Tampa Bay in 2019...Falcons Assistant Head Coach/Defense Dwayne **Ledford** went to training camp with the Saints in 2006. New Orleans Secondary Coach Marcus Robertson and Atlanta Secondary Coach Steve Jackson was tutored by Falcons Assistant Head Coach/Defense Jerry Gray from 1999-2000, when he was the Tennessee Titans secondary coach, Robertson, Grav and Bush served on the same Titans staff in 2011. Robertson and Jackson served on the same Detroit Lions staff in 2013...Falcons defensive tackle Kentavius Street played for New Orleans in 2022...Falcons defensive tackle David Onyemata was a third round draft pick of the Saints in 2016 and played for New Orleans from 2016-22...Atlanta defensive tackle Albert Huggins was a member of the Saints from 2021-22...Saints defensive back Lonnie Johnson Jr. and Falcons linebacker **Bud Dupree** were teammates in Tennessee in 2022...Atlanta linebacker Kaden Elliss was a seventh round draft pick of New Orleans in 2019 and played for the Saints from 2019-23...New Orleans wide receiver Keith Kirkwood and Falcons linebacker Arnold Ebiketie were college teammates at Temple in 2017...Saints linebacker D'Marco Jackson and Falcons guard Ryan Neuzil were college teammates at Appalachian State...Falcons Director of Player Personnel Ryan Pace worked in the New Orleans front office from 2001-14, including serving as director of player personnel from 2013-14...Falcons Pro Scout Ben Martinez is a westbank native who came to Atlanta after working in the Saints equipment and video departments...Atlanta offensive lineman Storm Norton spent the first three weeks of the 2023 season on the Saints practice squad...New Orleans Tight Ends Coach Clancy Barone served in the same position in Atlanta from 2005-06 and as tight ends coach in 2004...Atlanta Assistant Director of College Scouting Dwaune Jones served on the Saints player personnel staff from 2005-16...Saints Senior Scouting Consultant Scott Campbell's father, the late Marion Camp-

bell, was a former head coach of the Falcons.

# TRANSACTIONS (Aug. 2 — Oct. 4)

### **AUGUST**

- **2 –** Signed G **Tommy Kraemer**. Awarded G **Chuck Filiaga** off waivers (Green Bay). Placed LB **Andrew Dowell** on Injured Reserve.
- 3 Placed T Scott Lashley on Injured Reserve.
- **4 –** Signed DE **Cameron Jordan** to two-year extension.
- **6 –** Signed WR **Jontre Kirklin** and placed RB **Eno Benjamin** on Injured Reserve.
- 9 Signed TE J.P. Holtz. Waived/injured G Koda Martin.
- 10 Placed G Koda Martin on Injured Reserve.
- **11 –** Signed LB **Jaylon Smith** and terminated contract of WR **Keke Coutee**.
- 13 Reached an injury settlement with G Koda Martin.
- **15 –** Signed RB **Darrel Williams** and terminated contract of WR **James Washington**.
- **22 –** Reached an injury settlement with T **Scott Lashley**. Waived WR **Bryan Edwards**.
- 29 Waived S Johnathan Abram, LB Nick Anderson, WRs Kawaan Baker, Lynn Bowden Jr., Shaq Davis and Jontre Kirklin, FB Jake Bargas, DL Jerron Cage, TE Lucas Krull, DE Niko Lalos, DT Prince Emili, OLs Mark Evans II and Lewis Kidd, G Chuck Filiaga, DB Adrian Frye, P Blake Gillikin, DT Jack Heflin, DB Anthony Johnson, GTommy Kraemer, LB Ellis Merriweather, S Smoke Monday, LB Anthony Orji, DE Kyle Phillips, OLs Alex Pihlstrom and Calvin Throckmorton and DB Troy Pride. Terminated contracts of LB Ryan Connelly, TEs J.P. Holtz and Jesse James, T Storm Norton, CB Bradley Roby, LB Jaylon Smith, LB Ty Summers and RB Darrel Williams. Traded K Wil Lutz to Denver Broncos in exchange for a 2024 seventh round pick. Placed QB Jake Haener on Reserve/Suspended By Commissioner.
- 30 Signed to practice squad contracts; S Johnathan Abram, WR Lynn Bowden, LB Ryan Connely, WR Shaq Davis, OL Mark Evans DL Jack Heflin, DB Anthony Johnson, WR Jontre Kirklin, G Tommy Kraemer, DE Niko Lalos, RB Ellis Merriweather, T Storm Norton, LB Anfernee Orji, DE Kyle Phillips and LBs Jaylon Smith. and Ty Summers.
- **31** Terminated the practice squad contracts of RB **Ellis Merriweather** and LB **Ty Summers** and signed RBs **Tony Jones Jr.** and **Jordan Mims** to the practice squad.

- **4** Terminated practice squad contract of OL **Mark Evans II** and signed TE **Tommy Hudson** to the practice squad.
- 6 Placed QB Jake Haener on Reserve/Suspended By Commissioner.
- **9** Placed WR **Tre'Quan Smith** on Injured Reserve. Standard elevations of practice squad LB **Ryan Connelly** and RB **Tony Jones Jr**. Signed G/C **Cesar Ruiz** to a four-year contract extension.
- 12 Signed WR Lynn Bowden Jr. and DE Kyle Phillips to the active roster from the practice squad, signed DB Faion Hicks, TE Michael Jacobson and LBs Terrell Lewis and Ty Summers to the practice squad, terminated practice squad contract of WR Jontre Kirklin, placed LB Ryan Connelly on practice squad injured Reserve and placed DE Payton Turner on Injured Reserve.
- **18** Standard elevations of practice squad LB **Ty Summers** and RB **Tony Jones Jr**.
- 19 Waived RB Kirk Merritt.
- **20** Signed RB **Tony Jones Jr.** to the active roster from the practice squad, signed DB **Cameron Dantzler Sr.** to the practice squad and placed S **Marcus Maye** on Reserve/ Suspended by Commissioner.
- **21** S LB **Ty Summers** to the active roster from the practice squad and signed RB **Kirk Merritt** to the practice squad.
- 23 Placed RB Jamaal Williams on Injured Reserve, elevated S Johnathan Abram and DB Camron Dantzler Sr. to the active roster. Signed DE Carl Granderson to a four-year contract extension.
- **25** RB **Alvin Kamara** reinstated from Reserve/Suspended by Commissioner.
- 27 Released WR Tre'Quan Smith from Injured Reserve. T Storm Norton terminated practice squad contract (signed to Atlanta active roster). Terminated practice squad contract of RB Kirk Merritt. Signed QB Jake Luton from Carolina practice squad to active roster. Signed S Daniel Sorensen and OL Mark Evans to the practice squad.
- **30** Elevated S **Johnathan Abram** and DB **Camron Dantz-ler Sr.** to the active roster.

### **OCTOBER**

- 2 Terminated practice squad contract of LB **Terrell Lew-**is
- **4** Signed T **Cameron Erving** to the practice squad.

# TRANSACTIONS (Oct. 7— Nov. 16)

### **OCTOBER**

- 7 Waived RB **Tony Jones Jr.**. Standard elevations of practice squad S **Johnathan Abram** and **Daniel Sorensen**. Signed practice squad G **Tommy Kraemer** to active roster.
- **9** Terminated practice squad contract of S **Anthony Johnson**, placed WR **Shaq Davis** on Practice Squad Injured Reserve and waived G **Tommy Kraemer**. Activated S **Marcus Maye** from Reserve/Suspended by Commissioner.
- 11 Signed TE J.P. Holtz, WR Jontre Kirklin and G Tommy Kraemer to practice squad.
- **14** Placed FB **Adam Prentice** on Injured Reserve. Standard elevations of practice squad TE **J.P. Holtz** and **Daniel Sorensen**. Signed practice squad RB **Jordan Mims** to active roster.
- **16** Waived QB **Jake Luton**. Reinstated QB **Jake Haener** from Reserve/Suspended By Commissioner.
- **19** Signed G **Tommy Kraemer** to the active roster from the practice squad, standard practice squad elevations of T **Cameron Erving** and LB **Jaylon Smith**, waived RB **Jordan Mims** and activated RB **Jamaal Williams** from Injured Reserve.
- 20 Waived G Tommy Kraemer.
- 23 Signed RB Jordan Mims to the practice squad.
- **24** Signed G **Tommy Kraemer** to the practice squad. Activated LB **Ryan Connelly** from Practice Squad Injured Reserve. Terminated practice squad contract of TE **J.P. Holtz**.

### **NOVEMBER**

- **2** LB **Jaylon Smith** terminated practice squad contract (signed to Las Vegas active roster). Signed LB **Cory Littleton** to the practice squad. Placed LB **Ryan Connelly** on practice squad Injured Reserve.
- **4** Elevated LB **Cory Littleton** to the active roster.
- 6 Signed DE Jordan Willis to the practice squad.
- **8** LB **Cory Littleton** terminated practice squad contract (signed to Houston active roster).
- **11** Activated FB **Adam Prentice** from Injured Reserve. Waived WR **Keith Kirkwood**.
- **14** Waived FB **Adam Prentice**. Re-signed WR **Keith Kirk-wood**. Terminated practice squad contract of DE **Jor-dan Willis**.
- 14 Signed FB Adam Prentice and DE Jason Pierre-Paul

to practice squad.

LB

# HOW DO YOU SAY IT

### **SAINTS PRONUNCIATION GUIDE**

### **PLAYERS**

CB Paulson **Adebo** (uh-DEE-boh)
DB **Ugo Amadi** (ooh-go uh-MAH-dee)

LB Zack **Baun** (BONN)

WR Lynn **Bowden** (BOH-den)
DT Bryan **Bresee** (bruh-ZEE)

**Demario** Davis (duh-MAR-ee-oh)

DE Isaiah **Foskey** (FAW-skee)
K Blake **Grupe** (GROOP-ee)
RB Alvin **Kamara** (kuh-Mare-Uh)

DE **Tanoh Kpassagnon** (tawn-oh pass-N-yo)

S **Tyrann Mathieu** (ty-REN MATH-you)

Foster Moreau (muh--ROH) TE WR Chris **Olave** (oh-LAH-vay) Τ Andrus Peat (ann-druss pete) Τ Ryan Ramczyk (RAM-check) DT Khalen Saunders (KAWL-en) LB Nephi Sewell (KNEE-fy soo-ul) CB Alontae Taylor (Alon-tay) WR Rashid Shaheed (rah-SHEED)

TE Isaac Yiadom (YEAH-dum)

### COACHES

Senior Offensive Asst. Bob Bicknell (bick-NELL).

Senior Defensive Asst. Peter Giunta (GEN-ta)

# **HONORS**

### NFC SPECIAL TEAMS PLAYER OF THE WEEK

WEEK 5: K Blake Grupe

New Orleans Saints 34, New England Patriots 0 @ Gillette Stadium, Oct. 8, 2023

Finished two-for-two on field goal attempts with a career-long of 54 yards and a 53-yarder and went a perfect 4-for-4 on PAT attempts. Also had five kickoffs sail through the end zone for touchbacks. Grupe was the first Saints kicker to boot two field goals of at least 50 yards in a contest since John Carney (at St. Louis, 9/26/04), only the fifth Saints player to do so overall and only the sixth occurrence.

# HONORS

### NFC DEFENSIVE PLAYER OF THE WEEK

**WEEK 9: CB Paulson Adebo** 

New Orleans Saints 24, Chicago Bears 17 @ Caesars Stadium, Nov. 5, 2023

Had a career day, finishing with seven tackles (five solo), two interceptions, three passes defensed, a forced fumble and a fumble recovery. Adebo's two interceptions marked a single-game career best, bringing his total to four interceptions on the 2023 season, also marking a career-high. Contest marked the first time in his career that Adebo has recorded an interception in back to back weeks. Adebo also set a new career mark in passes defensed in a season with 11 total after nine weeks of action. Adebo's efforts in the secondary helped lead the defense to force five turnovers for the first time since 2020 regular season finale at Carolina, where the Black and Gold had a five-interception performance.

# SCHEDULE/RESULTS

### **REGULAR SEASON**

Date	Opponent	Result/Time/Network
Sept. 1	0 TENNESSEE TITANS	W, 16-15
Sept. 18	3 @ Carolina Panthers	W, 20-17
Sept. 23	3 @ Green Bay Packers	L, 17-18
Oct. 1	TAMPA BAY BUCCAN	EERS L, 9-26
Oct. 8	@ New England Patriot	s W, 34-0
Oct. 15	@ Houston Texans	L, 13-20
Oct. 19	JACKSONVILLE JAGU	JARS L, 24-31
Oct. 29	@ Indianapolis Colts	W, 38-27
Nov. 5	CHICAGO BEARS	W, 24-17
Nov. 12	@ Minnesota Vikings	L, 19-27
Nov. 19	BYE	
Nov. 26	@ Atlanta Falcons	Noon/FOX
Dec. 3	DETROIT LIONS	Noon/FOX
Dec. 10	CAROLINA PANTHER	S Noon/FOX
Dec. 17	NEW YORK GIANTS	Noon/FOX
Dec. 21	@ Los Angeles Rams	7:15/Amazon
Dec. 31	@ Tampa Bay Buccane	eers NOON/FOX
Jan. 6-7	7* ATLANTA FALCONS	TBD

# **TEAM NOTES**

### **FAMILY TIES**

Numerous Saints players, coaches and administrators are not the only members of their families to make a name for themselves in pro football. 23 Saints roster players, coaches or front office staff have relatives who have played, coached or served in the front office in the NFL.

**Head Coach Dennis Allen** - Late father, Grady Allen, played linebacker for the Atlanta Falcons from 1968-72.

Offensive Coordinator Pete Carmichael - Late father, Pete, served as an NFL assistant from 1994-2003 following a long college coaching career, with the Jacksonville Jaguars (1994-99), Cleveland Browns (2000) and Chicago Bears (2002-03).

Senior Offensive Assistant Bob Bicknell - Father, Jack spent 13 seasons as a head coach in NFL Europe. Brother, Jack Jr. served as an assistant with the New York Giants, Kansas City Chiefs, Pittsburgh Steelers and Miami Dolphins.

Offensive Assistant D.J. Williams - Father, Doug, is a veteran of Washington's front office, who won Super Bowl XXII as their starting quarterback, the pinnacle of a storied 12-year pro football career, which includes him being in the Buccaneers Ring of Honor, also working in the Tampa Bay front office.

Vice President/Assistant General Manager-College Personnel Jeff Ireland – Stepson of Kansas City Chiefs Hall of Fame linebacker/center E.J. Holub. Grandson of Eagles running back and Bears personnel exec. Jim Parmer.

**National Scout Terry Wooden** - Brother, JoJo, is Director of Player Personnel for the Los Angeles Chargers.

**Quarterback Derek Carr -** Older brother, Derek, was the No. 1 overall pick in 2002 by the Houston Texans and played 11 years with Houston, Carolina, the New York Giants and San Francisco. Uncle, Lon Boyett, played tight end for Tampa Bay, the Raiders and San Francisco.

**Linebacker Demario Davis -** Late cousin Steve McNair was a former standout quarterback for the Houston Oilers/ Tennessee Titans (1995-2005) and Ravens (2006-07).

**Tight End Taysom Hill** - Brother-in-law, David Nixon played linebacker for the Raiders (2009), Houston Texans (2010) and St. Louis Rams (2010-11).

# SCHEDULE/RESULTS

### **CONTINUED FROM PREVIOUS PAGE-FAMILY TIES**

**Defensive Back Jordan Howden** - Cousin, Saldin Martin, played with the New York Giants, New York Jets and San Francisco 49ers.

**Linebacker D'Marco Jackson -** Cousin, Maurice Morris played running back for the Seattle Seahawks (2002-08) and the Detroit Lions (2009-11).

**Defensive End Cameron Jordan -** Father, Steve, had a prolific 13-year career at tight end for the Vikings, with six Pro Bowl selections, being inducted into their Ring of Honor.

**Tight End Juwan Johnson -** Brother George, played defensive end for eight years in the NFL with the Tampa Bay Buccaneers, Minnesota Vikings, Detroit Lions and Saints.

**Center/Guard Erik McCoy -** Cousin, Jorvoski Lane, played fullback for four years in the NFL with the Miami Dolphins and Tampa Bay Buccaneers.

**Guard/Tackle Andrus Peat** - Father, Todd, played six NFL seasons with the Phoenix/Arizona Cardinals and the Raiders.

**Linebacker Nephi Sewell** - One brother, Penei, was the No. 7 overall pick in the 2021 NFL Draft of the Detroit Lions. A second brother, Noah, was a fifth round draft pick of the Chicago Bears.

**Wide Receiver Michael Thomas** - Uncle, Keyshwan Johnson, played 12 seasons with the New York Jets, Tampa Bay Buccaneers, Dallas Cowboys and the Carolina Panthers.

**Linebacker Pete Werner** - Father, Greg, played nine games for the New York Jets in 1989 and went to training camp with the Philadelphia Eagles in 1990.

Running Back Jamaal Williams - Cousin, Victor Butler, played linebacker for the Dallas Cowboys (2009-12), Saints (2013) and Indianapolis Colts (2014).

Senior Scouting Consultant Scott Campbell - Late father, Marion, played for the 49ers (1954-55) and Eagles (1956-61) as one of the league's last two-way players along the line as a two-time Pro Bowl selection and first-team All-Pro (1960), was a defensive assistant with the Patriots (1962-63), the Minnesota Vikings (1964-66), Los Angeles Rams (1967-68), Eagles (1977-82) and Atlanta Falcons (1969-74) and former head coach of the Eagles (1983-85) and Falcons (1987-89).

**Area Scout Joey Vitt** - The son of longtime NFL Coach Joe Vitt, who served as assistant head coach/linebackers with the Saints from 2006-16 and is currently assistant head coach of the Denver Broncos.

**Area Scout Matt Phillips** - The son of longtime Chicago Bears front office member and former team president, Ted Phillips.

**VP/Player Development Fred McAfee** - The cousin of former Los Angeles Rams running back Marcus Dupree.

### 2023 PRACTICE SQUAD

The following players make up the New Orleans Saints practice squad:

Player	Pos.	School	Ехр.
Johnathan Abram	S	Mississippi State	5
Niko Lalos	DE	Dartmouth	2
Faion Hicks	DB	Wisconsin	1
Michael Jacobson	TE	Iowa State	1
Tommy Hudson	TE	Arizona State	2
Jack Heflin	DL	lowa	2
Jontre Kirklin	WR	LSU	1
Daniel Sorensen	S	Brigham Young	10
Tommy Kraemer	G	Notre Dame	3
Mark Evans	Т	Arkansas-Pine Bluff	R
Cameron Dantzler Sr.	DB	Mississippi State	4
Anthony Orji	LB	Vanderbilt	R
Jason Pierre-Paul	DE	South Florida	14
Jordan Mims	RB	Fresno State	R
Adam Prentice	FB	South Carolina	3

### **ROSTER FACTS AND FIGURES**

Oldest Saints player: Tight End Jimmy Graham, 36, 10/24/86

**Youngest Saint**: Running Back Kendre Miller, 21, 6/11/02

**Most Seasons as a Saint:** Defensive End Cameron Jordan - 13

Most NFL seasons: Jordan and Graham - 13

# CONTINUED FROM PREVIOUS PAGE-ROSTER FACTS AND FIGURES

**Most consecutive starts:** Linebacker Demario Davis, 29

Consecutive games played: Long snapper Zach Wood, 108

**Most playoff experience:** Jordan and safety Tyrann Mathieu, 11 games

Heaviest Saint: Tackle Landon Young, 321

Tallest Saint: Graham and Young, 6-7

Shortest Saint: Kicker Blake Grupe, 5-7.

Former first round draft picks: 8 – Jordan, defensive tackle Bryan Bresee, cornerback Marshon Lattimore, Olave, tackle Trevor Penning, tackle Ryan Ramczyk, center/guard Cesar Ruiz and quarterback Jameis Winston.

**Pro Bowlers:** 10 – Graham, defensive back J.T. Gray (special teams), linebacker Demario Davis, wide receiver Michael Thomas, Jordan, running back Alvin Kamara, guard/tackle Andrus Peat, Lattimore, Mathieu and Winston.

**Colleges with the most Saints:** Ohio State - 4 (Olave, Lattimore, Thomas and linebacker Pete Werner).

Rookies and first-year players: 9

Players with three years or less NFL experience: 20

Players age 25 or younger: 18

Players age 30 or older: 11

Players drafted by New Orleans: 23

### **MY HOMETOWN**

Saints players come from 25 states, Australia and Canada. Of the players on the team's roster, California (quarterback Derek Carr, defensive end Isaiah Foskey, defensive end Carl Granderson, defensive back Jordan Howden, wide receiver Chris Olave, quarterback Jake Haener, wide receiver/return specialist Rashid Shaheed, wide receiver Michael Thomas and running back Jamaal Williams) claims the most with ten.

### **COACHES IN THE NFL**

Seven members of the 2023 New Orleans Saints coaching staff have prior playing experience in the National Football League.

Offensive Line Coach **Doug Marrone** - Played for the Miami Dolphins in 1987 and appeared in four games for the Saints in 1989.

Passing Game Coordinator/Quarterbacks Coach **Ronald Curry** - A seventh round draft pick (235th overall) of the Oakland Raiders in 2002 out of the University of North Carolina and played for Oakland from 2002-08, appearing in 76 games with 32 starts, registering 193 receptions for 2,347 yards with 13 touchdowns.

Assistant Offensive Line Coach **Kevin Carberry** - Prior to entering the coaching ranks, Carberry competed in training camps of the Cleveland Browns (2005) and Carolina Panthers (2006) and spent the 2005 season on the Detroit Lions practice squad. He also played for the Berlin Thunder of NFL Europe in the spring of 2006. From 2007-08, Carberry played in the Arena Football League for the New York Dragons and Philadelphia Soul and was a member of the Soul's 2008 Arena Bowl Championship squad, starting his coaching career at Chicago high schools in the offseasons.

Offensive Assistant Jahri Evans - Evans was selected by the Saints in the fourth round (108th overall) of the 2006 NFL Draft and spent the first 11 seasons of his 12-year playing career with the Saints. Overall, he started 183 career regular season games at right guard for the Saints (2006-16) and Green Bay Packers (2017), 169 for the Black and Gold. Evans was a six-time Pro Bowl selection, a five-time Associated Press All-Pro and was named to the Pro Football Hall of Fame's 2020's All-Decade Team, as New Orleans finished in the Top Ten in total offense each of the 11 seasons he lined up for the Saints, while the 196 sacks surrendered by the offensive line over the period were the lowest in the NFC and second-lowest in the NFL. After being selected as a consensus All-Rookie in 2006, Evans was a Pro Bowl starter and consensus first-team All -Pro each season from 2009-12. He was inducted into the Saints Hall of Fame in 2020, the Louisiana Sports Hall of Fame in 2022 and was a semifinalist for the Pro Football Hall of Fame's Class of 2023.

Defensive Assistant **Matt Giordano** - Giordano was a fourth round draft pick of the Indianapolis Colts in 2005 and enjoyed a nine-year NFL career with the Colts (2005-08), Green Bay Packers (2009), Saints (2010), Oakland Raiders (2011-12) and St. Louis Rams (2013), starting 30-of-116 career games, accumulating 202 tackles, one sack, 11 interceptions, including two returned for touchdowns, 16 passes defensed, two forced fumbles, 52 special teams stop and one coverage fumble recovery. He also appeared in seven postseason games for the Colts and Packers and was a member of Indianapolis' Super Bowl XLI championship team.

# TEAM NOTES

# CONTINUED FROM PREVIOUS PAGE-COACHES IN THE NFL

Secondary Coach **Marcus Robertson** - Robertson played in the NFL for 12 years with the Houston Oilers/Tennessee Titans (1991-00) and the Seattle Seahawks (2001-02) after entering the league with Houston as a fourth-round selection (102nd overall) in the 1991 NFL Draft out of Iowa State. Robertson was an *Associated Press* first-team All-Pro at free safety in 1993 and 1997. The Pasadena, Calif. native finished his playing career with the Seattle Seahawks from 2001-02.

Pass Rush Specialist **Brian Young -** Played in the National Football League from 2000-08 with the St. Louis Rams his first four seasons, who originally selected him in the fifth round of the 2000 NFL Draft (139th overall) from Texas-El Paso and final five campaigns with the Saints, playing in 124 games, recording 22.5 career sacks and eight fumble recoveries. career by appearing in 162 games (144 starts), collecting 24 interceptions, 72 passes defensed, 11 fumble recoveries, nine forced fumbles and 795 tackles (638 solo).

### **ROSTER ROLL CALL**

On the 53-player Saints active roster as of November 21, 35 were on the active roster, a reserve list or the practice squad at the end of the 2022 season. Among newcomers, the roster includes four unrestricted free agents, 13 veteran free agents, six draft picks and three rookie free agents.

Of the players, 29 have less than four years of previous NFL experience, including eight players who were in their first training camp or preseason. The following is a breakdown of New Orleans' roster by years of experience (year entering): 13 years-2, 12 years-1, 11 years-1, 10 years-2, 9 years-3, 8 years-1, 7 years-7, 6 years-3, 5 years-7, 4 years-6, 3 years-4, 2 years-6, 1 year-1 rookies-8.

### HIGHER EDUCATION

34 colleges and universities are represented on the Saints 53-man roster. 14 are represented by multiple Saints, four from Ohio State, two from Kentucky, Fresno State, Notre Dame, LSU, Wisconsin, Kentucky, Miami (Fla.), Oregon, TCU, Stanford, BYU, and Tennessee.

### **TURNOVER RATIO TURNAROUND**

After finished 31st in the NFL at –11 in 2022, through week 11 of 2023, New Orleans is tied for fifth in turnover ratio.

Following a five takeaway, zero, zero turnover effort in the November 5 win over Chicago, the Saints are also tied for sixth in the NFL with 18 takeaways

### 2023 NFL TURNOVER DIFFERENTIAL LEADERS

	Take	aways	(	Givea	ways		
<u>Team</u>	<u>Ints</u>	<u>Fum</u>	<u>Total</u>	<u>Ints</u>	<u>Fum</u>	<u>Total</u>	Diff
1. Pit.	11	8	19	6	2	8	+11
2t. Cin.	12	6	18	6	2	8	+10
2t. SF	14	5	19	5	4	9	+10
4. LAC	6	9	15	5	3	8	+7
5t. NO	12	6	18	5	7	12	+6
5t. TB	8	8	16	6	4	10	+6
5t. Dal.	11	5	16	7	3	10	+6
5t. Den.	10	9	19	4	9	13	+6

### IN THE NFL

The Saints have the second-best regular season record in the NFC and fifth-best in the NFL since 2006.

# NATIONAL FOOTBALL LEAGUE REGULAR SEASON RECORDS SINCE 2006

Team	W	L	Т	Pct.
New England Patriots	201	83	0	.708
Green Bay Packers	178	104	2	.630
Pittsburgh Steelers	176	106	2	.623
Baltimore Ravens	173	112	0	.607
New Orleans Saints	171	113	0	.602

Since 2009, New Orleans' 146-90 regular season record is ranked second in the NFC and fourth in the NFL.

# NATIONAL FOOTBALL LEAGUE REGULAR SEASON RECORDS SINCE 2009

Team	W	L	Т	Pct.
New England Patriots	161	75	0	.682
Green Bay Packers	151	83	2	.644
Pittsburgh Steelers	148	86	2	.631
New Orleans Saints	146	90	0	.619
Baltimore Ravens	144	93	0	.608

### **POINTS PER GAME**

Since 2006, the Saints have averaged 26.9 points per game (7,649 points) in 284 games, second in the National Football League. Since 2006, they've scored 20 or more points in 213 contests (75.0%) and 30 or more in 120 (42.2%).

### NATIONAL FOOTBALL LEAGUE POINTS PER GAME LEADERS SINCE 2006

Team	Pts.	Pts./Gm.
1. New England	7,824	27.5
2. New Orleans	7,649	26.9
3. Green Bay	7,303	25.7

### SHUTOUT CITY

New Orleans rebounded from a 26-9 loss to Tampa Bay on October 1 with a 34-0 shutout victory over New England on October 8 with significant contributions on defense that played turnover free football, defense that forced three turnovers and special teams that won the field position battle.. The shutout victory was the largest margin of victory in a shutout at New England in their franchise's history. Including a 9-0 win at Tampa Bay on December 9, 2021 and a 24-0 win on October 30, 2022, the Saints are the only NFL team to have three shutouts in the past three seasons. Buffalo and New England (2) are the only other National Football League teams to have multiple shutouts in the past three seasons.

### **OPPONENT POINTS PER GAME**

After ranking in the top 10 in opponent points per game in 2020 and 2021, New Orleans had slipped in 2022 to 31st (28.9 ppg.), going into the Week Eight contest vs. Las Vegas. Since that 24-0 shutout of the Raiders, New Orleans is ranked third in the NFL opponent points per game (16.6 ppg.), moving up to ninth overall to conclude 2022 and ranked eighth in 2023.

# NFL OPPONENT POINTS PER GAME LEADERS FROM OCT. 30, 2022 - PRESENT

Te	am	Pts.	Pts./Gm.
1.	San Francisco	301	15.1
2.	Baltimore	309	15.5
3.	New Orleans	343	17.2

# 2023 NATIONAL FOOTBALL LEAGUE OPPONENT POINTS PER GAME LEADERS

Team	Pts.	Pts./Gm.
1. San Francisco	157	15.7
2 . Kansas City*	143	15.9
3. Baltimore	177	16.1
4. Buffalo	190	17.3
5. Dallas	175	17.5
6. Cleveland	180	18.0
7. Jacksonville	195	19.5
8. New Orleans	198	19.8
9. Tampa Bay	200	20.0
10. Green Bay	202	20.2

<sup>\*</sup> Not including Monday night result

Since Head Coach **Dennis Allen**'s second full season in charge of the Saints defense in 2017, New Orleans has ranked first in the NFC and fifth in the NFL in opponent points per game.

# NFL OPPONENT POINTS PER GAME LEADERS SINCE 2017

Te	am	Pts.	Pts./Gm.
1.	Baltimore	2,059	18.9
2.	New England	2,087	19.3
3.	Buffalo	2,132	19.7
4.	Pittsburgh	2,222	20.6
5.	New Orleans	2,235	20.7

# STREAKS IN NEW ORLEANS SAINTS HISTORY OF SURRENDERING 20 OR FEWER POINTS

- 1. 11 Games 11/13/22-9/24/23
- 2. 9 Games 9/8/91-11/10/91
- 3. 8 Games 12/16/91-10/11/92

### **ROAD WARRIORS**

Since 2006, the Saints have the best road record in the NFC, second-best in the National Football League at 82-60 (.578).

# NATIONAL FOOTBALL LEAGUE REGULAR SEASON ROAD RECORDS SINCE 2006

Team	Record
1. New England	91-50
2. New Orleans	82-61
3. Pittsburgh	76-62-1
4. Dallas	76-64

Since 2009, with a 70-49 (.588) road mark, the Saints have the best record in the NFC and second-best in the National Football League.

### **NFL REGULAR SEASON ROAD RECORDS SINCE 2009**

Team	Record
1. New England	71-46
2. New Orleans	70-49
3. Pittsburgh	63-53-1
4. Dallas	64-54

Since 2018, with a 32-15 (.681) road mark, the Saints have the best road record away in the NFC and second-best in the NFL.

### **NFL REGULAR SEASON ROAD RECORDS SINCE 2018**

Team	Record
1. Kansas City	36-10
2. New Orleans	32-15
3. Baltimore	29-17

### AT HOME IN THE DOME

Since 2008, the Saints have posted an 83-40 regular season home record, fifth in the NFL. In 2022, New Orleans improved upon their 2021 record at the Caesars Superdome of 2-5, going 4-4 and winning back to back contests at their home stadium for the first time since the middle of the 2020 campaign. Following the November 5 24-17 win over Chicago at the Caesars Superdome, the Saints are 2-2 in 2023.

### **NFL REGULAR SEASON HOME RECORDS SINCE 2008**

Team	Record
1. New England	95-29
2. Green Bay	92-28-2
3. Pittsburgh	90-36-1
4. Baltimore	89-37
5. New Orleans	83-40

Below is a breakdown of the club's regular season record on their home turf since 2008:

September	16-10
October	
November	22-10
December	16-13
January	2-2
Playing at noon or before	43-28
Playing between 3:05-3:30	15-3
Playing on prime time	23-11
Played on Thursday	3-3
Played on Friday	1-0
Played on Saturday	1-1
Played on Sunday	66-33
Played on Monday	11-6
Playing against the NFC South	
Played against the NFC (non-NFC South)	34-12
Played against the AFC	14-12
Vs. Arizona	2-0
Vs. Atlanta	10-5
Vs. Baltimore	0-2
Vs. Buffalo	1-1
Vs. Carolina	9-6
Vs. Chicago	3-0
Vs. Cincinnati	0-2
Vs. Cleveland	1-1
Vs. Dallas	3-2
Vs. Denver	0-1
Vs. Detroit	3-2
Vs. Green Bay	3-1
Vs. Indianapolis	2-0
Vs. Houston	2-0
Vs. Jacksonville	1-1
Vs. Kansas City	0-2
Vs. Las Vegas	2-1
Vs. Los Angeles Chargers	3-0
Vs. Los Angeles Rams	
Vs. Tampa Bay	10-6
Vs. Tennessee	
Vs. Washington	2-1

### **BUCKING THE ODDS**

The Saints have a long tradition of finding players as free agents signed after the draft that make an impact immediately or developing their careers initially on the team's practice squad. Several undrafted Saints on the roster play key roles on offense, defense and special teams that the club developed.

Wide Receiver/Return Specialist Rashid Shaheed came to New Orleans as an undrafted free agent out of Weber State in 2022 after being one of the all-time best Division FCS returners and after spending the first five weeks on the practice squad, made an immediate impact, becoming the only Saint to score a touchdown in each of his first two offensive touches. In the December 18 win over Atlanta, he finished with three receptions for 95 yards, with a 68yard touchdown grab from Taysom Hill, the longest play from scrimmage of the season for New Orleans and the fifth-longest receiving TD by a Saints rookie all-time. On the Christmas Eve win at Cleveland in challenging conditions, Shaheed led the team in receiving with four grabs for 41 yards. In the January 1 victory at Philadelphia, he led the team in receiving for the third consecutive week, posting six receptions for 79 yards, including a 58-yard grab to set up a field goal. Overall, he carried four times for 57 yards with a 44-yard touchdown, caught 28 passes for 488 yards (17.4 avg.) with two TDs, returned 20 punts for 193 yards (9.7 avg.) and returned 14 kickoffs for 320 yards (22.9 avg.).

### LONGEST SAINTS ROOKIE RECEIVING TDS

Rk	. Rookie, Game	Yds.
1.	Marques Colston, 10/1/06 at Car.	86t
2.	Kenny Stills, 12/29/13 vs. TB	76t
3.	Reggie Bush, 12/3/06 vs. SF	74
4.	Kenny Stills, 10/27/13 vs. Buf.	69t

5. Rashid Shaheed, 12/18/22 vs. Atl. 68t

In 2023, Shaheed is no longer a secret, as he has caught 31 passes for 525 yards (16.9 avg.) with three touchdown grabs to tie for the team lead, including six receptions of 40 -or-more yards, while also carrying six times for 33 yards and ranking first in the NFC and second in the NFL in punt return average (14.9) and third in the league in all purpose yards (1,154). On Sept. 24 in Green Bay, he had his first career punt return for a touchdown, the second-longest scoring return in franchise history (76 yards). Oct. 1, vs. Tampa Bay, Shaheed had a 29-yard return, making him the first Saint to have a return of at least 25 yards in back

to back contests since Darren Sproles (9/25-10/2/11).

Oct. 29, at Indianapolis, Shaheed had a breakout performance, catching three passes for 153 yards (51.0 avg.), including a 58-yard touchdown grab. Shaheed's 51.0 yards per reception average was ranked third in team history as he became only the third Saint to record 150+ yards receiving on three catches. Shaheed also added four punt returns for 46 yards to total 199 all-purpose yards.

### 2023 NATIONAL FOOTBALL LEAGUE ALL PURPOSE YARD LEADERS

Rk. Player		No.
1.	Tyreek Hill, Mia.	1,239
2.	Christian McCaffrey, SF	1,189
3.	Rashid Shaheed, NO	1,154

### 2023 NFL RECEIVING AVERAGE LEADERS

Rk. Player		Avg.
1.	Noah Brown, Hou.	20.9
2.	Brandon Aiyuk, SF	19.3
3.	Rashid Shaheed, NO	16.9

### 2023 NFL PUNT RETURN AVERAGE LEADERS

Rk	. Player		Avg.
1.	Derius Davis, LAC		15.9
2.	Rashid Shaheed, NO		14.9
3.	Britain Covey, Phi.	14.0	

TE **Juwan Johnson** led his position group with four touchdown receptions in 2021, converting to the position after playing wide receiver in college and starting his Black and Gold career in 2020 as a wideout on the practice squad after signing as an undrafted free agent from Oregon. In 2022, he led his position group in receiving with 42 grabs for 508 yards with a club-best and career-high seven TDs, tied for third at the position in the NFL. Johnson leads the Saints with 12 receiving touchdowns over the past three seasons, tied for eighth among league tight ends.

### 2022 NFL TIGHT END RECEIVING TD LEADERS

Rk. Tight End		No.
1. Travis Kelce	e, KC	12
2. George Kittl	e, SF	11
3t. Juwan Joh	inson, NO	7
3t. Cole Kmet,	Chi.	7

# CONTINUED FROM PREVIOUS PAGE-BUCKING THE ODDS

Missing four contests (calf), Johnson has 14 grabs for 97 yards with his first touchdown, a three-yard grab, Nov. 5 vs. Chicago, as part of tying his career-high with five receptions.

Defensive end **Carl Granderson** played in 15 games in 2021 with three starts and posted 24 tackles and three sacks. In 2022, he posted 53 stops (30 solo) and a careerhigh 5.5 sacks, recovering the first fumble of his career, Dec. 5 at Tampa Bay. In the Christmas Eve win at Cleveland, Granderson, sacked Browns QB Deshaun Watson at the Saints 22-yard line on fourth down with 19 seconds left in the fourth quarter to secure the win. The following week on January 1, 2023 at Philadelphia, he posted two stops, 1.5 sacks of QB Gardner Minshew, one stop for loss and two quarterback hits, as Granderson posted at least half a takedown in three consecutive weeks for the first time in his career.

Earning the starting right defensive end position in 2023, Granderson has posted 44 tackles, leads the team with 5.5 sacks to tie a career-high, and has forced a fumble and recovered one, signing a four-year contract extension on September 23.

P **Lou Hedley** was signed following the 2023 NFL Draft by the Saints out of the University of Miami, where he played from 2019-22 and punted 206 times for 9,315 yards with a 45.2 gross punting average and 77 inside-the-20. The Australia native, who won the punting job in a punting competition in training camp at 30 years old earned All-ACC second-team honors in 2021 and was selected as a semifinalist for the Ray Guy Award, honoring the nation's top punter. In 2020, Hedley was recognized with *AP* second-team All-American honors and a Ray Guy Award finalist, as the Hurricanes ranked second in the FBS in net punting average. In 2023, he has punted 49 times for 2,109 yards with a 43.0 gross punting average, a 40.0 net and 21 inside the 20-yard line.

Kicker **Blake Grupe** was signed by New Orleans as an undrafted free agent out of Notre Dame, where he played his graduate campaign in 2022, after handling kicking duties at Arkansas State from 2017-21. In 2022, he led the Fighting Irish with 91 points on 14-of-19 field goals and a perfect 49 -for-49 in PATs. The Missouri native was Arkansas State's career record holder in scoring (354), field goals (64) and PATs (162).

In ten games, Grupe has made 19 of 24 field goal attempts and all 19 PAT attempts to lead the team with 76 points, with 47 touchbacks on kickoffs, tied for second in the NFL.

Grupe enjoyed a standout performance in the Oct. 8 34-0 shutout with a career-long 54-yard field goal and a 53-yarder and hitting all four PATs to go with five of his seven kickoffs sailing into the end zone for touchbacks. Grupe became the first Saint to boot two field goals of at least 50 yards in a contest since John Carney (at StL, 9/26/04), only the fifth Saint to do so overall and only the sixth occurrence. He earned NFC Special Teams Player of the Week.

### 2023 NFL KICKOFF TOUCHBACK LEADERS

Rk	. Player	TOUCHBACKS
1.	Brandon Aubrey, Dal.	59
2.	Justin Tucker, Bal.	55
3.	Joey Slye, Was.	49
4.	Blake Grupe, NO	47

Wide Receiver **Keith Kirkwood** originally joined the Saints as an undrafted free agent out of Temple in 2018. The New Jersey native spent the first two months of his rookie season on the New Orleans practice squad, before being signed to the active roster at midseason and recording 13 receptions for 209 yards (16.1 avg.) with two touchdowns. He added one more scoring grab in the NFC Divisional playoff win over Philadelphia to help the Saints advance to the NFC Championship. After spending most of the 2019 campaign on Injured Reserve and playing for Carolina from 2020-21, Kirkwood returned to New Orleans in 2022, where he contributed on offense and special teams. In the 2023 preseason opening win over Kansas City, he caught a four-yard touchdown pass from QB Derek Carr.

# NEW ORLEANS SAINTS WHO HAVE JOINED THE TEAM AS UNDRAFTED ROOKIE FREE AGENTS

(ON 53-MAN ROSTER)

PLAYER, SCHOOL	SEASON
DB J.T. Gray, Mississippi State	2018
WR Keith Kirkwood, Temple	2018
DE Carl Granderson, Wyoming	2019
TE Juwan Johnson, Oregon	2020
DL Malcolm Roach, Texas	2020
WR/RS Rashid Shaheed, Weber State	2022
LB Nephi Sewell, Utah	2022
K Blake Grupe, Notre Dame	2023
P Lou Hedley, Miami (Fla.)	2023

### SAINTS BY THE NUMBERS

- **0** Number of points surrendered by New Orleans in the Oct. 8 31-0 shutout at New England. With the defense under Head Coach Dennis Allen's supervision since 2016, the Saints have had four of the franchise's 17 shutouts. New Orleans is the only team to have three shutouts since 2021. The Saints have had at least one shutout in each of the past three seasons for the first time since the 1987-89 teams (1986-89)
- **1 –** With the Sept. 10 16-15 season-opening win over Tennessee, Allen became the first Saints head coach to win his first two season openers in charge of the team.
- **2 –** Jordan become only the second Saint to play in 200 regular season contests on Oct. 29 at Indianapolis. On Sunday vs. Chicago, he became only the second Saint to open 200 regular season contests.
- **3 –** With a 76-yard punt return for a touchdown on Sept. 24 at Green Bay, wide receiver/return specialist Rashid Shaheed had the third-longest touchdown return in franchise history. Also the number of 40+ yard receptions Shaheed had on Oct. 29 at Indianapolis, with his breakout performance of three grabs for 153 yards, including a 58-yard touchdown. He is currently ranked first in the National Football League in yards per catch (19.3) with six receptions of 40 yards or more and second in punt return average (15.4) and in all-purpose yards (1,054).
- **4 –** The number of times New Orleans has posted a shutout since 2017 following the October 8, 34-0 win at New England. Rashid also is tied for the team lead with four total touchdowns
- **5** The Saints have won a franchise-record five consecutive season openers dating back to 2019. The five-game winning streak for openers is the longest current running streak in the NFL. Also the career-high number of passes defensed CB Alontae Taylor had, Sept. 24 at Green Bay.
- **6.5** The career-high number of sacks in 2022 by line-backer Demario Davis, who was selected to the Pro Bowl for the first time. Davis has four sacks in 2023 to lead the linebackers and rank second on the team.
- **7 –** The number of Ring of Honor members, including LB Sam Mills who was inducted posthumously on Dec. 2, 2021 at halftime and was inducted into the Pro Football Hall of Fame in 2022 to join former Saints teammates in K Morten Andersen, Jackson and T William Roaf.
- **8 –** The number of Pro Bowl selections by Jordan, the most in club history by a defensive player and second in club record books. Among defensive ends, only Reggie White, Bruce Smith and Gino Marchetti have been select-

ed to more.

- **8.5** The number of sacks by Jordan in the last three games in 2021, the most in the NFL over that period. Also the team-leading number of sacks by Jordan in 2022 when he became the franchise's all-time leader (currently at 117.5).
- **9** Also the franchise-record number of consecutive games New Orleans surrendered 18 points or fewer from 11/27/22-9/24/23.
- **10** With his second quarter two-yard touchdown reception from Derek Carr on Sunday, QB Taysom Hill became the first player since QB/HB Frank Gifford to have at least ten career rushing touchdowns, passing touchdowns and receiving touchdowns.
- 11 Franchise-record number of consecutive games New Orleans surrendered 20 points or fewer from 11/13/22-9/24/23. For the first time in franchise history in 2022, the Saints had streaks of giving up 20 or fewer points in at least five straight games for three consecutive campaigns. Also after Jordan's three sacks on Jan. 1, 2023 at Philadelphia to up his season total to 8.5, he became the sixth player in NFL history to record at least seven takedowns in 11 consecutive seasons.
- **12 –** The number of interceptions by New Orleans in 2023, ranked first in the NFL, exceeding their 2022 total of seven through only eight games. Also with three sacks against Atlanta, Nov. 22, 2020, upping his all-time total against the club to 21, Jordan became only the 12th player in NFL history to have 20 sacks against an opponent. Jordan now has 23 takedowns against the Falcons.
- **12.5** With 12.5 sacks in 2021, the sixth double-digit total in his career, Jordan finished tied for seventh in the NFL despite missing one contest under COVID-19 protocols.
- **14.9 –** Punt return average by Shaheed, second in the NFL.
- **15 –** With one sack vs. Tampa Bay, Oct. 31, 2021, Jordan became the 15th NFL player with at least 15 takedowns against two different teams. Jordan has 17 sacks against the Buccaneers, the second-most against an opponent.
- **15.5** 2019 sack total by Jordan, ranked third in the NFL. It is tied for the fourth-highest total in franchise history.
- **16.9** Shaheed's 16.9 yards per catch average in 2023, ranked third in the NFL.
- **17.4** Shaheed's 17.4 yards per catch average in 2022 ranked second in the NFC and third in the NFL among players with at least 28 receptions.
- **27 –** After the Jan. 1, 2023 three-sack performance against Philadelphia, the number of career multi-sack games by Jordan, tied with Jackson for first in club record books.

# CONTINUED FROM PREVIOUS PAGE-SAINTS BY THE NUMBERS

- **28** Number of opponents Jordan has a sack against. Jordan has not recorded a sack against Baltimore, Kansas City and the New York Jets.
- **34 –** The number of years since the club last had shutouts in at least three consecutive seasons (1986-89) after the club has posted shutouts in 2021, 2022 and on Oct. 8 at New England.
- **47** Number of players sacked by Jordan in his career after he dropped Bears signal-caller Tyson Bagent in the Nov. 5 24-17 win over Chicago. On Sunday at Atlanta, he will seek to make Falcons signal-caller Desmond Ridder the 48th player he has dropped.
- **49 –** The club opened 49th season at the Caesars Superdome on Sept. 10 against the Titans.
- **50 –** RB Alvin Kamara's 50 receptions lead National Football League tailbacks.
- **53** With his 53-yard receiving touchdown on Oct. 20, 2022 at Arizona following up a 44-yard rushing touchdown the prior week, Shaheed become the first Saint to score touchdowns on his first two career offensive touches.
- **57** The club's in its 57th season of play.
- **58** Sunday's 58-yard touchdown connection between QB Derek Carr and Shaheed is the longest offensive play from scrimmage on the season.
- **73 –** Team-leading tackles by LB Demario Davis.
- **1,014 –** Shaheed ranks second in the NFC and third in the National Football League through Week 11 with 1,154 all-purpose yards.
- **418** Franchise wins (regular season/postseason combined).
- **100** Davis was the only NFL linebacker in 2022 to play in 100% of his team's defensive snaps.
- **105** Team-leading 2021 tackle total by Davis, as he became the first Saint since safety Roman Harper (2008-12) to have four straight seasons at the century mark and only the second Saint, joining Joe Federspeil to have four straight campaigns exceeding 100 stops.
- **109** Team-leading number of tackles by Davis in 2022, who was selected to the Pro Bowl for the first time. Davis is the third Saint to have 100 stops in five consecutive seasons, has done so in six straight campaigns overall and in nine of his 11 seasons overall.
- 117.5 Career and franchise-record number of sacks by

Jordan, first in team records and ranked 23th in National Football League. Jordan is four sacks from reaching 22nd, 4.5 from 21st and 5.5 from reaching the top 20.

- **152 –** Carr has started 151 career games, the most by a signal-caller since 2014.
- **227 –** Number of career touchdown passes by Carr, tied for 35th all-time with Jay Cutler. With one touchdown pass on Sunday at Atlanta, Carr would take sole possession of 35th and he is five away from tying Joe Flacco and Steve Young for 33rd.
- 1,287 Career number of tackles by Davis.
- **310** With 310 yards passing at Indianapolis on Oct. 29, Carr threw for at least 300 yards in three straight games for the first time since Weeks One-Three of the 2021 season. Since coming into the NFL in 2014, Carr has thrown for at least 300 yards 37 times.
- **3,421 –** Number of career completions by Carr, ranked 22nd all-time. Carr is 44 completions from tying Kirk Cousins for 21st and 45 from surpassing him.
- **37,453 –** Number of career passing yards by Carr, ranked 28th all-time. Carr is 468 passing yards away from surpassing Boomer Esiason for 27th.

### PRO BOWL PLAYERS COACHED BY DENNIS ALLEN

Allen's coached ten players who've earned 23 Pro Bowl selections as head coach, coordinator and position coach, three who are currently with the club.

# PRO BOWL PLAYERS COACHED BY ALLEN AS A HEAD COACH, COORDINATOR OR POSITION COACH

Player	Pro Bowls	Years
Champ Bailey	1	2011
<b>Demario Davis</b>	1	2022
Brian Dawkins	1	2011
Elvis Dumervil	1	2011
Roman Harper	2	2009-10
Cameron Jordan	6	2015, 2017-22
<b>Marshon Lattimore</b>	e 4	2017, 2019-21
Von Miller	1	2011
Marcel Reece	3	2012-14
Darren Sharper	1	2009
Will Smith	1	2006
	Champ Bailey Demario Davis Brian Dawkins Elvis Dumervil Roman Harper Cameron Jordan Marshon Lattimore Von Miller Marcel Reece Darren Sharper	Champ Bailey 1  Demario Davis 1  Brian Dawkins 1  Elvis Dumervil 1  Roman Harper 2  Cameron Jordan 6  Marshon Lattimore 4  Von Miller 1  Marcel Reece 3  Darren Sharper 1

### **SAINTS IN 2023 WHEN?**

Leading After First Quarter	1-2
Tied After First Quarter	3-2
Trailing After First Quarter	1-1
Leading at Halftime	3-1
Tied at Halftime	1-0
Trailing at Halftime	1-4

Loading After Third Quarter

### SAINTS IN 2023 WHEN? (CONTINUED FROM PREVI-OUS PAGE

Leading Ailer Tilliu Quarter	4-1
Tied After Third Quarter	1-0
Trailing After Third Quarter	0-4
Saints Score First	1-2
Opponent Scores First	4-3
Saints 200+ Yards Passing	4-3
Saints 100+ Yards Rushing	3-1
+ 5 Turnover Margin	1-0
+ 3 Turnover Margin	1-0
+ 1 Turnover Margin	1-2
Even Turnover Margin	
-1 Turnover Margin	0-2
-2 Turnover Margin	0-1
Recording 0 Takeaways	0-1
Recording 1 Takeaway	
Recording 2 Takeaways	0-1
Recording 3 Takeaways	2-0
Recording 5 Takeaways	1-C
Defense Has 3+ Sacks	
Indoors	3-4
Outdoors	2-1
Home Games	
Road Games	3-3
On Artificial Turf	5-4
On Grass	0-1
Allowing 20 Or Fewer Points	
Scoring 20 Or More Points	
Vs. The AFC	
Vs. The NFC	

### PRIME TIME POWER

Since 2006, the Saints have the fourth-best winning percentage in prime time contests. New Orleans defeated Carolina 20-17, Sept. 18 to even their all-time record on Monday Night Football (25-25). The Saints will play their third schedule prime time contest of 2023 on Thursday, December 21 at the Los Angeles Rams.

### **TOP FIVE NFL PRIME TIME RECORDS SINCE 2006**

Team	W	L	Т	Pct.
Seattle Seahawks	38	18	1	.679
Pittsburgh Steelers	53	29	0	.646
New England Patriots	48	28	0	.632
New Orleans Saints	39	26	0	.600
Green Bay Packers	46	35	0	.568

### PRACTICE MAKES PERFECT

A spot on the practice squad is another avenue to eventually get onto the active roster and have the opportunity to contribute. Below is an overview of eight key contributors players on the club's 53-man roster with extensive practice squad experience.

Tight End **Juwan Johnson** was signed by New Orleans out of Oregon, where he spent his graduate transfer season, following the 2020 NFL Draft as a wideout. Recording four receptions for 39 yards in seven contests, Johnson spent the majority of his rookie season on the practice squad. Converted to tight end in 2021 and leading the position group with four touchdowns, Johnson took advantage of his first full offseason strength and conditioning program in 2022, led the tight ends group with 42 receptions for 508 yards with a club-best seven TD grabs, tied for third in the league at his position. In 2023, Johnson leads the tight ends with 14 grabs and one touchdown despite missing four games with a calf injury.

After spending his first three seasons with the Seattle Seahawks, contributing on both defense and special teams, defensive back **Ugo Amadi** split the 2022 campaign between the Titans active roster and the Kansas City Chiefs practice squad, also appearing in one contest for Super Bowl champion Kansas City. Possessing the versatility to play in multiple roles, Amadi secured a roster spot with the Saints in the 2023 preseason, recording eight tackles, one interception, two passes defensed and one coverage stop. He has contributed on both defense with one tackle and two passes defensed and on special teams in all ten contests.

After splitting his rookie season in 2018 between the practice squad and active roster, defensive back J.T. Gray enjoyed a breakthrough campaign in 2019, when he was selected Associated Press second-team All-Pro when he recorded 16 special teams tackles, one blocked punt and one coverage fumble recovery. In 2021, he was selected as a first-team All-Pro and to his first career Pro Bowl (starter), when he led the NFL with 19 special teams tackles (league-leading 16 solo). Gray led the team with 12 special teams stops in 2022, despite missing three games with a hamstring, the third time in four seasons, he has led New Orleans in coverage tackles. He has four special teams stops and one defensive tackle in 2023 despite missing three games with injuries. Backed by Gray's performance, leadership and knowledge, New Orleans is ranked first in the NFC and second in the NFL in opponent punt return average (5.1).

# **TEAM NOTES**

# CONTINUED FROM PREVIOUS PAGE-PRACTICE MAKES PERFECT

WR/RS Rashid Shaheed came to New Orleans as one of the all-time best Division I-AA returners and after spending the first five weeks on the practice squad, made a quick impact on Oct. 16 vs. Cincinnati with a 44-yard rushing TD. With his 53-yard receiving touchdown on October 20 at Arizona, Shaheed became the only Saint to score touchdowns on each of his first two career offensive touches. In addition to finishing with 28 grabs for 488 yards (17.4 avg.) with two touchdowns, Shaheed also handled return duties for New Orleans since being activated, bringing back 20 punts for 193 yards (9.7 avg.). He made big contribution's in the Sept. 10 season opening win over Tennessee with a career-high 216 all-purpose yards, including five receptions for 89 yards, including a 19-yard touchdown and a late fourth quarter 41-yard grab to help secure the victory. In the Sept. 18 win over Carolina, he posted four catches for 63 yards (15.8 avg.), including a fourth quarter 45-yard grab. On Sept. 24 at Green Bay, Shaheed had a 76-yard punt return for a touchdown.

In 2023, Shaheed has caught 31 passes for 523 yards (16.9 avg.) with three touchdown receptions to tie for the team lead, including six grabs of 40-or-more yards, while also carrying six times for 33 yards and ranking first in the NFC and second in the NFL in punt return average (14.0) and third in the league in all-purpose yards (1,154).

WR **Keith Kirkwood** originally joined the Saints as an undrafted free agent out of Temple in 2018. The New Jersey native spent the first two months of his rookie season on the New Orleans practice squad, before being signed to the active roster at midseason and recording 13 receptions for 209 yards (16.1 avg.) with two touchdowns. He added one more scoring grab in the NFC Divisional Playoff win over Philadelphia to help the Saints advance to the NFC Championship. After spending most of the 2019 campaign on Injured Reserve and playing for Carolina from 2020-21, Kirkwood returned to New Orleans in 2022, where he has contributed on both offense and special teams.

LB **Nephi Sewell** was signed by New Orleans following the 2022 NFL Draft out of Utah and appeared in four games as a rookie, contributing on special teams, while spending the remainder of the campaign on the practice squad. Sewell has progressed on both defense and special teams and secured a spot on the 53-man roster, posting five coverage tackles and one defensive stop

Originally a third round draft pick of the Broncos in 2018 out of Boston College, CB **Isaac Yiadom** has played in 80 games with 21 starts for Denver, the Giants, Green Bay,

Houston and New Orleans and has posted 120 tackles, a split sack, two interceptions, 19 passes defensed, one forced fumble and 24 special teams stops. After starting 2022 with the Texans, Yiadom joined the Saints practice squad midway through the season and upon being signed to the active roster, recorded two special teams stops in six appearances.

In 2023, Yiadom has contributed on both defense and special teams, playing in all ten games with one start, recording 13 tackles, one interception, seven passes defensed and four coverage stops to tie for second on the team, only two away from his career-high.

# OFFENSIVE NOTES

### IN THE NFL

New Orleans' 386.9 net yards per game since 2006 ranks first in the NFL.

# NATIONAL FOOTBALL LEAGUE NET YARDS PER GAME LEADERS SINCE 2006

Rk. Team	Yds.	Yds./Gm.
1. New Orleans	109,890	386.9
2. New England	105,641	372.0
3. Philadelphia*	104,646	369.8

<sup>\*</sup> Not including Monday night result

### YARDAGE RAMPAGE

Since 2006, the Saints have racked up the team's top nine highest single-game net yardage totals. Prior to 2006, New Orleans had only reached 500 yards in seven games. Since then, they've met the mark in 30 contests, including Sunday at Indianapolis (511).

### TOP NINE SAINTS TOTAL NET YARDAGE GAMES

Rk.	Opponent	Yds.	Rush	Pass	Date
1.	vs. Dallas	625	242	383	11/10/13
2.	vs. Carolina	617	208	409	1/1/12
3.	vs. NYG	608	103	505	11/1/15
4.	vs. Cin.	595	91	504	11/19/06
5.	vs. Min.	583	264	319	12/25/20
6.	vs. NYG	577	205	172	11/28/11
7.	at Min.	573	161	412	12/18/11
8.	at SF	571	248	323	11/6/16
9.	at Dal.	562	116	446	12/23/12

# **OFFENSIVE NOTES**

### THROUGH THE AIR

New Orleans' 275.2 net passing yards per game lead the National Football League since 2006.

### **NFL NET PASSING YARDS PER GAME SINCE 2006**

Rk. Team	Yds.	Yds./Gm.
1. New Orleans	78,145	275.2
2. LA Chargers	73,063	257.3
3. New England	71,748	252.6

### **FIRST DOWNS**

The Saints' 6,255 first downs since 2006 are ranked first in the NFC and second in the National Football League.

### **NFL FIRST DOWN LEADERS SINCE 2006**

Te	am	Tot.	Rush	Pass	Pen	
1.	New England	6,313	2,072	3,674	567	
2.	New Orleans	6,255	1,845	3,982	428	
3.	L.A. Chargers	5,970	1,675	3,776	519	

### FOUR DOWN TERRITORY

Since 2006, the Saints are first in the NFC and third in the NFL in fourth down conversion rate.

# NATIONAL FOOTBALL LEAGUE FOURTH DOWN PCT. LEADERS SINCE 2006

Rk	. Team	Conv./Att.	Pct.
1.	New England Patriots	163/281	58.0
2.	Cincinnati Bengals	155/274	56.6
3.	New Orleans Saints	159/284	56.0

### **HOLDING THE LINE**

Since 2006 the Saints have allowed the fewest sacks in the NFL, surrendering only 467 takedowns.

### SACKS ALLOWED IN THE NFL FROM 2006-PRESENT

Rk.	Team	Sacks
1.	New Orleans	467
2.	Indianapolis	540
3.	New England	541

On the following pages are a synopsis of several returning players and newcomers through the draft and free agency to the 2023 Saints offensive line:

RT Ryan Ramczyk - The Black and Gold used their second first round selection in the 2017 NFL Draft to snag Ramczyk out of Wisconsin, one of the best offensive linemen in the entire draft. After opening all 16 games and both postseason contests in 2017 and being selected as a PFWA All-Rookie, he has been selected as an *AP* All-Pro selection three times since. After missing seven contests in 2021, Ramczyk rebounded to open the first 16 games in 2022 and continues to anchor the right side of the line.

T/G James Hurst - A nine-year NFL veteran who was signed as a free agent from Baltimore in 2020, Hurst has 142 career regular season appearances with 87 starts at four different positions on the inside and outside. His versatility came in handy in 2020, as he started two contests at left tackle and one at left guard, while the Saints gained over 200 yards rushing each time. In 2021, Hurst moved into the lineup for eight games at left tackle in place of an injured Armstead, two at left guard in place of an injured Andrus Peat and three at right tackle for an injured Ryan Ramczyk. Hurst started 15 games at left tackle and one at left guard in 2022. In 2023, Hurst has opened six games at left guard, one at left tackle and one at right guard.

T/G Andrus Peat - A first round selection (13th overall) in the 2015 NFL Draft out of Stanford, Peat was considered one of the top college linemen in 2014. In nine seasons, he's played in 103 regular season games with 94 starts, opening a contest at every position except center. In 2020, he opened 13 contests at left guard as he was part of the NFC Pro squad for the third consecutive season. In 2021, he opened the first six contests, where New Orleans got off to a 4-2 start before suffering a season-ending pectoral injury. In his return to to the starting lineup in the 2022 season opener in Atlanta, New Orleans rushed for 151 yards. In back-to-back weeks, Peat was a part of rushing efforts of 200-yards plus by the club for the first time since 2020. In 2023, Peat has started one contest at left guard and the last four at left tackle.

C/G Erik McCoy - New Orleans traded up in the second round of the 2019 NFL Draft to select this standout from Texas A&M, who was a three-year starter, anchoring the middle of the Aggies line. In 2018, he was a team captain who paved the way for the SEC's leading rusher and in 2019 was the first Saint in franchise history to start at center in Week One, opening all 16 contests. McCoy has opened all 67 contests he has appeared in at center and signed a five-year contract extension with the team in 2022.

# OFFENSIVE NOTES

# CONTINUED FROM PREVIOUS PAGE-HOLDING THE LINE

G/C Cesar Ruiz - The hard-working, talented and intelligent lineman is a perfect fit for New Orleans' culture. He was selected with the 24th pick in the 2020 NFL Draft out of the University of Michigan. The three-year letterman played in 36 games in college, starting his last 31 including the final 26 at center, earning All-Big Ten in 2019. Ruiz settled in at right guard in the last 15 games, with nine starts, as well as both postseason contests. When McCoy suffered a lower leg injury in the first quarter of the 2021 opening win over Green Bay, Ruiz transitioned over to his natural position, where the Saints did not give up a sack in his four starts at center. He returned to right guard on Oct. 25 at Seattle and was the only lineman in 2021 to not miss a start. Ruiz opened 13 games at right guard and one at center in 2022 before suffering a season-ending foot injury Dec. 18, vs. Atlanta. The 46 consecutive starts for Ruiz at the time of his injury was the longest active streak for a Saint. Following an ardent rehab, Ruiz returned to the starting lineup for the season opener on September 10, the day after signing a four-year contract extension.

T Landon Young - A mainstay at left tackle for his college career at Kentucky, Young played in 49 contests with 30 starts in his college career. The Lexington, Ky. native was selected by New Orleans in the sixth round of the 2021 NFL Draft and held up to the competition in training camp to snare a roster spot. Young opened one contest at right tackle in 2021 and serves as Ramczyk's backup on the right side, also playing jumbo tight end. In 2022, Young showed versatility. On October 13 at Pittsburgh, he slide over to left tackle for the second half to replace Hurst (concussion) and opened this the November 20 win over the Rams at one of the league's most challenging positions. In the January 1, 2023 win at Philadelphia, Young played the final three quarters in place of Ramczyk (hip) and then started the following week's finale vs. Carolina.

T Trevor Penning - The club's second first round draft choice (19th overall) in 2022 out of Northern Iowa, the 6-7, 322-pound Penning competed with Hurst for the starting left tackle slot in the preseason before suffering a toe injury. The Clear Lake, Iowa native brings athleticism and extensive college experience to the tackle position, where he played in 37 games with 33 starts. Activated for the second half of the season, Penning served as the club's sixth offensive lineman in jumbo packages and started the season finale at left tackle, carrying over in 2023 to see action at the position in six-of-ten contests played.

G/C Max Garcia - The nine-year NFL veteran was signed

as a free agent at the start of training camp. This versatile lineman has played in 115 regular season games with 62 starts for New Orleans, Arizona and Denver, including opening the last three contests at left guard. Originally a fourth round draft pick of Denver out of Florida in 2015, who started five contests as a rookie for the Super Bowl 50 champions, Garcia has opened 46 games at right guard, 12 at left guard and four at center.

# **DEFENSIVE NOTES**

### IN THE NFL

After finishing ranked seventh in 2021, surrendering 318.2 net yards per game, the New Orleans defense returned to the top five again in 2022, ranking fifth, while giving up 314.8 net yards per game. New Orleans and San Francisco are the only two teams to rank in the top ten each of the last three seasons and this marked the third time the Saints have ranked in the top ten in total defense for three straight seasons (1982-84 and 1991-93).

### **NFL TOTAL DEFENSE LEADERS IN 2022**

Team	Yds.	Yds./Gm.
1. San Francisco	5,110	300.6
2. Philadelphia	5,125	301.5
3. Washington	5,178	304.6
4. New York Jets	5,288	311.1
5. New Orleans	5,352	314.8

In 2023, New Orleans is ranked eighth in the NFL in net opponent yards per game.

# NATIONAL FOOTBALL LEAGUE TOTAL DEFENSE LEADERS IN 2023

Team	Yds.	Yds./Gm.
1. Cleveland	2,433	243.3
2 Dallas	2,663	266.3
3. Baltimore	3,008	273.5
4. Kansas City*	2,594	288.2
5. San Francisco	3,028	302.8
6. Carolina	3,086	308.6
7. Atlanta	3,088	308.8
8. New Orleans	3,127	312.7
9. Detroit	3,130	313.0

<sup>\*</sup> Not including Monday night result

# **DEFENSIVE NOTES**

### CONTINUED FROM PREVIOUS PAGE-IN THE NFL

Since 2017, Allen's second full season in charge of the Saints defense, the team has ranked fourth in the NFL in opponent net yards per game.

### **NFL TOTAL DEFENSE LEADERS SINCE 2017**

Team	Yds.	Yds./Gm.
1. Buffalo	34,004	314.9
2. San Francisco	34,118	315.9
3. Baltimore	34,672	318.1
4. New Orleans	35,161	325.6
5. Pittsburgh	35,336	327.2

### STOPPING THE RUN

New Orleans has ranked fifth in the NFL in opponent rushing yards per game and sixth in opponent yards per rush since 2017.

### 2017- NFL OPPONENT RUSHING YARDS PER GAME

Tea	am	Opp. Rush Yards/Ga	me
1.	Bal.		96.2
2.	Tenn.		99.6
3.	ТВ		100.5
4.	Phi*.		100.7
5.	NO		101.6

<sup>\*</sup> Not including Monday night result

### 2017- NFFL OPPONENT RUSHING YARDS PER PLAY

	Team	Opp. Rush Yards/Play
1.	Ten.	3.96
2.	SF	3.96
3.	Ind.	4.04
4.	Bal.	4.09
5.	ТВ	4.10
6.	NO	4.10

### **AGAINST THE PASS**

In 2023, the Saints are ranked eighth in the NFL in the opponent net passing yards per game (199.1) and first in the NFC and third in the NFL in opponent passer rating (72.2).

### **NFL PASS DEFENSE LEADERS IN 2023**

Team	Pass Yds.	Pass Yds./Gm.
1. Cleveland	1,437	143.7
2. Dallas	1,571	157.1
3. Baltimore	1,867	169.7
4. Kansas City*	1,584	176.0
5. NYJ	1,787	178.7
6. Carolina	1,792	179.2
7. Green Bay	1,932	193.2
8. New Orleans	1,991	199.1

<sup>\*</sup> Not including Monday night result

### 2023 OPPONENT PASSER RATING LEADERS

	Team	Rating
1. (	Cleveland	71.6
2.	Baltimore	72.1
3. I	New Orleans	75.1
4.	San Francisco	77.6
5.	Dallas	78.2

Competitiveness against opposing quarterbacks and receivers has become a mantra of Allen, Defensive Coordinator Joe Woods and the coaching staff. New Orleans' 68 passes defensed (press box totals) are ranked first in the National Football League.

# 2023 NFL PASS DEFENSED LEADERS (PRESS BOX TOTALS)

Team	Passes Defensed
1. New Orleans	68
2. Baltimore	62
3t. Jacksonville	59
3t. Washington	59

# DEFENSIVE NOTES

### **SACK ATTACK**

Since 2017, New Orleans' 299 sacks are ranked fourth in the NFL. With 48 takedowns recorded in 2022, the Black and Gold had least 45 sacks in five straight seasons (2018-22) for only the third time in franchise history (1983-87 and 1997-2001), standing tied for streaks for 45-sack seasons.

# NATIONAL FOOTBALL LEAGUE SACK LEADERS FROM 2017-

	Team	Sacks
1.	Pittsburgh	341
2.	Philadelphia*	303
3.	Los Angeles Rams	301
4.	New Orleans	299
5.	Washington	297

<sup>\*</sup> Not including Monday night result

### YARDAGE LOW

New Orleans' 156 total net yards surrendered in the October 8 34-0 shutout victory at the New England Patriots were the 19th fewest surrendered in franchise history and the seventh lowest total given up by a team in 2023. It was the lowest surrendered by a road team in 2023.

# 2023 NFL LOWEST SINGLE GAME YARDAGE TOTALS SURRENDERED

	Game	Net Yards
1.	Cleveland vs. Arizona, 11/5	58
2.	Cleveland vs. Tennessee, 9/24	94
3.	Cleveland vs. Cincinnati, 9/10	142
4.	San Francisco vs. New York Giants, 9/21	150
5.	Baltimore vs. Seattle, 11/5	151
6.	Buffalo vs. New York Jets, 11/19	155
7.	New Orleans at New England, 10/8	156

### THIRD DOWN DEFENSE

New England's 7.1 third down percentage (1-of-14) in the Saints' October 8 34-0 shutout win at Gillette Stadium was the fourth-lowest third down percentage total in 2023. Currently the Saints are ranked third in the NFC and fifth in the National Football League in opponent third down percentage.

# 2023 NFL LOWEST OPPONENT SINGLE GAME THIRD DOWN PERCENTAGE TOTALS

	Game Opp. Third	Down %
1t.	Buffalo vs. New York Jets, 11/19	0.0 (0-11)
1t.	Dallas vs. New York Giants, 11/12	0.0 (0-12)
3.	New York Giants vs. Washington, 10/22	6.7 (1-15)
4.	New Orleans at New England, 10/8	7.1 (1-14)

# 2023 NATIONAL FOOTBALL LEAGUE OPPONENT THIRD DOWN CONVERSION PERCENTAGE LEADERS

	Team	Opp. Third Down %
1.	Cleveland	25.4
2.	Dallas	32.8
3.	Jacksonville	33.8
4.	Atlanta	34.4
5.	New Orleans	34.8

### **PICK CITY**

Interceptions have also been a priority of Allen and Woods in 2023, with the club's 12 picks having already exceeded the team's 2022 total of seven, ranked second in the NFL.

# 2023 NATIONAL FOOTBALL LEAGUE INTERCEPTION LEADERS

Team	Interceptions
1. San Francisco	14
2t. New Orleans	12
2t. Cincinnati	12
4t. Jacksonville	11
4t. Dallas	11
4t. Indianapolis	11
4t. Pittsburgh	11

# SPECIAL TEAMS NOTES

### **RETURN GAME**

New Orleans WR/RS **Rashid Shaheed** has provided a spark to the New Orleans punt return game. Signed as an undrafted free agent in 2023 out of FCS Weber State, Shaheed ranks first in the NFC and second in the NFL in punt return average following his 76-yard return for a touchdown at Green Bay on Sept. 24, the team's first punt return for a touchdown since 2019.

# 2023 NATIONAL FOOTBALL LEAGUE PUNT RETURN LEADERS

Rk	. Player	Ret.	Yds.	TD	Avg.
1.	Derius Davis	15	238	1	15.9
2.	Rashid Shaheed	17	253	1	14.9
3.	Britain Covey	16	224	0	14.0
4.	Devin Duvernay	21	273	0	13.0
5.	DeeJay Dallas	10	235	0	11.8

### **COVERAGE UNITS**

New Orleans' coverage and block units in 2023 are led by defensive team co-captain DB **J.T. Gray**. Signed by the Saints following the 2018 NFL Draft out of Mississippi State, Gray enjoyed a banner campaign in 2021. Voted by teammates as the club's special teams captain for the first time, Gray led the NFL with 19 tackles in 16 games, as he was selected as a Pro Bowl starter and as the team's only first-team *Associated Press* All-Pro. Playing in 74 career games, Gray has career totals of 60 special teams stops, a blocked punt, three fumble recoveries and ten defensive tackles, 2.5 sacks and a pass defense, ranked first on the team with 12 coverage stops in 2022 despite missing three games (hamstring). In 2023, he has three coverage stops, despite missing three contests.

# 2021 NFL SPECIAL TEAMS TACKLES LEADERS (PRESS BOX TOTALS)

Rk. Player/Team	Tackles	
1. J.T. Gray, NO	19	
2. Ashton Dulin, Ind.	17	
3t. Nick Bellore, Sea.	15	
3t. Cody Davis, NE	15	

# 2021 NFL SOLO SPECIAL TEAMS TACKLES LEADERS (PRESS BOX TOTALS)

Rk. Player/Team	Solo Tackles		
1. J.T. Gray, NO	16		
2. Ashton Dulin, Ind.	12		
3. Henry Black, GB	11		

Gray's 60 tackles since 2018 are tied for third in the league despite missing three contests in 2022 with a hamstring injury and three in 2023.

# 2018-PRESENT SPECIAL TEAMS TACKLES LEADERS (PRESS BOX TOTALS)

Rk	. Player/Team	Tackles
1.	George Odum, IndSF	76
2.	Nick Bellore, Sea.	66
3t.	J.T. Gray, NO	60
3t.	Justin Bethel, AtlBalNE-Mia.	60
5.	Tyler Matakevich, PitBuf.	56

A third round draft pick of the Denver Broncos in 2018 out of Boston College, in addition to starting 21 of his 80 career contests on defense and posting 119 tackles, a split sack, two interceptions, 19 passes defensed and a forced fumble, **Isaac Yiadom** has recorded 24 career coverage stops for five teams. Brought up to the active roster during Gray's injury, Yiadom brought a boost to the Saints coverage units with three stops, remaining an integral part of the group after Gray's return to the lineup and re-signing in the offseason. In 2023, Yiadom ranks second on the team with four special teams tackles, only two away from his careerhigh. On Oct. 29, at Indianapolis, Yiadom downed a punt at the Colts three-yard line in the third quarter. In Sunday's win over Chicago, Yiadom played a key role on a punt with the Bears starting field position at their two-yard line.

One of the club's two third round draft picks in 2020, **Zack Baun**, a former Wisconsin standout, has embraced work on the team's special teams units. He has recorded 20 tackles on coverage, one blocked field goal and 54 defensive stops, one interception and one pass defense. On Sept. 10 at Tennessee, Baun got his hands on a punt that went out of bounds one yard past the line of scrimmage, a game-changing play.

# SPECIAL TEAMS NOTES

# CONTINUED FROM PREVIOUS PAGE-COVERAGE UNITS

Selected in the fifth round of the 2022 NFL Draft by the Saints out of Appalachian State, LB **D'Marco Jackson** came to New Orleans as the only Football Bowl Subdivision player with more than 200 tackles and 25 stops for loss in the 2020 and 2021 seasons combined. After missing his entire rookie campaign with a hamstring injury, Jackson's hard-working and hard-hitting mentality has proven to be a good fit on the team's coverage units as he leads New Orleans with six stops, tying a career-high with two on October 8 at New England.

DB **Lonnie Johnson** was signed by New Orleans as an free agent in the offseason after spending his first three seasons with the Houston Texans and the 2022 campaign with the Tennessee Titans. Johnson has posted 17 career special teams stops, including two with New Orleans in 2023. On Oct. 19, at Jacksonville, Johnson had a fumble recovery off a muffed punt for his first career special teams takeaway.

Signed as an undrafted free agent in 2022 out of Utah, Sewell appeared in four games on special teams as a rookie. In 2023, the sure tackler secured a spot on the team's coverage units and is ranked second on the team with five stops to go with one defensive tackle.

The success of the team's coverage units have allowed New Orleans to rank first in the NFC and second in the NFL in opponent punt return average.

### 2023 OPPONENT PUNT RETURN AVERAGE LEADERS

Rk. Team	Opp. Punt Return Avg.
1. Houston	4.9
2. New Orleans	5.1
3. New York Giants	5.3
4. Seattle	6.3
5. Denver	6.4

# **QUARTERBACKS**

### **DEREK CARR**

 On March 6, 2023 the New Orleans Saints agreed to terms with quarterback Derek Carr on a four-year contract to solidify the team's quarterback position, He spent the first nine seasons of his National Football League career with the Oakland/Las Vegas Raiders. Originally selected in the second round (36th overall) of the 2014 NFL Draft by the Raiders out of Fresno State, the Bakersfield, Calif. native has started all 152 career regular season games he has played in, completing 3,421-of-5,292 passes (64.6 percent) for 37,453 yards with 227 touchdown passes, 103 interceptions and a 91.6 passer rating, while adding 878 rushing yards and six touchdowns. From 2014-22 as a member of the Raiders, Carr was selected to four Pro Bowl Games (2015-17, 2022) and set numerous team passing records including the franchise's career passing yardage and touchdown pass marks and single-season mark in passing yards (4,804 in 2021), as the only signal-caller in the team's history with multiple seasons reaching the 4,000 yard mark. He also holds franchise records from his Raiders tenure for multiple-touchdown pass games (69), contests with a passer rating of at least 100.0 (47) and 300-yard passing performances (33).

24

- Since entering the league in 2014, Carr ranks third in the NFL in completions, fourth in passing yardage and seventh in passing touchdowns. He became the third quarterback in history to pass for 3,000-plus yards in each of his first nine seasons, joining Pro Football Hall of Fame signal-caller Peyton Manning and Russell Wilson. He is just the fourth player in NFL history to reach 35,000 passing yards in his first nine seasons. He has completed 292 passes of 25+ yards since he entered the league in 2014, the fourth-most in the NFL over that span. His 152 starts are the most by a quarterback since 2014.
- Carr enjoyed a successful Saints debut in the Sept. 10 win over Tennessee, when he completed 23-of-33 passes (69.7%) for 305 yards with one touchdown, one interception and a 96.1 passer rating.
- Carr helped lead New Orleans to a 20-17 victory at Carolina on Monday Night Football on Sept. 18, when in the second half, he completed a 42-yard pass to Chris Olave and a 45-yard pass to Rashid Shaheed to set up the Saints' two touchdowns.
- On Sept. 24 at Green Bay, Carr had completed 13-of-18 (72.2%) of his passes for 103 yards with an eight-yard scoring throw to TE Jimmy Graham and a 104.6 passer rating to help put New Orleans ahead 17-0 over the Packers before being forced to leave in the third quarter with a sprained AC joint injury.
- .• Carr was a model of efficiency in the Oct. 8 34-0 shutout of New England, completing 18-of-26 passes (69.2%) for 183 yards with two touchdowns, zero interceptions and a 114.7 passer rating, his highest as a Saint to date.
- On Oct. 15 at Houston, Carr finished 32-of-50 passing (64.0 pct.) for 353 yards, one touchdown and one interception, also carrying two yards for a first down. It was the tenth-highest passing yardage total of Carr's career and his highest total as a Saint to date.

# **QUARTERBACKS**

- On Oct. 19 vs. Jacksonville, Carr completed 33-of-55 passes for 301 yards with a 17-yard touchdown pass to WR Michael Thomas, as he became the first Saints passer to have back-to-back weeks of at least 300 yards passing since Drew Brees in Weeks 14 and 15 of the 2019 campaign.
- In the Oct. 29 win at Indianapolis, Carr was in complete control, as he completed 19-of-27 passes for 310 yards with two touchdowns, including a 58-yard touchdown pass to Shaheed, one of two completions of 50-yards or more to the second-year speedster, as he became the first Saints passer to have three consecutive weeks of at least 300 yards passing since Brees did so in four straight from Dec. 21, 2015-Sept. 11, 2016. It was also the first time Carr threw for 300 yards in three straight contests since Weeks One-Three of the 2021 campaign.
- In the Nov. 5 24-17 win over Chicago, Carr completed 25-of-34 passes (73.5) for 211 yards, two touchdowns and a 108.8 passer rating. Carr engineered a fourth quarter, go-ahead, game-winning drive, where he completed both passing attempts for 18 yards, a drive which contributed to putting New Orleans in sole possession of first place in the NFC South.

### WHERE HE RANKS

Since entering the league in 2014, Derek Carr has totaled 37,453 passing yards the fourth-best mark in the NFL over that span.

### **PASSING YARDS SINCE 2014**

Yards	QB	Teams
40,065	Tom Brady	NE/TB
39,320	Matt Ryan	Atl./Ind.
38,151	Kirk Cousins	Was./Min
37,453	Derek Carr	Rai./NO
36,885	Matthew Stafford	Det./LAR
36,173	Russell Wilson	Sea./Den.
34,858	Aaron Rodgers	GB

Carr's 37 career games of at least 300 yards passing are tied for eighth in the NFL since 2014

### 300-YARD PASSING GAMES SINCE 2014

300-Yard Gam	es Quarterback
54	Tom Brady
52	Matt Ryan
48	Kirk Cousins
45	Drew Brees
43*	Patrick Mahomes
40	Philip Rivers
40	Ben Roethlisberger
37	Derek Carr
37	Aaron Rodgers
37	Matthew Stafford

<sup>\*</sup> Not including Monday night result

His 227 touchdown passes since 2014 are also the seventh-most in the NFL over that span.

### **TOUCHDOWN PASSES SINCE 2014**

Touchdowns	Quarterback
290	Tom Brady
287	Aaron Rodgers
275	Russell Wilson
262	Kirk Cousins
233	Matthew Stafford
228	Matt Ryan
227	Derek Carr
209*	Patrick Mahomes
208	Drew Brees
* Not including	Monday night regul

<sup>\*</sup> Not including Monday night result

His 3,408 completions since 2014 are also the third-most in the NFL over that span, the most among an active player and ranked 22nd in NFL record books.

### **COMPLETIONS SINCE 2014**

Completions	Quarterback
3,575	Tom Brady
3,458	Matt Ryan
3,421	Derek Carr

### 20+ TDS

With 24 touchdown passes in 2022, Derek Carr notched his eighth career season with 20+ passing touchdowns, tied for the second most 20-touchdown seasons by NFL signalcallers since 2014.

### **SEASONS WITH 20+ PASSING TOUCHDOWNS-SINCE** 2014

Rk. Quarterback	Seasons
1. Tom Brady	9
2t. Derek Carr	8
2t. Russell Wilson	8
2t. Matt Ryan	8
2t. Aaron Rodgers	8
2t. Kirk Cousins	8

Carr is only the sixth player in National Football League history to have eight or more campaigns with 20+ passing touchdowns in their first nine seasons in the league, seeking to make it nine of ten in 2023.

### **SEASONS WITH 20+ PASSING TOUCHDOWNS-FIRST 9 NFL SEASONS**

Rk. Quarterback	Seasons
1t. Russell Wilson	9
1t. Peyton Manning	9
1t. Dan Marino	9
4t. Derek Carr	8
4t. Matt Ryan	8
4t. Eli Manning	8

Carr is also currently one of only six quarterbacks with 20+ passing touchdowns in each of the last four seasons (2019 -22), joining Josh Allen, Tom Brady, Patrick Mahomes, Aaron Rodgers and Kirk Cousins, seeking to do so in the fifth consecutive season in 2023.

# **MULTI-TD GAMES**

Carr's 72 career regular season games with multiple passing touchdowns are currently ranked sixth since entering the league in 2014.

### **GAMES WITH MULTIPLE TD PASSES SINCE 2014**

Rk. Quarterback	No.
1. Aaron Rodgers	92
2. Tom Brady	89
3. Russell Wilson	84
4. Kirk Cousins	82
5. Matthew Stafford	73
6. Derek Carr	72

# 3,000 X 9

Carr's one of just three quarterbacks in NFL history to pass for at least 3,000 yards in each of his first nine seasons in the league, just 769 in 2023 from doing so in his first ten.

### QBS W/9 3,000 YARD SEASONS TO START CAREER

Quarterback	Years
Derek Carr	2014-22
Peyton Manning	1998-2006
Russell Wilson	2012-20

# 35,000+ IN 9

Carr is one of just four players in NFL record books to reach 35,000 yards in their first nine seasons.

### **PASSING YARDS - FIRST NINE SEASONS**

Rk	. Quarterback	Yards
1.	Matt Ryan	37,701
2.	Peyton Manning	37,586
3.	Dan Marino	35,386
4.	Derek Carr	35,222

# **CLUTCH CARR**

Carr has now thrown three passing touchdowns in overtime in his career. Since overtime began in the NFL in 1974, his three passing touchdowns are tied for the second most, only behind Drew Bledsoe's four.

### **OVERTIME PASSING TOUCHDOWNS-SINCE 1974**

Rk. Quarterback	Pass TDs
1. Drew Bledsoe	4
2t. Derek Carr	3
2t. Dak Prescott	3
2t. Terry Bradshaw	3

# **CHUNK PLAYS**

Carr owns 302 completions of 20 yards or more over the last six seasons (2018-23), the third-most in the NFL over that span.

### 20+ YARD COMPLETIONS - SINCE 2018

Rk. Quarterback	No.
1. Patrick Mahomes*	352
2. Jared Goff	320
3. Derek Carr	303
4. Tom Brady	301

<sup>\*</sup> Not including Monday night result

Carr owns 292 completions of 25 yards or more over his ten-year career, the fourth-most in the National Football League over that span.

### 25+ YARD COMPLETIONS - SINCE 2014

Rk. Quarterback	No.
1. Russell Wilson	311
2. Tom Brady	309
3. Kirk Cousins	306
4. Derek Carr	292
5. Aaron Rodgers	288

Carr owns 88 completions of 40 yards or more in his career, the fourth-most in the National Football League over that span (2014).

**40+ YARD COMPLETIONS - SINCE 2014** 

Rk. Quarterback	No.
1. Russell Wilson	100
2. Aaron Rodgers	93
3. Matthew Stafford	92
4. Derek Carr	88
5. Kirk Cousins	87
6. Ben Roethlisberger	84
7. Tom Brady	82
<ul><li>4. Derek Carr</li><li>5. Kirk Cousins</li><li>6. Ben Roethlisberger</li></ul>	<b>88</b> 87 84

In 2022, Carr led the NFL with 10 touchdown passes for 30+ yards. His 54 career 30-yard touchdown passes since 2014 are the most over that span.

### 30+ YARD PASSING TDs - 2022 SEASON

27

Rk. Quarterback	No.
1. Derek Carr	10
2t. Joe Burrow	8
2t. Jalen Hurts	8
2t. Tua Tagovailoa	8
2t. Geno Smith	8

### **JAMEIS WINSTON**

- The 2013 Heisman Trophy winner at Florida State and the first pick in the 2015 NFL Draft, Winston has appeared in 90 games with 80 starts, completing 1,761-of-2,877 passes (61.2%) for 22,063 yards with 141 touchdowns, 99 interceptions and an 87.0 rating, adding 1,216 rushing yards and 11 touchdowns. In 2021, before suffering a season-ending knee injury in Week Eight, Winston completed 95-of-161 passes for 1,170 yards, 14 touchdowns, three interceptions and a 102.8 passer rating, ranked first in the NFL at the time of his injury in touchdown percentage (8.7).
- Serving as the backup to Carr with extensive starting experience, Winston has completed 23-of-42 passes for 223 yards with two touchdowns and three interceptions.

### **TAYSOM HILL**

- Hill's brought unheralded versatility to the Saints offense and special teams. A constant participant on special teams from midseason in 2017, as well as the backup signal-caller and as a runner and receiver, Hill has played in 91 regular season games with 40 starts at several positions. He has carried 367 times for 2,019 yards with 26 touch-downs, caught 65 passes for 634 yards with ten touch-downs, completed 190-of-293 passes (64.8%) for 2,337 yards with 11 touchdowns, returned 18 punts for 429 yards, made 14 special teams tackles and one blocked punt.
- In 2022, Hill assisted the Black and Gold offense in multiple facets. He contributed on both offense and special teams in the season opener at Atlanta, Hill carried four times for a club-best 81 yards (20.3 avg.), including a career-long 57-yard carry, as well as an 11-yard rushing touchdown on the same first quarter drive of his long run. Hill also caught a pass for a two-yard gain and contributed on multiple special teams units both on the coverage and return teams. Overall, he ranked second on the team in rushing with 96 carries for a career-high 575 yards (club-best 6.0 avg.) with a club-best seven rushing touchdowns, nine catches for 75 yards with two scores, leading the team in total touchdowns, while completing 13-of-19 passes for 240 yards with two touchdown throws and a 146.3 passer rating.

• In 2023, Hill has carried 50 times for 261 yards (5.2 avg.), with a team-high three rushing touchdowns. He has caught a career-high 22 passes for 159 yards with one touchdown and completed five-of-six passing attempts for 72 yards with one touchdown, while adding one special teams tackle.

# RENAISSANCE MAN

Hill enjoyed an all-around standout versatile performance in Sunday's win over Chicago, when he led the team in rushing, carrying 11 times for 52 yards (4.7 avg.), completed a three-yard touchdown pass to TE Juwan Johnson and caught four passes for 13 yards with one touchdown. With his touchdown reception from Carr, the tenth of his career, Hill became the first player since the 1970 AFL-NFL merger and the first player since QB/HB Frank Gifford to have at least ten career rushing touchdowns, passing touchdowns and receiving touchdowns. Hill has 26 rushing touchdowns, 11 touchdown passes and ten touchdowns in his career and became the second player in NFL history with at least 25 rushing touchdowns, ten touchdown passes and ten touchdown receptions, joining Gifford (34 rushing touchdowns, 14 touchdown passes and 43 touchdown receptions. Given the historical element of Hill's accomplishments, the Pro Football Hall of Fame has requested several items that were worn and used by Hill in his historic performance for exhibit to fans.

### **RUNNING BACKS**

### **ALVIN KAMARA**

- A talented runner and receiver with a 5-10, 215-pound frame who was selected by the Saints in the third round of the 2017 NFL Draft out of the University of Tennessee, Kamara enjoyed an outstanding rookie campaign. He ranked first on the club and sixth in the NFL in yards from scrimmage (1,554), second on the team in rushing and receiving, carrying 120 times for 728 yards (6.1 avg.) with eight TDs and a two-point conversion, catching 81 passes for 826 yards (10.2 avg.) with five TDs and a kickoff return for a TD for a club rookie record 14 total scores, tied for second in the NFL. Kamara finished first in the NFL in yards per carry.
- •Kamara was the first Saints offensive rookie selected to the Pro Bowl since Rueben Mayes (1986), as an *AP* second team All-Pro (flex), the clubs' first rookie All-Pro since 1993. He was named *The Sporting News* NFL Rookie of the Year and *AP* NFL Offensive Rookie of the Year.
- In seven games in 2023, Kamara leads New Orleans in rushing with 104 carries for 388 yards and two touchdowns, leading NFL running backs in receiving with 50 receptions

for 305 yards with one touchdown for a club-best 693 total yards from scrimmage.

# SCRIMMAGE LEADER

Since entering the National Football League in 2017, Kamara ranks third in the league in total yards from scrimmage (9,581). Kamara is the first NFL player since Julio Jones (2014-19) to have six consecutive seasons of at least 1,300 total yards from scrimmage.

# NATIONAL FOOTBALL LEAGUE YARDS FROM SCRIMANGE LEADERS SINCE 2017

Rk.	Player	No.
1.	Derrick Henry	9,782
2.	Christian McCaffrey	9,671
3.	Alvin Kamara	9,581
3.	Tyreek Hill	9,470

With 186 total yards from scrimmage, Kamara would become the franchise's all-time leader

# NEW ORLEANS SAINTS CAREER YARDS FROM SCRIMMAGE LEADERS

rk. Sami		NO.
1.	Marques Colston, 2006-15	9,766
2.	Alvin Kamara, 2017-	9,581
3	Deuce McAllister, 2001-08	8,304

# ALL-PURPOSE LEADER

The franchise's all-purpose yardage leader, in the October 29 win at Indianapolis, Kamara became the first Saint with 10,000 career all-purpose yards.

# NEW ORLEANS SAINTS CAREER ALL-PURPOSE YARDAGE LEADERS

Rk. Saint		No.
1.	Alvin Kamara, 2017-	10,241
2.	Marques Colston, 2006-15	9,766
3.	Deuce McAllister, 2001-08	8,931

# TOUCHDOWN LEADER

In the Saints' 2020 Christmas Day 52-33 win over Sunday's opponent, the Vikings, Kamara tied the NFL record for total touchdowns and rushing touchdowns (6), as he carried 22 times for a career-high 155 yards (7.0 avg.), adding three receptions for 17 yards for 172 yards from scrimmage. The rushing touchdowns record tied the record held by Ernie Nevers of the Chicago Cardinals since Nov. 28, 1929, while for total touchdowns, Kamara joins Nevers, Cleveland's Dub Jones (Nov. 25, 1951) and Chicago's Gayle Sayers (Dec. 12, 1965). The performance catapulted Kamara to the NFL's touchdown lead, as he joined running back Dalton Hilliard as only the second Saint to lead the league in touchdowns.

### 2020 NFL TOUCHDOWN LEADERS

Rk.	Player	No.	
1.	Alvin Kamara, NO	<b>21</b> .	
2t.	Tyreek Hill, KC	17	
2t.	Dalvin Cook, Min.	17	
2t.	Davante Adams, GB	17	

### SAINTS SINGLE SEASON TOUCHDOWN LEADERS

Rk. Saint	No.
1. Alvin Kamara, 2020	21
2t. Alvin Kamara, 2018	18
2t. Dalton Hilliard, 1989	18

Through his first seven seasons since being drafted, Kamara is the club's all-time leader in multiple touchdown performances with his first two-score performance of 2023 on Oct. 29 at Indianapolis.

### SAINTS CAREER MULTI-TOUCHDOWN GAMES

Rk. Saint	No.
1. Alvin Kamara, 2017-	21
2t. Marques Colston, 2006-15	15
2t. Deuce McAllister, 2001-09	15

With a two-yard rushing touchdown at the start of the second quarter in the October 8 34-0 shutout victory over New England at Gillette Stadium, Kamara became the franchise's all-time leader with his 73rd career score, doing so in only his seventh season. In NFL record books, Kamara is tied with Ingram, running back Matt Forte and wide re-

ceiver Nat Moore for 88th all-time in total touchdowns

### **NEW ORLEANS SAINTS CAREER TOTAL TD LEADERS**

Rk. Saint	
1. Alvin Kamara, 2017-	75
2. Marques Colston, 2006-15	72
3. Mark Ingram, 2011-18, 21-	57

# THIRD THROUGH FIVE

After Kamara's two-touchdown performance in the 2021 Week Five win over Washington, Kamara's 19 career games with at least two touchdowns are tied with four players for the third-most such games by a player in his first five seasons in NFL history. Only Pro Football Hall of Famers Ladainian Tomlinson (21) and Emmitt Smith (20) had more than Kamara's total from 2017-21.

# TEN OF ONE OF EACH

With the one rushing touchdown, two receiving touchdown performance in an October 30, 2022 victory vs. the Las Vegas Raiders, Kamara along with San Francisco's Christian McCaffrey on the same day became the first two players in National Football League history to have at least 10 games with at least one rushing and one receiving touchdown in their first seven seasons. Only Marshall Faulk (15), Brian Westbrook (12) and McCaffrey (12) have more in league record books.

Kamara in his first game returning from a knee injury in the December 12, 2021 30-9 win at the New York Jets rushed 27 times for 120 yards with a score and caught 4 passes

# 67 THROUGH 70

for 25 yards. Kamara's touchdown run in the second quarter was the 67<sup>th</sup> score of his career and tied him for the second-most touchdowns in a player's first 70 games since the league merger behind LaDainian Tomlinson's 68 touchdowns in 67 career games.

# TWO-POINT LEADER

With two, two-point conversions on Nov. 12 at Minnesota, Kamara is now tied for first in NFL record books with Pro Football Hall of Fame RB and New Orleans native Marshall Faulk, needing one more to become the NFL's all-time record holder. Kamara has three two-point conversions in 2023, needing one to tie Baltimore TE Todd Heap for the NFL's single-season record.

# ON THE RUN

Kamara finished 2018 ranked second in the National Football League with a club-record 14 rushing touchdowns and tied for second with a franchise-best 16 scores on the ground in 2020.

### **2018 NFL RUSHING TOUCHDOWN LEADERS**

Rk.	Player	No.
1.	Todd Gurley, LAR	17
2.	Alvin Kamara, NO	14

# 2020 NATIONAL FOOTBALL LEAGUE RUSHING TOUCHDOWN LEADERS

Rk.	Player	No.
1.	Derrick Henry, Ten.	17
2t.	Alvin Kamara, NO	16
2t.	Dalvin Cook, Min.	16
2t.	Dalvin Cook, Min.	16

Kamara needs one rushing touchdown on Sunday at Atlanta to tie for the franchise lead and two to break.

### SAINTS CAREER RUSHING TOUCHDOWN LEADERS

No.
52
51
49

The 51 rushing touchdowns since coming into the league in 2017 are tied for third over that period, needing one on Sunday at Minnesota to take sole possession of third place.

### **RUSHING TOUCHDOWNS SINCE 2017**

Rk. Player	No.
1. Derrick Henry, Ten	77
2. Ezekiel Elliott	55
3t. Alvin Kamara, NO	51
3t. Todd Gurley, LAR/Atl.	51
5. Nick Chubb, Cle.	48
6t. Dalvin Cook	47
6t. Christian McCaffrey	47

# **DUAL THREAT**

Kamara has posted double-digit catch performances in the same season for the first time in 2023. Kamara's seven career games of ten or more catches is tied for second in NFL history.

30

# MOST GAMES WITH 10-PLUS RECEPTIONS, RUNNING BACKS, NFL HISTORY

Rk.	Player	Games
1.	Christian McCaffrey, Car./SF	11
2t.	Alvin Kamara, NO	7
2t.	Austin Ekeler, LAC	7
3t.	LaDainian Tomlinson, SD	6
3t.	Larry Centers, Ari./Was./Buf./NE	6

The dual-threat weapon also has 11 career games with a rushing and receiving touchdown after having one of each on Oct. 29 at Indianapolis, tied for No. 5 in NFL history with Pro Football Hall of Fame running back Jim Brown and and the only player to do so in Saints history.

# MOST GAMES WITH A RUSHING TOUCHDOWN AND RECEIVING TOUCHDOWN, NFL HISTORY

Rk.	Player	Games
1.	Marshall Faulk, Ind./StL	15
2.	Christian McCaffrey, Car./SF	13
3t.	Brian Westbrook, Phi./SF	12
3t.	Lenny Moore, Bal. Colts	12
5t.	Alvin Kamara, NO	11
5t.	Jim Brown, Cle.	11
7.	Austin Ekeler, LAC	10

# RECEIVING LEADER

In 2018, Kamara's 81 receptions in only 15 games played after sitting out the regular season finale were ranked fourth in the NFL among running backs.

### **MOST RECEPTIONS BY RB-NFL (2018)**

Player	Rec.	Yds.	Avg.	TDs
1. Christian McCaffrey, Car.	107	867	8.1	6
2. Saquon Barkley, NYG	91	721	7.9	4
3. James White, NE	87	751	8.6	7
4. Alvin Kamara, NO	81	709	8.8	4

# RECEIVING LEADER

In 14 games in 2019, Kamara finished third in the NFL in receptions by running backs (81). He led New Orleans in rushing, carrying 171 times for 797 yards (4.7 avg.) and five TDs. With 1,330 yards from scrimmage, Kamara joined Deuce McAllister (2002-04) as the second Saint to have 1,300 yards from scrimmage in three consecutive seasons.

### **MOST RECEPTIONS BY RB-NFL (2019)**

Player	Rec.	Yds. Avg.	TDs
1. Christian McCaffrey, Car.	116	1,005 8.7	4
2. Austin Ekeler, LAC	92	993 10.8	8
3. Alvin Kamara, NO	81	533 6.6	1

In 2020, Kamara led NFL running backs in receiving with a club-best 83 receptions for 756 yards and five TDs, first in yards after the catch (742), third in total yards from scrimmage (1,516) and second in first downs (83).

### **MOST RECEPTIONS BY RUNNING BACK-NFL (2020)**

	Running Back	Rec.	Yds.	Avg.	TDs
1.	Alvin Kamara, NO	83	756	9.1	5
2.	J.D. McKissic, Was.	80	589	7.4	2

### 2020 NFL YARDS AFTER THE CATCH LEADERS

Rk.	Player	No.
1.	Alvin Kamara, NO	742
2.	Darren Waller, LV	576

In five games in 2023, Kamara leads NFL running backs in receiving with 50 receptions for 305 yards with one TD.

### **MOST RECEPTIONS BY RUNNING BACK-NFL (2023)**

				•	•
	Running Back	Rec.	Yds.	Avg.	TDs
1.	Alvin Kamara, NO	50	305	6.1	1
2.	Christian McCaffrey, SF	43	364	8.5	5
3.	Rachaad White, TB	41	354	8.6	1

Kamara ranks first in Saints history among running backs in receptions, receiving yards and receiving touchdowns.

### **RB RECEPTIONS IN NEW ORLEANS SAINTS HISTORY**

Player	Seasons	Receptions
Alvin Kamara	2017-	480
Pierre Thomas	2007-14	327

### **RB RECEIVING YARDS IN SAINTS HISTORY**

Player	Seasons	Receiving Yards
Alvin Kamara	2017-	4,058
Pierre Thomas	2007-14	2,608

### **RB TOUCHDOWN RECEPTIONS IN SAINTS HISTORY**

Seasons 2017-	Receiving TDs 23
2011-13	16
1986-93	14
1979-86	14
	<b>2017-</b> 2011-13 1986-93

Since entering the league in 2017, Kamara's 480 receptions and 4,058 receiving yards rank second among running backs, while his 23 receiving touchdowns are third.

### **RUNNING BACK RECEPTIONS SINCE 2017**

Player	Team	Receptions
Christian McCaffrey	Carolina-SF	485
Alvin Kamara	New Orleans	480
Austin Ekeler	LA Chargers	413

### **RUNNING BACK RECEIVING YARDS SINCE 2017**

<b>Player</b> Christian McCaffrey	<b>Team</b> Carolina	Receiving Yards 4,120
Alvin Kamara	New Orleans	4,058
Austin Ekeler	LA Chargers	3,702

# RUNNING BACK RECEIVING TOUCHDOWNS SINCE 2017

<b>Player</b> Austin Ekeler	<b>Team</b> LA Chargers	Receiving TDs 30
Christian McCaffrey	Carolina	27
Alvin Kamara	New Orleans	23

# **VERSATILE THREAT**

In 2020, Kamara carried 187 times for a club-best and career-high 932 yards (5.0 avg.) with a franchise-record 16 TDs, becoming the second Saint to reach double-digits in rushing scores in two seasons. He caught a team-high 83 passes for a club-best 756 yards and five TDs, leading the team in rushing, receiving and receiving yardage.

### 2020 NFL YARDS FROM SCRIMMAGE LEADERS

I	Player	Team	Total Yds.	Rush	Rec.
1.	Derrick Henry	Ten.	2,141	2,027	114
2.	Dalvin Cook	Min.	1,918	1,557	361
3.	Alvin Kamara	NO	1,688	932	756

# SAINTS SINGLE SEASON YARDS FROM SCRIMMAGE LEADERS

,	Saint	Year	Total Yds.	Rush	Rec.
1.	Deuce McAllister	2003	2,157	1,641	516
2.	George Rogers	1981	1,800	1,674	126
3.	Dalton Hilliard	1989	1776	1,262	514
4.	Ricky Williams	2001	1,756	1,245	511
5.	Deuce McAllister	2002	1,740	1,388	352
6.	Michael Thomas	2019	1,716	1,725	-9
7.	Alvin Kamara	2020	1,688	932	756

### 2020 NFL FIRST DOWNS LEADERS

F	Player	Team	First Dns.	Rush	Receive
1.	Dalvin Cook	Min.	108	91	17
2.	Derrick Henry	Ten.	102	98	4
3.	Alvin Kamara	NO	93	58	35

### **NFL 2020 ALL-PURPOSE YARD LEADERS**

Rk.	Player	No.
1.	Derrick Henry, Ten	2,141
2.	Dalvin Cook	1,918
3.	Alvin Kamara, NO	1,732

Kamara's 46 regular season games of 100+ scrimmage yards since 2017 are tied for second in the NFL:

# MOST 100+ TOTAL YARDS FROM SCRIMMAGE GAMES SINCE 2017

Rk	. Player	No.
1.	Christian McCaffrey, CarSF	50
2t.	Alvin Kamara, NO	46
2t.	Derrick Henry. Ten	46

### JAMAAL WILLIAMS

- Signed by the Saints as an unrestricted free agent from Detroit in the offseason, Williams is a talented runner who had a breakout season in 2022, as he led the National Football League and set a Lions single-season franchise record for rushing touchdowns with 17. In 17 games with nine starts for Detroit, Williams added on 262 attempts for 1,066 rushing yards and 12 receptions for 73 yards, producing the first 1,000 yard rushing season of his career.
- The former BYU star's talent came consistently all over the field, as well as in short bursts, as ten of his rushing touchdowns in 2022 came from exactly one yard out, tied for third-most in NFL history. A sound ballcarrier, he went 752 career touches before fumbling the ball and became the league's first active running back to reach 600 carries before fumbling.
- Since being drafted by Green Bay in the fourth round (134th overall) of the 2017 NFL Draft, Williams has played in 96 games with 42 starts, totaling 960 attempts for 3,783 yards and 30 touchdowns, while adding 166 receptions for 1,215 yards and eight touchdowns against only five fumbles

# 2022 NATIONAL FOOTBALL LEAGUE RUSHING TOUCHDOWN LEADERS

Rk.	Player	No.
1.	Jamaal Williams	17.
2t.	Austin Ekeler	13
2t.	Derrick Henry	13
2t.	Jalen Hurts	13

• In the first two games of 2023, Williams rushed for 74 yards and caught a pass for eight yards before being put on Injured Reserve with a hamstring injury. After a return to action in Week Seven, Williams overall has played in six games with two starts and rushed for 131 yards, forming a rushing trio with Kamara and his former college teammate, Hill.

# **WIDE RECEIVERS**

### **CHRIS OLAVE**

- · A talented wide receiver who became one of the most prolific receivers in Buckeyes history, Olave played in 47 games and caught 176 passes for 2,711 yards (15.4 avg.) with 35 touchdowns. Olave's 35 career touchdown receptions set an Ohio State program record and ranks fourth in Big Ten history. His 11 career 100-yard games also ranks second in school history. Olave entered the starting lineup in 2019 with immediate results. He helped lead the Buckeyes to three consecutive Big Ten championships (2018-2020) and back-to-back College Football Playoff appearances (2019, 2020). In the 2020 CFP Semifinal vs. Clemson, Olave had a career night, hauling in six passes for 132 yards and two touchdowns in a 49-28 win, securing a bid to play in the championship game. Olave seamlessly integrated into the Saints offense following a standout senior campaign, where he caught 65 passes for 936 yards (14.4 avg.) and 13 touchdowns, tied for sixth nationally, as he was selected as an AFCA first-team All-American and a consensus second-team All-American.
- •Following a September, where he captured NFL Offensive Rookie of the Month honors with 17 grabs for a league rookie-best 268 yards, including scoring receiving touchdowns in back to back contests, Olave led the team in receiving, yards per catch and receiving yardage with 72 grabs for 1,042 yards (14.5 avg.) with four touchdowns along with a successful two-point conversion, ranking second among rookies in receiving yardage and tied for second in catches and third down grabs (26). Olave became the first Saints rookie since Danny Abramowicz (1967) to lead the team in receiving, receiving yardage and yards per catch in his first campaign. The receiving yardage total was second all-time among Saints rookies, as he was only the third Black and Gold rookie to reach 1,000.

# 1,000 CLUB

Chris Olave became the 24th player since the 1970 AFL-NFL merger to record 1,000 receiving yards in his rookie season in 2022, recording 1,042.

Player/Season	Receiving Yards
Ja'Marr Chase, 2021	1,455
Justin Jefferson, 2020	1,400
Anquan Boldin, 2003	1,377
Randy Moss, 1998	1,317
Odell Beckham Jr. 2014	1,305

Player/Season	Receiving Yards
Michael Clayton, 2004	1,193
Michael Thomas, 2016	1,137
,	
Terry Glenn, 1996	1,132
Bill Brooks, 1986	1,131
Garrett Wilson, 2022	1,103
Amari Cooper, 2015	1,070
Ernest Givins, 1986	1,062
A.J. Green, 2011	1,057
Mike Evans, 2014	1,051
A.J. Brown, 2019	1,051
Keenan Allen, 2013	1,046
Chris Olave, 2022	1,042
Joey Galloway, 1995	1,039
Marques Colston, 2006	1,038
Kyle Pitts, 2021	1,026
Jaylen Waddle, 2021	1,015
Cris Collinsworth, 1981	1,009
Kelvin Benjamin, 2014	1,008
John Jefferson, 1978	1,001

# BY THE NUMBERS

- **2 -** With 72 receptions for 1,042 yards (14.5 avg.), Olave joined Danny Abramowicz (1967), as the second Saints rookie to lead the team in receiving, receiving yardage and yards per catch in his rookie campaign with the club. In 2023, Olave leads the team in receiving and receiving yardage with 56 catches for 657 yards with three touchdowns.
- **3** In 2023, Olave will be looking to join WRs Marques Colston (2006-07) and Michael Thomas (2016-17) to become only the third Saint to open his career with back-to-back 1,000-yard receiving campaigns.
- **5** Number of 100-yard receiving games by Olave, the most recent a 104-yard effort on Sept. 24 at Green Bay, his second of the season. Also number of career touchdown receptions by Olave after he scored his fifth career scoring grab and first of 2023 on a second quarter five-yard catch from Derek Carr on Oct. 8, at New England.
- **5.1 -** Olave's 5.1 receptions per game since 2022, is the second-most by receivers drafted in the 2022 class, as well as his 1,699 receiving yards.

# BY THE NUMBERS

- **7 -** Consecutive games where Olave recorded at least four receptions and at least 50 receiving yards from Sept. 18-Nov. 7, 2022.
- **9 -** Career-high number of receptions by Olave, who also had a career-best 147 receiving yards on Sept. 25, 2002 at Carolina.
- **11** Selected with the 11th overall pick in the 2022 NFL Draft out of Ohio State, Olave is the highest pick for a Saints wideout since Wes Chandler (third overall) in 1978.
- **12** Olave led all rookies with 12 games with 50-or-more receiving yards, tied for the third-most such games ever by a rookie, trailing only Michael Clayton (14 games in 2004) and Terry Glenn (13 in 1996).
- **26** Olave's 26 third down receptions were ranked second among NFL rookies in 2022 and was tied for ninth overall in the league.
- **56** Olave has 56 receptions in 2023, ranked first on the team and tied for 17th in the National Football League.
- **69.5 -** Olave led all NFL rookies with 69.5 receiving yards per game in 2022.
- **72 -** With 72 receptions in 2022, Olave was tied for second among NFL rookies, the fourth-highest total by a Saints rookie all-time.
- **345** With 345 fourth quarter receiving yards in 2022, Olave finished ranked second of all National Football League rookies and was ranked second in the NFC and fifth in the league overall.
- **1,042** With 1,042 receiving yards, Olave was ranked second among National Football League rookies and was the second-highest total all-time for a Saints rookie behind Michael Thomas' 1,137 yards (2016).

### **ROOKIE RANKS**

Olave ranked first among rookies in receiving yards per game (69.5) and 50-or-more receiving yard games (12), second among in receiving yards (1,042) and fourth quarter receiving yards (345), tied for second in receptions (72) and third down receptions (26), third with 217 yards after the catch and ranked fourth in yards per catch (14.5).

### **2022 NFL ROOKIE RECEIVING LEADERS**

	Rookie	Rec.	Yds.	Avg.	TDs
1.	Garrett Wilson, NYJ	83	1,103	13.3.	4
2t.	Chris Olave, NO	72	1,042	14.5	4
2t	Drake London, Atl.	72	866	12 0	1

### STARRY SOPHOMORE

Olave has picked up right where he left off from his rookie campaign in 2023, as he leads the team in receiving and receiving yardage with 56 receptions for 657 yards (11.7 avg.) with three touchdowns, tied for the team lead.

### **MICHAEL THOMAS**

• A talented wideout with a 6-3, 212-pound frame who was selected by the Saints in the second round of the 2016 NFL Draft out of Ohio State, Thomas had an outstanding rookie campaign, leading the team with 92 receptions for 1,137 yards and a nine touchdowns. He became the first Saints rookie to break 1,000 yards since Marques Colston (1,038-2006). In 2017, Thomas was New Orleans' receiving leader, making a then-club-record 104 receptions for 1,245 yards with five TDs to rank third in the league and making him only the second player in NFL record books, joining Odell Beckham Jr. to have 90 catches in each of his first two seasons, his 196 grabs being the most by a player in in his first two seasons.

# 2017 NATIONAL FOOTBALL LEAGUE RECEIVING LEADERS

Player	Rec.	Yds.	Avg.	TD
1. Jarvis Landry	112	987	8.8	9
2. Larry Fitzgerald	109	1,156	10.6	6
3. Michael Thomas	104	1,245	12.0	5

# TOP OF THE CHARTS

Thomas picked up where he left off from his standout 2017 in the 2018 opener vs. Tampa Bay. He set a club single-game record with 16 receptions for 180 yards and one TD.

### SAINTS SINGLE-GAME RECEIVING LEADERS

	Player	Rec.	Yds.	Avg.	TDs
1.	Michael Thomas, 9/8/18	16	180	11.3	1
2.	Tony Galbreath, 9/10/78	14	122	8.7	0

In a Nov. 4. 2018 win vs. The Los Angeles Rams, Thomas had a franchise-record 211 yards receiving, 72 of which came on a late touchdown reception in a 45-35 victory.

### SAINTS SINGLE-GAME RECEIVING YARDAGE TOTALS

	Player	Rec.	Yds.	Avg.	TDs
1.	Michael Thomas, 11/4/18	12	211	17.6	1
2.	Wes Chandler, 9/2/79	6	205	34.2	1

# TOP OF THE CHARTS

Thomas finished 2018 where the Black and Gold advanced to their third NFC Championship game with a league-high 125 receptions for 1,405 yards and nine touchdowns, leading the Black and Gold in all three major receiving categories, breaking his own club record at the time for receptions and setting what was the team record for receiving yards. The receptions total was fifth-most in NFL history at the time before his 2019 record-setting number.

### RECORD-SETTING 2019

With 149 receptions for 1,725 yards and nine TDs in 2019, Thomas became the National Football League's single-season receptions leader, repeated as the NFL's receptions leader and added his first receiving yardage crown.

### **2019 NFL RECEIVING LEADERS**

Player	Rec.	Yds.	Avg.	TD
1. Michael Thomas	149	1,725	11.6	9
2. Christian McCaffrey	116	1,005	8.7	4
3t. Deandre Hopkins	104	1,165	11.2	7
3t. Keenan Allen	104	1,199	11.5	7

### 2019 NFL RECEIVING YARDAGE LEADERS

Player	Rec.	Yds.	Avg.	TD
1. Michael Thomas	149	1,725	11.6	9
2. Julio Jones	99	1,394	14.1	6
3. Chris Godwin	86	1,333	15.5	9

### TOP NINE NFL SINGLE-SEASON RECEIVING TOTALS

Player	Rec.	Yds.	Avg.	TD
1. Michael Thomas, 2019	149	1,725	11.6	9
2. Cooper Kupp, 2021	145	1,947	13.4	16
3. Marvin Harrison, 2002	143	1,722	12.0	11
4t. Antonio Brown, 2015	136	1,834	13.5	10
4t. Julio Jones, 2015	136	1,871	13.8	8
6. Antonio Brown, 2014	129	1,698	13.2	13
7. Justin Jefferson, 2022	128	1,809	14.1	8
8. Stefon Diggs, 2020	127	1,535	12.1	8
9. Michael Thomas, 2018	125	1,405	11.2	9

### TOPS THROUGH FOUR AND FIVE

With 470 receptions from 2016-19, Michael Thomas has the most receptions through a player's first four seasons. He's the only NFL player through his first four campaigns to have over 400 receptions and 5,000 receiving yards.

# RECEPTIONS THROUGH FIRST FOUR NATIONAL FOOTBALL LEAGUE SEASONS

Player	Years	Rec.	Yds.	TDs
Michael Thomas	2016-19	470	5,512	32
Jarvis Landry	2014-17	400	4,038	22

Despite missing nine games in 2020, Thomas became the fastest player in NFL record books to record 500 receptions.

### RECEPTIONS THROUGH FIRST FIVE NFL SEASONS

Player	Years	Rec.	Yds.	TDs
Michael Thomas	2016-	510	5,950	32
Jarvis Landry	2014-18	481	5.014	26

### BY THE NUMBERS

**565** - Career grabs, the second-highest total in club history and ranked ninth in the league since 2016 despite missing the entire 2021 campaign and all but three games of 2022. His 470 receptions from 2016-19 are the most by a player through his first four seasons and his 510 are the most through a player's first five seasons. Reaching 500 grabs in his 69th career contest, Thomas reached the mark the quickest in NFL record books. Thomas' 564 career receptions rank second in club record books.

**6,569 -** Career receiving yardage, fourth-highest in club history.

- **21 -** 100-yard receiving games, third in team history—including a club-record three games with 180 yards. Thomas reached the century mark a club-record ten times in 2019 and twice in 2020.
- **31 -** The number of contests over the last eight seasons when Thomas has recorded eight or more receptions.
- **357 -** Career receptions that have moved the chains for a first down 63.3 percent of his catches.
- **36** Career receiving touchdowns, the seventh-most in franchise history after recording a 17-yard touchdown grab on Oct. 19, vs. Jacksonville. Thomas needs one touchdown reception to tie Danny Abramowicz for sixth and two to tie Lance Moore for fifth.

# **BY THE NUMBERS**

- 37 Number of catches of 25 yards or more.
- **5** Career multiple-touchdown games. Also with the November 24, 2019 101-yards receiving performance vs. Carolina, Thomas surpassed tight end Jimmy Graham (four-2011 and 201313) to become the first player in franchise history with five consecutive games of 100-yards receiving.
- **3** The number of quarterbacks Thomas caught passes from in his NFL record-setting 149 grabs in 2019, including Drew Brees, Teddy Bridgewater and Taysom Hill.
- **4 -** Thomas became the first player in NFL history to have 90 receptions in each of his first four NFL seasons.
- **56** On November 10, 2019 vs. Atlanta, in his 56th game, Thomas surpassed Odell Beckham Jr. (61) to become the player to reach 400 catches in the fewest games.
- **9 -** With nine games of at least ten grabs in 2019, Thomas set the NFL single-season record.
- **149 -** NFL-record number of receptions Thomas posted in in 2019, surpassing Marvin Harrison's (143 in 2002).
- **1,725 -** NFL-leading and career-high receiving yardage total in 2019, the seventh-highest single-season total in NFL history.

## RETURN TO ACTION

After being sidelined for all but three games in 2022 with a toe injury that required surgery, Thomas has had a successful return to the field in 2023, playing in all nine games and ranking third on the team in receiving with 39 receptions for 448 yards with one touchdown.

## TIGHT ENDS

#### JUWAN JOHNSON

- The former Penn State and Oregon wideout joined the Saints in 2020 following the NFL Draft and transitioned to tight end his second season. In 2022, the New Jersey native had a breakout campaign as he appeared in 16 games with 12 starts and finished with 42 receptions for 508 yards and a team-best seven touchdown grabs. Johnson's touchdown grab total was tied for third among National Football League tight ends.
- In six games in 2023, Johnson has 14 receptions for 97 yards with one touchdown to lead the tight end corps in receiving. After missing four contests with a calf injury, Johnson's returned to action Oct. 29 and has been an asset as a receiver and a blocker.

#### **FOSTER MOREAU**

- •This veteran tight end and New Orleans native enters his fifth National Football League season and first with the Black and Gold after spending his first four seasons with the Oakland/Las Vegas Raiders. In his career, Moreau has appeared in 69 regular season games with 39 starts and has recorded 102 receptions for 1,222 yards (12.0 avg.) with 13 touchdowns and has posted at least 30 catches in each of his last two campaigns. In 2022, the former Jesuit High School and LSU standout set career-highs in receptions (33) and receiving yards (420), while adding two touchdowns.
- Moreau got on the scoreboard for the first time as a Saint on Oct. 8 at New England with a fourth quarter six-yard grab. He has 11 grabs for 115 yards to lead the tight ends corps in receiving yardage.

## **JIMMY GRAHAM**

 New Orleans' third round draft choice in 2010 after playing four years of basketball and just one year of football at the University of Miami (Fla.). Graham broke out in his second year with the Saints totaling 99 catches for 1,310 yards with 11 touchdowns and went on to lead the team in receiving for four consecutive seasons. Graham's production has been among the top 10 in NFL history at the tight end position in all three major categories: receptions, yards, and receiving touchdowns. Graham posts career totals of 714 receptions, 8,514 yards, and 86 touchdowns. His 86 receiving touchdowns rank 4th all time among NFL tight ends, while his 52 touchdowns as a Saint rank 2<sup>nd</sup> in franchise history. He and Kansas City's Travis Kelce are the only two tight ends in NFL history to have multiple seasons of 1,200plus receiving yards and 10- plus receiving touchdowns. Graham returns to New Orleans, the location of his most personal and team success, after playing in seven campaigns with three other teams.

Graham's 86 career touchdown receptions rank fourth among tight ends all-time, his 714 receptions seventh and his 8,514 receiving yards eighth.

## CAREER TE RECEIVING TD TOTALS

<u>Tight End</u>	Rec.	Yds.	<u>Avg.</u>	<u>TD</u>
1. Antonio Gates	955	11,841	12.4	116
2. Tony Gonzalez	1,325	15,127	11.4	111
3. Rob Gronkowski	621	9,286	15.0	92
4. Jimmy Graham	714	8,514	11.9	86
5. Jason Witten	1,228	13,046	10.6	74

## RECEIVING LEADER

# RECEPTIONS BY A TE IN SAINTS HISTORY (SINGLE SEASON)

Tight End, Year	Rec. Yds. Avg. T	D
1. Jimmy Graham, 2011	99 1,310 13.2 1	1
2. Jimmy Graham, 2013	86 1,215 14.1 1	6
3t. Jimmy Graham, 2014	85 889 10.5 1	0
3t. Jimmy Graham, 2012	85 982 11.6	9

# RECEPTIONS BY A TIGHT END IN SAINTS HISTORY (ALL-TIME)

	Tight End	Rec.	Yds. Avg.	<u>TD</u>
1.	Jimmy Graham	387	4,760 12.3	52
2.	Hoby Brenner	267	3,849 14.4	21

# TOUCHDOWN RECEPTIONS IN TEAM HISTORY BY A TIGHT END

	Tight End	Rec.	Yds. Avg.	<u>TD</u>
1.	Jimmy Graham	387	4,760 12.3	52
2.	Henry Childs	207	3,224 15.6	27

## RECEIVING YARDS BY A TE IN TEAM HISTORY (ALL-TIME)

Tight End	Rec. Yds. Avg.	<u>TD</u>
1. Jimmy Graham	387 4,760 12.3	52
2. Hoby Brenner	267 3.849 14.4	21

## **DEFENSIVE LINE**

## **CAMERON JORDAN**

- •New Orleans' first choice in the 2011 NFL Draft (24th overall) out of California, Jordan enjoyed another standout season in 2022, recording 66 tackles, a club-best 8.5 sacks for a loss of 67.5 yards, a team-high 12 stops for loss and 14 quarterback hits, two passes defensed and two forced fumbles to tie for the team lead.
- In 2023, Jordan has started every contest and has recorded 33 tackles (15 solo), two sacks, three passes defensed and one fumble recovery for a defense that is ranked in the top ten in the NFL in both opponent net yards per game and opponent points per game.

## RECORD BREAKER

Jordan is now ranked first on the club's all-time sack list (117.5) and 23rd on the NFL's list. He has headlined the only defense in the NFL to rank both in the top three in opponent rushing yards per game and sacks over the past seven seasons.

37

#### SAINTS ALL-TIME SACK LEADERS

(Since 1982)

Rk. Player, Years		No.
1.	Cameron Jordan, 2011-	117.5
2.	Rickey Jackson, 1982-93	115.0
3.	Wayne Martin, 1989-99	82.5

## JORDAN SACK NOTES

After recording only one sack as a rookie in 2011, Jordan immediately picked up his production with eight takedowns in 2012. Jordan's 116.5 sacks since his second season (2012), leads the NFL over that span.

## **MOST SACKS IN THE NFL SINCE 2012**

Rk. Player, Team	
1. Cameron Jordan, NO	116.5
2t. Von Miller, DenLAR-Buf.	112
2t. Chandler Jones, NE-AriLV	112

With his three-sack performance on Jan. 1, 2023 at Philadelphia, Jordan became the sixth player since sacks became an official statistic in 1982 to record at least seven takedowns in 11 consecutive seasons, joining Reggie White (14 consecutive seasons), Chris Doleman (13), John Randle (12), Derrick Thomas (11) and Robert Mathis (11).

Jordan's 71 quarterback takedowns since 2017 are ranked second in the NFC and fourth in the NFL.

## MOST SACKS IN THE NFL SINCE 2017

Rk. Player, Team	No.
1. T.J. Watt, Pit.	89
2. Myles Garrett, Cle.	87.5
3. Aaron Donald, LAR	80.5
4. Cameron Jordan, NO	71
5. Chris Jones, KC*	68.5

<sup>\*</sup> Not including Monday night result

## JORDAN SACK NOTES

Jordan's 117.5 career sacks are ranked second among active players.

## LEADING ACTIVE NFL PLAYERS IN SACKS

Rk. Player	No.
1. Von Miller	123.5
2. Cameron Jordan	447 5
2. Cameron Jordan	117.5

## **MULTI-SACK GAMES**

Jordan has posted 117.5 career sacks and is the only active player to have 90 takedowns and 50 passes defensed. During this time, the Saints own a 57-23 regular season record when he corrals a signal-caller, and they boast a 24-3 mark in a multi-sack performance in the regular season, including a three-sack performance on Jan. 1, 2023 at Philadelphia that made him the franchise's all-time leader in sacks, the same opponent of his first three-sack performance in 2012. With the three-takedown performance against the Eagles, Jordan's 27 multi-sack games are tied for first in franchise record books with Pro Football Hall of Fame linebacker Rickey Jackson's 27, with both of them leading the franchise with six performances of at least three sacks.

## **CAMERON JORDAN'S MULTIPLE SACK GAMES**

<u>Date</u>	Opp. To	<u>ackles</u>	<u>Solo</u>	<u>Asst.</u>	<u>Sacks</u>	<u>Yards</u>
11/5/12	vs. Phi.	3	3	3	3	21
9/22/13	8 vs. Arz.	7	3	4	2	14
11/21/1	3 @ Atl.	7	3	4	2.5	10.5
12/8/13	s vs. Car.	5	3	2	2	19
10/26/1	4 vs. GB	4	3	1	2	15
12/28/1	4 @ TB	6	4	2	1.5	9
10/15/1	5 vs. Atl.	7	6	1	3	12
10/25/1	5 @ Ind.	3	2	1	2	12
10/15/1	7 vs. Det.	5	4	1	2	12
11/5/17	vs. TB	7	5	2	1.5	9
11/26/1	7 @ LAR	4	4	0	2	20
12/24/1	7 vs. Atl.	3	3	0	2	10
9/16/18	3 vs. Cle.	2	2	0	2	11
9/23/18	at Atl.	5	4	1	2	8
11/22/1	8 vs. Atl.	4	4	0	2	9

<u>Date</u>	Opp.	<b>Tackles</b>	<u>Solo</u>	<u>Asst.</u>	<u>Sacks</u>	<u>Yards</u>
11/29/	18 @ Da	al. 7	3	4	2	10
12/9/18	3 @ TB.	4	4	0	2	21
10/13/	19 @Jax	. 4	3	1	2	12
10/20/	19 @Chi	. 2	2	0	2	16
11/17/	19@TB	3	1	2	1.5	12
11/28/	19@Atl.	5	1	6	4	19
11/22/2	20 vs.Atl	. 4	0	4	3	14
12/19/2	21 at TB	5	0	5	2	13
12/27/2	21 vs. Mi	a. 4	2	6	2	9
1/2/22	vs. Car.	8	6	2	3.5	21.5
10/9/22	2 vs. Sea	a. 3	3	0	2	23
1/1/23	at Phi.	5	5	0	3	16

38

## JORDAN SACK NOTES

Cameron Jordan has posted 117.5 sacks overall, first in club record books and 23rd in NFL records. Below is a breakdown of them

#### BY CONFERENCE AND DIVISION

	<u>Sacks</u>	<u>Yards</u>
NFC	98.0	647.5
NFC SOUTH	53.5	362.0
NFC WEST	14.5	117.5
NFC NORTH	14.0	97.0
NFC EAST	12.0	71.0
AFC	23.5	132.5
AFC SOUTH	7.5	42.5
AFC EAST	6.5	50.0
AFC WEST	5.0	23.5
AFC NORTH	4.5	16.5
E	BY TEAM	
	<u>Sacks</u>	<u>Yards</u>
Atlanta	23.0	118.0
Tampa Bay	17.0	131.5
Carolina	13.5	112.5
Philadelphia	7.0	39.0
CONTINUE	ED ON NEXT PAGE	

## CONTINUED ON NEXT PAGE

JORDAN SACK	NOTES			<u>Sacks</u>	<u>Yards</u>
			Gardner Minshew	5.0	28.0
	BY TEAM		Jared Goff	4.0	37.0
	<u>Sacks</u>	<u>Yards</u>	Matthew Stafford	4.0	23.0
Arizona	5.0	39.0	Tom Brady	4.0	24.0
Chicago	4.5	23.0	Sam Darnold	3.5	21.5
L.A. Rams	4.0	37.0	Josh Freeman	3.0	23.0
Detroit	4.0	23.0	Carson Palmer	3.0	23.0
Minnesota	3.5	26.5	Michael Vick	3.0	21.0
Seattle	3.0	28.0	Geno Smith	3.0	28.0
San Francisco	2.5	13.5	Kirk Cousins	2.5	24.5
L.A. Chargers	2.5	16.0	Mitchell Trubisky	2.5	20.5
Green Bay	2.0	15.0	Colin Kaepernick	2.5	13.5
Cleveland	2.0	11.0	Ryan Tannehill	2.5	12.5
Dallas	2.0	10.0	Dak Prescott	2.0	10.0
Washington	2.0	16.0	Tyrod Taylor	2.0	11.0
Houston	2.0	15.0	Kyler Murray	2.0	16.0
Miami	2.0	19.0	Andrew Luck	2.0	12.0
Jacksonville	2.0	12.0	Josh McCown	1.5	9.0
Indianapolis	2.0	12.0	Baker Mayfield	1.0	10.0
Denver	2.0	5.0	Brian Hoyer	1.0	10.0
Tennessee	1.5	3.5	Jacoby Brissett	1.0	0.0
Pittsburgh	1.5	3.5	Ben Roethlisberger	1.0	0.0
New England	1.5	9.0	Jay Cutler	1.0	10.0
Buffalo	1.0	13.0	Thad Lewis	1.0	13.0
N.Y. Giants	1.0	6.0	Kendall Hinton	1.0	1.0
Cincinnati	1.0	2.0	Teddy Bridgewater	1.0	7.0
Las Vegas	0.5	2.5	Eli Manning	1.0	6.0
			Trevor Siemian	1.0	4.0
Sacking Chicago QB Tys	-		Sam Bradford	1.0	5.0
now dropped 47 differen cons QB Desmond Ridd			Andy Dalton	1.0	2.0
dropped 48 players in his	•		Alex Smith	1.0	6.0
В	SY PLAYER		Jalen Hurts	1.0	2.0
	<u>Sacks</u>	<u>Yards</u>	Philip Rivers	1.0	7.0
Matt Ryan	23.0	118.0	Tua Tagovailoa	1.0	9.0
Jameis Winston	10.0	70.5	Deshaun Watson	1.0	5.0
Cam Newton	8.0	74.0	Will Grier	1.0	7.0
			CONTINUED ON NEXT P	PAGE	

## JORDAN SACK NOTES

# CONTINUED FROM PREVIOUS PAGE-JORDAN SACK NOTES BY PLAYER

## **BY PLAYER**

	<u>Sacks</u>	<u>Yards</u>
Nick Foles	1.0	8.0
Tyson Bagent	1.0	4.0
Justin Herbert	0.5	4.0
Derek Carr	0.5	2.5
Kenny Pickett	0.5	3.5
Mac Jones	0.5	4.0

## MR. 200

Dec. 24, 2022 at Cleveland, Jordan played in his 200th career game (regular season/postseason combined) in a Black and Gold uniform, moving him into third place on the club's games played list. The following week at Philadelphia, Jan. 1, 2023, Jordan also started his 200th career game, joining Drew Brees as only the second player to start 200 games in Black and Gold uniform. On Sept. 24 at Green Bay, Jordan played in his 206th game, passing P Thomas Morstead for sole possession of second in club record books. On Oct. 29, at Indianapolis, Jordan became only the second Saint, first defensive Saints player and 57th NFL defensive lineman to play in 200 career regular season contests. This past Sunday vs. Chicago, he became only the second Saint to start 200 career regular season. On Sunday at Atlanta, Jordan will appear in his 203rd career regular season contest, moving into a tie for 43rd all -time among league defensive linemen.

# MOST GAMES PLAYED IN SAINTS HISTORY (REGULAR SEASON AND POSTSEASON COMBINED)

Rk	c. Player	No.
1.	Drew Brees	245
2.	Cameron Jordan	213
3.	Thomas Morstead	205
4.	Morten Andersen	200

# MOST GAMES PLAYED IN SAINTS HISTORY (REGULAR SEASON)

40

Rk. Player	No.
1. Drew Brees	228
2. Cameron Jordan	202
3. Morten Andersen	196

# MOST GAMES STARTED IN SAINTS HISTORY (REGULAR SEASON)

Rk	c. Player	No.
1.	Drew Brees	228
2.	Cameron Jordan	201

## **VERSATILE DEFENDER**

Jordan's the only NFL defender to record at least 300 tackles, 60 sacks, 75 stops for loss and 90 quarterback hits since 2017. Since 2017, Jordan has posted 373 stops, 71 sacks, 88 tackles for loss and 130 quarterback hits.

## **FOUR IN A ROW**

Jordan's had three consecutive contests of at least one sack in 2013, 2014, 2016, 2017-19 and 2021-22. With at least one sack in the final four contests of 2021, Jordan did so twice in a season for the first time. In the 2021 finale at Atlanta, when Jordan dropped Falcons signal-caller Matt Ryan for the 23rd time, he finished the campaign with least one takedown in four consecutive games for the second time in his career, which matched a stretch from October 6-October 27, 2019. In the Oct. 9 win vs. Seattle, with two sacks of Seahawks QB Geno Smith, Jordan recorded takedowns in three consecutive games for the ninth season with his three-game streak in the 2022 campaign.

## TACKLES FOR LOSS

Jordan's 88 tackles for loss since 2017 rank second in the NFC and are tied for third in the NFL over that period.

#### MOST TACKLES FOR LOSS IN THE NFL SINCE 2017

Rk. Player, Team		No.
1.	Aaron Donald, LAR	115
2.	T.J. Watt, Pit.	99
3t.	Cameron Jordan, NO	88
3t	Myles Garrett, Cle.	88
5.	Matt Judon, BalNE	83

## **IRON MAN**

Until missing the Dec. 12, 2021 contest at the New York Jets on the Reserve/COVID-19 list, Jordan had enjoyed the longest active games played streak among position players and the longest games started streak. Missing one contest in 2022 due an eye injury, Jordan has played in at least 16 games in each of his 12 previous seasons, missing only two contests.

## CONSECUTIVE REGULAR SEASON GAMES PLAYED BY ACTIVE DEFENSIVE LINEMEN THROUGH DEC. 9, 2021

Rk.	. DL	Team	No.
1.	Cameron Jordan	NO	172
2t.	DaQuan Jones	Car.	60
2t.	B.J. Hill	Cin.	60

## CONSECUTIVE REGULAR SEASON GAMES PLAYED BY ACTIVE POSITION PLAYERS THROUGH DEC. 9, 2021

Rk.	Defensive Player	Team	No.
1.	Cameron Jordan	NO	172
2.	Demario Davis	NYJ-NO	156

# CONSECUTIVE REGULAR SEASON GAMES STARTED AMONG ACTIVE DEFENSIVE ENDS THROUGH 12/9/21

Rk	. Defensive End	Team	No.
1.	Cameron Jordan	NO	157
2.	Maxx Crosby	LV.	36

In the 2020 regular season finale, Jordan's consecutive games started streak became the longest in Saints records.

# MOST CONSECUTIVE REGULAR SEASON GAMES STARTED BY NEW ORLEANS SAINTS PLAYERS

Rk. Saint		Dates	No.
1.	Cameron Jordan	(1/2/12-12/2/21)	157
2.	Wayne Martin	(9/19/91-1/2/99)	144
3.	Jahri Evans	(9/10/06-9/15/13)	114

# MOST CONSECUTIVE REGULAR SEASON GAMES PLAYED BY NEW ORLEANS SAINTS PLAYERS

Rk	. Saint	Dates	No.
1.	Cameron Jordan	(9/8/11-12/2/21)	172
2.	Jim Dombrowski	(10/25/87-11/3/96)	148

# PRO BOWL LEADER

With eight Pro Bowl appearances as a Saint, no defensive player has more selections than Jordan in franchise record books and Jordan is ranked second in team records

#### SAINTS ALL-TIME PRO BOWL SELECTIONS

Rk. Saint	<b>Pro Bowl Selections</b>
1. Drew Brees	12
2. Cameron Jordan	8
3 . William Roaf	7

## YEAR BY YEAR

In addition to being the franchise's all-time sack leader, Jordan has led the Saints in takedowns a franchise-best nine times (2012-13, 2015-19, 2021-22).

#### MOST SEASONS LEADING SAINTS IN SACKS

Player	Seasons	Sacks
Cameron Jordan	9	117.5
Rickey Jackson	5	115
Pat Swilling	5	76.5

## **KHALEN SAUNDERS**

- •Originally selected by the Chiefs in the third round (84th overall) of the 2019 NFL Draft out of Western Illinois, Khalen Saunders enters his fifth NFL season and first with the Saints. The St. Louis, Mo. native has appeared in 47 career regular season games with 14 starts, recording 108 tackles (51 solo), 4.5 sacks, two passes defensed and three stops for loss. The fifth-year pro has also appeared in six postseason contests, posting eight tackles (six solo) and one sack as a member of Kansas City's Super Bowl LIV and LVII Championship teams. Saunders comes to the Saints after turning in his most productive season as a pro in 2022, setting career highs in games played (16), tackles (48), sacks (3.5) and stops for loss (three).
- In 2023, Saunders has started every contest and has recorded 29 tackles for a defense that is ranked in the top ten in the NFL in opponent net yards per game and opponent points per game. Adding value, he has served as a fullback on offense on goal line packages.

# **LINEBACKERS**

## **DEMARIO DAVIS**

- This dependable and sure-tackling defender joined the New Orleans Saints in 2018 after spending his first six National Football League seasons with the New York Jets and Cleveland Browns. For his career, the Brandon, Miss. native has appeared in 187 career regular season games with 3. Marcus Williams 173 starts for the Jets (2012-15, 2017), Cleveland (2016) and the Saints (2018-), recording 1,287 stops (831 solo), 40 sacks, three interceptions, 54 passes defensed, four forced fumbles, seven fumble recoveries and 24 special teams tackles. With a club-best seven stops on Jan. 1, 2023 at Philadelphia, Davis joined Bobby Wagner and Lavonte David as only the third active NFL player with 1,200 stops.
- In 2018, Davis opened all 16 contests and led the team with 110 stops (74 solo), five sacks to lead the linebackers, four passes defensed, two forced fumbles and one fumble recovery. Davis' abilities to diagnose and tackle played a key role in New Orleans ranking second in the NFL in opponent rushing yards per game and opponent rushing yards per play. Participating in the postseason for the first time, Davis led the defense with 22 stops (15 solo), an interception in the NFC Championship and a pass defense.
- •In 2019, he posted 111 stops, ranked first on the club, four sacks, one interception and 11 passes defensed to help spur the league's fourth-ranked run defense.
- •In 2020, Davis filled up the stat sheet with a team-leading 119 tackles (74 solo), four sacks and six passes defensed, becoming the first Saint to lead the team in tackles in three consecutive seasons since Jonathan Vilma (2008-10).

## 2020 NEW ORLEANS SAINTS TACKLE LEADERS

Rk. Saint		No.
1.	Demario Davis	119
2.	Malcolm Jenkins	91
3.	C.J. Gardner-Johnson	65

•In 2021 Davis led the team in tackles for the fourth consecutive season with 105 stops (70 solo), three sacks and seven passes defensed, With 105 stops in 2021, Davis became the first Saint to reach the century mark in four consecutive seasons since S Roman Harper (2008-12) and

joined Joe Federspeil as only the second Saint to exceed 100 stops in four consecutive seasons.

## 2021 NEW ORLEANS SAINTS TACKLE LEADERS

Rk. Saint		No.
1.	Demario Davis	105
2.	Malcolm Jenkins	79
3.	Marcus Williams	74

• In 2022, Davis led the team in stops for the fifth straight season as he posted 109 tackles (53 solo), a career-high 6.5 sacks, one interception, six passes defensed and one fumble recovery as he was selected to the Pro Bowl Games for the first time in his career. He joined Federspiel and Harper as the third Saint to have 100 stops in five straight seasons, has done so in his last six campaigns and his ninth season overall of his 11-year NFL career.

#### 2022 NEW ORLEANS SAINTS TACKLE LEADERS

Rk. Saint		No.
1.	Demario Davis	109
2.	Tyrann Mathieu	91
3.	Pete Werner	79

## **CONSECUTIVE SEASONS W/ 100 TACKLES BY A** SAINT

## (SAINTS DID NOT TRACK TACKLES BEFORE 1975)

Player	Consec. Seasons	Tackles
Joe Federspiel	6 (1975-80)	818
<b>Demario Davis</b>	5 (2018-22)	554
Roman Harper	5 (2008-12)	573

 In 2023, Davis has started every contest and again leads the Black and Gold in tackles with 73 stops (45 solo), ranked second with four sacks and adding one forced fumble and three passes defensed.

## 2023 NEW ORLEANS SAINTS TACKLE LEADERS

Rk. Saint		No.
1.	Demario Davis	65
2.	Pete Werner	59
3.	Marshon Lattimore	48
4t.	Carl Granderson	44
4t.	Tyrann Mathieu	44

Davis is one of the National Football League's three leading active tacklers.

## **ACTIVE NFL TACKLE LEADERS**

Player	Seasons	Tackles
Bobby Wagner	12 (2012-)	1,627
Lavonte David	12 (2012-)	1,614
<b>Demario Davis</b>	12 (2012-)	1,287

## **IRON MAN**

Davis who had never missed a game in his career until December 27, 2021 vs. Miami due to COVID-19 protocols, ranks as one of the league's most durable defenders, while playing one of the game's most physically demanding positions. His 158 consecutive games played streak was the longest in the NFL by a position player and his 79 straight games started were the most at his position. In 2022, Davis was one of three Black and Gold starting defenders to open every contest, joining safety Tyrann Mathieu and defensive tackle David Onyemata. More impressive, he was the only linebacker in the NFL to play in every defensive snap for his teams.

## **PETE WERNER**

- New Orleans selected this three-year starter from Ohio State in the second round of the 2021 NFL Draft. The Indianapolis native finished his college career playing in 47 career games with 35 starts, recording 185 tackles (111 solo), 16 stops for loss, four sacks, 11 passes defensed, four forced fumbles and two fumble recoveries. Werner helped power the Buckeyes to the College Football Playoff championship game as a senior in 2020, when he was voted by Big Ten coaches as a first-team All-Conference selection and a Butkus Award semifinalist, posting 54 tackles, 2.5 stops for loss, one sack and two forced fumbles. Werner made his second career start Oct. 3 vs. the Giants and recorded a ten tackles. With 13 stops in Week Five at Washington, he became the first Saints rookie defender to reach double-digit totals in back-to-back games. He ranked fifth on the team with 59 tackles.
- Werner enjoyed a standout 2022 season, appearing in 12 games with 11 starts at weakside linebacker and ranked third on the team and second at the linebacker position, despite missing five games, with 79 tackles (55 solo), three stop for loss, three passes defensed, two forced fumbles and one special teams tackle.

• Werner got off to an impressive start for the 2023 season, finishing second on the team with eight stops in the Sept. 10 season-opening win over Tennessee, one stop for loss and a split sack, his first career takedown. He recorded his first career interception this on October 8 in a 34-0 shutout at New England. Leading or tying for the team lead in stops in the last three contests, Werner is ranked second on the team with 59 stops, a split sack, one interception, one pass defense and a fumble recovery, which took place late in the fourth quarter November 5 to preserve a 24-17 win over Chicago.

# **SECONDARY**

#### S TYRANN MATHIEU

· This versatile, hard-hitting, playmaking safety and New Orleans native returned home, signing after the draft and brings extensive experience to the secondary. Mathieu was selected by the Arizona Cardinals in the third round (69th overall) in the 2013 NFL Draft out of LSU and has played for the Cardinals (2013-17), Houston Texans (2018), Kansas City Chiefs (2019-21) and now the Saints. In 11 NFL seasons, he has played in 156 regular season games with 147 starts and has posted career totals of 742 tackles (613 solo), 42 stops for loss, ten sacks for a loss of 78 yards, 30 interceptions for 406 returns yards, four brought back for touchdowns, 94 passes defensed, four forced fumbles, seven fumble recoveries and five special teams stops. Mathieu has been selected to three Pro Bowls, three Associated Press All-Pro teams and the Pro Football Hall of Fame's 2010's All-Decade Team.

## NOSE FOR THE BALL

Mathieu came to New Orleans after starting all 16 games he played in for Kansas City in 2021 and recording 76 tackles, one sack, a career-high three fumble recoveries, one sack and two interceptions to earn his second consecutive Pro Bowl selection. With a team-leading three picks and one fumble recovery, adding up to a team-best four takeaways to go with a career-high 91 tackles (club-best 64 solo) to rank third on the team and first in the secondary.

Mathieu's 30 picks since coming into the league in 2013 are tied for fourth in the NFL.

## **NFL INTERCEPTION LEADERS (2013-PRESENT)**

Rk. Player	Interceptions
1. Marcus Peters	33
2. Tashaun Gipson Sr.	32
3. Harrison Smith	31
4t. Tyrann Mathieu	30
4t. Stephon Gilmore	30
4t. Justin Simmons	30

## **CB MARSHON LATTIMORE**

.•Selected by the Saints in the first round (11<sup>th</sup> overall) of the 2017 NFL Draft, Lattimore started all 13 games he appeared in. He totaled 53 tackles (44 solo), a forced fumble, one fumble recovery, five interceptions for 85 yards and 18 passes defensed, as he became the youngest Saint (21 years old) ever selected to the Pro Bowl and was selected as the *AP* NFL Defensive Rookie of the Year.

.

- In 2018, Lattimore opened all 16 contests and posted a career-high 59 tackles (49 solo), two interceptions, 12 passes defensed, a club-best four forced fumbles (tied for fourth in the NFL) and three fumble recoveries returned for 91 yards, leading the team in takeaways and tied for the NFL lead in defensive fumble recoveries, the highest total among defensive backs.
- A standout 2019 campaign by Lattimore resulted in him being voted to the Pro Bowl, the only Saints cornerback to ever be selected multiple times. Lattimore started all 14 games he played in and posted 57 stops, one interception and ranked first on the team with 14 passes defensed.
- .• In 2020, he posted a career-high 62 tackles (52 solo), two interceptions and 11 passes defensed as he was voted to the Pro Bowl for the third time.
- .• After signing a contract extension in 2021, Lattimore continued to fulfill high expectations as he posted 68 stops, three picks, a career-high 19 passes defensed, ranked third in the NFL and one fumble recovery, being selected to his fourth Pro Bowl.
- .• After missing ten games (abdomen) in 2022, Lattimore returned to action Jan. 1, 2023 at Philadelphia and made an instant impact, tying for the team lead with six solo tackles, a team-high two passes defensed and returning an interception 12 yards for a touchdown for New Orleans' first defensive score of the season. He started all seven games he appeared in and posted 21 stops, the pick for a score and four passes defensed.
- .• To open 2023, Lattimore came up with a standout performance in the season-opening win over Tennessee. In addition to his 15th career pick, to move him into a tie for eighth place in club record books in interceptions, he also had four passes defensed, the third time in his career, he has deflected at least four throws in a contest.

## **GET A HAND ON**

Lattimore's 86 passes defensed since entering the NFL in 2017 are the most by a Saint and ranked third in the league despite missing ten games in 2022. In 2023, Lattimore is second on the team with eight passes defensed.

## PASSES DEFENSED IN THE NFL SINCE 2017

## (Press Box Stats)

Rk. Defender	PD
1. James Bradberry, CarNYG-Phi.	95
2. Darius Slay, DetPhi.*	93
3. Marshon Lattimore, NO	86
4. Xavien Howard, Mia.	83
5. Jalen Ramsey, Jax-LAR-Mia.	81

<sup>\*</sup> Not including Monday night results

## **2021 NFL PASS DEFENSED LEADERS**

(Press Box Stats)

3.	Marshon Lattimore, NO	19
2.	Trevon Diggs, Dal.	21
1.	J.C. Jackson, NE	23
Rk. Defender, Team		PD

## **CB PAULSON ADEBO**

- New Orleans' third round selection (76th overall) in the 2021 NFL Draft out of Stanford, Adebo overcame not playing college football in 2020 to make significant contributions to the Saints secondary in his first season with the club. The Texas native finished his college career playing in 22 games with 21 starts for Stanford and recording 97 tackles, 34 passes defensed and eight interceptions, earning All-Pac 12 honors in both 2018 and 2019.
- Adebo showed his development by opening opposite Lattimore in the 2021 regular season opening win vs. Green Bay and returning a pick 33 yards in the third quarter to become the first Saints defender to have an interception in his NFL debut since LB James Allen vs. Tampa Bay on September 8, 2002. He then added a second pick in the Week Five win at Washington. With a pick in the regular season finale at Atlanta, Adebo finished his rookie campaign ranked fifth on the club with 63 tackles (54 solo), tied for first with three picks and added eight passes defensed and two special teams stops.

- Adebo fought off injuries in 2022 and played in 13 games with 12 starts to lead the team's corners with 60 tackles (51 solo) and added seven passes defensed for the NFL's second-ranked club in opponent passing yards per game.
- •Sharpened by an extensive training camp competition, Adebo is enjoying a standout campaign despite missing two contests with a hamstring injury. Following a two interception, three total takeaway performance in The November 5 24-17 win over Chicago that earned him NFC Defensive Player of the Week, Adebo has 36 tackles, four interceptions, 13 passes defensed, two forced fumbles and two fumble recoveries. Adebo's four interceptions are tied for third in the NFL, while his six total takeaways are tied for first in the league with Baltimore Ravens S Geno Stone and Dallas Cowboys S DaRon Bland. His team-leading pass defense total for the team leading the NFL in passes defensed is tied for third in the league.

## **CB ALONTAE TAYLOR**

- .•Selected by the Saints in the second round (49<sup>th</sup> overall) of the 2022 NFL Draft out of Tennessee, Taylor shook off early injuries to play in 13 games with nine starts and posted 45 tackles (38 solo) and a club-best 11 passes defensed.
- Moving to the nickel position in 2023, Taylor has 38 tackles and eight passes defensed playing in the nickel, tied for second on the team with Lattimore.

# **GET A HAND UP**

Taylor's pass defense total was ranked fourth among NFL rookies.

## 2022 NFL ROOKIE PASS DEFENSED LEADERS

(Press Box Stats)

Rk	. Rookie, Team	PD
1.	Sauce Gardner, NYJ	20
2.	Tariq Woolen, Sea.	16
3.	Martin Emerson Jr., Cle.	15
4.	Alontae Taylor, NO	11

He was the first rookie since Lattimore to lead the Saints in pass breakups (11), and only the fourth rookie in team history to do so (Saints did not track passes defensed before 1980).

# NEW ORLEANS SAINTS ROOKIES TO LEAD DEFENSE IN PASSES DEFENSED

Player, Season	PD
Marshon Lattimore, 2017	18
Robert Massey, 1989	18
Dave Waymer, 1980	18
Alontae Taylor, 2022	11

#### **S MARCUS MAYE**

- .• Originally a second round draft pick of the New York Jets in 2017 out of the University of Florida, Maye is a seven-year NFL veteran who has recorded career totals of 397 tackles (285 solo), 4.5 sacks, eight interceptions, 28 passes defensed, five forced fumbles and one fumble recovery in 74 career games, all starts. Despite missing five contests in 2022, Maye recorded 60 tackles and one forced fumble. Maye teams with Mathieu for a formidable safety tandem. In 2023, in six games, he has 29 tackles (22 solo), one sack, ranks second on the team with two interceptions and has added two passes defensed.
- .•At the start of the third quarter of September 10 seasonopening win over Tennessee, May recorded his first interception of a Saint, when he picked off Titans QB Ryan Tannehill to extinguish a potential scoring drive. In the Sept. 18 win over Carolina, he tied for the team lead with seven tackles and one sack. Maye recorded his second pick of the season in Sunday's win over Chicago, tying him for his career-high.

LB Pete Werner (2)
CB Paulson Adebo (3)

# HOW THE SAINTS WERE BUILT

• 2011 T Landon Young (6) DRAFT **FREE AGENTS** DE Cameron Jordan (1a) DE Tanoh Kpassagnon (UFA-KC) • 2015 • 2022 DRAFT DRAFT Andrus Peat (1a) WR Chris Olave (1a) T Trevor Penning (1b) • 2016 CB Alontae Taylor (2) DRAFT LB D'Marco Jackson (5) **FREE AGENTS** WR Michael Thomas (2a) WR Keith Kirkwood (FA) • 2017 S Tyrann Mathieu (FA) DRAFT S Marcus Maye (UFA-NYJ) WR Rashid Shaheed (Rookie FA) CB Marshawn Lattimore (1a) LB Nephi Sewell (Rookie FA) T Ryan Ramczyk (1b) RB Alvin Kamara (3a) LB Ty Summers (FA) **FREE AGENTS** CB Isaac Yiadom (FA) LS Zach Wood (FA) **WAIVERS** • 2023 DRAFT QB Taysom Hill (GB) DT Bryan Bresee (1) 2018 DE Isaiah Foskey (2) **FREE AGENTS** RB Kendre Miller (3) LB Demario Davis (UFA-NYJ) OL Nick Saldiveri (4a) DB J.T. Gray (Rookie FA) QB Jake Haener (4b) DB Jordan Howden (5) • 2019 DRAFT WR A.T. Perry (6) **FREE AGENTS** C/G Erik McCoy (2) S Ugo Amadi (FA) **FREE AGENTS** DE Carl Granderson (Rookie FA) WR Lynn Bowden (FA) QB Derek Carr (FA) • 2020 G/C Max Garcia (FA) TE Jimmy Graham (FA) C/G Cesar Ruiz (1) LB Zack Baun (3a) K Blake Grupe (Rookie FA) FREE AGENTS P Lou Hedley (Rookie FA) OL James Hurst (FA) DB Lonnie Johnson Jr. (UFA-Ten.) TE Juwan Johnson (Rookie FA) TE Foster Moreau (FA) DE Kyle Phillips (FA) DL Malcolm Roach (Rookie FA) QB Jameis Winston (UFA-TB DT Khalen Saunders (UFA-KC) DT Nathan Shepherd (UFA-NYJ) RB Jamaal Williams (UFA-GB) 2021 DRAFT

# PLAYER BIOS NOT IN MEDIA GUIDE

73 MAX GARCIA G/C

HEIGHT: 6-4 WEIGHT: 309

COLLEGE: FLORIDA

**JOINED SAINTS: FA-23** 

**NFL EXPERIENCE: 9** 

BORN: 10/9/91

NFL CAREER – Garcia has played in 105 regular-season games with 59 starts and in 4 postseason games with one start and was a member of the Broncos team that won Super Bowl 50 in his rookie season after he was selected by Denver in the fourth round of the NFL Draft out of Florida. This versatile lineman has started 46 games at right guard, nine at left guard and four at center in the regular season with his lone playoff start coming at right guard, allowing him to compete at all three interior positions after signing with New Orleans at the start of training camp. In 2022, he appeared in 12 games with seven starts at right guard for Arizona.

CAREER TRANSACTIONS – Signed by the New Orleans Saints to a one-year contract, 7/25/23; Signed off the Giants' practice squad by the Arizona Cardinals, 9/10/22; Signed to the Giants practice squad, 9/2/22; Released by the Giants, 8/31/22; Signed by the Giants to a one-year contract (UFA-Arz.), 3/28/22; Re-signed by Arizona to a one-year contract, 3/25/21; Re-signed by Arizona to a one-year contract, 3/24/20; Activated by Arizona off PUPL, 11/6/19; Placed by Arizona on PUPL, 8/31/19; Signed by the Cardinals to a one-year contract (UFA-Den.), 3/14/19; Placed by Denver on Injured Reserve, 11/20/18; Signed by the Broncos to a four-year contract, 5/13/15; Selected by the Broncos in the fourth round (133<sup>rd</sup> overall) of the 2015 NFL Draft.

2022 - Spent the season with the Cardinals after being signed off the Giants' practice squad in week one. Appeared in 12 games with five starts at right guard and two at left guard, allowing only one sack...Received first start of season in Thursday Night victory vs. New Orleans, Oct. 22, when Cardinals rushed for 127 yards and two touchdowns. **2021** – Appeared in 15 games for Arizona with 11 starts, including seven at right guard and four at center. Opened NFC Wild Card Playoff loss at Los Angeles Rams at right guard, 1/17/22. **2020** – Appeared in 14 games for the Cardinals, seeing the majority of his snaps on special teams. 2019 - Appeared in seven games for Arizona after starting the season on PUP from a knee injury the prior season, seeing the majority of his snaps on special teams. 2018 -Saw action in nine games for the Denver Broncos, starting his last four appearances, allowing only one sack... Suffered a season-ending knee injury vs. Houston, Nov. 4.

2017 – Played and started all 16 games for Broncos at right guard. 2016 – Played and started all 16 games at left guard for Denver. 2015 – Played in 16 games for Denver in his rookie campaign, making five starts, including the last three regular season contests at left guard. Played in all three postseason contests.

47

COLLEGE – Began his collegiate career at Maryland before transferring to University of Florida...Played in 39 games with 37 starts at the two schools...Started at left-tackle, guard and center...In 2014, voted second-team All-SEC after starting all 13 games at center following offseason transition from tackle to left guard...Twice named SEC Lineman of the week...In his first season with Florida in 2013, started all 12 games and saw action at both left tackle and guard...Redshirted in 2012...Started 12 games at left tackle for Maryland in 2011...Majored in Family, Youth and Community Sciences.

**PERSONAL** – Attended Norcross (Ga.) HS, where he was named honorable mention Class 5A All-Georgia as a senior...Also competed in the shot put and discus events and traveled to Australia in the summer of 2009 to compete in a World Track meet.

80 JIMMY GRAHAM TE

HEIGHT: 6-7 WEIGHT: 265

COLLEGE: MIAMI (Fla.)
JOINED SAINTS: FA-23
NFL EXPERIENCE: 13

**BORN: 11/24/86** 

NFL CAREER - New Orleans' third round draft choice in 2010 after playing four years of basketball and just one year of football at the University of Miami (Fla.). Graham broke out in his second year with the Saints totaling 99 catches for 1,310 yards with 11 touchdowns and went on to lead the team in receiving for four consecutive seasons. Graham's production has been among the top 10 in NFL history at the tight end position in all three major categories: receptions, yards, and receiving touchdowns. Graham posts career totals of 713 receptions, 8,506 yards, and 85 touchdowns. His 85 receiving touchdowns rank 4th all time among NFL tight ends, while his 51 touchdowns as a Saint rank 2<sup>nd</sup> in franchise history. He and Kansas City's Travis Kelce are the only two tight ends in NFL history to have multiple seasons of 1200- plus receiving yards and 10- plus receiving touchdowns. Graham returns to New Orleans, the location of his most personal and team success

## **CONTINUED ON NEXT PAGE**

#### CONTINUED FROM PREVIOUS PAGE-JIMMY GRAHAM

HONORS – 2020: Team nominee for Walter Payton NFL Man of the Year; 2017: Pro Bowl; 2016: Pro Bowl; 2014: Pro Bowl; 2013: Pro Bowl; First-team *AP* All-Pro; All-Pro (CBSSports.com, ESPN.com, *Sports Illustrated* and *The Sporting News*); PFWA All-NFL and All-NFC; NFC Offensive Player of the Week (Week 3); NFC Offensive Player of the Month (September). 2012: NFC Offensive Player of the Week (Week 10); 2011: Pro Bowl starter; Second-team *Associated Press* All-Pro; *Pro Football Weekly*/PFWA All-NFC; Ed Block Courage Award (Saints recipient).

**CAREER TRANSACTIONS** – Signed to a one-year contract by the Saints , 7/25/23; Signed to a two-year contract with the Bears. 3/18/20; Released by the Packers, 3/12/2020; Signed to a three-year contract with the Packers (UFA-Sea.), 3/16/18; Placed by Seahawks on Injured Reserve, 11/30/15; Traded to the Seahawks in exchange for C Max Unger and a first round draft pick, 3/10 2015; Resigned to a four- year contract by the Saints, 7/15/14; Designated franchise player by New Orleans, 3/3/14; Agreed to terms on a four-year contract with New Orleans, 7/28/10; Selected by the Saints in the third round (95<sup>th</sup> overall) of the 2010 NFL Draft.

2021 - Appeared in 15 games with six starts totaling 14 receptions for 167 yards (11.9 avg.) and three touchdowns in second season in Chicago...Caught a season-long 28yard pass at Pittsburgh, Nov. 8... Recorded a season-high 34 yards on two receptions and a touchdown against Detroit, Nov. 25...Posted two receptions for 30 yards and a touchdown in a win at Seattle, Dec. 26. 2020 - Appeared in all 16 games with 15 starts in his first season with Chicago; led the Bears with eight receiving touchdowns and was third on the team with 50 receptions for 456 yards...Walter Payton Man of the Year team nominee...Hauled in a season-high six catches for 60 yards and two touchdowns at Atlanta, Sept. 27...Posted six catches for 55 yards and a touchdown at Tennessee, Nov. 8...Recorded a seasonhigh 69 yards on four receptions, including a season-long 30 yard reception to go along with two touchdowns at Jacksonville, Dec. 27. The two TD receptions marked his 17th career multi-touchdown game. Reeled in two passes for 25 yards, including a 19-yard touchdown reception in the NFC Wild Card playoff at New Orleans, 1/10/21. 2019 - Appeared in all 16 games with ten starts in final season with Green Bay, racking up 38 receptions for 447 yards and three TDs...Posted a season-high six catches for 61 yards and a TD vs Philadelphia, Sept. 26...Recorded four catches for 65 yards and a TD against Detroit, Oct. 14...Played in both playoff games: Caught three passes for 49 yards in a divisional round victory against Seattle, 1/12/20...Had four receptions for 59 yards, including a long of 42 yards, in

NFC Championship at San Francisco, 1/19/20. 2018 - Appeared in all 16 games with 12 starts in his first season with Packers. Second on team with 55 receptions for 636 yards and two touchdowns...Recorded ninth-most receiving yards and catches among NFL tight ends. Led team in receiving with 95 yards on six catches against Minnesota, Sept. 16...Posted season-high 104 yards on five receptions vs. San Francisco, Oct. 15, his first 100 yard receiving game since 2016; Season-high 54 yard grab at the end of the first quarter... Hauled in season high eight receptions for 50 yards against Arizona, Dec. 2. 2017 - Played in all 16 games with 10 starts posting 57 receptions for 527 yards and 10 touchdowns in final season in Seattle...Led all NFL tight ends in TD receptions and earned fifth Pro Bowl selection...All 10 of his receiving touchdowns came inside the red zone, most in league... Recorded a seasonhigh 72 yards on seven catches at Tennessee, Sept. 24... Hauled in two touchdowns on six receptions at Arizona, Nov. 9...Tied season-high with seven catches for 58 yards and one touchdown against Atlanta, Nov. 20. 2016 - Appeared in all 16 games with 15 starts, setting Seattle tight end records with 65 receptions for 923 yards...ranked No. 1 among NFL tight ends in yards per catch with a careerhigh 14.2 average and No. 3 in receiving yards...Tied for second among NFL tight ends with three games of 100plus receiving yards...Was selected to his fourth career Pro Bowl...Started both playoff games totaling six receptions for 59 yards and a touchdown...Recorded six catches for 100 yards and a TD against San Francisco, Sept. 25... Eclipsed the 100-yard mark for the second straight game reeling in game highs with six catches and 113 yards at New York Jets, Oct. 2...Led the Seahawks with six receptions for 89 yards against Atlanta, Oct. 16...Posted a season-high eight catches for 103 yards and two touchdowns vs. Buffalo, Nov. 7, becoming the first TE in team history with eight-plus catches, 100-plus yards, and two TD catches in a game...Hauled in six passes for 63 yards and touchdown against Carolina, Dec. 4. 2015 - Started all 11 games he appeared in; his first season with the Seahawks was cut short (knee)...Caught 48 passes for 605 yards and two TDs...Recorded six receptions for 51 yards and one TD in Seahawks debut at St. Louis, Sept. 13...Led team with seven receptions for 83 yards and a touchdown against Chicago, Sept. 27...Posted season-high eight catches and tied franchise single-game record for a TE with 140 yards receiving vs. Carolina, Oct. 18... Team highs with seven receptions for 75 yards at Dallas, Nov. 1...Tied for second on team with four catches for 75 yards including a 36-yard reception against Pittsburgh, Nov. 29.

## **CONTINUED ON NEXT PAGE**

#### CONTINUED FROM PREVIOUS PAGE-JIMMY GRAHAM

**2014** – Appeared in 16 games with 13 starts. Led team in receiving for fourth consecutive season and finished second in NFL in receiving among TEs with 85 catches for 889 yards and 10 TDs. Led team with eight receptions for 82 yards at Atlanta, Sept. 7...Tied career-high with 10 receptions for 118 yards and two TDs at Cleveland, Sept.14, his 10<sup>th</sup> multiple touchdown game and 13<sup>th</sup> career game with 100+ yards...Team-high eight receptions for game-high 86 yards and a TD at Dallas, Sept. 28...Second on team with five receptions for 59 yards and a 22-yard TD vs. Green Bay, Oct. 26...Had game-high seven receptions for 83 yards with a TD at Carolina, Oct. 30...Led team and tied career-high with 10 receptions for 76 yards and two TDs vs. San Francisco, Nov. 9...Hauled in six receptions for 47 yards and two TDs vs. Baltimore, Nov. 24...Tied for team lead with five receptions for game-high 87 yards at Chicago, Dec. 15...Tied for team lead with six receptions for 53 yards and a TD vs. Atlanta, Dec. 21. 51st career TD, gaining sole possession of second place on team's all-time list. First Saint to have three seasons with double-digit TD grabs...Started and led team with game-high six receptions for 54 yards at Tampa Bay, Dec. 28. 2013 - Enjoyed one of the most prolific campaigns for a TE, leading team in receiving for third consecutive season with 86 receptions for 1,215 yards (14.1 avg.) with team-record 16 TDs, second-highest receiving TD total for a tight end all-time, which led the NFL in scoring grabs, second in scoring among non -kickers...Led TDs in virtually every receiving category, while overall, ranked 13th in NFL in receptions, 15th in receiving yardage and tied for 11th in third down receptions (25). Tied club record for 100-yard receiving games (6), tied for most in NFL records for a TE...Started and caught four receptions for 45 yards and a TD vs. Atlanta, Sept. 8... Started and finished with ten receptions for career-high 179 yards with a TD at Tampa Bay, Sept. 15...Started and caught nine passes for game-high 134 yards and two TDs vs. Arizona, Sept. 22, earning NFC Offensive Player of the Week...Capped month hauling in four passes for 100 yards and two TDs as he became the first Saints TE to be named NFC Offensive Player of the Month, as his 413 receiving yards over the final three games of month is tied with Shannon Sharpe (1996) and Dave Kocourek (1961) for highest total by a TE in a three-game span...At Chicago, Oct. 6, hauled in ten receptions for 135 yards (13.5 avg.), as he tied NFL-record streak of four consecutive games with over 100-yards receiving by a TE. 548 receiving yards during streak were the most by a TE over any four-game span in a single season...Caught three passes for 37 yards and two TDs vs. Buffalo, Oct. 27...Started and posted nine receptions for 116 yards with two TDs to lead team in catches, vardage and TDs at N.Y. Jets, Nov. 3... Caught five passes

for 59 yards vs. Dallas, Nov. 10...Started and caught teamleading six passes for 41 yards vs. San Francisco, Nov. 17...Started and led team in receiving, catching five passes for 100 yards, including a 44-yard TD at Atlanta, Nov. 21. With sixth 100-yard receiving game of season, tied franchise record and NFL single-season mark for a tight end (Tony Gonzalez - 2000, 04)...Led team in receiving with 42 yards, while hauling in a TD to set then-team-mark with 12 scores at Seattle, Dec. 2...Had six receptions for 58 yards with two TDs, surpassing the 1,000 yards receiving mark for second time in three seasons vs. Carolina, Dec. 8... Started and tied for team receiving lead with five grabs for 73 yards, including a five-yard TD at Carolina, Dec. 22... Started and caught five passes for 71 yards and a TD vs. Tampa Bay, Dec. 29...In two postseason contests with one start, recorded four receptions for 52 yards (13.0 avg.). 2012 - Played in 15 games with nine starts and led team in receiving with 85 receptions for 982 yards with nine TDs. Third on team in receiving yardage and second in TD receptions. Tied for 13th in the NFL in receiving, third at his position. Among tight ends, yardage total ranked second and touchdown total tied for second. With at least one touchdown in the first three games, carrying over from the last three contests of 2011, Graham's six-game streak of touchdown receptions set a team record, while he tied for the longest streak in touchdowns. The six-game touchdown reception streak tied for second-longest among TEs since the 1970 AFL-NFL merger. 2012 - Vs. Washington, Sept. 9, started and tied for team-lead with six receptions for 85 yards (14.2 avg.) with a TD...Started at Carolina, Sept. 16 and caught seven passes for 71 yards with a TD...Started and hauled in four receptions for 16 yards with a TD vs. Kansas City, Sept. 23...Made seven receptions for 76 yards at Green Bay, Sept. 30...Inactive (ankle) at Tampa Bay, Oct. 21...At Denver, Oct. 28, made five receptions for 63 yards with a TD...Vs. Philadelphia, Nov. 5, led team with eight receptions for 72 yards and a TD...Most explosive game of career to date vs. Atlanta, Nov. 11, when he caught seven passes for 146 yards (20.9 avg.) and tied career-best with two TDs. Yardage total highest by Saints TE in a game. Named NFC Offensive Player of the Week for first time...Started and led team in receptions with six catches for 29 yards and a TD at Oakland, Nov. 18... Caught four passes for 59 yards (14.8 avg.) at Atlanta, Nov. 29...Finished with five receptions for 56 yards at N.Y. Giants, Dec. 9...Started and recorded five receptions for 69 yards (13.8 avg.) vs. Tampa Bay, Dec. 16...Hauled in seven passes for 88 yards at Dallas, Dec. 23, but his biggest play was when he recovered a fumble by Marques Colston in overtime that set up the game-winning field goal...In finale vs. Carolina, Dec. 30, led team in receiving with nine catches for 115 yards and a TD.

#### CONTINUED FROM PREVIOUS PAGE-JIMMY GRAHAM

2011 - Enjoyed the most prolific season by a TE in franchise history to date in all categories. Played in all 16 games with 11 starts, leading team in catches, yardage and scoring grabs with a then-club record 99 receptions for 1,310 yards (13.2 avg.) with 11 touchdowns as he was selected a Pro Bowl starter, second-team AP All-Pro and the team winner of the Ed Block Courage Award. Receiving touchdown total was tied for first in club record books at the time. Yardage total ranked fourth. Yardage total was ranked second all-time in NFL history for tight ends, while receptions total tied for third and scoring grab total was then tied for eighth. Also set team record for a tight end with seven or more receptions in seven games and at least six in 10 contests and set a club mark for all Saints by having at least 50 yards receiving in 14 games (now tied with Michael Thomas-2019). Contributed to an offense that produced an NFL-record 7,474 net yards and club record 416 first downs...In postseason, finished with 12 receptions for 158 yards (16.6 avg.) with a team-best three TDs...In NFL opener at Green Bay, Sept. 8, had four receptions for 56 yards, including a fourth quarter five-yard TD grab... Finished with six receptions for 79 yards (13.2 avg.) in home opener vs. Chicago, Sept. 18...Had first career 100yard game, when he finished with four grabs for a teambest 100 yards (25.0 avg.) with a TD vs. Houston, Sept. 25. Fourth quarter 27-yard scoring grab ignited a 23-point fourth quarter...Set career-highs in catches (has equaled four additional times), yardage (since broken) and receiving long at Jacksonville, Oct. 2, when he grabbed ten balls for 132 yards (13.2 avg.), including a 59-yard grab, with one TD...Became first Saints TE to have three straight 100yard games when he led New Orleans in receiving and yardage with eight grabs for 129 yards at Carolina, Oct. 9... Became the first Saint and only the second TE since the 1970 AFL-NFL merger to have four straight games of 100 yards receiving when he had seven grabs for a game-high 124 yards at Tampa Bay, Oct. 16. This capped a four-game period where Graham had 29 receptions for 485 yards with two TDs...Caught two TDs as part of six receptions for 54 yards vs. Indianapolis, Oct. 23, his second career multiple-TD game...Finished with seven receptions for 82 yards, including a second quarter 21-yard scoring grab at Atlanta, Nov. 13...Had second two-TD performance of the season and third of his career to date as he tied for the team lead with eight catches for 84 yards vs. N.Y. Giants, Nov. 28... Caught eight passes for 89 yards on Sunday night vs. Detroit, Dec. 4, to become the first Saints tight end to surpass 1,000 yards receiving...Shook off an early fumble to record seven receptions for 70 yards with a second quarter oneyard TD at Minnesota, Dec. 18...Had four receptions for 42 yards, including a second guarter nine-yard TD near the

end of the first half to give New Orleans a 21-10 halftime lead vs. Atlanta, Dec. 26. It was the tenth TD grab of the season for Graham, giving him the club record for a tight end...Vs. Carolina, 1/1/12, Graham had eight receptions for 97 yards and a TD. For a brief moment, Graham held the NFL record for receiving yards in a season by a TE (1,310) before New England's Rob Gronkowski caught a 23-yard pass in the final two minutes at Buffalo to up his season total to 1,327...In NFL postseason debut in the NFC Wild Card Playoff vs. Detroit, third quarter three-yard TD grab opened up a 24-14 lead. Tied for team lead in receiving with seven catches for 55 yards. Reception total was the highest by a Saints TE in a postseason contest...In the NFC Divisional playoff at San Francisco, Graham finished with five receptions for 103 yards with two TDs, the latter two being franchise playoff records for a TE. Graham's 66yard fourth quarter scoring reception, the longest for a Saints TE in a postseason contest, had given New Orleans a lead with under two minutes left...In the Pro Bowl, finished with five receptions for 74 yards, including a second quarter two-yard TD pass from Drew Brees. 2010 - Appeared in 15 games with five starts and had 31 receptions for 356 yards with five TDs...Added a three-yard rush and a special teams tackle...Reception and yardage total third all-time among Saints rookie tight ends and receiving TD total second...Caught four of his TDs in a three-week span from weeks 15-17...Recorded one special teams stop and made an athletic play to save a ball on a punt from going out of bounds that was recovered by LS Jason Kyle to set up a TD vs. Atlanta, Sept. 26...Converted a third down with a three-yard rush vs. Carolina, Oct. 3...Made first career start in two-TE set at Arizona, Oct. 10...Made first career catch, an 11-yard grab at Tampa Bay, Oct. 17...Caught four passes for 38 yards and recovered a fumble on a Saints punt return and advanced ball 20 yards vs. Cleveland, Oct. 24...Started and had three receptions for 49 yards, including his first career TD, a 19-yard grab, at Carolina, Nov. 7 field goal...Filled in for an injured Jeremy Shockey and had five receptions for 72 yards vs. Seattle, Nov. 21...Caught three passes for 72 yards, including a career-long 52-yard grab to set up a field goal before halftime at Cincinnati, Dec. 5...Had five receptions for 29 yards, including 18-yard and one-yard TD grabs in first multiple-score game at Baltimore, Dec. 19...Started in three-TE set and had game-winning six-yard TD with 3:24 left on Monday night at Atlanta, Dec. 27...Started and had two receptions for 15 yards, including a four-yard TD in regular season finale vs. Tampa Bay, 1/2/11, before departing with a season-ending ankle injury.

## CONTINUED FROM PREVIOUS PAGE-JIMMY GRAHAM

**COLLEGE** – Appeared in 13 games with one start in a multiple-TD set in only season of college football and made 17 receptions for 213 yards (12.5 avg.) with five TDs... Appeared in 120 games with 39 starts for basketball team as a four-year letterwinner and averaged 4.2 points per game and 4.2 rebounds per game, while his 104 blocked shots ranked eighth in school history when he finished his career...Two-time Academic All-ACC...Earned business degree with a double major in marketing and management.

PERSONAL - Attended Charis Preparatory (Goldsboro, N.C.) Academy, where he played basketball, football, baseball and tennis...On the hardwood, earned All-American honorable mention from Street & Smith Magazine, in addition to garnering All-State and conference and team Most 1.5 sacks and a pass defense. Became one of two undraft-Valuable Player honors...As a senior, averaged 20.7 points, 13.8 rebounds and 4.6 blocks per game...During his junior season, grabbed 15.1 rebounds and scored an average of 18.2 points per game...Earned his pilot's license in 2012; has earned several ratings and flies aero- COLLEGE - In his four years at Tennessee, Phillips apbatics, seaplanes and helicopters...The only two NFL games Graham had ever attended prior to being drafted by the Saints was a 2008 New Orleans-Oakland contest at the Superdome and Super Bowl XLIV...A former foster child, has provided both financial and in-person support to Boys Town Louisiana...Supported Second Harvest Food Bank of Greater New Orleans and the Toys for Tots program.

91 KYLE PHILLIPS DE

**HEIGHT: 6-4 WEIGHT: 277** 

**COLLEGE: TENNESSEE** 

JOINED SAINTS: FA-23

**NFL EXPERIENCE: 4** 

BORN: 10/20/95

**NFL CAREER** – Phillips was originally signed by the Jets as a rookie free agent in 2019, out of Tennessee. Nashville native played in 29 games with eight starts for Jets (2019-21) and has career totals of 68 tackles (44 solo), 2.5 sacks, 23 stops for loss and a pass defense. In 2019, snared a roster spot and played in 15 games with four starts. He recorded 42 tackles, including a team-leading 18 for loss (coaches stats) to go with 1.5 sacks. In 2021, Returned to action from a season-ending ankle injury in 2020 and finished with 15 tackles, one sack and two stops for loss in 2021.

**CAREER TRANSACTIONS** – Signed by Saints, 7/31/23; Activated by the Jets off Reserve/Non-Football Injury (COVID-19), 1/6/22; Placed by the Jets on Reserve/Non-Football Injury (COVID-19), 1/2/22; Activated off PUP, 11/17/21; Placed by the Jets on PUP, 8/31/21; Placed by the Jets on Injured Reserve (ankle), 10/28/20; Signed by New York Jets as undrafted free agent, 5/10/19.

**2021** – Appeared in seven games for Jets with one start, recording 15 tackles with a stop for loss and a sack... Dropped Taysom Hill for a nine-yard loss vs. New Orleans, Dec. 12, to go with three tackles (two solo). 2020 - Appeared in seven games for Jets, recording 11 tackles with three stops for loss. Week Seven ankle injury sidelined Phillips for rest of season. **2019** – Appeared in 15 games for the Jets with four starts, recording 42 tackles (31 solo), ed rookies to start at least four games for Jets. Had teamleading 18 tackles for loss.

peared in 41 games with 21 starts on the defensive line and recorded 114 total tackles, including 16 for loss, 8.0 sacks, nine passes defensed, one interception returned for a touchdown and one forced and recovered fumble during that time...As senior (2018), posted career-best 56 tackles and finished second on team in sacks (five) and tackles for loss (eight) after appearing in all 12 games and added four passes defensed, a forced fumble, a recovered fumble and a blocked kick...Three-time Academic All-SEC selection was named a semifinalist for the second annual Jason Witten Collegiate Man of the Year Award following his senior year, presented to a Division I football player that demonstrates leadership, sportsmanship and integrity on and off the field. Additionally, Phillips took part in a 13-day study abroad trip to Vietnam after he was inducted into the 2016-17 VOLeaders Academy Class...Graduated with a degree in Communication Studies.

PERSONAL - Attended Hillsboro (Nashville, Tenn.) HS, where as a senior he recorded 58 tackles (22.5 for loss) with 13 sacks and was named All-Midstate as well as one of The Tennessean...Four-star recruit and played in the 2015 All-American Bowl...Mother, Theresa, served as athletic director of Tennessee State from 2002-19, previously serving as their women's basketball coach from 1989-2000 after a playing career at Vanderbilt...In his time with Jets, Was selected by the Jets equipment staff as the 2019 Bill Hampton Award winner, which is given annually to a Jets rookie who displays the most friendly, courteous, and neat behavior in the locker room.

## WHAT TO LOOK FOR

- If the Saints defeat the Falcons, they would improve to 6-5 on the season and remain in first place in the NFC South, improving their mark in division contests to 2-1.
- A Saints win would improve New Orleans' regular season record against Atlanta to 55-53.
- A Saints win would improve New Orleans' road record in 2023 to 4-3.
- A Saints would extend New Orleans' winning streak against Atlanta to four games, dating back to a 30-20 win on January 9, 2022 and their win streak in contests played at Mercedes-Benz Stadium to six, dating back to a 43-37 overtime victory on September 23, 2018.
- DE Cameron Jordan will play in his 203rd regular season game on Sunday and will move into a tie for 43rd all-time among NFL defensive linemen with Ken Clarke, Richard Dent and former Saints teammate Kevin Williams.
- Jordan's 27 multi-sack games are tied for first in franchise record books with LB Rickey Jackson, needing one more to become the franchise's all-time leader. His six three-sack games are tied for first in club history with Jackson, needing one more to become the leader in that category.
- Jordan has sacked 47 different players in his career. With a sack of Atlanta QB Desmond Ridder, he will have dropped 48 players for a takedown.
- QB Derek Carr has 227 career touchdown passes, tied for 35th all-time with Jay Cutler. With his next touchdown pass, Carr would take sole possession of 35th.
- LB Demario Davis has 1,287 career tackles, needing 13 stops to join Seattle Seahawks LB Bobby Wagner and Tampa Bay Buccaneers LB Lavonte David as only the third active player with 1,300 tackles.
- DE Carl Granderson has 5.5 sacks, tying his career-high from 2022. With a split sack, he would set a new career-best.
- QB Taysom Hill has 2,019 career rushing yards, the second-highest total by a non-running back Saint. With 40 rushing yards, he would surpass QB Archie Manning for the most rushing yards by a Saint who did not play running back.
- Hill has 26 career rushing touchdowns, ranked eighth in club record books. With one rushing touchdown, Hill would move into a tie with RB Tony Galbreath for sixth place and with two, would move into a tie for fifth with RBs Chuck Muncie and Pierre Thomas.
- RB Alvin Kamara has 9,581 total yards from scrimmage, ranked second in club record books. He is 186 yards from surpassing WR Marques Colston (9,766) for the franchise's lead.
- Kamara's 51 career rushing touchdowns are second in franchise history. With one rushing touchdown, he would tie RB Mark Ingram II for first and with two, would become the team's new recordholder.
- Kamara's 51 rushing touchdowns are tied with RBs Neal Anderson, Jonathan Stewart and Greg Bell and FB Mike Pruitt for 77th all-time. With one rushing touchdown, in addition to moving into the tie for first in club records, he would move into a tie for 74th with RBs Emerson Boozer, Chris Warren and FB Bill Brown. With two touchdowns on the ground, in addition to becoming the club's recordholder, he would move into a tie for 71st with RBs Marion Barber, Chuck Foreman and Joe Perry.
- Kamara's seven career games with double-digit reception totals are tied for second all-time in NFL record books with
  the Los Angeles Chargers' Austin Ekeler for running backs. With double-digit receptions in his next contest, he would
  take sole possession of second (Ekeler and the Chargers play the Baltimore Ravens on Sunday Night Football).
- Kamara is tied with Pro Football Hall of Fame RB Jim Brown for fifth-all-time with 11 games with both a rushing and receiving touchdown. A performance with a rushing and receiving touchdown would move him into a tie for third with RB Brian Westbrook and Pro Football Hall of Fame flanker/HB Lenny Moore.
- Kamara's three two-point conversions in 2023 is tied with multiple players for second all-time in NFL record books in a single season, having done so previously in 2018, tied for the team record with former Black and Gold RB Reggie Bush (2007). With his next two-point conversion, Kamara would set the club single-season record, as well as being tied with former Baltimore Ravens TE Todd Heap (2003) for the most two-point conversions in a season.
- Kamara's seven career two-point conversions is tied for first in NFL record books with Pro Football Hall of Fame RB and New Orleans native Marshall Faulk. With his next two-point conversion, Kamara would become the league's all-time recordholder.
- S Tyrann Mathieu has 741 career tackles, needing nine stops to reach 750 for his career.
- G/C Cesar Ruiz will start his 50th career game on Sunday.
- LS Zach Wood will play in his 109th career game, moving into a tie for 37th on the club's games played list with CB Fred Thomas and T Dave Lafary.

NEW ORLEANS SAINTS AL	DHARE	TICAL	POST	FR (as of	11/7/23	3)	
No. Name	Pos.	Ht.	Wt.	Born	Exp.	College	H.S. Hometown
29 Adebo, Paulson	CB	6-1	192	7/3/99	3	Stanford	Mansfield, Texas
0 Amadi, Ugo	S	5-9	201	5/16/97	5	Oregon	Nashville, Tenn.
53 Baun, Zack	LB	6-3	225	12/30/96	4	Wisconsin	Brown Deer, Wis.
5 Bowden Jr., Lynn 90 Bresee, Bryan	WR DT	6-1 6-5	204 305	10/14/97 10/6/01	3 R	Kentucky Clemson	Warren, Ohio Damascus, Md.
4 Carr, Derek	QB	6-3	215	3/28/91	10	Fresno State	Bakersfield, Calif.
56 Davis, Demario	LB	6-2	248	1/11/89	12	Arkansas State	Brandon, Miss.
55 Foskey, Isaiah	DE	6-5	265	10/30/00	R	Notre Dame	Concord, Calif.
73 Garcia, Max 80 Graham, Jimmy	G TE	6-4 6-7	309 265	11/9/91 10/24/86	9 13	Florida Miami (Fla.)	Norcross, Ga. Goldsboro, N.C.
96 Granderson, Carl	DE	6-5	261	12/18/96	5	Wyoming	Sacramento, Calif.
48 Gray, J.T.	DB	6-0	202	1/18/96	6	Mississippi State	Clarksdale, Miss.
19 Grupe, Blake	K	5-7	156	11/5/98	R	Notre Dame	Sedalia, Mo.
3 Haener, Jake 39 Hedley, Lou	QB P	6-1 6-4	200 220	3/10/99 6/27/93	R R	Fresno State Miami (Fla.)	Danville, Calif. Mandurah, Au.
7 Hill, Taysom	QB	6-2	221	8/23/90	7	Brigham Young	Pocatello, Idaho
31 Howden, Jordan	DB	6-0	209	5/14/00	R	Minnesota	San Diego, Calif.
74 Hurst, James	OL	6-5	310	12/17/91	10	North Carolina	Plainfield, Ind.
52 Jackson, D'Marco 83 Johnson, Juwan	LB TE	6-1 6-4	233 231	7/20/98 9/13/96	2 4	Appalachian State Oregon	Spartanburg, S.C. Glassboro, N.J.
28 Johnson Jr., Lonnie	СВ	6-2	213	11/4/95	5	Kentucky	Gary, Ind.
94 Jordan, Cameron	DE	6-4	287	7/10/89	13	California	Chandler, Ariz.
41 Kamara, Alvin	RB	5-10	215	7/25/95	7	Tennessee	Atlanta, Ga.
18 Kirkwood, Keith 92 Kpassagnon, Tanoh	WR DE	6-3 6-7	210 289	12/26/94 6/14/94	4 7	Temple Villanova	Neptune Township, N.J. Ambler, Pa.
23 Lattimore, Marshon	CB	6-0	192	5/20/96	7	Ohio State	Cleveland, Ohio
32 Mathieu, Tyrann	S	5-9	190	5/13/92	11	LSU	New Orleans, La.
6 Maye, Marcus	S	6-0	207	3/9/93	7	Florida	Melbourne, Fla.
78 McCoy, Erik 25 Miller, Kendre	C/G RB	6-4 6-0	303 220	8/27/97 6/11/02	5 R	Texas A&M TCU	Lufkin, Texas Mount Enterprise, Texas
87 Moreau, Foster	TE	6-4	250	5/6/97	5	LSU	New Orleans, La.
12 Olave, Chris	WR	6-0	187	6/27/00	2	Ohio State	San Marcos, Calif.
75 Peat, Andrus	G/T T	6-7	316	11/4/93	9 2	Stanford	Tempe, Ariz
70 Penning, Trevor 17 Perry, A.T.	и WR	6-7 6-5	325 205	5/15/99 10/26/99	R	Northern Iowa Wake Forest	Mason City, Iowa Lake Worth, Fla.
91 Phillips, Kyle	DE	6-4	277	5/5/97	4	Tennessee	Nashville, Tenn.
71 Ramczyk, Ryan	Т	6-6	314	4/22/94	7	Wisconsin	Stevens Point, Wis.
97 Roach, Malcolm	DL C/G	6-3 6-4	290 316	6/9/98	4 4	Texas	Baton Rouge, La.
51 Ruiz, Cesar 64 Saldiveri, Nick	OL	6-6	316	6/14/99 8/14/00	R	Michigan Old Dominion	Camden, N.J. Monroe. N.C.
99 Saunders, Khalen	DT	6-0	324	8/9/96	5	Western Illinois	St. Louis, Mo.
45 Sewell, Nephi	LB	6-0	228	12/19/98	1	Utah	St. George, Utah
22 Shaheed, Rashid 93 Shepherd, Nathan	WR/RS DT	6-0 6-4	180 315	8/31/98 10/9/93	2 6	Weber State Fort Hays State	San Diego, Calif. Ajax, Ontario, Canada
42 Summers, Ty	LB	6-1	241	12/31/95	5	TCU	San Antonio, Texas
1 Taylor, Alontae	CB	6-1	199	12/3/98	2	Tennessee	Manchester, Tenn.
13 Thomas, Michael	WR	6-3	212	3/3/93	8	Ohio State	Woodland Hills, Calif.
20 Werner, Pete 21 Williams, Jamaal	LB RB	6-3 6-0	242 224	6/5/98 4/3/95	3 7	Ohio State Brigham Young	Indianapolis, Ind. Fontana, Calif.
2 Winston, Jameis	QB	6-4	231	1/6/94	9	Florida State	Hueytown, Ala.
49 Wood, Zach	LS	6-3	255	1/10/93	7	Southern Methodist	Rowlett, Texas
27 Yiadom, Isaac	CB T	6-1 6-7	188 321	2/20/96 8/21/97	6 3	Boston College	Worcester, Mass.
67 Young, Landon	į	0-7	321	0/21/9/	3	Kentucky	Lexington, Ky.
Players on Active Roster: (53)							
Practice Squad: (16)							
24 Abram, Johnathan	S	6-0	205	10/25/96	5	Mississippi State	Columbia, Miss.
11 Dantzler, Cameron 77 Erving, Cameron	DB T	6-2 6-5	188 315	9/3/98 8/23/92	4 9	Mississippi State Florida State	Hammond, La. Norman Park, Ga.
68 Evans II, Mark	OL	6-4	295	10/11/99	R	Arkansas Pine Bluff	Houston, Texas
95 Heflin, Jack	DT	6-3	304	3/8/98	2	lowa	Prophetstown, III.
30 Hicks, Faion	DB	5-10	192	9/2/98	1	Wisconsin	Pembroke Pines, Fla.
89 Hudson, Tommy 86 Jacobson, Michael	TE TE	6-5 6-7	255 244	2/22/97 4/4/97	2 1	Arizona State Iowa State	San Jose, Calif. Waukee, Iowa
85 Kirklin, Jontre	WR	6-0	184	10/9/98	1	LSU	Lutcher, La.
62 Kraemer, Tommy	G	6-6	316	4/16/98	3	Notre Dame	Cincinnati, Ohio
57 Lalos, Niko	DE LB	6-5	269 225	6/25/97	2 8	Dartmouth Washington	Akron, Ohio
54 Litteton, Cory 33 Mims, Jordan	RB	6-3 6-0	205	11/18/93 6/16/99	R	Fresno State	Spring Valley, Calif. Atherton, Calif.
58 Orji, Anfernee	LB	6-2	230	10/6/00	R	Vanderbilt	Rockwall, Texas
26 Sorensen, Daniel	S	6-2	208	3/5/90	10	Brigham Young	Colton, Calif.
59 Willis, Jordan	DE	6-4	270	5/2/95	7	Kansas State	Kansas City, Mo
Reserve/Injured: (6)							
26 Benjamin, Eno 43 Connelly, Ryan	RB LB	5-9 6-2	207 234	4/13/99 10/3/95	3 4	Arizona State Wisconsin	Wylie, Texas Eden Prairie, Minn.
46 Prentice, Adam	FB	6-0	245	1/16/97	3	South Carolina	Clovis, Calif.
50 Dowell, Andrew	LB	6-1	225	11/16/96	4	Michigan State	Lakewood, Ohio
98 Turner, Payton	DE	6-6	270	1/7/99	3	Houston	Houston, Texas
59 Turner, Trai	G	6-3	320	6/14/93	9	LSU	New Orleans, La.
Practice Squad Injured: (1) 88 Davis, Shaq	WR	6-5	215	2/8/00	R	South Carolina State	Summerville, S.C.

HEAD COACH: DENNIS ALLEN. Assistants: Clancy Barone(Tight Ends), Bob Bicknell (Senior Offensive Assistant), Kodi Burns (Wide Receivers), Kevin Carberry (Assistant Offensive Line), Pete Carmichael (Offensive Coordinator), Ronald Curry (Passing Game Coordinator)/Quarterbacks), Jahri Evans (Offensive Assistant), Phil Galiano (Assistant Special Teams), Matt Giordano (Defensive Assistant), Peter Giunta (Senior Defensive Assistant), Todd Grantham (Defensive Line), Adam Gristick (Defensive Assistant), Michael Hodges (Linebackers), Doug Marrone (Offensive Line), Mike Martinez (Assistant to the Head Coach), Kevin Petry (Offensive Assistant), Darren Rizzi (Assistant Head Coach/Special Teams Coordinator), Marcus Robertson (Secondary), Joel Thomas (Running Backs), Jordan Traylor (Offensive Assistant), D.J. Williams (Offensive Assistant), Joe Woods (Defensive Coordinator), Brian Young (Pass Rush Specialist).

NEW ORLEANS SAINTS N	JM <u>ERIC</u>	AL R	OSTER	₹ (as	o <u>f</u> 1	1/7/23)						
No. Name	Pos.	Ht.	Wt.			College	H.S. Hometown	How Acquired	GP	GS	DNP	IA
0 Ugo Amadi	S	5-9	201	26	5	Oregon	Nashville, Tenn.	FA-23	9	0	0	0
1 Alontae Taylor	СВ	6-1	199	24	2	Tennessee	Manchester, Tenn.	D2-22	9	5	0	0
2 Jameis Winston 3 Jake Haener	QB QB	6-4 6-1	231 200	29 24	9 R	Florida State Fresno State	Hueytown, Ala. Danville, Calif.	UFA-20 (TB) D4b-23	3 0	0	6	0 2
4 Derek Carr	QB	6-3	215	32	10	Fresno State	Bakersfield, Calif.	FA-23	9	9	0	0
5 Lynn Bowden Jr.	WR	6-1	204	26	3	Kentucky	Warren, Ohio	FA-23	7	0	0	1
6 Marcus Maye	S	6-0	207	30	7	Florida	Melbourne, Fla.	UFA-22 (NYJ)	5	5	1	0
7 Taysom Hill 12 Chris Olave	QB WR	6-2 6-0	221 187	33 23	7 2	Brigham Young Ohio State	Pocatello, Idaho	WAI-17 (GB)	9	5 7	0	0
13 Michael Thomas	WR	6-3	212	30	8	Ohio State	San Marcos, Calif. Woodland Hills, Calif.	D1a-22 D2a-16	9	6	0	0
17 A.T. Perry	WR	6-6	205	24	R	Wake Forest	Lake Worth, Fla.	D6-23	2	0	0	7
18 Keith Kirkwood	WR	6-3	210	28	4	Temple	Neptune Township, N.J.	FA-22	7	2	0	2
19 Blake Grupe	K	5-7	156	25	R	Notre Dame	Sedalia, Mo.	FA-23	9	0	0	0
20 Pete Werner 21 Jamaal Williams	LB RB	6-3 6-0	242 224	25 28	3 7	Ohio State	Indianapolis, Ind.	D2-21	9 5	9 2	0	0
22 Rashid Shaheed	WR/RS		180	25	2	Brigham Young Weber State	Fontana, Calif. San Diego, Calif.	UFA-23 (DET) FA-22	9	6	0	0
23 Marshon Lattimore	СВ	6-0	192	27	7	Ohio State	Cleveland, Ohio	D1a-17	9	9	0	0
25 Kendre Miller	RB	6-0	220	21	R	TCU	Mount Enterprise, Texas	D3-23	7	0	0	2
27 Isaac Yiadom	CB	6-1	188	27	6	Boston College	Worcester, Mass.	FA-22	9	1	0	0
28 Lonnie Johnson Jr. 29 Paulson Adebo	CB CB	6-2 6-1	213 192	28 24	5 3	Kentucky Stanford	Gary, Ind.	UFA-23 (TEN) D3-21	7 7	0 7	0	2
31 Jordan Howden	DB	6-0	209	23	R	Minnesota	Mansfield, Texas San Diego, Calif.	D5-21 D5-23	8	3	0	1
32 Tyrann Mathieu	S	5-9	190	31	11	LSU	New Orleans, La.	UFA-22 (KC)	9	9	0	0
39 Lou Hedley	Р	6-4	220	30	R	Miami (Fla.)	Mandurah, Au.	FA-23	9	0	0	0
41 Alvin Kamara	RB	5-10	215	28	7	Tennessee	Atlanta, Ga.	D3a-17	6	6	0	0
42 Ty Summers 45 Nephi Sewell	LB LB	6-1 6-0	241 228	27 24	5 1	TCU Utah	San Antonio, Texas St. George, Utah	FA-22 FA-22	7 9	0	0	1
48 J.T. Gray	DB	6-0	202	27	6	Mississippi State	Clarksdale, Miss.	FA-22 FA-18	6	0	0	3
49 Zach Wood	LS	6-3	255	30	7	Southern Methodist	Rowlett, Texas	FA-17	9	0	0	0
51 Cesar Ruiz	C/G	6-4	316	24	4	Michigan	Camden, N.J.	D1-20	8	8	0	1
52 D'Marco Jackson 53 Zack Baun	LB LB	6'1 6-3	233 225	25 26	2	Appalachian State Wisconsin	Spartanburg, S.C. Brown Deer, Wis.	D5-22 D3a-20	9	0 5	0	0
55 Isaiah Foskey	DE	6-5	265	23	R	Notre Dame	Concord, Calif.	D3a-20 D2-23	8	0	0	1
56 Demario Davis	LB	6-2	248	34	12	Arkansas State	Brandon, Miss.	UFA-18 (NYJ)	9	9	0	0
64 Nick Saldiveri	OL	6-6	316	23	R	Old Dominion	Monroe. N.C.	D4a-23	4	0	1	4
67 Landon Young	T	6-7	321	26	3	Kentucky	Lexington, Ky.	D6-21	6	0	0	3
70 Trevor Penning 71 Ryan Ramczyk	T T	6-7 6-6	325 314	24 29	2 7	Northern Iowa Wisconsin	Mason City, Iowa Stevens Point, Wis.	D1b-22 D1b-17	9 8	5 8	0	0
71 Ryan Ramczyk 73 Max Garcia	G G	6-4	309	32	9	Florida	Norcross, Ga.	FA-23	9	2	0	0
74 James Hurst	OL	6-5	310	31	10	North Carolina	Plainfield, Ind.	FA-20	7	7	0	2
75 Andrus Peat	G/T	6-7	316	30	9	Stanford	Tempe, Ariz.	D1a-15	8	4	0	1
78 Erik McCoy	C/G	6-4	303	26	5	Texas A&M	Lufkin, Texas	D2-19	9	9	0	0
80 Jimmy Graham	TE	6-7	265	37	13	Miami (Fla.)	Goldsboro, N.C.	FA-23	7	0	0	2
83 Juwan Johnson 87 Foster Moreau	TE TE	6-4 6-4	231 250	27 26	4 5	Oregon LSU	Glassboro, N.J. New Orleans, La.	FA-20 FA-23	5 7	5 7	1	3 2
90 Bryan Bresee	DT	6-5	305	22	R	Clemson	Damascus, Md.	D1-23	9	1	0	0
91 Kyle Phillips	DE	6-4	277	26	4	Tennessee	Nashville, Tenn.	FA-23	0	0	0	8
92 Tanoh Kpassagnon	DE	6-7	289	29	7	Villanova	Ambler, Pa.	UFA-21 (KC)	9	0	0	0
93 Nathan Shepherd	DT	6-4	315	30	6	Fort Hays State	Ajax, Ontario, Canada	UFA-23 (NYJ)	9	9	0	0
94 Cameron Jordan 96 Carl Granderson	DE DE	6-4 6-5	287 261	34 26	13 5	California Wyoming	Chandler, Ariz. Sacramento, Calif.	D1a-11 FA-19	9	9 9	0	0
97 Malcolm Roach	DL	6-3	290	25	4	Texas	Baton Rouge, La.	FA-20	9	0	0	0
99 Khalen Saunders	DT	6-0	324	27	5	Western Illinois	St. Louis, Mo.	UFA-23 (KC)	9	9	0	0
Players on Active Roster: (53)												
Practice Squad: (16)								<b>-</b>	_	_	_	
11 Cameron Dantzler	DB	6-2	188	25	4	Mississippi State	Hammond, La.	FA-23	2	0	0	0
24 Johnathan Abram 26 Daniel Sorensen	S S	6-0 6-2	205 208	27 33	5 10	Mississippi State Brigham Young	Columbia, Miss. Colton, Calif.	UFA-23 (SEA) FA-23	3 2	1 0	0	0
30 Faion Hicks	S DB	6-2 5-10	192	33 25	10	Wisconsin	Pembroke Pines, Fla.	FA-23 FA-23	0	0	0	0
33 Jordan Mims	RB	6-0	205	24	R	Fresno State	Atherton, Calif.	FA-23	1	0	0	0
54 Cory Littleton	LB	6-3	225	29	8	Washington	Spring Valley, Calif	FA-23	1	0	0	0
57 Niko Lalos	DE	6-5	269	26	2	Dartmouth	Akron, Ohio	FA-23	0	0	0	0
58 Anfernee Orji 59 Jordan Willis	LB DE	6-2 6-4	230 270	23 28	R 7	Vanderbilt Kansas State	Rockwall, Texas Kansas City, Mo.	FA-23 FA-23	0	0	0	0
62 Tommy Kraemer	G	6-6	316	25	3	Notre Dame	Cincinnati, Ohio	FA-23	0	0	0	0
68 Mark Evans II	OL	6-4	295	24	R	Arkansas Pine Bluff	Houston, Texas	FA-23	0	0	0	0
77 Cameron Erving	T	6-5	315	31	9	Florida State	Norman Parl, Ga.	FA-23	1	1	0	0
85 Jontre Kirklin	WR TE	6-0 6-7	184 244	25 26	1	LSU Iowa State	Lutcher, La.	FA-23	0	0	0	0
86 Michael Jacobson 89 Tommy Hudson	TE	6- <i>7</i> 6-5	255	26	1 2	Iowa State Arizona State	Waukee, Iowa San Jose, Calif.	FA-23 FA-23	0	0	0	0
95 Jack Heflin	DT	6-3	304	25	2	lowa	Prophetstown, III.	FA-23	0	0	0	0
Reserve/Injured: (6)												
26 Eno Benjamin	RB	5-9	207	24	3	Arizona State	Wylie, Texas	WAI-22 (HOU)	0	0	0	0
43 Ryan Connelly 46 Adam Prentice	LB FB	6-2 6-0	234 245	28 26	4	Wisconsin South Carolina	Eden Prairie, Minn. Clovis, Calif.	FA-23	1 5	0 1	0	0
50 Andrew Dowell	LB LB	6-0 6-1	245	26	4	Michigan State	Clovis, Calif. Lakewood, Ohio	WAI-21 (DEN) FA-19	0	0	0	0
59 Trai Turner	G	6-3	320	30	9	LSU	New Orleans, La.	FA-23	0	0	0	0
98 Payton Turner	DE	6-6	270	24	3	Houston	Houston, Texas	D1-21	1	0	0	0
Practice Squad Injured: (1) 88 Shaq Davis	WR	6-5	215	23	R	South Carolina State	Summerville, S.C.	FA-23	0	0	0	0

HEAD COACH: DENNIS ALLEN. Assistants: Clancy Barone(Tight Ends), Bob Bicknell (Senior Offensive Assistant), Kodi Burns (Wide Receivers), Kevin Carberry (Assistant Offensive Line), Pete Carmichael (Offensive Coordinator), Ronald Curry (Passing Game Coordinator/Quarterbacks), Jahri Evans (Offensive Assistant), Phil Galiano (Assistant Special Teams), Matt Giordano (Defensive Assistant), Peter Giunta (Senior Defensive Assistant), Todd Grantham (Defensive Line), Adam Gristick (Defensive Assistant), Michael Hodges (Linebackers), Doug Marrone (Offensive Line), Mike Martinez (Assistant to the Head Coach), Kevin Petry (Offensive Assistant), Darren Rizzi (Assistant Head Coach/Special Teams Coordinator), Marcus Robertson (Secondary), Joel Thomas (Running Backs), Jordan Traylor (Offensive Assistant), D.J. Williams (Offensive Assistant), Joe Woods (Defensive Coordinator), Brian Young (Pass Rush Specialist).

NEW ORLEANS SAINTS	. EVDE	alle V	0= =	00TED ( f	WW-	(00)	
NEW ORLEANS SAINTS	Pos.		Wt.				H.C. Hamataum
No. Name 80 Jimmy Graham	Pos. TE	<b>Ht.</b> 6-7	265	Birthdate 10/24/86	Exp. 13	College Miami (Fla.)	H.S. Hometown Goldsboro, N.C.
94 Cameron Jordan	DE	6-4	287	7/10/89	13	California	Chandler, Ariz.
56 Demario Davis	LB	6-2	248	1/11/89	12	Arkansas State	Brandon, Miss.
32 Tyrann Mathieu	S	5-9	190	5/13/92	11	LSU	New Orleans, La.
4 Derek Carr	QB	6-3	215	3/28/91	10	Fresno State	Bakersfield, Calif.
74 James Hurst 73 Max Garcia	OL G	6-5 6-4	310 309	12/17/91 11/9/91	10 9	North Carolina Florida	Plainfield, Ind.
75 Max Garcia 75 Andrus Peat	G/T	6-7	316	11/4/93	9	Stanford	Norcross, Ga. Tempe, Ariz
2 Jameis Winston	QB	6-4	231	1/6/94	9	Florida State	Hueytown, Ala.
13 Michael Thomas	WR	6-3	212	3/3/93	8	Ohio State	Woodland Hills, Calif.
7 Taysom Hill	QB	6-2	221	8/23/90	7	Brigham Young	Pocatello, Idaho
41 Alvin Kamara	RB	5-10		7/25/95	7	Tennessee	Atlanta, Ga.
92 Tanoh Kpassagnon	DE	6-7	289	6/14/94 5/20/96	7 7	Villanova	Ambler, Pa.
23 Marshon Lattimore 6 Marcus Maye	CB S	6-0 6-0	192 207	3/9/93	7	Ohio State Florida	Cleveland, Ohio Melbourne, Fla.
71 Ryan Ramczyk	T	6-6	314	4/22/94	7	Wisconsin	Stevens Point, Wis.
21 Jamaal Williams	RB	6-0	224	4/3/95	7	Brigham Young	Fontana, Calif.
49 Zach Wood	LS	6-3	255	1/10/93	7	Southern Methodist	Rowlett, Texas
48 J.T. Gray	DB	6-0	202	1/18/96	6	Mississippi State	Clarksdale, Miss.
93 Nathan Shepherd	DT	6-4	315	10/9/93	6	Fort Hays State	Ajax, Ontario, Canada
27 Isaac Yiadom 0 Ugo Amadi	CB S	6-1 5-9	188 201	2/20/96 5/16/97	6 5	Boston College Oregon	Worcester, Mass. Nashville, Tenn.
96 Carl Granderson	DE	6-5	261	12/18/96	5	Wyoming	Sacramento, Calif.
78 Erik McCoy	C/G	6-4	303	8/27/97	5	Texas A&M	Lufkin, Texas
87 Foster Moreau	TE	6-4	250	5/6/97	5	LSU	New Orleans, La.
28 Lonnie Johnson Jr.	CB	6-2	213	11/4/95	5	Kentucky	Gary, Ind.
99 Khalen Saunders	DT	6-0	324	8/9/96	5	Western Illinois	St. Louis, Mo.
42 Ty Summers	LB LB	6-1 6-3	241 225	12/31/95 12/30/96	5 4	TCU	San Antonio, Texas Brown Deer, Wis.
53 Zack Baun 83 Juwan Johnson	TE	6-4	231	9/13/96	4	Wisconsin Oregon	Glassboro, N.J.
18 Keith Kirkwood	WR	6-3	210	12/26/94	4	Temple	Neptune Township, N.J.
91 Kyle Phillips	DE	6-4	277	5/5/97	4	Tennessee	Nashville, Tenn.
97 Malcolm Roach	DL	6-3	290	6/9/98	4	Texas	Baton Rouge, La.
51 Cesar Ruiz	C/G	6-4	316	6/14/99	4	Michigan	Camden, N.J.
29 Paulson Adebo	CB	6-1	192	7/3/99	3	Stanford	Mansfield, Texas
5 Lynn Bowden Jr. 20 Pete Werner	WR LB	6-1 6-3	204 242	10/14/97 6/5/98	3	Kentucky Ohio State	Warren, Ohio Indianapolis, Ind.
67 Landon Young	T	6-7	321	8/21/97	3	Kentucky	Lexington, Ky.
52 D'Marco Jackson	LB	6-1	233	7/20/98	2	Appalachian State	Spartanburg, S.C.
12 Chris Olave	WR	6-0	187	6/27/00	2	Ohio State	San Marcos, Calif.
70 Trevor Penning	T	6-7	325	5/15/99	2	Northern Iowa	Mason City, Iowa
22 Rashid Shaheed	WR/RS		180	8/31/98	2	Weber State	San Diego, Calif.
1 Alontae Taylor 45 Nephi Sewell	CB LB	6-1 6-0	199 228	12/3/98 12/19/98	2 1	Tennessee Utah	Manchester, Tenn. St. George, Utah
90 Bryan Bresee	DT	6-5	305	10/6/01	R	Clemson	Damascus, Md.
55 Isaiah Foskey	DE	6-5	265	10/30/00	R	Notre Dame	Concord, Calif.
19 Blake Grupe	K	5-7	156	11/5/98	R	Notre Dame	Sedalia, Mo.
3 Jake Haener	QB P	6-1 6-4	200	3/10/99	R	Fresno State	Danville, Calif.
39 Lou Hedley 31 Jordan Howden	DB	6-0	220 209	6/27/93 5/14/00	R R	Miami (Fla.) Minnesota	Mandurah, Au. San Diego, Calif.
25 Kendre Miller	RB	6-0	220	6/11/02	R	TCU	Mount Enterprise, Texas
17 A.T. Perry	WR	6-5	205	10/26/99	R	Wake Forest	Lake Worth, Fla.
64 Nick Saldiveri	OL	6-6	316	8/14/00	R	Old Dominion	Monroe. N.C.
Players on Active Roster: (5	3)						
	•						
Practice Squad: (16) 14 Jason Pierre-Paul	DE	6-5	270	1/1/89	14	South Florida	Deerfield Beach, Fla.
26 Daniel Sorensen	S	6-2	208	3/5/90	10	Brigham Young	Colton, Calif.
77 Cameron Erving	T	6-5	315	8/23/92	9	Florida State	Norman Park, Ga.
24 Johnathan Abram	S	6-0	205	10/25/96	5	Mississippi State	Columbia, Miss.
11 Cameron Dantzler	DB	6-2	188	9/3/98	4	Mississippi State	Hammond, La.
62 Tommy Kraemer 46 Adam Prentice	G FB	6-6 6-0	316 245	4/16/98 1/16/97	3	Notre Dame South Carolina	Cincinnati, Ohio Clovis, Calif.
95 Jack Heflin	DT	6-3	304	3/8/98	2	lowa	Prophetstown, III.
89 Tommy Hudson	TE	6-5	255	2/22/97	2	Arizona State	San Jose, Calif.
57 Niko Lalos	DE	6-5	269	6/25/97	2	Dartmouth	Akron, Ohio
30 Faion Hicks	DB		192	9/2/98	1	Wisconsin	Pembroke Pines, Fla.
86 Michael Jacobson	TE	6-7 6-0	244	4/4/97 10/9/98	1 1	Iowa State LSU	Waukee, Iowa
85 Jontre Kirklin 68 Mark Evans II	WR OL	6-0 6-4	184 295	10/11/99	R	Arkansas Pine Bluff	Lutcher, La. Houston, Texas
33 Jordan Mims	RB	6-0	205	6/16/99	R	Fresno State	Atherton, Calif.
58 Anfernee Orji	LB	6-2	230	10/6/00	R	Vanderbilt	Rockwall, Texas
Reserve/Injured: (5)							
59 Trai Turner	G	6-3	320	6/14/93	9	LSU	New Orleans, La.
43 Ryan Connelly	LB	6-2	234	10/3/95	4	Wisconsin	Eden Prairie, Minn.
50 Andrew Dowell	LB	6-1	225	11/16/96	4	Michigan State	Lakewood, Ohio
26 Eno Benjamin 98 Payton Turner	RB DE	5-9 6-6	207 270	4/13/99 1/7/99	3	Arizona State Houston	Wylie, Texas Houston, Texas
-		5.0		.,.,00	J		
Practice Squad Injured: (1) 88 Shaq Davis	WR	6-5	215	2/8/00	R	South Carolina State	Summerville, S.C.
OU SHAY DAVIS	VVIK	0-0	210	2/0/00	K	South Carolina State	Guillinerville, S.C.

HEAD COACH: DENNIS ALLEN. Assistants: Clancy Barone(Tight Ends), Bob Bicknell (Senior Offensive Assistant), Kodi Burns (Wide Receivers), Kevin Carberry (Assistant Offensive Line), Pete Carmichael (Offensive Coordinator), Ronald Curry (Passing Game Coordinator/Quarterbacks), Jahri Evans (Offensive Assistant), Phil Galiano (Assistant Special Teams), Matt Giordano (Defensive Assistant), Peter Giunta (Senior Defensive Assistant), Todd Grantham (Defensive Line), Adam Gristick (Defensive Assistant), Michael Hodges (Linebackers), Doug Marrone (Offensive Line), Mike Martinez (Assistant to the Head Coach), Kevin Petry (Offensive Assistant), Darren Rizzi (Assistant Head Coach/Special Teams Coordinator), Marcus Robertson (Secondary), Joel Thomas (Running Backs), Jordan Traylor (Offensive Assistant), D.J. Williams (Offensive Assistant), Joe Woods (Defensive Coordinator), Brian Young (Pass Rush Specialist).

NEW ORLEANS SAINTS A	GE ROS	TER (as	of '	11/17/2	3)			
No. Name	Pos.	Ht.	Wt.			College	H.S. Hometown	How Acquired
80 Jimmy Graham	TE	6-7	265		13	Miami (Fla.)	Goldsboro, N.C.	FA-23
56 Demario Davis	LB	6-2	248		2	Arkansas State	Brandon, Miss.	UFA-18 (NYJ)
94 Cameron Jordan 7 Taysom Hill	DE QB	6-4 6-2	287 221		13 7	California Brigham Young	Chandler, Ariz. Pocatello, Idaho	D1a-11 WAI-17 (GB)
4 Derek Carr	QB	6-3	215		, 10	Fresno State	Bakersfield, Calif.	FA-23
73 Max Garcia	Ğ	6-4	309		9	Florida	Norcross, Ga.	FA-23
74 James Hurst	OL	6-5	310	31 1	0	North Carolina	Plainfield, Ind.	FA-20
32 Tyrann Mathieu	S	5-9			1	LSU	New Orleans, La.	UFA-22 (KC)
49 Zach Wood	LS	6-3	255		7	Southern Methodist	Rowlett, Texas	FA-17
13 Michael Thomas	WR	6-3	212		8	Ohio State	Woodland Hills, Calif.	D2a-16
6 Marcus Maye	S P	6-0 6-4	207 220		7 R	Florida	Melbourne, Fla.	UFA-22 (NYJ)
39 Lou Hedley 93 Nathan Shepherd	DT	6-4	315		6	Miami (Fla.) Fort Hays State	Mandurah, Au. Ajax, Ontario, Canada	FA-23 UFA-23 (NYJ)
75 Andrus Peat	G/T	6-7	316		9	Stanford	Tempe, Ariz	D1a-15
2 Jameis Winston	QB	6-4	231		9	Florida State	Hueytown, Ala.	UFA-20 (TB)
71 Ryan Ramczyk	T	6-6	314		7	Wisconsin	Stevens Point, Wis.	D1b-17
92 Tanoh Kpassagnon	DE	6-7	289	29	7	Villanova	Ambler, Pa.	UFA-21 (KC)
18 Keith Kirkwood	WR	6-3	210	28	4	Temple	Neptune Township, N.J.	FA-22
21 Jamaal Williams	RB	6-0	224		7	Brigham Young	Fontana, Calif.	UFA-23 (DET)
41 Alvin Kamara	RB	5-10	215		7	Tennessee	Atlanta, Ga.	D3a-17
28 Lonnie Johnson Jr.	СВ	6-2	213		5	Kentucky	Gary, Ind.	UFA-23 (TEN)
42 Ty Summers	LB	6-1	241		5	TCU	San Antonio, Texas	FA-22
48 J.T. Gray	DB	6-0			6	Mississippi State	Clarksdale, Miss.	FA-18
27 Isaac Yiadom	CB CB	6-1 6-0	188		6 7	Boston College	Worcester, Mass.	FA-22 D1a-17
23 Marshon Lattimore 99 Khalen Saunders	CB DT	6-0 6-0	192 324		7 5	Ohio State Western Illinois	Cleveland, Ohio St. Louis, Mo.	D1a-17 UFA-23 (KC)
83 Juwan Johnson	TE	6-4	231		อ 4	Oregon	St. Louis, Mo. Glassboro, N.J.	FA-20
96 Carl Granderson	DE	6-5	261		5	Wyoming	Sacramento, Calif.	FA-19
53 Zack Baun	LB	6-3			4	Wisconsin	Brown Deer, Wis.	D3a-20
91 Kyle Phillips	DE	6-4	277	26	4	Tennessee	Nashville, Tenn.	FA-23
87 Foster Moreau	TE	6-4	250	26	5	LSU	New Orleans, La.	FA-23
0 Ugo Amadi	S	5-9	201	26	5	Oregon	Nashville, Tenn.	FA-23
67 Landon Young	T	6-7	321	26	3	Kentucky	Lexington, Ky.	D6-21
78 Erik McCoy	C/G	6-4	303		5	Texas A&M	Lufkin, Texas	D2-19
5 Lynn Bowden Jr.	WR	6-1			3	Kentucky	Warren, Ohio	FA-23
20 Pete Werner	LB	6-3	242		3	Ohio State	Indianapolis, Ind.	D2-21
97 Malcolm Roach	DL	6-3	290		4	Texas	Baton Rouge, La.	FA-20
52 D'Marco Jackson 22 Rashid Shaheed	LB WR/RS	6-1	233 180		2	Appalachian State Weber State	Spartanburg, S.C. San Diego, Calif.	D5-22 FA-22
19 Blake Grupe	K	5-7	156		R	Notre Dame	Sedalia, Mo.	FA-22 FA-23
1 Alontae Taylor	CB	6-1	199		2	Tennessee	Manchester, Tenn.	D2-22
45 Nephi Sewell	LB	6-0	228		1	Utah	St. George, Utah	FA-22
3 Jake Haener	QB	6-1	200	24	R	Fresno State	Danville, Calif.	D4b-23
70 Trevor Penning	T	6-7	325	24	2	Northern Iowa	Mason City, Iowa	D1b-22
51 Cesar Ruiz	C/G	6-4	316	24	4	Michigan	Camden, N.J.	D1-20
29 Paulson Adebo	CB	6-1	192		3	Stanford	Mansfield, Texas	D3-21
17 A.T. Perry	WR	6-6	205		R	Wake Forest	Lake Worth, Fla.	D6-23
31 Jordan Howden	DB	6-0	209		R	Minnesota	San Diego, Calif.	D5-23
12 Chris Olave	WR	6-0	187 316		2 R	Ohio State	San Marcos, Calif.	D1a-22
64 Nick Saldiveri 55 Isaiah Foskey	OL DE	6-6 6-5	265		r R	Old Dominion Notre Dame	Monroe. N.C. Concord, Calif.	D4a-23 D2-23
90 Bryan Bresee	DT	6-5	305		R	Clemson	Damascus, Md.	D1-23
25 Kendre Miller	RB	6-0	220		R	TCU	Mount Enterprise, Texas	D3-23
Players on Active Roster: (53)							·	
Practice Squad: (16)								
14 Jason Pierre-Paul	DE	6-5	270	34 1	4	South Florida	Deerfield Beach, Fla.	FA-23
26 Daniel Sorensen	S	6-2	208		0	Brigham Young	Colton, Calif.	FA-23 FA-23
77 Cameron Erving	T	6-5	315		9	Florida State	Norman Parl, Ga.	FA-23 FA-23
24 Johnathan Abram	s	6-0	205		5	Mississippi State	Columbia, Miss.	UFA-23 (SEA)
46 Adam Prentice	FB	6-0	245	26	3	South Carolina	Clovis, Calif.	WAI-21 (DEN)
89 Tommy Hudson	TE	6-5	255		2	Arizona State	San Jose, Calif.	FA-23
86 Michael Jacobson	TE	6-7	244	26	1	Iowa State	Waukee, Iowa	FA-23
57 Niko Lalos	DE	6-5	269		2	Dartmouth	Akron, Ohio	FA-23
95 Jack Heflin	DT	6-3	304		2	Iowa	Prophetstown, III.	FA-23
62 Tommy Kraemer	G	6-6	316		3	Notre Dame	Cincinnati, Ohio	FA-23
30 Faion Hicks	DB	5-10	192		1	Wisconsin	Pembroke Pines, Fla.	FA-23
11 Cameron Dantzler 85 Jontre Kirklin	DB WR	6-2 6-0	188 184		4 1	Mississippi State LSU	Hammond, La.	FA-23
33 Jordan Mims	WK RB	6-0 6-0	184 205		1 R	Fresno State	Lutcher, La. Atherton, Calif.	FA-23 FA-23
68 Mark Evans II	OL	6-4	295		R	Arkansas Pine Bluff	Houston, Texas	FA-23 FA-23
58 Anfernee Orji	LB	6-2	230		R	Vanderbilt	Rockwall, Texas	FA-23
Reserve/Injured: (5)	0		000	20	^	1011	No. Oderes	EA 00
59 Trai Turner	G	6-3	320		9	LSU	New Orleans, La.	FA-23
43 Ryan Connelly	LB	6-2	234		4	Wisconsin	Eden Prairie, Minn.	FA-23
50 Andrew Dowell	LB	6-1	225		4	Michigan State	Lakewood, Ohio	FA-19
98 Payton Turner	DE	6-6	270		3	Houston Arizona State	Houston, Texas Wylie, Texas	D1-21
26 Eno Benjamin	RB	5-9	207	24	3	Arizona State	vvylle, rexas	WAI-22 (HOU)
Practice Squad Injured: (1) 88 Shaq Davis	WR	6-5	215	23	R	South Carolina State	Summerville, S.C.	FA-23

HEAD COACH: DENNIS ALLEN. Assistants: Clancy Barone(Tight Ends), Bob Bicknell (Senior Offensive Assistant), Kodi Burns (Wide Receivers) Carberry (Assistant Offensive Line), Pete Carmichael (Offensive Coordinator), Ronald Curry (Passing Game Coordinator/Quarterbacks), Jahri Evan (Offensive Assistant), Phil Galiano (Assistant Special Teams), Matt Giordano (Defensive Assistant), Peter Giunta (Senior Defensive Assistant), Tod Grantham (Defensive Line), Adam Gristick (Defensive Assistant), Michael Hodges (Linebackers), Doug Marrone (Offensive Line), Mike Martinez (Athe Head Coach), Kevin Petry (Offensive Assistant), Darren Rizzi (Assistant Head Coach/Special Teams Coordinator), Marcus Robertson (Seconda Thomas (Running Backs), Jordan Traylor (Offensive Assistant), D.J. Williams (Offensive Assistant), Joe Woods (Defensive Coordinator), Brian Yor Rush Specialist).

# New Orleans Saints Unofficial Depth Chart (as of 11/7/23)

## **OFFENSE**

WR	13 Michael Thomas	17 <u>A.T. Perry</u>		
LT	75 Andrus Peat	70 Trevor Penning	67 Landon Young	
LG	74 James Hurst	64 <u>Nick Saldiveri</u>		
С	78 Erik McCoy	73 Max Garcia		
RG	51 Cesar Ruiz	64 <u>Nick Saldiveri</u>		
RT	71 Ryan Ramczyk	67 Landon Young		
TE	83 Juwan Johnson	87 Foster Moreau	80 Jimmy Graham	
WR	12 Chris Olave	18 Keith Kirkwood		
QB	4 Derek Carr	2 Jameis Winston	7 Taysom Hill	3 <u>Jake Haener</u>
WR	22 Rashid Shaheed	5 Lynn Bowden Jr.		
RB	41 Alvin Kamara	21 Jamaal Williams	25 <u>Kendre Miller</u>	
DEFENSE				
RDE	96 Carl Granderson	55 <u>Isaiah Foskey</u>	91 Kyle Phillips	
DT	99 Khalen Saunders	97 Malcolm Roach		
DT	93 Nathan Shepherd	90 <u>Bryan Bresee</u>		
LDE	94 Cameron Jordan	92 Tanoh Kpassagnon		
WILL	20 Pete Werner	45 Nephi Sewell		
MLB	56 Demario Davis	52 D'Marco Jackson		
SAM	53 Zack Baun	42 Ty Summers		
LCB	29 Paulson Adebo	27 Isaac Yiadom		
SS	6 Marcus Maye	31 <u>Jordan Howden</u>	48 J.T. Gray	
FS	32 Tyrann Mathieu	28 Lonnie Johnson Jr.	0 Ugo Amadi	
RCB	23 Marshon Lattimore	1 Alontae Taylor		

## **SPECIAL TEAMS**

Р	39 Lou Hedley
K	19 <u>Blake Grupe</u>
KO	19 <u>Blake Grupe</u>
LS	49 Zach Wood
Н	39 Lou Hedley
PR	22 Rashid Shaheed
KR	22 Rashid Shaheed

```
NEW ORLEANS SAINTS / WEEK 10 / THROUGH SUNDAY, NOVEMBER 12, 2023
WON 5, LOST 5
                                             * RUSHING
                                                                       No. Yds
                                                                                 Avg Long TD
                                      70,024 Kamara
                                                                      104
                                                                           388
                                                                                 3.7
09/10 W 16-15
                                                                                      17
                                                                                            2
                 Tennessee
                                      72,709 Hill
09/18 W 20-17
                 at Carolina
                                                                       50
                                                                           261
                                                                                  5.2
                                                                                       2.0 \pm
                                                                                            3
                 at Green Bay
09/24 L 17-18
                                      78,043 Williams
                                                                       45
                                                                           131
                                                                                  2.9
                                                                                      11
                                      70,003 Miller
10/01 L 9-26
                Tampa Bay
                                                                       28
                                                                            83
                                                                                 3.0
                                                                                            0
                                                                                      10
                                                                                 3.3
10/08 W 34- 0
                 at New England
                                      64,628 Jones
                                                       TM
                                                                       21
                                                                            70
                                                                                       19
                                                                                            2
10/15 L 13-20
                at Houston
                                      71,810 Carr
                                                                       19
                                                                             33
                                                                                 1.7
                                                                                      10
                                                                                            0
                                      70,009 Shaheed
                                                                        6
10/19 L 24-31
                 Jacksonville
                                                                             33
                                                                                 5.5
                                                                                       12
                                                                                            \cap
10/29 W 38-27
                 at Indianapolis
                                      65,427 Prentice
                                                                        1
                                                                             5
                                                                                  5.0
                                                                                      5
                                                                                            0
11/05 W 24-17
                                     70,006 Winston
                                                                                 -1.3
                                                                        3
                                                                             -4
                                                                                      -1
                Chicago
                                                                                            0
                                                                                      20t
11/12 L 19-27
                 at Minnesota
                                     66,933 TEAM
                                                                      277 1000
                                                                                 3.6
                                                                                            7
11/26
                 at Atlanta
                                             OPPONENTS
                                                                      264 1136
                                                                                 4.3
                                                                                      42
                                                                                            6
12/03
                                             * RECEIVING
                 Detroit
                                                                       No. Yds
                                                                                 Avg Long
                                                                                          TD
12/10
                 Carolina
                                             Olave
                                                                       56
                                                                            657
                                                                                11.7
                                                                                      45
                                                                                            3
12/17
                                                                       50
                                                                           305
                                                                                 6.1
                                                                                       25
                                                                                            1
                 N.Y. Giants
                                             Kamara
12/21
                 at L.A. Rams
                                             Thomas
                                                                       39
                                                                           448
                                                                                 11.5
                                                                                       31
                 at Tampa Bay
12/31
                                                                       31
                                                                            525
                                                                                      58t
                                             Shaheed
                                                                                16.9
                                                                       22
                                                                           159
01/07
                 Atlanta
                                             Hill
                                                                                 7.2
                                                                                      19
                                                                                            1
                      N.O.
                                             J. Johnson
                                                                       14
                                                                            97
                                                                                 6.9
                                                                                       27
                                                                                            1
                                 Opp.
                          193
                                    179
TOTAL FIRST DOWNS
                                             Moreau
                                                                       11
                                                                            115
                                                                                10.5
                                                                                       23
                          64
                                      56
 Rushing
                                             Miller
                                                                        9
                                                                           111
                                                                                      33
                                                                                            0
                                                                                12.3
  Passing
                          113
                                      99
                                             Williams
                                                                        6
                                                                            2.4
                                                                                 4.0
                                                                                       8
                                                                                            0
                          16
                                      24
                                             Jones
                                                                        4
                                                                            21
                                                                                  5.3
                                                                                            0
  Penalty
                                                         TM
                                                                                      10
                                                                                      23
                                  48/138
  3rd Down: Made/Att
                       54/148
                                             Perry
                                                                        2
                                                                            38
                                                                                19.0
                                                                                            1
                           36.5
                                     34.8
                                                                            12
                                                                                12.0
  3rd Down Pct.
                                             Bowden
                                                                        1
                                                                                      12
                                                                                            0
  4th Down: Made/Att
                         8/14
                                    5/10
                                                                             8
                                             Graham
                                                                        1
                                                                                 8.0
                                                                                       8+
                                                                                            1
                                                                             5
                                                                                       5
  4th Down Pct.
                         57.1
                                     50.0
                                             Prentice
                                                                        1
                                                                                 5.0
                                                                                            \cap
                        31:08
                                   28:52
POSSESSION AVG.
                                             Kirkwood
                                                                        1
                                                                             1
                                                                                 1.0
                                                                                        1
                                                                                            0
TOTAL NET YARDS
                        3374
                                   3127
                                             TEAM
                                                                      248 2526
                                                                                       58t 13
                                                                                10.2
                                             OPPONENTS
  Avg. Per Game
                         337.4
                                     312.7
                                                                      198 2105
                                                                                10.6 46
                                                                                           13
 Total Plays
                         683
                                    619
                                             * INTERCEPTIONS
                                                                      No. Yds
                                                                                Avg
                                                                                     Long TD
                                     5.1
                          4.9
                                                                                       27
  Avg. Per Plav
                                             Adebo
                                                                       4
                                                                           32
                                                                                8.0
                                                                                            0
NET YARDS RUSHING
                        1000
                                    1136
                                             Mave
                                                                       2
                                                                            5
                                                                                2.5
                                                                                       5
  Avg. Per Game
                         100.0
                                     113.6
                                             Mathieu
                                                                       1
                                                                            27
                                                                               27.0
                                                                                       27t
                                                                                            1
                          277
  Total Rushes
                                     264
                                             Baun
                                                                       1
                                                                            10
                                                                               10.0
                                                                                       10
                                                                                            \cap
                                             L. Johnson
NET YARDS PASSING
                        2374
                                    1991
                                                                                0.0
                                                                                       0
                         237.4
                                    199.1
  Avg. Per Game
                                             Lattimore
                                                                       1
                                                                            0
                                                                                0.0
                                                                                       Ω
                                                                                            0
  Sacked/Yards Lost
                       24/152
                                  18/114
                                             Werner
                                                                       1
                                                                            0
                                                                                0.0
                                                                                       0
                                                                                            0
  Gross Yards
                        2526
                                   2105
                                             Yiadom
                                                                       1
                                                                                0.0
                                                                                       0
                      382/248
                                 337/198
  Att./Completions
                                             TEAM
                                                                      12
                                                                           74
                                                                                6.2
                                                                                       2.7 \pm
                                                                                            1
                                 58.8
                      64.9
  Completion Pct.
                                             OPPONENTS
                                                                       7
                                                                           53
                                                                                7.6
                                                                                       24t
                                                                                            1
  Had Intercepted
                           7
                                      12
                                             * PUNTING
                                                                No. Yds Avg Net TB In Lg B
                       49/43.0
                                  47/45.0
                                             Hedley
                                                                49 2109 43.0 39.9 3 21 62 0
PUNTS/AVERAGE
                                  47/39.2
                       49/39.9
                                                                49 2109 43.0 39.9
NET PUNTING AVG.
                                             TEAM
                                                                                   3 21 62
                                                                47 2114 45.0 39.2 1 22 63 0
PENALTIES/YARDS
                       64/592
                                  66/498
                                             OPPONENTS
                          8/5
                                    9/6
                                             * PUNT RETURNS
FUMBLES/BALL LOST
                                                                    Ret FC Yds Avg Long TD
TOUCHDOWNS
                           22
                                     20
                                             Shaheed
                                                                     17 20
                                                                            253
                                                                                 14.9 76t 1
                            7
                                                                     17 20 253 14.9 76t 1
                                             TEAM
 Rushing
                                      6
                           13
                                      13
                                             OPPONENTS
                                                                     18 17
                                                                             92
                                                                                 5.1 14 0
  Passing
                           2
                                      1
                                             * KICKOFF RETURNS
                                                                      No. Yds
                                                                                Avg Long
                                                                                          TП
 Returns
* SCORE BY PERIODS
                                                                      16 343
                                     OT PTS Shaheed
                      01
                          02 03
                                 04
                                                                               21.4
                                                                                      28
                                                                      16 343 21.4
                          57
                             47
                                  60 0 214 TEAM
                      50
                                                                                       28
                      40
                          78
                             19
                                      0 198 OPPONENTS
                                                                          84
OPPONENTS
                                  61
                                                                       4
                                                                               21.0
                                                                                      24
                                                                                           0
                                  FG S PTS * FIELD GOALS
                                                                1-19 20-29 30-39 40-49 50+
* SCORING
               TD-Ru-Pa-Rt K-PAT
                                         76 Grupe
                         0 19/19 19/24 0
                                                                0/0 6/7 4/4 5/7 4/6
               0 0 0
Grupe
               4
                                                                     6/ 7
                                                                0/ 0 6/ 7 4/ 4 5/ 7 4/ 6
0/ 0 6/ 6 5/ 5 4/ 6 4/ 5
Hill
                                       0
                                          24 TEAM
                   3
                         0
                      1
Kamara
                3
                   2
                      1
                         0
                                       0
                                          24 OPPONENTS
Shaheed
                   0 3
                                          24 Grupe: (26G, 33G, 52G) (28G, 23G) (25G, 46N) (37G, 32G,
                         1
                                          18 44G) (54G,53G) (52N,48G,45G,29N) (51N,23G,35G,42G)
                3 0
                      3
                         0
Olave
                                       0
Jones TM
                2
                   2
                      0
                         0
                                       0
                                          12 (27G) (55G, 47N) (48G)
                                          6 OPP: (50G,27G,31G,45G,29G)(52G,54G,36G)(38G)
                1
                   0 1
                         0
                                      0
Graham
               1
J. Johnson
                   0 1
                         0
                                       0
                                           6 (51G, 28G) (48N) (24G, 22G) (43G) (20G, 42G) (40N, 31G)
                                             (40G,33G,54N)
Mathieu
                1
                   0
                     0
                         1
                                       0
                                           6
                  0 1
                         0
                                       Ω
                1
Moreau
                1 0 1
                         0
                                       Λ
                                           6
Perry
               1
22
Thomas
                  0
                      1
                         0
                                       0
                                           6
                  7 13
                         2 19/19 19/24 0 214
TEAM
OPPONENTS
              20 6 13 1 17/17 19/22 0 198
2-Pt Conv: Kamara 3, TM 3-3, OPP 2-3
SACKS: Granderson 5.5, D. Davis 4, Jordan 2,
Shepherd 2, Bresee 1.5, Maye 1, Taylor 1,
Kpassagnon 0.5, Werner 0.5, TM 18, \overline{\text{OPP}} 24
FUM/LOST: Carr 4/2, Baun 1/1, Prentice 1/1,
Shaheed 1/1, Williams 1/0
                                                          TD% Int Int% Long Sack/Lost Rating
* PASSING
                          Att Cmp Yds Cmp% Yds/Att TD
                                                                        58t
Carr
                          334
                               220 2231
                                        65.9 6.68 10
                                                          3.0 4
                                                                   1.2
                                                                             21/ 136
                                                                                        89.8
Winston
                                         54.8 5.31
                                23
                                   223
                                                     2
                                                          4.8
                                                               3
                                                                   7.1
                                                                        2.8
                                                                              2/ 13
                                                                                        56.0
                           42
                                                         16.7 0
3.4 7
                                    72
                                        83.3 12.00
                                                                              1/
Hill
                           6
                                 5
                                                     1
                                                                   0.0
                                                                        44
                                                                                  .3
                                                                                       156.3
                          382
                               248 2526
                                               6.61
                                                                        58t
                                                                              24/ 152
TEAM
                                         64.9
                                                     13
                                                                   1.8
                                                                                        87.4
                                                                             18/ 114
OPPONENTS
                               198 2105
                                        58.8 6.25 13
                                                          3.9 12
                          337
                                                                   3.6
                                                                        46
                                                                                        75.1
```

## **New Orleans Saints 2023 Defensive Stats**

				Regular	Defens	ive Pl	ays						Spec	cial Te	eams		N	/liscella	aneou	IS
Name	TKL	AST	TOT	SACK	YDS	TFL	QH	IN	PD	FF	FR	TKL	AST	FF	FR	BL	TKL	AST	FF	FR
Davis, Demario	45	28	73	4	26	6	8	0	3	1	0	0	0	0	0	0	0	0	0	0
Werner, Pete	36	23	59	0.5	4	1	1	1	1	0	1	0	0	0	0	0	0	0	0	0
Lattimore, Marshon	39	9	48	0	0	2	0	1	8	0	0	0	0	0	0	0	0	0	0	0
Granderson, Carl	26	18	44	5.5	38	10	14	0	0	1	1	0	0	0	0	0	0	0	0	0
Mathieu, Tyrann	29	15	44	0	0	0	0	1	4	0	0	0	0	0	0	0	0	0	0	0
Taylor, Alontae	35	8	43	1	14	5	1	0	10	0	0	0	0	0	0	0	0	0	0	0
Adebo, Paulson	27	9	36	0	0	0	0	4	13	2	2	0	0	0	0	0	0	0	0	0
Jordan, Cameron	15	18	33	2	8	2	6	0	3	0	1	0	0	0	0	0	0	0	0	0
Roach, Malcolm	11	19	30	0	0	3	1	0	2	0	0	0	0	0	0	0	0	0	0	0
Maye, Marcus	22	7	29	1	0	1	0	2	2	0	0	0	0	0	0	0	0	0	0	0
Saunders, Khalen	13	16	29	0	0	1	2	0	0	0	0	0	0	0	0	0	0	0	0	0
Shepherd, Nathan	11	14	25	2	9	2	4	0	0	0	0	0	0	0	0	0	0	0	0	0
Baun, Zack	9	7	16	0	0	0	0	1	1	0	0	0	0	0	0	0	0	0	0	0
Howden, Jordan	7	9	16	0	0	0	0	0	3	0	0	0	0	0	0	0	0	0	0	0
Yiadom, Isaac	9	5	14	0	0	0	0	1	7	0	0	4	0	0	0	0	0	0	0	0
Bresee, Bryan	8	5	13	1.5	11	4	4	0	5	0	0	0	0	0	0	0	0	0	0	0
Foskey, Isaiah	4	4	8	0	0	0	0	0	1	0	0	0	0	0	0	0	0	0	0	0
Abram, Johnathan	3	5	8	0	0	0	0	0	0	0	0	0	0	0	0	0	0	0	0	0
Kpassagnon, Tanoh	3	4	7	0.5	4	0	5	0	1	0	0	0	0	0	0	0	0	0	0	0
Johnson Jr., Lonnie	1	1	2	0	0	0	0	1	2	0	0	2	0	0	1	0	0	0	0	0
Amadi, Ugo	1	0	1	0	0	0	0	0	2	0	0	0	0	0	0	0	0	0	0	0
Sewell, Nephi	1	0	1	0	0	0	0	0	0	0	0	4	1	0	0	0	0	0	0	0
Phillips, Kyle	0	1	1	0	0	0	0	0	0	0	0	0	0	0	0	0	0	0	0	0
Turner, Payton	0	1	1	0	0	0	0	0	0	0	0	0	0	0	0	0	0	0	0	0
Gray, J.T.	0	1	1	0	0	0	0	0	0	0	0	3	1	0	0	0	0	0	0	0
Hill, Taysom	0	0	0	0	0	0	0	0	0	0	0	1	0	0	0	0	0	0	0	0
Jackson, D'Marco	0	0	0	0	0	0	0	0	0	0	0	2	4	0	0	0	0	0	0	0
Wood, Zach	0	0	0	0	0	0	0	0	0	0	0	0	2	0	0	0	0	0	0	0
Summers, Ty	0	0	0	0	0	0	0	0	0	0	0	1	0	0	0	0	0	0	0	0
Mims, Jordan	0	0	0	0	0	0	0	0	0	0	0	0	1	0	0	0	0	0	0	0
Prentice, Adam	0	0	0	0	0	0	0	0	0	0	0	0	1	0	0	0	0	0	0	0
Johnson, Juwan	0	0	0	0	0	0	0	0	0	0	0	0	0	0	0	0	1	0	0	0
Erving, Cameron	0	0	0	0	0	0	0	0	0	0	0	0	0	0	0	0	0	0	0	1
Jones Jr., Tony	0	0	0	0	0	0	0	0	0	0	0	0	0	0	0	0	1	0	0	0
Olave, Chris	0	0	0	0	0	0	0	0	0	0	0	0	0	0	0	0	1	0	0	0
Perry, A.T.	0	0	0	0	0	0	0	0	0	0	0	0	0	0	0	0	1	0	0	0
Ruiz, Cesar	0	0	0	0	0	0	0	0	0	0	0	0	0	0	0	0	0	0	0	1
Thomas, Michael	0	0	0	0	0	0	0	0	0	0	0	0	0	0	0	0	1	0	0	0
Williams, Jamaal	0	0	0	0	0	0	0	0	0	0	0	0	0	0	0	0	0	0	0	1
Totals	355	227	582	18	114	37	46	12	68	4	5	17	10	0	1	0	5	0	0	3

Defense: TKL: tackle, AST: assist, TOT: total, INT: interception, PD: pass defense, FF: forced fumble, FR: fumble recovery

Special Teams: BL: kicks blocked.

			20	23 N	ew C	rlear	ıs Sa	ints	Gan	ne Pa	rtic	ipati	on					
	9/10	9/18	9/24	10/1	10/8	10/15	10/19	10/29	11/5	11/12	11/26	12/3	12/10	12/17	12/21	12/31	TBD	Regular Season
Name	TEN	@CAR	@GB	TB	@NE	@HOU	JAX	@IND	CHI	@MIN	@ATL	DET	CAR	NYG	@LAR	@TB	ATL	GP-GS-DNP-IA
Abram, Johnathan	PS	PS	PL	ST	PL	PS	PS	PS	PS	PS								3-1-0-0
Adebo, Paulson	ST	ST	IA	IA	ST	ST	ST	ST	ST	ST								8-8-0-2
Amadi, Ugo	PL	PL	PL PL	PL	PL PL	PL	PL	PL	PL	PL								10-0-0-0
Baun, Zack Benjamin, Eno	ST	ST IR	IR	ST	IR	ST IR	PL IR	PL IR	ST IR	PL IR								10-5-0-0 0-0-0-0
Bowden Jr., Lynn	PS	IA	PL	PL	PL	PL	PL	PL	PL	PL								8-0-0-1
Bresee, Bryan	PL	PL	PL	PL	PL	PL	PL	PL	PL	PL								10-0-0-0
Carr, Derek	ST	ST	ST	ST	ST	ST	ST	ST	ST	ST								10-10-0-0
Connelly, Ryan	PL	IR	IR	IR	IR	IR	IR	PS	PS	PS								1-0-0-0
Dantzler, Cameron	XXX	XXX	PL	PL	PS	PS	PS	PS	PS	PS								2-0-0-0
Davis, Demario	ST	ST	ST	ST	ST	ST	ST	ST	ST	ST								10-10-0-0
Davis, Shaq	PS IR	PS IR	PS IR	PS IR	PS IR	IR IR	IR IR	IR IR	IR IR	IR IR								0-0-0-0
Dowell, Andrew Erving, Cameron	XXX	XXX	XXX	XXX	PS	PS	ST	PS	PS	PS								0-0-0-0 1-1-0-0
Evans II, Mark	XXX	XXX	XXX	PS	PS	PS	PS	PS	PS	PS								0-0-0-0
Foskey, Isaiah	IA	PL	PL	PL	PL	PL	PL	PL	PL	IA								8-0-0-2
Garcia, Max	PL	PL	PL	PL	PL	ST	ST	ST	PL	PL								10-3-0-0
Graham, Jimmy	PL	PL	PL	ST	PL	PL	PL	IA	IA	IA								7-1-0-3
Granderson, Carl	ST	ST	ST	ST	ST	ST	ST	ST	ST	ST								10-10-0-0
Gray, J.T.	IA	PL	PL	PL	PL	IA	IA	PL	PL	PL								7-0-0-3
Grupe, Blake	PL	PL	PL	PL	PL	PL	PL	PL	PL	PL	$\vdash \vdash$				<u> </u>			10-0-0-0
Haener, Jake Hedley, Lou	SUSP	SUSP	SUSP	SUSP	SUSP	SUSP	RE PL	IA PL	IA PL	IA PL	$\vdash$		-		<del>                                     </del>		-	0-0-0-3 10-0-0-0
Heflin, Jack	PS	PS	PS	PS	PS	PS	PS	PS	PS	PS					<b>-</b>			0-0-0-0
Hicks, Faion	XXX	PS	PS	PS	PS	PS	PS	PS	PS	PS					l			0-0-0-0
Hill, Taysom	PL	ST	PL	ST	PL	ST	ST	ST	PL	ST								10-6-0-0
Holtz, J.P.	XXX	XXX	XXX	XXX	XXX	PL	PS	XXX	XXX	XXX								1-0-0-0
Howden, Jordan	PL	PL	ST	IA	ST	PL	PL	ST	PL	PL								9-3-0-1
Hudson, Tommy	PS	PS	PS	PS	PS	PS	PS	PS	PS	PS							I	0-0-0-0
Hurst, James	ST	ST	ST	ST	ST	ST	IA	IA	ST	ST								8-8-0-2
Jackson, D'Marco Jacobson, Michael	PL XXX	PL PS	PL PS	PL PS	PL PS	PL PS	PL PS	PL PS	PL PS	PL PS								10-0-0-0 0-0-0-0
Johnson Jr., Lonnie	PL	PL	PL	PL	IA	IA	PL	PL	PL	PL								8-0-0-2
Johnson, Anthony	PS	PS	PS	PS	PS	XXX	XXX	XXX	XXX	XXX								0-0-0-0
Johnson, Juwan	ST	ST	ST	DNP	IA	IA	IA	ST	ST	ST								6-6-1-3
Jones Jr., Tony	PL	PL	ST	PL	XXX	XXX	XXX	XXX	XXX	XXX								4-1-0-0
Jordan, Cameron	ST	ST	ST	ST	ST	ST	ST	ST	ST	ST								10-10-0-0
Kamara, Alvin	SUSP	SUSP	SUSP	ST	ST	ST	ST	ST	ST	ST								7-7-0-0
Kirklin, Jontre	PS PL	XXX PL	XXX	XXX	XXX PL	PS PL	PS PL	PS IA	PS IA	PS XXX								0-0-0-0 7-2-0-2
Kirkwood, Keith Kpassagnon, Tanoh	PL	PL	ST PL	ST PL	PL	PL	PL	PL	PL	PL								10-0-0-0
Kraemer, Tommy	PS	PS	PS	PS	PL	PS	PL	PS	PS	PS								2-0-0-0
Lalos, Niko	PS	PS	PS	PS	PS	PS	PS	PS	PS	PS								0-0-0-0
Lattimore, Marshon	ST	ST	ST	ST	ST	ST	ST	ST	ST	ST								10-10-0-0
Litteton, Cory	XXX	XXX	XXX	XXX	XXX	XXX	XXX	XXX	PS	XXX								0-0-0-0
Luton, Jake Mathieu, Tyrann	XXX	XXX ST	ST	IA ST	IA ST	IA ST	XXX	XXX	XXX	XXX								0-0-0-3 10-10-0-0
Maye, Marcus	ST	ST	SUSP	SUSP	SUSP	ST	ST	DNP	ST	ST								6-6-1-0
McCoy, Erik	ST	ST	ST	ST	ST	ST	ST	ST	ST	ST								10-10-0-0
Merritt, Kirk	PL	IA	PS	XXX	XXX	XXX	XXX	XXX	XXX	XXX								1-0-0-1
Miller, Kendre	IA	IA	PL	PL	PL	PL	PL	PL	PL	IA								7-0-0-3
Mims, Jordan	PS	PS	PS	PS	PS	PL	XXX	PS	PS	PS								1-0-0-0
Moreau, Foster	ST	ST	IA	IA	ST	PL	ST	ST	PL	PL								8-5-0-2
Norton, Storm Olave, Chris	PS ST	PS PL	PS PL	XXX	XXX	ST	XXX	XXX	ST	ST								0-0-0-0 10-8-0-0
Orji, Anfernee	PS	PS	PS	PS	PS	PS	PS	PS	PS	PS								0-0-0-0
Peat, Andrus	PL	PL	PL	ST	IA	PL	ST	ST	ST	ST								9-5-0-1
Penning, Trevor	ST	ST	ST	ST	ST	PL	PL	PL	PL	PL								10-5-0-0
Perry, A.T.	IA	IA	IA	IA	IA	IA	IA	PL	PL	PL								3-0-0-7
Phillips, Kyle	PS	IA	IA	IA	IA	IA	IA	IA	IA	PL					<b> </b>			1-0-0-8
Prentice, Adam	PL et	PL ST	ST	PL et	PL et	IR et	IR IA	IR et	IR et	PL ST					<del>                                     </del>		-	6-1-0-0 9-9-0-1
Ramczyk, Ryan Roach, Malcolm	ST PL	PL	ST PL	ST PL	ST PL	ST PL	IA PL	ST PL	ST PL	PL					-			9-9-0-1 10-0-0-0
Ruiz, Cesar	ST	ST	ST	IA	ST	ST	ST	ST	ST	ST					l -		-	9-9-0-1
Saldiveri, Nick	IA	IA	IA	PL	PL	PL	PL	DNP	IA	IA								4-0-1-5
Saunders, Khalen	ST	ST	ST	ST	ST	ST	ST	ST	ST	ST								10-10-0-0
Sewell, Nephi	PL	PL	PL	PL	PL	PL	PL	PL	PL	PL								10-0-0-0
Shaheed, Rashid	PL	PL	ST	PL	ST	ST	PL	PL	ST	PL					<u> </u>			10-4-0-0
Shepherd, Nathan	ST	ST	ST	ST	ST	ST	ST	ST	ST	ST					<u> </u>			10-10-0-0
Smith, Jaylon Smith, Tre'Quan	PS IR	PS IR	PS IR	PS XXX	PS XXX	PS XXX	DNP	PS XXX	XXX	XXX					<b> </b>			0-0-1-0 0-0-0-0
Smith, Tre Quan Sorensen, Daniel	XXX	XXX	XXX	PS	PS	PL	PS	PS	PS	PS					<b>-</b>			1-0-0-0
Summers, Ty	XXX	PL	PL	PL	PL	PL	PL	PL	IA	PL								8-0-0-1
Taylor, Alontae	PL	PL	ST	ST	ST	PL	ST	ST	PL	ST								10-6-0-0
Thomas, Michael	ST	ST	PL	PL	ST	ST	ST	PL	ST	ST								10-7-0-0
Turner, Payton	PL	IR	IR	IR	IR	IR	IR	IR	IR	IR								1-0-0-0
Turner, Trai	IR	IR	IR	IR	IR	IR	IR	IR	IR	IR	$\vdash \vdash$				<u> </u>			0-0-0-0
Werner, Pete Williams, Jamaal	ST	ST ST	ST IR	ST	ST	ST IR	ST PL	ST PL	ST PL	ST PL	$\vdash$		-		<del>                                     </del>			10-10-0-0 6-2-0-0
Williams, Jamaai Willis, Jordan	XXX	XXX	XXX	XXX	XXX	XXX	XXX	XXX	XXX	PS					l —			0-0-0-0
Winston, Jameis	DNP	DNP	PL	PL	PL	DNP	DNP	DNP	DNP	PL	H							4-0-6-0
Wood, Zach	PL	PL	PL	PL	PL	PL	PL	PL	PL	PL								10-0-0-0
Yiadom, Isaac	PL	PL	ST	PL	PL	PL	PL	PL	PL	PL								10-1-0-0
Young, Landon	PL	PL	PL	PL	IA	IA	IA	PL	PL	PL								7-0-0-3
				TE	GENI	,												

DNP=Did Not Play

RC=Reserve/COVID

IA=Inactive
IR=Injured Reserve
RS=Reserve/Suspended
RS=Practice Squad
ST=Started

RE=Roster Exemption

## 2023 New Orleans Saints Game-By-Game Starters

Date	Орр.	WR	LT	LG	С	RG	RT	TE	WR	QB	RB	FB
9/10	TEN	Thomas	Penning	Hurst	McCoy	Ruiz	Ramczyk	Johnson	Olave	Carr	Williams	Moreau (TE)
9/18	@CAR	Thomas	Penning	Hurst	McCoy	Ruiz	Ramczyk	Johnson	Hill (TE)	Carr	Williams	Moreau (TE)
9/24	@GB	Kirkwood	Penning	Hurst	McCoy	Ruiz	Ramczyk	Johnson	Shaheed	Carr	Jones Jr.	Prentice
10/1	TB	Kirkwood	Penning	Peat	McCoy	Hurst	Ramczyk	Graham	Olave	Carr	Kamara	Hill (TE)
10/8	@NE	Thomas	Penning	Hurst	McCoy	Ruiz	Ramczyk	Moreau	Olave	Carr	Kamara	Shaheed (WR)
10/15	@HOU	Thomas	Hurst	Garcia	McCoy	Ruiz	Ramczyk	Hill	Olave	Carr	Kamara	Shaheed (WR)
10/19	JAX	Thomas	Peat	Garcia	McCoy	Ruiz	Irving	Hill	Olave	Carr	Kamara	Moreau (TE)
10/29	@IND	Hill (TE)	Peat	Garcia	McCoy	Ruiz	Ramczyk	Johnson	Olave	Carr	Kamara	Moreau (TE)
11/5	CHI	Thomas	Peat	Hurst	McCoy	Ruiz	Ramczyk	Johnson	Olave	Carr	Kamara	Shaheed (WR)
11/12	@MIN	Thomas	Peat	Hurst	McCoy	Ruiz	Ramczyk	Johnson	Olave	Carr	Kamara	Hill (TE)
11/26	@ATL											
12/3	DET											
12/10	CAR											
12/17	NYG											
12/21	@LAR											
12/31	@TB											
TBD	ATL											

							DEFENSE					
Date	Орр.	LDE	LDT	RDT	RDE	WLB	MLB	SAM	LCB	RCB	SS	FS
9/10	TEN	Jordan	Saunders	Shepherd	Granderson	Werner	Davis	Baun	Adebo	Lattimore	Maye	Mathieu
9/18	@CAR	Jordan	Saunders	Shepherd	Granderson	Werner	Davis	Baun	Adebo	Lattimore	Maye	Mathieu
9/24	@GB	Jordan	Saunders	Shepherd	Granderson	Werner	Davis	Taylor (CB)	Yiadom	Lattimore	Howden	Mathieu
10/1	TB	Jordan	Saunders	Shepherd	Granderson	Werner	Davis	Baun	Taylor	Lattimore	Abram	Mathieu
10/8	@NE	Jordan	Saunders	Shepherd	Granderson	Werner	Davis	Taylor (CB)	Adebo	Lattimore	Howden	Mathieu
10/15	@HOU	Jordan	Saunders	Shepherd	Granderson	Werner	Davis	Baun	Adebo	Lattimore	Maye	Mathieu
10/19	JAX	Jordan	Saunders	Shepherd	Granderson	Werner	Davis	Taylor (CB)	Adebo	Lattimore	Maye	Mathieu
10/29	@IND	Jordan	Saunders	Shepherd	Granderson	Werner	Davis	Taylor (CB)	Adebo	Lattimore	Howden	Mathieu
11/5	СНІ	Jordan	Saunders	Shepherd	Granderson	Werner	Davis	Baun	Adebo	Lattimore	Maye	Mathieu
11/12	@MIN	Jordan	Saunders	Shepherd	Granderson	Werner	Davis	Taylor (CB)	Adebo	Lattimore	Maye	Mathieu
11/26	@ATL											
12/3	DET											
12/10	CAR											
12/17	NYG											
12/21	@LAR											
12/31	@TB											
TBD	ATL											

					NACE IN	3.0			
Date	Орр.	Inactive	Inactive	Inactive	Inactive	Inactive	Inactive	Inactive	Inactive
9/10	TEN	Perry	Miller	Gray	Foskey	Saldiveri			
9/18	@CAR	Perry	Miller	Merritt	Phillips	Saldiveri	Bowden		
9/24	@GB	Adebo	Perry	Moreau	Phillips	Saldiveri			
10/1	ТВ	Adebo	Perry	Moreau	Phillips	Ruiz	Howden	Luton	
10/8	@NE	Johnson	Perry	Johnson Jr.	Young	Peat	Phillips	Luton	
10/15	@HOU	Johnson	Perry	Johnson Jr.	Phillips	Young	Gray	Luton	
10/19	JAX	Johnson	Perry	Gray	Hurst	Young	Phillips	Ramczyk	
10/29	@IND	Haener	Kirkwood	Hurst	Graham	Phillips			
11/5	СНІ	Haener	Kirkwood	Summers	Graham	Saldiveri	Phillips		
11/12	@MIN	Haener	Miller	Saldiveri	Foskey	Graham			
11/26	@ATL								
12/3	DET								
12/10	CAR								
12/17	NYG								
12/21	@LAR								
12/31	@TB								
TBD	ATL								

## 2023 New Orleans Saints Game-By-Game

																	8	aint	(3																			
			First D	own:	s		Offens	e	N	let Rushi	ing			Net P	assing	1			Fu	mb.	P	en.		Punt	s			Ret	turns				TD's		PAT	FG	2P	ТОР
Game	Pts	т	R	Pa	Pe	Att	Yards	Avg.	Att	Yards	Avg.	Α	С	Yds	TD	Int	Sk	Yds	#	Lst	#	Yds	#	Yds	Avg.	Р	Yds	ко	Yds	Int	Yds	Ru	Pa F	₹et	M/A	M/A	M/A	
TEN	16	15	2	12	1	64	351	5.5	27	69	2.6	33	23	282	1	1	4	23	2	1	7	45	5	241	48.2	2	6	5	110	3	5	0	1	0	1/1	3/3	0/0	28:40
@CAR	20	23	10	11	2	74	341	4.6	33	134	4.1	37	22	207	0	1	4	29	0	0	3	32	5	210	42.0	1	16	2	47	0	0	2	0	0	2/2	2/2	0/0	32:49
@GB	17	15	5	9	1	60	252	4.2	22	77	3.5	34	23	175	1	0	4	29	0	0	7	102	7	293	41.9	1	76	2	32	1	0	0	1	1	2/2	1/2	0/0	27:25
TB	9	16	4	9	3	61	197	3.2	19	70	3.7	39	24	127	0	1	3	13	2	2	7	58	4	162	40.5	2	45	2	39	1	0	0	0	0	0/0	3/3	0/0	28:49
@NE	34	17	6	11	0	70	304	4.3	42	136	3.2	26	18	168	2	0	2	15	0	0	12	86	7	307	43.9	3	22	1	18	2	27	1	2	1	4/4	2/2	0/0	39:34
@HOU	13	24	9	13	2	78	430	5.5	25	89	3.6	51	33	341	1	1	2	16	1	1	7	83	3	126	42.0	0	0	1	19	1	10	0	1	0	1/1	2/4	0/0	31:33
JAX	24	25	8	15	2	87	407	4.7	31	112	3.6	55	33	295	1	1	1	6	1	0	3	34	4	169	42.3	0	0	0	0	0	0	1	1	0	1/1	3/4	1/1	36:10
@ND	38	24	10	12	2	66	511	7.7	36	161	4.5	29	20	350	2	0	1	4	1	1	8	73	4	158	39.5	4	46	0	0	1	27	3	2	0	5/5	1/1	0/0	30:09
CHI	24	18	6	11	1	62	301	4.9	27	87	3.2	35	26	214	3	0	0	0	0	0	1	5	4	164	41.0	2	20	1	24	3	5	3	0	0	3/3	1/2	0/0	29:20
@MN	19	16	4	10	2	61	280	4.6	15	65	4.3	43	26	215	2	2	3	17	1	0	9	74	6	279	46.5	2	22	2	54	0	0	0	2	0	0/0	1/1	2/2	26:54
@ATL	0	0	0	0	0	0	0	0.0	0	0	0.0	0	0	0	0	0	0	0	0	0	0	0	0	0	0.0	0	0	0	0	0	0	0	0	0	0/0	0/0	0/0	00:00
DET	0	0	0	0	0	0	0	0.0	0	0	0.0	0	0	0	0	0	0	0	0	0	0	0	0	0	0.0	0	0	0	0	0	0	0	0	0	0/0	0/0	0/0	00:00
CAR	0	0	0	0	0	0	0	0.0	0	0	0.0	0	0	0	0	0	0	0	0	0	0	0	0	0	0.0	0	0	0	0	0	0	0	0	0	0/0	0/0	0/0	00:00
NYG	0	0	0	0	0	0	0	0.0	0	0	0.0	0	0	0	0	0	0	0	0	0	0	0	0	0	0.0	0	0	0	0	0	0	0	0	0	0/0	0/0	0/0	00:00
@LAR	0	0	0	0	0	0	0	0.0	0	0	0.0	0	0	0	0	0	0	0	0	0	0	0	0	0	0.0	0	0	0	0	0	0	0	0	0	0/0	0/0	0/0	00:00
<b>@</b> ТВ	0	0	0	0	0	0	0	0.0	0	0	0.0	0	0	0	0	0	0	0	0	0	0	0	0	0	0.0	0	0	0	0	0	0	0	0	0	0/0	0/0	0/0	00:00
ATL	0	0	0	0	0	0	0	0.0	0	0	0.0	0	0	0	0	0	0	0	0	0	0	0	0	0	0.0	0	0	0	0	0	0	0	0	0	0/0	0/0	0/0	00:00
Totals	214	193	64	113	16	683	3374	4.9	277	1000	3.6	382	248	2374	13	7	24	152	8	5	64	592	49	2109	43.0	17	253	16	343	12	74	10	10	2	19/19	19/24	3/3	31:08

																0	pp	one	ent:	•																		
			First D	own:	s		Offense	,	N	et Rushi	ing			Net P	assing	9			Fu	nb.	P	en.		Punt	s			Ret	turns				TD's		PAT	FG	2P	ТОР
Game	Pts	т	R	Pa	Pe	Att	Yards	Avg.	Att	Yards	Avg.	Α	С	Yds	TD	Int	Sk	Yds	#	Lst	#	Yds	#	Yds	Avg.	Р	Yds	ко	Yds	Int	Yds	Ru	Pa F	Ret	M/A	M/A	M/A	
TEN	15	16	5	8	3	59	285	4.8	22	104	4.7	34	16	181	0	3	3	17	0	0	6	45	3	107	35.7	4	37	0	0	1	10	0	0	0	0/0	5/5	0/0	31:20
@CAR	17	14	4	8	2	56	239	4.3	19	100	5.3	33	22	139	1	0	4	14	1	1	6	35	5	239	47.8	2	15	0	0	1	11	0	1	0	0/0	3/3	1/1	27:11
@GB	18	21	5	13	3	71	340	4.8	26	95	3.7	44	22	245	1	1	1	14	1	0	11	90	4	153	38.3	3	4	1	24	0	0	1	1	0	1/1	1/1	1/1	32:35
ТВ	26	21	6	13	2	67	353	5.3	33	114	3.5	33	25	239	3	1	1	7	0	0	11	91	4	190	47.5	1	7	0	0	1	4	0	3	0	2/2	2/2	0/1	31:11
@NE	0	8	1	4	3	51	156	3.1	18	45	2.5	31	15	111	0	2	2	21	2	1	5	30	8	353	44.1	2	1	2	42	0	0	0	0	0	0/0	0/1	0/0	20:26
@HOU	20	19	7	9	3	60	297	5.0	31	120	3.9	27	13	177	2	1	2	22	0	0	3	29	5	237	47.4	0	0	1	18	1	0	0	2	0	2/2	2/2	0/0	28:27
JAX	31	18	7	9	2	56	330	5.9	26	113	4.3	30	21	217	1	0	0	0	2	2	5	42	5	224	44.8	2	9	0	0	1	24	2	1	1	4/4	1/1	0/0	23:50
@ND	27	19	6	10	3	67	371	5.5	24	164	6.8	41	23	207	2	1	2	0	0	0	6	30	5	258	51.6	1	7	0	0	0	0	1	2	0	3/3	2/2	0/0	29:51
СНІ	17	20	7	13	0	64	368	5.8	32	156	4.9	30	18	212	2	3	2	8	3	2	8	71	2	95	47.5	0	0	0	0	0	0	0	2	0	2/2	1/2	0/0	30:40
@MIN	27	23	8	12	3	68	388	5.7	33	125	3.8	34	23	263	1	0	1	5	0	0	5	35	6	258	43.0	2	12	0	0	2	4	2	1	0	3/3	2/3	0/0	33:06
@ATL	0	0	0	0	0	0	0	0.0	0	0	0.0	0	0	0	0	0	0	0	0	0	0	0	0	0	0.0	0	0	0	0	0	0	0	0	0	0/0	0/0	0/0	00:00
DET	0	0	0	0	0	0	0	0.0	0	0	0.0	0	0	0	0	0	0	0	0	0	0	0	0	0	0.0	0	0	0	0	0	0	0	0	0	0/0	0/0	0/0	00:00
CAR	0	0	0	0	0	0	0	0.0	0	0	0.0	0	0	0	0	0	0	0	0	0	0	0	0	0	0.0	0	0	0	0	0	0	0	0	0	0/0	0/0	0/0	00:00
NYG	0	0	0	0	0	0	0	0.0	0	0	0.0	0	0	0	0	0	0	0	0	0	0	0	0	0	0.0	0	0	0	0	0	0	0	0	0	0/0	0/0	0/0	00:00
@LAR	0	0	0	0	0	0	0	0.0	0	0	0.0	0	0	0	0	0	0	0	0	0	0	0	0	0	0.0	0	0	0	0	0	0	0	0	0	0/0	0/0	0/0	00:00
<b>@</b> ТВ	0	0	0	0	0	0	0	0.0	0	0	0.0	0	0	0	0	0	0	0	0	0	0	0	0	0	0.0	0	0	0	0	0	0	0	0	0	0/0	0/0	0/0	00:00
ATL	0	0	0	0	0	0	0	0.0	0	0	0.0	0	0	0	0	0	0	0	0	0	0	0	0	0	0.0	0	0	0	0	0	0	0	0	0	0/0	0/0	0/0	00:00
Totals	198	179	56	99	24	619	3127	5.1	264	1136	4.3	337	198	1991	13	12	18	108	9	6	66	498	47	2114	45.0	17	92	4	84	7	53	6	13	1	17/17	19/22	2/3	28:52

## **2023 SUPERLATIVES**

<b>NEW ORLEANS SAINTS</b>					
Category		High		Low	
POINTS	38	at IND, 10/29/23	9	vs TB, 10/1/23	
TOTAL FIRST DOWNS	25	vs JAX, 10/19/23	15	2x, Last at GB, 9/24/23	
RUSHING FIRST DOWNS	10	2x, Last at IND, 10/29/23	2	vs TEN, 9/10/23	
PASSING FIRST DOWNS	15	vs JAX, 10/19/23	9	2x, Last vs TB, 10/1/23	
PENALTY FIRST DOWNS	3	vs TB, 10/1/23	0	at NE, 10/8/23	
3RD DOWN CONVERSIONS	7	3x, Last vs CHI, 11/5/23	3	vs JAX, 10/19/23	
4TH DOWN CONVERSIONS	4	vs JAX, 10/19/23	0	6x, Last vs CHI, 11/5/23	
TOTAL NET YARDS	511	at IND, 10/29/23	252	at GB, 9/24/23	
TOTAL PLAYS	87	vs JAX, 10/19/23	60	at GB, 9/24/23	
NET RUSHING YARDS	161	at IND, 10/29/23	65	at MIN, 11/12/23	
RUSHING ATTEMPTS	42	at NE, 10/8/23	15	at MIN, 11/12/23	
NET PASSING YARDS	350	at IND, 10/29/23	127	vs TB, 10/1/23	
PASS ATTEMPTS	55	vs JAX, 10/19/23	26	at NE, 10/8/23	
PASS COMPLETIONS	33	2x, Last vs JAX, 10/19/23	18	at NE, 10/8/23	
INTERCEPTIONS	2	at MIN, 11/12/23	0	4x, Last vs CHI, 11/5/23	
TIMES SACKED	4	3x, Last at GB, 9/24/23	0	vs CHI, 11/5/23	
PUNTS	7	2x, Last at NE, 10/8/23	3	at HOU, 10/15/23	
PENALTIES	12	at NE, 10/8/23	1	vs CHI, 11/5/23	
PENALTY YARDS	102	at GB, 9/24/23	32	at CAR, 9/18/23	
FUMBLES	2	2x, Last vs TB, 10/1/23	0	4x, Last vs CHI, 11/5/23	
FUMBLES LOST	2	vs TB, 10/1/23	0	6x, Last at MIN, 11/12/23	
TOUCHDOWNS	5	at IND, 10/29/23	0	vs TB, 10/1/23	
RUSHING	3	at IND, 10/29/23	0	6x, Last at MIN, 11/12/23	
PASSING	3	vs CHI, 11/5/23	0	2x, Last vs TB, 10/1/23	
RETURNS	1	2x, Last at NE, 10/8/23	0	8x, Last at MIN, 11/12/23	
TIME OF POSSESSION	39:24	at NE, 10/8/23	26:54	at MIN, 11/12/23	

OPPONENTS					
Category		High		Low	
POINTS	31	vs JAX, 10/19/23	0	at NE, 10/8/23	
TOTAL FIRST DOWNS	23	at MIN, 11/12/23	8	at NE, 10/8/23	
RUSHING FIRST DOWNS	8	at MIN, 11/12/23	1	at NE, 10/8/23	
PASSING FIRST DOWNS	13	3x, Last vs CHI, 11/5/23	4	at NE, 10/8/23	
PENALTY FIRST DOWNS	3	6x, Last at MIN, 11/12/23	0	vs CHI, 11/5/23	
3RD DOWN CONVERSIONS	8	2x, Last vs TB, 10/1/23	1	at NE, 10/8/23	
4TH DOWN CONVERSIONS	1	5x, Last vs CHI, 11/5/23	0	5x, Last at MIN, 11/12/23	
TOTAL NET YARDS	388	at MIN, 11/12/23	156	at NE, 10/8/23	
TOTAL PLAYS	71	at GB, 9/24/23	51	at NE, 10/8/23	
NET RUSHING YARDS	164	at IND, 10/29/23	45	at NE, 10/8/23	
RUSHING ATTEMPTS	33	2x, Last at MIN, 11/12/23	18	at NE, 10/8/23	
NET PASSING YARDS	263	at MIN, 11/12/23	111	at NE, 10/8/23	
PASS ATTEMPTS	44	at GB, 9/24/23	27	at HOU, 10/15/23	
PASS COMPLETIONS	25	vs TB, 10/1/23	13	at HOU, 10/15/23	
INTERCEPTIONS	3	2x, Last vs CHI, 11/5/23	0	2x, Last at MIN, 11/12/23	
TIMES SACKED	4	at CAR 9/18/23	0	vs JAX, 10/19/23	
PUNTS	8	at NE, 10/8/23	2	vs CHI, 11/5/23	
PENALTIES	11	2x, Last vs TB, 10/1/23	3	at HOU, 10/15/23	
PENALTY YARDS	91	vs TB, 10/1/23	29	at HOU, 10/15/23	
FUMBLES	3	vs CHI, 11/5/23	0	6x, Last at MIN, 11/12/23	
FUMBLES LOST	2	2x, Last vs CHI, 11/5/23	0	6x, Last at MIN, 11/12/23	
TOUCHDOWNS	4	vs JAX, 10/19/23	0	2x, Last at NE, 10/8/23	
RUSHING	2	2x, Last at MIN, 11/12/23	0	4x, Last at NE, 10/8/23	
PASSING	3	vs TB, 10/1/23	0	2x, Last at NE, 10/8/23	
RETURNS	1	vs JAX, 10/19/23	0	8x, Last at MIN, 11/12/23	
TIME OF POSSESSION	33:06	at MIN, 11/12/23	20:26	at NE, 10/8/23	

2023 NEW ODLEANS SAINTS &	. OPPON	ENT INDIVIDUAL GAME SUPERLATIVES				
CATEGORY	SAINTS	ENT INDIVIDUAL GAME SOI ENEATIVES		OPPO	NENTS	
PASS ATTEMPTS	55	Derek Carr	vs JAX, 10/19/23	44	Jordan Love	at GB, 9/24/23
PASS COMPLETIONS	33	Derek Carr	vs JAX, 10/19/23	25	B. Mayfield	vs TB, 10/1/23
GROSS PASSING YARDS	353	Derek Carr	at HOU, 10/15/23	268	Joshua Dobbs	vs TEN, 9/10/23
COMPLETION PERCENTAGE	73.5%	Derek Carr	vs CHI, 11/5/23	78.1%	B. Mayfield	vs TB, 10/1/23
TOUCHDOWN PASSES	2	D. Carr (3x), J. Winston	4x, Last at MIN, 11/12/23	3	B. Mayfield	vs TB, 10/1/23
PASSES HAD INTERCEPTED	2	Jameis Winston	at MIN, 11/12/23	3	R. Tannehill/ T. Bagent	2x, Last vs CHI, 11/5/23
RUSHING ATTEMPTS	22	Alvin Kamara	at NE, 10/8/23	20	D'Onta Foreman	vs CHI, 11/5/23
YARDS RUSHING	80	Alvin Kamara	at NE, 10/8/23	95	Jonathan Taylor	at IND, 10/29/23
RUSHING TOUCHDOWNS	2	T. Jones Jr./ T. Hill	2x, Last at IND, 10/29/23	2	Travis Etienne	vs JAX, 10/19/23
LONGEST RUN FROM SCRIMMAGE	20	T. Hill	at IND, 10/29/23	42	Jonathan Taylor	at IND, 10/29/23
RECEPTIONS	13	Alvin Kamara	vs TB, 10/1/23	11	T.J. Hockenson	at MIN, 11/12/23
RECEIVING YARDS	153	Rashid Shaheed	at IND, 10/29/23	134	T.J. Hockenson	at MIN, 11/12/23
RECEIVING TOUCHDOWNS	1	Graham/ C. Olave (3x)/ F. Moreau/ M. Thomas/A. Kamara/ J. Johns	9x, Last at MIN, 11/12/23	2	Cole Kmet	vs CHI, 11/5/23
LONGEST PASS RECEPTION	58	Rashid Shaheed	at IND, 10/29/23	46	Derrick Henry	vs TEN, 9/10/23
TOTAL YARDS FROM SCRIMMAGE	153	A. Kamara/R. Shaheed	2x, Last at IND, 10/29/23	119	Derrick Henry	vs TEN, 9/10/23
FIELD GOALS	3	Blake Grupe (3x)	3x, Last vs JAX, 10/19/23	5	Nick Folk	vs TEN, 9/10/23
LONGEST FIELD GOAL ATTEMPT	55	Blake Grupe	vs CHI, 11/5/23	54	Eddie Pineiro	at CAR, 9/18/23
LONGEST FIELD GOAL MADE	55	Blake Grupe	vs CHI, 11/5/23	54	Eddie Pineiro	at CAR, 9/18/23
PUNTS	7	Lou Hedley (2x)	2x, Last at NE, 10/8/23	8	Bryce Baringer	at NE, 10/8/23
LONGEST PUNT	62	Lou Hedley	vs JAX, 10/19/23	63	J. Camarda/ C. Johnston	2x, Last at HOU, 10/15/23
LONGEST PUNT RETURN	76	Rashid Shaheed	at GB, 9/24/23	14	Kearis Jackson	vs TEN, 9/10/23
LONGEST KICKOFF RETURN	28	Rashid Shaheed	at MIN, 11/12/23	24	Keisean Nixon	at GB, 9/24/23
TACKLES	12	Demario Davis	at IND, 10/29/23	15	B. Cashman/ T. Edwards	2x, Last vs CHI, 11/5/23
INTERCEPTIONS	2	Paulson Adebo	vs CHI, 11/5/23	1	ker/ V. Bell/ D. Delaney/ S. Nelson/ F. Oluokun/ B. Murphy, M. Bla	6x, Last at MIN, 11/12/23
LONGEST INTERCEPTION RETURN	27	T. Mathieu/ P. Adebo	2x, Last at IND, 10/29/23	24	Foyesade Oluokun	vs JAX, 10/19/23
LONGEST FUMBLE RETURN	2	Pete Werner	vs CHI, 11/5/23	0	A. Hooker/ V. Vea, A. Winfield	2x, Last vs TB, 10/1/23

#### 2023 BIG GAMES

SAINTS				
300-Yard Passers	100-Yard F	Rushers	100-Yard Receivers	
Derek Carr vs TN, 9/10/23	305	112	Chris Olave	vs TEN, 9/10/23
Derek Carr at HOU, 10/15/23	353	104		at GB, 9/24/23
Derek Carr vs JAX, 10/19/23	301	153	Rashid Shaheed	at IND, 10/29/23
Derek Carr at IND, 10/29/23	310			
OPPONENTS				
300-Yard Passers	100-Yard F	Rushers	100-Yard Receivers	
		114		vs TB, 10/1/23
		134	T.J. Hockenson	at MIN, 11/12/23
		138	I.J. Hockenson	at MIN, 11/12/23
	<del>                                     </del>	134	I.J. Hockenson	at MIN, 11/12/23
		134	1.J. Hockenson	at MIN, 11/12/23
		139	I.J. Hockenson	at Min, 11/12/23

## 2023 NEW ORLEANS SAINTS SUPPLEMENTAL STATISTICS

## DRIVE ENGINEERING

SAIN	TS														
Date	Орр.	Drives	TD	FG	Miss FG	Punt	<b>Bk Punt</b>	Fumble	INT	Downs	Safety	Half	Game	Off.Pts.	Score Pct.
9/10	TEN	12	1	3	0	5	0	1	1	0	0	0	0	16	33.3%
9/18	@CAR	11	2	2	0	5	0	0	1	0	0	0	1	20	36.4%
9/24	@GB	10	1	1	1	7	0	0	0	0	0	0	0	10	20.0%
10/1	TB	11	0	3	0	4	0	2	1	0	0	1	0	9	27.3%
10/8	@NE	14	3	2	0	7	0	0	0	0	0	1	1	27	35.7%
10/15	@HOU	10	1	2	2	3	0	0	1	1	0	0	0	13	30.0%
10/19	JAX	14	2	3	1	4	0	0	1	2	0	1	0	24	35.7%
10/29	@IND	12	5	1	0	4	0	1	0	0	0	1	0	38	50.0%
11/5	CHI	11	2	1	1	2	0	2	3	0	0	0	0	17	27.3%
11/12	@MIN	13	2	1	0	6	0	0	2	0	0	1	1	19	23.1%
11/26	@ATL	0	0	0	0	0	0	0	0	0	0	0	0	0	#DIV/0!
12/3	DET	0	0	0	0	0	0	0	0	0	0	0	0	0	#DIV/0!
12/10	CAR	0	0	0	0	0	0	0	0	0	0	0	0	0	#DIV/0!
12/17	NYG	0	0	0	0	0	0	0	0	0	0	0	0	0	#DIV/0!
12/21	@LAR	0	0	0	0	0	0	0	0	0	0	0	0	0	#DIV/0!
12/31	@TB	0	0	0	0	0	0	0	0	0	0	0	0	0	#DIV/0!
TBD	ATL	0	0	0	0	0	0	0	0	0	0	0	0	0	#DIV/0!
То	tals	118	19	19	5	47	0	6	10	3	0	5	3	193	32.2%

OPPO	DNENT	S													
Date	Орр.	Drives	TD	FG	Miss FG	Punt	<b>Bk Punt</b>	Fumble	INT	Downs	Safety	Half	Game	Off.Pts.	Score Pct.
9/10	TEN	12	0	5	0	3	1	0	3	0	0	0	0	15	41.7%
9/18	@CAR	11	1	3	0	5	0	1	0	0	0	1	0	17	36.4%
9/24	@GB	12	2	1	0	4	0	0	1	2	0	1	1	18	25.0%
10/1	TB	11	3	2	0	0	0	0	1	0	0	0	1	26	45.5%
10/8	@NE	14	0	0	1	8	0	1	2	2	0	0	0	0	0.0%
10/15	@HOU	12	2	2	0	5	0	0	1	0	0	1	1	20	33.3%
10/19	JAX	12	3	1	0	5	0	1	0	1	0	0	1	24	33.3%
10/29	@IND	12	3	2	0	5	0	0	1	0	0	0	1	27	41.7%
11/5	CHI	11	3	1	1	4	0	0	0	1	0	1	1	24	36.4%
11/12	@MIN	12	3	2	1	6	0	0	0	0	0	0	0	27	41.7%
11/26	@ATL	0	0	0	0	0	0	0	0	0	0	0	0	0	#DIV/0!
12/3	DET	0	0	0	0	0	0	0	0	0	0	0	0	0	#DIV/0!
12/10	CAR	0	0	0	0	0	0	0	0	0	0	0	0	0	#DIV/0!
12/17	NYG	0	0	0	0	0	0	0	0	0	0	0	0	0	#DIV/0!
12/21	@LAR	0	0	0	0	0	0	0	0	0	0	0	0	0	#DIV/0!
12/31	@TB	0	0	0	0	0	0	0	0	0	0	0	0	0	#DIV/0!
TBD	ATL	0	0	0	0	0	0	0	0	0	0	0	0	0	#DIV/0!
То	tals	119	20	19	3	45	1	3	9	6	0	4	6	198	32.8%

## INSIDE THE RED ZONE

SAIN															
Date	Opp.	No.	TD	FG	MFG	INT	Fumble	Downs	Punt	Half	End Reg	Game	TD%	Score Pct.	Points
9/10	TEN	4	1	2	0	0	0	0	0	0	0	1	25%	75%	13
9/18	@CAR	4	2	2	0	0	0	0	0	0	0	0	50%	!00%	20
9/24	@GB	2	1	1	0	0	0	0	0	0	0	0	50%	100%	10
10/1	TB	2	0	2	0	0	0	0	0	0	0	0	0%	100%	6
10/8	@NE	4	3	0	0	0	0	0	0	0	0	1	75%	75%	21
10/15	@HOU	3	0	1	1	0	0	1	0	0	0	0	0%	33.33%	3
10/19	JAX	5	2	2	0	0	0	1	0	0	0	0	40%	80%	21
10/29	@IND	4	3	1	0	0	0	0	0	0	0	0	75%	100%	24
11/5	CHI	5	3	0	0	0	0	1	0	0	1	0	60%	60%	21
11/12	@MIN	2	2	0	0	0	0	0	0	0	0	0	100%	100%	16
11/26	@ATL	0	0	0	0	0	0	0	0	0	0	0	0	0	0
12/3	DET	0	0	0	0	0	0	0	0	0	0	0	0	0	0
12/10	CAR	0	0	0	0	0	0	0	0	0	0	0	0	0	0
12/17	NYG	0	0	0	0	0	0	0	0	0	0	0	0	0	0
12/21	@LAR	0	0	0	0	0	0	0	0	0	0	0	0	0	0
12/31	@TB	0	0	0	0	0	0	0	0	0	0	0	0	0	0
TBD	ATL	0	0	0	0	0	0	0	0	0	0	0	0	0	0
То	tals	35	17	11	1	0	0	3	0	0	1	2	48.6%	80.0%	155

OPP	DNENT	s													
Date	Opp.	No.	TD	FG	MFG	INT	Fumble	Downs	Punt	Half	End Reg	Game	TD%	Score Pct.	Points
9/10	TEN	3	0	3	0	0	0	0	0	0	0	0	0%	100%	9
9/18	@CAR	3	1	1	0	0	1	0	0	0	0	0	33.33%	66.67%	11
9/24	@GB	3	2	0	0	0	0	1	0	0	0	0	66.67%	66.67%	15
10/1	TB	4	3	1	0	0	0	0	0	0	0	0	75%	100%	26
10/8	@NE	0	0	0	0	0	0	0	0	0	0	0	0	0	0
10/15	@HOU	4	2	2	0	0	0	0	0	0	0	0	50%	100%	20
10/19	JAX	2	2	0	0	0	0	0	0	0	0	0	100%	100%	14
10/29	@IND	3	2	1	0	0	0	0	0	0	0	0	66.67%	100%	17
11/5	CHI	4	2	1	1	0	0	1	0	0	0	1	50%	75%	17
11/12	@MIN	3	2	1	0	0	0	0	0	0	0	0	66.67%	100%	17
11/26	@ATL	0	0	0	0	0	0	0	0	0	0	0	0	0	
12/3	DET	0	0	0	0	0	0	0	0	0	0	0	0	0	
12/10	CAR	0	0	0	0	0	0	0	0	0	0	0	0	0	
12/17	NYG	0	0	0	0	0	0	0	0	0	0	0	0	0	
12/21	@LAR	0	0	0	0	0	0	0	0	0	0	0	0	0	
12/31	@TB	0	0	0	0	0	0	0	0	0	0	0	0	0	
TBD	ATL	0	0	0	0	0	0	0	0	0	0	0	0	0	
To	tals	29	16	10	1	0	1	2	0	0	0	1	55.2%	89.7%	146

## 2023 NEW ORLEANS SAINTS SCORING PLAYS

SAINTS	SCC	RING	PLAYS					
Орр	Qtr	Time	Play	Plays	Yards	Time	Saints	Opp.
vs TEN	1	10:18	B. Grupe 26 yd. Field Goal	9	67	3:22	3	3
vs TEN	2	7:37	B. Grupe 33 yd. Field Goal	7	14	2:!7	6	6
vs TEN	3	9:25	B. Grupe 52 yd. Field Goal	7	60	3:30	9	9
vs TEN	3	1:23	R. Shaheed 19 yd. pass from D. Carr	5	33	1:45	16	9
at CAR	1	0:36	B. Grupe 28 yd. Field Goal	15	65	6:28	3	3
at CAR	2	9:52	B. Grupe 23 yd. Field Goal	12	51	4:23	6	3
at CAR	3		T. Jones Jr. 2 yd run	10	75	6:14	13	6
at CAR	4	3:14	T. Jones Jr. 2 yd run	6	79	2:16	20	9
at GB	1	6:40	J. Graham 8 yd. pass from D. Carr	9	56	4:04	7	0
at GB	2	10:30	R. Shaheed 76 yd. Punt Return				14	0
at GB	2	0:06	B. Grupe 25 yd. Field Goal	14	82	4:24	17	0
vs TB	1	9:20	B. Grupe 37 yd. Field Goal	11	56	5:40	3	0
vs TB	3	0:49	B. Grupe 32 yd. Field Goal	12	57	7:09	6	14
vs TB	4	8:29	B. Grupe 44 yd. Field Goal	14	49	5:02	9	17
at NE	1	7:02	T. Mathieu 27 yd. interception return				7	0
at NE	2	14:23	A. Kamara 2 yd. run	8	62	4:16	14	0
at NE	2	10:47	C. Olave 5 yd. pass from D. Carr	5	59	2:35	21	0
at NE	3	11:34	B. Grupe 54 yd. Field Goal	4	6	2:26	24	0
at NE	4	13:03	F. Moreau 6 yd pass from D. Carr	6	31	3:04	31	0
at NE	4	5:43	B. Grupe 53 yd. Field Goal	4	2	1:32	34	0
at HOU	1	0:13	R. Shaheed 34 yd. pass from D. Carr	9	75	3:28	7	7
at HOU	2	0:18	B. Grupe 48 yd. Field Goal	13	46	2:38	10	17
at HOU	3	2:17	B. Grupe 45 yd. Field Goal	10	48	4:44	13	20
vs JAX	1		B. Grupe 23 yd. Field Goal	6	12	2:10	3	7
vs JAX	2	1:57	B. Grupe 35 yd. Field Goal	8	29	3:44	6	14
vs JAX	3	9:49	B. Grupe 42 yd. Field Goal	11	52	5:11	9	17
vs JAX	4		T. Hill 1 yd. run	16	75	7:26	16	24
vs JAX	4	6:38	M. Thomas 17 yd. Pass from D. Carr (D. Carr- A. Kamara Pass)	3	53	0:51	24	24
at IND	1	3:44	A. Kamara 18 yd. Pass from D. Carr	7	75	3:12	7	7
at IND	2	7:28	T. Hill 20 yd. run	8	75	4:11	14	17
at IND	2	5:42	R. Shaheed 58 yd. Pass from D. Carr	2	63	0:42	21	17
at IND	3	0:07	A. Kamara 16 yd. run	7	71	3:37	28	20
at IND	4	10:49	T. Hill 1 yd. run	8	76	3:53	35	20
at IND	4	0:24	B. Grupe 27 yd. Field Goal	9	58	3:24	38	27
vs CHI	1	0:44	C. Olave 8 yd. Pass from D. Carr	10	45	5:04	7	7
vs CHI	2	6:05	T. Hill 2 yd. Pass from D. Carr	11	75	6:47	14	14
vs CHI	3		B. Grupe 55 yd. Field Goal	4	2	1:16	17	14
vs CHI	4	11:05	J. Johnson 3 yd. Pass from T. Hill	5	47	2:54	24	17
at MIN	1		B. Grupe 48 yd. Field Goal	10	46	4:58	3	3
at MIN	3		C. Olave 14 yd. Pass from J. Winston (A. Kamara Run)	10	75	4:43	11	27
at MIN	4	11:40	A. Perry 15 yd. Pass from J. Winston (A. Kamara Run)	9	56	3:15	19	27
Scoring T	otals:	22 TDs (	13 pass, 7 rush, 2 return, 0 safeties), 19 FGs - 214 pts				i –	

OPPON	ENT	SCOR	NG PLAYS					
Орр	Qtr	Time		Plays	Yards	Time	Saints	Opp.
vs TEN	1	13:40	N. Folk 50 yd. Field Goal	4	-8	1:16	0	3
vs TEN	1	3:07	N. Folk 27 yd. Field Goal	11	66	7:11	3	6
vs TEN	2	1:40	N. Folk 31 yd. Field Goal	7	57	2:49	6	9
vs TEN	4	11:12	N. Folk 45 yd. Field Goal	12	48	5:11	16	12
vs TEN	4	2:17	N. Folk 29 yd. Field Goal	9	62	4:25	16	15
at CAR	1	7:04	E. Piniero 52 yd. Field Goal	9	31	4:53	0	3
at CAR	3	9:10	E. Piniero 54 yd. Field Goal	4	5	1:15	6	6
at CAR	4	5:30	E. Pineiro 36 yd. Field Goal	11	62	7:17	13	9
at CAR	4	1:16	A. Thielen 3 yd. pass from B. Young (B. young- A. Thielen Pass)	11	75	1:58	20	17
at GB	4	11:00	A Carlson 38 yd. Field Goal	7	46	1:50	17	3
at GB	4		J. Love 1 yd. run (J. Love- S. Toure Pass)	7	80	1:29	17	11
at GB	4	2:56	R. Doubs 8 yd. pass from J. Love	9	80	2:27	17	18
vs TB	2	5:19	C. Otton 4 yd. pass from B. Mayfield	17	87	8:51	3	7
vs TB	2	0:19	T. Palmer 1 yd. pass from B. Mayfield	2	6	0:10	3	14
vs TB	4	13:31	C. McLaughlin 51 yd. Field Goal	6	42	2:18	6	17
vs TB	4		D. Thompkins 5 yd. pass from B. Mayfield (Pass Failed)	10	75	4:45	9	23
vs TB	4	2:24	C. McLaughlin 28 yd. Field Goal	4	9	0:58	9	26
at HOU	1	3:41	D. Schultz 1 yd. pass from C.J. Stroud	6	59	2:15	0	7
at HOU	2	10:28	K. Fairbairn 24 yd. Field Goal	11	70	4:45	7	10
at HOU	2		R. Woods 6 yd. pass from C.J. Stroud	10	65	6:11	7	17
at HOU	3		K. Fairbairn 22 yd. Field Goal	6	46	2:09	10	20
vs JAX	1		T. Etienne 2 yd. run	10	75	5:16	0	7
vs JAX	2		T. Etienne 17 yd. run	7	75	3:17	3	14
vs JAX	2		B. McManus 43 yd. Field Goal	10	50	1:25	6	17
vs JAX	3		F. Oluokun 24 yd. Interception return				9	24
vs JAX	4		C. Kirk 44 yd. pass from T. Lawrence	2	46	0:37	24	31
at IND	1		M. Pittman 10 yd. Pass from G. Minshew	7	81	4:19	0	7
at IND	2		M. Gay 20 yd. Field Goal	9	73	3:55	7	10
at IND	2		Z. Moss 1 yd. run	6	30	2:36	7	17
at IND	2		M. Gay 42 yd. Field Goal	13	51	5:21	21	20
at IND	4		A. Ogletree 33 yd. Pass from G. Minshew	6	75	2:30	35	27
vs CHI	1		C. Kmet 18 yd. Pass from T. Bagent	9	75	3:39	0	7
vs CHI	2		C. Kmet 9 yd. Pass from T. Begent	6	75	2:52	7	14
vs CHI	3		C. Santos 31 yd. Field Goal	13	62	8:16	17	17
at MIN	1		G. Joseph 40 yd. Field Goal	8	53	4:13	0	3
at MIN	2		T. Chandler 2 yd. run	11	75	6:05	3	10
at MIN	2		J. Dobbs 7 yd. run	9	82	4:41	3	17
at MIN	2		T. Hockenson 28 yd. Pass from J. Dobbs	7	76	1:31	3	24
at MIN	3		G. Joseph 33 yd. Field Goal	7	49	2:47	3	27
Scoring 1	otals:	20 TDs	(13 pass, 7 rush, 1 returns, 0 safeties), 19 FGs - 198 pts					

## GOAL-TO-GO SITUATIONS

SAINTS															
Date	Opp.	No.	TD	FG	MFG	INT	Fumble	Downs	Punt	Half	End Reg	Game	TD%	Score Pct.	Points
9/10	TEN	1	0	0	0	0	0	0	0	0	0	1	0.0%	0.0%	0
9/18	@CAR	3	2	1	0	0	0	0	0	0	0	0	66.7%	100.0%	17
9/24	@GB	1	0	1	0	0	0	0	0	0	0	0	0.0%	100.0%	3
10/1	TB	0	0	0	0	0	0	0	0	0	0	0			0
10/8	@NE	3	3	0	0	0	0	0	0	0	0	0	100.0%	100.0%	21
10/15	@HOU	0	0	0	0	0	0	0	0	0	0	0			0
10/19	JAX	3	1	1	0	0	0	1	0	0	0	0	33.3%	66.7%	10
10/29	@IND	2	1	1	0	0	0	0	0	0	0	0	50.0%	100.0%	10
11/5	CHI	4	3	0	0	0	0	0	0	0	0	1	75.0%	75.0%	21
11/12	@MIN	0	0	0	0	0	0	0	0	0	0	0			0
11/26	@ATL														
12/3	DET														
12/10	CAR														
12/17	NYG														
12/21	@LAR														
12/31	@TB														
TBD	ATL														
Tota	ıls	17	10	4	0	0	0	1	0	0	0	2	58.8%	82.4%	82

OPPONE	NTS														
Date	Opp.	No.	TD	FG	MFG	INT	Fumble	Downs	Punt	Half	End Reg	Game	TD%	Score Pct.	Points
9/10	TEN	0	0	0	0	0	0	0	0	0	0	0			0
9/18	@CAR	1	1	0	0	0	0	0	0	0	0	0	100.0%	100.0%	8
9/24	@GB	1	1	0	0	0	0	0	0	0	0	0	100.0%	100.0%	8
10/1	TB	3	3	0	0	0	0	0	0	0	0	0	100.0%	100.0%	20
10/8	@NE	0	0	0	0	0	0	0	0	0	0	0			0
10/15	@HOU	3	2	1	0	0	0	0	0	0	0	0	66.7%	100.0%	17
10/19	JAX	2	2	0	0	0	0	0	0	0	0	0	100.0%	100.0%	14
10/29	@IND	1	1	0	0	0	0	0	0	0	0	0	100.0%	100.0%	7
11/5	CHI	1	1	0	0	0	0	0	0	0	0	0	100.0%	100%	7
11/12	@MIN	1	1	0	0	0	0	0	0	0	0	0	100.0%	100.0%	7
11/26	@ATL														
12/3	DET														
12/10	CAR														
12/17	NYG														
12/21	@LAR														
12/31	@TB														
TBD	ATL														
Tota	ıls	13	12	1	0	0	0	0	0	0	0	0	92.3%	100.0%	88

		TAKE	AWAYS		GIVE	AWAY	S		
		INT	Fum	Total	INT	Fum	Total	+/-	Rec
9/10	TEN	3	0	3	1	1	2	1	W
9/18	@CAR	0	1	1	1	0	1	0	W
9/24	@GB	1	0	1	0	0	0	1	L
10/1	TB	1	0	1	1	2	3	-2	L
10/8	@NE	2	1	3	0	0	0	3	W
10/15	@HOU	1	0	1	1	1	2	-1	L
10/19	JAX	0	2	2	1	0	1	1	L
10/29	@IND	1	0	1	0	1	1	0	W
11/5	CHI	3	2	5	0	0	0	5	W
11/12	@MIN	0	0	0	2	0	2	-2	L
11/26	@ATL								
12/3	DET								
12/10	CAR								
12/17	NYG								
12/21	@LAR								
12/31	@TB								
TBD	ATL								
Tota	ls	12	6	18	7	5	12	6	(5-5)

3rd DOW	N CON	/ERSION	IS
SAINTS			
3rd &	Made	Att.	Percent
1	9	15	60.0%
2	8	11	60.0%
3	8	13	61.5%
4	3	11	27.3%
5	3	11	27.3%
6	5	15	33.3%
7	7	13	53.8%
8	6	15	40.0%
9	1	12	8.3%
10+	4	32	12.5%
Totals	54	148	36.5%

	OPPONE	NIS		
	3rd &	Made	Att.	Percent
	1	6	12	50.0%
	2	3	10	30.0%
)	3	4	10	40.0%
_	4	6	12	50.0%
	5	4	11	36.4%
	6	8	18	44.4%
	7	6	13	46.2%
	8	1	6	16.7%
	9	1	7	14.3%
	10+	9	39	23.1%
	Totale	40	120	24 20/.

<b>BLOCKS</b>				
	FGs	PATs	Punts	Total
Saints	0	0	1	1
Орр.	0	0	0	0

4th DOW	N CON	/ERSI	ONS
	Made	Att.	Pct.
Saints Opp.	8	14	57.1%
Opp.	5	10	50.0%

## SCORING BY QUARTERS

SAINTS								OPPONE	NTS						
Date	Орр.	1st	2nd	3rd	4th	ОТ	Total	Date	Орр.	1st	2nd	3rd	4th	OT	Total
9/10	TEN	3	3	10	0		16	9/10	TEN	6	3	0	6		15
9/18	@CAR	3	3	7	7		20	9/18	@CAR	3	0	3	11		17
9/24	@GB	7	10	0	0		17	9/24	@GB	0	0	0	18		18
10/1	TB	3	0	3	3		9	10/1	TB	0	14	0	12		26
10/8	@NE	7	14	3	10		34	10/8	@NE	0	0	0	0		0
10/15	@HOU	7	3	3	0		13	10/15	@HOU	7	10	3	0		20
10/19	JAX	3	3	3	15		24	10/19	JAX	7	10	7	7		31
10/29	@IND	7	14	7	10		38	10/29	@IND	7	13	0	7		27
11/5	CHI	7	7	3	7		24	11/5	CHI	7	7	3	0		17
11/12	@MIN	3	0	8	8		19	11/12	@MIN	3	21	3	0		27
11/26	@ATL						0	11/26	@ATL						0
12/3	DET						0	12/3	DET						0
12/10	CAR						0	12/10	CAR						0
12/17	NYG						0	12/17	NYG						0
12/21	@LAR						0	12/21	@LAR						0
12/31	@TB						0	12/31	@TB						0
TBD	ATL						0	TBD	ATL						0
Totals		50	57	47	60	0	214	Totals		40	78	19	61	0	198

## 2023 NEW ORLEANS SAINTS TURNOVER TABLE

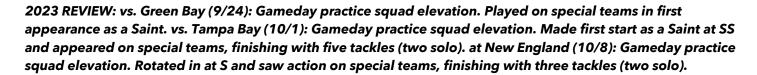
ор	Qtr	Turnover	Spot*	Result
TEN	2	R. Tannehill intercepted by M. Lattimore	NO 41	Punt
TEN		R. Tannehill intercepted by M. Maye	NO 1	Field Goal
s TEN		R. Tannehill intercepted by P. Adebo	TEN 33	Touchdown
t CAR	2	B. Young fumble (C. Granderson), recovered by P. Adebo	NO 23	Punt
t GB		J. Love intercepted by L. Johnson Jr.	NO 38	Punt
s TB		B. Mayfield intercepted by I. Yiadom	NO 1	Fumble
t NE	1	M. Jones intercepted by T. Mathieu, returned for 27 yd. Touchdown	NE 27	Touchdown
t NE	3	M. Jones fumble (aborted), recovered by C. Jordan	NE 29	Field Goal
t NE	-	M. Jones intercepted by P. Werner	NE 31	Touchdown
t HOU		C.J. Stroud intercepted by Z. Baun	NO 45	Fumble
s JAX	1	C. Kirk fumble (P. Adebo), recovered by C. Granderson	NO 40	Punt
s JAX	1	T. Campbell muff punt, recovered by L. Johnson	JAX 19	Field Goal
t IND	3	G. Minshew intercepted by P. Adebo	NO 2	Touchdown
s CHI		T. Bagent intercepted by P. Adebo	50	Touchdown
s CHI		D. Moore fumble (P. Adebo), recovered by P. Adebo	CHI 39	Field Goal
s CHI	4	T. Bagent intercepted by M. Maye	CHI 38	Downs
's CHI		T. Bagent intercepted by M. Maye  T. Bagent intercepted by P. Adebo	CHI 46	Punt
's CHI		T. Bagent fumble (D. Davis), recovered by P. Werner	CHI 20	End of Game
		way Totals: 18 Takeaways (12 interceptions, 5 fumbles, 1 muffed kicks), 4		
		EAWAYS	(* 120, 1	,
рр		Turnover	Spot*	Result
's TEN		R. Shaheed fumble (A. Hooker), recovered by A. Hooker	NO 24	Field Goal
s TEN		D. Carr intercepted by A. Hooker		End of Half
t CAR		D. Carr intercepted by V. Bell	NO 37	Fumble
's TB		A. Prentice fumble (A. Winfield), recovered by A. Winfield	NO 6	Touchdown
's TB		D. Carr fumble (V. Vea), recovered by L. Hall	NO 19	Field Goal
's TB		J. Winston intercepted by D. Delaney	TB 42	End of Game
t HOU		Z. Baun fumble (N. Collins), recovered by T. Howard		Touchdown
t HOU		D. Carr intercepted by S. Nelson	HOU 2	End of Game
s JAX		D. Carr intercepted by F. Oluokun, returned for 24 yd. Touchdown	NO 24	Touchdown
t IND		D. Carr fumble (D. Buckner), recovered by D. Odeyingbo	NO 30	Touchdown
t MIN	4	J. Winston intercepted by M. Blackmon	MIN 18	Punt
t MIN	4	J. Winston intercepted by B. Murphy	MIN 9	Punt
pponer	t Ta	keaway Totals: 12 Takeaways (7 interceptions, 5 fumbles, 0 muffed kicks)	, 34 points (4 TDs,	, 2 FGs)

# 2023 MINI BIOS & STATS

## 24 Johnathan Abram

Pos.: S Ht.: 6-0 Wt.: 205 Exp.: 5 College: Mississippi State

Regular Season Career GP/GS: (46/37); 2023: (3/1)



ADDITIONAL STATS: Special Teams Tackles - (2020, 7), (2021, 2), (2022, 2); Total: 11.

CAREER HIGHS: Tackles – 13, at Carolina (9/13/20); Solo Tackles – 9 (2x), last vs. LA Chargers (9/11/22); Fumble Recoveries – 1 (2x), last vs. Philadelphia (10/24/21); Special Teams Tackles – 3, at LA Chargers (11/8/20); Passes Defensed – 1 (14x), last at NY Jets (1/1/23); Interceptions – 1 (3x), last at Denver (10/17/21).

24 S J	24 S Jonathan Abram																
Date	Орр.	GP	ST	Solo	Ast	Total	Sac	Sack/Yds		Sack/Yds		Sack/Yds		Yds	PD	H	FR
9/24	@GB	Х		0	0	0	0.0	0.0	0	0	0	0	0				
10/1	ТВ	Х	Х	1	4	5	0.0	0.0	0	0	0	0	0				
10/8	@ NE	Х		2	1	3	0.0	0.0	0	0	0	0	0				
2023	Season	3	1	3	5	8	0.0	0.0	0	0	0	0	0				
Saints	Career	3	1	3	5	8	0.0	0.0	0	0	0	0	0				
Caree	r Totals	46	37	165	99	264	0.0	0.0	3	35	14	0	2				

## 29 Paulson Adebo

Pos.: CB Ht.: 6-1 Wt.: 192 Exp.: 3 College: Stanford

Regular Season Career GP/GS: (38/37); 2023: (8/8)

2023 REVIEW: vs. Tennessee (9/10): Started at LCB. Recorded two solo tackles, a pass defense, and delivered a crucial interception off QB Ryan Tannehill in the second half, as the secondary helped force Tannehill to have a career-low 28.8 passer rating. at Carolina (9/18): Started at LCB and recorded four tackles (three solo) and had his first career fumble recovery off a strip sack by DE Carl Granderson. at Green Bay (9/24): Inactive (hamstring). vs. Tampa Bay (10/1): Inactive (hamstring). at New England (10/8): Started at LCB, recording three solo tackles and two pass breakups. Helped lead the Saints defense to a 34-0 shutout win against the Patriots in their own stadium in franchise history with New Orleans surrendering only 111 net passing yards. at Houston (10/15): Started at LCB, recording one solo tackle. vs. Jacksonville (10/19): Started at LCB. Finished with a team-high seven tackles (five solo), two pass breakups, and forced his first career fumble. at Indianapolis (10/29): Started at LCB. Finished with three solo tackles, a 31-yard interception return, and a career-high three pass breakups. Adebo's third quarter interception, the fifth of his career, set-up a key touchdown drive to help the Saints pull away from Indianapolis. vs. Chicago (11/5): Started at LCB and had a career day, finishing with seven tackles (five solo), two interceptions, three passes defensed, a forced fumble and a fumble recovery. Adebo's two interceptions marked a single-game career best, bringing his total to four interceptions on the 2023 season, also marking a career-high. Contest marked the first time in his career that Adebo has recorded an interception in back to back weeks. Adebo also set a new career mark in passes defensed in a season with 11 total after nine





# 2023 MINI BIOS & STATS

weeks of action. Adebo's efforts helped lead the defense to force five turnovers for the first time since 2020 regular season finale at Carolina, where the Black and Gold had a five-interception performance. Named NFC Defensive Player of the Week. at Minnesota (11/12): Started at LCB, finishing with a career-high nine tackles (five solo) and two pass breakups.

ADDITIONAL STATS: Special Teams Tackles – (2021, 3); Total: 3.

CAREER HIGHS: Tackles – 9, at Minnesota (11/12/23); Solo Tackles – 8, vs. Minnesota (London-10/2/22); Special Teams Tackles – 1 (3x), last vs. Miami (12/27/21); Passes Defensed – 3 (2x), vs. Chicago (11/5/23) and at Indianapolis (10/29/23); Interceptions – 2, vs. Chicago (11/5/23); Forced Fumbles – 1 (2x), vs. Chicago (11/5/23) and vs. Jacksonville (10/19/23); Fumble Recoveries – 1 (2x), vs. Chicago (11/5/23) and at Carolina (9/18/23).

29 CB	29 CB Paulson Adebo												
Date	Орр.	GP	ST	Solo	Ast	Total	Sac	k/Yds	INT	Mds	PD	FF	FR
9/10	TEN	X	X	2	0	2	0.0	0.0	1	0	1	0	0
9/18	@ CAR	Х	X	3	1	4	0.0	0.0	0	0	0	0	1
9/24	@ <b>GB</b>							nactive	•				
10/1	TB							nactive	•				
10/8	@ NE	Х	Х	3	0	3	0.0	0.0	0	0	2	0	0
10/15	@ HOU	Х	Х	1	0	1	0.0	0.0	0	0	0	0	0
10/19	JAX	Х	X	5	2	7	0.0	0.0	0	0	2	1	0
10/29	@ IND	Х	Х	3	0	3	0.0	0.0	1	31	3	0	0
11/5	СНІ	Х	Х	5	2	7	0.0	0.0	2	5	3	1	1
11/12	@ MIN	Х	X	5	4	9	0.0	0.0	0	0	2	0	0
2023	Season	8	8	27	9	36	0.0	0.0	4	36	13	2	2
Caree	r Totals	38	<i>37</i>	132	27	159	0.0	0.0	7	86	28	2	2

## 0 Ugo Amadi

Pos.: S Ht.: 5-9 Wt.: 205 Exp.: 5 College: Oregon

Regular Season Career GP/GS: (60/12); 2023: (10/0)



2023 REVIEW: vs. Tennessee (9/10): Rotated in at nickel in his first game action with the Black and Gold and recorded one pass defense. at Carolina (9/18): Played on special teams. at Green Bay (9/24): Played on special teams. vs. Tampa Bay (10/1): Played on special teams. at New England (10/8): Played at S and on special teams. at Houston (10/15): Appeared on special teams. vs. Jacksonville (10/19): Rotated in at S and appeared on special teams, recording his first tackle on the season. at Indianapolis (10/29): Rotated in at S and appeared on special teams. Registered his second pass breakup on the season. vs. Chicago (11/5): Rotated in at S and appeared on special teams. at Minnesota (11/12): Played on special teams.

ADDITIONAL STATS: Special Teams Tackles - (2019, 10), (2020, 5), (2021, 3), (2022, 1); Total: 19.

CAREER HIGHS: Tackles – 9, vs. Jacksonville (10/31/21); Solo Tackles – 8 (2x), last vs. Jacksonville (10/31/21); Special Teams Tackles – 2, vs. Arizona (12/22/19); Passes Defensed – 2 (4x), last at Houston (12/21/21); Interceptions – 1, vs. Detroit (1/2/22).

# 2023 MINI BIOS & STATS

0 S Ug	0 S Ugo Amadi												
Date	Орр.	GP	ST	Solo	Ast	Total	Sac	Sack/Yds		Mds	PD	FF	FR
9/10	TEN	Χ		0	0	0	0.0	0.0	0	0	1	0	0
9/18	@CAR	Χ		0	0	0	0.0	0.0	0	0	0	0	0
9/24	@GB	Χ		0	0	0	0.0	0.0	0	0	0	0	0
10/1	ТВ	Х		0	0	0	0.0	0.0	0	0	0	0	0
10/8	@ NE	Х		0	0	0	0.0	0.0	0	0	0	0	0
10/15	@HOU	Χ		0	0	0	0.0	0.0	0	0	0	0	0
10/19	JAX	Χ		1	0	1	0.0	0.0	0	0	0	0	0
10/29	@IND	Х		0	0	0	0.0	0.0	0	0	1	0	0
11/5	CHI	Χ		0	0	0	0.0	0.0	0	0	0	0	0
11/12	@MIN	Χ		0	0	0	0.0	0.0	0	0	0	0	0
2023	Season	10	0	1	0	1	0.0	0.0	0	0	2	0	0
Saint	s Career	10	0	1	0	1	0.0	0.0	0	0	2	0	0
Caree	er Totals	60	12	93	20	113	0.0	0.0	1	12	15	2	0

53 Zack Baun

Pos.: LB Ht.: 6-3 Wt.: 225 Exp.: 4 College: Wisconsin

**₽** 

Regular Season Career GP/GS: (55/13); 2023: (10/5)

2023 REVIEW: vs. Tennessee (9/10): Started at SLB and played on special teams. Put his hands on the ball to set up a one-yard punt. at Carolina (9/18): Started at SLB and played on special teams. at Green Bay (9/24): Rotated in at SLB and on special teams. vs. Tampa Bay (10/1): Started at SLB and played on special teams. Finished with four tackles (three solo). at New England (10/8): Played in 50<sup>th</sup> NFL game, rotating in at LB and on special teams. at Houston (10/15): Started at SLB, finishing with five tackles (two solo), his first career pass breakup, and recorded his first career interception off QB C.J. Stroud, also losing a fumble on the interception return. vs. Jacksonville (10/19): Rotated in at LB and appeared on special teams. Finished with three tackles (two solo). at Indianapolis (10/29): Rotated in at LB and saw action on special teams. Finished with two solo tackles. at Minnesota (11/12): Rotated in at LB and saw action on special teams, finishing with two tackles.

ADDITIONAL STATS: Special Teams Tackles - (2020, 4), (2021, 8) (2022, 8); Total: 20; Blocked Field Goal Recoveries - (2021, 1).

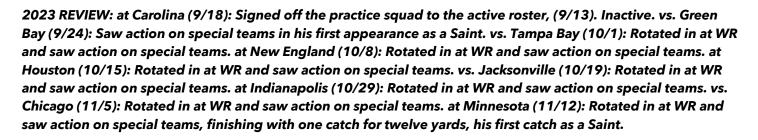
CAREER HIGHS: Tackles – 7 (2x), last vs. Miami (12/27/21); Solo Tackles – 6, last vs. Miami (12/27/21); Special Teams Tackles – 2 (3x), last vs. Cincinnati (10/16/22); Passes Defensed – 1, at Houston (10/15/23); Interceptions – 1, at Houston (10/15/23).

53 LB	Zack Baun												
Date	Орр.	GP	ST	Solo	Ast	Total	Sac	k/Yds	INT	Yds	PD	FF	FR
9/10	TEN	Х	Х	0	0	0	0.0	0.0	0	0	0	0	0
9/18	@CAR	Х	Х	0	0	0	0.0	0.0	0	0	0	0	0
9/24	@GB	Х		0	0	0	0.0	0.0	0	0	0	0	0
10/1	TB	Х	Х	3	1	4	0.0	0.0	0	0	0	0	0
10/8	@ NE	Х		0	0	0	0.0	0.0	0	0	0	0	0
10/15	@HOU	Х	Х	2	3	5	0.0	0.0	1	10	1	0	0
10/19	JAX	Х		2	1	3	0.0	0.0	0	0	0	0	0
10/29	@IND	Х		0	0	0	0.0	0.0	0	0	0	0	0
11/5	CHI	Х	Х	2	0	2	0.0	0.0	0	0	0	0	0
11/12	@MIN	Х		0	2	2	0.0	0.0	0	0	0	0	0
2023	Season	10	5	9	7	16	0.0	0.0	1	10	1	0	0
Caree	er Totals	55	13	34	20	54	0.0	0.0	1	10	1	0	0

5 Lynn Bowden Jr.

Pos.: WR Ht.: 6-1 Wt.: 204 Exp.: 3 College: Kentucky

Regular Season Career GP/GS: (19/4); 2023: (8/0)



CAREER HIGHS: Receptions – 8, at Buffalo (1/3/21); Receiving Yards – 82, vs. Kansas City (12/13/20); Long Reception – 22, vs. Kansas City (12/13/22).

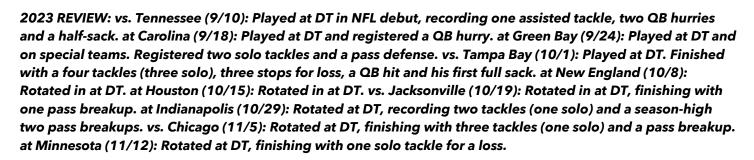
5 WR L	ynn Bow	den Jr	٠.					
					Rec	eiving		
Date	Орр.	GP	ST	Rec	Yds	Avg.	Lg	TD
9/18	@CAR			I	nactive	)		
9/24	@GB	X		0	0	0.0	0	0
10/1	ТВ	Χ		0	0	0.0	0	0
10/8	@NE	Χ		0	0	0.0	0	0
10/15	@HOU	Χ		0	0	0.0	0	0
10/19	JAX	Х		0	0	0.0	0	0
10/29	@IND	Χ		0	0	0.0	0	0
11/5	CHI	Χ		0	0	0.0	0	0
11/12	@MIN	Х		1	12	12.0	12	0
2023 5	Season	8	0	1	12	12.0	12	0
Saints	Career	8	0	1	12	12.0	12	0
Career	Totals	19	4	29	223	7.7	22	0



90 Bryan Bresee

Pos.: DT Ht.: 6-5 Wt.: 305 Exp.: R College: Clemson

Regular Season Career GP/GS: (10/0); 2023: (10/0)



CAREER HIGHS: Tackles – 4, vs. Tampa Bay (10/1/23); Solo Tackles – 3, vs. Tampa Bay (10/1/23); Tackles For Loss – 3, vs. Tampa Bay (10/1/23); Sacks – 1, vs. Tampa Bay (10/1/23); Passes Defensed – 2, at Indianapolis (10/29/23).

90 DT	Bryan Bre	see											
Date	Орр.	GP	ST	Solo	Ast	Total	Sac	k/Yds	INT	/Yds	PD	FF	FR
9/10	TEN	Х		0	1	1	0.5	4.0	0	0	0	0	0
9/18	@CAR	Х		0	0	0	0.0	0.0	0	0	0	0	0
9/24	@GB	Х		2	0	2	0.0	0.0	0	0	1	0	0
10/1	TB	Х		3	1	4	1.0	7.0	0	0	0	0	0
10/8	@ NE	Х		0	0	0	0.0	0.0	0	0	0	0	0
10/15	@ HOU	Х		0	0	0	0.0	0.0	0	0	0	0	0
10/19	JAX	Х		0	0	0	0.0	0.0	0	0	1	0	0
10/29	@IND	Х		1	1	2	0.0	0.0	0	0	2	0	0
11/5	CHI	Х		1	2	3	0.0	0.0	0	0	1	0	0
11/12	@ MIN	Х		1	0	1	0.0	0.0	0	0	0	0	0
2023	Season	10	0	8	5	13	1.5	11.0	0	0	5	0	0
Caree	r Totals	10	0	8	5	13	1.5	11.0	0	0	5	0	0

4 Derek Carr

Pos.: QB Ht.: 6-3 Wt.: 215 Exp.: 10 College: Fresno State

Regular Season Career GP/GS: (152/152); 2023: (10/10)

2023 REVIEW: vs. Tennessee (9/10): Started in Saints debut, completing 23-of-33 passes (69.7 pct.) for 305 yards with a TD and an interception. With his 143<sup>rd</sup> start since coming into the league in 2014, surpassed Tom Brady for most starts since that season. Carr had completions of 45 yards to WR Chris Olave and 41-yards to WR/RS Rashid Shaheed. Carr also became the 37<sup>th</sup> player to start a contest at the position for New Orleans and the 12<sup>th</sup> to win his first start with the club. at Carolina (9/18): Started and finished 21-of-36 passing for 228 yards and one interception. Monday night's win also marked the fourth time Carr has led a team to a 2-0 start, previously doing so in 2017, 2020, and 2021 as a member of the Raiders. Improved his record as a starter on Monday Night Football to 7-4. at Green Bay (9/24): Started and completed 13-of-18 passes (72.2 pct.) for 103 yards and a TD with a 104.6 passer rating. After being sacked in the third quarter, Suffered shoulder injury and did not return to the game. vs. Tampa Bay (10/1): Started and completed 23-of-37 passes for 127 yards. at New





England (10/8): Started at QB and completed 18-for-26 passes (69.2 pct.) for 183 yards, 2 TDs, and a 114.7 passer rating. Carr completed passes to nine different Saints receivers and improved his record against New England to 2-3 and had his first victory against Patriots at Gillette Stadium. at Houston (10/15): Started, finishing 32-of-50 passing (64.0 pct.) for 353 yards, a TD and an interception. Also carried once for two yards for a first down. Tenth-highest passing yardage total of career and highest total to date as a Saint. vs. Jacksonville (10/19): Started and completed 33-of-55 passes (60.0 pct.) for 301 yards, a TD and an interceptions. Also had three carries for 14 yards. First back-to-back performances of 300+ passing yards since weeks six and seven of the 2021 season and first back-to-back performances of 300+ passing yards by a Saints signal-caller since Drew Brees in Weeks 14 and 15 of the 2019 campaign. at Indianapolis (10/29): Started in his 150th career NFL contest, completing 19-of-27 passes for 310 yards and two TDs to lead the Saints to their fifth consecutive win over Indianapolis. Carr had his third straight contest of 300+ passing yards, the first time he has done so since the first three games of the 2021 season and now owns a 4-3 record starting against the Colts. Overall was Carr's 37th career game of at least 300 yards passing, tied for eighth in the NFL since 2014. vs. Chicago (11/5): Started, completing 25-of-34 passes for 211 yards, two touchdowns and a 108.8 passer rating. Carr evened his record as a starter against the Bears to 2-2. With the two touchdown passes, Carr moved into a tie for 35th all-time with former Bears signal-caller Jay Cutler. Finishing the day with 37,343 passing yards for his career, moved past QB Donovan McNabb for 28th all-time. at Minnesota (11/12): Started, completed 13-of-18 passes for 110 yards. Suffered a shoulder injury and went into the concussion protocol after taking a hit in the third quarter and did not return. Carr's 13 completions on the afternoon now give him 3,421 for his career, surpassing Pro Football Hall of Fame QB Joe Montana for 22nd all time.

CAREER HIGHS: Attempts – 59, at Tampa Bay (10/30/16); Completions – 40, at Tampa Bay (10/30/16); Completion Pct. – 91.20 (31-for-34), vs. Philadelphia (10/24/21); Passing Yards – 513, at Tampa Bay (10/30/16); Long Pass – 87, at LA Chargers (12/31/17); Interceptions – 3 (4x), last at Pittsburgh (12/24/22); Passing TDs – 4 (6x), last vs. Cleveland (9/30/18); Passer Rating – 140.2, vs. San Francisco (12/7/14); Rushes – 7 (2x), last vs. Denver (10/2/22); Rushing Yards – 58, vs. Houston (9/14/14); Long Rush – 41, vs. Houston (9/14/14); Rushing TDs – 1 (6x), last vs. Miami (12/26/20).

4 QB D	erek Carr															
							Passing						F	Rushing		
Date	Орр.	GP	ST	Comp	Att	Pct.	Yards	TD	INT	Lg	Rating	Att	Yds	Avg.	Lg	TD
9/10	TEN	X	X	23	33	69.7%	305	1	1	45	96.1	3	4	1.3	7	0
9/18	@CAR	Х	Х	21	36	58.3%	228	0	1	45	65.5	3	-4	-0.8	-1	0
9/24	@GB	Х	Х	13	18	72.2%	103	1	0	27	104.6	0	0	0.0	0	0
10/1	ТВ	Х	Х	23	37	62.2%	127	0	0	20	68.2	2	1	0.5	2	0
10/8	@NE	Х	Х	18	26	69.2%	183	2	0	33	114.7	2	4	2.0	5	0
10/15	@HOU	Х	Х	32	50	64.0%	353	1	1	51	83.2	1	2	2.0	2	0
10/19	JAX	Х	Х	33	55	60.0%	301	1	1	21	73.4	3	14	4.7	10	0
10/29	@IND	Х	Х	19	27	70.4%	310	2	0	58t	133.3	1	-1	-1.0	-1	0
11/5	СНІ	Х	Х	25	34	73.5%	211	2	0	31	108.8	3	3	1.0	4	0
11/12	@MIN	Х	Х	13	18	72.2%	110	0	0	23	87.7	1	10	10.0	10	0
2023	Season	10	10	220	334	65.9%	2,231	10	4	58t	87.6	19	33	1.7	10	0
Saints	s Career	10	10	220	334	65.9%	2,231	10	4	58t	89.9	19	33	1.7	10	0
Caree	r Totals	152	152	3,421	5,292	64.6%	37,453	227	103	87	91.6	297	878	3.0	41	6

## 43 Ryan Connelly

Pos.: LB Ht.: 6-2 Wt.: 234 Exp.: 4 College: Wisconsin



Regular Season Career GP/GS: (32/3); 2023: (1/1)

2023 REVIEW: vs. Tennessee (9/10): Gameday practice squad elevation. Rotated in at LB and on special teams.

ADDITIONAL STATS: Special Teams Tackles – (2020, 5), (2021, 3); Total: 8.

43 LB F	Ryan Conne	elly											
Date	Орр.	GP	ST	Solo	Ast	Total	Sac	k/Yds	INT	Yds	PD	FF	FR
9/10	TEN	Х		0	0	0	0.0	0.0	0	0	0	0	0
2023	Season	1	0	0	0	0	0.0	0.0	0	0	0	0	0
Saints	Career	1	0	0	0	0	0.0	0.0	0	0	0	0	0
Caree	r Totals	32	3	11	10	21	1.0	2.0	2	18	2	0	0

## 11 Cameron Dantzler

Pos.: CB Ht.: 6-2 Wt.: 188 Exp.: 4 College: Mississippi State



Regular Season Career GP/GS: (37/26); 2023: (2/0)

2023 REVIEW: vs. Green Bay (9/24): Signed to practice squad, (9/20). Gameday practice squad elevation. Played on special teams. vs. Tampa Bay (10/1): Gameday practice squad elevation. Appeared on special teams.

ADDITIONAL STATS: Special Teams Tackles - (2021, 1); Total: 1.

CAREER HIGHS: Tackles – 7, at Tampa Bay (9/22/19); Solo Tackles – 3 (2x), last vs. Washington (9/29/19); Interceptions – 1 (2x), last vs. Washington (9/29/19); Passes Defensed – 3, at New Orleans (10/2/22-London); Special Teams Tackle – 1, vs. Pittsburgh (12/9/21).

11 CB	Cameron [	Dantzl	er										
Date	Орр.	GP	ST	Solo	Ast	Total	Sac	k/Yds	INT	Yds	PD	H	FR
9/24	@GB	Х		0	0	0	0.0	0.0	0	0	0	0	0
10/1	TB	Х		0	0	0	0.0	0.0	0	0	0	0	0
2023	Season	2	0	0	0	0	0.0	0.0	0	0	0	0	0
Saints	Career	2	0	0	0	0	0.0	0.0	0	0	0	0	0
Caree	r Totals	37	26	125	23	148	0.0	0.0	3	0	17	3	2

### 56 Demario Davis

Pos.: LB Ht.: 6-2 Wt.: 248 Exp.: 12 College: Arkansas

25°

Regular Season Career GP/GS: (187/173); 2023: (10/10)

2023 REVIEW: vs. Tennessee (9/10): Started at MLB, recording a team-high 10 tackles (9 solo), including a tackle for loss. at Carolina (9/18): Started at MLB and tied for a team-high with seven tackles (4 solo), a fourth quarter

third down sack, tackle for loss, and a QB hurry. Davis led the way for the Saints defense to hold Carolina to 17 points, marking the tenth consecutive game in which the defense held an opponent to less than 20 points, a franchise record. at Green Bay (9/24): Started at MLB and recorded three tackles (one solo) and a QB hurry. Davis' lone solo tackle brought his career total to 800. vs. Tampa Bay (10/1): Started at MLB and finished with five tackles (two solo). at New England (10/8): Started at MLB and finished with six tackles (three solo) and one pass breakup. Helped lead the Saints defense to a 34-0 shutout win over the Patriots, where they surrendered only 156 total net yards. at Houston (10/15): Started at MLB, finishing with a team-high seven tackles (four solo), two stops for loss, two QB hurries, a pass breakup, and a sack. vs. Jacksonville (10/19): Started at MLB, recording four tackles (three solo). at Indianapolis (10/29): Started at MLB and led the team in tackles, recording a season-high 13 stops (six solo), one quarterback hit and one pass defense. Davis surpassed 600 tackles in his Saints career, now with 609 stops. vs. Chicago (11/5): Made 90th start as a Saint at MLB, finishing with a team-high nine tackles (seven solo), a stop for loss, a QB hit and a sack/forced fumble. Davis' fourth quarter sack/forced fumble was his first of 2023, helping clinch a victory. at Minnesota (11/12): Started at MLB, tying for a team-high nine tackles (six solo) with a sack, his fourth of season. Davis now has 403 solo stops as a member of the Black and Gold, surpassing the 400-career mark.

ADDITIONAL STATS: Special Teams Tackles – (2012, 16); (2013, 6); (2014, 2); Total: 24.

CAREER HIGHS: Tackles – 15, vs. Kansas City (12/20/20); Solo Tackles – 11 (2x), vs. Pittsburgh (11/9/14) and vs. Miami (9/24/17); Sacks – 2 (4x), last vs. Cincinnati (10/16/22); Interceptions – 1 (3x), last at Tampa Bay (12/5/22); Passes Defensed – 4, at Tampa Bay (11/17/19); Forced Fumbles – 1 (3x), last vs. Atlanta (11/22/18); Fumble Recoveries – 1 (7x), last vs. Tampa Bay (9/18/22).

56 LB	Demario D	avis											
Date	Орр.	GP	ST	Solo	Ast	Total	Sac	k/Yds	INT.	Yds	PD	FF	FR
9/10	TEN	Х	Х	9	1	10	0.0	0.0	0	0	0	0	0
9/18	@CAR	Χ	Х	4	3	7	1.0	5.0	0	0	0	0	0
9/24	@GB	Χ	Х	1	2	3	0.0	0.0	0	0	0	0	0
10/1	TB	Χ	Х	2	3	5	0.0	0.0	0	0	0	0	0
10/8	@ NE	Χ	Х	3	3	6	0.0	0.0	0	0	1	0	0
10/15	@ HOU	Χ	Х	4	3	7	1.0	12.0	0	0	1	0	0
10/19	JAX	Χ	Х	3	1	4	0.0	0.0	0	0	0	0	0
10/29	@IND	Х	Х	6	7	13	0.0	0.0	0	0	1	0	0
11/5	CHI	Χ	Х	7	2	9	1.0	4.0	0	0	0	1	0
11/12	@MIN	Χ	Х	6	3	9	1.0	5.0	0	0	0	0	0
2023	Season	10	10	45	28	73	4.0	26.0	0	0	3	1	0
Saints	s Career	91	91	402	225	627	26.5	199.5	2	5	37	3	2
Caree	er Totals	187	173	831	456	1287	40.0	291.0	3	5	54	4	7

77 Cameron Erving

Pos.: T Ht.: 6-5 Wt.: 315 Exp.: 9 College: Florida State

**Æ** 

Regular Season Career GP/GS: (96/57); 2023: (1/1)

2023 REVIEW: Signed to the practice squad, (10/4). vs. Jacksonville (10/19): Gameday elevation from the practice squad. Made his first start as a Saint at RT, recovering one fumble.

55 Isaiah Foskey

Pos.: DE Ht.: 6-5 Wt.: 265 Exp.: R College: Notre Dame



Regular Season Career GP/GS: (7/0); 2023: (7/0)

2023 REVIEW: vs. Tennessee (9/10): Inactive. at Carolina (9/18): Played on defense and special teams in NFL debut. at Green Bay (9/24): Rotated in at DE and played on special teams. Recorded first NFL stats, finishing with four tackles (three solo). vs. Tampa Bay (10/1): Played on defense and on special teams, recording three tackles (one solo). at New England (10/8): Played on defense and special teams, recording one assisted tackle. at Houston (10/15): Rotated in at DE and saw action on special teams. vs. Jacksonville (10/19): Rotated in at DE and appeared on special teams. at Indianapolis (10/29): Rotated in at DE and saw action on special teams, finishing with one pass breakup, the first of his career. vs. Chicago (11/5): Rotated in at DE and saw action on special teams. Left the game in the first quarter (thigh) and did not return. at Minnesota (11/12): Inactive.

CAREER HIGHS: Tackles – 4, at Green Bay (9/24/23); Solo Tackles – 3, at Green Bay (9/24/23); Passes Defensed – 1, at Indianapolis (10/29/23).

55 DE	Isaiah Fos	key											
Date	Орр.	GP	ST	Solo	Ast	Total	Sac	k/Yds	INT.	Yds	PD	FF	FR
9/10	TEN							nactive	9				
9/18	@CAR	Χ		0	0	0	0.0	0.0	0	0	0	0	0
9/24	@GB	Χ		3	1	4	0.0	0.0	0	0	0	0	0
10/1	ТВ	Χ		1	2	3	0.0	0.0	0	0	0	0	0
10/8	@ NE	Χ		0	1	1	0.0	0.0	0	0	0	0	0
10/15	@HOU	Х		0	0	0	0.0	0.0	0	0	0	0	0
10/19	JAX	Х		0	0	0	0.0	0.0	0	0	0	0	0
10/29	@IND	Х		0	0	0	0.0	0.0	0	0	1	0	0
11/5	CHI	Х		0	0	0	0.0	0.0	0	0	0	0	0
11/12	@MIN							nactive	•				
2023	Season	8	0	4	4	8	0.0	0.0	0	0	1	0	0
Caree	r Totals	8	0	4	4	8	0.0	0.0	0	0	1	0	0

73 Max Garcia

Pos.: G Ht.: 6-4 Wt.: 309 Exp.: 9 College: Florida

Regular Season Career GP/GS: (114/62); 2023: (9/3)

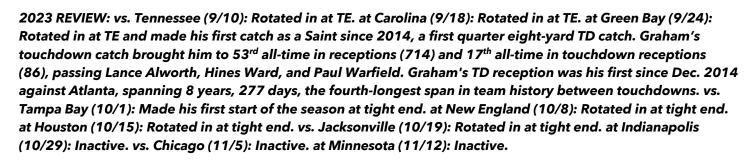


2023 REVIEW: vs. Tennessee (9/10): Saw action on special teams. at Carolina (9/18): Played on special teams. at Green Bay (9/24): Saw action on special teams. vs. Tampa Bay (10/1): Rotated in at RG and saw action on special teams. at New England (10/8): Rotated in at T in the jumbo package, RG and also saw action on special teams. at Houston (10/15): Made his first start as a Saint at LG. vs. Jacksonville (10/19): Started at LG. at Indianapolis (10/29): Started at LG, blocking for a unit that gained a season-high 511 total net yards and 161 yards rushing. vs. Chicago (11/5): Saw action on special teams. at Minnesota (11/12): Saw action on special teams.

## 80 Jimmy Graham

Pos.: TE Ht.: 6-7 Wt.: 265 Exp.: 13 College: Miami (Fla.)

Regular Season Career GP/GS: (191/134); 2023: (7/1)



CAREER HIGHS: Receptions – 10 (5x), last vs. San Francisco (11/9/14); Receiving Yards – 179, at Tampa Bay (9/15/13); Long Reception – 59, at Jacksonville (10/2/11); Receiving TDs – 2 (17x), last at Jacksonville (12/27/20).

80 TE Ji	immy Gra	aham						
					Rec	eiving		
Date	Орр.	GP	ST	Rec	Yds	Avg.	Lg	TD
9/10	TEN	Х		0	0	0.0	0	0
9/18	@CAR	Х		0	0	0.0	0	0
9/24	@GB	Х		1	8	8.0	8	1
10/1	ТВ	Х	Х	0	0	0.0	0	0
10/8	@NE	Х		0	0	0.0	0	0
10/15	@HOU	Х		0	0	0.0	0	0
10/19	JAX	Х		0	0	0.0	0	0
10/29	@IND			lr	nactive			
11/5	CHI			lr	nactive			
11/12	@MIN			Ir	nactive			
2023 5	eason	7	1	1	8	8.0	8	1
Saints	Career	85	52	387	4,760	12.3	59	53
Career	· Totals	191	134	714	8,514	11.9	59	86

96 Carl Granderson

Pos.: DE Ht.: 6-5 Wt.: 261 Exp.: 5 College: Wyoming

Regular Season Career GP/GS: (64/17); 2023: (10/10)

2023 REVIEW: vs. Tennessee (9/10): Started at RDE, recording three tackles (1 solo), 1.5 sacks, a tackle for loss, and four QB hurries. at Carolina (9/18): Started at RDE, recording two solo tackles, a sack, 2 QB hurries, a tackle for loss, and a sack/forced fumble on QB Bryce Young. at Green Bay (9/24): Started at RDE and saw action on special teams, recording four tackles (two solo). vs. Tampa Bay (10/1): Started at RDE and saw action on special teams, finishing with four tackles (two solo). at New England (10/8): Started at RDE, finishing with four tackles (three solo), three tackles for loss, two QB hits, and a sack. Helped lead the Saints defense to a 34-0 shutout win over the Patriots, while surrendering only 156 total net yards. at Houston (10/15): Started at RDE, recording six tackles (three solo), two stops for loss, a QB hit, and a sack. vs. Jacksonville (10/19): Started at RDE, recording six





tackles (tied a career high with five solo stops), a tackle for loss, and recovered his first fumble of the season. at Indianapolis (10/29): Started at RDE, finishing with five tackles (three solo), a tackle for loss, three QB hits, and a sack. Granderson leads the Black and Gold with 5.5 sacks in the 2023 campaign, tying a career-best after only eight weeks. vs. Chicago (11/5): Started at RDE and finished with six tackles (four solo), a tackle for loss, and a QB hit. at Minnesota (11/12): Started at RDE and recorded four tackles (one solo) with a QB hit.

ADDITIONAL STATS: Blocked Field Goals – (2021, 1); Total: 1; Special Teams Tackles – (2021, 1); Total: 1.

CAREER HIGHS: Tackles – 7 (2x), vs. L.A. Rams (11/20/22) and vs. Atlanta (12/18/22); Solo Tackles – 5 (2x), vs. Jacksonville (10/19/23) and vs. Cleveland (12/24/22); Tackles for Loss – 3 (2x), last at New England (10/8/23); Sacks – 2, at Carolina (1/3/21). Forced Fumbles – 1 (3x), vs. Tampa Bay (9/13/20), at Atlanta (12/6/20) and at Carolina (9/18/23); Fumble Recoveries – 1 (2x), vs. Jacksonville (10/19/23) and at Tampa Bay (12/5/22); Passes Defensed – 1, vs. Green Bay, (9/27/20). Blocked Field Goals – 1, at Carolina (9/19/21).

96 DE	Carl Grand	dersor	1										
Date	Орр.	GP	ST	Solo	Ast	Total	Sac	k/Yds	INT	/Yds	PD	FF	FR
9/10	TEN	Χ	Х	1	2	3	1.5	9.0	0	0	0	0	0
9/18	@CAR	Χ	Х	2	0	2	1.0	3.0	0	0	0	1	0
9/24	@GB	Χ	Х	2	2	4	0.0	0.0	0	0	0	0	0
10/1	TB	Χ	Х	2	2	4	0.0	0.0	0	0	0	0	0
10/8	@ NE	Χ	Х	3	1	4	1.0	13.0	0	0	0	0	0
10/15	@ HOU	Х	Х	3	3	6	1.0	10.0	0	0	0	0	0
10/19	JAX	Х	Х	5	1	6	0.0	0.0	0	0	0	0	1
10/29	@IND	Х	Х	3	2	5	1.0	3.0	0	0	0	0	0
11/5	CHI	Х	Х	4	2	6	0.0	0.0	0	0	0	0	0
11/12	@MIN	Х	Х	1	3	4	0.0	0.0	0	0	0	0	0
2023	Season	10	10	26	18	44	5.5	38.0	0	0	0	1	1
Caree	er Totals	64	17	85	60	145	20.0	134.5	0	0	1	3	2

48 J.T. Gray

Pos.: DB Ht.: 6-0 Wt.: 202 Exp.: 6 College: Mississippi State

**₹** 

Regular Season Career GP/GS: (74/0); 2023: (7/0)

2023 REVIEW: vs. Tennessee (9/10): Inactive (shoulder). at Carolina (9/18): Made season debut on special teams, recording one tackle. at Green Bay (9/24): Saw action on special teams and recorded two tackles. vs. Tampa Bay (10/1): Played at S and on special teams, finishing with one assisted tackle. at New England (10/8): Played on special teams before departing in third quarter (hamstring). at Houston (10/15): Inactive (hamstring). vs. Jacksonville (10/19): Inactive (hamstring). at Indianapolis (10/29): Returned to action and played on special teams, recording one tackle. vs. Chicago (11/5): Saw action on special teams. at Minnesota (11/12): Played on special teams.

ADDITIONAL STATS: Special Teams Tackles – (2018, 2); (2019, 16); (2020, 7), (2021, 19), (2022, 12), (2023, 4); Total: 60; Special Teams Fumble Recoveries – (2019, 1); Total: 1.

CAREER HIGHS: Tackles – 2 (2x), last at Carolina (9/25/22); Solo Tackles – 1 (6x), last vs. Carolina (1/8/23); Passes Defensed – 1, at Carolina (1/3/21); Sacks – 1 (2x), vs Seattle (10/9/22) and vs. Carolina (1/8/23); Special

Teams Tackles -3 (2x), last vs. Minnesota (10/2/2); Blocked Punts -1, at Chicago (10/20/19); Special Teams Fumble Recoveries -1, vs. Carolina (11/24/19).

48 DB	J.T. Gray												
Date	Орр.	GP	ST	Solo	Ast	Total	Sac	k/Yds	INT	/Yds	PD	FF	FR
9/10	TEN							nactive	•				
9/18	@CAR	Х		0	0	0	0.0	0.0	0	0	0	0	0
9/24	@GB	Х		0	0	0	0.0	0.0	0	0	0	0	0
10/1	ТВ	Χ		0	1	1	0.0	0.0	0	0	0	0	0
10/8	@ NE	Χ		0	0	0	0.0	0.0	0	0	0	0	0
10/15	@HOU							nactive	•				
10/19	JAX							nactive	•				
10/29	@IND	Х	0	0	0	0	0.0	0.0	0	0	0	0	0
11/5	CHI	Х	0	0	0	0	0.0	0.0	0	0	0	0	0
11/12	@MIN	Х	0	0	0	0	0.0	0.0	0	0	0	0	0
2023	Season	7	0	0	1	1	0.0	0.0	0	0	0	0	0
Caree	r Totals	74	0	6	5	11	2.5	12.5	0	0	1	0	0

19 Blake Grupe

Pos.: K Ht.: 5-7 Wt.: 156 Exp.: R College: Notre Dame

Regular Season Career GP: (10); 2023: (10)



2023 REVIEW: vs. Tennessee (9/10): Handled the kicking duties in his NFL debut. Finished perfect three-forthree on field goal attempts, with a long of 52 yards, and made his lone PAT. Became first Saints rookie to kick three field goals in debut. Had all five kickoffs sail through the end zone for touchbacks. at Carolina (9/18): Handled kicking duties. Finished two-for-two on FGs with a long of 28 yards and made both PATs. Had all five kickoffs sail through the end zone for touchbacks. at Green Bay (9/24): Handled kicking duties. Finished one-fortwo on field goal attempts and made both PATs. Also had three of his four kickoffs sail through the end zone for touchbacks. vs. Tampa Bay (10/1): Handled kicking duties. Finished three-of-three on field goal attempts with a long of 44 yards. Had all four of his kickoffs sail through the end zone for touchbacks. at New England (10/8): Handled kicking duties. Finished two-for-two on field goal attempts with a long of 54 yards, and went a perfect 4-for-4 on PATs. Had five kickoffs sail through the end zone for touchbacks. First Saint since John Carney (9/26/04 at St. Louis) to kick two field goals of at least 50 yards in a contest, fifth Saint over and sixth occurrence in franchise history. NFC Special Teams Player of the Week. at Houston (10/15): Handled kicking duties. Finished two-for-four on field goal attempts with a long of 48 yards, and made lone PAT. Had three kickoffs sail through the end zone for touchbacks. vs. Jacksonville (10/19): Handled kicking duties. Finished three-for-four on field goal attempts with a long of 42 yards, and made his lone PAT attempt. Had six kickoffs sail through the end zone for touchbacks. at Indianapolis (10/29): Handled kicking duties. Drilled his lone field goal attempt from 27 yards out and went five-for-five on PAT attempts. Also had a season-high seven kickoffs sail through the end zone for touchbacks. vs. Chicago (11/5): Handled kicking duties. Finished one-of-two on field goal attempts with a career-long of 55 yards, and finished three-of-three on PATs. Had five kickoffs sail through the end zone for touchbacks. at Minnesota (11/12): Handled the kicking duties. Finished one-for-one on his lone field goal attempt from 48 yards out. Also had all four kickoffs sail through the end zone for touchbacks.

ADDITIONAL STATS: Touchbacks – (2023, 47); Total: 47.

CAREER HIGHS: Field Goals Made -3 (3x), last vs. Jacksonville (10/19/23); Field Goal Attempts -4 (2x), vs. Jacksonville (10/19/23) and at Houston (10/15/23); Longest Field Goal Made -55, vs. Chicago (11/5/23); PATs

Made-5, at Indianapolis (10/29/23); PATs Attempted -5, at Indianapolis (10/29/23); Points -10 (3x), last vs. Jacksonville (10/19/23); Touchbacks -7, at Indianapolis (10/29/23).

19 K Bla	ke Grupe																			
				Fi	ield Goals			1-	19	20-	-29	30	-39	40	-49	50	)+	PA	ιTs	
Date	Орр.	GP	М	Α	Pct.	Lg	Blk	M	Α	М	Α	M	Α	М	Α	М	A	М	Α	Pts
9/10	TEN	Х	3	3	100.0%	52	0	0	0	1	1	1	1	0	0	1	1	1	1	10
9/18	@CAR	Х	2	2	100.0%	28	0	0	0	2	2	0	0	0	0	0	0	2	2	8
9/24	@GB	Х	1	2	50.0%	25	0	0	0	1	1	0	0	0	1	0	0	2	2	5
10/1	ТВ	Х	3	3	100.0%	44	0	0	0	0	0	2	2	1	1	0	0	0	0	9
10/8	@NE	Х	2	2	100.0%	54	0	0	0	0	0	0	0	0	0	2	2	4	4	10
10/15	@HOU	Х	2	4	50.0%	48	0	0	0	0	1	0	0	2	2	0	1	1	1	7
10/19	JAX	Х	3	4	75.0%	42	0	0	0	1	1	1	1	1	1	0	1	1	1	10
10/29	@IND	Х	1	1	100.0%	27	0	0	0	1	1	0	0	0	0	0	0	5	5	8
11/5	CHI	Х	1	2	50.0%	55	0	0	0	0	0	0	0	0	1	1	1	3	3	6
11/12	@MIN	Х	1	1	100.0%	48	0	0	0	0	0	0	0	1	1	0	0	0	0	3
2023 \$	Season	10	19	24	79.2%	55	0	0	0	6	7	4	4	5	7	4	6	19	19	76
Caree	r Totals	10	19	24	79.2%	55	0	0	0	6	7	4	4	5	7	4	6	19	19	76

3 Jake Haener

Pos.: QB Ht.: 6-1 Wt.: 200 Exp.: R College: Fresno State



Regular Season Career GP: (0); 2023: (0)

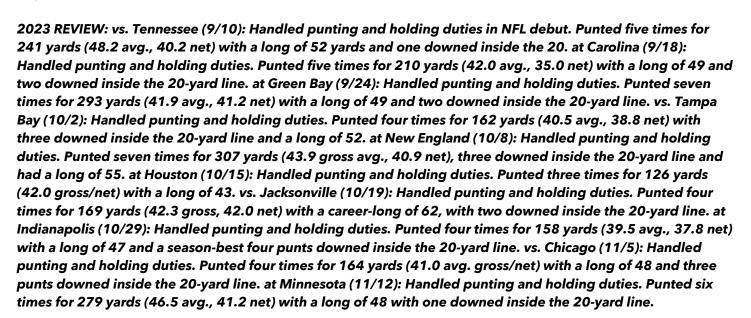
2023 REVIEW: vs. Tennessee (9/10): Placed on Reserve/Suspended by Commissioner, (9/8). vs. Jacksonville (10/19): Activated from Reserve/Suspended By Commissioner, (10/16), with team holding roster exemption through Week Seven. at Indianapolis (10/29): Inactive. vs. Chicago (11/5): Inactive. at Minnesota (11/12): Inactive.

	ke Haene						Passing							Rushing		
	T					1	Passing	1						tusning	_	
Date	Орр.	GP	ST	Comp	Att	Pct.	Yards	TD	INT	Lg	Rating	Att	Yds	Avg.	Lg	TD
9/10	TEN					Res	serve/Suspe	nded b	y Com	missi	oner					
9/18	@CAR					Res	serve/Suspe	nded b	y Com	missi	oner					
9/24	@GB					Res	serve/Suspe	nded b	y Com	missi	oner					
10/1	ТВ			Reserve/Suspended by Commissioner												
10/8	@NE			Reserve/Suspended by Commissioner												
10/15	@HOU					Res	serve/Suspe	nded b	y Com	missi	oner					
10/19	JAX						Rost	er Exen	nption							
10/29	@IND							Inactiv	е							
11/5	СНІ							Inactiv	е							
11/12	@MIN							Inactiv	е							
2023	Season	0	0	0	0	#DIV/0!	0	0	0	0	0.0	0	0	#DIV/0!	0	0
Caree	r Totals	0	0	0	0	#DIV/0!	0	0	0	0	0.0	0	0	#DIV/0!	0	0

## 39 Lou Hedley

Pos.: P Ht.: 6-4 Wt.: 220 Exp.: R College: Miami (Fla.)

Regular Season Career GP: (9); 2023: (9)



CAREER HIGHS: Punts - 7 (2x), at New England (10/8/23) and at Green Bay (9/24/23); Yards - 307, at New England (10/8/23); Gross Punting Average - 48.2, at Tennessee (9/10/23); Net Punting Average - 42.0, at Houston (10/15/23). Punts Inside the 20-Yard Line - 4, at Indianapolis (10/29/23); Longest Punt - 62, vs. Jacksonville (10/19/23).

39 P Lo	u Hedley									
Date	Орр.	GP	No	Yds	Avg	Net	TB	In20	Lg	Blk
9/10	TEN	X	5	241	48.2	40.2	0	1	52	0
9/18	@CAR	Х	5	210	42.0	35.0	1	2	49	0
9/24	@GB	Χ	7	293	41.9	41.2	0	2	49	0
10/1	ТВ	Χ	4	162	40.5	38.8	0	3	52	0
10/8	@NE	Х	7	307	43.9	40.9	1	3	55	0
10/15	@HOU	Х	3	126	42.0	42.0	0	0	43	0
10/19	JAX	Χ	4	169	42.3	42.0	0	2	62	0
10/29	@IND	Х	4	158	39.5	37.8	0	4	47	0
11/5	СНІ	Х	4	164	41.0	41.0	0	3	48	0
11/12	@MIN	Χ	6	279	46.5	41.2	1	1	48	0
2023 9	Season	10	49	2,109	43.0	40.0	3	21	62	0
Caree	r Totals	10	49	2,109	43.0	40.0	3	21	62	0



7 Taysom Hill

Pos.: QB Ht.: 6-2 Wt.: 221 Exp.: 7 College: Brigham Young



Regular Season Career GP/GS: (91/39); 2023: (10/5)

2023 REVIEW: vs. Tennessee (9/10): Rotated in at QB and played on special teams. Rushed three times for four yards and recorded one coverage tackle. at Carolina (9/18): Started at WR and played at QB, RB, TE, and on special teams. Finished the game 1-for-1 passing for eight yards, had nine carries for 75 yards, and caught one pass for -1 yards. at Green Bay (9/24): Saw action on offense and special teams, appearing at QB, RB, and TE. Rushed four times for 12 yards and caught one pass for nine yards. vs. Tampa Bay (10/1): Started at WR and appeared at QB, TE and special teams. Rushed four times for ten yards, caught one pass for seven yards, and completed his lone pass attempt for 13 yards. at New England (10/8): Rotated in at QB, TE, and on special teams. Caught one pass for one yard and rushed three times for 19 yards. at Houston (10/15): Started at TE and appeared at QB, WR, and on special teams. Finished one-of-one passing for four yards, rushed once for two yards and caught a career-best seven passes for 49 yards. vs. Jacksonville (10/19): Started at WR and appeared on offense and special teams. Finished with five carries for 18 yards and a TD, his first of the season, and caught four passes for 50 yards. Hill's touchdown run was the  $24^{th}$  of his career, eighth all-time in franchise history. at Indianapolis (10/29): Started at TE and appeared at QB, WR, and on special teams. Had nine rushing attempts for a season-best and team-best 63 yards with a season-and-team best two rushing TDs. Also caught one pass for 14 yards, and went one-of-two passing for 44 yards, finding WR/RS Rashid Shaheed for a 44-yard completion to set up a touchdown. Hill's touchdown second quarter 20-yard touchdown run was the longest run on the season by a Saints rusher. Hill's two touchdown runs marked the sixth time he has had multiple touchdown rushes in a game, his first since 2021 (12/19/21 vs. N.Y. Jets). vs. Chicago (11/5): Saw action at QB, WR, TE, and on special teams. Hill became the first player to have at least ten career rushing touchdowns, passing touchdowns and career receiving touchdowns since QB/HB Frank Gifford. Overall, Hill led New Orleans in rushing with 11 carries for 52 yards, had four receptions for 13 yards and tossed the three-yard go-ahead touchdown in the fourth quarter to TE Juwan Johnson. Hill's 20 receptions on the season are a career-high. at Minnesota (11/12): Started at TE. seeing action at QB and on special teams. Finished with two catches for 17 yards one run for six yards.

ADDITIONAL STATS: Special Teams Tackles – (2017, 4), (2018, 6), (2019, 2), (2021, 1); (2023, 1); Total: 14; Blocked Punts – (2018, 1); Total: 1.

CAREER HIGHS: Passing Attempts – 41, vs. Dallas (12/2/21); Completions – 28, at Philadelphia (12/13/20); Passing Yards – 291, at Philadelphia (12/13/20); Long Completion – 70, vs. Dallas (12/2/21); Passing TDs – 2 (3x), last vs. Dallas (12/2/21); Interceptions – 4, vs. Dallas (12/2/21); Receptions – 7, at Houston (10/15/23); Receiving Yards – 63, vs. Arizona (10/27/19); Long Reception – 45, at Carolina (12/29/19); Receiving TDs – 1 (11x), last vs. Chicago (11/5/23); Rushes – 14, at Atlanta (12/6/20); Rushing Yards – 112, vs. Seattle (10/9/22); Long Rush – 60, vs. Seattle (10/9/22); Rushing TDs – 3, vs. Seattle (10/9/22); Kickoff Returns – 3 (2x), vs. Seattle (10/9/22) and at Atlanta (9/23/18); Kickoff Return Yards – 69, vs. Seattle (10/9/22); Long Kickoff Return – 47, vs. Cleveland (10/6/18); Special Teams Tackles – 2 (2x), last at Baltimore (10/21/18); Special Teams Fumble Recoveries – 1, vs. Seattle (10/9/22); Total: 1; Blocked Punts – 1, at Tampa Bay (12/9/18).

7 QB 1	aysom	Hill																			
					R	ushing				Rec	eiving						Pas	sing			
Date	Орр.	GP	ST	Att	Yds	Avg.	Lg	TD	Rec	Yds	Avg.	Lg	TD	Comp	Att	Pct.	Yards	TD	INT	Lg	Rating
9/10	TEN	X		3	4	1.3	4	0	0	0	0.0	0	0	0	0	0%	0	0	0	0	0
9/18	@CAR	X	X	9	75	8.3	19	0	1	-1	-1.0	1	0	1	1	100%	8	0	0	8	100
9/24	@GB	X		4	12	3.0	6	0	1	9	9.0	9	0	0	0	0%	0	0	0	0	0
10/1	ТВ	X	Х	4	10	2.5	4	0	1	7	7.0	7	0	1	1	100%	13	0	0	13	118.8
10/8	@NE	X		3	19	6.3	12	0	1	1	1.0	1	0	0	0	0%	0	0	0	0	0
10/15	@HOU	X	X	1	2	2.0	2	0	7	49	7.0	11	0	1	1	100%	4	0	0	4	83.3
10/19	JAX	X	X	5	18	3.6	6	1	4	50	12.5	19	0	0	0	0%	0	0	0	0	0
10/29	@IND	X	X	9	63	7.0	20	2	1	14	14.0	14	0	1	2	50%	44	0	0	44	95.8
11/5	CHI	X		11	52	4.7	14	0	4	13	3.3	6	1	1	1	100%	3	1	0	3t	118.8
11/12	@MIN	X	Х	1	6	6.0	6	0	2	17	8.5	11	0	0	0	0%	0	0	0	0	0
2023 S	eason	10	6	50	261	5.2	20	3	22	159	7.2	19	1	5	6	83%	72	1	0	44	156.3
Career	Totals	91	40	367	2,019	5.5	60t	26	65	624	9.6	45t	10	190	293	64.8%	2,337	11	8	70t	90.5

84 J.P. Holtz

Pos.: TE Ht.: 6-3 Wt.: 255 Exp.: 5 College: Pittsburgh

Regular Season Career GP/GS: (51/10); 2023: (1/0)

2023 REVIEW: at Houston (10/15): Signed to the practice squad, (10/11). Gameday elevation from the practice squad. Rotated in at FB. Practice squad contract terminated, Oct. 23.

CAREER HIGHS: Receptions – 3, vs. Dallas (12/5/19); Receiving Yards – 56, vs. Dallas (12/5/19); Long Reception – 30, vs. Dallas (12/5/19); Receiving TDs – 0.

84 TE .	J.P. Holtz	2						
					Rec	eiving	J	
Date	Орр.	GP	ST	Rec	Yds	Avg.	Lg	TD
10/15	@HOU	Х		0	0	0.0	0	0
2023 5	Season	1	0	0	0	0.0	0	0
Saints	Career	7	2	0	0	0.0	0	0
Career	Totals	51	10	7	91	13.0	30	0

31 Jordan Howden

Pos.: DB Ht.: 6-0 Wt.: 209 Exp.: R College: Minnesota

Regular Season Career GP/GS: (9/3); 2023: (9/3)

2023 REVIEW: vs. Tennessee (9/10): Rotated in at S and played on special teams. at Carolina (9/18): Rotated in at S and played on special teams. at Green Bay (9/24): Made his first career start at SS. Recorded four tackles (one solo). vs. Tampa Bay (10/1): Inactive (finger). at New England (10/8): Started at SS and played on special teams, finishing with one solo tackle and two pass breakups, including one to set up an interception. Helped lead the Saints to a 34-0 shutout win at New England, surrendering only 111 net passing yards. at Houston (10/15): Rotated in at S and played on special teams. Finished with two tackles (one solo). vs. Jacksonville (10/19): Rotated in at S and played on special teams, finishing with one tackle. at Indianapolis (10/29): Started at SS and appeared on special teams. Finished with a season-high eight tackles (four solo) and a pass breakup. vs. Chicago (11/5): Rotated in at S and played on special teams. at Minnesota (11/12): Played on special teams.





CAREER HIGHS: Tackles – 8, at Indianapolis (10/29/23); Solo Tackles – 4, at Indianapolis (10/29/23); Passes Defensed – 2, at New England, (10/29/23).

31 DB	Jordan Ho	wden												
Date	Орр.	GP	ST	Solo	Ast	Total	Sac	k/Yds	INT	Yds	PD	FF	FR	
9/10	TEN	Χ		0	0	0	0.0	0.0	0	0	0	0	0	
9/18	@CAR	Χ		0	0	0	0.0	0.0	0	0	0	0	0	
9/24	@GB	Χ	Х	1	3	4	0.0	0.0	0	0	0	0	0	
10/1	ТВ		Inactive											
10/8	@ NE	Χ	Х	1	0	1	0.0	0.0	0	0	2	0	0	
10/15	@HOU	Х		1	1	2	0.0	0.0	0	0	0	0	0	
10/19	JAX	Χ		0	1	1	0.0	0.0	0	0	0	0	0	
10/29	@IND	Χ	Х	4	4	8	0.0	0.0	0	0	1	0	0	
11/5	CHI	Χ		0	0	0	0.0	0.0	0	0	0	0	0	
11/12	@MIN	Χ		0	0	0	0.0	0.0	0	0	0	0	0	
2023	Season	9	3	7	9	16	0.0	0.0	0	0	3	0	0	
Caree	er Totals	9	3	7	9	16	0.0	0.0	0	0	3	0	0	

74 James Hurst

Pos.: OL Ht.: 6-5 Wt.: 310 Exp.: 10 College: North Carolina

Regular Season Career GP/GS: (143/88); 2023: (8/8)

2023 REVIEW: vs. Tennessee (9/10): Started at LG. at Carolina (9/18): Started at LG, blocking for a rushing attack that gained 134 yards and two touchdowns. at Green Bay (9/24): Started at LG. Moved to RG for the remainder of the contest during the second quarter after Cesar Ruiz left (concussion). vs. Tampa Bay (10/1): Started at RG. at New England (10/8): Started at LG. at Houston (10/15): Started at LT. Left the game with an ankle injury in the second quarter. vs. Jacksonville (10/19): Inactive (ankle). at Indianapolis (10/29): Inactive (ankle). vs. Chicago (11/5): Returned to action and started at LG. at Minnesota (11/12): Started at LG.

52 D'Marco Jackson

Pos.: LB Ht.: 6-1 Wt.: 233 Exp.: 2 College: Appalachian State

Regular Season Career GP/GS: (10/0); 2023: (10/0)

2023 REVIEW: vs. Tennessee (9/10): Saw action on special teams in his NFL debut, recording two special teams tackles. at Carolina (9/18): Saw action on special teams. Recovered the onside kick at the end of the game to help New Orleans seal the victory and start 2-0 for the first time since 2013. at Green Bay (9/24): Saw action on special teams. vs. Tampa Bay (10/1): Saw action on special teams and recorded one tackle. at New England (10/8): Saw action on special teams and recorded two tackles. at Houston (10/15): Saw action on special teams. vs. Jacksonville (10/19): Saw action on special teams. at Indianapolis (10/29): Saw action on special teams. vs. Chicago (11/5): Played on special teams. at Minnesota (11/12): Played on special teams. Recorded one tackle.

ADDITIONAL STATS: Special Teams Tackles – (2023, 6); Total: 6.

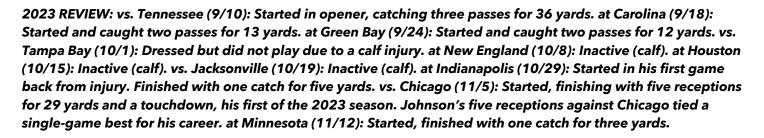


52 LB I	D'Marco Ja	acksor	า										
Date	Орр.	GP	ST	Solo	Ast	Total	Sac	k/Yds	INT.	/Yds	PD	FF	FR
9/10	TEN	Χ		0	0	0	0.0	0.0	0	0	0	0	0
9/18	@CAR	Χ		0	0	0	0.0	0.0	0	0	0	0	0
9/24	@GB	Χ		0	0	0	0.0	0.0	0	0	0	0	0
10/1	TB	Χ		0	0	0	0.0	0.0	0	0	0	0	0
10/8	@ NE	Χ		0	0	0	0.0	0.0	0	0	0	0	0
10/15	@HOU	Χ		0	0	0	0.0	0.0	0	0	0	0	0
10/19	JAX	Χ		0	0	0	0.0	0.0	0	0	0	0	0
10/29	@IND	Χ		0	0	0	0.0	0.0	0	0	0	0	0
11/5	CH	Χ		0	0	0	0.0	0.0	0	0	0	0	0
11/12	@MIN	Χ		0	0	0	0.0	0.0	0	0	0	0	0
2023	Season	10	0	0	0	0	0.0	0.0	0	0	0	0	0
Caree	r Totals	10	0	0	0	0	0.0	0.0	0	0	0	0	0

83 Juwan Johnson

Pos.: TE Ht.: 6-4 Wt.: 233 Exp.: 4 College: Oregon





ADDITIONAL STATS: Special Teams Tackles – (2022, 1); Total: 1.

CAREER HIGHS: Receptions – 5 (4x), last vs. Chicago (11/5/23); Receiving Yards – 67, vs. Atlanta (12/18/22); Long Reception – 41, vs. Baltimore (11/7/22); TD Receptions – 2 (3x), last vs. Atlanta (12/18/22). Special Teams Tackles – 1, at Carolina (9/25/22).

83 TE J	uwan Joh	nson									
					Rec	eiving					
Date	Орр.	GP	ST	Rec	Yds	Avg.	Lg	TD			
9/10	TEN	X	Х	3	36	12.0	27	0			
9/18	@CAR	X X 2 13 6.5 8 0									
9/24	@GB	Х	Х	2	12	6.0	7	0			
10/1	ТВ	Dressed but did not play									
10/8	@NE	Inactive									
10/15	@HOU			ı	nactive	!					
10/19	JAX			I	nactive	!					
10/29	@IND	Х	Х	1	5	5.0	5	0			
11/5	CHI	Х	Х	5	29	5.8	14	1			
11/12	@MIN	X X 1 3 3.0 3 0									
2023 5	Season	6	6	14	98	7.0	27	1			
Career	Totals	43	24	73	804	11.0	42	12			



28 Lonnie Johnson Jr.

Pos.: CB Ht.: 6-2 Wt.: 213 Exp.: 5 College: Kentucky

Regular Season Career GP/GS: (64/19); 2023: (8/0)



2023 REVIEW: vs. Tennessee (9/10): Saw action on special teams in his Saints debut, recording one tackle. at Carolina (9/18): Saw action on special teams, recording one tackle. at Green Bay (9/24): Saw action on special teams and rotated in at safety. Recorded one assisted tackle, one pass defense, and an interception, the first of his Saints tenure. vs. Tampa Bay (10/1): Rotated in at safety and also saw action on special teams, recording one pass defense. Left with a hamstring injury in the second quarter. at New England (10/8): Inactive (hamstring). at Houston (10/15): Inactive (hamstring). vs. Jacksonville (10/19): Saw action on special teams, finishing with a fumble recovery. at Indianapolis (10/29): Rotated in at FS and saw action on special teams. vs. Chicago (11/5): Saw action at S and on special teams. Finished with one solo tackle.

ADDITIONAL STATS: Special Teams Tackles – (2019, 3); (2020, 6), (2021, 4), (2022, 2); (2023, 2); Total: 17; Special Teams Fumble Recoveries – (2023, 1); Total: 1.

CAREER HIGHS: Tackles – 11, vs. Cincinnati (12/27/20); Solo Tackles – 7 (2x), at Indianapolis (10/20/19) and at Indianapolis (12/20/20); Interceptions – 1 (4x), last at Green Bay (9/24/23); Long Interception Return – 32, at Buffalo (10/3/21); Passes Defensed – 2, at Kansas City (10/13/19); Special Teams Tackles – 2 (2x), last at Chicago (12/13/20); Special Teams Fumble Recoveries – 1, vs. Jacksonville (10/19/23).

28 CB	Lonnie Joh	nson	Jr.										
Date	Орр.	GP	ST	Solo	Ast	Total	Sac	k/Yds	INT.	Yds	PD	FF	FR
9/10	TEN	Χ		0	0	0	0.0	0.0	0	0	0	0	0
9/18	@CAR	Χ		0	0	0	0.0	0.0	0	0	0	0	0
9/24	@GB	Χ		0	1	1	0.0	0.0	1	0	1	0	0
10/1	TB	Χ		0	0	0	0.0	0.0	0	0	1	0	0
10/8	@ NE	Inactive											
10/15	@HOU							nactive	)				
10/19	JAX	Χ		0	0	0	0	0	0	0	0	0	0
10/29	@IND	Χ		0	0	0	0.0	0.0	0	0	0	0	0
11/5	CHI	Χ		0	0	0	0.0	0.0	0	0	0	0	0
11/12	@MIN	Χ		1	0	1	0.0	0.0	0	0	0	0	0
2023	Season	8	0	1	1	2	0.0	0.0	1	0	2	0	0
Saints Career 8 0 1 1 2 0.0 0.0 1 0 2 0 0													
Caree	r Totals	64	19	123	47	170	0.0	0.0	4	47	15	0	0

34 Tony Jones Jr.

Pos.: RB Ht.: 5-11 Wt.: 224 Exp.: 3 College: Notre Dame

Regular Season Career GP/GS: (22/6); 2023: (4/1)



2023 REVIEW: vs. Tennessee (9/10): Played at RB, rushing one time for five yards. at Carolina (9/18): Played at RB after a hamstring injury to Jamaal Williams, rushing 12 times for 34 yards with two TDs, the first two scores of his NFL career. at Green Bay (9/24): Signed off the practice squad to the active roster, (9/20). Made his first

start of season, rushing eight times for 31 yards. He also had a career-best day as a pass catcher, hauling in four passes for 21 yards. vs. Tampa Bay (10/1): Rotated in at RB and saw action on special teams. Waived, (10/7).

ADDITIONAL STATS: Miscellaneous Tackles – (2023, 1); Total: 1.

CAREER HIGHS: Rushes – 16, vs. Buffalo (11/25/21); Rushing Yards – 50, vs. Green Bay (9/12/21); Long Rush – 19, at Green Bay (9/24/23); Rushing TDs – 2, at Carolina (9/18/23); Receptions – 4, at Green Bay (9/24/23); Receiving Yards – 21, at Green Bay (9/24/23); Long Reception – 19, at N.Y. Jets (12/12/21).

34 RB	Tony Jor	nes Jr											
					F	Rushing				Rec	eiving	ı	
Date	Орр.	GP	ST	Att	Yds	Avg.	Lg	Ð	Rec	Yds	Avg.	Lg	TD
9/10	TEN	X		1	5	5.0	5	0	0	0	0.0	0	0
9/18	@CAR	X		12	34	2.8	6	2	0	0	0.0	0	0
9/24	@GB	X	Х	8	31	3.9	19	0	4	21	5.3	10	0
10/1	ТВ	X		0	0	0.0	0	0	0	0	0.0	0	0
2023 5	2023 Season			21	70	3.3	19	2	4	21	5.3	10	0
Saints	Saints Career 18			80	233	2.9	19	2	11	62	5.6	19	0
Career	Totals	22	6	88	249	2.8	19	2	14	80	5.7	19	0

94 Cameron Jordan

Pos.: DE Ht.: 6-4 Wt.: 287 Exp.: 13 College: California

Regular Season Career GP/GS: (202/201); 2023: (10/10)

2023 REVIEW: vs. Tennessee (9/10): Started at LDE, recording five tackles (2 solo), a half sack, two pass defenses and a QB hurry, leading a defensive line that forced Titans QB Ryan Tannehill into a career-low 28.8 passer rating. at Carolina (9/18): Started at LDE and played in his 205th career game (regular season/postseason combined), moving him into a tie with P Thomas Morstead for second place on the team's games played list. Finished Monday night's contest with four tackles (one solo) along with a QB hurry. at Green Bay (9/24): Started at LDE. Sunday's contest marked Jordan's 206th game as a Saint (regular season/postseason combined), passing Morstead for sole possession of second place on the franchise's all-time games played list. Also made his 195th regular season appearance in Green Bay, putting him in a tie for third with Pro Football Hall of Fame LB Rickey Jackson for regular season games played by a Saint. vs. Tampa Bay (10/1): Started at LDE and registered four tackles (four solo) and a QB hit. Made his 196th regular season appearance, the most by a Saints defender and tied for second in franchise history with Pro Football Hall of Fame K Morten Andersen. at New England (10/8): Started at LDE, recording two tackles, a half sack, a QB hit, and a fumble recovery, his first of the 2023 campaign. Patriots QB Mac Jones is the 46<sup>th</sup> player Jordan has dropped. Helped lead the Saints defense to a 34-0 shutout win at New England, surrendering only 156 total net yards. at Houston (10/15): Started at LDE, recording two tackles (one solo) with one stop for loss, reaching 750 career stops. vs. Jacksonville (10/19): Started at LDE, recording two assisted tackles and a pass breakup. at Indianapolis (10/29): Started at LDE in his 200th career regular season game, becoming the second Saint in franchise history along with QB Drew Brees (228) to reach the milestone. Jordan also became only the  $57^{th}$  defensive lineman to appear in 200 career regular season contests. Finished with five tackles (three solo). vs. Chicago (11/5): Started at LDE, finishing with seven tackles (three solo). Jordan joined QB Drew Brees (228) as only the second Saint to start 200 career regular season games and only the  $57^{th}$  defensive lineman to appear in 200 contests. With his sack of Chicago QB Tyson Bagent, Jordan has now sacked 47 different quarterbacks in his career. at Minnesota (11/12): Started



at LDE, recorded two solo tackles. Jordan played in his 202<sup>nd</sup> career regular season game, moving into a tie for 46<sup>th</sup> all-time among NFL defensive linemen, Rob Burnett, Tony McGee, Anthony Pleasant, and Jack Youngblood.

ADDITIONAL STATS: Blocked Field Goals – (2015, 1); Total: 1.

CAREER HIGHS: Tackles – 13, vs. Washington (9/9/12); Sacks – 4, at Atlanta (11/28/19); Interceptions – 1 (2x), last vs. Detroit (10/15/17); Long Interception Return – 6, at Pittsburgh (11/30/14); Interception Return TDs – 1, vs. Detroit (10/15/17); Passes Defensed – 4, vs. N.Y. Jets (12/17/17); Forced Fumbles – 1 (15x), last at Philadelphia (1/1/23); Fumble Recoveries – 1 (11x), last at New England (10/8/23); Blocked Field Goals – 1, vs. Atlanta (1/3/16).

94 DE	Cameron J	lordar	1										
Date	Орр.	GP	ST	Solo	Ast	Total	Sack	:/Yds	INT.	/Yds	PD	FF	FR
9/10	TEN	Х	Х	2	3	5	0.5	0.0	0	0	2	0	0
9/18	@CAR	Χ	Х	1	3	4	0.0	0.0	0	0	0	0	0
9/24	@GB	Х	Х	0	0	0	0.0	0.0	0	0	0	0	0
10/1	TB	Х	Χ	3	1	4	0.0	0.0	0	0	0	0	0
10/8	@ NE	Х	Х	0	2	2	0.5	4.0	0	0	0	0	1
10/15	@HOU	Х	Х	1	1	2	0.0	0.0	0	0	0	0	0
10/19	JAX	Χ	Χ	0	2	2	0.0	0.0	0	0	1	0	0
10/29	@IND	Χ	Х	3	2	5	0.0	0.0	0	0	0	0	0
11/5	CHI	Χ	Х	3	4	7	1.0	4.0	0	0	0	0	0
11/12	@MIN	Х	Х	2	0	2	0.0	0.0	0	0	0	0	0
2023	Season	10	10	15	18	33	2.0	8.0	0	0	3	0	1
Caree	er Totals	202	201	474	292	766	117.5	779.5	2	6	63	15	11

## 41 Alvin Kamara

Pos.: RB Ht.: 5-10 Wt.: 215 Exp.: 7 College: Tennessee

Regular Season Career GP/GS: (95/65); 2023: (7/7)

**€** 

2023 REVIEW: vs. Tennessee (9/10): Placed on Reserve/Suspended by Commissioner, (9/3). vs. Tampa Bay (10/1): Activated off the Suspension list, (9/25). Started at RB in season debut, rushing 11 times for 51 yards and caught a team-high 13 passes for 33 yards. Moved past WR Quinn Early into tenth place in club record books in receiving yardage (3,786). at New England (10/8): Started at RB, rushing 22 times for 80 yards, a TD, and also caught three passes for 17 yards. With his rushing TD, Kamara became the Saints all-time leader with 73 career touchdowns, passing WR Marques Colston and joined RB Mark Ingram II as the second Saint in franchise history to record 50 rushing touchdowns. at Houston (10/15): Started at RB, rushing 19 times for 68 yards and caught seven passes for 36 yards. Became franchise's all-time all-purpose yardage (9,831) leader, surpassing WR Marques Colston. vs. Jacksonville (10/19): Started at RB, rushing 17 times for 62 yards and caught 12 passes for 91 yards, as well as a two-point conversion reception in the fourth quarter. With a 153 total yards from scrimmage effort, Kamara now has 45 games with at least 100 yards from scrimmage since entering the league in 2017, good for second in the NFL. For the first time in his career, Kamara has recorded double-digit receptions in multiple contests in the same season, with 13 against Tampa Bay and 12 against Jacksonville. Additionally, Kamara's two-point conversion reception was the fifth of his career, making him the franchise leader in that category, passing RB Mark Ingram II. at Indianapolis (10/29): Started, rushing 17 times for 59 yards and a TD. Also caught four passes for 51 yards and a TD, racking up 110 all-purpose yards. After his first quarter touchdown reception, Kamara surpassed 10,000 all-purpose yards for his career, extending his club

record, and became the ninth Saint in franchise history to record 4,000 career receiving yards. Kamara has also recorded 11 games with a rushing and receiving touchdown, moving into a tie with Pro Football Hall of Fame RB Jim Brown for fifth all-time in NFL history. vs. Chicago (11/5): Started, rushing nine times for 26 yards and caught four passes for 44 yards. With his four receptions, he surpassed Thurman Thomas for 23rd all-time among running backs. at Minnesota (11/12): Started, finishing with nine rushes for 42 yards and caught seven passes for 33 yards. Converted both two-point attempts to help the Saints pull within one possession in the second half. With seven career successful two-point attempts, tied for first in NFL records with Pro Football Hall of Fame RB Marshall Faulk.

ADDITIONAL STATS: Kickoff Returns for Touchdowns – (2017, 1); Total: 1; Two-Point Conversions – (2017, 1), (2018, 3), (2023, 3); Total: 7; Passing – (One 13-yard completion in 2019).

CAREER HIGHS: Receptions – 15, at Atlanta (9/23/18); Receiving Yards – 139, vs. Green Bay (9/27/20); Long Reception – 54, vs. Seattle (10/9/22); Receiving TDs – 2 (2x), vs. Green Bay (9/27/20) and vs. Las Vegas (10/30/22); Rushes – 30, at Atlanta (1/9/22); Rushing Yards – 155, vs. Minnesota (12/25/20); Long Rush – 74, at L.A. Rams (11/26/17); Rushing TDs – 6-Tied NFL Record, vs. Minnesota (12/25/20); Total TDs – 6 - Tied NFL Record, vs. Minnesota (12/25/20); Punt Returns – 3 (4x), last at Washington (10/10/21); Punt Return Yards – 32, at Tampa Bay (11/17/19); Long Punt Return – 27, at Tampa Bay (11/17/19); Kickoff Return – 4, at Tampa Bay (12/31/17); Kickoff Return Yards – 155, at Tampa Bay (12/31/17); Long Kickoff Return – 106t, at Tampa Bay (12/31/17); Total TDs – 6-Tied NFL Record, vs. Minnesota (12/25/20).

41 RB A	Alvin Kan	nara												
					Rus	hing				R	eceiving			
Date	Орр.	GP	ST	Att	Yds	Avg.	Lg	TD	Rec	Yds	Avg.	Lg	TD	
9/10	TEN				Resei	rve/Su	spend	led by	y Comr	nissione	r			
9/18	@CAR				Resei	rve/Su	spend	led by	y Comr	nissione	r			
9/24	@GB		Reserve/Suspended by Commissioner											
10/1	ТВ	Х	X X 11 51 4.6 13 0 13 33 2.5 12 0											
10/8	@NE	Х												
10/15	@HOU	Х	Х	19	68	3.6	13	0	7	36	5.1	15	0	
10/19	JAX	Х	Х	17	62	3.6	17	0	12	91	7.6	21	0	
10/29	@IND	Х	Х	17	59	3.5	16t	1	4	51	12.8	25	1	
11/5	CHI	Х	Х	9	26	2.9	13	0	4	44	11.0	17	0	
11/12	@MIN	Х												
2023 S	eason	7	7	104	388	3.7	17	2	50	305	6.1	25	1	
Career	Totals	95	65	1,239	5,523	4.5	74	51	480	4,058	8.5	54	23	

18 Keith Kirkwood

Pos.: WR Ht.: 6-3 Wt.: 210 Exp.: 4 College: Temple

**€** 

Regular Season Career GP/GS: (25/4); 2023: (7/2)

2023 REVIEW: vs. Tennessee (9/10): Played at WR. at Carolina (9/18): Played at WR. at Green Bay (9/24): Started and played on special teams. vs. Tampa Bay (10/1): Started and played on special teams. at New England (10/8): Played at WR and on special teams. Caught a pass for one yard. at Houston (10/15): Played at WR and on special teams. vs. Jacksonville (10/19): Played at WR and on special teams. at Indianapolis (10/29): Inactive. vs. Chicago (11/5): Inactive. Waived, (11/11). Re-signed (11/14).

ADDITIONAL STATS: Special Teams Tackles – (2018, 1); Total: 1.

CAREER HIGHS: Receptions – 3 (2x), last at N.Y. Giants (10/24/21); Receiving Yards – 45, at Cincinnati (11/18/18); Long Reception – 42, at Cincinnati (11/11/18); Receiving TDs – 1 (2x), last at Dallas (11/29/18); Special Teams Tackles – 1, at Cincinnati (11/18/18).

18 WR	Keith Kir	kwoo	d					
					Rec	eiving		
Date	Opp.	GP	ST	Rec	Yds	Avg.	Lg	TD
9/10	TEN	X		0	0	0.0	0	0
9/18	@CAR	Х		0	0	0.0	0	0
9/24	@GB	Х	Х	0	0	0.0	0	0
10/1	ТВ	Х	Х	0	0	0.0	0	0
10/8	@NE	Х		1	1	1.0	1	0
10/15	@HOU	Х		0	0	0.0	0	0
10/19	JAX	Х		0	0	0.0	0	0
10/29	@IND			I	nactive	!		
11/5	CHI			I	nactive	!		
2023 S	eason	7	2	1	1	1.0	1	0
Saints	Career	22	4	17	241	14.2	42	2
Career	Totals	25	4	20	258	12.9	42	2

92 Tanoh Kpassagnon

Pos.: DE Ht.: 6-7 Wt.: 289 Exp.: 7 College: Villanova

Regular Season Career GP/GS: (94/34); 2023: (10/0)

2023 REVIEW: vs. Tennessee (9/10): Rotated in along the defensive line and saw action on special teams. Finished with one solo tackle and two QB hurries. at Carolina (9/18): Rotated in along the defensive line and saw action on special teams. Finished Monday night's contest with one tackle. at Green Bay (9/24): Rotated along the defensive line and saw action on special teams. vs. Tampa Bay (10/1): Rotated along the defensive line and saw action on special teams. at New England (10/8): Rotated along the defensive line and on special teams, recording two tackles (one solo), a half-sack, and a QB hit. at Houston (10/15): Rotated along the defensive line and saw time on special teams. vs. Jacksonville (10/19): Rotated along the defensive line and appeared on special teams. at Indianapolis (10/29): Rotated along the defensive line and saw action on special teams. Recorded one tackle and a pass breakup, his first of the 2023 season. vs. Chicago (11/5): Rotated along the defensive line and saw action on special teams, finishing with one tackle. at Minnesota (11/12): Rotated along the defensive line and on special teams, finishing with one solo tackle, one QB hit, and one pass breakup.

ADDITIONAL STATS: Special Teams Tackles – (2017, 1); Total: 1; Blocked Field Goals – (2019, 1); Total: 1.

CAREER HIGHS: Tackles -7, at Denver (12/31/17); Solo Tackles -5, vs. Baltimore (11/7/22); Sacks -2 (2x), at Denver (12/31/17) and vs. Green Bay (10/27/19); Passes Defensed -1 (9x), last at Minnesota (11/12/23); Forced Fumbles -1, at Oakland (11/29/18); Fumble Recoveries -1, at Tennessee (11/10/19); Special Teams Tackles -1, at N.Y. Jets (12/3/17).



92 DE	Tanoh Kpa	assagr	ion										
Date	Орр.	GP	ST	Solo	Ast	Total	Sac	k/Yds	INT	/Yds	PD	FF	FR
9/10	TEN	Χ		1	0	1	0.0	0.0	0	0	0	0	0
9/18	@CAR	Χ		0	1	1	0.0	0.0	0	0	0	0	0
9/24	@GB	Χ		0	0	0	0.0	0.0	0	0	0	0	0
10/1	TB	Χ		0	0	0	0.0	0.0	0	0	0	0	0
10/8	@ NE	Χ		1	1	2	0.5	4.0	0	0	0	0	0
10/15	@HOU	Χ		0	0	0	0.0	0.0	0	0	0	0	0
10/19	JAX	Χ		0	0	0	0.0	0.0	0	0	0	0	0
10/29	@IND	Х		0	1	1	0.0	0.0	0	0	1	0	0
11/5	CHI	Х		0	1	1	0.0	0.0	0	0	0	0	0
11/12	@MIN	Χ		1	0	1	0.0	0.0	0	0	1	0	0
2023	Season	10	0	3	4	7	0.5	4.0	0	0	2	0	0
Saint	s Career	33	10	32	21	53	6.5	55.0	0	0	4	1	0
Caree	er Totals	94	34	83	44	127	13.5	122.0	0	0	9	2	1

**62 Tommy Kraemer** 

Pos.: G Ht.: 6-6 Wt.: 316 Exp.: 3 College: Notre Dame

Regular Season Career GP/GS: (11/3); 2023: (2/0)

2023 REVIEW: at New England (10/8): Signed off the practice squad to the active roster, (10/7). Rotated in at LG and saw action on special teams in his Saints debut. Waived, (10/10). Re-signed to the practice squad, (10/11). vs. Jacksonville (10/19): Signed off the practice squad to the active roster, (10/19). Appeared on special teams.

23 Marshon Lattimore

Pos.: CB Ht.: 6-0 Wt.: 192 Exp.: 7 College: Ohio State

Regular Season Career GP/GS: (90/90); 2023: (10/10)

2023 REVIEW: vs. Tennessee (9/10): Started, recording two solo tackles, four passes defensed, and an interception, the 15<sup>th</sup> of his career to move into a tie for eighth in club record books. at Carolina (9/18): Started, recording five tackles (three solo) along with a pass breakup. at Green Bay (9/24): Started, recording seven tackles (four solo) and one pass defense. vs. Tampa Bay (10/1): Started, finishing with five solo tackles. at New England (10/8): Started, finishing with five tackles (four solo). Helped lead the Saints defense to a 34-0 shutout win, where they gave up only 111 net passing yards. at Houston (10/15): Started, recording a team-high six solo tackles with one stop for loss. vs. Jacksonville (10/19): Started, finished with two tackles (one solo) and one pass defense. at Indianapolis (10/29): Started, finishing with a season-best nine solo tackles, one tackle for loss, and a pass breakup. vs. Chicago (11/5): Started, finishing with three tackles (two solo). Lattimore now has 301 career solo tackles, surpassing 300 solo stops in his career. at Minnesota (11/12): Started, finished with four tackles (three solo). Left the game in the fourth quarter with a right ankle injury and did not return.

CAREER HIGHS: Tackles – 12, at Seattle (9/22/19); Solo Tackles – 10, at. Seattle (9/22/19); Interceptions – 1 (15x), last vs. Tennessee (9/10/23); Long Interception Return – 33, at Atlanta (12/7/17); Passes Defensed – 6, at Washington (10/10/21); Forced Fumbles – 1 (5x), last at Tampa Bay (11/29/18); Fumble Recoveries – 1 (5x), last at Tampa Bay (12/19/21).



23 CB	Marshon I	.attim	ore										
Date	Орр.	GP	ST	Solo	Ast	Total	Sac	k/Yds	INT	Yds	PD	FF	FR
9/10	TEN	Χ	Х	2	0	2	0.0	0.0	1	0	4	0	0
9/18	@CAR	Χ	Х	3	2	5	0.0	0.0	0	0	1	0	0
9/24	@GB	Χ	Х	4	3	7	0.0	0.0	0	0	1	0	0
10/1	TB	Χ	Х	5	0	5	0.0	0.0	0	0	0	0	0
10/8	@ NE	Х	Х	4	1	5	0.0	0.0	0	0	0	0	0
10/15	@HOU	Χ	Х	6	0	6	0.0	0.0	0	0	0	0	0
10/19	JAX	Χ	Х	1	1	2	0.0	0.0	0	0	1	0	0
10/29	@IND	Χ	Х	9	0	9	0.0	0.0	0	0	1	0	0
11/5	CHI	Χ	Х	2	1	3	0.0	0.0	0	0	0	0	0
11/12	@MIN	Χ	Х	3	1	4	0.0	0.0	0	0	0	0	0
2023	Season	10	10	39	9	48	0.0	0.0	1	0	8	0	0
Caree	r Totals	90	90	304	71	375	0.0	0.0	15	145	86	5	5

**54 Cory Littleton** 

Pos.: LB Ht.: 6-3 Wt.: 225 Exp.: 8 College: Washington

Regular Season Career GP/GS: (117/71); 2023: (7/0)

2023 REVIEW: Signed to practice squad, (11/2). vs. Chicago (11/5): Gameday practice squad elevation. Saw action on special teams. Signed off the practice squad by Houston, (11/8).

54 LB	Cory Little	eton											
Date	Орр.	GP	ST	Solo	Ast	Total	Sac	k/Yds	INT	Yds	PD	FF	FR
11/5	CHI	Х		0	0	0	0.0	0.0	0	0	0	0	0
2023	Season	7	0	0	1	0	0.0	0.0	0	0	0	0	0
Saints	Career	1	0	0	1	1	0.0	0.0	0	0	0	0	0
Caree	r Totals	117	71	320	199	519	9.5	76.5	6	82	32	3	5

16 Jake Luton

Pos.: QB Ht.: 6-6 Wt.: 224 Exp.: 1 College: Oregon State

Regular Season Career GP/GS: (3/3); 2023: (0/0)

2023 REVIEW: vs. Tampa Bay (10/1): Signed off Carolina practice squad to active roster, (9/26). Inactive. at New England (10/8): Inactive. at Houston (10/15): Inactive. Waived, (10/16).

16 QB	Jake Luto	n														
							Passing						F	Rushing		
Date	Орр.	GP	ST	Comp	Att	Pct.	Yards	TD	INT	Lg	Rating	Att	Yds	Avg.	Lg	TD
10/1	ТВ				•			Inactiv	e e							
10/8	@NE							Inactiv	e e							
10/15	@HOU							Inactiv	e e							
2023	Season	0	0	0	0	#DIV/0!	0	0	0	0	0.0	0	0	#DIV/0!	0	0
Saints	s Career	0	0	0	0	#DIV/0!	0	0	0	73t	0.0	0	0	#DIV/0!	0	0
Caree	r Totals	3	3	60	110	54.5%	624	2	6	73t	54.5	1	13	13.0	13	0





## 32 Tyrann Mathieu

Pos.: S Ht.: 5-9 Wt.: 190 Exp.: 11 College: Louisiana State

Regular Season Career GP/GS: (156/147); 2023: (10/10)



2023 REVIEW: vs. Tennessee (9/10): Started at FS in the season opener and recorded five tackles (3 solo) to surpass 700 career stops. at Carolina (9/18): Started at FS and recorded five tackles (three solo) to help lead the Saints defense to hold Carolina to 17 points, marking the tenth consecutive game in which the defense held an opponent to less than 20 points, a franchise record. at Green Bay (9/24): Started at FS, recording four tackles (two solo) and one pass defense. vs. Tampa Bay (10/1): Started at FS in his 150th regular season appearance, finishing with five tackles (three solo). at New England (10/8): Started at FS, recording one tackle, defending one pass and had an interception returned 27 yards for a TD. Mathieu's pick-six was his first TD as a Saint and marked the second consecutive contest against the Patriots that the Saints have recorded an interception returned for a touchdown after Malcolm Jenkins did so in the last contest against the Patriots on Sept. 26, 2021. The last time the Saints defense accomplished this feat against was Tampa Bay, when Marcus Williams had a 55yard int return on Nov. 17, 2019 and Janoris Jenkins had a 36-yard return on Sept. 13, 2020. Helped lead the Saints defense to a 34-0 shutout win, while surrendering only 111 net passing yards. at Houston (10/15): Started at FS and recorded three tackles (two solo) with a pass defense. vs. Jacksonville (10/19): Started at FS and finished with three solo tackles, reaching 600 solo stops for his career. at Indianapolis (10/29): Started at FS, finishing with four tackles (one solo). vs. Chicago (11/5): Started at FS, recording six tackles (five solo) and a pass breakup. at Minnesota (11/12): Started at FS, finishing with a season-high eight tackles (seven solo).

ADDITIONAL STATS: Special Teams Tackles – (2013, 1), (2017, 4); Total: 5.


CAREER HIGHS: Tackles – 13, at San Francisco (11/25/15); Solo Tackles – 11 (2x), at San Francisco (11/25/15) and vs. San Francisco (10/1/17); Tackles for Loss – 3, vs. Baltimore (10/26/15); Sacks – 1 (11x), last vs. Atlanta (12/18/22); Interceptions – 2 (3x), last at Baltimore (9/19/21); Interceptions Returned for Touchdowns – 1 (4x), last at New England (10/8/23); Passes Defensed – 3 (5x), last at Baltimore (9/19/21); Forced Fumbles – 1 (5x), last vs. Carolina (1/8/23); Fumble Recoveries – 1 (7x), last at Atlanta (9/11/22); Special Teams Tackles – 1 (5x), last at Seattle (12/31/17).

32 S T	yrann Mat	hieu											
Date	Орр.	GP	ST	Solo	Ast	Total	Sac	k/Yds	11	VT/Yds	PD	FF	FR
9/10	TEN	Х	Х	3	2	5	0.0	0.0	0	0	0	0	0
9/18	@CAR	Х	Х	3	2	5	0.0	0.0	0	0	0	0	0
9/24	@GB	Х	Х	2	2	4	0.0	0.0	0	0	1	0	0
10/1	ТВ	Χ	Х	3	2	5	0.0	0.0	0	0	0	0	0
10/8	@ NE	Χ	Х	0	1	1	0.0	0.0	1	27	1	0	0
10/15	@ HOU	Х	Х	2	1	3	0.0	0.0	0	0	1	0	0
10/19	JAX	Χ	Χ	3	0	3	0.0	0.0	0	0	0	0	0
10/29	@IND	Х	Х	1	3	4	0.0	0.0	0	0	0	0	0
11/5	CHI	Х	Х	5	1	6	0.0	0.0	0	0	1	0	0
11/12	@MIN	Χ	Х	7	1	8	0.0	0.0	0	0	0	0	0
2023	Season	10	10	29	15	44	0.0	0.0	1	27	4	0	0
Saints	s Career	27	27	93	42	135	1.0	0.0	4	71	12	1	1
Caree	er Totals	156	147	613	128	741	11.0	78.0	30	406	94	5	7

6 Marcus Maye

Pos.: S Ht.: 6-0 Wt.: 207 Exp.: 7 College: Florida

Regular Season Career GP/GS: (76/76); 2023: (6/6)



CAREER HIGHS: Tackles – 12, at New England (10/24/21); Solo Tackles – 8 (3x), last at Tampa Bay (12/5/22); Sacks – 2, at Buffalo (9/13/20); Tackles for Loss – 2 (2x), at Buffalo (9/13/20) and vs. New England (9/19/21); Interceptions – 1 (8x), last vs. Chicago (11/5/23); Passes Defensed – 2 (5x), last vs. Atlanta (12/18/22); Forced Fumbles – 1 (5x), last at Atlanta (9/11/22); Fumble Recoveries – 1, vs. Las Vegas (12/6/20).

6 S Ma	arcus May	е											
Date	Орр.	GP	ST	Solo	Ast	Total	Sac	k/Yds	INT	Yds	PD	FF	FR
9/10	TEN	Χ	Х	5	1	6	0.0	0.0	1	5	1	0	0
9/18	@CAR	Χ	Х	6	1	7	1.0	0.0	0	0	0	0	0
9/24	@GB				Res	erve/S	usper	nded by	/ Cor	nmis	sioner		
10/1	ТВ		Reserve/Suspended by Commissioner										
10/8	@ NE		Reserve/Suspended by Commissioner										
10/15	@HOU	Χ	Х	2	2	4	0.0	0.0	0	0	0	0	0
10/19	JAX	Х	Х	0	3	3	0.0	0.0	0	0	0	0	0
10/29	@IND					Dre	essed	but did	lnot	play			
11/5	CHI	Х	Х	3	0	3	0.0	0.0	1	0	1	0	0
11/12	@MIN	Χ	Х	6	0	6	0.0	0.0	0	0	0	0	0
2023	Season	6	6	22	7	29	1.0	0.0	2	5	2	0	0
Saint	s Career	16	16	64	25	89	1.0	0.0	2	5	4	1	0
Caree	r Totals	76	76	285	112	397	4.5	19.0	8	153	28	5	1

78 Erik McCoy

Pos.: C/G Ht.: 6-4 Wt.: 315 Exp.: 5 College: Texas A&M

Regular Season Career GP/GS: (67/67); 2023: (10/10)

2023 PEVIEW: vs. Tannossoo (9/10): Started at C. at Carolina (



2023 REVIEW: vs. Tennessee (9/10): Started at C. at Carolina (9/18): Started at C, blocking for a rushing attack that gained 134 yards and two touchdowns. at Green Bay (9/24): Started at C. vs. Tampa Bay (10/1): Started at C. at New England (10/8): Started at C. at Houston (10/15): Started at C. vs. Jacksonville (10/19): Started at C. at Indianapolis (10/29): Started at C, blocking for a unit that gained a season-high 511 total net yards and 161 rushing yards. vs. Chicago (11/5): Started at C. at Minnesota (11/12): Started at C.

33 Kirk Merritt

Pos.: RB Ht.: 6-1 Wt.: 214 Exp.: 1 College: Arkansas State

Regular Season Career GP/GS: (8/0); 2023: (1/0)

2023 REVIEW: vs. Tennessee (9/10): Saw action on special teams. at Carolina (9/18): Inactive. Waived, (9/19). Re-signed to the practice squad, (9/21). Practice Squad contract terminated, (9/26).

33 RB	Kirk Mer	ritt											
					F	Rushing	J			Rec	eiving	l	
Date	Орр.	GP	ST	Att	Yds	Avg.	Lg	TD	Rec	Yds	Avg.	Lg	TD
9/10	TEN	Х		0	0	0.0	0	0	0	0	0.0	0	0
9/18	@CAR						Ina	ctiv	е				
2023 5	2023 Season 1 0			0	0	0.0	0	0	0	0	0.0	0	0
Saints	Saints Career 5 0		0	0	0	0.0	0	0	0	0	0.0	0	0
Career	Totals	8	0	0	0	0.0	0	0	1	13	13.0	13	0

25 Kendre Miller

Pos.: RB Ht.: 6-0 Wt.: 220 Exp.: R College: TCU

Regular Season Career GP/GS: (7/0); 2023: (7/0)

2023 REVIEW: vs. Tennessee (9/10): Inactive (hamstring). at Carolina (9/18): Inactive (hamstring). at Green Bay (9/24): In NFL debut led team in rushing with nine attempts for 34 yards. Caught a pass for no gain. vs. Tampa Bay (10/1): Finished with one carry for three yards and a five-yard reception. at New England (10/8): Played at RB, rushing 12 times for 37 yards and tied for team-high in receptions with four catches for 53 yards. at Houston (10/15): Rushed twice for -1 yard and caught one pass for 13 yards. vs. Jacksonville (10/19): Rotated in at RB. at Indianapolis (10/29): Played at RB, rushing three times for 10 yards and caught one pass for nine yards. vs. Chicago (11/5): Rotated in at RB, rushing one time for no gain and caught one pass for 31 yards. Left the game in the fourth quarter with an ankle injury and did not return. at Minnesota (11/12): Inactive (ankle).

CAREER HIGHS: Rushes – 12, at New England (10/8/23); Rushing Yards – 37, at New England (10/8/23); Long Rush – 10, at Green Bay (9/24/23); Receptions – 4, at New England (10/8/23); Receiving Yards – 53, at New England (10/8/23); Long Reception – 33, at New England (10/8/23).





25 RB k	(endre M	iller											
					F	Rushing				Rec	eiving		
Date	Орр.	GP	ST	Att	Yds	Avg.	Lg	TD	Rec	Yds	Avg.	Lg	TD
9/10	TEN						Inact	ive					
9/18	@CAR						Inact	ive					
9/24	@GB	X		9	34	3.8	10	0	1	0	0.0	0	0
10/1	ТВ											0	
10/8	@NE	X		12	37	3.1	8	0	4	53	13.3	33	0
10/15	@HOU	X		2	-1	-0.5	3	0	1	13	13.0	13	0
10/19	JAX	X		0	0	0.0	0	0	0	0	0.0	0	0
10/29	@IND	X		3	10	3.3	7	0	1	9	9.0	9	0
11/5	CHI	X		1	0	0.0	0	0	1	31	31.0	31	0
11/12	@MIN						Inact	ive					
2023 S	Season	7	0	28	83	3.0	10	0	9	111	12.3	33	0
Career	Totals	7	0	28	83	3.0	10	0	9	111	12.3	33	0

33 Jordan Mims

Pos.: RB Ht.: 6-0 Wt.: 205 Exp.: R College: Fresno State

Regular Season Career GP/GS: (1/0); 2023: (1/0)

2023 REVIEW: at Houston (10/15): Signed off the practice squad to the active roster, (10/14). Saw action on special teams and recorded one tackle. Waived, (10/19). Re-signed to the practice squad, (10/23).

ADDITIONAL STATS: Special Teams Tackles - (2023, 1); Total: 1.

33 RB J	ordan M	ims											
						Rushing				Rec	eiving		
Date	Орр.	GP	ST	Att	Yds	Avg.	Lg	TD	Rec	Yds	Avg.	Lg	TD
10/15	@HOU	Х		0	0	0.0	0	0	0	0	0.0	0	0
2023 5	Season	1	0	0	0	0.0	0	0	0	0	0.0	0	0
Career	Totals	1	0	0	0	0.0	0	0	0	0	0.0	0	0

## 87 Foster Moreau

Pos.: TE Ht.: 6-4 Wt.: 250 Exp.: 5 College: Louisiana State

Regular Season Career GP/GS: (69/39); 2023: (8/5)

2023 REVIEW: vs. Tennessee (9/10): Started. at Carolina (9/18): Started and caught two passes for 20 yards, his first receptions as a member of the Black and Gold. at Green Bay (9/24): Inactive (ankle). vs. Tampa Bay (10/1): Inactive (ankle). at New England (10/8): Started, catching one pass for a six-yard TD, his first as a Saint. at Houston (10/15): Rotated in at TE, finishing with four receptions for 33 yards. vs. Jacksonville (10/19): Started, recording three catches for 33 yards. at Indianapolis (10/29): Started. vs. Chicago (11/5): Rotated in on offense, finishing with one catch for a season-long 23 yards. at Minnesota (11/12): Rotated in on offense.

ADDITIONAL STATS: Special Teams Tackles - (2019, 3), (2020, 2), (2021, 2); Total: 7.

CAREER HIGHS: Receptions – 7, at Cleveland (12/20/21); Receiving Yards – 67, vs. Denver (12/26/21); Long Reception – 47t, vs. Indianapolis (12/13/20); Receiving TDs – 1 (13x), last at New England (10/8/23).



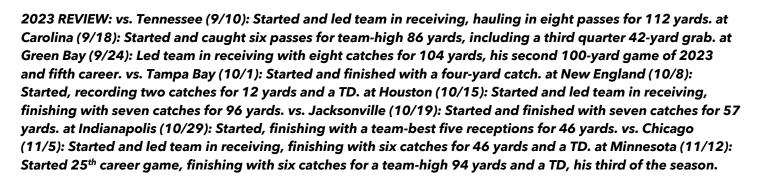


87 TE F	oster Mo	oreau								
					Rec	eiving				
Date	Орр.	GP	ST	Rec	Yds	Avg.	Lg	TD		
9/10	TEN	Χ	Х	0	0	0.0	0	0		
9/18	@CAR	X	Х	2	20	10.0	14	0		
9/24	@GB			ı	nactive					
10/1 TB Inactive										
10/8	@NE	X	X	1	6	6.0	6t	1		
10/15	@HOU	X		4	33	8.3	17	0		
10/19	JAX	Х	Х	3	33	11.0	18	0		
10/29	@IND	X	Х	0	0	0.0	0	0		
11/5	CHI	X		1	23	23.0	23	0		
11/12	@MIN	X		0	0	0.0	0	0		
2023 S	eason	8	5	11	115	10.5	23	1		
Saints	Career	8	5	11	115	10.5	23	1		
Career	Totals	69	39	102	1,222	12.0	47t	13		

## 12 Chris Olave

Pos.: WR Ht.: 6-0 Wt.: 187 Exp.: 2 College: Ohio State

Regular Season Career GP/GS: (25/18); 2023: (10/9)



ADDITIONAL STATS: Two-Point Conversions – (2022, 1); Total: 1; Miscellaneous Tackles – (2023, 1); Total: 1.

CAREER HIGHS: Receptions – 9, at Carolina (9/25/22); Receiving Yards – 147, at Carolina (9/25/22); Long Reception – 53, vs. Los Angeles Rams (11/20/22); Receiving TDs – 1 (7x), last at Minnesota (11/12/23).



12 WR	Chris Ola	ve						
					Rec	eiving		
Date	Орр.	GP	ST	Rec	Yds	Avg.	Lg	TD
9/10	TEN	Х	Х	8	112	14.0	45	0
9/18	@CAR	Х	Х	6	86	14.3	42	0
9/24	@GB	Х		8	104	13.0	28	0
10/1	ТВ	Х	Х	1	4	4.0	4	0
10/8	@NE	Х	Х	2	12	6.0	7	1
10/15	@HOU	Х	Х	7	96	13.7	24	0
10/19	JAX	Х	Х	7	57	8.1	14	0
10/29	@IND	Х	Х	5	46	9.2	15	0
11/5	СНІ	Х	Х	6	46	7.7	14	1
11/12	@MIN	Х	Х	6	94	15.7	26	1
2023 8	eason	10	9	56	657	11.7	45	3
Career	Totals	25	18	128	1,699	13.3	53t	7

75 Andrus Peat

Pos.: G/T Ht.: 6-7 Wt.: 316 Exp.: 9 College: Stanford

Regular Season Career GP/GS: (104/95); 2023: (9/5)

2023 REVIEW: vs. Tennessee (9/10): Saw action on special teams. at Carolina (9/18): Saw action on offense and special teams. at Green Bay (9/24): Saw action along offensive line and on special teams. Shifted to LG in second quarter after Cesar Ruiz left game. vs. Tampa Bay (10/1): Made first start of 2023 campaign at LG. Left game in third quarter (concussion). at New England (10/8): Inactive (concussion). at Houston (10/15): Rotated in at LG and played on special teams in 100<sup>th</sup> career NFL game. vs. Jacksonville (10/19): Started at LT for first time since 2018. at Indianapolis (10/29): Started at LT, blocking for a unit that gained a season-high 511 total net yards and 161 yards rushing. vs. Chicago (11/5): Started at LT. at Minnesota (11/12): Started at LT.

70 Trevor Penning

Pos.: T Ht.: 6-7 Wt.: 325 Exp.: 2 College: Northern Iowa

Regular Season Career GP/GS: (16/6); 2023: (10/5)

2023 REVIEW: vs. Tennessee (9/10): Started at LT. at Carolina (9/18): Started at LT, blocking for a rushing attack that gained 134 yards and two TDs. at Green Bay (9/24): Started at LT. vs. Tampa Bay (10/1): Started at LT. at New England (10/8): Started at LT. at Houston (10/15): Played at LT after James Hurst left the contest in the second quarter. vs. Jacksonville (10/19): Rotated in at T in the jumbo package and saw action on special teams. at Indianapolis (10/29): Rotated in at T in the jumbo package and played on special teams. vs. Chicago (11/5): Played on special teams. at Minnesota (11/12): Rotated at T in jumbo package and played on special teams.





17 A.T. Perry

Pos.: WR Ht.: 6-5 Wt.: 205 Exp.: R College: Wake Forest

Regular Season Career GP/GS: (3/0); 2023: (3/0)

2023 REVIEW: vs. Tennessee (9/10): Inactive. at Carolina (9/18): Inactive. at Green Bay (9/24): Inactive. vs. Tampa Bay (10/1): Inactive. at New England (10/8): Inactive. at Houston (10/15): Inactive. vs. Jacksonville (10/19): Inactive. at Indianapolis (10/29): Saw action in his first career NFL appearance on offense. vs. Chicago (11/5): Rotated in on offense. at Minnesota (11/12): Rotated in on offense for an injured Michael Thomas, recording the first two catches of his career for 38 yards and a TD.

CAREER HIGHS: Receptions – 2, at Minnesota (11/12/23); Receiving Yards – 38, at Minnesota (11/12/23); Long Reception – 26, at Minnesota (11/12/23); Receiving TDs – 1, at Minnesota (11/12/23).

17 WR	A.T. Perr	у										
					Rec	eiving						
Date	Орр.	GP	ST	Rec	Yds	Avg.	Lg	TD				
9/10	TEN			I	nactive	)						
9/18	@CAR			I	nactive	)						
9/24	@GB	Inactive										
10/1	ТВ	Inactive										
10/8	@NE	Inactive Inactive										
10/15	@HOU			I	nactive	)						
10/19	JAX			I	nactive	!						
10/29	@IND	Х		0	0	0.0	0	0				
11/5	CHI	Х		0	0	0.0	0	0				
11/12	@MIN	Х		2	38	19.0	26	1				
2023 5	Season	3	0	2	38	19.0	26	1				
Career	Totals	3	0	2	38	19.0	26	1				

91 Kyle Phillips

Pos.: DE Ht.: 6-4 Wt.: 277 Exp.: 4 College: Tennessee

Regular Season Career GP/GS: (30/8); 2023: (1/0)

2023 REVIEW: at Carolina (9/18): Signed off the practice squad to the active roster, (9/13). Inactive. at Green Bay (9/24): Inactive. vs. Tampa Bay (10/1): Inactive. at New England (10/8): Inactive. at Houston (10/15): Inactive. vs. Jacksonville (10/19): Inactive. at Indianapolis (10/29): Inactive. vs. Chicago (11/5): Inactive. at Minnesota (11/12): Rotated in along the defensive line in his first game as a Saint, finishing with one tackle.

CAREER HIGHS: Tackles – 7 (2x), vs. Dallas (10/13/19) and vs. New England (10/21/19); Solo Tackles – 4, vs. New England (10/21/19); Passes Defensed – 1, at Philadelphia (10/6/19).



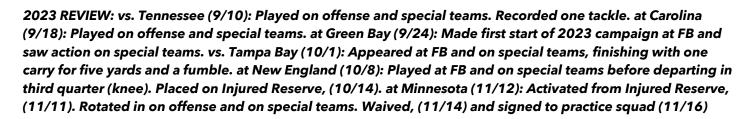


91 DE	Kyle Philli	os											
Date	Орр.	GP	ST	Solo	Ast	Total	Sac	k/Yds	INT.	Yds	PD	FF	FR
9/18	@CAR							nactive	)				
9/24	@GB							nactive	)				
10/1	TB							nactive	)				
10/8	@ NE							nactive	)				
10/15	@HOU							nactive	)				
10/19	JAX							nactive	)				
10/29	@IND							nactive	)				
11/5	CH							nactive	)				
11/12	@MIN	Х		0	1	1	0.0	0.0	0	0	0	0	0
2023	Season	1	0	0	1	1	0.0	0.0	0	0	0	0	0
Saints	Career	1	0	0	1	1	0.0	0.0	0	0	0	0	0
Caree	r Totals	30	8	34	32	66	2.5	14.0	0	0	1	0	0

## 46 Adam Prentice

Pos.: RB Ht.: 6-0 Wt.: 245 Exp.: 3 College: South Carolina





ADDITIONAL STATS: Special Teams Tackles – (2021, 1); (2022, 3) (2023, 1); Total: 5.

CAREER HIGHS: Receptions – 1, (6x) last at Philadelphia (1/1/23); Receiving Yards – 10, vs. Buffalo (11/25/21); Long Reception – 10, vs. Buffalo (11/25/21); Rushes – 2, at Cleveland (12/24/22); Rushing Yards – 5 (2x), last vs. Tampa Bay (10/2/23); Long Rush – 5, vs. Tampa Bay (10/1/23); Yards From Scrimmage – 10, vs. Buffalo (11/25/21).

46 RB A	Adam Pre	ntice											
					F	Rushing				Rec	eiving		
Date	Орр.	GP	ST	Att	Yds	Avg.	Lg	TD	Rec	Yds	Avg.	Lg	TD
9/10	TEN	Х		0	0	0.0	0	0	0	0	0.0	0	0
9/18	@CAR	Х		0	0	0.0	0	0	0	0	0.0	0	0
9/24	@GB	Х	Х	0	0	0.0	0	0	0	0	0.0	0	0
10/1	ТВ	Х		1	5	5.0	5	0	0	0	0.0	0	0
10/8	@NE	Х		0	0	0.0	0	0	0	0	0.0	0	0
10/15	@HOU					Res	erve/	Inju	red				
10/19	JAX					Res	erve/	Inju	red				
10/29	@IND					Res	erve/	Inju	red				
11/5	CHI					Res	erve/	Inju	red				
11/12	@MIN	Х		0	0	0	0	0	0	0	0	0	0
2023 S	eason	6	1	1	5	5.0	5	0	0	0	0.0	0	0
Career	Totals	24	6	8	19	2.4	5	0	6	25	4.2	0	0



## 71 Ryan Ramcyzk

Pos.: T Ht.: 6-6 Wt.: 314 Exp.: 7 College: Wisconsin

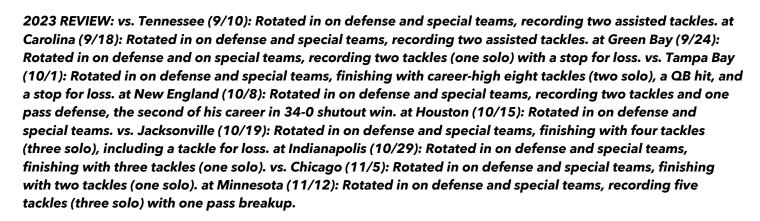
Regular Season Career GP/GS: (98/98); 2023: (9/9)

2023 REVIEW: vs. Tennessee (9/10): Started at RT. at Carolina (9/18): Started at RT, blocking for a rushing attack that gained 134 yards and two TDs. at Green Bay (9/24): Started at RT. vs. Tampa Bay (10/1): Started at RT. at New England (10/8): Started at RT. at Houston (10/15): Started at RT. Left game at end of fourth quarter after being evaluated for a concussion. vs. Jacksonville (10/19): Inactive (concussion). at Indianapolis (10/29): Started at RT, blocking for a unit that gained a season-high 511 total net yards and 161 yards rushing. vs. Chicago (11/5): Started at RT. at Minnesota (11/12): Started at RT.

### 97 Malcolm Roach

Pos.: DL Ht.: 6-3 Wt.: 290 Exp.: 4 College: Texas

Regular Season Career GP/GS: (39/5); 2023: (10/0)



CAREER HIGHS: Tackles – 8, vs. Tampa Bay (10/1/23); Solo Tackles – 5, at Pittsburgh (11/13/22); Sacks – 1, at Pittsburgh (11/13/22); Interceptions – 1, at Carolina (9/19/21); Passes Defensed – 1 (3x), last at Minnesota (11/12/23).

97 DL	Malcolm F	Roach											
Date	Орр.	GP	ST	Solo	Ast	Total	Sac	k/Yds	INT	/Yds	PD	FF	FR
9/10	TEN	Χ		0	2	2	0.0	0.0	0	0	0	0	0
9/18	@CAR	Χ		0	2	2	0.0	0.0	0	0	0	0	0
9/24	@GB	Х		1	1	2	0.0	0.0	0	0	0	0	0
10/1	TB	Χ		2	6	8	0.0	0.0	0	0	0	0	0
10/8	@ NE	Х		0	2	2	0.0	0.0	0	0	1	0	0
10/15	@HOU	Χ		0	0	0	0.0	0.0	0	0	0	0	0
10/19	JAX	Χ		3	1	4	0.0	0.0	0	0	0	0	0
10/29	@IND	Х		1	2	3	0.0	0.0	0	0	0	0	0
11/5	CHI	Х		1	1	2	0.0	0.0	0	0	0	0	0
11/12	@MIN	Х		3	2	5	0.0	0.0	0	0	1	0	0
2023	Season	10	0	11	19	30	0.0	0.0	0	0	2	0	0
Caree	er Totals	39	5	36	46	82	1.0	3.0	1	5	3	0	0



51 Cesar Ruiz

Pos.: C/G Ht.: 6-4 Wt.: 316 Exp.: 4 College: Michigan

Regular Season Career GP/GS: (55/49); 2023: (9/9)

2023 REVIEW: vs. Tennessee (9/10): Started at RG. at Carolina (9/18): Started at RG. at Green Bay (9/24): Started at RG. Left the game in second quarter after suffering a concussion. vs. Tampa Bay (10/1): Inactive (concussion). at New England (10/8): Started at RG in his 50<sup>th</sup> career NFL game. at Houston (10/15): Started at RG and also saw action at RT after Ryan Ramczyk exited (concussion). vs. Jacksonville (10/19): Started at RG. at Indianapolis (10/29): Started at RG, blocking for a unit that gained a season-high 511 total net yards and 161 yards rushing. vs. Chicago (11/5): Started at RG. at Minnesota (11/12): Started at RG.

64 Nick Saldiveri

Pos.: OL Ht.: 6-6 Wt.: 316 Exp.: R College: Old Dominion

Regular Season Career GP/GS: (4/0); 2023: (4/0)

2023 REVIEW: vs. Tennessee (9/10): Inactive. at Carolina (9/18): Inactive. at Green Bay (9/24): Inactive. vs. Tampa Bay (10/1): Made his NFL debut, appearing on special teams. at New England (10/8): Appeared on offense for the first time at T in the jumbo package and rotated in on special teams. at Houston (10/15): Played at RG late in the fourth quarter and also saw action on special teams. vs. Jacksonville (10/19): Rotated in at T in the jumbo package and also saw action on special teams. at Indianapolis (10/29): Dressed but did not play. vs. Chicago (11/5): Inactive. at Minnesota (11/12): Inactive.

99 Khalen Saunders

Pos.: DT Ht.: 6-0 Wt.: 324 Exp.: 5 College: Western Illinois

Regular Season Career GP/GS: (48/15); 2023: (10/10)

2023 REVIEW: vs. Tennessee (9/10): Started at DT in his Saints debut and recorded one solo tackle. at Carolina (9/18): Started at DT and recorded four tackles (three solo). at Green Bay (9/24): Started at DT, recording four tackles and a QB hurry. vs. Tampa Bay (10/1): Started at DT, recording five assisted tackles. at New England (10/8): Started at DT, recording two tackles (1 solo). Helped lead the Saints defense to a 34-0 shutout where they gave up only 45 rushing yards on 18 attempts (2.5 avg.). at Houston (10/15): Started at DT and recorded five tackles (three solo). vs. Jacksonville (10/19): Started at DT and saw action at FB on offense in the red zone package. Finished with one solo tackle. at Indianapolis (10/29): Started at DT and saw action at FB on offense in the goal line package. Paved the way for a key fourth-quarter TD run by Taysom Hill. vs. Chicago (11/5): Started at DT and saw action at FB on offense in the goal line package. Finished with five tackles (two solo), tying a season-high. at Minnesota (11/12): Started at DT, finishing with two solo tackles, a QB hit, and a tackle for loss.

CAREER-HIGHS: Tackles – 8, at Indianapolis (9/5/22); Solo Tackles – 3 (3x), last vs. Tennessee (11/6/22); Sacks – 1 (4x), last vs. Denver (1/1/23); Interceptions – 0; Passes Defensed – 1 (2x), last at Houston (12/8/22).





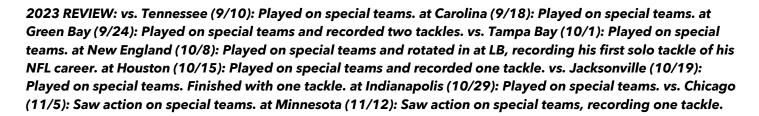


99 DT	Khalen Sa	unde	rs										
Date	Орр.	GP	ST	Solo	Ast	Total	Sac	k/Yds	INT	/Yds	PD	FF	FR
9/10	TEN	Х	Х	1	0	1	0.0	0.0	0	0	0	0	0
9/18	@CAR	Х	Х	3	1	4	0.0	0.0	0	0	0	0	0
9/24	@GB	Х	Х	0	4	4	0.0	0.0	0	0	0	0	0
10/1	TB	Х	Х	0	5	5	0.0	0.0	0	0	0	0	0
10/8	@ NE	Х	Х	1	1	2	0.0	0.0	0	0	0	0	0
10/15	@HOU	Х	Х	3	2	5	0.0	0.0	0	0	0	0	0
10/19	JAX	Х	Х	1	0	1	0.0	0.0	0	0	0	0	0
10/29	@IND	Х	Х	0	0	0	0.0	0.0	0	0	0	0	0
11/5	CHI	Х	Х	2	3	5	0.0	0.0	0	0	0	0	0
11/12	@MIN	Х	Х	2	0	2	0.0	0.0	0	0	0	0	0
2023	Season	10	10	13	16	29	0.0	0.0	0	0	0	0	0
Saints	S Career	10	10	13	16	29	0.0	0.0	0	0	0	0	0
Caree	r Totals	48	15	53	57	110	4.5	22.5	0	0	2	0	0

45 Nephi Sewell

Pos.: LB Ht.: 6-0 Wt.: 228 Exp.: 1 College: Utah

Regular Season Career GP/GS: (14/0); 2023: (10/0)



ADDITIONAL STATS: Special Teams Tackles - (2023, 5); Total: 5.

CAREER HIGHS: Tackles -1, at New England (10/8/23); Solo Tackles -1, at New England (10/8/23); Special Teams Tackles -2, at Green Bay (9/24/23).

45 LB I	Nephi Sew	rell											
Date	Орр.	GP	ST	Solo	Ast	Total	Sac	k/Yds	INT	/Yds	PD	FF	FR
9/10	TEN	Χ		0	0	0	0.0	0.0	0	0	0	0	0
9/18	@CAR	Χ		0	0	0	0.0	0.0	0	0	0	0	0
9/24	@GB	Χ		0	0	0	0.0	0.0	0	0	0	0	0
10/1	ТВ	Χ		0	0	0	0.0	0.0	0	0	0	0	0
10/8	@ NE	Χ		1	0	1	0.0	0.0	0	0	0	0	0
10/15	@HOU	Χ		0	0	0	0.0	0.0	0	0	0	0	0
10/19	JAX	Χ		0	0	0	0.0	0.0	0	0	0	0	0
10/29	@IND	Χ		0	0	0	0.0	0.0	0	0	0	0	0
11/5	CHI	Χ		0	0	0	0.0	0.0	0	0	0	0	0
11/12	@MIN	Χ		0	0	0	0.0	0.0	0	0	0	0	0
2023	Season	10	0	1	0	1	0.0	0.0	0	0	0	0	0
Caree	r Totals	14	0	1	0	1	0.0	0.0	0	0	0	0	0

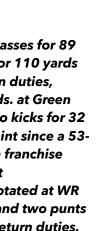


# MINI BIOS &

22 Rashid Shaheed

Pos.: WR Ht.: 6-0 Wt.: 180 Exp.: 2 College: Weber State

Regular Season Career GP/GS: (22/10); 2023: (10/4)



2023 REVIEW: vs. Tennessee (9/10): Rotated in at WR and handled the return duties. Caught five passes for 89 yards with a TD, rushed two times for 11 yards, returned two punts for six yards and five kickoffs for 110 yards for a career-high 216 all-purpose yards. at Carolina (9/18): Rotated in at WR and handled the return duties, catching four passes for 63 yards, returning two kicks for 47 yards and returning a punt for 16 yards. at Green Bay (9/24): Started at WR and handled the return duties. Rushed one time for no gain, returned two kicks for 32 yards, and returned one punt for a 76-yard touchdown. Shaheed's punt return was the first by a Saint since a 53yard return by Deonte Harty at Seattle in 2019. Shaheed's punt return was also the third longest in franchise history behind Michael Lewis (Oct. 13, 2002 at Washington) and Tyrone Hughes (Dec. 26, 1993 at Philadelphia), who are tied for the franchise lead with 83-yard TD returns. vs. Tampa Bay (10/1): Rotated at WR and handled the return duties. Caught three passes for 33 yards, returned two kicks for 39 yards, and two punts for 45 yards, including a 29-yard run back. at New England (10/8): Rotated in at WR and handled return duties. Finished with two catches for 28 yards, returned three punts for 22 yards, and had a 18-yard kickoff return. at Houston (10/15): Started at WR and handled the return duties. Finished with two catches for 85 yards, including a 51-yard TD grab, along with a career-high two carries for 18 yards and one kick return for 19 yards. Shaheed led the Saints offense with 122 all-purpose yards. vs. Jacksonville (10/19): Rotated in at WR and handled the return duties. Caught four passes for 28 yards and rushed one time for 4 yards. at Indianapolis (10/29): Had best offensive performance of career, recording three catches for 153 yards and a TD, with all catches going for over 40 yards. Shaheed became the third Saint ever to record over 150 receiving yards on just three receptions, joining WR's Heath Poole and Eric Martin, his 51.0 yards per catch average third in club history. Also returned four punts for 46 yards for a total of 199 all-purpose yards. vs. Chicago (11/5): Made his 10th career start at WR and handled the return duties. Recorded three receptions for 22 yards, returned two punts 20 yards and brought back a kickoff for 24 yards. at Minnesota (11/12): Started at WR and handled the return duties. Finished with five receptions for 24 yards, returned two punts for 22 yards, and returned two kickoffs for 54 yards.

ADDITIONAL STATS: Punt Returns TDs - (2023, 1); Total: 1.

CAREER HIGHS: Receptions – 6, vs. Philadelphia (1/1/23); Receiving Yards – 153, at Indianapolis (10/29/23); Long Reception – 68t, vs. Atlanta (12/18/22); Receiving TDs – 1 (5x), last at Indianapolis (10/29/23); Rushing Attempts – 2, at Houston (10/15/23), Rushing Yards – 44, vs. Cincinnati (10/16/22); Punt Returns – 4 (2x), last at Indianapolis (10/29/23); Punt Return Yards – 76, at Green Bay (9/24/23); Long Punt Return – 76t, at Green Bay (9/24/23); Kickoff Returns – 4, at Pittsburgh (11/13/22); Kickoff Return Yards – 93, at Pittsburgh (11/13/22); Long Kickoff Return – 31, at Pittsburgh (11/13/22); All-Purpose Yards (Rushing, Receiving, Kickoff Return, Punt Return) - 216, vs. Tennessee (9/10/23).

22 WR	Rashid S	hahee	d																				
						Rushing				Rec	eiving				Punt	Return	IS			Kicko	ff Retu	irns	
Date	Орр.	GP	ST	Att	Yds	Avg.	Lg	TD	Rec	Yds	Avg.	Lg	TD	Ret	Yds	Avg.	Lg	TD	Ret	Yds	Avg.	Lg	TD
9/10	TEN	Х		2	11	5.5	6	0	5	89	17.8	41	1	2	6	3.0	6	0	5	110	22.0	27	0
9/18	@CAR	Х		0	0	0.0	0	0	4	63	15.8	45	0	1	16	16.0	16	0	2	47	23.5	25	0
9/24	@GB	Х	Х	1	0	0.0	0	0	0	0	0.0	0	0	1	76	76.0	76t	1	2	32	16.0	17	0
10/1	ТВ	Х		0	0	0.0	0	0	3	33	11.0	12	0	2	45	22.5	29	0	2	39	19.5	22	0
10/8	@NE	Х	Х	0	0	0.0	0	0	2	28	14.0	25	0	3	22	7.3	12	0	1	18	18.0	18	0
10/15	@HOU	Х	Х	2	18	9.0	12	0	2	85	42.5	51	1	0	0	0.0	0	0	1	19	19.0	19	0
10/19	JAX	Х		1	4	4.0	4	0	4	28	7.0	12	0	0	0	0.0	0	0	0	0	0.0	0	0
10/29	@IND	Х		0	0	0.0	0	0	3	153	51.0	58t	1	4	46	11.5	15	0	0	0	0.0	0	0
11/5	CHI	Х	Х	0	0	0.0	0	0	3	22	7.3	12	0	2	20	10.0	14	0	1	24	24.0	24	0
11/12	@MIN	Х		0	0	0.0	0	0	5	24	4.8	15	0	2	22	11.0	12	0	2	54	27.0	28	0
2023 S	eason	10	4	6	33	5.5	12	0	31	525	16.9	58t	3	17	253	14.9	76	1	16	343	21.4	28	0
Career	Totals	22	10	10	90	9.0	44t	1	59	1,013	17.2	68t	5	37	446	12.1	76	1	30	663	22.1	31	0

93 Nathan Shepherd

Pos.: DT Ht.: 6-4 Wt.: 315 Exp.: 6 College: Fort Hayes State



2023 REVIEW: vs. Tennessee (9/10): Started. at Carolina (9/18): Started, recording two tackles, two QB hurries, a stop for loss, and a sack. at Green Bay (9/24): Started, recording one tackle. vs. Tampa Bay (10/1): Started, recording four tackles (one solo). at New England (10/8): Started, recording two tackles (one solo). Helped lead defense to 34-0 shutout win, where they gave up only 45 yards rushing on 18 carries (2.5 avg.). at Houston (10/15): Started. Finished with four tackles (one solo). vs. Jacksonville (10/19): Started. Recorded a solo tackle. at Indianapolis (10/29): Started, finishing with three tackles (one solo), a stop for loss, two QB hits, and a sack. vs. Chicago (11/5): Started, finishing with five tackles (three solo). Shepherd's five tackles and three solo stops tied a single-game career highs. at Minnesota (11/12): Started at DT, finishing with three tackles (two solo).

CAREER HIGHS: Tackles – 5 (3x), last vs. Chicago (11/5/23); Solo Tackles – 3 (6x), last vs. Chicago (11/5/23); Tackles for Loss – 3, vs. N.Y. Giants (11/10/19); Sacks – 1 (7x), last at Indianapolis (10/29/23).

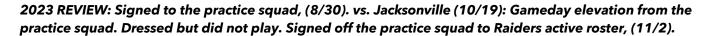
93 DT	Nathan Sh	ephe	rd										
Date	Орр.	GP	ST	Solo	Ast	Total	Sac	k/Yds	INT.	/Yds	PD	FF	FR
9/10	TEN	Х	Х	0	0	0	0.0	0.0	0	0	0	0	0
9/18	@CAR	Х	Х	1	1	2	1.0	6.0	0	0	0	0	0
9/24	@GB	Х	Х	0	1	1	0.0	0.0	0	0	0	0	0
10/1	TB	Х	Х	1	3	4	0.0	0.0	0	0	0	0	0
10/8	@ NE	Х	Х	1	1	2	0.0	0.0	0	0	0	0	0
10/15	@ HOU	Х	Х	1	3	4	0.0	0.0	0	0	0	0	0
10/19	JAX	Х	Х	1	0	1	0.0	0.0	0	0	0	0	0
10/29	@IND	Х	Х	1	2	3	1.0	3.0	0	0	0	0	0
11/5	CHI	Х	Х	3	2	5	0.0	0.0	0	0	0	0	0
11/12	@MIN	Х	Х	2	1	3	0.0	0.0	0	0	0	0	0
2023	Season	10	10	11	14	25	2.0	9.0	0	0	0	0	0
Saints	s Career	10	10	11	14	25	2.0	9.0	0	0	0	0	0
Caree	r Totals	83	22	63	66	129	8.0	64.0	0	0	0	0	0



54 Jaylon Smith

Pos.: LB Ht.: 6-2 Wt.: 240 Exp.: 7 College: Notre Dame

Regular Season Career GP/GS: (87/69); 2023: (0/0)



54 LB	Jaylon Sn	nith											
Date	Орр.	G	ST	Solo	Ast	Total	Sac	k/Yds	INT.	Yds	PD	FF	FR
10/19	JAX					Dre	essed	but dic	not	play			
2023	Season	0	0	0	0	0	0.0	0.0	0	0	0	0	0
Saints	Career	0	0	0	0	0	0.0	0.0	0	0	0	0	0
Caree	r Totals	87	69	376	248	624	11.0	67.5	2	43	21	6	6

26 Daniel Sorensen

Pos.: S Ht.: 6-1 Wt.: 208 Exp.: 10 College: BYU

Regular Season Career GP/GS: (130/41); 2023: (2/0)

2023 REVIEW: Signed to practice squad, (9/27). at New England (10/8): Gameday practice squad elevation. Rotated in on special teams. at Houston (10/15): Gameday practice squad elevation. Played on special teams.

ADDITIONAL STATISTICS: Special Teams Tackles – (2014, 7); (2015, 7); (2016, 9); (2017, 1); (2019, 5); (2022, 7), Total: 36; Special Teams Fumble Recoveries – (2016, 1), Total: 1; Blocked Field Goals – (2015, 1), Total: 1

CAREER HIGHS: Tackles – 11, at N.Y. Jets (12/3/17); Solo Tackles – 9, at Philadelphia (10/3/21); Sacks – 1 (4x), at Baltimore (9/19/21); Interceptions – 1 (14x), last vs. Carolina (1/8/23); Passes Defensed – 2 (6x), last at L.A. Chargers (12/16/21); Forced Fumbles – 1 (4x), last vs. Carolina (11/8/20); Fumble Recoveries – 2, vs. Denver (12/25/16).

26 S D	26 S Daniel Sorensen													
Date	Орр.	GP	ST	Solo	Ast	Total	Sac	k/Yds	INT.	Yds	PD	FF	FR	
10/8	@ NE	Х		0	0	0	0.0	0.0	0	0	0	0	0	
10/15	@ HOU	Х		0	0	0	0.0	0.0	0	0	0	0	0	
2023	Season	2	0	0	0	0	0.0	0.0	0	0	0	0	0	
Saints	Career	19	2	10	7	17	0.0	0.0	2	50	3	0	0	
Caree	r Totals	130	41	298	97	395	4.5	38.0	14	303	36	4	4	

42 Ty Summers

Pos.: LB Ht.: 6-1 Wt.: 241 Exp.: 5 College: TCU

Regular Season Career GP/GS: (60/1); 2023: (8/0)

2023 REVIEW: at Carolina (9/18): Signed to practice squad, (9/13), and elevated to active roster for Monday night's contest. Played on special teams. at Green Bay (9/24): Signed off practice squad to active roster, (9/21). Played on special teams. vs. Tampa Bay (10/1): Appeared on special teams. at New England (10/8): Played on







special teams, recording one tackle. at Houston (10/15): Played on special teams. vs. Jacksonville (10/19): Played on special teams. at Indianapolis (10/29): Played on special teams. vs. Chicago (11/5): Inactive (concussion/hamstring). at Minnesota (11/12): Played on special teams.

ADDITIONAL STATS: Special Teams Tackles - (2019, 4), (2020, 12), (2021, 5), (2022, 6), (2023, 1); Total: 28.

CAREER HIGHS: Tackles – 9, at New Orleans (9/27/20); Solo Tackles – 6 (2x), at New Orleans (9/27/20) and at Atlanta (10/5/20); Special Teams Tackles - 3, vs. Carolina (12/19/20); Passes Defensed - 1, vs. Tennessee (12/27/20); Fumble Recoveries – 1, at Arizona (10/28/21).

42 LB 1	Гу Summe	rs											
Date	Орр.	GP	ST	Solo	Ast	Total	Sac	k/Yds	INT	/Yds	PD	FF	FR
9/18	@CAR	Х		0	0	0	0.0	0.0	0	0	0	0	0
9/24	@GB	Х		0	0	0	0.0	0.0	0	0	0	0	0
10/1	TB	Х		0	0	0	0.0	0.0	0	0	0	0	0
10/8	@NE	Х		0	0	0	0.0	0.0	0	0	0	0	0
10/15	@HOU	Х		0	0	0	0.0	0.0	0	0	0	0	0
10/19	JAX	Х		0	0	0	0.0	0.0	0	0	0	0	0
10/29	@IND	Х		0	0	0	0.0	0.0	0	0	0	0	0
11/5	CHI							nactive	•				
11/12	@MIN	Х		0	0	0	0.0	0.0	0	0	0	0	0
2023	Season	8	0	0	0	0	0.0	0.0	0	0	0	0	0
Saints	Saints Career		0	0	0	0	0.0	0.0	0	0	0	0	0
Career Totals		60	1	23	8	31	0.0	0.0	0	0	1	0	1

#### 1 Alontae Taylor



2023 REVIEW: vs. Tennessee (9/10): Rotated in at nickel and on special teams. Recorded four tackles (two solo) with one pass defense. at Carolina (9/18): Rotated in at nickel and on special teams. Recorded five solo tackles, two stops for loss, and a pass breakup. at Green Bay (9/24): Made first start of 2023 at nickel, recording five solo tackles, two tackles for loss, a QB hurry, a career-high five passes defensed and a sack. Taylor's sack of Packers QB Jordan Love was the first of his career. vs. Tampa Bay (10/1): Started and recorded four tackles (three solo). at New England (10/8): Started at nickel and played on special teams, recording six tackles (4 solo) to tie for the team lead in a 34-0 shutout win where the Saints surrendered only 111 net passing yards. at Houston (10/15): Rotated in at nickel and on special teams, finishing with three solo tackles. vs. Jacksonville (10/19): Started at nickel and on special teams, recording six tackles (five solo). at Indianapolis (10/29): Started at nickel and on special teams, finishing with three tackles (two solo). vs. Chicago (11/5): Rotated in at nickel and on special teams, finishing with two solo tackles and a pass breakup. at Minnesota (11/12): Started at nickel and played on special teams, recording five tackles (four solo), a tackle for loss, and two pass breakups.

ADDITIONAL STATS: Special Teams Tackles – (2022, 1); Total: 1.

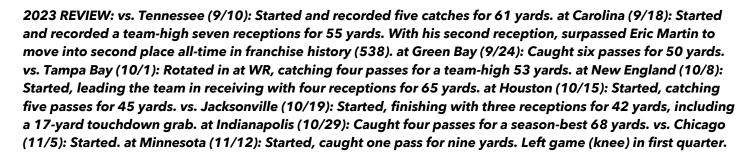
CAREER HIGHS: Tackles – 8, at Tampa Bay (12/5/22); Solo Tackles – 6 (2x), last at Tampa Bay (12/5/22); Tackles for Loss – 2 (2x), at Green Bay (9/24/23) and at Carolina (9/18/23); Passes Defensed – 5, at Green Bay (9/24/23); Sacks – 1, at Green Bay (9/24/23); Special Teams Tackles – 1, at Cleveland (12/24/22).

1 CB A	lontae Tay	/lor											
Date	Орр.	GP	ST	Solo	Ast	Total	Sac	k/Yds	INT.	Yds	PD	FF	FR
9/10	TEN	Х		2	2	4	0.0	0.0	0	0	1	0	0
9/18	@CAR	Х		5	0	5	0.0	0.0	0	0	1	0	0
9/24	@GB	Х	Х	5	0	5	1.0	14.0	0	0	5	0	0
10/1	TB	Х	Х	3	1	4	0.0	0.0	0	0	0	0	0
10/8	@ NE	Х	Х	4	2	6	0.0	0.0	0	0	0	0	0
10/15	@ HOU	Х		3	0	3	0.0	0.0	0	0	0	0	0
10/19	JAX	Х	Х	5	1	6	0.0	0.0	0	0	0	0	0
10/29	@IND	Х	Х	2	1	3	0.0	0.0	0	0	0	0	0
11/5	CHI	Х		2	0	2	0.0	0.0	0	0	1	0	0
11/12	@MIN	Х	Х	4	1	5	0.0	0.0	0	0	2	0	0
2023	Season	10	6	35	8	43	1.0	14.0	0	0	10	0	0
Caree	er Totals	23	15	73	15	88	1.0	14.0	0	0	21	0	0

13 Michael Thomas

Pos.: WR Ht.: 6-3 Wt.: 212 Exp.: 8 College: Ohio State

Regular Season Career GP/GS: (83/72); 2023: (10/7)



CAREER HIGHS: Receptions – 16, vs. Tampa Bay (9/9/18); Receiving Yards – 211, vs. L.A. Rams (11/4/18); Long Reception – 72, vs. L.A. Rams (11/4/18); Receiving TDs – 2 (5x), last at Atlanta (9/11/22).

13 WR Michael Thomas											
					Rec	eiving					
Date	Орр.	GP	ST	Rec	Yds	Avg.	Lg	TD			
9/10	TEN	X	X	5	61	12.2	25	0			
9/18	@CAR	X	Х	7	55	7.9	19	0			
9/24	@GB	Х		6	50	8.3	18	0			
10/1	ТВ	Х		4	53	13.3	20	0			
10/8	@NE	Х	Х	4	65	16.3	26	0			
10/15	@HOU	Х	Х	5	45	9.0	16	0			
10/19	JAX	Х	Х	3	42	14.0	17t	1			
10/29	@IND	Х		4	68	17.0	31	0			
11/5	CHI	Х	Х	0	0	0.0	0	0			
11/12	@MIN	X	X	1	9	9.0	9	0			
2023 5	Season	10	7	39	448	11.5	31	1			
Career	Totals	83	72	565	6,569	11.6	72t	36			



98 Payton Turner

Pos.: DE Ht.: 6-6 Wt.: 270 Exp.: 3 College: Houston

Regular Season Career GP/GS: (14/0); 2023: (1/0)

2023 REVIEW: vs. Tennessee (9/10): Rotated in at DE and saw action on special teams. Recorded one tackle before a toe injury in the second quarter knocked him out of the game. Placed on Injured Reserve (toe), (9/13).

ADDITIONAL STATS: Blocked Field Goals - (2022, 1); Total: 1.

CAREER HIGHS: Tackles – 5 (2x), at Carolina (9/19/21) and at Pittsburgh (11/13/22); Solo Tackles – 4, at Carolina (9/19/21) and at Pittsburgh (11/13/22); Sacks – 2, vs. Las Vegas (10/30/22).

98 DE	Payton Tu	rner											
Date	Орр.	GP	ST	Solo	Ast	Total	Sac	k/Yds	INT.	/Yds	PD	FF	FR
9/10	TEN	1	0	0	1	1	0.0	0.0	0	0	0	0	0
9/18	@CAR						Res	erve/lnj	ured				
9/24	@GB						Rese	erve/lnj	ured				
10/1	ТВ						Res	erve/lnj	ured				
10/8	@ NE						Res	erve/lnj	ured				
10/15	@HOU						Rese	erve/lnj	ured				
10/19	JAX						Res	erve/lnj	ured				
10/29	@IND						Res	erve/lnj	ured				
11/5	CHI						Rese	erve/lnj	ured				
11/12	@MIN		Reserve/Injured										
2023	Season	1	0	0	1	1	0.0	0.0	0	0	0	0	0
Caree	r Totals	14	14 0 20 9 29 3.0 19.0 0 0 11 0 0										

20 Pete Werner

Pos.: LB Ht.: 6-3 Wt.: 242 Exp.: 3 College: Ohio State

Regular Season Career GP/GS: (37/29); 2023: (10/10)

2023 REVIEW: vs. Tennessee (9/10): Started at WLB, recording eight tackles (three solo), a half-sack, his first career takedown and a QB hurry. at Carolina (9/18): Started at WLB, tying a team-high seven tackles (three solo), helping lead the Saints defense to hold Carolina to 17 points, marking tenth consecutive game in which the defense held an opponent to less than 20 points, a franchise record. at Green Bay (9/24): Started at WLB, recording a team-high 11 tackles (seven solo). vs. Tampa Bay (10/1): Started at WLB, tying for a team-high eight tackles (five solo). at New England (10/8): Started at WLB, recording three tackles (two solo), one pass defense, and an interception, the first of his NFL career. Helped lead the Saints defense to a 34-0 shutout, surrendering only 156 total net yards. at Houston (10/15): Started at WLB and finished with six tackles (four solo). vs. Jacksonville (10/19): Started at WLB, finishing with four tackles. at Indianapolis (10/29): Started at WLB, recording three tackles (two solo). vs. Chicago (11/5): Started at WLB, finishing with three solo stops and a fumble recovery. Werner's fourth quarter fumble recovery was the first of his career and sealed the Saints' win over the Bears. at Minnesota (11/12): Started at WLB, recording six tackles (three solo) with a stop for loss.





ADDITIONAL STATS: Special Teams Tackles – (2021, 2), (2022, 1); Total: 3.

CAREER HIGHS: Tackles – 13, at Washington (10/10/21); Solo Tackles – 11, at Atlanta (9/11/22); Passes Defensed – 1 (3x), last vs. Las Vegas (10/30/22); Interceptions – 1, at New England (10/8/23); Forced Fumbles – 1 (2x), last vs. Seattle (10/9/22); Fumble Recoveries – 1, vs. Chicago (11/5/23).

20 LB F	ete Werne	r											
Date	Орр.	GP	ST	Solo	Ast	Total	Sac	k/Yds	INT	/Yds	PD	FF	FR
9/10	TEN	Х	Х	3	5	8	0.5	4.0	0	0	0	0	0
9/18	@CAR	Х	Х	3	4	7	0.0	0.0	0	0	0	0	0
9/24	@GB	Х	Х	7	4	11	0.0	0.0	0	0	0	0	0
10/1	TB	Х	Х	5	3	8	0.0	0.0	0	0	0	0	0
10/8	@ NE	Х	Х	2	1	3	0.0	0.0	1	0	1	0	0
10/15	@ HOU	Х	Х	4	2	6	0.0	0.0	0	0	0	0	0
10/19	JAX	Χ	Х	4	0	4	0.0	0.0	0	0	0	0	0
10/29	@IND	Χ	Х	2	1	3	0.0	0.0	0	0	0	0	0
11/5	CHI	Х	Х	3	0	3	0.0	0.0	0	0	0	0	1
11/12	@MIN	Х	Х	3	3	6	0.0	0.0	0	0	0	0	0
2023	Season	10	10	36	23	59	0.5	4.0	1	0	1	0	1
Caree	er Totals	37	29	127	70	197	0.5	4.0	1	0	4	2	1

#### 21 Jamaal Williams

Pos.: RB Ht.: 6-0 Wt.: 224 Exp.: 7 College: Brigham Young



Regular Season Career GP/GS: (96/42); 2023: (6/2)

2023 REVIEW: vs. Tennessee (9/10): Started in his Saints debut. Rushed 18 times for 45 yards and caught two passes for seven yards. at Carolina (9/18): Started and rushed nine times for 29 yards before leaving the game (hamstring) in second quarter. at Green Bay (9/24): Placed on Injured Reserve (hamstring), (9/23). vs. Jacksonville (10/19): Activated off Injured Reserve, (10/19). Rotated in at RB, rushing five times for 14 yards. at Indianapolis (10/29): Rotated in at RB, rushing six times for 30 yards and caught one pass for eight yards. vs. Chicago (11/5): Rotated in at RB, rushing three times for six yards and caught two passes for six yards. at Minnesota (11/12): Rotated in at RB, rushing four times for seven yards and caught one pass for three yards.

ADDITIONAL STATS: Two-Point Conversions – (2020, 2), (2022, 1); Total: 3.

CAREER HIGHS: Receptions – 8 (2x), vs. Atlanta (10/5/20) and vs. San Francisco (9/12/21); Receiving Yards – 95, vs. Atlanta (10/5/20); Long Reception – 54t, at Pittsburgh (11/26/17); Receiving TDs – 1 (8x), last at Indianapolis (11/22/20); Rushes – 24, vs. Green Bay (11/6/22); Rushing Yards – 144, vs. Chicago (1/1/23); Long Rush – 58, vs. Chicago (1/1/23); Rushing TDs – 3, at N.Y. Giants (11/20/22); Total TDs – 3, at N.Y. Giants (11/20/22); Total Yards From Scrimmage – 157, vs. Chicago (1/1/23).

21 RB Jamaal Williams													
Rushing Receiving  Date   Opp.   GP   ST   Att   Yds   Avg.   Lg   TD   Rec   Yds   Avg.   Lg													
Date	Opp.	GP	ST	Att	Yds	Avg.	Lg	TD	Rec	Yds	Avg.	Lg	TD
9/10	TEN	X	X	18	45	2.5	11	0	2	7	3.5	5	0
9/18	@CAR	Х	X	9	29	3.2	7	0	0	0	0.0	0	0
9/24	@GB					Rese	rve/lı	njure	ed				
10/1	TB					Rese	rve/lı	njure	ed				
10/8	@NE					Rese	rve/lı	njure	ed				
10/15	@HOU					Rese	rve/lı	njure	ed				
10/19	JAX	Х		5	14	2.8	4	0	0	0	0.0	0	0
10/29	@IND	Х		6	30	5.0	10	0	1	8	8.0	8	0
11/5	CHI	Х		3	6	2.0	3	0	2	6	3.0	4	0
11/12	@MIN	Х		4	7	1.8	3	0	1	3	3.0	3	0
2023 S	eason	6	6 2 45 131 2.9 11 0 6 24 4.0 8 0										
Saints	Career	6	2	45	131	2.9	11	0	6	24	4.0	8	0
Career	Totals	96   42   960   3,783   3.9   58   30   166   1,215   7.3   54t   8											

2 Jameis Winston

Pos.: QB Ht.: 6-4 Wt.: 231 Exp.: 9 College: Florida State

2

Regular Season Career GP/GS: (89/80); 2023: (3/0)

2023 REVIEW: vs. Tennessee (9/10): Dressed but did not play. at Carolina (9/18): Dressed but did not play. at Green Bay (9/24): Saw first action of 2023 after Derek Carr suffered shoulder injury in third quarter. Finished 10-of-16 for 101 yards with a 80.5 passer rating. vs. Tampa Bay (10/1): Rotated in at QB, throwing an interception in only attempt. at New England (10/8): Played QB in fourth quarter. Had three kneel downs for -4 yards. at Houston (10/15): Dressed but did not play. vs. Jacksonville (10/19): Dressed but did not play. at Indianapolis (10/29): Dressed but did not play. vs. Chicago (11/5): Dressed but did not play. at Minnesota (11/12): Relieved an injured Derek Carr in third quarter. Finished 13-of-25 passing for 122 yards, two TDs and two INTs.

CAREER HIGHS: Attempts – 58, vs. L.A. Rams (9/25/16); Completions – 36, vs L.A. Rams (9/25/16); Completion Pct. – 80.0 (16-for-20), at Chicago (9/30/18); Passing Yards – 458, at Detroit (12/15/19); Long Pass – 72, at Washington (10/10/21); Consecutive Completions – 12 (2x), last vs. N.Y. Giants (10/3/21); Interceptions – 5, vs. Carolina (10/13/19); Passing TDs – 5 (2x), last vs. Green Bay (9/12/21); Passer Rating – 131.6, at Philadelphia (11/22/15); Rushes – 10, vs. Cleveland (10/21/18); Rushing Yards – 55, vs. Cleveland (10/21/18); Long Rush – 26, vs. Arizona (11/10/19); Rushing TDs – 1 (11x), last vs. Carolina (9/19/21).

## MINI BIOS &

2 QB Ja	ameis Wins	ston														
							Passing						R	Rushing		
Date	Орр.	GP	ST	Comp	Att	Pct.	Yards	TD	INT	Lg	Rating	Att	Yds	Avg.	Lg	TD
9/10	TEN			Dressed but did not play												
9/18	@CAR			Dressed but did not play												
9/24	@GB	Х		10	16	62.5%	101	0	0	28	80.5	0	0	0.0	0	0
10/1	ТВ	X		0	1	0.0%	0	0	1	0	0.0	0	0	0.0	0	0
10/8	@NE	Х		0	0	0.0%	0	0	0	0	0.0	3	-4	-1.3	-1	0
10/15	@HOU						Dressed	but di	d not p	olay	•				,	
10/19	JAX						Dressed	but di	d not p	olay						
10/29	@IND						Dressed	but di	d not p	olay						
11/5	СНІ						Dressed	but di	d not p	olay						
11/12	@MIN	Х		13	25	52.0%	122	2	2	26	59.1	0	0	0.0	0	0
2023	Season	4	4         0         23         42         54.8%         223         2         3         28         80.5         3         -4         -1.3         0         0													
Saints	s Career	18	10	198	329	60.2%	2,326	20	11	72t	92.7	48	172	3.6	20	1
Caree	r Totals	90	80	1,761	2,877	61.2%	22,063	141	99	72t	87.5	296	1,216	4.1	26	11

49 Zach Wood

Pos.: LS Ht.: 6-3 Wt.: 255 Exp.: 7 College: Southern Methodist

Regular Season Career GP: (108); 2023: (10)

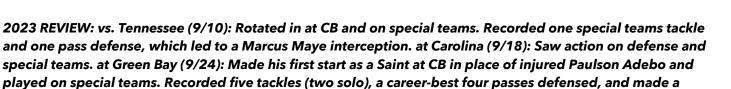
2023 REVIEW: vs. Tennessee (9/10): Handled the snapping duties and recorded one special teams tackle. at Carolina (9/18): Handled the snapping duties in his 100th career game. at Green Bay (9/24): Handled snapping duties. vs. Tampa Bay (10/1): Handled snapping duties and recorded one special teams tackle. at New England (10/8): Handled snapping duties. at Houston (10/15): Handled snapping duties. vs. Jacksonville (10/19): Handled snapping duties. at Indianapolis (10/29): Handled snapping duties. vs. Chicago (11/5): Handled snapping duties. at Minnesota (11/12): Handled snapping duties. Played in his 108th career game on Sunday, moving Wood into a tie with RB Dalton Hilliard and K John Carney for 39th on the club's games played list.

ADDITIONAL STATS: Special Teams Tackles - (2018, 1), (2022, 4), (2023, 2); Total: 7.

27 Isaac Yiadom

Pos.: CB Ht.: 6-1 Wt.: 188 Exp.: 6 College: Boston College

Regular Season Career GP/GS: (80/21); 2023: (10/1)



special teams stop. vs. Tampa Bay (10/1): Rotated in at CB and on special teams. Finished with six tackles (five solo), defended two passes, and had his first interception as a Saint. at New England (10/8): Rotated in at CB and on special teams, recording one special teams tackle. at Houston (10/15): Rotated in at CB and on special teams, recording one solo tackle and one special teams tackle. vs. Jacksonville (10/19): Rotated in at CB and appeared on special teams, recording one solo tackle. at Indianapolis (10/29): Rotated in at CB and appeared on special



teams, recording one tackle. Downed a third quarter punt at the Colts three-yard line. vs. Chicago (11/5): Rotated in at CB and appeared on special teams. Downed a fourth quarter punt at the Bears two-yard line. at Minnesota (11/12): Rotated in at CB in place of injured Marshon Lattimore and appeared on special teams.

ADDITIONAL STATS: Special Teams Tackles – (2018, 6), (2019, 5), (2020, 1), (2021, 3), (2022, 2), (2023, 4); Total: 24.

CAREER HIGHS: Tackles – 8 (3x), last vs. Tampa Bay (11/2/20); Solo Tackles – 8, at Tampa Bay (11/2/20); Sacks – 0.5, at Washington (11/8/20); Passes Defensed – 4, at Green Bay (9/24/23); Forced Fumbles – 1, at Los Angeles Rams (10/4/20); Interceptions – 1 (2x), vs. Los Angeles Chargers (12/30/18) and vs. Tampa Bay (10/1/23).

27 CB	Isaac Yiad	om											
Date	Орр.	GP	ST	Solo	Ast	Total	Sac	k/Yds	INT.	Yds	PD	FF	FR
9/10	TEN	Χ		0	0	0	0.0	0.0	0	0	1	0	0
9/18	@CAR	Х		0	0	0	0.0	0.0	0	0	0	0	0
9/24	@GB	Х	Х	2	3	5	0.0	0.0	0	0	4	0	0
10/1	TB	Х		5	1	6	0.0	0.0	1	0	2	0	0
10/8	@ NE	Χ		0	0	0	0.0	0.0	0	0	0	0	0
10/15	@HOU	Х		1	0	1	0.0	0.0	0	0	0	0	0
10/19	JAX	Х		1	0	1	0.0	0.0	0	0	0	0	0
10/29	@IND	Х		0	1	1	0.0	0.0	0	0	0	0	0
11/5	CHI	Х		0	0	0	0.0	0.0	0	0	0	0	0
11/12	@MIN	Х		0	0	0	0.0	0.0	0	0	0	0	0
2023	Season	10	1	9	5	14	0.0	0.0	1	0	7	0	0
Saints	S Career	16	1	9	5	14	0.0	0.0	1	0	7	0	0
Caree	r Totals	80	21	85	36	121	0.5	7.5	2	4	19	1	0

**67 Landon Young** 

Pos.: T Ht.: 6-7 Wt.: 321 Exp.: 3 College: Kentucky

Regular Season Career GP/GS: (33/3); 2023: (7/0)

age €

2023 REVIEW: vs. Tennessee (9/10): Saw action on special teams. at Carolina (9/18): Saw action on offense and special teams. at Green Bay (9/24): Saw action at T in the jumbo package and on special teams. vs. Tampa Bay (10/1): Saw action at T in the jumbo package and on special teams. at New England (10/8): Inactive (hip). at Houston (10/15): Inactive (hip). vs. Jacksonville (10/19): Inactive (hip). at Indianapolis (10/29): Rotated in at T in the jumbo package and saw action on special teams in his return from injury. vs. Chicago (11/5): Rotated in at T in the jumbo package and saw action on special teams. at Minnesota (11/12): Rotated in at T in the jumbo package and saw action on special teams.

## SAINTS

DL

DL

DL

**OLB** 

LB

LB

СВ

CB

S

Н

LS

KR

..TE

...TE

.DT

.DE



99 Danielle HUNTER

97 Harrison PHILLIPS

90 Jonathan BULLARD

94 Dean LOWRY

98 D.J. WONNUM

58 Jordan HICKS

40 Ivan PACE JR.

21 Akayleb **EVANS** 

22 Harrison SMITH

24 Camryn BYNUM

19 Blake GRUPE

39 Lou HEDLEY

39 Lou **HEDLEY** 

49 Zach WOOD

22 Rashid SHAHEED

Byron MURPHY JR.

## NEW ORLEANS SAINTS (5-4) VS. MINNESOTA VIKINGS (5-4) SUNDAY, NOVEMBER 12, 2023 • NOON (CT) • U.S. BANK STADIUM (66,468)



ן די נערעכ	
Name	Pos
Ugo Amadi	S
Alontae Taylor	
Jameis Winston	QB
Jake Haener	QB
Derek Carr	QB
Lynn Bowden Jr	WR
Marcus Maye	S
Taysom Hill	QB
Chris Olave	WR
Michael Thomas	
A.T. Perry	WR
Keith Kirkwood	
Pete Werner	LB
Alvin Kamara	
Ty Summers	
Zach Wood	LS
Cesar Ruiz	
Max Garcia	
James Hurst	
Andrus Peat	
Erik McCoy	C/G
Jimmy Graham	ТЕ
	Name Ugo Amadi

83 Juwan Johnson

87 Foster Moreau.

90 Bryan Bresee...

92 Tanoh Kpassagnon.

93 Nathan Shepherd

94 Cameron Jordan.

96 Carl Granderson

97 Malcolm Roach. 99 Khalen Saunders.

PRACTICE SQUAD ELEVATIONS

91 Kyle Phillips..

WR	13	Michael THOMAS	17	A.T. Perry							
LT	75	Andrus <b>PEAT</b>	70	Trevor Penning	67	Landon Young					
LG	74	James <b>HURST</b>	64	Nick Saldiveri							
C	78	Erik McCOY	73	Max Garcia							
RG	51	Cesar <b>RUIZ</b>	64	Nick Saldiveri							
RT	71	Ryan RAMCZYK	67	Landon Young							
TE	83	Juwan <b>JOHNSON</b>	87	Foster Moreau	80	Jimmy Graham					
WR	12	Chris <b>OLAVE</b>	18	Keith Kirkwood							
QB	4	Derek CARR	2	Jameis Winston	7	Taysom Hill					
					3	Jake Haener					
WR	22	Rashid <b>SHAHEED</b>	5	Lynn Bowden Jr.							
RB	41	Alvin <b>KAMARA</b>	21	Jamaal Williams	25	Kendre Miller					
VIKINGS DEFENSE											

91 Pat Jones II

95 Khyiris Tonga

93 Jaquelin Roy

55 Andre Carter II

33 Brian Asamoah II

23 Andrew Booth Jr.

44 Josh Metellus

SAINTS SPECIALISTS

Lewis Cine

Mekhi Blackmon

45 Troy Dye

SAINTS OFFENSE

<u>e Miller</u>	FE
	RI
	Dī
	D
	LC
	W
	M
	SA
<u> Thompson</u>	LC
	SS
ard .	FS
lackson	RO

11 NaJee

20 Jay Wa

25 Theo J

			VIKI	NGS	OFFENSE		
	WR	3	Jordan ADDISON	4	Brandon Powell	9	Trishton Jackson
	LT	71	Christian <b>DARRISAW</b>	76	David Quessenberry		
	LG	66	Dalton RISNER				
	C	56	Garrett BRADBURY	65	Austin Schlottmann		
	RG	67	Ed <b>INGRAM</b>	64	Blake Brandel		
	RT	75	Brian <b>O'NEILL</b>	78	Hakeem Adeniji		
	TE	87	T.J. <b>HOCKENSON</b>	84	Josh Oliver	86	Johnny Mundt
						34	Nick Muse
	WR	17	K.J. <b>OSBORN</b>	83	Jalen Nailor	13	N'Keal Harry
	QB	15	Joshua <b>DOBBS</b>	16	Jaren Hall		
	RB	2	Alexander MATTISON	32	Ty Chandler	26	Kene Nwangwu
	FB	30	C.J. <b>HAM</b>				
Ī							

	SAINTS DEFENSE										
RDE	96	Carl <b>GRANDERSON</b>	55	<u>Isaiah Foskey</u>	91	Kyle Phillips					
DT	99	Khalen SAUNDERS	97	Malcolm Roach							
DT	93	Nathan <b>SHEPHERD</b>	90	Bryan Bresee							
LDE	94	Cameron JORDAN	92	Tanoh Kpassagnon							
WILL	20	Pete <b>WERNER</b>	45	Nephi Sewell							
MLB	56	Demario <b>DAVIS</b>	52	D'Marco Jackson							
SAM	53	Zack <b>BAUN</b>	42	Ty Summers							
LCB	29	Paulson ADEBO	27	Isaac Yiadom							
SS	6	Marcus MAYE	31	<u>Jordan Howden</u>	48	J.T. Gray					
FS	32	Tyrann <b>MATHIEU</b>	28	Lonnie Johnson Jr.	0	Ugo Amadi					
RCB	23	Marshon <b>LATTIMORE</b>	1	Alontae Taylor							

**VIKINGS SPECIALISTS** 

32 Ty Chandler

3 Jordan Addison

## PR 22 Rashid SHAHEED

### SAINTS PRACTICE SQUAD

11 Cameron DantzlerDB	59 Jordan WillisDE
24 Johnathan AbramS	62 Tommy KraemerG
26 Daniel SorensenS	68 Mark Evans IIOL
30 Faion HicksDB	77 Cameron ErvingT
33 Jordan MimsRB	85 Jontre KirklinWR
54 Cory LittletonLB	86 Michael JacobsonTE
57 Niko LalosDE	89 Tommy HudsonTE
58 Anfernee OrjiLB	95 Jack HeflinDT

## Note: Rookies

TUUAY'S UFFICIALS
-------------------

Κ

н

LS

KR

1 Greg JOSEPH

14 Ryan WRIGHT

14 Ryan WRIGHT

42 Andrew DePAOLA

Kene **NWANGWU** 

Brandon **POWELL** 

100/11 0	0111017120
Referee	Adrian Hill (29
Down Judge	David Oliver (24
Line Judge	Carl Johnson (101
Field Judge	Mearl Robinson (31
Side Judge	Jim Quirk (5
Back Judge	Greg Steed (12
Umpire	Roy Ellison (81
Replay Official	Roddy Ame
Ronlay Accistant	loe Wolla

#### VIKINGS DDYLLILE GUITVU

**Brandon Powell** 

	AIVINOO LVAC	LICE JUND
19	Sean MannionQB	63 Coy CronkOL
27	DeWayne McBrideRB	73 Junior AhoDL
29	Joejuan WilliamsCB	79 Tyrese RobinsonG
38	Jaylin WilliamsCB	81 Lucky JacksonWR
48	Quincy RocheOLB	82 Troy FumagalliTE
50	T.J. SmithDL	85 Dan ChisenaWR
51	Benton WhitleyOLB	89 Thayer ThomasWR
59	Nick VigilLB	96 Michael DogbeDL



1	Greg Joseph	l
2	Alexander Mattison	RI
3	Jordan Addison	.WI
4	Brandon Powell	.WI
5	Mekhi Blackmon	CI
6	Lewis Cine	
7	Byron Murphy Jr	CI
9	Trishton Jackson	.WI
11	NaJee Thompson	CI
13	N'Keal Harry	.WI
14	Ryan Wright	
15	Joshua Dobbs	QI
16	Jaren Hall	QI
17	K.J. Osborn	.WI
20	Jay Ward	
21	Akayleb Evans	
22	Harrison Smith	
23	Andrew Booth Jr	
24	Camryn Bynum	:
25	Theo Jackson	
26	Kene Nwangwu	RI
30	C.J. Ham	Fl
32	Ty Chandler	RI
33	Brian Asamoah II	
34	Nick Muse	T
40	Ivan Pace Jr	Ll
42	Andrew DePaola	L
44	Josh Metellus	:
45	Troy Dye	Ll
55	Andre Carter II	
56	Garrett Bradbury	
58	Jordan Hicks	
64	Blake Brandel	
65	Austin Schlottmann.	
66	Dalton Risner	
67	Ed Ingram	0
71	Christian Darrisaw	
75	Brian O'Neill	
76	Christian Darrisaw Brian O'Neill David Quessenberry.	
78	Hakeem Adeniji	•••••
83	Jalen Nailor	.WI
84	Josh Oliver	T
86	Johnny Mundt	T

87 T.J. Hockenson.

91 Pat Jones II...

93 Jaquelin Roy....

94 Dean Lowry...

95 Khyiris Tonga..

90 Jonathan Bullard ...... DL

97 Harrison Phillips........... DL 98 D.J. Wonnum......

99 Danielle Hunter.....OLB

PRACTICE SOUAD ELEVATIONS

.DL

.. DL

<u> </u>	#	NAME	POS	HT	WT	AGE	EXP COLLEGE	WWW.C. DDGWW.C.ATIGW	#	NAME	POS	HT	WT	AGE	EXP	COLLEGE		
	1	Greg Joseph	K	6-0	206	29	6 Florida Atlantic	VIKINGS PRONUNCIATION  Hakeem Adenijihah-KEEM uh-DENN-ih-gee	0	Ugo Amadi	S	5-9	201	26	5	Oregon		ES .
	2	Alexander Mattison		5-11	215	25	5 Boise State	Brian Asamoah IIAw-sum-wah	1	Alontae Taylor	CB	6-1	199	24	2	Tennessee	#	Name Pos
# Name Pos	3	Jordan Addison	WR	5-11	175	21	R USC	Mekhi Blackmonmuh-KYE	2	Jameis Winston		6-4	231	29	9	Florida State	29	Adebo, PaulsonCB
3 Addison, JordanWR	4	Brandon Powell Mekhi Blackmon	WR CB	5-8 5-11	181 178	28 24	5 Florida R USC	Dan Chisena (PS)cha-SEN-a Lewis CineSEEN	3	Jake Haener	QB	6-1	200	24	R	Fresno State	0	Amadi, UgoS
78 Adeniji, HakeemT	6	Lewis Cine	S	6-2	199	24	2 Georgia	Lewis CineSEEN Andrew DePaoladee-PAUL-uh	4 5	Derek Carr Lynn Bowden Jr	QB	6-3 6-1	215 204	32 26	10 3	Fresno State	53	Baun, ZackLB
33 Asamoah II, Brian LB	7	Byron Murphy Jr.	-	5-11	190	25	5 Washington	Michael Dogbe (PS)DOG-bee	6	Marcus Maye	S S	6-0	204	30	3 7	Kentucky Florida	5	Bowden Jr., Lynn WR
5 Blackmon, MekhiCB	9	, , ,	WR	6-1	191	25	2 Syracuse	Troy Fumagalli (PS)foo-muh-GAH-lee	7	Taysom Hill	QB	6-2	221	33	-	Brigham Young	90	Bresee, BryanDT
23 Booth Jr., AndrewCB	11	NaJee Thompson	CB	5-11	205	23	R Georgia Southern	N'Keal Harrynuh-KEEL  Danielle Hunterduh-KNEEL	12	Chris Olave	WR	6-0	187	23	2	Ohio State	4	Carr, DerekQB
56 Bradbury, GarrettC	13	N'Keal Harry	WR	6-4	225	25	5 Arizona State	Trishton JacksonTRISH-ton	13	Michael Thomas	s WR	6-3	212	30	8	Ohio State	56	Davis, Demario LB
64 Brandel, BlakeG	14	Ryan Wright	Р	6-3	245	23	2 Tulane	Sean Mannion (PS)man-YIN	17	A.T. Perry	WR	6-6	205	24	R	Wake Forest	55	Foskey, IsaiahDE
90 Bullard, JonathanDL	15	Joshua Dobbs	QB	6-3	220	28	7 Tennessee	Josh MetellusMUH-tell-us Kene Nwangwukuh-NAY WAHN-woo	18			6-3	210	28	4	Temple	73	Garcia, MaxG
24 Bynum, CamrynS	16	Jaren Hall K.J. Osborn	QB WR	6-0 5-11	207 203	25	R BYU 4 Miami	Kene Nwangwukuh-NAY WAHN-woo David QuessenberryKWESS-en-berry	19 20	Blake Grupe Pete Werner	K LB	5-7 6-3	156 242	25 25	R 3	Notre Dame Ohio State	80	Graham, JimmyTE
55 Carter II, Andre OLB	17 20	Jay Ward	S	6-1	188	26 23	4 Miami R LSU	Dalton RisnerRISE-ner	21	Jamaal Williams		6-0	224	28	_	Brigham Young	96	Granderson, CarlDE
32 Chandler, TyRB		Akayleb Evans	CB	6-2	198	24	2 Missouri	Quincy Roche (PS)ro-SHAY	22	Rashid Shaheed			180	25	2	Weber State	48	Gray, J.T DB
6 Cine, LewisS		Harrison Smith	S	6-2	211	34	12 Notre Dame	Jaquelin Royjuh-KWAY-lin Austin SchlottmannSHLOTE-man	23	Marshon Lattimore	CB	6-0	192	27	7	Ohio State	19	Grupe, BlakeK
71 Darrisaw, ChristianT	23	Andrew Booth Jr.	СВ	6-0	194	23	2 Clemson	Khyiris TongaKYE-ris	25	Kendre Miller	RB	6-0	220	21	R	TCU		Haener, JakeQB
42 DePaola, AndrewLS	24	Camryn Bynum	S	6-0	200	25	3 California	Joejuan Williams (PS)joe-waan	27	Isaac Yiadom	CB	6-1	188	27	6	Boston College	39	Hedley, LouP
15 Dobbs. Joshua QB	25	Theo Jackson	S	6-1	198	25	2 Tennessee	D.J. WonnumWAHN-um <u>COACHES/STAFF</u>	28	Lonnie Johnson Jr.		6-2	213	28	5	Kentucky	7	Hill, Taysom QB
45 Dye, TroyLB	26	Kene Nwangwu	RB	6-1	210	25	3 Iowa State	Kwesi Adofo-MensahKWAY-see/ah-DOH-foh/MENN-suh	29 31	Paulson Adebo Jordan Howden		6-1 6-0	192 209	24 23	3 R	Stanford Minnesota	31	Howden, Jordan DB
21 Evans, AkaylebCB	30	C.J. Ham	FB	5-11 5-11	250	30	<ul><li>7 Augustana</li><li>2 North Carolina</li></ul>	Brian Angelichioan-juh-LEEK-o		Tyrann Mathieu		5-9	190	23 31	11	LSU		Hurst, JamesOL
16 Hall, JarenQB	32 33	Ty Chandler Brian Asamoah II	RB LB	5-11 6-0	204 226	25 23	2 Oklahoma	Daronte Jonesduh-RAHN-tay	39	Lou Hedley	P	6-4	220	30	R	Miami (Fla.)	52	Jackson, D'Marco LB
30 Ham, C.JFB	34	Nick Muse	TE	6-5	252	24	2 South Carolina	Chris Kupercoo-pur Keenan McCardellmih-car-DELL	41	Alvin Kamara	RB	5-10	215	28	7	Tennessee		Johnson, JuwanTE
13 Harry, N'KealWR	40	Ivan Pace Jr.	LB	5-10	231	22	R Cincinnati	Mike PettinePETT-in	42	Ty Summers	LB	6-1	241	27	5	TCU	28	Johnson Jr., LonnieCB
58 Hicks, JordanLB		Andrew DePaola	LS	6-1	229	36	9 Rutgers	Grant Udinskiyew-DIN-skee	45	Nephi Sewell	LB	6-0	228	24	1	Utah	94	Jordan, CameronDE
87 Hockenson, T.JTE	44	Josh Metellus	S	5-11	207	25	4 Michigan		48	J.T. Gray	DB	6-0	202	27		Mississippi State	41	Kamara, AlvinRB
99 Hunter, DanielleOLB	45	Troy Dye	LB	6-3	225	27	4 Oregon	Tobonk	49 51	Zach Wood Cesar Ruiz	LS C/G	6-3 6-4	255 316	30 24	/ Sc 4	outhern Methodist Michigan		Kirkwood, KeithWR
67 Ingram, EdG	55	Andre Carter II	OLB	6-6	256	23	R Army	usbank	52	D'Marco Jackson		6'1	233	25		ppalachian State	92	Kpassagnon, TanohDE
25 Jackson, TheoS	56	Garrett Bradbury	C	6-3	300	28	5 NC State	stadium	53	Zack Baun	LB	6-3	225	26	4	Wisconsin	23	Lattimore, Marshon CB
9 Jackson, Trishton WR	58	Jordan Hicks	LB	6-1	236	31	9 Texas	Stadiairi	55	Isaiah Foskey	DE	6-5	265	23	R	Notre Dame	32	Mathieu, TyrannS
91 Jones II, PatOLB	64 65	Blake Brandel Austin Schlottmann	G	6-7 6-6	315 300	26 28	<ul><li>3 Oregon State</li><li>5 TCU</li></ul>		56	Demario Davis	LB	6-2	248	34	12	Arkansas State		Maye, MarcusS
1 Joseph, GregK		Dalton Risner	G	6-5	312	28	5 Kansas State	SAINTS PRONUNCIATION	64		OL	6-6	316	23	R	Old Dominion	78	McCoy, ErikC/G
94 Lowry, DeanDL		Ed Ingram	G	6-3	307	24	2 LSU	Paulson Adebouh-DEE-boh	67	Landon Young	T	6-7	321	26	3	Kentucky	25	Miller, KendreRB
2 Mattison, AlexanderRB		Christian Darrisaw	Т	6-5	315	24	3 Virginia Tech	Ugo AmadiOO-gah ah-MAH-dee	70 71	Trevor Penning Ryan Ramczyk		6-7 6-6	325 314	24 29	2	Northern Iowa Wisconsin	87	Moreau, FosterTE
44 Metellus, JoshS	75	Brian O'Neill	Т	6-7	310	28	6 Pittsburgh	Zack Baun BAWN	73	Max Garcia	G	6-4	309	32	9	Florida		Olave, ChrisWR
86 Mundt, JohnnyTE	76	David Quessenberry	T	6-5	310	33	5 San Jose State	Bryan Breseebruh-ZEE	74	James Hurst	OL	6-5	310	31	10	North Carolina		Peat, AndrusG/T
7 Murphy Jr., ByronCB	78	Hakeem Adeniji	T	6-4	315	25	4 Kansas	Demario Davisduh-MAR-ee-oh	75	Andrus Peat	G/T	6-7	316	30	9	Stanford		Penning, TrevorT
34 Muse, NickTE		Jalen Nailor	WR	6-0	190	24	2 Michigan State	Isaiah FoskeyFAW-skee	78	Erik McCoy	C/G	6-4	303	26	5	Texas A&M		Perry, A.TWR
83 Nailor, JalenWR	84	Josh Oliver Johnny Mundt	TE TE	6-5 6-4	259 233	26 28	<ul><li>5 San Jose State</li><li>6 Oregon</li></ul>	Blake GrupeGROOP-ee	80	,		6-7	265	37	13	Miami (Fla.)		Phillips, KyleDE
26 Nwangwu, Kene RB	86 87	T.J. Hockenson	TE	6-5	248	26	6 Oregon 5 Iowa	Jake Haener HAY-ner	83			6-4	231	27	4	Oregon		Ramczyk, RyanT
75 O'Neill, BrianT	90	Jonathan Bullard		6-3	290	29	8 Florida	Alvin Kamarakuh-MAIR-Uh	87 90	Foster Moreau Bryan Bresee	DT	6-4 6-5	250 305	26 22	5 R	LSU Clemson		Roach, MalcolmDL
84 Oliver, JoshTE	91	Pat Jones II	OLB	6-4	264	25	3 Pittsburgh	Tanoh KpassagnonTAWN-oh MATH-you	91	Kyle Phillips	DE	6-4	277	26	4	Tennessee		Ruiz, CesarC/G
17 Osborn, K.JWR	93	Jaquelin Roy	DL	6-3	305	22	R LSU	Tyrann MathieuTy-ren MATH-you	92			6-7	289	29	7	Villanova		Saldiveri, NickOL
40 Pace Jr., Ivan LB	94	Dean Lowry	DL	6-6	296	29	8 Northwestern	Foster MoreauMuh-ROH	93			6-4	315	30	6	Fort Hays State		Saunders, KhalenDT
97 Phillips, HarrisonDL	95	Khyiris Tonga	DL	6-4	338	27	3 BYU	Chris Olaveoh-LAH-vay	94	Cameron Jordan		6-4	287	34	13	California		Sewell, NephiLB
4 Powell, BrandonWR		Harrison Phillips	DL	6-3	307	27	6 Stanford	Andrus PeatANN-druss PEET	96			6-5	261	26	5	Wyoming		Shaheed, Rashid WR/RS
76 Quessenberry, DavidT	98	D.J. Wonnum	OLB	6-5	258	25	4 South Carolina	Ryan RamczykRAM-check		Malcolm Roach		6-3	290	25 27	4	Texas		Shepherd, NathanDT
66 Risner, DaltonG	99	Danielle Hunter	OLB	6-5	263	28	9 LSU	Cesar RuizSEE-zarr ROO-eez		Khalen Saunders		6-0	324	27		Western Illinois	42	Summers, TyLB
93 Roy, JaquelinDL							att Daniels (Special Teams ssistant Head Coach/Outside	Khalen Saunders KAWL-en		NIS ALLEN (Head Coac or Offensive Assistant)				-	-		1	Taylor, AlontaeCB
65 Schlottmann, Austin.C	Line	backers), Wes Phillips	(Offensive	Coordina	ator), <b>Imarja</b>	aye Albur	y (Defensive Assistant), <b>Brian</b> efensive Quality Control), <b>Thad</b>	Nephi SewellNEE-fy SOO-uhl		, <b>Pete Carmichael</b> (C						•		Thomas, Michael WR
22 Smith, HarrisonS	Bog	ardus (Assistant Inside	Lineback	ers), <b>Ryan</b>	Cordell (Pa	iss Game S	pecialist/Game Management	Rashid Shaheedrah-SHEED shah-HEED		terbacks), Jahri Evans						•		Werner, PeteLB
11 Thompson, NaJee CB	(Assi	stant Defensive Line), M	lichael Hu	tchings (A	Assistant Def	fensive Bac	istant Special Teams), <b>Pat Hill</b> ks), <b>Daronte Jones</b> (Defensive	Alontae Tayloruh-LAWN-tay		dano (Defensive Assis ensive Line). Adam Gr							21	Williams, JamaalRB
95 Tonga, KhyirisDL	(Assistant Defensive Line), Michael Hutchings (Assistant Defensive Backs), Daronte Jones (Defensive										2	Winston, Jameis QB						
20 Ward, JayS	Qua	lity Control), Chris O'H	<b>Hara</b> (Qua	ırterbacks	s), Justin Ra	<b>ascati</b> (As	sistant Offensive Line), Chris	COACHES/STAFF		tant), <b>Darren Rizzi</b> (As			•					Wood, ZachLS
98 Wonnum, D.JOLB	Rush	Specialist), Tony Sorre					ith (Outside Linebackers/Pass inski (Assistant Quarterbacks/	Peter GiuntaGEN-ta		ondary), <b>Joel Thomas</b> nsive Assistant), <b>Joe W</b>	-						27	Yiadom, IsaacCB
14 Wright, RyanP	Chie	f of Special Projects).						recer GruntaGEN-td	,5116	c / 55/5/4/10/, <b>500 W</b>	- 545 (DC)			, 2 10	<del>-</del> (1 a.		67	Young, LandonT

### **National Football League Game Summary**

NFL Copyright © 2023 by The National Football League. All rights reserved. This summary and play-by-play is for the express purpose of assisting media in their coverage of the game; any other use of this material is prohibited without the written permission of the National Football League. Start Time: 12:02 PM CST Date: Sunday, 11/12/2023 **New Orleans Saints at Minnesota Vikings** at U.S. Bank Stadium, Minneapolis, MN Game Day Weather -Temp: 51° F (10.6° C) Humidity: 52%, Wind: SW 11 mph Game Weather: N/A (Indoors) Closed Stadium on Artificial Turf Outdoor Weather: Clear **Officials** Referee: Hill, Adrian (29) Umpire: Ellison, Roy (81) Down Judge: Oliver, David (24) Line Judge: Johnson, Carl (101) Field Judge: Robinson, Mearl (31) Side Judge: Quirk, Jim (5) Back Judge: Steed, Greg (12) Replay Official: Ames, Roddy (0) Lineups **New Orleans Saints** Minnesota Vikings Offense Offense Defense Defense WR 12 C.Olave DE 96 C.Granderson WR 83 J.Nailor OLB 98 D.Wonnum 99 K.Saunders WR 13 M.Thomas IT 71 C.Darrisaw 97 H.Phillips 75 A.Peat 93 N.Shepherd 66 D.Risner 90 J.Bullard 99 D.Hunter 74 J.Hurst DE 94 C.Jordan 56 G.Bradbury OLB C 58 J.Hicks C 78 E.McCoy WILL 20 P.Werner RG 67 E.Ingram MIKE 56 D.Davis LB 51 C.Ruiz RT 75 B.O'Neill 40 I.Pace RG RT 71 R.Ramczvk CB 1 A.Tavlor TF 84 J.Oliver 21 A.Evans 29 P.Adebo TF 83 J.Johnson LCB TF 87 T.Hockenson CB 7 B.Murphy

Substitutions — Substitutions

WR

QB

RB

3 J.Addison

2 A.Mattison

15 J.Dobbs

S 0 U.Amadi, QB 2 J.Winston, RB 5 L.Bowden, WR 17 A.Perry, K 19 B.Grupe, RB 21 J.Williams, WR/RS 22 R.Shaheed, CB 27 I.Yiadom, CB 28 L.Johnson, DB 31 J.Howden, P 39 L.Hedley, LB 42 T.Summers, LB 45 N.Sewell, FB 46 A.Prentice, DB 48 J.Gray, LS 49 Z.Wood, LB 52 D.Jackson, LB 53 Z.Baun, T 67 L.Young, OT 70 T.Penning, G 73 M.Garcia, TE 87 F.Moreau, DT 90 B.Bresee, DE 91 K.Phillips, DE 92 T.Kpassagnon, DL 97 M.Roach

— Did Not Play -

RCB

FS

23 M.Lattimore

32 T.Mathieu

6 M.Maye

TE

QB

7 T.Hill

4 D.Carr

41 A.Kamara

K 1 G.Joseph, WR 4 B.Powell, CB 5 M.Blackmon, WR 9 T.Jackson, CB 11 N.Thompson, WR 13 N.Harry, P 14 R.Wright, S 20 J.Ward, CB 23 A.Booth, S 25 Th.Jackson, RB 26 K.Nwangwu, FB 30 C.Ham, RB 32 T.Chandler, LS 42 A.DePaola, LB 45 T.Dye, OLB 55 A.Carter, LB 59 N.Vigil, G 64 B.Brandel, T 76 D.Quessenberry, TE 86 J.Mundt, OLB 91 P.Jones, DL 93 J.Roy, DL 95 K.Tonga

Did Not Play —

S

S

22 H.Smith

24 C.Bynum

44 J.Metellus

·	QB 19 S.Mannion, DL 50 T.Smith, C 65 A.Schlottmann
Not Active	Not Active —
QB 3 J.Haener, RB 25 K.Miller, DE 55 I.Foskey, OL 64 N.Saldiveri, TE 80 J.Graham	S 6 L.Cine, QB 16 J.Hall, WR 17 K.Osborn, LB 33 B.Asamoah, TE 34 N.Muse, T 78 H.Adeniji, DL 94 D.Lowry

Field Goals (made ( ) & missed) \_\_\_\_\_ (48)(40) (33) 54WR **B.Grupe** G.Joseph 2 3 OT 1 4 **Total** 3 0 8 8 0 VISITOR: **New Orleans Saints** 19 3 21 3 0 0 27 HOME: Minnesota Vikings

Scoring Plays

Team	Qtr	Time	Play Description (Extra Point) (Drive Info)	Visitor	Home
Vikings	1	10:47	G.Joseph 40 yd. Field Goal (8-53, 4:13)	0	3
Saints	1	1:19	B.Grupe 48 yd. Field Goal (10-46, 4:58)	3	3
Vikings	2	10:14	T.Chandler 2 yd. run (G.Joseph kick) (11-75, 6:05)	3	10
Vikings	2	3:30	J.Dobbs 7 yd. run (G.Joseph kick) (9-82, 4:41)	3	17
Vikings	2	0:16	T.Hockenson 28 yd. pass from J.Dobbs (G.Joseph kick) (7-76, 1:31)	3	24
Vikings	3	10:09	G.Joseph 33 yd. Field Goal (7-49, 2:47)	3	27
Saints	3	5:26	C.Olave 14 yd. pass from J.Winston (A.Kamara run) (10-75, 4:43)	11	27
Saints	4	11:40	A.Perry 15 yd. pass from J.Winston (A.Kamara run) (9-56, 3:15)	19	27
Daid Attanda	neo. 66 02	2		Ti.	mai 2:22

Paid Attendance: 66,933 Time: 3:22

#### New Orleans Saints vs Minnesota Vikings 11/12/2023 at U.S. Bank Stadium

## **Final Individual Statistics**

	New	Orlea	ans Sa	aints								Min	neso	ta Vik	ings			
RUSHING			ATT	YDS	AVG		LG	TD	RUSH	ING				ATT	YDS	AVG	LC	G TD
A.Kamara			9	42	4.7		9	0	T.Cha	ndler				15	45	3.0	13	3 1
D.Carr			1	10	10.0		10	0	J.Dobl	os				8	44	5.5	1:	1 1
J.Williams			4	7	1.8		3	0	A.Matt	tison				8	27	3.4	9	9 0
T.Hill			1	6	6.0		6	0	K.Nwa	ngwu				2	9	4.5	8	3 0
Total			15	65	4.3		10	0	Total					33	125	3.8	13	3 2
PASSING	ATT	СМР	YDS	SK/YD	TD	LG	IN	RT	PASS	ING		ATT	СМР	YDS	SK/YD	TD	LG IN	RT
J.Winston	25	13	122	1/5	2	26	2	59.1	J.Dobl	os		34	23	268	1/5	1	29 0	101.1
D.Carr	18	13	110	2/12	0	23	0	87.7										
Total	43	26	232	3/17	2	26	2	71.1	Total			34	23	268	1/5	1	29 0	101.1
PASS RECEIVING		TAR	REC	YDS	AVG		LG	TD	PASS	RECE	IVING		TAR	REC	YDS	AVG	LG	i TD
A.Kamara		7	7	33	4.7		13	0	T.Hocl	kensor	1		15	11	134	12.2	28	<b>3</b> 1
C.Olave		9	6	94	15.7		26	1	J.Addi	son			7	4	69	17.3	29	9 0
R.Shaheed		9	5	24	4.8		15	0	B.Pow	ell			5	4	35	8.8	14	1 0
A.Perry		4	2	38	19.0		23	1	J.Mun	dt			2	2	8	4.0	8	3 0
T.Hill		4	2	17	8.5		11	0	J.Nailo	or			1	1	16	16.0	16	5 0
L.Bowden		1	1	12	12.0		12	0	A.Matt	tison			2	1	6	6.0	6	5 0
M.Thomas		2	1	9	9.0		9	0										
J.Williams		1	1	3	3.0		3	0										
J.Johnson		3	1	2	2.0		2	0										
Total		40	26	232	8.9		26	2	Total				32	23	268	11.7	29	9 1
INTERCEPTIONS			NO	YDS	AVG		LG	TD	INTE	RCEPT	TIONS			NO	YDS	AVG	LG	i TD
									B.Mur	phy				1	4	4.0	4	1 0
									M.Blac	kmon				1	0	0.0	(	0 0
Total			0	0	0		0	0	Total					2	4	2.0	4	1 0
PUNTING	NO	YDS	AVG	NET	ТВ	I	<b>N20</b>	LG	PUNT	ING		NO	YDS	AVG	NET	ТВ	IN20	) LG
L.Hedley	6	279	46.5	41.2	1		1	48	R.Wrig	ght		6	258	43.0	39.3	0	3	3 50
Total	6	279	46.5	41.2	1		1	48	Total			6	258	43.0	39.3	0	3	3 50
PUNT RETURNS		NO	YDS	AVG	FC	1	LG	TD	PUNT	RETU	JRNS		NO	YDS	AVG	FC	LG	i TD
R.Shaheed		2	22	11.0	4		12	0	B.Pow	ell			2	12	6.0	3	Ġ	9 0
									[TOUC	CHBAC	K]		1	0	0.0	0	(	0
Total		2	22	11.0	4		12	0	Total				2	12	6.0	3	Ġ	9 0
KICKOFF RETURNS		NO	YDS	AVG	FC	1	LG	TD	KICK	OFF R	ETURNS		NO	YDS	AVG	FC	LG	i TD
R.Shaheed		2	54	27.0	0		28	0	[TOUC	CHBAC	K]		4	0	0.0	0	(	0 0
[TOUCHBACK]		4	0	0.0	0		0	0										
Total		2	54	27.0	0		28	0	Total				0	0	0.0	0	(	0
New Orlear FUMBLES	ns Saints	•		FUM	l LOS	ST	ov	VN-REC	YDS	TD	FORCED	OPF	P-REC	YDS	TD	OUT	-BDS	
D.Carr				1		0		0	0	0	0		0	0	0		0	
C.Ruiz				0		0		1		0	0		0	0	0		0	
Total				1		0		1		0	0		0	0	0		0	
Minnesota	Vikings			_	-			_		· ·	· ·			· ·	·		· ·	
FUMBLES	· ikiliyə			FUM	LOS	ST	OV	VN-REC	YDS	TD	FORCED	OPF	P-REC	YDS	TD	OUT	-BDS	
J.Bullard				C	)	0		0	0	0	1		0	0	0		0	
Total				C		0		0		0	1		0	0	0		0	
10001					-	•		Ū	3	•	-		Ü	3	Ŭ		J	

## **Final Team Statistics**

	Visitor Saints	Home Vikings
TOTAL FIRST DOWNS	16	23
By Rushing	4	8
By Passing	10	12
By Penalty	2	3
THIRD DOWN EFFICIENCY	4-14-28.6%	6-15-40.0%
FOURTH DOWN EFFICIENCY	2-2-100.0%	0-0-0.0%
TOTAL NET YARDS	280	388
Total Offensive Plays (inc. times thrown passing)	61	68
Average gain per offensive play	4.6	5.7
NET YARDS RUSHING	65	125
Total Rushing Plays	15	33
Average gain per rushing play	4.3	3.8
Tackles for a loss-number and yards	1-2	5-9
NET YARDS PASSING	215	263
Times thrown - yards lost attempting to pass	3-17	1-5
Gross yards passing	232	268
PASS ATTEMPTS-COMPLETIONS-HAD INTERCEPTED	43-26-2	34-23-0
Avg gain per pass play (inc.# thrown passing)	4.7	7.5
KICKOFFS Number-In End Zone-Touchbacks	4-4-4	6-5-4
PUNTS Number and Average	6-46.5	6-43.0
Had Blocked	0	0
FGs - PATs Had Blocked	0-0	0-0
Net Punting Average	41.2	39.3
TOTAL RETURN YARDAGE (Not Including Kickoffs)	22	16
No. and Yards Punt Returns	2-22	2-12
No. and Yards Kickoff Returns	2-54	0-0
No. and Yards Interception Returns	0-0	2-4
PENALTIES Number and Yards	9-74	5-35
FUMBLES Number and Lost	1-0	0-0
TOUCHDOWNS	2	3
Rushing	0	2
Passing	2	1
EXTRA POINTS Made-Attempts	2-2	3-3
Kicking Made-Attempts	0-0	3-3
Rushing Made-Attempts	2-2	0-0
FIELD GOALS Made-Attempts	1-1	2-3
RED ZONE EFFICIENCY	2-2-100%	2-3-67%
GOAL TO GO EFFICIENCY	0-0-0%	1-1-100%
SAFETIES	0	0
FINAL SCORE	19	27
TIME OF POSSESSION	26:54	33:06

#### New Orleans Saints vs Minnesota Vikings 11/12/2023 at U.S. Bank Stadium

## **Ball Possession And Drive Chart**

#### **New Orleans Saints**

#	Time Recd	Time Lost		How Ball Obtained	Drive Began	# Play	Yds Gain	Yds Pen	Net Yds	1st Down	Last Scrm	How Given Up
1	10:47	7:42	3:05	Kickoff	NO 25	7	28	0	28	2	MIN 47	Punt
2	6:17	1:19	4:58	Punt	NO 24	10	56	-10	46	3	MIN 30	Field Goal
3	10:14	8:11	2:03	Kickoff	NO 25	3	9	0	9	0	NO 34	Punt
4	3:30	1:47	1:43	Kickoff	NO 29	3	4	-5	-1	0	NO 28	Punt
5	0:16	0:00	0:16	Kickoff	NO 27	2	13	0	13	1	NO 34	End of Half
6	15:00	12:56	2:04	Kickoff	NO 25	3	9	-4	5	0	NO 30	Punt
7	10:09	5:26	4:43	Kickoff	NO 25	10	75	0	75	5	* MIN 14	Touchdown
8	2:59	2:37	0:22	Punt	NO 16	3	0	0	0	0	NO 16	Punt
9	14:55	11:40	3:15	Missed FG	NO 44	9	51	5	56	3	* MIN 15	Touchdown
10	8:28	6:15	2:13	Punt	NO 7	3	3	0	3	0	NO 10	Punt
11	4:54	3:06	1:48	Punt	NO 17	6	32	-5	27	1	NO 44	Interception
12	2:07	1:49	0:18	Punt	NO 49	2	0	5	5	1	MIN 46	Interception
13	0:06	0:00	0:06	Punt	MIN 48	1	0	0	0	0	MIN 48	End of Game

(365) Average NO 28

nnes		

#	Time Recd	Time Lost	_	How Ball Obtained	Drive Began	# Play	Yds Gain	Yds Pen	Net Yds	1st Down	Last Scrm	How Given Up
1	15:00	10:47	4:13	Kickoff	MIN 25	8	63	-10	53	2	NO 22	Field Goal
2	7:42	6:17	1:25	Punt	MIN 20	3	6	0	6	0	MIN 26	Punt
3	1:19	10:14	6:05	Kickoff	MIN 25	11	70	5	75	5	* NO 2	Touchdown
4	8:11	3:30	4:41	Punt	MIN 18	9	77	5	82	5	* NO 7	Touchdown
5	1:47	0:16	1:31	Punt	MIN 24	7	81	-5	76	5	NO 28	Touchdown
6	12:56	10:09	2:47	Punt	MIN 36	7	34	15	49	3	* NO 15	Field Goal
7	5:26	2:59	2:27	Kickoff	MIN 25	3	9	0	9	0	MIN 34	Punt
8	2:37	14:55	2:42	Punt	MIN 47	7	17	0	17	1	NO 36	Missed FG
9	11:40	8:28	3:12	Kickoff	MIN 25	7	26	5	31	2	NO 44	Punt
10	6:15	4:54	1:21	Punt	MIN 47	3	-2	0	-2	0	MIN 45	Punt
11	3:06	2:07	0:59	Interception	MIN 18	3	-2	0	-2	0	MIN 16	Punt
12	1:49	0:06	1:43	Interception	MIN 13	3	9	0	9	0	MIN 22	Punt

(323) Average MIN 27

<sup>\*</sup> inside opponent's 20

Time of	Possession by Quarter	1st	2nd	3rd	4th	ОТ	Total
Visitor	New Orleans Saints	8:03	4:02	7:09	7:40		26:54
Home	Minnesota Vikings	6:57	10:58	7:51	7:20		33:06

**Kickoff Drive No.-Start Average** Saints: 6 - NO 26 Vikings: 4 - MIN 25

## New Orleans Saints vs Minnesota Vikings 11/12/2023 at U.S. Bank Stadium

### **Final Defensive Statistics**

New Orleans Saints		Regular Defensive Plays  (L AST COMB SK / YDS TFL Q IN PD FF											pecial	Team	ıs			Misc			
	TKL	AST	СОМВ	SK	/ YDS	TFL	Q	IN	PD	FF	FR	TKL	AST	FF	FR	BL	TKL	AST	FF	FR	
D.Davis	6	3	9	1	5	1	. 1	0	0	0	0	0	0	0	0	0	0	0	0	0	
P.Adebo	5	4	9	0	0	0	0	0	2	0	0	0	0	0	0	0	0	0	0	0	
T.Mathieu	7	1	8	0	0	0	0	0	0	0	0	0	0	0	0	0	0	0	0	0	
M.Maye	6	0	6	0	0	1	. 0	0	0	0	0	0	0	0	0	0	0	0	0	0	
P.Werner	3	3	6	0	0	1	. 0	0	0	0	0	0	0	0	0	0	0	0	0	0	
A.Taylor	4	1	5	0	0	1	. 0	0	2	0	0	0	0	0	0	0	0	0	0	0	
M.Roach	3	2	5	0	0	0	0	0	1	0	0	0	0	0	0	0	0	0	0	0	
M.Lattimore	3	1	4	0	0	0	0	0	0	0	0	0	0	0	0	0	0	0	0	0	
C.Granderson	1	3	4	0	0	0	1	0	0	0	0	0	0	0	0	0	0	0	0	0	
N.Shepherd	2	1	3	0	0	0	0	0	0	0	0	0	0	0	0	0	0	0	0	0	
K.Saunders	2	0	2	0	0	1	. 1	0	0	0	0	0	0	0	0	0	0	0	0	0	
C.Jordan	2	0	2	0	0	0	0	0	0	0	0	0	0	0	0	0	0	0	0	0	
Z.Baun	0	2	2	0	0	0	0	0	0	0	0	0	0	0	0	0	0	0	0	0	
T.Kpassagnon	1	0	1	0	0	0	1	0	1	0	0	0	0	0	0	0	0	0	0	0	
L.Johnson	1	0	1	0	0	0	0	0	0	0	0	0	0	0	0	0	0	0	0	0	
B.Bresee	1	0	1	0	0	1	. 0	0	0	0	0	0	0	0	0	0	0	0	0	0	
K.Phillips	0	1	1	0	0	0	0	0	0	0	0	0	0	0	0	0	0	0	0	0	
D.Jackson	0	0	0	0	0	0	0	0	0	0	0	1	0	0	0	0	0	0	0	0	
N.Sewell	0	0	0	0	0	0	0	0	0	0	0	1	0	0	0	0	0	0	0	0	
C.Olave	0	0	0	0	0	0	0	0	0	0	0	0	0	0	0	0	1	0	0	0	
A.Perry	0	0	0	0	0	0	0	0	0	0	0	0	0	0	0	0	1	0	0	0	
C.Ruiz	0	0	0	0	0	0	0	0	0	0	0	0	0	0	0	0	0	0	0	1	
Total	47	22	69	1	5	6	4	0	6	0	0	2	0	0	0	0	2	0	0	1	

TKL = Tackle AST = Assist COMB = Combined QH=QB Hit IN = Interception PD = Pass Defense FF = Forced Fumble FR = Fumble Recovery

Minnesota Vikings		Regular Defensive Plays								Special Teams						Misc				
	TKL	AST	СОМВ	SK	/ YDS	TFL	QН	IN	PD	FF	FR	TKL	AST	FF	FR	BL	TKL	AST	FF	FR
J.Hicks	3	4	7	0	0	1	0	0	0	0	0	0	0	0	0	0	0	0	0	0
H.Smith	4	1	5	0	0	0	0	0	0	0	0	0	0	0	0	0	0	0	0	0
J.Metellus	3	2	5	0	0	1	2	0	0	0	0	2	0	0	0	0	0	0	0	0
H.Phillips	3	2	5	0	0	0	0	0	0	0	0	0	0	0	0	0	0	0	0	0
I.Pace	3	2	5	0	0	0	0	0	0	0	0	0	0	0	0	0	0	0	0	0
D.Wonnum	3	1	4	1	6	1	1	0	0	0	0	0	0	0	0	0	0	0	0	0
T.Dye	2	2	4	0	0	0	0	0	0	0	0	0	0	0	0	0	0	0	0	0
B.Murphy	3	0	3	0	0	1	0	1	3	0	0	0	0	0	0	0	0	0	0	0
C.Bynum	1	2	3	0	0	0	0	0	1	0	0	0	0	0	0	0	0	0	0	0
D.Hunter	2	0	2	1	5	1	3	0	0	0	0	0	0	0	0	0	0	0	0	0
M.Blackmon	2	0	2	0	0	0	0	1	2	0	0	0	0	0	0	0	0	0	0	0
J.Bullard	1	1	2	1	6	0	1	0	0	1	0	0	0	0	0	0	0	0	0	0
A.Evans	1	1	2	0	0	0	0	0	1	0	0	0	0	0	0	0	0	0	0	0
P.Jones	1	1	2	0	0	0	0	0	0	0	0	0	0	0	0	0	0	0	0	0
Th.Jackson	0	2	2	0	0	0	0	0	0	0	0	1	0	0	0	0	0	0	0	0
A.Booth	1	0	1	0	0	0	0	0	0	0	0	0	0	0	0	0	0	0	0	0
N.Thompson	0	0	0	0	0	0	0	0	0	0	0	1	0	0	0	0	0	0	0	0
Total	33	21	54	3	17	5	7	2	7	1	0	4	0	0	0	0	0	0	0	0

## New Orleans Saints vs Minnesota Vikings 11/12/2023 at U.S. Bank Stadium

17:55

### **First Half Summary**

Vikings

PERIOD SCORES		TIME OF POSSESSION
3 0 = 3	Saints	12:05

3 21 = 24

Saints

Vikings

**Scoring Plays** Time Play Description (Extra Point) (Drive Info) **Visitor Home** Qtr Team 10:47 G.Joseph 40 yd. Field Goal (8-53, 4:13) 0 3 Vikings 1 1:19 B.Grupe 48 yd. Field Goal (10-46, 4:58) 3 3 Saints 1 Vikings 2 10:14 T.Chandler 2 yd. run (G.Joseph kick) (11-75, 6:05) 3 10 2 3 Vikings 3:30 J.Dobbs 7 yd. run (G.Joseph kick) (9-82, 4:41) 17 Vikings 2 0:16 T.Hockenson 28 yd. pass from J.Dobbs (G.Joseph kick) (7-76, 1:31) 24

	New Orleans Saints	Minnesota Vikings
TOTAL FIRST DOWNS	6	17
First Downs Rushing-Passing-by Penalty	3 - 3 - 0	7 - 9 - 1
THIRD DOWN EFFICIENCY	1-5-20.0%	4-6-66.7%
TOTAL NET YARDS	110	297
Total Offensive Plays	24	37
NET YARDS RUSHING	53	77
NET YARDS PASSING	57	220
Gross Yards Passing	63	220
Times thrown-yards lost attempting to pass	1-6	0-0
Pass Attempts-Completions-Had Intercepted	14 - 9 - 0	22 - 18 - 0
Punts-Number and Average	3 - 47.7	1 - 50.0
Penalties-Number and Yards	4 - 25	2 - 15
Fumbles-Number and Lost	0 - 0	0 - 0
Red Zone Efficiency	0-0-0%	2-2-100%
Average Drive Start	NO 26	MIN 22

	Ne	w Orlea	ans Sai	ints						Mir	nesota	Vikin	gs				
RUSHING			ATT	YDS	AVC	3	LG	TD	RUSHING			ATT	YDS	AVC	3	LG	TD
A.Kamara			6	35	5.8	8	9	0	J.Dobbs			6	40	6.	7	11	1
D.Carr			1	10	10.0	0	10	0	T.Chandler			5	31	6.	2	13	1
T.Hill			1	6	6.0	0	6	0	A.Mattison			4	6	1.	5	8	0
J.Williams			1	2	2.0	0	2	0									
Total			9	53	5.9	9	10	0	Total			15	77	5.	1	13	2
PASSING	ATT	СМР	YDS	SK/YD	TD	LG	IN	RT	PASSING	ATT	СМР	YDS	SK/YD	TD	LG	IN	RT
D.Carr	14	9	63	1/6	0	23	0	74.4	J.Dobbs	22	18	220	0/0	1	29	0	123.5
Total	14	9	63	1/6	0	23	0	74.4	Total	22	18	220	0/0	1	29	0	123.5
PASS RECEIVING		TAR	REC	YDS	AVC	3	LG	TD	PASS RECEIVING		TAR	REC	YDS	AVO	3	LG	TD
T.Hill		2	2	17	8.5	5	11	0	T.Hockenson		12	10	128	12.	8	28	1
A.Kamara		2	2	8	4.0	0	7	0	J.Addison		6	4	69	17.	3	29	0
R.Shaheed		3	2	3	1.5	5	6	0	B.Powell		2	2	17	8.	5	11	0
A.Perry		2	1	23	23.0	0	23	0	A.Mattison		1	1	6	6.	0	6	0
M.Thomas		2	1	9	9.0	0	9	0	J.Mundt		1	1	0	0.0	0	0	0
J.Williams		1	1	3	3.0	0	3	0									
J.Johnson		1	0	0	0.0	0	0	0									
Total		13	9	63	7.0	0	23	0	Total		22	18	220	12.	2	29	1

New Orleans Saints		Regular Defensive Plays							Special Teams							Misc					
	TKL	AST	ST COMB SK / YDS TFL Q IN PD FF								FR	TKL	AST	FF	FR	BL	TKL	AST	FF	FR	
P.Adebo	5	3	8	0	0	0	0	0	2	0	0	0	0	0	0	0	0	0	0	0	
T.Mathieu	5	1	6	0	0	0	0	0	0	0	0	0	0	0	0	0	0	0	0	0	
P.Werner	3	2	5	0	0	1	0	0	0	0	0	0	0	0	0	0	0	0	0	0	
D.Davis	2	2	4	0	0	0	0	0	0	0	0	0	0	0	0	0	0	0	0	0	
Total	15	8	23	0	0	1	0	0	2	0	0	0	0	0	0	0	0	0	0	0	

## New Orleans Saints vs Minnesota Vikings 11/12/2023 at U.S. Bank Stadium

## **First Half Summary**

Minnesota Vikings		Regular Defensive Plays									Special Teams						Misc				
	TKL	AST	СОМВ	SK	/ YDS	TFL	QН	IN	PD	FF	FR	TKL	AST	FF	FR	BL	TKL	AST	FF	FR	
D.Wonnum	3	1	4	1	6	1	1	0	0	0	0	0	0	0	0	0	0	0	0	0	
J.Hicks	1	2	3	0	0	0	0	0	0	0	0	0	0	0	0	0	0	0	0	0	
I.Pace	1	2	3	0	0	0	0	0	0	0	0	0	0	0	0	0	0	0	0	0	
B.Murphy	2	0	2	0	0	1	0	0	0	0	0	0	0	0	0	0	0	0	0	0	
Total	7	5	12	1	6	2	1	0	0	0	0	0	0	0	0	0	0	0	0	0	

Play By Play First Quarter 11/12/2023

NO wins the coin toss and elects to defer. MIN elects to Receive, and NO elects to defend the west goal.

B.Grupe kicks 65 yards from NO 35 to end zone, Touchback.

#### Minnesota Vikings at 15:00

4-4-NO 22	(10:52) G.Joseph 40 yard field goal is GOOD, Center-A.DePaola, Holder-R.Wright.	
3-4-NO 22	(10:56) (No Huddle, Shotgun) J.Dobbs pass incomplete short right to J.Addison (P.Adebo).	
2-14-NO 32	(11:35) (Shotgun) J.Dobbs pass short right to T.Hockenson to NO 22 for 10 yards (P.Werner; P.Adebo).	
	PENALTY on MIN-B.Powell, Offensive Holding, 10 yards, enforced at NO 22 - No Play.	
2-4-NO 22	(11:58) A.Mattison right tackle to NO 20 for 2 yards (B.Bresee).	
<u>1-10-NO 28</u>	(12:36) (Shotgun) J.Dobbs pass short right to A.Mattison pushed ob at NO 22 for 6 yards (P.Werner).	
2-7-MIN 45	(13:22) J.Dobbs pass deep right to J.Addison ran ob at NO 28 for 27 yards (T.Mathieu) [K.Saunders].	P2
<u>1-10-MIN 42</u>	(14:07) (No Huddle, Shotgun) J.Dobbs scrambles left end to MIN 45 for 3 yards (P.Werner; D.Davis).	
2-1-MIN 34	(14:29) A.Mattison right end pushed ob at MIN 42 for 8 yards (N.Shepherd).	R1
1-10-MIN 25	(15:00) J.Dobbs pass short right to J.Addison pushed ob at MIN 34 for 9 yards (P.Adebo).	

#### Timeout at 10:47.

#### $NO\ 0\ MIN\ 3,\ 8\ plays, 53\ yards,\ 4{:}13\ drive,\ 4{:}13\ elapsed$

G.Joseph kicks 65 yards from MIN 35 to end zone, Touchback.

#### New Orleans Saints at 10:47

1-10-NO 25	(10:47) (Shotgun) D.Carr pass incomplete short left to M.Thomas (A.Evans).	
2-10-NO 25	(10:43) D.Carr pass short right to M.Thomas to NO 34 for 9 yards (B.Murphy).	
3-1-NO 34	(10:08) A.Kamara up the middle to NO 37 for 3 yards (H.Phillips; J.Hicks).	R1
<u>1-10-NO 37</u>	(9:33) D.Carr pass short left to T.Hill pushed ob at NO 48 for 11 yards (A.Evans).	P2
<u>1-10-NO 48</u>	(8:59) A.Kamara left guard to MIN 44 for 8 yards (J.Hicks).	
2-2-MIN 44	(8:23) (Shotgun) D.Carr pass short right to R.Shaheed to MIN 47 for -3 yards (B.Murphy). MIN-J.Hicks was injured during the play.	
Timeout at 08:08.		
3-5-MIN 47	(7:55) (Shotgun) D.Carr pass incomplete short left to R.Shaheed [J.Metellus].	
4-5-MIN 47	(7:51) L.Hedley punts 47 yards to end zone, Center-Z.Wood, Touchback.	

#### Minnesota Vikings at 7:42

M.Maye).
A.Taylor).
by R.Shaheed.

#### Timeout at 06:17.

#### New Orleans Saints at 6:17

New Orleans Saints	at 0:17	
1-10-NO 24	(6:17) A.Kamara left tackle to NO 33 for 9 yards (C.Bynum; D.Wonnum).	
2-1-NO 33	(5:43) J.Williams right tackle to NO 35 for 2 yards (D.Hunter).	R3
<u>1-10-NO 35</u>	(5:09) (Shotgun) D.Carr pass short middle to T.Hill to NO 41 for 6 yards (D.Wonnum).	
2-4-NO 41	(4:32) A.Kamara right tackle to NO 48 for 7 yards (T.Dye; J.Metellus).	R4
<u>1-10-NO 48</u>	(3:54) (Shotgun) T.Hill right end to MIN 46 for 6 yards (T.Dye).	
2-4-MIN 46	(3:14) (Shotgun) D.Carr pass deep middle to A.Perry to MIN 23 for 23 yards (H.Smith).	P5
<u>1-10-MIN 23</u>	(2:35) A.Kamara left tackle to MIN 12 for 11 yards (A.Evans; C.Bynum).	
	PENALTY on NO-F.Moreau, Offensive Holding, 10 yards, enforced at MIN 23 - No Play.	
1-20-MIN 33	(2:11) (Shotgun) D.Carr pass incomplete deep middle to J.Johnson.	
2-20-MIN 33	(2:07) (Shotgun) D.Carr pass incomplete short left to A.Perry.	
3-20-MIN 33	(2:04) (Shotgun) D.Carr pass short middle to J.Williams to MIN 30 for 3 yards (I.Pace).	
4-17-MIN 30	(1:23) B.Grupe 48 yard field goal is GOOD, Center-Z.Wood, Holder-L.Hedley.	
Timeout at 01:19.		

#### NO 3 MIN 3, 10 plays, 46 yards, 4:58 drive, 13:41 elapsed

B.Grupe kicks 65 yards from NO 35 to end zone, Touchback.

#### New Orleans Saints vs Minnesota Vikings at U.S. Bank Stadium

R3

1-10-MIN 25 (1:19) T.Chandler right tackle to MIN 36 for 11 yards (P.Adebo; T.Mathieu).

1-10-MIN 36 (:44) (No Huddle) J.Dobbs pass short left to J.Mundt to MIN 36 for no gain (D.Davis, Z.Baun).

2-10-MIN 36 (:10) (No Huddle, Shotgun) J.Dobbs pass deep right intended for J.Addison INTERCEPTED by P.Adebo [B.Bresee] at NO 4. P.Adebo to NO 46 for 42 yards (J.Nailor).

PENALTY on NO-C.Granderson, Defensive Offside, 5 yards, enforced at MIN 36 - No Play.

END OF QUARTER		Time					<b>Efficiencies</b>	
	Score	Poss	R	P	$\mathbf{X}$	T	3 Down	4 Down
New Orleans Saints	3	8:03	3	2	0	5	1/3	0/0
Minnesota Vikings	3	6:57	2	1	0	3	0/2	0/0

**Second Quarter Play By Play** 11/12/2023 Minnesota Vikings continued. 2-5-MIN 41 (15:00) T.Chandler right end pushed ob at MIN 45 for 4 yards (A.Taylor). 3-1-MIN 45 (14:30) (Shotgun) J.Dobbs right end ran ob at NO 44 for 11 yards (T.Mathieu). R4 1-10-NO 44 (13:53) J.Dobbs pass incomplete short right to T.Hockenson (A.Taylor). P5 2-10-NO 44 (13:48) (Shotgun) J.Dobbs pass short middle to B.Powell to NO 33 for 11 yards (A.Taylor). Penalty on NO-M.Maye, Defensive Holding, declined. 1-10-NO 33 (13:22) (Shotgun) J.Dobbs scrambles right end pushed ob at NO 29 for 4 yards (C.Jordan). 2-6-NO 29 (12:39) T.Chandler left end to NO 28 for 1 yard (D.Davis, Z.Baun). 3-5-NO 28 (11:54) (Shotgun) J.Dobbs pass short right to T.Hockenson to NO 4 for 24 yards (P.Adebo). P6 1-4-NO 4 (11:02) J.Dobbs pass short left to T.Hockenson to NO 2 for 2 yards (M.Maye). (10:17) Direct snap to T.Chandler. T.Chandler left end for 2 yards, TOUCHDOWN. 2-2-NO 2 R7 G.Joseph extra point is GOOD, Center-A.DePaola, Holder-R.Wright. Timeout at 10:14. NO 3 MIN 10, 11 plays, 75 yards, 1 penalty, 6:05 drive, 4:46 elapsed G.Joseph kicks 65 yards from MIN 35 to end zone, Touchback. New Orleans Saints at 10:14 1-10-NO 25 (10:14) A.Kamara left guard to NO 30 for 5 yards (H.Phillips; P.Jones). 2-5-NO 30 (9:40) (Shotgun) D.Carr sacked at NO 24 for -6 yards (D.Wonnum). 3-11-NO 24 (9:02) (Shotgun) D.Carr scrambles up the middle to NO 34 for 10 yards (D.Wonnum). 4-1-NO 34 (8:18) L.Hedley punts 48 yards to MIN 18, Center-Z.Wood, fair catch by B.Powell. Timeout at 08:11. Minnesota Vikings at 8:11 1-10-MIN 18 **P8** (8:11) J.Dobbs pass deep right to J.Addison to MIN 47 for 29 yards (T.Mathieu). 1-10-MIN 47 (7:31) A.Mattison right end to MIN 45 for -2 yards (P.Werner). 2-12-MIN 45 (6:49) (Shotgun) J.Dobbs pass short right to B.Powell to NO 49 for 6 yards (P.Adebo). 3-6-NO 49 (6:12) (Shotgun) J.Dobbs pass short right to T.Hockenson to NO 36 for 13 yards (L.Johnson). **P9** Penalty on NO-L. Johnson, Defensive Holding, declined. P10 1-10-NO 36 (5:48) J.Dobbs pass short left to T.Hockenson to NO 15 for 21 yards (A.Taylor). MIN-T.Hockenson was injured during the play. Timeout at 05:29. 1-10-NO 15 (5:19) A.Mattison left end to NO 16 for -1 yards (K.Saunders). 2-11-NO 16 (4:37) (Shotgun) J.Dobbs sacked at NO 23 for -7 yards (C.Jordan). PENALTY on NO-P. Werner, Illegal Contact, 5 yards, enforced at NO 16 - No Play. X11 <u>1-10-NO 11</u> (4:24) J.Dobbs pass incomplete short right to J.Addison (P.Adebo). Minnesota challenged the incomplete pass ruling, and the play was Upheld. The ruling on the field stands. (Timeout #1.) 2-10-NO 11 (4:18) (Shotgun) J.Dobbs pass short right to J.Addison to NO 7 for 4 yards (P.Adebo). 3-6-NO 7 (3:40) (Shotgun) J.Dobbs scrambles left end for 7 yards, TOUCHDOWN. R12 G.Joseph extra point is GOOD, Center-A.DePaola, Holder-R.Wright. NO 3 MIN 17, 9 plays, 82 yards, 1 penalty, 4:41 drive, 11:30 elapsed G.Joseph kicks 62 yards from MIN 35 to NO 3. R.Shaheed to NO 29 for 26 yards (Th.Jackson). New Orleans Saints at 3:30, (1st play from scrimmage 3:24) 1-10-NO 29 (3:24) A.Kamara left tackle to NO 32 for 3 yards (J.Bullard; I.Pace). 2-7-NO 32 (2:51) (Shotgun) D.Carr pass short left to A.Kamara to NO 33 for 1 yard (I.Pace; A.Evans). 3-6-NO 33 (2:10) (Shotgun) PENALTY on NO-R.Shaheed, False Start, 5 yards, enforced at NO 33 - No Play. Two-Minute Warning 3-11-NO 28 (2:00) (Shotgun) D.Carr pass incomplete short right [D.Hunter]. 4-11-NO 28 (1:53) L.Hedley punts 48 yards to MIN 24, Center-Z.Wood, fair catch by B.Powell. Minnesota Vikings at 1:47 1-10-MIN 24 R13 (1:47) (Shotgun) T.Chandler right guard to MIN 37 for 13 yards (T.Mathieu, D.Davis). P14 1-10-MIN 37 (1:23) (No Huddle, Shotgun) J.Dobbs pass short right to T.Hockenson to 50 for 13 yards (P.Werner, P.Adebo). 1-10-50 (1:01) (No Huddle, Shotgun) J.Dobbs pass short right to T.Hockenson to NO 48 for 2 yards (P.Adebo). 2-8-NO 48 (:41) (No Huddle, Shotgun) J.Dobbs scrambles left end ran ob at NO 38 for 10 yards (M.Lattimore). R15

#### New Orleans Saints vs Minnesota Vikings at U.S. Bank Stadium

<u>1-10-NO 38</u>	(:34) (Shotgun) J.Dobbs pass short middle to T.Hockenson to NO 29 for 9 yards (T.Mathieu).	
	Timeout #2 by MIN at 00:28.	
2-1-NO 29	(:28) (Shotgun) J.Dobbs pass short left to T.Hockenson pushed ob at NO 23 for 6 yards (M.Lattimore). The Replay Official reviewed the runner was out of bounds ruling, and the play was Upheld. The ruling on the field stands.	P16
<u>1-10-NO 23</u>	(:22) (Shotgun) PENALTY on MIN-T.Hockenson, False Start, 5 yards, enforced at NO 23 - No Play.	
1-15-NO 28	(:22) (Shotgun) J.Dobbs pass deep middle to T.Hockenson for 28 yards, TOUCHDOWN.	P17
	G.Joseph extra point is GOOD, Center-A.DePaola, Holder-R.Wright.	

P6

#### NO 3 MIN 24, 7 plays, 76 yards, 1:31 drive, 14:44 elapsed

G.Joseph kicks 66 yards from MIN 35 to NO -1. R.Shaheed pushed ob at NO 27 for 28 yards (J.Metellus).

#### New Orleans Saints at 0:16, (1st play from scrimmage 0:13)

1-10-NO 27 (:13) (Shotgun) D.Carr pass short middle to A.Kamara to NO 34 for 7 yards (Th.Jackson; J.Hicks).

Timeout #1 by NO at 00:05.

2-3-NO 34 (:05) (Shotgun) D.Carr pass short left to R.Shaheed to NO 40 for 6 yards (P.Jones).

END OF QUARTER		Time	First Downs				Efficiencies	
	Score	Poss	R	P	$\mathbf{X}$	T	3 Down	4 Down
<b>New Orleans Saints</b>	3	4:02	0	1	0	1	0/2	0/0
Minnesota Vikings	24	10:58	5	8	1	14	4/4	0/0

Play By Play Third Quarter 11/12/2023

NO elects to Receive, and MIN elects to defend the East goal.

G.Joseph kicks 65 yards from MIN 35 to end zone, Touchback.

#### New Orleans Saints at 15:00

<u>1-10-NO 25</u>	(15:00) A.Kamara left tackle to NO 32 for 7 yards (J.Metellus).
2-3-NO 32	(14:28) J.Williams right guard to NO 34 for 2 yards (C.Bynum).
3-1-NO 34	(13:54) J.Williams up the middle to NO 34 for no gain (H.Phillips, J.Hicks).
4-1-NO 34	(13:14) (Shotgun) L.Young reported in as eligible. PENALTY on NO-T.Penning, False Start, 4 yards, enforced at NO 34 - No Play.
4-5-NO 30	(13:03) L.Hedley punts 44 yards to MIN 26, Center-Z.Wood, fair catch by B.Powell.
	PENALTY on NO-Z. Wood, Offensive Holding, 10 yards, enforced at MIN 26.

#### Timeout at 12:56.

#### Minnesota Vikings at 12:56

1-10-MIN 36	(12:56) A.Mattison left guard to MIN 45 for 9 yards (M.Lattimore).	
2-1-MIN 45	(12:22) (No Huddle) A.Mattison left guard to NO 49 for 6 yards (M.Maye, P.Adebo).	R18
<u>1-10-NO 49</u>	(11:46) (No Huddle) J.Dobbs pass incomplete short left to J.Addison.	
	PENALTY on NO-C.Granderson, Roughing the Passer, 15 yards, enforced at NO 49 - No Play.	X19
<u>1-10-NO 34</u>	(11:41) (Shotgun) J.Dobbs pass short left to J.Nailor ran ob at NO 18 for 16 yards (T.Mathieu).	P20
<u>1-10-NO 18</u>	(11:02) (No Huddle) A.Mattison left guard to NO 15 for 3 yards (C.Jordan, C.Granderson).	
2-7-NO 15	(10:25) J.Dobbs pass incomplete short right.	
3-7-NO 15	(10:19) (Shotgun) J.Dobbs pass incomplete short left to A.Mattison (T.Kpassagnon) [T.Kpassagnon].	
4-7-NO 15	(10:13) G.Joseph 33 yard field goal is GOOD, Center-A.DePaola, Holder-R.Wright.	
Timeout at 10:00		

#### Timeout at 10:09.

#### NO 3 MIN 27, 7 plays, 49 yards, 1 penalty, 2:47 drive, 4:51 elapsed

G.Joseph kicks 65 yards from MIN 35 to end zone, Touchback.

#### New Orleans Saints at 10:09

1-10-NO 25	(10:09) (Shotgun) D.Carr pass short middle to R.Shaheed to NO 40 for 15 yards (I.Pace).	P7
<u>1-10-NO 40</u>	(9:49) (No Huddle, Shotgun) A.Kamara up the middle to NO 38 for -2 yards (J.Hicks).	
2-12-NO 38	(9:22) (No Huddle, Shotgun) D.Carr pass short middle to R.Shaheed to NO 44 for 6 yards (J.Hicks).	
3-6-NO 44	(8:53) (No Huddle, Shotgun) D.Carr pass short left to A.Kamara to MIN 45 for 11 yards (J.Metellus, J.Hicks).	P8
<u>1-10-MIN 45</u>	(8:19) (No Huddle, Shotgun) D.Carr sacked at NO 49 for -6 yards (J.Bullard). FUMBLES (J.Bullard) [J.Bullard], recovered by NO-C.Ruiz at NO 49.	
2-16-NO 49	(7:43) (No Huddle, Shotgun) D.Carr pass short middle to C.Olave to MIN 36 for 15 yards (H.Smith) [D.Hunter]. NO-D.Carr was injured during the play.	
Timeout at 07:32.		
3-1-MIN 36	(7:17) (Shotgun) J.Winston pass short right to R.Shaheed to MIN 36 for no gain (H.Smith).	
4-1-MIN 36	(6:33) A.Kamara up the middle to MIN 34 for 2 yards (H.Phillips).	R9
<u>1-10-MIN 34</u>	(6:05) (No Huddle, Shotgun) J.Winston pass short right to C.Olave to MIN 14 for 20 yards (C.Bynum; H.Smith).	P10
<u>1-10-MIN 14</u>	(5:31) (No Huddle, Shotgun) J.Winston pass short right to C.Olave for 14 yards, TOUCHDOWN.	P11
	TWO-POINT CONVERSION ATTEMPT. A.Kamara rushes up the middle. ATTEMPT SUCCEEDS.	

#### Timeout at 05:26.

#### NO 11 MIN 27, 10 plays, 75 yards, 4:43 drive, 9:34 elapsed

B.Grupe kicks 65 yards from NO 35 to end zone, Touchback.

#### Minnesota Vikings at 5:26

1-10-MIN 25	(5:26) T.Chandler left end to MIN 27 for 2 yards (T.Kpassagnon).
2-8-MIN 27	(4:49) (Shotgun) T.Chandler left tackle to MIN 30 for 3 yards (N.Shepherd; M.Roach).
3-5-MIN 30	(4:06) (Shotgun) J.Dobbs scrambles left end to MIN 34 for 4 yards (D.Davis).
4-1-MIN 34	(3:06) R.Wright punts 50 yards to NO 16. Center-A.DePaola, fair catch by R.Shaheed.

#### New Orleans Saints at 2:59

1-10-NO 16	(2:59) (Shotgun) J.Winston pass incomplete short left to T.Hill.
2-10-NO 16	(2:56) (Shotgun) J.Winston pass incomplete short right to T.Hill (M.Blackmon).
3-10-NO 16	(2:51) (Shotgun) J.Winston pass incomplete deep left to C.Olave.
4-10-NO 16	(2:46) L.Hedley punts 46 yards to MIN 38, Center-Z.Wood. B.Powell ran ob at MIN 47 for 9 yards (D.Jackson).

#### Minnesota Vikings at 2:37

	New Orleans Saints vs Minnesota Vikings at U.S. Bank Stadium	
1-10-MIN 47	(2:37) (Shotgun) J.Dobbs pass incomplete short left to T.Hockenson (M.Roach).	
2-10-MIN 47	(2:34) (Shotgun) T.Chandler right guard to NO 49 for 4 yards (M.Roach, K.Phillips).	
3-6-NO 49	(1:55) (Shotgun) J.Dobbs pass short left to T.Hockenson pushed ob at NO 43 for 6 yards (M.Maye).	P21
1-10-NO 43	(1:18) A.Mattison right end to NO 40 for 3 yards (P.Werner; D.Davis). MIN-A.Mattison was injured during the play.	
Timeout at 01:05.		
2-7-NO 40	(:42) J.Dobbs pass incomplete short right.	

(:35) (Shotgun) J.Dobbs pass short left to B.Powell to NO 36 for 4 yards (M.Lattimore; A.Taylor). NO-A.Taylor was injured during the play.

END OF QUARTER	QUARTER Tim				owns		Efficiencies		
	Score	Poss	R	P	X	T	3 Down	4 Down	
New Orleans Saints	11	7:09	1	4	0	5	1/4	1/1	
Minnesota Vikings	27	7:51	1	2	1	4	1/4	0/0	

3-7-NO 40

**Fourth Quarter** Play By Play 11/12/2023

Minnesota Vikings continued.

4-3-NO 36 (15:00) G.Joseph 54 yard field goal is No Good, Wide Right, Center-A.DePaola, Holder-R.Wright.

New	Orleans	Saints	at	14:55
INCW	Officalis	o oamus	aı	14.3

1-10-NO 44

2-10-NO 44	(14:51) (Shotgun) J.Winston pass short left intended for R.Shaheed INTERCEPTED by C.Bynum (B.Murphy) at NO 47. C.Bynum to NO 47 for
	no agin (P. Shahaad)

The Replay Official reviewed the interception ruling, and the play was REVERSED.

(Shotgun) J. Winston pass incomplete short left to R. Shaheed (B. Murphy).

(14:55) (Shotgun) J.Winston pass incomplete deep middle to J.Johnson.

3-10-NO 44 (14:48) (Shotgun) J.Winston pass incomplete short right to J.Johnson [H.Smith].

X12 PENALTY on MIN-D.Hunter, Illegal Use of Hands, 5 yards, enforced at NO 44 - No Play.

1-10-NO 49 (14:45) (Shotgun) J.Winston sacked at NO 44 for -5 yards (D.Hunter).

2-15-NO 44 (14:09) (No Huddle, Shotgun) J.Winston pass incomplete deep right to C.Olave.

3-15-NO 44 (14:04) (Shotgun) J.Winston pass short middle to A.Kamara to MIN 43 for 13 yards (J.Metellus; Th.Jackson).

4-2-MIN 43 (13:21) (Shotgun) J. Winston pass deep right to C.Olave to MIN 17 for 26 yards (B.Murphy). P13

1-10-MIN 17 (12:33) (Shotgun) J. Winston pass incomplete short right.

(12:29) (Shotgun) J. Winston pass short left to C.Olave to MIN 15 for 2 yards (A.Booth). 2-10-MIN 17

3-8-MIN 15 (11:48) (Shotgun) J.Winston pass short right to A.Perry for 15 yards, TOUCHDOWN. P14

TWO-POINT CONVERSION ATTEMPT. A.Kamara rushes up the middle. ATTEMPT SUCCEEDS.

Timeout at 11:40.

#### NO 19 MIN 27, 9 plays, 56 yards, 1 penalty, 3:15 drive, 3:20 elapsed

B.Grupe kicks 65 yards from NO 35 to end zone, Touchback.

#### Minnesota Vikings at 11:40

1-10-MIN 25	(11.40) I D	ohbe nace	incomplete	chart right	to J.Addison.
1-10-WIIN 23	(11:40) J.D	obbs pass	mcompiete	SHOIT HIGH	to J.Addison.

2-10-MIN 25 (11:34) (No Huddle, Shotgun) J.Dobbs pass incomplete short left to B.Powell [C.Granderson].

3-10-MIN 25 (11:25) (Shotgun) J.Dobbs pass short middle to B.Powell to MIN 39 for 14 yards (D.Davis).

1-10-MIN 39 (10:49) K.Nwangwu left end pushed ob at MIN 47 for 8 yards (T.Mathieu).

> X23 PENALTY on NO-T.Mathieu, Face Mask, 15 yards, enforced at MIN 47.

P22

P15

1-10-NO 38 (10:30) K.Nwangwu left guard to NO 37 for 1 yard (M.Roach; C.Granderson).

2-9-NO 37 (9:55) (No Huddle) J.Dobbs pass short left to J.Mundt to NO 29 for 8 yards (C.Granderson). NO-M.Roach was injured during the play.

Timeout at 09:38.

3-1-NO 29 (9:23) T.Chandler right end for 29 yards, TOUCHDOWN NULLIFIED by Penalty.

PENALTY on MIN-B.O'Neill, Offensive Holding, 10 yards, enforced at NO 29 - No Play.

3-11-NO 39 (9:17) (Shotgun) J.Dobbs sacked at NO 44 for -5 yards (D.Davis).

4-16-NO 44 (8:34) R.Wright punts 37 yards to NO 7, Center-A.DePaola, fair catch by R.Shaheed.

#### New Orleans Saints at 8:28

1-10-NO 7	(8:28) L Williams II	n the middle to NO 10 for	3 yards (H.Phillips, T.Dye).
1 10 110 /	(0.20) J. Williams u	b the imagic to 140 101	3 yards (11.1 mmps, 1.12 yc).

2-7-NO 10 (7:52) (No Huddle, Shotgun) J.Winston pass short right to J.Johnson to NO 12 for 2 yards (H.Smith).

3-5-NO 12 (7:11) (Shotgun) J.Winston pass short left to A.Kamara to NO 10 for -2 yards (J.Metellus).

4-7-NO 10 (6:25) L.Hedley punts 46 yards to MIN 44, Center-Z.Wood. B.Powell ran ob at MIN 47 for 3 yards (N.Sewell).

#### Minnesota Vikings at 6:15

1-10-MIN 47 (6:15) (Shotgun) T.Chandler right guard to MIN 4	9 for 2 yards (N.Shepherd).
--	-----------------------------

2-8-MIN 49 (5:37) T.Chandler up the middle to MIN 45 for -4 yards (A.Taylor, C.Granderson).

3-12-MIN 45 (5:06) (No Huddle, Shotgun) J.Dobbs pass incomplete short left to T.Hockenson.

4-12-MIN 45 (5:01) R.Wright punts 38 yards to NO 17, Center-A.DePaola, fair catch by R.Shaheed.

#### New Orleans Saints at 4:54

1-10-NO 17	4:54) (Shotgun) J.Winston pass short right to A.Kamara to NO 19 for 2 yards (M.Blackmon).

2-8-NO 19 (4:26) (No Huddle, Shotgun) J.Winston pass incomplete short right to A.Kamara (T.Dye).

> Minnesota challenged the incomplete pass ruling, and the play was REVERSED (No Huddle, Shotgun) J. Winston pass short right to A. Kamara to NO 20 for 1 yard (T.Dye).

3-7-NO 20 (4:14) (Shotgun) J.Winston pass deep right to C.Olave to NO 37 for 17 yards (M.Blackmon).

1-10-NO 37 (3:51) (No Huddle, Shotgun) J.Winston pass deep right to C.Olave ran ob at MIN 39 for 24 yards (H.Smith).

PENALTY on NO-R.Shaheed, Offensive Offside, 5 yards, enforced at NO 37 - No Play.

1-15-NO 32 (3:45) (No Huddle, Shotgun) J.Winston pass incomplete deep middle to R.Shaheed. NO-R.Shaheed was injured during the play.

#### New Orleans Saints vs Minnesota Vikings at U.S. Bank Stadium

2-15-NO 32	(3:40) (Shotgun) J.Winston pass short middle to L.Bowden to NO 44 for 12 yards (I.Pace).

3-3-NO 44 (3:13) (No Huddle, Shotgun) J.Winston pass deep right intended for C.Olave INTERCEPTED by M.Blackmon [J.Metellus] at MIN 18. M.Blackmon to MIN 18 for no gain (C.Olave).

Minnesota Vikings at 3:06

1-10-MIN 18 (3:06) T.Chandler right tackle to MIN 18 for no gain (D.Davis).

Timeout #1 by NO at 03:01.

2-10-MIN 18 (3:01) T.Chandler right end to MIN 17 for -1 yards (M.Maye).

Timeout #2 by NO at 02:56.

3-11-MIN 17 (2:56) (Shotgun) T.Chandler right guard to MIN 16 for -1 yards (B.Bresee).

4-12-MIN 16 (2:15) R.Wright punts 45 yards to NO 39, Center-A.DePaola. R.Shaheed to NO 49 for 10 yards (N.Thompson).

New Orleans Saints at 2:07

1-10-NO 49 (2:07) (Shotgun) J.Winston pass incomplete deep right to A.Perry (C.Bynum).

2-10-NO 49 (2:01) (Shotgun) J.Winston pass incomplete deep middle to C.Olave.

PENALTY on MIN-B.Murphy, Illegal Use of Hands, 5 yards, enforced at NO 49 - No Play.

Two-Minute Warning

1-10-MIN 46 (1:56) (Shotgun) J.Winston pass deep middle intended for R.Shaheed INTERCEPTED by B.Murphy at MIN 9. B.Murphy to MIN 13 for 4 yards

X16

Penalty on NO-A.Peat, Offensive Holding, declined.

Minnesota Vikings at 1:49

1-10-MIN 13 (1:49) T.Chandler left tackle to MIN 16 for 3 yards (M.Roach).

Timeout #3 by NO at 01:45.

2-7-MIN 16 (1:45) T.Chandler left tackle to MIN 22 for 6 yards (K.Saunders).

Timeout #1 by MIN at 00:59.

3-1-MIN 22 (:59) (Shotgun) J.Dobbs left end to MIN 22 for no gain (M.Maye).

Timeout #2 by MIN at 00:15.

4-1-MIN 22 (:15) R.Wright punts 38 yards to NO 40, Center-A.DePaola. R.Shaheed ran ob at MIN 48 for 12 yards (J.Metellus).

New Orleans Saints at 0:06

1-10-MIN 48 (:06) (Shotgun) J.Winston pass incomplete deep middle (B.Murphy).

END OF QUARTER		Time	F	irst D	owns		Efficiencies			
	Score	Poss	R	P	X	T	3 Down	4 Down		
New Orleans Saints	19	7:40	0	3	2	5	2/5	1/1		
Minnesota Vikings	27	7:20	0	1	1	2	1/5	0/0		

## **Miscellaneous Statistics Report**

New Orleans Saints vs Minnesota Vikings 11/12/2023 at U.S. Bank Stadium

#### **Ten Longest Plays for New Orleans Saints**

Yards	Qtr	Play Start	Play Description
26	4	4-2-MIN 43	(13:21) (Shotgun) J.Winston pass deep right to C.Olave to MIN 17 for 26 yards (B.Murphy).
23	1	2-4-MIN 46	(3:14) (Shotgun) D.Carr pass deep middle to A.Perry to MIN 23 for 23 yards (H.Smith).
20	3	1-10-MIN 34	(6:05) (No Huddle, Shotgun) J.Winston pass short right to C.Olave to MIN 14 for 20 yards (C.Bynum; H.Smith).
17	4	3-7-NO 20	(4:14) (Shotgun) J.Winston pass deep right to C.Olave to NO 37 for 17 yards (M.Blackmon).
15	3	1-10-NO 25	(10:09) (Shotgun) D.Carr pass short middle to R.Shaheed to NO 40 for 15 yards (I.Pace).
15	3	2-16-NO 49	(7:43) (No Huddle, Shotgun) D.Carr pass short middle to C.Olave to MIN 36 for 15 yards (H.Smith) [D.Hunter]. NO-D.Carr was injured during the play.
15	4	3-8-MIN 15	(11:48) (Shotgun) J.Winston pass short right to A.Perry for 15 yards, TOUCHDOWN.
14	3	1-10-MIN 14	(5:31) (No Huddle, Shotgun) J.Winston pass short right to C.Olave for 14 yards, TOUCHDOWN.
13	4	3-15-NO 44	(14:04) (Shotgun) J.Winston pass short middle to A.Kamara to MIN 43 for 13 yards (J.Metellus; Th.Jackson).
12	4	2-15-NO 32	(3:40) (Shotgun) J.Winston pass short middle to L.Bowden to NO 44 for 12 yards (I.Pace).

#### **Ten Longest Plays for Minnesota Vikings**

Yards	Qtr	Play Start	Play Description
29	2	1-10-MIN 18	(8:11) J.Dobbs pass deep right to J.Addison to MIN 47 for 29 yards (T.Mathieu).
28	2	1-15-NO 28	(:22) (Shotgun) J.Dobbs pass deep middle to T.Hockenson for 28 yards, TOUCHDOWN.
27	1	2-7-MIN 45	(13:22) J.Dobbs pass deep right to J.Addison ran ob at NO 28 for 27 yards (T.Mathieu) [K.Saunders].
24	2	3-5-NO 28	(11:54) (Shotgun) J.Dobbs pass short right to T.Hockenson to NO 4 for 24 yards (P.Adebo).
23	4	1-10-MIN 39	(10:49) K.Nwangwu left end pushed ob at MIN 47 for 8 yards (T.Mathieu).
21	2	1-10-NO 36	(5:48) J.Dobbs pass short left to T.Hockenson to NO 15 for 21 yards (A.Taylor). MIN-T.Hockenson was injured during the
16	3	1-10-NO 34	(11:41) (Shotgun) J.Dobbs pass short left to J.Nailor ran ob at NO 18 for 16 yards (T.Mathieu).
14	4	3-10-MIN 25	(11:25) (Shotgun) J.Dobbs pass short middle to B.Powell to MIN 39 for 14 yards (D.Davis).
13	2	3-6-NO 49	(6:12) (Shotgun) J.Dobbs pass short right to T.Hockenson to NO 36 for 13 yards (L.Johnson).
13	2	1-10-MIN 24	(1:47) (Shotgun) T.Chandler right guard to MIN 37 for 13 yards (T.Mathieu, D.Davis).

Touchdown Sco	oring Information	Offense	Defense	Special Teams
VISITOR	New Orleans Saints	2	0	0
HOME	Minnesota Vikings	3	0	0

#### **Player Scoring Information**

Club	Player	TD	Rush TD	Rec K TD	O TD	Punt Int TD TD		Fum TD	Misc TD	FG	ХP	2Pt Rush	2Pt Rec	Sfty	Points	
NO	C.Olave	0	0	1	0	0	0	0	0	0	0	0	0	0	6	
NO	A.Perry	0	0	1	0	0	0	0	0	0	0	0	0	0	6	
NO	A.Kamara	0	0	0	0	0	0	0	0	0	0	2	0	0	4	
NO	B.Grupe	0	0	0	0	0	0	0	0	1	0	0	0	0	3	
MIN	G.Joseph	0	0	0	0	0	0	0	0	2	3	0	0	0	9	
MIN	T.Chandler	0	1	0	0	0	0	0	0	0	0	0	0	0	6	
MIN	J.Dobbs	0	1	0	0	0	0	0	0	0	0	0	0	0	6	
MIN	T.Hockenson	0	0	1	0	0	0	0	0	0	0	0	0	0	6	

Possession Detail	First Half		Second Half		Game	
	Visitor	Home	Visitor	Home	Visitor	Home
Largest Lead	0	21	0	24	0	24
Drives Leading	0	3	0	7	0	10
Time of Possession Leading	0:00	7:37	0:00	15:11	0:00	22:48
Largest Deficit	-21	0	-24	0	-24	0
Drives Trailing	5	0	8	0	13	0
Time of Possession Trailing	12:05	0:00	14:49	0:00	26:54	0:00
Times Score Tied Up		1		0		1
Lead Changes		2		0		2