

NEW ORLEANS SAINTS AT CAROLINA PANTHERS

0 0 0 000 100



SEPTEMBER 25, 2022 • 1:00 P.M. ET CHARLOTTE. N.C. • BANK OF AMERICA STADIUM

THE MATCHUP

- The Carolina Panthers return home in Week 3, hosting the New Orleans Saints at Bank of America Stadium.
- The Panthers enter the week 0-2 after losing in Metlife Stadium to the New York Giants 19-16. Carolina has dropped their first two games by a combined score of five points.
- New Orleans comes into the matchup with a record of 1-1 after falling to a divisional foe, the Tampa Bay Buccaneers, 20-10 in Week 2
- This will mark the first divisional matchup for Carolina and third for the Saints, who open the 2022 season facing all three divisional opponents in consecutive weeks.
- The Panthers have faced the Saints more than any other franchise in team history. This will be the 56 meeting between the two teams. The Saints hold a lead in the all-time series 29-26.

SERIES

ALL-TIME SERIES

55 total matchups | New Orleans leads the series 29-26

LAST REGULAR SEASON GAME

1/2/22 | New Orleans 18 vs Carolina 10

SERIES RECORD AT VENUE

New Orleans leads the series in Charlotte 14-13

SERIES STREAK

New Orleans has won six of the last eight matchups



WEEK 13 BYE DATES & TIMES (ET) SUBJECT TO CHANGE

PURCHASE TICKETS AT PANTHERS COM/TICKETS

HIGHLIGHTS FROM WEEK 2

- Running back Christian McCaffrey averaged nearly seven yards a carry against the Giants after posting 102 rushing yards on 15 carries. Week Two marked his first 100-yard rushing game since Week 10 of 2019, and his 49-yard scamper in the fourth quarter was his longest rush since Week Nine of the 2019 season. McCaffrey also hauled in four catches for 26 yards, posting a total of 128 scrimmage yards. This marked the 33rd career game with at least 100 scrimmage yards in just his 60th career game played.
- Linebacker Frankie Luvu had a nose for Giants' ball-carriers as he set new career-highs in both tackles (10) and tackles for loss (4). His four tackles for a loss is tied for the second-most in a game by one player in franchise history (Kawaan Short, 5 in 2015), and currently is tied for first league-wide through two weeks. Collectively, the Panthers defense tallied nine total tackles for loss, which is tied for the second-most in a Panthers game since 2014 (10 TFL, Week 3 2019).
- Defensive end Brian Burns recorded his third career multisack game after sacking Giants quarterback Daniel Jones twice this past Sunday. Burns is tied for seventh league-wide among defensive linemen with 27.5 sacks since 2019 and needs just one sack to pass Thomas Davis (28.0) for eigth all-time in franchise history. Burns also tacked on four quarterback hits which ties a career-high (Week Nine in 2020).

BROADCAST INFORMATION





TELEVISION FOX RADIO FLAGSHIP WRFX 99.7 FM

Dan Hellie - Play by Play Matt Millen - Color Lindsay Czarniak - Sideline

Anish Shroff - Play by Play Jake Delhomme - Color Jim Szoke - Color Kristen Balboni - Sideline

PANTHERS COMMUNICATIONS DEPARTMENT Bruce Speight Vice President - Communications Ryan Anderson Director of Communications Chris Brannon Communications Coordinator Dillon Love Communications Coordinator Mary English Moore Communications Intern Media Website: www.NFLOMG.com





2022 TEAM STATISTICS

PANTHE	SAINTS	
	OFFENSE	
268.0 (28th)	Total Yards Per Game	346.5 (17th)
100.0 (20th)	Rushing Yards Per Game	126.5 (9th)
4.76 (11th)	Rushing Yards Per Attempt	6.49 (2nd)
168.0 (30th)	Passing Net Yards Per Game	220.0 (18th)
6 (t-23rd)	Sacks Allowed	10 (31st)
26.1 (29th)	Third Down Efficiency	30.8 (25th)
20.0 (t-15th)	Points Per Game	18.50 (t-19th)
	DEFENSE	
310.0 (9th)	Total Yards Allowed Per Game	338.0 (17th)
160.0 (29th)	Rushing Yards Per Game	136.5 (23rd)
4.44 (17th)	Rushing Yards Per Attempt	4.01 (11th)
150.0 (3rd)	Passing Net Yards Per Game	201.5 (11th)
4 (t-19th)	Sacks	1 (t-30th)
0 (32nd)	Takeaways	3 (t-10th)
38.9 (17th)	Third Down Efficiency	33.3 (t-8th)
22.50 (t-18th)	Points Allowed Per Game	23.00 (t-21st)

2022 NFC SOUTH STANDINGS

	Win	Loss	Tie	PF	PA	PD
Tampa Bay	2	0	0	39	13	+26
New Orleans	1	1	0	37	46	-9
Carolina	0	2	0	40	45	-5
Atlanta	0	2	0	53	58	-5

PREVIOUS RESULTS

PANTHERS (26-29) vs SAINTS Home: 13-14...Away: 13-15...Postseason: 0-1

Last 15 Matchups	
9/27/15 NEW ORLEANS	W 27-22
12/6/15 at New Orleans	W 41-38
10/16/16 at New Orleans	L 38-41
11/17/16 NEW ORLEANS	W 23-20
9/24/17 NEW ORLEANS	L 13-34
12/3/17 at New Orleans	L 21-31
12/17/18 NEW ORLEANS	L 9-12
12/30/18 at New Orleans	W 33-14
1/7/18 at New Orleans (WC)	L 26-31
11/24/19 at New Orleans	L 31-34
12/29/19 NEW ORLEANS	L 10-42
10/25/20 at New Orleans	
1/3/21 NEW ORLEANS	L 7-33
9/19/21 NEW ORLEANS	
1/2/22 at New Orleans	

PANTHERS BESTS vs SAINTS

	PASSING
	5 - 2x, last by Cam Newton (12/6/15)
Passer Rating	. 129.2 - 2x, last by Cam Newton (9/16/12)
	RUSHING
Rushing Yards	210 - DeAngelo Williams (12/30/12)
Rushing TDs	3 - Mike Tolbert (12/30/12)
	RECEIVING
Receptions	10 - 3x, last by Greg Olsen (12/7/14)
Receiving Yards	192 - Muhsin Muhammad (9/13/98)
	2 - 9x, last by DJ Moore (10/25/20)
	DEFENSE
Tackles	24 - Luke Kuechly (12/22/13)
Interceptions	2 - 3x, last by Terry Cousin (12/29/02)
Sacks	



MAYFIELD



MUCAFFEE



ANDERSON

62

OFFENSIVE LEADERS

	PASSING	
380	Passing Yards	505
(30-56) 53.6	Completion %	64.9 (48-74)
2	Passing TDs	3
1	Interceptions	3
79.5	Passer Rating	81.2
	RUSHING	
135	Rushing Yards	95
25	Attempts	7
5.40	Yards Per Rush	13.57
1	Rushing TDs	1
185	Scrimmage Yards	97
	RECEIVING	
134	Receiving Yards	139
8	Receptions	11
16.75	Yards Per Reception	12.64
1	Receiving TDs	0

Yards After Catch



WINSTON



HILL



30

LANDRY



CONNECTIONS







A native of Monroe, LA., S Xavier Woods played collegiately at Louisiana Tech from 2013-16. In his first year as a Panther, Woods leads the team in total tackles through two weeks with 20 after posting 10 in each of the first two games. His 20 tackles are tied for third most amongst NFC players and tied for third deague-wide amongst defensive backs. Since entering the in 2017, Woods has tallied 370 total tackles, tied for sixteenth-most league-wide amongst defensive backs during that span. The Carolina Panthers are the only team to have two safeties that recorded 100+ tackles a year ago (Woods, 107, Chinn, 106).

REGIONAL CONNECTIONS

- Panthers WR Terrace Marshall Jr. is a native of Bossier City, LA and attended Parkway HS. Marshall went on to play his collegiate years at LSU from 2018-2020
- Panthers offensive line coach James Campen played collegiate football at Tulane University from 1982-1986.
- Panthers CB Donte Jackson is from Metoirie, LA and attended Riverdale HS. He went on to play at LSU from 2015-2017.
- Panthers TE Stephen Sullivan is a native of Donaldsonville, LA and attended Donaldsonville HS. He went on to play at LSU from 2016-2019.
- Panthers S Xavier Woods is from Monroe, LA and went to West Monroe HS. He then went on to play collegiate football at Louisana Tech from 2013-2016.
- Saints OL James Hurst played collegiate football at North Carolina from 2010-2013.
- Saints FB Adam Prentice played for South Carolina from 2017-2020.
- Saints DT Kentavius Street is a native of Greenville, SC and attended J.H. Rose HS. He went on to play at North Carolina State from 2014-2017.
- •Saints defensive tackle Shy Tuttle is a native of Welcome, NC and attended North Davidson High School.
- •Saints area scout C.J. Leak played two years of college football at Wake Forest.

COLLEGE CONNECTIONS

- Panthers RB Christian McCaffrey, DE Henry Anderson and Saints G/T Andrus Peat played together at Stanford in 2014.
- Panthers CB Jaycee Horn, WR Shi Smith and Saints FB Adam Prentice played together at South Carolina in 2020.
- Panthers LB Shaq Thompson, LB Cory Littleton and Saints RB Dwayne Washington played for Washinton in 2014.
- Panthers TE Tommy Tremble and Saints RB Tony Jones played together at Notre Dame in 2019.
- Panthers DT Marquan McCall, DT Phil Hoskins and Saints T Landon Young played together at Kentucky from 2018-2019.
- Panthers DE Yetur Gross-Matos, LB Brandon Smith and Saints P Blake Gillikin played for Penn State in 2019.
- Saints QB Jameis Winston, CB P.J. Williams and Panthers T Cameron Erving played together at Florida State from 2013-2014.
- Saints WR Michael Thomas, CB Bradley Roby, TE Nick Vannett and Panthers G/C Pat Elfein played together at Ohio State in 2013.
- Saints CB Alontae Taylor and Panthers OL Cade Mays played together at Tennessee from 2020-2021.

Pro Connections

- Panthers WR Jaycee Horn is the son of former Saints WR Joe Horn who played for New Orleans from 2000-06, and ranks third all-time in Saints history in receiving yards (7.614).
- Panthers QB Baker Mayfield, G Austin Corbett, WR Rashard Higgins and Saints WR Jarvis Landry played together for the Cleveland Browns from 2018-2021.
- Panthers S Xavier Woods, T Cameron Erving and Saints QB Andy Dalton played for the Dallas Cowboys in 2020.
- Panthers WR Robbie Anderson, LB Frankie Luvu, DE Henry Anderson, Saints LB Demario Davis and S Marcus Maye played together for the New York Jets in 2017.
- Saints OL James Hurst and Panthers C Bradley Bozeman played together for the Baltimore Ravens in 2018.
- Saints QB Andy Dalton and Panthers G Michael Jordan played together for the Cincinnati Bengals in 2019.
- Saints FS Tyrann Mathieu and Panthers RB D'Onta Foreman played for the Houston Texans in 2018.
- Saints DE Tanoh Kpassagnon, FS Tyrann Mathieu and Panthers LB Damien Wilson played together for the Kansas City Chiefs in 2020.
- Saints G Wyatt Davis and Panthers S Xavier Woods both played for the Minnesota Vikings in 2021.

STAFF / COACHING CONNECTIONS

- Panthers offensive coordinator Ben McAdoo was the offensive quality control coach for the Saints in 2004.
- Panthers offensive line coach James Campen played for the New Orleans Saints from 1986-1988.
- Saints quarterback coach Ronald Curry was a two-sport athlete for the University of North Carolina from 1998-2001, playing both football and basketball for the Tar Heels. Curry also began his coaching career at Mooresville Christian Academy (Mooresville, NC) as the school's head coach from 2010-2012.
- Saints assistant head coach/defensive line Ryan Nielsen served on staff at North Carolina State from 2013-2016.
- Saints senior defensive assistant Peter Giunta was on staff at the New York Giants with Panthers head coach Matt Rhule (2012), quarterbacks coach Sean Ryan (2007-2014), tight ends coach Kevin Gilbride and defensive run game coordinator Al Holcomb (2009-2012).
- Saints assistant secondary coach Cory Robinson and Panthers assistant special teams coach Ed Foley coached together at Temple in 2017.
- Saints special teams coordinator Darren Rizzi coached for the Miami Dolphins with Panthers senior offensive assistant/running backs coach Jeff Nixon (2011-2015.)



THE HEAD COACHES





MATT RHULE

3rd season 4th season 10-25 (.286) 0-0 (.000) Years as HC w/ current team NFL Coaching Experience Regular Season Record as HC Postseason Record as HC DENNIS

1st season 21st season 1-1 (.500) 0-0 (.000)



Matt Rhule is in his third season as head coach of the Carolina Panthers after being named the fifth head coach in franchise history on January 8, 2020. Rhule has spent 24 years as a coach in the college and NFL ranks.

In his second season at the helm, Carolina earned a 5-12 record and saw vast improvein a number of defensive categories. The unit finished second in the league in yards allowed per game (305.9), a category the defense ranked 18th (360.1) in 2020. The unit improved from 31st to ninth in third down conversions, 18th to fourth in passing defense, and 22nd to fourth in first downs allowed per game. Defensive end Brian Burns earned his first Pro Bowl selection and cornerback Stephon Gilmore was also named to the squad. Offensively, wide receiver DJ Moore became the third player.

In his first season in Carolina, the Panthers posted a 5-11 record in 2020 and were competitive in nearly every context, playing 11 games decided by eight points or fewer which tied for second-most in the NFL.

In 2020, the Panthers led the NFL with 15 fumble recoveries and tied for the league lead with three fumble recovery touchdowns. Offensively, Carolina became the fifth team in the Super Bowl era to have four different players (D.J Moore 1,215, Robby Anderson 1,111, Curtis Samuel 1,051 and Mike Davis 1,015) record over 1,000 scrimmage vards.

Rhule joined Carolina after three seasons (2017-19) as the head coach at Baylor University, where he helped rebuild the Baylor program, guiding the team from a 1-15 finish in his first season to a 7-6 record and a bow berth in 2018 to an 11-3 record and appearance in the Big 12 Championship and the Sugar Bowl in 2019. Baylor's appearance in the Sugar Bowl was just the second-ever in school history, and under Rhule's leadership the Bears became the first Power 5 program to go from 11 losses (2017) to 11 wins (2019) within two seasons. Rhule was only the second coach in Baylor history to make bowl trips in two of his first three seasons.

Rhule went to Baylor after four seasons as head coach at Temple University. In his head coaching debut at Temple, (2013-16), Rhule took the Owls from a 2-10 mark in his first season to a 6-6 record in 2014 and two consecutive 10-win seasons in 2015 and 2016. He guided the Owls to the school's first-ever back-to-back 10-win seasons. Rhule led Temple to the 2016 AAC championship with a 34-10 victory over Navy in the title game and earned a bid to the Military Bowl. Rhule returned to Temple after coaching with the New York Giants under head coach Tom Coughlin in 2012.

Prior to his stint in the NFL, Rhule spent six seasons as an assistant at Temple under head coaches Al Golden and Steve Addazio.

From 2002-05, Rhule was an assistant at Western Carolina, serving as assistant head coach during his last three seasons. He also was part of the staffs at UCLA (2001), Buffalo (1999-2000) and Albright College (1998).

A native of New York City, Rhule played linebacker at Penn State from 1994-97. He holds a master's degree from Buffalo. Rhule and his wife Julie have three children, Bryant. Vivienne and Leona.

RHULE COACHING HISTORY

1998	Albright College	Linebackers
1999-2000	University of Buffalo	Defensive Line
2001	UCLA	Defensive Line
2002	Western Carolina	Special Teams/Linebackers
2003-04	Western Carolina	Associate Head Coach/Linebackers/
		Special Teams
2005	Western Carolina	Associate Head Coach/Running
		Game Coordinator/Special Teams/
		Linebackers
2006	Temple	Defensive Line
2007	Temple	Quarterbacks
2008-10	Temple	Offensive Coordinator/Quarterbacks
2011	Temple	Tight Ends/Offensive Coordinator
2012	New York Giants	Assistant Offensive Line
2013-16	Temple	Head Coach
2017-19	Baylor	Head Coach
2020-22	Carolina Panthers	Head Coach

Dennis Allen was hired as the 17th head coach in Saints history on Feb. 8, 2022. Now in his 27th year coaching and 21st in the NFL, Allen has spent 12 seasons in New Orleans in two stints, including the last six-and-a-half campaigns as the team's defensive coordinator.

Allen was promoted to head coach after spending the past six and a half seasons as the defensive coordinator of the Saints, a time of prosperity when the team has enjoyed five consecutive winning seasons and also captured four straight NFC South division titles from 2017-20.

During his tenure as an assistant under Payton in New Orleans (2006-10, 2015-21), Allen has been part of staffs that have qualified for the playoffs seven times, captured the NFC South division title six times, reached the NFC Championship game three times and won the Super Bow XLIV championship.

Allen's defenses have ranked in the top 10 in yards per game and in the top five in opponent points per game each of the past two seasons. During his 16 seasons coaching a position, serving as a defensive coordinator and as a head coach, he has coached 10 players to a total of 21 Pro Bowl selections.

In 2021, Allen's defensive unit boasted two Pro Bowl selections (defensive end Cameron Jordan and cornerback Marshon Lattimore) and one Associated Press All-Pro selection (linebacker Demario Davis), ranked first in the NFL in opponent red zone touchdown percentage (43.5), second in opponent first downs (304) and opponent rushing first downs (84), fourth in in scoring defense (19.7 points per game), opponent net yards per play (5.08) and run defense (93.5 yards per game), seventh in total defense (318.2 net yards per game) and eighth in sacks (46). New Orleans' current streak of 22 regular/season postseason contests without allowing a 100-yard rusher is the longest in the NFL.

Allen served as head coach of the Oakland Raiders from 2012-14 and as defensive coordinator of the Denver Broncos in 2011. Prior to his first stint in New Orleans from 2006-10, Allen was also an assistant in Atlanta from 2002-05.

Allen worked as the secondary coach for the University of Tulsa (2000-01) before heading to the NFL Prior to his stint at Tulsa, Allen was on the coaching staff for four years (1996-99) at his alma mater, Texas A&M, as a graduate assistant working primarily with the school's secondary.

A native of Hurst, Texas, Allen earned four letters for Texas A&M as a safety from 1992-95 and started the final 21 games of his career, Allen was signed as an undraft-ed free agent by the Buffalo Bills and competed in their training camp in 1996. He and his wife Alisson have a daughter, Layla, and a son, Garrison.

ALLEN COACHING HISTORY

1996-99	Texas A&M	Graduate Assistant
2000-01	Tulsa	Secondary
2002-03	Atlanta Falcons	Defensive Quality Control
2004-05	Atlanta Falcons	Defensive Assistant
2006-07	New Orleans Saints	Assistant Defensive Line
2008-10	New Orleans Saints	Secondary
2011	Denver Broncos	Defensive Coordinator
2012-14	Oakland Raiders	Head Coach
2015	New Orleans Saints	Defensive Assistant/Interim
		Defensive Coordinator
2016-2021	New Orleans Saints	Defensive Coordinator
2022	New Orleans Saints	Head Coach

LAST WEEK'S RECAP



RUN CMC

- •Running back Christian McCaffrey went over the century-mark, compiling 102 rushing yards on 15 carries McCaffrey also hauled in four catches for 26 yards, totaling 128 scrimmage yards on the day.
- This marks the 33th career game with 100 scrimmage yards for McCaffrey in just his 60th career game played. It is his first such game since Week 11 of 2021 (vs. Washington, 12/21/21) and his first 100-yard rushing game since 2019 (at Green Bay, 11/10/19).
- His 49-yard run in the fourth quarter against the Giants was his longest since Week Nine of the 2019 season.



PRECISION PUNTING

- Punter Johnny Hekker placed four of his five punts inside the 20 yard line. The four punts resulted in starting field positions for the Giants of their own 11, 15, 10 and 9 yard lines.
- Hekker four punts inside the 20-yard line is tied for the second-most in the NFL behind Giants' punter Jamie Gillian (5).

APPLYING THE PRESSURE

- Defensive end Brian Burns lead the Panther pass rush and tied a career game-high with 2.0 sacks and four quarterback hits. Burns needs just one sack to pass Thomas Davis (28.0) for eighth all-time in franchise history.
- •Linebacker Frankie Luvu tied recorded a new careerhighs with four tackles for loss and a game-leading 10 combined tackles. His four tackles for loss now put him tied atop of the league after the early set of games in Week Two.



NO FLY ZONE

- Carolina Panthers defense only allowed 162 passing yards last week vs the Giants. Opposing quarterbacks have not reached 200 passing yards in a game this season.
- Since the start of the 2021 season, the Panthers defense has the second-most games (13) of not allowing an opponents to pass for at least 200 yards, behind the Buffalo Bills (14).

GO DJ

- On the Panthers first drive of the second half QB Baker Mayfield found WR DJ Moore for a 16-yard touchdown reception.
- Moore's first touchdown since 11/21/21 vs Washington, and his 15th receiving touchdown of his career.

2022 NEW FACES

QB 6 BAKER MAYFIELD

Mavfield was traded to Carolina after four seasons with the Cleveland Browns (2018-21)Last year, he started 13 games, throwing for 3.010 vards and 17 passes. touchdown After eclipsing the 3.000 mark. he became one of nine NFI quarterbacks all-time to reach the 3.000 mark in each of his first four



seasons. In 2020, he started all 16 games finishing the season with 3,563 passing yards and 26 touchdowns. Led Cleveland to their first playoff appearance since 2002 and first playoff victory in 26 years, Joined Peyton Manning (1998-2000) and Andrew Luck (2012-14) as the only player in NFL History to record at least 3.500 passing yards with at least 20 touchdowns passes in each of their first three seasons. During his second season in 2019, started all 16 games and tossed a careerhigh 3.827 vards and 317 completions. As a rookie in 2018, he won PFWA Rookie of the Year, Finished the campaign with 3,725 yards and a career-high and NFL rookie record 27 touchdown passes, Led all 2018 NFL rookies in passing yards (3,725), passing touchdown (27), completion percentage (63.79) and passer rating (93.7). Won NFL Rookie of the Month honors in November after throwing for 771 yards and nine touchdowns over a three game span.

P 10 JOHNNY HEKKER

Hekker came to the Panthers following 10 seasons with the Los Angeles Rams (2012-21), where he played in every game in Los Angeles



(161), making 727 punts for a net average of 42.87 and 300 punts inside the 20 (second-most since 2012). While with the Rams, Hekker was AP All-Pro First Team in 2013,2015,2016 & 2017 and AP All-Pro

Second Team in 2014. He was selected to the NFL Pro Bowl in 2013,2015,2016 & 2017. Last season he helped the Rams win Super Bowl LVI as he punted six times for 261 yards in the title game.

RB 33 D'ONTA FOREMAN

Foreman is in his fifth NFL season and first with Carolina after spending time with Tennessee (2020-21) and Houston (2017-18). Last seson, he replaced injured Derrick Henry and started three games with nine appearances for the Titans, totaling 566 yards and three rushing



touchdowns. Also nine catches for 123 receiving yards. In 2020, played in six games with Tennesse, rushing for 95 yards on 22 carries. While in Houston, saw action in 11 games with one start in 2017 and 2018, totaling 326 rushing yards and three total touchdowns

2022 NEW FACES

WR 17 RASHARD HIGGINS



Higgins signed with the Panthers after spending his first six season with the Cleveland Browns (2016-21), tallying 137 receptions, 1,890 receiving yards and 12 receivings touchdowns. In 2020, posted a career-best season, hauling in 599 receiving yards on 37 receptions

for four touchdowns. Ranked seventh in the NFL with 16.2 yards per catch, while catching 71.2% of his targets.

CB 25 XAVIER WOODS

Woods is in his sixth NFI season and first with Carolina after spending last season with Minnesota and the first four seasons with Dallas (2017-20). Last season, he started in all 17 games with Minnesota, tallying a career-best three and interceptions 10 pass deflections. Recorded 108 tackles, including 72 solo stops. While in Dallas



from 2017-20, Woods played in 60 games with 48 starts, totalling five interceptions and 247 total tackles.

C 56 BRADLEY BOZEMAN

Bozeman came to the Panthers following four seasons with the Ravens (2018-21). Last sea-



son, he started 16 games at center after spending the previous two seasons as the Ravens' full-time LG. Helped block for the NFL's sixth ranked offense (378.8 ypg) and third-best rushing attack (145.8 ypg).

He was only flagged for one penalty which is tied for fewest among qualified centers. In 2020, started at LG in all 16 games, helping block for the NFL's No. 1 rushing attack (191.9 ypg). Helped Baltimore set an NFL record for single-season rushing yards (3,296) and produce the NFL's No. 1 scoring offense (33.2 ppg) in 2019.

G 63 AUSTIN CORBETT

Corbett comes to Carolina after spending his first two seasons with the Browns (2018-19), before being traded during the 2019 season to the Rams. Corbett has started 40 out of 41 games witht he Los Angeles Rams over the last three seasons (2019-21), helping Los Angeles Rams to a Super Bowl Title in 2021. Last season, allowed just 3.0 sacks while starting all



17 games, tied for the sixth-fewest among qualified NFL guards (according to PFF). In 2020, posted pass blocking efficiency of 98.1, tied for firth-best among qualified NFL guards (according to PFF).

2022 NEW FACES

WR 18 **ANDRE ROBERTS**

Since 2010. Roberts leads all NFL players with 8.578 combined return vards (kickoff and punt). He was selected to three Pro Bowl (2018-20), and named AP First Team All-Pro in 2018 and AP Second Team All-



Pro in 202. One of the NFL's premier return men originally from South Carolina, he has played for the Chargers (2021), Texans (2021), Bills (2019-20), Jets (2018), Falcons (2017), Lions (2016). Redskins (2014-15) and Cardinals (2010-13). Over his career, Roberts has totaled 262 receptions for 3,079 yards and 15 touchdowns, and 120 rushing yards on 16 attempts.

CORY LITTLETON LB 55



Littleton comes to Carolina after playing the past two seasons with the Raiders (2020-21) and previously with the Rams (2016-19). Littleton totaled 259 tackles in 2018-19 seasons, which was the sixth-most in the NFL over those two seasons He was also named All-Pro Second Team in 2018 and selected to the Pro Bowl in 2018. In 2020 and 2021, Littleton played in 31 games with 27 starts in two seasons with the Raiders. He had 98 tackles in 2021 and 82 tackles in 2020.

DT 99 MATT IOANNIDIS

Ioannidis joins the Panthers after spending six seasons with Washington (2016-21). In 2021, he appeared in 16 games (six starts)



with Washington, tallving 38 tackles (16 solo), 2.5 sacks, 11 quarterback hits and three tackles for loss. Only played in three games in 2020 due to bicep injury that sidelined him for the season. In 2019. appeared in 16 games with 15

starts and registered single season careerhighs in total tackles (64), solo tackles (42), sacks (8.5) and tackles for loss (11). Saw action in 14 games with nine starts in 2018. totaling 31 tackles (23 solo), 7.5 sacks, six tackles for loss, one fumble recovery and one

DAMIEN WILSON LB 57



WIIson is in his eighth season after spending last season with the Jaguars. Last season, he posted single-season career highs in Jacksonville, recording 106 tackles, 3.0 sacks, five tackles for loss and five pass deflections. Over his career he has 353 total tackles, 19 tackles for loss, 7.0

2022 DRAFT CLASS



IKEM
EXWONV
6'4" // 320
NC STATE
GRARIOTIE, RC.



Round 1 • 6TH overall

The Panthers' 2022 first round pick played three seasons at North Carolina State where he started 31 games and earned First Team AP All-America and All-ACC First Team as a senior in 2021. Allowing just three sacks as a senior, Ekwonu earned a PFF grade of 93.8 in run blocking which ranked second-best among qualified FBS offensive linemen.







Round 3 • 94TH overall (IR)

Corral played four seasons at Mississippi where he amassed 8,287 passing yards 57 passing touchdowns in his career. As a senior, he earned Second-Team All-SEC honors after throwing for 3,349 yards, 20 touchdown passes, and added 11 scores on the ground. Corral was one of just five FBS quarterbacks with 20+ passing touchdowns and 10+ rushing touchdowns in 2021.







Round 4 • 120TH overall

Smith played three seasons at Penn State from 2019-2021. Over his career, he totaled 132 tackles, including 19 tackles for loss and 4.0 sacks. Smith went on to earn Third Team All-Big Ten honors in 2021 after posting a career-best 81 tackles including nine tackles for loss. In 2020, he was named an All-Big Ten honorable mention after leading the team with eight tackles for loss.







Round 6 • 189TH overall

Barno was a three year lettermen at Virginia Tech after transferring to the Hokies from Butler Community College. In 2021, he led the Hokies with 28 quarterback pressures and finished the campaign with 35 total tackles. Barno earned All-ACC honorable mention in 2020 after finishing third in the FBS with 16 tackles for loss.







Round 6 • 199TH overall

The Knoxville native played the final two seasons of his career at Tennessee after transferring from Georgia. In 2021, he earned All-SEC Second Team honors after allowing just one sack and five pressures on 253 pass protection snaps. As a freshman at Georgia, he earned All-SEC Freshman honors after playing in 11 games.

2021 NOTABLE INDIVIDUAL MILESTONES & RECORDS




CARFFR

- Moved into 4th place with 4.313 receiving yards
- . Moved into 3rd place with 12 100-yard receiving games
- Became the 3rd player to record three consecutive seasons with 1000+ receiving yards

SINGLE-SEASON CAREER HIGHS

Most receptions (93)



FRANCHISE RECORDS SINGLE SEASON

· Ranks 3rd in team history with three fumble recoveries in 2021





CHRISTIAN

CAREER

- Tied for most consecutive games with a reception by a running back (57)
- . Most games (22) with 50 rushing yards and 50 receiving yards in a player's first five seasons
- Fastest player in NFL history to total 3,000 career rushing yards and 3,000 career receiving yards, doing so in 57 career games
- · Increased record for most career games by a RB with 10+ receptions to 11
- . Moved into 3rd place with 7 games of 75 rushing yards and 75 receiving yards

FRANCHISE RECORDS **CAREER**

- . Moved into 4th place in team history with 3,587 rushing yards
- Moved into 4th place in team history with SINGLE GAME 357 receptions
- 6,602 scrimmage yards

CARFFR

 Produced a team-leading 106 tackles to become the third player in team history to collect 100 or more tackles in each of their first two seasons



FRANCHISE RECORDS

 Became the fourth rookie in team history Moved into 5th place in team history with to rush for 100 yards in a game (101 vs PHI 10/10/21)



FRANCHISE RECORDS

 Moved into 5th place in team history with 563 tackles (based on Press Box Statistics)

FRANCHISE RECORDS

• 2nd most career games played (209)

FRANCHISE RECORDS SINGLE SEASON

· Recorded 104 tackles to become the 8th player in team history to have 100 tackles in three consecutive seasons

SINGLE-SEASON CAREER HIGHS

Most interceptions (2)

REACHABLE MILESTONES

history with four career 1,000-yard receiving seasons

1 TACKLE

LB Shag Thompson (579) needs just one more tackle to pass Jon Beason (580) for fourth all-time in Panther history

DE Brian Burns (27.5) needs just one more sack to pass Thomas Davis (28.0) for eighth all-time in franchise history

AA

S Jeremy Chinn needs 66 more tackles this season to reach 300 for his career. Chinn has played 33 career games and only Luke Kuechly and Jon Beason reached 300 career tackles before their 44th career game as a Panther

5 X 3,000

QB Baker Mayfield needs 3,000 passing yards this season to join Andy Dalton, Cam Newton, Derek Carr, Pevton Manning and Russell Wilson as the only quarterbacks in NFL history with at least 3,000 passing yards in each of their first five seasons

LS JJ Jansen (211) needs 10 more games played to tie John Kasay (221) for most in Panthers franchise history

NSIDE THE 20

P Johnny Hekker (304) needs two more punts inside the 20 this season to pass Mike Scifres for 10th alltime in NFL history

WR DJ Moore (307) needs 18 more catches in 2022 to surpass Wesley Walls (324) and break the top five in career receptions in team history

13 X 100

RB Christian McCaffrey (33) needs to record 100 or more scrimmage yards in 13 more games to surpass Steve Smith (45) for the most 100-yard games in franchise history

CB Donte Jackson (12) needs two interceptions this season to tie Doug Evans and Richard Marshall (14) for fifth place all-time in Panthers history

RB Christian McCaffrey (48) needs three scrimmage touchdowns to pass Muhsin Muhammad (50) and crack the top five scrimmage touchdowns scored in franchise history

TEAM DEFENSIVE NOTES

18.4

TOP DEFENSE

Carolina's defense finished the 2021 season ranked near the top of the NFL in various categories:

	YARDS ALLOWED/GAME			YARDS ALLOWED PER	PLAY
1	Buffalo	272.8	1	Buffalo	4.57
2	Carolina	305.9	2	Cleveland	5.02
3	San Francisco	310.0	3	Carolina	5.06
4	New England	310.8	4	New Orleans	5.08
5	Clelevand	311.5	5	New England	5.09
6	Chicago	316.7	6	San Francisco	5.11
P	Pass Yards Allowed,	GAME	F	irst D owns A llowed,	GAME
1	Buffalo	163.0	1	Buffalo	16.8
2	New England	187.1	2	New Orleans	17.9
3	Chicago	191.6	3	New England	18.1
4	Carolina	192.1	4	Carolina	18.3

202.3 5

Cleveland

BUILT THROUGH THE DRAFT

Denver

- Over the last three seasons. Carolina has spent five draft picks in the first two rounds on defensive players. Since Matt Rhule was named head coach, Carolina has selected 11 defensive players in two drafts.
- In 2020, Carolina became the first team in the common draft era which began in 1967 — to spend each of its picks on defensive players.

DEFENSIVE PLAYERS DRAFTED BY CAR IN THE 1ST/2ND ROLIND

I LITOITE I	Difference Difference	DI OTTIVITI IIIE ZOI/ ZIID I
Year	Round (pick)	Player
2021	1st (8th)	CB Jaycee Horn
2020	1st (7th)	DT Derrick Brown
2020	2nd (38th)	DE Yetur Gross-Matos
2020	2nd (64th)	FS Jeremy Chinn
2019	1st (16th)	DE Brian Burns
2018	2nd (55th)	CB Donte Jackson
2015	1st (25th)	LB Shaq Thompson

PASS RUSH

- Carolina's 39.0 sacks in 2021 tied for 15th in the NFL.
- The Panthers allowed the fourth fewest passing yards per game in the NFL (192.1).

TAKEAWAYS

- The Panthers tallied nine interceptions by six different players in 2021.
- · Carolina had 11 different players with a forced fumble, tied for the most by any team in the NFL.

NOTHING EASY

- · Carolina's defense is the only team in the NFL that did not allow a touchdown on the opponents' first drive of any game in 2021. The Panthers allowed just 9 points by opposing teams on opening drives (3 FGs. 1 takeaway, 13 punts).
- Carolina held its opponents to 305.9 total yards per game this season, the 2nd fewest by any team.
- · Opposing teams averaged 5.06 yards per play against the Panthers, the 3rd lowest average in the league.
- . Carolina allowed an average of 18.3 first downs per game this season, 4th fewest allowed by any team this season.

DEFENSIVE IMPROVEMENTS 2020 vs 2021

2020	NFL Rank	2021	NFL Rank
360.1	18th	305.9	2nd
5.64	19th	5.06	3rd
22.5	22nd	18.3	4th
239.1	18th	192.1	4th
49.2%	31st	37.8%	9th
29	t-23rd	39	t-15th
25.1	18th	23.8	21st
	360.1 5.64 22.5 239.1 49.2% 29	360.1 18th 5.64 19th 22.5 22nd 239.1 18th 49.2% 31st 29 t-23rd	360.1 18th 305.9 5.64 19th 5.06 22.5 22nd 18.3 239.1 18th 192.1 49.2% 31st 37.8% 29 t-23rd 39

DEFENSIVE NOTES • DE BRIAN BURNS



PANTHERS SACK LEADERS THROUGH FIRST 50 GAMES PLAYED Sacks Player Years 31.0 1 - Julius Peppers 2002-05 2 - Brian Burns 2019-22 23.5 3 - Charles Johnson 2007-10 4 - Greg Hardy 21.0 2010-13 5 - Mike Rucker 16.5 1999-02


- Burns has played in 50 career games. He ranks 2nd in franchise history in sacks through a player's first 50 games, only trailing Julius Peppers (31.0 sacks, 2002-05) with 27.5 sacks.
- Burns is one of six players last season to record at least 50 tackles, 13 tackle for loss, 9.0 sacks and two forced fumbles.
- He recorded his third career multi-sack game in Week Two after sacking Giants quarterback Daniel Jones twice this past Sunday.
 Burns is tied for seventh league-wide among defensive linemen with 27.5 sacks since 2019 and needs just one sack to pass Thomas Davis (28.0) for eigth all-time in franchise history. Burns also tacked on four quarterback hits which ties a career-high (Week Nine in 2020).
- Burns was given the annual Tom Berry Good Guy Award in 2021 for his ongoing cooperation with the local media.

SACK LEADERS // 2020-21

Player	Sacks	QB Hits	Strip Sacks
1 - T.J. Watt PIT	37.5	80	5
2 - Myles Garrett CLE	28.0	51	5
2 - Trey Hendrickson NO/CIN	27.5	52	4
4 - Aaron Donald LAR	26.0	53	5
5 - Haason Reddick ARI/CAR	23.5	34	7
6 - Robert Quinn CHI	20.5	28	6
7t - Leonard Floyd LAR	20.0	37	2
7t - Cameron Jordan NO	20.0	38	2
9- Matt Judon NE	18.5	46	0
10t - Brian Burns CAR	18.0	39	5
T' 1 '01 E 1			

- Tied with 5 players





Carolina's 2019 first-round pick, DE Brian Burns, was named a Pro Bowl Starter in the NFC in 2021. Burns tied his careerhigh for sacks in a season with 9.0, a mark he set just last season. Led the team and tied for fifth in the NFC in TFL (13).

AMONG THE 2019 DRAFT CLASS DE BRIAN BURNS RANKS:

	_				
	Sacks			QB Hitts	
1t	Brian Burns CAR	27.5	1	Nick Bosa SF	65
1t	Nick Bosa SF	27.5	2	Maxx Crosby LV	61
3	Maxx Crosby LV	26.0	3	Brian Burns CAR	59
4	Josh Allen JAX	22.5	4t	Josh Allen JAX	51
5	Montez Sweat WAS	21.0	4t	Montez Sweat WAS	51

	TACKLES FOR LOSS			STRIP SACKS	
1	Maxx Crosby LV	45	1t	Brian Burns CAR	6
2	Nick Bosa SF	40	1t	Montez Sweat WAS	6
3	Devin White TB	30	3	Nick Bosa SF	4
4	Josh Allen JAX	29	4t	Armon Watts CHI	3
5	Brian Burns	28	4t	Josh Allen JAX	3
			4t	Armon Watts CHI	3

DEFENSIVE NOTES • S JEREMY CHINN

TOTAL TACKLES (PRESS BOX)

3t Kony Ealy (2014-16)

3t Chris Harris (2007-09)

6t Jeremy Chinn (2020-22)

NUMBERS DON'T LIE

Chinn has played in 33 total games since entering the NFL in 2020. He ranks near the top in many cagetories for Panthers players in their first 33 career games with the team.

DEFENSIVE TDS

4 1t Luke Kuechly (2012-14)

4 1t Marquis Haynes (2018-21)

3

1	Luke Kuechly (2012-14)	329	1t	Jeremy Chinn (2020-22)	2
2	Jon Beason (2007-09)	279	1t	Richard Marshall (2006-07)	2
3	Jeremy Chinn (2020-22)	234	3t	Brian Burns (2019-20)	1
4	Dan Morgan (2001-04)	216	3t	Shaq Thompson (2015-16)	1
	FORCED FUMBLES			FUMBLES RECOVERIES	
1	Julius Peppers (2002-04)	10	1t	Jeremy Chinn (2020-22)	3
2	Charles Godfrey (2008-10)	5	1t	Richard Marshall (2006-08)	3
3t	Brian Burns (2020-22)	4	1t	Dan Morgan (2001-04)	3

TACKLE MACHINE

- Chinn's six games with at least 10 tackles since 2020, ties for 4th among DBs in the league behind Johnathan Abram (10), Jordan Poyer (8) and Tracy Walker III (7).
- . Chinn became the third DB in NFL history to record at least 229 tackles in his first 32 career games, joining Landon Collins (233) and Derwin James (232).
- · According to press box stats, Jeremy Chinn has the second-most tackles (234) among DBs in the NFL since he entered the league in 2020.

1	Budda Baker ARI	235
2	Jeremy Chinn CAR	234
3t	Minkah Fitzpatrick PIT	223
3t	Harrison Smith MIN	223
5	Vonn Bell CIN	220



In tackles for the Panthers over the last two seasons (222)

In defensive snaps amongst Panthers (2038, 2020-22)

In tackles among the 2020 Draft Class (234)

League-wide in tackles by a DB in 2021 (106)



DEFENSIVE NOTES • SHAQ THOMPSON • DERRICK BROWN



SHAQ ATTACK

- Shaq Thompson recorded 10 tackles in Week Two against the New York Giants marking his 18th career game with 10+ tackles in his career. Only Luke Kuechly (50), Thomas Davis (27) and Jon Beason (25) have more games with at least 10 tackles.
- His 104 tackles in 2021 made him just one of eight players in franchise history to eclipse the 100-tackle mark in three consecutive seasons (114 in 2020, 109 in 2019).
- Thompson returned to the field in Week 8 at Atlanta after missing the previous three games due to injury. He tallied a team-high 10 tackles and recorded his second INT of the year. His two interceptions in 2021 are a career season-high.
- Thompson is the second-longest tenured player on the team (only trailing JJ Jansen) after being selected by Carolina in the first round of the 2015 Draft.
- According to Press Box Statistics, Thompson ranks 5th in Panthers history with 579 career tackles. He has the 3rd most in team history by a player through his first 8 career seasons.

Panthers All-Time Tackle Leaders (Press Box Statistics) Tackles Plaver Years 1 - Luke Kuechly 1.092 2012-19 1.077 2005-18 2 - Thomas Davis 3 - Mike Minter 592 1997-06 4 - Jon Beason 580 2007-13 5 - Shag Thompson 2015-22 6 - Chris Gamble 493 2004-12 7 - Julius Peppers 440 2002-09; 17-18 8 - James Anderson 432 2006-12 9t - Mike Rucker 388 1999-07 388 9t- Dan Morgan 2001-07



DB TO THE QB

- Derrick Brown appeared in 16 games in 2021, making 14 starts at DT along the Panthers' defensive front.
- Brown finished the season tied for fourth on the team with eight tackles for loss. Among his 2020 draft class, Brown ranks third in the category with 16 tackles for loss over the last two seasons.
- Brown concluded the 2021 season with nine QB hits ranking third on the team.
- Brown finished 2021 with 41 total tackles, 22 QB pressures, and 3.0 sacks. and ranked third with nine QB hits.





OFFENSIVE NOTES • CHRISTIAN MCCAFFREY



- Despite a shortened 2021 season due to injury, RB Christian McCaffrey racked up 100+ yards from scrimmage in 5-of-7 games played this year.
- In 2021, Week 11 vs. Washington, McCaffrey totaled 119 scrimmage yards (60 receiving, 59 rushing), marking his 22nd career game with at least 50 rushing yards and 50 receiving yards, the most such games by a player in his first five seasons in NFL history.
- McCaffrey moved into fourth place in team history with 3.722 rushing vards. He also ranks fourth in franchise history with 365 total receptions in his career.

SCRIMMAGE YARDS LEADERS

Since 2018, McCaffrey has averaged 129.6 scrimmage yards per game, the most in the NFL. His 2,392 scrimmage yards in 2019 are the 3rd most in a single season in NFL history.

Avg. Scrimmage Yards Per Game 2018-22

	Scrim. Yds Per Game	Total Scrim. Yds	Total TDs	Games Played
1 - Christian McCaffrey CAR	129.6	5,701	42	44
2 - Jonathan Taylor IND	114.0	3,877	33	34
3 - Dalvin Cook MIN	111.5	6,019	40	54
4 - Derrick Henry TEN	109.5	6,243	59	57
5 - Alvin Kamara NO	103.3	5,993	54	58

RECORD RECEIVING NUMBERS

- In his five NFL seasons, McCaffrey has totaled 357 receptions for 3,015 yards (8.4 avg.) and 17 receiving touchdowns.
- In Week 10 at Arizona, McCaffrey recorded his 11th career game with 10+ receptions, the most by a running back in NFL history and surpassed Julio Jones (10) for the 3rd-most such games by a player in his first five career seasons in league annals. Only Michael Thomas (18) and Brandon Marshall (12) have more.
- . McCaffrey's 116 catches in 2019 are an NFL record by a RB, bettering his own single-season record of 107 (2018).
- · Between 2017-19, McCaffrey recorded 303 receptions, the most by any NFL RB in NFL history through the first 3 seasons of a career, and 2nd most by any player ever. He is the only RB in NFL history with multiple 100-reception seasons.
- In 2019, McCaffrey joined Michael Thomas as the only two players in NFL history with 300+ receptions through their first

Most Single-Season Receptions Among RBs // NFL History

	Total Receptions	Receiving Yards
2019 - Christian McCaffrey CAR	116	1,005
2018 - Christian McCaffrey CAR	107	867
2014 - Matt Forte CHI	102	808
1995 - Larry Centers ARI	101	962
2005 - LaDainian Tomlinson SD	100	725
1996 - Larry Centers ARI	99	766



SINCE THE START OF 2018, McCAFFREY IS AVERAGING... **MOST IN THE NFL -**

60 Games in

McCaffrey has played in 60 total games since entering the NFL in 2017. Since 2000, only seven players have recorded more vards from scrimmage than McCaffrey in their first 60 career games.

TOTAL SCRIMMAGE YARDS THROUGH FIRST 60 CAREER GAMES

SINCE 2000

	Total Scrim. Yds	Rush Yards	Rec Yards	Total TDs
1 - Le'Veon Bell PIT	7,734	5,150	2,584	40
2 - LaDainian Tomlinson SD	7,489	5,576	1,913	56
3 - Ezekiel Elliott DAL	7,456	5,678	1,778	52
4 - Clinton Portis WAS	7,059	5,930	1,129	51
5 - Adrian Peterson MIN	6,923	5,751	1,172	54
6 - Arian Foster HOU	6,897	5,166	1,731	52
7 - Jamal Lewis BAL	6,822	5,763	1,059	34
8 - Chris Johnson TEN	6,796	5,473	1,323	42
9 - Christian McCaffrey CAR	6,787	3,722	3,065	49

TOTAL RECEPTIONS THROUGH FIRST 60 CAREER GAMES

SINCE INFL INTERGER (1970)					
	Total Receptions	Rec. Yards	Rec. TDs	Total TDs	
1 - Michael Thomas NO	442	5,211	30	30	
2 - Odell Beckham Jr. NYG	397	5,547	44	46	
3t - Julio Jones ATL	372	5,575	32	33	
3t - Anquan Boldin ARI	372	4,920	25	25	
5 - Jarvis Landry MIA	368	3,750	19	21	
6 - Christian McCaffrey CAR	365	3,065	17	49	

IN WEEK 11 VS. WASHINGTON. McCAFFREY BECAME THE FASTEST PLAYER IN NFL HISTORY TO REACH 3.000 CAREER RUSHING YARDS AND 3.000 RECEIVING YARDS (57 GAMES).

OFFENSIVE NOTES • DJ MOORE



DI MOORE

- WR DJ Moore totaled a team-high 1,157 receiving yards this year, the 11th most in the NFL and 6th most in the NFC. Moore recorded 50+ receiving yards in 12 games in 2021.
- His 93 receptions in 2021 was a new career-best for a single season and ranked 12th league-wide. Moore's team-high and career-high 163 targets ranked 6th most in the NFL.
- Moore eclipsed the 1,000 receiving yard mark for the 2021 season in Week 16 against the Buccaneers, joining Panther greats Steve Smith and Greg Olsen as just the third player in franchise history to have three consecutive 1,000 receiving yard seasons. He is just one of four players league-wide to reach this milestone over the last three seasons (Tyler Lockett SEA, Stefon Diggs MIN/BUF, Travis Kelce KC).
- \bullet Since Week 1 of the 2019 season, Moore has totaled 3,611 receiving yards, 6th most in the NFL over that span.
- From 2019-2021, Moore is the only WR in the NFL with 1,200+ yards from scrimmage in each season.
- Moore moves into fourth place in team history with 4,399 career receiving yards, surpassing Wesley Walls (3,902) in Week 11 of 2021 against the Washington Commanders.



CAROLINA PANTHERS FRANCHISE LEADERS

RECEIVING YARDS

1 - Steve Smith	12,197
2 - Muhsin Muhammad	9,255
3 - Greg Olsen	6,463
4 - DJ Moore	4,399
5 - Wesley Walls	3,902
6 - Christian McCaffrey	3,065

RECEPTIONS

2.547

7 - Mark Carrier

RECEPTIONS				
1 - Steve Smith	836			
2 - Muhsin Muhammad	696			
3 - Greg Olsen	524			
4 - Christian McCaffrey	365			
5 - Wesley Walls	324			
6 - DJ Moore	<i>307</i>			
7 - Curtis Samuel	185			

HALF A FOOTBALL FIELD

Since entering the league in 2018, Moore is tied for the second-most receptions of 50+ yards in the NFL.

1	A.J. Brown TEN/PHI	11
2t	DJ Moore CAR	10
2t	Stefon Diggs MIN/BUF	10
4t	Cooper Kupp LAR	9
4t	Tyreek Hill KC/MIA	9

MAN OF THE YEAR



DJ Moore was Carolina's 2021 Walter Payton NFL Man of the Year nominee, presented by Nationwide. The annual league-wide award recognizes outstanding community service as well as excellence on the field.

Through the work of his Moore 2Life Foundation, Moore supports at-risk youth and families in need through resource distribution, educational advancement, and mentorship-based programming. Growing up with a single mom in the heart of Philadelphia, Moore witnessed gun shots, sirens, and violence on a regular basis. Through the eyes of his young daughter, Ari, Moore intends to change that viewpoint and show the importance of giving back.

MOORE IS THE ONLY WR IN THE NFL WITH 1,200+ YARDS FROM SCRIMMAGE IN EACH OF THE PAST THREE SEASONS

Receiving Yardage Leaders Since 2019

INECEIVING I ARDAGE	LEADER.	3 JINUE 2	OT9
Player	Rec. Yards	Receptions	Yards/Red
1 - Cooper Kupp LA	4,318	355	12.16
2 - Stefon Diggs BUF/MIN	4,160	313	13.29
3 - Davante Adams GB/LV	4,077	333	12.24
4 - Travis Kelce KC	3,942	307	12.84
5 - Tyreek Hill KC/MIA	3,659	275	13.31
6 - DJ Moore CAR	3,611	252	14.33



OFFENSIVE NOTES



· QB Baker Mayfield joined Carolina this offseason following three years with the Browns. The Panthers traded Cleveland a conditional 2024 fifth-round draft pick for the starting QB. the fourth Heisman Trophy winner to play for the Panthers, joining quarterbacks Vinny Testaverde, Chris Weinke, and Cam Newton.

. Mayfield is just one of nine NFL QBs all-time to reach 3,000 passing yards in each of his first four seasons. In 2020, he led the Browns to their first playoff appearance since 2002 and joined Peyton Manning and Andrew Luck as the only players in NFL history to record at least 3,500 passing yards with at least 20 touchdown passes in each of their first three seasons.

. Mayfield finished his Panther debut completing 16 of 27 passes for 235 yards and a touchdown. Mayfield led three scoring drives in the second half while completing six of eight passes (75%) which was tied for fifth-best league-wide. His 75-yard touchdown pass to Robbie Anderson marked his third career touchdown throw of 75 yards or more, tied for fourth-most in the NFL since 2018.

CAREER BESTS

SINGLE GAME

Passing Yards	397 at HOU, 12/2/18
Passing TDs	5 at CIN, 10/25/20
Pass Completions	30 at ARI 12/15/19
Passer Rating	151.2 vs. ATL 11/11/18
Longest Pass	89 (TD) at NYJ 09/16/19

SINGLE SEASON

Passing Yards	3,827 - 2019
Passing TDs	27 - 2018
Completions	317 - 2019
Completion Percentage	63.8 - 2018
Passer Rating	95.9 - 2020

OFFENSIVE LINE

Carolina made it a priority to address the offensive line in the offseason. The Panthers added C Bradley Bozeman (Ravens) and G Austin Corbett (Rams) in free agency while using the 6th overall pick in this year's draft to select LT Ikem Ekwonu.



I.T 79




CHRISTIENSEN **LG 70**



1445440/ C 60



CORRESPONDED RG 63



MOTON RT 72

LT Ikem Ekwonu comes to the Panthers after being selected 6th overrall in this year's draft out of NC State. Ekwonu started 31 games over three seasons for the Wolfpack, earning first honors and All-ACC first team accolades in 2021.

LG Brady Christensen enters his second season in Carolina after being selected in the third round of last year's draft. A versatile lineman. Christensen made six starts last season at team AP All-American three different positions making starts at both along the line.

his second season in Carolina following stints with the Minnesota Vikings and New York Jets. Elflein started and played in nine games last year for the Panthers,

C Pat Elflein enters center and left guard.

Austin Corbett comes to Carolina after playing in 55 career games both in Cleveland and as a Los Angeles Ram. Over the last three seasons, Corbett started 40 out of 41 games and helped lead the Rams to a Super Bowl title in 2021.

RT Taylor Moton enters his sixth season as a Panther after most recently signing a fouryear contract extension prior to the 2021 season. A season ago, he was the only Panther lineman to start all 17 contests, starting 16 games at right tackle and one at left tackle.

OFFENSIVE NOTES



- In the 2022 season opener vs. the Browns (9/11/22), Robbie Anderson scored his 11th career touchdown of 40+ yards, tied for third-most in the NFL since entering the league in 2016. He finished the game with 5 receptions for 102 yards and a touchdown.
- •Anderson now has a TD catch of 50+ yards for the third time in three years on Week 1.
- Anderson finished the 2021 season with 53 receptions for 519 receiving yards and five touchdowns.
- Over the final eight games of the season, Anderson gathered over half of his receptions of the season (34) for 313 receiving yards and three touchdowns.





THREE HEADED HORSE

- The Panthers enter the 2022 season as the only team in the NFL with three players with 440+ rushing yards in 2021 on the current roster.
- RB Christian McCaffrey will lead the way after becoming the fastest player in NFL history to total 3,000 career rushing yards and 3,000 career receiving yards, doing so in 57 career games.
- RB Chuba Hubbard is in his second season as a Panther after posting 612 rushing yards as a rookie a season ago, ranking fifth among all rookie running backs.
- This past offseason, the Panthers acquired free agent RB D'Onta Foreman. Last season, Foreman played in nine games for the Tennessee Titans and posted 566 rushing yards on 133 carries.



TIGHT END TOMMY

- Rookie TE Tommy Tremble joined the Panthers after the team selected him with the 83rd overall pick in this past year's draft. He finished the 2021 season ranked fourth among rookie tight ends with 180 receiving yards.
- Tremble played in all but one game this season, starting 11 of the contests. He scored two touchdowns on his 23 touches this season (20 receptions, 3 rushes).
- In a Thursday Night game at Houston in Week 3 (9/23/21), Tremble tallied his first-career touchdown, taking a handoff on a sweep play and running seven yards to help the Panthers win 24-9. According to NFL Media Research, Tremble is the youngest TE (21 years, 113 days old) to score a rushing TD in NFL history. Tremble also recorded the first reception of his career in the game, posting a 30-yard catch in the third quarter.
- In Week 5 against Philadelphia (10/10/21), he tallied the first receiving touchdown of his career, reeling in a 5-yard pass from QB Sam Darnold.
- In Week 6 at home vs. Minnesota (10/17/21), Tremble helped Carolina force overtime after a fourth quarter comeback. Trailing by 8, Carolina drove the field to score a touchdown on its final drive of regulation. On the ensuing 2-point attempt, the rookie TE caught a shovel pass from Darnold and tied the game 28-28.

SPECIAL TEAMS NOTES

10 HEKKER

- Punter Johnny Hekker is in his first season as a Carolina Panther after signing as a free agent this past offseason.
- In his 10 seasons as a Ram, Hekker was a four-time Firstteam All-Pro (2013, 2015-17), two-time Second-team All-Pro (2014, 2018), four-time Pro Bowler (2013, 2015-17) and named to the NFL 2010s All-Decade Team.
- Hekker holds multiple franchise records for the Rams including: net punt yards (31,294), yards per punt (46.70) and punts inside the 20 (300).
- In Week Two against the Giants, Hekker placed four of his five punts inside the 20 yard-line. The four punts resulted in starting field positions for the Giants of their own 11, 15, 10 and 9 yard-lines. Hekker (304) needs just two more punts inside the 20 this season to pass Mike Scifres for 10th all-time in NFL history.





44 HANSEN

LIFE-LONG PANTHER

- Longsnapper JJ Jansen is the longest tenured Panther on the team and needs just 11 more games played to surpass John Kasay (221) has the most all-time in franchise history.
- In 2008, Jansen signed with the Green Bay Packers as an undrafted free agent and was later acquired by the Carolina Panthers in 2009 for a conditional pick in the 2011 Draft.
- A cornerstone on special teams for the Panthers, Jansen has played in every game dating back to 2009 during his 14 year career as a Panther.
- Jansen was named to the Pro Bowl in 2013 after being successful on all 139 snaps. He contributed in helping kicker Graham Gano convert 24 of 27 field goal attempts, including a franchise-record six made field goals of 50 yards or more.

GAMES PLAYED AS A PANTHER

1 - John Kasay, K	221
2 - JJ Jansen, LS	211
3 - Steve Smith, WR	182
4 - Thomas Davis, LB	176
5 - Jordan Gross, OT	167

PANTHERS COORDINATORS



BEN MOADOO

OFFENSIVE COORDINATOR

On January 24, 2022, Carolina agreed to terms with Ben McAdoo to become their next offensive coordinator.

McAdoo comes to the Panthers with 15 years of experience in the NFL including a stint as the head coach of the New York Giants for two seasons (2016-17). Hired in 2016 as the Giants head coach, McAdoo led the team to an 11-5 record and a berth in the playoffs. It was New York's best regular season record since 2008 and best home record (7-1) in MetLife stadium history.

Initially hired as the Giants offensive coordinator in 2014, the unit improved from 28th to 10th in the NFL in offense in his first season

as Eli Manning produced a career-high 63.1 completion percentage and threw for 30 touchdown passes, the second highest total of his career. The Giants offense ranked eighth in the NFL in 2015.

McAdoo has spent his coaching career on the offensive side of the ball, coaching Super Bowl-winning quarterbacks Aaron Rodgers in addition to Manning.

He also made stops in New Orleans (2004), San Francisco (2005), Green Bay (2006-14), Jacksonsville (2020) and most recently served as a consultant for the Dallas Cowboys during the 2021 season.



PHIL SNOW DEFENSIVE COORDINATOR

In 2021, Carolina's defense ranked second in the league in yards allowed per game (305.9) after being ranked 18th (360.1) in the previous season. It was the least amount of yards per game given up by a Panther defense since 2013 when the defensive unit also ranked second league-wide (301.3).

The 2021 Panthers were the first team since 2016 to finish the season without allowing a touchdown on the opponents' first drive of any game. In addition, two Panthers defenders earned Pro Bowl honors as defensive end Brian Burns earned his first Pro Bowl selection and cornerback Stephon Gilmore was named to the squad for the fifth time in his career.



Safety/linebacker Jeremy Chinn followed up his stellar rookie season with a team-leading 106 tackles to become the third player in team history to collect 100 or more tackles in each of their first two seasons. Linebacker Haason Reddick became the 9th player in team history to record 10.0 or more sacks in a season with a team-leading 11.0. Despite missing three games due to injury, Shaq Thompson finished the season ranked second on the team in tackles with 104, despite missing 3 games due to injury.

PANTHERS IN THE COMMUNITY

CAROLINA PANTHERS ENCOURAGEMENT RALLY

The Carolina Panthers, The David and Nicole Tepper Foundation, Carolina Panthers Charities, Bank of America, and the John M. Belk Endowment teamed up this August to provide 25,000 backpacks full of school supplies to high-needs school districts in North and South Carolina. The high-energy pep rally took place at Hickory Grove Elementary School in Charlotte where over 450 elementary students came to celebrate the start of a new academic year. This distribution program provided five school districts with 5,000 backpacks Classroom Central helped in organization of the multi school distribution.





CMS GIRLS FLAG FOOTBALL CHAMPIONSHIP

It was the inaugural season for the CMS Girls Flag Football League in Charlotte this Spring. In August, Bank of America stadium hosted 20 CMS teams to compete in becoming the champions of this first ever league. While the girls of Chambers High School took the title, all of the teams were winners in the end. All of the teams got to be a part of history and helped in promoting girls sports within the Charlotte community.





CHALLENGER FLAG FOOTBALL LEAGUE

With 10 leagues across the Carolinas, the Panthers kicked off their 17th season of their Challenger Flag Football League in September. Multiple Panther players showed up for the kick-off event, including tight end Tommy Tremble, wide receiver Shi Smith, and All-Pro punter Johnny Hekker. The league provides children and young adults of varying abilities with an opportunity to play organized flag football.



BANK OF AMERICA STADIUM



Located in the heart of uptown Charlotte, N.C., Bank of America Stadium is the premier destination for sports and entertainment in the Carolinas.

Opened in 1996, the stadium was once the home to just 10 professional football games per year. Now, the stadium will host nearly 40 events in 2022. It is home to the NFL's Carolina Panthers and Charlotte's new Major League Soccer team, Charlotte FC. The stadium welcomes additional fans every year for many other exciting events, including the ACC Football Championship, college football kickoff and bowl games, international soccer matches, and concerts.

With the addition of the new sports and live entertainment options, since David Tepper's purchase of the Panthers and Bank of America Stadium in 2018, the stadium has served as a primary driver for an increase in visits to Uptown Charlotte. In a six-day period in mid July 2022 (July 15-July 20) between two Garth Brooks concerts and the Charlotte FC/Chelsea FC match, Bank of America Stadium hosted more than 135,000 people in uptown.

The stadium has undergone extensive renovations over its lifetime. Most recently a privately-financed \$50 million project by Tepper Sports & Entertainment, completed in March 2022, that included the addition of a 211-foot-wide single LED screen along the stadium's Mint Street facade, an improved Lowe's East Gate leading to an upgraded main concourse with bars featuring 360-degree LED video boards, The Vault – a new premium club space, including field-level seating for events – soccer-specific locker rooms and a central player tunnel for Charlotte FC.

In addition to being a top sports and entertainment venue, Bank of America Stadium is a community asset. The stadium served as an early voting site in 2020, hosting nearly 13,000 voters during two weeks in October. At the beginning of 2021, the stadium served as a mass vaccination site. In the first mass vaccination event at the stadium in late January that year, more than 20,000 vaccines were administered.





BIG NIGHTS IN CHARLOTTE

Bank of America Stadium has served as a primary driver for an increase in visits to Uptown Charlotte.

According to insights from Charlotte Center City Partners:

- •Saturday, July 16, 2022 Garth Brooks Concert: There were approximately 215,000 visits to Uptown, which was the highest number of visitors for Uptown for any day this year (thus far).
 - Wednesday, July 20, 2022 Chelsea FC/Charlotte FC match: There were approximately 176,000 visits to Uptown, which
 ranked third for the number of visitors to Uptown for a weekday this year (thus far).
- Prior to the start of the NFL season, all of the top five events for visits to Uptown Charlotte this year correspond with events at Bank of America Stadium.

TOP FIVE EVENTS FOR UPTOWN CHARLOTTE VISITS IN 2022

- •#1: July 16 Garth Brooks Concert (~ 215,000)
- •#2: April 30 Kenny Chesney Concert (~ 207.000)
- #3: March 5 Charlotte FC Inaugural Match (~ 204,000)
 #4: June 28 Def Leppard, Mötley Crüe, Poison and Joan Jett Concert (~ 191,000)
- •#5: July 15 Garth Brooks Concert (~ 185,000)

UNOFFICIAL DEPTH CHART

		(As of September 20, 2022) OFFENSE	
WR	2 DJ Moore	17 Rashard Higgins	15 Laviska Shenault Jr.
LT	79 Ikem Ekwonu	70 Brady Christensen	
LG	70 Brady Christensen	73 Michael Jordan	
C	60 Pat Elflein	56 Bradley Bozeman	
RG	63 Austin Corbett	64 Cade Mays	
RT	72 Taylor Moton	75 Cameron Erving	
TE	82 Tommy Tremble	84 Stephen Sullivan	
TE	80 Ian Thomas	45 Giovanni Ricci	
WR	3 Robbie Anderson	12 Shi Smith	88 Terrace Marshall Jr.
RB	22 Christian McCaffrey	33 D'Onta Foreman	30 Chuba Hubbard
QB	6 Baker Mayfield	11 PJ Walker	oo onasa nassara
	o Daner maynera		
DE	53 Brian Burns	DEFENSE 98 Marquis Haynes Sr.	90 Amaré Barno
DT	95 Derrick Brown	71 Phil Hoskins	Nillare Barrio
DT	99 Matt Ioannidis	93 Bravvion Roy	78 Marguan McCall
DE	97 Yetur Gross-Matos	94 Henry Anderson	narquan medan
SAM	o, iotal alogo matos	55 Cory Littleton	
MIKE	• •	JJ Goly Littleton	
WILL		40 Brandon Smith	
CB	26 Donte Jackson	24 CJ Henderson	
CB	8 Jaycee Horn	23 Stantley Thomas-Oliver	28 Keith Taylor Jr.
FS	21 Jeremy Chinn	34 Sean Chandler	20 North Taylor 31.
SS	25 Xavier Woods	38 Myles Hartsfield	42 Sam Franklin Jr.
33	23 Maviel Woods	•	42 Salii Halikiiii Ji.
KR	30 Chuba Hubbard	SPECIALISTS 12 Shi Smith	
rr PR	12 Shi Smith	12 3111 31111111	
LS	44 JJ Jansen		
H	10 Johnny Hekker		
n P	10 Johnny Hekker		
K	4 Eddy Piñeiro		
	4 Luuyi iliciiu		
Auctio	n Corbett	PRONUNCIATION GUIDE core-BIT Frankie Luvu	L00-voo
lkem	Ekwonu E-ke	m eck-WAHN-on Taylor Moton	MOAT-ton
D'Ont	lfleina Foreman	eff-LINE Eddy Piñeiro dee-AHN-tay Bravvion Roy	pin-YERO BRAY-vee-on
Yetur	Gross-Matosuis Haynes Sr	YEE-tore Laviska Shenault Ji	r luh-VISK-uh shuh-nault SHY
Chub	a Hubɓard	CHEW-ba Stephen Sullivan	stuh-FAHN
watt	loannidis	eye-an-INYE-dis Xavier Woods	ECK-zay-vee-er

ALPHABETICAL ROSTER

NO.	NAME	POS	HT	WT	DOB	EXP	COLLEGE	HOMETOWN	HOW ACQ	GP	GS	DNP	IA
94	Anderson, Henry	DE			8/3/1991	8	Stanford	Atlanta, Ga.	FA-22	2	0	0	0
3	Anderson, Robbie	WR			5/9/1993	7	Temple	Fort Lauderdale, Fla.	UFA-20 NYJ	2	2	0	0
90	Barno, Amaré	DE			4/26/1999	R	Virginia Tech	Blythewood, S.C.	D6a-22	0	0	0	0
56 95	Bozeman, Bradley	C/G			11/24/1994	5 3	Alabama	Roanoke, Ala.	UFA-22 BAL	2	0	0	0
53	Brown, Derrick Burns, Brian	DT DE			4/15/1998 4/23/1998	4	Auburn Florida State	Buford, Ga. Fort Lauderdale, Fla.	D1-20 D1-19	2	2	0	0
34	Chandler, Sean	S			4/27/1996	5	Temple	Camden, N.J.	FA-20	2	0	0	0
21	Chinn, Jeremy	S			2/26/1998	3	Southern Illinois	Fishers, Ind.	D2b-20	2	2	Ö	0
70	Christensen, Brady	Ť			9/27/1996	2	BYU	Bountiful, Utah	D3a-21	2	2	Ö	0
63	Corbett, Austin	G	6-4	305	9/5/1995	5	Nevada	Sparks, Nev.	UFA-22 LAR	2	2	0	0
79	Ekwonu, Ikem	T			10/31/2000	R	North Carolina State	Charlotte, N.C.	D1-22	2		0	0
60	Elflein, Pat	C/G			7/6/1994	6	Ohio State	Pickerington, OH	FA-21	2	2	0	0
75	Erving, Cameron	T	6-5	315	8/23/1992	8	Florida State	Moultrie, Ga.	FA-21	1	0	1	0
33	Foreman, D'Onta	RB			4/24/1996	5	Texas	Texas City, Texas	UFA-22 TEN	2	0	0	0
42	Franklin Jr., Sam	S DE			2/2/1996	3	Temple	Crystal River, Fla.	FA-20	2	0	0	0
97 38	Gross-Matos, Yetur Hartsfield, Myles				2/26/1998 8/5/1997	3	Penn State Mississippi	Spotsylvania, Va. Sayreville, N.J.	D2a-20 FA-20	2	2	0	0
98	Haynes Sr., Marquis	DE			12/16/1993	5	Mississippi	Jacksonville, Fla.	D4b-18	2	0	0	0
10	Hekker, Johnny	P			2/8/1990	11	Oregon State	Bothell, Wash	UFA-22 LAR	2	0	0	0
24	Henderson, CJ	ĊB			9/30/1998	3	Florida	Miami, Fla.	TR-21 JAX	2	Ö	ő	Ö
17	Higgins, Rashard	WR			10/7/1994	7	Colorado State	Dallas, Texas	UFA-22 CLE	0	0	2	0
8	Horn, Jaycee	CB			11/26/1999	2	South Carolina	Alpharetta, Ga.	D1-21	2	2	0	0
71	Hoskins, Phil	DT			1/2/1997	2	Kentucky	Toledo, Ohio	D7-21	1	0	0	1
30	Hubbard, Chuba	RB			6/11/1999	2	Oklahoma State	Alberta, Canada	D4-21	2	0	0	0
99	loannidis, Matt				1/11/1994	7	Temple	Flemington, N.J.	FA-22 WAS	2	2	0	0
26	Jackson, Donte				11/8/1995	5	Louisiana State	Metairie, La.	D2-18	2	2	0	0
44	Jansen, JJ	LS			1/20/1986	15 4	Notre Dame	Phoenix, Ariz.	TR-09 GB	2	0	0	0
73 55	Jordan, Michael	G LB			1/25/1998 11/18/1993	7	Ohio State	Canton, Mich. Spring Valley, Calif.	WV-21 CIN FA-22 LV	2	0	0	0
49	Littleton, Cory Luvu, Frankie	LB			9/19/1996		Washington Washington State	Tafuna, American Samoa	FA-22 LV FA-21	2	2	0	0
88	Marshall Jr., Terrace	WR			6/9/2000	5 2	Louisiana State	Bossier City, La.	D2-21	1	Ó	1	0
6	Mayfield, Baker				4/14/1995	5	Oklahoma	Austin, Texas	TR-22 CLE	2	2	Ô	0
64	Mays, Cade	G			4/26/1999	Ř	Tennessee	Knoxville, Tenn	D6b-22	0	0	Ō	2
22	McCaffrey, Christian				6/7/1996	6	Stanford	Highlands Ranch, Colo.	D1-17	2	2	0	0
78	McCall, Marquan	DT			3/26/1999	R	Kentucky	Detroit, Mich.	FA-22	1	0	0	1
2	Moore, DJ	WR			4/14/1997	5	Maryland	Philadelphia, Pa.	D1-18	2	2	0	0
72	Moton, Taylor	Ţ	6-5	325	8/14/1994	6	Western Michigan	Okemos, Mich.	D2b-17	2	2	0	0
4	Piñeiro, Eddy	K			9/13/1995	4	Florida	Miami, FL	FA-22	2 2 2	0	0	0
45	Ricci, Giovanni	TE DT			10/16/1996	2	Western Michigan Baylor	Loveland, Ohio	FA-20 D6-20	2	0	0	0
93 15	Roy, Bravvion Shenault Jr., Laviska	WR			10/18/1996 10/5/1998	3	Colorado	Spring, Texas DeSoto, Texas	TR-22 JAX	0	0	0	2
40	Smith, Brandon	LB			4/12/2001	R	Penn State	Louisa, Va.	D4-22	1	0	0	1
12	Smith, Shi	WR			10/26/1998	2	South Carolina	Union, S.C.	D6b-21	2	2	Ö	0
84	Sullivan, Stephen	TE			11/28/1996	ī	Louisiana State	Donaldsonville, La.	FA-20	ī	ō	Ŏ	1
28	Taylor Jr., Keith	CB			5/3/1999	2	Washington	Long Beach, Calif.	D5b-21	2	0	0	0
80	Thomas, lan	TE			6/6/1996	5	Indiana	Baltimore, Md.	D4a-18	2	2	0	0
23	Thomas-Oliver, Stantley					3	Florida International	Punta Gorda, Fla.	D7-20	2	0	0	0
7	Thompson, Shaq				4/21/1994	8	Washington	Sacramento, Calif.	D1-15	2	2	0	0
82	Tremble, Tommy				6/2/2000	2	Notre Dame	Peachtree Corners, Ga.	D3b-21	2	0	0	0
11	Walker, PJ				2/26/1995	3	Temple Minnesota	Elizabeth, N.J.	FA-20	0 2	0	2	0
57 25	Wilson, Damien Woods, Xavier		5_11	240	5/28/1993 7/26/1995	6	Louisiana Tech	Gloster, Miss. West Monroe, La.	FA-22 JAX UFA-22 MIN	2	1 2	0	0
23	Woods, Navici	3	J-11	. 200	1120/1333	U	Louisiana reen	West Monroe, La.	OI A-ZZ WIIIV			U	U
Injured	Reserve (5)						•						
9	Corral, Matt	QB	6-2	205	1/31/1999	R	Mississippi	Ventura, Calif	D3-22	0	0	0	0
14	Darnold, Sam		6-3	225	6/5/1997	5	Southern California	Capistrano Beach, CA	TR-21 NYJ	0	0	0	0
5	Gonzalez, Zane	K			5/7/1995	6	Arizona State	Deer Park, Texas	FA-21	0	0	0	0
18	Roberts, Andre				1/9/1988	13	The Citadel	Columbia, S.C.	FA-22 LAC	1	0	0	0
50	Stanford, Julian	LB	6-1	230	9/2/1990	9	Wagner	Bloomfield, CT	FA-21	0	0	0	0
	0 1(40)												
	ce Squad (16)	-		055	4 /02 /1 000		North Delete Otel	December 100	FA 00	0	0	0	0
87 27	Babicz, Josh	TE FS			4/23/1999 7/18/1997	R 4	North Dakota State Utah	Barrington, III.	FA-22 FA-22	0	0	0	0
21 77	Blair, Marquise Brown, Deonte	G			1/15/1998	2	Alabama	Wooster, Ohio Decatur, Ala.	D6a-21	0	0	0	0
31	Burris, Juston	S			8/4/1993	7	North Carolina State	Raleigh, N.C.	UFA-20 CLE	0	0	0	0
16	Eason, Jacob	QB			11/17/1997	3	Washington	Lake Stevens, Wash.	FA-22	0	0	0	0
36	Harper, Madre	CB			10/13/1997	2	Southern Illinois	Arlington, Texas	FA-21	Ö	Ö	ő	ő
32	Hayes, Tae	CB			8/19/1997	2	Appalachian State	Decatur, Ala.	FA-21	Ō	Ō	Ō	Ō
96	Larkin, Austin	DE			4/6/1995	2	Purdue	San Ramon, Calif.	FA-20	0	0	0	0
37	Lovett, John	RB	6-0	210	8/28/1999	R	Penn State	Burlington City, N.J.	FA-22	0	0	0	0
46	Mosby, Arron	LB	6-2	245	4/13/1999	R	Fresno State	Sanger, Calif.	FA-22	1	0	0	1
54	Nixon, Daviyon	DT			12/13/1998	2	lowa	Kenosha, Wisc.	D5a-21	0	0	0	0
81	Saunders, C.J.				9/15/1996	1	Ohio State	Dublin, Ohio	FA-21	0	0	0	0
68	Tecklenburg, Sam	C			1/31/1997	2	Baylor	Plano, Texas	FA-20	0	0	0	0
86 85	Thompson, Colin	TE			12/15/1993 3/27/1997	3	Temple Colorado State	Doylestown, Pa.	FA-20	0	0	0	0
83	Williams, Preston				8/13/1998	4 R	Utah State	Lovejoy, Ga. Sterling Iltah	FA-22 FA-22	0	0	0	0
00	Wright, Derek	WIL	U-1	133	0/13/1330	IV	otali statë	Sterling, Utah	1 M-77	U	U	U	U

NUMERICAL ROSTER

NO.	NAME	POS	HT	WT	DOB	EXP	COLLEGE	HOMETOWN	HOW ACQ	GP	GS	DNP	IA
2	Moore, DJ	WR			4/14/1997	5	Maryland	Philadelphia, Pa.	D1-18	2	2	0	0
3	Anderson, Robbie				5/9/1993	7	Temple	Fort Lauderdale, Fla.	UFA-20 NYJ	2	2	0	0
4 6	Piñeiro, Eddy Mayfield, Baker	K QB			9/13/1995 4/14/1995	4 5	Florida Oklahoma	Miami, FL Austin, Texas	FA-22 TR-22 CLE	2	2	0	0
7	Thompson, Shaq	LB			4/21/1994	8	Washington	Sacramento, Calif.	D1-15	2	2	0	0
8	Horn, Jaycee	CB			11/26/1999	2	South Carolina	Alpharetta, Ga.	D1-13 D1-21	2	2	Ö	0
10	Hekker, Johnny	P			2/8/1990	11	Oregon State	Bothell, Wash	UFA-22 LAR	2	ō	Ō	0
11	Walker, PJ	QB	5-11	210	2/26/1995	3	Temple	Elizabeth, N.J.	FA-20	0	0	2	0
12	Smith, Shi				10/26/1998	2	South Carolina	Union, S.C.	D6b-21	2	2	0	0
15	Shenault Jr., Laviska		6-1	220	10/5/1998	3	Colorado	DeSoto, Texas	TR-22 JAX	0	0	0	2
17 21	Higgins, Rashard Chinn, Jeremy	WR S			10/7/1994 2/26/1998	7	Colorado State Southern Illinois	Dallas, Texas Fishers, Ind.	UFA-22 CLE D2b-20	0	0	2	0
22	McCaffrey, Christian				6/7/1996	6	Stanford	Highlands Ranch, Colo.	D20-20 D1-17	2	2	0	0
23	Thomas-Oliver, Stantley				6/4/1998	3	Florida International	Punta Gorda, Fla.	D7-20	2	Õ	Ö	0
24	Henderson, CJ				9/30/1998	3	Florida	Miami, Fla.	TR-21 JAX	2	Ō	Ō	Ō
25	Woods, Xavier				7/26/1995	6	Louisiana Tech	West Monroe, La.	UFA-22 MIN	2	2	0	0
26	Jackson, Donte				11/8/1995	5	Louisiana State	Metairie, La.	D2-18	2	2	0	0
28 30	Taylor Jr., Keith				5/3/1999	2	Washington	Long Beach, Calif.	D5b-21	2	0	0	0
33	Hubbard, Chuba Foreman, D'Onta	RB RB			6/11/1999 4/24/1996	5	Oklahoma State Texas	Alberta, Canada Texas City, Texas	D4-21 UFA-22 TEN	2	0	0	0
34	Chandler, Sean	S			4/27/1996	5	Temple	Camden, N.J.	FA-20	2	0	0	0
38	Hartsfield, Myles				8/5/1997	3	Mississippi	Sayreville, N.J.	FA-20	2	1	Ö	0
40	Smith, Brandon	LB	6-3	240	4/12/2001	R	Penn State	Louisa, Va.	D4-22	1	0	0	1
42	Franklin Jr., Sam	S			2/2/1996	3	Temple	Crystal River, Fla.	FA-20	2	0	0	0
44	Jansen, JJ	LS			1/20/1986	15	Notre Dame	Phoenix, Ariz.	TR-09 GB	2	0	0	0
45	Ricci, Giovanni	TE			10/16/1996	2	Western Michigan	Loveland, Ohio	FA-20	2	0	0	0
49 53	Luvu, Frankie	LB DE			9/19/1996 4/23/1998	5 4	Washington State	Tafuna, American Samoa	FA-21 D1-19	2	2	0 0	0
55	Burns, Brian Littleton, Cory	LB			11/18/1993	7	Florida State Washington	Fort Lauderdale, Fla. Spring Valley, Calif.	FA-22 LV	2	0	0	0
56	Bozeman, Bradley	C/G			11/24/1994	5	Alabama	Roanoke, Ala.	UFA-22 BAL		Ö	Ö	Ö
57	Wilson, Damien	LB			5/28/1993	8	Minnesota	Gloster, Miss.	FA-22 JAX	2	1	0	0
60	Elflein, Pat				7/6/1994	6	Ohio State	Pickerington, OH	FA-21	2	2	0	0
63	Corbett, Austin	G			9/5/1995	5	Nevada	Sparks, Nev.	UFA-22 LAR	2	2	0	0
64	Mays, Cade	G			4/26/1999	R	Tennessee	Knoxville, Tenn	D6b-22	0	0	0	2
70 71	Christensen, Brady Hoskins, Phil	T DT			9/27/1996 1/2/1997	2	BYU	Bountiful, Utah Toledo, Ohio	D3a-21 D7-21	2	2	0	1
72	Moton, Taylor	T			8/14/1994	6	Kentucky Western Michigan	Okemos, Mich.	D2b-17	2	2	0	0
73	Jordan, Michael	Ġ			1/25/1998	4	Ohio State	Canton, Mich.	WV-21 CIN	2	Õ	Ö	0
75	Erving, Cameron	T	6-5	315	8/23/1992	8	Florida State	Moultrie, Ga.	FA-21	1	0	1	0
78	McCall, Marquan	DT			3/26/1999	R	Kentucky	Detroit, Mich.	FA-22	1	0	0	1
79	Ekwonu, Ikem	T			10/31/2000	R	North Carolina State	Charlotte, N.C.	D1-22	2	2	0	0
80 82	Thomas, lan	TE			6/6/1996	5 2	Indiana	Baltimore, Md.	D4a-18 D3b-21	2	2	0	0
84	Tremble, Tommy Sullivan, Stephen	TE TE			6/2/2000 11/28/1996	1	Notre Dame Louisiana State	Peachtree Corners, Ga. Donaldsonville, La.	FA-20	1	0	0	1
88	Marshall Jr., Terrace	WR			6/9/2000	2	Louisiana State	Bossier City, La.	D2-21	i	0	i	Ô
90	Barno, Amaré	DE			4/26/1999	R	Virginia Tech	Blythewood, S.C.	D6a-22	0	Ō	0	0
93	Roy, Bravvion	DT			10/18/1996	3	Baylor	Spring, Texas	D6-20	2	0	0	0
94	Anderson, Henry	DE			8/3/1991	8	Stanford	Atlanta, Ga.	FA-22	2	0	0	0
95	Brown, Derrick	DT			4/15/1998	3	Auburn	Buford, Ga.	D1-20	2	2	0	0
97 98	Gross-Matos, Yetur Haynes Sr., Marquis	DE DE			2/26/1998 12/16/1993	3 5	Penn State Mississippi	Spotsylvania, Va. Jacksonville, Fla.	D2a-20 D4b-18	2	2	0	0
99	loannidis, Matt	DT			1/11/1994	7	Temple	Flemington, N.J.	FA-22 WAS	2	2	0	0
	rounnaio, mate	٥.		000	1,11,100	•		riomington, rus.		-	-	•	٠
Injured	l Reserve (5)												
5	Gonzalez, Zane	K			5/7/1995	6	Arizona State	Deer Park, Texas	FA-21	0	0	0	0
9	Corral, Matt				1/31/1999	R	Mississippi	Ventura, Calif	D3-22	0	0	0	0
14 18	Darnold, Sam Roberts, Andre				6/5/1997 1/9/1988	5 13	Southern California The Citadel	Capistrano Beach, CA Columbia, S.C.	TR-21 NYJ FA-22 LAC	0 1	0	0	0
50	Stanford, Julian				9/2/1990	9	Wagner	Bloomfield, CT	FA-22 LAG FA-21	0	0	0	0
30	Stalliolu, Juliali	LD	0-1	230	3/2/1330	J	wagiici	biodifficia, G1	TA-21	U	U	U	U
Practio	ce Squad (16)						•						
16	Eason, Jacob				11/17/1997		Washington	Lake Stevens, Wash.	FA-22	0	0	0	0
27	Blair, Marquise	FS			7/18/1997	4	Utah	Wooster, Ohio	FA-22	0	0	0	0
31 32	Burris, Juston Hayes, Tae	S CB			8/4/1993 8/19/1997	7 2	North Carolina State Appalachian State	Raleigh, N.C. Decatur, Ala.	UFA-20 CLE FA-21	0	0	0	0
36	Harper, Madre	CB			10/13/1997	2	Southern Illinois	Arlington, Texas	FA-21	0	0	0	0
37	Lovett, John	RB			8/28/1999	R	Penn State	Burlington City, N.J.	FA-22	Ö	Ö	Ö	Ö
46	Mosby, Arron	LB			4/13/1999	R	Fresno State	Sanger, Calif.	FA-22	1	0	0	1
54	Nixon, Daviyon	DT			12/13/1998	2	lowa	Kenosha, Wisc.	D5a-21	0	0	0	0
68	Tecklenburg, Sam	С			1/31/1997	2	Baylor	Plano, Texas	FA-20	0	0	0	0
77	Brown, Deonte	G			1/15/1998	2	Alabama	Decatur, Ala.	D6a-21	0	0	0	0
81 83	Saunders, C.J. Wright, Derek	WR			9/15/1996 8/13/1998	1 R	Ohio State Utah State	Dublin, Ohio Sterling, Utah	FA-21 FA-22	0	0	0	0
85	Williams, Preston	WR			3/27/1997	κ 4	Colorado State	Lovejoy, Ga.	FA-22 FA-22	0	0	0	0
86	Thompson, Colin	TE			12/15/1993	3	Temple	Doylestown, Pa.	FA-20	0	0	Ö	0
87	Babicz, Josh	TE	6-6	255	4/23/1999	R	North Dakota State	Barrington, III.	FA-22	0	0	0	0
96	Larkin, Austin	DE	6-3	265	4/6/1995	2	Purdue	San Ramon, Calif.	FA-20	0	0	0	0

POSITIONAL ROSTER

NO.	NAME	POS.	HT.	WT.	AGE	EXP. COLLEGE	HOMETOWN	HOW ACQ.
					OHARTER	BACKS (5)		
6	Mayfield, Baker	QB	6-1	215	27		Austin, Texas	TR-22 CLE
9	Corral, Matt (IR)	QB QB	6-2	205 210	27 23 27	R Mississippi	Ventura, Calif	D3-22
11 14	Walker, PJ Darnold, Sam (IR)	QB	5-11 6-3	225	25	3 Temple 5 Southern California	Elizabeth, N.J. Capistrano Beach, CA	FA-20 TR-21 NYJ
16	Eason, Jacob (PS)	QB	6-6	230	24	3 Washington	Lake Stevens, Wash.	FA-22
						BACKS (4)		
22 30	McCaffrey, Christian Hubbard, Chuba	RB RB	5-11 6-1	205 210	26 23	6 Stanford 2 Oklahoma State	Highlands Ranch, Colo. Alberta, Canada	D1-17 D4-21
33	Foreman, D'Onta	RB	6-0	235	26	5 Texas	Texas City, Texas	UFA-22 TEN
37	Lovett, John (PS)	RB	6-0	210	23	R Penn State	Burlington City, N.J.	FA-22
		MD		010	WIDE REC	EIVERS (10)		24.40
2	Moore, DJ Anderson, Robbie	WR WR	6-0 6-3	210 190	25 29 23	5 Maryland 7 Temple 2 South Carolina 3 Colorado 7 Colorado State	Philadelphia, Pa. Fort Lauderdale, Fla.	D1-18 UFA-20 NYJ
12	Smith, Shi	WR	5-10	190	23	2 South Carolina	Union, S.C.	D6b-21
15 17	Shenault Jr., Laviska Higgins, Rashard	WR WR	6-1 6-1	220 198	23 27	3 Colorado 7 Colorado State	DeSoto, Texas Dallas, Texas	TR-22 JAX UFA-22 CLE
18	Roberts, Andre (IR)	WR	5-11	195	34	13 The Citadel	Columbia, S.C.	FA-22 LAC
81 83	Saunders, C.J. (PS) Wright, Derek (PS)	WR WR	5-10 6-1	190 195	26 24	1 Ohio State R Utah State	Dublin, Ohio Sterling, Utah	FA-21 FA-22
85	Williams, Preston (PS)	WR	6-5	220	25	4 Colorado State	Lovejoy, Ga.	FA-22
88	Marshall Jr., Terrace	WR	6-2	200	22		Bossier City, La.	D2-21
					TIGHT			
45 80	Ricci, Giovanni Thomas, Ian	TE TE	6-3 6-4	240 260	25 26	2 Western Michigan 5 Indiana	Loveland, Ohio Baltimore, Md.	FA-20 D4a-18
82	Tremble, Tommy	TE	6-4	250	22	2 Notre Dame	Peachtree Corners, Ga.	D3b-21
84 86	Sullivan, Stephen	TE TE	6-5 6-4	245 255	25 28	1 Louisiana State 3 Temple	Donaldsonville, La. Doylestown, Pa.	FA-20 FA-20
87	Thompson, Colin (PS) Babicz, Josh (PS)	TE	6-6	255	23	R North Dakota State	Barrington, III.	FA-20 FA-22
					OFFENSIV	E LINE (11)		
56	Bozeman, Bradley	C/G	6-5	325	27 28	5 Alabama	Roanoke, Ala.	UFA-22 BAL
60 63	Elflein, Pat Corbett. Austin	C/G G	6-3 6-4	305 305	28 27	6 Ohio State 5 Nevada	Pickerington, OH Snarks, Nev	FA-21 UFA-22 LAR
64	Mays, Cade	G	6-6	325	23	R Tennessee	Knoxville, Tenn	D6b-22
68 70	Tecklenburg, Sam (PS) Christensen, Brady	C T	6-4 6-6	310 300	25 25	2 Baylor 2 BYU	Plano, Texas Bountiful, Utah	FA-20 D3a-21
72	Moton, Taylor	T	6-5	325	28	6 Western Michigan	Okemos, Mich.	D2b-17
73	Jordan, Michael	G T	6-6 6-5	315 315	24 30	4 Ohio State 8 Florida State	Canton, Mich.	WV-21 CIN
75 77	Erving, Cameron Brown, Deonte (PS)	Ġ	6-4	335	24	2 Alabama	Moultrie, Ga. Decatur, Ala.	FA-21 D6a-21
79	Ekwonu, Ikem	T	6-4	320	21	R North Carolina State	Charlotte, N.C.	D1-22
	71	I D		220	LINEBAC	KERS (7)		21.45
7	Thompson, Shaq Smith, Brandon	LB LB	6-0 6-3	230 240	28	8 Washington	Sacramento, Calif.	D1-15 D4-22
7 40 46	Smith, Brandon Mosby, Arron (PS)	LB LB	6-3 6-2	240 245	28 21 23	8 Washington R Penn State R Fresno State	Louisa, Va. Sanger, Calif.	D4-22 FA-22
7 40 46 49	Smith, Brandon Mosby, Arron (PS) Luvu, Frankie	LB LB LB	6-3 6-2 6-3	240 245 235	28 21 23 26	8 Washington R Penn State R Fresno State 5 Washington State	Louisa, Va. Sanger, Calif. Tafuna, American Samoa	D4-22 FA-22 FA-21
7 40 46 49 50 55	Smith, Brandon Mosby, Arron (PS) Luvu, Frankie Stanford, Julian (IR) Littleton, Cory	LB LB LB LB	6-3 6-2 6-3 6-1 6-3	240 245 235 230 225	28 21 23 26 32 28	8 Washington R Penn State R Fresno State 5 Washington State 9 Wagner 7 Washington	Louisa, Va. Sanger, Calif. Tafuna, American Samoa Bloomfield, CT Soring Vallev. Calif.	D4-22 FA-22 FA-21 FA-21 FA-22 LV
7 40 46 49 50	Smith, Brandon Mosby, Arron (PS) Luvu, Frankie Stanford, Julian (IR)	LB LB LB LB	6-3 6-2 6-3 6-1	240 245 235 230 225 245	28 21 23 26 32 28 29	8 Washington R Penn State R Fresno State 5 Washington State 9 Wagner 7 Washington 8 Minnesota	Louisa, Va. Sanger, Calif. Tafuna, American Samoa Bloomfield, CT	D4-22 FA-22 FA-21 FA-21
7 40 46 49 50 55	Smith, Brandon Mosby, Arron (PS) Luvu, Frankie Stanford, Julian (IR) Littleton, Cory Wilson, Damien	LB LB LB LB LB	6-3 6-2 6-3 6-1 6-3 6-1	240 245 235 230 225 245	28 21 23 26 32 28 29	8 Washington R Penn State Fresno State 5 Washington State 9 Wagner 7 Washington 8 Minnesota BACKS (14)	Louisa, Va. Sanger, Calif. Tafuna, American Samoa Bloomfield, CT Spring Valley, Calif. Gloster, Miss.	D4-22 FA-22 FA-21 FA-21 FA-22 LV FA-22 JAX
7 40 46 49 50 55	Smith, Brandon Mosby, Arron (PS) Luvu, Frankie Stanford, Julian (IR) Littleton, Cory	LB LB LB LB LB CB	6-3 6-2 6-3 6-1 6-3 6-1 6-1 6-3	240 245 235 230 225 245 200 220	28 21 23 26 32 28 29 DEFENSIVE 22	8 Washington R Penn State Fresno State 5 Washington State 9 Wagner 7 Washington 8 Minnesota BACKS (14) 2 South Carolina 3 Southern Illinois	Louisa, Va. Sanger, Calif. Tafuna, American Samoa Bloomfield, CT Soring Vallev. Calif.	D4-22 FA-22 FA-21 FA-21 FA-22 LV
7 40 46 49 50 55 57 8 21 23	Smith, Brandon Mosby, Arron (PS) Luvu, Frankie Stanford, Julian (IR) Littleton, Cory Wilson, Damien Horn, Jaycee Chinn, Jeremy Thomas-Oliver, Stantley	LB LB LB LB LB CB CB	6-3 6-2 6-3 6-1 6-3 6-1 6-3 6-0	240 245 235 230 225 245 200 220 190	28 21 23 26 32 28 29 DEFENSIVE 22 24	8 Washington Penn State R Fresno State 5 Washington State 9 Wagner 7 Washington 8 Minnesota BACKS (14) 2 South Carolina 3 Southern Illinois 3 Florida International	Louisa, Va. Sanger, Calif. Tafuna, American Samoa Bloomfield, CT Spring Yalley, Calif. Gloster, Miss. Alpharetta, Ga. Fishers, Ind. Punta Gorda, Fla.	04-22 FA-22 FA-21 FA-21 FA-22 LV FA-22 JAX 01-21 02b-20 07-20
7 40 46 49 50 55 57 8 21 23 24	Smith, Brandon Mosby, Arron (PS) Luvu, Frankie Stanford, Julian (IR) Littleton, Cory Wilson, Damien Horn, Jaycee Chinn, Jeremy Thomas-Oliver, Stantley Henderson, CJ	LB LB LB LB CB CB	6-3 6-2 6-3 6-1 6-3 6-1 6-3 6-0 6-1	240 245 235 230 225 245 200 220 190 205	28 21 23 26 32 28 29 DEFENSIVE 22 24 24 24 23	8 Washington Penn State R Fresno State Washington State 9 Wagner 7 Washington Minnesota BACKS (14) 2 South Carolina 3 Southern Illinois 3 Florida International 3 Florida	Louisa, Va. Sanger, Calif. Tafuna, American Samoa Bloomfield, CT Spring Valley, Calif. Gloster, Miss. Alpharetta, Ga. Fishers, Ind. Punta Gorda, Fla. Miami, Fla.	D4-22 FA-22 FA-21 FA-21 FA-22 JAX D1-21 D2b-20 D7-20 TR-21 JAX
7 40 46 49 50 55 57 8 21 23 24 25 26	Smith, Brandon Mosby, Arron (PS) Luvu, Frankie Stanford, Julian (IR) Littleton, Cory Wilson, Damien Horn, Jaycee Chinn, Jeremy Thomas-Oliver, Stantley Henderson, CJ Woods, Xavier Jackson, Donte	LB LB LB LB LB CB CCB CCB CCB CCB CCB	6-3 6-2 6-3 6-1 6-3 6-1 6-3 6-1 5-11 5-10	240 245 235 230 225 245 200 220 190 205 200 180	28 21 23 26 32 28 29 DEFENSIVE 22 24 24 23 27 26	8 Washington Penn State R Fresno State Washington State Washington State Washington Mashington Minnesota BACKS (14) 2 South Carolina 3 Florida International Florida International 6 Louisiana Tech Louisiana State	Louisa, Va. Sanger, Calif. Tafuna, American Samoa Bloomfield, CT Spring Valley, Calif. Gloster, Miss. Alpharetta, Ga. Fishers, Ind. Punta Gorda, Fla. Miami, Fla. West Monroe, La. Metaine, La.	04-22 FA-21 FA-21 FA-21 IA D1-21 D2b-20 D7-20 TR-21 JAX UFA-22 MIN D2-18
7 40 46 49 50 55 57 8 21 23 24 25 26 27	Smith, Brandon Mosby, Arron (PS) Luvu, Frankie Stanford, Julian (IR) Littleton, Cory Wilson, Damien Horn, Jaycee Chinn, Jeremy Thomas-Oliver, Stantley Henderson, CJ Woods, Xavier Jackson, Donte Blair, Marquise (PS)	LB LB LB LB LB CB CCB CCB CCB CCB CCB CC	6-3 6-2 6-3 6-1 6-3 6-1 6-1 5-11 5-10 6-1	240 245 235 230 225 245 200 220 190 205 200	28 21 23 26 32 28 29 DEFENSIVE 22 24 24 24 23 27 26 25 23	8 Washington Penn State R Fresno State Fresno State 9 Wagner 7 Washington State 9 Wagner 2 South Carolina 3 Florida International 3 Florida International 5 Louisiana Tech 5 Louisiana State 4 Utah	Louisa, Va. Sanger, Calif. Tafuna, American Samoa Bloomfield, CT Spring Valley, Calif. Gloster, Miss. Alpharetta, Ga. Fishers, Ind. Punta Gorda, Fla. Miami, Fla. West Monroe, La. Metairie, La. Wooster, Ohio	04-22 FA-21 FA-21 FA-22 LV FA-22 JAX 01-21 D2b-20 07-20 TR-21 JAX UFA-22 MIN D2-18 FA-22
7 40 46 49 50 55 57 8 21 23 24 25 26 27 28 31	Smith, Brandon Mosby, Aron (PS) Luvu, Frankie Stanford, Julian (IR) Littleton, Cory Wilson, Damien Horn, Jaycee Chinn, Jeremy Thomas-Oliver, Stantley Henderson, CJ Woods, Xavier Jackson, Donte Blair, Marquise (PS) Taylor Jr., Keith Burris, Juston (PS)	LB LB LB LB CB CB CB CB CB CB CB	6-3 6-2 6-3 6-1 6-3 6-1 6-1 5-11 5-10 6-3 6-0	240 245 235 230 225 245 200 220 190 205 200 180 195 195 210	28 21 23 26 32 28 29 DEFENSIVE 22 24 24 23 27 26 25 23 27	8 Washington Penn State R Fresno State Fresno State 9 Wagner 7 Washington State 9 Wagner 2 South Carolina 3 Florida International 3 Florida International 5 Louisiana Tech 5 Louisiana State 4 Utah	Louisa, Va. Sanger, Calif. Tafuna, American Samoa Bloomfield, CT Spring Valley, Calif. Gloster, Miss. Alpharetta, Ga. Fishers, Ind. Punta Gorda, Fla. Miami, Fla. West Monroe, La. Metaine, La. Wooster, Chio Long Beach, Calif. Raleigh, N.C.	04-22 FA-21 FA-21 FF-22 LV FA-22 LX 01-21 D2b-20 TR-21 LX UFA-22 MIN 02-18 FA-22 D5b-21 UFA-20 LE
7 40 46 49 50 55 57 8 21 23 24 25 26 27 28 31 32	Smith, Brandon Mosby, Arron (PS) Luvu, Frankie Stanford, Julian (IR) Littleton, Cory Wilson, Damien Horn, Jaycee Chinn, Jeremy Thomas-Oliver, Stantley Henderson, CJ Woods, Xavier Jackson, Donte Blair, Marquise (PS) Taylor Jr., Keith Burris, Juston (PS) Hayes, Tae (PS)	LB LB LB LB CB CB CB CB CB CB CB	6-3 6-2 6-3 6-1 6-3 6-1 6-3 6-0 6-1 5-10 6-1 6-1 6-3 6-0 5-9	240 245 235 230 225 245 200 220 190 205 200 180 195 210 188	28 21 23 26 32 28 29 DEFENSIVE 22 24 24 24 23 27 26 25 23 29 25	8 Washington Penn State R Fresno State Washington State Washington Washington Minnesota BACKS (14) 2 South Carolina Southern Illinois Florida International Florida Louisiana Teth Louisiana State Utah Washington North Carolina State Annalarchian State Annalarchian State	Louisa, Va. Sanger, Calif. Tafuna, American Samoa Bloomfield, CT Spring Valley, Calif. Gloster, Miss. Alpharetta, Ga. Fishers, Ind. Punta Gorda, Fla. Miami, Fla. West Monroe, La. Metairie, La. Wooster, Ohio Long Beach, Calif. Raleigh, N.C. Decatur, Ala.	04-22 FA-21 FA-21 FA-21 IF FA-22 IAX D1-21 D2b-20 TR-21 JAX UFA-22 MIN D2-18 FA-22 D5b-21 UFA-20 CLE FA-21
7 40 46 49 50 55 57 8 21 23 24 25 26 27 28 31 32 34	Smith, Brandon Mosby, Aron (PS) Luvu, Frankie Stanford, Julian (IR) Littleion, Copy Wilson, Damien Horn, Jaycee Chinn, Jeremy Thomas-Oliver, Stantley Henderson, CJ Woods, Asvier Jackson, Donte Blair, Marquise (PS) Taylor Jr., Keith Burris, Juston (PS) Hayes, Tae (PS) Chandler, Sean	LB LB LB LB CB CB CB CB CB CB CB	6-3 6-2 6-3 6-1 6-3 6-1 6-1 5-10 6-1 5-9 5-9 5-10 6-1	240 245 235 230 225 245 200 220 190 205 200 180 195 195 210	28 21 23 26 32 28 29 DEFENSIVE 22 24 24 24 23 27 26 25 23 29 25 22	8 Washington Penn State Fresno State Washington State Washington Washington Minnesota BACKS (14) South Carolina South Carolina Florida International Florida Louisiana Tech Louisiana State Utah Washington North Carolina State Appalachian State Appalachian State Lapuse Appalachian State Lapuse La	Louisa, Va. Sanger, Calif. Tafuna, American Samoa Bloomfield, CT Spring Yalley, Calif. Gloster, Miss. Alpharetta, Ga. Fishers, Ind. Punta Gorda, Fla. Miami, Fla. West Monroe, La. Metairie, La. Wooster, Ohio Long Beach, Calif. Raleigh, N.C. Decleigh, N.C. Camden, N.J. Arlington, Texas	04-22 FA-21 FA-22 IX FA-22 IX 01-21 D2b-20 D7-20 IR-21 JAX UFA-22 MIN 02-18 FA-22 D5b-21 UFA-20 CLE FA-21 FA-20 CLE
7 40 46 49 50 55 57 8 21 23 24 25 26 27 28 31 32 34 36 38	Smith, Brandon Mosby, Aron (PS) Luvu, Frankie Stanford, Julian (IR) Littleion, Copy Wilson, Damien Horn, Jaycee Chinn, Jeremy Thomas-Oliver, Stantley Henderson, CJ Woods, Kavier Jackson, Dontle Blair, Marquise (PS) Taylor Ir., Keith Burris, Juston (PS) Hayes, Tae (PS) Chandler, Sean Harper, Madre (PS) Hartsfield, Myles	LB LB LB LB LB LB LB CB S CB CB S CB S C	6-3 6-2 6-3 6-1 6-3 6-1 6-1 5-10 6-1 6-1 6-0 5-9 5-10 6-1 5-11	240 245 235 230 225 245 200 220 190 205 200 180 195 210 188 200 195 210	28 21 23 26 32 28 29 DEFENSIVE 22 24 24 23 27 26 25 23 29 25 25 26 24 24 24 26 27 26 27 26 27 26 29 29 29 29 29 29 20 20 21 21 22 24 24 25 26 27 28 29 29 20 20 20 20 20 20 20 20 20 20 20 20 20	8 Washington Penn State R Fresno State Washington State 9 Wagner 7 Washington Minnesota BACKS (14) 2 South Carolina 3 Florida 6 Louisiana Tech Louisiana State 4 Utah Washington 7 North Carolina State 4 Utah 2 Appalachian State 5 Louisiana State 5 Louisiana State 6 Louisiana State 7 North Carolina State 8 Light State 8 Light State 9 Lig	Louisa, Va. Sanger, Calif. Tafuna, American Samoa Bloomfield, CT Spring Valley, Calif. Gloster, Miss. Alpharetta, Ga. Fishers, Ind. Punta Gorda, Fla. Miami, Fla. West Monroe, La. Metairie, La. Wooster, Ohio Long Beach, Calif. Raleigh, N.C. Decatur, Ala. Camden, N.J. Arlington, Texas Sayreville, N.J.	04-22 FA-21 FA-22 IX FA-22 IX 01-21 D2b-20 D7-20 IR-21 JAX UFA-22 MIN 02-18 FA-22 D5b-21 UFA-20 CLE FA-21 FA-20 FA-21 FA-20 FA-20 FA-21
7 40 46 49 50 55 57 8 21 23 24 25 26 27 28 31 32 34 36	Smith, Brandon Mosby, Arron (PS) Luvu, Frankie Stanford, Julian (IR) Littleton, Cory Wilson, Damien Horn, Jaycee Chinn, Jeremy Homas-Oliver, Stantley Henderson, CJ Woods, Xavier Jackson, Donte Blair, Marquise (PS) Taylor Jr., Heith Burris, Juston (PS) Hayes, Tae (PS) Chandler, Sean Harper, Madre (PS)	LB LB LB LB LB LB LB CB S CB S CB S CB S	6-3 6-2 6-3 6-1 6-3 6-1 6-1 5-10 6-1 5-9 5-9 5-10 6-1	240 245 235 230 225 245 200 220 190 205 200 180 195 195 210 188 200 195	28 21 23 26 32 28 29 DEFENSIVE 22 24 23 27 26 25 23 29 25 24 24 25 26 25 26 26 27 28 29 24 24 24 24 26 26 27 28 28 28 28 28 28 28 28 28 28 28 28 28	8 Washington Penn State R Fresno State R Fresno State Washington State 9 Wagner 7 Washington Minnesota BACKS (14) 2 South Carolina 3 Florida International Florida International 6 Louisiana State Utah 1 Utah 1 Washington North Carolina State 2 Appalachian State 2 Appalachian State 5 Louisiana State 1 Utah 1 Washington 1 Washington 1 Washington 2 Mashington 3 Mississippi 3 Temple	Louisa, Va. Sanger, Calif. Tafuna, American Samoa Bloomfield, CT Spring Yalley, Calif. Gloster, Miss. Alpharetta, Ga. Fishers, Ind. Punta Gorda, Fla. Miami, Fla. West Monroe, La. Metairie, La. Wooster, Ohio Long Beach, Calif. Raleigh, N.C. Decleigh, N.C. Camden, N.J. Arlington, Texas	04-22 FA-21 FA-22 LV FA-22 LV FA-22 LV D2b-20 07-20 TR-21 JAX UFA-22 MIN 02-18 FA-20 LE FA-20 LE FA-20 FA-21 FA-20 FA-21
7 40 46 49 50 55 57 8 21 23 24 25 26 27 28 31 32 34 36 38 42	Smith, Brandon Mosby, Arron (PS) Luvu, Frankie Stanford, Julian (IR) Littleton, Cory Wilson, Damien Horn, Jaycee Chinn, Jeremy Thomas-Oliver, Stantley Henderson, CJ Woods, Xavier Jackson, Donte Blair, Marquiuse (PS) Taylor Jr., Keith Burris, Juston (PS) Hayes, Tae (PS) Chandler, Sean Harper, Madre (PS) Hartsfield, Myles Franklin Jr., Sam	LB LB LB LB LB LB CB S CB S CB S CB S CB	6-3 6-2 6-3 6-1 6-3 6-1 6-1 5-11 5-10 6-3 6-0 5-9 5-10 6-1 5-11 6-3	240 245 235 230 225 245 200 190 205 200 180 195 195 210 188 200 195 210 210	28 21 23 26 32 28 29 DEFENSIVE 22 24 24 23 27 26 25 23 29 25 26 24 25 26 26 27 29 26 27 29 29 20 21 21 22 22 23 24 24 24 25 25 27 28 28 29 29 20 20 21 21 22 22 23 24 24 25 26 26 27 27 28 28 29 29 20 20 20 20 20 20 20 20 20 20 20 20 20	8 Washington Penn State R Fresno State S Washington State Washington Washington Minnesota BACKS (14) South Carolina Southern Illinois Florida International Florida International Louisiana Teth Louisiana State Utah Utah Washington North Carolina State Populachian State A papalachian State Pemple S Mississippi S Temple S Southern Illinois S Mississippi S Temple LUNE (12)	Louisa, Va. Sanger, Calif. Tafuna, American Samoa Bloomfield, CT Spring Yalley, Calif. Gloster, Miss. Alpharetta, Ga. Fishers, Ind. Punta Gorda, Fla. Miami, Fla. West Monroe, La. Metarine, La. Wooster, Ohio Long Beach, Calif. Raleigh, N.C. Decatur, Ala. Camden, N.J. Arlington, Texas Sayreville, N.J. Crystal River, Fla.	04-22 FA-21 FA-22 LV FA-22 LV FA-22 LV FA-22 LV D2b-20 07-20 TR-21 JAX UFA-22 MIN D2-18 FA-20 LE FA-20 LF FA-20 FA-21 FA-20 FA-21 FA-20 FA-20 FA-20 FA-20 FA-20 FA-20 FA-20
7 40 46 49 50 55 57 8 21 23 24 25 26 27 28 31 32 34 42	Smith, Brandon Mosby, Arron (PS) Luvu, Frankie Stanford, Julian (IR) Littleton, Cory Wilson, Damien Horn, Jaycee Chinn, Jeremy Thomas-Oliver, Stantley Henderson, CJ Woods, Xavier Jackson, Donte Blair, Marquise (PS) Taylor Jr., Keith Burris, Juston (PS) Hayes, Tae (PS) Chandler, Sean Harper, Madre (PS) Hartsfield, Myles Franklin Jr., Sam Burns, Daviyon (PS)	LB L	6-3 6-3 6-1 6-3 6-1 6-1 6-1 6-1 5-10 6-1 5-10 6-3 6-0 6-1 6-3 6-0 6-1 6-3 6-0 6-3 6-3 6-0 6-3 6-3 6-0 6-3 6-3 6-3 6-3 6-3 6-3 6-3 6-3 6-3 6-3	240 245 235 230 225 245 200 190 200 180 195 210 188 200 195 210 210 250 305	28 21 23 26 32 28 29 DEFENSIVE 22 24 24 23 23 29 25 26 24 25 26 DEFENSIVE 24 23 23 24 25 26 25 26 24 25 26 26 24 25 26 26 26 26 26 26 26 26 26 26 26 26 26	8 Washington Penn State R Fresno State S Washington State Washington Washington Minnesota BACKS (14) South Carolina Southern Illinois Florida International Florida International Louisiana Teth Louisiana State Utah Utah Washington North Carolina State Populachian State A papalachian State Pemple S Mississippi S Temple S Southern Illinois S Mississippi S Temple LUNE (12)	Louisa, Va. Sanger, Calif. Tafuna, American Samoa Bloomfield, CT Spring Valley, Calif. Gloster, Miss. Alpharetta, Ga. Fishers, Ind. Punta Gorda, Fla. Miami, Fla. West Monroe, La. Metairie, La. Wooster, Ohio Long Beach, Calif. Raleigh, N.C. Decatur, Ma. Camden, N.J. Arington, Texas Sayreville, N.J. Crystal River, Fla. Fort Lauderdale, Fla. Kenosha, Wisc.	04-22 FA-21 FA-22 LV FA-22 LV FA-22 LV FA-22 LV D2b-20 07-20 TR-21 JAX UFA-22 MIN 02-18 FA-22 D5b-21 UFA-20 CLE FA-21 FA-20 FA-21 FA-20 FA-20 FA-20 FA-20 FA-20 FA-21 FA-20 FA-20 FA-20 FA-20 FA-20 FA-20 FA-20 FA-20 FA-20
7 40 46 49 50 55 57 8 8 21 23 24 22 25 26 27 28 31 32 33 43 36 42 42	Smith, Brandon Mosby, Aron (PS) Luvu, Frankie Stanford, Julian (IR) Littleton, Copy Wilson, Damien Horn, Jaycee Chinn, Jeremy Thomas-Oliver, Stantley Henderson, CJ Woods, Kavier Jackson, Dontle Blair, Marquise (PS) Taylor Ir., Keith Burris, Juston (PS) Hayes, Tae (PS) Chandler, Sean Harper, Madre (PS) Hartsfield, Myles Franklin Jr., Sam Burns, Brian Nixon, Daviyon (PS) Hoskins, Phil	CB S CB CB S CB	6-3 6-3 6-1 6-3 6-1 6-1 6-1 6-1 5-10 6-1 5-10 6-1 5-10 6-1 5-10 6-1 5-10 6-1 5-10 6-1 6-3 6-0 5-9 6-1	240 245 235 230 225 245 245 200 220 190 205 200 185 195 210 210 250 305 280	28 21 23 26 32 28 29 DEFENSIVE 22 4 24 23 27 26 25 26 24 25 26 24 25 26 DEFENSIVE 24 24 25 26 26 24 25 26 26 24 25 26 26 27 27 28 28 28 28 28 28 28 28 28 28 28 28 28	8 Washington Penn State R Fresno State Washington State 9 Wagner 7 Washington Minnesota BACKS (14) 2 South Carolina 3 Florida 6 Louisiana Tech Louisiana Tech Louisiana State 4 Utah Utah 2 Appalachian State 4 Utah 2 Appalachian State 5 Louisiana State 4 Utah 1 Tende 2 Southern Illinois 3 Florida 6 Louisiana State 1 Temple 1 Washington 7 North Carolina State 1 Emple 2 Southern Illinois 3 Mississippi 3 Temple 1 ELINE (12) 4 Florida State 2 lowa 6 Lowa 6 Lowa 6 Lowa 6 Lowa 6 Lowa 7 Lowa 7 Lowa 8 L	Louisa, Va. Sanger, Calif. Tafuna, American Samoa Bloomfield, CT Spring Valley, Calif. Gloster, Miss. Alpharetta, Ga. Fishers, Ind. Punta Gorda, Fla. Miami, Fla. West Monroe, La. Metairie, La. Wooster, Ohio Long Beach, Calif. Raleigh, N.C. Decatur, Ala. Camden, N.J. Arlington, Texas Sayreville, N.J. Crystal River, Fla. Fort Lauderdale, Fla. Kenesha, Wisc. Toledo, Ohio	04-22 FA-21 FA-22 JAX 01-21 D2b-20 D7-20 TR-21 JAX UFA-22 MIN D2-18 FA-22 B5b-21 UFA-20 CLE FA-21 FA-20 FA-20 FA-20 FA-20 FA-20 D5-21 FA-20 FA-2
7 40 46 49 50 55 57 21 23 24 225 26 27 28 31 32 33 34 36 38 42	Smith, Brandon Mosby, Aron (PS) Luvu, Frankie Stanford, Julian (IR) Littleton, Cory Wilson, Damien Horn, Jaycee Chinn, Jeremy Thomas-Oliver, Stantley Henderson, CJ Woods, Xavier Jackson, Donte Blair, Marquise (PS) Taylor Ir., Reith Burris, Juston (PS) Hayes, Tae (PS) Chandler, Sean Harper, Madre (PS) Hatsfield, Myles Franklin Jr., Sam Burns, Brian Nixon, Daviyon (PS) Hoskins, Phil McCall, Marquan Barno, Amaré	LB L	6-3 6-3 6-1 6-3 6-1 6-1 5-11 5-11 5-10 6-1 5-9 5-10 6-1 5-13 6-3 6-5 6-5 6-5 6-5 6-6	240 245 235 230 225 245 200 220 205 200 190 205 201 195 195 210 210 210 210 210 220 230 245 245 245 245 245 245 245 245 245 245	28 21 23 26 32 29 25 26 25 26 25 26 25 26 25 26 25 26 25 26 26 27 27 28 28 29 25 26 25 26 27 28 28 28 28 28 28 28 28 28 28 28 28 28	8 Washington Penn State R Fresno State Washington State 9 Washington Mashington Minnesota BACKS (14) 2 South Carolina 3 Florida 6 Louisiana Teth Louisiana State 4 Utah Washington North Carolina State 4 Utah 2 Washington 7 North Carolina State 5 Temple 5 Temple 1 Temple 1 Florida State 2 Louisiana State 4 Utah 1 Florida State 2 Louisiana State 4 Utah 1 Florida State 2 Louisiana State 3 Mississippi 6 Temple 6 Temple 7 Louisiana State 8 Hemple 9 Louisiana State	Louisa, Va. Sanger, Calif. Tafuna, American Samoa Bloomfield, CT Spring Valley, Calif. Gloster, Miss. Alpharetta, Ga Fishers, Ind. Punta Gorda, Fla. West Monroe, La. Metalrie, La. West Monroe, La. Metalrie, La. Wooster, Ohio Long Beach, Calif. Raleigh, N.C. Decatur, Alia. Camden, N.J. Arlington, Texas Sayreville, N.J. Crystal River, Fla. Fort Lauderdale, Fla. Kenosha, Wisc. Toledo, Ohio Detroit, Mich. Bythewood, S.C.	04-22 FA-21 FA-22 JAX FA-22 JAX 01-21 D2b-20 D7-20 TR-21 JAX UFA-22 MIN D2-18 FA-21 UFA-20 CLE FA-21 FA-20 FA-20 D56-21 D7-21 FA-22
7 40 49 55 55 57 8 21 224 225 227 28 31 32 33 33 34 42 53 54 71 78 99 99 99 99	Smith, Brandon Mosby, Arron (PS) Luvu, Frankie Stanford, Julian (IR) Littleton, Cory Wilson, Damien Horn, Jaycee Chinn, Jeremy Thomas-Oliver, Stantley Henderson, CJ Woods, Xavier Jackson, Donte Blair, Marquise (PS) Taylor Jr., Keith Burris, Luston (PS) Hayes, Tae (PS) Chandler, Sean Harper, Madre (PS) Harts, Fisield, Myles Franklin Jr., Sam Burns, Brian Nison, Daviyon (PS) Hoksins, Phil McCall, Marquan Barno, Amaré Roy, Bravvion	LB L	6-3 6-3 6-1 6-3 6-1 6-1 5-11 5-10 6-3 6-0 5-9 5-10 6-1 5-11 6-3 6-0 6-1 6-3 6-1 6-1 6-3 6-1 6-1 6-3 6-1 6-1 6-3 6-1 6-1 6-1 6-3 6-1	240 245 235 230 225 245 245 200 205 200 205 200 205 201 195 210 210 210 210 210 210 210 210 210 210	28 21 23 22 24 25 26 24 25 26 24 25 26 24 25 26 24 25 26 DEFENSIVE 24 23 25 25 26 24 25 26 26 26 26 26 26 26 26 26 26 26 26 26	8 Washington Penn State R Fresno State S Washington State 9 Washington 8 Washington 8 Washington 9 Washington 9 Washington 9 Washington 3 Southern Illinois 3 Florida International 6 Louisiana Tech 1 Louisiana State 4 Utah 1 Washington 7 North Carolina State 2 Washington 7 Worth Carolina State 5 Temple 2 Southern Illinois 8 Mississippi 8 Temple 1 Florida State 2 Louisiana State 2 Repalachian State 5 Florida State 6 Louisiana State 7 Washington 8 Wississippi 9 Full Florida State 1 Florida State 2 Lowa 2 Kentucky 8 Wirginia Tech 8 Baylor 8 Baylor 8 Washington 9	Louisa, Va. Sanger, Calif. Tafuna, American Samoa Bloomfield, CT Spring Valley, Calif. Gloster, Miss. Alpharetta, Ga. Fishers, Ind. Punta Gorda, Fla. Miami, Fla. West Monroe, La. Metairie, La. Wooster, Chio Long Beach, Calif. Raleigh, N.C. Decatur, Ala. Camden, N.J. Arlington, Texas Sayreville, N.J. Crystal River, Fla. Fort Lauderdale, Fla. Kenosha, Wisc. Toledo, Ohio Detroit, Mich. Bythewood, S.C. Spring, Texas	04-22 FA-21 FA-22 LV FA-22 LV FA-22 LV FA-22 LV 01-21 D2b-20 D7-20 TR-21 LW UFA-22 MIN UFA-22 MIN UFA-22 MIN D2-18 FA-22 D5b-21 FA-20 FA-21 FA-20 FA-20 D1-19 D5a-21 D7-21 FA-22 D6a-22 D6a-22
7 40 46 49 55 50 55 57 8 21 22 23 24 25 26 27 28 31 33 34 36 38 42	Smith, Brandon Mosby, Aron (PS) Luvu, Frankie Stanford, Julian (IR) Littleton, Cory Wilson, Damien Horn, Jaycee Chinn, Jeremy Thomas-Oliver, Stantley Henderson, CJ Wodos, Xavier Jackson, Donte Blair, Marquise (PS) Taylor Jr., Reith Burris, Juston (PS) Hayes, Tae (PS) Hayes, Tae (PS) Chandler, Sean Harper, Madre (PS) Hatsfield, Myles Franklin Jr., Sam Burns, Brian Nixon, Daviyon (PS) Hockins, Phil McCail, Marquan Barno, Amare Roy, Bravvion Anderson, Henry	LB L	6-3 6-3 6-3 6-1 6-3 6-1 6-1 5-11 6-1 5-10 6-1 6-1 6-3 6-9 5-10 6-1 6-3 6-5 6-3 6-5 6-3 6-5 6-5 6-5	240 245 235 230 225 245 200 205 200 205 200 195 210 210 210 25 210 200 205 200 205 200 205 200 205 200 205 200 205 200 205 200 205 205	28 21 23 22 24 25 26 24 25 22 24 25 26 24 25 26 24 25 26 24 25 26 24 25 26 25 26 24 25 26 25 26 24 25 26 26 26 26 26 26 26 26 26 26 26 26 26	8 Washington Penn State R Fresno State R Fresno State Swashington State Wagner Washington Minnesota BACKS (14) South Carolina South Carolina Florida International Florida International Florida International Louisiana State Utah Utah Washington North Carolina State Appalachian State Plorida State Substitute Substitute Femple Function Florida State Louisiana State Plorida State Plorida State Louisiana State Plorida State Substitute Function Function Substitute Virginia Tech Substitute Substitute Virginia Tech Substitute Subs	Louisa, Va. Sanger, Calif. Tafuna, American Samoa Bloomfield, CT Spring Valley, Calif. Gloster, Miss. Alpharetta, Ga. Fishers, Ind. Punta Gorda, Fla. Maim, Fla. West Monroe, La. Metairie, La. Wooster, Ohio Long Beach, Calif. Raleigh, M.C. Decatur, Ala. Camden, N.J. Arlington, Texas Sayreville, N.J. Crystal River, Fla. Fort Lauderdale, Fla. Kenesha, Wiss. Toledo, Ohio Detroit, Mich. Bythewood, S.C. Spring, Texas Atlanta, Ga.	04-22 FA-21 FA-22 JAX 01-21 D2b-20 D7-20 TR-21 JAX UFA-22 MIN D2-18 FA-22 B5b-21 UFA-20 CLE FA-21 FA-20 FA-21 FA-20 FA-21 FA-20 FA-21 FA-20 FA-21 FA-20 FA-20 FA-20 FA-21 FA-20
7 40 40 49 55 50 55 57 8 21 22 22 23 24 25 26 27 28 31 32 33 43 36 38 42 55 55 57 77 88 99 99 99 99 99 99 99 99 99 99 99 99	Smith, Brandon Mosby, Aron (PS) Luvu, Frankie Stanford, Julian (IR) Littleton, Cory Wilson, Damien Horn, Jaycee Chinn, Jeremy Thomas-Oliver, Stantley Henderson, CJ Wodos, Xavier Jackson, Donte Blair, Marquise (PS) Taylor Jr., Reith Burris, Juston (PS) Hayes, Tae (PS) Chandler, Sean Harper, Madre (PS) Hatsfield, Myles Franklin Jr., Sam Burns, Brian Nixon, Daviyon (PS) Hockins, Phil McCall, Marquan Barno, Amare Roy, Bravvion Anderson, Henry Brown, Derrick Larkin, Austin (PS)	LB L	6-3 6-2 6-3 6-1 6-3 6-1 6-1 5-10 6-1 5-10 6-3 6-0 6-1 5-10 6-3 6-1 5-11 6-3 6-6 6-1 6-3 6-6 6-6 6-6 6-6 6-6 6-6 6-6	240 245 235 230 225 245 200 190 200 180 200 180 201 201 201 202 203 195 210 210 210 210 210 210 210 210	28 21 23 26 32 24 24 24 23 25 26 26 26 26 26 27 24 22 32 25 26 25 26 26 25 26 26 25 26 26 27 27 28 29 29 29 29 29 29 29 29 29 29 29 29 29	8 Washington Penn State R Fresno State Washington State 9 Washington Mashington Minnesota BACKS (14) 2 South Carolina 3 Florida 6 Louisiana Tech Louisiana State 4 Utah Washington 7 North Carolina Tech 2 Washington 7 North Carolina State 4 Utah Washington 7 North Carolina State 5 Louisiana State 4 Utah 1 Temple 2 Mashington 7 North Carolina State 5 Temple 8 Temple 9 Temple 1 Temple 1 Temple 1 Temple 1 Temple 2 Line (12) 4 Florida State 2 lowa 8 Kentucky 8 Kentucky 9 Kentucky 9 Kentucky 1 Kentucky 2 Kentucky 1 Kentucky 3 Restauford 3 Auburn 2 Purdue	Louisa, Va. Sanger, Calif. Tafuna, American Samoa Bloomfield, CT Spring Valley, Calif. Gloster, Miss. Alpharetta, Ga. Fishers, Ind. Punta Gorda, Fla. Mest Monroe, La. Metairie, La. Wooster, Ohio Long Beach, Calif. Raleigh, M.C. Decatur, Ala. Camden, N.J. Arlington, Texas Sayreville, N.J. Crystal River, Fla. Fort Lauderdale, Fla. Kenesha, Wiss. Toledo, Ohio Detroit, Mich. Bythewood, S.C. Spring, Texas Atlanta, Ga. Buford, Ga. Buford, Ga. San Ramon, Calif.	04-22 FA-21 FA-22 JAX 01-21 D2b-20 D7-20 TR-21 JAX UFA-22 MIN D2-18 FA-22 D5b-21 UFA-20 CLE FA-21 FA-20 FA-21 FA-20 FA-21 FA-20 FA-21 FA-20 FA-21 FA-20 FA-20 FA-21 FA-20
7 40 46 49 55 55 57 8 21 22 24 25 26 27 28 33 33 34 34 36 38 42 55 57 71 78 90 90 93 99 99 99 99 99 99 99	Smith, Brandon Mosby, Arron (PS) Luvu, Frankie Stanford, Julian (IR) Littleton, Cory Wilson, Damien Horn, Jaycee Chinn, Jeremy Thomas-Oliver, Stantley Henderson, CJ Woods, Aavier Jackson, Dontie Blair, Marquise (PS) Taylor Jr., Keith Burris, Luston (PS) Hayes, Tae (PS) Chandler, Sean Harper, Madre (PS) Hartsfield, Myles Franklin Jr., Sam Burns, Brian Nixon, Daviyon (PS) Hoskins, Phil Marquan Barno, Amare Roy, Bravvion Anderson, Henry Brrown, Derrick Larkin, Austin (PS) Gross-Matos, Yetur	LB L	6-3 6-2 6-3 6-1 6-3 6-1 6-1 6-1 6-1 6-1 6-1 6-1 6-2 6-1 6-3 6-1 6-3 6-5 6-3 6-5 6-3 6-5 6-6 6-6 6-6 6-6 6-6 6-6 6-6 6-6 6-6	240 245 235 230 225 245 200 205 200 205 200 195 210 210 210 25 210 200 205 200 205 200 205 200 205 200 205 200 205 200 205 200 205 205	28 21 23 22 24 25 26 24 25 22 24 25 26 24 25 26 24 25 26 24 25 26 24 25 26 25 26 24 25 26 25 26 24 25 26 26 26 26 26 26 26 26 26 26 26 26 26	8 Washington Penn State R Fresno State Washington State 9 Washington Mashington Minnesota BACKS (14) 2 South Carolina 3 Florida 6 Louisiana Tech Louisiana State 4 Utah Washington 7 North Carolina Tech 2 Washington 7 North Carolina State 4 Utah Washington 7 North Carolina State 5 Temple 2 Mashington 7 Hortina State 4 Utah Washington 9 Hortina State 1 Hortina State 1 Hortina State 2 Louisiana State 4 Utah 9 Hortina Florida 1 Hortina State 1 Hortina State 2 Mashington 9 Hortina State 1 Hortina State 2 Hortina State 1 Hortina State 1 Hortina State 2 Hortina State 2 Hortina State 3 Hortina State 4 Hortina State 4 Hortina State 4 Hortina Hortina State 4 Hortina State 4 Hortina Horti	Louisa, Va. Sanger, Calif. Tafuna, American Samoa Bloomfield, CT Spring Valley, Calif. Gloster, Miss. Alpharetta, Ga. Fishers, Ind. Punta Gorda, Fla. Miami, Fla. West Monroe, La. Metaine, La. Westaine, La. Wooster, Chio Long Beach, Calif. Raleigh, N.C. Decatur, Ala. Camden, N.J. Arlington, Texas Sayreville, N.J. Crystal River, Fla. Fort Lauderdale, Fla. Kenosha, Wisc. Toledo, Ohio Detroit, Mich. Bythewood, S.C. Spring, Texas Atlanta, Ga. San Ramon, Calif. Sootsylvania, Va. Santsylvania, Va.	04-22 FA-21 FA-22 LV FA-22 LV FA-22 LV FA-22 LV 01-21 D2b-20 D7-20 TR-21 JAX UFA-22 MIN D2-18 FA-82 D5b-21 UFA-20 CLE FA-21 FA-20 FA-21 FA-20 D5b-21 FA-20 D5b-21 FA-20 D5b-21 FA-20 D5b-21 D7-21 FA-20 D5b-21 D7-21 FA-20 D5b-21 D7-21 FA-20 D5b-21 D7-21 FA-20 D6-20 D6-20 D6-20 FA-22
7 40 46 49 55 55 55 7 21 22 22 22 22 23 34 32 33 34 38 42 38 42 55 55 57 29 59 59 59 59 59 59 59 59 59 59 59 59 59	Smith, Brandon Mosby, Aron (PS) Luvu, Frankie Stanford, Julian (IR) Littleton, Cory Wilson, Damien Horn, Jaycee Chinn, Jeremy Thomas-Oliver, Stantley Henderson, CJ Wodos, Xavier Jackson, Donte Blair, Marquise (PS) Taylor Jr., Reith Burris, Juston (PS) Hayes, Tae (PS) Chandler, Sean Harper, Madre (PS) Hatsfield, Myles Franklin Jr., Sam Burns, Brian Nixon, Daviyon (PS) Hockins, Phil McCall, Marquan Barno, Amare Roy, Bravvion Anderson, Henry Brown, Derrick Larkin, Austin (PS)	LB L	6-3 6-2 6-3 6-1 6-3 6-1 6-1 5-10 6-1 5-10 6-3 6-0 6-1 5-10 6-3 6-1 5-11 6-3 6-6 6-1 6-3 6-6 6-6 6-6 6-6 6-6 6-6 6-6	240 245 235 236 225 245 200 200 205 200 205 200 180 205 210 195 210 210 210 210 210 210 210 210	28 21 23 26 32 29 25 26 25 26 24 22 25 25 23 23 25 23 23 25 24 24 27 24 28 28 28	8 Washington Penn State R Fresno State Washington State 9 Washington Mashington Minnesota BACKS (14) 2 South Carolina 3 Florida 6 Louisiana Tech Louisiana Tech Louisiana State 4 Utah Washington 7 North Carolina State 4 Utah 2 Washington 7 North Carolina State 4 Utah 8 Florida State 9 Washington	Louisa, Va. Sanger, Calif. Tafuna, American Samoa Bloomfield, CT Spring Valley, Calif. Gloster, Miss. Alpharetta, Ga. Fishers, Ind. Punta Gorda, Fla. Mest Monroe, La. Metairie, La. Wooster, Ohio Long Beach, Calif. Raleigh, M.C. Decatur, Ala. Camden, N.J. Arlington, Texas Sayreville, N.J. Crystal River, Fla. Fort Lauderdale, Fla. Kenesha, Wiss. Toledo, Ohio Detroit, Mich. Bythewood, S.C. Spring, Texas Atlanta, Ga. Buford, Ga. Buford, Ga. San Ramon, Calif.	04-22 FA-21 FA-22 IX FA-22 IX FA-22 IX 01-21 02b-20 07-20 TR-21 IX UFA-22 IMN 02-18 FA-22 D5b-21 UFA-20 CLE FA-21 FA-20 FA-21 FA-20 01-19 05-21 07-21 07-21 FA-22 D6-22 D6-22 FA-22 FA-22 FA-22 D6-22 FA-22 FA-20 FA-20 FA-20 D6-20 FA-20 FA-20 FA-20 D6-20 FA-20 FA-20 FA-20 D6-20 FA-20 FA-20 FA-20 FA-20 D6-20 FA-20 FA-20
7 40 46 49 55 55 57 8 8 21 22 23 24 25 26 27 28 31 32 34 36 38 42 27 78 99 99 99 99 99 99 99 99 99 99 99 99 99	Smith, Brandon Mosby, Arron (PS) Luvu, Frankie Stanford, Julian (IR) Littleton, Cory Wilson, Damien Horn, Jaycee Chinn, Jeremy Thomas-Oliver, Stantley Henderson, CJ Woods, Aavier Jackson, Dontie Blair, Marquise (PS) Taylor Jr., Keith Burris, Luston (PS) Hayes, Tae (PS) Chandler, Sean Harper, Madre (PS) Hartsfield, Myles Franklin Jr., Sam Burns, Brian Nixon, Daviyon (PS) Hoskins, Phil Marquan Barno, Amare Roy, Bravvion Anderson, Henry Brown, Derrick Larkin, Austin (PS) Gross-Matos, Yetur Haynes Sr., Marquis loannidis, Matt	LB L	6-3 6-1 6-3 6-1 6-3 6-1 6-1 6-3 6-0 6-1 6-1 6-3 6-0 6-1 6-3 6-1 6-3 6-3 6-3 6-3 6-3 6-3 6-3 6-3 6-3 6-3	240 245 235 230 225 245 245 240 200 200 200 200 180 195 210 210 210 210 250 280 305 280 345 245 330 300 300 300 300 300 300 300 300 30	28 21 23 22 24 24 25 26 26 26 26 26 26 26 26 26 26 26 26 26	8 Washington Penn State R Fresno State Washington State 9 Wagner 7 Washington Minnesota BACKS (14) 2 South Carolina 3 Florida 6 Louisiana State 4 Utah Washington 7 North Carolina State 4 Utah Washington 7 North Carolina State 5 Appalachian State 1 Emple 2 Southern Illinois 3 Florida 6 Louisiana State 4 Utah Washington 7 North Carolina State 9 Southern Illinois Mississippi 1 Temple ELINE (12) 4 Florida State 1 lowa 8 Stanford 8 Stanford 8 Stanford 9 Sylor 8 Stanford 9 Sylor 9 Purdue 9 Purdue 9 Purdue 9 Pardue 9 Purdue 9 Purdue 9 Pan State 5 Mississippi 1 Temple	Louisa, Va. Sanger, Calif. Tafuna, American Samoa Bloomfield, CT Spring Valley, Calif. Gloster, Miss. Alpharetta, Ga. Fishers, Ind. Punta Gorda, Fla. Miami, Fla. West Monroe, La. Metaine, La. Westaine, La. Wooster, Chio Long Beach, Calif. Raleigh, N.C. Decatur, Ala. Camden, N.J. Arlington, Texas Sayeveille, N.J. Crystal River, Fla. Fort Lauderdale, Fla. Kenosha, Wisc. Toledo, Ohio Detroit, Mich. Bythewood, S.C. Spring, Texas Allanta, Ga. San Ramon, Calif. Soptsylvania, Va. Jacksonville, Fla. Flemington, N.J.	04-22 FA-21 FA-22 IX FA-22 IX FA-22 IX 01-21 02b-20 07-20 TR-21 IX UFA-2 IMN 02-18 FA-22 D5b-21 UFA-20 CLE FA-21 FA-20 FA-21 FA-20 01-19 05-21 07-21 FA-20 FA-20 01-19 05-21 FA-20 FA-20 02-20 04b-18 FA-22 WAS
7 40 46 49 55 55 57 21 23 22 24 25 22 27 28 31 32 24 25 27 28 31 32 34 36 34 36 42 99 99 99 99 99	Smith, Brandon Mosby, Aron (PS) Luvu, Frankie Stanford, Julian (IR) Littleton, Cory Wilson, Damien Horn, Jaycee Chinn, Jeremy Thomas-Oliver, Stantley Henderson, CJ Wodos, Xavier Jackson, Donte Blair, Marquise (PS) Taylor Jr., Reith Burris, Juston (PS) Hayes, Tae (PS) Hayes, Tae (PS) Hayes, Tae (PS) Hayes, Tae (PS) Hatsfield, Myles Franklin Jr., Sam Burns, Brian Nixon, Daviyon (PS) Hokskins, Phil McCall, Marquian Barno, Amare Roy, Bravvion Anderson, Henry Brown, Derrick Larkin, Austin (PS) Gross-Matos, Yetur Haynes Sr., Marquis Joannidis, Marti	LB L	6-3 6-2 6-3 6-1 6-1 6-1 6-1 6-1 6-1 5-10 6-1 5-10 6-3 6-9 5-11 6-3 6-5 6-3 6-5 6-6 6-6 6-6 6-6 6-6 6-7 6-7 6-7 6-7 6-7	240 245 235 230 225 245 245 200 200 205 200 180 195 210 210 210 210 210 210 210 210	28 21 23 22 24 24 25 26 26 26 26 26 26 26 26 26 26 26 26 26	8 Washington Penn State R Fresno State S Washington State 9 Wagner 17 Washington Minnesota BACKS (14) 2 South Carolina 3 Florida 6 Louisiana Tech Louisiana Teth Utah Washington North Carolina Tech 2 Washington 7 North Carolina Teth 10 Hamber State 4 Utah Washington 7 North Carolina State 4 Utah Washington 8 Hississippi 9 Leuisiana State 10 Hississippi 10 Leuisiana State 10 Hississippi 11 Leuisiana State 12 Mashington 13 Mississippi 14 Florida State 16 Leuisiana State 17 Leuisiana State 18 Austrational 18 State 19 Leuisiana State 19 Leuisiana State 19 Leuisiana State 19 Austrational 10 Junior State 11 Junior State 11 Junior State 12 Junior State 13 Junior State 14 Junior State 15 Junior State 16 Junior State 17 Junior State 18 Junior State 1	Louisa, Va. Sanger, Calif. Tafuna, American Samoa Bloomfield, CT Spring Valley, Calif. Gloster, Miss. Alpharetta, Ga. Fishers, Ind. Punta Gorda, Fla. Miami, Fla. West Monroe, La. Metarine, La. Wooster, Ohio Long Beach, Calif. Raleigh, N. C. Decatur, Ala. Camden, N.J. Crystal River, Fla. Fort Lauderdale, Fla. Kenosha, Wisc. Toledo, Ohio Detroit, Mich. Bythewood, S.C. Spring, Texas Atlanta, Ga. Buford, Ga. San Ramon, Calif. Spotsylvania, Va. Jacksonville, Fla. Flemington, N.J. Miami, FL	04-22 FA-21 FA-22 IX FA-22 IX FA-22 IX D1-21 D2b-20 D7-20 TR-21 JX UFA-22 MIN D2-18 FA-22 D5b-21 UFA-20 CLE FA-21 FA-20 FA-21 FA-22 D6-20 FF-22 D7-21 FF-22 FF-22 D7-21 FF-22
7 40 46 49 50 55 57 8 21 22 23 24 25 27 28 31 31 23 34 42 25 53 34 42 99 99 99 99	Smith, Brandon Mosby, Arron (PS) Luvu, Frankie Stanford, Julian (IR) Littleton, Cory Wilson, Damien Horn, Jaycee Chinn, Jeremy Thomas-Oliver, Stantley Henderson, CJ Woods, Xavier Jackson, Donte Blair, Marquise (PS) Taylor Jr., Keith Burris, Luston (PS) Hayes, Tae (PS) Chandler, Sean Harper, Madre (PS) Hartsfield, Myles Franklin Jr., Sam Burns, Brian Nixon, Daviyon (PS) Hoskins, Phil McCall, Marquan Barno, Amaré Roy, Bravvion Anderson, Henry Brown, Derrick Larkin, Austin (PS) Gross-Matos, Yetur Haynes Sr., Marquis Joannidis, Matt Piñeiro, Eddy Gonzalez, Zane (IR) Hekker, Johnny	LB L	6-3 6-2 6-3 6-1 6-3 6-1 6-1 6-1 6-1 6-1 6-1 6-1 6-1 6-1 6-3 6-1 6-3 6-5 6-3 6-5 6-6 6-6 6-6 6-6 6-6 6-6 6-6 6-6 6-6	240 245 235 230 225 245 245 225 245 200 200 200 180 200 195 195 210 210 210 210 210 210 210 210 210 210	28 21 23 22 28 29 24 24 23 27 26 24 25 26 24 25 26 24 25 26 24 25 26 24 25 26 24 25 26 24 25 26 24 25 26 24 25 26 24 25 26 25 26 24 25 26 27 27 27 22 28 28 28 28 27 27 32	8 Washington Penn State R Fresno State S Washington State 9 Washington State 9 Washington Minnesota BACKS (14) 2 South Carolina 3 Southern Illinois 6 Louisiana Tech Louisiana Tech Louisiana State 4 Utah Washington 7 North Carolina Tech Louisiana State 5 Temple 2 Washington 3 Mississippi 3 Temple ELINE (12) 4 Florida State Louisiana State Virginia Tech S Baylor	Louisa, Va. Sanger, Calif. Tafuna, American Samoa Bloomfield, CT Spring Valley, Calif. Gloster, Miss. Alpharetta, Ga. Fishers, Ind. Punta Gorda, Fla. Miami, Fla. West Monroe, La. Metarine, La. West Monroe, La. Metarine, La. Comden, N.J. Arlington, Texas Sayreville, N.J. Crystal River, Fla. Fort Lauderdale, Fla. Kenosha, Wisc. Toledo, Ohio Detroit, Mich. Bythewood, S.C. Spring, Texas Atlanta, Ga. Buford, Ga. San Ramon, Calif. Spotsylvania, Va. Jacksonville, Fla. Flemington, N.J. Miami, Fl. Deer Park, Texas Bothell, Wash	04-22 FA-21 FA-22 IV FA-22 IV FA-21 IV FA-21 IV FA-21 IV FA-21 IV FA-22 IV FA-22 IV FA-22 IV FA-22 IV FA-24 IV FA-24 IV FA-26 IV FA-26 IV FA-27 IV FA-20 IV FA-27 IV FA-20 IV FA-22 IV FA-20 IV FA-22 IV FA-20 IV FA-22 IV
7 40 46 49 555 557 8 8 221 224 225 224 226 27 28 31 33 34 33 38 42 53 54 71 78 90 93 93 94 99 99 99 99	Smith, Brandon Mosby, Arron (PS) Luvu, Frankie Stanford, Julian (IR) Littleton, Cory Wilson, Damien Horn, Jaycee Chinn, Jeremy Thomas-Oliver, Stantley Henderson, CJ Woods, Aavier Jackson, Donte Blair, Marquise (PS) Taylor Jr., Keith Burris, Luston (PS) Hayes, Tae (PS) Chandler, Sean Harper, Madre (PS) Hartsfield, Myles Franklin Jr., Sam Burns, Brian Nixon, Daviyon (PS) Hoskins, Phil McCall, Marquan Barno, Amare Roy, Bravvion Anderson, Henry Brrown, Derrick Larkin, Austin (PS) Gross-Matos, Yetur Haynes Sr., Marquis loannidis, Matt	LB L	6-3 6-1 6-3 6-1 6-3 6-1 6-1 6-3 6-1 6-1 6-3 6-0 6-1 6-1 6-3 6-1 6-3 6-3 6-1 6-3 6-3 6-3 6-1 6-3 6-3 6-3 6-3 6-3 6-3 6-3 6-3 6-3 6-3	240 245 235 230 225 245 245 200 200 200 200 200 190 205 210 210 210 210 210 210 210 210 210 210	28 21 23 26 32 28 29 25 24 24 25 26 25 26 24 25 25 26 24 25 23 27 26 25 24 24 25 26 26 24 27 25 23 23 23 23 23 25 31 1 24 27 24 28 28 SPECIA 27 27	8 Washington Penn State R Fresno State Washington State 9 Wagner 7 Washington Minnesota BACKS (14) 2 South Carolina 3 Florida 6 Louisiana Tech Louisiana Tech Louisiana State 4 Utah 2 Mashington 7 North Carolina State 4 Utah 2 Appalachian State 5 Minsissispio 7 Temple 1 Southern Illinois 8 Mississippi 8 Temple 1 Florida State 9 Washington 9 Washington 9 Washington 1 Washington 1 Washington 1 Washington 2 Washington 2 Washington 3 Mississippi 8 Temple 1 Florida State 9 Washington 9 W	Louisa, Va. Sanger, Calif. Tafuna, American Samoa Bloomfield, CT Spring Valley, Calif. Gloster, Miss. Alpharetta, Ga. Fishers, Ind. Punta Gorda, Fla. Miami, Fla. West Monroe, La. Metarine, La. Wetarine, La. Wooster, Chio Long Beach, Calif. Raleigh, N.C. Decatur, Ala. Camden, N.J. Arlington, Texas Sayeveille, N.J. Crystal River, Fla. Fort Lauderdale, Fla. Kenosha, Wiss. Toledo, Ohio Detroit, Mich. Bythewood, S. C. Spring, Texas Atlanta, Ga. Bufford, Ga. San Ramon, Calif. Spotsylvania, Va. Jacksonville, Fla. Flemington, N.J. Miami, Fl. Miami, Fl. Deer Park, Texas	04-22 FA-21 FA-22 IX FA-22 IX FA-22 IX 01-21 D2b-20 D7-20 TR-21 IX UFA-22 IMN 02-18 FA-22 D5b-21 UFA-20 CLE FA-21 FA-20 FA-21 FA-20 D5-21 FA-20

HOW BUILT

			COLLEGE FREE AGENTS			
YEAR	DRAFTEES (25)	FREE AGENTS (17)	(4)	TRADES/WAIVERS (5)	PRACTICE SQUAD (0)	SUP. DRAFT (0)
2009				LS JJ Jansen (TR-09 GB)		
2015	LB Shaq Thompson (1)					
2017	RB Christian McCaffrey (1) T Taylor Moton (2)					
2018	WR DJ Moore (1) CB Donte Jackson (2) DE Marquis Haynes Sr. (4) TE Ian Thomas (4)					
2019	DE Brian Burns (1)					
2020	DT Derrick Brown (1) DE Yetur Gross-Matos (2) S Jeremy Chinn (2b) DT Bravvion Roy (6) CB Stantley Thomas- Oliver (7)	WR Robbie Anderson (UFA-20 NYJ) S Sean Chandler (FA-20) TE Stephen Sullivan (FA-20) QB PJ Walker (FA-20)	S Sam Franklin Jr. (FA-20) DB Myles Hartsfield (FA-20) TE Giovanni Ricci (FA-20)			
2021	CB Jaycee Horn (1) WR Terrace Marshall Jr. (2) T Brady Christensen (3) TE Tommy Tremble (3) RB Chuba Hubbard (4) CB Keith Taylor Jr. (5b) WR Shi Smith (6b) DT Phil Hoskins (7)	C/G Pat Elflein (FA-21) T Cameron Erving (FA-21) LB Frankie Luvu (FA-21) LB Damien Wilson (FA-22 JAX)		CB CJ Henderson (TR-21 JAX) G Michael Jordan (WV-2 CIN)		
2022	T Ikem Ekwonu (1) LB Brandon Smith (4) DE Amaré Barno (6) G Cade Mays (6b)	DE Henry Anderson (FA-22) C/G Bradley Bozeman (UFA-22 BAL) G Austin Corbett (UFA-22 LAR) RB D'Onta Foreman (UFA-22 TEN) P Johnny Hekker (UFA-22 LAR) WR Rashard Higgins (UFA-22 CLE) DT Matt Ioannidis (FA-22 WAS) LB Cory Littleton (FA-22 LV) K Eddy Piñeiro (FA-22)		QB Baker Mayfield (TR-22 CLE) WR Laviska Shenault Jr. (TR-22 JAX)		

TRANSACTIONS

DATE	POS.	NAME	TRANSACTION	DATE	POS.	NAME	TRANSACTION
13-Sep	TE	Josh Babicz	Signed to practice squad	14-Aug	TE	Nate Becker	Waived
13-Sep	K	Taylor Bertolet	Released from practice squad	14-Aug	RB	Darius Bradwell	Waived
9-Sep	K	Taylor Bertolet	Signed to practice squad	14-Aug	T	Wyatt Miller	Waived
9-Sep	TE	Josh Babicz	Released from practice squad	11-Aug	TE	Ryan Izzo	Signed
6-Sep	DT	Daviyon Nixon	Signed to practice squad	11-Aug	CB	Devin Jones	Waived
6-Sep	DE	Drew Jordan	Released from practice squad	11-Aug	DE	Jacob Tuioti-Mariner	Placed on reserve/injured list
5-Sep	S	Marquise Blair	Practice squad	5-Aug	CB	Tae Hayes	Signed
5-Sep	DT	Daviyon Nixon	Waived	4-Aug	LS	Thomas Fletcher	Waived
5-Sep	DE	Henry Anderson	Signed	2-Aug	WR	Andrew Parchment	Waived
5-Sep	DE	Ra'Shuan Henry	Released from practice squad	2-Aug	CB	Devin Jones	Signed
5-Sep	WR	Preston Williams	Practice squad	1-Aug	CB	Jaycee Horn	Activated from Active/PUP list
2-Sep	S	Kenny Robinson	Released from practice squad Practice squad	29-Jul	CB CB	Duke Dawson	Signed
1-Sep	QB QB	Jacob Eason Sam Darnold		27-Jul 27-Jul	CB	Rashaan Melvin	Retired Placed on Active/PUP list
1-Sep 1-Sep	WR	C.J. Saunders	Injured reserve Practice squad	26-Jul	LB	Jaycee Horn Shaq Thompson	Placed on Active/PUP list
1-Sep	K	Eddy Piñeiro	Signed	12-Jul	QB	Baker Mayfield	Acquired Via Trade
31-Aug	S	Kenny Robinson	Practice squad	12-Jul	QB	Davis Cheek	Waived
31-Aug	WR	Derek Wright	Practice squad	6-Jun	WR	Talolo Limu-Jones	Waived
31-Aug	С	Sam Tecklenburg	Practice squad	6-Jun	WR	Keith Kirkwood	Signed
31-Aug	C	Tae Hayes	Practice squad	1-Jun	DE	Drew Jordan	Signed
31-Aug	CB	Tae Hayes	Practice squad	24-May	DE	Joe Jackson	Waived
31-Aug	CB	Madre Harper	Practice squad	16-May	TE	Jared Scott	Signed
31-Aug	LB	Arron Mosby	Practice squad	16-May	T	Wyatt Miller	Signed
31-Aug	TE	Josh Babicz	Practice squad	16-May	CB	Troy Pride Jr.	Waived
31-Aug	WR	Ra'Shaun Henry	Practice squad	14-May	S	Drew Hartlaub	Waived
31-Aug	S	Juston Burris	Practice squad	11-May	DE	Azur Kamara	Waived
31-Aug	DE	Drew Jordan	Practice squad	10-May	T	Ikem Ekwonu	Agreed to terms
31-Aug	RB	John Lovett	Practice squad	10-May	OL.	Cade Mays	Agreed to terms
31-Aug	DE	Austin Larkin	Practice squad	6-May	CB	Kalon Barnes	Agreed to terms
31-Aug	0L	Deonte Brown	Practice squad	4-May	K	Lirim Hajrullahu	Released
31-Aug	TE S	Colin Thompson	Practice squad Waived	3-May	DE WR	Amaré Barno Andre Roberts	Signed
30-Aug 30-Aug	WR	Kenny Robinson Derek Wright	Waived	3-May 28-Apr	DE	Brian Burns	Signed Fifth-year option exercised
30-Aug	WR	Brandon Zylstra	Terminated vested veteran	30-Apr	CB	Kalon Barnes	Drafted 242nd overall
30-Aug	LB	Isaiah Graham-Moblev	Waived	30-Apr	OL OL	Cade Mays	Drafted 199th overall
30-Aug	WR	Keith Kirkwood	Terminated vested veteran	30-Apr	DE	Amaré Barno	Drafted 189th overall
30-Aug	C	Sam Tecklenburg	Waived	30-Apr	LB	Brandon Smith	Drafted 120th overall
30-Aug	DT	Frank Herron	Waived	29-Apr	QB	Matt Corral	Drafted 94th overall
30-Aug	RB	Spencer Brown	Waived	28-Apr	T	Ikem Ekwonu	Drafted 6th overall
30-Aug	CB	Kalon Barnes	Waived	4-Apr	CB	Chris Westry	Signed
30-Aug	CB	Tae Hayes	Wavied	4-Apr	S	Sean Chandler	Re-signed
30-Aug	DE	Daryl Johnson	Wavied	25-Mar	S	Juston Burris	Re-signed
30-Aug	WR	C.J. Saunders	Waived	23-Mar	CB	Rashaan Melvin	Re-signed
30-Aug	CB	Madre Harper	Waived	22-Mar	LB	Cory Littleton	Signed
30-Aug	OL	Dennis Daley	Traded to Tennessee with 2024	19-Mar	CB	Donte Jackson	Re-signed
00.4			seventh-round pick for fifth-round pick	18-Mar	WR	DJ Moore	Signed four-year contract extension
30-Aug	LB	Arron Mosby	Waived	18-Mar	G/C	Bradley Bozeman	Signed unrestricted free agent
30-Aug	TE WR	Josh Babicz	Waived Waived	18-Mar	G S	Austin Corbett Xavier Woods	Signed unrestricted free agent
30-Aug 30-Aug	K	Ra'Shaun Henry Zane Gonzalez	Injured reserve	17-Mar 17-Mar	s RB	D'Onta Foreman	Signed unrestricted free agent Signed unrestricted free agent
30-Aug	LB	Julian Stanford	Injured reserve	17-Mar	WR	Rashard Higgins	Signed unrestricted free agent
30-Aug	LB	Josh Watson	Waived	16-Mar	DE	Morgan Fox	Released
30-Aug	WR	Laviska Shenault Jr.	Acquired Via Trade	16-Mar	WR	Brandon Zylstra	Re-signed
30-Aug	S	Juston Burris	Terminated vested veteran	15-Mar	DE	Marquis Haynes Sr.	Re-signed
30-Aug	OL	Mike Horton	Waived	15-Mar	S	Sean Chandler	Re-signed
30-Aug	WR	Charleston Rambo	Waived	14-Mar	CB	A.J. Bouye	Released
30-Aug	DE	Drew Jordan	Waived	9-Mar	K	Zane Gonzalez	Re-signed
30-Aug	RB	John Lovett	Wavied	25-Feb	TE	lan Thomas	Re-signed
30-Aug	DE	Austin Larkin	Waived	18-Feb	LB	Frankie Luvu	Re-signed
30-Aug	0L	Deonte Brown	Waived	11-Feb	DE	Joe Jackson	Signed to reserve/future contract
30-Aug	TE	Colin Thompson	Waived	10-Feb	LS	JJ Jansen	Re-signed
25-Aug	CB	Duke Dawson	Waived	15-Jan	RB	Darius Bradwell	Signed to reserve/future contract
23-Aug	TE	Jared Scott	Waived	11-Jan	0L	Austen Pleasants	Signed to reserve/future contract
23-Aug	CB	Duke Dawson	Injured reserve	11-Jan	DE	Austin Larkin	Signed to reserve/future contract
22-Aug	LB T	Khalan Tolson	Waived Waived	10-Jan	QB RB	PJ Walker Giovanni Picci	Signed to one-year contract extension
22-Aug 20-Aug	I LB	Austen Pleasants Shaq Thompson	Activated from Active/PUP list	10-Jan 10-Jan	TE	Giovanni Ricci Colin Thompson	Signed to one-year contract extension Signed to reserve/future contract
17-Aug	LB	Josh Watson	Signed	10-Jan	WR	C.J. Saunders	Signed to reserve/future contract
17-Aug 17-Aug	TE	Ryan Izzo	Waived	10-Jan	WR	Aaron Parker	Signed to reserve/future contract
16-Aug	DE	Jacob Tuioti-Mariner	Waived	10-Jan	0L	Aaron Monteiro	Signed to reserve/future contract
14-Aug	CB	Chris Westry	Waived	10-Jan	0L	Mike Horton	Signed to reserve/future contract
14-Aug	LB	Kamal Martin	Waived	10-Jan	DE	Frank Herron	Signed to reserve/future contract

TRANSACTIONS

DATE	POS.	NAME	TRANSACTION	DATE	POS.	NAME	TRANSACTION
10-Jan	CB	Madre Harper	Signed to reserve/future contract	23-Dec	DE	Austin Larkin	Placed on practice squad/COVID-19
10-Jan	RB	Spencer Brown	Signed to reserve/future contract	23-Dec	G	Dennis Daley	Placed on reserve/COVID-19 list
8-Jan	TE	Stephen Sullivan	Signed to the active roster from the	23-Dec	С	Pat Elflein	Placed on reserve/COVID-19 list
			practice squad	22-Dec	K	Alex Kessman	Signed to practice squad
8-Jan	WR	C.J. Saunders	Elevated as standard elevation	22-Dec	K	Zane Gonzalez	Placed on reserve/injured list
8-Jan	RB	Reggie Bonnafon	Elevated as standard elevation	22-Dec	K	Liram Hajrullahu	Signed
8-Jan	WR	Keith Kirkwood	Elevated as COVID-19 replacement	22-Dec	LB	Azur Kamara	Placed on reserve/COVID-19 list
8-Jan	DE	Frank Herron	Elevated as COVID-19 replacement	22-Dec	S	Sam Franklin	Placed on reserve/COVID-19 list
8-Jan	CB K	Madre Harper	Elevated as COVID-19 replacement	21-Dec	RB DE	Jacques Patrick	Released
8-Jan 8-Jan	r CB	Dominik Eberle Jalen Julius	Signed to practice squad Released from practice squad	21-Dec 21-Dec	CB	Azur Kamara A.J. Bouye	Claimed off waivers Placed on reserve/injured list
7-Jan	CB	Jaycee Horn	Reverted to reserve/injured list	18-Dec	DT	Derrick Brown	Placed on reserve/COVID-19 list
6-Jan	WR	Shi Smith	Placed on reserve/COVID-19 list	18-Dec	CB	Stantley Thomas-Oliver	
6-Jan	CB	Stephon Gilmore	Placed on reserve/COVID-19 list	18-Dec	WR	Willie Snead	Elevated as standard elevation
5-Jan	DE	Yetur Gross-Matos	Placed on reserve/COVID-19 list	18-Dec	RB	Reggie Bonnafon	Elevated as COVID-19 elevation
5-Jan	T	Cameron Erving	Placed on reserve/injured list	17-Dec	QB	Matt Barkley	Placed on reserve/COVID-19 list
5-Jan	WR	Terrace Marshall Jr.	Placed on reserve/injured list	16-Dec	TE	Colin Thompson	Signed to practice squad
5-Jan	DT	Jacob Tuioti-Mariner	Signed	16-Dec	LB	Josh Watson	Released
5-Jan	RB	Reggie Bonnafon	Activated from practice squad/	15-Dec	CB	Stantley Thomas-Oliver	Designated to return from IR
			COVID-19	15-Dec	QB	Sam Darnold	Designated to return from IR
5-Jan	QB	PJ Walker	Activated from reserve/COVID-19 list	14-Dec	TE	Colin Thompson	Released
5-Jan	TE	Tommy Tremble	Activated from reserve/COVID-19 list	14-Dec	RB	Christian McCaffrey	Placed on reserve/COVID-19 list
5-Jan	LB	Haason Reddick	Activated from reserve/COVID-19 list	14-Dec	T	Trent Scott	Activated from reserve/COVID-19 list
5-Jan	CB	Jalen Julius	Signed to practice squad	11-Dec	T	Cameron Erving	Activated from reserve/injured list
4-Jan	QB	Jordan Ta'amu	Released from practice squad	11-Dec	LB	Frankie Luvu	Activated from reserve/COVID-19 list
4-Jan	G	Patrick Omameh	Released from practice squad	11-Dec	OL	Patrick Omameh	Elevated to active roster via standard
4-Jan	K	Blake Haubeil	Released from practice squad	11 D.	DD	Danis Danis for	COVID elevation
3-Jan	DE	Darryl Johnson	Activated from reserve/COVID-19 list	11-Dec	RB	Reggie Bonnafon	Elevated to active roster via standard
3-Jan	C	Sam Tecklenburg	Activated from reserve/COVID-19 list	7 Dee	DD	Januara Datrials	COVID elevation
3-Jan 1-Jan	C DE	Matt Paradis Austin Larkin	Activated from reserve/COVID-19 list Elevated as standard elevation	7-Dec 7-Dec	RB WR	Jacques Patrick Matt Cole	Signed to practice squad Released
1-Jan	TE	Colin Thompson	Elevated as COVID-19 replacement	7-Dec 7-Dec	DE	Darryl Johnson	Activated from reserve/injured list
1-Jan	TE	Stephen Sullivan	Elevated as COVID-19 replacement	6-Dec	OL.	Trent Scott	Placed on reserve/COVID-19 list
1-Jan	G	Mike Horton	Elevated as COVID-19 replacement	6-Dec	T	Cameron Erving	Designated to return from IR
1-Jan	DB	Madre Harper	Elevated as COVID-19 replacement	4-Dec	LB	Frankie Luvu	Placed on reserve/COVID-19 list
1-Jan	RB	Spencer Brown	Elevated as COVID-19 replacement	30-Nov	CB	Donte Jackson	Placed on reserve/injured list
1-Jan	LB	Shaq Thompson	Activated from reserve/COVID-19 list	30-Nov	OL	Deonte Brown	Activated from reserve/injured list
1-Jan	DE	Marquis Haynes	Activated from reserve/COVID-19 list	29-Nov	RB	Christian McCaffrey	Placed on reserve/injured list
1-Jan	DE	Brian Burns	Activated from reserve/COVID-19 list	27-Nov	OL	Austen Pleasants	Elevated to active roster via standard
31-Dec	CB	Jaycee Horn	Placed on reserve/COVID-19 list				COVID elevation
31-Dec	TE	Tommy Tremble	Placed on reserve/COVID-19 list	27-Nov	WR	Matt Cole	Elevated to active roster via standard
31-Dec	S	Kenny Robinson	Activated from reserve/COVID-19 list				COVID elevation
31-Dec	WR	Brandon Zylstra	Activated from reserve/COVID-19 list	23-Nov	DT	Josh Avery	Released
30-Dec	DT	Frank Herron	Placed on practice squad/COVID-19	20-Nov	G	John Miller	Activated from reserve/injured list
00.0			list	20-Nov	CB	Stantley Thomas-Oliver	Placed on reserve/injured list
30-Dec	RB	Reggie Bonnafon	Placed on practice squad/COVID-19	16-Nov	DT	Josh Avery	Signed to practice squad
30-Dec	DE	Darryl Johnson	list Placed on reserve/COVID-19 list	16-Nov 13-Nov	P WR	Joseph Charlton Brandon Zylstra	Released
30-Dec	S	Kenny Robinson	Placed on reserve/COVID-19 list	13-Nov	S	Juston Burris	Activated from reserve/injured list Activated from reserve/injured list
30-Dec	CB	Rashaan Melvin	Activated from reserve/COVID-19 list	13-Nov	G	Mike Horton	Elevated to active roster via standard
30-Dec	DB	Tae Hayes	Signed to practice squad	13-1404	u	WING HOLLOTT	COVID elevation
30-Dec	QB	Jordan Ta'amu	Signed to practice squad	12-Nov	QB	Sam Darnold	Placed on reserve/injured list
29-Dec	QB	PJ Walker	Placed on reserve/COVID-19 list	12-Nov	LB	Josh Watson	Signed to practice squad
29-Dec	LB	Haason Reddick	Placed on reserve/COVID-19 list	12-Nov	QB	James Morgan	Released
29-Dec	G	Dennis Daley	Activated from reserve/COVID-19 list	11-Nov	QB	Cam Newton	Signed
29-Dec	С	Pat Elflein	Activated from reserve/COVID-19 list	11-Nov	DE	Damontre Moore	Signed to practice squad
29-Dec	K	Blake Haubeil	Signed to practice squad	10-Nov	G	Deonte Brown	Placed on reserve/injured list
29-Dec	DE	Austin Larkin	Placed on reserve/COVID-19 list	10-Nov	QB	Matt Barkleu	Signed
28-Dec	С	Sam Tecklenburg	Placed on reserve/COVID-19 list	10-Nov	G	Patrick Omameh	Signed to practice squad
28-Dec	S	Sam Franklin	Activated from reserve/COVID-19 list	9-Nov	T	Aaron Monteiro	Signed to practice squad
28-Dec	DE	Azur Kamara	Activated from reserve/COVID-19 list	9-Nov	QB	Josh Love	Released
28-Dec	QB	Matt Barkley	Released	8-Nov	C	Matt Paradis	Placed on reserve/injured list
27-Dec	DT	Daviyon Nixon	Placed on reserve/COVID-19 list	8-Nov	T	Cam Erving	Placed on reserve/injured list
27-Dec	DT	Phil Hoskins	Placed on reserve/COVID-19 list	8-Nov	LB	Clay Johnston	Released
27-Dec 27-Dec	DE DE	Marquis Haynes Brian Burns	Placed on reserve/COVID-19 list Placed on reserve/COVID-19 list	8-Nov 8-Nov	RB P	Royce Freeman Lachlan Edwards	Released Signed to active roster
27-Dec 27-Dec	LB	Shaq Thompson	Placed on reserve/COVID-19 list	8-Nov	WR	Aaron Parker	Placed on practice squad/injured
27-Dec 27-Dec	QB	Matt Barkley	Activated from reserve/COVID-19 list	6-Nov	RB	Christian McCaffrey	Activated from reserve/injured list
27-Dec 27-Dec	K	Alex Kessman	Released from practice squad	6-Nov	DB	Myles Hartsfield	Activated from reserve/injured list
26-Dec	C	Matt Paradis	Placed on reserve/COVID-19 list	6-Nov	P	Lachlan Edwards	Elevated to active roster via standard
26-Dec	WR	Brandon Zylstra	Placed on reserve/COVID-19 list				COVID elevation
25-Dec	QB	Sam Darnold	Activated from reserve/injured list	6-Nov	WR	Willie Snead	Elevated to active roster via standard
25-Dec	DT	Derrick Brown	Activated from reserve/COVID-19 list				COVID elevation
25-Dec	CB	Rashaan Melvin	Placed on reserve/COVID-19 list	2-Nov	WR	Devin Smith	Released
25-Dec	DE	Frank Herron	Elevated as standard elevation	2-Nov	QB	Josh Love	Signed to practice squad
				30-0ct	CB	Stephon Gilmore	Activated from PUP list

TRANSACTIONS

DATE	POS.	NAME	TRANSACTION	DATE	POS.	NAME	TRANSACTION
30-0ct	DE DE	Darryl Johnson	Placed on reserve/injured list	14-Sep	K	Ryan Santoso	Waived
30-0ct	P	Lachlan Edwards	Elevated to active roster via standard		DB	Myles Hartsfield	Placed on reserve/injured list
			COVID elevation	13-Sep	S	Jalen Julius	Signed to practice squad
30-0ct	WR	Keith Kirkwood	Elevated to active roster via standard		WR	Alex Erickson	Signed to active roster
			COVID elevation	13-Sep	WR	Omar Bayless	Released from practice squad
29-0ct	WR	Willie Snead	Signed to practice squad	11-Sep	WR	Alex Erickson	Elevated (COVID-19 Replacement)
29-0ct	DE	Frank Herron	Placed on practice squad/injured	to			
28-0ct	DT	Daviyon Nixon	Placed on reserve/injured list	active roster			
27-0ct	S	Juston Burris	Designated to return from IR	10-Sep	LB	Kamal Martin	Signed to practice squad
27-0ct	WR	Devin Smith	Signed to practice squad	10-Sep	S	Jalen Julius	Released from practice squad
27-0ct	DE	Austin Larkin	Signed to practice squad	7-Sep	CB	John Brannon	Signed to practice squad
25-0ct	P	Ryan Winslow	Released	6-Sep	G	John Miller	Placed on reserve/COVID-19 list
25-0ct	K	Dominik Eberle	Released	6-Sep	WR	Alex Erickson	Signed to practice squad
25-0ct	P	Lachlan Edwards	Signed to practice squad	6-Sep	K	Dominik Eberle	Signed to practice squad
25-0ct	G	John Miller	Placed on reserve/injured list	6-Sep	G	Mike Horton	Signed to practice squad
23-0ct	WR	Aaron Parker	Elevated to active roster via standard		RB QB	Royce Freeman James Morgan	Claimed off waivers
23-0ct	WR	Keith Kirkwood	COVID elevation Elevated to active roster via standard	2-Sep	WR		Signed to practice squad Signed to practice squad
23-001	WK	Keitii Kirkwood	COVID elevation	2-Sep 2-Sep	CB	Aaron Parker Rashaan Melvin	Released from practice squad
23-0ct	RB	Ameer Abdullah	Signed	2-Sep 1-Sep	G	Michael Jordan	Claimed off waivers
19-0ct	P	Ryan Winslow	Signed to active roster	1-Sep 1-Sep	S	Jalen Julius	Signed to practice squad
19-0ct	WR	Brandon Zylstra	Placed on reserve/injured list	1-Sep	S	Kenny Robinson	Signed to practice squad
19-0ct	RB	Reggie Bonnafon	Signed to practice squad	1-Sep	TE	Stephen Sullivan	Signed to practice squad
16-0ct	RB	Christian McCaffrey	Placed on reserve/injured list	1-Sep	DE	Frank Herron	Signed to practice squad
16-0ct	G	Deonte Brown	Placed on reserve/injured list	1-Sep	WR	Omar Bayless	Signed to practice squad
16-0ct	G	Michael Jordan	Signed to active roster	1-Sep	WR	C.J. Saunders	Signed to practice squad
16-0ct	RB	Spencer Brown	Elevated to active roster via standard		RB	Spencer Brown	Signed to practice squad
			COVID elevation	1-Sep	WR	Keith Kirkwood	Signed to practice squad
16-0ct	Р	Ryan Winslow	Elevated to active roster via standard		RB	Rodney Smith	Signed to practice squad
		COVID elevation		1-Sep	C	Sam Tecklenburg	Signed to practice squad
14-0ct	S	Doug Middleton	Released	1-Sep	T	Aaron Monteiro	Signed to practice squad
14-0ct	S	Sheldrick Redwine	Signed to practice squad	1-Sep	CB	Rashaan Melvin	Signed to practice squad
14-0ct	P	Joseph Charlton	Placed on reserve/injured list	1-Sep	WR	David Moore	Waived
14-0ct	S	Kenny Robinson	Signed to active roster	31-Aug	CB	A.J. Bouye	Placed on reserve/suspended list
14-0ct	P	Ryan Winslow	Signed to practice squad	31-Aug	RB	Rodney Smith	Waived
12-0ct	T	Austen Pleasants	Signed to practice squad	31-Aug	LS	Thomas Fletcher	Placed on reserve/injured list
11-0ct	RB	Rodney Smith	Released from practice squad	31-Aug	S	Kenny Robinson	Waived
9-0ct	RB	Rodney Smith	Elevated to active roster via standard		CB	Rashaan Melvin	Waived
			COVID elevation	31-Aug	RB	Reggie Bonnafon	Waived/Injured
9-0ct	S	Kenny Robinson	Elevated to active roster via standard		QB	Will Grier	Waived
			COVID elevation	31-Aug	С	Sam Tecklenburg	Waived
6-0ct	CB	Stephon Gilmore	Acquired via trade (NE)	31-Aug	TE	Stephen Sullivan	Waived
4-0ct	G	Michael Jordan	Released	31-Aug	0L	Aaron Monteiro	Waived
4-0ct	LB	Kamal Martin	Signed to active roster	31-Aug	WR	C.J. Saunders	Waived
4-0ct	WR CB	Matt Cole	Signed to practice squad	31-Aug	WR OL	Keith Kirkwood	Waived
4-0ct 2-0ct	RB	Jalen Julius	Released from practice squad Elevated to active roster via standard	31-Aug	DE	Mike Horton Frank Herron	Waived Waived
2-001	ND	Rodney Smith	COVID elevation	31-Aug	WR	Omar Bayless	Waived
2-0ct	S	Kenny Robinson	Elevated to active roster via standard		LB	Josh Bynes	Waived
2-001	3	Neilily Nobilison	COVID elevation	31-Aug	CB	Jalen Julius	Waived
28-Sep	S	Juston Burris	Placed on reserve/injured list	31-Aug	RB	Spencer Brown	Waived
28-Sep	C	Sam Tecklenburg	Signed to active roster	31-Aug	DE	Christian Miller	Waived
28-Sep	CB	Madre Harper	Signed to practice squad	30-Aug	DE	Darryl Johnson	Acquired via trade (BUF)
27-Sep	CB	Jaycee Horn	Placed on reserve/injured list	28-Aug	S	Doug Middleton	Waived
27-Sep	CB	Rashaan Melvin	Signed to active roster	28-Aug	LB	Jonathan Celestin	Waived
27-Sep	G	Mike Horton	Signed to practice squad	28-Aug	WR	Ishael Hyman	Waived
27-Sep	TE	Dan Arnold	Traded to Jacksonville (C.J. Henderson		RB	Darius Clark	Waived/Injured
2022 5th-rd	ound)			28-Aug	LB	Paddy Fisher	Waived
27-Sep	CB	C.J. Henderson	Acquired via trade (JAX)	28-Aug	T	Martez Ivey	Waived
23-Sep	С	Sam Tecklenburg	Elevated to active roster via standard	28-Aug	K	Joey Slye	Waived
			COVID elevation	27-Aug	S	Brian Cole	Waived
23-Sep	CB	Rashaan Melvin	Elevated to active roster via standard	26-Aug	K	Dominik Eberle	Waived
			COVID elevation	26-Aug	K	Ryan Santoso	Acquired via trade (NYG)
21-Sep	G	Pat Elflein	Placed on reserve/injured list	25-Aug	LB	Denzel Perryman	Traded to Las Vegas (2022 6th-rd
21-Sep	CB	A.J. Bouye	Activated from commissioner's				pick)
			suspended list to active roster	24-Aug	K	Dominik Eberle	Signed
18-Sep	С	Sam Tecklenburg	Elevated to active roster via standard	24-Aug	CB	LaDarius Wiley	Waived
			COVID elevation	24-Aug	DE	Kendall Donnerson	Waived
18-Sep	CB	Rashaan Melvin	Elevated to active roster via standard		DT	Caraun Reid	Waived
17.0	0.0		COVID elevation	23-Aug	DT	Walter Palmore	Waived
17-Sep	CB	Rashaan Melvin	Signed to practice squad	23-Aug	WR	Krishawn Hogan	Waived
17-Sep	CB	John Brannon	Released from practice squad	23-Aug	G	Marquel Harrell	Waived
15-Sep	G	John Miller	Activated from reserve/COVID-19 list		WR	Micah Simon	Waived
14-Sep	CB	Corn Elder	Signed to practice squad	19-Aug	DT	Walter Palmore	Free agent signing
14-Sep	K	Zane Gonzalez	Signed				

GAME-BY-GAME STARTERS

	2022 REGULAR SEASON													
						OFFENSE								
DATE	OPPONENT									WR				
9/11	Cleveland	Ikem Ekwonu	Brady Christensen	Pat Elflein	Austin Corbett	Taylor Moton	lan Thomas		Robbie Anderson	DJ Moore	Shi Smith	Christian McCaffrey		Baker Mayfield
9/18	at N.Y. Giants	Ikem Ekwonu	Brady Christensen	Pat Elflein	Austin Corbett	Taylor Moton	lan Thomas		Robbie Anderson	DJ Moore	Shi Smith	Christian McCaffrey		Baker Mayfield
9/25	New Orleans			-	-				-					
10/2	Arizona							-	-				-	
10/9	San Francisco		-					-	-				-	
10/16	at L.A. Rams	-		-	-	-			-				-	
10/23	Tampa Bay	-		-	-	-			-				-	
10/30	at Atlanta	-	-	-	-	-			-	-				-
11/6	at Cincinnati	-	-	-	-	-			-	-				-
11/10	Atlanta								-				-	
11/20	at Baltimore	-		-	-	-			-				-	-
11/27	Denver	-	-	-	-	-			-	-				-
12/11	at Seattle	-	-	-	-	-			-	-				-
12/18	Pittsburgh	-	-	-	-	-			-	-				-
12/24	Detroit		-	-	-	-			-				-	-
1/1	at Tampa Bay			-	-				-	-			-	
1/8	at New Orleans	-	-	-	-	-			-	-				-

	2022 REGULAR SEASON												
						DEFENSE							
DATE	OPPONENT					SAM	MIKE	WILL					
9/11	Cleveland	Yetur Gross-Matos	Matt Ioannidis	Derrick Brown	Brian Burns	Shaq Thompson	Damien Wilson	Frankie Luvu	Donte Jackson	Jaycee Horn		Xavier Woods	Jeremy Chin
9/18	at N.Y. Giants	Yetur Gross-Matos	Matt Ioannidis	Derrick Brown	Brian Burns	Shaq Thompson		Frankie Luvu	Donte Jackson	Jaycee Horn	Myles Hartsfield	Xavier Woods	Jeremy Chin
9/25	New Orleans	-											
10/2	Arizona	-											
10/9	San Francisco	-							-				
10/16	at L.A. Rams	-							-				
10/23	Tampa Bay	-											
10/30	at Atlanta	-											
11/6	at Cincinnati	-											
11/10	Atlanta	-					-		-	-			
11/20	at Baltimore	-					-		-	-			
11/27	Denver	-					-		-	-			
12/11	at Seattle	-											
12/18	Pittsburgh	-							-				
12/24	Detroit	-							-	-			
1/1	at Tampa Bay	-					-		-	-			
1/8	at New Orleans	-					-		-				

Rookies <u>underlined</u>.

PLAYER PARTICIPATION

					2022	REGULAR	SEASON	CAROLII	IA PANTE	IERS PLA	YER PAR	HICHPAT	ON								_
DI AVEDA	CLE	@ NYG		ARI	SF	@ LAR	TB	@ ATL	@ CIN	ATL	@ BAL	DEN	ON @ Sea	PIT		@ TB					
PLAYERS Henry Anderson	9/11	9/18	9/25	10/2	10/9	10/16	10/23	10/30	11/6	11/10	11/20	11/27	12/11	12/18	12/24	1/1	1/8	GP	GS	DNP 0	IN
Robbie Anderson	P WR	WR	-	-	-	-	-	-	-	-	-	-	-	-	-	-	-	2	2	ŏ	0
Josh Babicz	-	PS	-	-	-	-	-	-	-	-	-	-	-	-	-	-	-	0	0	0	0
Amare Barno	N	N	-	-	-	-	-	-	-	-	-	-	-	-	-	-	-	0	0	0	2
Taylor Bertolet	PS P	- P	-	-	-	-	-	-	-	-	-	-	-	-	-	-	-	0	0	0	0
Bradley Bozeman	PS	PS	-	-	-	-	-	-	-	-	-	-	-	-	-	-	-	0	0	0	0
Deonte Brown Derrick Brown	DT	DT	-	-	-	-	-	-	-	-	-	-	-	-	-	-	-	2	2	0	0
Brian Burns	DE	DE	-	1	-	-	-	-	-		-	-	-	-	-	-	-	2	2	ŏ	ŏ
Juston Burris	PS	PS	-	-	-	-	-	-	-	-	-	-	-	-	-	-	-	ō	Õ	ŏ	ŏ
Sean Chandler	P	l P	-	-	-	-	-	-	-	-	-	-	-	-	-	-	-	2	0	0	0
Jeremy Chinn	FS	FS	-	-	-	-	-	-	-	-	-	-	-	-	-	-	-	2	2	0	0
Brady Christensen	LT	LT	-	-	-	-	-	-	-	-	-	-	-	-	-	-	-	2	2	0	0
Austin Corbett	RG /R	RG IR	-	-	-	-	-	-	-	-	-	-	-	-	-	-	-	0	0	0	0
Matt Corral Sam Darnold	IR IR	IR IR	-	-	-	-	-	-	-	-	-	-	-	-	-	-	-	0	0	0	ö
Ikem Ekwonu	LT	ĽŤ	-		-	-	-	-	-	-	-	-	-	-	-	-	-	2		ň	ŏ
Pat Elflein	Č	C	-	-	-	-	-	-	-	-	-	-	-	-	-	-	-	2	2	ŏ	Ö
Cameron Erving	DNP	P	-	-	-	-	-	-	-	-	-	-	-	-	-	-	-	1	0	1	0
D'Onta Foreman	P	P	-	-	-	-	-	-	-	-	-	-	-	-	-	-	-	2	0	0	0
Sam Franklin Jr.	P	P	-	-	-	-	-	-	-	-	-	-	-	-	-	-	-	2	0	0	0
Zane Gonzalez	IR	IR	-	-	-	-	-	-	-	-	-	-	-	-	-	-	-	0	0	0	0
Isaiah Graham-Mobley Yetur Gross-Matos	IR DE	DE	-	+-	-	-		-	-		-	-	-	-		-	-	0	0	0	0
Madre Harper	PS	PS	-	+:-	-	-	H	-		-	-	-	H	-	-	-	-	6	ő	0	ŏ
Myles Hartsfield	P	SS	-	-	-	-	-	-	-	-	-	-	-	-	-	-	-	2	ĭ	ő	0
Tae Hayes	PS	PS	-	-	-	-	-	-	-	-	-	-	-	-	-	-	-	0	0	0	0
Marquis Haynes Sr.	P	P	-	-	-	-	-	-	-	-	-	-	-	-	-	-	-	2	0	0	0
Johnny Hekker	P	P	-	-	-	-	-	-	-	-	-	-	-	-	-	-	-	2	0	0	0
CJ Henderson	P	P	-	-	-	-	-	-	-	-	-	-	-	-	-	-	-	2	0	0	0
Rashard Higgins	DNP	DNP	-	-	-	-	-	-	-	-	-	-	-	-	-	-	-	0	2	2	0
Jaycee Horn Phil Hoskins	CB	CB //	-	-	-	-	-	-	-	-	-	-	-	-	-	-	-	1	ő	0	1
Chuba Hubbard	P	P	-	-	-	-	-	-		-	-	-	-	-	-	-	-	2	ő	0	Ô
Matt Ioannidis	DT	DT	-	-	-	-	-	-	-	-	-	-	-	-	-	-	-	2	2	Õ	ŏ
Donte Jackson	CB	CB	-	-	-	-	-	-	-	-	-	-	-	-	-	-	-	2	2	0	0
JJ Jansen	P	P	-	-	-	-	-	-	-	-	-	-	-	-	-	-	-	2	0	0	0
Michael Jordan	P	P	-	-	-	-	-	-	-	-	-	-	-	-	-	-	-	2	0	0	0
Austin Larkin	PS P	PS P	-	-	-	-	-	-	-	-	-	-	-	-	-	-	-	0	0	0	0
Cory Littleton	PS		-	-	-	-	-	-	-	-	-	-	-	-	-	-	-	0	0	0	0
John Lovett Frankie Luvu	WILL	PS WILL	-	-	-	-	-	-		-	-	-	-	-	-	-	-	2	2	0	ö
Terrace Marshall Jr.	DNP	P		-	-	-		-			-	-			-	-	-	1	2	1	ŏ
Baker Mavfield	QB	QB	-	-	-	-	-	-	-	-	-	-	-	-	-	-	-	2	2	Ô	0
Cade Mays	N	N	-	-	-	-	-	-	-	-	-	-	-	-	-	-	-	0	0	0	2
Christian McCaffrev	RB	RB	-	-	-	-	-	-	-	-	-	-	-	-	-	-	-	2	2	0	0
Marquan McCall DJ Moore	// WR	WR	-	-	-	-	-	-	-	-	-	-	-	-	-	-	-	1	Ō	0	1 0
DJ Moore	WR N	WR P	-	-	-	-	-	-	-	-	-	-	-	-	-	-	-	2	2	0	1
Arron Mosby Taylor Moton	RT	RT	-	-	-	-	-	-	-	-	-	-	-	-	-	-	-	2	2	0	0
Daviyon Nixon	PS	PS	-	-	-	-	-	-	-	-	-	-	-	-	-	-	-	0	0	0	ő
Eddy Piñeiro	P	P	-	1	-	-	-	-	-	-	-	-	-	-	-	-	-	2	ő	Ö	ŏ
Giovanni Ricci	P	P	-	-	-	-	-	-	-	-	-	-	-	-	-	-	-	2	0	0	0
Andre Roberts	P	İR	-	-	-	-	-	-	-	-	-	-	-	-	-	-	-	1	Ō	Ō	0
Bravvion Roy C.J. Saunders	P	P	-	-	-	-	-	-	-	-	-	-	-	-	-	-	-	2	0	0	l 0
C.J. Saunders	PS	PS	-	-	-	-	-	-	-	-	-	-	-	-	-	-	-	0	0	0	0
Laviska Shenault Jr.	N	N N	-	-	-	-	-	-	-	-	-	-	-	-	-	-	-	0	0	0	2
Brandon Smith Shi Smith	WR	WR	-	-	-	-	-	-	-	-	-	-	-	-	-	-	-	1 2	2	0	0
Julian Stanford	IR.	IR.	-	-	-	-	-	-	-	-	-	-	-	-	-	-	-	0	0	0	ö
Stephen Sullivan	N	P	-	-	-	-	-	-	-	-	-	-	-	-	-	-	-	ĭ	Ö	Ö	
Keith Taylor Jr.	P	P	-	-	-	-	-	-	-	-	-	-	-	-	-	-	-	2	0	ŏ	0
Sam Tecklenburg	PS	PS	-	-	-	-	-	-	-	-	-	-	-	-	-	-	-	Ō	0	0	0
Stantley Thomas-Oliver	P	P	-	-	-	-	-	-	-	-	-	-	-	-	-	-	-	2	0	0	0
an Thomas	TE	TE	-	-	-	-	-	-	-	-	-	-	-	-	-	-	-	2	2	0	0
Colin Thompson	PS	PS	-	-	-				-		-		-		-	-		0	0	0	0
Shaq Thompson	SAM	SAM	-	-	-	-	-	-	-	-	-	-	-	-	-	-	-	2	0	0	0
Tommy Tremble PJ Walker	DNP	DNP	-	-	-	-	-	-		-	-	-	-	-	-	-	-	0	0	2	8
Damien Wilson	MIKE	P	-	-	-	-	-	-		-	-	-	H -	-	-	-	-	2	1	6	ŏ
Kavier Woods	SS	SS	-	1	-	-	-	-	-	-	-	-	-	-	-	-	-	2	2	ŏ	Ö
Derek Wright	PS	PS	-	-	-	-	-	-	-	-	-	-	-	-	-	-	-	ō	ō	Ö	Ö
APS/Rold - Starter DNP - Did no	A alan D	Played INA	In a sali	10 1		eserve I	Not with te														_

CAPS/Bold = Starter, DNP = Did not play, P = Played, INA = Inactive, IR = Injured Reserve, - = Not with team

2022 TEAM STATS

WON 0, LOST 2							MATT B	HULE	(2 GAMES)	RUSHING	NO.		/DS	AVG		LONG
09/11	L	24-26		Cleve	de est				72.205	C. McCaffrey	25		135	5.4		49
)9/11)9/18		24-26 16-19			Y. Giants				73,843	B. Mayfield	11		41	3.7		17
J3/10	L								73,043	D. Foreman	4		14	3.5		7
		20	22 TEA	M STATI	STICS					D. Moore	1		7	7.0		7
								CAR	OPP.	C. Hubbard	1		3	3.0		3
IRST DOWNS								33	41	TEAM	42		200	4.8		49
Rushi								12	19	OPPONENTS	72	3	320	4.4		25
Passi								14	15	RECEIVING	TAR	NO.		YDS	AVG	LO
Penal								7	7	R. Anderson	13	8		134	16.0	7.
	Down-Mad							6/23	14/36	D. Moore	12	6		86	14.0	2
	Down Effic						26	5.1%	38.9%	C. McCaffrey	9	8		50	6.0	2
	h Down-Ma							1/1	2/3	S. Smith	9	2		14	7.0	1
	h Down Eff	ciency					100	0.0%	66.7%	I. Thomas	6	3		66	22.0	5
OTAL NET YARDS								536	620	G. Ricci	1	1		16	16.0	1
	Per Game						2	68.0	310.0	S. Sullivan	1	1		13	13.0	1
Total								104	144	T. Tremble	1	1		1	1.0	1
	Per Play							5.2	4.3	TEAM	52	30		380	12.7	7
ET YARDS RUSHING								200	320	OPPONENTS	62	40		323	8.1	2
	Per Game						1	0.00	160.0							
Total	Rushes							42	72	INTERCEPTIONS	NO.		/DS	AVG		LONG
	Per Rush							4.8	4.4	OPPONENTS	1		-4	-4.0		0
ET YARDS PASSING								336	300	FUMBLES	FUM		LST	FF		REC
Avg. I	Per Game						1	68.0	150.0	C. Hubbard	1		1	0		0
Sacke	ed/Yards Lo	st						6/44	4/23	R. Anderson	1		1	0		0
Gross	Yards							380	323	B. Mayfield	5		0	0		4
Attem	ots/Compl	etions					5	6/30	68/40	P. Elflein	i		0	0		0
Pct. o	f Completi	on					53	3.6%	58.8%	C. McCaffrey	ō		0	0		1
Had I	ntercepted							1	0	TEAM	8		2	n		5
UNTS/AVERAGE							10/	46.2	9/48.9	OPPONENTS	1		0	0		0
Net P	unting Ave	age						43.3	41.4				-			
PUNT RETURN/AVG.								3/9.0	5/5.8	PUNTING	NO.	YDS	AVG	NET	TB	IN
ICKOFF RETURN/AVG							5/	22.0	1/29.0	J. Hekker	10	462	46.2	43.3	0	4
NTERCEPTION RETUR								0/0.0	1/-4.0	TEAM	10	462	46.2	43.3	0	4
PENALTIES/YARDS								/134	17/133	OPPONENTS	9	440	48.9	41.4	2	2
UMBLES/BALL LOST								8/2	1/0	PUNT RETURNS	RET	FC		YDS	AVG	LO
OUCHDOWNS								4	3	S. Smith	2	0		17	8.5	9
Rushi	inσ							2	i	A. Roberts	1	1		10	10.0	1
Passi								2	2	TEAM	3	1		27	9.0	1
Retur								0	0	OPPONENTS	5	4		29	5.8	1
XTRA POINTS/ATTEM								4/4	3/3		J	4		28	3.0	- 19
WO POINT CONVERSI								0/0	0/0	KICKOFF RETURNS	NO.		/DS	AVG		LONG
IELD GOALS/ATTEMP								4/4	8/8	C. Hubbard	3		75	25.0		36
VG. TIME OF POSSES							2	2:49	37:11	A. Roberts	2		35	17.5		18
	0.0									TEAM	5		10	22.0		36
CORE BY PERIODS		Q1		Q2	Q3	Q4		OT	PTS	OPPONENTS	1		29	29.0		29
EAM		0		13	.7	20		0	40	FIELD GOALS	1-19	21	1-29	30-39		40-49
PPONENTS		6		17	10	12		0	45	E. Piñeiro	0/0		0/0	4/4		0/0
CORING	TD	RU	PA	RT	K-PAT	FG	2PT	S	PTS	TEAM	0/0		0/0	4/4		0/0
. Piñeiro	0	0	0	0	4/4	4/4	0	0	16	OPPONENTS	0/0		1/1	4/4		0/0
. Anderson	1	0	1	0	0/0	0/0	0	0	6	UPPUNENTS	0/0		1/1	4/4		U/U
. Mavfield	1	1	0	0	0/0	0/0	0	0	6							
C. McCaffrey	1	1	0	0	0/0	0/0	0	0	6							
		0	1	0	0/0	0/0	0	0	6							
Moore	1	U														
). Moore EAM	4	2	2	0	4/4	4/4	0	0	40							

2-Pt Conv: TM 0-0, OPP 0-0

E. Piñeiro: (34G) (31G, 32G, 38G) **OPP**: (26G, 34G, 36G, 58G) (36G, 33G, 51G, 56G)

SACKS: B. Burns 2.0, D. Wilson 1.0, M. Ioannidis 1.0, **TM** 4.0, **OPP** 6.0

PASSING	AII	CMP	YUS	CMP%	YUS/AII	עו	Ш%	101	INI%	LUNG	SAUK	LUSI	RATING	4
B. Mayfield	56	30	380	53.6	6.8	2	3.6	1	1.8	75t	6	44	79.5	٠.
TEAM	56	30	380	53.6	6.8	2	3.6	- 1	1.8	75t	6	44	79.5	
OPPONENTS	68	40	323	58.8	4.8	2	2.9	0	0.0	24	4	23	80.7	

2022 DEFENSIVE STATS

		2022 RE	GULAR SEA		INA PANTI Sh week 2	HERS DEFENSIV	E STATS				
PO:	S					<u>'</u>					
	PLAYER	TOTAL	TKL.	AST.	TFL	SACKS	PRES	FR	FF	INT.	PD
S	X. Woods	20	7	13	0	0.0	0	0	0	0	1
LB	F. Luvu	16	15	1	4	0.0	1	0	0	0	1
LB	S. Thompson	16	8	8	0	0.0	1	0	0	0	0
DE	B. Burns	12	9	3	2	2.0	4	0	0	0	0
S	J. Chinn	12	8	4	0	0.0	0	0	0	0	0
DT	D. Brown	9	2	7	0	0.0	1	0	0	0	1
CB	J. Horn	8	6	2	0	0.0	0	0	0	0	0
DE	M. Haynes Sr.	7	2	5	1	0.0	1	0	0	0	0
CB	D. Jackson	6	6	0	1	0.0	0	0	0	0	0
CB	C. Henderson	6	4	2	0	0.0	0	0	0	0	1
LB	D. Wilson	6	3	3	1	1.0	1	0	0	0	0
DT	M. loannidis	6	1	5	1	1.0	1	0	0	0	0
DE	H. Anderson	5	4	1	2	0.0	1	0	0	0	0
DE	Y. Gross-Matos	5	2	3	0	0.0	1	0	0	0	0
LB	C. Littleton	4	2	2	0	0.0	0	0	0	0	0
DT	M. McCall	3	2	1	1	0.0	0	0	0	0	0
DB	M. Hartsfield	3	1	2	0	0.0	0	0	0	0	1
DT	P. Hoskins	2	1	1	0	0.0	0	0	0	0	0
DT	B. Roy	2	1	1	0	0.0	1	0	0	0	0
	PANTHERS TOTALS	148	84	64	13	4.0	13	0	0	0	5
	OPP. TOTALS	91	58	33	10	6.0	10	1	3	1	11

Ast.=Assist, TFL=Tackle for a Loss, Int.=Interception, FR=Fumble Recovery, FF=Forced Fumble, PD=Pass Defense

	2022 PANTHERS	SPECIA	L TEAN	IS
PO:	S. PLAYER	TKL	AST.	COMB.
TE	G. Ricci	1	2	3
S	S. Franklin Jr.	2	0	2
S	S. Chandler	0	2	2
CB	S. Thomas-Oliver	1	0	1
DB	M. Hartsfield	0	1	1
TE	T. Tremble	0	1	1
	TOTALS	4	6	10

				DEFENSIVE STATS	BY RANK				
SACKS		INTERCEP	TIONS	TACKLES FO	R LOSS	PASSES DEF	ENSED	PRES	
PLAYER	NO.	PLAYER	NO.	PLAYER	NO.	PLAYER	NO.	PLAYER	NO.
B. Burns	2.0			F. Luvu	4	D. Brown	1	B. Burns	4
M. loannidis	1.0			H. Anderson	2	M. Hartsfield	1	H. Anderson	1
D. Wilson	1.0			B. Burns	2	C. Henderson	1	D. Brown	1
				M. Haynes Sr.	1	F. Luvu	1	Y. Gross-Matos	1
				M. loannidis	1	X. Woods	1	M. Haynes Sr.	1
				D. Jackson	1			M. Ioannidis	1
				M. McCall	1			F. Luvu	1
				D. Wilson	1			B. Roy	1
								S. Thompson	1
								D. Wilson	1

GAME-BY-GAME OFFENSE

				2022 RI	GULAE	R SEASI	ON PAN	THERS	GAME-	BY-GA	ME OFF	ENSE						
	09/11	09/18	09/25	10/02	10/09	10/16	10/23	10/30	11/06		11/20	11/27		12/18	12/24	01/01	01/08	
	CLE	@ NYG	NO	ARI	SF	@ Lar	ТВ	@ ATL	@ CIN	ATL	@ BAL	DEN	@ SEA	PIT	DET	@ TB	@ N0	Totals
FIRST DOWNS	ULL	NIG	NO	AIN	JI .	LAIN	10	AIL	CIIV	AIL	DAL	DLIN	JLA		DLI	ID	NU	Tutais
Total	15	18																33
Rushing	5 7	7																12
Passing		7																14
Penalty	3	4																7
THIRD DOWNS	11	12																23
Attempts Converted	4	2																23 6
Percentage	36.4	16.7																26.1
FOURTH DOWNS	00.1	20.7																
Attempts	0	1																1
Converted	0	1																1
Percentage	0	100.0																100.0
TOT. OFFENSE																		
Net Yards	261	275																536
Plays	50 5.2	54 5.1																104 5.2
Avg./Play	J.Z	J.1																J.Z
RUSHING Net Yards	54	146																200
Rush. Att.	19	23																42
Avg./Att.	2.8	6.3																4.8
PASSING																		
Net Yards	207	129																336
Attempts	27	29																56
Completions	16	14																30
Intercepted	1	0																1
Gross Yards	235 4.0	145 2.0																380 6.0
Sacked Yards Lost	28	16																44
ADVANCES		- 10																
Rushes	19	23																42
Completions	16	14																30
Totals	35	37																72
Total Drives	12	11																23
PENALTIES																		40
Number	8 96	5 38																13 134
Yards	96	38																134
FUMBLES Number	5	3																8
Lost	0	2																2
PUNTING							-											
Yards	250	212																462
Punts	5	5																10
Net Avg.	44.2	42.4																43.3
Gross Ävg.	50.0	42.4																46.2
SCORING																		
Points	24	16																40
Q1	0 7	0 6																0 13
Q2 Q3	0	7																7
Q4	17	3																20
OT OT	0	0																0
TD Rushing	2	0																2
TD Passing	1	1																2
TD KO Returns	0	0																0
TD Punt Returns TD Sp. Teams	0	0																0
TD Sp. Teams	0	0																Ö
FG Attempts	i	3																4
FG Made	1	3																4
Safety	0	0																0
2-Pt Attempts	0	0																0
2-Pt Made Time of Possession	0 21:34	0 24:03																0 45:37
11116 01 1 02262210[]	۷1:34	۷4:03																70.07

GAME-BY-GAME DEFENSE

Public P					2022 RI	GULA	R SEAS	ON PAN	THERS	GAME-	BY-GA	ME DE	ENSE						
TINES TO MAY 19		09/11					10/16		10/30	11/06		11/20			12/18	12/24			
FIRST DUMNS		CLE		NΟ	ΔRI	SF		TR			ΔТΙ		DEN		PIT	DFT			Totals
Total	FIRST DOWNS	ULL	NIG	NU	AINI	JI	LAIN	10	AIL	UIIV	AIL	DAL	DLIN	JLA		DLI	10	110	Tutais
Passing 7 8 15 THIRD DOWNS Altempts 18 18 36 Converted 8 6 14 Poercentage 44.4 33.3 38.9 FUERT DOWNS 3 3.89 FUERT DOWNS 1 1 Altempts 5.00 100.0 66.7 TOT. OFFEKSE 8 66.7 New Yards 35 25 25 Pluys 35 25 25 Pluys 74 70 44 Aug, Play 48 3.3 32 Rush Att 39 33 32 Rush Att 39 33 32 Rush Att 39 33 32 Rush Yards 14 70 Aug, Att 39 33 32 Rush Yards 13 152 Rush Yards 14 74 Aug, Att 39 33																			
Penalty			8																
THIRD DOWNS 18 18 18 36 36 36 37 38 38 38 38 38 38 38																			
Attempts 18 18 14 Percentage 44.4 33.3 38.9 98.9 Percentage 44.4 33.3 38.9 98.9 Attempts 2 1 2 3 3 2 2 4 3 3 3 2 2 4 4 4 4 4 4 4 4 4 4 4 4 4 4		5	2																
Converted 8 6 14 33.3 38.9 FOURTH DOWNS		10	10																20
Percentage																			
Ref																			
Altempts			00.0																
Converted 1 1 0 65.7 TOT. OFFEKSE 86.7 CROPERISE 4.3 A3 A2 A8 A3 A3 A2 A8 A3 A3 A2 A8 A4 A4 A9 A9 A3 A2 A8 A9 A3 A2 A8 A4 A4 A9 A9 A4 A4 A9 A9 A4 A9 A9 A8 A9 A		2	1																3
Net Yards																			
Net Yards	Percentage	50.0	100.0																66.7
Plays																			
Avg_Play																			
RUSHING	Plays		7 Q																
Net Yards 217 103 320 72 Avg./Att. 5.6 3.1 4.4 4.4 PASSINE 300 Attempts 34 34 68 80 Attempts 34 34 68 68 68 60 40 Intercepted 0 0 0 0 10 <td< td=""><td></td><td>4.0</td><td>5.0</td><td></td><td></td><td></td><td></td><td></td><td></td><td></td><td></td><td></td><td></td><td></td><td></td><td></td><td></td><td></td><td>7.0</td></td<>		4.0	5.0																7.0
Rush. Att 39 33 Avg./Att 56 3.1 PASSINE 300 Net Yards 138 162 Net Yards 34 34 Scompletions 18 22 Intercepted 0 0 Gross Yards 147 176 323 Sacked 1.0 3.0 4.0 Yards Lost 9 14 4.0 Yards Lost 9 14 23 ADVANCES 8 22 Rushes 39 3 72 Completions 18 22 40 Completions 18 22 40 Totals 57 55 112 Total Drives 11 12 23 PENALTIES 112 23 Number 9 8 17 Yards 71 62 13 Total Drives 1 0 0 PUNTINE 1 0 0 Yards 17 62 1 Yards 18 2 44 Yards 18 5 9 Net Avg. 39.3 43.2 4		217	103																320
Aug. Aug. Aug. Aug. Aug. Aug. Aug. Aug.																			
PASSING Net Tards																			
Net Yards 138 162 300 Attempts 34 34 68 Completions 18 22 40 intercepted 0 0 0 Gross Yards 147 176 323 Sacked 1.0 3.0 4.0 Yards Lost 9 14 23 Rushes 39 33 72 Completions 18 22 40 Totals 57 55 112 102 Total Drives 11 12 23 112 Total Drives 11 12 23 133 12 PEMALTIES Number 1 62 133 133 112 10 11 Lost 0 0 112 10 11 Lost 0 0 0 0 0 0 0 0 0 0 0 0 0 0 0 0 0 <t< td=""><td></td><td></td><td></td><td></td><td></td><td></td><td></td><td></td><td></td><td></td><td></td><td></td><td></td><td></td><td></td><td></td><td></td><td></td><td></td></t<>																			
Completions 18 22 40 Intercepted 0 0 0 Gross Yards 147 176 323 Sacked 1.0 3.0 4.0 Yards Lost 9 14 23 ADVANCES Rushes 39 33 72 Completions 18 22 40 Totals 57 55 112 Total Drives 11 12 23 PENALTIES Number 9 8 17 Yards 71 62 133 FUMBLES Number 1 0 0 Punts 4 40 Yards 187 253 440 Punts 4 5 9 Net Avg. 39.3 43.2 441 Gross Avg. 46.8 50.6 48.9 SCORING 9 17 <t< td=""><td>Net Yards</td><td></td><td></td><td></td><td></td><td></td><td></td><td></td><td></td><td></td><td></td><td></td><td></td><td></td><td></td><td></td><td></td><td></td><td></td></t<>	Net Yards																		
Intercepted																			
Gross Yards 147 176 323 Sacked 1.0 3.0 4.0 Yards Lost 9 14 23 ADVANCES Rushes 39 33 Completions 18 22 40 Totals 57 55 51 112 223 PENALTIES Number 9 8 71 62 117 Yards 71 62 117 Yards 71 62 118 FUBBLES Number 1 0 0 0 0 0 PUNTINE Yards 187 253 PUNT 4 5 99.3 43.2 SCORINE Points 4 5 99.3 43.2 SCORINE Points 26 19 0 41.4 Gross Avg. 46.8 50.6 48.9 SCORINE Points 26 19 0 17 Q4 6 6 6 0 12 Q1 17 0 0 0 17 Q4 6 6 6 0 12 Q1 Q4 Correspondent of the start of the																			
Sacked 1.0 3.0 4.0 Yards Lost 9 14 23 ADVANCES Rushes 39 33 72 Completions 18 22 40 40 Totals 57 55 112 23 PENALITES Number 1 12 23 FUMBLES Number 9 8 17 17 133 17 133 17 183 19 187 187 187 187 187 187 187 187 187 187 187 187 187 187 187 187 187 187 187 188 187 253 440 188																			
Yards Lost 9 14 23 ADVANCES 8 72 Rushes 39 33 72 Completions 18 22 40 Totals 57 55 11 12 23 PENALTIES Number 9 8 17 Yards 13 FUMBLES Number 1 0 1 1 Yards 187 253 440 1 PUNTING 1 1 2 1 Yards 187 253 440 9 Net Avg. 39.3 43.2 440 9 Net Avg. 39.3 43.2 41.4 45.5 9 9 Net Avg. 49.3 45.6 9 9 Net Avg. 45.9 45.9 17 0 45.9 17 0 17 0 0 17 0 0 17 0 0 17 0																			
ADVANCES Rushes 39 33 72 Completions 18 22 40 Totals 57 55 112 71 71 71 71 71 71 71 71 71 71 72 72 72 71 72																			23
Rushes 39 33 72 Completions 18 22 40 Totals 57 55 112 Total Drives 11 12 23 PENALTIES Number 9 8 17 Yards 71 62 133 FUMBLES Number 1 0 0 Pulmine 1 1 Vards 187 253 440 Punts 4 5 9 Net Avg. 39.3 43.2 41.4 Gross Avg. 46.8 50.6 32 SCORING 8 6 Points 26 19 45 Q1 0 6 2 Q2 17 0 1 Q4 6 6 6 Q1 0 0 1 Q4 6 6 6																			
Totals		39																	72
Total Drives																			
PENALTIES Number																			
Number		11	12																23
Yards 71 62 133 FUMBLES Number 1 0 0 PUNTING Yards 187 253 440 Punts 4 5 9 Net Avg. 39.3 43.2 41.4 Gross Avg. 46.8 50.6 48.9 50.6 48.9 50.6 48.9 50.6 48.9 50.6 48.9 50.0 48.9 50.0 48.9 50.0 48.9 50.0 48.9 50.0 48.9 50.0 48.9 50.0 48.9 50.0 48.9 50.0 48.9 50.0 48.9 50.0 48.9 50.0 48.9 50.0 48.9 50.0 60.0 60.0 60.0 60.0 60.0 60.0 10.0 10.0 10.0 10.0 10.0 10.0 13.0 10.0 10.0 10.0 10.0 10.0 10.0 10.0 10.0 10.0 10.0 10.0 10.0 10.0<		q	Q																17
FUMBLES																			
Number																			
Control		1	0																1
Yards 187 253 440 Punts 4 5 9 Net Avg. 39.3 43.2 41.4 Gross Avg. 46.8 50.6 48.9 SCORING Points 26 19 45 01 0 6 6 02 17 0 17 03 3 7 10 04 6 6 12 0T 0 0 12 0T 0 0 12 0T 0 0 1 DP vant Returns 0 0 0 DP vant Returns 0 0 0 D Def. Returns 0 0 0 TD Def. Returns 0 0 0 TG Altempts 4 4 4 FG Made 4 4 8 Safety 0 0 0 2-Pt Made		0	0																0
Punts 4 5 Net Avg. 39.3 43.2 Gross Avg. 46.8 50.6 SCORING Points 26 19 6 6 02 17 0 03 3 7 04 6 6 0T 0 0 0D Rushing 1 0 1D Passing 1 1 1D Passing 1 1 1D Punt Returns 0 0 1D Sp. Teams 0 0 1D Def. Returns 0 0 TO Ed. Returns 0 0 TO Ed. Returns 0 0 FG Attempts 4 4 8 Safety 0 0 2-Pt Attempts 0 0 2-Pt Made 0 0																			
Net Avg. 39.3 43.2 41.4 48.9	Yards																		
Gross Avg. 46.8 50.6 48.9 SCORING Points 26 19 45 01 0 6 6 02 17 0 17 03 3 7 10 04 6 6 12 0T 0 0 12 0T 0 0 1 1D Passing 1 1 1 1D Passing 1 1 2 1D Ko Returns 0 0 0 1D Punt Returns 0 0 0 1D Sp. Teams 0 0 0 1D Def. Returns 0 0 0 1D Def. Returns 0 0 0 2FG Made 4 4 8 8afety 0 0 0 2-Pt Made 0 0 0 2-Pt Made 0 0																			
SCORING																			
Points		40.0	50.0																TU.J
Q1 0 6 Q2 17 0 Q3 3 7 Q4 6 6 OT 0 0 DE Rushing 1 0 TD Passing 1 1 TD Passing 1 1 TD Punt Returns 0 0 TD Punt Returns 0 0 TD Sp. Teams 0 0 TD Def. Returns 0 0 TG Attempts 4 4 FG Made 4 4 Safety 0 0 2-Pt Attempts 0 0 2-Pt Made 0 0		26	19																45
Q2 17 0 17 Q3 3 7 10 Q4 6 6 6 QT 0 0 TD Rushing 1 0 TD Passing 1 1 TD KO Returns 0 0 TD Funt Returns 0 0 TD Sp. Teams 0 0 TD Def. Returns 0 0 TD Def. Returns 0 0 TG Attempts 4 4 FG Made 4 4 Safety 0 0 2-Pt Attempts 0 0 2-Pt Made 0 0		0	6																6
Q4 6 6 OT 0 0 TD Rushing 1 0 TD Passing 1 1 TD KOR Returns 0 0 TD Punt Returns 0 0 TD Sp. Teams 0 0 TD Def, Returns 0 0 TG Attempts 4 4 FG Made 4 4 Safety 0 0 2-Pt Attempts 0 0 2-Pt Made 0 0 2-Pt Made 0 0	Q2	17	0																17
OT DRUSHING 0 TD Rushing 1 DP Assing 1 1 1 TD PASSING 1 1 1 2 1 TD KO Returns 0 0 0 TD Sp. Teams 0 0 0 TD Def. Returns 0 0 0 FG Made 4 4 4 Safety 0 2-Pt Attempts 0 2-Pt Made 0 0 0																			
TD Rushing																			
TD Passing 1 1 1 TD Passing 1 1 1 TD Kor Returns 0 0 TD Sp. Teams 0 0 TD Sp. Teams 0 0 TD Def. Returns 0 0 TD Def. Returns 0 0 TD GATEMPTS 4 4 FG Attempts 4 4 Safety 0 0 0 2-Pt Attempts 0 0 2-Pt Made 0 0 0 0 0 0 0 0 0 0 0 0 0 0 0 0 0 0 0																			
TD KO Returns 0 0 0 0 1 1 1 1 1 1																			
TD Punt Returns 0 0 TD Sp. Teams 0 0 TD Def. Returns 0 0 FG Attempts 4 4 FG Made 4 4 Safety 0 0 2-Pt Attempts 0 0 2-Pt Made 0 0 0 0 0		0	0																0
TD Def. Returns 0 0 FG Attempts 4 4 FG Made 4 4 Safety 0 0 2-Pt Attempts 0 0 2-Pt Made 0 0 0 0 0	TD Punt Returns																		
FG Attempts 4 4 8 FG Made 4 4 8 Safety 0 0 0 2-Pt Attempts 0 0 0 2-Pt Made 0 0 0																			
FG Made 4 4 8 8 Safety 0 0 0 0 0 0 0 0 0 0 0 0 0 0 0 0 0 0 0																			
Safety 0 0 2-Pt Attempts 0 0 2-Pt Made 0 0																			
2-Pt Attempts 0 0 0 0 2-Pt Made 0 0 0																			
2-Pt Made 0 0																			
Time of Possession 38:26 35:57 74:23																			
	Time of Possession	38:26	35:57																74:23

SCORING BREAKDOWN & TURNOVER SUMMARY

			(A	S OF S	EP 20,	2022, 1	:34	PM EDT)						202	2 : REGU	LAR SEASON
					PAN	THERS					OPPO	NENT	S		POINT	OVERALL
DATE	OPPONENT	W/L/T	1ST	2ND	3RD	4TH	OT	TOTAL	1ST	2ND	3RD	4TH	OT	TOTAL	DIFF	RECORD
9/11	Cleveland	L	0	7	0	17		24	0	17	3	6		26	-2	0-1
9/18	at N.Y. Giants	L	0	6	7	3		16	6	0	7	6		19	-3	0-2
9/25	New Orleans															
10/2	Arizona															
10/9	San Francisco															
10/16	at L.A. Rams															
10/23	Tampa Bay															
10/30	at Atlanta															
11/6	at Cincinnati															
11/10	Atlanta															
11/20	at Baltimore															
11/27	Denver															
12/11	at Seattle															
12/18	Pittsburgh															
12/24	Detroit															
1/1	at Tampa Bay															
1/8	at New Orleans															
	2022 TOTALS	0-2	0	13	7	20		40	6	17	10	12		45	-5	0-2
	AVG/GAME		0.0	6.5	3.5	10.0		20.0	3.0	8.5	5.0	6.0		22.5	-2.5	

DATE OPPONENT	CAR +/- Ratio	CAR Takes	POINTS OFF Takes	CAR GIVES	POINTS OFF GIVES	POINTS OFF To ratio
09/11 Cleveland	-1	0 (0 FUM, 0 INT)	0	1 (0 FUM, 1 INT)	7	-7
09/18 at N.Y. Giants	-2	0 (0 FUM, 0 INT)	0	2 (2 FUM, 0 INT)	6	-6
09/25 New Orleans						
10/02 Arizona						
10/09 San Francisco						
10/16 at L.A. Rams						
10/23 Tampa Bay						
10/30 at Atlanta						
11/06 at Cincinnati						
11/10 Atlanta						
11/20 at Baltimore						
11/27 Denver						
12/11 at Seattle						
12/18 Pittsburgh						
12/24 Detroit						
01/01 at Tampa Bay						
01/08 at New Orleans						
TOTALS	-3	O (O FUM, O INT)	0	3 (2 FUM, 1 INT)	13	-13

SCORING DRIVES

			P.A	NTHERS 202	2 REGULAR :	SEASON SCORING	DRIVES			
DATE	OPPONENT	ACQUIRED	DRIVE Start	PLAYS	YARDS	Q-TIME	FIRST DOWNS	SCORING PLAY	CAR	OPF
09/11	Cleveland	Kickoff	CAR 25	6	75	Q2-2:49	3	C. McCaffrey: 1-yard run	7	14
		Punt	CAR 25	11	75	Q3-4:44	5	Q4: B. Mayfield: 7-yard run	14	20
		Kickoff	CAR 25	1	75	Q4-0:11	1	R. Anderson: 75-yard pass from B. Mayfield	21	23
		Punt	CAR 20	7	64	Q4-1:01	3	E. Piñeiro: 34-yard FG	24	23
09/18	at N.Y. Giants	Kickoff	CAR 29	13	58	Q1-5:15	4	Q2: E. Piñeiro: 31-yard FG	3	6
		Punt	NYG 48	10	34	Q2-4:23	3	E. Piñeiro: 32-yard FG	6	6
		Punt	CAR 33	3	67	Q3-1:00	4	D. Moore: 16-yard pass from B. Mayfield	13	6
		Kickoff	CAR 25	5	55	Q4-1:45	2	E. Piñeiro: 38-yard FG	16	16
09/25	New Orleans									
10/02	Arizona									
10/09	San Francisco									
10/16	at L.A. Rams									
10/23	Tampa Bay									
10/30	at Atlanta									
11/06	at Cincinnati									
11/10	Atlanta									
11/20	at Baltimore									
11/27	Denver									
12/11	at Seattle									
12/18	Pittsburgh									
12/24	Detroit									
01/01	at Tampa Bay									
01/08	at New Orleans									
	AVG			7.0	62.9	2:38	3.1			
	TOTALS			56	503	21:08	25			

BIG PASS PLAYS (20+ YARDS)

			2	022 RE0	GULAR SEASON -	BIG PASS PLA	YS (20-	+ YARDS)			
DATE	OPPONENT	QTR	PANTHERS PLAYER	YDS.	DOWN	RESULT	QTR	OPP. PLAYER	YDS.	DOWN	RESULT
09/11	Cleveland	2	Baker Mayfield -> Ian Thomas	50	1-10-CAR 48	Touchdown	2	Jacoby Brissett -> Kareem Hunt	24	3-13-CLE 37	Field Goal
		4	Baker Mayfield -> Robbie Anderson	75T	1-10-CAR 25	Touchdown					
		4	Baker Mayfield -> DJ Moore	26	1-10-CAR 20	Field Goal					
		4	Baker Mayfield -> Christian McCaffrey	21	2-6- 50	Field Goal					
09/18	at N.Y. Giants	3	Baker Mayfield -> DJ Moore	29	1-10-CAR 33	Touchdown	4	Daniel Jones -> David Sills V	24	3-10-NYG 35	Field Goal
09/25	New Orleans				-						
10/02	Arizona				-						
10/09	San Francisco										
10/16	at L.A. Rams		-		-			-			
10/23	Tampa Bay										
10/30	at Atlanta				-						
11/06	at Cincinn ati				-						
11/10	Atlanta										
11/20	at Baltimor e				-						
11/27	Denver				-						
12/11	at Seattle										
12/18	Pittsburgh		-								-
12/24	Detroit										
01/01	at Tampa Bay				-						
01/08	at New Orleans				-						
TOTALS		5 - 20	01 (40.2), 1 TDS				2 - 48	3 (24.0), O TDS			

BIG RUN PLAYS (10+ YARDS)

				2022 R	EGULAR SEASON - BI	G RUN PLAYS (10	0+ YARD	S)			
DATE	OPPONENT	QTR	PANTHERS PLAYER	YDS.	DOWN	RESULT	QTR	OPP. PLAYER	YDS.	DOWN	RESULT
09/11	Cleveland		NONE				1	Nick Chubb	11	1-10-CLE 35	Downs
							2	Nick Chubb	25	3-2-CLE 46	Touchdown
							2	Kareem Hunt	24T	2-5-CAR 24	Touchdown
							3	Anthony Schwartz	15	1-10-50	Field Goal
							3	Nick Chubb	20	1-10-CAR 35	Field Goal
							4	Nick Chubb	16	1-10- 50	Field Goal
09/18	at N.Y. Giants	3	Baker Mayfield	17	1-10-NYG 38	Touchdown	3	Saquon Barkley	16	1-10-NYG 41	Touchdown
		4	Christian McCaffrey	49	1-10-CAR 25	Field Goal	3	Saquon Barkley	15	1-10-NYG 9	Field Goal
							4	Saquon Barkley	10	1-10-NYG 25	Field Goal
							4	Gary Brightwell	14	3-1-NYG 44	Field Goal
							4	Daniel Jones	11	3-6-NYG 40	End Game
09/25	New Orleans										
10/02	Arizona										
10/09	San Francisco										
10/16	at L.A. Rams										
10/23	Tampa Bay										
10/30	at Atlanta										
11/06	at Cincinnati										
11/10	Atlanta										
11/20	at Baltimore										
11/27	Denver										
12/11	at Seattle										
12/18	Pittsburgh										
12/24	Detroit										
01/01	at Tampa Bay										
01/08	at New Orleans										
TOTALS		2 - 66	G (33.0), O TDS				11 - 1	77 (16.1), 1 TDS			

DRIVE CHARTS

٧	VEEK	EEK 1: PANTHERS 24, BROWNS 26																		S	EΡ	ΓEΝ	ИB	ER 11	, 2022
	∕ ₽	ANTI	I ER	S										殦 B	ROW	NS									
#	RECD	LOST	POSS	OBTAINED	BEGAN	PLAYS	YDS	PEN	NET	1ST	ENDED	GIVEN UP	#	RECD	LOST	POSS	OBTAINED	BEGAN	PLAYS	YDS	PEN	NET	1ST	ENDED	GIVEN UP
1	15:00	13:29	1:31	Kickoff	CAR 22	3	-1	0	-1	0	CAR 21	Punt	1	13:29	09:17	4:12	Punt	CLE 35	8	29	0	29	2	CAR 36	Downs
2	09:17	06:45	2:32	Downs	CAR 36	3	6	-10	-4	0	CAR 32	Punt	2	06:45	01:53	4:52	Punt	CLE 35	8	29	-5	24	2	CAR 41	Punt
3	01:53	14:52	2:01	Punt	CAR 5	5	0	3	3	1	CAR 8	Punt	3	14:52	13:54	0:58	Punt	CLE 44	3	2	0	2	0	CLE 46	Punt
4	13:54	12:26	1:28	Punt	CAR 8	5	12	0	12	1	CAR 20	Int	4	12:26	10:49	1:37	Int	CAR 42	3	8	34	42	2	CAR 1	TD
5	10:49	09:19	1:30	Kickoff	CAR 25	3	3	0	3	0	CAR 28	Punt	5	09:19	04:46	4:33	Punt	CLE 22	8	78	0	78	3	CAR 24	TD
6	04:46	01:57	2:49	Kickoff	CAR 25	6	75	0	75	3	CLE 1	TD	6	01:57	00:21	1:36	Kickoff	CLE 40	9	42	10	52	3	CAR 8	Field Goal
7	00:21	00:00	0:21	Kickoff	CAR 25	2	-1	0	-1	0	CAR 25	End Half	7	15:00	07:42	7:18	Kickoff	CLE 26	13	63	-5	58	4	CAR 16	Field Goal
8	07:42	04:24	3:18	Kickoff	CAR 18	4	-3	6	3	1	CAR 21	Punt	8	04:24	02:35	1:49	Punt	CLE 33	3	8	-5	3	0	CLE 36	Punt
9	02:35	12:51	4:44	Punt	CAR 25	11	75	0	75	5	CLE 7	TD	9	12:51	06:13	6:38	Kickoff	CLE 25	10	57	0	57	3	CAR 18	Field Goal
10	06:13	06:02	0:11	Kickoff	CAR 25	1	75	0	75	1	CAR 25	TD	10	06:02	02:14	3:48	Kickoff	CLE 25	7	19	0	19	2	CLE 44	Punt
11	02:14	01:13	1:01	Punt	CAR 20	7	49	15	64	3	CLE 16	Field Goal	11	01:13	00:08	1:05	Kickoff	CLE 25	6	20	15	35	2	CAR 40	Field Goal
12	00:08	00:00	0:08	Kickoff	CAR 25	1	-3	0	-3	0	CAR 25	End Game													

N	VEEK	EEK 2: PANTHERS 16, GIANTS 19																		S	EΡ	TEI	ИB	ER 1	8, 2022
	♠ P	ANTI	IER:	S										ny g	IANT	S									
#	RECD	LOST	POSS	OBTAINED	BEGAN	PLAYS	YDS	PEN	NET	1ST	ENDED	GIVEN UP	#	RECD	LOST	POSS	OBTAINED	BEGAN	PLAYS	YDS	PEN	NET	1ST	ENDED	GIVEN UP
1	15:00	14:52	0:08	Kickoff		0	0	0	0	0		Fumble	1	14:52	12:50	2:02	Fumble	CAR 22	4	4	0	4	0	CAR 18	Field Goal
2	12:50	10:17	2:33	Kickoff	CAR 25	5	10	5	15	1	CAR 36	Fumble	2	10:17	02:30	7:47	Fumble	CAR 40	13	25	0	25	3	CAR 15	Field Goal
3	02:30	12:15	5:15	Kickoff	CAR 29	13	58	0	58	4	NYG 13	Field Goal	3	12:15	08:49	3:26	Kickoff	NYG 25	5	18	-10	8	1	NYG 33	Punt
4	08:49	06:04	2:45	Punt	CAR 20	6	28	-5	23	1	CAR 43	Punt	4	06:04	05:19	0:45	Punt	NYG 11	3	4	0	4	0	NYG 15	Punt
5	05:19	00:56	4:23	Punt	NYG 48	10	34	0	34	3	NYG 14	Field Goal	5	00:56	00:00	0:56	Kickoff	NYG 25	3	9	0	9	0	NYG 34	End Half
6	13:27	12:27	1:00	Punt	CAR 33	3	62	5	67	4	NYG 16	TD	6	15:00	13:27	1:33	Kickoff	NYG 25	3	-1	0	-1	0	NYG 24	Punt
7	09:19	06:39	2:40	Kickoff	CAR 39	5	15	0	15	1	NYG 46	Punt	7	12:27	09:19	3:08	Kickoff	NYG 25	8	75	0	75	5	CAR 16	TD
8	04:51	03:14	1:37	Punt	CAR 35	3	8	0	8	0	CAR 43	Punt	8	06:39	04:51	1:48	Punt	NYG 15	5	16	-5	11	1	NYG 26	Punt
9	01:24	00:55	0:29	Punt	CAR 41	3	0	0	0	0	CAR 41	Punt	9	03:14	01:24	1:50	Punt	NYG 10	3	0	0	0	0	NYG 10	Punt
10	12:31	10:46	1:45	Kickoff	CAR 25	5	55	0	55	2	NYG 20	Field Goal	10	00:55	12:31	3:24	Punt	NYG 9	9	45	13	58	3	CAR 33	Field Goal
11	03:34	02:06	1:28	Kickoff	CAR 25	4	5	7	12	2	CAR 37	Punt	11	10:46	03:34	7:12	Kickoff	NYG 25	11	47	-10	37	3	CAR 38	Field Goal
Т													12	02:06	00:00	2:06	Punt	NYG 25	7	23	5	28	2	CAR 46	End Game

GAME SUMMARIES



Jacoby Brissett TOTAL

FIELD GOALS

Cade York TOTAL

WEEK 1

Cleveland Browns 26, Carolina Panthers 24 72,205 A Bank of America Stadium A Sep 11, 2022

PASSING

74.0

Baker Mayfield



Cleveland Browns	0	17	3	6 —	- 26
Carolina Panthers	N	7	N	17 —	- 24

TEAM	QTR	TIME	SCORING PLAY	CLE	CAR
Browns	2	10:49	K.Hunt 1 yd. pass from J.Brissett (C.York kick) (3-42, 1:37)	7	0
Browns	2	04:46	K.Hunt 24 yd. run (C.York kick) (8-78, 4:33)	14	0
Panthers	2	01:57	C.McCaffrey 1 yd. run (E.Pineiro kick) (6-75, 2:49)	14	7
Browns	2	00:21	C. York 26 yd. Field Goal (9-52, 1:36)	17	7
Browns	3	07:42	C. York 34 yd. Field Goal (13-58, 7:18)	20	7
Panthers	4	12:51	B.Mayfield 7 yd. run (E.Pineiro kick) (11-75, 4:44)	20	14
Browns	4	06:13	C. York 36 yd. Field Goal (10-57, 6:38)	23	14
Panthers	4	06:02	R.Anderson 75 yd. pass from B.Mayfield (E.Pineiro kick) (1-75, 0:11)	23	21
Panthers	4	01:13	E.Pineiro 34 yd. Field Goal (7-64, 1:01)	23	24
Browns	4	00:08	C. York 58 yd. Field Goal (6-35, 1:05)	26	24

1/9 1/9 1 24 1 24

		IND BROWNS			
Utt	ENS		DEFE		
		D. Bell	DE		J. Clowney
WR		A. Cooper	DE	95	M. Garrett
WR	11	D. Peoples-Jones	DT	99	
C		E. Pocic	DT	96	J. Elliott
TE	85	D. Njoku	CB	20	G. Newsome II
QB	7	J. Brissett	CB		D. Ward
RB	24	N. Chubb	S	22	G. Delpit
			S	33	R. Harrison Jr.
			S	43	J. Johnson III
		IA PANTHERS			
	ENS		DEFE		
LT		I. Ekwonu	DE		Y. Gross-Matos
LG		B. Christensen	DT	99	
С		P. Elflein	DT	95	D. Brown
RG		A. Corbett	DE		B. Burns
		T. Moton	SAM	7	S. Thompson
TE		I. Thomas	MIKE		
	3		WILL	49	F. Luvu
		D. Moore	CB		D. Jackson
		S. Smith	CB	8	
RB	22	C. McCaffrey	S	25	X. Woods
ΛD	c	P Moufield	c	21	I Chinn

CLEVELAND BROWNS

34 18 147 34 18 147

FGM/FGA PERCENT

100.0

100.0

CAROLINA PANTHERS

27 16 235 27 16 235

ATT CP YDS SK/YD TD

4/28 4/28

1 75t 1 **75**T

7t

LG TD

75t 21

50

12

75T

Ô

0

2

1

0 26

0

0

INT

0

3.3 7.0

1.2

3.0 2.8

AVG

20.4

6.0 14.3

26.5

12.0

1.0 14.7

3 0.0 0.0 0.0 0.0

SCK YDS 0.0

RUSHING	ATT	YDS	AVG	LG	TD	RUSHING	ATT	YDS
Nick Chubb	22	141	6.4	25	0	Christian McCaffrey	10	33
Kareem Hunt	11	46	4.2	24t	1	DJ Moore	1	7
Anthony Schwartz	2	20	10.0	15	0	Baker Mayfield	5	(
Jacoby Brissett	4	10	2.5	4	0	D'Onta Foreman	2	5
TOTAL	39	217	5.6	25	1	Chuba Hubbard	1	3
						TOTAL	19	54
RECEIVING	NO	YDS	AVG	LG	TD	RECEIVING	NO	YDS
Donovan Peoples-Jones	6	60	10.0	15	0	Robbie Anderson	5	102
Kareem Hunt	4	24	6.0	24	1	Christian McCaffrey	4	24
Amari Cooper	3	17	5.7	9	0	DJ Moore	3	43
Harrison Bryant	2	18	9.0	10	0	Ian Thomas	2	53
Anthony Schwartz	1	19	19.0	19	0	Shi Smith	1	12
David Njoku	1	7	7.0	7	0	Tommy Tremble	1	1
Nick Chubb	1	2	2.0	2	0	TOTAL	16	235
TOTAL	18	147	8.2	24	1			
TOP DEFENSE	TOT	SOLO	AST SCK	YDS	INT	TOP DEFENSE	TOT	SOLO
John Johnson III	7	4	3 0.5	4.0	0	Xavier Woods	10	2
Martin Emerson Jr.	5	4	1 0.0	0.0	0	Brian Burns	8	5
Jeremiah Owusu- Koramoah	5	3	2 0.0	0.0	0	Jeremy Chinn	7	5

26G, 340

RESULTS	FIELD GOALS	FGM/FGA	PERCENT	RESULTS
G, 36G, 58G	Eddy Piñeiro	1-1	100.0	34G
	TOTÁL	1-1	100.0	

Team Statistics	Browns	Panthers
First Downs	23	15
3rd-Down Eff. (Made/Att/Pct)	8/18/44%	4/11/36%
4th-Down Eff. (Made/Att/Pct)	1/2/50%	0/0/0%
Total Net Yards	355	261
Total Plays	74	50
Yards Per Play	4.8	5.2
Rushes/Net Yards	39/217	19/54
Net Passing	138	207
Pass Attempts/Completions	34/18	27/16
Had Intercepted	0	1
Sacked/Yards Lost	1/9	4/28
Punts/Average	4/46.8	5/50.0
Penalties/Yards	9/71	8/96
Fumbles/Lost	1/0	5/0
Possession Time	38-26	21.34

GAME SUMMARIES



WEEK 2

Carolina Panthers 16, New York Giants 19
73,843 MetLife Stadium Sep 18, 2022



Carolina Panthers	0	6	7	3 —	16
New York Giants	6	0	7	6 —	19

SCORING DRIVES

TEAM	QTR	TIME	SCORING PLAY	CAR	NYG
Giants	1	12:50	G.Gano 36 yd. Field Goal (4-4, 2:02)	0	3
Giants	1	02:30	G.Gano 33 yd. Field Goal (13-25, 7:47)	0	6
Panthers	2	12:15	E.Pineiro 31 yd. Field Goal (13-58, 5:15)	3	6
Panthers	2	00:56	E.Pineiro 32 yd. Field Goal (10-34, 4:23)	6	6
Panthers	3	12:27	D.Moore 16 yd. pass from B.Mayfield (E.Pineiro kick) (3-67, 1:00)	13	6
Giants	3	09:19	D.Bellinger 16 yd. pass from D.Jones (G.Gano kick) (8-75, 3:08)	13	13
Giants	4	12:31	G.Gano 51 yd. Field Goal (9-58, 3:24)	13	16
Panthers	4	10:46	E.Pineiro 38 yd. Field Goal (5-55, 1:45)	16	16
Giants	4	03:34	G.Gano 56 yd. Field Goal (11-37, 7:12)	16	19
			•		

			RK GIANTS			
		ENSI		DEFEN	SE	
_	WR	3	S. Shepard	DL	97	
G	WR	13	D. Sills V	DL	99	L. Williams
_	WR	89	K. Toney	DL	93	N. Williams
	LT	78		DE		J. Ward
	LG	68		MLB		T. Crowder
	C	76	J. Feliciano	LCB	22	A. Jackson
	RG	64		RCB	28	C. Flott
		73		Nickel		D. Holmes
	QB	8	D. Jones	SS		J. Love
3	FB	85	C. Myarick	FS	29	X. McKinney
	RB	26	S. Barkley	FS	24	D. Belton
ŝ			IA PANTHERS			
ŝ		ENSI		DEFEN	SE	
	LT	79	I. Ekwonu	DE	97	Y. Gross-Matos
9	LG	70	B. Christensen	DT	99	M. loannidis
	C	60	P. Elflein	DT	95	
	RG	63	A. Corbett	DE	53	
	RT	72	T. Moton	SAM	7	S. Thompson
	TE	80		WILL	49	
	WR	3	R. Anderson	CB	26	D. Jackson
		2		CB	8	J. Horn
	WR	12		CB	38	
	RB	22	C. McCaffrey	S		X. Woods
	QB	6	B. Mayfield	S	21	J. Chinn

CAROLINA PANTHERS

PASSING	ATT	CP	YDS	SK/YD	TD	LG	INT	RTG
Baker Mayfield	29	14	145	2/16	1	29	0	74.6
TOTAL	29	14	145	2/16	- 1	29	0	74.6

RUSHING	ATT	YDS	AVG	LG	TD
Christian McCaffrey	15	102	6.8	49	0
Baker Mayfield	6	35	5.8	17	0
D'Onta Foreman	2	9	4.5	7	0
TOTAL	23	146	6.3	49	0

RECEIVING	NO	YDS	AVG	LG	TD
Christian McCaffrey	4	26	6.5	10	0
DJ Moore	3	43	14.3	29	1
Robbie Anderson	3	32	10.7	19	0
Giovanni Ricci	1	16	16.0	16	0
Stephen Sullivan	1	13	13.0	13	0
Ian Thomas	1	13	13.0	13	0
Shi Smith	1	2	2.0	2	0
TOTAL	14	145	10.4	29	- 1

TOP DEFENSE	TOT	SOLO	AST	SCK	YDS	INT
Frankie Luvu	10	10	0	0.0	0.0	0
Shag Thompson	10	6	4	0.0	0.0	0
Xavier Woods	10	5	5	0.0	0.0	0

FIELD GOALS	FGM/FGA	PERCENT	RESULTS
Eddy Piñeiro	3-3	100.0	31G, 32G, 38G
TOTAL	3-3	100.0	

NEW YORK GIANTS

PASSING	ATT	CP	YDS	SK/YD	TD	LG	INT	RTG
Daniel Jones	34	22	176	3/14	1	24	0	87.4
TOTAL	34	22	176	3/14	- 1	24	0	87.4

RUSHING	AII	YUS	AVG	Lti	עו
Saguon Barkley	21	72	3.4	16	0
Daniel Jones	10	21	2.1	11	0
Gary Brightwell	1	14	14.0	14	0
Matt Breida	1	-4	-4.0	-4	0
TOTAL	33	103	3.1	16	0
		1100			

RECEIVING	NO	YDS	AVG	LG	TD
Sterling Shepard	6	34	5.7	12	0
Richie James	5	51	10.2	15	0
David Sills V	3	37	12.3	24	0
Saguon Barkley	3	16	5.3	9	0
Tanner Hudson	2	22	11.0	15	0
Kadarius Toney	2	0	0.0	2	0
Daniel Bellinger	1	16	16.0	16t	1
ΤΠΤΔΙ	22	176	8 በ	24	1

TOP DEFENSE	TOT	SOLO	AST	SCK	YDS	INT
Julian Love	7	7	0	1.0	9.0	0
Xavier McKinney	5	3	2	0.0	0.0	0
Devter Lawrence II	5	2	3	0.0	0.0	Λ

FIELD GOALS	FGM/FGA PERCENT	RESULTS
Graham Gano	4-4 100.0	36G, 33G, 51G, 56G
TOTAL	A_A 100 0	

Team Statistics	Panthers	Giants
First Downs	18	18
3rd-Down Eff. (Made/Att/Pct)	2/12/17%	6/18/33%
4th-Down Eff. (Made/Att/Pct)	1/1/100%	1/1/100%
Total Net Yards	275	265
Total Plays	54	70
Yards Per Play	5.1	3.8
Rushes/Net Yards	23/146	33/103
Net Passing	129	162
Pass Attempts/Completions	29/14	34/22
Had Intercepted	0	0
Sacked/Yards Lost	2/16	3/14
Punts/Average	5/42.4	5/50.6
Penalties/Yards	5/38	8/62
Fumbles/Lost	3/2	0/0
Possession Time	24:03	35:57

ALL-TIME STATISTICAL LEADERS



—— ALL-TIME CAREER SCORERS ——

SCORING	YEARS	TD	TDr	TDp	TDrt	F	G - A	TT	PA	T - A	TT	2pt	S	PTS
Kasay, John	1995-2010	0	0	0	0	351	-	424	429	-	438	0	0	1482
Gano, Graham	2012-2019	0	0	0	0	165	-	193	247	-	260	0	0	742
Smith, Steve	2001-2013	75	2	67	6	0	-	0	0	-	0	2	0	454
Newton, Cam	2011-19, 2021	63	63	0	0	0	-	0	0	-	0	2	0	382
Stewart, Jonathan	2008-2017	58	51	7	0	0	-	0	0	-	0	0	0	348
Williams, DeAngelo	2006-2014	53	46	7	0	0	-	0	0	-	0	2	0	322
Muhammad, Muhsin	1996-04; 08-09	50	0	50	0	0	-	0	0	-	0	2	0	304
McCaffrey, Christian	2017-2022	47	31	17	0	0	-	0	0	-	0	1	0	290
Walls, Wesley	1996-2002	44	0	44	0	0	-	0	0	-	0	0	0	264
Olsen, Greg	2011-2019	39	0	39	0	0	-	0	0	-	0	2	0	238
Slye, Joey	2019-2020	0	0	0	0	54	-	66	64	-	71	0	0	226
Funchess, Devin	2015-2018	21	0	21	0	0	-	0	0	-	0	1	0	128
Davis, Stephen	2003-2005	20	20	0	0	0	-	0	0	-	0	0	0	120
Ginn Jr., Ted	2013, 15-16	19	0	19	0	0	-	0	0	-	0	0	0	114
Samuel, Curtis	2017-2020	19	5	14	0	0	-	0	0	-	0	0	0	114
Tolbert, Mike	2012-2016	19	13	6	0	0	-	0	0	-	0	0	0	114
Mare, Olindo	2011	0	0	0	0	22	-	28	44	-	45	0	0	110
Benjamin, Kelvin	2014-2017	18	0	18	0	0	-	0	0	-	0	0	0	108
Biakabutuka, Tshimanga	1996-2001	17	14	3	0	0	-	0	0	-	0	0	0	102
Nedney, Joe	2000	0	0	0	0	26	-	28	20	-	20	0	0	98
Moore, DJ	2018-2022	15	0	15	0	0	-	0	0	-	0	1	0	92
Foster, DeShaun	2002-2007	14	10	4	0	0	-	0	0	-	0	0	0	84
Gonzalez, Zane	2021-2022	0	0	0	0	20	-	22	22	-	23	0	0	82
Carrier, Mark	1995-1998	13	0	13	0	0	-	0	0	-	0	0	0	78
LaFell, Brandon	2010-2013	13	0	13	0	0	-	0	0	-	0	0	0	78
Lane, Fred	1997-1999	13	13	0	0	0	-	0	0	-	0	0	0	78
Jeffers, Patrick	1999-2001	12	0	12	0	0	-	0	0	-	0	0	0	72
Ismail, Raghib	1996-1998	11	1	10	0	0	-	0	0	-	0	0	0	66
Graham, Shayne	2002	0	0	0	0	13	-	18	21	-	21	0	0	60
Anderson, Robbie	2020 - 2022	9	0	9	0	0	-	0	0	-	0	1	0	56
Goings, Nick	2001-2008	9	6	3	0	0	-	0	0	-	0	1	0	56
Johnson, Anthony	1995-1999	9	7	2	0	0	-	0	0	-	0	1	0	56
Floyd, William	1998-2000	9	7	2	0	0	-	0	0	-	0	0	0	54
Green, Willie	1995-1996	9	0	9	0	0	-	0	0	-	0	0	0	54
Hoover, Brad	2000-2009	9	3	6	0	0	-	0	0	-	0	0	0	54
King, Jeff	2006-2010	9	0	9	0	0	-	0	0	-	0	0	0	54
Mangum, Kris	1997-2006	9	0	9	0	0	-	0	0	-	0	0	0	54
Brown, Corey	2014-2016	8	0	7	1	0	-	0	0	-	0	0	0	48

ALL-TIME CAREER SCORERS

Carter, Drew 2004-2007 8 0 8 0 0 - 0	48 48 48 46 44 44 42 42 36 36 36
Proehl, Ricky 2003-2005 8 0 8 0 0 - 0 0 - 0	48 46 44 44 42 42 36 36 36
Cunningham, Richie 1999-2000 0 0 0 0 0 0 22 - 23 0 0 Colbert, Keary 2004-2007 7 0 7 0 0 - 0 0 1 0 Medlock, Justin 2012 0 0 0 0 7 - 10 23 - 23 0 0 Hayes, Donald 1998-2001 7 0 7 0 0 - 0 <	46 44 44 42 42 36 36 36
Colbert, Keary 2004-2007 7 0 7 0 0 - 0 0 - 0 1 0 Medlock, Justin 2012 0 0 0 0 7 - 10 23 - 23 0 0 Hayes, Donald 1998-2001 7 0 7 0 0 - 0 0 - 0 0 0 Smith, Lamar 2002 7 7 0 0 0 - 0 0 - 0 0 0 0 Hubbard, Chuba 2021-2022 6 5 1 0 0 - 0 0 - 0 0 0 Dickson, Ed 2014-2017 6 0 5 1 0 - 0 0 - 0 0 0 Weinke, Chris 2001-2006 6 6 0 0 0 0 0 0 0 0 0 0	44 44 42 42 36 36 36
Medlock, Justin 2012 0 0 0 0 7 - 10 23 - 23 0 0 Hayes, Donald 1998-2001 7 0 7 0 0 - 0 0 - 0	44 42 42 36 36 36
Hayes, Donald 1998-2001 7 0 7 0 0 - 0 0 - 0	42 42 36 36 36
Smith, Lamar 2002 7 7 0 0 0 - 0 0 - 0	42 36 36 36
Hubbard, Chuba 2021 - 2022 6 5 1 0 0 - 0 0 - 0 0 0 0 0 0 0 0 0 0 0 0 0	36 36 36
Dickson, Ed 2014-2017 6 0 5 1 0 - 0 - 0 0 0 Weinke, Chris 2001-2006 6 6 0 0 0 0 0 - 0 0 0	36 36
Weinke, Chris 2001-2006 6 6 0 0 0 0 0 - 0 0 0	36
Dameld San 0001 0000 F F 6 0 0 0 0 0 0	20
Darnold, Sam 2021 - 2022 5 5 0 0 0 0 0 - 0 0 0	30
Artis-Payne, Cameron 2015-2018 5 5 0 0 0 - 0 0 - 0 0 0	30
Bates, Michael 1996-2000 5 0 0 5 0 - 0 0 - 0 0	30
Bridgewater, Teddy 2020 5 5 0 0 0 - 0 0 - 0 0 0	30
Brown, Dee 2002 5 4 1 0 0 - 0 0 - 0 0 0	30
Delhomme, Jake 2003-2009 5 5 0 0 0 - 0 0 - 0 0	30
Johnson, Keyshawn 2006 5 1 4 0 0 - 0 0 - 0 0 0	30
Munnerlyn, Captain 2009-13; 5 0 0 5 0 - 0 0 - 0 0	30
Rosario, Dante 2007-2010 5 0 5 0 0 - 0 0 - 0 0 0	30
Collins, Kerry 1995-1998 4 4 0 0 0 - 0 0 - 0 2 0	28
Cotchery, Jerricho 2014-2015 4	26
Thomas, lan 2018-2022 4 0 4 0 0 - 0 0 - 0 0 0	24
Byrd, Isaac 2000-2002 4 0 4 0 0 - 0 0 - 0 0 0	24
Carruth, Rae 1997-1999 4 0 4 0 0 - 0 0 - 0 0 0	24
Griffith, Howard 1995-1996 4 2 2 0 0 - 0 0 - 0 0 0	24
Minter, Mike 1997-2006 4 0 0 4 0 - 0 0 - 0 0 0	24
Moore, Derrick 1995 4 4 0 0 0 - 0 0 - 0 0 0	24
Shockey, Jeremy 2011 4 0 4 0 0 - 0 0 - 0 0 0	24
Whittaker, Fozzy 2014-2018 4 2 2 0 0 - 0 0 - 0 0 0	24
Catanzaro, Chandler 2018 0 0 0 0 5 - 5 7 - 8 0 0	22
Pineiro, Eddy 2022 0 0 0 0 4 - 4 4 - 4 0 0	20
Beuerlein, Steve 1996-2000 3 3 0 0 0 - 0 0 - 0 1 0	20
Allen, Kyle 2018-2019 3 3 0 0 0 - 0 0 - 0 0 0	18
Armah, Alex 2017-2020 3 3 0 0 0 - 0 0 - 0 0 0	18
Byrd, Damiere 2016-2018 3 0 2 1 0 - 0 0 - 0 0 0	18
Gamble, Chris 2004-2012 3 0 0 3 0 - 0 0 - 0 0 0	18
Gettis, David 2010-13 3 0 3 0 0 - 0 0 - 0 0 0	18

— ALL-TIME CAREER SCORERS —

SCORING	YEARS	TD	TDr	TDp	TDrt	F	G - AT	Т	P	AT - A	TT	2pt	S	PTS
Goodson, Mike	2009-2011	3	3	0	0	0	-	0	0	-	0	0	0	18
Greene, Scott	1996-1997	3	1	2	0	0	-	0	0	-	0	0	0	18
Hetherington, Chris	1999-2001	3	2	1	0	0	-	0	0	-	0	0	0	18
Huntley, Richard	2001	3	2	1	0	0	-	0	0	-	0	0	0	18
Metzelaars, Pete	1995	3	0	3	0	0	-	0	0	-	0	0	0	18
Peppers, Julius	2002-09;	3	0	0	3	0	-	0	0	-	0	0	0	18
Hajrullahu, Lirim	2021	0	0	0	0	4	-	5	3	-	3	0	0	15
Tremble, Tommy	2021 - 2022	2	1	1	0	0	-	0	0	-	0	1	0	14
Kuechly, Luke	2012-2019	2	0	0	2	0	-	0	0	-	0	0	1	14
Seidman, Mike	2003-2006	2	0	2	0	0	-	0	0	-	0	1	0	14
Zylstra, Brandson	2019-21	2	0	1	1	0	-	0	0	-	0	0	0	12
Bonnafon, Reggie	2019-2020	1	1	1	0	0	-	0	0	-	0	0	0	12
Coleman, Kurt	2015-2017	2	0	0	2	0	-	0	0	-	0	0	0	12
Chinn, Jeremy	2020-2022	2	0	0	2	0	-	0	0	-	0	0	0	12
Crawford, Casey	2000-2001	2	0	1	1	0	-	0	0	-	0	0	0	12
Davis, Eric	1996-2000	2	0	0	2	0	-	0	0	-	0	0	0	12
Evans, Doug	1998-2001	2	0	0	2	0	-	0	0	-	0	0	0	12
Fauria, Christian	2007	2	0	2	0	0	-	0	0	-	0	0	0	12
Gaines, Michael	2004-2006	2	2	0	0	0	-	0	0	-	0	0	0	12
Guliford, Eric	1995	2	0	1	1	0	-	0	0	-	0	0	0	12
Kinchen, Brian	1999-2000	2	0	2	0	0	-	0	0	-	0	0	0	12
Manning, Jr., Ricky	2003-2005	2	0	0	2	0	-	0	0	-	0	0	0	12
Marshall, Richard	2006-2010	2	0	0	2	0	-	0	0	-	0	0	0	12
Mills, Sam	1995-1997	2	0	0	2	0	-	0	0	-	0	0	0	12
Murphy, Louis	2012	2	0	1	1	0	-	0	0	-	0	0	0	12
Norman, Josh	2011-2015	2	0	0	2	0	-	0	0	-	0	0	0	12
Pilares, Kealoha	2011-2012	2	0	1	1	0	-	0	0	-	0	0	0	12
Smith, Torrey	2018	2	0	2	0	0	-	0	0	-	0	0	0	12
Wiggins, Jermaine	2002	2	0	2	0	0	-	0	0	-	0	0	0	12
Chandler, Jeff	2004	0	0	0	0	0	-	2	8	-	8	0	0	8
Christian, Bob	1995-1996	1	0	1	0	0	-	0	0	-	0	2	0	8
Davis, Thomas	2005-2018	0	0	0	1	0	-	0	0	-	0	0	1	8
Stone, Dwight	1995-1998	1	0	0	1	0	-	0	0	-	0	0	1	8
Wright, Jarius	2018-2019	1	0	1	0	0	-	0	0	-	0	0	0	8
Santoso, Ryan	2021	0	0	0	0	2	-	2	1	-	2	0	0	7
Sauerbrun, Todd	2001-2004	0	0	0	0	1	-	1	4	-	4	0	0	7
Mayfield, Baker	2022	0	1	0	0	0	-	0	0	-	0	0	0	6
Abdullah, Ameer	2021	1	0	1	0	0	-	0	0	-	0	0	0	6
Robinson, Kenny	2021	0	0	0	1	0	-	0	0	-	0	0	0	6

—— ALL-TIME CAREER SCORERS ———

SCORING	YEARS	TD	TDr	TDp	TDrt	F	G - A	TT	PA	T - A	TT	2pt	S	PTS
Anderson, C.J.	2018	1	0	1	0	0	-	0	0	-	0	0	0	6
Anderson, Rashard	2000-2001	1	0	0	1	0	-	0	0	-	0	0	0	6
Avant, Jason	2014	1	0	1	0	0	-	0	0	-	0	0	0	6
Barnidge, Gary	2008-12	1	0	1	0	0	-	0	0	-	0	0	0	6
Beebe, Don	1995	1	0	1	0	0	-	0	0	-	0	0	0	6
Bennett, Brandon	2004	1	1	0	0	0	-	0	0	-	0	0	0	6
Bersin, Brenton	2014-2017	1	0	1	0	0	-	0	0	-	0	0	0	6
Boston, Tre	2014-16;19-20	1	0	0	1	0	-	0	0	-	0	0	0	6
Brockel, Richie	2011-2015	1	1	0	0	0	-	0	0	-	0	0	0	6
Broughton, Luther	1997-1998	1	0	1	0	0	-	0	0	-	0	0	0	6
Burns, Brian	2019-2022	1	1	0	0	0	-	0	0	-	0	0	0	6
Clay, Kaelin	2017	1	0	0	1	0	-	0	0	-	0	0	0	6
Florence, Drayton	2013	1	0	0	1	0	-	0	0	-	0	0	0	6
Gardner, Rod	2005	1	0	1	0	0	-	0	0	-	0	0	0	6
Godfrey, Charles	2008-2014	1	0	0	1	0	-	0	0	-	0	0	0	6
Greene, Kevin	1996; 98-99	1	0	0	1	0	-	0	0	-	0	0	0	6
Harper, Roman	2014-2015	1	0	0	1	0	-	0	0	-	0	0	0	6
Hitchcock, Jimmy	2000-2001	1	0	0	1	0	-	0	0	-	0	0	0	6
Hixon, Domenik	2013	1	0	1	0	0	-	0	0	-	0	0	0	6
Jarrett, Dwayne	2007-2010	1	0	1	0	0	-	0	0	-	0	0	0	6
Jones, Colin	2012-2019	1	0	0	1	0	-	0	0	-	0	0	0	6
King, Shawn	1996-1998	1	0	0	1	0	-	0	0	-	0	0	0	6
Kragen, Greg	1995-1997	1	0	0	1	0	-	0	0	-	0	0	0	6
Lucas, Ken	2005-2008	1	0	0	1	0	-	0	0	-	0	0	0	6
Manhertz, Chris	2017-2020	1	0	1	0	0	-	0	0	-	0	0	0	6
McKyer, Tim	1995	1	0	0	1	0	-	0	0	-	0	0	0	6
Mills, Ernie	1997	1	0	1	0	0	-	0	0	-	0	0	0	6
Moorehead, Kindal	2003-07	1	0	0	1	0	-	0	0	-	0	0	0	6
Naanee, Legedu	2011	1	0	1	0	0	-	0	0	-	0	0	0	6
Ogbonnaya, Chris	2014	1	1	0	0	0	-	0	0	-	0	0	0	6
Oliver, Winslow	1996-1998	1	0	0	1	0	-	0	0	-	0	0	0	6
Philyaw, Dino	1995-1996	1	1	0	0	0	-	0	0	-	0	0	0	6
Robertson, Jamal	2004-2005	1	1	0	0	0	-	0	0	-	0	0	0	6
Shepard, Russell	2017	1	0	1	0	0	-	0	0	-	0	0	0	6
Smart, Rod	2002-2005	1	0	0	1	0	-	0	0	-	0	0	0	6
Smith, Rodney	2020	1	1	0	0	0	-	0	0	-	0	0	0	6
Thompson, Colin	2020-2022	1	0	1	0	0	-	0	0	-	0	0	0	6

- ALL-TIME CAREER SCORERS -

SCORING	YEARS	TD	TDr	TDp	TDrt	F	3 - A	Т	PA	T - A	TT	2pt	S	PTS
Thompson, Shaq	2015-2022	1	0	0	1	0	-	0	0	-	0	0	0	6
Uwaezuoke, Iheanyi	2000	1	0	0	1	0	-	0	0	-	0	0	0	6
Vaughan, Josh	2010-2011	1	1	0	0	0	-	0	0	-	0	0	0	6
Wallace, Al	2002-2006	1	0	0	1	0	-	0	0	-	0	0	0	6
Wesley, Dante	2002-05;07-09	1	0	0	1	0	-	0	0	-	0	0	0	6
White, Melvin	2013-2014	1	0	0	1	0	-	0	0	-	0	0	0	6
Witherspoon, Will	2002-2005	1	0	0	1	0	-	0	0	-	0	0	0	6
Workman, Vince	1995	1	1	0	0	0	-	0	0	-	0	0	0	6
Hardy, Greg	2010-2014	0	0	0	0	0	-	0	0	-	0	0	2	4
Hilbert, Jon	2002	0	0	0	0	0	-	2	3	-	3	0	0	3
Marshall Jr., Terrace	2021 - 2022	0	0	0	0	0	-	0	0	-	0	0	1	2
Addison, Mario	2012-2019	0	0	0	0	0	-	0	0	-	0	0	1	2
Applewhite, Antwan	2011-2012	0	0	0	0	0	-	0	0	-	0	0	1	2
Jackson, Donte	2018-2022	0	0	0	0	0	-	0	0	-	0	1	0	2
Irvin, Bruce	2019	0	0	0	0	0	-	0	0	-	0	0	1	2
Onatolu, Kenny	2012	0	0	0	0	0	-	0	0	-	0	0	1	2
Rasby, Walter	1995-1997	0	0	0	0	0	-	0	0	-	0	1	0	2
Rucker, Mike	1999-2007	0	0	0	0	0	-	0	0	-	0	0	1	2
Thomas, Hollis	2009	0	0	0	0	0	-	0	0	-	0	0	1	2
		1009	385	552	77	682	-	820	922	-	956	27	12	9134

ALL-TIME CAREER PASSERS

PLAYER	YEARS	ATT	СМР	PCT	YDS	TD	INT	SACK	YDS LOST	Rtg	300yd
Newton, Cam	2011-19,21	4,106	2,440	59.4%	29,725	186	113	301	2,281	85.4	20
Delhomme, Jake	2003-2009	2,669	1,580	59.2%	19,258	120	89	154	1,158	82.6	11
Beuerlein, Steve	1996-2000	1,723	1,041	60.4%	12,690	86	50	191	1,109	87.7	8
Collins, Kerry	1995-1998	1,340	694	51.8%	8,306	47	54	79	515	66.0	5
Weinke, Chris	2001-2006	687	373	54.3%	3,800	14	26	42	267	61.4	2
Bridgewater, Teddy	2020	492	340	69.1%	3,733	15	11	31	195	92.1	3
Allen, Kyle	2018-2019	520	323	62.1%	3,588	19	16	46	397	82.0	3
Peete, Rodney	2002-2004	392	228	58.2%	2,652	15	14	34	212	76.6	3
Moore, Matt	2007-2010	392	227	57.9%	2,640	16	17	28	208	73.9	1
Darnold, Sam	2021 - 22	406	243	59.9%	2,527	9	13	35	204	71.9	3
Clausen, Jimmy	2010-2012	299	157	52.5%	1,558	3	9	33	223	58.4	0
Anderson, Derek	2011-2017	168	111	66.1%	1,265	7	5	4	17	90.0	0
Testaverde, Vinny	2007	172	94	54.7%	952	5	6	9	46	65.8	0
Walker, PJ	2020-2022	122	68	55.7%	730	2	8	11	78	51.6	0
Carr, David	2007	136	73	53.7%	635	3	5	13	74	58.3	0
Reich, Frank	1995	84	37	44.0%	441	2	2	12	100	58.7	1
Mayfield, Baker	2022	56	30	53.6%	380	2	1	6	44	79.5	0
Heinicke, Taylor	2018	57	35	61.4%	320	1	3	2	17	60.6	0
Grier, Will	2019-2020	52	28	53.8%	228	0	4	6	44	33.2	0
St. Pierre, Brian	2010	28	13	46.4%	173	1	2	3	23	48.7	0
Fasani, Randy	2002	44	15	34.1%	171	0	4	7	60	8.8	0

ALL-TIME CAREER PASSERS -

PLAYER	YEARS	ATT	CMP	PCT	YDS	TD	INT	SACK	YDS Lost	Rtg	300yd
Lytle, Matt	2001	30	17	56.7%	133	1	3	3	24	39.3	0
Lewis, Jeff	1999-2000	35	18	51.4%	131	0	1	8	57	48.6	0
Trudeau, Jack	1995	17	11	64.7%	100	0	3	2	8	40.9	0
Basanez, Brett	2006-2008	11	6	54.5%	56	0	1	0	0	30.9	0
McCaffrey, Christian	2017-2022	3	1	33.3%	50	1	0	0	0	121.5	0
Pike, Tony	2010	12	6	50.0%	47	0	0	1	10	60.1	0
Guliford, Eric	1995	2	1	50.0%	46	0	1	0	0	56.3	0
Gilbert, Garrett	2018	3	2	66.7%	40	0	0	1	5	109.7	0
Craig, Dameyune	2001	8	4	50.0%	34	0	0	2	15	61.5	0
Charlton, Joseph	2020	1	1	100.0%	28	0	0	0	0	118.8	0
Naanee, Legedu	2011	1	1	100.0%	27	0	0	0	0	118.8	0
Palardy, Michael	2017-2019	2	1	50.0%	12	0	0	0	0	68.8	0
Edwards, Armanti	2010-2013	3	2	66.7%	11	0	0	0	0	72.9	0
McCown, Josh	2008-2009	6	1	16.7%	2	0	0	1	6	39.6	0
Zylstra, Brandon	2019-21	1	0	0.0%	0	0	0	0	0	39.6	0
Bono, Steve	1999	1	0	0.0%	0	0	0	0	0	39.6	0
Brown, Dee	2001-2002	1	0	0.0%	0	0	1	0	0	0.0	0
Floyd, William	1998-2000	1	0	0.0%	0	0	1	0	0	0.0	0
Foster, DeShaun	2002-2005	1	0	0.0%	0	0	0	0	0	39.6	0
Huntley, Richard	2001	1	0	0.0%	0	0	0	1	0	39.6	0
Johnson, Keyshawn	2006	1	0	0.0%	0	0	1	0	0	0.0	0
LaFell, Brandon	2010-2013	1	0	0.0%	0	0	0	0	0	39.6	0
Moore, DJ	2018-2022	1	0	0.0%	0	0	0	0	0	39.6	0
Proehl, Ricky	2003-2004	1	0	0.0%	0	0	0	0	0	39.6	0
Sauerbrun, Todd	2001-2004	1	0	0.0%	0	0	0	0	0	39.6	0
Smith, Steve	2001-2013	1	0	0.0%	0	0	0	0	0	39.6	0
Walter, Ken	1997-2000	2	0	0.0%	0	0	0	0	0	39.6	0
Workman, Vince	1995	1	0	0.0%	0	0	0	0	0	39.6	0
TOTAL		14,094	8,222	58.3%	96,489	555	464	1066	7,397	78.6	60

— ALL-TIME CAREER RUSHERS —

PLAYER	YEARS	RSH	YDS	AVG	LONG	TDs	100-YD GAMES
Stewart, Jonathan	2008-2017	1,699	7,318	4.3	69t	51	16
Williams, DeAngelo	2006-2014	1,432	6,846	4.8	77	46	18
Newton, Cam	2011-19, 2021	981	5,036	5.1	72t	63	3
McCaffrey, Christian	2017-2022	806	3,722	4.6	84t	31	11
Foster, DeShaun	2002-2007	851	3,336	3.9	71	10	7
Biakabutuka, Tshimanga	1996-2001	611	2,530	4.1	67t	14	7
Davis, Stephen	2003-2005	522	2,085	4.0	40	20	7
Lane, Fred	1997-1999	502	2,001	4.0	50	13	6
Johnson, Anthony	1995-1999	482	1,795	3.7	29	7	6
Goings, Nick	2001-2008	400	1,470	3.7	57t	6	5
Tolbert, Mike	2012-2016	289	992	3.4	29	13	0
Hoover, Brad	2000-2009	284	961	3.4	35	3	1
Moore, Derrick	1995	195	740	3.8	53t	4	2
Smith, Lamar	2002	209	737	3.5	59	7	1
Huntley, Richard	2001	165	665	4.0	25	2	1
Davis, Mike	2019-2020	167	644	3.9	25	6	0
Hubbard, Chuba	2021 - 2022	171	615	3.6	26	5	1
Whittaker, Fozzy	2014-2018	121	536	4.4	25	2	1
Goodson, Mike	2009-2011	125	501	4.0	45	3	2
Artis-Payne, Cameron	2015-2018	118	491	4.2	43	5	0
Samuel, Curtis	2017-2020	72	478	6.6	45	5	0
Smith, Steve	2001-2013	57	387	6.8	39	2	0
Brown, Dee	2002	102	360	3.5	24	4	1
Beuerlein, Steve	1996-2000	109	305	2.8	20	3	0
Moore, DJ	2018-2022	30	289	9.6	32	0	0
Bridgewater, Teddy	2020	53	279	5.3	18t	5	0
Delhomme, Jake	2003-2009	152	260	1.7	13	5	0
Darnold, Sam	2021 - 2022	48	222	4.6	30	5	0
Collins, Kerry	1995-1998	107	217	2.0	21	4	0
Griffith, Howard	1995-1996	77	204	2.6	15	2	0
Bonnafon, Reggie	2019-2021	29	189	6.5	59t	1	0
Ginn Jr., Ted	2013, 15-2016	22	187	8.5	43	0	0
Oliver, Winslow	1996-1998	48	183	3.8	16	0	0
Floyd, William	1998-2000	79	182	2.3	16	7	0
Christian, Bob	1995-1996	41	158	3.9	17	0	0

—— ALL-TIME CAREER RUSHERS ———

PLAYER	YEARS	RSH	YDS	AVG	LONG	TDs	100-YD GAMES
Greene, Scott	1996-1997	45	157	3.5	10t	1	0
Smith, Rodney	2020 - 2021	41	156	3.8	13	1	0
Ismail, Raghib	1996-1998	15	154	10.3	36	1	0
Weinke, Chris	2001-2006	54	148	2.7	23	6	0
Brown, Corey	2014-2016	16	139	8.7	28	0	0
Sutton, Tyrell	2009-2010	25	139	5.6	32	0	0
Workman, Vince	1995	35	139	4.0	14	1	0
Abdullah, Ameer	2021	44	136	3.1	15	0	0
Allen, Kyle	2018-2019	37	125	3.4	17	3	0
LaFell, Brandon	2010-2013	6	110	18.3	60	0	0
Anderson, C.J.	2018	22	105	4.8	22	0	0
Fasani, Randy	2002	18	95	5.3	19	0	0
Thomas, Blair	1995	22	90	4.1	13	0	0
Hetherington, Chris	1999-2001	30	84	2.8	14	2	0
Reaves, Darrin	2014	31	78	2.5	9	0	0
Freeman, Royce	2021	21	77	3.7	13	0	0
Muhammad, Muhsin	1996-2004	11	64	5.8	20	0	0
Baldwin, Randy	1995	23	61	2.7	9	0	0
Smart, Rod	2002-2005	27	61	2.3	6	0	0
Carr, David	2007	17	59	3.5	15	0	0
Clausen, Jimmy	2010-2012	23	57	2.5	11	0	0
Harris, Joey	2004	15	53	3.5	19	0	0
Anderson, Robbie	2020-2022	7	51	7.3	30	0	0
Ogbonnaya, Chris	2014	14	50	3.6	9	1	0
Mayfield,Baker	2022	11	41	3.7	17	1	0
Robertson, Jamal	2004-2005	14	41	2.9	11	1	0
Philyaw, Dino	1996	12	38	3.2	8	1	0
Lewis, Jeff	1999-2000	12	37	3.1	19	0	0
Armah, Alex	2017-2020	21	35	1.7	4	3	0
Cannon, Trenton	2020	10	33	3.3	13	0	0
Wright, Jarius	2018-2019	3	32	10.7	34	0	0
Heinicke, Taylor	2018	5	31	6.2	19	0	0
Vaughan, Josh	2010-2011	10	31	3.1	9	1	0
Chinn, Jeremy	2020-2022	2	29	1.0	28	0	0

— ALL-TIME CAREER RUSHERS —

PLAYER	YEARS	RSH	YDS	AVG	LONG	TDs	100-YD GAMES
Carruth, Rae	1996-1999	7	27	3.9	6	0	0
Clay, Kaelin	2017	2	27	13.5	29	0	0
Moore, Matt	2007-2010	20	27	1.4	8	0	0
Bates, Michael	1996-2000	8	25	3.1	12	0	0
Craig, Dameyune	1999-2001	5	24	4.8	13	0	0
Stevens, Tommy	2020	4	24	6.0	10	0	0
Shelton, Eric	2005-2006	8	23	2.9	9	0	0
Anderson, Derek	2011-2017	25	22	0.9	8	0	0
Fiammetta, Tony	2009-2010	7	22	3.1	11	0	0
Grier, Will	2019	7	22	3.1	11	0	0
Testaverde, Vinny	2007	9	22	2.4	16	0	0
Metcalf, Eric	1999	2	20	10.0	17	0	0
Montgomery, Joe	2002	7	20	2.9	5	0	0
Shepard, Russell	2017	2	19	9.5	11	0	0
Carter, Drew	2004-2007	2	18	9.0	11	0	0
Bennett, Brandon	2004	6	17	2.8	11	1	0
Cadet, Travaris	2018	11	17	1.5	5	0	0
Pilares, Kealoha	2011-2012	1	17	17.0	5	0	0
Cotchery, Jerricho	2014-2015	1	16	16.0	16	0	0
Jeffers, Patrick	1999-2001	2	16	8.0	23	0	0
D'Onta Foreman	2022	4	14	3.5	7	0	0
Chandler, Sean	2021 - 2022	1	14	14.0	14	0	0
Adams, Joe	2012	3	13	4.3	5	0	0
Brockel, Richie	2011-2015	4	13	3.3	7t	1	0
Peete, Rodney	2002-2004	23	13	0.6	10	0	0
Byrd, Damiere	2016-2018	1	12	12.0	12	0	0
Edwards, Armanti	2010-2013	2	12	6.0	7	0	0
Walker, PJ	2020-2022	12	11	0.9	13	0	0
Tremble, Tommy	2021 - 2022	3	11	3.7	7	0	0
Hoard, Leroy	1996	5	11	2.2	5	0	0
Jarrett, Dwayne	2007-2010	1	11	11.0	11	0	0
Felton, Jerome	2011	3	10	3.3	4	0	0
Scarlett, Jordan	2019	4	9	2.3	6	0	0
Stone, Dwight	1995-1998	2	9	4.5	6	0	0

—— ALL-TIME CAREER RUSHERS ———

PLAYER	YEARS	RSH	YDS	AVG	LONG	TDs	100-YD GAMES
Lytle, Matt	2001	2	8	4.0	4	0	0
Barner, Kenjon	2013	6	7	1.2	2	0	0
Colbert, Kerry	2004-2007	1	6	6.0	6	0	0
Jones, Colin	2012-2019	1	5	5.0	5	0	0
Senn, Jordan	2010-2013	1	5	5.0	5	0	0
Smith, Armond	2012-2013	7	5	0.7	5	0	0
Johnson, Keyshawn	2006	1	4	4.0	4	1	0
Haynes, Alex	2007	3	3	1.0	3	0	0
Murphy, Louis	2012	1	3	3.0	3	0	0
Reich, Frank	1995	1	3	3.0	3	0	0
Basanez, Brett	2006	1	2	2.0	2	0	0
Hartsfield, Myles	2020-2022	2	2	1.0	2	0	0
Gettis, David	2010-2012	3	2	0.7	19	0	0
Guliford, Eric	1995	2	2	1.0	1	0	0
Avant, Jason	2014	1	1	1.0	1	0	0
Green, Willie	1995-1996	1	1	1.0	1	0	0
Proehl, Ricky	2003-2005	2	1	0.5	9	0	0
Zylstra, Brandon	2019-2021	1	1	1.0	1	0	0
Baker, Jason	2005-2011	1	0	0.0	0	0	0
Poole, Tauren	2014	1	0	0.0	0	0	0
Sauerbrun, Todd	2001-2004	1	0	0.0	0	0	0
Nortman, Brad	2012-2015	1	-1	-1.0	-1	0	0
Webb, Joe	2014-2016	1	-1	-1.0	-1	0	0
Bono, Steve	1999	2	-2	-1.0	-1	0	0
Byrd, Isaac	2000-2002	2	-2	-1.0	-2	0	0
Presley, De'Andre	2014	1	-2	-2.0	-2	0	0
Rosario, Dante	2007-2010	1	-2	-2.0	-2	0	0
Smith, Shi	2021 - 2022	1	-3	-3.0	-3	0	0
McCown, Josh	2008	4	-3	-0.8	0	0	0
Carrier, Mark	1995-1998	3	-4	-1.3	4	0	0
Hankton, Karl	2000-2006	2	-4	-2.0	2	0	0
Nakamura, Haruki	2012	1	-4	-4.0	-4	0	0
Walter, Ken	1997-2000	5	-5	-1.0	-5	0	0
TOTAL		12,123	50,273	4.1	77	380	96

PLAYER	YEARS	REC	YDS	AVG	LONG	TDs	100-YD GAMES
Smith, Steve	2001-2013	836	12,197	14.6	80t	67	43
Muhammad, Muhsin	1996-04; 2008-09	696	9,255	13.3	72t	50	27
Olsen, Greg	2011-2019	524	6,463	12.3	78t	39	11
Moore, DJ	2018-2022	307	4,399	14.3	82	15	11
Walls, Wesley	1996-2002	324	3,902	12.0	54	44	3
McCaffrey, Christian	2017-2022	365	3,065	8.4	38	17	5
Carrier, Mark	1995-1998	176	2,547	14.5	66t	13	5
Benjamin, Kelvin	2014-2017	168	2,424	14.4	51	18	5
LaFell, Brandon	2010-2013	167	2,385	14.3	91t	13	2
Funchess, Devin	2015-2018	161	2,233	13.9	52	21	2
Samuel, Curtis	2017-2020	185	2,087	11.3	53t	14	3
Ginn Jr., Ted	2013, 2015-2016	134	2,047	15.3	88t	19	2
Hayes, Donald	1998-2001	132	1,855	14.1	56t	7	2
Anderson, Robbie	2020-2022	156	1,749	11.2	75t	9	4
Ismail, Raghib	1996-1998	117	1,657	14.2	62	10	5
Williams, DeAngelo	2006-2014	178	1,621	9.1	72t	7	1
Green, Willie	1995-1996	93	1,496	16.1	89t	9	5
Colbert, Keary	2004-2007	109	1,424	13.1	63	7	2
Mangum, Kris	1997-2006	151	1,424	9.4	35	9	0
Proehl, Ricky	2003-2005	86	1,327	15.4	69	8	2
Stewart, Jonathan	2008-2017	162	1,295	8.0	55t	7	1
Jeffers, Patrick	1999-2001	77	1,209	15.7	88t	12	5
Cotchery, Jerricho	2014-2015	87	1,065	12.2	59	4	0
Hoover, Brad	2000-2009	145	1,046	7.2	34	6	0
Brown, Corey	2014-2016	79	1,019	12.9	47t	7	0
Foster, DeShaun	2002-2007	126	996	7.9	47	4	0
Carter, Drew	2004-2007	71	977	13.8	49	8	2
King, Jeff	2006-2010	112	923	8.2	31	9	0
Byrd, Isaac	2000-2002	73	897	12.3	42	4	0
Rosario, Dante	2007-2010	82	894	10.9	54	5	0
Goings, Nick	2001-2008	110	880	8.0	37	3	0
Thomas, lan	2018-2022	92	863	9.4	50	4	0
Johnson, Anthony	1995-1999	103	816	7.9	55	2	0
Johnson, Keyshawn	2006	70	815	11.6	40	4	1
Dickson, Ed	2014-2017	67	807	12.0	64	5	1

PLAYER	YEARS	REC	YDS	AVG	LONG	TDs	100-YD GAMES
Carruth, Rae	1997-1999	62	804	13.0	52	4	2
Biakabutuka, Tshimanga	1996-2001	77	789	10.2	47	3	0
Tolbert, Mike	2012-2016	94	771	8.2	40	6	0
Wright, Jarius	2018-2019	71	743	10.5	33	1	0
Gettis, David	2010-2012	37	508	13.7	88	3	1
Naanee, Legedu	2011	44	467	10.6	28	1	0
Shockey, Jeremy	2011	37	455	12.3	29	4	0
Guliford, Eric	1995	29	444	15.3	49	1	0
Jarrett, Dwayne	2007-2010	35	428	12.2	30t	1	0
Floyd, William	1998-2000	62	416	6.7	25	2	0
Bersin, Brenton	2014-2017	32	415	13.0	30	1	0
Whittaker, Fozzy	2014-2018	47	397	8.4	28t	2	0
Zylstra, Brandon	2019-2021	29	391	13.5	55	1	0
Davis, Mike	2019-2020	59	373	6.3	23	2	0
Murphy, Louis	2012	25	336	13.4	55	1	0
Gaines, Michael	2004-2006	31	335	10.8	38	2	0
Goodson, Mike	2009-2011	43	329	7.7	32	0	0
Barnidge, Gary	2008-2012	18	320	17.8	55	1	0
Griffith, Howard	1995-1996	38	286	7.5	21	2	0
Greene, Scott	1996-1997	42	284	6.8	25	2	0
Lane, Fred	1997-1999	43	275	6.4	23	0	0
Hankton, Karl	2000-2006	20	267	13.4	31	0	0
Christian, Bob	1995-1996	29	255	8.8	23	1	0
Abdullah, Ameer	2021	31	241	7.8	18	1	0
Hetherington, Chris	1999-2001	37	240	6.5	19	1	0
Davis, Stephen	2003-2005	21	236	11.2	25	0	0
Shepard, Russell	2017	17	202	11.9	40t	1	0
Avant, Jason	2014	21	201	9.6	22	1	0
Oliver, Winslow	1996-1998	21	191	9.1	29	0	0
Smith, Torrey	2018	17	190	11.2	35	2	0
Tremble, Tommy	2021 -2022	21	181	8.6	30	1	0
Hackett, DJ	2008	13	181	13.9	37	0	0
Hubbard, Chuba	2021 - 2022	25	174	7.0	33	1	0
Metzelaars, Pete	1995	20	171	8.6	27	3	0

PLAYER	YEARS	REC	YDS	AVG	LONG	TDs	100-YD GAMES
Smith, Lamar	2002	20	167	8.4	58	0	0
Broughton, Luther	1997-1998; 2001	8	164	20.5	68t	1	0
Seidman, Mike	2003-2006	18	158	8.8	27	2	0
Beebe, Don	1995	14	152	10.9	24	1	0
Manhertz, Chris	2016-2020	12	142	11.8	50t	1	0
Marshall, Terrace	2021 -2022	17	138	8.1	23	0	0
Metcalf, Eric	1999	11	133	12.1	33	0	0
Sutton, Tyrell	2009-2010	18	132	7.3	14	0	0
Byrd, Damiere	2016-2018	12	129	10.8	21	2	0
Mills, Ernie	1997	11	127	11.5	37	1	0
Wiggins, Jermaine	2002-2003	16	125	7.8	23	2	0
Edwards, Armanti	2010-2013	5	121	24.2	82	0	0
Smith, Shi	2021 - 2022	8	118	14.8	63	0	0
Smith, Rodney	2020-2021	14	107	7.6	19	0	0
Clowney, David	2010	6	102	17.0	31	0	0
Huntley, Richard	2001	21	101	4.8	23	1	0
Bonnafon, Reggie	2019-2021	10	87	8.7	32	1	0
Artis-Payne, Cameron	2015-2018	10	86	8.6	20	0	0
Brown, Dee	2002	17	86	5.1	15	1	0
Arnold, Dan	2021	7	84	12.0	19	0	0
Gardner, Rod	2005	9	84	9.3	15	1	0
Workman, Vince	1995	13	74	5.7	14	0	0
Cooper, Pharoh	2020	5	73	14.6	32	0	0
Hogan, Chris	2019	8	67	8.4	13	0	0
Moore, Kenny	2008-2009	6	59	9.8	22	0	0
Clay, Kaelin	2017	5	57	11.4	15	0	0
Crawford, Casey	2000-2001	5	57	11.4	16	1	0
Erickson, Alex	2021	3	55	18.3	25	0	0
Hixon, Domenik	2013	7	55	7.9	14t	1	0
Kinchen, Brian	1999-2000	6	52	8.7	26t	2	0
White, DeAndrew	2019	4	51	12.8	18	0	0
Rasby, Walter	1995-1997	6	48	8.0	15	0	0
Uwaezuoke, Iheanyi	2000	4	46	11.5	21	0	0
Williams, Brandon	2013-2015	4	44	11.0	16	0	0

PLAYER	YEARS	REC	YDS	AVG	LONG	TDs	100-YD
Pilares, Kealoha	2011-2012	2	42	21.0	36t	1	0
Bates, Michael	1996-2000	6	40	6.7	23	0	0
Fauria, Christian	2007	5	39	7.8	16	2	0
Biddle, Taye	2006	3	37	12.3	22	0	0
Robinson, Ryne	2007-2008	4	35	8.8	12	0	0
Fiammetta, Tony	2009-2010	5	34	6.8	11	0	0
Newton, Cam	2011-19, 21	1	33	33.0	27	0	0
Campbell, Matt	1995-2000	3	32	10.7	12	0	0
Jones, Mark	2008	2	32	16.0	19	0	0
Roberts, Seth	2020	4	31	7.8	12	0	0
Reaves, Darrin	2014	5	31	6.2	16	0	0
Hartsock, Ben	2011-2013	2	30	15.0	25	0	0
Brockel, Richie	2011-2015	4	25	6.3	12	0	0
Anderson, C.J.	2018	1	24	24.0	24	1	0
Felton, Jerome	2011	2	24	12.0	17	0	0
Thomas, Blair	1995	3	24	8.0	14	0	0
Tillman, Lawyer	1995	2	22	11.0	12	0	0
Kirkwood, Keith	2020-2021	4	29	7.3	13	0	0
Armah, Alex	2017-2020	8	29	3.6	14	0	0
Webb, Joe	2014-2016	2	19	9.5	16	0	0
Stone, Dwight	1995-1998	2	18	9.0	11	0	0
Ricci, Gio	2021-2022	1	16	16.0	16	0	0
Cannon, Trenton	2020	3	16	5.3	19	0	0
Smart, Rod	2002-2005	4	16	4.0	5	0	0
Freeman, Royce	2021	3	15	5.0	8	0	0
Dyson, Kevin	2003	2	15	7.5	9	0	0
Haynes, Alex	2007	3	14	4.7	6	0	0
Sullivan, Stephen	2021-2022	1	13	13.0	13	0	0
Moore, Derrick	1995	4	12	3.0	5	0	0
Saunders, C.J.	2021	2	11	5.5	8	0	0
Barner, Kenjon	2013, 2018	3	10	3.3	5	0	0
Simonson, Scott	2015-2017	1	10	10.0	10	0	0
Adams, Joe	2012	1	7	7.0	7	0	0
Snead, Willie	2021	1	6	6.0	6	0	0
Martin, Charly	2009-2010	1	6	6.0	6	0	0
Shelton, Eric	2006	1	6	6.0	6	0	0
Cadet, Travaris	2018	1	5	5.0	5	0	0

PLAYER	YEARS	REC	YDS	AVG	LONG	TDs	100-YD
Ajirotutu, Seyi	2011	1	4	4.0	4	0	0
Craig, Dameyune	1999-2001	2	4	2.0	4	0	0
Dennis, Mark	1995-1996	1	3	3.0	3	0	0
Gross, Jordan	2003-13	0	1	0.0	1	0	0
Collins, Kerry	1995-1998	1	-11	-11.0	-11	0	0
TOTAL		8,216	96,445	11.7	91t	554	153

ALL-TIME INTERCEPTIONS

PLAYER	YEARS	INTS	YDS	AVG	LG	TDs
Gamble, Chris	2004-2012	27	326	12.1	61t	2
Davis, Eric	1996-2000	25	226	9.0	56t	2
Kuechly, Luke	2012-2019	18	153	8.5	32t	1
Minter, Mike	1997-2006	17	421	24.8	62	4
Marshall, Richard	2006-2010	14	315	22.5	73	2
Evans, Doug	1998-2001	14	162	11.6	49	1
Lucas, Ken	2005-2008	13	158	12.2	43	0
Davis, Thomas	2005-2018	13	79	6.1	31	0
Jackson, Donte	2018-2020	12	156	13.0	66	0
Godfrey, Charles	2008-2014	11	179	16.3	38	1
Coleman, Kurt	2015-2017	11	146	13.3	37	2
Grant, Deon	2000-2003	11	137	12.5	43	0
Beason, Jon	2007-2013	9	107	11.9	44	0
Manning, Ricky	2003-2005	9	99	11.0	30	1
Munnerlyn, Captain	2009-13; 2017-18	8	232	29.0	74t	5
Bradberry, James	2016-2019	8	53	6.6	29	0
Boston, Tre	2014-16; 2019-20	7	133	19.0	84t	1
Cota, Chad	1995-1997	7	91	13.0	35	0
Norman, Josh	2012-2015	7	172	24.6	46t	2
Maxie, Brett	1995-1996	7	94	13.4	49	0
Witherspoon, Will	2002-2005	7	93	13.3	35	1
Mills, Sam	1995-1997	7	86	12.3	36t	1
Martin, Sherrod	2009-2012	7	85	12.1	34	0
Hitchcock, Jimmy	2000-2001	6	181	30.2	88t	1
Peppers, Julius	2002-09; 2017-18	6	177	29.5	97	2
Terrell, Pat	1995-1997	6	39	6.5	21	0
Morgan, Dan	2001-2007	5	56	11.2	22	0
Adams, Mike	2017-2018	5	53	10.6	40	0
Harris, Chris	2007-2009	5	49	9.8	30	0
Poole, Tyrone	1995-1997	5	43	8.6	35	0
Howard, Reggie	2001-2003	5	37	7.4	16	0

ALL-TIME INTERCEPTIONS -

PLAYER	YEARS	INTS	YDS	AVG	LG	TDs
Wallace, Al	2002-2006	4	96	24.0	53	0
Brady, Jeff	1998	4	85	21.3	43	0
Branch, Colin	2003-2006	4	79	19.8	76	0
Mitchell, Mike	2013	4	63	15.8	38	0
Harper, Roman	2014-2015	4	43	10.8	31t	1
McKyer, Tim	1995	3	99	33.0	96t	1
McCree, Marlon	2005	3	73	24.3	46	0
White, Melvin	2013-2014	3	32	10.7	23	0
Cook, Toi	1996-1997	3	28	9.3	22	0
Worley, Daryl	2016-2017	3	22	7.3	22	0
Cooper, Deke	2002; 2007	3	19	6.3	19	0
Jones, Colin	2012-2019	3	15	5.0	10	0
Anderson, James	2006-2012	3	6	2.0	5	0
Lester, Robert	2013-2014	3	5	1.7	5	0
Cason, Antoine	2014	2	81	40.5	80	0
Cockrell, Ross	2018-2019	2	70	35.0	37	0
Thompson, Shaq	2015-2019	3	51	17.0	29	0
Gilmore, Stephon	2021	2	13	6.5	13	0
Burris, Juston	2020-2021	2	17	8.5	17	0
Fields, Mark	2002-2004	2	51	25.5	30	0
Florence, Drayton	2013	2	40	20.0	38t	1
Nakamura, Haruki	2012	2	39	19.5	21	0
Buckner, Brentson	2001-2005	2	37	18.5	29	0
Alexander, Brent	1998-1999	2	18	9.0	18	0
Greene, Kevin	1996,98-99	2	18	9.0	18	0
Wells, Dean	1999-2001	2	15	7.5	14	0
McDaniel, Emmanuel	2002	2	13	6.5	13	0
Cousin, Terry	2002	2	4	2.0	4	0
Gilbert, Sean	1998-2002	2	4	2.0	4	0
Benwikere, Bené	2014-2016	2	1	0.5	1	0
Williams, Shaun	2006	2	1	0.5	1	0

ALL-TIME INTERCEPTIONS -

PLAYER	YEARS	INTS	YDS	AVG	LG	TDs
Chinn, Jeremy	2020 - 21	2	0	0.0	0	0
Tillman, Charles	2015	2	0	0.0	0	0
Horn, Jaycee	2021	1	13	13.0	13	0
Stanford, R.J.	2010-2011	1	53	53.0	53	0
Smith, Rod	1995-96,97-98	1	43	43.0	43	0
Lofton, Steve	1995-96,98-99	1	42	42.0	42	0
Reid, Eric	2018-2019	1	39	39.0	39	0
DeCoud, Thomas	2014	1	35	35.0	35	0
McDowell, Bubba	1995	1	33	33.0	33	0
Kragen, Greg	1995-1997	1	29	29.0	29	0
Edwards, Dwan	2012-2015	1	27	27.0	27	0
Richardson, Damien	1998-2004	1	27	27.0	27	0
McClain, Robert	2010;15-16	1	24	24.0	24	0
Veland, Tony	1998	1	24	24.0	24	0
Allen, Brian	2002-2004	1	21	21.0	21	0
Senn, Jordan	2009-2013	1	21	21.0	21	0
Nelson, Jonathan	2011	1	20	20.0	20	0
Williams, Teddy	2015-2017	1	19	19.0	19	0
Moorehead, Kindal	2003-2007	1	17	17.0	17	1
Barrow, Micheal	1997-1999	1	10	10.0	10	0
Burton, Shane	2002-2003	1	10	10.0	10	0
Hawkins, Artrell	2004	1	9	9.0	9	0
Kesier, Thomas	2011-2012	1	9	9.0	9	0
Klein, A.J.	2013-2015	1	8	8.0	8	0
Morton, Christian	2006	1	8	8.0	8	0
Ealy, Kony	2014-2016	1	7	7.0	7	0
McGill, Lenny	1998	1	6	6.0	6	0
Johnson, Ed	2010	1	5	5.0	5	0
Manuel, Marquand	2007	1	4	4.0	4	0
Lloyd, Greg	1998	1	3	3.0	3	0
King, Shawn	1995-1998	1	1	1.0	1	0
Lathon, Lamar	1995-1998	1	1	1.0	1	0

ALL-TIME INTERCEPTIONS -

PLAYER	YEARS	INTS	YDS	AVG	LG	TDs
Anderson, Rashard	2000-2001	1	0	0.0	0	0
Brown, Everette	2009-2010	1	0	0.0	0	0
Diggs, Na'il	2006-2009	1	0	0.0	0	0
Elliott, Javien	2019	1	0	0.0	0	0
Navies, Hannibal	2000-2002	1	0	0.0	0	0
Obada, Efe	2018-2019	1	0	0.0	0	0
Pieri, Damon	1995-1997	1	0	0.0	0	0
Robinson, Eugene	2000	1	0	0.0	0	0
Rucker, Mike	1999-2007	1	0	0.0	0	0
Thomas, Josh	2011-13	1	0	0.0	0	0
Towns, Lester	2000-2003	1	0	0.0	0	0
Whitehead, Tahir	2020	1	0	0.0	0	0
Williams, Jay	2000-2002	1	0	0.0	0	0
Woodall, Lee	2000	1	0	0.0	0	0
Pugh, Jordan	2010-2011	1	-2	-2.0	-2	0
TOTAL		416	5,716	13.7	97	31

BY PANTHERS	D. COLUMN	BY OPPONENT
	PASSING	
301 yards, Sam Darnold @ Dallas, 10/03/21	300 YARDS PASSING	326 yards, Tom Brady @ Tampa Bay, 01/09/22
432 yards, Cam Newton vs. Green Bay, 09/18/11	400 YARDS PASSING	400 yards, Jameis Winston @ Tampa Bay, 10/13/19
* Never Has Happened *	500 YARDS PASSING	503 yards, Matt Ryan @ Atlanta, 10/02/16
303 yards/28 yards, Teddy Bridgewater/Joseph Charlton @ Kansas City, 11/08/20	300 NET YARDS PASSING	324 yards/0 yards, Tom Brady/Blaine Gabbert @ Tampa Bay, 01/09/22
404 yards, Cam Newton vs. Green Bay, 09/18/11	400 NET YARDS PASSING	460 yards, Drew Brees @ New Orleans, 10/16/16
3 tds, Kyle Allen: (51, 1, 2) @ New Orleans, 11/24/19	THREE TOUCHDOWN PASSES	3 tds, Tom Brady: (1, 3, 20) @ Tampa Bay, 01/09/22
4 tds, Kyle Allen: (5, 52, 3, 3) @ Arizona, 09/22/19	FOUR TOUCHDOWN PASSES	4 tds, Dak Prescott: (18, 35, 6, 23) @ Dallas, 10/03/21
5 tds, Cam Newton: (3, 37, 14, 20, 14) @ N.Y. Giants, $12/20/15$	FIVE TOUCHDOWN PASSES	5 tds, Ben Roethlisberger: (75, 53, 12, 8, 6) @ Pittsburgh, 11/08/18
* Never Has Happened *	SIX TOUCHDOWN PASSES	* Never Has Happened *
* Never Has Happened *	SEVEN TOUCHDOWN PASSES	* Never Has Happened *
2 ints, James Bradberry @ Tampa Bay, 10/13/19	TWO INTERCEPTION GAME	2 ints, J.C. Jackson vs. New England, 11/07/21
3 ints, Deon Grant @ Minnesota, 09/22/02	THREE INTERCEPTION GAME	3 ints, Andrew Adams @ Tampa Bay, 12/02/18
* Never Has Happened *	FOUR OR MORE INTERCEPTION GAME	* Never Has Happened *
42 att., Sam Darnold @ Tampa Bay, 01/09/22	40+ PASS ATTEMPTS	48 att., Kirk Cousins vs. Minnesota, 10/17/21
50 att., Kyle Allen vs. Atlanta, 11/17/19	50+ PASS ATTEMPTS	54 att., Jameis Winston @ Tampa Bay, 10/13/19
30 comp, Teddy Bridgewater vs. Denver, 12/13/20	30+ Completions	33 comp, Kirk Cousins vs. Minnesota, 10/17/21
* Never Has Happened *	40+ PASSING COMPLETIONS	* Never Has Happened *
75 yards, Baker Mayfield: (6:13) 6-B.Mayfield pass deep middle to 3-R.Anderson for 75 yards, TOUCHDOWN. vs. Cleveland, 09/11/22	PASS PLAY OF 50-OR-MORE YARDS	62 yards, Tom Brady: (1:41) (Shotgun) 12-T.Brady pass deep right to 15-C.Grayson to CAR 7 for 62 yards (28-K.Taylor) Penalty on CAR-28-K.Taylor, Illegal Contact, declined. VS. Tampa Bay, 12/26/21
82 yards, Cam Newton: (12:09) (Shotgun) 1-C.Newton pass short left to 12-D.Moore to DET 12 for 82 yards (23-D.Slay). DET-23-D.Slay was injured during the play. @ Detroit, 11/18/18	PASS PLAY OF 80-OR-MORE YARDS	93 yards, Matt Ryan: (6.45) (Shotgun) 2-M.Ryan pass deep left to 17-0.Zaccheaus for 93 yards, TOUCHDOWN [33- T.Boston]. @ Atlanta, 12/08/19
2 ints, Cam Newton @ Miami, 11/28/21	TWO INTERCEPTIONS THROWN	2 ints, Matt Ryan @ Atlanta, 10/31/21
3 ints, Sam Darnold vs. New England, 11/07/21	THREE INTERCEPTIONS THROWN	3 ints, Aaron Rodgers vs. Green Bay, 12/17/17
4 ints, Kyle Allen vs. Atlanta, 11/17/19	FOUR INTERCEPTIONS THROWN	4 ints, Andy Dalton vs. Cincinnati, 09/23/18
* Never Has Happened *	FIVE INTERCEPTIONS THROWN	5 ints, Jameis Winston @ Tampa Bay, 10/13/19
* Never Has Happened *	SIX INTERCEPTIONS THROWN	6 ints, Chris Chandler vs. St. Louis, 12/12/04
Cam Newton vs. Washington, 11/21/21	100-POINT PASSER RATING	Tom Brady @ Tampa Bay, 01/09/22
	RUSHING	
210 yards, DeAngelo Williams @ New Orleans, 12/30/12	200 YARDS RUSHING	205 yards, Matt Forte @ Chicago, 10/02/11
176 yards, Christian McCaffrey vs. Jacksonville, 10/06/19	150 YARDS RUSHING	192 yards, Ronald Jones II vs. Tampa Bay, 11/15/20
102 yards, Christian McCaffrey @ N.Y. Giants, 09/18/22	100 YARDS RUSHING	141 yards, Nick Chubb vs. Cleveland, 09/11/22
152 yards/110 yards, DeAngelo Williams/Jonathan Stewart @ Tampa Bay, 10/18/09	TWO 100-YARD RUSHERS	147 yards/118 yards, Le'Veon Bell/LeGarrette Blount vs. Pittsburgh, 09/21/14
* Never Has Happened *	FIVE TOUCHDOWNS RUSHING	* Never Has Happened *
4 tds, DeAngelo Williams: (13, 5, 1, 30) @ N.Y. Giants, 12/21/08	FOUR TOUCHDOWNS RUSHING	4 tds, Michael Turner: (1, 4, 1, 16) @ Atlanta, 11/23/08
3 tds, Jonathan Stewart: (60, 1, 1) vs. Minnesota, $12/10/17$	THREE TOUCHDOWNS RUSHING	3 tds, Josh Jacobs: (1, 7, 6) vs. Las Vegas, 09/13/20
2 tds, Sam Darnold: (1, 11) @ Dallas, 10/03/21	TWO TOUCHDOWNS RUSHING	2 tds, Myles Gaskin: (3, 3) @ Miami, 11/28/21
DeAngelo Williams: (16, 36)/Jonathan Stewart: (2, 4) vs. Tampa Bay, 12/08/08	TWO PLAYERS WITH TWO TD RUSHING	* Never Has Happened *

DeAngelo Williams: (3)/Mike Tolbert: (2)/Cam Newton: (5) vs. New Orleans, 09/16/12	THREE PLAYERS WITH ONE TO RUSHING	Jacoby Brissett: (1)/Jordan Wilkins: (1)/Marlon Mack: (2) @ Indianapolis, 12/22/19	
30 att., DeAngelo Williams @ Tampa Bay, 10/18/09	30+ RUSHING ATTEMPTS	30 att., Jacquizz Rodgers vs. Tampa Bay, 10/10/16	
* Never Has Happened *	40+ RUSHING ATTEMPTS	* Never Has Happened *	
47 att., Carolina 19, Atlanta 13 @ Atlanta, 10/31/21	40-49 RUSHING ATTEMPTS (TEAM)	40 att., Washington 27, Carolina 21 vs. Washington, 11/21/21	
52 att., Carolina 10, Atlanta 3 @ Atlanta, 12/24/06	50+ RUSHING ATTEMPTS (TEAM)	* Never Has Happened *	
* Never Has Happened *	400 YARDS RUSHING (TEAM)	* Never Has Happened *	
* Never Has Happened *	300 YARDS RUSHING (TEAM)	301 yards, N.Y. Giants 34, Carolina 28 @ N.Y. Giants, 12/21/08	
203 yards, Carolina 19, Atlanta 13 @ Atlanta, 10/31/21	200 YARDS RUSHING (TEAM)	217 yards, Cleveland 26, Carolina 24 vs. Cleveland, 09/11/22	
58 yards, Christian McCaffrey: (10.33) 22-C.McCaffrey up the middle for 58 yards, TOUCHDOWN. vs. Tennessee, 11/03/19	RUN OF 50-74 YARDS	55 yards, Ke'Shawn Vaughn: (4:24) 21-K.Vaughn left tackle for 55 yards, TOUCHDOWN. vs. Tampa Bay, 12/26/21	
84 yards, Christian McCaffrey: (14:01) 22-C.McCaffrey left guard for 84 yards, TOUCHDOWN. vs. Jacksonville, 10/06/19	RUN OF 75+ YARDS	98 yards, Ronald Jones II: (7:53) 27-R.Jones up the middle for 98 yards, TOUCHDOWN. vs. Tampa Bay, 11/15/20	
	RECEIVING		
201 yards, Steve Smith vs. Minnesota, 10/30/05	200 YARDS RECEIVING	300 yards, Julio Jones @ Atlanta, 10/02/16	
102 yards, Robbie Anderson vs. Cleveland, 09/11/22	100 YARDS RECEIVING	137 yards, Rob Gronkowski @ Tampa Bay, 01/09/22	
118 yards/101 yards, Curtis Samuel/DJ Moore vs. New Orleans, 01/03/21	TWO 100-YARD RECEIVERS	159 yards/113 yards, Travis Kelce/Tyreek Hill @ Kansas City, 11/08/20	
2 tds, DJ Moore: (6, 8) @ Dallas, 10/03/21	TWO TOUCHDOWN RECEPTIONS	2 tds, Mike Evans: (3, 20) @ Tampa Bay, 01/09/22	
3 tds, Steve Smith: (7, 12, 74) vs. Houston, 09/16/07	THREE TOUCHDOWN RECEPTIONS	3 tds, Hakeem Nicks: (26, 19, 5) @ N.Y. Giants, 09/12/10	
* Never Has Happened *	FOUR TOUCHDOWN RECEPTIONS	* Never Has Happened *	
* Never Has Happened *	FIVE TOUCHDOWN RECEPTIONS	* Never Has Happened *	
Wesley Walls: (37, 15)/Patrick Jeffers: (40, 32) vs. New Orleans, 01/02/00	TWO PLAYERS WITH TWO TD RECEPTIONS	Adam Humphries: (5, 30)/O.J. Howard: (4, 3) vs. Tampa Bay, 11/04/18	
157 yards, DJ Moore @ Detroit, 11/18/18	150 YARDS RECEIVING	159 yards, Travis Kelce @ Kansas City, 11/08/20	
10 , Christian McCaffrey @ Arizona, 11/14/21	10 OR MORE RECEPTIONS	10 , Antonio Brown vs. Tampa Bay, 12/26/21	
102 yards, Robbie Anderson vs. Cleveland, 09/11/22	100-149 YARDS RECEIVING	137 yards, Rob Gronkowski @ Tampa Bay, 01/09/22	
157 yards, DJ Moore @ Detroit, 11/18/18	150-199 YARDS RECEIVING	159 yards, Travis Kelce @ Kansas City, 11/08/20	
201 yards, Steve Smith vs. Minnesota, 10/30/05	200-299 YARDS RECEIVING	200 yards, Antonio Bryant vs. Tampa Bay, 12/08/08	
* Never Has Happened *	300+ YARDS RECEIVING	300 yards, Julio Jones @ Atlanta, 10/02/16	
75 yards, Robbie Anderson: (6:13) 6-B.Mayfield pass deep middle to 3-R.Anderson for 75 yards, TOUCHDOWN. vs. Cleveland, 09/11/22	70-YARD RECEPTION	93 yards, Olamide Zaccheaus: (6:45) (Shotgun) 2-M.Ryan pass deep left to 17-0.Zaccheaus for 93 yards, TOUCHDOWN [33-T.Boston]. @ Atlanta, 12/08/19	
50 yards, lan Thomas: (3.33) (No Huddle, Shotgun) 6-B.Mayfield pass deep left to 80-l.Thomas to CLV 2 for 50 yards (43-J.Johnson). vs. Cleveland, 09/11/22	50-YARD RECEPTION	57 yards, Jaylen Waddle: (6:44) 1-T.Tagovailoa pass short middle to 17-J.Waddle to CAR 14 for 57 yards (26-D.Jackson). @ Miami, 11/28/21	
COMBINED YARDS			
108 yards/307 yards, Christian McCaffrey/Kyle Allen @ Green Bay, 11/10/19	100-YARD RUSHER AND 300-YARD PASSER	137 yards/373 yards, Dalvin Cook/Kirk Cousins vs. Minnesota, 10/17/21	
113 yards/301 yards, DJ Moore/Sam Darnold @ Dallas, 10/03/21	100-YARD RECEIVER AND 300-YARD PASSER	137 yards/326 yards, Rob Gronkowski/Tom Brady @ Tampa Bay, 01/09/22	
108 yards/120 yards, Christian McCaffrey/DJ Moore @ Green Bay, 11/10/19	100-YARD RUSHER AND 100-YARD RECEIVER	137 yards/126 yards, Dalvin Cook/Adam Thielen vs. Minnesota, 10/17/21	
120/109 yards/367 yards, DJ Moore/Robbie Anderson/Teddy Bridgewater @ Tampa Bay, 09/20/20	TWO 100-YARD RECEIVERS/300-YARD PASSER	159/113 yards/372 yards, Travis Kelce/Tyreek Hill/Patrick Mahomes @ Kansas City, 11/08/20	
100 yards/122/108 yards, Fozzy Whittaker/Greg Olsen/Kelvin Benjamin vs. San Francisco, 09/18/16	100-YARD RUSHER/TWO 100-YARD RECEIVERS	118 yards/111/122 yards, Marshall Faulk/Isaac Bruce/Az-Zahir Hakim vs. St. Louis, 12/05/99	
108 yards/307 yards/120 yards, Christian McCaffrey/Kyle Allen DJ Moore @ Green Bay, 11/10/19	100-YARD RUSHER, 300-YARD PASSER, 100-YARD RECEIVER	137 yards/373 yards/126 yards, Dalvin Cook/Kirk Cousins Adam Thielen vs. Minnesota, 10/17/21	

	DEFENSE	
Carolina 20, Detroit 0 vs. Detroit, 11/22/20	SHUTOUT	Atlanta 41, Carolina 0 vs. Atlanta, 11/24/02
8 yards, Kurt Coleman: (11:37) (Shotgun) 2-M.Ryan pass short left intended for 24-D.Freeman INTERCEPTED by 20- K.Coleman (58-T.Davis) at ATL 8. 20-K.Coleman for 8 yards, TOUCHDOWN. @ Atlanta, 10/02/16	INTERCEPTED PASS RETURNED FOR A TOUCHDOWN	66 yards, Mykal Walker: (8:47) (Shotgun) 1-C.Newton pass short middle intended for 20-A Abdullah INTERCEPTED by 3- M.Walker at ATL 34. 3-M.Walker for 66 yards, TOUCHDOWN. vs. Atlanta, 12/12/21
28 yards, Jeremy Chinn: (14.01) 33-D.Cook left guard to MIN 29 for 4 yards (93-B.Roy, 21-J.Chinn). FUMBLES (21- J.Chinn), RECOVERED by CAR-21-J.Chinn at MIN 28. 21-J.Chinn for 28 yards, TOUCHOWN, MIN-33-D.Cook was injured during the play. @ Minnesota, 11/29/20	FUMBLE RETURNED FOR A TOUCHDOWN	75 yards, Eddie Jackson: (9:15) (Shotgun) 1-C.Newton FUMBLES (Aborted) at CHI 27, RECOVERED by CHI-39-E.Jackson at CHI 25. 39-E.Jackson for 75 yards, TOUCHDOWN. @ Chicago, 10/22/17
(2:35) (Shotgun) 1-J.Hurts FUMBLES (Aborted) at PHI 11, ball out of bounds in End Zone, SAFETY. vs. Philadelphia, 10/10/21	SAFETY SCORED	(14:56) (Shotgun) 14-S.Darnold pass incomplete short middle [99-L.Williams]. PENALTY on CAR-14-S.Darnold, Intentional Grounding, 3 yards, enforced in End Zone, SAFETY. @ N.Y. Giants, 10/24/21
* Never Has Happened *	SIX+ SACK GAME	* Never Has Happened *
* Never Has Happened *	FIVE SACK GAME	* Never Has Happened *
4.0 sk, Greg Hardy @ Atlanta, 12/29/13	FOUR SACK GAME	4.5 sk, Mario Williams @ Buffalo, 09/15/13
3.0 sk, Mario Addison @ Arizona, 09/22/19	THREE SACK GAME	3.5 sk, Cameron Jordan @ New Orleans, 01/02/22
2.0 sk, Brian Burns @ N.Y. Giants, 09/18/22	TWO SACK GAME	2.0 sk, Myles Garrett vs. Cleveland, 09/11/22
* Never Has Happened *	FOUR INTERCEPTIONS	* Never Has Happened *
3 ints, Deon Grant @ Minnesota, 09/22/02	THREE INTERCEPTIONS	3 ints, Andrew Adams @ Tampa Bay, 12/02/18
2 ints, James Bradberry @ Tampa Bay, 10/13/19	TWO INTERCEPTIONS	2 ints, J.C. Jackson vs. New England, 11/07/21
Dan Morgan: (9, 11)/Ricky Manning: (30, 16) vs. St. Louis, 12/12/04	TWO INTERCEPTIONS BY TEAMMATES	Kerry Rhodes: (11, 6)/Darrelle Revis: (67, 0) @ N.Y. Jets, 11/29/09
2 fr, Jeremy Chinn @ Minnesota, 11/29/20	TWO OPPONENT FUMBLE RECOVERIES	2 fr, Lavonte David vs. Tampa Bay, 01/03/16
10 yards, Tampa Bay 16, Carolina 10 @ Tampa Bay, 09/09/12	LESS THAN 25 RUSHING YARDS	24 yards, Carolina 30, Arizona 20 vs. Arizona, 10/30/16
37 yards, New Orleans 27, Carolina 24 @ New Orleans, 10/25/20	LESS THAN 50 RUSHING YARDS	42 yards, Carolina 24, Houston 9 @ Houston, 09/23/21
85 yards, Tampa Bay 41, Carolina 17 @ Tampa Bay, 01/09/22	LESS THAN 100 RUSHING YARDS	54 yards, Cleveland 26, Carolina 24 vs. Cleveland, 09/11/22
45 yards, Pittsburgh 27, Carolina 3 @ Pittsburgh, 12/23/10	LESS THAN 50 NET PASSING YARDS	46 yards, Carolina 10, San Francisco 9 @ San Francisco, 11/10/13
90 yards, New Orleans 18, Carolina 10 @ New Orleans, 01/02/22	LESS THAN 100 NET PASSING YARDS	80 yards, Carolina 26, New Orleans 7 vs. New Orleans, 09/19/21
138 yards, Cleveland 26, Carolina 24 vs. Cleveland, 09/11/22	LESS THAN 150 NET PASSING YARDS	129 yards, N.Y. Giants 19, Carolina 16 @ N.Y. Giants, 09/18/22
128 yards, Carolina 26, New Orleans 7 vs. New Orleans, 09/19/21	LESS THAN 150 YARDS NET OFFENSE	119 yards, Pittsburgh 27, Carolina 3 @ Pittsburgh, 12/23/10
169 yards, Carolina 34, Arizona 10 @ Arizona, 11/14/21	LESS THAN 200 YARDS NET OFFENSE	178 yards, New Orleans 18, Carolina 10 @ New Orleans, 01/02/22
265 yards, N.Y. Giants 19, Carolina 16 @ N.Y. Giants, 09/18/22	LESS THAN 300 YARDS NET OFFENSE	275 yards, N.Y. Giants 19, Carolina 16 @ N.Y. Giants, 09/18/22
4 to, Carolina 20, Washington 13 @ Washington, 12/27/20	FORCED THREE+ TURNOVERS	3 to, Atlanta 29, Carolina 21 vs. Atlanta, 12/12/21
4 to, Tampa Bay 31, Carolina 17 @ Tampa Bay, 09/20/20	FORCED FOUR TURNOVERS	4 to, Carolina 20, Washington 13 @ Washington, 12/27/20
5 to, New Orleans 33, Carolina 7 vs. New Orleans, 01/03/21	FORCED FIVE+ TURNOVERS	7 to, Carolina 37, Tampa Bay 26 @ Tampa Bay, 10/13/19
	SPECIAL TEAMS	
103 yards, Damiere Byrd: 7-P.Murray kicks 68 yards from TB 35 to CAR -3. 18-D.Byrd for 103 yards, TOUCHDOWN. vs. Tampa Bay, 12/24/17	KICKOFF RETURNED FOR A TOUCHDOWN	99 yards, Andre Roberts: 9-G.Gano kicks 64 yards from CAR 35 to WAS 1.12-A.Roberts for 99 yards, TOUCHDOWN. vs. Washington, 11/22/15
60 yards, Kaelin Clay: (10:09) 4-L.Edwards punts 37 yards to CAR 40, Center-42-T.Hennessy. 12-K.Clay for 60 yards, TOUCHDOWN. @ N.Y. Jets, 11/26/17	PUNT RETURNED FOR A TOUCHDOWN	83 yards, Diontae Spencer: (10:39) 3-J.Charlton punts 56 yards to DEN 17, Center-44-J.Jansen. 11-D.Spencer for 83 yards, TOUCHDOWN. vs. Denver, 12/13/20
* Never Has Happened *	BLOCKED FIELD GOAL RETURNED FOR A TOUCHDOWN	* Never Has Happened *

^{*} Never Has Happened *

4 yards, Kenny Robinson: Kenny Robinson: (6:56) 3-J.Berry punt is BLOCKED by 49-f.Luvu, Center-42-A.DePaola, RECOVERED by AGA-K.Robinson at MIN 4. K.Robinson for 4 yards, TOUCHDOWN. Minnesota, 10/17/21	BLOCKED PUNT RETURNED FOR A TOUCHDOWN	Duke Riley: (9:18) 10-LEdwards punt is BLOCKED by 45- D.Riley, Center-44-JJansen, RECOVERED by MA-27-J.Coleman at CAR 2. 27-J.Coleman for 2 yards, TOUCHDOWN. @ Miami, 11/28/21
50 yards, Zane Gonzalez: (8.40) 5-Z.Gonzalez 50 yard field goal is BLOCKED (96-C.Granderson), Center-44-J.Jansen, Holder-3-J.Charlton, RECOVERED by NO-53-Z.Baun at NO 29. 53-Z.Baun to CAR 38 for 33 yards (70-B.Christensen). vs. New Orleans, 09/19/21	BLOCKED FIELD GOAL	49 yards, Dustin Hopkins: (:10) 3-D.Hopkins 49 yard field goal is BLOCKED (77-K-Love), Center-57-N.Sundberg, Holder-5- T.Way, recovered by WAS-72-D.Penn at CAR 32. 72-D.Penn to CAR 30 for 2 yards (25-E.Reid). vs. Washington, 12/01/19
Lachlan Edwards: (9.18) 10-L Edwards punt is BLOCKED by 45-D.Riley, Center-44-J.Jansen, RECOVERED by MIA-27-J.Coleman at CAR 2. 27-J.Coleman for 2 yards, TOUCHDOWN. @ Miami, 11/28/21	BLOCKED PUNT	Jordan Berry: (6:56) 3-J.Berry punt is BLOCKED by 49-F.Luvu, Center-42-A.DePaola, RECOVERED by CAR-27-K.Robinson at MIN 4. 27-K.Robinson for 4 yards, TOUCHDOWN. vs. Minnesota, 10/17/21
Ryan Succop (Bravvion Roy blocked): 3-R. Succop extra point is Blocked (93-B.Roy), Center-97-Z.Triner, Holder-8- B.Pinion. vs. Tampa Bay, 11/15/20	POINT AFTER TOUCHDOWN ATTEMPT BLOCKED	Joey Slye [Isaac Rochell blocked]: 4-J.Slye extra point is Blocked (98-I.Rochell), Center-44-J.Jansen, Holder-3-J.Charlton. DEFENSIVE TWO-POINT ATTEMPT. 24-M.Adderley recovered the blocked kick. ATTEMPT FAILS. @ L.A. Chargers, 09/27/20
57 yards, Zane Gonzalez: (:05) 5-Z.Gonzalez 57 yard field goal is GOOD, Center-44-J.Jansen, Holder-10-L.Edwards. @ Atlanta, 10/31/21	MADE FIELD GOAL OF 50 YARDS OR LONGER	56 yards, Graham Gano: (3:38) 9-G.Gano 56 yard field goal is GOOD, Center-58-C.Kreiter, Holder-6-J.Gillan. @ N.Y. Giants, 09/18/22
63 yards, Graham Gano: (.06) 9-G.Gano 63 yard field goal is GOOD, Center-44-J.Jansen, Holder-5-M.Palardy. Vs. N.Y. Giants, 10/07/18	60+ YARD FIELD GOAL	* Never Has Happened *
6 fg, John Kasay: (30, 50, 46, 25, 21, 21) @ New Orleans, 12/05/04	SIX FIELD GOALS	* Never Has Happened *
5 fg, Joey Slye: (29, 24, 30, 22, 31) @ L.A. Chargers, 09/27/20	FIVE FIELD GOALS	5 fg, Matt Bryant: (30, 42, 30, 56, 33) @ Atlanta, 12/31/17
4 fg, Zane Gonzalez: (44, 48, 49, 27) @ Arizona, 11/14/21	FOUR FIELD GOALS	4 fg, Graham Gano: (36, 33, 51, 56) @ N.Y. Giants, 09/18/22
3 fg, Eddy Piñeiro: (31, 32, 38) @ N.Y. Giants, 09/18/22	THREE FIELD GOALS	3 fg, Younghoe Koo: (32, 38, 48) vs. Atlanta, 12/12/21
Zane Gonzalez: 5-Z. Gonzalez extra point is No Good, Wide Left, Center-44-JJansen, Holder-3-J.Charlton. vs. New Orleans, 09/19/21	MISSED POINT AFTER TOUCHDOWN ATTEMPT	Brett Maher: 19-B.Maher extra point is No Good, Hit Right Upright, Center-49-Z.Wood, Holder-4-B.Gillikin. @ New Orleans, 01/02/22
* Never Has Happened *	NO PUNTS	Tampa Bay 46, Carolina 23 vs. Tampa Bay, $11/15/20$
11 punts, Todd Sauerbrun vs. Chicago, 12/22/02	PUNTED 10+ TIMES	11 punts, Shane Lechler @ Oakland, 11/09/08
61 yds, Johnny Hekker vs. Cleveland, 09/11/22	60-69 YARD PUNT	67 yds, Jamie Gillan @ N.Y. Giants, 09/18/22
76 yds, Andy Lee @ Denver, 09/08/16	70+ YARD PUNT	79 yds, Tress Way vs. Washington, 12/01/19
* Never Has Happened *	80+ YARD PUNT	* Never Has Happened *
22 yards, Alex Erickson vs. Philadelphia, 10/10/21	20 YARD PUNT RETURN	20 yards, Kenjon Barner vs. Tampa Bay, 12/26/21
60t yards, Kaelin Clay @ N.Y. Jets, 11/26/17	50-69 YARD PUNT RETURN	59 yards, Tommylee Lewis @ New Orleans, 10/16/16
79t yards, Corey Brown vs. Chicago, 10/05/14	70-89 YARD PUNT RETURN	83t yards, Diontae Spencer vs. Denver, 12/13/20
* Never Has Happened *	90+ YARD PUNT RETURN	94t yards, Tramon Williams @ Green Bay, 11/18/07
59 yards, Ted Ginn vs. San Francisco, 09/18/16	50-69 YARD KICKOFF RETURN	50 yards, Alvin Kamara vs. New Orleans, 12/17/18
76 yards, Kealoha Pilares @ Indianapolis, 11/27/11	70-89 YARD KICKOFF RETURN	78 yards, Marcus Sherels vs. Minnesota, 10/30/11
98 yards, Trenton Cannon vs. Tampa Bay, 11/15/20	90+ YARD KICKOFF RETURN	99t yards, Andre Roberts vs. Washington, $11/22/15$
Jermaine Carter Jr.: (Onside Kick formation) 5-M.Palardy kicks onside 13 yards from CAR 35 to CAR 48. RECOVERED by CAR-56-J.Carter. vs. Washington, 12/01/19	SUCCESSFUL ONSIDE KICK	Marwin Evans: 2-M.Crosby kicks onside 13 yards from GB 35 to GB 48, impetus ends at 50. RECOVERED by GB-25-M.Evans. vs. Green Bay, 12/17/17
	TEAM/MISCELLANEOUS	
* Never Has Happened *	600 TOTAL YARDS OF OFFENSE	617 yards, New Orleans 617, Carolina 301 @ New Orleans, 01/01/12
548 yards, Carolina 548, Miami 313 vs. Miami, 11/13/17	500 TOTAL YARDS OF OFFENSE	571 yards, Minnesota 571, Carolina 306 vs. Minnesota, 10/17/21
407 yards, Carolina 407, Houston 193 @ Houston, 09/23/21	400 TOTAL YARDS OF OFFENSE	409 yards, Tampa Bay 409, Carolina 317 @ Tampa Bay, 01/09/22

ST: (12:16) J.McCown sacked at NYJ 36 for -9 vards (W.Horton) ST: (11:50) (No Huddle, Shotgun) M.Sanchez pass short right to FUMBLES (W.Horton) [W.Horton], touched at NYI 36. LMatthews for 18 yards. TOUCHDOWN.ST: (11:31) D.Sproles left end for 8 yards, TOUCHDOWN.ST: (7:42) (Shotgun) L.McCoy up RECOVERED by CAR-L.Kuechly at NYJ 34. L.Kuechly for 34 yards, TOUCHDOWN.DEF: (10:07) T.Moton reported in as eligible. the middle for 1 yard, TOUCHDOWN.ST: (11:37) (No Huddle, TOUCHDOWN ON OFFENSE, DEFENSE AND SPECIAL C.Newton left end for 1 yard, TOUCHDOWN.DEF: (1:17) Shotgun) M.Sanchez pass short left to J.Matthews for 13 yards, (Shotgun) J.Stewart right tackle for 2 yards, TOUCHDOWN.OFF: **TFAMS** TOUCHDOWN.DEF: (2:21) (Shotgun) C.Newton pass short right (10:09) L.Edwards punts 37 yards to CAR 40, Centerintended for J.Avant INTERCEPTED by B.Fletcher at CAR 34. T.Hennessy, K.Clay for 60 yards, TOUCHDOWN. @ N.Y. Jets, B.Fletcher for 34 yards, TOUCHDOWN.OFF: (3:46) B.Nortman 11/26/17 punts 55 yards to PHI 35, Center-J.Jansen. D.Sproles for 65 vards, TOUCHDOWN, @ Philadelphia, 11/10/14 Cam Newton: TWO-POINT CONVERSION ATTEMPT, 1-C.Newton Jalen Hurts: TWO-POINT CONVERSION ATTEMPT. 1-J.Hurts pass to 2-Dj.Moore is complete. ATTEMPT SUCCEEDS. Caught in MADE TWO-POINT CONVERSION pass to 6-D.Smith is complete. ATTEMPT SUCCEEDS. vs rear right corner of end zone. @ Buffalo, 12/19/21 Philadelphia, 10/10/21 Tom Brady: TWO-POINT CONVERSION ATTEMPT, 12-T, Brady Cam Newton: TWO-POINT CONVERSION ATTEMPT, 1-C Newton rushes right guard. ATTEMPT FAILS. @ Buffalo, 12/19/21 FAILED TWO-POINT CONVERSION pass to 18-T.Johnson is incomplete. ATTEMPT FAILS. VS Tampa Bay, 12/26/21 50 POINTS Carolina 52. Cincinnati 31 vs. Cincinnati, 12/08/02 San Francisco 51, Carolina 13 @ San Francisco, 10/27/19 Carolina 42, Tampa Bay 28 vs. Tampa Bay, 11/04/18 40 POINTS Tamna Ray A1 Carolina 17 @ Tamna Ray 01/09/22 Carolina 29. Indianapolis 26 vs. Indianapolis, 11/02/15 OVERTIME WIN Minnesota 34. Carolina 28 vs. Minnesota, 10/17/21 Minnesota 34, Carolina 28 vs. Minnesota, 10/17/21 OVERTIME LOSS Carolina 29, Indianapolis 26 vs. Indianapolis, 11/02/15 Cincinnati 37, Carolina 37 @ Cincinnati, 10/12/14 OVERTIME TIE Cincinnati 37, Carolina 37 @ Cincinnati, 10/12/14 TIE GAME Cincinnati 37, Carolina 37 @ Cincinnati, 10/12/14 Cincinnati 37, Carolina 37 @ Cincinnati, 10/12/14 * Never Has Happened * SCORELESS GAME * Never Has Happened * Carolina 21, Atlanta 0 vs. Atlanta, 12/13/15 20 FIRST-QUARTER POINTS Pittsburgh 21, Carolina 7 @ Pittsburgh, 11/08/18 Carolina 21, Tampa Bay 14 vs. Tampa Bay, 11/04/18 20 SECOND-QUARTER POINTS New Orleans 21 Carolina 3 vs. New Orleans 12/29/19 Carolina 21, Miami 7 vs. Miami, 11/13/17 20 THIRD-QUARTER POINTS Dallas 20 Cambina 0 @ Dallas 10/03/21 Carolina 21 Philadelphia 0 @ Philadelphia 10/21/18 20 FOURTH-QUARTER POINTS Tampa Bay 24, Carolina 7 @ Tampa Bay, 01/09/22 35 (first half), Carolina 42, Tampa Bay 28 vs. Tampa 31 (second half), Tampa Bay 41, Carolina 17 @ 30 ONE-HALF POINTS Bay, 11/04/18 Tampa Bay, 01/09/22 ZERO POINTS SCORED IN FIRST HALF Tampa Bay 31, Carolina 17 @ Tampa Bay, 09/20/20 Carolina 34, Arizona 10 @ Arizona, 11/14/21 21 (Q2), Carolina 42, Tampa Bay 28 vs. Tampa Bay, 24 (Q4), Tampa Bay 41, Carolina 17 @ Tampa Bay. SCORED 20+ POINTS IN ONE QUARTER 11/04/18 01/09/22 (6, 9, 9, 7 Points), New Orleans 34, Carolina 31 @ (7, 9, 10, 7 Points), New Orleans 33, Carolina 7 vs. SCORE TOUCHDOWN IN EACH QUARTER New Orleans, 11/24/19 New Orleans, 01/03/21 Carolina 20. Detroit 0 vs. Detroit, 11/22/20 SHIITOUT AT HOME Atlanta 41, Carolina 0 vs. Atlanta, 11/24/02 SHIITOUT ON THE ROAD Atlanta 30 Carolina 0 @ Atlanta 10/20/02 * Never Has Hannened * Carolina 29. Indianapolis 26 vs. Indianapolis, 11/02/15 OVERTIME WIN AT HOME Minnesota 34 Carolina 28 vs. Minnesota 10/17/21 Carolina 23. New Orleans 20 @ New Orleans, 10/26/03 OVERTIME WIN ON THE ROAD N.Y. Giants 34. Carolina 28 @ N.Y. Giants, 12/21/08 10 pen, New England 24, Carolina 6 vs. New 11 pen, Minnesota 34, Carolina 28 vs. Minnesota, 10 PENALTIES England, 11/07/21 10/17/21 * Never Has Happened * 0 pen, Indianapolis 38, Carolina 6 @ Indianapolis, NO PENALTIES 0 to, Washington 27, Carolina 21 vs. Washington, 0 to, N.Y. Giants 19, Carolina 16 @ N.Y. Giants NO TURNOVERS 11/21/21 09/18/22 3 td, Cleveland 26, Carolina 24 3 td, Tampa Bay 32, Carolina 6 (2:00) C.McCaffrey up the middle for 1 yard, (4:24) K. Vaughn left tackle for 55 yards, TOUCHDOWN TOUCHDOWN (12:58) (Shotgun) B.Mayfield scrambles up the (1:22) (Shotgun) T.Brady pass short middle to THREE TOTAL TOUCHDOWNS middle for 7 yards, TOUCHDOWN. (6:13) B.Mayfield pass deep middle to R.Anderson for C.Brate for 4 yards, TOUCHDOWN. (2:13) (Shotgun) J.Wells reported in as eligible. 75 vards, TOUCHDOWN, vs. Cleveland, 09/11/22 R.Jones left end for 7 yards, TOUCHDOWN. vs. Tampa Bay, 12/26/21 4 td, Dallas 36, Carolina 28 4 td, Buffalo 31, Carolina 14 (2:45) (Shotgun) S.Darnold right guard for 1 yard, (14:20) (Shotgun) D.Singletary right tackle for 16 TOUCHDOWN. yards, TOUCHDOWN. (7:09) (Shotgun) S.Darnold up the middle for 11 (9:47) (Shotgun) J.Allen pass short right to S.Diggs for 11 yards, TOUCHDOWN. yards, TOUCHDOWN FOUR TOTAL TOUCHDOWNS (9:05) (Shotgun) S.Darnold pass short left to (5:59) (Shotgun) J.Allen pass deep middle to G.Davis Dj.Moore for 6 yards, TOUCHDOWN. for 20 yards, TOUCHDOWN. (4:36) (Shotgun) S.Darnold pass short middle to (2:12) J.Allen pass short middle to G.Davis for 14 Dj.Moore for 8 yards, TOUCHDOWN. @ Dallas, yards, TOUCHDOWN. @ Buffalo, 12/19/21 10/03/21

Tampa Bay 32, Carolina 6 vs. Tampa Bay, 12/26/21	GAME WITHOUT TOUCHDOWNS	Carolina 20, Detroit 0 vs. Detroit, 11/22/20
41:47 TOP, Carolina 10, Atlanta 3 @ Atlanta, 12/24/06	OVER 40:00 TIME OF POSSESSION (NON-OT)	40:08 TOP, Atlanta 30, Carolina 0 @ Atlanta, 10/20/02
@ Atlanta, 10/31/21	NO SACKS/NO INTERCEPTIONS ALLOWED	vs. Tampa Bay, 12/26/21
Carolina 34, Arizona 10 @ Arizona, 11/14/21	WON GAME BY 20+ POINTS	Tampa Bay 41, Carolina 17 @ Tampa Bay, 01/09/22
3 tds, Christian McCaffrey: (7-Pass Reception, 1-Rushing, 58-Rushing) vs. Tennessee, 11/03/19	THREE TOUCHDOWNS BY A PLAYER	3 tds, Josh Jacobs: (1-Rushing, 7-Rushing, 6-Rushing) vs. Las Vegas, 09/13/20
4 tds, DeAngelo Williams: (13-Rushing, 5-Rushing, 1-Rushing, 30-Rushing) @ N.Y. Giants, 12/21/08	FOUR TOUCHDOWNS BY A PLAYER	4 tds, Tevin Coleman: (19-Rushing, 10-Pass Reception, 48- Rushing, 1-Rushing) @ San Francisco, 10/27/19

UPDATED PLAYER BIOS





HENRY ANDERSON'S NFL REGULAR SEASON DEFENSIVE STATISTICS

							TAC	KLES				I	NTERC	EPT	IONS			0. F	JMB				ST			MIS	C
DATE	TEAM	GP	GS	TK	S	Α	TFL	YDS	SK	YDS	QBH	NO	YDS	LG	TD	PD	FF	FR	TD	YDS	ΤK	S	A	FF	FR	S	A
2015	Colts	9	9	31	19	12	5	8	1.0	1.0	4	0	0	0	0	2	0	0	0	0	0	0	0	0	0	0	0
2016	Colts	11	2	12	9	3	0	0	0.0	0.0	5	0	0	0	0	2	0	1	0	0	0	0	0	0	0	0	0
2017	Colts	9	8	22	15	7	4	20	2.0	8.0	7	0	0	0	0	0	1	0	0	0	0	0	0	0	0	0	0
2018	Jets	16	3	35	22	13	7	58	7.0	59.5	16	0	0	0	0	4	0	0	0	0	0	0	0	0	0	0	0
2019	Jets	13	13	25	14	11	3	16	1.0	3.0	9	0	0	0	0	0	0	0	0	0	0	0	0	0	0	0	0
2020	Jets	16	8	42	19	23	4	6	0.5	4.5	3	0	0	0	0	0	0	0	0	0	0	0	0	0	0	0	0
2021	Patriots	4	0	3	3	0	0	0	0.0	0.0	0	0	0	0	0	0	0	0	0	0	0	0	0	0	0	0	0
2022	Panthers	2	0	5	4	1	2	2	0.0	0.0	1	0	0	0	0	0	0	0	0	0	0	0	0	0	0	0	0
NFL TO	TALS	80	43	175	105	70	25	110	11.5	76.0	45	0	0	0	0	8	1	1	0	0	0	0	0	0	0	0	0

						I	ACKL	ES				NTERC	EPT	IONS	5		O. Fl	JMB				ST			MIS	C		
DATE	OPPONENT	P/S	ΤK	S	Α	SK	YDS	TFL	YDS	QBH	NO	YDS	LG	TD	PD	FF	FR	TD	YDS	TK	S	A	FF	FR	S	A	W/L	SCORE
09/11	Browns	Р	2	2	0	0.0	0.0	2	2	0	0	0	0	0	0	0	0	0	0	0	0	0	0	0	0	0	L	24-26
09/18	at Giants	Р	3	2	1	0.0	0.0	0	0	1	0	0	0	0	0	0	0	0	0	0	0	0	0	0	0	0	L	16-19
2022 TO	ITALS	2-0	5	4	1	0.0	0.0	2	2	1	0	0	0	0	0	0	0	0	0	0	0	0	0	0	0	0	0-2	





3 WR

EXPERIENCE (YEARS)

NFL

PANTHERS

3

5.9.93

UFA-20 NYJ

ROBBIE ANDERSON'S NFL REGULAR SEASON RUSHING/RECEIVING STATISTICS

					RE	CEIVING				F	RUSHING		
DATE	TEAM	GP	GS	NO.	YDS.	AVG.	LG	TD	NO.	YDS.	AVG.	LG	TD
2016	Jets	16	8	42	587	14.0	52	2	3	42	14.0	30	0
2017	Jets	16	15	63	941	14.9	69t	7	3	9	3.0	7	0
2018	Jets	14	9	50	752	15.0	76t	6	2	-8	-4.0	1	0
2019	Jets	16	15	52	779	15.0	92t	5	1	4	4.0	4	0
2020	Panthers	16	16	95	1,096	11.5	75t	3	4	15	3.8	11	0
2021	Panthers	17	16	53	519	9.8	57t	5	3	36	12.0	30	0
2022	Panthers	2	2	8	134	16.8	75t	1	0	0	0.0	0	0
NFL TO	TALS	97	81	363	4,808	13.2	92T	29	16	98	6.1	30	0

ROBBIE ANDERSON'S NFL REGULAR SEASON RETURN STATISTICS

			KICKO	IFF RETURNS					PUNT RE	TURNS		
DATE	TEAM	RET.	YDS.	AVG.	LG	TD	NO.	FC	YDS.	AVG.	LG	TD
2016	Jets	0	0	0.0	0	0	0	0	0	0.0	0	0
2017	Jets	0	0	0.0	0	0	0	0	0	0.0	0	0
2018	Jets	1	13	13.0	13	0	0	0	0	0.0	0	0
2019	Jets	0	0	0.0	0	0	0	0	0	0.0	0	0
2020	Panthers	0	0	0.0	0	0	0	0	0	0.0	0	0
2021	Panthers	0	0	0.0	0	0	0	0	0	0.0	0	0
2022	Panthers	0	0	0.0	0	0	0	0	0	0.0	0	0
NFL TO	TALS	1	13	13.0	13	0	0	0	0	0.0	0	0

100-YARD RECEIVING GAMES (12): REGULAR SEASON

DATE	TEAM	NO.	YDS.	AVG.	LG	TD
10/29/17	FALCONS	6	104	17.3	32	1
11/26/17	PANTHERS	6	146	24.3	54t	2
12/03/17	CHIEFS	8	107	13.4	26	0
10/07/18	BRONCOS	3	123	41.0	76t	2
12/23/18	PACKERS	9	140	15.6	33t	1
10/13/19	COWBOYS	5	125	25.0	92t	1
12/01/19	at Bengals	7	101	14.4	20	0
12/08/19	DOLPHINS	7	117	16.7	39	1
09/13/20	RAIDERS	6	114	19.0	75t	1
09/20/20	at Buccaneers	9	109	12.1	39	0
10/11/20	at Falcons	8	112	14.0	29	0
09/11/22	BROWNS	5	102	20.4	75t	1

				REC	EIVING				RUS	SHING				
DATE	OPPONENT	P/S	NO.	YDS.	AVG.	LG	TD	NO.	YDS.	AVG.	LG	TD	W/L	SCORE
09/11	Browns	S	5	102	20.4	75t	1	0	0	0.0	0	0	L	24-26
09/18	at Giants	S	3	32	10.7	19	0	0	0	0.0	0	0	L	16-19
2022 TO	TALS	2-2	8	134	16.8	75T	1	0	0	0.0	0	0	0-2	



JOSH BABICZ'S NFL REGULAR SEASON RUSHING/RECEIVING STATISTICS

					RI	CEIVING				F	RUSHING		
DATE	TEAM	GP	GS	NO.	YDS.	AVG.	LG	TD	NO.	YDS.	AVG.	LG	TD
2022	Panthers	0	0	0	0	0.0	0	0	0	0	0.0	0	0
NFL TO	TALS	0	0	0	0	0.0	0	0	0	0	0.0	0	0

JOSH BABICZ'S NFL REGULAR SEASON RETURN STATISTICS

			KICKOFF	RETURNS					PUNT RETU	RNS		
DATE	TEAM	RET.	YDS.	AVG.	LG	TD	NO.	FC	YDS.	AVG.	LG	TD
2022	Panthers	0	0	0.0	0	0	0	0	0	0.0	0	0
NFL TO	TALS	0	0	0.0	0	0	0	0	0	0.0	0	0

				REC	EIVING				RUS	SHING				
DATE	OPPONENT	P/S	NO.	YDS.	AVG.	LG	TD	NO.	YDS.	AVG.	LG	TD	W/L	SCORE
09/11	Browns					N	OT ON RO	STER					L	24-26
09/18	at Giants					PF	RACTICES	QUAD					L	16-19
2022 TO	TALS	0-0	0	0	0.0	0	0	0	0	0.0	0	0	0-2	





MARQUISE BLAIR'S NFL REGULAR SEASON DEFENSIVE STATISTICS

							TA	CKLES				I	NTERC	EPT	ONS			0. F	UMB				ST			MIS	C
DATE	TEAM	GP	GS	TK	S	Α	TFL	YDS	SK	YDS	QBH	NO	YDS	LG	TD	PD	FF	FR	TD	YDS	TK	S	A	FF	FR	S	Α
2019	Seahawks	14	3	25	19	6	0	0	0.0	0.0	0	0	0	0	0	1	2	0	0	0	7	5	2	0	0	0	0
2020	Seahawks	2	0	8	5	3	0	0	0.0	0.0	0	0	0	0	0	0	1	0	0	0	0	0	0	0	0	0	0
2021	Seahawks	6	0	9	5	4	1	3	0.0	0.0	0	0	0	0	0	2	0	0	0	0	0	0	0	0	0	0	0
2022	Seahawks	0	0	0	0	0	0	0	0.0	0.0	0	0	0	0	0	0	0	0	0	0	0	0	0	0	0	0	0
NFL TO	TALS	22	3	42	29	13	1	3	0.0	0.0	0	0	0	0	0	3	3	0	0	0	7	5	2	0	0	0	0



BRADLEY BOZEMAN'S NFL REGULAR SEASON STATISTICS

DATE	TEAM	GP	GS
2018	Ravens	14	1
2019	Ravens	16	16
2020	Ravens	16	16
2021	Ravens	16	16
2022	Panthers	2	0
NFL TOT	ALS	64	49

DATE	OPPONENT	P/S	W/L	SCI
09/11	Browns	Р	L	24
09/18	at Giants	Р	L	16
2022 TO	ITALS	2-0	0-2	



DEONTE BROWN'S NFL REGULAR SEASON STATISTICS

DATE	TEAM	GP	GS
2021	Panthers	3	0
2022	Panthers	0	0
NFL TO	TALS	3	0

DATE	OPPONENT	P/S		W/L	SCORE
09/11	Browns		PRACTICE SQUAD	L	24-26
09/18	at Giants		PRACTICE SQUAD	L	16-19
2022 TO	ITALS	0-0		0-2	



DERRICK BROWN'S NFL REGULAR SEASON DEFENSIVE STATISTICS

							TA	CKLES	;			I	NTERO	EPT	ONS			0. F	UMB				ST			MIS	C
DATE	TEAM	G	P GS	TK	S	Α	TFL	YDS	SK	YDS	QBH	NO	YDS	LG	TD	PD	FF	FR	TD	YDS	TK	S	A	FF	FR	S	Α
2020	Panthers	1	5 15	34	21	13	8	41	2.0	15.0	12	0	0	0	0	4	0	0	0	0	0	0	0	0	0	0	0
2021	Panthers	1	5 14	41	27	14	8	35	3.0	28.0	9	0	0	0	0	4	0	0	0	0	0	0	0	0	0	0	0
2022	Panthers		2 2	9	2	7	0	0	0.0	0.0	1	0	0	0	0	1	0	0	0	0	0	0	0	0	0	0	0
NFL TO	TALS	3	4 31	84	50	34	16	76	5.0	43.0	22	0	0	0	0	9	0	0	0	0	0	0	0	0	0	0	0

						Ţ	ACKLI	ES			IN	ITERC	EPT	IONS	;		0. F	UMB	3			ST			MIS	C		
DATE	OPPONENT	P/S	TK	S	Α	SK	YDS	TFL	YDS	QBH	NO	YDS	LG	TD	PD	FF	FR	TD	YDS	TK	S	Α	FF	FR	S	A	W/L	SCORE
09/11	Browns	S	5	1	4	0.0	0.0	0	0	0	0	0	0	0	0	0	0	0	0	0	0	0	0	0	0	0	L	24-26
09/18	at Giants	S	4	1	3	0.0	0.0	0	0	1	0	0	0	0	1	0	0	0	0	0	0	0	0	0	0	0	L	16-19
2022 TO	ITALS	2-2	9	2	7	0.0	0.0	0	0	1	0	0	0	0	1	0	0	0	0	0	0	0	0	0	0	0	0-2	



BRIAN BURNS' NFL REGULAR SEASON DEFENSIVE STATISTICS

							II:	CKLES	5				NTERO	EPT	ONS			0. F	UMB				ST		
DATE	TEAM	GP	GS	TK	S	Α	TFL	YDS	SK	YDS	QBH	NO	YDS	LG	TD	PD	FF	FR	TD	YDS	ΤK	S	A	FF	FR
2019	Panthers	16	5	23	17	6	5	28	7.5	34.0	16	0	0	0	0	0	1	1	1	56	2	2	0	0	0
2020	Panthers	15	14	58	35	23	8	51	9.0	78.0	21	0	0	0	0	4	3	0	0	0	0	0	0	0	0
2021	Panthers	17	16	51	31	20	13	61	9.0	78.0	18	0	0	0	0	4	2	0	0	0	0	0	0	0	0
2022	Panthers	2	2	12	9	3	2	9	2.0	9.0	4	0	0	0	0	0	0	0	0	0	0	0	0	0	0
NFL TO	TALS	50	37	144	92	52	28	149	27.5	199.0	59	0	0	0	0	8	6	1	1	56	2	2	0	0	0

						Ţ	ACKLI	ES			IN	ITERC	EPT	IONS	;		0. FI	UMB				ST			MIS	C		
DATE	OPPONENT	P/S	TK	S	Α	SK	YDS	TFL	YDS	QBH	NO	YDS	LG	TD	PD	FF	FR	TD	YDS	TK	S	A	FF	FR	S	A	W/L	SCORE
09/11	Browns	S	8	5	3	0.0	0.0	0	0	0	0	0	0	0	0	0	0	0	0	0	0	0	0	0	0	0	L	24-26
09/18	at Giants	S	4	4	0	2.0	9.0	2	9	4	0	0	0	0	0	0	0	0	0	0	0	0	0	0	0	0	L	16-19
2022 TO	ITALS	2-2	12	9	3	2.0	9.0	2	9	4	0	0	0	0	0	0	0	0	0	0	0	0	0	0	0	0	0-2	



JUSTON BURRIS' NFL REGULAR SEASON DEFENSIVE STATISTICS

							TAC	KLES				I	NTERO	EPTI	ONS			0. F	JMB				ST		
DATE	TEAM	GP	GS	TK	S	Α	TFL	YDS	SK	YDS	QBH	NO	YDS	LG	TD	PD	FF	FR	TD	YDS	TK	S	A	FF	FR
2016	Jets	16	1	10	9	1	0	0	0.0	0.0	0	1	0	0	0	5	0	0	0	0	6	4	2	0	0
2017	Jets	14	1	18	18	0	1	4	0.0	0.0	0	1	48	48	0	2	1	1	0	0	3	1	2	0	0
2018	Jets	4	0	0	0	0	0	0	0.0	0.0	0	0	0	0	0	0	0	0	0	0	0	0	0	0	0
2018	Browns	4	0	0	0	0	0	0	0.0	0.0	0	0	0	0	0	0	0	0	0	0	2	2	0	0	0
2018	TOTAL	8	0	0	0	0	0	0	0.0	0.0	0	0	0	0	0	0	0	0	0	0	2	2	0	0	0
2019	Raiders	0	0	0	0	0	0	0	0.0	0.0	0	0	0	0	0	0	0	0	0	0	0	0	0	0	0
2019	Browns	14	9	30	24	6	2	1	1.0	14.0	2	2	42	27	0	7	1	0	0	0	2	2	0	0	0
2019	TOTAL	14	9	30	24	6	2	1	1.0	14.0	2	2	42	27	0	7	1	0	0	0	2	2	0	0	0
2020	Panthers	13	12	53	34	19	3	4	0.0	0.0	1	1	0	0	0	4	0	0	0	0	0	0	0	0	0
2021	Panthers	10	8	23	17	6	1	3	0.0	0.0	0	1	17	17	0	1	0	0	0	0	0	0	0	0	0
2022	Panthers	0	0	0	0	0	0	0	0.0	0.0	0	0	0	0	0	0	0	0	0	0	0	0	0	0	0
NFL TO	TALS	75	31	134	102	32	7	12	1.0	14.0	3	6	107	48	0	19	2	1	0	0	13	9	4	0	0

						ACKL	ES			I	ITERC	EPT	ONS			0. FI	JMB				ST			MI	SC		
DATE	OPPONENT	P/S	ΤK	S	A SK	YDS	TFL	YDS	QBH	NO	YDS	LG	TD	PD	FF	FR	TD	YDS	TK	S	A	FF	FR	S	A	W/L	SCORE
09/11	Browns										PRA	CTIC	E SQ	UAD)											L	24-26
09/18	at Giants										PRA	CTIC	E SQ	UAD)											L	16-19
2022 TO	ITALS		0	0 1	0.0	0.0	0	0	0	0	0	0	0	0	0	0	0	0	0	0	0	0	0	0	0	0-2	



SEAN CHANDLER'S NFL REGULAR SEASON DEFENSIVE STATISTICS

							TA	CKLES				ı	NTERO	EPT	ONS			O. FU	MB				ST			MIS	C
DATE	TEAM	GP	GS	TK	S	Α	TFL	YDS	SK	YDS	QBH	NO	YDS	LG	TD	PD	FF	FR '	TD	YDS	TK	S	Α	FF	FR	S	A
2018	Giants	16	0	16	14	2	1	1	1.0	1.0	2	0	0	0	0	1	0	1	0	0	2	2	0	0	0	0	0
2019	Giants	13	0	4	1	3	0	0	0.0	0.0	0	0	0	0	0	0	0	1	0	0	3	2	1	0	0	0	0
2020	Giants	3	0	1	1	0	0	0	0.0	0.0	0	0	0	0	0	0	0	0	0	0	0	0	0	0	0	0	0
2020	Panthers	0	0	0	0	0	0	0	0.0	0.0	0	0	0	0	0	0	0	0	0	0	0	0	0	0	0	0	0
2020	TOTAL	3	0	1	1	0	0	0	0.0	0.0	0	0	0	0	0	0	0	0	0	0	0	0	0	0	0	0	0
2021	Panthers	15	7	42	25	17	0	0	0.0	0.0	1	0	0	0	0	1	0	0	0	0	6	2	4	1	0	0	0
2022	Panthers	2	0	0	0	0	0	0	0.0	0.0	0	0	0	0	0	0	0	0	0	0	2	0	2	0	0	0	0
NFL TO	TALS	49	7	63	41	22	1	1	1.0	1.0	3	0	0	0	0	2	0	2	0	0	13	6	7	1	0	0	0

						TACK	.ES			II.	NTERC	EPT	IONS	3		0. F	UMB				ST			MIS	C		
DATE	OPPONENT	P/S	TK	S	A S	K YDS	TFL	YDS	QBH	NO	YDS	LG	TD	PD	FF	FR	TD	YDS	TK	S	A	FF	FR	S	Α	W/L	SCORE
09/11	Browns	Р	0	0	0.	0.0	0	0	0	0	0	0	0	0	0	0	0	0	2	0	2	0	0	0	0	L	24-26
09/18	at Giants	Р	0	0	0.	0.0	0	0	0	0	0	0	0	0	0	0	0	0	0	0	0	0	0	0	0	L	16-19
2022 TO	ITALS	2-0	0	0	O O.	0.0	0	0	0	0	0	0	0	0	0	0	0	0	2	0	2	0	0	0	0	0-2	



JEREMY CHINN'S NFL REGULAR SEASON DEFENSIVE STATISTICS

							TAC	KLES				I	NTERC	EPT	IONS	;		0. F	UMB				ST			MIS	C
DATE	TEAM	GP	GS	TK	S	Α	TFL	YDS	SK	YDS	QBH	NO	YDS	LG	TD	PD	FF	FR	TD	YDS	TK	S	Α	FF	FR	S	Α
2020	Panthers	15	15	116	68	48	2	3	1.0	11.0	5	1	0	0	0	5	2	2	2	45	1	0	1	0	0	0	0
2021	Panthers	16	16	106	74	32	6	13	1.0	7.0	5	1	0	0	0	5	1	1	0	18	1	1	0	0	0	0	0
2022	Panthers	2	2	12	8	4	0	0	0.0	0.0	0	0	0	0	0	0	0	0	0	0	0	0	0	0	0	0	0
NFL TO	TALS	33	33	234	150	84	8	16	2.0	18.0	10	2	0	0	0	10	3	3	2	63	2	1	1	0	0	0	0

						T	ACKLI	ES			IN	ITERC	EPT	IONS	;		0. FI	JMB				ST			MIS	C		
DATE	OPPONENT	P/S	TK	S	Α	SK	YDS	TFL	YDS	QBH	NO	YDS	LG	TD	PD	FF	FR	TD	YDS	TK	S	A	FF	FR	S	A	W/L	SCORE
09/11	Browns	S	7	5	2	0.0	0.0	0	0	0	0	0	0	0	0	0	0	0	0	0	0	0	0	0	0	0	L	24-26
09/18	at Giants	S	5	3	2	0.0	0.0	0	0	0	0	0	0	0	0	0	0	0	0	0	0	0	0	0	0	0	L	16-19
2022 TO	ITALS	2-2	12	8	4	0.0	0.0	0	0	0	0	0	0	0	0	0	0	0	0	0	0	0	0	0	0	0	0-2	



BRADY CHRISTENSEN'S NFL REGULAR SEASON STATISTICS

DATE	TEAM	GP	GS
2021	Panthers	16	6
2022	Panthers	2	2
NFL TO	TALS	18	8

DATE	OPPONENT	P/S	W/L	SCORE
09/11	Browns	S	L	24-26
09/18	at Giants	S	L	16-19
2022 TO	ITALS	2-2	0-2	



AUSTIN CORBETT'S NFL REGULAR SEASON STATISTICS

DATE	TEAM	GI	P GS	5
2018	Browns	1	1 1	l
2019	Browns		3 0)
2019	Rams	;	8 7	7
2019	TOTAL	1	1 7	7
2020	Rams	1	6 16	6
2021	Rams	1	7 17	7
2022	Panthers		2 2	2
NFL TOT	ALS	5	7 43	3

DATE	OPPONENT	P/S	W/L	SCORE
09/11	Browns	S	L	24-26
09/18	at Giants	S	L	16-19
2022 TO	ITALS	2-2	0-2	



MATT CORRAL'S NFL REGULAR SEASON PASSING STATISTICS

DATE	TEAM	GP	GS	ATT.	CMP.	PCT.	YDS	AVG.	TD	INT.	LG	SK	LST	RATE
2022	Panthers	0	0	0	0	0.0	0	0.0	0	0	0	0	0	0.0
TOTALS	i	0	0	0	0	0.0	0	0.0	0	0	0	0	0	0.0

MATT CORRAL'S NFL REGULAR SEASON RUSHING STATISTICS

DATE	TEAM	NO.	YDS.	AVG.	LG	TD
2022	Panthers	0	0	0.0	0	0
TOTALS		0	0	0.0	0	0

MATT CORRAL'S NFL REGULAR SEASON PASSING/RUSHING STATISTICS

					PASSING											RU:	SHING		
DATE	TEAM	GP	GS	ATT.	CMP.	PCT.	YDS	AVG.	TD	INT.	LG	SK	LST	RATE	NO.	YDS.	AVG.	LG	TD
2022	Panthers	0	0	0	0	0.0	0	0.0	0	0	0	0	0	0.0	0	0	0.0	0	0
TOTALS		0	0	0	0	0.0	0	0.0	0	0	0	0	0	0.0	0	0	0.0	0	0

							PA	SSING				RUSHING							
DATE	OPPONENT	P/S	ATT	CMP	YDS	PCT	Y/A	Y/C	TD	INT	LG	SK/YD	RATE	ATT	YDS	LG	TD	W/L	SCORE
09/11	Browns			INJURED RESERVE L 24-											24-26				
09/18	at Giants			INJURED RESERVE L 16-1									16-19						
2022 TO	2022 TOTALS 0-0		0	0	0	0.0	0.0	0.0	0	0	0	0/0	0.0	0	0	0	0	0-2	



SAM DARNOLD'S NFL REGULAR SEASON PASSING/RUSHING STATISTICS

				PASSING												RUSHING					
DATE	TEAM	GP	GS	ATT.	CMP.	PCT.	YDS	AVG.	TD	INT.	LG	SK	LST	RATE	NO.	YDS.	AVG.	LG	TD		
2018	Jets	13	13	414	239	57.7	2,865	6.9	17	15	76t	30	204	77.6	44	138	3.1	28	1		
2019	Jets	13	13	441	273	61.9	3,024	6.9	19	13	92t	33	212	84.3	33	62	1.9	24	2		
2020	Jets	12	12	364	217	59.6	2,208	6.1	9	11	69t	35	234	72.7	37	217	5.9	46t	2		
2021	Panthers	12	11	406	243	59.9	2,527	6.2	9	13	63	35	204	71.9	48	222	4.6	30	5		
2022	Panthers	0	0	0	0	0.0	0	0.0	0	0	0	0	0	0.0	0	0	0.0	0	0		
TOTALS		50	49	1,625	972	59.8	10,624	6.5	54	52	92T	133	854	76.9	162	639	3.9	46T	10		

2022 GAME-BY-GAME REGULAR-SEASON STATISTICS (PANTHERS)

							PA	ISSING			RUSHING								
DATE	OPPONENT	P/S	ATT	CMP	YDS	PCT	Y/A	Y/C	TD	INT	LG	SK/YD	RATE	ATT	YDS	LG	TD	W/L	SCORE
09/11	Browns			INJURED RESERVE L 24-26											24-26				
09/18	at Giants			INJURED RESERVE L 16-19									16-19						
2022 TO	2022 TOTALS 0-0		0	0	0	0.0	0.0	0.0	0	0	0	0/0	0.0	0	0	0	0	0-2	

300-YARD PASSING GAMES (7): REGULAR SEASON

DATE	TEAM	NO.	YDS.	AVG.	LG	TD
09/16/18	DOLPHINS	25	334	13.4	44	1
12/23/18	PACKERS	24	341	14.2	33t	3
10/13/19	COWBOYS	23	338	14.7	92t	2
11/24/19	RAIDERS	20	315	15.8	69	2
09/19/21	SAINTS	26	305	11.7	32	2
09/23/21	at Texans	23	304	13.2	30	0
10/03/21	at Cowboys	26	301	11.6	55	2



JACOB EASON'S NFL REGULAR SEASON PASSING STATISTICS

DATE	TEAM	GP	GS	ATT.	CMP.	PCT.	YDS	AVG.	TD	INT.	LG	SK	LST	RATE
2020	Colts	0	0	0	0	0.0	0	0.0	0	0	0	0	0	0.0
2021	Colts	1	0	5	2	40.0	25	5.0	0	1	15	0	0	16.7
2021	Seahawks	0	0	0	0	0.0	0	0.0	0	0	0	0	0	0.0
2021	TOTAL	1	0	5	2	40.0	25	5.0	0	1	15	0	0	16.7
2022	Seahawks	0	0	0	0	0.0	0	0.0	0	0	0	0	0	0.0
TOTALS		1	0	5	2	40.0	25	5.0	0	1	15	0	0	16.7

JACOB EASON'S NFL REGULAR SEASON RUSHING STATISTICS

DATE	TEAM	NO.	YDS.	AVG.	LG	TD
2020	Colts	0	0	0.0	0	0
2021	Colts	0	0	0.0	0	0
2021	Seahawks	0	0	0.0	0	0
2021	TOTAL	0	0	0.0	0	0
2022	Seahawks	0	0	0.0	0	0
TOTALS	;	0	0	0.0	0	0

JACOB EASON'S NFL REGULAR SEASON PASSING/RUSHING STATISTICS

								PASS	ING							RUS	SHING		
DATE	TEAM	GP	GS	ATT.	CMP.	PCT.	YDS	AVG.	TD	INT.	LG	SK	LST	RATE	NO.	YDS.	AVG.	LG	TD
2020	Colts	0	0	0	0	0.0	0	0.0	0	0	0	0	0	0.0	0	0	0.0	0	0
2021	Colts	1	0	5	2	40.0	25	5.0	0	1	15	0	0	16.7	0	0	0.0	0	0
2021	Seahawks	0	0	0	0	0.0	0	0.0	0	0	0	0	0	0.0	0	0	0.0	0	0
2021	TOTAL	1	0	5	2	40.0	25	5.0	0	1	15	0	0	16.7	0	0	0.0	0	0
2022	Seahawks	0	0	0	0	0.0	0	0.0	0	0	0	0	0	0.0	0	0	0.0	0	0
TOTALS		1	0	5	2	40.0	25	5.0	0	1	15	0	0	16.7	0	0	0.0	0	0



IKEM EKWONU'S NFL REGULAR SEASON STATISTICS

DATE	TEAM	GP	GS
2022	Panthers	2	2
NFL TOT	TALS	2	2

DATE	OPPONENT	P/S	W/L	S
09/11	Browns	S	L	
09/18	at Giants	S	L	
2022 TO	TALS	2-2	0-2	



PAT ELFLEIN'S NFL REGULAR SEASON STATISTICS

DATE	TEAM	GP	GS
2017	Vikings	14	14
2018	Vikings	14	13
2019	Vikings	15	15
2020	Vikings	1	1
2021	Panthers	9	9
2022	Panthers	2	2
NFL TOT	ALS	55	54

DATE	OPPONENT	P/S	W/L	SCORE
09/11	Browns	S	L	24-26
09/18	at Giants	S	L	16-19
2022 TO	DTALS	2-2	0-2	



CAMERON ERVING'S NFL REGULAR SEASON STATISTICS

DATE	TEAM	GP	GS
2015	Browns	16	4
2016	Browns	13	13
2017	Chiefs	13	4
2018	Chiefs	14	13
2019	Chiefs	13	8
2020	Cowboys	6	5
2021	Panthers	9	9
2022	Panthers	1	0
NFL TOT	ALS	85	56

DATE	OPPONENT	P/S		W/L	SCORE
09/11	Browns		DID NOT PLAY (NON-INJURY)	L	24-26
09/18	at Giants	P		L	16-19
2022 TO	2022 TOTALS 1-0			0-2	





33

RB

EXPERIENCE (YEARS)

NFL PANTHERS

4.24.96

UFA-22 TEN

D'ONTA FOREMAN'S NFL REGULAR SEASON RUSHING/RECEIVING STATISTICS

					R	USHING				R	ECEIVING		
DATE	TEAM	GP	GS	NO.	YDS.	AVG.	LG	TD	NO.	YDS.	AVG.	LG	TD
2017	Texans	10	1	78	327	4.2	39	2	6	83	13.8	34	0
2018	Texans	1	0	7	-1	-0.1	2	0	2	28	14.0	20t	1
2020	Titans	6	0	22	95	4.3	15	0	1	5	5.0	5t	1
2021	Falcons	0	0	0	0	0.0	0	0	0	0	0.0	0	0
2021	Titans	9	3	133	566	4.3	35	3	9	123	13.7	39	0
2021	TOTAL	9	3	133	566	4.3	35	3	9	123	13.7	39	0
2022	Panthers	2	0	4	14	3.5	7	0	0	0	0.0	0	0
NFL TO	FL TOTALS 28			244	1,001	4.1	39	5	18	239	13.3	39	2

D'ONTA FOREMAN'S NFL REGULAR SEASON RETURN STATISTICS

			KICKO	OFF RETURNS					PUNT RET	TURNS		
DATE	TEAM	RET.	YDS.	AVG.	LG	TD	NO.	FC	YDS.	AVG.	LG	TD
2017	Texans	1	12	12.0	12	0	0	0	0	0.0	0	0
2018	Texans	0	0	0.0	0	0	0	0	0	0.0	0	0
2020	Titans	0	0	0.0	0	0	0	0	0	0.0	0	0
2021	Falcons	0	0	0.0	0	0	0	0	0	0.0	0	0
2021	Titans	0	0	0.0	0	0	0	0	0	0.0	0	0
2021	TOTAL	0	0	0.0	0	0	0	0	0	0.0	0	0
2022	Panthers	0	0	0.0	0	0	0	0	0	0.0	0	0
NFL TO	TALS	12	12.0	12	0	0	0	0	0.0	0	0	

100-YARD RUSHING GAMES (3): REGULAR SEASON

DATE	TEAM	ATT.	YDS.	AVG.	LG	TD
11/28/21	at Patriots	19	109	5.7	30	0
12/19/21	at Steelers	22	108	4.9	20	0
01/02/22	DOLPHINS	26	132	5.1	35	1

				RUS	SHING		RECEIVING							
DATE	OPPONENT	P/S	NO.	YDS.	AVG.	LG	TD	NO.	YDS.	AVG.	LG	TD	W/L	SCORE
09/11	Browns	Р	2	5	2.5	4	0	0	0	0.0	0	0	L	24-26
09/18	at Giants	P	2	9	4.5	7	0	0	0	0.0	0	0	L	16-19
2022 TO	022 TOTALS 2-0		4	14	3.5	7	0	0	0	0.0	0	0	0-2	



SAM FRANKLIN JR.'S NFL REGULAR SEASON DEFENSIVE STATISTICS

							TA	CKLES	;				NTERO	EPT	IONS			0. F	JMB				ST			MIS	C
DATE	TEAM	GP	GS	TK	S	A	TFL	YDS	SK	YDS	QBH	NO	YDS	LG	TD	PD	FF	FR	TD	YDS	TK	S	Α	FF	FR	S	Α
2020	Panthers	14	4	22	15	7	1	5	1.0	5.0	1	0	0	0	0	1	0	0	0	0	1	0	1	0	0	0	0
2021	Panthers	16	0	15	13	2	1	1	0.0	0.0	1	0	0	0	0	1	0	0	0	0	9	6	3	0	0	0	0
2022	Panthers	2	0	0	0	0	0	0	0.0	0.0	0	0	0	0	0	0	0	0	0	0	2	2	0	0	0	0	0
NFL TO	TALS	32	4	37	28	9	2	6	1.0	5.0	2	0	0	0	0	2	0	0	0	0	12	8	4	0	0	0	0

						Ţ	TACKLES Sk yds tfl yds qbi					NTERC	EPT	IONS	3		0. F	UMB				ST			MIS	C		
DATE	OPPONENT	P/S	TK	S	Α	SK	YDS	TFL	YDS	QBH	NO	YDS	LG	TD	PD	FF	FR	TD	YDS	TK	S	Α	FF	FR	S	A	W/L	SCORE
09/11	Browns	Р	0	0	0	0.0	0.0	0	0	0	0	0	0	0	0	0	0	0	0	2	2	0	0	0	0	0	L	24-26
09/18	at Giants	Р	0	0	0	0.0	0.0	0	0	0	0	0	0	0	0	0	0	0	0	0	0	0	0	0	0	0	L	16-19
2022 TO	TALS	2-0	0	0	0	0.0	0.0	0	0	0	0	0	0	0	0	0	0	0	0	2	2	0	0	0	0	0	0-2	



ZANE GONZALEZ'S NFL REGULAR SEASON KICKING STATISTICS

DATE	TEAM	GP	FGM	FGA	PCT.	LG	ХР	XPA	PCT.	BLK	PTS
2017	Browns	16	15	20	75.0	54	25	26	96.2	0	70
2018	Browns	2	2	5	40.0	39	3	5	60.0	1	9
2018	Cardinals	5	7	9	77.8	55	5	6	83.3	0	26
2018	TOTAL	7	9	14	64.3	55	8	11	72.7	1	35
2019	Cardinals	16	31	35	88.6	54	34	35	97.1	1	127
2020	Cardinals	12	16	22	72.7	56	38	39	97.4	0	86
2021	Lions	0	0	0	0.0	0	0	0	0.0	0	0
2021	Panthers	13	20	22	90.9	57	22	23	95.7	1	82
2021	TOTAL	13	20	22	90.9	57	22	23	95.7	1	82
2022	Panthers	0	0	0	0.0	0	0	0	0.0	0	0
NFL TOT	TALS	64	91	113	80.5	57	127	134	94.8	3	400

ZANE GONZALEZ'S NFL REGULAR SEASON FIELD-GOAL ACCURACY STATISTICS

DATE	TEAM	1-19	PCT.	20-29	PCT.	30-39	PCT.	40-49	PCT.	50+	PCT.
2017	Browns	0-0	0.0	5-5	100.0	4-6	66.7	4-6	66.7	2-3	66.7
2018	Browns	0-0	0.0	0-0	0.0	2-2	100.0	0-2	0.0	0-1	0.0
2018	Cardinals	0-0	0.0	1-1	100.0	2-2	100.0	2-2	100.0	2-4	50.0
2018	TOTAL	0-0	0.0	1-1	100.0	4-4	100.0	2-4	50.0	2-5	40.0
2019	Cardinals	0-0	0.0	12-12	100.0	12-13	92.3	5-8	62.5	2-2	100.0
2020	Cardinals	0-0	0.0	4-4	100.0	2-2	100.0	8-13	61.5	2-3	66.7
2021	Lions	0-0	0.0	0-0	0.0	0-0	0.0	0-0	0.0	0-0	0.0
2021	Panthers	0-0	0.0	6-6	100.0	1-1	100.0	10-10	100.0	3-5	60.0
2021	TOTAL	0-0	0.0	6-6	100.0	1-1	100.0	10-10	100.0	3-5	60.0
2022	Panthers	0-0	0.0	0-0	0.0	0-0	0.0	0-0	0.0	0-0	0.0
NFL TO	TALS	0-0	0.0	28-28	100.0	23-26	88.5	29-41	70.7	11-18	61.1

				FIELD GOA	LS			EXT	RA POINTS				
DATE	OPPONENT		FGM	FGA	PCT	LG	XΡ	XPA	PCT	BLK	PTS	W/L	SCORE
09/11	Browns					INJURE	D RESERVE					L	24-26
09/18	at Giants					INJURE	D RESERVE					L	16-19
2022 TO	ITALS	0	0	0	0.0	0	0	0	0.0	0	0	0-2	



YETUR GROSS-MATOS' NFL REGULAR SEASON DEFENSIVE STATISTICS

							TΑ	CKLES	;				NTERC	EPT	ONS			0. F	UMB				ST			MIS	C
DATE	TEAM	GP	GS	ΤK	S	Α	TFL	YDS	SK	YDS	QBH	NO	YDS	LG	TD	PD	FF	FR	TD	YDS	TK	S	A	FF	FR	S	Α
2020	Panthers	12	7	24	9	15	2	6	2.5	7.5	6	0	0	0	0	0	1	0	0	0	0	0	0	0	0	0	0
2021	Panthers	14	2	28	18	10	5	23	3.5	20.5	4	0	0	0	0	1	1	0	0	0	0	0	0	0	0	0	0
2022	Panthers	2	2	5	2	3	0	0	0.0	0.0	1	0	0	0	0	0	0	0	0	0	0	0	0	0	0	0	0
NFL TO	TALS	28	11	57	29	28	7	29	6.0	28.0	11	0	0	0	0	1	2	0	0	0	0	0	0	0	0	0	0

						Ţ	TACKLES SK YDS TFL YDS QB					ITERC	EPT	IONS	;		0. F	UMB				ST			MIS	C		
DATE	OPPONENT	P/S	TK	S	Α	SK	YDS	TFL	YDS	QBH	NO	YDS	LG	TD	PD	FF	FR	TD	YDS	TK	S	Α	FF	FR	S	A	W/L	SCORE
09/11	Browns	S	2	1	1	0.0	0.0	0	0	1	0	0	0	0	0	0	0	0	0	0	0	0	0	0	0	0	L	24-26
09/18	at Giants	S	3	1	2	0.0	0.0	0	0	0	0	0	0	0	0	0	0	0	0	0	0	0	0	0	0	0	L	16-19
2022 TO	TALS	2-2	5	2	3	0.0	0.0	0	0	1	0	0	0	0	0	0	0	0	0	0	0	0	0	0	0	0	0-2	



MADRE HARPER'S NFL REGULAR SEASON DEFENSIVE STATISTICS

							T/	ACKLE	S				NTERC	EPT	ONS			0. F	UMB				ST			MIS	C
DATE	TEAM	GP	GS	ΤK	S	A	TFL	YDS	SK	YDS	QBH	NO	YDS	LG	TD	PD	FF	FR	TD	YDS	ΤK	S	A	FF	FR	S	Α
2020	Raiders	0	0	0	0	0	0	0	0.0	0.0	0	0	0	0	0	0	0	0	0	0	0	0	0	0	0	0	0
2020	Giants	1	0	2	2	0	0	0	0.0	0.0	0	0	0	0	0	0	0	0	0	0	3	3	0	0	1	0	0
2020	TOTAL	1	0	2	2	0	0	0	0.0	0.0	0	0	0	0	0	0	0	0	0	0	3	3	0	0	1	0	0
2021	Raiders	0	0	0	0	0	0	0	0.0	0.0	0	0	0	0	0	0	0	0	0	0	0	0	0	0	0	0	0
2021	Panthers	3	0	0	0	0	0	0	0.0	0.0	0	0	0	0	0	0	0	0	0	0	0	0	0	0	0	0	0
2021	TOTAL	3	0	0	0	0	0	0	0.0	0.0	0	0	0	0	0	0	0	0	0	0	0	0	0	0	0	0	0
2022	Panthers	0	0	0	0	0	0	0	0.0	0.0	0	0	0	0	0	0	0	0	0	0	0	0	0	0	0	0	0
NFL TO	TALS	4	0	2	2	0	0	0	0.0	0.0	0	0	0	0	0	0	0	0	0	0	3	3	0	0	1	0	0

						ACKL	ES				INTERO	EPT	IONS			0. F	UMB	;			ST			MIS	SC		
DATE	OPPONENT	P/S	ΤK	S	SK	YDS	TFL	YDS	QBH	NC	YDS	LG	TD	PD	FF	FR	TD	YDS	TK	S	Α	FF	FR	S	A	W/L	SCORE
09/11	Browns										PR <i>A</i>	CTI	CE SQ	UAD)											L	24-26
09/18	at Giants										PR/	CTI	E SQ	UAD)											L	16-19
2022 TO	ITALS		0	0 (0.0	0.0	0	0	0	(0 0	0	0	0	0	0	0	0	0	0	0	0	0	0	0	0-2	



MYLES HARTSFIELD'S NFL REGULAR SEASON DEFENSIVE STATISTICS

							TA	CKLES				I	NTERO	EPT	IONS			0. F	UMB				ST			MIS	C
DATE	TEAM	GP	GS	TK	S	Α	TFL	YDS	SK	YDS	QBH	NO	YDS	LG	TD	PD	FF	FR	TD	YDS	TK	S	Α	FF	FR	S	Α
2020	Panthers	16	0	13	8	5	1	2	0.0	0.0	0	0	0	0	0	1	0	1	0	0	1	1	0	0	1	0	0
2021	Panthers	10	9	44	29	15	2	4	1.0	2.0	1	0	0	0	0	4	0	0	0	0	1	1	0	0	0	0	0
2022	Panthers	2	1	3	1	2	0	0	0.0	0.0	0	0	0	0	0	1	0	0	0	0	1	0	1	0	0	0	0
NFL TO	TALS	28	10	60	38	22	3	6	1.0	2.0	1	0	0	0	0	6	0	1	0	0	3	2	1	0	1	0	0

						T	TACKLES Sk yds tfl yds qbi					ITERC	EPT	IONS	;		0. F	UMB				ST			MI	SC		
DATE	OPPONENT	P/S	TK	S	A	SK	YDS	TFL	YDS	QBH	NO	YDS	LG	TD	PD	FF	FR	TD	YDS	TK	S	Α	FF	FR	S	A	W/L	SCORE
09/11	Browns	Р	1	0	1	0.0	0.0	0	0	0	0	0	0	0	1	0	0	0	0	1	0	1	0	0	0	0	L	24-26
09/18	at Giants	S	2	1	1	0.0	0.0	0	0	0	0	0	0	0	0	0	0	0	0	0	0	0	0	0	0	0	L	16-19
2022 TO	TALS	2-1	3	1	2	0.0	0.0	0	0	0	0	0	0	0	1	0	0	0	0	1	0	1	0	0	0	0	0-2	



TAE HAYES' NFL REGULAR SEASON DEFENSIVE STATISTICS

							TAC	WIE					UTE DO	1232	ONC			0 5	III				CT			Mile	Α.
							IAU	CKLES	•				NTERC	11/1	UN2			O. Fl	NMR				ST			MIS	i,
DATE	TEAM	GP	GS	ΤK	S	A T	FL \	YDS	SK	YDS	QBH	NO	YDS	LG	TD	PD	FF	FR	TD	YDS	ΤK	S	Α	FF	FR	S	Α
2019	Jaguars	1	0	0	0	0	0	0	0.0	0.0	0	0	0	0	0	0	0	0	0	0	0	0	0	0	0	0	0
2019	Dolphins	2	0	7	4	3	0	0	0.0	0.0	0	0	0	0	0	2	0	0	0	0	0	0	0	0	1	0	0
2019	TOTAL	3	0	7	4	3	0	0	0.0	0.0	0	0	0	0	0	2	0	0	0	0	0	0	0	0	1	0	0
2020	Dolphins	2	0	3	2	1	0	0	0.0	0.0	0	0	0	0	0	0	0	0	0	0	0	0	0	0	0	0	0
2020	Vikings	1	0	0	0	0	0	0	0.0	0.0	0	0	0	0	0	0	0	0	0	0	0	0	0	0	0	0	0
2020	TOTAL	3	0	3	2	1	0	0	0.0	0.0	0	0	0	0	0	0	0	0	0	0	0	0	0	0	0	0	0
2021	Cardinals	0	0	0	0	0	0	0	0.0	0.0	0	0	0	0	0	0	0	0	0	0	0	0	0	0	0	0	0
2021	Panthers	0	0	0	0	0	0	0	0.0	0.0	0	0	0	0	0	0	0	0	0	0	0	0	0	0	0	0	0
2021	TOTAL	0	0	0	0	0	0	0	0.0	0.0	0	0	0	0	0	0	0	0	0	0	0	0	0	0	0	0	0
2022	Panthers	0	0	0	0	0	0	0	0.0	0.0	0	0	0	0	0	0	0	0	0	0	0	0	0	0	0	0	0
NFL TO	TALS	6	0	10	6	4	0	0	0.0	0.0	0	0	0	0	0	2	0	0	0	0	0	0	0	0	1	0	0

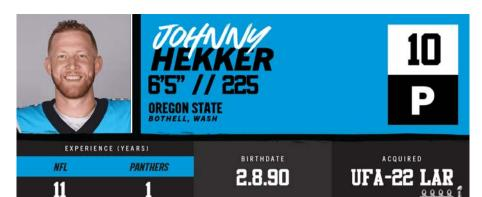
						T/	ACKL	ES				NTERO	EPT	IONS	3		0. F	UMB				ST			MIS	SC		
DATE	OPPONENT	P/S	TK	S	A	SK	YDS	TFL	YDS	QBH	NO	YDS	LG	TD	PD	FF	FR	TD	YDS	TK	S	Α	FF	FR	S	Α	W/L	SCORE
09/11	Browns											PR/	CTIC	E S	QUAI)											L	24-26
09/18	at Giants											PR/	CTIC	E S	QUAI)											L	16-19
2022 TO	ITALS		0	0	0 1	0.0	0.0	0	0	0	(0	0	0	0	0	0	0	0	0	0	0	0	0	0	0	0-2	



MARQUIS HAYNES SR.'S NFL REGULAR SEASON DEFENSIVE STATISTICS

							TAC	CKLES					NTERO	EPTI	ONS			0. FI	JMB				ST		
DATE	TEAM	GP	GS	TK	S	Α	TFL	YDS	SK	YDS	QBH	NO	YDS	LG	TD	PD	FF	FR	TD	YDS	TK	S	A	FF	FR
2018	Panthers	4	0	2	1	1	0	0	0.0	0.0	0	0	0	0	0	0	0	0	0	0	2	0	2	0	0
2019	Panthers	11	0	10	4	6	1	7	1.0	7.0	2	0	0	0	0	0	0	1	0	15	2	1	1	0	0
2020	Panthers	15	0	18	15	3	4	23	4.0	19.0	5	0	0	0	0	1	1	2	0	1	0	0	0	0	0
2021	Panthers	17	0	20	9	11	3	29	3.0	29.0	5	0	0	0	0	1	0	0	0	0	0	0	0	0	0
2022	Panthers	2	0	7	2	5	1	2	0.0	0.0	1	0	0	0	0	0	0	0	0	0	0	0	0	0	0
NFL TO	TALS	49	0	57	31	26	9	61	8.0	55.0	13	0	0	0	0	2	1	3	0	16	4	1	3	0	0

				TACKLES K S A SK YDS TFL YDS O						I	NTERC	EPT	IONS	;		0. F	UMB				ST			MIS	C			
DATE	OPPONENT	P/S	ΤK	S	A	SK	YDS	TFL	YDS	QBH	NO	YDS	LG	TD	PD	FF	FR	TD	YDS	TK	S	Α	FF	FR	S	Α	W/L	SCORE
09/11	Browns	Р	3	1	2	0.0	0.0	1	2	0	0	0	0	0	0	0	0	0	0	0	0	0	0	0	0	0	L	24-26
09/18	at Giants	Р	4	1	3	0.0	0.0	0	0	1	0	0	0	0	0	0	0	0	0	0	0	0	0	0	0	0	L	16-19
2022 TO	TALS	2-0	7	2	5	0.0	0.0	1	2	1	0	0	0	0	0	0	0	0	0	0	0	0	0	0	0	0	0-2	



JOHNNY HEKKER'S NFL REGULAR SEASON PUNTING STATISTICS

						OPP.		NET					
DATE	TEAM	GP	NO.	YDS.	AVG.	RET.	YDS.	YDS.	AVG.	TB	IN20	LG	BK
2012	Rams	16	82	3,756	45.8	41	402	3,274	39.9	4	22	68	0
2013	Rams	16	78	3,609	46.3	27	79	3,450	44.2	4	19	64	0
2014	Rams	16	80	3,721	46.5	23	192	3,429	42.3	5	33	61	1
2015	Rams	16	96	4,601	47.9	35	289	4,192	43.7	6	41	68	0
2016	Rams	16	98	4,680	47.8	32	152	4,508	46.0	1	51	78	0
2017	Rams	16	65	3,113	47.9	25	152	2,881	44.3	4	30	70	0
2018	Rams	16	43	1,992	46.3	11	104	1,848	43.0	2	21	68	0
2019	Rams	16	66	3,128	47.4	23	190	2,838	42.4	5	22	71	1
2020	Rams	16	68	3,099	45.6	23	297	2,702	39.2	5	28	63	1
2021	Rams	17	51	2,252	44.2	9	60	2,172	42.6	1	23	59	0
2022	Panthers	2	10	462	46.2	5	29	433	43.3	0	4	61	0
NFL TO	TALS	163	737	34,413	46.7	254	1,946	31,727	42.9	37	294	78	3

2022 GAME-BY-GAME REGULAR-SEASON STATISTICS (PANTHERS)

						OPP.		NET							
DATE	OPPONENT		NO.	YDS.	AVG.	RET.	YDS.	YDS.	AVG	TB	IN20	LG	BK	W/L	SCORE
09/11	Browns	Р	5	250	50.0	5	29	221	44.2	0	0	61	0	L	24-26
09/18	at Giants	Р	5	212	42.4	0	0	212	42.4	0	4	50	0	L	16-19
2022 TO	ITALS	2	10	462	46.2	5	29	433	43.3	0	4	61	0	0-2	

JOHNNY HEKKER'S NFL REGULAR SEASON PASSING STATISTICS

DATE	TEAM	GP	GS	ATT.	CMP.	PCT.	YDS	AVG.	TD	INT.	LG	SK	LST	RATE
2012	Rams	16	0	3	3	100.0	42	14.0	1	0	21	0	0	158.3
2013	Rams	16	0	1	0	0.0	0	0.0	0	0	0	0	0	39.6
2014	Rams	16	0	2	2	100.0	37	18.5	0	0	19	0	0	118.8
2015	Rams	16	0	4	1	25.0	20	5.0	0	0	20	0	0	47.9
2016	Rams	16	0	2	1	50.0	4	2.0	0	0	4	0	0	56.3
2017	Rams	16	0	3	2	66.7	34	11.3	0	0	28	0	0	104.9
2018	Rams	16	0	4	2	50.0	19	4.8	0	0	12	0	0	63.5
2019	Rams	16	0	3	2	66.7	28	9.3	0	1	23	0	0	56.9
2020	Rams	16	0	0	0	0.0	0	0.0	0	0	0	0	0	0.0
2021	Rams	17	0	1	1	100.0	2	2.0	0	0	2	0	0	79.2
2022	Panthers	2	0	0	0	0.0	0	0.0	0	0	0	0	0	0.0
TOTALS		163	0	23	14	60.9	186	8.1	1	1	28	0	0	82.9

JOHNNY HEKKER'S NFL REGULAR SEASON RUSHING STATISTICS

DATE	TEAM	NO.	YDS.	AVG.	LG	TD
2012	Rams	1	-9	-9.0	0	0
2013	Rams	0	0	0.0	0	0
2014	Rams	0	0	0.0	0	0
2015	Rams	0	0	0.0	0	0
2016	Rams	0	0	0.0	0	0
2017	Rams	0	0	0.0	0	0
2018	Rams	1	3	3.0	3	0
2019	Rams	0	0	0.0	0	0
2020	Rams	0	0	0.0	0	0
2021	Rams	1	0	0.0	0	0
2022	Panthers	0	0	0.0	0	0
TOTALS		3	-6	-2.0	3	0

JOHNNY HEKKER'S NFL REGULAR SEASON PASSING/RUSHING STATISTICS

								PASSI	NG							RUS	HING		
DATE	TEAM	GP	GS	ATT.	CMP.	PCT.	YDS	AVG.	TD	INT.	LG	SK	LST	RATE	NO.	YDS.	AVG.	LG	TD
2012	Rams	16	0	3	3	100.0	42	14.0	1	0	21	0	0	158.3	1	-9	-9.0	0	0
2013	Rams	16	0	1	0	0.0	0	0.0	0	0	0	0	0	39.6	0	0	0.0	0	0
2014	Rams	16	0	2	2	100.0	37	18.5	0	0	19	0	0	118.8	0	0	0.0	0	0
2015	Rams	16	0	4	1	25.0	20	5.0	0	0	20	0	0	47.9	0	0	0.0	0	0
2016	Rams	16	0	2	1	50.0	4	2.0	0	0	4	0	0	56.3	0	0	0.0	0	0
2017	Rams	16	0	3	2	66.7	34	11.3	0	0	28	0	0	104.9	0	0	0.0	0	0
2018	Rams	16	0	4	2	50.0	19	4.8	0	0	12	0	0	63.5	1	3	3.0	3	0
2019	Rams	16	0	3	2	66.7	28	9.3	0	1	23	0	0	56.9	0	0	0.0	0	0
2020	Rams	16	0	0	0	0.0	0	0.0	0	0	0	0	0	0.0	0	0	0.0	0	0
2021	Rams	17	0	1	1	100.0	2	2.0	0	0	2	0	0	79.2	1	0	0.0	0	0
2022	Panthers	2	0	0	0	0.0	0	0.0	0	0	0	0	0	0.0	0	0	0.0	0	0
TOTALS		163	0	23	14	60.9	186	8.1	1	1	28	0	0	82.9	3	-6	-2.0	3	0

							PA	SSING							RUSHIN	IG			
DATE	OPPONENT	P/S	ATT	CMP	YDS	PCT	Y/A	Y/C	TD	INT	LG	SK/YD	RATE	ATT	YDS	LG	TD	W/L	SCORE
09/11	Browns	Р	0	0	0	0.0	0.0	0.0	0	0	0	0/0	0.0	0	0	0	0	L	24-26
09/18	at Giants	Р	0	0	0	0.0	0.0	0.0	0	0	0	0/0	0.0	0	0	0	0	L	16-19
2022 TO	TALS	2-0	0	0	0	0.0	0.0	0.0	0	0	0	0/0	0.0	0	0	0	0	0-2	



CJ HENDERSON'S NFL REGULAR SEASON DEFENSIVE STATISTICS

							TA	CKLES					NTERO	EPT	ONS			0. F	UMB				ST			MIS	C
DATE	TEAM	GP	GS	TK	S	Α	TFL	YDS	SK	YDS	QBH	NO	YDS	LG	TD	PD	FF	FR	TD	YDS	TK	S	A	FF	FR	S	Α
2020	Jaguars	8	8	36	27	9	0	0	0.0	0.0	0	1	22	22	0	6	1	0	0	0	0	0	0	0	0	0	0
2021	Jaguars	2	2	8	6	2	1	0	0.0	0.0	0	0	0	0	0	0	0	0	0	0	0	0	0	0	0	0	0
2021	Panthers	11	5	31	25	6	0	0	0.0	0.0	0	0	0	0	0	2	0	0	0	0	0	0	0	0	0	0	0
2021	TOTAL	13	7	39	31	8	1	0	0.0	0.0	0	0	0	0	0	2	0	0	0	0	0	0	0	0	0	0	0
2022	Panthers	2	0	6	4	2	0	0	0.0	0.0	0	0	0	0	0	1	0	0	0	0	0	0	0	0	0	0	0
NFL TO	TALS	23	15	81	62	19	1	0	0.0	0.0	0	1	22	22	0	9	1	0	0	0	0	0	0	0	0	0	0

				TACKLES K S A SK YDS TFL YDS QI					IN	ITERC	EPT	IONS	;		0. F	UMB				ST			MIS	C				
DATE	OPPONENT	P/S	TK	S	A	SK	YDS	TFL	YDS	QBH	NO	YDS	LG	TD	PD	FF	FR	TD	YDS	TK	S	Α	FF	FR	S	A	W/L	SCORE
09/11	Browns	Р	3	2	1	0.0	0.0	0	0	0	0	0	0	0	1	0	0	0	0	0	0	0	0	0	0	0	L	24-26
09/18	at Giants	Р	3	2	1	0.0	0.0	0	0	0	0	0	0	0	0	0	0	0	0	0	0	0	0	0	0	0	L	16-19
2022 TO	ITALS	2-0	6	4	2	0.0	0.0	0	0	0	0	0	0	0	1	0	0	0	0	0	0	0	0	0	0	0	0-2	







EXPERIENCE (YEARS)

NFL

PANTHERS

BIRTHDATE 10.7.94 UFA-22 CLE

RASHARD HIGGINS' NFL REGULAR SEASON RUSHING/RECEIVING STATISTICS

					RI	ECEIVING				R	RUSHING		
DATE	TEAM	GP	GS	NO.	YDS.	AVG.	LG	TD	NO.	YDS.	AVG.	LG	TD
2016	Browns	16	0	6	77	12.8	19	0	0	0	0.0	0	0
2017	Browns	15	4	27	312	11.6	56t	2	1	4	4.0	4	0
2018	Browns	13	1	39	572	14.7	40	4	0	0	0.0	0	0
2019	Browns	10	1	4	55	13.8	35	1	0	0	0.0	0	0
2020	Browns	13	6	37	599	16.2	43	4	0	0	0.0	0	0
2021	Browns	15	4	24	275	11.5	21	1	0	0	0.0	0	0
2022	Panthers	0	0	0	0	0.0	0	0	0	0	0.0	0	0
NFL TO	TALS	82	16	137	1,890	13.8	56T	12	1	4	4.0	4	0

RASHARD HIGGINS' NFL REGULAR SEASON RETURN STATISTICS

			KICKO	FF RETURNS					PUNT RET	TURNS		
DATE	TEAM	RET.	YDS.	AVG.	LG	TD	NO.	FC	YDS.	AVG.	LG	TD
2016	Browns	0	0	0.0	0	0	0	0	0	0.0	0	0
2017	Browns	0	0	0.0	0	0	0	0	0	0.0	0	0
2018	Browns	0	0	0.0	0	0	0	0	0	0.0	0	0
2019	Browns	1	8	8.0	8	0	0	0	0	0.0	0	0
2020	Browns	0	0	0.0	0	0	0	0	0	0.0	0	0
2021	Browns	0	0	0.0	0	0	0	0	0	0.0	0	0
2022	Panthers	0	0	0.0	0	0	0	0	0	0.0	0	0
NFL TO	TALS	1	8	8.0	8	0	0	0	0	0.0	0	0

100-YARD RECEIVING GAMES (1): REGULAR SEASON

DATE	TEAM	NO.	YDS.	AVG.	LG	TD
10/25/20	at Bengals	6	110	18.3	30	0

				RECE	EIVING				RUS	HING				
DATE	OPPONENT	P/S	NO.	YDS.	AVG.	LG	TD	NO.	YDS.	AVG.	LG	TD	W/L	SCORE
09/11	Browns					DID NOT	PLAY (N	ON-INJURY)					L	24-26
09/18	at Giants					DID NOT	PLAY (N	ON-INJURY)					L	16-19
2022 TO	ITALS	0-0	0	0	0.0	0	0	0	0	0.0	0	0	0-2	



JAYCEE HORN'S NFL REGULAR SEASON DEFENSIVE STATISTICS

		TACKLES									NTERO	EPT	IONS			0. F	UMB				ST			MIS	C		
DATE	TEAM	GP	GS	ΤK	S	A	TFL	YDS	SK	YDS	QBH	NO	YDS	LG	TD	PD	FF	FR	TD	YDS	ΤK	S	A	FF	FR	S	Α
2021	Panthers	3	3	5	3	2	0	0	0.0	0.0	0	1	13	13	0	1	0	0	0	0	0	0	0	0	0	0	0
2022	Panthers	2	2	8	6	2	0	0	0.0	0.0	0	0	0	0	0	0	0	0	0	0	0	0	0	0	0	0	0
NFL TO	TALS	5	5	13	9	4	0	0	0.0	0.0	0	1	13	13	0	1	0	0	0	0	0	0	0	0	0	0	0

						T	ACKLI	ES			I	ITERC	EPT	IONS			0. F	UMB	}			ST			MIS	SC		
DATE	OPPONENT	P/S	ΤK	S	A	SK	YDS	TFL	YDS	QBH	NO	YDS	LG	TD	PD	FF	FR	TD	YDS	TK	S	Α	FF	FR	S	A	W/L	SCORE
09/11	Browns	S	5	4	1	0.0	0.0	0	0	0	0	0	0	0	0	0	0	0	0	0	0	0	0	0	0	0	L	24-26
09/18	at Giants	S	3	2	1	0.0	0.0	0	0	0	0	0	0	0	0	0	0	0	0	0	0	0	0	0	0	0	L	16-19
2022 TO	TALS	2-2	8	6	2	0.0	0.0	0	0	0	0	0	0	0	0	0	0	0	0	0	0	0	0	0	0	0	0-2	



PHIL HOSKINS' NFL REGULAR SEASON DEFENSIVE STATISTICS

		nthers 3 0 4 3 1 1 8 1.0 8.0									NTERC	EPT	IONS			0. F	UMB				ST			MIS	C		
DATE	TEAM	GP	GS	ΤK	S	A	TFL	YDS	SK	YDS	QBH	NO	YDS	LG	TD	PD	FF	FR	TD	YDS	TK	S	A	FF	FR	S	Α
2021	Panthers	3	0	4	3	1	1	8	1.0	8.0	1	0	0	0	0	0	0	0	0	0	0	0	0	0	0	0	0
2022	Panthers	1	0	2	1	1	0	0	0.0	0.0	0	0	0	0	0	0	0	0	0	0	0	0	0	0	0	0	0
NFL TO	TALS	4	0	6	4	2	1	8	1.0	8.0	1	0	0	0	0	0	0	0	0	0	0	0	0	0	0	0	0

						TACKL	ES			I	NTERC	EPT	IONS	5		0. F	UMB	}			ST			MIS	C		
DATE	OPPONENT	P/S	TK	S	A SI	YDS	TFL	YDS	QBH	NO	YDS	LG	TD	PD	FF	FR	TD	YDS	TK	S	A	FF	FR	S	A	W/L	SCORE
09/11	Browns	Р	2	1	1 0.0	0.0	0	0	0	0	0	0	0	0	0	0	0	0	0	0	0	0	0	0	0	L	24-26
09/18	at Giants										ON	INAC	TIVE	LIS	T											L	16-19
2022 TO	ITALS	1-0	2	1	1 0.0	0.0	0	0	0	0	0	0	0	0	0	0	0	0	0	0	0	0	0	0	0	0-2	



CHUBA HUBBARD'S NFL REGULAR SEASON RUSHING/RECEIVING STATISTICS

					RU			REC	EIVING				
DATE	TEAM	GP	GS	NO.	YDS.	AVG.	LG	TD	NO.	YDS.	AVG.	LG	TD
2021	Panthers	17	10	172	612	3.6	26	5	25	174	7.0	33	1
2022	Panthers	2	0	1	3	3.0	3	0	0	0	0.0	0	0
NFL TO	TALS	19	10	173	615	3.6	26	5	25	174	7.0	33	1

CHUBA HUBBARD'S NFL REGULAR SEASON RETURN STATISTICS

			KICKOF	F RETURNS					PUNT RETUR	RNS		
DATE	TEAM	RET.	YDS.	AVG.	LG	TD	NO.	FC	YDS.	AVG.	LG	TD
2021	Panthers	1	21	21.0	21	0	0	0	0	0.0	0	0
2022	Panthers	3	75	25.0	36	0	0	0	0	0.0	0	0
NFL TO	TALS	4	96	24.0	36	0	0	0	0	0.0	0	0

100-YARD RUSHING GAMES (1): REGULAR SEASON

DATE	TEAM	ATT.	YDS.	AVG.	LG	TD
10/10/21	EAGLES	24	101	4.2	26	0

				RUS	HING				REC	EIVING				
DATE	OPPONENT	P/S	NO.	YDS.	AVG.	LG	TD	NO.	YDS.	AVG.	LG	TD	W/L	SCORE
09/11	Browns	Р	1	3	3.0	3	0	0	0	0.0	0	0	L	24-26
09/18	at Giants	Р	0	0	0.0	0	0	0	0	0.0	0	0	L	16-19
2022 TO	ITALS	2-0	1	3	3.0	3	0	0	0	0.0	0	0	0-2	





99 DT

E	XI	PE	RI	E	N	CE	CY	E	R	S	í
-	•	•		•		-				•	

NFL PANTHERS

1.11.94

FA-22 WAS

MATT IOANNIDIS' NFL REGULAR SEASON DEFENSIVE STATISTICS

							TA	CKLES	;				NTERC	EPT	ONS	;		0. F	UMB				ST			MIS	C
DATE	TEAM	GP	GS	TK	S	Α	TFL	YDS	SK	YDS	QBH	NO	YDS	LG	TD	PD	FF	FR	TD	YDS	ΤK	S	A	FF	FR	S	Α
2016	Redskins	10	0	8	6	2	0	0	0.0	0.0	0	0	0	0	0	0	0	0	0	0	0	0	0	0	0	0	0
2017	Redskins	14	10	27	13	14	3	21	4.5	33.5	17	0	0	0	0	0	1	0	0	0	0	0	0	0	0	0	0
2018	Redskins	14	9	31	23	8	6	32	7.5	40.0	11	0	0	0	0	0	1	1	0	0	0	0	0	0	0	0	0
2019	Redskins	16	15	64	42	22	11	48	8.5	48.0	16	0	0	0	0	1	0	0	0	0	0	0	0	0	0	0	0
2020	Football Team	3	0	7	5	2	2	4	1.5	8.5	4	0	0	0	0	0	0	0	0	0	0	0	0	0	0	0	0
2021	Football Team	16	6	38	16	22	3	13	2.5	10.5	11	0	0	0	0	0	0	0	0	0	0	0	0	0	0	0	0
2022	Panthers	2	2	6	1	5	1	5	1.0	5.0	1	0	0	0	0	0	0	0	0	0	0	0	0	0	0	0	0
NFL TO	TALS	75	42	181	106	75	26	123	25.5	145.5	60	0	0	0	0	1	2	1	0	0	0	0	0	0	0	0	0

						TACKL	ES			II.	NTERC	EPT	IONS	3		0. F	UMB				ST			MIS	C		
DATE	OPPONENT	P/S	TK	S	SK	YDS	TFL	YDS	QBH	NO	YDS	LG	TD	PD	FF	FR	TD	YDS	TK	S	A	FF	FR	S	Α	W/L	SCORE
09/11	Browns	S	4	0 4	0.0	0.0	0	0	0	0	0	0	0	0	0	0	0	0	0	0	0	0	0	0	0	L	24-26
09/18	at Giants	S	2	1 1	1.0	5.0	1	5	1	0	0	0	0	0	0	0	0	0	0	0	0	0	0	0	0	L	16-19
2022 TOTALS		2-2	6	1 8	1.0	5.0	1	5	1	0	0	0	0	0	0	0	0	0	0	0	0	0	0	0	0	0-2	



DONTE JACKSON'S NFL REGULAR SEASON DEFENSIVE STATISTICS

							TACI	KLES					NTERO	EPT	ONS			0. F	JMB				ST		
DATE	TEAM	GP	GS	TK	S	Α	TFL	YDS	SK	YDS	QBH	NO	YDS	LG	TD	PD	FF	FR	TD	YDS	TK	S	Α	FF	FR
2018	Panthers	16	16	73	62	11	4	15	1.0	8.0	1	4	0	0	0	9	1	0	0	0	1	1	0	0	0
2019	Panthers	13	10	40	32	8	1	2	0.0	0.0	0	3	25	25	0	8	0	1	0	0	0	0	0	0	1
2020	Panthers	14	13	34	22	12	1	1	0.0	0.0	0	3	110	66	0	11	0	0	0	0	0	0	0	0	0
2021	Panthers	12	12	61	50	11	3	5	0.0	0.0	0	2	21	21	0	10	1	0	0	0	0	0	0	0	0
2022	Panthers	2	2	6	6	0	1	2	0.0	0.0	0	0	0	0	0	0	0	0	0	0	0	0	0	0	0
NFL TO	TALS	57	53	214	172	42	10	25	1.0	8.0	1	12	156	66	0	38	2	1	0	0	1	1	0	0	1

						T	ACKL	ES			П	NTERC	EPT	IONS	;		0. F	UMB				ST			MIS	C		
DATE	OPPONENT	P/S	TK	S	A	SK	YDS	TFL	YDS	QBH	NO	YDS	LG	TD	PD	FF	FR	TD	YDS	TK	S	Α	FF	FR	S	A	W/L	SCORE
09/11	Browns	S	4	4	0	0.0	0.0	0	0	0	0	0	0	0	0	0	0	0	0	0	0	0	0	0	0	0	L	24-26
09/18	at Giants	S	2	2	0	0.0	0.0	1	2	0	0	0	0	0	0	0	0	0	0	0	0	0	0	0	0	0	L	16-19
2022 TO	ITALS	2-2	6	6	0	0.0	0.0	1	2	0	0	0	0	0	0	0	0	0	0	0	0	0	0	0	0	0	0-2	



JJ JANSEN'S NFL REGULAR SEASON STATISTICS

DATE	TEAM	GP
2009	Panthers	16
2010	Panthers	16
2011	Panthers	16
2012	Panthers	16
2013	Panthers	16
2014	Panthers	16
2015	Panthers	16
2016	Panthers	16
2017	Panthers	16
2018	Panthers	16
2019	Panthers	16
2020	Panthers	16
2021	Panthers	17
2022	Panthers	2
NFL TOT	ALS	211

DATE	OPPONENT		W/L	SCORE
09/11	Browns	Р	L	24-26
09/18	at Giants	Р	L	16-19
2022 TO	ITALS	2	0-2	



MICHAEL JORDAN'S NFL REGULAR SEASON STATISTICS

DATE	TEAM	GP	GS
2019	Bengals	13	9
2020	Bengals	14	10
2021	Panthers	12	11
2022	Panthers	2	0
NFL TOT	ALS	41	30

DATE	OPPONENT	P/S	W/L	SCORE
09/11	Browns	Р	L	24-26
09/18	at Giants	Р	L	16-19
2022 TO	DTALS	2-0	0-2	



AUSTIN LARKIN'S NFL REGULAR SEASON DEFENSIVE STATISTICS

							T/	CKLE	S				NTERO	EPT	ONS			0. F	JMB				ST			MIS	C
DATE	TEAM	GP	GS	TK	S	A	TFL	YDS	SK	YDS	QBH	NO	YDS	LG	TD	PD	FF	FR	TD	YDS	ΤK	S	Α	FF	FR	S	Α
2018	Cowboys	0	0	0	0	0	0	0	0.0	0.0	0	0	0	0	0	0	0	0	0	0	0	0	0	0	0	0	0
2019	Falcons	2	0	0	0	0	0	0	0.0	0.0	0	0	0	0	0	0	0	0	0	0	1	1	0	0	0	0	0
2020	Panthers	9	0	12	5	7	1	2	0.0	0.0	0	0	0	0	0	0	0	0	0	0	0	0	0	0	0	0	0
2021	Panthers	0	0	0	0	0	0	0	0.0	0.0	0	0	0	0	0	0	0	0	0	0	0	0	0	0	0	0	0
2022	Panthers	0	0	0	0	0	0	0	0.0	0.0	0	0	0	0	0	0	0	0	0	0	0	0	0	0	0	0	0
NFL TO	TALS	11	0	12	5	7	1	2	0.0	0.0	0	0	0	0	0	0	0	0	0	0	1	1	0	0	0	0	0

						ACKL	ES				INTERC	EPT	IONS			0. F	UMB	3			ST			MIS	C		
DATE	OPPONENT	P/S	TK	S A	SK	YDS	TFL	YDS	QBH	NO	O YDS	LG	TD	PD	FF	FR	TD	YDS	TK	S	A	FF	FR	S	A	W/L	SCORE
09/11	Browns										PRA	CTIC	CE SQ	UAD)											L	24-26
09/18	at Giants										PRA	CTIC	E SQ	UAD)											L	16-19
2022 TO	ITALS		0	0 0	0.0	0.0	0	0	0	- (0 0	0	0	0	0	0	0	0	0	0	0	0	0	0	0	0-2	



CORY LITTLETON'S NFL REGULAR SEASON DEFENSIVE STATISTICS

							TAC	(LES				II	NTERC	EPT	IONS			0. Fl	JMB				ST			MIS	C
DATE	TEAM	GP	GS	TK	S	Α	TFL	YDS	SK	YDS	QBH	NO	YDS	LG	TD	PD	FF	FR	TD	YDS	TK	S	Α	FF	FR	S	Α
2016	Rams	16	1	10	5	5	0	0	0.0	0.0	0	0	0	0	0	0	0	0	0	0	10	10	0	0	0	0	0
2017	Rams	16	4	31	19	12	2	7	1.0	6.0	3	1	2	2	0	4	1	0	0	0	5	4	1	0	0	0	0
2018	Rams	16	16	125	90	35	9	50	4.0	43.0	4	3	48	22	1	13	0	0	0	0	0	0	0	0	0	0	0
2019	Rams	16	16	134	78	56	6	42	3.5	25.0	5	2	32	26	0	9	2	4	0	16	0	0	0	0	0	0	0
2020	Raiders	14	14	79	54	25	4	2	0.0	0.0	0	0	0	0	0	0	0	0	0	0	3	2	1	0	0	0	0
2021	Raiders	17	13	95	50	45	2	7	0.5	0.5	2	0	0	0	0	4	0	1	0	0	3	1	2	0	0	0	0
2022	Panthers	2	0	4	2	2	0	0	0.0	0.0	0	0	0	0	0	0	0	0	0	0	0	0	0	0	0	0	0
NFL TOT	ALS	97	64	478	298	180	23	108	9.0	74.5	14	6	82	26	1	30	3	5	0	16	21	17	4	0	0	0	0

						TACKL	ES			I	NTERC	EPT	IONS	;		0. F	UMB	;			ST			MIS	C		
DATE	OPPONENT	P/S	TK	S	A SK	YDS	TFL	YDS	QBH	NO	YDS	LG	TD	PD	FF	FR	TD	YDS	TK	S	A	FF	FR	S	A	W/L	SCORE
09/11	Browns	Р	2	1	1 0.0	0.0	0	0	0	0	0	0	0	0	0	0	0	0	0	0	0	0	0	0	0	L	24-26
09/18	at Giants	Р	2	1	1 0.0	0.0	0	0	0	0	0	0	0	0	0	0	0	0	0	0	0	0	0	0	0	L	16-19
2022 TO	ITALS	2-0	4	2 :	2 0.0	0.0	0	0	0	0	0	0	0	0	0	0	0	0	0	0	0	0	0	0	0	0-2	



JOHN LOVETT'S NFL REGULAR SEASON RUSHING/RECEIVING STATISTICS

					RU:	SHING				REC	EIVING		
DATE	TEAM	GP	GS	NO.	YDS.	AVG.	LG	TD	NO.	YDS.	AVG.	LG	TD
2022	Panthers	0	0	0	0	0.0	0	0	0	0	0.0	0	0
NFL TO	TALS	0	0	0	0	0.0	0	0	0	0	0.0	0	0

JOHN LOVETT'S NFL REGULAR SEASON RETURN STATISTICS

			KICKOFF	RETURNS					PUNT RETU	RNS		
DATE	TEAM	RET.	YDS.	AVG.	LG	TD	NO.	FC	YDS.	AVG.	LG	TD
2022	Panthers	0	0	0.0	0	0	0	0	0	0.0	0	0
NFL TO	TALS	0	0	0.0	0	0	0	0	0	0.0	0	0

				RUS	SHING				REC	EIVING				
DATE	OPPONENT	P/S	NO.	YDS.	AVG.	LG	TD	NO.	YDS.	AVG.	LG	TD	W/L	SCORE
09/11	Browns					PF	RACTICE S	QUAD					L	24-26
09/18	at Giants					PF	RACTICE S	SQUAD					L	16-19
2022 TO	TALS	0-0	0	0	0.0	0	0	0	0	0.0	0	0	0-2	



FRANKIE LUVU'S NFL REGULAR SEASON DEFENSIVE STATISTICS

							TΑ	CKLES	;			I	NTERO	EPT	IONS			O. Fl	IMB				ST			MIS	C
DATE	TEAM	GP	GS	TK	S	Α	TFL	YDS	SK	YDS	QBH	NO	YDS	LG	TD	PD	FF	FR	TD	YDS	TK	S	Α	FF	FR	S	Α
2018	Jets	14	1	22	17	5	5	18	3.0	7.0	11	0	0	0	0	1	0	0	0	0	0	0	0	0	0	0	0
2019	Jets	13	0	5	4	1	1	9	1.0	9.0	2	0	0	0	0	0	0	0	0	0	7	6	1	0	0	0	0
2020	Jets	13	3	21	16	5	3	39	2.0	15.0	3	0	0	0	0	1	1	0	0	0	4	1	3	0	0	0	0
2021	Panthers	16	4	34	18	16	8	19	1.5	10.0	5	0	0	0	0	1	0	3	0	35	9	8	1	1	0	0	0
2022	Panthers	2	2	16	15	1	4	13	0.0	0.0	1	0	0	0	0	1	0	0	0	0	0	0	0	0	0	0	0
NFL TO	TALS	58	10	98	70	28	21	98	7.5	41.0	22	0	0	0	0	4	1	3	0	35	20	15	5	1	0	0	0

						T/	ACKLE	S			II	ITERC	EPT	IONS	3		0. FI	UMB				ST			MIS	C		
DATE	OPPONENT	P/S	TK	S	A	SK	YDS	TFL	YDS	QBH	NO	YDS	LG	TD	PD	FF	FR	TD	YDS	TK	S	Α	FF	FR	S	Α	W/L	SCORE
09/11	Browns	S	6	5	1	0.0	0.0	0	0	1	0	0	0	0	0	0	0	0	0	0	0	0	0	0	0	0	L	24-26
09/18	at Giants	S	10	10	0	0.0	0.0	4	13	0	0	0	0	0	1	0	0	0	0	0	0	0	0	0	0	0	L	16-19
2022 TO	ITALS	2-2	16	15	1	0.0	0.0	4	13	1	0	0	0	0	1	0	0	0	0	0	0	0	0	0	0	0	0-2	



TERRACE MARSHALL JR.'S NFL REGULAR SEASON RUSHING/RECEIVING STATISTICS

					REC	EIVING				RU:	SHING		
DATE	TEAM	GP	GS	NO.	YDS.	AVG.	LG	TD	NO.	YDS.	AVG.	LG	TD
2021	Panthers	13	3	17	138	8.1	23	0	0	0	0.0	0	0
2022	Panthers	1	0	0	0	0.0	0	0	0	0	0.0	0	0
NFL TO	TALS	14	3	17	138	8.1	23	0	0	0	0.0	0	0

				RECE	EIVING				RUS	SHING				
DATE	OPPONENT	P/S	NO.	YDS.	AVG.	LG	TD	NO.	YDS.	AVG.	LG	TD	W/L	SCORE
09/11	Browns					DID NOT	PLAY (NO	ON-INJURY)					L	24-26
09/18	at Giants	Р	0	0	0.0	0	0	0	0	0.0	0	0	L	16-19
2022 TO	ITALS	1-0	0	0	0.0	0	0	0	0	0.0	0	0	0-2	







EXPERIENCE	(YEARS)
NFL	PANTHERS
-	7

4.14.95

TR-22 CLE

BAKER MAYFIELD'S NFL REGULAR SEASON PASSING STATISTICS

DATE	TEAM	GP	GS	ATT.	CMP.	PCT.	YDS	AVG.	TD	INT.	LG	SK	LST	RATE
2018	Browns	14	13	486	310	63.8	3,725	7.7	27	14	71	25	173	93.7
2019	Browns	16	16	534	317	59.4	3,827	7.2	22	21	89t	40	285	78.8
2020	Browns	16	16	486	305	62.8	3,563	7.3	26	8	75t	26	162	95.9
2021	Browns	14	14	418	253	60.5	3,010	7.2	17	13	71t	43	269	83.1
2022	Panthers	2	2	56	30	53.6	380	6.8	2	1	75t	6	44	79.5
TOTALS		62	61	1,980	1,215	61.4	14,505	7.3	94	57	89T	140	933	87.6

BAKER MAYFIELD'S NFL REGULAR SEASON RUSHING STATISTICS

DATE	TEAM	NO.	YDS.	AVG.	LG	TD
2018	Browns	39	131	3.4	35	0
2019	Browns	28	141	5.0	18	3
2020	Browns	54	165	3.1	28	1
2021	Browns	37	134	3.6	14	1
2022	Panthers	11	41	3.7	17	1
TOTALS	;	169	612	3.6	35	6

BAKER MAYFIELD'S NFL REGULAR SEASON PASSING/RUSHING STATISTICS

								PASSI	NG							RUS	SHING		
DATE	TEAM	GP	GS	ATT.	CMP.	PCT.	YDS	AVG.	TD	INT.	LG	SK	LST	RATE	NO.	YDS.	AVG.	LG	TD
2018	Browns	14	13	486	310	63.8	3,725	7.7	27	14	71	25	173	93.7	39	131	3.4	35	0
2019	Browns	16	16	534	317	59.4	3,827	7.2	22	21	89t	40	285	78.8	28	141	5.0	18	3
2020	Browns	16	16	486	305	62.8	3,563	7.3	26	8	75t	26	162	95.9	54	165	3.1	28	1
2021	Browns	14	14	418	253	60.5	3,010	7.2	17	13	71t	43	269	83.1	37	134	3.6	14	1
2022	Panthers	2	2	56	30	53.6	380	6.8	2	1	75t	6	44	79.5	11	41	3.7	17	1
TOTALS		62	61	1,980	1,215	61.4	14,505	7.3	94	57	89T	140	933	87.6	169	612	3.6	35	6

							P	ASSING							RUSHII	NG			
DATE	OPPONENT	P/S	ATT	CMP	YDS	PCT	Y/A	Y/C	TD	INT	LG	SK/YD	RATE	ATT	YDS	LG	TD	W/L	SCORE
09/11	Browns	S	27	16	235	59.3	8.7	14.7	1	1	75t	4/28	84.6	5	6	7t	1	L	24-26
09/18	at Giants	S	29	14	145	48.3	5.0	10.4	1	0	29	2/16	74.6	6	35	17	0	L	16-19
2022 TO	ITALS	2-2	56	30	380	53.6	6.8	12.7	2	1	75T	6/44	79.5	11	41	17	1	0-2	

300-YARD PASSING GAMES (10): REGULAR SEASON

DATE	TEAM	NO.	YDS.	AVG.	LG	TD
10/07/18	RAVENS	25	342	13.7	39	1
12/02/18	at Texans	29	397	13.7	71	1
12/30/18	at Ravens	23	376	16.3	48t	3
09/16/19	at Jets	19	325	17.1	89t	1
09/29/19	at Ravens	20	342	17.1	65	1
11/24/19	DOLPHINS	24	327	13.6	37	3
12/06/20	at Titans	25	334	13.4	75t	4
12/14/20	RAVENS	28	343	12.3	37	2
09/12/21	at Chiefs	21	321	15.3	45	0
10/10/21	at Chargers	23	305	13.3	71t	2



CADE MAYS' NFL REGULAR SEASON STATISTICS

DATE	TEAM	GP	GS
2022	Panthers	0	0
NFL TO	TALS	0	0

DATE	OPPONENT	P/S		W/L	SCORE
09/11	Browns		ON INACTIVE LIST	L	24-26
09/18	at Giants		ON INACTIVE LIST	L	16-19
2022 TO	ITALS	0-0		0-2	



CHRISTIAN MCCAFFREY'S NFL REGULAR SEASON RUSHING/RECEIVING STATISTICS

					RU:	SHING				RECE	IVING		
DATE	TEAM	GP	GS	NO.	YDS.	AVG.	LG	TD	NO.	YDS.	AVG.	LG	TD
2017	Panthers	16	10	117	435	3.7	40	2	80	651	8.1	37	5
2018	Panthers	16	16	219	1,098	5.0	59	7	107	867	8.1	38	6
2019	Panthers	16	16	287	1,387	4.8	84t	15	116	1,005	8.7	28	4
2020	Panthers	3	3	59	225	3.8	15	5	17	149	8.8	24	1
2021	Panthers	7	7	99	442	4.5	18	1	37	343	9.3	32	1
2022	Panthers	2	2	25	135	5.4	49	1	8	50	6.3	21	0
NFL TO	TALS	60	54	806	3.722	4.6	84T	31	365	3.065	8.4	38	17

100-YARD RECEIVING GAMES (5): REGULAR SEASON

	to ittobiling drilling					
DATE	TEAM	NO.	YDS.	AVG.	LG	TD
09/24/17	SAINTS	9	101	11.2	37	0
09/16/18	at Falcons	14	102	7.3	18	0
11/25/18	SEAHAWKS	11	112	10.2	38	1
11/17/19	FALCONS	11	121	11.0	23	0
12/22/19	at Colts	15	119	7.9	13	0

100-YARD RUSHING GAMES (11): REGULAR SEASON

DATE	TEAM	ATT.	YDS.	AVG.	LG	TD
09/23/18	BENGALS	28	184	6.6	45	0
11/25/18	SEAHAWKS	17	125	7.4	59	1
12/02/18	at Buccaneers	10	106	10.6	53	0
12/23/18	FALCONS	21	101	4.8	13	0
09/08/19	RAMS	19	128	6.7	23	2
09/22/19	at Cardinals	24	153	6.4	76t	1
10/06/19	JAGUARS	19	176	9.3	84t	2
10/27/19	at 49ers	14	117	8.4	40t	1
11/03/19	TITANS	24	146	6.1	58t	2
11/10/19	at Packers	20	108	5.4	18	1
09/18/22	at Giants	15	102	6.8	49	0

				RU	SHING				REC	EIVING				
DATE	OPPONENT	P/S	NO.	YDS.	AVG.	LG	TD	NO.	YDS.	AVG.	LG	TD	W/L	SCORE
09/11	Browns	S	10	33	3.3	9	1	4	24	6.0	21	0	L	24-26
09/18	at Giants	S	15	102	6.8	49	0	4	26	6.5	10	0	L	16-19
2022 TO	DTALS	2-2	25	135	5.4	49	1	8	50	6.3	21	0	0-2	



MARQUAN MCCALL'S NFL REGULAR SEASON DEFENSIVE STATISTICS

							Ţ	ACKLE	S				NTERO	EPT	IONS			0. F	UMB				ST			MIS	SC
DATE	TEAM	GP	GS	TK	S	A	TFL	YDS	SK	YDS	QBH	NO	YDS	LG	TD	PD	FF	FR	TD	YDS	ΤK	S	A	FF	FR	S	Α
2022	Panthers	1	0	3	2	1	1	4	0.0	0.0	0	0	0	0	0	0	0	0	0	0	0	0	0	0	0	0	0
NFL TO	TALS	1	0	3	2	1	1	4	0.0	0.0	0	0	0	0	0	0	0	0	0	0	0	0	0	0	0	0	0

						Ţ	ACKLI	ES			IN	ITERC	EPT	IONS			0. F	UMB				ST			MIS	C		
DATE	OPPONENT	P/S	TK	S	Α	SK	YDS	TFL	YDS	QBH	NO	YDS	LG	TD	PD	FF	FR	TD	YDS	TK	S	A	FF	FR	S	A	W/L	SCORE
09/11	Browns											ON I	NAC	TIVE	LIS	Γ											L	24-26
09/18	at Giants	Р	3	2	1	0.0	0.0	1	4	0	0	0	0	0	0	0	0	0	0	0	0	0	0	0	0	0	L	16-19
2022 TO	TALS	1-0	3	2	1	0.0	0.0	1	4	0	0	0	0	0	0	0	0	0	0	0	0	0	0	0	0	0	0-2	





2 WR

EXPERIENCE (YEARS)

NFL PANTHERS

BIRTHDATE 4.14.97

D1-18

DJ MOORE'S NFL REGULAR SEASON RUSHING/RECEIVING STATISTICS

					RE	CEIVING				R	USHING		
DATE	TEAM	GP	GS	NO.	YDS.	AVG.	LG	TD	NO.	YDS.	AVG.	LG	TD
2018	Panthers	16	10	55	788	14.3	82	2	13	172	13.2	32	0
2019	Panthers	15	15	87	1,175	13.5	52t	4	6	40	6.7	13	0
2020	Panthers	15	14	66	1,193	18.1	74t	4	2	22	11.0	21	0
2021	Panthers	17	17	93	1,157	12.4	64	4	8	48	6.0	14	0
2022	Panthers	2	2	6	86	14.3	29	1	1	7	7.0	7	0
NFL TO	TALS	65	58	307	4,399	14.3	82	15	30	289	9.6	32	0

DJ MOORE'S NFL REGULAR SEASON RETURN STATISTICS

			KICKO	FF RETURNS					PUNT RE	TURNS		
DATE	TEAM	RET.	YDS.	AVG.	LG	TD	NO.	FC	YDS.	AVG.	LG	TD
2018	Panthers	5	119	23.8	32	0	6	5	32	5.3	15	0
2019	Panthers	0	0	0.0	0	0	5	4	41	8.2	16	0
2020	Panthers	0	0	0.0	0	0	0	0	0	0.0	0	0
2021	Panthers	1	13	13.0	13	0	1	0	9	9.0	9	0
2022	Panthers	0	0	0.0	0	0	0	0	0	0.0	0	0
NFL TO	TALS	6	132	22.0	32	0	12	9	82	6.8	16	0

100-YARD RECEIVING GAMES (12): REGULAR SEASON

DATE	TEAM	NO.	YDS.	AVG.	LG	TD
11/18/18	at Lions	7	157	22.4	82	1
11/03/19	TITANS	7	101	14.4	32	0
11/10/19	at Packers	9	120	13.3	38	0
11/24/19	at Saints	6	126	21.0	52	2
12/15/19	SEAHAWKS	8	113	14.1	22	0
09/20/20	at Buccaneers	8	120	15.0	30	0
11/22/20	LIONS	7	127	18.1	52	0
12/19/20	at Packers	6	131	21.8	40	0
01/03/21	SAINTS	5	101	20.2	44	0
09/23/21	at Texans	8	126	15.8	29	0
10/03/21	at Cowboys	8	113	14.1	39	2
11/28/21	at Dolphins	4	103	25.8	64	0

				REC	EIVING				RUS	HING				
DATE	OPPONENT	P/S	NO.	YDS.	AVG.	LG	TD	NO.	YDS.	AVG.	LG	TD	W/L	SCORE
09/11	Browns	S	3	43	14.3	26	0	1	7	7.0	7	0	L	24-26
09/18	at Giants	S	3	43	14.3	29	1	0	0	0.0	0	0	L	16-19
2022 TO	TALS	2-2	6	86	14.3	29	1	1	7	7.0	7	0	0-2	



ARRON MOSBY'S NFL REGULAR SEASON DEFENSIVE STATISTICS

							Ţ	ACKLE	S				NTERC	EPT	IONS			0. F	UMB				ST			MIS	C
DATE	TEAM	GP	GS	ΤK	S	A	TFL	YDS	SK	YDS	QBH	NO	YDS	LG	TD	PD	FF	FR	TD	YDS	TK	S	Α	FF	FR	S	Α
2022	Panthers	1	0	0	0	0	0	0	0.0	0.0	0	0	0	0	0	0	0	0	0	0	0	0	0	0	0	0	0
NFL TO	TALS	1	0	0	0	0	0	0	0.0	0.0	0	0	0	0	0	0	0	0	0	0	0	0	0	0	0	0	0

						TACK	LES			U	NTERC	EPT	IONS			0. F	UMB	3			ST			M	SC		
DATE	OPPONENT	P/S	TK	S	A S	K YD	S TF	YDS	QBH	NO	YDS	LG	TD	PD	FF	FR	TD	YDS	TK	S	A	FF	FR	S	A	W/L	SCORE
09/11	Browns										PRA	CTIO	CE SO	QUAD)											L	24-26
09/18	at Giants										PRA	CTIC	CE SO	QUAD)											L	16-19
2022 TO	TALS		0	0	0 0.	0.) () 0	0	0	0	0	0	0	0	0	0	0	0	0	0	0	0	0	0	0-2	



TAYLOR MOTON'S NFL REGULAR SEASON STATISTICS

DATE	TEAM	GP	GS
2017	Panthers	16	0
2018	Panthers	16	16
2019	Panthers	16	16
2020	Panthers	16	16
2021	Panthers	17	17
2022	Panthers	2	2
NFL TOT	ALS	83	67

DATE	OPPONENT	P/S	W/L	SCORE
09/11	Browns	S	L	24-26
09/18	at Giants	S	L	16-19
2022 TO	DTALS	2-2	0-2	



DAVIYON NIXON'S NFL REGULAR SEASON DEFENSIVE STATISTICS

							T/	CKLE	S				NTERC	EPT	IONS			0. F	UMB				ST			MIS	C
DATE	TEAM	GP	GS	TK	S	A	TFL	YDS	SK	YDS	QBH	NO	YDS	LG	TD	PD	FF	FR	TD	YDS	ΤK	S	A	FF	FR	S	Α
2021	Panthers	7	0	9	1	8	0	0	0.5	5.0	2	0	0	0	0	0	0	0	0	0	0	0	0	0	0	0	0
2022	Panthers	0	0	0	0	0	0	0	0.0	0.0	0	0	0	0	0	0	0	0	0	0	0	0	0	0	0	0	0
NFL TO	TALS	7	0	9	1	8	0	0	0.5	5.0	2	0	0	0	0	0	0	0	0	0	0	0	0	0	0	0	0

						ACKL	ES			II.	NTERC	EPT	IONS			0. F	UMB	}			ST			MI	SC		
DATE	OPPONENT	P/S	TK	S	A SK	YDS	TFL	YDS	QBH	NO	YDS	LG	TD	PD	FF	FR	TD	YDS	TK	S	Α	FF	FR	S	Α	W/L	SCORE
09/11	Browns										PRA	CTIC	CE SO	QUAD)											L	24-26
09/18	at Giants										PRA	CTIC	E SO	QUAD)											L	16-19
2022 TO	TALS		0	0	0.0	0.0	0	0	0	0	0	0	0	0	0	0	0	0	0	0	0	0	0	0	0	0-2	



EDDY PIÑEIRO'S NFL REGULAR SEASON KICKING STATISTICS

DATE	TEAM	GP	FGM	FGA	PCT.	LG	ΧР	XPA	PCT.	BLK	PTS
2018	Raiders	0	0	0	0.0	0	0	0	0.0	0	0
2019	Bears	16	23	28	82.1	53	27	29	93.1	0	96
2020	Bears	0	0	0	0.0	0	0	0	0.0	0	0
2021	Football Team	0	0	0	0.0	0	0	0	0.0	0	0
2022	Panthers	2	4	4	100.0	38	4	4	100.0	0	16
NFL TO	TALS	18	27	32	84.4	53	31	33	93.9	0	112

EDDY PIÑEIRO'S NFL REGULAR SEASON FIELD-GOAL ACCURACY STATISTICS

DATE	TEAM	1-19	PCT.	20-29	PCT.	30-39	PCT.	40-49	PCT.	50+	PCT.
2018	Raiders	0-0	0.0	0-0	0.0	0-0	0.0	0-0	0.0	0-0	0.0
2019	Bears	1-1	100.0	8-8	100.0	9-10	90.0	3-7	42.9	2-2	100.0
2020	Bears	0-0	0.0	0-0	0.0	0-0	0.0	0-0	0.0	0-0	0.0
2021	Football Team	0-0	0.0	0-0	0.0	0-0	0.0	0-0	0.0	0-0	0.0
2022	Panthers	0-0	0.0	0-0	0.0	4-4	100.0	0-0	0.0	0-0	0.0
NFL TO	TALS	1-1	100.0	8-8	100.0	13-14	92.9	3-7	42.9	2-2	100.0

				FIELD GOA	LS			EXT	RA POINTS				
DATE	OPPONENT		FGM	FGA	PCT	LG	ΧP	XPA	PCT	BLK	PTS	W/L	SCORE
09/11	Browns	Р	1	1	100.0	34	3	3	100.0	0	6	L	24-26
09/18	at Giants	P	3	3	100.0	38	1	1	100.0	0	10	L	16-19
2022 TO	TALS	2	4	4	100.0	38	4	4	100.0	0	16	0-2	



GIOVANNI RICCI'S NFL REGULAR SEASON RUSHING/RECEIVING STATISTICS

					RE	CEIVING					RUSHING		
DATE	TEAM	GP	GS	NO.	YDS.	AVG.	LG	TD	NO.	YDS.	AVG.	LG	TD
2020	Panthers	0	0	0	0	0.0	0	0	0	0	0.0	0	0
2021	Panthers	16	1	0	0	0.0	0	0	0	0	0.0	0	0
2022	Panthers	2	0	1	16	16.0	16	0	0	0	0.0	0	0
NFL TO	TALS	18	1	1	16	16.0	16	0	0	0	0.0	0	0

	RECEIVING								RUS	SHING				
DATE	OPPONENT	P/S	NO.	YDS.	AVG.	LG	TD	NO.	YDS.	AVG.	LG	TD	W/L	SCORE
09/11	Browns	P	0	0	0.0	0	0	0	0	0.0	0	0	L	24-26
09/18	at Giants	P	1	16	16.0	16	0	0	0	0.0	0	0	L	16-19
2022 TO	DTALS	2-0	1	16	16.0	16	0	0	0	0.0	0	0	0-2	





EXPERIENCE (YEARS)

NFL 13 **PANTHERS**

13

BIRTHDATE

ACQUIRED LY-SS LYC

ANDRE ROBERTS' NFL REGULAR SEASON RUSHING/RECEIVING STATISTICS

					REC	EIVING				RUS	SHING		
DATE	TEAM	GP	GS	NO.	YDS.	AVG.	LG	TD	NO.	YDS.	AVG.	LG	TD
2010	Cardinals	15	2	24	307	12.8	74t	2	0	0	0.0	0	0
2011	Cardinals	16	16	51	586	11.5	45	2	3	27	9.0	12	0
2012	Cardinals	15	15	64	759	11.9	46t	5	4	29	7.3	15	0
2013	Cardinals	16	2	43	471	11.0	34t	2	0	0	0.0	0	0
2014	Redskins	16	4	36	453	12.6	61	2	2	21	10.5	19	0
2015	Redskins	9	0	11	135	12.3	38	0	0	0	0.0	0	0
2016	Lions	16	1	14	188	13.4	44	1	0	0	0.0	0	0
2017	Falcons	16	0	1	12	12.0	12	0	0	0	0.0	0	0
2018	Jets	16	1	10	79	7.9	20	1	2	20	10.0	18	0
2019	Bills	13	0	3	20	6.7	7	0	1	7	7.0	7	0
2020	Bills	15	0	4	34	8.5	16	0	1	-3	-3.0	-3	0
2021	Texans	6	0	1	35	35.0	35	0	0	0	0.0	0	0
2021	Chargers	10	0	0	0	0.0	0	0	3	19	6.3	9	0
2021	TOTAL	16	0	1	35	35.0	35	0	3	19	6.3	9	0
2022	Panthers	1	0	0	0	0.0	0	0	0	0	0.0	0	0
NFL TO	TALS	180	41	262	3,079	11.8	74T	15	16	120	7.5	19	0

ANDRE ROBERTS' NFL REGULAR SEASON RETURN STATISTICS

			KICKO	IFF RETURNS					PUNT RET	URNS		
DATE	TEAM	RET.	YDS.	AVG.	LG	TD	NO.	FC	YDS.	AVG.	LG	TD
2010	Cardinals	14	326	23.3	47	0	35	8	263	7.5	25	0
2011	Cardinals	2	33	16.5	21	0	2	0	-3	-1.5	0	0
2012	Cardinals	0	0	0.0	0	0	3	0	15	5.0	10	0
2013	Cardinals	0	0	0.0	0	0	0	0	0	0.0	0	0
2014	Redskins	30	710	23.7	45	0	28	25	208	7.4	37	0
2015	Redskins	7	231	33.0	99t	1	0	0	0	0.0	0	0
2016	Lions	33	747	22.6	42	0	20	16	246	12.3	85t	2
2017	Falcons	38	860	22.6	61	0	27	21	201	7.4	27	0
2018	Jets	40	1,174	29.4	99t	1	23	27	324	14.1	78t	1
2019	Bills	25	664	26.6	66	0	28	15	223	8.0	22	0
2020	Bills	32	961	30.0	60	0	29	12	286	9.9	38	0
2021	Texans	18	386	21.4	38	0	8	2	33	4.1	11	0
2021	Chargers	19	624	32.8	101t	1	12	9	66	5.5	15	0
2021	TOTAL	37	1,010	27.3	101t	1	20	11	99	5.0	15	0
2022	Panthers	2	35	17.5	18	0	1	1	10	10.0	10	0
NFL TO	TALS	260	6,751	26.0	101T	3	216	136	1,872	8.7	85T	3

100-YARD RECEIVING GAMES (4): REGULAR SEASON

DATE	TEAM	NO.	YDS.	AVG.	LG	TD
12/25/10	COWBOYS	5	110	22.0	74t	1
12/04/11	COWBOYS	6	111	18.5	40	0
09/30/12	DOLPHINS	6	118	19.7	46t	2

10/21/12 at Vikings 7 103 14.7 21 1

				REC	EIVING				RUS	SHING				
DATE	OPPONENT	P/S	NO.	YDS.	AVG.	LG	TD	NO.	YDS.	AVG.	LG	TD	W/L	SCORE
09/11	Browns	Р	0	0	0.0	0	0	0	0	0.0	0	0	L	24-26
09/18	at Giants					IN.	JURED RE	SERVE					L	16-19
2022 TO	OTALS	1-0	0	0	0.0	0	0	0	0	0.0	0	0	0-2	



BRAVVION ROY'S NFL REGULAR SEASON DEFENSIVE STATISTICS

							TA	CKLES					NTERO	EPT	IONS			0. F	UMB				ST			MIS	C
DATE	TEAM	GP	GS	TK	S	Α	TFL	YDS	SK	YDS	QBH	NO	YDS	LG	TD	PD	FF	FR	TD	YDS	ΤK	S	Α	FF	FR	S	Α
2020	Panthers	15	9	29	13	16	2	7	1.0	6.0	5	0	0	0	0	0	0	0	0	0	0	0	0	0	0	0	0
2021	Panthers	17	2	30	13	17	1	1	0.0	0.0	2	0	0	0	0	2	0	0	0	0	0	0	0	0	0	0	0
2022	Panthers	2	0	2	1	1	0	0	0.0	0.0	1	0	0	0	0	0	0	0	0	0	0	0	0	0	0	0	0
NFL TO	TALS	34	11	61	27	34	3	8	1.0	6.0	8	0	0	0	0	2	0	0	0	0	0	0	0	0	0	0	0

						Ţ	ACKLI	ES			IN	ITERC	EPT	IONS	;		0. F	UMB				ST			MIS	C		
DATE	OPPONENT	P/S	TK	S	Α	SK	YDS	TFL	YDS	QBH	NO	YDS	LG	TD	PD	FF	FR	TD	YDS	TK	S	Α	FF	FR	S	A	W/L	SCORE
09/11	Browns	Р	1	1	0	0.0	0.0	0	0	0	0	0	0	0	0	0	0	0	0	0	0	0	0	0	0	0	L	24-26
09/18	at Giants	Р	1	0	1	0.0	0.0	0	0	1	0	0	0	0	0	0	0	0	0	0	0	0	0	0	0	0	L	16-19
2022 TO	TALS	2-0	2	1	1	0.0	0.0	0	0	1	0	0	0	0	0	0	0	0	0	0	0	0	0	0	0	0	0-2	



C.J. SAUNDERS' NFL REGULAR SEASON RUSHING/RECEIVING STATISTICS

					REC	EIVING				RU:	SHING		
DATE	TEAM	GP	GS	NO.	YDS.	AVG.	LG	TD	NO.	YDS.	AVG.	LG	TD
2021	Panthers	2	0	2	11	5.5	8	0	0	0	0.0	0	0
2022	Panthers	0	0	0	0	0.0	0	0	0	0	0.0	0	0
NFL TO	TALS	2	0	2	11	5.5	8	0	0	0	0.0	0	0

C.J. SAUNDERS' NFL REGULAR SEASON RETURN STATISTICS

			KICKOF	F RETURNS					PUNT RET	TURNS		
DATE	TEAM	RET.	YDS.	AVG.	LG	TD	NO.	FC	YDS.	AVG.	LG	TD
2021	Panthers	0	0	0.0	0	0	0	0	0	0.0	0	0
2022	Panthers	0	0	0.0	0	0	0	0	0	0.0	0	0
NFL TO	TALS	0	0	0.0	0	0	0	0	0	0.0	0	0

				REC	EIVING				RU:	SHING				
DATE	OPPONENT	P/S	NO.	YDS.	AVG.	LG	TD	NO.	YDS.	AVG.	LG	TD	W/L	SCORE
09/11	Browns					PF	RACTICE S	QUAD					L	24-26
09/18	at Giants					PF	RACTICE S	QUAD					L	16-19
2022 TO	TALS	0-0	0	0	0.0	0	0	0	0	0.0	0	0	0-2	







EXPERIENCE (YEARS)

NFL **PANTHERS** 3

BIRTHDATE 10.5.98

ACQUIRED TR-22 JAX

LAVISKA SHENAULT JR.'S NFL REGULAR SEASON RUSHING/RECEIVING STATISTICS

					RE	CEIVING					RUSHING		
DATE	TEAM	GP	GS	NO.	YDS.	AVG.	LG	TD	NO.	YDS.	AVG.	LG	TD
2020	Jaguars	14	12	58	600	10.3	36	5	18	91	5.1	17	0
2021	Jaguars	16	10	63	619	9.8	58	0	11	41	3.7	11	0
2022	Panthers	0	0	0	0	0.0	0	0	0	0	0.0	0	0
NFL TO	TALS	30	22	121	1,219	10.1	58	5	29	132	4.6	17	0

LAVISKA SHENAULT JR.'S NFL REGULAR SEASON RETURN STATISTICS

			KICKOF	F RETURNS					PUNT RET	URNS		
DATE	TEAM	RET.	YDS.	AVG.	LG	TD	NO.	FC	YDS.	AVG.	LG	TD
2020	Jaguars	0	0	0.0	0	0	0	0	0	0.0	0	0
2021	Jaguars	0	0	0.0	0	0	0	0	0	0.0	0	0
2022	Panthers	0	0	0.0	0	0	0	0	0	0.0	0	0
NFL TO	TALS	0	0	0.0	0	0	0	0	0	0.0	0	0

				REC	EIVING				RUS	SHING				
DATE	OPPONENT	P/S	NO.	YDS.	AVG.	LG	TD	NO.	YDS.	AVG.	LG	TD	W/L	SCORE
09/11	Browns			ON INACTIVE LIST L										24-26
09/18	at Giants					01	N INACTIV	E LIST					L	16-19
2022 TO	TALS	0-0	0	0	0.0	0	0	0	0	0.0	0	0	0-2	



BRANDON SMITH'S NFL REGULAR SEASON DEFENSIVE STATISTICS

							Ţ	ACKLE	S				NTERC	EPT	IONS			0. F	UMB				ST			MIS	C
DATE	TEAM	GP	GS	ΤK	S	A	TFL	YDS	SK	YDS	QBH	NO	YDS	LG	TD	PD	FF	FR	TD	YDS	TK	S	Α	FF	FR	S	Α
2022	Panthers	1	0	0	0	0	0	0	0.0	0.0	0	0	0	0	0	0	0	0	0	0	0	0	0	0	0	0	0
NFL TO	TALS	1	0	0	0	0	0	0	0.0	0.0	0	0	0	0	0	0	0	0	0	0	0	0	0	0	0	0	0

						T	ACKL	ES			I	NTERC	EPT	IONS	5		O. Fl	JMB				ST			MIS	C		
DATE	OPPONENT	P/S	TK	S	Α	SK	YDS	TFL	YDS	QBH	NO	YDS	LG	TD	PD	FF	FR	TD	YDS	TK	S	Α	FF	FR	S	A	W/L	SCORE
09/11	Browns	Р	0	0	0	0.0	0.0	0	0	0	0	0	0	0	0	0	0	0	0	0	0	0	0	0	0	0	L	24-26
09/18	at Giants											ON	INAC	TIVE	LIS	T											L	16-19
2022 TO	TALS	1-0	0	0	0	0.0	0.0	0	0	0	0	0	0	0	0	0	0	0	0	0	0	0	0	0	0	0	0-2	



SHI SMITH'S NFL REGULAR SEASON RUSHING/RECEIVING STATISTICS

					REC	EIVING				RUS	SHING		
DATE	TEAM	GP	GS	NO.	YDS.	AVG.	LG	TD	NO.	YDS.	AVG.	LG	TD
2021	Panthers	6	0	6	104	17.3	63	0	1	-3	-3.0	-3	0
2022	Panthers	2	2	2	14	7.0	12	0	0	0	0.0	0	0
NFL TO	TALS	8	2	8	118	14.8	63	0	1	-3	-3.0	0	0

SHI SMITH'S NFL REGULAR SEASON RETURN STATISTICS

			KICKO	IFF RETURNS					PUNT RET	URNS		
DATE	TEAM	RET.	YDS.	AVG.	LG	TD	NO.	FC	YDS.	AVG.	LG	TD
2021	Panthers	1	24	24.0	24	0	0	0	0	0.0	0	0
2022	Panthers	0	0	0.0	0	0	2	0	17	8.5	9	0
NFL TO	TALS	1	24	24.0	24	0	2	0	17	8.5	9	0

				REC	EIVING				RU:	SHING				
DATE	OPPONENT	P/S	NO.	YDS.	AVG.	LG	TD	NO.	YDS.	AVG.	LG	TD	W/L	SCORE
09/11	Browns	S	1	12	12.0	12	0	0	0	0.0	0	0	L	24-26
09/18	at Giants	S	1	2	2.0	2	0	0	0	0.0	0	0	L	16-19
2022 TO	TALS	2-2	2	14	7.0	12	0	0	0	0.0	0	0	0-2	



JULIAN STANFORD'S NFL REGULAR SEASON DEFENSIVE STATISTICS

							TAI	CKLES				I	NTERC	EPT	IONS			0. F	UMB				ST			MIS	C
DATE	TEAM	GP	GS	TK	S	Α	TFL	YDS	SK	YDS	QBH	NO	YDS	LG	TD	PD	FF	FR	TD	YDS	TK	S	Α	FF	FR	S	Α
2012	Jaguars	16	6	17	14	3	1	0	0.0	0.0	0	0	0	0	0	0	0	0	0	0	6	4	2	0	1	0	0
2013	Lions	4	0	0	0	0	0	0	0.0	0.0	0	0	0	0	0	0	0	0	0	0	3	2	1	0	0	0	0
2014	Lions	14	0	0	0	0	0	0	0.0	0.0	0	0	0	0	0	0	0	0	0	0	2	2	0	0	0	0	0
2016	Jets	9	3	19	14	5	1	1	0.0	0.0	0	0	0	0	0	0	0	0	0	0	3	1	2	0	0	0	0
2017	Jets	16	1	8	6	2	1	5	0.0	0.0	0	0	0	0	0	0	0	0	0	0	12	9	3	0	0	0	0
2018	Bills	13	1	10	9	1	1	0	1.0	9.0	1	0	0	0	0	1	1	0	0	0	5	4	1	0	0	0	0
2019	Bills	16	0	3	2	1	0	0	0.0	0.0	0	0	0	0	0	0	0	0	0	0	5	4	1	0	1	0	0
2020	Panthers	16	0	3	1	2	0	0	0.0	0.0	0	0	0	0	0	0	0	0	0	0	7	3	4	0	0	0	0
2021	Panthers	17	0	3	1	2	0	0	0.0	0.0	0	0	0	0	0	0	0	0	0	0	11	7	4	1	0	0	0
2022	Panthers	0	0	0	0	0	0	0	0.0	0.0	0	0	0	0	0	0	0	0	0	0	0	0	0	0	0	0	0
NFL TO	TALS	121	11	63	47	16	4	6	1.0	9.0	1	0	0	0	0	1	1	0	0	0	54	36	18	1	2	0	0

					•	TACKL	ES			П	NTERC	EPT	IONS	;		0. F	UMB	1			ST			MISO	C		
DATE	OPPONENT	P/S	TK	S	SK	YDS	TFL	YDS	QBH	NO	YDS	LG	TD	PD	FF	FR	TD	YDS	TK	S	A F	F F	R	S	A	W/L	SCORE
09/11	Browns										INJU	IRED	RES	ERV	Ε										Т	L	24-26
09/18	at Giants										INJU	IRED	RES	ERV	Ε											L	16-19
2022 TO	ITALS		0	0 1	0.0	0.0	0	0	0	0	0	0	0	0	0	0	0	0	0	0	0	0	0	0	0	0-2	



STEPHEN SULLIVAN'S NFL REGULAR SEASON RUSHING/RECEIVING STATISTICS

					REC	EIVING				RU:	SHING		
DATE	TEAM	GP	GS	NO.	YDS.	AVG.	LG	TD	NO.	YDS.	AVG.	LG	TD
2020	Seahawks	1	0	0	0	0.0	0	0	0	0	0.0	0	0
2021	Panthers	3	0	0	0	0.0	0	0	0	0	0.0	0	0
2022	Panthers	1	0	1	13	13.0	13	0	0	0	0.0	0	0
NFL TO	TALS	5	0	1	13	13.0	13	0	0	0	0.0	0	0

2022 GAME-BY-GAME REGULAR-SEASON STATISTICS (PANTHERS)

				REC	EIVING				RUS	HING				
DATE	OPPONENT	P/S	NO.	YDS.	AVG.	LG	TD	NO.	YDS.	AVG.	LG	TD	W/L	SCORE
09/11	Browns					01	INACTIVE	E LIST					L	24-26
09/18	at Giants	Р	1	13	13.0	13	0	0	0	0.0	0	0	L	16-19
2022 TO	TALS	1-0	1	13	13.0	13	0	0	0	0.0	0	0	0-2	

2022 GAME-BY-GAME REGULAR-SEASON STATISTICS (PANTHERS)

						TACKL	ES			II	NTERC	EPT	ONS			0. F	UMB				ST			MIS	C		
DATE	OPPONENT	P/S	TK	S	A SK	YDS	TFL	YDS	QBH	NO	YDS	LG	TD	PD	FF	FR	TD	YDS	TK	S	Α	П	FR	S	Α	W/L	SCORE
09/11	Browns										ONI	NAC	TIVE	LIST	Γ											L	24-26
09/18	at Giants	Р	0	0	0.0	0.0	0	0	0	0	0	0	0	0	0	0	0	0	0	0	0	0	0	0	0	L	16-19
2022 TO	ITALS	1-0	0	0	0.0	0.0	0	0	0	0	0	0	0	0	0	0	0	0	0	0	0	0	0	0	0	0-2	

STEPHEN SULLIVAN'S NFL REGULAR SEASON PASSING STATISTICS

DATE	TEAM	GP	GS	ATT.	CMP.	PCT.	YDS	AVG.	TD	INT.	LG	SK	LST	RATE
2020	Seahawks	1	0	0	0	0.0	0	0.0	0	0	0	0	0	0.0
2021	Panthers	3	0	0	0	0.0	0	0.0	0	0	0	0	0	0.0
2022	Panthers	1	0	0	0	0.0	0	0.0	0	0	0	0	0	0.0
TOTALS	;	5	0	0	0	0.0	0	0.0	0	0	0	0	0	0.0

STEPHEN SULLIVAN'S NFL REGULAR SEASON RUSHING STATISTICS

DATE	TEAM	NO.	YDS.	AVG.	LG	TD
2020	Seahawks	0	0	0.0	0	0
2021	Panthers	0	0	0.0	0	0
2022	Panthers	0	0	0.0	0	0
TOTALS		0	0	0.0	0	0

STEPHEN SULLIVAN'S NFL REGULAR SEASON PASSING/RUSHING STATISTICS

								PASS	ING							RU:	SHING		
DATE	TEAM	GP	GS	ATT.	CMP.	PCT.	YDS	AVG.	TD	INT.	LG	SK	LST	RATE	NO.	YDS.	AVG.	LG	TD
2020	Seahawks	1	0	0	0	0.0	0	0.0	0	0	0	0	0	0.0	0	0	0.0	0	0
2021	Panthers	3	0	0	0	0.0	0	0.0	0	0	0	0	0	0.0	0	0	0.0	0	0
2022	Panthers	1	0	0	0	0.0	0	0.0	0	0	0	0	0	0.0	0	0	0.0	0	0
TOTALS		5	0	0	0	0.0	0	0.0	0	0	0	0	0	0.0	0	0	0.0	0	0

2022 GAME-BY-GAME REGULAR-SEASON STATISTICS (PANTHERS)

							PA	SSING							RUSHII	NG			
DATE	OPPONENT	P/S	ATT	CMP	YDS	PCT	Y/A	Y/C	TD	INT	LG	SK/YD	RATE	ATT	YDS	LG	TD	W/L	SCORE
09/11	Browns								ON IN	ACTIVE	LIST							L	24-26
09/18	at Giants	Р	0	0	0	0.0	0.0	0.0	0	0	0	0/0	0.0	0	0	0	0	L	16-19
2022 TO	ITALS	1-0	0	0	0	0.0	0.0	0.0	0	0	0	0/0	0.0	0	0	0	0	0-2	

STEPHEN SULLIVAN'S NFL REGULAR SEASON PUNTING STATISTICS

						OPP.		NET					
DATE	TEAM	GP	NO.	YDS.	AVG.	RET.	YDS.	YDS.	AVG.	TB	IN20	LG	BK
2020	Seahawks	1	0	0	0.0	0	0	0	0.0	0		0	0
2021	Panthers	3	0	0	0.0	0	0	0	0.0	0		0	0
2022	Panthers	1	0	0	0.0	0	0	0	0.0	0		0	0
NEI TO	TALS	5	Λ	n	0.0	n	n	n	0.0	Π			

2022 GAME-BY-GAME REGULAR-SEASON STATISTICS (PANTHERS)

						OPP.		NET							
DATE	OPPONENT		NO.	YDS.	AVG.	RET.	YDS.	YDS.	AVG	TB	IN20	LG	BK	W/L	SCORE
09/11	Browns						ON INACT	TIVE LIST						L	24-26
09/18	at Giants	P	0	0	0.0	0	0	0	0.0	0	0	0	0	L	16-19
2022 TO	TALS	1	0	0	0.0	0	0	0	0.0	0	0	0	0	0-2	

STEPHEN SULLIVAN'S NFL REGULAR SEASON KICKING STATISTICS

DATE	TEAM	GP	FGM	FGA	PCT.	LG	ΧР	XPA	PCT.	BLK	PTS
2020	Seahawks	1	0	0	0.0	0	0	0	0.0	0	0
2021	Panthers	3	0	0	0.0	0	0	0	0.0	0	0
2022	Panthers	1	0	0	0.0	0	0	0	0.0	0	0
NFL TO	TALS	5	0	0	0.0	0	0	0	0.0	0	0

2022 GAME-BY-GAME REGULAR-SEASON STATISTICS (PANTHERS)

				FIELD GOAL	LS			EXT	RA POINTS				
DATE	OPPONENT		FGM	FGA	PCT	LG	XP	XPA	PCT	BLK	PTS	W/L	SCORE
09/11	Browns					ON INA	ACTIVE LIST					L	24-26
09/18	at Giants	Р	0	0	0.0	0	0	0	0.0	0	0	L	16-19
2022 TO	ITALS	1	0	0	0.0	0	0	0	0.0	0	0	0-2	

STEPHEN SULLIVAN'S NFL REGULAR SEASON STATISTICS

DATE	TEAM	GP	GS
2020	Seahawks	1	0
2021	Panthers	3	0
2022	Panthers	1	0
NEI TO	Z I A T	5	Π

DATE	OPPONENT	P/S		W/L	SCORE
09/11	Browns		ON INACTIVE LIST	L	24-26
09/18	at Giants	Р		L	16-19
2022 TO	OTALS	1-0		0-2	



KEITH TAYLOR JR.'S NFL REGULAR SEASON DEFENSIVE STATISTICS

							TΑ	CKLES	;				NTERO	CEPT	IONS			0. F	UMB				ST			MIS	C
DATE	TEAM	GP	GS	TK	S	A	TFL	YDS	SK	YDS	QBH	NO	YDS	LG	TD	PD	FF	FR	TD	YDS	TK	S	A	FF	FR	S	Α
2021	Panthers	17	3	37	30	7	1	5	0.0	0.0	0	0	0	0	0	3	1	0	0	0	1	1	0	0	0	0	0
2022	Panthers	2	0	0	0	0	0	0	0.0	0.0	0	0	0	0	0	0	0	0	0	0	0	0	0	0	0	0	0
NFL TO	TALS	19	3	37	30	7	1	5	0.0	0.0	0	0	0	0	0	3	1	0	0	0	1	1	0	0	0	0	0

						T	ACKLI	ES			I	NTERC	EPT	IONS	3		0. F	UMB	}			ST			MIS	C		
DATE	OPPONENT	P/S	TK	S	A	SK	YDS	TFL	YDS	QBH	NO	YDS	LG	TD	PD	FF	FR	TD	YDS	TK	S	Α	FF	FR	S	Α	W/L	SCORE
09/11	Browns	Р	0	0	0	0.0	0.0	0	0	0	0	0	0	0	0	0	0	0	0	0	0	0	0	0	0	0	L	24-26
09/18	at Giants	Р	0	0	0	0.0	0.0	0	0	0	0	0	0	0	0	0	0	0	0	0	0	0	0	0	0	0	L	16-19
2022 TO	ITALS	2-0	0	0	0	0.0	0.0	0	0	0	0	0	0	0	0	0	0	0	0	0	0	0	0	0	0	0	0-2	



SAM TECKLENBURG'S NFL REGULAR SEASON STATISTICS

DATE	TEAM	GP	GS
2020	Panthers	2	0
2021	Panthers	15	1
2022	Panthers	0	0
NFL TO	TALS	17	1

DATE	OPPONENT	P/S		W/L	SCORE
09/11	Browns		PRACTICE SQUAD	L	24-26
09/18	at Giants		PRACTICE SQUAD	L	16-19
2022 TO	TALS	0-0		0-2	



IAN THOMAS' NFL REGULAR SEASON RUSHING/RECEIVING STATISTICS

					REC	EIVING				RUS	SHING		
DATE	TEAM	GP	GS	NO.	YDS.	AVG.	LG	TD	NO.	YDS.	AVG.	LG	TD
2018	Panthers	16	6	36	333	9.3	31	2	0	0	0.0	0	0
2019	Panthers	16	3	16	136	8.5	19	1	0	0	0.0	0	0
2020	Panthers	16	8	20	145	7.3	21	1	0	0	0.0	0	0
2021	Panthers	17	13	18	188	10.4	41	0	0	0	0.0	0	0
2022	Panthers	2	2	3	66	22.0	50	0	0	0	0.0	0	0
NFL TO	TALS	67	32	93	868	9.3	50	4	0	0	0.0	0	0

				REC	EIVING				RUS	SHING				
DATE	OPPONENT	P/S	NO.	YDS.	AVG.	LG	TD	NO.	YDS.	AVG.	LG	TD	W/L	SCORE
09/11	Browns	S	2	53	26.5	50	0	0	0	0.0	0	0	L	24-26
09/18	at Giants	S	1	13	13.0	13	0	0	0	0.0	0	0	L	16-19
2022 TO	DTALS	2-2	3	66	22.0	50	0	0	0	0.0	0	0	0-2	





23

CB

EXPERIENCE (YEARS)

NFL PANTHERS

6.4.98

D7-20

STANTLEY THOMAS-OLIVER'S NFL REGULAR SEASON DEFENSIVE STATISTICS

							T/	ACKLE	S				NTERC	EPT	ONS			0. F	UMB				ST			MIS	C
DATE	TEAM	GP	GS	TK	S	A	TFL	YDS	SK	YDS	QBH	NO	YDS	LG	TD	PD	FF	FR	TD	YDS	TK	S	A	FF	FR	S	Α
2020	Panthers	10	0	7	6	1	0	0	0.0	0.0	0	0	0	0	0	0	0	0	0	0	0	0	0	0	0	0	0
2021	Panthers	12	0	1	0	1	0	0	0.0	0.0	0	0	0	0	0	0	0	0	0	0	6	3	3	0	0	0	0
2022	Panthers	2	0	0	0	0	0	0	0.0	0.0	0	0	0	0	0	0	0	0	0	0	1	1	0	0	0	0	0
NFL TO	TALS	24	0	8	6	2	0	0	0.0	0.0	0	0	0	0	0	0	0	0	0	0	7	4	3	0	0	0	0

						T	ACKLI	ES			IN	ITERC	EPT	IONS	;		0. F	UMB				ST			MIS	SC		
DATE	OPPONENT	P/S	TK	S	Α	SK	YDS	TFL	YDS	QBH	NO	YDS	LG	TD	PD	FF	FR	TD	YDS	TK	S	Α	FF	FR	S	A	W/L	SCORE
09/11	Browns	Р	0	0	0	0.0	0.0	0	0	0	0	0	0	0	0	0	0	0	0	1	1	0	0	0	0	0	L	24-26
09/18	at Giants	P	0	0	0	0.0	0.0	0	0	0	0	0	0	0	0	0	0	0	0	0	0	0	0	0	0	0	L	16-19
2022 TO	ITALS	2-0	0	0	0	0.0	0.0	0	0	0	0	0	0	0	0	0	0	0	0	1	1	0	0	0	0	0	0-2	



COLIN THOMPSON'S NFL REGULAR SEASON RUSHING/RECEIVING STATISTICS

					RECI	EIVING				RU:	SHING		
DATE	TEAM	GP	GS	NO.	YDS.	AVG.	LG	TD	NO.	YDS.	AVG.	LG	TD
2017	Giants	0	0	0	0	0.0	0	0	0	0	0.0	0	0
2018	Bears	0	0	0	0	0.0	0	0	0	0	0.0	0	0
2020	Panthers	15	4	1	7	7.0	7t	1	0	0	0.0	0	0
2021	Panthers	11	2	0	0	0.0	0	0	0	0	0.0	0	0
2022	Panthers	0	0	0	0	0.0	0	0	0	0	0.0	0	0
NFL TO	TALS	26	6	1	7	7.0	7T	1	0	0	0.0	0	0

				REC	EIVING				RUS	SHING				
DATE	OPPONENT	P/S	NO.	YDS.	AVG.	LG	TD	NO.	YDS.	AVG.	LG	TD	W/L	SCORE
09/11	Browns					PF	RACTICE S	QUAD					L	24-26
09/18	at Giants					PF	RACTICE S	QUAD					L	16-19
2022 TO	DTALS	0-0	0	0	0.0	0	0	0	0	0.0	0	0	0-2	



SHAQ THOMPSON'S NFL REGULAR SEASON DEFENSIVE STATISTICS

							TAC	KLES					NTERO	EPT	ONS			O. Fl	JMB				ST		
DATE	TEAM	GP	GS	TK	S	Α	TFL	YDS	SK	YDS	QBH	NO	YDS	LG	TD	PD	FF	FR	TD	YDS	TK	S	Α	FF	FR
2015	Panthers	14	10	48	30	18	3	5	1.0	0.0	2	0	0	0	0	2	0	0	0	0	2	2	0	0	0
2016	Panthers	14	12	55	39	16	4	12	0.0	0.0	2	1	12	12	0	5	0	2	1	9	1	0	1	0	0
2017	Panthers	14	14	57	37	20	6	31	2.0	15.0	6	0	0	0	0	1	0	0	0	0	4	4	0	1	0
2018	Panthers	14	11	76	47	29	4	21	3.5	23.0	6	0	0	0	0	1	1	0	0	0	4	4	0	0	0
2019	Panthers	14	14	109	75	34	11	38	3.0	18.0	4	0	0	0	0	3	0	0	0	0	0	0	0	0	0
2020	Panthers	16	15	114	64	50	6	20	0.0	0.0	2	0	0	0	0	5	2	1	0	0	0	0	0	0	0
2021	Panthers	14	13	104	65	39	9	25	2.0	18.0	6	2	39	29	0	5	0	0	0	0	0	0	0	0	0
2022	Panthers	2	2	16	8	8	0	0	0.0	0.0	1	0	0	0	0	0	0	0	0	0	0	0	0	0	0
NFL TO	TALS	102	91	579	365	214	43	152	11.5	74.0	29	3	51	29	0	22	3	3	1	9	11	10	1	1	0

						T	ACKLI	ES				NTERC	EPT	IONS	5		0. FI	JMB				ST			MIS	SC		
DATE	OPPONENT	P/S	ΤK	S	A	SK	YDS	TFL	YDS	QBH	NO	YDS	LG	TD	PD	FF	FR	TD	YDS	TK	S	Α	FF	FR	S	A	W/L	SCORE
09/11	Browns	S	6	2	4	0.0	0.0	0	0	1	0	0	0	0	0	0	0	0	0	0	0	0	0	0	0	0	L	24-26
09/18	at Giants	S	10	6	4	0.0	0.0	0	0	0	0	0	0	0	0	0	0	0	0	0	0	0	0	0	0	0	L	16-19
2022 TO	ITALS	2-2	16	8	8	0.0	0.0	0	0	1	0	0	0	0	0	0	0	0	0	0	0	0	0	0	0	0	0-2	



TOMMY TREMBLE'S NFL REGULAR SEASON RUSHING/RECEIVING STATISTICS

					REC	EIVING				RU:	SHING		
DATE	TEAM	GP	GS	NO.	YDS.	AVG.	LG	TD	NO.	YDS.	AVG.	LG	TD
2021	Panthers	16	11	20	180	9.0	30	1	3	11	3.7	7t	1
2022	Panthers	2	0	1	1	1.0	1	0	0	0	0.0	0	0
NFL TO	TALS	18	11	21	181	8.6	30	1	3	11	3.7	7T	1

TOMMY TREMBLE'S NFL REGULAR SEASON RETURN STATISTICS

			KICKO	FF RETURNS					PUNT RET	URNS		
DATE	TEAM	RET.	YDS.	AVG.	LG	TD	NO.	FC	YDS.	AVG.	LG	TD
2021	Panthers	1	21	21.0	21	0	0	0	0	0.0	0	0
2022	Panthers	0	0	0.0	0	0	0	0	0	0.0	0	0
NFL TO	TALS	1	21	21.0	21	0	0	0	0	0.0	0	0

				RECI	EIVING				RUS	SHING				
DATE	OPPONENT	P/S	NO.	YDS.	AVG.	LG	TD	NO.	YDS.	AVG.	LG	TD	W/L	SCORE
09/11	Browns	Р	1	1	1.0	1	0	0	0	0.0	0	0	L	24-26
09/18	at Giants	Р	0	0	0.0	0	0	0	0	0.0	0	0	L	16-19
2022 TO	TALS	2-0	1	1	1.0	1	0	0	0	0.0	0	0	0-2	



PJ WALKER'S NFL REGULAR SEASON PASSING/RUSHING STATISTICS

								PASS	ING							RUS	SHING		
DATE	TEAM	GP	GS	ATT.	CMP.	PCT.	YDS	AVG.	TD	INT.	LG	SK	LST	RATE	NO.	YDS.	AVG.	LG	TD
2017	Colts	0	0	0	0	0.0	0	0.0	0	0	0	0	0	0.0	0	0	0.0	0	0
2018	Colts	0	0	0	0	0.0	0	0.0	0	0	0	0	0	0.0	0	0	0.0	0	0
2019	Colts	0	0	0	0	0.0	0	0.0	0	0	0	0	0	0.0	0	0	0.0	0	0
2020	Panthers	4	1	56	32	57.1	368	6.6	1	5	52	4	31	45.8	5	-2	-0.4	2	0
2021	Panthers	5	1	66	36	54.5	362	5.5	1	3	24	7	47	56.5	7	13	1.9	13	0
2022	Panthers	0	0	0	0	0.0	0	0.0	0	0	0	0	0	0.0	0	0	0.0	0	0
TOTALS		9	2	122	68	55.7	730	6.0	2	8	52	11	78	51.6	12	11	0.9	13	0

							P/	SSING							RUSHII	(G			
DATE	OPPONENT	P/S	ATT	CMP	YDS	PCT	Y/A	Y/C	TD	INT	LG	SK/YD	RATE	ATT	YDS	LG	TD	W/L	SCORE
09/11	Browns							DID N	OT PL	AY (NO	N-INJI	URY)						L	24-26
09/18	at Giants							DID N	OT PL	AY (NO	N-INJI	URY)						L	16-19
2022 TO	ITALS	0-0	0	0	0	0.0	0.0	0.0	0	0	0	0/0	0.0	0	0	0	0	0-2	







EXPERIENC	E (YEARS)
NFL	PANTHERS
4	1

3.27.97

FA-22

PRESTON WILLIAMS' NFL REGULAR SEASON RUSHING/RECEIVING STATISTICS

					RI	ECEIVING				F	RUSHING		
DATE	TEAM	GP	GS	NO.	YDS.	AVG.	LG	TD	NO.	YDS.	AVG.	LG	TD
2019	Dolphins	8	7	32	428	13.4	35	3	0	0	0.0	0	0
2020	Dolphins	7	6	18	288	16.0	47	4	0	0	0.0	0	0
2021	Dolphins	8	3	6	71	11.8	34	0	1	7	7.0	7	0
2022	Dolphins	0	0	0	0	0.0	0	0	0	0	0.0	0	0
NFL TO	TALS	23	16	56	787	14.1	47	7	1	7	7.0	7	0

PRESTON WILLIAMS' NFL REGULAR SEASON RETURN STATISTICS

			KICKOFF	RETURNS					PUNT RETU	RNS		
DATE	TEAM	RET.	YDS.	AVG.	LG	TD	NO.	FC	YDS.	AVG.	LG	TD
2019	Dolphins	0	0	0.0	0	0	10	5	115	11.5	21	0
2020	Dolphins	0	0	0.0	0	0	0	0	0	0.0	0	0
2021	Dolphins	0	0	0.0	0	0	0	0	0	0.0	0	0
2022	Dolphins	0	0	0.0	0	0	0	0	0	0.0	0	0
NFL TO	TALS	0	0	0.0	0	0	10	5	115	11.5	21	0

100-YARD RECEIVING GAMES (1): REGULAR SEASON

DATE	TEAM	NO.	YDS.	AVG.	LG	TD
10/11/20	at 49ers	4	106	26.5	47	1



DAMIEN WILSON'S NFL REGULAR SEASON DEFENSIVE STATISTICS

							TACK	LES				П	NTERC	EPT	IONS			0. F	JMB				ST			MIS	C
DATE	TEAM	GP	GS	TK	S	Α	TFL	YDS	SK	YDS	QBH	NO	YDS	LG	TD	PD	FF	FR	TD	YDS	TK	S	A	FF	FR	S	A
2015	Cowboys	16	0	7	4	3	1	1	0.0	0.0	0	0	0	0	0	0	0	0	0	0	8	6	2	0	0	0	0
2016	Cowboys	16	6	30	23	7	4	10	0.5	4.0	2	0	0	0	0	1	0	0	0	0	4	4	0	0	0	0	0
2017	Cowboys	16	9	29	17	12	1	1	1.0	1.0	4	0	0	0	0	1	0	0	0	0	6	4	2	0	0	0	0
2018	Cowboys	16	7	32	25	7	2	7	1.0	13.0	5	0	0	0	0	0	1	0	0	0	5	3	2	0	0	0	0
2019	Chiefs	16	16	81	52	29	3	12	1.5	9.5	4	0	0	0	0	1	1	0	0	0	0	0	0	0	0	0	0
2020	Chiefs	13	13	70	43	27	3	4	0.0	0.0	0	0	0	0	0	1	1	0	0	0	3	3	0	0	0	0	0
2021	Jaguars	17	17	104	57	47	5	21	3.0	28.0	5	1	1	1	0	5	1	0	0	0	2	2	0	0	0	0	0
2022	Panthers	2	1	6	3	3	1	9	1.0	9.0	1	0	0	0	0	0	0	0	0	0	0	0	0	0	0	0	0
NFL TO	TALS	112	69	359	224	135	20	65	8.0	64.5	21	1	1	1	0	9	4	0	0	0	28	22	6	0	0	0	0

						Ţ	ACKLI	ES			IN	NTERC	EPT	IONS	S		0. F	UMB	3			ST			MIS	C		
DATE	OPPONENT	P/S	TK	S	A	SK	YDS	TFL	YDS	QBH	NO	YDS	LG	TD	PD	FF	FR	TD	YDS	TK	S	Α	FF	FR	S	A	W/L	SCORE
09/11	Browns	S	4	2	2	1.0	9.0	1	9	1	0	0	0	0	0	0	0	0	0	0	0	0	0	0	0	0	L	24-26
09/18	at Giants	Р	2	1	1 (0.0	0.0	0	0	0	0	0	0	0	0	0	0	0	0	0	0	0	0	0	0	0	L	16-19
2022 TO	TALS	2-1	6	3	3	1.0	9.0	1	9	1	0	0	0	0	0	0	0	0	0	0	0	0	0	0	0	0	0-2	



XAVIER WOODS' NFL REGULAR SEASON DEFENSIVE STATISTICS

							TACK	LES				I	NTERO	EPT	IONS			0. F	UMB				ST			MIS	C
DATE	TEAM	GP	GS	TK	S	Α	TFL	YDS	SK	YDS	QBH	NO	YDS	LG	TD	PD	FF	FR	TD	YDS	TK	S	A	FF	FR	S	Α
2017	Cowboys	16	4	40	31	9	1	2	0.0	0.0	4	1	7	7	0	3	0	0	0	6	2	2	0	0	1	0	0
2018	Cowboys	14	14	56	39	17	0	0	0.0	0.0	0	2	15	15	0	9	1	0	0	0	0	0	0	0	0	0	0
2019	Cowboys	15	15	75	51	24	1	3	0.0	0.0	0	2	38	29	0	5	2	1	0	9	2	1	1	0	0	0	0
2020	Cowboys	15	15	72	48	24	2	0	0.0	0.0	2	0	0	0	0	1	0	0	0	0	0	0	0	0	0	0	0
2021	Vikings	17	17	107	71	36	1	1	1.0	3.0	1	3	54	27	0	10	2	0	0	0	1	1	0	0	0	0	0
2022	Panthers	2	2	20	7	13	0	0	0.0	0.0	0	0	0	0	0	1	0	0	0	0	0	0	0	0	0	0	0
NFL TO	TALS	79	67	370	247	123	5	6	1.0	3.0	7	8	114	29	0	29	5	1	0	15	5	4	1	0	1	0	0

						T/	CKLE	S			П	NTERC	EPT	ION	S		0. F	UMB				šΤ			MIS	C		
DATE	OPPONENT	P/S	TK	S	A	SK	YDS	TFL	YDS	QBH	NO	YDS	LG	TD	PD	FF	FR	TD	YDS	TK	\$	A F	FF	R	S	A	W/L	SCORE
09/11	Browns	S	10	2	8	0.0	0.0	0	0	0	0	0	0	0	1	0	0	0	0	0	0	0	0	0	0	0	L	24-26
09/18	at Giants	S	10	5	5	0.0	0.0	0	0	0	0	0	0	0	0	0	0	0	0	0	0	0	0	0	0	0	L	16-19
2022 TO	ITALS	2-2	20	7	13	0.0	0.0	0	0	0	0	0	0	0	1	0	0	0	0	0	0	0	0	0	0	0	0-2	



DEREK WRIGHT'S NFL REGULAR SEASON RUSHING/RECEIVING STATISTICS

					RI	ECEIVING				F	RUSHING		
DATE	TEAM	GP	GS	NO.	YDS.	AVG.	LG	TD	NO.	YDS.	AVG.	LG	TD
2022	Panthers	0	0	0	0	0.0	0	0	0	0	0.0	0	0
NFL TO	TALS	0	0	0	0	0.0	0	0	0	0	0.0	0	0

DEREK WRIGHT'S NFL REGULAR SEASON RETURN STATISTICS

			KICKOFF	RETURNS					PUNT RETU	RNS		
DATE	TEAM	RET.	YDS.	AVG.	LG	TD	NO.	FC	YDS.	AVG.	LG	TD
2022	Panthers	0	0	0.0	0	0	0	0	0	0.0	0	0
NFL TO	TALS	0	0	0.0	0	0	0	0	0	0.0	0	0

				REC	EIVING				RUS	SHING				
DATE	OPPONENT	P/S	NO.	YDS.	AVG.	LG	TD	NO.	YDS.	AVG.	LG	TD	W/L	SCORE
09/11	Browns					PF	RACTICE S	SQUAD					L	24-26
09/18	at Giants					PF	RACTICE S	SQUAD					L	16-19
2022 TO	TALS	0-0	0	0	0.0	0	0	0	0	0.0	0	0	0-2	