

WEEKLY MEDIA INFORMATION PACKET

GREEN BAY PACKERS VS. NEW ORLEANS SAINTS

WEEK 3 SUNDAY, SEPT. 24, 2023 12 P.M. CT LAMBEAU FIELD



Packers Communications • Lambeau Field Atrium • 1265 Lombardi Avenue • Green Bay, WI 54304 920/569-7500 • 920/569-7201 fax Jason Wahlers, Sarah Quick, Tom Fanning, Nathan LoCascio

VOL. XXV; NO. 7

GREEN BAY (1-1) VS. NEW ORLEANS (2-0) Sunday I Sept. 24 I 12 p.m. CDT Lambeau Field

PACKERS FACE SAINTS IN HOME OPENER

The Green Bay Packers welcome the New Orleans Saints to Lambeau Field for the first home game of the regular season.



- It is the first time since 2011 that Green Bay's home opener has come against the Saints.
- The Packers have won 17 of 27 regular-season matchups (.630) against the Saints.
- Green Bay is 10-3 (.769) at home against New Orleans with a point differential of plus-126 (9.7 ppg).
- Five of the last six games between the two teams at Lambeau Field have been decided by single digits.
- The Packers have scored 27-plus points in 11 home games against the Saints.
- It will be the seventh time the Packers have played at home against the Saints in September.
- This will be the third meeting between Green Bay and New Orleans over the last four seasons (2020, 2021) with each team winning one game.
- It is the first time since 2016 (1-1) and just the third time (1924, 0-2) in franchise history that the Packers' home opener has come in week 3.
- Since the Packers used to play some home games in Milwaukee, it will be the eighth time in franchise history that the Packers will play their first game in the Green Bay area in Week 3 or later (2016, 1982, 1979, 1978, 1975, 1966, 1965, 1924).
- Green Bay has started 1-1 for the third straight season and for the eighth time in the last 12 years. The Packers have recorded at least one win in their first two games for the 17th straight season.
- Under LaFleur, the Packers are 5-3 (.625) against NFC South teams.
- The five regular-season wins are tied for the third-most wins against the NFC South since 2019 by an out-ofdivision team (Los Angeles Rams and San Francisco 49ers are both 7-3).
- The Packers stay at home for a short week to host the Detroit Lions on a Thursday for the first time.

WITH THE CALL

FOX Sports, now in its 30th season as an NFL network television partner, will broadcast the game.

Play-by-play man Kenny Albert joins analyst Jonathan Vilma and sideline reporter Shannon Spake.

REGULAR-SEASON GAME 3

- The game is also available through NFL Sunday Ticket by YouTube.
- Sports USA Radio will be broadcasting to a national audience with Larry Kahn (play-by-play) and James White (analyst) on the call.
- All Packers games can be heard on the Packers Radio Network, which is made up of 51 stations in Wisconsin, Michigan, Minnesota, Illinois and North and South Dakota. 97.3 The Game - WRNW-Milwaukee begins its second season as the flagship station of the Packers Radio Network. For a map and full listing of radio affiliates, go to packers.com/video/radio-network. Wayne Larrivee (play-by-play) and two-time Packers Pro Bowler Larry McCarren (analyst) call the action. McCarren first joined the team's broadcasts in 1995 and enters his 29th season calling Packers games. After originally being paired together in 1999. McCarren and Larrivee enter their 25th season of broadcasts together. They surpassed Jim Irwin and Max McGee for the most regular-season and postseason games broadcast for the Packers with 313 at the 2018 season opener against Chicago.
- The broadcast is also available on Sirius Satellite Radio (Packers Radio Network feed is on SiriusXM 109 or 229 and on the SiriusXM App).

REGULAR SEASON			
Date	Opponent	Time (CT)	TV
Sun., Sept. 10	at Chicago Bears	W, 38-20	62,456
Sun., Sept. 17	at Atlanta Falcons	L, 24-25	69,251
Sun., Sept. 24	NEW ORLEANS SAINTS	12 p.m.	FOX
Thu., Sept. 28	DETROIT LIONS (Gold Pkg.)	7:15 p.m. Prim	e Video
Mon., Oct. 9	at Las Vegas Raiders	7:15 p.m.	ESPN
Sun., Oct. 15	BYE		
Sun., Oct. 22	at Denver Broncos	*3:25 p.m.	CBS
Sun., Oct. 29	MINNESOTA VIKINGS	*12 p.m.	FOX
Sun., Nov. 5	LOS ANGELES RAMS	*12 p.m.	FOX
Sun., Nov. 12	at Pittsburgh Steelers	*12 p.m.	CBS
Sun., Nov. 19	LOS ANGELES CHARGERS (Gold Pkg.)	*12 p.m.	FOX
Thu., Nov. 23	at Detroit Lions	11:30 a.m.	FOX
Sun., Dec. 3	KANSAS CITY CHIEFS	*7:20 p.m.	NBC
Mon., Dec. 11	at New York Giants	*7:15 p.m.	ABC
Sun., Dec. 17	TAMPA BAY BUCCANEERS	*12 p.m.	FOX
Sun., Dec. 24	at Carolina Panthers	*12 p.m.	FOX
Sun., Dec. 31	at Minnesota Vikings	*7:20 p.m.	NBC
Sat./Sun., Jan. 6/7	CHICAGO BEARS	TBD	TBD
*—Start time and broadcast may shift due to NFL flexible scheduling			

NFL POSTSEASON DATES

Jan. 13-14	AFC and NFC Wild Card Playoffs
Jan. 20-21	AFC and NFC Divisional Playoffs
Jan. 28	AFC and NFC Championship Games
Feb. 11	Super Bowl LVII, State Farm Stadium, Glendale, Ariz.



HEAD COACH MATT LAFLEUR

LAFLEUR LEADS THE PACK

Head Coach Matt LaFleur (la-flew-er) led the Packers to three straight NFC North titles, is the only coach in franchise history to post 10-plus wins in each of his first three seasons with the team and is the only coach in NFL history to win at least 12 games (13) in each of his first three seasons as an NFL head coach (Elias Sports Bureau).

Dating back to 2019, the Packers have the third-best regular-season record in the NFL and the best in the NFC:

	Regular-Season
Team	Record (Since 2019)
1. Kansas City	53-15 (.779)
2. Buffalo	48-19 (.716)
3. Green Bay	48-20 (.706)
4. Baltimore	45-23 (.662)
5. San Francisco	44-24 (.647)

Per Elias, LaFleur recorded the second-most wins in NFL history by a head coach in his first four seasons in the league:

Head Coach	Wins In First Four Seasons
1. George Seifert	52 (1989-92)
2. Matt LaFleur	47 (2019-22)

- LaFleur has guided the Packers to a 27-6 record at home (.818) in the regular season, the top home mark in the NFL since 2019.
- LaFleur (23-2) tied Guy Chamberlin (23-1-1) for the most wins in NFL history by a head coach in his first 25 regular-season home games (Elias).
- 2019-21 was the first time Green Bay won seven-plus games in three straight seasons at Lambeau Field since doing it in three straight years from 2010-12.
- Green Bay is 15-0 in the month of December under LaFleur, marking the longest winning streak by a head coach at the start of his career in the month of December (Elias).
- The Packers are 18-2 during the regular season in December/January under LaFleur, a .900 winning percntage that ranks **No. 1 in the NFL since 2019** (Kansas City is No. 2 at 19-3, .864).
- City is No. 2 at 19-3, .864).
 From Week 14 of 2019 to Week 17 of 2022, Green Bay won 10 straight at Lambeau Field in December/ January, the longest home winning streak in those months by the Packers since 2008-13 (13 games).
- The Packers are 22-12 in one-score games under LaFleur, a .647 winning percentage that ranks No. 3 in the NFL since 2019 (Kansas City is No. 1 at 26-12, .684; Pittsburgh is No. 2 at 29-14, .670).
- ItaFleur (39-10, 2012) (30, 570).
 LaFleur (39-10, 796, 2019-21) passed Seifert (38-10, 791, 1989-91) for the most wins by an NFL head coach in his first three seasons in the league (per Elias).
- LaFleur's 39 wins from 2019-21 tied for the second most by a coach over any three-season span in league history behind Mike Ditka's 40 wins with Chicago from 1985-87 and Andy Reid's 40 with Kansas City from 2020-22 (Elias).
- LaFleur is the only head coach in NFL history to post 13-plus wins in three straight seasons (Elias).
- LaFleur tied Seifert for the third fastest to 40 wins by a head coach in NFL history (51 games) behind only Paul Brown (47) and Chuck Knox (50).
- LaFleur (33) tied for the second-most wins by a head coach in his first 40 regular-season games (Chamberlin, 34; Brown, 33).
- LaFleur reached 30 wins in his first 37 games as a head coach, tied for the third fastest in NFL history (Brown, 37) to reach the 30-win mark (Elias), trailing Seifert (36) and Chamberlin (35).
- LaFleur led Green Bay to a 20-5 record in his first 25 regular-season games, which tied for No. 4 in NFL history for the most wins by a head coach in his first 25 regular-season games (Elias).
- According to Elias, LaFleur was the sixth head coach since 1970 to lead his team to the conference champi-

onship game in both of his first two seasons as a head coach (2019-20), joining Jim Harbaugh (2011-12), Rex Ryan (2009-10), Barry Switzer (1994-95), Seifert (1989-90) and Don McCafferty (1970-71). LaFleur became just the second NFL head coach since

OPE SHE

- Lafleur became just the second NFL head coach since the league went to a divisional format in 1967 to win 13-plus games and a division title in both of his first two seasons (2019-20), joining Seifert (1989-90).
- LaFleur (26) posted the second-most wins in NFL history by a coach in his first two seasons (2019-20) behind only Seifert (28 in 1989-90).
- LaFleur guided the Packers to 26 wins in 2019-20 after the Packers won 13 games in 2017-18. That was the biggest two-season win improvement by a head coach in franchise history from the two seasons prior to him taking over, eclipsing the previous mark held by Vince Lombardi (15 victories in 1959-60 after the Packers won four games in 1957-58).
- LaFleur led the biggest one-year win improvement in franchise history in 2019:

Seasons	Win Improvement +7
1. 2018 (6) to 2019 (13) 2t. 1928 (6) to 1929 (12)	+7
2t. 1958 (1) to 1959 (7)	+6
2t. 1971 (4) to 1972 (10)	+6
2t. 1988 (4) to 1989 (10)	+6

 LaFleur is 19-6 (.760) against the NFC North, giving him the best record in the NFC North/Central (min. 10 games) according to Elias:

<u>Coach</u>	NFC North/Central Record
1. Matt LaFleur	19-6 (.760)
Mike Ditka	58-25 (.699)
Bud Grant	80-36-3 (.688)
4. Mike McCarthy	51-23-2 (.684)
5. Jim Caldwell	16-8 (.667)

- The Packers' .760 winning percentage in division games ranks No. 2 in the NFL since 2019 (Kansas City, 21-3, .875).
- Green Bay is 10-2 (.833) in division games at home, No. 2 in the NFL since 2019 (Dallas, 11-1, .917).
 LaFleur's winning percentage of .917 (11-1) against
- LaFleur's winning percentage of .917 (11-1) against division opponents in 2019-20 tied for the second best by a coach in his first two seasons as head coach, dating back to 1970 (Mike Tomlin, 11-1, .917 in 2007-08 / Mariucci, 15-1, .938 in 1997-98).
- Among head coaches who began their career since 1970, LaFleur was the first one to win his first seven road divisional games (Elias).
- LaFleur is the only coach in NFL history (Elias) to win his first nine games against the Bears (Dennis Green won his first six for Minnesota in 1992-94).
- Under LaFleur, Green Bay is 43-7 when forcing at least one turnover, an .860 winning percentage that ranks No. 1 in the NFL since 2019 (TruMedia):

	Record When Forcing At Least
Team	One Turnover (Since 2019)
1. Green Bay	43-7 (.860)
Kansas City	44-9 (.830)
3. Buffalo	41-13 (.759)
4. San Francisco	39-13 (.750)
5. Baltimore	40-15 (.727)

- The Packers posted at least one takeaway in 10 consecutive games last season (Weeks 7-13, 15-17), the longest single-season streak by Green Bay since 2015 (10).
- Under LaFleur, Green Bay is 19-0 when finishing with a turnover margin of plus-2 or better.



Two years after he co-founded the Packers with Curly Lambeau, George Calhoun began writing a piece called The Dope Sheet, which served as the official press release from 1921-24.

HE DUPE SHEET

HOME SWEET HOME

Green Bay has a long tradition of playing well at Lambeau Field, and it has continued under Head Coach Matt LaFleur.

- ▶ The Packers have won 10 consecutive home openers (2013-22), the longest current streak in the NFL.
- Since 2019, the Packers have the best record in the NFL at home:

Team Record	At Home (Since 2019)	Pct.
1. Green Bay	27-6	.818
2t. Buffalo	25-9	.735
2t. Kansas City	25-9	.735
4t. Baltimore	23-11	.676
4t. Dallas	23-11	.676
6. Pittsburgh	23-11-1	.671

- Under LaFleur, Green Bay is 20-4 (.833) against NFC teams at home during the regular season. The 20 wins are the most in the NFL since 2019.
- The Packers have won 20 of the last 23 games it has played against an AFC team at Lambeau Field (2011-21).
- Green Bay has 253 victories at Lambeau Field during the regular season, the most home wins by any franchise at one stadium in NFL history.
- Green Bay was the only NFL team to be undefeated at home in 2021 (8-0). The Packers finished with an 8-0 regular-season record at Lambeau Field for the sixth time (1996-97, 2002, 2011, 2014).
- The Packers won seven-plus home games in three straight seasons (2019-21), tied for the second-longest streak in team history (2010-12) behind only a five-season stretch from 1994-98. They were the first NFL team to do it since the 2013-15 Patriots.
- Green Bay finished the 2021 regular season No. 3 in the NFL in points-per-game differential at home (plus-13.9), No. 5 in the league in points per game scored at home (30.6) and No. 2 in the NFL in points per game allowed at home (16.8).
- Green Bay ranks in the top five in the NFL in points per game scored, points per game allowed and point differential at home in the regular season since 2019:

Team	Points Per Game Scored At Home (Since 2019)
1. Dallas	31.94
2. Green Bay	27.82
Buffalo	27.26
4. Tampa Bay	26.91
5. San Francisco	26.48

	Points Per Game Allowed
Team	At Home (Since 2019)
1. Buffalo	18.5
New England	18.7
Pittsburgh	18.8
4. Baltimore	19.2
5. Green Bay	19.3
Po	ints Differential Per Game

	Points Differential Per Game
<u>Team</u>	At Home (Since 2019)
 Buffalo 	plus-8.79
2. Dallas	plus-8.50
3. Green Bay	plus-8.48
4. Baltimore	plus-6.59
5. Kansas City	plus-6.26

Green Bay has finished with a record of .500 or better at home for 16 straight regular seasons (2007-22):

Season	Home Record
2022	5-4
2021	8-0
2020	7-1
2019	7-1
2018	5-2-1
2017	4-4
2016	6-2
2015	5-3
2014	8-0
2013	4-3-1
2012	7-1
2011	8-0
2010	7-1
2009	6-2
2008	4-4
2007	7-1

Since 2007, Green Bay (98-29-2, .767) ranks No. 2 in the NFL at home during the regular season (New England, 103-28-0, .786).

Team	Record At Home (Since 2007)
1. New England	103-28-0 (.786)
2. Green Bay	98-29-2 (.767)
Pittsburgh	93-37-1 (.714)
4. Baltimore	92-38-0 (.708)
5. Minnesota	86-44-0 (.662)

- RB Aaron Jones has played in 43 home games in his career and has scored 35 touchdowns (26 rushing and nine receiving), including a four-TD game in Week 2 of 2021 to tie the single-game Lambeau Field record (last by Panthers RB DeAngelo Williams in 2008).
- Jones ranks No. 4 in the league in total TDs and is tied for No. 5 in the NFL in rushing TDs at home since 2017:

Player At 1. Alvin Kamara, NO 2t. Austin Ekeler, LAC 2t. Austin Ekeler, LAC 2t. Christian McCaffrey, CA 4. Aaron Jones, GB 3t. Christian McCaffrey, CA	35
5. Ezekiel Elliott, DAL/NE	34
Ru	shing Touchdowns
	Home (Since 2017)
<u>Player</u> <u>At</u>	Home (Since 2017)
Player <u>At</u> 1. Derrick Henry, TEN	Home (Since 2017) 31
Player At 1. Derrick Henry, TEN 2. James Conner, PIT/ARI	Home (Since 2017) 31 29
Player At 1. Derrick Henry, TEN 2. James Conner, PIT/ARI 3t. Ezekiel Elliott, DAL/NE	Home (Since 2017) 31 29 28
Player At 1. Derrick Henry, TEN 2. James Conner, PIT/ARI 3t. Ezekiel Elliott, DAL/NE 3t. Joe Mixon, CIN	Home (Since 2017) 31 29 28 28 28

Jones' 35 TDs from 2017-22 were the most by a Packer (since 1933) at home in his first six seasons of his NFL career (Stathead.com):

	Overall TDs At Home
Packer	In First Six Seasons
1. Aaron Jones, 2017-22	35
2. Jim Taylor, 1958-63	32
3t. Antonio Freeman, 19	995-2000 31
3t. Ahman Green, 2000	-03 31
5. Sterling Sharpe, 1988	-93 27

THE FIRST MONTH

Green Bay has been one of the most successful teams in the league early in the season.

From 2008-22, the Packers finished the month of September with a record at or above .500 in 13 of 14 seasons, including each of the last eight (2015-22):

Season	September Record	Winning Pct.
2023	1-1	.500
2022	2-1	.667
2021	2-1	.667
2020	3-0	1.000
2019	3-1	.750
2018	2-1-1	.625
2017	3-1	.750
2016	2-1	.667
2015	3-0	1.000
2014	2-2	.500
2013	1-2	.333
2012	2-2	.500
2011	3-0	1.000
2010	2-1	.667
2009	2-1	.667
2008	2-2	.500

Dating back to 2019, Green Bay is tied for No. 1 in the NFL in September winning percentage:

Se		
Season Record	d (Since 2019)	Winning Pct.
1t. Green Bay	11-4	.733
1t. Buffalo	11-4	.733
1t. Kansas City	11-4	.733
1t. L.A. Rams	11-4	.733
5. San Francisco	10-4	.714

Over the past 10 years (2014-23), the Packers have the best opening-month record in the NFL:

Team	September Record (Since 2014)	
1. Green Bay	23-9-1 (.712)	
2. Kansas City	22-9-0 (.710)	
3. L.A. Rams	21-10-0 (.677)	
4t. Baltimore	21-11-0 (.656)	
4t. Dallas	21-11-0 (.656)	

Green Bay is tied for No. 2 in the NFL in turnover margin in the month of September since 2019:

Team	Turnover Margin (Since 2019)
1. Tampa Bay	plus-12
2t. Green Bay	plus-9
2t. Pittsburgh	plus-9
2t. Seattle	plus-9
5. Baltimore	plus-8

NOTES AFTER WEEK 2

- The Packers are tied for No. 4 in the NFL this season with a plus-three turnover margin.
- Green Bay is one of only five teams in the NFL with no giveaways this season.
- The Packers are tied for No. 5 in the NFL with a point differential of plus-17 this season.
- Green Bay ranks No. 2 in the NFL in points per game this season:

Team	Points Per Game (2023)
1. Dallas	35.0
2. Green Bay	31.0
3t. Miami	30.0
3t. San Francisco	30.0
5. Philadelphia	29.5

- Green Bay also ranks in the top 10 in the following offensive categories this season:
 - Red-Zone Scoring (TD Eff.): 83.3 t-No. 1 Goal-To-Go Pct.: 100.0 - t-No. 1 TDs of 20-plus yards: 2 - t-No.1 TDs of 10-plus yards: 3 - t-No. 3 Third-Down Pct.: 48.0 - No. 5 Passing Yards Per Play: 7.25 - No. 6 Sacks Allowed: 2 - t-No. 7 Sacks/Pass Attempt: 3.85 pct. - No. 7
- Green Bay rookies have been responsible for 14 TD receptions in 2022-23, the most in the NFL over that span (Washington is No. 2 with eight and four teams have six).
- QB Jordan Love, in his third career start, recorded three touchdown passes with no interceptions for a 113.5 rating in Week 2. Love, who posted three TD passes and no interceptions in his second career start in Week 1, is the fourth player ever with at least three TD passes and no interceptions in two of his first three career starts, joining Case Keenum (2013), Patrick Mahomes (2017-18) and Kurt Warner (1999).
- Love joined QB Brett Favre (1996) as the only Packers to register three-plus passing TDs and zero interceptions in both of the first two games of a season.
- Love ranks in the top 10 in the NFL in passer rating (118.8, No. 1), passing TDs (six, t-No. 1), TD percentage (11.5, No. 1), interceptions (zero, t-No. 1), 25-plus yard passes (five, t-No. 4) and yards per attempt (7.62, No. 8).
- On third/fourth down this season, Love has completed 9 of 16 passes for 158 yards with two TDs, no INTs and a 129.7 passer rating, the fourth-highest passer rating in the league this season (TruMedia). In Week 1, Love was the first Packers QB with a perfect passer rating (158.3) on third/fourth down since QB Aaron Rodgers at Minnesota on Oct. 27, 2013 (12 of 12, 187 yards, two TDs, no INTs).
- Dating back to the merger, WR Jayden Reed is the second Packer to have multiple receiving TDs in a game (Week 2) in his first two games as a pro (WR James Lofton, Sept. 10, 1978).
- Reed (two) joins Lofton (three in 1978) and Billy Howton (two in 1952) as the only Green Bay rookies with multiple TD catches through the first two games.
- Reed registered a 30-yard reception in addition to the 35-yard punt return in Week 1, becoming just the third NFL player since 2000 (Eagles WR DeSean Jackson, 2008; Seahawks WR Golden Tate, 2010) to record a reception of 30-plus yards and a punt return of 35-plus yards in their NFL debut.
- CB Rasul Douglas recorded the first fumble recovery of his career in Week 1 and came away with an interception in Week 2, his 10th as a Packer. He is one of only three NFL players with 10-plus interceptions since 2021 (CB Trevon Diggs, 14 and Justin Simmons, 11).
- Douglas leads the Packers and is tied for No. 3 in the NFL with three passes defensed this season.
- LBs De'Vondre Campbell and Quay Walker are both tied for the team lead and for No. 10 in the NFL with 21 tackles on the season.
- Walker posted a career-high 17 tackles (eight solo) in Week 2 at Atlanta. Campbell registered 14 tackles (seven solo) against the Falcons, tying for the third most in a single game in his career.
- Dating back to last season, the Packers had allowed 20 points or less in six consecutive games (Weeks 13, 15-18 of 2022, Week 1 of 2023), their longest streak since 2010 (six straight).

HE DOPE SHE

THE DOPE ON THIS WEEK'S **PPONENT**:



Packers vs. New Orleans: All-time, regular season: 17-10 All-time, postseason: 0-0 All-time, at home: 10-3 (4-2 at Lambeau) Streaks: New Orleans has won three of the last four meetings. Last meeting, regular season: Sept. 12, 2021, TIAA Bank Field, Saints won, 38-3

COACHES CAPSULES

Matt LaFleur: 48-20-0, .706; (2-3 postseason); 5th NFL season

Dennis Allen: 17-38-0, .309; (0-0 postseason); 5th NFL season

Head to Head: LaFleur 0-0 vs. Allen

vs. Opponent: LaFleur 1-1 vs. Saints; Allen 0-0 vs. Packers

MATT LaFLEUR...In his fifth season as the Packers' 15th head coach

- Enters his 15th season in the NFL, having previously served as an offensive coordinator for two seasons (Los Angeles Rams, 2017; Tennessee Titans, 2018), a quarterbacks coach for six seasons (Washington Redskins, 2010-13; Atlanta Falcons, 2015-16), and an offensive assistant for two seasons (Houston Texans, 2008-09)
- In his first four seasons leading the Packers, has authored one of the greatest starts to a head-coaching career in NFL history. Per the Elias Sports Bureau, his 47 wins are the second most in league history by a 47 Wills alle the second most in league instant of a head coach in his first four seasons in the NFL, trailing only George Seifert (52 in 1989-92). Green Bay's 47-19 regular-season record since 2019 ranks No. 3 in the NFL and No. 1 in the NFC.
- Became the first coach in NFL history to post 13-plus wins in three straight seasons and his 39 wins from 2019-21 passed Seifert (38) for the most wins by an NFL head coach in his first three seasons in the league (Elias). His 39 wins are also tied for the second most by a coach over any three-season span in league history, trailing only Andy Reid's 40 wins with the Kansas City Chiefs from 2020-22 and Mike Ditka's 40 wins with the
- Guided the Packers to a 27-6 record (.818) in the regular season from 2019-22 at Lambeau Field, the top home mark in the NFL since 2019. His .750 win percentage (18-6 record) against NFC North opponents in his first four seasons also ranks as the best in the history of the NFC North/Central (min. 10 games).
- In his first season leading the Packers in 2019, became the first coach in club history to lead the team to the playoffs in his debut season. Also led the largest oneyear win improvement in team history (plus-seven wins).

DENNIS ALLEN...In his second season as the Saints' 17th head coach

- Enters his 14th season overall with the Saints, having served as an assistant defensive line coach (2006-07), secondary coach (2008-10), senior defensive assistant (2015) and defensive coordinator (2015-2021) prior to being named head coach.
- As defensive coordinator, helped the Saints record five consecutive winning seasons and capture four straight division titles (2017-20).
- In his first season as head coach, the Saints rallied to win three of their last four games, finished in the top 10 in five major defensive categories and improved at least nine spots from the previous year in both total offense and passing offense
- Also spent time with the Atlanta Falcons (2002-05), Denver Broncos (2011) and Oakland Raiders (head coach, 2012-14).

THE PACKERS-SAINTS SERIES

- The series began on November 17, 1968, when former Vince Lombardi assistants Phil Bengston (Packers) and Tom Fears (Saints) faced off in Milwaukee. The Packers defeated the Saints, 29-7, in what was the Saints' second season as a franchise.
- Green Bay has played three home openers against New Orleans, going 3-0. The Packers won back-to-back

home openers against the Saints in 1978-79, both in Milwaukee, and defeated them again in 2011 in Green Bay.

The last meeting between these squads, originally scheduled for the Superdome, was moved to TIAA Bank Field in Jacksonville, Fla., while the New Orleans area continued to clean up wreckage left by Hurricane Ida.

NOTABLE CONNECTIONS

Packers players from Louisiana: WR Dontayvion Wicks (Plaquemine) and OL Zach Tom (Baton Rouge)...Packers P Daniel Whelan entered the league as an undrafted free agent with the Saints in May 2022...Packers LB Eric Wilson was with New Orleans in 2022 and was signed by Green Was with New Orleans in 2022 and was signed by Green Bay off of the Saints' practice squad in October 2022... Packers quarterbacks coach Tom Clements spent three seasons (1997-99) with the Saints as their quarterbacks coach...Packers defensive line/running game coordinator Jerry Montgomery spent 2002 training camp with the Saints...Packers general manager Brian Gutekunst started his NFL career as a training camp coaching intern with the Saints in 1995...Packers executive V.P./director of football operations Russ Ball spent six seasons (2002-07) with the Saints, his final two seasons as V.P. of football administration, prior to joining the Packers in 2008... administration, prior to joining the Packers in 2008... Saints LB Zack Baun is from Brown Deer, Wis., and played college football at the University of Wisconsin-Madison (2015-19)...Saints T Ryan Ramczyk is from Stevens Point, Wis., and played two seasons at University of Wisconsin Stevens Point (2013-14) and one season at Wisconsin (2016)...Saints RB Jamaal Williams was drafted by Green Bay in the fourth round (No. 134 overall) of the 2017 NFL draft and went on to play four seasons with the Packers draft and went on to play four seasons with the Packers (2017-20)...Saints TE Jimmy Graham played two seasons in Green Bay (2018-19)...Sáints QB Taysóm Hill began his NFL career as an undrafted free agent with Green Bay... Saints CB Isaac Yiadom spent the 2021 season with the Packers, appearing in 16 games with one start...Saints offensive assistant Jahri Evans played in 14 games on the offensive line for the Packers in 2017...Packers tight ends coach John Dunn was an offensive graduate assistant/ intern at LSU from 2008-10...Packers strength and con-ditioning assistant Grant Thorne played two seasons of college football at Nicholls State (2006-07)...Packers assistant head coach/special teams coordinator Rich Bisaccia and assistant special teams coach Byron Storer held the same positions for the Raiders, with Bisaccia also serving as interim head coach (2021), when Packers special teams quality control coach Kyle Wilber, CB Keisean Nixon, S Dallin Leavitt, Saints QB Derek Carr and TE Foster Moreau all played for the team (2019-21)...Packers defensive coordinator Joe Barry and Bisaccia were on the coach-ing_staff with Saints defensive coordinator Joe Woods in Tampa Bay (2004-05)...Packers pass rush specialist Jason Rebrovich was on Saints offensive line coach Doug Marrone's staff with Syracuse (2011-12), the Buffalo Bills (2013-14) and Jacksonville Jaguars (16-20)...Packers wide receivers/passing game coordinator Jason Vrable was on Marrone's staff at Syracuse (2009-10) and the Bills Greg Williams was the defensive backs coach for the Broncos during the 2018 season when Yiadom played Broncos during the 2018 season when Yiadom piayed for Denver...Packers G/T Elgton Jenkins and Saints DB J.T. Gray played together at Clarksdale (Miss.) High School before both attending Mississippi State...Former college teammates include: Packers C/G Josh Myers, Saints WR Chris Olave and LB Pete Werner (Ohio State); Packers OL Zach Tom and Saints WR A.T. Perry (Wake Forest); Packers DB Dacher Cac Chen Durung et Gaint C/C Caree Puis LB Rashan Gary, G Jon Runyan and Saints C/G Cesar Ruiz (Michigan); Packers WR Romeo Doubs and Saints LB Nephi Sewell (Nevada); Packers G/T Elgton Jenkins, LB Preston Smith and Saints DB J.T. Gray (Mississippi State); Packers RB AJ Dillon, LB Isaiah McDuffie and Saints CB Isaac Yiadom (Boston College).

LAST MEETING. REGULAR SEASON

- Sept. 12, 2021, TIAA Bank Field, Saints won, 38-3
 Packers QB Jordan Love made his NFL debut in the fourth guarter and completed 5 of 7 passes for 68 yards.
- Packers K Mason Crosby connected on a 39-yard field goal as time expired in the second quarter
- Saints QB Jameis Winston connected on 14 of 20 passes for 148 yards and five touchdowns.
- Saints TE Juwan Johnson had three catches for 21 yards and two touchdowns. RB Alvin Kamara, WR Deonte Harris and WR Chris Hogan each had a TD reception.

A LOOK AT THE SCHEDULE

DOPE SHE

The Green Bay Packers' 2023 NFL schedule will feature 17 regular-season games and three preseason games. It is highlighted by five prime-time contests (subject to flexible scheduling) on the original schedule for the 10th straight year (2014-23).

- With the three-game preseason schedule implemented for the 2021 season, the Packers will alternate between hosting one and two preseason games each year. This year, Green Bay opened at the Cincinnati Bengals before returning home to face the New England Patriots and then the Seattle Seahawks. Both home games had a charitable aspect to them, with the first contest designated as the Play Football Game and the second game as the Packers Give Back Game.
- The Packers opened the regular season at the Chicago Bears, marking the fifth straight year and the ninth time in the last 11 seasons that Green Bay has started the season on the road. Green Bay is the only team in the NFL to open the season on the road each of the last five years (2019-23). It was also the fourth time in the last five years that the Packers have opened the season on the road against a division opponent.
- Week 2 saw Green Bay travel to take on the Atlanta Falcons, marking the first time since 2016 that the Packers opened the season with back-to-back road contests.
- Green Bay will have its home opener at Lambeau Field in Week 3 against the New Orleans Saints.
- The Packers stay at home for a short week to host the Detroit Lions on a Thursday for the first time.
- Week 5 has the Packers visiting Las Vegas for the first time to play the Raiders on Monday Night Football. It marks the 31st straight season (1993-2023) that Green Bay will play on MNF.
- The Packers will be on the bye in Week 6, marking the first Week 6 bye for Green Bay since 2006.
- After the bye week, the Packers travel back out west to face the Denver Broncos. It is the first time since 2011 that Green Bay will play road games on each side of the bye week.
- In Week 8, the Packers will host Minnesota in the first of four scheduled noon (CT) games in a row, with three of them at home.
- In Week 9, Lambeau Field will welcome the Los Angeles Rams, marking the first time the Rams have played in Green Bay in three consecutive seasons.
- After a trip to play the Pittsburgh Steelers in Week 10, the Packers return home to take on the Los Angeles Chargers in Week 11. Including Super Bowl XLV, six of the last eight games between the Packers and Steelers have been decided by seven points or less. Green Bay holds a 10-2 (.833) record against the Chargers, including a 4-1 mark at home
- Week 12 will be another short week for the Packers as they will play at the Lions on Thanksgiving. It is the first time Green Bay has played on the holiday since they hosted the Bears in 2015 and the first time at Detroit since 2013. According to the Elias Sports Bureau, the two Thursday games against Detroit mark just the

second time that two teams have squared off multiple times on a Thursday in the same season (1926 Chicago Bears/Chicago Cardinals).

- The month of December starts with the first of three prime-time matchups for Green Bay, which would be the most played by the Packers in a single season in the month of December. After the Packers host the Kansas City Chiefs on Sunday night in Week 13, they will travel to take on the New York Giants on MNF in Week 14. It is just the second time (2019) that Green Bay has multiple Thursday games and multiple Monday games.
- In Week 15, the Packers return to Lambeau to play Tampa Bay in what is the second-latest visit by the Buccaneers (Week 17 in 2000).
- After two straight seasons of playing on Christmas, Green Bay visits the Carolina Panthers in Week 16 on Christmas Eve. Each of the last four games and six of the last seven games between the two have been decided by eight points or less.
- For the third straight season and the fourth time in the last five, the Packers will finish the regular season with back-to-back NFC North contests. They will travel a state over to take on the Vikings in a prime-time matchup on New Year's Eve in Week 17 and then return home to face the Bears in the season finale on either Jan. 6 or 7.

A CLOSER LOOK AT THE 2023 OPPONENTS:

		Last Overall	Last Lambeau Field
Home Games	'22 Record	Meeting/Result	Meeting/Result
Saints	7-10	9/12/21, L, 38-3	10/22/17, L, 26-17
Lions	9-8	1/8/23, L, 20-16	1/8/23, L, 20-16
Vikings	13-4	1/1/23, W, 41-17	1/1/23, W, 41-17
Rams	5-12	12/19/22, W, 24-12	12/19/22, W, 24-12
Chargers	10-7	11/3/19, L, 26-11	10/18/15, W, 27-20
Chiefs	14-3	11/7/21, L, 13-7	9/28/15, W, 38-28
Buccaneers	8-9	9/25/22, W, 14-12	*1/24/21, L, 31-26
Bears	3-14	12/4/22, W, 28-19	9/18/22, W, 27-10
Totals	69-67	(.507)	

Last Overall Road Games '22 Record Meeting/Result Bears 3-14 12/4/22, W, 28-19 10/5/20. W. 30-16 Falcons 7-10 Raiders 6-11 10/20/19, W, 42-24 Broncos 5-12 9/22/19. W. 27-16 Steelers 9-8 10/3/21, W, 27-17 Lions 9-8 1/8/23, L, 20-16 Giants 9-7 10/9/22, L, 27-22 Panthers 7-10 12/19/20, W, 24-16 Vikings 1/1/23. W. 41-17 13-4 Totals 68-84 (.447)137-151 (.476) Overall + - NFC Wild Card Playoff ^ – NFC Divisional Playoff

Last Meeting at Site/Result

12/4/22, W, 28-19 9/17/17, L, 34-23 12/20/15, W, 30-20 11/1/15, L, 29-10 11/26/17, L, 31-28 11/6/22, L, 15-9 12/1/19, W, 31-13 12/17/17, L, 31-24 9/11/22, L, 23-7

* - NFC Championship

THE DOPE SHEET

CONSECUTIVE-SELLOUT STREAK

Due to health-and-safety concerns, the Packers made the decision to first not have fans at home games and then to sell a limited number tickets to a few home games in 2020 due to the pandemic, which put a pause to the franchise's sellout streak. The Packers were happy to welcome back full crowds for the 2021 season and after Week 18 against the Detroit Lions in 2022, the sellout streak moved to 365 regular-season games at Lambeau Field (not including replacement games).

- The league's longest-tenured stadium, Lambeau Field is hosting its 66th season of football in 2022. For the victory over Seattle in the Divisional round of the 2019 playoffs, 78,998 Packers fans filled Lambeau Field for the second-highest paid attendance in stadium history (79,704 in the Divisional round of the 2014 playoffs versus Dallas).
- Across American professional sports, only Boston's Fenway Park (1912) and Chicago's Wrigley Field (1914) have longer tenures.

BREAKING DOWN THE ROSTER

The Packers have a 53-man roster that is composed of 25 offensive players, 25 defensive players and three specialists.

- Of the 53 players on Green Bay's roster, 40 of them (75.5 percent) were draft picks, including 35 selected by the Packers (66.0 percent).
- Green Bay has eight players that were drafted in the first round and all were selected by the Packers.
- Green Bay has 13 players on the roster that began their careers as undrafted free agents, including five who originally signed with Green Bay.
- 41.5 percent of the players (22 of 53) on Green Bay's roster entered the league as a sixth-round or seventhround pick or as an undrafted player.
- Of the 53 players on the roster, 48 of them (90.6 percent) are 28 years old or younger (as of Sept. 24) and 24 players (45.3 percent) are 24 years old or younger.

PRONUNCIATION GUIDE

PLAYERS

Jaire Alexander	ji-air
David Bakhtiari	bock-tee-R-ee
Corey Ballentine	BAL-en-tine
Keshawn Banks	KEY-shawn
De'Vondre Campbell	duh-VONN-dray
Anders Carlson	ON-ders
Josiah Deguara	duh-gwa-ruh
Romeo Doubs	DOBBS
Rasul Douglas	rah-sool
Kingsley Enagbare	ee-nag-BAR-ee
Innis Gaines	IN-iss
Broughton Hatcher	BRAW-ton
Elgton Jenkins	EL-ton
Dallin Leavitt	DAL-in LEV-it
Alex McGough	ma-goo
Tarvarius Moore	tuh-VAIR-ee-us
Yosh Nijman	. (rhymes with Josh) NY-man
Keisean Nixon	KEY-shawn
Kenneth Odumegwu	oh-doo-MAY-goo
Matt Orzech	

- Of the 53 players on the roster, 42 of them (79.2 percent) played collegiately in the "Power Five" conferences (ACC, Big 10, Big 12, Pac-12 and SEC).
- The conference most represented on the roster is the SEC with 15 players while the Big Ten ranks No. 2 with 11 players.

GREEN BAY'S ROSTER		
BY AGE (as of Sept. 24) 21-24 25-28 29-32 33-plus	24 players 24 players 5 players 0 players	
BY EXPERIENCE R-1 2-3 4-5 6-9 10-plus	17 players 14 players 13 players 8 players 1 players	
BY DRAFT ROUND 1st 2nd/3rd 4th/5th 6th/7th Undrafted	8 players 11 players 12 players 9 players 13 players	
BY COLLEGIATE CONFERENCE SEC Big Ten ACC Big 12 Pac-12 Mountain West NCAA Division I FCS NCAA Division II/III Conference USA MAC American Independents Sun Belt *players credited with last college they playe	15 players 11 players 6 players 6 players 3 players 3 players 3 players 1 players 1 players 0 players 0 players 0 players 0 players	

COACHES/FRONT OFFICE

Rich Bisaccia	.bis-SOTCH-ee-uh
Tom Clements	KLEMM-ints
Wendel Davis	WEN-del
Ryan Downard	DOWN-erd
Ramsen Golpashin	GOAL-passion
Rob Grosso	GROW-so
Matt LaFleur	la-flew-er
Mark Lovat	luh-VOTT
Ryan Mahaffey	muh-HAFF-ee
Kirk Olivadotti	ah-luh-vuh-DOT-ee
Jason Rebrovich	reb-row-vitch
Adam Stenavich	STEN-uh-vitch

BRIAN GUTEKUNST INTERVIEWS

 One-on-one interviews with Gutekunst should be arranged through Jason Wahlers (920-569-7210).

MATT LaFLEUR PRESS CONFERENCES

- During the regular season, LaFleur generally will be available in-person to media in the media auditorium on Monday, Wednesday, Thursday, Friday and after games.
- ▶ One-on-one interviews with LaFleur should be arranged through Jason Wahlers (920-569-7210).

PLAYER INTERVIEWS

HE DOPE SH

- During the regular season, players on the active roster will be availble in-person to media in the locker room generally on Monday, Wednesday, Thursday, Friday and following games.
- All interviews with players on the practice squad or injured reserve need to be requested and approved through the communications department.
- At the conclusion of all games, players will be made available following the NFL's standard "cooling-off" period.
- Any requests to interview players other than on the aforementioned days should be directed to a member of the Packers' communications department.

ASSISTANT COACH AVAILABILITY

- Coordinators Adam Stenavich (offense), Joe Barry (defense) and Rich Bisaccia (special teams) – will continue to serve as primary spokesmen in their respective areas.
- During the regular season, coordinators will be available in-person to a limited number of media in the media auditorium once a week. Offensive and defensive position coaches generally will be available inperson. Specific availability will be included in our weekly advisory.
- Following games, LaFleur will be the only coach available to the media.
- Position coaches are available for questions on specific players and their position group only. Broader interview topics need to be directed to the respective coordinators.
- No assistant coach should be contacted directly by telephone (at his desk, home or on his cell phone), or by email. All interviews must be arranged through the communications department.
- Sarah Quick (920-569-7213) serves as the primary contact for assistant coaches. In her absence, feel free to contact another member of the communications staff.

PRACTICE ACCESS, PHOTOGRAPHY AND SOCIAL-MEDIA GUIDELINES

- During the regular season, practices will be open to local media who regularly cover the team for designated periods during the beginning of each session. Also as in prior years, photo/video opportunities will be limited to the beginning portions of practice.
- The team reserves the right to limit photography/ video to certain periods for competitive reasons. This restriction applies to both training-camp and regularseason practices.
- During practice periods in which B-roll and still photography are NOT permitted, the media may not utilize camera phones, either. The communications staff will alert the media of the permissible "shooting" periods before and during each practice.
- Video of practice or press conferences by an individual

or media outlet can be posted on social-media sites in compliance with the NFL online-content policy.

- No live-streaming or live broadcast of practice or press conferences or open locker room is permitted by an individual or media outlet at any time on any platform.
- NO entries about specific schemes, personnel groupings or anything that might be related in any way to game planning. If you have ANY questions about this, please ask a member of the Packers' communications staff before posting.
- NO entries regarding "football communications," including specific exchanges between coaches and players that might be overheard. Acknowledgement that the conversation occurred is acceptable, but we ask that the details of the conversation be withheld.
- NO detailed speculation as to the potential nature or severity of an injury. Once again, acknowledging that an injury occurred and providing general details (i.e., "right leg ..." or "left wrist ...") is permitted, but anything beyond that would be purely speculative and possibly inaccurate.
- Media are NOT permitted to photograph or shoot b-roll of injured players rehabbing on the practice field.
- Photographers (video and still) are asked to avoid filming, photographing, printing and/or airing any shots of any injury situation, while the injury occurs, while trainers attend to/treat the injured player, and while the player is leaving the field, either on his own or with aid. This includes minor injuries.
- Tripods are not allowed to be used while filming from the sideline.

NFL ONLINE-CONTENT POLICY

Accredited Organizations may supplement its traditional media distribution platform (e.g., newspaper, television, radio) with other new media distribution platforms that it controls (e.g., websites, official social media accounts, applications, podcasts), provided that, with respect to such new media distribution platforms: (i) any use of film or video or digital still images is limited to a reasonable amount or number (as applicable), and used only to illustrate or support news and editorial coverage of the Game or Event (as opposed to use in connection with or on commercial products (e.g., apparel, posters, commemorative programs, or other types of souvenir or other merchandise, or sponsored content) purposes; (ii) any use of film or video or digital still images is not used to create Simulated Video of game action; (iii) no video of game action is used (except that, if the Accredited Organization is a television broadcaster, Game or Event highlights may be shown as part of a single, non-archived, online "simulcast" of any regularly scheduled television news programming the Accredited Organization may broadcast, provided it adheres to the limits on such broadcasts set forth below); and (iv) use of non-game audio and video content obtained as a result of credentialed card access (e.g., press conferences, training camp, practice and/or interviews at NFL venues or events): (1) must be limited to 90 seconds maximum per day (180 seconds maximum -- 90 seconds per Member Club -- in two-Member Club markets), (2) may not be posted or streamed "live" or in real time in any form or medium and may not be archived (i.e., made available for on-demand public access for more than 24 hours after posting, etc.), (3) may appear only in an editorial context (i.e., no sponsorship, merchandising or advertising integrated with or around the content, including digital advertising, etc.), and (4) must be accompanied by links back to NFL.com and to the applicable Member Club's web site.

THE DOPE SHEET

INJURY INFORMATION

All injury information will be issued by Head Coach Matt LaFleur. Please do not address injury questions to another coach or staff member.

CELL PHONES

The team does not tolerate cell-phone distractions at practice. Please set all phones to off or vibrate. Phone conversations are strongly discouraged, but if necessary, should be conducted well away from the field.

POOL REPORTER

As assigned by the Professional Football Writers of America (PFWA), the Green Bay pool reporter for this season is Rob Demovsky of ESPN.com.

MISCELLANEOUS

- All items brought to practice (cameras, bags, tripods, equipment, etc.) should be stored against the wall, away from the field, for safety reasons.
- Food is not allowed during practice.
- Any equipment not stored should be held at all times; when avoiding oncoming action, it is important that anything in your possession moves as you move.
- No players or coaches may be actively engaged in conversation or interviewed while practice is in progress.

CREDENTIALS

All credential requests may be requested through Sarah Quick, assistant director of communications, via email: quicks@packers.com. Credentials will not be mailed, unless the requesting outlet provides a FedEx or UPS number, and if scheduled in advance, should be picked up in person at the Packers' corporate offices, located in the Lambeau Field Atrium. Credentials not obtained prior to gameday will be left at Media Will Call on the south side of the stadium near the Invisalign Gate. Media Will Call opens three hours prior to kickoff.

PHOTO CREDENTIALS

Photo credentials will not be issued to freelance photographers unless on a specific assignment from an accredited organization. Credentials are not provided to "grips" due to space limitations.

STADIUM ACCESS

Please enter through the loading dock/security entrance with your 2023 non-gameday credential. Those with a simplex card can enter through the media workroom entrance. Please email Sarah Quick (quicks@packers.com) if a day pass is needed.

GAME-CREDENTIAL DEADLINES

- Following are credential application deadlines for the Packers' regular-season games. All written requests should be directed to Sarah Quick via email at quicks@ packers.com.
- ▶ vs. New Orleans Saints Wednesday, Sept. 20 by 5 p.m.
- ▶ vs. Detroit Lions Monday, Sept. 25 by 5 p.m.
- at Las Vegas Raiders Monday, Oct. 2 by 10 a.m.
- ▶ at Denver Broncos Monday, Oct. 16 by 10 a.m.
- ▶ vs. Minnesota Vikings Wednesday, Oct. 25 by 5 p.m.
- vs. Los Angeles Rams Wednesday, Nov. 1 by 5 p.m.
- ▶ at Pittsburgh Steelers Monday, Nov. 6 by 10 a.m.
- vs. Los Angeles Chargers Wednesday, Nov. 15 by 5 p.m.
- at Detroit Lions Friday, Nov. 17 by noon.
- ▶ vs. Kansas City Chiefs Wednesday, Nov. 29 by 5 p.m.
- at New York Giants Monday, Dec. 4 by 10 a.m.
- vs. Tampa Bay Buccaneers Wednesday, Dec. 13 by 5 p.m.
- ▶ at Carolina Panthers Monday, Dec. 18 by 10 a.m.
- at Minnesota Vikings Monday, Dec. 25 by 10 a.m.
- vs. Chicago Bears Wednesday, Dec. 3 by 5 p.m.

ROSTER/ALPHABETICAL

						- 1911 - 1			
NO.	NAME	POS		WT	DOB	EXP	COLLEGE	HOMETOWN	HOW ACQ
23	Alexander, Jaire		5-10		2/9/1997	6	Louisville	Mint Hill, N.C.	D1-18
39	Anderson, Zayne	Ş	6-2	206	1/3/1997	1	Brigham Young	Stansbury Park, Utah	W-23 (Buf.)
69 94	Bakhtiari, David Brooks, Karl	T DL	6-4 6-3	310 296	9/30/1991 5/8/2000	11 R	Colorado Bowling Green	San Mateo, Calif. Lansing, Mich.	D4a-13 D6a-23
59 59	Campbell, De'Vondre	LB	6-4		7/1/1993	8	Minnesota	Fort Myers, Fla.	FA-21
17	Carlson, Anders	K	6-5		6/16/1998	Ř	Auburn	Colorado Springs, Colo.	D6b-23
97	Clark, Kenny	DL	6-3	314	10/4/1995	8	UCLA	Rialto, Calif.	D1-16
8	Clifford, Sean	QB	6-2	218	7/14/1998	R	Penn State	Cincinnati, Ohio	D5a-23
57	Cox Jr., Brenton	LB	6-4	250	1/30/2000	R	Florida	Stockbridge, Ga.	FA-23
81	Deguara, Josiah	TE	6-2		2/14/1997	4	Cincinnati	Folsom, Calif.	D3-20
28	Dillon, AJ	RB	6-0	247	5/2/1998	4	Boston College	Groton, Mass.	D2-20
87	Doubs, Romeo	WR CB	6-2	204	4/13/2000	2	Nevada	Los Angeles, Calif.	D4a-22
29 55	Douglas, Rasul	LB	6-2 6-4	209 258	8/29/1994	7	West Virginia	East Orange, N.J.	FA-21 (PS-Ari.)
20	Enagbare, Kingsley Ford, Rudy	S		200	1/18/2000 11/1/1994	2 7	South Carolina Auburn	Atlanta, Ga. New Hope, Ala.	D5-22 FA-22
20 52	Gary, Rashan	LB	6-5	277	12/3/1997	5	Michigan	Paramus, N.J.	D1a-19
18	Heath, Malik	WR	6-2		3/31/2000	Ř	Mississippi	Jackson, Miss.	FA-23
47	Hollins, Justin	LB	6-5	248	1/15/1996	5	Oregon	Arlington, Texas	W-22 (LAR)
74	Jenkins, Elgton	G/T	6-5	311	12/26/1995	5	Mississippi State	Clarksdale, Miss.	D2-19
36	Johnson Jr., Anthony	S	6-0	205	12/2/1999	R	Iowa State	St. Petersburg, Fla.	D7c-23
33	Jones, Aaron	RB	5-9	208	12/2/1994	7	Texas-El Paso	El Paso, Texas	D5b-17
72	Jones, Caleb	Т	6-9	370	2/10/1999	2	Indiana	Indianapolis, Ind.	FA-22
85	Kraft, Tucker	TE	6-5		11/3/2000	R	South Dakota State	Timber Lake, S.D.	D3-23
6 10	Leavitt, Dallin	S QB	5-10 6-4		8/8/1994	5 4	Utah State	Portland, Ore. Bakersfield, Calif.	FA-22
58	Love, Jordan	LB	6-4 6-1		11/2/1998	4 3	Utah State		D1-20 D6b-21
58 88	McDuffie, Isaiah Musgrave, Luke	TE			7/21/1999 9/2/2000	3 R	Boston College Oregon State	Buffalo, N.Y. Bend, Ore.	D60-21 D2a-23
71	Myers, Josh	C/G	6-5	310	7/16/1998	3	Ohio State	Miamisburg, Ohio	D2-21
70	Newman, Royce	G/T	6-5	310	8/17/1997	3	Mississippi	Nashville, III.	D2-21
73	Nijman, Yosh	T	6-7	314	1/2/1996	4	Virginia Tech	Maplewood, N.J.	FA-19
25	Nixon, Keisean	CB	5-10	200	6/22/1997	5	South Carolina	Los Angeles, Calif.	FA-22
42	Orzech, Matt	LS		245	4/12/1995	4	Azusa Pacific	Menifee, Calif.	UFA (LAR)-23
34	Owens, Jonathan	S		210	7/22/1995	5	Missouri Western	St. Louis, Mo.	FA-23
11	Reed, Jayden	WR			4/28/2000	R	Michigan State	Naperville, III.	D2b-23
75 76	Rhyan, Sean Runvan, Jon	G	6-5 6-4	321 307	9/13/2000 8/8/1997	2 4	UCLA Michigan	San Juan Capistrano, Calif.	D3-22 D6a-20
76 26	Savage, Darnell	G S	6-4 5-11		8/8/1997 7/30/1997	4 5	Maryland	Philadelphia, Pa. Bear, Del.	D6a-20 D1b-19
89	Sims, Ben	TE	6-5	250	5/16/2000	R	Baylor	San Antonio, Texas	W-23 (Min.)
93	Slaton, T.J.	DL	6-4	330	10/3/1997	3	Florida	Plantation, Fla.	D5a-21
91	Smith, Preston	LB	6-5	265	11/17/1992	9	Mississippi State	Stone Mountain, Ga.	UFA (Was.)-19
50	Tom, Zach	0L	6-4	304	3/26/1999	2	Wake Forest	Baton Rouge, La.	D4b-22
83	Toure, Samori	WR		191	3/24/1998	2	Nebraska	Portland, Ore.	D7d-22
37	Valentine, Carrington	CB	6-0	189	9/9/2001	R	Kentucky	Cincinnati, Ohio	D7a-23
90	Van Ness, Lukas	LB	6-5	272	7/6/2001	R	lowa	Barrington, III.	D1-23
7	Walker, Quay	LB	6-4	241	5/8/2000	2	Georgia	Cordele, Ga.	D1a-22
63 9	Walker, Rasheed Watson, Christian	T	6-6 6-4	324 208	2/13/2000 5/12/1999	2 2	Penn State North Dakota State	Waldorf, Md. Tampa, Fla.	D7c-22 D2-22
9 19	Whelan, Daniel	P	6-5	200	2/10/1999	1	UC Davis	Rancho Mirage, Calif.	FA-23
13	Wicks, Dontayvion	WR		206	6/16/2001	Ŕ	Virginia	Plaquemine, La.	D5b-23
31	Wilson, Emanuel	RB	5-10		5/8/1999	R	Fort Valley State	Huntersville, N.C.	FA-23
45	Wilson, Eric	LB	6-1	230	9/26/1994	7	Cincinnati	Redford, Mich.	FA-22 (PS-NO)
96	Wooden, Colby	DL	6-4	273	12/21/2000	R	Auburn	Lawrenceville, Ga.	D4-23
95	Wyatt, Devonte	DL	6-3	304	3/31/1998	2	Georgia	Decatur, Ga.	D1b-22
Iniured	Reserve (2)								
84	Davis, Tyler	TE	6-4		4/2/1997	4	Georgia Tech	Bellmore, N.Y.	FA-21 (PS-Ind.)
78	Tenuta, Luke	Т	6-8	314	9/1/1999	2	Virginia Tech	Crozet, Va.	W-22 (Ind.)
Practice	squad (17)								
35	Ballentine, Corey		5-11		4/13/1996	5	Washburn	Tecumseh, Kan.	FA-22
51	Banks, Keshawn	LB	6-3	251	12/21/1999	R	San Diego State	Rio Rancho, N.M.	FA-23
86	DuBose, Grant	WR	0 -		6/20/2001	R	Charlotte	Montgomery, Ala.	D7d-23
99	Ford, Jonathan	DL	6-5	338	9/29/1998	2	Miami (Fla.)	Fort Lauderdale, Fla.	D7b-22
38	Gaines, Innis	S	6-1	202	8/29/1998	2	TCU Obje Obje	Beaumont, Texas	FA-21
79	Jordan, Michael	0L	6-6	315	1/25/1998	5	Ohio State	Canton, Mich.	FA-23
2 80	McGough, Alex Melton, Bo	QB	6-3 5-11	214	11/19/1995 5/18/1999	1	Florida International Rutgers	Tampa, Fla. Egg Harbor City, N.J.	FA-23 FA-22 (PS-Sea.)
60 53	Mosby, Arron	LB		250	4/13/1999	2	Fresno State	Sanger, Calif.	W-23 (Car.)
56	Odumegwu, Kenneth	LB	6-6	259	11/29/2000	Ŕ	NFL International	Lagos, Nigeria	FA-23
44	Pearson, Henry	FB	6-2	249	11/23/1999	R	Appalachian State	Paramus, N.J.	FA-23
48	Sapp III, Benny	S	5-11	200	6/27/2000	R	Northern Iowa	Eden Prairie, Minn.	FA-23
98	Slayton, Chris	DL	6-4		8/6/1996	1	Syracuse	Crete, III.	W-22 (SF)
27	Taylor, Patrick	RB	6-1		4/29/1998	3	Memphis	Humble, Texas	FA-20
77	Telfort, Kadeem	T	6-7	322	11/10/1998	R	UAB	Miami, Fla.	FA-23
43	Thomas, Kiondre	CB	6-0	185	2/7/1998	1	Kansas State	Fort Smith, Ark.	FA-22
54	Welch, Kristian	LB	6-3	240	5/24/1998	4	Iowa	Iola, Wis.	FA-23
							•		
	PUP (1)	~-		40.1	0.4.4.000		0	Origination O	·
21	Stokes, Eric	CB	6-1	194	3/1/1999	3	Georgia	Covington, Ga.	D1-21

ROSTER/NUMERICAL

						MB 1			
<mark>NO.</mark> 6	NAME Dallin Leavitt	POS S		WT) 195	DOB 8/8/1994	EXP 5	COLLEGE Utah State	HOMETOWN Portland, Ore.	HOW ACQ FA-22
б 7	Quay Walker	LB		241	8/8/1994 5/8/2000	5 2	Georgia	Cordele, Ga.	D1a-22
8	Sean Clifford	QB	6-2	218	7/14/1998	R	Penn State	Cincinnati, Ohio	D5a-23
9	Christian Watson	WR	6-4		5/12/1999	2	North Dakota State	Tampa, Fla.	D2-22
10	Jordan Love	QB	6-4		11/2/1998	4	Utah State	Bakersfield, Calif.	D1-20
11 13	Jayden Reed Dontayvion Wicks	WR WR			4/28/2000 6/16/2001	R R	Michigan State Virginia	Naperville, III. Plaquemine, La.	D2b-23 D5b-23
17	Anders Carlson	K	6-5		6/16/1998	R	Auburn	Colorado Springs, Colo.	D6b-23
18	Malik Heath	WR			3/31/2000	R	Mississippi	Jackson, Miss.	FA-23
19	Daniel Whelan	Р		216	2/10/1999	1	UC Davis	Rancho Mirage, Calif.	FA-23
20	Rudy Ford	S		210	11/1/1994	7	Auburn	New Hope, Ala.	FA-22
23 25	Jaire Alexander Keisean Nixon	CB CB	5-10) 196) 200	2/9/1997 6/22/1997	6 5	Louisville South Carolina	Mint Hill, N.C. Los Angeles, Calif.	D1-18 FA-22
25	Darnell Savage	S		198	7/30/1997	5 5	Maryland	Bear, Del.	D1b-19
28	AJ Dillon	RB		247	5/2/1998	4	Boston College	Groton, Mass.	D10-10 D2-20
29	Rasul Douglas	CB	6-2	209	8/29/1994	7	West Virginia	East Orange, N.J.	FA-21 (PS-Ari.)
31	Emanuel Wilson	RB	5-10		5/8/1999	R	Fort Valley State	Huntersville, N.C.	FA-23
33 34	Aaron Jones Jonathan Owens	RB S	5-9 5-11		12/2/1994 7/22/1995	7 5	Texas-El Paso Missouri Western	El Paso, Texas St. Louis. Mo.	D5b-17 FA-23
34 36	Anthony Johnson Jr.	S		205	12/2/1995	B	Iowa State	St. Petersburg, Fla.	D7c-23
37	Carrington Valentine	CB	6-0		9/9/2001	R	Kentucky	Cincinnati, Ohio	D70-23
39	Zayne Anderson	S	6-2		1/3/1997	1	Brigham Young	Stansbury Park, Utah	W-23 (Buf.)
42	Matt Orzech	LS	6-3		4/12/1995	4	Azusa Pacific	Menifee, Calif.	UFA (LAR)-23
45	Eric Wilson	LB	6-1		9/26/1994	7	Cincinnati	Redford, Mich.	FA-22 (PS-NO)
47 50	Justin Hollins Zach Tom	LB OL	6-5 6-4		1/15/1996 3/26/1999	5 2	Oregon Wake Forest	Arlington, Texas Baton Rouge, La.	W-22 (LAR) D4b-22
52	Rashan Gary	LB	6-5		12/3/1999	5	Michigan	Paramus, N.J.	D40-22 D1a-19
55	Kingsley Enagbare	LB	6-4	258	1/18/2000	2	South Carolina	Atlanta, Ga.	D5-22
57	Brenton Cox Jr.	LB	6-4		1/30/2000	R	Florida	Stockbridge, Ga.	FA-23
58	Isaiah McDuffie	LB	6-1		7/21/1999	3	Boston College	Buffalo, N.Y.	D6b-21
59 63	De'Vondre Campbell Rasheed Walker	LB	6-4 6-6		7/1/1993 2/13/2000	8 2	Minnesota Penn State	Fort Myers, Fla. Waldorf, Md.	FA-21 D7c-22
69	David Bakhtiari	Ť	6-4		9/30/1991	11	Colorado	San Mateo, Calif.	D4a-13
70	Royce Newman	G/T			8/17/1997	3	Mississippi	Nashville, III.	D4-21
71	Josh Myers	C/G	6-5	310	7/16/1998	3	Ohio State	Miamisburg, Ohio	D2-21
72 73	Caleb Jones	T	6-9 6-7		2/10/1999 1/2/1996	2 4	Indiana	Indianapolis, Ind.	FA-22 FA-19
73 74	Yosh Nijman Elgton Jenkins	G/T			12/26/1995	4 5	Virginia Tech Mississippi State	Maplewood, N.J. Clarksdale, Miss.	FA-19 D2-19
75	Sean Rhyan	G	6-5		9/13/2000	2	UCLA	San Juan Capistrano, Calif.	D3-22
76	Jon Runyan	G	6-4	307	8/8/1997	4	Michigan	Philadelphia, Pa.	D6a-20
81	Josiah Deguara	TE	6-2		2/14/1997	4	Cincinnati	Folsom, Calif.	D3-20
83 85	Samori Toure Tucker Kraft	WR TE	6-1 6-5		3/24/1998 11/3/2000	2 R	Nebraska South Dakota State	Portland, Ore. Timber Lake, S.D.	D7d-22 D3-23
85 87	Romeo Doubs	WR		259 204	4/13/2000	к 2	Nevada	Los Angeles, Calif.	D3-23 D4a-22
88	Luke Musgrave	TE	6-6		9/2/2000	Ř	Oregon State	Bend, Ore.	D2a-23
89	Ben Sims	TE	6-5		5/16/2000	R	Baylor	San Antonio, Texas	W-23 (Min.)
90	Lukas Van Ness	LB	6-5		7/6/2001	R	lowa	Barrington, III.	D1-23
91 93	Preston Smith T.J. Slaton	LB	6-5 6-4		11/17/1992 10/3/1997	9 3	Mississippi State Florida	Stone Mountain, Ga. Plantation, Fla.	UFA (Was.)-19 D5a-21
93 94	Karl Brooks	DL	6-3		5/8/2000	R	Bowling Green	Lansing, Mich.	D6a-23
95	Devonte Wyatt	DL	6-3		3/31/1998	2	Georgia	Decatur, Ga.	D1b-22
96	Colby Wooden	DL	6-4		12/21/2000	R	Auburn	Lawrenceville, Ga.	D4-23
97	Kenny Clark	DL	6-3	314	10/4/1995	8	UCLA	Rialto, Calif.	D1-16
Injured 78	Reserve (2) Luke Tenuta	Т	د ه	314	9/1/1999	2	Virginia Tech	Crozet. Va.	W-22 (Ind.)
84	Tyler Davis	TE	6-4		4/2/1997	4	Georgia Tech	Bellmore, N.Y.	FA-21 (PS-Ind.)
0.	ijioi ballo			202	1/2/1001	·	-	bollinoid, n.r.	171 ET (1 0 1110.)
Practic	e Squad (17)								
2	Alex McGough	QB		214	11/19/1995	1	Florida International	Tampa, Fla.	FA-23
27 35	Patrick Taylor Corev Ballentine	RB CB	6-1	217 196	4/29/1998 4/13/1996	3 5	Memphis Washburn	Humble, Texas Tecumseh, Kan,	FA-20 FA-22
38	Innis Gaines	S		202	8/29/1998	2	TCU	Beaumont, Texas	FA-22 FA-21
43	Kiondre Thomas	CB	6-0		2/7/1998	1	Kansas State	Fort Smith, Ark.	FA-22
44	Henry Pearson	FB	6-2		11/23/1999	R	Appalachian State	Paramus, N.J.	FA-23
48	Benny Sapp III	S	5-11		6/27/2000	R	Northern Iowa	Eden Prairie, Minn.	FA-23
51 53	Keshawn Banks Arron Mosby	LB	6-3	251 250	12/21/1999 4/13/1999	R 2	San Diego State Fresno State	Rio Rancho, N.M. Sanger, Calif.	FA-23 W-23 (Car.)
54	Kristian Welch	LB	6-3		5/24/1998	4	lowa	Iola, Wis.	FA-23
56	Kenneth Odumegwu	LB	6-6	259	11/29/2000	R	NFL International	Lagos, Nigeria	FA-23
77	Kadeem Telfort	Т	6-7		11/10/1998	R	UAB	Miami, Fla.	FA-23
79	Michael Jordan	OL WB	6-6	315	1/25/1998	5	Ohio State	Canton, Mich.	FA-23
80 86	Bo Melton Grant DuBose	WR			5/18/1999 6/20/2001	1 R	Rutgers Charlotte	Egg Harbor City, N.J. Montgomery, Ala.	FA-22 (PS-Sea.) D7d-23
00 98	Chris Slavton	DL			8/6/1996	1	Svracuse	Crete. III.	W-22 (SF)
99	Jonathan Ford	DL	6-5		9/29/1998	2	Miami (Fla.)	Fort Lauderdale, Fla.	D7b-22
	e/PUP (1)	05	<i>.</i> .	107	0/4/4000	2	Coorreio	Covington Cr	D4 04
21	Eric Stokes	CB	ю-1	194	3/1/1999	3	Georgia	Covington, Ga.	D1-21

				_	1/3	<u>.</u>			
			R	051	ΓE	R/F	POSITION	AL	
NO.	NAME	POS.	HT.	WT.	AGE	EXP.	COLLEGE	HOMETOWN	HOW ACQ.
					00	ARTE	RBACKS (2)		
8	Sean Clifford	QB	6-2	218	25	R	Penn State	Cincinnati, Ohio	D5a-23
10	Jordan Love	QB	6-4	219	24	4	Utah State	Bakersfield, Calif.	D1-20
				0.43			G BACKS (3)		
28 31	AJ Dillon Emanuel Wilson	RB RB	6-0 5-10	247 226	25 24	4 R	Boston College Fort Valley State	Groton, Mass. Huntersville, N.C.	D2-20 FA-23
33	Aaron Jones	RB	5-9	208	24	7	Texas-El Paso	El Paso, Texas	D5b-17
					WID	F RF	CEIVERS (6)	211 400, 10,40	505 11
9	Christian Watson	WR	6-4	208	24	2	North Dakota State	Tampa, Fla.	D2-22
11	Jayden Reed	WR	5-11	187	23	R	Michigan State	Naperville, III.	D2b-23
13	Dontayvion Wicks	WR	6-1	206	22 23	R	Virginia	Plaquemine, La.	D5b-23
18 83	Malik Heath Samori Toure	WR WR	6-2 6-1	213 191	23 25	R 2	Mississippi Nebraska	Jackson, Miss. Portland, Ore.	FA-23 D7d-22
87	Romeo Doubs	WR	6-2	204	23	2	Nevada	Los Angeles, Calif.	D/0-22 D4a-22
			-	-	Т	IGHT	ENDS (4)		
81	Josiah Deguara	TE	6-2	238	26	4	Cincinnati	Folsom, Calif.	D3-20
85	Tucker Kraft	TE	6-5	259	22	R	South Dakota State	Timber Lake, S.D.	D3-23
88 89	Luke Musgrave Ben Sims	TE TE	6-6 6-5	253 250	23 23	R R	Oregon State	Bend, Ore.	D2a-23
89	Ben Sims	IE	0-0	200			Baylor	San Antonio, Texas	W-23 (Min.)
50	Zach Tom	OL	6-4	304	24	2	VE LINE (10) Wake Forest	Baton Rouge, La.	D4b-22
63	Rasheed Walker	T	6-6	324	23	2	Penn State	Waldorf, Md.	D7c-22
69	David Bakhtiari	Т	6-4	310	31	11	Colorado	San Mateo, Calif.	D4a-13
70	Royce Newman	G/T	6-5	310	26	3	Mississippi	Nashville, III.	D4-21
71 72	Josh Myers Caleb Jones	C/G T	6-5 6-9	310 370	25 24	3 2	Ohio State Indiana	Miamisburg, Ohio Indianapolis, Ind.	D2-21 FA-22
72	Yosh Niiman	Ť	6-7	314	24	4	Virginia Tech	Maplewood, N.J.	FA-22 FA-19
74	Elgton Jenkins	G/T	6-5	311	27	5	Mississippi State	Clarksdale, Miss.	D2-19
75	Sean Rhyan	G	6-5	321	23	2	UCLA	San Juan Capistrano, Calif.	D3-22
76	Jon Runyan	G	6-4	307	26	4	Michigan	Philadelphia, Pa.	D6a-20
7	Over Wellier	LB	6-4	241	23	IEBA	CKERS (10)	Condela Co	D1a-22
7 45	Quay Walker Eric Wilson	LB	6-1	241	23	7	Georgia Cincinnati	Cordele, Ga. Redford, Mich.	FA-22 (PS-NO)
47	Justin Hollins	LB	6-5	248	27	5	Oregon	Arlington, Texas	W-22 (LAR)
52	Rashan Gary	LB	6-5	277	25	5	Michigan	Paramus, N.J.	D1a-19
55	Kingsley Enagbare	LB	6-4 6-4	258 250	23 23	2 R	South Carolina	Atlanta, Ga.	D5-22
57 58	Brenton Cox Jr. Isaiah McDuffie	LB LB	6-1	250	23 24	к 3	Florida Boston College	Stockbridge, Ga. Buffalo, N.Y.	FA-23 D6b-21
59	De'Vondre Campbell	LB	6-4	232	30	8	Minnesota	Fort Myers, Fla.	FA-21
90	Lukas Van Ness	LB	6-5	272	22	R	Iowa	Barrington, III.	D1-23
91	Preston Smith	LB	6-5	265	30	9	Mississippi State	Stone Mountain, Ga.	UFA (Was.)-19
		0	5.40			NSIV	E BACKS (10)		
6 20	Dallin Leavitt Rudy Ford	S S	5-10 6-0	195 210	29 28	5 7	Utah State Auburn	Portland, Ore. New Hope, Ala.	FA-22 FA-22
20	Jaire Alexander	CB	5-10	196	26	6	Louisville	Mint Hill, N.C.	D1-18
25	Keisean Nixon	CB	5-10	200	26	5	South Carolina	Los Angeles, Calif.	FA-22
26	Darnell Savage	S	5-11	198	26	5	Maryland	Bear, Del.	D1b-19
29	Rasul Douglas	CB S	6-2 5-11	209 210	29 28	7 5	West Virginia	East Orange, N.J.	FA-21 (PS-Ari.)
34 36	Jonathan Owens Anthony Johnson Jr.	S	5-11 6-0	210	28	э R	Missouri Western Iowa State	St. Louis, Mo. St. Petersburg, Fla.	FA-23 D7c-23
37	Carrington Valentine	CB	6-0	189	22	R	Kentucky	Cincinnati, Ohio	D70-23
39	Zayne Anderson	S	6-2	206	26	1	Brigham Young	Stansbury Park, Utah	W-23 (Buf.)
							VE LINE (5)		
93	T.J. Slaton	DL	6-4	330	25	3	Florida	Plantation, Fla.	D5a-21
94 95	Karl Brooks Devonte Wyatt	DL DL	6-3 6-3	296 304	23 25	R 2	Bowling Green Georgia	Lansing, Mich. Decatur, Ga.	D6a-23 D1b-22
95 96	Colby Wooden	DL	6-4	273	23	R	Georgia Auburn	Lawrenceville, Ga.	D10-22 D4-23
97	Kenny Clark	DL	6-3	314	27	8	UCLA	Rialto, Calif.	D1-16
					S	PECI/	LISTS (3)		
17	Anders Carlson	К	6-5	219	25	R	Auburn	Colorado Springs, Colo.	D6b-23
19	Daniel Whelan	P LS	6-5 6-3	216 245	24 28	1 4	UC Davis	Rancho Mirage, Calif.	FA-23
42	Matt Orzech	Lð	0-3	240	20	4	Azusa Pacific	Menifee, Calif.	UFA (LAR)-23

ROSTER/HOW BUILT

YEAR	DRAFTEES (35)	FREE AGENTS (11)	COLLEGE FREE AGENTS (2)	TRADES/WAIVERS (3)	PRACTICE SQUAD (2)
2013	T D. Bakhtiari (4a)				
2016	DL K. Clark (1)				
2017	RB A. Jones (5b)				
2018	CB J. Alexander (1)				
2019	LB R. Gary (1a) S D. Savage (1b) G/T E. Jenkins (2)	LB P. Smith (UFA Was19)	T Y. Nijman (FA-19)		
2020	QB J. Love (1) RB A. Dillon (2) TE J. Deguara (3) G J. Runyan (6a)				
2021	C/G J. Myers (2) G/T R. Newman (4) DL T. Slaton (5a) LB I. McDuffie (6b)	LB D. Campbell (FA-21)			CB R. Douglas (FA-21 PS- Ari.)
2022	LB 0. Walker (1a) DL D. Wyatt (1b) WR C. Watson (2) G S. Rhyan (3) WR R. Doubs (4a) OL Z. Tom (4b) LB K. Enapbare (5) T R. Walker (7c) WR S. Toure (7d)	S R. Ford (FA-22) S D. Leavitt (FA-22) CB K. Nixon (FA-22)	T C. Jones (FA-22)	LB J. Holiins (W-22 LAR)	LB E. Wilson (FA-22 PS-NO)
2023	LB L. Van Ness (1) TE L. Musgrave (2a) WR J. Reed (2b) TE T. Kraft (3) DL C. Wooden (4) OB S. Ciliford (5a) WR D. Wicks (5b) DL K. Brooks (6a) K A. Carlson (6b) CB C. Valentine (7a) S A. Johnson Jr. (7c)	LB B. Cox Jr. (FA-23) WR M. Heath (FA-23) LS M. Orzech (UFA LAR -23) S J. Ovens (FA-23) P D. Whelan (FA-23) RB E. Wilson (FA-23)		S Z. Anderson (W-23 Buf.) TE B. Sims (W-23 Min.)	

DEPTH CHART

OFFENSE

Unofficial, Sept. 19, 2023

				OFFEINSE		
WR:	9	Christian Watson	<u>18</u>	Malik Heath		
WR:	87	Romeo Doubs	<u>13</u>	Dontayvion Wicks		
LT:	69	David Bakhtiari	73	Yosh Nijman		
LG:	74	Elgton Jenkins	75	Sean Rhyan		
C:	71	Josh Myers	76	Jon Runyan		
RG:	76	Jon Runyan	70	Royce Newman		
RT:	50	Zach Tom	63	Rasheed Walker	72	Caleb Jones
TE:	<u>88</u>	Luke Musgrave	81	Josiah Deguara	<u>85</u>	Tucker Kraft
					<u>89</u>	Ben Sims
WR:	<u>11</u>	Jayden Reed	83	Samori Toure		
QB:	10	Jordan Love	<u>8</u>	Sean Clifford		
RB:	33	Aaron Jones	28	AJ Dillon	<u>31</u>	Emanuel Wilson
				DEFENSE		
DE:	97	Kenny Clark	<u>96</u>	Colby Wooden		
NT:	93	T.J. Slaton	<u>94</u>	Karl Brooks		
DE:	95	Devonte Wyatt	94	Karl Brooks		
OLB:	91	Preston Smith	<u>90</u>	Lukas Van Ness	47	Justin Hollins
ILB:	59	De'Vondre Campbell	58	Isaiah McDuffie		
ILB:	7	Quay Walker	45	Eric Wilson		
OLB:	52	Rashan Gary	55	Kingsley Enagbare	<u>57</u>	Brenton Cox Jr.
CB:	23	Jaire Alexander	25	Keisean Nixon		
CB:	29	Rasul Douglas	<u>37</u>	Carrington Valentine		
S:	26	Darnell Savage	34	Jonathan Owens	6	Dallin Leavitt
S:	20	Rudy Ford	<u>36</u>	Anthony Johnson Jr.	39	Zayne Anderson
			SP	ECIAL TEAMS		
К:	<u>17</u>	Anders Carlson				
P:	19	Daniel Whelan				
H:	19	Daniel Whelan				

LS: 42 Matt Orzech

PR:

KR:

- 11 Jayden Reed
- 11 Jayden Reed

Rookies are underlined

25 Keisean Nixon

25 Keisean Nixon

COACH LOCATIONS AT LAMBEAU FIELD

Coaches' Box: Joe Barry (defensive coordinator), Ryan Downard (defensive backs), Ryan Mahaffey (assistant offensive line), Connor Lewis (assistant quarterbacks), Tim Lester (senior analyst), Wendel Davis (defensive quality control), Ramsen Golpashin (offensive quality control), Rob Grosso (offensive quality control), Justin Hood (defensive quality control) and Quinshon Odom (coaching assistant - minority fellowship).

Sideline: Rich Bisaccia (assistant head coach/special teams coordinator), Adam Stenavich (offensive coordinator), Chris Gizzi (strength & conditioning coordinator), Greg Williams (passing game coordinator- defense), Jerry Montgomery (defensive line/running game coordinator), Jason Vrable (wide receivers/passing game coordinator), Luke Butkus (offensive line), Tom Clements (quarterbacks), John Dunn (tight ends), Kirk Olivadotti (inside linebackers), Jason Rebrovich (pass rush specialist), Ben Sirmans (running backs), Byron Storer (assistant special teams), Kyle Wilber (special teams quality control), Thadeus Jackson (strength & conditioning assistant).

*Locations may vary in away stadiums

GAME-BY-GAME STARTERS

	2023 REGULAR SEASON													
					c	FFENSE								
DATE	OPPONENT	WR	WR	LT	LG	C	RG	RT	TE	TE	QB	RB		
9/10	at Chicago	M. Heath	J. Reed	D. Bakhtiari	E. Jenkins	J. Myers	J. Runyan	Z. Tom	L. Musgrave	J. Deguara	J. Love	A. Jones		
9/17	at Atlanta	R. Doubs	D. Wicks	R. Walker	E. Jenkins	J. Myers	J. Runyan	Z. Tom	L. Musgrave	J. Deguara	J. Love	A. Dillon		
9/24	New Orleans	-		-										
9/28	Detroit	-		-	-									
10/9	at Las Vegas	-		-										
10/22	at Denver	-		-										
10/29	Minnesota			-										
11/5	L.A. Rams													
11/12	at Pittsburgh			-										
11/19	L.A. Chargers			-										
11/23	at Detroit	-		-	-		-							
12/3	Kansas City													
12/11	at N.Y. Giants			-										
12/17	Tampa Bay													
12/24	at Carolina	-		-										
12/31	at Minnesota													
1/7	Chicago			-										

	2023 REGULAR SEASON														
	DEFENSE														
DATE	OPPONENT	DE	NT	OLB	ILB	ILB	OLB	CB	CB	CB	s	s			
9/10	at Chicago	K. Clark	T. Slaton	P. Smith	D. Campbell	Q. Walker	K. Enagbare	J. Alexander	K. Nixon	R. Douglas	D. Savage	R. Ford			
9/17	at Atlanta	K. Clark	T. Slaton	P. Smith	D. Campbell	Q. Walker	K. Enagbare	J. Alexander	R. Douglas	K. Nixon	D. Savage	R. Ford			
9/24	New Orleans			-											
9/28	Detroit			-											
10/9	at Las Vegas														
10/22	at Denver														
10/29	Minnesota			-											
11/5	L.A. Rams														
11/12	at Pittsburgh			-											
11/19	L.A. Chargers														
11/23	at Detroit														
12/3	Kansas City			-											
12/11	at N.Y. Giants														
12/17	Tampa Bay			-											
12/24	at Carolina														
12/31	at Minnesota														
1/7	Chicago														

Rookies underlined.

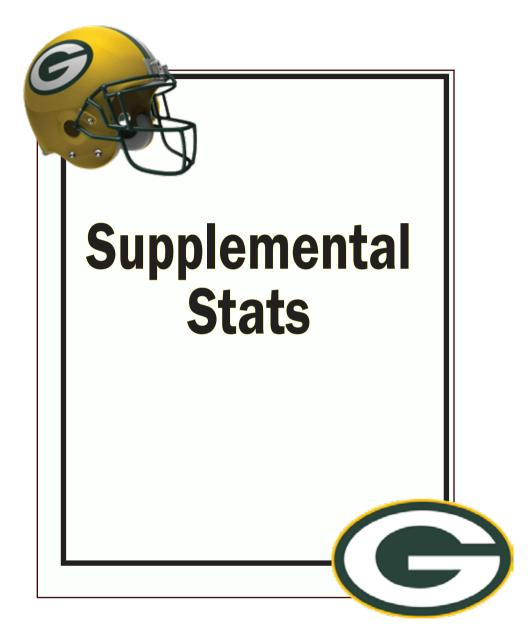
PLAYER PARTICIPATION

	AT CHI	AT ATL		2023 1	Luoli	ATT SEAT		LIV DA	TACK	LING PLA	AYER PA		ATION								
PLAYERS	9/10	9/17	9/24	9/28	10/9	10/22	10/29	11/5	11/12	11/19	11/23	12/3	12/11	12/17	12/24	12/31	1/7	GP	GS	DNP	IN
J. Alexander	CB	CB	-	-	-	-	-	-	-	-	-	-	-	-	-	-	-	2	2	0	0
A. Allen	PS	NOT	-			-	-	-	-	-	-	-	-	•	-	-	-	0	0	0	0
Z. Anderson	N	N	-	-	-	-	-	-	-	-	-	-	-	-	-	-	-	0	0	0	2
D. Bakhtiari	LT	N	-	•	•	-	-	-	-	-	-	-	-	•	-	-	-	1	1	0	1
C. Ballentine	PS	PS	-	•	•	-	-	-	-	-	-	-	-	-	-	-	-	0	0	0	0
K. Banks	PS	PS	•	•	•	•	•	•	•	-	-	•	•	•	•	•	-	0	0	0	0
K. Brooks	Р	Р	-	•	•	-	-	-	-	-	-	-	-	•	-	-	-	2	0	0	0
D. Campbell	ILB P	ILB P	•	•	•	•	•	•	•	•	•	•	•	•	•	•	•	2	2	0	0
A. Carlson K. Clark	DE	DE	•	•	•	•	•	-	•	-	-	-	•	•	•	•	-	2	2	0	0
S. Clifford	P	X										•					-	1	0	1	0
B. Cox Jr.	N	N						-			-						-	0	0	0	2
T. Davis	IR	IR				-	-	-		-	-	-				-	-	0	0	0	0
J. Deguara	TE	TE	•	•	•			-		-	-					-	-	2	2	0	0
A. Dillon	Р	RB				-		-	-	-	-	-				-	-	2	1	0	0
R. Doubs	Р	WR	•	•	•	•	•	-	•	-	-	-		•	•	-	-	2	1	0	0
R. Douglas	CB	CB	-			-	-	-	-	-	-	-	-	•	-	-	-	2	2	0	0
G. DuBose	PS	PS	-	-	-	-	-	-	-	-	-	-	-	-	-	-	-	0	0	0	0
K. Enagbare	OLB	OLB	-	-	-	-	-	-	-	-	-	-	-	-	-	-	-	2	2	0	0
J. Ford	PS	PS	-	-	-	-	-	-	-	-	-	-	-	•	-	-	-	0	0	0	0
R. Ford	S	S	-	-	-	-	-	-	-	-	-	-	-	-	-	-	-	2	2	0	0
I. Gaines	P	P	•	•	•	•	•	-	•	-	-	-	•	•	•	•	-	2	0	0	0
R. Gary	P	P	-	•	•	-	-	-	-	-	-	-	-	•	-	-	-	2	0	0	0
M. Heath	WR P	P	•	-	•	•	-	-	•	-	-	-	-	•	•	•	-	2	1	0	0
J. Hollins		LG	•	-	•	•	•	-	•	-	•	-	•	•	-	•	-	2	0	0	0
E. Jenkins A. Johnson Jr.	LG N	N	•	•	•	•	•	-	-	-	-	•			•	-	•	2	2	0	2
A. Jones	RB	N						-		-						-	-	1	1	0	1
C. Jones	N	N					-		-	-	-	-			-	-	-	0	0	0	2
T. Kraft	P	P	•	•	•	•			•	-				•	•	•	•	2	0	0	0
D. Leavitt	Р	Р				-	-	-	-	-	-	-			-	-	-	2	0	0	0
J. Love	QB	QB	-	•	•	-	-	-	-	-	-	-	-		-	-	-	2	2	0	0
I. McDuffie	Р	Р	-			-	-	-	-	-	-	-			-	-	-	2	0	0	0
A. McGough	PS	PS	-	-	-	-	-	-	-	-	-	-	-	•	-	-	-	0	0	0	0
B. Melton	PS	PS	-	-	-	-	-	-	-	-	-	-	-	-	-	-	-	0	0	0	0
A. Mosby	PS	PS	•	•	•	•	-	-	-	-	-	-	•	•	•	-	-	0	0	0	0
L. Musgrave	TE	TE	-	•	•	-	-	-	-	-	-	-	-	-	-	-	-	2	2	0	0
J. Myers	C	C	-	•	•	•	•	-	•	-	-	-	•	•	•	•	-	2	2	0	0
R. Newman	P	P	•	-	•	-	-	-	-	-	-	•	-	•	-	-	-	2	0	0	0
Y. Nijman	· ·		•	•	•	-	-	•	-	-	-	•	•	•	•		•	2	0	0	0
K. Nixon K. Odumegwu	CB PS	CB PS		•	•	-	-	-	•	-	•	-	•	•	•	-	-	2	2	0	0
M. Orzech	P	P						-		-	-	-					-	2	0	0	0
J. Owens	P	P															-	2	0	0	0
H. Pearson	PS	PS						-		-	-	-				-	-	0	0	0	0
J. Reed	WR	P	•	•	•	•		-		-	-				•			2	1	0	0
S. Rhyan	N	Х	-			-	-	-	-	-	-	-	-	-	-	-	-	0	0	1	1
J. Runyan	RG	RG	-	•	•	•	•	-	•	-	-	-	•	•	•	•	•	2	2	0	0
B. Sapp III	PS	PS	-	-	-	-	-	-	-	-	-	-	-		-	-	-	0	0	0	0
D. Savage	S	S	-	-	-	-	-	-	-	-	-	-		•	-	-	-	2	2	0	0
B. Sims	Р	Р	-	-	-	-	-	-	-	-	-	-	-	-	-	-	-	2	0	0	0
T. Slaton	NT	NT	-	•	•	-	-	-	-	-	-	-	-	-	-	-	-	2	2	0	0
C. Slayton	PS	PS	-	•	•	•	-	-	-	-	-	-	-	•	•	-	-	0	0	0	0
P. Smith	OLB	OLB	•	•	•	•	•	-	•	•	•	-	•	•	•	•	-	2	2	0	0
E. Stokes	R/PUP	R/PUP	•	-	•	-	-	-	-	-	-	-	-	•	-	-	-	0	0	0	0
P. Taylor K. Telfort	P PS	P PS	-	-	-	-	-	-	-	-	-	-	-	-	•	•	-	2	0	0	0
L. Tenuta	IR	IR																0	0	0	0
K. Thomas	PS	PS					-	-	-	-	-	-						0	0	0	0
Z. Tom	RT	RT								-								2	2	0	0
S. Toure	P	P				-	-	-	-	-	-	-	-	-	-	-	-	2	0	0	0
C. Valentine	P	P	-	•	•	•	-	-	-	-	-	-	-	•	•	•	-	2	0	0	0
L. Van Ness	Р	Р	-	-		-	-	-	-	-	-	-	-	-	-	-	-	2	0	0	0
Q. Walker	ILB	ILB	-	-	-	-	-	-	-	-	-	-	-	•	-	•	-	2	2	0	0
R. Walker	Р	LT	-	-	-	-	-	-	-	-	-	-	-	•	-	-	-	2	1	0	0
C. Watson	N	N	-	-	-	-	-	-	-	-	-	-	-	•	-	-	-	0	0	0	2
K. Welch	PS	PS	-	-	-	-	-	-	-	-	-	-	-	-	-	-	-	0	0	0	0
D. Whelan	Р	Р	•	-	-	-	-	-	-	-	-	-	-	•	-	-	-	2	0	0	0
D. Wicks	Р	WR	-	-	-	-	-	-	-	-	-	-	-	-	-	-	-	2	1	0	0
Emanuel Wilson	N	Р	-	-	-	-	-	-	-	-	-	-	-	-	-	-	-	1	0	0	1
Eric Wilson	Р	Р	-	-	•	•	•	-	-	-	-	-	•	•	•	-	-	2	0	0	0
	P	P	-	·	·	-	-	-	-	-	-	-	-	•	-	-	-	2	0	0	0
C. Wooden D. Wyatt	P	Р	-												-	-	-	2	0	0	0

LEGEND:

CAPS=Starter, P=Player was a substitution, N=On Inactive List, X=DID NOT PLAY, NOT=Not on Roster, PS=Practice Squad, R/PUP=Reserve/PUP, IR=Injured Reserve

			WEEKLY INACTIVES
9/10/23	at	Chicago:	Z. Anderson, B. Cox Jr., A. Johnson Jr., C. Jones, S. Rhyan,
			C. Watson, Em. Wilson
9/17/23	at	Atlanta:	Z. Anderson, D. Bakhtiari, B. Cox Jr., A. Johnson Jr., A. Jones,
			C. Jones, C. Watson
SEASON TO	OTALS:	Z. Anderson (2)), D. Bakhtiari (1), B. Cox Jr. (2), A. Johnson Jr. (2), A. Jones (1), C. Jones (2),
		S. Rhyan (1), C.	Watson (2), Em. Wilson (1)



TEAM STATS

GREEN BAY PA	KERS	/ REGU	LAR	SEAS	ON W	VEEK 2	THR	OUGH	SUND	AY, S
WON 1, LOST 1										
09/10	W	38-20)	а	t Chic	cago			62,4	156
09/17	L	24-2	5	а	t Atla	nta			69,2	251
		202	23 TEA	M ST	ATIST	ICS				
								GB	OP	
FIRST DOWNS	shina							32 9		19 23
	sning ssing							20		20
	nalty							- 20		4
	ird Dowr	n-Made/	Att					12/25	9/2	
Th	ird Dowr	n Efficie	ncy				4	8.0%	32.1	%
	urth Dov							1/3		/6
	urth Dov	vn Effici	ency				3	3.3%	66.7	
TOTAL NET YARD								553		57
	g. Per G							276.5 107	378	.5 18
	tal Plays o. Per Pl							5.2		+8 .1
NET YARDS RUS		ay						176		33
	g. Per Ga	ame						88.0	166	
	tal Rush							53		74
	g. Per Ri	ush						3.3		.5
NET YARDS PASS								377		24
	g. Per Ga							188.5	212	
	cked/Yar							2/19	5/2	
	oss Yard							396 52/29	43 69/4	53
	empts/C t. of Con							52/29	62.3	
	d Interce						3	0.0%	02.3	2
PUNTS/AVERAGE		prou					9	/49.8	5/51	
	t Punting	g Avera	ge					39.1	40	.6
PUNT RETURN/A								/18.0	4/9	
KICKOFF RETURN								/27.5	5/20	
NTERCEPTION R		AVG.						/17.5	0/0	
PENALTIES/YARD Fumbles/Ball L							1	6/130 2/0	13/17	/1
TOUCHDOWNS	031							2/0	'	4
	shina							1		2
	ssing							6		2
	turns							1		0
EXTRA POINTS/A								8/8		/2
TWO POINT CONV Field Goals/Att		I/ATT.						0/0 2/2		/2 /6
AVG. TIME OF PO		ON						26:31	33:2	
SCORE BY PERIO	DS	_	Q1	0	2	03	04		OT	PTS
ГЕАМ			7		3	28	14		0	62
			6		9	11	19		0	45
OPPONENTS		TD	RU	PA	RT	K-PAT	FG	2PT	S	PTS
CORING			0	0	0	8/8	2/2	0	0	14
Anders Carlson		0			0	0/0	0/0	0	0	12
Anders Carlson Romeo Doubs		2	Ó	2	0					
DPPONENTS SCORING Anders Carlson Romeo Doubs Aaron Jones		2	1	1	0	0/0	0/0	0	0	12
SCORING Anders Carlson Romeo Doubs Aaron Jones layden Reed		2 2 2	1 0	1 2	Ō	0/0	0/0	ō	ō	12 12
SCORING Anders Carlson Romeo Doubs Aaron Jones layden Reed Quay Walker		2 2 2 1	1 0 0	1 2 0	0	0/0 0/0	0/0 0/0	0 0	0	12 12 6
SCORING Anders Carlson Romeo Doubs Aaron Jones layden Reed Quay Walker Dontayvion Wicks		2 2 1 1	1 0 0 0	1 2 0 1	0 1 0	0/0 0/0 0/0	0/0 0/0 0/0	0 0 0	0 0 0	12 12 6 6
SCORING Anders Carlson Romeo Doubs Aaron Jones layden Reed Quay Walker		2 2 2 1	1 0 0	1 2 0	0	0/0 0/0	0/0 0/0	0 0	0	12 12 6

TEMBER 17, 2023								
RUSHING	NO.		YDS		AVG	LONG		TD
AJ Dillon	28		74		2.6	8		0
Aaron Jones	9		41		4.6	9		1
Jordan Love	5		35		7.0	24		0
Patrick Taylor	6		23		3.8	10		0
Emanuel Wilson	3		5		1.7	7		0
Sean Clifford	1		0		0.0	0		0
Jayden Reed			-2		-2.0	-2		0
TEAM	53		176		3.3	24		1
OPPONENTS	74		333		4.5	19		2
RECEIVING	TAR	NC		YDS	AVG	LON		TD
Jayden Reed	13	6		85	14.2	30		2
Romeo Doubs	8	6		56	9.3	15		2
Luke Musgrave	7	5		75	15.0	37		0
Dontayvion Wicks	6	2		40	20.0	32		1
Samori Toure	5 4	3		24 86	8.0 43.0	16 51		0
Aaron Jones AJ Dillon	4	3		80 25	43.0	12		1
	2	2		25 5	8.3 2.5	4		0
Josiah Deguara Malik Heath	2	2		0	2.5	4		0
Patrick Taylor	1	0		0	0.0	0		0
TEAM	52	2		396	13.7	51		6
OPPONENTS	65	4		453	10.5	45		2
		4.	-					
INTERCEPTIONS	NO.		YDS		AVG	LONG		TD
Quay Walker	1		37		37.0	37t		1
Rasul Douglas	1		-2 35		-2.0	-2 37t		0
TEAM	2		35		17.5	3/1		1
FUMBLES	FUN	1	LST		FF	REC		TD
Jordan Love	1		0		0	1		0
Sean Clifford	1		0		0	1		0
TEAM	2		0		0	2		0
OPPONENTS	1		1		0	0		0
PUNTING	NO.	YDS	AVG	NET	ТВ	IN	LG	В
Daniel Whelan	9	448	49.8	39.1		1	68	0
TEAM	9	448	49.8	39.	1 3	1	68	0
OPPONENTS	5	257	51.4	40.0	6 O	1	54	0
PUNT RETURNS	RET	F	•	YDS	AVG	LON	IC.	TD
Javden Reed	3	1		54	18.0	35	u	0
TEAM	3	1		54	18.0	35		Ŭ
OPPONENTS	4	2		36	9.0	16		0
		-						-
KICKOFF RETURNS	NO. 4		YDS 110		AVG 27.5	LONG 30		DTD 0
Keisean Nixon	4		110		27.5	30		0
TEAM	4		103		27.5	30		
OPPONENTS	Ð		103	-	20.0	33		0
FIELD GOALS	1-19) ;	20-29	3	0-39	40-49		50+
Anders Carlson	0/0		0/0		1/1	0/0		1/1
TEAM	0/0		0/0		1/1	0/0		1/1
OPPONENTS	0/0		3/3		2/2	1/1		0/0
Anders Carlson: (52G) (33G)								

Anders Carlson: (52G) (33G) OPP: (47G, 29G) (24G, 33G, 39G, 25G)

SACKS: Devonte wyatt 1.5, Lukas Van Ness 1.0, Kenny Clark 1.0, Karl Brooks 1.0, Rashan Gary 0.5, TM 5.0, OPP 2.0 FUM/LOST: Sean Clifford 1/0, Jordan Love 1/0, TM 2/0, OPP 1/1

PASSING	ATT	CMP	YDS	CMP%	YDS/ATT	TD	TD%	INT	INT%	LONG	SACK	LOST	RATING
Jordan Love	52	29	396	55.8	7.6	6	11.5	0	0.0	51	2	19	118.8
TEAM	52	29	396	55.8	7.6	6	11.5	0	0.0	51	2	19	118.8
OPPONENTS	69	43	453	62.3	6.6	2	2.9	2	2.9	45	5	29	79.0

DEFENSIVE STATS

2023 REGULAR SEASON GREEN BAY PACKERS DEFENSIVE STATS (THROUGH WEEK 2)

				(тнкоо	GH WEEK 2)					
PLAYER	TKL.	AST.	COMB	TFL	SACKS/SK. YDS.	QBH	FR	FF	INT./YDS.	PD
D. Campbell	11	10	21	0	0.0/0.0	0	0	0	0/0	0
Q. Walker	9	12	21	1	0.0/0.0	1	0	0	1/37	2
D. Savage	11	6	17	1	0.0/0.0	0	0	0	0/0	0
R. Douglas	10	2	12	0	0.0/0.0	0	1	0	1/-2	3
P. Smith	8	3	11	0	0.0/0.0	1	0	0	0/0	0
R. Ford	6	5	11	0	0.0/0.0	0	0	0	0/0	0
K. Nixon	6	3	9	1	0.0/0.0	0	0	0	0/0	0
J. Alexander	8	0	8	0	0.0/0.0	0	0	0	0/0	2
K. Clark	1	7	8	0	1.0/1.0	4	0	1	0/0	0
D. Wyatt	2	4	6	2	1.5/11.0	2	0	0	0/0	0
J. Hollins	3	2	5	0	0.0/0.0	0	0	0	0/0	0
T. Slaton	1	4	5	0	0.0/0.0	1	0	0	0/0	1
K. Enagbare	3	1	4	0	0.0/0.0	0	0	0	0/0	1
L. Van Ness	3	1	4	2	1.0/7.0	1	0	0	0/0	0
I. McDuffie	2	1	3	0	0.0/0.0	0	0	0	0/0	0
J. Owens	2	0	2	0	0.0/0.0	0	0	0	0/0	0
C. Valentine	2	0	2	0	0.0/0.0	0	0	0	0/0	0
K. Brooks	1	1	2	1	1.0/9.0	1	0	0	0/0	0
R. Gary	0	2	2	0	0.5/1.0	1	0	0	0/0	1
E. Wilson	0	2	2	0	0.0/0.0	0	0	0	0/0	0
I. Gaines	1	0	1	0	0.0/0.0	0	0	0	0/0	0
D. Leavitt	1	0	1	0	0.0/0.0	0	0	0	0/0	0
C. Wooden	1	0	1	0	0.0/0.0	0	0	0	0/0	0
TOTALS	92	66	158	8	5.0/29.0	12	1	1	2/35	10

DEFENSIVE SCORES

INT (1) (12:53) (Shotgun) J.Fields pass short middle intended for D.Mooney INTERCEPTED by Q.Walker [K.Clark] at CHI 37. Q.Walker for 37 yards. PENALTY on GB-R.Douglas, Unsportsmanlike Conduct, 15 yards, enforced between downs. @ CHI (09/10/23)

FR (0) Safety (0)

FR (0)

SPECIAL TEAMS BIG PLAYS

REGULAR SEASON DEFENSIVE AND SPECIAL TEAMS STATISTICS ARE BASED ON PRESS BOX STATISTICS.

SPECIAL TEAMS STATS

2023 REGULAR SEASON SPECIAL TEAMS STATS									
PLAYER	TACKLES	SOLO	ASSISTS	FOR FUMBLES	FUMBLE REC	BLKD FG	BLKD PAT	BLKD PUNT	
Jonathan Owens	3	3	0	0	0	0	0	0	
Innis Gaines	2	1	1	0	0	0	0	0	
Josiah Deguara	1	1	0	0	0	0	0	0	
Kingsley Enagbare	1	1	0	0	0	0	0	0	
Isaiah McDuffie	1	1	0	0	0	0	0	0	
Keisean Nixon	1	1	0	0	0	0	0	0	
Eric Wilson	1	1	0	0	0	0	0	0	
2023 TOTALS	10	9	1	0	0	0	0	0	
OPPONENTS	9	6	3	0	0	0	0	0	

WEEK-BY-WEEK NFL RANKINGS

	2023 REGULAR SEASON									
			OFF	ENSE			DEF	ENSE		
DATE	OPPONENT	TOTAL	RUSH	PASS	*POINTS SCORED	TOTAL	RUSH	PASS	*POINTS Scored	
09/10	at Chicago	11	T-18	T-7	2	19	T-25	16	T-13	
09/17	at Atlanta	26	25	23	2	27	30	17	14	

*Points per game

OPPONENT STATS

CEMDED 10

NEW ORLEANS SAINTS	/ REG	ULAR	SEAS	SON	WEEK 2	2 / THI	ROUG	HMC	JNDAY,
WON 2. LOST 0									
09/10 W	16-15	5	T	ennes	isee			70	0.024
09/18 W	20-17	7	a	t Caro	lina			72	2,709
	202	3 TEA	M ST/	ATIST	ICS				
							NO	0)PP.
FIRST DOWNS							38		30
Rushing							12		9
Passing							23		16
Penalty							3		5
Third Down- Third Down							14/32 13.8%		6/26 1.1%
Fourth Down						4	+3.8% 0/0		1/1
Fourth Dowr							0.0%		0%
TOTAL NET YARDS	. 5	01103					692		524
Avg. Per Gar	me						346.0		62.0
Total Plays							138		115
Avg. Per Pla	y						5.0		4.6
NET YARDS RUSHING							203		204
Avg. Per Gar							101.5		02.0
Total Rushe							60		41
Avg. Per Ru:	sh						3.4		5.0
NET YARDS PASSING Avg. Per Gar	~~~						489 244.5		320 60.0
Sacked/Yard							244.5 8/52		60.0 7/31
Gross Yards							541		351
Attempts/Co		ons					70/45		7/38
Pct. of Com		0110					54.3%		.7%
Had Intercep	oted						2		3
PUNTS/AVERAGE						10)/45.1	8/4	43.3
Net Punting	Averag	je					37.9		40.5
PUNT RETURN/AVG.							3/7.3		/8.7
KICKOFF RETURN/AVG.						7	7/22.4		0/0
INTERCEPTION RETURN/A	VG.						3/1.7		10.5
FUMBLES/BALL LOST							2/1	14	2/80 1/1
TOUCHDOWNS							2/1		1
Rushing							2		ò
Passing							1		1
Returns							Ó		Ó
EXTRA POINTS/ATTEMPTS							3/3		0/0
TWO POINT CONVERSION/	ATT.						0/0		1/1
FIELD GOALS/ATTEMPTS							5/5		8/8
AVG. TIME OF POSSESSIO	N						30:45	29	9:15
SCORE BY PERIODS		Q1	Q		Q3	Q4		OT	PTS
TEAM		6		6	17	7		0	36
		9		3	3	17	7	0	32
OPPONENTS				BT	K-PAT	FG	2PT	S	PTS
	TD	RU	PA						110
OPPONENTS SCORING B. Grupe	0	0	0	0	3/3	5/5	0	0	18
OPPONENTS SCORING B. Grupe T. Jones Jr.	0 2	0	0 0	0 0	3/3 0/0	5/5 0/0	ō	0 0	18 12
OPPONENTS SCORING B. Grupe T. Jones Jr. R. Shaheed	0 2 1	0 2 0	0 0 1	0 0 0	3/3 0/0 0/0	5/5 0/0 0/0	0 0	0 0 0	18 12 6
OPPONENTS SCORING B. Grupe T. Jones Jr.	0 2	0	0 0	0 0	3/3 0/0	5/5 0/0	ō	0 0	18 12

PTEMBER 18, 2023								
RUSHING	NO.		YDS		AVG	LONG		TD
T. Hill	12		79		6.6	19		0
J. Williams	27		74		2.7	11		0
T. Jones Jr.	13		39		3.0	6		2
R. Shaheed	2		11		5.5	6		0
D. Carr	6		0		0.0	7		0
TEAM	60		203		3.4	19		2
OPPONENTS	41		204		5.0	26		0
RECEIVING	TAR	NC		YDS	AVG	LOI		TD
C. Olave	21	14		198	14.1	45		0
M. Thomas	17	13		116	9.7	25		0
R. Shaheed	10	9		152	16.9	45		1
J. Johnson	8	5		49	9.8	27		0
T. Hill	3	1		-1	-1.0	0		0
F. Moreau	2	2		20	10.0	14	ļ	0
J. Williams	2	2		7	3.5	5		0
T. Jones Jr.	2	0		0	0.0	0		0
K. Kirkwood		0		0	0.0	0		0
TEAM	67	4		541	12.0	45		1
OPPONENTS	64	31	5	351	9.2	46)	1
INTERCEPTIONS	NO.		YDS		AVG	LONG		TD
M. Maye	1		5		5.0	5		0
P. Adebo	1		0		0.0	0		0
M. Lattimore	1		0		0.0	0		0
TEAM	3		5		1.7	5		0
OPPONENTS	2		21	1	0.5	11		0
FUMBLES	FUN	1	LST		FF	REC		TD
R. Shaheed	1		1		0	0		0
J. Williams	1		0		0	1		0
TEAM	2		1		0	1		0
OPPONENTS	1		1		0	0		0
PUNTING	NO.	YDS	AVG	NET	ТВ	IN	LG	В
L. Hedley	10	451	45.1	37.9	9 1	3	52	0
TEAM	10	451	45.1	37.9	9 1	3	52	0
OPPONENTS	8	346	43.3	40.5	5 O	3	62	0
PUNT RETURNS	RET	F	0	YDS	AVG	LOI	NG	TD
R. Shaheed	3	3		22	7.3	16	5	0
TEAM	3	3		22	7.3	16	i	0
OPPONENTS	6	1		52	8.7	14	Ļ	0
KICKOFF BETURNS	NO.		YDS		AVG	LONG		TD
R. Shaheed	7		157		22.4	27		0
TEAM	7		157		2.4	27		Ŭ
FIELD GOALS	1-19		20-29	2	0-39	40-49		50+
B. Grupe	0/0		3/3		1/1	40-49 0/0		1/1
TEAM	0/0		3/3		1/1	0/0		1/1
OPPONENTS	0/0		2/2		2/2	1/1		3/3
	-,-					./ 1		0/0
B. Grupe: (26G, 33G, 52G) (2	8G, 23	G)						

B. Grupe: (26G, 33G, 52G) (28G, 23G) OPP: (50G, 27G, 31G, 45G, 29G) (52G, 54G, 36G)

2-PI Conv: TM 0-0, OPP 1-1 SACS: C. Granderson 25. M. Maye 1.0, N. Shepherd 1.0, D. Davis 1.0, C. Jordan 0.5, B. Bresee 0.5, P. Werner 0.5, TM 7.0, OPP 8.0 FUM/LOST: R. Shaheed 1/1, J. Williams 1/0, TM 2/1, OPP 1/1

PASSING	ATT	CMP	YDS	CMP%	YDS/ATT	TD	TD%	INT	INT%	LONG	SACK	LOST	RATING
D. Carr	69	44	533	63.8	7.7	1	1.4	2	2.9	45	8	52	80.2
T. Hill	1	1	8	100.0	8.0	0	0.0	0	0.0	8	0	0	100.0
TEAM	70	45	541	64.3	7.7	1	1.4	2	2.9	45	8	52	80.7
OPPONENTS	67	38	351	56.7	5.2	1	1.5	3	4.5	46	7	31	57.5

STATS MATCH-UP: PLAYERS

GREE	EN BAY		NEW C	RLEANS	
	PLAYER	STAT		PLAYER	STAT
OFFENSIVE			OFFENSIVE		
Passing Yards	Jordan Love	396	Passing Yards	Derek Carr	533
Passing Attempts	Jordan Love	52	Passing Attempts	Derek Carr	69
Passing Completions	Jordan Love	29	Passing Completions	Derek Carr	44
Completion Pct.	Jordan Love	55.8%	Completion Pct.	Derek Carr	63.8%
Passing TDs	Jordan Love	6	Passing TDs	Derek Carr	1
Rushing Yards	AJ Dillon	74	Rushing Yards	Taysom Hill	79
Rushing Avg.	Aaron Jones	5	Rushing Avg.	Rashid Shaheed	6
Rushing TDs	Aaron Jones	1	Rushing TDs	Tony Jones Jr.	2
Receptions	Jayden Reed Romeo Doubs	6	Receptions	Chris Olave	14
Receiving Yards	Aaron Jones	86	Receiving Yards	Chris Olave	198
Avg. Yards-Per-Rec	Aaron Jones	43.0	Avg. Yards-Per-Rec	Rashid Shaheed	16.9
Receiving TDs	Jayden Reed Romeo Doubs	2	Receiving TDs	Rashid Shaheed	1
Points	Anders Carlson	14	Points	Blake Grupe	18
DEFENSIVE			DEFENSIVE		
Sacks/Yards	Devonte Wyatt	1.5/11.0	Sacks/Yards	Carl Granderson	2.5/12.0
Int/Yards/Longest	Quay Walker Rasul Douglas	1/37/37T	Int/Yards/Longest	Marcus Maye Marshon Lattimore Paulson Adebo	1/5/5
Solo/Assists/Tackles	De'Vondre Campbell Darnell Savage	11/10/21	Solo/Assists/Tackles	Demario Davis	13/4/17
FF/FR	Rasul Douglas	1/0	FF/FR	Paulson Adebo	1/0
Quarterback Hits	Kenny Clark	4	Quarterback Hits	Carl Granderson	6
Passes Defensed	Rasul Douglas	3	Passes Defensed	Marshon Lattimore	5
Tackles for Loss	Lukas Van Ness Devonte Wyatt	2	Tackles for Loss	Carl Granderson Demario Davis Alontae Taylor	2
SPECIAL TEAMS			SPECIAL TEAMS	-	
ST Tackles	Jonathan Owens	3	ST Tackles	Lonnie Johnson Jr.	2
KO Returns	Keisean Nixon	4	KO Returns	Rashid Shaheed	7
KO Returns Yards (avg)	Keisean Nixon	110 (27.5)	KO Returns Yards (avg)	Rashid Shaheed	157 (22.4)
Punt Returns	Jayden Reed	3	Punt Returns	Rashid Shaheed	
Punt Returns Yards (avg)	Jayden Reed	54 (18.0)	Punt Returns Yards (avg)	Rashid Shaheed	22 (7.3)
Field Goals Made/Att	Anders Carlson	2/2 (100.0%)	Field Goals Made/Att	Blake Grupe	5/5 (100.0%)
Punts	Daniel Whelan	9	Punts	Lou Hedley	10
Punt Yards (Avg/Net Avg)	Daniel Whelan	448 (49.8/39.1)	Punt Yards (Avg/Net Avg)	Lou Hedley	451 (45.1/37.9)

OFFENSE - TEAM STATS - GAME-BY-GAME

	<u> </u>			-	L /	R.			- Sil	0,		_ '		<u> </u>		-		
				23 REC														
	09/10	09/17	09/24	09/28	10/09		10/29	11/05		11/19	11/23	12/03		12/17	12/24	12/31	01/07	
	@ CHI	@ ATL	NO	DET	@ LV	@ DEN	MIN	LAR	@ PIT	LAC	@ DET	KC	@ NYG	ТВ	@ CAR	@ MIN	CHI	Totals
FIRST DOWNS	UIII	AIL	NU	DLI	LV	DLIN	IVIIIN	LAN	FII	LAU	DLI	KU	NIG	ID	UAN	IVIIIN	UIII	101013
Total	15	17																32
Rushing	5	4																9
Passing	10	10																20
Penalty	0	3																3
THIRD DOWNS																		
Attempts	16	9																25
Converted	9	3																12
Percentage	56.3%	33.3%																48.0%
FOURTH DOWNS																		_
Attempts	2	1 0																3
Converted	1 50.0%	0.0%																1 33.3%
Percentage	30.0%	0.0%																33.3%
TOT. OFFENSE	329	224																553
Net Yards Plays	329 60	47																553 107
Avg./Play	5.5	47																5.2
RUSHING	5.0																	
Net Yards	92	84																176
Rush. Att.	32	21																53
Avg./Att.	2.9	4.0																3.3
PASSING																		
Net Yards	237	140																377
Attempts	27	25																52
Completions	15	14																29
Intercepted	0	0																0
Gross Yards	245	151																396
Sacked	1.0	1.0																2.0
Yards Lost	8	11																19
ADVANCES	32	21																53
Rushes Completions	32 15	14																53 29
Totals	47	35																82
Total Drives	11	10																21
PENALTIES																		
Number	9	7																16
Yards	90	40																130
FUMBLES																		
Number	2	0																2
Lost	0	0																0
PUNTING																		
Yards	249	199																448
Punts	5	4																9
Net Avg.	38.6	39.8																39.1
Gross Avg.	49.8	49.8																49.8
SCORING																		
Points	38	24																62
Q1	7 3	0 10																7 13
Q2 Q3	3 14	10																13 28
Q4	14	0																14
OT	0	0																0
TD Rushing	1	Ő																1
TD Passing	3	3																6
TD KO Returns	0	0																0
TD Punt Returns	0	0																0
TD Sp. Teams	0	0																0
TD Def. Returns	1	0																1
FG Attempts	1	1																2
FG Made	1 0	1 0																2 0
Safety	0	0																U 0
2-Pt Attempts 2-Pt Made	0	0																0
TOP	29:17	23:45																26:31
1.01	20.17	20.43																20.01

D	EFI	ENS	ε·	- TI	EA	M	ST/	AT:	5 -	G/	M	E-I	BY-	-G/	۱M	E		
			2023 I	REGUL	AR S	EASOI	V PACI	KERS	GAME	-BY-G	AME I	DEFEN	ISE					
	09/10	09/17	09/24	09/28			10/29	11/05		11/19		12/03		12/17		12/31	01/07	
	@ CHI	@ ATL	NO	DET	@ LV	@	MIN		@ PIT	LAC	@ DET	кс	@ NYG	тв	@ CAD	@	0111	Totals
FIRST DOWNS	СПІ	AIL	NU	DET	LV	DEN	IVITIN	LAR	PII	LAG	DEI	ĸ.	NYG	ID	UAR	IVITIN	UTI	TUTAIS
Total	22	27																49
Rushing	8	15																23
Passing	12	10																22
Penalty	2	2																4
THIRD DOWNS	13	15																28
Attempts Converted	3	6																9
Percentage	23.1%	40.0%																32.1%
FOURTH DOWNS																		
Attempts	2	4																6
Converted	1	3 75.0%																4 66.7%
Percentage	50.0 %	75.0%																00.7 /0
TOT. OFFENSE Net Yards	311	446																757
Plays	70	78																148
Avg./Play	4.4	5.7																5.1
RUSHING																		
Net Yards	122	211																333
Rush. Att.	29 4.2	45 4.7																74 4.5
Avg./Att. PASSING	4.2	4.1							_									4.0
Net Yards	189	235																424
Attempts	37	32																69
Completions	24	19																43
Intercepted	1	1																2
Gross Yards Sacked	216 4.0	237 1.0																453 5.0
Yards Lost	27	2																29
ADVANCES		_																
Rushes	29	45																74
Completions	24	19																43
Totals	53 12	64 10																117 22
Total Drives	12	10																22
PENALTIES Number	7	6																13
Yards	61	110																171
FUMBLES																		
Number	1	0																1
Lost	1	0																1
PUNTING	010	45																257
Yards Punts	212 4	45 1																257
Net Avg.	39.5	45.0																40.6
Gross Avg.	53.0	45.0																51.4
SCORING		-																
Points	20	25																45
Q1 Q2	3 3	3 6																6 9
Q3	8	3																11
Q4	6	13																19
OT	0	0																0
TD Rushing	1	1																2 2
TD Passing TD KO Returns	1	1																2
TD Punt Returns	Ő	Ő																0
TD Sp. Teams	0	0																0
TD Def. Returns	0	0																0
FG Attempts	2 2	4																6
FG Made Safety	2	4																6 0
2-Pt Attempts	2	0																2
2-Pt Made	1	0																1
ТОР	30:43	36:15																33:29

SACKS / QB HITS / PASSES DEFENSED

2023 REGULAR SEASON

QUARTERBA	CK SVUKS
QUANIENDA	PK SHOKS

DATE	OPPONENT	SACKS	YARDS	PLAYERS
09/10	at Chicago	4.0	27	Devonte Wyatt 1.5-11.0, Karl Brooks 1.0-9.0, Lukas Van Ness 1.0-7.0, Kenny Clark 0.5-0.0
09/17	at Atlanta	1.0	2	Kenny Clark 0.5-1.0, Rashan Gary 0.5-1.0
09/24	New Orleans			-
09/28	Detroit			
10/09	at Las Vegas			**
10/22	at Denver			
10/29	Minnesota			
11/05	L.A. Rams			**
11/12	at Pittsburgh			
11/19	L.A. Chargers			
11/23	at Detroit			**
12/03	Kansas City			
12/11	at N.Y. Giants			
12/17	Tampa Bay			**
12/24	at Carolina			**
12/31	at Minnesota			
01/07	Chicago			**
TOTAL	S	5.0	29	DEVONTE WYATT 1.5-11.0, KARL BROOKS 1.0-9.0, KENNY CLARK 1.0-1.0, LUKAS VAN NESS 1.0-7.0, RASHAN GARY 0.5-1.0

			QUARTERBACK HITS
DATE	OPPONENT	QBH	PLAYERS
09/10	at Chicago	6	Kenny Clark 2, Devonte Wyatt 2, Karl Brooks 1, Lukas Van Ness 1
09/17	at Atlanta	6	Kenny Clark 2, Rashan Gary 1, T.J. Slaton 1, Preston Smith 1, Quay Walker 1
09/24	New Orleans		
09/28	Detroit		
10/09	at Las Vegas		
10/22	at Denver		••
10/29	Minnesota		
11/05	L.A. Rams		
11/12	at Pittsburgh		••
11/19	L.A. Chargers		
11/23	at Detroit		
12/03	Kansas City		
12/11	at N.Y. Giants		••
12/17	Tampa Bay		
12/24	at Carolina		
12/31	at Minnesota		
01/07	Chicago		
TOTAL	S	12	KENNY CLARK 4, DEVONTE WYATT 2, KARL BROOKS 1, RASHAN GARY 1, T.J. SLATON 1, PRESTON SMITH 1, Lukas van Ness 1, quay walker 1

			PASSES DEFENSED
DATE	OPPONENT	PD	PLAYERS
09/10	at Chicago	6	Jaire Alexander 1, Rasul Douglas 1, Kingsley Enagbare 1, Rashan Gary 1, T.J. Slaton 1, Quay Walker 1
09/17	at Atlanta	4	Rasul Douglas 2, Jaire Alexander 1, Quay Walker 1
09/24	New Orleans		
09/28	Detroit		
10/09	at Las Vegas		
10/22	at Denver		
10/29	Minnesota		
11/05	L.A. Rams		
11/12	at Pittsburgh		
11/19	L.A. Chargers		
11/23	at Detroit		••
12/03	Kansas City		••
12/11	at N.Y. Giants		
12/17	Tampa Bay		
12/24	at Carolina		
12/31	at Minnesota		••
01/07	Chicago		
TOTAL	S	10	RASUL DOUGLAS 3, JAIRE ALEXANDER 2, QUAY WALKER 2, KINGSLEY ENAGBARE 1, RASHAN GARY 1, T.J. Slaton 1

INTERCEPTIONS - FUMBLES

INTERCEPTIONS		(AS OF SEP 19, 2023, 11:23 AM CDT)	2023 : REGULAR SEASON
PACKERS INTERCEPTIONS			
PLAYERS	TIMES	WHERE/WHEN	
Quay Walker	1	1 at Chicago - (9/10)	
Rasul Douglas	1	1 at Atlanta - (9/17)	
2023 TOTALS	2		

	(AS	OF SEP 19, 20	123, 11:23 AM CDT)	202	3 : REGULAR SEASON
PLAYER	FUMBLES	LOST	OWN RECOVERED	OWN REC YARDS	FUMBLED GAMES
Sean Clifford	1	0	1	-1	0 - at Chicago (9/10);
Jordan Love	1	0	1	0	0 - at Chicago (9/10);
2023 TOTALS	2	0	2	-1	

INDIVIDUAL GXG STATS: PASSING

		202	3 REGUL	AR SEAS	ON INDI	VIDUAL (GAME-	BY-GAME	STATS				
PASSING:							RDAN L						
DATE OPP.	ATT	CMP	YDS	CMP%	Y/A	Y/C	TD	TD%	INT	INT%	LG	SK/YD	RATE
09/10 at Chicago	27	15	245	55.6%	9.1	16.3	3	11.1%	0	0.0%	51	1/8	123.2
09/17 at Atlanta	25	14	151	56.0%	6.0	10.8	3	12.0%	0	0.0%	32t	1/11	113.5
09/24 New Orleans													
09/28 Detroit													
10/09 at Las Vegas													
10/22 at Denver													
10/29 Minnesota													
11/05 L.A. Rams													
11/12 at Pittsburgh													
11/19 L.A. Chargers													
11/23 at Detroit													
12/03 Kansas City													
12/11 at N.Y. Giants													
12/17 Tampa Bay													
12/24 at Carolina													
12/31 at Minnesota													
01/07 Chicago													
TOTALS	52	29	396	55.8%	7.6	13.7	6	11.5%	0	0.0%	51	2/19	118.8
CAREER TOTALS	135	79	1,002	58.5%	7.4	0.0	9	6.7%	3	2.2%	63t	5/42	94.7

INDIVIDUAL GXG STATS: RUSHING

						12301	- 84 - C	1.1	6							
			2023	REGU	LAR SI	EASON	INDIV	DUAL (GAME-	BY-GA	ME ST	ATS				
RUSH	HING:		A.	I DILLO	DN			AAR	ON JO	NES			JOF	RDAN L	OVE	
DATE	OPP.	NO.	YDS	AVG	LG	TD	NO.	YDS	AVG	LG	TD	NO.	YDS	AVG	LG	TD
09/10	at Chicago	13	19	1.5	7	0	9	41	4.6	9	1	3	12	4.0	9	0
09/17	at Atlanta	15	55	3.7	8	0		ON	INACTIVE	IST	2	23	11.5	24	0	
09/24	New Orleans															
09/28	Detroit															
10/09	at Las Vegas															
10/22	at Denver															
10/29	Minnesota															
11/05	L.A. Rams															
11/12	at Pittsburgh															
11/19	L.A. Chargers															
11/23	at Detroit															
12/03	Kansas City															
12/11	at N.Y. Giants															
12/17	Tampa Bay															
12/24	at Carolina															
12/31	at Minnesota															
01/07	Chicago															
TOTA	LS	28	74	2.6	8	0	9	41	4.6	9	1	5	35	7.0	24	0
CARE	ER TOTALS	447	1,889	4.2	36	14	1,044	5,325	5.1	77t	44	18	61	3.4	24	0

RUSI	HING:		JAY	DEN R	EED			EMAN	UEL W	ILSON	
DATE	OPP.	NO.	YDS	AVG	LG	TD	NO.	YDS	AVG	LG	TD
09/10	at Chicago	1	-2	-2.0	-2	0		ON	INACTIVE L	.IST	
09/17	at Atlanta	0	0	0.0		0	3	5	1.7	7	0
09/24	New Orleans										
09/28	Detroit										
10/09	at Las Vegas										
10/22	at Denver										
10/29	Minnesota										
11/05	L.A. Rams										
11/12	at Pittsburgh										
11/19	L.A. Chargers										
11/23	at Detroit										
12/03	Kansas City										
12/11	at N.Y. Giants										
12/17	Tampa Bay										
12/24	at Carolina										
12/31	at Minnesota										
01/07	Chicago										
TOTA	LS	1	-2	-2.0	-2	0	3	5	1.7	7	0
CARE	ER TOTALS	1	-2	-2.0	0	0	3	5	1.7	7	0

INDIVIDUAL GXG STATS: RECEIVING

		20	22 DEC		CEASON		IDUAL (V CAM	ESTAT	0				
RECEIVING:			AH DEG		SEASUR			J DILLO		COIMI	3	BUI	MEO DO		
DATE OPP.	NO.	YDS	AVG	LG	TD	NO.	YDS	AVG	LG	TD	NO.	YDS	AVG	LG	TD
09/10 at Chicago	0	0	0.0		0	2	17	8.5	12	0	4	26	6.5	13	2
09/17 at Atlanta	2	5	2.5	4	0	1	8	8.0	8	0	2	30	15.0	15	0
09/24 New Orleans															
09/28 Detroit															
10/09 at Las Vegas															
10/22 at Denver															
10/29 Minnesota															
11/05 L.A. Rams															
11/12 at Pittsburgh															
11/19 L.A. Chargers															
11/23 at Detroit															
12/03 Kansas City															
12/11 at N.Y. Giants															
12/17 Tampa Bay															
12/24 at Carolina															
12/31 at Minnesota															
01/07 Chicago															
TOTALS	2	5	2.5	4	0	3	25	8.3	12	0	6	56	9.3	15	2
CAREER TOTALS	41	376	9.2	62t	2	67	565	8.4	50	2	48	481	10.0	26	5

RECE	IVING:		AAF	ION JOI	NES			LUKE	MUSG	RAVE			JA	/DEN RE	ED	
DATE	OPP.	NO.	YDS	AVG	LG	TD	NO.	YDS	AVG	LG	TD	NO.	YDS	AVG	LG	TD
09/10	at Chicago	2	86	43.0	51	1	3	50	16.7	37	0	2	48	24.0	30	0
09/17	at Atlanta		ON	INACTIVE L	IST		2	25	12.5	17	0	4	37	9.3	10t	2
09/24	New Orleans															
09/28	Detroit															
10/09	at Las Vegas															
10/22	at Denver															
10/29	Minnesota															
11/05	L.A. Rams															
11/12	at Pittsburgh															
11/19	L.A. Chargers															
11/23	at Detroit															
12/03	Kansas City															
12/11	at N.Y. Giants															
12/17	Tampa Bay															
12/24	at Carolina															
12/31	at Minnesota															
01/07	Chicago															
TOTA	LS	2	86	43.0	51	1	5	75	15.0	37	0	6	85	14.2	30	2
CARE	ER TOTALS	244	1,929	7.9	67t	18	5	75	15.0	37	0	6	85	14.2	30	2

RECEIVING:		SAN	IORI TO	URE			DONT	AYVION	WICKS	
DATE OPP.	NO.	YDS	AVG	LG	TD	NO.	YDS	AVG	LG	TD
09/10 at Chicago	2	18	9.0	16	0	0	0	0.0		0
09/17 at Atlanta	1	6	6.0	6	0	2	40	20.0	32t	1
09/24 New Orleans										
09/28 Detroit										
10/09 at Las Vegas										
10/22 at Denver										
10/29 Minnesota										
11/05 L.A. Rams										
11/12 at Pittsburgh										
11/19 L.A. Chargers										
11/23 at Detroit										
12/03 Kansas City										
12/11 at N.Y. Giants										
12/17 Tampa Bay										
12/24 at Carolina										
12/31 at Minnesota										
01/07 Chicago										
TOTALS	3	24	8.0	16	0	2	40	20.0	32t	1
CAREER TOTALS	8	106	13.3	37t	1	2	40	20.0	32t	1

INDIVIDUAL GXG STATS: DEFENSIVE

										_	_		_		_								_															_
												ULA	IR S	EAS	ON	ND	VID	UAL		ENS			E-B	Y-G	AME	ST	ATS											
						AIR														RL B													CAN		LL			
DATE	OPP.	8	A	TK	TFL	TFL					FR	FF	PR	PD	8	A	TK	TFL	TFLY		SKY	INT	FR	FF	PR	PD	8	A	TK	TFL	TFLY			INT	FR	FF	PR	PD
09/10	at Chicago	3	0	3	0	0	0	0.0 0	0.0	0	0	0	0	1	1	0	1	1	9	1.0	9.0	0	0	0	1	0	4	3	7	0	0	0.0	0.0	0	0	0	0	0
09/17	at Atlanta	5	0	5	0	0	0	0.0 0	0.0	0	0	0	0	1	0	1	1	0	0	0.0	0.0	0	0	0	0	0	7	7	14	0	0	0.0	0.0	0	0	0	0	0
09/24	New Orleans			_	-											-		-												-				-				
09/28	Detroit																																					
10/09	at Las Vegas																																					
10/22	at Denver																																					
10/29	Minnesota																																					_
11/05	L.A. Rams																																					_
11/12	at Pittsburgh																																					
11/19	L.A. Chargers																																					
11/23	at Detroit																																					_
12/03	Kansas City																																					
12/11	at N.Y. Giants																																					
12/17	Tampa Bay																																					
12/24	at Carolina																																					_
12/31	at Minnesota																																					
01/07	Chicago																																					_
TOTAL	S	8	0	8	0	0	0	I.O ().O	0	0	0	0	2	1	1	2	1	9	1.0	9.0	0	0	0	1	0	11	10	21	0	0	0.0	0.0	0	0	0	0	0
CAREE	R TOTALS	202	65	267	11	48	1	.5 7	7.0	10	1	2	2	70	1	1	2	1	9	1.0	9.0	0	0	0	1	0	471	253	724	37	131	9.5	69.5	7	2	8	20	27

		_																																		
						K	ENNY	CLA					RASI	JL DO	UGI	LAS								KII	NGS	LEY EN/	AGB/	١RE								
DATE	OPP.	8	A	TK	TFL	TFL)	r SK	SKY	IN	FR	FF	PR	PD	8	A	TK	TFL	TFLY	SK S	KY	INT	FR	FF	PR	PD	S	A	TK	TFL	TFLY	SK SK	(INT	FR	FF	PR	PD
09/10	at Chicago	0	2	2	0	0	0.5	0.0	0	0	1	2	0	6	2	8	0	0	0.0 0	.0	0	1	0	0	1	1	0	1	0	0	0.0 0.0	0 0	0	0	0	1
09/17	at Atlanta	1	5	6	0	0	0.5	1.0	0	0	0	2	0	4	0	4	0	0	0.0 0	.0	1	0	0	0	2	2	1	3	0	0	0.0 0.0	0 0	0	0	0	0
09/24	New Orleans																																			
09/28	Detroit																																			
10/09	at Las Vegas																																			
10/22	at Denver																																			
10/29	Minnesota																																			
11/05	L.A. Rams																																			
11/12	at Pittsburgh																																			
11/19	L.A. Chargers																																			
11/23	at Detroit																																			
12/03	Kansas City																																			
12/11	at N.Y. Giants																																			
12/17	Tampa Bay																																			
12/24	at Carolina																																			
12/31	at Minnesota																																			
01/07	Chicago																																			
TOTAL	S	1	7	8	0	0	1.0	1.0	0	0	1	4	0	10	2	12	0	0	0.0 0	.0	1	1	0	0	3	3	1	4	0	0	0.0 0.0	1 0	0	0	0	1
CAREE	R TOTALS	234	190	424	43	172	27.5	189.0	0 0	6	6	78	6	265	53	318	15	31	1.0 0	.0	15	1	2	2	63	21	14	35	5	17	3.0 8.0	0 1	0	0	8	4

			RUDY FORD A TK IFL TK SK NT FR FP PP PD 1 3 4 0 0.00.0.0 0															R/	ASHA	N GAF	Y									JUS	TIN I	IOLL	INS				
DATE	OPP.	8	A	TK	TFL					FR	FF	PR	PD	8	A	TK	TFL					FR	FF	PR	PD	8	A	TK				SKY		FR	FF	PR	PD
09/10	at Chicago	1	3	4	0	0	0.	0.00	0	0	0	0	0	0	0	0	0	0	0.0	0.0	0	0	0	0	1	0	2	2	0	0	0.0	0.0	0	0	0	0	0
09/17	at Atlanta	5	2	7	0	0	0.	0.00	0	0	0	0	0	0	2	2	0	0	0.5	1.0	0	0	0	1	0	3	0	3	0	0	0.0	0.0	0	0	0	0	0
09/24	New Orleans		_									_	_		-		-					_					_		_								
09/28	Detroit																																				
10/09	at Las Vegas																																				
10/22	at Denver																																				
10/29	Minnesota																																				
11/05	L.A. Rams																																				
11/12	at Pittsburgh																																				
11/19	L.A. Chargers																																				
11/23	at Detroit																																				
12/03	Kansas City																																				_
12/11	at N.Y. Giants																																				
12/17	Tampa Bay																																				
12/24	at Carolina																																				
12/31	at Minnesota																																				
01/07	Chicago																																				
TOTAL	.S	6	5	11	0	0	0.	0.0 0	0	0	0	0	0	0	2	2	0	0	0.5	1.0	0	0	0	1	1	3	2	5	0	0	0.0	0.0	0	0	0	0	0
CAREE	ER TOTALS	77	33	110	2	2	n	5 2.5	4	1	1	2	6	81	65	146	23	136	23 0	161.0	0	4	3	59	3	63	43	106	9	55	9 5	89.5	0	1	3	15	3

 IOTALS
 0
 5
 1
 0
 0
 0
 0
 0
 0
 2
 2
 0
 0
 1
 1
 3
 2
 5
 0
 0
 0
 0
 0
 0
 0
 0
 0
 0
 0
 0
 0
 0
 0
 0
 0
 0
 0
 0
 0
 0
 0
 0
 0
 0
 0
 0
 0
 0
 0
 0
 0
 0
 0
 0
 0
 0
 0
 0
 0
 0
 0
 0
 0
 0
 0
 0
 0
 0
 0
 0
 0
 0
 0
 0
 0
 0
 0
 0
 0
 0
 0
 0
 0
 0
 0
 0
 0
 0
 0
 0
 0
 0
 0
 0
 0
 0
 0
 0
 0
 0
 0
 0
 0
 0
 0
 0</t

						DAL	LIN	I LE	AVI	TT									ISAL	AH I	ACDL	IFFI	E								KEI	SEA	N ND	KON				
DATE	OPP.	8	A	TK	TFL	TFL	í SI	K SK	(Y I	NT	FR	FF	PR	PD	S	A	TK	TFL	. TFL	Y SI	SKY	INT	FR	FF	PR	PD	S	A	TK	TFL	TFLY	SK	SKY	INT	FR	FF	PR	PD
09/10	at Chicago	1	0	1	0	0	0.	0 0.	0	0	0	0	0	0	2	1	3	0	0	0.	0.0 0	0	0	0	0	0	6	1	7	1	4	0.0	0.0 0	0	0	0	0	0
09/17	at Atlanta	0	0	0	0	0	0.	0 0.	0	0	0	0	0	0	0	0	0	0	0	0.	0.0 0	0	0	0	0	0	0	2	2	0	0	0.0	0.0	0	0	0	0	0
09/24	New Orleans																																					
09/28	Detroit																																					
10/09	at Las Vegas																																					
10/22	at Denver																																					
10/29	Minnesota																																					
11/05	L.A. Rams																																					
11/12	at Pittsburgh																																					
11/19	L.A. Chargers																																					
11/23	at Detroit																																					
12/03	Kansas City																																					
12/11	at N.Y. Giants																																					
12/17	Tampa Bay																																					
12/24	at Carolina																																					
12/31	at Minnesota																																					
01/07	Chicago																																					
TOTAL	.s	1	0	1	0	0	0.	0 0.	0	0	0	0	0	0	2	1	3	0	0	0.	0.0 0	0	0	0	0	0	6	3	9	1	4	0.0	0.0	0	0	0	0	0
CAREE	R TOTALS	17	16	33	0	0	0.	0 0.	0	0	1	0	0	4	21	12	33	0	0	0.	0.0 0	0	0	0	0	0	35	11	46	2	6	0.0	0.0	1	0	1	2	3

INDIVIDUAL GXG STATS: DEFENSIVE

					J	ONA	TH/	۹N 0۱	NEN	s								DARI	NELL	SAV	AGE									Τ.	J. SI	LATO	N				
DATE	OPP.	S	Α	TK	TFL	TFL)	(SI	(SKY	INT	FR	FF	PR	PD	S	Α	TK	TFL	TFLY	SK	SKY	INT	FR	FF	PR	PD	S	Α	TK	TFL	TFLY	SK	SKY	INT	FR	FF	PR	PD
09/10	at Chicago	2	0	2	0	0	0.0	0.0 0	0	0	0	0	0	5	4	9	1	7	0.0	0.0	0	0	0	0	0	0	1	1	0	0		0.0		0	0	0	1
09/17	at Atlanta	0	0	0	0	0	0.0	0.0 0	0	0	0	0	0	6	2	8	0	0	0.0	0.0	0	0	0	0	0	1	3	4	0	0	0.0	0.0	0	0	0	1	0
09/24	New Orleans																																				
09/28	Detroit																																				
10/09	at Las Vegas																																				
10/22	at Denver																																				
10/29	Minnesota																																				
11/05	L.A. Rams																																				
11/12	at Pittsburgh																																				
11/19	L.A. Chargers																																				
11/23	at Detroit																																				
12/03	Kansas City																																				
12/11	at N.Y. Giants																																				
12/17	Tampa Bay																																				
12/24	at Carolina																																				
12/31	at Minnesota																																				
01/07	Chicago																																				
TOTAL		2	0	2	0	0		0.0	0	0	0	0	0	11	6	17	1		0.0		0	0	0	0	0	1	4	5	0	0		0.0	0	0	0	1	1
CAREE	R TOTALS	94	49	143	0	0	1.	0.0 0	1	1	0	1	5	198	75	273	9	30	1.0	10.0	9	2	2	3	33	30	29	59	2	0	1.0	4.5	0	0	0	3	3

																																					_
					_			IN SM				_							GTON					_							AS VA				_		
DATE	OPP.	S	Α	TK	TFL	TFL	SK	SKY	INT	FR	FF	PR	PD	S	A	TK	TFL	TFLY	SK		INT	FR	FF	PR	PD	S	A	TK	TFL	TFLY			INT	FR	FF	PR F	D
09/10	at Chicago	4	1	5	0	0	0.0	0.0	0	0	0	0	0	2	0	2	0	0	0.0	0.0	0	0	0	0	0	2	0	2	1	7	1.0	7.0	0	0	0	1 (0
09/17	at Atlanta	4	2	6	0	0	0.0	0.0	0	0	0	1	0	0	0	0	0	0	0.0	0.0	0	0	0	0	0	1	1	2	1	1	0.0	0.0	0	0	0	0 1	0
09/24	New Orleans																																				
09/28	Detroit																																				
10/09	at Las Vegas																																				
10/22	at Denver																																				
10/29	Minnesota																																				
11/05	L.A. Rams																																				
11/12	at Pittsburgh																																				
11/19	L.A. Chargers																																				
11/23	at Detroit																																				
12/03	Kansas City																																				
12/11	at N.Y. Giants																																				
12/17	Tampa Bay																																				
12/24	at Carolina																																				
12/31	at Minnesota																																				_
01/07	Chicago																																				_
TOTAL		8	3	11	0	0	0.0	0.0	0	0	0	1	0	2	0	2	0	0	0.0	0.0	0	0	0	0	0	3	1	4	2	8	1.0	7.0	0	0	0	1	0
CAREE	R TOTALS	245	143	388	65	348	58.0	422.5	i 5	5	7	137	22	2	0	2	0	0	0.0	0.0	0	0	0	0	0	3	1	4	2	8	1.0	7.0	0	0	0	1	0

						QL	IAY	WAL	KEF	1									ER	RIC V	ILSO	DN									COL	BY W	000	DEN				
DATE	OPP.						Y SK		Y II	ΤF	R F		RP	D					TFLY		SKY	INT					S				TELY	SK	SKY					PD
09/10	at Chicago	1	3	4	1	0	0.0	0.0) .	1 () (() 1		0	2	2	0	0	0.0	0.0	0	0	0	0	0	1	0	1	0	0	0.0	0.0	0	0	0	0	0
09/17	at Atlanta	8	9	17	0	0	0.0	0.0) () () (1	1 1		0	0	0	0	0	0.0	0.0	0	0	0	0	0	0	0	0	0	0	0.0	D.O	0	0	0	0	0
09/24	New Orleans													Т	_							-		_					_							_		
09/28	Detroit																																					_
10/09	at Las Vegas																																					
10/22	at Denver													Т																								_
10/29	Minnesota																																					
11/05	L.A. Rams																																					
11/12	at Pittsburgh																																					
11/19	L.A. Chargers																																					_
11/23	at Detroit																																					-
12/03	Kansas City																																					
12/11	at N.Y. Giants																																					
12/17	Tampa Bay																																					
12/24	at Carolina													Τ																								_
12/31	at Minnesota																																					
01/07	Chicago													T					_												_							
TOTAL		9	12	21	1	0	0.0	0.0) .	1 () (1	12	2	0	2	2	0	0	0.0	0.0	0	0	0	0	0	1	0	1	0	0	0.0	0.0	0	0	0	0	0
CAREE	R TOTALS	82	58	140	6	8	1.5	i 13.	5 '	1	3	1	5 9	1	38	122	260	20	87	9.0	53.5	4	2	1	20	9	1	0	1	0	0	0.0	0.0	0	0	0	0	0

						DEV	ONT	E WY	ATT				_
						TFL							
DATE	OPP.	8	A	TK	TFL	<u> Y </u>		SKY	INT	FR	FF	PR	PD
09/10	at Chicago	2	1	3	2	12	1.5	11. 0	0	0	0	2	0
09/17	at Atlanta	0	3	3	0	0	0.0	0.0	0	0	0	0	0
09/24	New Orleans												
09/28	Detroit												
10/09	at Las Vegas												
10/22	at Denver												
10/29	Minnesota												
11/05	L.A. Rams												
11/12	at Pittsburgh												
11/19	L.A. Chargers												
11/23	at Detroit												
12/03	Kansas City												
12/11	at N.Y. Giants												
12/17	Tampa Bay												
12/24	at Carolina												
12/31	at Minnesota												
01/07	Chicago												
TOTAL	S	2	4	6	2	12	1.5	11. 0	0	0	0	2	0
CAREE	R TOTALS	10	11	21	2	12	3.0	17. 5	0	0	1	5	1

INDIVIDUAL GXG STATS: FIELD GOALS

_					KG (A 173)	170405					
			2023	REGULAR SE	ASON INDIVI	DUAL GAME	-BY-GAME ST	ATS			
FIELD	GOALS:					ANDERS	CARLSON				
DATE	OPP.	0-19	20-29	30-39	40-49	50+	TOTAL	FGM	FGA	PCT	LG
09/10	at Chicago	0/0	0/0	0/0	0/0	1/1	1/1	1	1	100.0%	52
09/17	at Atlanta	0/0	0/0	1/1	0/0	0/0	1/1	1	1	100.0%	33
09/24	New Orleans										
09/28	Detroit										
10/09	at Las Vegas										
10/22	at Denver										
10/29	Minnesota										
11/05	L.A. Rams										
11/12	at Pittsburgh										
11/19	L.A. Chargers										
11/23	at Detroit										
12/03	Kansas City										
12/11	at N.Y. Giants										
12/17	Tampa Bay										
12/24	at Carolina										
12/31	at Minnesota										
01/07	Chicago										
TOTAL	S	0/0	0/0	1/1	0/0	1/1	2/2	2	2	100.0%	52

INDIVIDUAL GXG STATS: PUNTING

					1954				/
			2023 REGUL	AR SEASON IND	IVIDUAL GAME	-BY-GAME STATS	5		
PUNTI	NG:				DANIEL	WHELAN			
DATE	OPP.	NO.	YDS	AVG	ТВ	IN 20	LG	NET	BLK
09/10	at Chicago	5	249	49.8	2	1	68	38.6	0
09/17	at Atlanta	4	199	49.8	1	0	59	39.8	0
09/24	New Orleans								
09/28	Detroit								
10/09	at Las Vegas								
10/22	at Denver								
10/29	Minnesota								
11/05	L.A. Rams								
11/12	at Pittsburgh								
11/19	L.A. Chargers								
11/23	at Detroit								
12/03	Kansas City								
12/11	at N.Y. Giants								
12/17	Tampa Bay								
12/24	at Carolina								
12/31	at Minnesota								
01/07	Chicago								
TOTAL	S	9	448	49.8	3	1	68	39.1	0

INDIVIDUAL GXG STATS: KICKOFF RETURNS

			286				
		2	023 REGULAR SEASO	N INDIVIDUAL GAME-	BY-GAME STATS		
KICKO	FF RETURNS:			KEISEAN	NIXON		
DATE	OPP.	NO.	YDS	AVG	LG	FC	TD
09/10	at Chicago	2	55	27.5	28	0	0
09/17	at Atlanta	2	55	27.5	30	0	0
09/24	New Orleans						
09/28	Detroit						
10/09	at Las Vegas						
10/22	at Denver						
10/29	Minnesota						
11/05	L.A. Rams						
11/12	at Pittsburgh						
11/19	L.A. Chargers						
11/23	at Detroit						
12/03	Kansas City						
12/11	at N.Y. Giants						
12/17	Tampa Bay						
12/24	at Carolina						
12/31	at Minnesota						
01/07	Chicago						
TOTAL	.S	4	110	27.5	30	0	0

INDIVIDUAL GXG STATS: PUNT RETURNS

		2	2023 REGULAR SEASO	N INDIVIDUAL GAME-	BY-GAME STATS		
PUNT	RETURNS:			JAYDEN	I REED		
DATE	OPP.	NO.	YDS	AVG	LG	FC	TD
09/10	at Chicago	3	54	18.0	35	0	0
09/17	at Atlanta	0	0	0.0	0	1	0
09/24	New Orleans						
09/28	Detroit						
10/09	at Las Vegas						
10/22	at Denver						
10/29	Minnesota						
11/05	L.A. Rams						
11/12	at Pittsburgh						
11/19	L.A. Chargers						
11/23	at Detroit						
12/03	Kansas City						
12/11	at N.Y. Giants						
12/17	Tampa Bay						
12/24	at Carolina						
12/31	at Minnesota						
01/07	Chicago						
TOTAL	.S	3	54	18.0	35	1	0

INDIVIDUAL SINGLE-GAME HIGHS

2023 REGULAR SEASON PACKERS Touchdowns	2	Jayden Reed	at Falcons	09/1
louonuowna	2	Romeo Doubs	at Bears	09/1
		Aaron Jones	at Bears	09/1
Passes Attempted	27	Jordan Love	at Bears	03/
Passes Completed	15	Jordan Love	at Bears	09/
Completion Percentage	56.0	Jordan Love	at Falcons	09/
Passing Yards	245	Jordan Love	at Pacons at Bears	09/1
ards Per Attempt	9.1	Jordan Love	at Bears	09/
Touchdown Passes	3	Jordan Love	at Bears at Falcons	09/
I UUGIIUUWII FASSES	3	Jordan Love	at Pacons at Bears	09/
Pass Receptions	4	Jayden Reed	at Bears	09/
ass neceptions	4	Romeo Doubs	at Paicons at Bears	09/
Dessiving Varda	86	Aaron Jones	at Bears	09/
Receiving Yards	2			09/
Fouchdown Receptions	2	Jayden Reed	at Falcons	
		Romeo Doubs	at Bears	09/
Rushing Yards	55	AJ Dillon	at Falcons	09/
Rushing Attempts	15	AJ Dillon	at Falcons	09/
Rushing Average	4.6	Aaron Jones	at Bears	09/
Rushing Touchdowns	1	Aaron Jones	at Bears	09/
fards From Scrimmage	127	Aaron Jones	at Bears	09/
Combined Net Yards	127	Aaron Jones	at Bears	09/
nterceptions Made	1	Rasul Douglas	at Falcons	09/
		Quay Walker	at Bears	09/
NT Return Yards	37	Quay Walker	at Bears	09/
lackles	17	Quay Walker	at Falcons	09/*
Sacks	1.5	Devonte Wyatt	at Bears	09/*
Punts	5	Daniel Whelan	at Bears	09/*
Punts Inside the 20	1	Daniel Whelan	at Bears	09/1
Punting Average	49.8	Daniel Whelan	at Falcons	09/
		Daniel Whelan	at Bears	09/1
Punt Returns	3	Jayden Reed	at Bears	09/
Punt Return Yards	54	Jayden Reed	at Bears	09/
Cickoff Returns	2	Keisean Nixon	at Falcons	09/*
		Keisean Nixon	at Bears	09/*
Cickoff Return Yards	55	Keisean Nixon	at Falcons	09/
		Keisean Nixon	at Bears	09/
Field Goals Attempted	1	Anders Carlson	at Falcons	09/
		Anders Carlson	at Bears	09/
Field Goals Made	1	Anders Carlson	at Falcons	09/1
		Anders Carlson	at Bears	09/1

2023 REGULAR SEASON GREEN BAY PACKERS LONGEST PLAYS

LULU HEUULAH ULAUUN UHEEN DAT				
Run From Scrimmage	24	Jordan Love	at Falcons	09/17
Touchdown Run	1	Aaron Jones	at Bears	09/10
Passing Long	51	Jordan Love	at Bears	09/10
Touchdown Pass Long	35	Jordan Love	at Bears	09/10
Pass Reception	51	Aaron Jones	at Bears	09/10
Touchdown Reception	35	Aaron Jones	at Bears	09/10
Interception Return	37	Quay Walker	at Bears	09/10
Longest INT Return for TD	37	Quay Walker	at Bears	09/10
Punt Return	35	Jayden Reed	at Bears	09/10
Kickoff Return	30	Keisean Nixon	at Falcons	09/17
Punt	68	Daniel Whelan	at Bears	09/10
Field Goal	52	Anders Carlson	at Bears	09/10
Field Goal Attempt	52	Anders Carlson	at Bears	09/10

SCORING DRIVES

			PACKERS	S 2023	REGUL	R SEASON SC	ORING DRI\	/ES		
			DRIVE				FIRST			
DATE	OPPONENT	ACQUIRED	START F	PLAYS	YARDS	Q TIME	DOWNS	SCORING PLAY	GB	OPP
09/10	at Chicago	Downs	CHI 40	11	40	Q1 5:23	4	R. Doubs: 8-yard pass from J. Love	7	0
		Punt	GB 44	6	22	Q2 1:12	1	A. Carlson: 52-yard FG	10	6
		Kickoff Punt	GB 25 CHI 42	8	75 42	Q3 4:41	3	A. Jones: 1-yard run	17 24	6 6
		Kickoff	GB 39	4 5	42 61	Q3 1:39 Q3 2:29	1 3	A. Jones: 35-yard pass from J. Love Q4: R. Doubs: 4-yard pass from J.	24	ь 14
		NICKUII	00.39	5	01		-	Love	-	14
09/17	at Atlanta	Kickoff	GB 16	11	84	Q1 5:17	5	Q2: J. Reed: 9-yard pass from J.	7	3
		Downs	GB 41	10	44	Q2 5:45	3	Love	10	3
		Punt	GB 35	6	65	Q3 3:58	4	A. Carlson: 33-yard FG	17	9
		Kickoff	GB 22	4	78	Q3 2:11	4	D. Wicks: 32-yard pass from J. Love	24	12
								J. Reed: 10-yard pass from J. Love		
09/24										
09/28										
10/09										
40/00	-									
10/22										
10/29										
11/05										
11/12										
11/19										
11/23										
12/03										
12/11										
12/17										
12/24										
12/31										
01/07										
	AVG			7.2	56.8	3:37	3.1			
	TOTALS			65	511	32:35	28			

DRIVE CHARTS - OPENING DRIVES

						20	23 R	EGULA	R SEA	SON							
					PAC	KERS							OPPO	NENT			
FIRST HALF SECOND HALF						F	FIRST HALF SECOND HALF						F				
DATE	OPPONENT	PLAYS	YDS	TIME	RESULT	PLAYS	YDS	TIME	RESULT	PLAYS	YDS	TIME	RESULT	PLAYS	YDS	TIME	RESULT
09/10	09/10 at Chicago 11 40 5:23 TD 8					75	4:41	TD	6	28	3:29	Downs	3	-2	2:14	Punt	
09/17	at Atlanta	3	37	1:06	Punt	6	65	3:58	TD	3	16	1:24	INT	3	-5	0:31	Punt

DRIVE EFFICIENCY - GAME-BY-GAME

						(THROUG	H WEEK 2)						
DATE	TEAMS	DRIVES	3/0UT	TD	FGA	FGM	PNT	DWN	TRN	SAF	CLK	POINTS	PTS/DRV	EFF
9/10	Green Bay	11	3	4	1	1	5	1	0	0	0	31	2.82	0.455
	at Chicago	12	4	2	2	2	4	1	2	0	1	20	1.67	0.333
9/17	Green Bay	10	5	3	1	1	4	1	0	0	1	24	2.40	0.400
	at Atlanta	10	2	2	4	4	1	1	1	0	1	25	2.50	0.600
9/24	Green Bay													
	New Orleans													
9/28	Green Bay													
	Detroit													
10/9	Green Bay													
	at Las Vegas													
10/22	Green Bay													
	at Denver													
10/29	Green Bay													
	Minnesota													
11/5	Green Bay													
	L.A. Rams													
11/12	Green Bay													
	at Pittsburgh													
11/19	Green Bay													
	L.A. Chargers													
11/23	Green Bay													
	at Detroit													
12/3	Green Bay													
	Kansas City													
12/11	Green Bay													
	at N.Y. Giants													
12/17	Green Bay													
	Tampa Bay													
12/24	Green Bay													
	at Carolina													
12/31	Green Bay													
	at Minnesota													
1/7	Green Bay													
	Chicago													
TOTALS	PACKERS	21	8	7	2	2	9	2	0	0	1	55	2.62	0.429
	OPPONENTS	22	6	4	6	6	5	2	3	0	2	45	2.05	0.455

2023 REGULAR SEASON GREEN BAY PACKERS DRIVES ENDED BY...

YARDS GAINED BY DOWN

PACKERS 2023 REGULAR SEASON YARDS GAINED BY DOWN PACKERS OPPONENT						PA				GULAR	SEA	SON	YARDS	GAIN	IED B'	Y DOW	/N		OPPC	ONEN	т				
		1	ST DO	WN	21	ID DO	WN	3F	ID DO	WN	4	TH DO	WN	- 13	ST DO	WN	21	ND DO	WN	3F	RD DO	WN	41	'H DO	WN
Date	Opponent	Att	Yds	Avg	Att	Yds	Avg	Att	Yds	Avg	Att	Yds	Avg	Att	Yds	Avg	Att	Yds	Avg	Att	Yds	Avg	Att	Yds	Avg
09/10	at Chicago	23	102	4.4	19	65	3.4	16	131	8.2	2	40	20.0	31	134	4.3	24	137	5.7	13	40	3.1	2	6	3.0
09/17	at Atlanta	22	132	6.0	15	60	4.0	9	32	3.6	0	0	0.0	35	196	5.6	24	107	4.5	15	117	7.8	4	26	6.5
09/24	New Orleans																								
09/28	Detroit																								
10/09	at Las Vegas																								
10/22	at Denver																								
10/29	Minnesota																								
11/05	L.A. Rams																								
11/12	at Pittsburgh																								
11/19	L.A. Chargers																								
11/23	at Detroit																								
12/03	Kansas City																								
12/11	at N.Y. Giants																								
12/17	Tampa Bay																								
12/24	at Carolina																								
12/31	at Minnesota																								
01/07	Chicago																								
	TOTALS	45	234	5.2	34	125	3.7	25	163	6.5	2	40	20.0	66	330	5.0	48	244	5.1	28	157	5.6	6	32	5.3

THIRD-DOWN EFFICIENCY

			PAUN	cho zuzo n	15 2023 REGULAR SEASON I HIRD-DOWN EFFICIENCE							
						CKERS						
Date	Opponent	3rd & 1	3rd & 2	3rd & 3	3rd & 4	3rd & 5	3rd & 6	3rd & 7	3rd & 8	3rd & 9	3rd & 10+	Total
09/10	at Chicago	2/2	1/2	0/0	0/0	1/1	1/2	0/0	2/4	0/0	2/5	9/16
09/17	at Atlanta	1/2	1/1	0/0	0/0	0/0	0/1	0/0	0/1	0/0	1/4	3/9
09/24	New Orleans											
09/28	Detroit											
10/09	at Las Vegas											
10/22	at Denver											
10/29	Minnesota											
11/05	L.A. Rams											
11/12	at Pittsburgh											
11/19	L.A. Chargers											
11/23	at Detroit											
12/03	Kansas City											
12/11	at N.Y. Giants											
12/17	Tampa Bay											
12/24	at Carolina											
12/31	at Minnesota											
01/07	Chicago											
	TOTALS	3/4	2/3	0 / 0	0/0	1/1	1/3	0 / 0	2/5	0/0	3/9	12 / 25
		75.0%	66.7%	0.0%	0.0%	100.0%	33.3%	0.0%	40.0%	0.0%	33.3%	48.0%
		3RD &	1-3:5/7=	71.4%	3RD &	4-6:2/4=	50.0%	3R	D & 7-10+:	5 / 14 = 35.	7%	

OPPONENT 2023 REGULAR SEASON THIRD-DOWN EFFICIENCY

			UFFUI	ENT 2023 F				FFICIENCI				
						PONENT						
Date	Opponent	3rd & 1	3rd & 2	3rd & 3	3rd & 4	3rd & 5	3rd & 6	3rd & 7	3rd & 8	3rd & 9	3rd & 10+	Total
09/10	at Chicago	0/1	1/1	0/1	0/0	1/2	0/0	1/2	0/0	0/1	0/5	3/13
09/17	at Atlanta	0/2	1/1	3/4	0/0	0/0	0/1	1/2	0/1	0/1	1/3	6 / 15
09/24	New Orleans											
09/28	Detroit											
10/09	at Las Vegas											
10/22	at Denver											
10/29	Minnesota											
11/05	L.A. Rams											
11/12	at Pittsburgh											
11/19	L.A. Chargers											
11/23	at Detroit											
12/03	Kansas City											
12/11	at N.Y. Giants											
12/17	Tampa Bay											
12/24	at Carolina											
12/31	at Minnesota											
01/07	Chicago											
	TOTALS	0/3	2/2	3 / 5	0 / 0	1/2	0/1	2/4	0/1	0/2	1/8	9 / 28
		0.0%	100.0%	60.0%	0.0%	50.0%	0.0%	50.0%	0.0%	0.0%	12.5%	32.1%
		3RD &	1-3: 5 / 10 =	: 50.0%	3RD &	4-6:1/3=	33.3%	3RD & 7-10+: 3 / 15 = 20.0%				

FOURTH-DOWN EFFICIENCY

				2023 RE	GULAR SE	ASON FOU	RTH-DOW	N EFFICIEN	CY				
				PAC						OPPC			
Date	Opponent	4th & 1	4th & 2	4th & 3	4th & 4	4th & 5+	Total	4th & 1	4th & 2	4th & 3	4th & 4	4th & 5+	Total
09/10	at Chicago	0/0	0/0	1/1	0/0	0/1	1/2	0/1	0/0	0/0	0/0	1/1	1/2
09/17	at Atlanta	0/0	0/0	0/0	0/0	0/1	0/1	2/2	0/0	0/0	1/2	0/0	3/4
09/24	New Orleans												
09/28	Detroit												
10/09	at Las Vegas												
10/22	at Denver												
10/29	Minnesota												
11/05	L.A. Rams												
11/12	at Pittsburgh												
11/19	L.A. Chargers												
11/23	at Detroit												
12/03	Kansas City												
12/11	at N.Y. Giants												
12/17	Tampa Bay												
12/24	at Carolina												
12/31	at Minnesota												
01/07	Chicago												
	TOTALS	0/0	0/0	1/1	0 / 0	0/2	1/3	2/3	0/0	0 / 0	1/2	1/1	4/6
		0.0%	0.0%	100.0%	0.0%	0.0%	33.3%	66.7%	0.0%	0.0%	50.0%	100.0%	66.7%

INSIDE THE 20

DATE	OPPONENT	OFFENSE	DEFENSE
09/10	at Chicago	TD - Pass TD - Run	FG - 29 yards TD - Run
		TD - Pass	10 - Null
09/17	at Atlanta	TD - Pass	FG - 24 yards
		FG - 33 yards TD - Pass	TD - Pass
		TD - Pass	FG - 33 yards
			TD - Řun
00/04			FG - 25 yards
09/24	New Orleans	-	
09/28	Detroit		
10/09	at Las Vegas		
10/22	at Denver		
10/29	Minnesota		
11/05	L.A. Rams	-	
11/12	at Pittsburgh		
11/19	L.A. Chargers	-	
11/23	at Detroit		
12/03	Kansas City		
12/11	at N.Y. Giants		
12/17	Tampa Bay		
12/24	at Carolina		
12/31	at Minnesota		
01/07	Chicago		

	OFFENSE	DEFENSE
Inside the 20	6	7
Scores	6	7
Touchdowns	5	3
Field Goals	1	4
Total Points in 20	38	31
Fumbles	0	0
Interceptions	0	0
Missed Field Goals	0	0
Lost on Downs	0	0
End of Half/Game	0	0
TDs Outside	2	1
Red-Zone Percentage	83.3	42.9

GOAL-TO-GO SITUATIONS

DATE	OPPONENT	OFFENSE	DEFENSE
09/10	at Chicago	TD - Pass	Field Goal - 29 yards
	, i i i i i i i i i i i i i i i i i i i	TD - Run	TD - Run
		TD - Pass	
09/17	at Atlanta	TD - Pass	Field Goal - 24 yards
		TD - Pass	TD - Pass
09/24	New Orleans		
09/28	Detroit		
10/09	at Las Vegas		
10/22	at Denver		
10/29	Minnesota		
11/05	L.A. Rams		
11/12	at Pittsburgh		
11/19	L.A. Chargers		
11/23	at Detroit		
12/03	Kansas City		
12/11	at N.Y. Giants		
12/17	Tampa Bay		
12/24	at Carolina		
12/31	at Minnesota		
01/07	Chicago		

OFFENSE DEFENSE

Goal-To-Go Situations	5	4
Scores	5	4
Touchdowns	5	2
Field Goals	0	2
Total Points	35	18
Fumbles	0	0
Interceptions	0	0
Missed Field Goals	0	0
Missed Field Goals (G2G)	0	0
Lost on Downs	0	0
End of Half/Game	0	0
Goal-to-Go Percentage	100.0	50.0

BIG PLAYS OF 20+ YARDS

DATE	OPPONENT	QTR	PACKERS PLAYER	RUN	PASS	DOWN	RESULT	QTR	OPP. PLAYER	RUN	PASS	DOWN	RESULT
09/10	at Chicago	2	Jordan Love -> Jayden Reed		30	3-10-GB 44	FG	1	Justin Fields -> Darnell Mooney		23	1-10-CHI 34	FG
		3	Jordan Love -> Aaron Jones		51	2-3-GB 42	TD	3	Justin Fields -> Darnell Mooney		20t	2-9-GB 20	TD
		3	Jordan Love -> Aaron Jones		35t	4-3-CHI 35	TD						
		4	Jordan Love -> Luke Musgrave		37	1-10-CHI 41	TD						
09/17	at Atlanta	1	Jordan Love run	24		3-10-ATL 43	TD	2	Desmond Ridder -> Drake London		22	3-15-ATL 12	Downs
		3	Jordan Love -> Dontayvion Wicks		32t	1-10-ATL 32	TD	4	Desmond Ridder -> Mack Hollins		45	3-3-ATL 43	TD
								4	Desmond Ridder -> Bijan Robinson		29	1-10-ATL 47	FG
								4	Desmond Ridder -> Drake London		24	1-10-ATL 27	FG
09/24			-						-				
09/28			-										
10/09													
10/22			-										
10/29													
11/05													
11/12									**				
11/19													
11/23									**				
12/03													
12/11									**				
12/17													
12/24													
12/31													
01/07			-										

BIG PLAYS: RUSH 10+, RECEPTIONS 20+, RETURNS 30+

			RUSHES				RECEPTIONS				RETURNS		
DATE	OPPONENT	GAIN	PLAYER	QTR	RESULT	GAIN	PLAYER	QTR	RESULT	GAIN	PLAYER	QTR	RESULT
09/10	at Chicago	10	Patrick Taylor	4	Downs	30	Jayden Reed	2	FG	35	Jayden Reed (PR)	3	Punt
						51	Aaron Jones	3	TD	37t	Quay Walker (INT)	4	INT
						35t	Aaron Jones	3	TD				
						37	Luke Musgrave	4	TD				
09/17	at Atlanta	24	Jordan Love	1	TD	32t	Dontayvion Wicks	3	TD	30	Keisean Nixon (KR)	3	TD
09/24	New Orleans												
09/28	Detroit												
10/09	at Las Vegas												
10/22	at Denver												
10/29	Minnesota												
11/05	L.A. Rams												
11/12	at Pittsburgh												
11/19	L.A. Chargers												
11/23	at Detroit												
12/03	Kansas City												
12/11	at N.Y. Giants												
12/17	Tampa Bay												
12/24	at Carolina												
12/31	at Minnesota												
01/07	Chicago												

- result within the same drive

BIG-YARDAGE GAMES

2023 REGULAR SEASON BIG-YARDAGE GAMES [none]

	2023 OPPONENTS BIG-YARDAGE GAMES									
	100-YARD RUSHERS									
DATE	OPPONENT	PLAYER	ATT.	YDS.	AVG.	LG	TD			
9/17	at Atlanta	Bijan Robinson	19	124	6.5	19	0			

COMPLETIONS BY DISTANCE

	2023 REGULAR SEASON										
DATE	OPPONENT	QUARTERBACK	LOSS	0-9	10-19	20-29	30-39	40-49	50+		
09/10	at Chicago	Love		7 (2)	4		3 (1)		1		
09/17	at Atlanta	Love		8 (1)	5 (1)		1 (1)				
09/24	New Orleans										
09/28	Detroit										
10/09	at Las Vegas										
10/22	at Denver										
10/29	Minnesota										
11/05	L.A. Rams										
11/12	at Pittsburgh										
11/19	L.A. Chargers										
11/23	at Detroit										
12/03	Kansas City										
12/11	at N.Y. Giants										
12/17	Tampa Bay										
12/24	at Carolina										
12/31	at Minnesota										
01/07	Chicago										
PL	AYER TOTALS	Love		15 (3)	9 (1)		4 (2)		1		
		TEAM TOTALS		15 (3)	9 (1)		4 (2)		1		

WEEKLY INDIVIDUAL STATISTICAL LEADERS

			2023 REGUL	AR SEASON GRE	EN BAY PACKERS W	EEK-BY-WEEK	LEADERS (THROUGH WEE	K 2)		
		SCORING	PASSING YARDS	CARRIES	RUSHING YARDS	RECEPTIONS	RECEIVING YARDS	TACKLES	SOLO TACKLES	SACKS
DATE	OPPONENT	PLAYER NO.	PLAYER NO.	PLAYER NO.	PLAYER NO.	PLAYER NO.	PLAYER NO.	PLAYER NO.	PLAYER NO.	PLAYER NO
09/10	at Bears	A. Jones 12 R. Doubs	J. Love 245	A. Dillon 13	A. Jones 41	R. Doubs 4	A. Jones 86		R. Douglas 6 K. Nixon	D. Wyatt 1.5
09/17	at Falcons	J. Reed 12	J. Love 151	A. Dillon 15	A. Dillon 55	J. Reed 4	D. Wicks 40	Q. Walker 17	Q. Walker 8	K. Clark 0.5 R. Gary
09/24	Saints									
09/28	Lions									
10/09	at Raiders									
10/22	at Broncos									
10/29	Vikings									
11/05	Rams									
11/12	at Steelers									
11/19	Chargers									
11/23	at Lions									
12/03	Chiefs									
12/11	at Giants									
12/17	Buccaneers									
12/24	at Panthers									
12/31	at Vikings									
01/07	Bears									
MOST TIN (INCLUDI		A. JONES 1 R. DOUBS J. REED	J. LOVE 2	A. DILLON 2	A. DILLON 1 A. JONES			Q. WALKER	R. DOUGLAS 1 K. NIXON Q. WALKER	D. WYATT 1 K. Clark R. Gary

							OPPONENTS					
		SCORING	PASSING YAF	RDS	CARRIES		RUSHING YARDS	RECEPTIONS	RECEIVING YARDS	TACKLES	SOLO TACKLES	SACKS
DATE	OPPONENT	PLAYER NO	PLAYER N	10.	PLAYER N	10.	PLAYER NO.	PLAYER NO	PLAYER NO.	PLAYER NO.	PLAYER NO.	PLAYER NO.
09/10	at Bears	R. Johnson 6 D. Mooney C. Santos	J. Fields 2		K. Herbert J. Fields	9	J. Fields 59	R. Johnson 6	D. Mooney 53	T. Edwards 14	T. Edmunds 7	Y. Ngakoue 1.0
09/17	at Falcons	Y. Koo 13	D. Ridder 2	37	B. Robinson	19	B. Robinson 124	D. London 6	D. London 67	K. Elliss 6	K. Elliss 6	K. Elliss 1.0
09/24	Saints											
09/28	Lions											
10/09	at Raiders											
10/22	at Broncos											
10/29	Vikings											
11/05	Rams											
11/12	at Steelers											
11/19	Chargers											
11/23	at Lions											
12/03	Chiefs											
12/11	at Giants											
12/17	Buccaneers											
12/24	at Panthers											
12/31	at Vikings											
01/07	Bears											

TURNOVER CHART

	2023 REGULAR SEASON - D	FFENSIVE TAKEAWAYS			
DATE OPPONENT	TAKEAWAY	QTR.	SCORE	YD-LINE	RESULT
09/10 at Chicago	R. Douglas FR (K. Clark FF)	3	24-6	CHI-28	Punt
	Q. Walker INT (J. Fields)	4	38-14	CHI-37	TD
09/17 at Atlanta	R. Douglas INT (D. Ridder)	1	0-0	GB-42	Punt
09/24					
09/28					
10/09					
10/22					
10/29					
11/05					
11/12					
11/19					
11/23					
12/03					
12/11					
12/17					
12/24					
12/31					
01/07					

			2023 REGULAR SEASON - OFFENSIVE GIVEAWAYS				
DATE	OPPONENT	TAKEAWAY		QTR.	SCORE	YD-LINE	RESULT
	at Chicago	None					
09/17	at Atlanta	None					
09/24							
09/28							
10/09							
10/22							
10/29							
11/05							
11/12							
11/19							
11/23							
12/03							
12/11							
12/17							
12/24							
12/31							
01/07							

	2023 REGULAR SEA	SON - TURNOVERS
Offense:	0 Giveaways 0 Points (0 TD, 0 FG)	Ratio
Defense:	3 Takeaways 7 Points (1 TD, 0 FG)	+3 (3 takes, 0 gives)
Special Teams:	0 Giveaways 0 Points (0 TD, 0 FG)	Points Off Turnovers Ratio
	0 Takeaways 0 Points (0 TD, 0 FG)	+7 (7 scored, 0 allowed)

TAKEAWAY/GIVEAWAY CHART

DATE	ODDONIENT	GB +/-		POINTS OFF	GB	POINTS OFF	POINTS OFF
DATE	OPPONENT	RATIO	TAKES	TAKES	GIVES	GIVES	TO RATIO
09/10	at Chicago	+2	2 (1 FUM, 1 INT)	7	0 (0 FUM, 0 INT)	0	+7
09/17	at Atlanta	+1	1 (0 FUM, 1 INT)	0	0 (0 FUM, 0 INT)	0	0
09/24							
09/28							
10/09							
10/22							
10/29							
11/05							
11/12							
11/19							
11/23							
12/03							
12/11							
12/17							
12/24							
12/31							
01/07							
	TOTALS	+3	3 (1 FUM, 2 INT)	7	0 (0 FUM, 0 INT)	0	+7

INDIVIDUAL SINGLE-GAME HIGHS

		S INDIVIDUAL SINGLE-GAME		00/47	La -	Dualus I an dan	at Estado	00.11
Fouchdowns	2	Jayden Reed	at Falcons	09/17	1	Drake London	at Falcons	09/
		Romeo Doubs	at Bears	09/10		Desmond Ridder	at Falcons	09/
		Aaron Jones	at Bears	09/10		Roschon Johnson	at Bears	09/
	07	landar Lana	-+ D	00/40	07	Darnell Mooney	at Bears	09/
Passes Attempted	27	Jordan Love	at Bears	09/10	37	Justin Fields	at Bears	09/
Passes Completed	15	Jordan Love	at Bears	09/10	24 64.8	Justin Fields	at Bears	09/
Completion Percentage	56.0	Jordan Love	at Falcons	09/17		Justin Fields	at Bears	09/
Passing Yards	245	Jordan Love	at Bears	09/10	237	Desmond Ridder	at Falcons	09/
ards Per Attempt	9.1	Jordan Love	at Bears	09/10	7.4	Desmond Ridder	at Falcons	09/
ouchdown Passes	3	Jordan Love	at Falcons	09/17	1	Desmond Ridder	at Falcons	09/
		Jordan Love	at Bears	09/10		Justin Fields	at Bears	09/
Pass Receptions	4	Jayden Reed	at Falcons	09/17	6	Drake London	at Falcons	09/
		Romeo Doubs	at Bears	09/10	07	Roschon Johnson	at Bears	09/
Receiving Yards	86	Aaron Jones	at Bears	09/10	67	Drake London	at Falcons	09/
ouchdown Receptions	2	Jayden Reed	at Falcons	09/17	1	Drake London	at Falcons	09/
		Romeo Doubs	at Bears	09/10	101	Darnell Mooney	at Bears	09/
Rushing Yards	55	AJ Dillon	at Falcons	09/17	124	Bijan Robinson	at Falcons	09/
Rushing Attempts	15	AJ Dillon	at Falcons	09/17	19	Bijan Robinson	at Falcons	09/
lushing Average	4.6	Aaron Jones	at Bears	09/10	6.6	Justin Fields	at Bears	09/
Rushing Touchdowns	1	Aaron Jones	at Bears	09/10	1	Desmond Ridder	at Falcons	09/
(0	407	A		00/42	470	Roschon Johnson	at Bears	09/
ards From Scrimmage	127	Aaron Jones	at Bears	09/10	172	Bijan Robinson	at Falcons	09/
Combined Net Yards	127	Aaron Jones	at Bears	09/10	172	Bijan Robinson	at Falcons	09/
nterceptions Made	1	Rasul Douglas	at Falcons	09/17				
		Quay Walker	at Bears	09/10				
nterceptions Thrown					1	Desmond Ridder	at Falcons	09/
						Justin Fields	at Bears	09/
NT Return Yards	37	Quay Walker	at Bears	09/10				
ackles	17	Quay Walker	at Falcons	09/17	14	T.J. Edwards	at Bears	09/
Sacks	1.5	Devonte Wyatt	at Bears	09/10	1.0	Kaden Elliss	at Falcons	09/
	-	B		00// 0		Yannick Ngakoue	at Bears	09/
Punts	5	Daniel Whelan	at Bears	09/10	4	Trenton Gill	at Bears	09/
Punts Inside the 20	1	Daniel Whelan	at Bears	09/10	1	Trenton Gill	at Bears	09/
Punting Average	49.8	Daniel Whelan	at Falcons	09/17	53.0	Trenton Gill	at Bears	09/
	_	Daniel Whelan	at Bears	09/10				
Punt Returns	3	Jayden Reed	at Bears	09/10	2	Mike Hughes	at Falcons	09/
				00// 0		Trent Taylor	at Bears	09/
Punt Return Yards	54	Jayden Reed	at Bears	09/10	20	Mike Hughes	at Falcons	09/
lickoff Returns	2	Keisean Nixon	at Falcons	09/17	4	Tyler Scott	at Bears	09/
		Keisean Nixon	at Bears	09/10				
lickoff Return Yards	55	Keisean Nixon	at Falcons	09/17	84	Tyler Scott	at Bears	09/
		Keisean Nixon	at Bears	09/10				
ield Goals Attempted	1	Anders Carlson	at Falcons	09/17	4	Younghoe Koo	at Falcons	09/
		Anders Carlson	at Bears	09/10				
ield Goals Made	1	Anders Carlson	at Falcons	09/17	4	Younghoe Koo	at Falcons	09/
		Anders Carlson	at Bears	09/10				
	00551		(0					
		BAY PACKERS LONGEST PLAY		00/47	40	Dilan Dahiman	at Falsan	0.0
Run From Scrimmage	24	Jordan Love	at Falcons	09/17	19	Bijan Robinson	at Falcons	09/
ouchdown Run	1	Aaron Jones	at Bears	09/10	6	Desmond Ridder	at Falcons	09/
Passing Long	51	Jordan Love	at Bears	09/10	45	Desmond Ridder	at Falcons	09/
ouchdown Pass Long	35	Jordan Love	at Bears	09/10	20	Justin Fields	at Bears	09/
Pass Reception	51	Aaron Jones	at Bears	09/10	45	Mack Hollins	at Falcons	09/
ouchdown Reception	35	Aaron Jones	at Bears	09/10	20	Darnell Mooney	at Bears	09/
nterception Return	37	Quay Walker	at Bears	09/10				
ongest INT Return for T		Quay Walker	at Bears	09/10				
Punt Return	35	Jayden Reed	at Bears	09/10	16	Mike Hughes	at Falcons	09/
Cickoff Return	30	Keisean Nixon	at Falcons	09/17	33	Tyler Scott	at Bears	09/
Punt	68	Daniel Whelan	at Bears	09/10	54 (2)	Trenton Gill	at Bears	09/
Field Goal	52	Anders Carlson	at Bears	09/10	47	Cairo Santos	at Bears	09/
Field Goal Attempt	52	Anders Carlson	at Bears	09/10	47 (2)	Cairo Santos	at Bears	09/

TEAM RECORD WHEN...

		ENS NEGULAR SI	EASON RECORD WHEN		
	2023			2023	
CATEGORY	SEASON	FROM 1992	CATEGORY	SEASON	FROM 199
	W-L-T	W-L-T		W-L-T	W-L-T
PACKERS AT HOME	0-0	188-59-2	ON SUNDAY NIGHT	0-0	34-18
PACKERS ON THE ROAD	1-1	127-124	ON THURSDAY NIGHT	0-0	14-11
PACKERS ON GRASS	1-0	260-107-2	ON MONDAY NIGHT	0-0	30-22
PACKERS ON ARTIFICIAL TURF	0-1	55-76	ON SATURDAY	0-0	6-1
PACKERS IN DOMES	0-0	44-45			
PACKERS OUTDOORS	1-0	260-133-2	KICKOFF AT 12:00 CDT	0-1	161-90-2
			KICKOFF AT 3:00/3:05/3:15/3:35 CDT	1-0	70-40
PACKERS SCORE FIRST	1-0	201-70-2			
OPPONENT SCORES FIRST	0-1	112-113	VS. NFC	1-1	239-133-2
			VS. OWN DIVISION OVERALL	1-0	137-68-2
PACKERS LEAD AFTER 1ST QUARTER	1-0	174-48-1	VS. OWN DIVISION AT HOME	0-0	79-22-2
PACKERS TRAIL AFTER 1ST QUARTER	0-1	66-87	VS. OWN DIVISION ON THE ROAD	1-0	58-46
PACKERS LEAD AT HALFTIME	1-1	241-46-2	VS. AFC	0-0	76-50
PACKERS TRAIL AT HALFTIME	0-0	58-117-1			
SCORE TIED AT HALFTIME	0-0	16-19	OPPONENTS HAVE 100-YARD RUSHER	0-1	55-59-1
PACKERS LEAD AFTER 3RD QUARTER	1-1	264-32-2	WITH A 300-YARD PASSER	0-0	85-41
PACKERS TRAIL AFTER 3RD QUARTER	0-0	33-143-1	VERSUS A 100-YARD RECEIVER	0-0	96-69-2
GAME GOES TO OVERTIME	0-0	13-9-2	VERSUS A 300-YARD PASSER	0-0	49-34-2
			WITH A 100-YARD RECEIVER	0-0	65-43
PACKERS HAVE 100-YARD RUSHER	0-0	87-21-1			
PACKERS HAVE 300 NET PASSING YARDS	0-0	85-41			
PACKERS HAVE 100-YARD RECEIVER	0-0	147-60			

THE LAST TIME

BY PACKERS

BY OPPONENT

BT PAUKERS	8400000	BY UPPONENT
+ No		FOO words Dhills Diversion Over Diversi 40/40/46
* Never Has Happened *	500+ YARDS PASSING	503 yards, Philip Rivers vs. San Diego, 10/18/15
43 att., Aaron Rodgers @ Detroit, 11/06/22	40+ PASS ATTEMPTS	46 att., Dak Prescott vs. Dallas, 11/13/22
55 att., Aaron Rodgers @ Detroit, 12/29/19	50+ PASS ATTEMPTS	53 att., Mitchell Trubisky vs. Chicago, 12/15/19
429 yards, Aaron Rodgers vs. Oakland, 10/20/19	400+ YARDS PASSING	463 yards, Dak Prescott @ Dallas, 10/06/19
341 yards, Aaron Rodgers vs. Chicago, 12/12/21	300+ YARDS PASSING	310 yards, Tua Tagovailoa @ Miami, 12/25/22
* Never Has Happened *	SEVEN TOUCHDOWN PASSES	* Never Has Happened *
6 tds, Aaron Rodgers (1, 4, 73, 40, 56, 18) vs. Chicago, 11/09/14	SIX TOUCHDOWN PASSES	6 tds, Tommy Kramer (23, 13, 36, 2, 17, 7) @ Minnesota, 09/28/86
5 tds, Aaron Rodgers vs. Oakland, 10/20/19	FIVE TOUCHDOWN PASSES	5 tds, Jameis Winston @ New Orleans, 09/12/21
4 tds, Aaron Rodgers: (2, 38, 23, 3) vs. Chicago, 12/12/21	FOUR TOUCHDOWN PASSES	4 tds, Kirk Cousins: (14, 3, 75, 22) vs. Minnesota 09/16/18
3 tds, Jordan Love: (9, 32, 10) @ Atlanta, 09/17/23	THREE TOUCHDOWN PASSES	3 tds, Dak Prescott: (3, 5, 35) vs. Dallas, 11/13/22
* Never Has Happened *	SEVEN INTERCEPTIONS THROWN	* Never Has Happened *
6, Tom O'Malley vs. Detroit, 09/17/50	SIX INTERCEPTIONS THROWN	6, Don Horn vs. Denver, 09/26/71
5 ints, Brett Favre @ Cincinnati, 10/30/05	FIVE INTERCEPTIONS THROWN	5 ints, Russell Wilson vs. Seattle, 12/11/16
4 ints, Brett Favre vs. Chicago, 12/25/05	FOUR INTERCEPTIONS THROWN	4 ints, Baker Mayfield vs. Cleveland, 12/25/21
3 ints, Aaron Rodgers @ Detroit, 11/06/22	THREE INTERCEPTIONS THROWN	3 ints, Kirk Cousins vs. Minnesota, 01/01/23
2 ints, Aaron Rodgers @ Philadelphia, 11/27/22	TWO INTERCEPTIONS THROWN	2 ints, Justin Fields @ Chicago, 12/04/22
	RUSHING	
* Never Has Happened *	300+ YARDS RUSHING	* Never Has Happened *
218 yards, Ahman Green vs. Denver, 12/28/03	200+ YARDS RUSHING	210 yards, Adrian Peterson vs. Minnesota, 12/02/12
168 yards, Aaron Jones vs. Detroit, 09/20/20	150-199 YARDS RUSHING	157 yards, Jalen Hurts @ Philadelphia, 11/27/22
111 yards, Aaron Jones vs. Minnesota, 01/01/23	100+ YARDS RUSHING	124 yards, Bijan Robinson @ Atlanta, 09/17/23
111 yards, Aaron Jones vs. Minnesota, 01/01/23	100-149 YARDS RUSHING	124 yards, Bijan Robinson @ Atlanta, 09/17/23
106 yards/106 yards, DeShawn Wynn/Ryan Grant vs. Detroit, 12/28/08	TWO 100-YARD RUSHERS	157 yards/143 yards, Jalen Hurts/Miles Sanders @ Philadelphia, 11/27/22
111 yards, Aaron Jones vs. Minnesota, 01/01/23	75+ YARDS RUSHING	124 yards, Bijan Robinson @ Atlanta, 09/17/23
55 yards, AJ Dillon @ Atlanta, 09/17/23	50-74 YARDS RUSHING	59 yards, Justin Fields @ Chicago, 09/10/23
* Never Has Happened *	FIVE TOUCHDOWNS RUSHING	* Never Has Happened *
4 tds, Aaron Jones: (18, 3, 5, 1) @ Dallas, 10/06/19	FOUR TOUCHDOWNS RUSHING	4 tds, DeAngelo Williams: (1, 1, 1, 1) vs. Carolina 11/30/08
3 tds, Aaron Jones: (5, 1, 13) vs. Carolina, 11/10/19	THREE TOUCHDOWNS RUSHING	3 tds, Dalvin Cook: (21, 1, 1) vs. Minnesota, 11/01/20
2 tds, AJ Dillon: (8, 1) vs. L.A. Rams, 12/19/22	TWO TOUCHDOWNS RUSHING	2 tds, Jamaal Williams: (1, 1) vs. Detroit, 01/08/23
Brandon Jackson: (6, 4)/Ryan Grant: (3, 56) vs. Seattle, 12/27/09	TWO PLAYERS WITH TWO TDS RUSHING	Tony Dorsett (9, 33)/Robert Newhouse (14, 3) vs Dallas, 11/12/78
1 td, Edgar Bennett (3, 1, 13)/Reggie Cobb (9)/ Brett Favre (36) @ Chicago, 10/31/94	THREE PLAYERS WITH ONE TD RUSHING	1 td, Alfred Anderson (8)/Ted Brown (12)/Darrir Nelson (12) vs. Minnesota, 12/07/86
31 att., Ryan Grant vs. Indianapolis, 10/19/08	30+ RUSHING ATTEMPTS	30 att., Dalvin Cook vs. Minnesota, 11/01/20
* Never Has Happened *	40+ RUSHING ATTEMPTS	40 att., Shaun Alexander @ Seattle, 11/27/06
* Never Has Happened *	400+ YARDS RUSHING (TEAM)	* Never Has Happened *
303 yards, Green Bay 37, Baltimore Colts 14 @ Green Bay, 10/18/53	300+ YARDS RUSHING (TEAM)	363 yards, Philadelphia 40, Green Bay 33 @ Philadelphia, 11/27/22
207 yards, Green Bay 31, Dallas 28 vs. Dallas, 11/13/22	200+ YARDS RUSHING (TEAM)	363 yards, Philadelphia 40, Green Bay 33 @ Philadelphia, 11/27/22
	RECEIVING	
123 yards/115 yards, Marquez Valdes- Scantling/Davante Adams @ Minnesota, 11/21/21	TWO 100-YARD RECEIVERS	143 yards/103 yards, Jaylen Waddle/Tyreek Hill @ Miami, 12/25/22
104 yards, Christian Watson vs. Detroit, 01/08/23	100+ YARDS RECEIVING	143 yards/103 yards, Jaylen Waddle/Tyreek Hill @ Miami, 12/25/22
206 yards, Davante Adams @ Cincinnati, 10/10/21	200+ YARDS RECEIVING	226 yards, Amari Cooper @ Dallas, 10/06/19
* Never Has Happened *	300+ YARDS RECEIVING	* Never Has Happened *

	THE LAST TIME	
3 tds, Christian Watson: (58, 39, 7) vs. Dallas, 11/13/22	THREE TOUCHDOWN RECEPTIONS	3 tds, Vincent Jackson: (23, 5, 29) @ San Diego 11/06/11
2 tds, Jayden Reed: (9, 10) @ Atlanta, 09/17/23	TWO TOUCHDOWN RECEPTIONS	2 tds, Austin Hooper: (3, 16) vs. Tennessee, 11/17/22
Randall Cobb: (22, 3)/Jordy Nelson: (3, 11) @ Chicago, 09/28/14	TWO PLAYERS WITH TWO TD RECEPTIONS	Hassan Jones (36, 17)/Steven Jordan (23, 2) @ Minnesota, 09/28/86
206 yards, Davante Adams @ Cincinnati, 10/10/21	150+ YARDS RECEIVING	150 yards, CeeDee Lamb vs. Dallas, 11/13/22
10 , Robert Tonyan vs. N.Y. Jets, 10/16/22	10 OR MORE RECEPTIONS COMBINED YARDS	11 , CeeDee Lamb vs. Dallas, 11/13/22
103 yards/344 yards, Aaron Jones/Aaron Rodgers @ Cincinnati, 10/10/21	100-YARD RUSHER AND 300-YARD PASSER	108 yards/307 yards, Christian McCaffrey/Kyle Allen vs. Carolina, 11/10/19
121 yards/341 yards, Davante Adams/Aaron Rodgers vs. Chicago, 12/12/21	100-YARD RECEIVER AND 300-YARD PASSER	143/103 yards/310 yards, Jaylen Waddle/Tyreek Hill/Tua Tagovailoa @ Miami, 12/25/22
138 yards/107 yards, Aaron Jones/Christian Watson vs. Dallas, 11/13/22	100-YARD RUSHER AND 100-YARD RECEIVER	115 yards/150 yards, Tony Pollard/CeeDee Lamb vs. Dallas, 11/13/22
103 yards/344 yards/206 yards, Aaron Jones/Aaron Rodgers Davante Adams @ Cincinnati, 10/10/21	100-YARD RUSHER, 300-YARD PASSER, 100-YARD RECEIVER	108 yards/307 yards/120 yards, Christian McCaffrey/Kyle Allen DJ Moore vs. Carolina, 11/10/19
132 yards/178/128 yards, James Starks/James Jones/Randall Cobb vs. Washington, 09/15/13	100-YARD RUSHER/TW0 100-YARD RECEIVERS	137 yards/116/102 yards, Rob Kelley/Pierre Garcon/Jamison Crowder @ Washington, 11/20/16
123/115 yards/385 yards, Marquez Valdes- Scantling/Davante Adams/Aaron Rodgers @ Minnesota, 11/21/21	TW0 100-YARD RECEIVERS/300-YARD PASSER	143/103 yards/310 yards, Jaylen Waddle/Tyreek Hill/Tua Tagovailoa @ Miami, 12/25/22
	DEFENSE	
37 yards, Quay Walker: (12-53) (Shotgun) 1-J.Fields pass short middle intended for 11-0. Mooner, INTERCEPTED by 7- Valker (97-K.Cark) at CHI 37-70 Walker for 37 yards, TOUCHOWN, PENALTY on GB-29-R.Douglas, Unsportsmanlike Conduct, 15 yards, enforced between downs. @ Chicago, 09/10/23	INTERCEPTED PASS RETURNED FOR A TOUCHDOWN	40 yards, Jack Jones: (±2) (No Huddle, Shotgun) 12- A Rodgers pass short right intended for 13-A.Lazard INTERCEPTE by 13-a.Lones at G84 0.13-a.Lanes for 40 yards, TOUCHDOWN. vs. New England, 10/02/22
14 yards, Preston Smith: (3:20) (Shotgun) 10-M.Trubisky sacked at CHI 11 for -7 yards (55-25mith), FUMBLES (55- 25mith) [55-25mith], RECOVERDB VG 69-19-5mith at CHI 14. 91-P.Smith for 14 yards, TOUCHDOWN, VS. Chicago, 11/29/20	FUMBLE RETURNED FOR A TOUCHDOWN	15 yards, Desmond Trufant: (14:17) (Shotgun) 12- A.Rodgers sacked at GB 21 for -9 yards (44 V Beasley). FUMBLES (44 V Beasley). FOCVBED by AT-21-D Trutant at GB 15.21-D Trufant for 15 yards. TOUCHDOWN. The Repuy Official reviewed the backward pass ruling, and the play was Upheld. The ruling on the field stands. @ Atlanta, 09/17/17
Josiah Deguara: (:15) (Punt formation) 6-J.Gillan left end ran ob in End Zone for -3 yards, SAFETY (81-J.Deguara). Penalty on NYG-27-J.Pinnock, Offensive Holding, declined. vs. N.Y. Giants, 10/09/22	SAFETY SCORED	Mark Barron: (2:54) 33-A.Jones up the middle tackled in End Zone for -1 yards, SAFETY (26-M.Barron). @ L.A. Rams, 10/28/18
Green Bay 17, Seattle 0 vs. Seattle, 11/14/21	SHUTOUT	Detroit 31, Green Bay 0 VS. Detroit, 12/30/18
* Never Has Happened *	SIX-SACK GAME	* Never Has Happened *
5.0 sk, Vonnie Holliday vs. Buffalo, 12/22/02	FIVE-SACK GAME	5.0 sk, Antwan Odom vs. Cincinnati, 09/20/09
4.0 sk, Kabeer Gbaja-Biamila @ Chicago, 01/02/05	FOUR-SACK GAME	4.0 sk, Chris Clemons @ Seattle, 09/24/12
3.0 sk, Za'Darius Smith vs. Atlanta, 10/05/20	THREE-SACK GAME	3.0 sk, Ezekiel Ansah @ Detroit, 12/31/17
2.0 sk, Preston Smith vs. L.A. Rams, 12/19/22	TWO-SACK GAME	2.0 sk, Aidan Hutchinson vs. Detroit, 01/08/23
* Never Has Happened *	TWO INTERCEPTIONS BY TEAMMATES	Deltha O'Neal: (0, 21)/Odell Thurman: (0, 10) @ Cincinnati, 10/30/05
2 fr, Morgan Burnett @ Detroit, 11/28/13	TWO OPPONENT FUMBLE RECOVERIES	2 fr, Eric Kendricks @ Minnesota, 12/23/19
75t yards, Darnell Savage vs. Minnesota, 01/01/23	70+ YARD INTERCEPTION RETURN	75t yards, William Jackson III vs. Cincinnati, 09/24/17
2 ints, Rudy Ford vs. Dallas, 11/13/22	TWO INTERCEPTIONS	2 ints, Kerby Joseph @ Detroit, 11/06/22
3 ints, Tom Flynn vs. Detroit, 10/28/84	THREE INTERCEPTIONS	3 ints, Vencie Glenn @ Minnesota, 12/27/92
4 ints, Willie Buchanon @ San Diego, 09/24/78	FOUR INTERCEPTIONS	* Never Has Happened *
24 yards, Detroit 40, Green Bay 10 @ Detroit, 11/28/13	LESS THAN 25 RUSHING YARDS	16 yards, Green Bay 20, Tampa Bay 3 @ Tampa Bay, 12/21/14
38 yards, Washington 23, Green Bay 21 @ Washington, 10/23/22	LESS THAN 50 RUSHING YARDS	34 yards, Green Bay 14, Tampa Bay 12 @ Tampa Bay, 09/25/22
82 yards, Green Bay 26, Miami 20 @ Miami, 12/25/22	LESS THAN 100 RUSHING YARDS	84 yards, Atlanta 25, Green Bay 24 @ Atlanta 09/17/23
* Never Has Happened *	LESS THAN 50 NET PASSING YARDS	48 yards, Green Bay 27, Chicago 10 vs. Chicago 09/18/22
96 yards, Green Bay 24, Carolina 16 vs. Carolina, 12/19/20	LESS THAN 100 NET PASSING YARDS	84 yards, Green Bay 24, L.A. Rams 12 vs. L.A. Rams, 12/19/22
140 yards, Atlanta 25, Green Bay 24 @ Atlanta, 09/17/23	LESS THAN 150 NET PASSING YARDS	84 yards, Green Bay 24, L.A. Rams 12 vs. L.A. Rams, 12/19/22
139 yards, Green Bay 23, Minnesota 10 @ Minnesota, 12/23/19	LESS THAN 150 YARDS NET OFFENSE	140 yards, Denver 29, Green Bay 10 @ Denver, 11/01/15

THE LAST TIME

	THE LAST TIME	
156 yards, Green Bay 24, L.A. Rams 12 vs. L.A. Rams, 12/19/22	LESS THAN 200 YARDS NET OFFENSE	198 yards, San Francisco 37, Green Bay 8 @ San Francisco, 11/24/19
156 yards, Green Bay 24, L.A. Rams 12 vs. L.A. Rams, 12/19/22	LESS THAN 300 YARDS NET OFFENSE	224 yards, Atlanta 25, Green Bay 24 @ Atlanta 09/17/23
4 to, Green Bay 41, Minnesota 17 vs. Minnesota, 01/01/23	FORCED THREE-PLUS TURNOVERS	3 to, Detroit 15, Green Bay 9 @ Detroit, 11/06/22
4 to, Indianapolis 34, Green Bay 31 @ Indianapolis, 11/22/20	FORCED FOUR-PLUS TURNOVERS	4 to, Green Bay 41, Minnesota 17 vs. Minnesota, 01/01/23
5 to, Baltimore 23, Green Bay 0 vs. Baltimore, 11/19/17	FORCED FIVE-PLUS TURNOVERS	6 to, Green Bay 38, Seattle 10 vs. Seattle, 12/11/16
2 to, Detroit 20, Green Bay 16 vs. Detroit, 01/08/23	AT LEAST ONE TURNOVER	1 to, Atlanta 25, Green Bay 24 @ Atlanta, 09/17/23
	SPECIAL TEAMS	
105 yards, Keisean Nixon: 1-6.Joseph kicks 70 yards from MIN 35 to GB -5. 25-K.Nixon for 105 yards, TOUCHDOWN. VS. Minnesota, 01/01/23	KICKOFF RETURNED FOR A TOUCHDOWN	99 yards, Andre Roberts: 2-M.Crosby kicks 64 yards from GB 35 to NYJ 1. 19-A.Roberts for 99 yards, TOUCHDOWN. @ N.Y. Jets, 12/23/18
55 yards, Micah Hyde: (5:04) 6-S.Martin punts 45 yards to B8 45, Center-48-D.Muhlbach. 33-M.Hyde for 55 yards, TOUCHDOWN. vs. Detroit, 12/28/14	PUNT RETURNED FOR A TOUCHDOWN	97 yards, Jakeem Grant Sr.: (1:54) 7-C.Bojorquez punts 47 yards to CHI 3, Center-46-S.Wirtel. 17-J.Grant for 97 yards, TOUCHDOWN. vs. Chicago, 12/12/21
57 yards, Willie Buchanon (Chester Marcol, Kicker) @ New Orleans, 12/17/72	BLOCKED FIELD GOAL RETURNED FOR A TOUCHDOWN	Quinnen Williams: (15:00) 2-M.Crosby 47 yard field goal is BLOCKED (95-Q.Williams), Center-56-J.Coco, Holder-16- P.O'Donnell. Vs. N.Y. Jets, 10/16/22
Geronimo Allison: (7:33) 6-M.Wile punt is BLOCKED by 81- G.Allison, Genter-47-K.McDermott, RECOVERED by GB-37- J.Jackson at MIN -1. TOUCHDOWN. vs. Minnesota, 09/16/18	BLOCKED PUNT RETURNED FOR A TOUCHDOWN	Micheal Clemons: (5:52) 16-P.0'Donnell punt is BLOCKED by 72-M.Clemons, Center-56-J.Coco, RECOVERED by NVJ-39- W.Parks at GB 20. 39-W.Parks for 20 yards, TOUCHDOWN, VS. N.Y. Jets, 10/16/22
52 yards, Anders Carlson: (:04) 17-A.Carlson 52 yard field goal is GOOD, Center-42-M.Orzech, Holder-19-D.Whelan. @ Chicago, 09/10/23	MADE FIELD GOAL OF 50 YARDS OR LONGER	55 yards, Matt Gay: (:51) 8-M.Gay 55 yard field goal is GOOD, Center-42-M.Orzech, Holder-11-R.Dixon. VS. L.A. Rams, 12/19/22
47 yards, Mason Crosby: (15:00) 2-M.Crosby 47 yard field goal is BLOCKED (95-0.Williams), Center-56-J.Coco, Holder-16- P.O'Donnell. vs. N.Y. Jets, 10/16/22	BLOCKED FIELD GOAL	40 yards, Cairo Santos: (11:44) 2-C.Santos 40 yard field goal is BLOCKED (94-D.Lowry), Center-48-P.Scales, Holder-16- T.Gill. @ Chicago, 12/04/22
Pat O'Donnell: (11:59) 16-P.O'Donnell punt is BLOCKED by 44-J.Metellus, Center-56-J.Coco, recovered by GB-6-D.Leavitt at 38 4. 6-D.Leavitt to GB 1 for -3 yards (91-P.Jones). VS. Winnesota, 01/01/23	BLOCKED PUNT	Matt Wile: (7:33) 6-M.Wile punt is BLOCKED by 81-6.Allison Center-47-K.McDermott, RECOVERED by GB-37-JJackson at MIN -1. TOUCHDOWN. vs. Minnesota, 09/16/18
Green Bay 40, Tennessee 14 VS. Tennessee, 12/27/20	NO PUNTS	Green Bay 24, Washington 10 vs. Washington, 10/24/21
Mason Crosby: 2-M.Crosby extra point is No Good, Wide Right, Center-56-J.Coco, Holder-16-P.O'Donnell. @ Philadelphia, 11/27/22	MISSED POINT AFTER TOUCHDOWN ATTEMPT	Younghoe Koo: 6-Y.Koo extra point is No Good, Wide Left Center-49-L.McCullough, Holder-13-B.Pinion. @ Atlanta, 09/17/23
Dan Bailey [Tony Brown blocked]: 5-D.Bailey extra point s Blocked (28-T.Brown). Center-58-A.Cutting, Holder-2- 3.Colquitt. vs. Minnesota, 09/15/19	POINT AFTER TOUCHDOWN ATTEMPT BLOCKED	Mason Crosby [Denico Autry blocked]: 2-M.Crosby extra point is Blocked (96-D.Autry), Center-56-J.Coco, Holder-16- P.O'Donnell. DEFENSIVE TWO-POINT ATTEMPT 5: 30-Dole recovered the blocked kick. ATTEMPT FAILS. VS. Tennessee. 11/17/22
Jermaine Whitehead: 2-M.Crosby kicks onside 14 yards from DB 35 to CB 49. RECOVERED by GB-35-J.Whitehead. @ Detroit, 12/31/17	SUCCESSFUL ONSIDE KICK	Khalil Herbert: 2-C.Santos kicks onside 19 yards from CHI 35 to GB 46. RECOVERED by CHI-24-K.Herbert. VS. Chicago, 12/12/21
4 fg, Mason Crosby: (36, 46, 28, 26) @ Miami, 12/25/22	FOUR FIELD GOALS	4 fg, Younghoe Koo: (24, 33, 39, 25) @ Atlanta, 09/17/23
5 fg, Mason Crosby: (37, 40, 31, 48, 36) vs. Minnesota, D9/16/18	FIVE FIELD GOALS	5 fg, Matt Prater: (26, 22, 41, 51, 54) vs. Detroit, 10/14/19
* Never Has Happened *	SIX FIELD GOALS	* Never Has Happened *
52 yards, Anders Carlson: (:04) 17-A.Carlson 52 yard field goal is GOOD, Center-42-M.Orzech, Holder-19-D.Whelan. @ Chicago, 09/10/23	50-59 YARD FIELD GOAL	55 yards, Matt Gay: (:51) 8-M.Gay 55 yard field goal is GOOD, Center-42-M.Orzech, Holder-11-R.Dixon. VS. L.A. Rams, 12/19/22
* Never Has Happened *	60+ YARD FIELD GOAL	63 yards, David Akers: (:02) 2-D.Akers 63 yard field goal is GOOD, Center-86-B.Jennings, Holder-4-A.Lee. VS. San Francisco, 09/09/12
3 fg, Mason Crosby: (22, 49, 48) vs. Detroit, 01/08/23	THREE FIELD GOALS	3 fg, Joey Slye: (22, 31, 19) @ Washington, 10/23/22
65 yards, Trevor Davis @ Cleveland, 12/10/17	50-69 YARD PUNT RETURN	62t yards, Devin Hester @ Chicago, 09/27/10
75t yards, Micah Hyde vs. Philadelphia, 11/16/14	70-89 YARD PUNT RETURN	73t yards, Jalen Reagor vs. Philadelphia, 12/06/20
93t yards, Micah Hyde @ Minnesota, 10/27/13	90+ YARD PUNT RETURN	97t yards, Jakeem Grant Sr. vs. Chicago, 12/12/2
68 yds, Daniel Whelan @ Chicago, 09/10/23	60-69 YARD PUNT	68 yds, Tress Way @ Washington, 10/23/22
72 yds, Pat O'Donnell vs. Chicago, 09/18/22	70+ YARD PUNT	73 yds, Jon Ryan @ Seattle, 09/24/13
10 punts, Jon Ryan vs. New England, 11/19/06	PUNTED 10+ TIMES	10 punts, Chris Kluwe vs. Minnesota, 12/21/06
52 yards, Keisean Nixon vs. L.A. Rams, 12/19/22	50-69 YARD KICKOFF RETURN	68 yards, Trenton Cannon @ San Francisco 09/26/21
70 yards, Jeff Janis @ Minnesota, 11/22/15	70-89 YARD KICKOFF RETURN	71 yards, Jamal Agnew @ Detroit, 12/13/20
105t yards, Keisean Nixon vs. Minnesota, 01/01/23	90+ YARD KICKOFF RETURN	99t yards, Andre Roberts @ N.Y. Jets, 12/23/18

THE LAST TIME

TEAM/MISCELLANEOUS

	TEAM/MISCELLANEOUS	
415 yards, Dallas 421, Green Bay 415 vs. Dallas, 11/13/22	400+ TOTAL YARDS OF OFFENSE	446 yards, Atlanta 446, Green Bay 224 @ Atlanta, 09/17/23
522 yards, Green Bay 522, Minnesota 382 @ Minnesota, 09/13/20	500+ TOTAL YARDS OF OFFENSE	500 yards, Philadelphia 500, Green Bay 342 @ Philadelphia, 11/27/22
ST: (5.33) (Shotgun) K.Cousins pass short middle intended for T.Hockneson INTERCEPTED by D.Savage (R.Douglas) at GB 25. D.Savage for 73 yards, TOUCHODWN DEF: (15.01) A.Biolile lett tackle for 2 yards, TOUCHODWN DEF: (3.01) A.Rodgers scrambles right end for 2 yards, TOUCHODWN DEF: (2.48) (Shotgun) A.Rodgers pass deep right to R.Tonyan for 21 yards, TOUCHODWN-OF: G.Jaseph kicks 70 yards from MINS 5to GB -5. K.Nixon for 105 yards, TOUCHDOWN. VS. Minnesota, 01/01/23	TOUCHDOWN ON OFFENSE, DEFENSE AND SPECIAL TEAMS	ST: (8:52) (Shotgun) J.Freeman pass short right to D.Ward for 6 yards, T0UCH00WKST: (11:44) (Shotgun) J.Freeman pass short left to K.Winslow for 7 yards, T0UCH00WKST: (4:20) (Shotgun) J.Freeman pass short right to S.Stroughter for 7 yards, T0UCH00WNDF: (52) (Shotgun) A Rodgers pass deep left intended for D.Driver INTERCEPTED by T.Jackson at (8 B.S. T.Jackson for 35 yards, T0UCH00WN OFT: (12:09) (Punt formation) J.Kapinos punt is BLOCKED by G. Hayes, Center- 8.6.oode, RECOVERED by T.B.Haber at (8 31.R. Bahaber for 31 yards, T0UCH00WN. @ Tampa Bay, 11/08/09
Aaron Rodgers: TWO-POINT CONVERSION ATTEMPT. 12- A.Rodgers pass to 89-M.Lewis is complete. ATTEMPT SUCCEEDS. @ Chicago, 12/04/22	MADE TWO-POINT CONVERSION	Khalil Herbert: TWO-POINT CONVERSION ATTEMPT. 24- K.Herbert rushes right guard. ATTEMPT SUCCEEDS. @ Chicago, 09/10/23
Aaron Rodgers: (Pass formation) TWO-POINT CONVERSION ATTEMPT. 12-A.Rodgers pass to 13-A.Lazard is incomplete. ATTEMPT FAILS. @ Detroit, 11/06/22	FAILED TWO-POINT CONVERSION	Justin Fields: TWO-POINT CONVERSION ATTEMPT. 1-J.Fields pass to 2-D.Moore is incomplete. ATTEMPT FAILS. @ Chicago, 09/10/23
Green Bay 53, Philadelphia 20 vs. Philadelphia, 11/16/14	50+ POINTS	New Orleans 51, Green Bay 29 @ New Orleans, 11/24/08
Green Bay 41, Minnesota 17 vs. Minnesota, 01/01/23	40+ POINTS	Philadelphia 40, Green Bay 33 @ Philadelphia, 11/27/22
Green Bay 31, Dallas 28 vs. Dallas, 11/13/22	OVERTIME WIN	Indianapolis 34, Green Bay 31 @ Indianapolis, 11/22/20
Indianapolis 34, Green Bay 31 @ Indianapolis, 11/22/20	OVERTIME LOSS	Green Bay 31, Dallas 28 vs. Dallas, 11/13/22
Minnesota 29, Green Bay 29 vs. Minnesota, 09/16/18	OVERTIME TIE	Minnesota 29, Green Bay 29 vs. Minnesota, 09/16/18
Green Bay 21, Carolina 0 vs. Carolina, 10/19/14	20 FIRST-QUARTER POINTS	Tennessee 21, Green Bay 0 @ Tennessee, 11/13/16
Green Bay 21, Chicago 0 vs. Chicago, 09/18/22	20 SECOND-QUARTER POINTS	Chicago 24, Green Bay 21 vs. Chicago, 12/12/21
Green Bay 20, Minnesota 0 @ Minnesota, 10/23/11	20 THIRD-QUARTER POINTS	Arizona 21, Green Bay 8 @ Arizona, 12/27/15
Green Bay 21, Chicago 3 vs. Chicago, 09/09/18	20 FOURTH-QUARTER POINTS	Minnesota 24, Green Bay 14 @ Minnesota, 09/13/20
Green Bay 17, Seattle 0 vs. Seattle, 11/14/21	SHUTOUT AT HOME	Detroit 31, Green Bay 0 vs. Detroit, 12/30/18
Green Bay 9, N.Y. Jets 0 @ N.Y. Jets, 10/31/10	SHUTOUT ON THE ROAD	* Never Has Happened *
Green Bay 31, Dallas 28 vs. Dallas, 11/13/22	OVERTIME WIN AT HOME	Miami 23, Green Bay 20 vs. Miami, 10/17/10
Green Bay 25, Cincinnati 22 @ Cincinnati, 10/10/21	OVERTIME WIN ON THE ROAD	Indianapolis 34, Green Bay 31 @ Indianapolis, 11/22/20
12 pen, Green Bay 31, Detroit 24 @ Detroit, 12/13/20	10 PENALTIES	11 pen, Green Bay 34, Dallas 24 @ Dallas, 10/06/15
0 pen, Detroit 37, Green Bay 30 @ Detroit, 01/09/22	NO PENALTIES	0 pen, Tampa Bay 38, Green Bay 10 @ Tampa Bay 10/18/20
0 to, Atlanta 25, Green Bay 24 @ Atlanta, 09/17/23	NO TURNOVERS	0 to, Detroit 20, Green Bay 16 vs. Detroit, 01/08/23
3 td, Atlanta 25, Green Bay 24 (13:40) (Shotgun) J.Love pass short middle to J.Reed for 9 yards, TOUCHDOWN. (10:39) (Shotgun) J.Love pass short middle to D.Wicks for 32 yards, TOUCHDOWN. (1:01) R.Walker reported in as eligible. J.Love pass short right to J.Reed for 10 yards, TOUCHDOWN. @ Atlanta, 09/17/23	THREE TOTAL TOUCHDOWNS	3 td, Buffalo 27, Green Bay 17 (3:40) J.Allen pass short left to D.Knox for 1 yard, TOUCHDOWN. (15:00) (Shotgun) J.Allen pass deep right to S.Diggs for 26 yards, TOUCHDOWN, U.Reed] (2:00) I.McKenzie left end for 7 yards, TOUCHDOWN. @ Buffalo, 10/30/22
4 td. Philadelphia 40, Green Bay 33, (6,51) A Dillon left guard for 20 yards, TOUCHDOWN, (3:16) A Rodgers, pass short middle to R.Cobb for 11 yards, TOUCHDOWN, yards, TOUCHDOWN, (9:10) Llove pass, short middle to C.Watson for 63 yards, TOUCHDOWN, @ Philadelphia, 11/27/22	FOUR TOTAL TOUCHDOWNS	4 td, Tennessee 27, Green Bay 17 (10:36) (Shotun) R. Tannehill pass short left to D.Hilliard for 14 yards, TOUCHDOWN (:36) D.Henry left tackle for 4 yards, TOUCHDOWN (5:21) (Shotgun) D.Henry pass short middle to A.Hooper for 3 yards, TOUCHDOWN (15:00) (Shotgun) R.Tannehill pastUcHDOWN vs A.Hooper for 16 yards, TOUCHDOWN vs A.Hooper for 16 yards, ToUCHDOWN vs
41:16 TOP, Green Bay 43, Minnesota 34 @ Minnesota, 09/13/20	OVER 40:00 TIME OF POSSESSION (NON-OT)	40:26 TOP, Detroit 40, Green Bay 10 @ Detroit, 11/28/13
@ Chicago, 12/04/22	NO SACKS/NO INTERCEPTIONS ALLOWED	@ New Orleans, 09/12/21
(7, 7, 14, 7 Points), Green Bay 35, Detroit 17 vs. Detroit, 09/20/21	SCORE TOUCHDOWN IN EACH QUARTER	(7, 7, 6, 7 Points), Tennessee 27, Green Bay 17 vs Tennessee, 11/17/22
31 (first half), Green Bay 34, Detroit 27 vs. Detroit, 09/25/16	30 ONE-HALF POINTS	35 (first half), Tennessee 47, Green Bay 25 @ Tennessee, 11/13/16
Green Bay 41, Minnesota 17 vs. Minnesota, 01/01/23	WON GAME BY 20+ POINTS	New Orleans 38, Green Bay 3 @ New Orleans, 09/12/21

TRANSACTIONS BY DATE

DATE	POS.	PLAYER	TRANSACTION
9/16	S	Innis Gaines	Elevated from the practice squad to the
		D	active roster for gameday
9/16	RB	Patrick Taylor	Elevated from the practice squad to the active roster for gameday
9/12	TF	Austin Allen	Released from practice squad
9/12	01	Michael Jordan	Signed to practice squad
9/9	S	Innis Gaines	Elevated from the practice squad to the
	-		active roster for gameday
9/9	RB	Patrick Taylor	Elevated from the practice squad to the
			active roster for gameday
9/1	C	James Empey	Released from practice squad
9/1	DL	Jonathan Ford	Signed to practice squad
8/31	S LS	Zayne Anderson	Claimed off waivers from the Buffalo Bills
8/31 8/31	TE	Matt Orzech Ben Sims	Signed Claimed off waivers from the Minnesota
0/31	IE.	Dell Jillis	Vikings
8/31	Т	Luke Tenuta	Placed on injured reserve
8/31	LB	Kristian Welch	Signed to practice squad
8/30	TE	Austin Allen	Signed to practice squad
8/30	CB	Corey Ballentine	Signed to practice squad
8/30	LB	Keshawn Banks	Signed to practice squad
8/30	LB	Tariq Carpenter	Released
8/30	WR	Grant DuBose	Signed to practice squad
8/30	С	James Empey	Signed to practice squad
	DL	Jonathan Ford	Released
8/30	S	Innis Gaines	Signed to practice squad
8/30	QB	Alex McGough	Signed to practice squad
8/30	WR	Bo Melton	Signed to practice squad
8/30	LB	Arron Mosby	Signed to practice squad
8/30	LB FB		Signed to practice squad
8/30 8/30	S	Henry Pearson	Signed to practice squad
	5 DL	Benny Sapp III Chris Slayton	Signed to practice squad
8/30 8/30	RB	Patrick Taylor	Signed to practice squad Signed to practice squad
8/30	T	Kadeem Telfort	Signed to practice squad
8/30	CB	Kiondre Thomas	Signed to practice squad
8/29	TE	Austin Allen	Released
8/29	CB	Corey Ballentine	Released
8/29	LB	Keshawn Banks	Released
8/29	WR	Jadakis Bonds	Released
8/29	WR	Cody Chrest	Released
8/29	Т	Jean Delance	Released
8/29	WR	Grant DuBose	Released
8/29	С	James Empey	Released
8/29	CB	Tyrell Ford	Released
8/29	S		Released
	RB	Tyler Goodson	Waived/injured
8/29	CB	Elijah Hamilton	Released
8/29	LS	Broughton Hatcher	Waived/injured
8/29	CB	William Hooper	Released
8/29	CB	Shemar Jean-Charles	
8/29	DL		Released
8/29	RB	Nate McCrary	Released
8/29	QB	Alex McGough	Released
8/29	WR	Bo Melton	Released
8/29	WR	Dre Miller	Released
8/29	SIB	Tarvarius Moore	Placed on injured reserve
8/29		Arron Mosby	Released
8/29 8/29	DL BB	Antonio Moultrie Lew Nichols	Released Waived/injured
	I B		Waived/injured
8/29 8/29	LB	Kenneth Odumegwu Matt Orzech	Released
6/29 8/29	FB		Released
6/29 8/29	LB	Jimmy Phillips Jr.	Released
8/29	LB	Marvin Pierre	Released
8/29	S	Benny Sapp III	Beleased
8/29	C		Released
8/29	DI	Chris Slayton	Released
8/29	CB	Eric Stokes	Placed on reserve/physically unable to
	00		perform
8/29	RB	Patrick Taylor	Released
8/29	Т	Kadeem Telfort	Released
8/29	CB	Kiondre Thomas	Released
0/23	WR	Duece Watts	Released
8/29		Pat O'Donnell	Released
8/29 8/28	Р		
8/29 8/28	P CB	Elijah Hamilton	Signed
8/29 8/28 8/22 8/22		Jake Hanson	Waived/injured
8/29 8/28 8/22 8/22 8/22 8/21	CB C/G TE	Jake Hanson Tyler Davis	
8/29 8/28 8/22 8/22	CB C/G	Jake Hanson	Waived/injured

A 10	0.0	D 511	
8/6 8/3	QB LB	Danny Etling Arron Mosby	Released Claimed off waivers from the Carolina
0/3	LD	ATOTINOSDY	Panthers
8/2	LB	La'Darius Hamilton	Released
8/2	С	Cole Schneider	Signed
8/1	G	Chuck Filiaga	Released
8/1 8/1	TE WR	Camren McDonald Dre Miller	Released Signed
7/31	C	James Empey	Claimed off waivers from the Tennessee
	0	damoo Empoy	Titans
7/28	LB	Jonathan Garvin	Released
7/26	WR	Cody Chrest	Signed
7/26	WR	Jeff Cotton	Waived/injured
7/20 7/19	WR 0B	Jayden Reed Alex McGough	Signed Signed
7/19	TE	Luke Musgrave	Signed
7/19	C	DJ Scaife	Released
6/27	LB	Lukas Van Ness	Signed
5/23	TE	Nick Guggemos	Released
5/23	WR	Jadakis Bonds	Signed
5/22	K	Parker White	Released
5/22 5/17	CB	Emanuel Wilson Benjie Franklin	Signed Released
5/17	TE	Tucker Kraft	Signed
5/17	C	DJ Scaife	Claimed off waivers from the Miami
	_		Dolphins
5/17	P	Daniel Whelan	Signed
5/15 5/12	S S	James Wiggins	Released
5/8	5	Jonathan Owens Jack Coco	Signed Beleased
5/8	WR	Grant DuBose	Signed
5/8	LS	Broughton Hatcher	Signed
5/8	CB	William Hooper	Signed
5/8	DL	Antonio Moultrie	Signed
5/5	LB	Keshawn Banks	Signed
5/5	DL	Karl Brooks	Signed
5/5	K QB	Anders Carlson Sean Clifford	Signed
5/5 5/5	LB	Brenton Cox Jr.	Signed Signed
5/5	G	Chuck Filiaga	Signed
5/5	WR	Malik Heath	Signed
5/5	S	Anthony Johnson Jr.	Signed
5/5	DL	Jason Lewan	Signed
5/5	TE	Camren McDonald	Signed
5/5 5/5	RB LB	Lew Nichols	Signed
5/5	LD	Kenneth Odumegwu	Allocated as part of the NFL International Player Pathway program
5/5	FB	Henry Pearson	Signed
5/5	LB	Jimmy Phillips Jr.	Signed
5/5	S	Benny Sapp III	Signed
5/5	T	Kadeem Telfort	Signed
5/5 5/5	CB	Carrington Valentine	Signed
5/5 5/5	WR	Duece Watts Dontayvion Wicks	Signed Signed
5/5	DL	Colby Wooden	Signed
5/3	QB	Jordan Love	Signed contract extension
4/26	QB	Aaron Rodgers	Traded to the New York Jets
4/4	S	Dallin Leavitt	Re-signed
3/27	LB	Eric Wilson	Re-signed
3/23	LB	Justin Hollins	Re-signed
3/20 3/20	CB S	Corey Ballentine Rudy Ford	Re-signed Re-signed
3/20	S	Tarvarius Moore	Signed
3/17	LS	Matt Orzech	Signed
3/15	TE	Tyler Davis	Re-signed
3/15	CB	Keisean Nixon	Re-signed
1/10	TE	Austin Allen	Signed
1/10	WR	Jeff Cotton	Signed
1/10	<u> </u>	Jean Delance	Signed
1/10 1/10	QB CB	Danny Etling Benjie Franklin	Signed Signed
1/10	RB	Tyler Goodson	Signed
1/10	TE	Nick Guggemos	Signed
1/10	LB	La'Darius Hamilton	Signed
1/10	DL	Chris Slayton	Signed
	CB	Kiondre Thomas	Signed
1/10			Cianad
1/10 1/10	S	James Wiggins	Signed
1/10		James Wiggins Tyrell Ford Parker White	Signed Signed

TRANSACTIONS BY PLAYER

Allen, Austin - TE 1/10/23 Signed 8/29/23 Released 8/30/23 Signed to practice squad 9/12/23 Released from practice squad

Anderson, Zayne - S 8/31/23 Claimed off waivers from the Buffalo Bills

Ballentine, Corey - CB 3/20/23 Re-signed 8/29/23 Released 8/30/23 Signed to practice squad

Banks, Keshawn - LB 5/5/23 Signed 8/29/23 Released 8/30/23 Signed to practice squad

Bonds, Jadakis - WR 5/23/23 Signed 8/29/23 Released

Brooks, Karl - DL 5/5/23 Signed

Carlson, Anders - K 5/5/23 Signed

Carpenter, Tariq - LB 8/30/23 Released

Chrest, Cody - WR 7/26/23 Signed 8/29/23 Released

Clifford, Sean - QB 5/5/23 Signed

Coco, Jack - LS 5/8/23 Released

Cotton, Jeff - WR 1/10/23 Signed 7/26/23 Waived/injured

Cox Jr., Brenton - LB 5/5/23 Signed

Davis, Tyler - TE 3/15/23 Re-signed 8/21/23 Placed on injured reserve

Delance, Jean - T 1/10/23 Signed 8/29/23 Released

DuBose, Grant - WR 5/8/23 Signed 8/29/23 Released 8/30/23 Signed to practice squad

Empey, James - C

- 7/31/23 Signed 8/29/23 Released
- 8/30/23 Signed to practice squad

9/1/23 Released from practice squad

Etling, Danny - QB 1/10/23 Signed 8/6/23 Released

Filiaga, Chuck - G 5/5/23 Signed 8/1/23 Released

Ford, Jonathan - DL 8/30/23 Released 9/1/23 Signed to practice squad

Ford, Rudy - S 3/20/23 Re-signed

Ford, Tyrell - CB 1/10/23 Signed 8/29/23 Released

Franklin, Benjie - CB 1/10/23 Signed 5/17/23 Released

Gaines, Innis - S

8/29/23 Released 8/30/23 Signed to practice squad

- 9/9/23 Elevated from the practice squad to the active roster for gameday
- 9/16/23 Elevated from the practice squad to the active roster for gameday

Garvin, Jonathan - LB 7/28/23 Released

Goodson, Tyler - RB 1/10/23 Signed 8/29/23 Waived/injured

Guggemos, Nick - TE 1/10/23 Signed 5/23/23 Released

Hamilton, Elijah - CB 8/22/23 Signed 8/29/23 Released

Hamilton, La'Darius - LB 1/10/23 Signed 8/2/23 Released

Hanson, Jake - C/G 8/22/23 Waived/injured

Hatcher, Broughton - LS 5/8/23 Signed 8/29/23 Waived/injured

Heath, Malik - WR 5/5/23 Signed

Hollins, Justin - LB 3/23/23 Re-signed

Hooper, William - CB 5/8/23 Signed 8/29/23 Released

Jean-Charles, Shemar - CB 8/29/23 Released

Johnson Jr., Anthony - S 5/5/23 Signed Jordan, Michael - OL 9/12/23 Signed to practice squad Kraft, Tucker - TE 5/17/23 Signed

Leavitt, Dallin - S 4/4/23 Re-signed

Lewan, Jason - DL 5/5/23 Signed 8/29/23 Released

Love, Jordan - QB 5/3/23 Signed contract extension

McCrary, Nate - RB 8/7/23 Signed 8/29/23 Released

McDonald, Camren - TE 5/5/23 Signed 8/1/23 Released

McGough, Alex - QB 7/19/23 Signed 8/29/23 Released 8/30/23 Signed to practice squad

Melton, Bo - WR 8/29/23 Released 8/30/23 Signed to practice squad

Miller, Dre - WR 8/1/23 Signed 8/29/23 Released

Moore, Tarvarius - S 3/17/23 Signed 8/29/23 Placed on injured reserve

Mosby, Arron - LB 8/3/23 Claimed off waivers from the Carolina Panthers 8/29/23 Released 8/30/23 Signed to practice squad

Moultrie, Antonio - DL 5/8/23 Signed 8/29/23 Released

Musgrave, Luke - TE 7/19/23 Signed

Nichols, Lew - RB 5/5/23 Signed 8/29/23 Waived/injured

Nixon, Keisean - CB 3/15/23 Re-signed

O'Donnell, Pat - P 8/28/23 Released

Odumegwu, Kenneth - LB 5/5/23 Allocated as part of the NFL International Player Pathway program 8/29/23 Released 8/30/23 Signed to practice squad Orzech, Matt - LS 3/17/23 Signed 8/29/23 Released 8/31/23 Signed

Pearson, Henry - FB 5/5/23 Signed 8/29/23 Released 8/30/23 Signed to practice squad

Phillips Jr., Jimmy - LB 5/5/23 Signed 8/29/23 Released

Pierre, Marvin - LB 8/21/23 Signed 8/29/23 Released

Reed, Jayden - WR 7/20/23 Signed

Rodgers, Aaron - QB 4/26/23 Traded to the New York

Jets

Sapp III, Benny - S

5/5/23 Signed 8/29/23 Released 8/30/23 Signed to practice squad

Scaife, DJ - C 5/17/23 Claimed off waivers from the Miami

Dolphins 7/19/23 Released

Schneider, Cole - C 8/2/23 Signed 8/29/23 Released

Sims, Ben - TE

8/31/23 Claimed off waivers from the Minnesota Vikings

Slayton, Chris - DL

- 1/10/23 Signed
- 8/29/23 Released
- 8/30/23 Signed to practice squad

Stokes, Eric - CB

8/29/23 Placed on reserve/physically unable to perform

Taylor, Patrick - RB

8/29/23 Released

8/30/23 Signed to practice squad

- 9/9/23 Elevated from the practice squad to the active roster for gameday
- 9/16/23 Elevated from the practice squad to the active roster for gameday

Telfort, Kadeem - T

5/5/23 Signed

8/29/23 Released

8/30/23 Signed to practice squad

Tenuta, Luke - T

8/31/23 Placed on injured reserve

1/10/23 Signed 8/29/23 Released 8/30/23 Signed to practice squad

Valentine, Carrington - CB 5/5/23 Signed

Van Ness, Lukas - LB 6/27/23 Signed

Thomas, Kiondre - CB

Watts, Duece - WR 5/5/23 Signed 8/29/23 Released

Welch, Kristian - LB 8/31/23 Signed to practice squad

Whelan, Daniel - P 5/17/23 Signed

White, Parker - K 1/10/23 Signed 5/22/23 Released

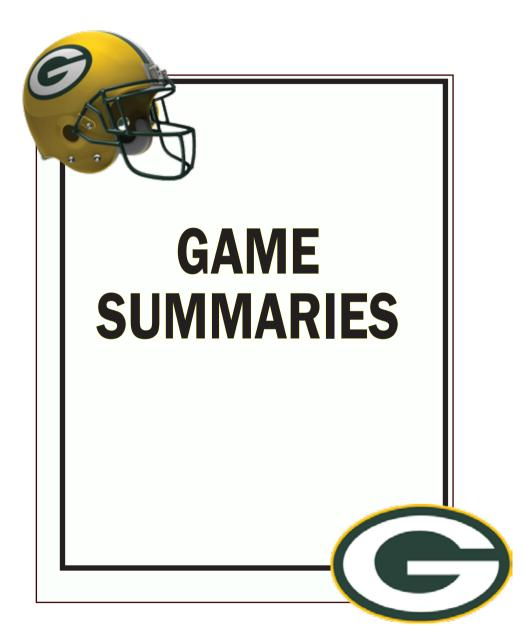
Wicks, Dontayvion - WR 5/5/23 Signed

Wiggins, James - S 1/10/23 Signed 5/15/23 Released

Wilson, Emanuel - RB 5/22/23 Signed

Wilson, Eric - LB 3/23/23 Re-signed

Wooden, Colby - DL 5/5/23 Signed



(GAME SUMMARY	LAST MATCH	UP]
3	2021 W New Orleans Saints 38, 35,242 ♣ TIAA Bank F	, Green Bay Packers 3	38
			0 — 3 14 — 38
New Orleans Sain	DEFENSE	Green Bay Packers	Starters DEFENSE
WR 1 M. Callaway WR 84 L. Humphrey L7 72 T. Armstead LG 75 A. Peat C 78 E. McCoy R5 1 C. Ruiz RT 71 R. Ramczyk TE 82 A. Trautman TE 45 G. Griffin OB 2 J. Winston RB 41 A. Kamara	RDE 92 M. Davenport DT 57 C. Ringo DT 97 M. Roach LDE 94 C. Jordan WILL 5 K. Alexander MLB 50 Davis LCB 23 M. Lattimore FS 43 M. Williams SS 27 M. Jenkins RCB 29 P. Adebo DB 22 C. Gardner-Johnson	WR 13 A Lazard LT 74 E. Jenkins L6 62 L. Patrick C 71 J. Myers R6 70 R. Newman T 76 I. Turner T 89 M. Lewis WR 83 M. Valdes-Scanting WR 17 D. Adams OB 12 A. Rodgers RB 33 A. Jones	DE 96 K. Keke NT 97 K. Clark DE 94 D. Lowry OLB 91 P. Smith ILB 51 K. Barnes ILB 59 D. Campbell OLB 52 R. Gary CB 23 J. Alexander CB 20 K. King S 31 A. Amos S 26 D. Savage
TEAM QTR TIME	SCORING PLAY	DRIVES	GB NO 0 3
Saints 1 11:00 Saints 2 14:18 Saints 2 01:07 Packers 2 00:00 Saints 3 03:07 Saints 4 14:54 Saints 4 10:46	A.Rosas 44 yd. Field Goal (9-49, 4:00) A.Kamara 3 yd. pass from J.Winston (A.F J.Johnson 1 yd. pass from J.Winston (A.I M.Crosby 39 yd. Field Goal (6-54, 1:07) C.Hogan 10 yd. pass from J.Winston (A.F J.Johnson 8 yd. pass from J.Winston (A.R D.Harris 55 yd. pass from J.Winston (A.R	Rosas kick) (15-80,10:00) Rosas kick) (3-12, 1:26) Rosas kick) (4-21, 1:41)	0 3 0 10 17 3 17 3 24 3 31 3 38
GREEN PASSING Aaron Rodgers Jordan Love TOTAL	BAY PACKERS ATT CP VDS SK/VD TD LG INT RTG 28 15 133 1/11 0 31 2 36.8 7 5 68 1/4 0 32 0 102.1 35 20 201 2/15 0 32 2 49.8		EANS SAINTS ATT CP YDS SKYD TD LG INT RTG 20 14 148 0/0 555t 0 130.8 1 3 0/0 0 3 0 79.2 21 15 151 0/0 555t 0 131.2
RUSHING AJ Dillon Kylin Hill Aaron Jones Randall Cobb TOTAL	ATT YDS AVG LG TD 4 19 4.8 6 0 5 14 2.8 8 0 5 9 1.8 3 0 1 1.0 1 0 15 43 2.9 8 0	RUSHING Alvin Kamara Tony Jones Jr. Jameis Winston Taysom Hill TOTAL	ATT YDS AVG LG TD 20 83 4.2 14 0 11 50 4.5 9 0 6 37 6.2 15 0 2 1 0.5 2 0 39 171 4.4 15 0
RECEIVING Davante Adams Marquez Valdes-Scantling Allen Lazard Malik Taylor Aaron Jones Robert Tonyan Randall Cobb Marcedes Lewis Amari Rodgers AJ Dillon TOTAL	NO YDS AVG LG TD 5 56 11.2 31 0 3 17 5.7 10 0 2 16 8.0 14 0 2 14 7.0 7 0 2 13 6.5 7 0 2 8 4.0 5 0 1 32 32.0 32 0 1 19 19.0 19 0 1 19 19.0 7.0 7 20 201 10.1 32 0	RECEIVING Juwan Johnson Adam Trautman Alvin Kamara Deonte Harty Marquez Callaway Chris Hogan Ty Montgomery II Tony Jones Jr. TOTAL	$\begin{array}{c ccccccccccccccccccccccccccccccccccc$
TOP DEFENSE Adrian Amos Krys Barnes De'Vondre Campbell	TOT SOLO AST SCK YDS INT 9 7 2 0.0 0.0 0 8 7 1 0.0 0.0 0 6 5 1 0.0 0.0 0	TOP DEFENSE Zack Baun Demario Davis Malcolm Jenkins	SOLO AST SCK YDS INT 5 5 0 0.0 0.0 0 4 2 2 0.0 0.0 0 3 3 0 0.0 0.0 0
FIELD GOALS Mason Crosby TOTAL	FGM/FGA PERCENT RESULTS 1-1 100.0 (39) 1-1 100.0	FIELD GOALS Aldrick Rosas TOTAL	FGM/FGA PERCENT RESULTS 1-1 100.0 (44) 1-1 100.0
	Flearn Statistics First Downs 3rd-Down Eff. (Made/Att/Pct) 4tb-Down Eff. (Made/Att/Pct) Total Net Yards Total Plays Yards Per Play Rushes/Net Yards Net Passing Pass Attempts/Completions Had Intercepted Sacked/Yards Lost Punts/Average Penalite:/Yards Fumbles/Lost Possession Time	Packers Saints 14 22 1/10/10% 5/10/50% 2/367% 2/2/10% 229 322 52 66 4.4 5.4 15/43 39/171 166 151 35/20 2/16 2/15 00 4/44.0 29/15 5/3 6668 1/1 00 2/5/4 34.30	

GAME SUMMARIES



WEEK 1 Green Bay Packers 38, Chicago Bears 20 62,456 🧲 Soldier Field 🧲 Sep 10, 2023



14

8

14

Green Bay Packers 7 3 Chicago Bears . 3 3 **Chicago Bears Starters Green Bay Packers Starters**

		go Doulo		-		-			011010 010		10
OFFEN	SE		DEFE	NSE		OFF	ENSE		DEFEN	SE .	
WR	10	C. Claypool	DE	91	Y. Ngakoue	WR	18	M. Heath	DE	97	K. Clark
WR	11	D. Mooney	DL	99	G. Dexter Sr.	WR	11	J. Reed	NT	93	T. Slaton
WR	2	D. Moore	DL	97	A. Billings	LT	69	D. Bakhtiari	OLB	91	P. Smith
LT	70	B. Jones	DL	93	J. Jones	LG	74	E. Jenkins	ILB	59	D. Campbell
LG	65	C. Whitehair	DL	95	D. Walker	C	71	J. Myers	ILB	7	Q. Walker
С	62	L. Patrick	LB	53	T. Edwards	RG	76	J. Runyan	OLB	55	K. Enagbare
RG	64	N. Davis	LB	49	T. Edmunds	RT	50	Z. Tom	CB	23	J. Alexander
RT	58	D. Wright	CB	33	J. Johnson	TE	88	L. Musgrave	CB	25	K. Nixon
TE	85	C. Kmet	CB	29	T. Stevenson	TE	81	J. Deguara	CB	29	R. Douglas
QB	1	J. Fields	S	4	E. Jackson	QB	10	J. Love	S	26	D. Savage
RB	24	K. Herbert	S	9	J. Brisker	RB	33	A. Jones	S	20	R. Ford

OFFICIALS: Referee: Craig Wrolstad (4), Umpire: Staven Woods (54), Down Judge: Jim Mello (48), Line Judge: Tripp Sutter (37), Field Judge: Jeff Shears (60), Side Judge: Frank Steratore (132), Back Judge: Grantis Bell (27), Replay Official: Kevin Stine, Replay Assistant: Gavin Andreson

SCODING DDIVES

							<u>sc(</u>	DRIN	<u>G DRIVES</u>							
TEAM	QTR	TIME	SCORIN												GB	CHI
Packers	1	06:08							:) (11-40, 5:23)						7	0
Bears	1	02:04	C.Santo												7	3
Bears	2	09:00	C.Santo	s 29 yd.	Field G	oal (12-	52, 6:3	32)							7	6
Packers	2	00:00	A.Carlso												10	6
Packers	3	10:19						75, 4:41)							17	6
Packers	3	06:26							k) (4-42, 1:39)						24	6
Bears	3	00:59	D.Moon	ey 20 yo	l. pass i	rom J.I	Fields (K.Herbert	run) (6-65, 2:23)						24	14
Packers	4	13:30							(5-61, 2:29)						31	14
Packers	4	12:36	Q.Walke	r 37 yd.	interce	ption re	eturn (A	Carlson I	(ick)						38	14
Bears	4	02:54	R.Johns	on 2 yd	. run (p	ass faile	ed) (14	-69, 3:24)							38	20
	GRE	EEN E	BAY P		KER	S				CHICA	GO I	BEAF	۲S			
PASSING			ATT CF	YDS	SK/YD	TD L	G INT	RTG	PASSING		ATT C	P YDS	SK/YD	TD	LG INT	RTG
Jordan Love			27 15	5 245	1/8	3 5	1 0	123.2	Justin Fields		37 2	24 216	4/27	1	23 1	78.2
TOTAL			27 15	5 245	1/8	35	1 0	123.2	TOTAL		37 2	24 216	4/27	1	23 1	78.2
RUSHING			ATT	YE	20	AVG	LG	TD	RUSHING		AT	T YD:	\$	AVG	LG	TD
Aaron Jones			9		13 11	4.6	9	1	Justin Fields			9 5		6.6	10	0
Patrick Taylor			5		22	4.4	10	ò	Khalil Herbert			9 2		3.0	12	0
AJ Dillon			13		19	1.5	7	0	Roschon Johnson			5 2		4.0	11	1
Jordan Love			3		19	4.0	9	0	D'Onta Foreman			5 1		4.0	11	Ċ
Sean Clifford			1		0	0.0	0	0	Cole Kmet				0	0.0	0	0
Jayden Reed			1		-2	-2.0	-2	0	TOTAL		2		-	4.2	12	1
TOTAL			32		-2 12	2.9	-2	1	TUTAL		2	9 12	2	4.2	12	
TUTAL			32	:	32	2.9	10	'								
RECEIVING			NO	YD	S	AVG	LG	TD	RECEIVING		NO			AVG	LG	TD
Romeo Doubs			4	2	6	6.5	13	2	Roschon Johnson		6	6 35	5	5.8	8	0
Luke Musgrave			3	5	0	16.7	37	0	Cole Kmet		5	j 44	ļ.	8.8	15	0
Aaron Jones			2	8	6	43.0	51	1	Darnell Mooney		4	53	3 .	13.3	23	1
Jayden Reed			2	4	8	24.0	30	0	Khalil Herbert		3			12.3	19	0
Samori Toure			2	1	8	9.0	16	0	DJ Moore		2	2 25	5 '	12.5	14	0
AJ Dillon			2	1	7	8.5	12	0	Tyler Scott		2	2 14	ļ.	7.0	9	0
TOTAL			15	24	5	16.3	51	3	D'Onta Foreman		2	2 8	3	4.0	5	0
									TOTAL		24	216	i	9.0	23	1
TOP DEFENSE			тот	SOLO	AST	SCK	YDS	INT	TOP DEFENSE		тот	SOLO	AST	SCK	YDS	INT
Darnell Savage			9	5	4	0.0	0.0) 0	T.J. Edwards		14	6	8	0.0		0
Rasul Douglas			8	6	2	0.0	0.0	0 0	Tremaine Edmunds		8	7	1	0.0	0.0	C
Keisean Nixon			7	6	1	0.0	0.0		Jaquan Brisker		7	3	4	0.0		C
FIELD GOALS			FGI	//FGA	PFF	CENT	RF	SULTS	FIELD GOALS		FG	M/FGA	PFR	CENT	RE	SULTS
Anders Carlson			1.01	1-1		100.0		52G	Cairo Santos		10	2-2		100.0		G. 29G
TOTAL				1-1		100.0		520	TOTAL			2-2		100.0	4/1	u, 290

CHICAGO -- Jordan Love thew for three touchdowns to lead the Green Bay ChicAdo — Jordan Love inew in thine touchowns to lead the offeen bay Packers to a 342-12 beason-opening victory over the Chicago Bears on Sunday, Love completed 15 of 27 passes for 245 yards and posted a 123.2 rating. Aaron Jones set up a TD on the opening drive of the third when he took a screen from Love and turned it into a 51-yard gain to the 7. Jones ran It in from the 1. The Packers' Jayden Reed returned a punt 35 yards to the Chicago 42, leading to another score. Love hit Jones on a slant for a 35-yard TD, making it 24-6. The Bears pulled within 10 with about a minute left in the third when Darnell Mooney caught a 20-yard TD pass from Justin Fields and Khalil Herbert converted the two-point run. But the Packers quickly quieted the crowd with a 61-yard touchdown drive. Love found a wide-open Luke Musgrave for a 37-yard pass to the 4 after fumbling the snap and threw a TD to Doubs on the next play, making it 31-14 with 13:30 remaining. Quay Walker returned an interception 37 yards for a TD, and the Packers won for the 13th time in 14 games at Soldier Field.

Team Statistics	Packers	Bears
First Downs	15	22
3rd-Down Eff. (Made/Att/Pct)	9/16/56%	3/13/23%
4th-Down Eff. (Made/Att/Pct)	1/2/50%	1/2/50%
Total Net Yards	329	311
Total Plays	60	70
Yards Per Play	5.5	4.4
Rushes/Net Yards	32/92	29/122
Net Passing	237	189
Pass Attempts/Completions	27/15	37/24
Had Intercepted	0	1
Sacked/Yards Lost	1/8	4/27
Punts/Average	5/49.8	4/53.0
Penalties/Yards	9/90	7/61
Fumbles/Lost	2/0	1/1
Possession Time	29:17	30:43

GAME SUMMARIES



WEEK 2 Atlanta Falcons 25, Green Bay Packers 24 69,251 T Mercedes-Benz Stadium T Sep 17, 2023

0

3

10

6

14

3

0

13



Green Bay Packers Atlanta Falcons

At	lan	ta Falco	ns Star	ters		Gr	een	Bay Pack	cers Sta	arte	rs
OFFEN	SE		DEFENS	E		OFFEN	SE		DEFENS	E	
WR	18	M. Hollins	OLB	48	B. Dupree	WR	87	R. Doubs	DE	97	K. Clark
WR	5	D. London	OLB	17	A. Ebiketie	WR	13	D. Wicks	NT	93	T. Slaton
TE	8	K. Pitts	DL	93	C. Campbell	LT	63	R. Walker	OLB	91	P. Smith
QB	9	D. Ridder	DL	90	D. Onyemata	LG	74	E. Jenkins	ILB	59	D. Campbe
RB	7	B. Robinson	DL	97	G. Jarrett	C	71	J. Myers	ILB	7	Q. Walker
RB	25	T. Allgeier	ILB	55	K. Elliss	RG	76	J. Runyan	OLB	55	K. Enagban
			ILB	53	N. Landman	RT	50	Z. Tom	CB	23	J. Alexande
			CB	33	T. Flowers	TE	88	L. Musgrave	CB	29	R. Douglas
			CB	24	A. Terrell	TE	81	J. Deguara	CB	25	K. Nixon
						QB	10	J. Love	S	26	D. Savage
						RB	28	A. Dillon	S	20	R. Ford

OFFICIALS: Releven: Tra Blake (3), Umpire: Tony Michalek (115). Down Judge: Patrick Turner (13), Line Judge: Daniel Gallagher (85), Field Judge: Torn Hill (97), Side Judge: Don Willard (58), Back Judge: Todd Prukop (30), Replay Official: Andrew Lambert, Replay Assistant: Lamy Hanson

								S	CC	RIN	G DRIVES								
TEAM	QTR	TIME	SC	ORII	NG PLA	Y												GB	ATL
Falcons	1	03:50	Y.K	00 2	24 yd. F	ield Go	al (15-	67, 6	5:43)									0	3
Packers	2	13:33	J.R	eed	9 yd. p	ass fror	n J.Lo	ve (A	A.Car	Ison kicl	() (11-84, 5:17)							7	3
Packers	2	03:06				d. Field												10	3
Falcons	2	00:12									d, wl) (11-75, 2:54)							10	9
Packers	3	10:31									tick) (6-65, 3:58)							17	9
Falcons	3	03:07	Y.K	00 3	33 yd. F	ield Go	al (13-	60, 7	7:24)									17	12
Packers	3	00:56									ck) (4-78, 2:11)							24	12
Falcons	4	11:48				run (Y.				i, 4:08)								24	19
Falcons	4	08:10	Y.K	00 3	39 yd. F	ield Go	al (8-4	4, 2:	41)									24	22
Falcons	4	00:57	Y.K	00 2	25 yd. F	ield Go	al (12-	66, 5	5:10)									24	25
	GRE	EEN B	AY	P	AC	KEF	S					ATLANT	A F	A	LCO	NS			
PASSING			ATT	CP	YDS	SK/YD	TD	LG	INT	RTG	PASSING		ATT	CP	YDS S	K/YD	TD	LG INT	RTG
Jordan Love			25	14	151	1/11	3 3	32t	0	113.5	Desmond Ridder		32	19	237	1/2		45 1	79.8
TOTAL			25	14	151	1/11	3	32t	0	113.5	TOTAL		32	19	237	1/2	1	45 1	79.8
RUSHING				ATT	M	DS	AVG		LG	TD	RUSHING			тт	YDS		AVG	LG	TD
AJ Dillon			4	15		55	AVG 3.7		8	0	Bijan Robinson			11 19	124		6.5	19	0
Jordan Love				2		55 23	3.7		8 24	0	Tyler Allgeier			19 16	48		0.5 3.0	10	0
Emanuel Wilson				2		23 5	1.7		24 7	0	Desmond Ridder			10	48		3.0 3.9	9	1
Patrick Tavlor				1		1	1.0		1	0	TOTAL			45	211		3.9 4.7	19	i
TOTAL				21		84	4.0		24	0	TUTAL			40	211		4.1	19	
TUTAL				21		04	4.0		24	U									
RECEIVING			1	NO	YD		AVG		LG	TD	RECEIVING		Ν		YDS		AVG	LG	TD
Jayden Reed				4	3	17	9.3	1	10t	2	Drake London			6	67	1	11.2	24	1
Dontayvion Wick	ks			2	4	10	20.0	3	32t	1	Bijan Robinson			4	48	1	12.0	29	0
Romeo Doubs				2			15.0		15	0	Jonnu Smith			4	47	1	11.8	17	0
Luke Musgrave				2			12.5		17	0	Mack Hollins			3	60	2	20.0	45	0
Josiah Deguara				2		5	2.5		4	0	Kyle Pitts			2	15		7.5	9	0
AJ Dillon				1		8	8.0		8	0	TOTAL		1	9	237	1	2.5	45	1
Samori Toure				1		6	6.0		6	0									
TOTAL				14	15	i1	10.8	3	32t	3									
TOP DEFENSE			то	т	SOLO	AST	SC	ĸ	YDS	INT	TOP DEFENSE		тот		SOLO	AST	SCI	YDS	INT
Quay Walker			1	7	8	9	0.	0	0.0	0	Kaden Elliss		6		6	0	1.0	11.0	0
De'Vondre Camp	obell		1	4	7	7	0.	Ó	0.0	0	Richie Grant		4		3	1	0.0	0.0	0
Darnell Savage				8	6	2	0.	Ó	0.0	0	Nate Landman		4		3	1	0.0	0.0	0
FIELD GOALS				ECN	1/FGA	DEI	RCENT		DE	SULTS	FIELD GOALS		CM/E	CAL	PERCEN	r		DE	SULTS
Anders Carlson					1-1	PEI	100.0		nc	33G	Younghoe Koo	г		4-4	100.		246	33G, 39	
TOTAL					1-1		100.0			550	TOTAL			4-4 4-4	100.		240,	330, 39	u, 20u
TUTAL					1-1		100.0				TUTAL		-	4-4	100.				

ATLANTA — Atlanta's running back Bijan Robinson ripped off a 7-yard run on fourth-and-1 to set up Younghoe Koo's 25-yard field goal with 57 seconds remaining as the factons railled for a 25-24 victory over Green Bay on Sunday. The Packers squandered a 24-12 lead and three more touchdown passes from Jordan Love. Love completed 14 of 25 passes for 151 yards and hooked up with a pair of rookies on his three TDs. Love connected with second-round pick Jayden Reed for touchdowns of 10 and 9 yards — the first scores of the receiver's young career. Love also found Dontayion Wicks for a 32-yard touchdown that gave the fifth-round draft choice his first D as a pro. Atlanta's young uarterback, Desmond Ridder, sparked the comeback by bootlegging for a 6-yard touchdown on fourthand-4 with just under 12 minutes remaining. Ridder finished 19 of 32 for 237 yards passing, including a 3-yard touchdown to Drake London with 12 seconds remaining in the first half. Robinson rushed for 124 yards on 19 carries and haule in four catches for another 48 yards.

Team Statistics	Packers	Falcons
First Downs	17	27
3rd-Down Eff. (Made/Att/Pct)	3/9/33%	6/15/40%
4th-Down Eff. (Made/Att/Pct)	0/1/0%	3/4/75%
Total Net Yards	224	446
Total Plays	47	78
Yards Per Play	4.8	5.7
Rushes/Net Yards	21/84	45/211
Net Passing	140	235
Pass Attempts/Completions	25/14	32/19
Had Intercepted	0	1
Sacked/Yards Lost	1/11	1/2
Punts/Average	4/49.8	1/45.0
Penalties/Yards	7/40	6/110
Fumbles/Lost	0/0	0/0
Possession Time	23:45	36:15

National Football League Game Summary

NFL Copyright © 2023 by The National Football League. All rights reserved. This summary and play-by-play is for the express purpose of assisting media in their coverage of the game; any other use of this material is prohibited without the written permission of the National Football League.

Date: Sun	day, 9	9/17/2023				Green Bay Pack at Mercedes-Ber						Stai	t Time: 1:02	PM EDT
						Game D	ay Weather —							
Game Wea Retractabl			on Ar	tificial Turf					Temp: 72	2° F (22.2			5%, Wind: N/ Veather: Most	
							fficials —							
		ee: Blake,					chalek, Tony (11	5)			ludge: Turn			
		je: Gallagi				Field Judge: Hil	, , ,	•		Side .	ludge: Willa	ird, [Don (58)	
Back	< Judg	je: Prukop	o, lod	id (30)		Replay Official: La	mbert, Andrew (0)						
						L	ineups ———							
			Gr	een Bay Packers						Atlanta I	Falcons			
	C	Offense				Defense			Offense				Defense	
WR	87 R	R.Doubs		DE	97	K Clark	RB	7	B.Robinson		OLB	48	B.Dupree	
LT	63 R	R.Walker		NT	93	T Slaton	LT	70	J.Matthews		DL	97	G.Jarrett	
		Jenkins				P.Smith	LG		M.Bergeron		DL		D.Onyemata	
		Myers				D.Campbell	С		D.Dalman		DL		C.Campbell	
		Runyan		ILB		Q.Walker	RG		C.Lindstrom				A.Ebiketie	
		Tom				K Enagbare	RT		K.McGary		ILB		K.Elliss	
		.Musgrave	9			J Alexander	TE		K.Pitts		ILB		N.Landman	
		Deguara				R.Douglas	WR		M Hollins		CB		A Terrell	
		D.Wicks		CB		K.Nixon	WR		D London		CB		T.Flowers	
-		Love		S		D.Savage	QB		D.Ridder		S		J.Bates	
RB	28 P	A.Dillon		S	20	R.Ford	RB	25	T.Allgeier		S	27	R.Grant	
				Substitutions —			1				utions —			
	E 89 B		90 L.\			83 S Toure, TE 85 ks, DL 95 D Wyatt, DL	75 I Prince,	TE 8	D.Malone, ILE 31 J.Smith, TE 5 T.Graham, E	85 M Pru L 96 Z Ha	itt, TE 87 J.I arrison			inton, C
QB 8 S Clif	fford,	G 75 S.Rh		Did Not Play —			QB 4 T Heir	nicke		- Did No	ot Play —			
				Not Active —						- Not A	ctive —			
WR 9 C.W B.Cox, T 6				, S 36 A.Johnson, S Jones	5 39		J.Ali, RB 84	C.Pa	3QB 11 L.Woo Itterson, DL 99			rsen,	OL 56 J.Gwyr	n, WR 8
A.Carlson				(33)		Field Goals (i	Made () & miss Y.Koo	sea)			(24) (33) (30) (25)	
				(33)			1		2	3	4	55)(от	Tota
VISITOR:		Green	Bay F	ackers			0		10	14	0		0	24
HOME:		Atlanta	a Falo	ons			3		6	3	13		0	25
						Sco	ring Plays —							
Team	(-				ctra Point) (Drive In	fo)						Visitor	Home
Falcons				Y.Koo 24 yd. Field		. , ,							0	3
Packers						J Love (A Carlson kid	k) (11 - 84, 5:17)						7	3
Packers				A.Carlson 33 yd. F									10	3
Falcons						rom D.Ridder (kick fail							10	9
Packers						om J.Love (A.Carlson I	NICK) (0-65, 3:58	J					17	12
Falcons Packers				Y.Koo 33 yd. Field		n (13-60, 7:24) m J.Love (A.Carlson ki	ck) (1-79 2.11)						17 24	12
Packers Falcons						m J.Love (A.Canson ki Koo kick) (8-75, 4:08)	(1) (4-70, 2:11)						24	19
Falcons				Y Koo 39 yd. Field	•								24	22
				,										

National Football League Game Summary

NFL Copyright © 2023 by The National Football League. All rights reserved. This summary and play-by-play is for the express purpose of assisting media in their coverage of the game; any other use of this material is prohibited without the written permission of the National Football League.

Falcons 4 0:57 Y,Koo 25 yd. Field Goal (12-66, 5:10) Paid Attendance: 69,251 24 25 Time: 3:13

Green Bay Packers vs Atlanta Falcons 9/17/2023 at Mercedes-Benz Stadium

Final Individual Statistics

	Gree	en Bay	/ Pacl	kers								At	lanta	Falco	ons			
RUSHING			ATT	YDS	AVG	;	LG	TD	RUSH	ING				ATT	YDS	AVG	LG	TD
A.Dillon			15	55	3.7	,	8	0	B.Rob	inson				19	124	6.5	19	0
J.Love			2	23	11.5	5	24	0	T.Allge	eier				16	48	3.0	10	0
Em Wilson			3	5	1.7	7	7	0	D.Rido	ler				10	39	3,9	9	1
P.Taylor			1	1	1.0)	1	0										
Total			21	84	4.0)	24	0	Total					45	211	4.7	19	1
PASSING	ATT	СМР	YDS	SK/YD	TD	LG	IN	RT	PASS	ING		ATT	СМР	YDS	SK/YD	TD	LG IN	RT
J.Love	25	14	151	1/11	3	32	0	113.5	D.Rido	ler		32	19	237	1/2	1	45 1	79.8
Total	25	14	151	1/11	3	32	0	113,5	Tota			32	19	237	1/2	1	45 1	79.8
PASS RECEIVING		TAR	REC	YDS	AVG	ì	LG	TD	PASS	RECE	IVING		TAR	REC	YDS	AVG	LG	TD
J.Reed		8	4	37	9.3	3	10	2	D.Lon	don			7	6	67	11.2	24	1
D.Wicks		4	2	40	20.0)	32	1	B.Rob	inson			5	4	48	12.0	29	0
R.Doubs		3	2	30	15.0)	15	0	J.Smit	h			6	4	47	11.8	17	0
L.Musgrave		3	2	25	12.5	5	17	0	M.Holl	ins			6	3	60	20.0	45	0
J.Deguara		2	2	5	2.5	5	4	0	K.Pitts				5	2	15	7.5	9	0
A.Dillon		1	1	8	8.0)	8	0										
S.Toure		2	1	6	6.0)	6	0										
P.Taylor		1	0	0	0.0)	0	0										
M.Heath		1	0	0	0.0)	0	0										
Tota		25	14	151	10.8	3	32	3	Tota				29	19	237	12.5	45	1
INTERCEPTIONS			NO	YDS	AVG	ì	LG	TD	INTE	RCEP	TIONS			NO	YDS	AVG	LG	TD
R.Douglas			1	-2	-2.0)	-2	0										
Total			1	-2	-2.0)	-2	0	Total					0	0	0	0	С
PUNTING	NO	YDS	AVG	NET	ТВ	3 1	N20	LG	PUNT	ING		NO	YDS	AVG	NET	тв	IN20	LG
D.Whelan	4	199	49.8	39.8	1	l	0	59	B.Pinio	on		1	45	45.0	45.0	0	0	45
Total	4	199	49.8	39.8	1	L	0	59	Total			1	45	45.0	45.0	0	0	45
PUNT RETURNS		NO	YDS	AVG	FC	:	LG	TD	PUNT	RETU	JRNS		NO	YDS	AVG	FC	LG	TD
J.Reed		0	0	0.0	1	L	0	0	M.Hug	hes			2	20	10.0	1	16	C
									[TOUC	CHBAC	K]		1	0	0.0	0	0	C
Tota		0	0	0.0	1	L	0	0	Tota				2	20	10.0	1	16	C
KICKOFF RETURNS		NO	YDS	AVG	FC	:	LG	TD	KICK	OFF R	ETURNS		NO	YDS	AVG	FC	LG	TD
K.Nixon		2	55	27.5	C)	30	0	M.Hug	hes			1	19	19.0	0	19	C
[TOUCHBACK]		5	0	0.0	C)	0	0	[TOUC	CHBAC	K]		4	0	0.0	0	0	C
Total		2	55	27.5	C)	30	0	Tota				1	19	19.0	0	19	C
Green Bay P	ackers																	
FUMBLES				FUM			01	WN-REC		TD	FORCED	OPP	-REC	YDS	TD	OUT-		
Tota				()	0		0	0	0	0		0	0	0		0	
Atlanta Falco FUMBLES	ons			FUM	I LO:	ST	01	WN-REC	YDS	TD	FORCED	OPP	-REC	YDS	TD	OUT-	BDS	
Tota				(0		0		0	0		0	0	0		0	
iola				,	,	0		0	U	0	0		U	0	U		U	

Green Bay Packers vs Atlanta Falcons 9/17/2023 at Mercedes-Benz Stadium

Final Team Statistics

TOTAL FIRST DOWNS 117 27 By Rushing 4 15 By Passing 10 10 By Passing 10 10 By Passing 3 22 THRD DOWN EFFICIENCY 38-33.3% 6-15-0.0% FOURTH DOWN EFFICIENCY 0-1-0.0% 34-75.0% TOTAL NET YARDS 224 446 Total Offenise Plays (inc. times thrown passing) 47 78 Average gain per offenise play 4.8 5.7 NET YARDS RUSHING 84 211 Total Rushing Plays 21 45 Average gain per offenise play 4.0 24 Tackles for a loss-number and yards 145 34 NET YARDS RASSING 140 235 Times thrown - yards bat attempting to pass 1-11 1-12 Gross yards passing 554 7.745 PASS ATTEMPTS-COMPLETIONS-HAD INTERCEPTED 25-14-0 32-19-1 Arg gain per pas play (inc.# thrown passing) 5.4 7.74 Had Blocked 0 0		Visitor Packers	Home Falcons
By Rushing415By Passing0.00.0By Passing33.2THRD DOWN EFFICENCY3.9.33.336-154.00.%FOURTH DOWN EFFICENCY0.10.03.4-75.00FOURTH DOWN EFFICENCY0.10.03.4-75.00Total. NET YARDS (inc. times thrown passing)477.8Average gain per offensive play4.86.1Total Rushing Plays (inc. times thrown passing)477.8Average gain per offensive play4.86.1Average gain per outsing play4.44.6Average gain per outsing play1.53.4Average gain per outsing play1.53.4Average gain per outsing play1.53.4Average gain per outsing play1.53.4Average pass play (inc. thrown passing)1.41.2Arous pards passing1.53.2Times thrown yards lost attempting to pass1.53.2Average pass play (inc. thrown passing)5.47.7KICKOFFS Number and Average4.43.4Average pass play (inc. thrown passing)5.47.7KICKOFFS Number and Average3.84.50Had Blocked0.00.00.0FGs - PATS Had Blocked0.00.0No. and Yards Norde Returns3.84.50No. and Yards Norde Returns3.31.1No. and Yards Interception Returns3.31.1No. and Yards Interception Returns3.31.1No. and Yards Interception Returns<	TOTAL FIRST DOWNS		
By Passing 10 10 By Penshy 3 2 THRD DOWN EFFICIENCY 3-3-33.33 6-15-40.05 FOURTH DOWN EFFICIENCY 0-14.0.05 3-4-75.055 Total Offensive Phays (inc. times thrown passing) 47 78 Average gain per offensive play 4.8 5.7 NET YARDS RUSHINO 4.8 4.211 Total Offensive Phays (inc. times thrown passing) 4.0 4.7 Tack of neiss-number and yards 2.1 4.6 Average gain per rushing play 4.0 4.7 Tack of neiss-number and yards 1.40 4.23 Times thrown - yards lost attempting to pass 1.41 1.2 Gross yards passing 1.51 2.31-14 Average gain per pass play (inc.# thrown passing) 5.44 7.75 PUNTS Number and Average 2.61-40 0.0 0 Average gain per pass play (inc.# thrown passing) 5.44 7.75 PUNTS Number and Average 3.8.8 4.50 Mat Blocked 0 0 0 No. and Yard			
By Penalty32THRD DOWN EFFICIENCY3-8-33.3%6-15-40.0%FOURTH DOWN EFFICIENCY0-10.0%3-4-75.0%TOTAL NET YARDS224446Total Offensive Plays (inc. times thrown passing)243406Average gain per offensive play4.85.77NET YARDS RUSHING8.42.11Total Kushing Plays2.14.45Average gain per offensive play3.43.44Average gain per offensive play3.43.44Tackles for a loss-number and yards1.53.44Average gain per offensive play1.613.44Gross yards passing1.513.44Gross yards passing1.513.44Arg gain per pass play (inc.# thrown passing)5.543.77PLNTS Number-In et Zone-Touchbacks5.543.77PUNTS Number-In et Zone-Touchbacks3.613.61TORA Play Returns3.633.61No. and Yards Nickoffs3.623.61No. and Yards Nickoffs3.623.61No. and Yards Nickoff Returns3.623.61No. and Yards Nickoff Returns3.613.61PENALTES Number and Lost3.613.61No. and Yards Nickoff Returns3.613.61No. and Yards Nickoff Returns3.613.61No. and Yards Nickoff Returns3.613.61No. and Yards Nickoff Returns3.613.61PENALTES Number and Lost3.614.61No. and Yards Nickoff Returns3.61 <td< td=""><td></td><td></td><td></td></td<>			
FOURTH DOWN EFFCIENCY0.1-0.0%3.4-7.50%TOTAL NET YARDS2244466Total Ofinative Plays (inc. times thrown passing)4778Average gain per offensive play4.86.57NET YARDS RUSHING842011Total Rushing Plays2.14.65Average gain per unshing play6.04.77Tackles for a loss-number and yards1.53.34NET YARDS RASSING1.402.35Times thrown - yards lost attempting to pass1.512.37Transe thrown - yards lost attempting to pass1.512.37PASS ATTEMPTS-COMPLETIONS-HAD INTERCEPTED2.51-403.21-91Avg gain per pass play (inc.# thrown passing)5.47.75PUTS Number and Average3.84.50Had Blocked00FGs - PAT Had Blocked0.00No. and Yards Punt Ruturs2.422.00No. and Yards Klochf Returns2.451.19No. and Yards Klochf Returns2.451.19No. and Yards Klochf Returns2.451.19No. and Yards Klochf Returns3.31.20FUKLDEN Number and Yards3.31.21FUKL TES Number and Yards3.31.22No. and Yards Klochf Returns3.31.21Klochg Made-Attempts3.31.21Rushing3.31.21FUKL TES Number and Yards3.31.22Rushing3.31.22Rushing3.31.22Rushing3.3		3	2
TOTAL NET YARDS224448Total Offensive Plays (inc. times thrown passing)4778Average gain per offensive play4.86211Total Rushing Plays2146Average gain per rushing play2146Average gain per rushing play2140Tackles for a loss-number and yards15334NET YARDS PASSING1012319Times thrown- yards lost attempting to pass1-1112Gross yards passing1513219PASS ATEMPE'S-COMPLETIONS-HAD INTERCEPTED251403219Varg gain per pass play (inc.# thrown passing)5.47.75PUNTS Number and Average34.81450Had Blocked00No, and Yards Kichoff Neturns3.83.60No, and Yards Kichoff Neturns3.93.01No, and Yards Interception Returns3.93.01No, and Yards Interception Returns3.01.01PUNDELS Number and Lost3.01.02No, and Yards Interception Returns3.31.01PUNDELS Number and Lost3.31.02FIEL DOALS Made-Attempts3.31.02Kicking Made-Attempts3.11.02Kicking Made-Attempts3.11.02Rushing3.31.02Rushing3.31.02FIEL DOALS Made-Attempts3.31.02Kicking Made-Attempts3.31.02Kicking Made-Attempts3.31.02Kicking Made-Attempts3.3 <td< td=""><td>THIRD DOWN EFFICIENCY</td><td>3-9-33.3%</td><td>6-15-40.0%</td></td<>	THIRD DOWN EFFICIENCY	3-9-33.3%	6-15-40.0%
Total Offensive Plays (inc. times thrown passing) 4 78 Average gain per offensive play 4.8 5.7 NET YARDS RUSHING 84 2.11 Total Rishing Plays 4.0 4.7 Tackles for a loss-number and yards 1.5 3.4 NET YARDS RASSING 1.40 2.35 Times thrown - yards lost attempting to pass 1.11 1.12 Gross yards passing 151 2.37 PASS ATTEMPTS-COMPLETIONS-HAD INTERCEPTED 2.5-14-0 3.2-19-1 Ayg gain per pass play (inc.f thrown passing) 5.5 4 7.7 FURS Number and Average 44.9.8 1.45.0 1.4 1.45.0 Head Blocked 0.0 0 0.0	FOURTH DOWN EFFICIENCY	0-1-0.0%	3-4-75.0%
Average gain per offensive play 4.8 5.7 NET YARDS RUSHING 64 211 Total Rushing Plays 21 45 Average gain per ushing play 21 45 Average gain per ushing play 1.0 23 Tackles for a loss-number and yards 1.5 34 NET YARDS PASSING 140 235 Times thrown - yards lost attempting to pass 1.61 237 FASS ATTEMPTS-COMPLETIONS-HAD INTERCEPTED 25-14-0 32-19-1 Avg gain per pass play (inc.ff thrown passing) 5.4 7.7-5 VICKOFFS Number-In End Zone-Touchbacks 55-54 7.7-56 PUNTS Number and Average 44-9.8 14-50 Had Blocked 0 0 No. and Yards Punt Returns -0 9.20 No. and Yards Klickoff Returns 2.55 1-19 No. and Yards Klickoff Returns 2.55 1-19 No. and Yards Klickoff Returns 3 2 No. and Yards Klickoff Returns 3 1 FUMELES Number and Lost -0 0	TOTAL NET YARDS	224	446
Average gain per offensive play 4.8 5.7 NET XARDS RUSHING 64 211 Total Rushing Plays 21 46 Average gain per valsing play 21 45 Tackles for a loss-number and yards 1.5 3.4 NET YARDS PASSING 1.01 2.35 Times thrown - yards lost attempting to pass 1.11 1.42 Gross yards passing 151 2.2514-0 Average dain per nass play (inc.# thrown passing) 5.4 7.74 PUNTS Number-In End Zone-Touchbacks 5.54 7.75 PUNTS Number and Average 44.93 1.41.0 Had Blocked 0 0 Net Punting Average 3.8 4.50.0 No. and Yards Interception Returns 2.0 0.0 No. and Yards Interception Returns 2.55 1.19 No. and Yards Interception Returns 3.2 1.19 No. and Yards Interception Returns 3.3 1.19 No. and Yards Interception Returns 3.3 1.19 No. and Yards Interception Returns 3.3	Total Offensive Plays (inc. times thrown passing)	47	78
NET YARDS RUSHING84211Total Rushing Plays21445Average gain per rushing play4.04.7Tackles for a loss-number and yards1.53.4NET YARDS PASSING140235Times thrown - yards lost attempting to pass1.111.2Gross yards passing151237PASS ATEMPTS-COMPLETIONS-HAD INTERCEPTED25-14-03219-1Avg gain per pass play (inc.# thrown passing)5.47.7.5PUNTS Number and Average44.9.81.45.0Had Blocked000FGs - PATS Had Blocked00.0No. and Yards Purt Returns2.551.19No. and Yards Purt Returns2.551.19No. and Yards Purt Returns2.551.19No. and Yards Nettod Returns2.551.19FUMBLES Number and Lost00PENALTIES Nade-Attempts32Rushing31FUMBLES Number and Lost32Rushing31EXTRA POINTS Made-Attempts31Kiking Made-Attempts31Rushing31FIELD GOALS Made-Attempts31Kiking Made-Attempts31GOAL TO GO EFFICIENCY2.2-617%2.2-617%GOAL TO GO EFFICIENCY2.2-617%2.2-617%GOAL TO GO EFFICIENCY2.2-617%2.2-617%GARETIES000FINAL SCORE2425GOA24 <td></td> <td>4.8</td> <td>5.7</td>		4.8	5.7
Average gain per ushing play 4.0 4.7 Tackles for a loss-number and yards 1-5 3.4 NET VARDS PASSINO 1.40 2.35 Times thrown - yards lost attempting to pass 1-11 1.23 Gross yards passing 151 2.37 PASS ATTEMPTS-COMPLETIONS-HAD INTERCEPTED 2.5-14-0 32-19-1 Avg gain per pass play (inc.# thrown passing) 5.4 7.7 KICKOFFS Number and Average 44.48.8 1.45.0 Had Blocked 0.0 0 PUNTS Number and Average 3.9.8 4.50.0 Had Blocked 0.0 0.0 FGS - PAT's Had Blocked 0.0 0.0 No. and Yards Punt Returns 0.0 0.20 No. and Yards Punt Returns 0.0 0.20 No. and Yards Punt Returns 0.0 0.0 No. and Yards Made-Attempts 3.3 1.1		84	211
Tackles for a loss-number and yards 1-5 3-4 NET YARDS PASSING 140 235 Times thrown - yards lost attempting to pass 1-11 1-12 Gross yards passing 151 237 PASS ATTEMPTS-COMPLETIONS-HAD INTERCEPTED 25-14-0 32-19-1 Avg gain per pass play (inc.# thrown passing) 5.4 7.7 VINTS Number and Average 449.8 14-50 Had Blocked 0 0 Met Ablocked 0-0 0 No. and Yards Punt Returns -2 20 No. and Yards Punt Returns 0-0 2-20 No. and Yards Punt Returns 0-1 2-20 <td< td=""><td>Total Rushing Plays</td><td>21</td><td>45</td></td<>	Total Rushing Plays	21	45
HET YARDS PASSING 140 235 Times thrown - yards lost attempting to pass 1-11 1-2 Gross yards passing 151 237 PASS ATTEMPTS-COMPLETIONS-HAD INTERCEPTED 25-14-0 32-19-1 Avg gain per pass play (inc.# thrown passing) 5-54 7.7 KICKOFFS Number and Average 449.8 145.0 Had Blocked 0 0 FGS -PATS Had Blocked 0.0 0 Net Punting Average 39.8 45.0 FGS -PATS Had Blocked 0.0 0 No. and Yards Punt Returns 0.0 0.20 No. and Yards Rickoff Returns 2.55 1.19 No. and Yards Rickoff Returns 2.60 0.0 No. and Yards Rickoff Returns 12 0.0 No. and Yards Interception Returns 1.0 2.0 No. and Yards Rickoff Returns 3.3 2 Rushing 1.0 0.0 0.0 FUNDLES Number and Lost 0.0 0.0 0.0 TUCHDOWNS 3.3 1.1 2.2	Average gain per rushing play	4.0	4.7
Times thrown - yards lost attempting to pass 1-11 1-2 Gross yards passing 151 237 PASS ATTEMPTS-COMPLETIONS-HAD INTERCEPTED 25-14-0 32-19-1 Avg gain per pass play (inc.# thrown passing) 5.4 7.7 KICKOFFS Number-In End Zone-Touchbacks 5.5-4 7.7 PUNTS Number and Average 44.98.8 14-6.0 Had Blocked 0 0 FGS - PATS Had Blocked 0 0 No. and Yards Kickoff Returns 2.2 2.2 No. and Yards Bunt Returns 0 2.2 No. and Yards Nickoff Returns 2.4 3.3 No. and Yards Nickoff Returns 2.4 2.0 No. and Yards Nickoff Returns 2.4 0.0 PENAL TIES Number and Lost 0.0 0.0 FUNDELED Number and Yards 3.3 1.1 FUNDELED Number and Lost 0.0 1.1 PASING 3.3 1.1 FUNDELED Number and Lost 3.3 1.1 PASING 3.3 1.2 Rushing 1.1 4.4 PASING Made-Attempts 3.3 <td>Tackles for a loss-number and yards</td> <td>1-5</td> <td>3-4</td>	Tackles for a loss-number and yards	1-5	3-4
Gross yards passing 151 2371 PASS ATTEMPTS-COMPLETIONS-HAD INTERCEPTED 25-14-0 32-19-1 Avg gain per pass play (inc.# thrown passing) 5.4 7.7.1 KICKOFFS Number-In End Zone-Touchbacks 5.5-54 7.7.75 PUNTS Number and Average 449.8 14.50 Had Blocked 0 0 FGS - PATS Had Blocked 0.0 0 No. and Yards Punt Returns 0.0 0 No. and Yards Punt Returns 2.2 2.0 No. and Yards Rokeft Returns 2.45 1.19 No. and Yards Interception Returns 1.2 0.0 PENAL TIES Number and Lost 0.0 0 FUMBLES Number and Lost 0.0 0 FUMBLES Number and Lost 0.0 1.1 Pasing 3 1.2 Rushing 3.3 1.2 Kicking Made-Attempts 3.3 1.2 Kicking Made-Attempts 3.3 1.2 Kicking Made-Attempts 3.3 1.2 Kicking Made-Attempts 3.4	NET YARDS PASSING	140	235
PASS ATTEMPTS-COMPLETIONS-HAD INTERCEPTED 25:14-0 32:19:1 Avg gain per pass play (inc.# thrown passing) 5.4 7.1 KICKOFFS Number-In End Zone-Touchbacks 5-54 7.7-5 PUNTS Number and Average 4.49.8 1.45.0 Had Blocked 0 0 FGs - PATS Had Blocked 0-0 0.0 FGs - PATS Had Blocked 0-0 0.0 Not Punting Average 39.8 45.0 Not Punting Average 39.8 45.0 No. and Yards Punt Returns -2 20 No. and Yards Interception Returns 0-0 22.00 No. and Yards Interception Returns 1-2 0.0 PUMBLES Number and Lost 0-0 0.0 TOUCHDOWNS 3 2 Rushing 0 1 Passing 3.3 1 FLID GOALS Made-Attempts 3.3 1 Kicking Made-Attempts 3.3 1 RED ZONE EFFICIENCY 2-3-67% 2-5-40% GOAL TO GO EFFICIENCY 2-2-100%	Times thrown - yards lost attempting to pass	1-11	1-2
Avg gain per pass play (inc.# thrown passing)5.47.1KICKOFFS Number-In End Zone-Touchbacks5.5-47.7-5PUNTS Number and Average44.9.81.45.0Had Blocked00FGs - PATs Had Blocked0.00Net Punting Average3.9.84.50.0TOTAL RETURN YARDAGE (Not Including Kickoffs)-20.0No. and Yards Punt Returns0.02-200No. and Yards Interception Returns1-20.0FUMBLES Number and Lost0.00.1FUMBLES Number and Lost0.00.1FUMBLES Number and Lost0.00.1FURIARY3.31.2Rushing3.31.2Kicking Made-Attempts3.31.2Kicking Made-Attempts3.41.2RED ZONE EFFICIENCY2-3-67%2-2-500%GOAL TO GO EFFICIENCY2-2-60%1.2-5%FURAL SCORE2.40.0FURAL SCORE2.42.5	Gross yards passing	151	237
KickOFS Number-In End Zone-Touchbacks 7-7-5 PUNTS Number and Average 5-5-4 7-7-5 PUNTS Number and Average 449.8 1445.0 Had Blocked 0 0 FGS - PATs Had Blocked 0-0 0 Net Punting Average 39.8 45.0 TOTAL RETURN YARDAGE (Not Including Kickoffs) -2 20 No. and Yards Punt Returns 0-0 2-20 No. and Yards Interception Returns 1-2 0-0 PENALTIES Number and Yards 740 6-110 FUMBLES Number and Yards 740 0-01 FUMBLES Number and Lost 0-0 0-0 TOUCHDOWNS 743 22 Rushing 1-1 0-0 Passing 3 1 FIELD GOALS Made-Attempts 3-3 1 Kicking Made-Attempts 1-1 444 RED ZONE EFFICIENCY 2-3-67% 2-5-40% GOAL TO GO EFFICIENCY 2-2-100% 1-2-50% SAFETIES 0 0 FINAL SCORE	PASS ATTEMPTS-COMPLETIONS-HAD INTERCEPTED	25-14-0	32-19-1
PUNTS Number and Average 44-8.8 14-5.0 Had Blocked 0 0 FGs - PATs Had Blocked 0-0 0 FGs - PATs Had Blocked 0-0 0 Net Punting Average 39.8 45.0 TOTAL RETURN YARDAGE (Not Including Kickoffs) -2 20 No. and Yards Punt Returns 0-0 2-20 No. and Yards Interception Returns 1-2 0-0 PENAL TIES Number and Lost 0-0 0 FUMBLES Number and Lost 0-0 0 FUMBLES Number and Lost 0-0 0 FUISTER POINTS Made-Attempts 3 1 Passing 3-3 1 EXTRA POINTS Made-Attempts 3-3 1 Kicking Made-Attempts 1-1 44 RED ZONE EFFICIENCY 2-3-67% 2-5-40% GOAL TO GO EFFICIENCY 2-2-2100% 1-2-50% SAFETIES 0 0 FINAL SCORE 24 25	Avg gain per pass play (inc.# thrown passing)	5.4	7.1
Had Blocked 0 0 FGs - PATs Had Blocked 0-0 0-0 Net Punting Average 39.8 45.0 TOTAL RETURN YARDAGE (Not Including Kickoffs) -2 0.0 No. and Yards Punt Returns 0-0 2-20 No. and Yards Kickoff Returns 0-0 2-20 No. and Yards Interception Returns 1-2 0-0 PENAL TIES Number and Yards 740 6-110 FUMBLES Number and Yards 0-0 0 Rushing 0-0 0 1 Passing 3 1 2 Kicking Made-Attempts 1-1 44 RED ZONE EFFICIENCY 2-3-67W 2-5-	KICKOFFS Number-In End Zone-Touchbacks	5-5-4	7-7-5
FGs - PATs Had Blocked 0-0 Net Punting Average 39.8 45.0 TOTAL RETURN YARDAGE (Not Including Kickoffs) -2 20 No. and Yards Punt Returns 0-0 2-20 No. and Yards Kickoff Returns 2-55 1-19 No. and Yards Kickoff Returns 2-55 1-19 No. and Yards Interception Returns 12 0-0 PENALTIES Number and Yards 7-40 6-110 FUMBLES Number and Yards 0-0 0-0 TOUCHDOWNS 3 2 Rushing 0 1 Passing 3 1 EXTRA POINTS Made-Attempts 3-3 1 Kicking Made-Attempts 1-1 44 RED ZONE EFFICIENCY 2-3-610% 2-5-40% GOAL TO GO EFFICIENCY 2-3-610% 1-2-540% SAFETIES 0 0 FINAL SCORE 24 25	PUNTS Number and Average	4-49.8	1-45.0
Net Punting Average39.845.0TOTAL RETURN YARDAGE (Not Including Kickoffs)-200No. and Yards Punt Returns0-002-20No. and Yards Kickoff Returns2-551-19No. and Yards Interception Returns1-20-0PENALTIES Number and Yards7-400-01FUMBLES Number and Yards0-00-0TOUCHDOWNS32Rushing01Passing31EXTRA POINTS Made-Attempts3-31-2Kicking Made-Attempts1-144RED ZONE EFFICIENCY2-3-67%2-5-40%GOAL TO GO EFFICIENCY2-3-67%2-5-60%SAFETIES000FINAL SCORE2425	Had Blocked	0	0
TOTAL RETURN YARDAGE (Not Including Kickoffs) -2 0 No. and Yards Punt Returns 0-0 2-20 No. and Yards Kickoff Returns 2-55 1-19 No. and Yards Interception Returns 1-2 0-0 PENALTIES Number and Yards 7-40 6-110 FUMBLES Number and Lost 0-0 0-0 FUMBLES Number and Lost 0-0 0-0 TOUCHDOWNS 3 2 Rushing 0 1 Passing 3 1 FLTRA POINTS Made-Attempts 3-3 1 Kicking Made-Attempts 3-3 1 RED ZONE EFFICIENCY 2-3-67% 2-5-40% GOAL TO GO EFFICIENCY 2-3-67% 2-5-40% SAFETIES 0 0 FINAL SCORE 24 25	FGs - PATs Had Blocked	0-0	0-0
No. and Yards Punt Returns 0-0 2-20 No. and Yards Kickoff Returns 2-55 1-19 No. and Yards Interception Returns 12 0-0 PENALTIES Number and Yards 7-40 66-110 FUMBLES Number and Lost 0-0 0-0 TOUCHDOWNS 3 2 Rushing 0 1 Passing 3 1 EXTRA POINTS Made-Attempts 3-3 1-2 Kicking Made-Attempts 3-3 1-2 FIELD GOALS Made-Attempts 3-3 1-2 GOAL TO GO EFFICIENCY 2-3-67% 2-5-40% GOAL TO GO EFFICIENCY 2-2-100% 1-2-50% SAFETIES 0 0 FINAL SCORE 24 25	Net Punting Average	39.8	45.0
No. and Yards Kickoff Returns 2-55 1-19 No. and Yards Interception Returns 12 0-0 PENALTIES Number and Yards 7-40 66-110 FUMBLES Number and Lost 0-0 0-0 TOUCHDOWNS 3 2 Rushing 0 1-1 Passing 3 1 EXTRA POINTS Made-Attempts 3-3 1-2 Kicking Made-Attempts 3-3 1-2 FIELD GOALS Made-Attempts 3-3 1-2 GOAL TO GO EFFICIENCY 2-3-67% 2-5-40% GOAL TO GO EFFICIENCY 2-2-2100% 1-2-50% SAFETIES 0 0 FINAL SCORE 24 25	TOTAL RETURN YARDAGE (Not Including Kickoffs)	-2	20
No. and Yards Interception Returns1–20-0PENALTIES Number and Yards7-406-110FUMBLES Number and Lost0-00-0TOUCHDOWNS32Rushing01Passing31-2Kicking Made-Attempts3-31-2Kicking Made-Attempts3-31-2FIELD GOALS Made-Attempts1-14-4Red ZONE EFFICIENCY2-3-67%2-5-40%GOAL TO GO EFFICIENCY2-300%1-2SAFETIES00FINAL SCORE2425	No. and Yards Punt Returns	0-0	2-20
PENALTIES Number and Yards 740 6110 FUMBLES Number and Lost 0-0 0-0 FUMBLES Number and Lost 0-0 0-0 TOUCHDOWNS 3 2 Rushing 0 1 Passing 3 1 EXTRA POINTS Made-Attempts 3-3 1-2 Kicking Made-Attempts 3-3 1-2 FIELD GOALS Made-Attempts 1-1 4-44 RED ZONE EFFICIENCY 2-3-67% 2-5-40% GOAL TO GO EFFICIENCY 2-2-100% 1-2-50% SAFETIES 0 0 FINAL SCORE 24 25	No. and Yards Kickoff Returns	2-55	1-19
FUMBLES Number and Lost 0-0 0-0 TOUCHDOWNS 3 2 Rushing 0 1 Passing 3 1 EXTRA POINTS Made-Attempts 3-3 1-2 Kicking Made-Attempts 3-3 1-2 FIELD GOALS Made-Attempts 1-1 44 RED ZONE EFFICIENCY 2-3-67% 2-5-40% GOAL TO GO EFFICIENCY 2-2-100% 1-2-50% SAFETIES 0 0 FINAL SCORE 24 25	No. and Yards Interception Returns	12	0-0
TOUCHDOWNS 3 2 Rushing 0 1 Passing 3 1 EXTRA POINTS Made-Attempts 3-3 1-2 Kicking Made-Attempts 3-3 1-2 Kicking Made-Attempts 3-3 1-2 FIELD GOALS Made-Attempts 1-1 4-4 RED ZONE EFFICIENCY 2-3-67% 2-5-40% GOAL TO GO EFFICIENCY 2-2-00% 1-2-50% SAFETIES 0 0 FINAL SCORE 24 25	PENALTIES Number and Yards	7-40	6-110
Rushing 0 1 Passing 3 1 EXTRA POINTS Made-Attempts 3-3 1-2 Kicking Made-Attempts 3-3 1-2 Kicking Made-Attempts 1-1 4-4 RED ZONE EFFRCIENCY 2-3-67% 2-5-40% GOAL TO GO EFFRCIENCY 2-2-100% 1-2 FINAL SCORE 24 25	FUMBLES Number and Lost	0-0	0-0
Passing 1 FASSing 3 1 EXTRA POINTS Made-Attempts 3-3 1-2 Kicking Made-Attempts 3-3 1-2 FIELD GOALS Made-Attempts 1-1 4-4 RED ZONE EFFICIENCY 2-3-67% 2-5-40% GOAL TO GO EFFICIENCY 2-2-100% 1-2-50% SAFETIES 0 0 FINAL SCORE 24 25	TOUCHDOWNS	3	2
EXTRA POINTS Made-Attempts 3-3 1-2 Kicking Made-Attempts 3-3 1-2 FIELD GOALS Made-Attempts 1-1 4-4 RED ZONE EFFICIENCY 2-3-67% 2-5-40% GOAL TO GO EFFICIENCY 2-2-100% 1-2-50% SAFETIES 0 0 FINAL SCORE 24 25	Rushing	0	1
Kicking Made-Attempts 3-3 1-2 FIELD GOALS Made-Attempts 1-1 4-4 RED ZONE EFFICIENCY 2-3-67% 2-5-40% GOAL TO GO EFFICIENCY 2-2-100% 1-2-50% SAFETIES 0 0 FINAL SCORE 24 25	Passing	3	1
FIELD GOALS Made-Attempts 1-1 4-4 RED ZONE EFFICIENCY 2-3-67% 2-5-40% GOAL TO GO EFFICIENCY 2-2-100% 1-2-50% SAFETIES 0 0 FINAL SCORE 24 25	EXTRA POINTS Made-Attempts	3-3	1-2
RED ZONE EFFICIENCY 2-3-67% 2-5-40% GOAL TO GO EFFICIENCY 2-2-100% 1-2-50% SAFETIES 0 0 FINAL SCORE 24 25	Kicking Made-Attempts	3-3	1-2
GOAL TO GO EFFICIENCY 2-2-100% 1-2-50% SAFETTES 0 0 FINAL SCORE 24 25	FIELD GOALS Made-Attempts	1-1	4-4
SAFETIES 0 0 FINAL SCORE 24 25	RED ZONE EFFICIENCY	2-3-67%	2-5-40%
FINAL SCORE 24 25	GOAL TO GO EFFICIENCY	2-2-100%	1-2-50%
	SAFETIES	0	0
TIME OF POSSESSION 23:45 36:15	FINAL SCORE	24	25
	TIME OF POSSESSION	23:45	36:15

Green Bay Packers vs Atlanta Falcons 9/17/2023 at Mercedes-Benz Stadium

Ball Possession And Drive Chart

Green Bay Packers

#	Time Recd	Time Lost		How Ball Obtained	Drive Began	# Play	Yds Gain	Yds Pen	Net Yds	1st Down	Last Scrm	How Given Up
1	15:00	13:54	1:06	Kickoff	GB 25	3	3	34	37	1	ATL 38	Punt
2	12:30	10:33		Interception	GB 40	3	-12	0	-12	0	GB 28	Punt
3	3:50	13:33		Kickoff	GB 16	11	84	0	84	5	* ATL 9	Touchdown
4	8:51	3:06	5:45	Downs	GB 41	10	44	0	44	3	* ATL 15	Field Goal
5	0:12	0:00	0:12	Kickoff	GB 25	1	-1	0	-1	0	GB 25	End of Half
6	14:29	10:31	3:58	Punt	GB 35	6	60	5	65	4	ATL 32	Touchdown
7	3:07	0:56	2:11	Kickoff	GB 22	4	35	43	78	4	* ATL 10	Touchdown
8	11:48	10:51	0:57	Kickoff	GB 25	3	2	0	2	0	GB 27	Punt
9	8:10	6:07	2:03	Kickoff	GB 25	3	9	-4	5	0	GB 30	Punt
10	0:57	0:38	0:19	Kickoff	GB 25	4	0	0	0	0	GB 25	Downs

(279) Average GB 28

#	Time Recd	Time Lost		How Ball Obtained	Drive Began	# Play	Yds Gain	Yds Pen	Net Yds	1st Down	Last Scrm	How Given Up
1	13:54	12:30	1:24	Punt	ATL 20	3	16	0	16	1	ATL 36	Interception
2	10:33	3:50	6:43	Punt	ATL 27	15	71	-4	67	5	* GB 6	Field Goal
3	13:33	8:51	4:42	Kickoff	ATL 17	8	50	-8	42	2	GB 41	Downs
4	3:06	0:12	2:54	Kickoff	ATL 25	11	75	0	75	6	* GB 3	Touchdown
5	15:00	14:29	0:31	Kickoff	ATL 25	3	0	-5	-5	0	ATL 20	Punt
6	10:31	3:07	7:24	Kickoff	ATL 25	13	60	0	60	5	* GB 15	Field Goal
7	0:56	11:48	4:08	Kickoff	ATL 25	8	65	10	75	3	* GB 6	Touchdown
8	10:51	8:10	2:41	Punt	ATL 35	8	44	0	44	2	GB 21	Field Goa
9	6:07	0:57	5:10	Punt	ATL 27	12	66	0	66	3	* GB 7	Field Goal
10	0:38	0:00	0:38	Downs	GB 25	1	-1	0	-1	0	GB 25	End of Game

(301) Average ATL 30

* inside	e opponent's 20						
Time of F	Possession by Quarter	1st	2nd	3rd	4th	от	Total
Visitor	Green Bay Packers	6:53	7:24	6:09	3:19		23:45
Home	Atlanta Falcons	8:07 7:36					36:15
Kickoff D	Drive NoStart Average	Packers: 7	- GB 23		Falcons: 5 -	ATL 23	

Green Bay Packers vs Atlanta Falcons 9/17/2023 at Mercedes-Benz Stadium

Final Defensive Statistics

Green Bay Packers	Regular Defensive Plays								Special Teams						Misc					
	TKL	AST	сомв	SK	/ YDS	TFL	Q	IN	PD	FF	FR	TKL	AST	FF	FR	BL	TKL	AST	FF	FR
Q.Walker	8	9	17	0	0	0	1	0	1	0	0	0	0	0	0	0	0	0	0	0
D.Campbell	7	7	14	0	0	0	0	0	0	0	0	0	0	0	0	0	0	0	0	0
D.Savage	6	2	8	0	0	0	0	0	0	0	0	0	0	0	0	0	0	0	0	0
R.Ford	5	2	7	0	0	0	0	0	0	0	0	0	0	0	0	0	0	0	0	0
P.Smith	4	2	6	0	0	0	1	0	0	0	0	0	0	0	0	0	0	0	0	0
K.Clark	1	5	6	0.5	1	0	2	0	0	0	0	j o	0	0	0	0	0	0	0	0
J.Alexander	5	0	5	0	0	0	0	0	1	0	0	j o	0	0	0	0	0	0	0	0
R Douglas	4	0	4	0	0	0	0	1	2	0	0	0	0	0	0	0	0	0	0	0
T.Slaton	1	3	4	0	0	0	1	0	0	0	0	0	0	0	0	0	0	0	0	0
J,Hollins	3	0	3	0	0	0	0	0	0	0	0	j o	0	0	0	0	0	0	0	0
K.Enagbare	2	1	3	0	0	0	0	0	0	0	0	1	0	0	0	0	0	0	0	0
D.Wyatt	0	3	3	0	0	0	0	0	0	0	0	j o	0	0	0	0	0	0	0	0
L.Van Ness	1	1	2	0	0	1	0	0	0	0	0	0	0	0	0	0	0	0	0	0
R.Gary	0	2	2	0.5	1	0	1	0	0	0	0	0	0	0	0	0	0	0	0	0
K.Nixon	0	2	2	0	0	0	0	0	0	0	0	j o	0	0	0	0	0	0	0	0
K,Brooks	0	1	1	0	0	0	0	0	0	0	0	j o	0	0	0	0	0	0	0	0
J.Owens	0	0	0	0	0	0	0	0	0	0	0	2	0	0	0	0	0	0	0	0
I.Gaines	0	0	0	0	0	0	0	0	0	0	0	0	1	0	0	0	0	0	0	0
Tota	47	40	87	1	2	1	6	1	4	0	0	3	1	0	0	0	0	0	0	0

TKL = Tackle AST = Assist COMB = Combined QH=QB Hit IN = Interception PD = Pass Defense FF = Forced Fumble FR = Fumble Recovery

Atlanta Falcons			R	egular	Defens	ive Pla	ays					s	pecial [·]	Team	IS			Misc		
	TKL	AST	СОМВ	SK	/ YDS	TFL	QН	IN	PD	FF	FR	TKL	AST	FF	FR	BL	TKL	AST	FF	FR
K.Elliss	6	0	6	1	11	1	1	0	0	0	0	0	0	0	0	0	0	0	0	0
N.Landman	3	1	4	0	0	1	0	0	0	0	0	0	0	0	0	0	0	0	0	0
R.Grant	3	1	4	0	0	0	0	0	0	0	0	0	0	0	0	0	0	0	0	0
A.Terrell	3	0	3	0	0	0	0	0	2	0	0	0	0	0	0	0	0	0	0	0
T Flowers	3	0	3	0	0	0	0	0	1	0	0	0	0	0	0	0	0	0	0	0
J.Bates	3	0	3	0	0	0	0	0	0	0	0	0	0	0	0	0	0	0	0	0
G.Jarrett	1	2	3	0	0	0	1	0	0	0	0	0	0	0	0	0	0	0	0	0
Z.Harrison	1	2	3	0	0	0	0	0	0	0	0	0	0	0	0	0	0	0	0	0
C.Campbell	1	2	3	0	0	0	0	0	0	0	0	0	0	0	0	0	0	0	0	0
A,Ebiketie	1	1	2	0	0	0	1	0	0	0	0	0	0	0	0	0	0	0	0	0
D.Onyemata	0	2	2	0	0	0	0	0	2	0	0	0	0	0	0	0	0	0	0	0
B.Dupree	1	0	1	0	0	0	0	0	0	0	0	0	0	0	0	0	0	0	0	0
L.Carter	1	0	1	0	0	0	0	0	0	0	0	0	0	0	0	0	0	0	0	0
T.Graham	0	1	1	0	0	0	0	0	0	0	0	0	0	0	0	0	0	0	0	0
A.Smith	0	0	0	0	0	0	0	0	0	0	0	1	0	0	0	0	0	0	0	0
K.Smith	0	0	0	0	0	0	0	0	0	0	0	1	0	0	0	0	0	0	0	0
T.Davis	0	0	0	0	0	0	0	0	0	0	0	0	1	0	0	0	0	0	0	0
K.Pitts	0	0	0	0	0	0	0	0	0	0	0	0	0	0	0	0	1	0	0	0
Total	27	12	39	1	11	2	3	0	5	0	0	2	1	0	0	0	1	0	0	0

Green Bay Packers vs Atlanta Falcons 9/17/2023 at Mercedes-Benz Stadium

First Half Summary

			F	rst nan Sumn	пагу		
		Р	ERIOD SCORES		TIME OF POSSESSION		
Packers			$0 \ 10 = 10$	Packers	14:17		
Falcons			3 6 = 9	Falcons	15:43		
				——————————————————————————————————————			
Team	Qtr	Time	Play Description (Extra F	oint) (Drive Info)		Visitor	Home
Falcons	1	3:50	Y.Koo 24 yd, Field Goal (15	67, 6:43)		0	3
Packers	2	13:33	J.Reed 9 yd. pass from J.Lo	ve (A.Carlson kick) (11-84, 5:17	")	7	3
Packers	2	3:06	A.Carlson 33 yd. Field Goal	(10-44, 5:45)		10	3
Falcons	2	0:12	D.London 3 yd. pass from D	Ridder (kick failed, wl) (11-75,	2:54)	10	9
					Green Bay Packers	Atlanta Fa	alcons
TOTAL FIR	ST DOWN	IS			9		14
First [Downs Rus	shing-Pas	sing-by Penalty		3 - 5 - 1	8	- 5 - 1
THIRD DO	WN EFFIC	ENCY			3-6-50.0%	3-6-5	50.0%
TOTAL NE	T YARDS				118		212
Tota	Offensive	Plays			27		36
NET YARD	S RUSHIN	IG			60		107
NET YARD	S PASSIN	G			58		105
Gross	s Yards Pa	ssing			69		105
Times	s thrown-ya	ards lost a	ittempting to pass		1-11		0-0
Pass Atten	npts-Com	pletions-	Had Intercepted		12 - 7 - 0	18 -	12 - 1
Punts-Num	nber and A	verage			2 - 41.5	(0.0 - 0
Penalties-	Number aı	nd Yards			3 - 11		3 - 57
Fumbles-N	lumber an	d Lost			0 - 0		0-0

1-2-50%

GB 29

1-2-50%

ATL 22

Fumbles-Number and Lost **Red Zone Efficiency**

Average Drive Start

Green Bay Packers Atlanta Falcons RUSHING ATT YDS AVG LG TD RUSHING ATT YDS AVG LG TD A.Dillon 3.9 B.Robinson 8.0 D.Ridder J.Love 11.5 4.6 Em Wilson 1.7 T.Allgeier 3.0 P.Taylor 1.0 5.9 Tota 4.3 Tota PASSING ΑΤΤ СМР YDS SK/YD TD LG IN RT PASSING ATT СМР YDS SK/YD TD LG IN RT 77.3 J.Love 0 102,4 D_Ridder 1/11 0/0 0 102.4 Tota 1/11 Total 0/0 77 3 PASS RECEIVING TAR REC YDS AVG LG TD PASS RECEIVING TAR REC YDS AVG LG TD L.Musgrave 12.5 D.London 9.8 R.Doubs 15.0 J.Smith 11,3 J.Reed 9.0 K.Pitts 7.5 D, Wicks 8,0 B.Robinson 4.5 A.Dillon 8.0 M.Hollins 8.0 J.Deguara 4.0 P Taylor 0.0 Tota 9.9 Tota 8.8 **Green Bay Packers Regular Defensive Plays** Special Teams Misc TKL AST COMB SK / YDS TFL Q IN PD FF FR TKL AST FF FR BL TKL AST FF FR O.Walker D.Campbell D.Savage T.Slaton Total

Green Bay Packers vs Atlanta Falcons 9/17/2023 at Mercedes-Benz Stadium

First Half Summary

Atlanta Falcons		Regular Defensive Plays							Special Teams					Misc						
	TKL	AST	СОМВ	SK	/ YDS	TFL	QН	IN	PD	FF	FR	TKL	AST	FF	FR	BL	TKL	AST	FF	FR
K,Elliss	5	0	5	1	11	1	1	0	0	0	0	0	0	0	0	0	0	0	0	0
J.Bates	3	0	3	0	0	0	0	0	0	0	0	0	0	0	0	0	0	0	0	0
R.Grant	2	1	3	0	0	0	0	0	0	0	0	0	0	0	0	0	0	0	0	0
N.Landman	2	1	3	0	0	1	0	0	0	0	0	0	0	0	0	0	0	0	0	0
Total	12	2	14	1	11	2	1	0	0	0	0	0	0	0	0	0	0	0	0	0

	Green Bay Packers vs Atlanta Falcons at Mercedes-Benz Stadium	
Play By Play	First Quarter	9/17/2023
	ss and elects to defer. GB elects to Receive, and ATL elects to defend the west goal.	5/17/2025
B.Pinion kicks 65 ya	rds from ATL 35 to end zone, Touchback.	
Green Bay Packers	at 15:00	
1-10-GB 25	(15:00) (Shotgun) J.Love pass incomplete deep middle to D.Wicks.	
	PENALTY on ATL-A.Terrell, Defensive Pass Interference, 44 yards, enforced at GB 25 - No Play.	X1
<u>1-10-ATL 31</u>	(14:53) (Shotgun) A.Dillon right guard to ATL 28 for 3 yards (D.Onyemata; G.Jarrett).	
2-7-ATL 28	(14:09) (Shotgun) J.Love pass incomplete deep left to L.Musgrave.	
3-7-ATL 28	(14:06) (Shotgun) PENALTY on GB-R.Walker, False Start, 5 yards, enforced at ATL 28 - No Play.	
3-12-ATL 33	(14:06) (Shotgun) J.Love pass incomplete short left to J.Reed (D.Onyemata).	
4-12-ATL 33	(14:02) (Field Goal formation) PENALTY on GB, Delay of Game, 5 yards, enforced at ATL 33 - No Play.	
4-17-ATL 38	(14:02) D.Whelan punts 38 yards to end zone, Center-M.Orzech, Touchback.	
Timeout at 13:54.		
Atlanta Falcons at 1	3:54	
1-10-ATL 20	(13:54) (Shotgun) D.Ridder pass short right to D.London to ATL 29 for 9 yards (K.Clark; Q.Walker).	
2-1-ATL 29	(13:20) (Shotgun) B.Robinson left end to ATL 36 for 7 yards (D.Campbell; Q.Walker).	R1
1-10-ATL 36	(12:39) (Shotgun) D.Ridder pass deep middle intended for J.Smith INTERCEPTED by R.Douglas [K.Clark] at GB 42. R.Douglas to GB 40 for	t - 2
Green Bay Packers	yards (K. Pitts).	
1-10-GB 40	(12:30) (Shotgun) R.Walker reported in as eligible. A.Dillon left end to GB 44 for 4 vards (Z.Harrison; A.Ebiketie).	
2-6-GB 44	(11:51) Em.Wilson left end to GB 39 for -5 yards (N.Landman).	
3-11-GB 39	(11:21) (No Huddle, Shotgun) J.Love sacked at GB 28 for -11 yards (K.Elliss).	
4-22-GB 28	(10:41) D.Whelan punts 45 yards to ATL 27, Center-M.Orzech, fair catch by M.Hughes.	
Timeout at 10:33.	(10.41) D. Wholan parts 45 yards to 711 E 27, Conce-Miorzen, fan earen 65 Mintegries.	
Atlanta Falcons at 1	0:33	
1-10-ATL 27	(10:33) (Shotgun) B.Robinson right end pushed ob at ATL 30 for 3 yards (T.Slaton).	
2-7-ATL 30	(10:07) (Shotgun) D.Ridder pass incomplete short right to B.Robinson.	
3-7-ATL 30	(10:01) (Shotgun) D.Ridder pass short middle to J.Smith to ATL 47 for 17 yards (R.Ford, D.Campbell) [P.Smith].	P2
1-10-ATL 47	(9:21) (Shotgun) T.Allgeier right tackle to ATL 49 for 2 yards (Q.Walker, T.Slaton).	
2-8-ATL 49	(8:44) (Shotgun) T.Allgeier left tackle to GB 41 for 10 yards (D.Campbell; D.Savage).	R3
1-10-GB 41	(8:01) (Shotgun) D.Ridder pass incomplete short left to K.Pitts.	
2-10-GB 41	(7:56) D.Ridder pass short right to J.Smith pushed ob at GB 34 for 7 yards (Q.Walker).	
3-3-GB 34	(7:22) (Shotgun) D.Ridder scrambles up the middle to GB 29 for 5 yards (D.Campbell).	R4
1-10-GB 29	(6:39) D.Ridder pass short middle to K.Pitts to GB 20 for 9 yards (D.Savage).	
2-1-GB 20	(5:57) (Shotgun) D.Ridder pass short right to B.Robinson pushed ob at GB 11 for 9 yards (Q.Walker).	P5
1-10-GB 11	(5:20) (Shotgun) D.Ridder left end pushed ob at GB 2 for 9 yards (D.Savage).	10
2-1-GB 2	(4:44) (Shotgun) D.Ridder pass incomplete short left to K.Pitts.	
	PENALTY on GB-R.Ford, Defensive Pass Interference, 1 yard, enforced at GB 2 - No Play.	X6
1-1-GB 1	(4:40) (Shotgun) D.Ridder pass incomplete short right to K.Pitts.	
2-1-GB 1	(4:34) B.Robinson right guard to GB 1 for no gain (K.Clark; T.Slaton).	
3-1-GB 1	(3:59) D.Ridder pass incomplete short middle to J.Smith.	
4-1-GB 1	(3:53) (Shotgun) PENALTY on ATL-M.Bergeron, False Start, 5 yards, enforced at GB 1 - No Play.	
4-6-GB 6	(3:53) Y.Koo 24 yard field goal is GOOD, Center-L.McCullough, Holder-B.Pinion.	
Timeout at 03:50.	· · · · · · · · · · · · · · · · · · ·	
	GB 0 ATL 3, 15 plays, 67 yards, 1 penalty, 6:43 drive, 11:10 elapsed	_
B.Pinion kicks 74 va	rds from ATL 35 to GB -9. K.Nixon to GB 16 for 25 yards (A.Smith, T.Davis).	
	at 3:50, (1st play from scrimmage 3:46)	
1-10-GB 16	(3:46) J.Love pass short middle to R.Doubs to GB 31 for 15 yards (J.Bates).	P2
1-10-GB 31	(3:06) A.Dillon right guard to GB 38 for 7 yards (K.Elliss, R.Grant).	
2.2 CB 28	(210) (Shotum) A Dillan log taskin to C.P. 40 for 2 rando (Laminos)	

(2:19) (Shotgun) A.Dillon left tackle to GB 40 for 2 yards (J.Bates, Z.Harrison).

(:57) J.Love pass incomplete short middle to P.Taylor (D.Onyemata).

(1:36) (Shotgun) J.Love pass short right to L.Musgrave pushed ob at ATL 43 for 17 yards (A.Terrell).

Р3

2-3-GB 38

3-1-GB 40

<u>1-10-ATL 43</u>

Green Bay Packers vs Atlanta Falcons at Mercedes-Benz Stadium

2-10-ATL 43 (:50) (Shotgun) J.Love pass incomplete short left to J.Reed.

3-10-ATL 43	(:47) (Shotgun) J.L.	we scrambles right end to	ATL 19 for 24 yards (R.Grant).
-------------	----------------------	---------------------------	--------------------------------

END OF QUARTER		Time	F	irst D	owns		Efficiencies		
	Score	Poss	R	Р	Х	Т	3 Down	4 Down	
Green Bay Packers	0	6:53	1	2	1	4	2/4	0/0	
Atlanta Falcons	3	8:07	3	2	1	6	2/3	0/0	

	Green Bay Packers vs Atlanta Falcons at Mercedes-Benz Stadium	
Play By Play	Second Quarter	9/17/2023
Green Bay Packers	C C	9/17/2025
1-10-ATL 19	(15:00) (Shotgun) A.Dillon right tackle to ATL 19 for no gain (A.Terrell, C.Campbell).	
2-10-ATL 19	(14:24) (Shotgun) J.Love pass short middle to L.Musgrave to ATL 11 for 8 yards (R.Grant).	
3-2-ATL 11	(13:42) (Shotgun) A.Dillon left guard to ATL 10 for 1 yard (B.Dupree).	R5
927HB11	Green Bay challenged the short of the line to gain ruling, and the play was REVERSED. (Shotgun) A.Dillon left guard to ATL 9 for 2 yards (B.Dupree). Timeout #1 by ATL at 13-40.	
<u>1-9-ATL 9</u>	(13:40) (Shotgun) J.Love pass short middle to J.Reed for 9 yards, TOUCHDOWN.	P6
	A.Carlson extra point is GOOD, Center-M.Orzech, Holder-D.Whelan.	
Timeout at 13:33.		
	GB 7 ATL 3, 11 plays, 84 yards, 5:17 drive, 1:27 elapsed	
A.Carlson kicks 67	vards from GB 35 to ATL -2. M.Hughes to ATL 17 for 19 yards (J.Owens, I.Gaines).	
Atlanta Falcons at	13:33, (1st play from scrimmage 13:28)	
1-10-ATL 17	(13:28) D.Ridder pass incomplete short right to B.Robinson (L.Van Ness).	
	PENALTY on ATL-J.Matthews, Illegal Use of Hands, 8 yards, enforced at ATL 17 - No Play.	
1-18-ATL 9	(13:23) (Shotgun) T.Allgeier right tackle to ATL 8 for -1 yards (L.Van Ness).	
2-19-ATL 8	(12:41) (Shotgun) D.Ridder scrambles right end ran ob at ATL 12 for 4 yards (D.Campbell).	
3-15-ATL 12	(12:04) (Shotgun) D.Ridder pass deep middle to D.London to ATL 34 for 22 yards (J.Alexander).	P7
<u>1-10-ATL 34</u>	(11:25) B.Robinson right tackle to GB 47 for 19 yards (R.Douglas, Q.Walker).	R8
<u>1-10-GB 47</u>	(10:38) (Shotgun) D.Ridder pass short right to B.Robinson to GB 47 for no gain (Q.Walker).	
2-10-GB 47	(9:57) (Shotgun) T.Allgeier right tackle to GB 46 for 1 yard (K.Enagbare).	
3-9-GB 46	(9:20) (Shotgun) D.Ridder scrambles left end pushed ob at GB 41 for 5 yards (P.Smith).	
	Timeout #1 by GB at 08:54.	
4-4-GB 41	(8:54) (Shotgun) D.Ridder pass incomplete short left to D.London (J.Alexander).	
Timeout at 08:51.		
Green Bay Packers	at 8:51	
1-10-GB 41	(8:51) R.Walker reported in as eligible. J.Love pass short left to A.Dillon to GB 49 for 8 yards (K.Elliss).	
2-2-GB 49	(8:06) A.Dillon left guard to ATL 43 for 8 yards (K.Elliss).	R7
<u>1-10-ATL 43</u>	(7:28) A.Dillon left tackle to ATL 38 for 5 yards (N.Landman; T.Graham).	
2-5-ATL 38	(6:49) (Shotgun) J.Love pass short middle to D.Wicks to ATL 30 for 8 yards (T.Flowers).	P8
1-10-ATL 30	(6:07) (Shotgun) Em.Wilson right tackle to ATL 23 for 7 yards (K.Elliss).	
2-3-ATL 23	(5:27) (Shotgun) J.Love pass short left to J.Deguara to ATL 19 for 4 yards (J.Bates).	P9
<u>1-10-ATL 19</u>	(4:43) (Shotgun) Em.Wilson left guard to ATL 16 for 3 yards (N.Landman).	
2-7-ATL 16	(4:00) P. Taylor left end to ATL 15 for 1 yard (G.Jarrett).	
3-6-ATL 15	(3:15) (Shotgun) J.Love pass incomplete short right to D.Wicks (A.Terrell).	
4-6-ATL 15	(3:10) A.Carlson 33 yard field goal is GOOD, Center-M.Orzech, Holder-D.Whelan.	
Timeout at 03:06.		
	GB 10 ATL 3, 10 plays, 44 yards, 5:45 drive, 11:54 elapsed	
-	vards from GB 35 to end zone, Touchback.	
Atlanta Falcons at		
1-10-ATL 25	(3:06) D.Ridder pass short left to D.London to ATL 30 for 5 yards (P.Smith).	
2-5-ATL 30	(2:28) (Shotgun) B.Robinson left end to ATL 39 for 9 yards (Q.Walker).	R9
Two-Minute Warnir		
1-10-ATL 39	(2:00) B.Robinson left end pushed ob at GB 48 for 13 yards (J.Alexander).	R10
<u>1-10-GB 48</u>	(1:53) (No Huddle, Shotgun) D.Ridder pass short right to M.Hollins to GB 40 for 8 yards (Q.Walker).	
2-2-GB 40	(1:35) (No Huddle, Shotgun) B.Robinson right tackle to GB 35 for 5 yards (D.Campbell).	R11
<u>1-10-GB 35</u>	(1:15) (No Huddle, Shotgun) D.Ridder pass short right to K.Pitts to GB 29 for 6 yards (R.Douglas).	
2-4-GB 29	(:56) (No Huddle) B.Robinson left end to GB 26 for 3 yards (K.Nixon; Q.Walker).	
3-1-GB 26	(:35) (No Huddle) D.Ridder up the middle to GB 26 for no gain (K.Nixon; D.Campbell).	
	Timeout #2 by ATL at 00:30.	
4-1-GB 26	(:30) B.Robinson right end pushed ob at GB 13 for 13 yards (D.Campbell).	R12

	Green Bay Packers vs Atlanta Falcons at Mercedes-Benz Stadium	
1-10-GB 13	(:25) (Shotgun) D.Ridder pass short middle to J.Smith to GB 3 for 10 yards (D.Savage).	P13
	Timeout #3 by ATL at 00:16.	
	Timeout #2 by GB at 00:16.	
<u>1-3-GB 3</u>	(:16) (Shotgun) D.Ridder pass short left to D.London for 3 yards, TOUCHDOWN [Q.Walker].	P14
	Y.Koo extra point is No Good, Wide Left, Center-L.McCullough, Holder-B.Pinion.	
	GB 10 ATL 9, 11 plays, 75 yards, 2:54 drive, 14:48 elapsed	
B.Pinion kicks 65	yards from ATL 35 to end zone, Touchback.	

Green Bay Packers at 0:12

1-10-GB 25 (:12) J.Love kneels to GB 24 for -1 yards.

END OF QUARTER		Time	F	irst D	owns		Efficiencies		
	Score	Poss	R	Р	х	Т	3 Down	4 Down	
Green Bay Packers	10	7:24	2	3	0	5	1/2	0/0	
Atlanta Falcons	9	7:36	5	3	0	8	1/3	1/2	

Green Bay Packers vs Atlanta Falcons at Mercedes-Benz Stadium

Third Quarter

Play By Play

ATL elects to Receive, and GB elects to defend the East goal.

A.Carlson kicks 65 yards from GB 35 to end zone, Touchback.

Atlanta Falcons at 15:00

i tunta i alcons at	13400	
1-10-ATL 25	(15:00) D.Ridder pass incomplete short right to M.Pruitt.	
	PENALTY on ATL-M.Bergeron, Ineligible Downfield Pass, 5 yards, enforced at ATL 25 - No Play.	
1-15-ATL 20	(14:53) (Shotgun) D.Ridder pass incomplete short right.	
2-15-ATL 20	(14:47) (Shotgun) D.Ridder pass incomplete short left to M.Hollins.	
3-15-ATL 20	(14:42) (Shotgun) D.Ridder pass incomplete short right to K.Pitts (Q.Walker).	
4-15-ATL 20	(14:37) B.Pinion punts 45 yards to GB 35, Center-L.McCullough, fair catch by J.Reed.	
Green Bay Packers	s at 14:29	
1-10-GB 35	(14:29) A.Dillon right tackle to GB 39 for 4 yards (C.Campbell, G.Jarrett).	
2-6-GB 39	(13:50) (Shotgun) J.Love pass short right to S.Toure to GB 45 for 6 yards (T.Flowers).	P10
<u>1-10-GB 45</u>	(13:12) R.Walker reported in as eligible. A.Dillon left guard to GB 47 for 2 yards (C.Campbell; D.Onyemata).	
2-8-GB 47	(12:30) (Shotgun) J.Love pass short right to R.Doubs ran ob at ATL 38 for 15 yards.	P11
1-10-ATL 38	(11:51) (Shotgun) J.Love pass short right to J.Deguara to ATL 37 for 1 yard (A.Ebiketie).	
2-9-ATL 37	(11:04) Em.Wilson left end to ATL 37 for no gain (D.Alford).	
	PENALTY on ATL-T.Graham, Defensive Holding, 5 yards, enforced at ATL 37 - No Play.	X12
1-10-ATL 32	(10:39) (Shotgun) J.Love pass short middle to D.Wicks for 32 yards, TOUCHDOWN.	P13
	A.Carlson extra point is GOOD, Center-M.Orzech, Holder-D.Whelan.	

Timeout at 10:31.

GB 17 ATL 9, 6 plays, 65 yards, 1 penalty, 3:58 drive, 4:29 elapsed

A.Carlson kicks 65 yards from GB 35 to end zone, Touchback.

Atlanta Falcons at 10:31

1-10-ATL 25	(10:31) (Shotgun) B.Robinson right tackle to ATL 38 for 13 yards (Q.Walker).	R15
1-10-ATL 38	(9:44) B.Robinson right end to ATL 43 for 5 yards (D.Campbell, Q.Walker).	
2-5-ATL 43	(8:58) (Shotgun) D.Ridder pass short right to J.Smith to GB 44 for 13 yards (D.Savage).	P16
<u>1-10-GB 44</u>	(8:12) (Shotgun) T.Allgeier right guard to GB 36 for 8 yards (R.Ford; D.Campbell).	
2-2-GB 36	(7:35) (Shotgun) T.Allgeier right guard to GB 32 for 4 yards (R.Ford, L.Van Ness).	R17
1-10-GB 32	(6:55) T.Allgeier right tackle to GB 26 for 6 yards (D.Campbell, D.Wyatt).	
2-4-GB 26	(6:11) (Shotgun) T.Allgeier right end to GB 22 for 4 yards (P.Smith, Q.Walker).	R18
1-10-GB 22	(5:28) D.Ridder pass incomplete short right.	
2-10-GB 22	(5:21) (No Huddle) B.Robinson left tackle to GB 12 for 10 yards (R.Ford).	R19
<u>1-10-GB 12</u> 2-10-GB 12	(4:47) (No Huddle, Shotgun) D.Ridder pass short middle to M.Hollins for 12 yards, TOUCHDOWN. The Replay Official reviewed the pass completion ruling, and the play was REVERSED. (No Huddle, Shotgun) D.Ridder pass incomplete short middle to M.Hollins. (4:40) T.Allgeier left tackle to GB 13 for -1 yards (R.Gary, T.Slaton).	
3-11-GB 13	(3:55) (Shotgun) D.Ridder sacked at GB 15 for -2 yards (sack split by R.Gary and K.Clark).	
4-13-GB 15	(3:12) Y.Koo 33 yard field goal is GOOD, Center-L.McCullough, Holder-B.Pinion.	
	Penalty on GB-K.Enagbare, Defensive Offside, declined.	
Timeout at 03:07.		

	GB 17 ATL 12, 13 plays, 60 yards, 7:24 drive, 11:53 elapsed	
B.Pinion kicks 73 y	ards from ATL 35 to GB -8. K.Nixon to GB 22 for 30 yards (K.Smith).	
Green Bay Packer	s at 3:07, (1st play from scrimmage 3:02)	
1-10-GB 22	(3:02) (Shotgun) J.Love pass incomplete deep left to R.Doubs [A.Ebiketie].	
	PENALTY on ATL-T.Flowers, Defensive Pass Interference, 43 yards, enforced at GB 22 - No Play.	X1
1-10-ATL 35	(2:55) (Shotgun) J.Love pass short right to J.Reed pushed ob at ATL 27 for 8 yards (A.Terrell).	
2-2-ATL 27	(2:17) A.Dillon left guard to ATL 20 for 7 yards (R.Grant).	R1
1-10-ATL 20	(1:35) (Shotgun) J.Love pass short left to J.Reed pushed ob at ATL 10 for 10 yards (T.Flowers).	P1
	Timeout #1 by GB at 01:01.	
<u>1-10-ATL 10</u>	(1:01) R.Walker reported in as eligible. J.Love pass short right to J.Reed for 10 yards, TOUCHDOWN.	P1
	A.Carlson extra point is GOOD, Center-M.Orzech, Holder-D.Whelan.	

9/17/2023

Timeout at 00:56.

	GB 2	4 ATL 12	, 4 pla	ys, 78	3 yards	s, 1 pe	nalty, 2:11 di	rive, 14:04 el:	psed	
A.Carlson kicks 65 y	ards from GB 35 to end zone, To	uchback.								
Atlanta Falcons at ():56									
1-10-ATL 25	(:56) PENALTY on GB-K.Bro	oks, Encro	achme	nt, 5 y	ards, e	enforce	ed at ATL 25 -	No Play.		
1-5-ATL 30	(:56) B.Robinson left end to A	(:56) B.Robinson left end to ATL 31 for 1 yard (P.Smith, D.Wyatt).								
2-4-ATL 31	(:11) (Shotgun) D.Ridder pass incomplete deep right to S.Miller.									
	PENALTY on GB-R.Douglas,	Illegal Use	e of Ha	nds, 5	yards	enfor	ced at ATL 31	- No Play.		
1-10-ATL 36	(:06) (Shotgun) B.Robinson ri	ght tackle	to ATI	. 43 fc	or 7 ya	rds (D	.Savage).			
END OF QUARTE	R	Time	F	irst D	owns		Effici	encies		
	Score	Poss	R	Р	Х	Т	3 Down	4 Down		
Green Bay Packers	24	6:09	1	5	2	8	0/0	0/0		
Atlanta Falcons	12	8:51	4	1	1	6	0/2	0/0		

	Green Bay Packers vs Atlanta Falcons at Mercedes-Benz Stadium	
Play By Play	Fourth Quarter	9/17/2023
Atlanta Falcons cor	ntinued.	
2-3-ATL 43	(15:00) (Shotgun) T.Allgeier right end pushed ob at ATL 43 for no gain (J.Alexander).	
3-3-ATL 43	(14:31) (Shotgun) D.Ridder pass deep right to M.Hollins to GB 12 for 45 yards (D.Savage).	P21
<u>1-10-GB 12</u>	(13:53) (No Huddle) T.Allgeier right end to GB 11 for 1 yard (K.Clark; P.Smith).	
2-9-GB 11	(13:15) (Shotgun) B.Robinson left tackle to GB 10 for 1 yard (Q.Walker; D.Campbell).	
3-8-GB 10	(12:36) (Shotgun) D.Ridder pass short left to D.London to GB 6 for 4 yards (R.Douglas).	
4-4-GB 6	(11:54) (Shotgun) D.Ridder left end for 6 yards, TOUCHDOWN.	R22
	Y.Koo extra point is GOOD, Center-L.McCullough, Holder-B.Pinion.	

_ .

_

Timeout at 11:48.

GB 24 ATL 19, 8 plays, 75 yards, 2 penalties, 4:08 drive, 3:12 elapsed

B.Pinion kicks 65 yards from ATL 35 to end zone, Touchback.

Green Bay Packers at 11:48

-		
	1-10-GB 25	(11:48) J.Love pass incomplete deep left to D.Wicks.
	2-10-GB 25	(11:42) (Shotgun) A.Dillon right tackle to GB 27 for 2 yards (L.Carter).
	3-8-GB 27	(11:07) (No Huddle, Shotgun) J.Love pass incomplete short right to M.Heath (A.Terrell).
	4-8-GB 27	(11:03) D.Whelan punts 57 yards to ATL 16, Center-M.Orzech. M.Hughes to ATL 20 for 4 yards (J.Owens).
		PENALTY on GB-J.Owens, Face Mask, 15 yards, enforced at ATL 20.

Timeout at 10:51.

Atlanta Falcons at 1	0:51	
1-10-ATL 35	(10:51) (Shotgun) T.Allgeier right end to ATL 39 for 4 yards (D.Wyatt; D.Campbell).	
2-6-ATL 39	(10:11) T.Allgeier right guard to ATL 43 for 4 yards (J.Hollins, K.Enagbare).	
3-2-ATL 43	(9:29) (Shotgun) D.Ridder scrambles right guard to ATL 47 for 4 yards (J.Hollins).	R23
<u>1-10-ATL 47</u>	(9:02) (No Huddle, Shotgun) D.Ridder pass short right to B.Robinson pushed ob at GB 24 for 29 yards (R.Ford).	P24
<u>1-10-GB 24</u>	(8:56) (No Huddle, Shotgun) B.Robinson left end to GB 26 for -2 yards (D.Savage; K.Brooks).	
2-12-GB 26	(8:22) (No Huddle, Shotgun) D.Ridder scrambles left end ran ob at GB 21 for 5 yards (J.Alexander).	
3-7-GB 21	(8:16) (No Huddle, Shotgun) D.Ridder pass incomplete short right to M.Hollins (R.Douglas).	
4-7-GB 21	(8:13) Y.Koo 39 yard field goal is GOOD, Center-L.McCullough, Holder-B.Pinion.	
Timeout at 08:10.		

GB 24 ATL 22, 8 plays, 44 yards, 2:41 drive, 6:50 elapsed

B.Pinion kicks 65 y	vards from ATL 35 to end zone, Touchback.	
Green Bay Packer	rs at 8:10	
1-10-GB 25	(8:10) R.Walker reported in as eligible. A.Dillon left tackle to GB 30 for 5 yards (Z.Harrison).	
2-5-GB 30	(7:30) A.Dillon left guard to GB 34 for 4 yards (K.Elliss).	
3-1-GB 34	(6:49) A.Dillon left guard to GB 34 for no gain (N.Landman).	
4-1-GB 34	(6:18) (No Huddle) PENALTY on GB-J.Love, False Start, 4 yards, enforced at GB 34 - No Play.	
4-5-GB 30	(6:18) D.Whelan punts 59 yards to ATL 11, Center-M.Orzech. M.Hughes to ATL 27 for 16 yards (K.Enagbare).	
Atlanta Falcons a	6:07	
1-10-ATL 27	(6:07) D.Ridder pass deep left to D.London pushed ob at GB 49 for 24 yards (J.Alexander) [T.Slaton].	
<u>1-10-GB 49</u>	(5:36) (No Huddle) D.Ridder pass incomplete short right.	
2-10-GB 49	(5:30) (Shotgun) D.Ridder pass short left to M.Hollins pushed ob at GB 42 for 7 yards (R.Douglas).	
3-3-GB 42	(4:59) (Shotgun) D.Ridder pass short right to B.Robinson to GB 32 for 10 yards (D.Campbell).	
<u>1-10-GB 32</u>	(4:17) B.Robinson right tackle to GB 27 for 5 yards (Q.Walker, K.Clark).	
2-5-GB 27	(3:34) (Shotgun) T.Allgeier left end to GB 25 for 2 yards (J.Hollins).	
3-3-GB 25	(2:49) (Shotgun) D.Ridder right tackle to GB 23 for 2 yards (K.Clark).	
4-1-GB 23	Atlanta challenged the short of the line to gain ruling, and the play was Upheld. The ruling on the field stands. (Timeout #1.) (2:08) B.Robinson right end to GB 16 for 7 yards (R.Ford).	
Two-Minute Warn	ing	
<u>1-10-GB 16</u>	(2:00) T.Allgeier right tackle to GB 15 for 1 yard (K.Enagbare).	
	Timeout #2 by GB at 01:55.	
2-9-GB 15	(1:55) T.Allgeier right end to GB 12 for 3 yards (R.Ford; Q.Walker).	
	Timeout #3 by GB at 01:47.	

	Green Bay Packers vs Atlanta Falcons at Mercedes-Benz Stadium
3-6-GB 12	(1:47) B.Robinson left end to GB 7 for 5 yards (Q.Walker; P.Smith).
	Timeout #2 by ATL at 01:01.
4-1-GB 7	(1:01) Y.Koo 25 yard field goal is GOOD, Center-L.McCullough, Holder-B.Pinion.
	GB 24 ATL 25, 12 plays, 66 yards, 5:10 drive, 14:03 elapsed
B.Pinion kicks 65	vards from ATL 35 to end zone, Touchback.
Green Bay Packer	rs at 0:57
1-10-GB 25	(:57) (Shotgun) J.Love pass incomplete short left to J.Reed.
2-10-GB 25	(:54) (Shotgun) J.Love pass incomplete deep left to J.Reed [A.Ebiketie].
3-10-GB 25	(:48) (Shotgun) J.Love pass incomplete deep left to R.Doubs [G.Jarrett].
4-10-GB 25	(:42) (Shotgun) J.Love pass short middle to S.Toure to GB 38 for 13 yards (T.Flowers).
	PENALTY on GB-S. Toure, Illegal Shift, 5 yards, enforced at GB 25 - No Play.
	The Replay Official reviewed the pass completion ruling, and the play was REVERSED. (Shotgun) J.Love pass incomplete short middle to S.Toure (T.Flowers). Penalty on GB-S.Toure, Illegal Shift, declined.
Atlanta Falcone a	+ 0.28

Atlanta Falcons at 0:38

1-10-GB 25 (:38) D.Ridder kneels to GB 26 for -1 yards.

END OF QUARTER	Time	F	irst D	owns		Efficiencies		
	Score	Poss	R	Р	Х	Т	3 Down	4 Down
Green Bay Packers	24	3:19	0	0	0	0	0/3	0/1
Atlanta Falcons	25	11:41	3	4	0	7	3/7	2/2

Miscellaneous Statistics Report

Green Bay Packers vs Atlanta Falcons

9/17/2023 at Mercedes-Benz Stadium

Ten Longest Plays for Green Bay Packers

Yards	Qtr	Play Start	Play Description
32	3	1-10-ATL 32	(10:39) (Shotgun) J.Love pass short middle to D.Wicks for 32 yards, TOUCHDOWN.
24	1	3-10-ATL 43	(:47) (Shotgun) J Love scrambles right end to ATL 19 for 24 yards (R Grant).
17	1	3-1-GB 40	(1:36) (Shotgun) J.Love pass short right to L.Musgrave pushed ob at ATL 43 for 17 yards (A.Terrell).
15	1	1-10-GB 16	(3:46) J.Love pass short middle to R.Doubs to GB 31 for 15 yards (J.Bates).
15	3	2-8-GB 47	(12:30) (Shotgun) J Love pass short right to R Doubs ran ob at ATL 38 for 15 yards.
10	3	1-10-ATL 20	(1:35) (Shotgun) J Love pass short left to J Reed pushed ob at ATL 10 for 10 yards (T Flowers).
10	3	1-10-ATL 10	(1:01) R.Walker reported in as eligible. J.Love pass short right to J.Reed for 10 yards, TOUCHDOWN.
9	2	1-9-ATL 9	(13:40) (Shotgun) J Love pass short middle to J Reed for 9 yards, TOUCHDOWN.
8	2	2-10-ATL 19	(14:24) (Shotgun) J Love pass short middle to L Musgrave to ATL 11 for 8 yards (R Grant).
8	2	1-10-GB 41	(8:51) R.Walker reported in as eligible. J.Love pass short left to A.Dillon to GB 49 for 8 yards (K.Elliss).
<u>Ten Lo</u>	ngest	Plays for Atlant	ta Falcons
Yards	Qtr	Play Start	Play Description
45	4	3-3-ATL 43	(14:31) (Shotgun) D Ridder pass deep right to M Hollins to GB 12 for 45 yards (D Savage).
29	4	1-10-ATL 47	(9:02) (No Huddle, Shotgun) D.Ridder pass short right to B.Robinson pushed ob at GB 24 for 29 yards (R.Ford).
24	4	1-10-ATL 27	(6:07) D.Ridder pass deep left to D.London pushed ob at GB 49 for 24 yards (J.Alexander) [T.Slaton]
22	2	3-15-ATL 12	(12:04) (Shotgun) D.Ridder pass deep middle to D.London to ATL 34 for 22 yards (J.Alexander).
19	2	1-10-ATL 34	(11:25) B.Robinson right tackle to GB 47 for 19 yards (R.Douglas, Q.Walker).
17	1	3-7-ATL 30	(10:01) (Shotgun) D.Ridder pass short middle to J.Smith to ATL 47 for 17 yards (R.Ford, D.Campbell) [P.Smith].
13	2	1-10-ATL 39	(2:00) B.Robinson left end pushed ob at GB 48 for 13 yards (J.Alexander).
13	2	4-1-GB 26	(:30) B.Robinson right end pushed ob at GB 13 for 13 yards (D.Campbell).
13	3	1-10-ATL 25	(10:31) (Shotgun) B.Robinson right tackle to ATL 38 for 13 yards (Q.Walker).

13 3 2-5 ATL 43 (8:58) (Shotgun) D.Ridder pass short right to J.Smith to GB 44 for 13 yards (D.Savage).

Touc	hdown Sco	oring Information				o	ffense	Def	ense	Special	Teams					
VISI	FOR	Green Bay Packers					3		0		0					
ном	E	Atlanta Falcons					2		0		0					
Playe	r Scoring	Information														
Club	Player		TD	Rush TD	Rec KO	D TD	Punt In TD	it TD	Fum TD	Misc TD	FG	ХР	2Pt Rush	2Pt Rec	Sfty	Points
~ ~																
GB	J.Reed		0	0	2	0	0	0	0	0	0	0	0	0	0	12
GB	D.Wicks		0	0	1	0	0	0	0	0	0	0	0	0	0	6
GB	A Carlson		0	0	0	0	0	0	0	0	1	3	0	0	0	6
ATL	Y.Koo		0	0	0	0	0	0	0	0	4	1	0	0	0	13
ATL	D.Ridder		0	1	0	0	0	0	0	0	0	0	0	0	0	6
ATL	D.London		0	0	1	0	0	0	0	0	0	0	0	0	0	6

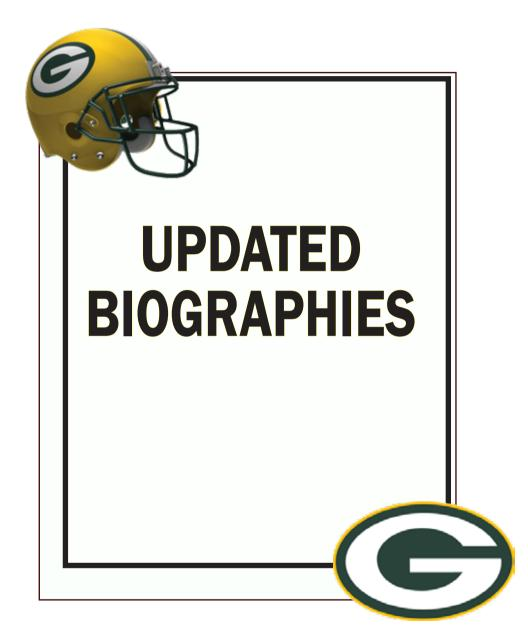
Possession Detail	First H	alf	Second	Half	Game		
	Visitor	Home	Visitor	Home	Visitor	Home	
Largest Lead	7	3	12	1	12	3	
Drives Leading	2	0	4	1	6	1	
Time of Possession Leading	5:57	0:00	9:09	0:38	15:06	0:38	
Largest Deficit	-3	-7	-1	-12	-3	-12	
Drives Trailing	1	2	1	5	2	7	
Time of Possession Trailing	5:17	7:36	0:19	19:54	5:36	27:30	
Times Score Tied Up		0		0		0	
Lead Changes		2		1		3	

Playtime Percentage

Percent of playtime per player on offense, defense and special teams (Unofficial)
Green Bay Packers
Atlanta Falcons

	en Bay Pack	Atlanta Falcons									
		Offense	Defense	Special T	Teams			Offense	Defense	Special	Teams
J Runyan	G	50 100%		4	15%	J Matthews	т	82 100%		6	22%
J Myers	С	50 100%		4	15%	K McGary	т	82 100%		6	22%
J Love	QB	50 100%				M Bergeron	G	82 100%		6	22%
Z Tom	т	49 98%				D Ridder	QB	82 100%			
R Walker	т	45 90%		4	15%	C Lindstrom	G	82 100%			
L Musgrave	TE	44 88%		11	41%	D Dalman	С	82 100%			
R Doubs	WR	38 76%				D London	WR	67 82%			
A Dillon	RB	34 68%				B Robinson	RB	59 72%			
R Newman	G	32 64%		4	15%	M Hollins	WR	58 71%		1	4%
J Reed	WR	28 56%		1	4%	K Pitts	TE	57 70%			
D Wicks	WR	25 50%				J Smith	TE	55 67%			
S Toure	WR	23 46%				M Pruitt	TE	38 46%		11	41%
J Deguara	TE	19 38%		20	74%	T Allgeier	RB	36 44%			
E Jenkins	G	18 36%		1	4%	K Smith	FB	17 21%		16	59%
Y Nijman	т	12 24%		10	37%	K Hodge	WR	11 13%		17	63%
P Taylor	RB	11 22%		11	41%	S Miller	WR	10 12%		6	22%
M Heath	WR	10 20%		7	26%	G Igwebuike	RB	1 1%		6	22%
E Wilson	RB	5 10%				J FitzPatrick	TE	1 1%			
B Sims	TE	5 10%				R Grant	SS		50 100%	9	33%
T Kraft	TE	2 4%		7	26%	K Elliss	LB		50 100%		
D Savage	SS		82 100%		41%	J Bates	FS		50 100%		
R Douglas	CB		82 100%		41%	A Terrell	CB		50 100%		
Q Walker	LB		82 100%		37%	T Flowers	CB		49 98%	8	30%
J Alexander	CB		82 100%		22%	N Landman	LB		49 98%	5	19%
R Ford	FS		82 100%			G Jarrett	DT		36 72%	4	15%
D Campbell	LB		68 83%		22%	B Dupree	LB		32 64%	1	4%
K Clark P Smith	DE LB		61 74% 58 71%			D Onyemata	DT		31 62%	4	15%
T Slaton	NT		58 71%		37%	A Ebiketie	LB		31 62%	3	11%
D Wyatt	DE		48 59%		37 70	C Campbell	DE		28 56%	10	37%
K Enagbare	LB		40 49%		30%	D Alford	CB		24 48%	4	15%
K Nixon	CB		38 46%		44%	L Carter	LB		18 36%	7	26%
C Wooden	DE		36 44%		1170	Z Harrison	DE		17 34%	9	33%
J Hollins	LB		26 32%		15%	T Graham	DE		14 28%	4	15%
K Brooks	NT		23 28%		22%	A Huggins	DT		14 28%		
R Gary	LB		22 27%			J Hawkins	FS		5 10%	21	78%
L Van Ness	LB		18 22%	6	22%	T Davis	LB		1 2%	21	78%
I McDuffie	LB		2 2%	17	63%	M Hughes	CB		1 2%	9	33%
C Valentine	CB		2 2%	7	26%	D Malone	LB			20	74%
D Leavitt	SS			22	81%	B Pinion	Р			14	52%
E Wilson	LB			18	67%	A Smith	LB			13	48%
J Owens	SS			17	63%	D Hellams	SS			13	48%
I Gaines	SS			16	59%	C Phillips	CB			11	41%
A Carlson	К			9	33%	L McCullough	LS			7	26%
D Whelan	Ρ			8	30%	K Hinton	G			6	22%

M Orzech	LS	8	30%	I Prince	Т	6	22%
				R Neuzil	С	6	22%
				Y Koo	к	6	22%





Ht: 5-10 | Wt: 196 | Born: February 9, 1997 | NFL Games Played/Started: 66/64 | Acquired: D1-18

AT A GLANCE

- » Earned second-team All-Pro Honors from The Associated Press in 2022 for the second time (2020), joining Charles Woodson (four) and Herb Adderley (seven) as the only Packers cornerbacks to be named to multiple AP All-Pro teams. Named to his second career Pro Bowl in 2022, becoming the 13th defensive back in franchise history to be named to multiple
- 33 Pro Bowls
- » According to Stathead.com, became the sixth Packers defensive back to earn multiple Pro Bowl honors in the first five years of According to Statisticat Collin, tocare and access operative back to carr indupter to bown holds in the instance years of the process in the instance operation operation of the process in the instance operation operation

- Casey Hayward, 2012)
- Casey hayward, cur2). Earned second-team All-Atlantic Coast Conference recognition as a sophomore in 2016 after posting a team-high five INTs (tied for No. 11 in the country) along with a career-best 39 tackles (31 solo) and 14 passes defensed.

2023 SEASON: Has started both games and has registered eight tackles (all solo) and two passes defensed (tied for No. 2 on the team)...At Chicago (Sept. 10): Played 56 snaps on defense, posting three tackles (all solo) and a pass defensed early in the fourth quarter when he hit WR Chase Claypool as he extended on a crossing route on second-and-11. Also played three snaps on special teams...At Atlanta (Sept. 17): One of two Packers to play all 82 defensive snaps, posting five tackles (all solo) and a pass defensed early in the fourth he stepped in front of a pass on fourth-and-4 in the second quarter. On the first play of the fourth quarter, forced RB Tyler Allerice or to be play all 82 defensive snaps on 50 defensive Allgeier out of bounds for no gain on second-and-3.

REGULAR-SEASON COMPARISON: DEFENSIVE - NEW ORLEANS SAINTS

				1	FACKLES								Ν	AISC	
DATE	OPP	W/L	GP/GS	TOT	SOLO	ASST	SACK	YDS.	INT	TFL	PD	QBH	TD	FF	FR
9/27/20	GB @ NO	Ŵ	S	3	3	0	0.0	0.0	0	1	1	0	0	0	0
9/12/21	GB @ NO	L	S	4	2	2	0.0	0.0	0	0	0	0	0	0	0
TOTALS		1/1	2/2	7	5	2	0.0	0.0	0	1	1	0	0	0	0

JAIRE ALEXANDER'S NFL REGULAR-SEASON DEFENSIVE STATISTICS

							TAC		•			111	TEDA			10						•				
							TAU	KLE	5				TERC	EP	101	19						S	<u> </u>	_	MIS	26
YEAR	TEAM	GP	GS	TK	S	A	TFL	YDS	SK	YDS	QBH	NO	YDS	LG	TD	PD	FF	FR	TD	YDS	TK	5 A	FF	FR	S	Α
2018	Packers	13	11	76	61	15	3	27	0.5	3.0	1	1	27	27	0	15	0	0	0	0	2	20	0	2	0	0
2019	Packers	16	16	63	41	22	2	4	0.0	0.0	0	2	37	37	0	23	1	1	0	0	0	0 0	0	0	0	0
2020	Packers	15	15	51	40	11	2	6	1.0	4.0	1	1	-4	0	0	13	1	0	0	0	0	0 0	0	0	0	0
2021	Packers	4	4	13	9	4	0	0	0.0	0.0	0	1	30	30	0	3	0	0	0	0	0	0 0	0	0	0	0
2022	Packers	16	16	56	43	13	4	11	0.0	0.0	0	5	59	29	0	14	0	0	0	0	0	0 0	0	0	0	0
2023	Packers	2	2	8	8	0	0	0	0.0	0.0	0	0	0	0	0	2	0	0	0	0	0 (0 0	0	0	0	0
NFL TO	DTALS	66	64	267	202	65	11	48	1.5	7.0	2	10	149	37	0	70	2	1	0	0	2	2 0	0	2	0	0

JAIRE ALEXANDER'S NFL POSTSEASON DEFENSIVE STATISTICS

					_		-		-0	_	_		TER			10		_		_		_	0.7		_		
								ACKL	EQ				TERC						_				ST			MI	_
YEAR	TEAM	GP	GS	TK	S	A	TFL	YDS	SK	YDS	QBH	NO	YDS	LG	TD	PD	FF	FR	TD	YDS	TK	S	A	FF	FR	S	Α
2019	Packers	2	2	13	10	3	0	0	0.0	0.0	0	0	0	0	0	1	0	0	0	0	0	0	0	0	0	0	0
2020	Packers	2	2	4	3	1	1	3	0.0	0.0	0	2	16	16	0	3	0	0	0	0	0	0	0	0	0	0	0
2021	Packers	1	0	0	0	0	0	0	0.0	0.0	0	0	0	0	0	0	0	0	0	0	0	0	0	0	0	0	0
NFL T	OTALS	5	4	17	13	4	1	3	0.0	0.0	0	2	16	16	0	4	0	0	0	0	0	0	0	0	0	0	0

SINGLE-GAME HIGHS: DEFENSIVE

Total Tackles	12 vs. Atlanta Falcons, Dec 09, 2018	1
	10 vs. Minnesota Vikings, Sep 16, 2018	
Solo Tackles	10 vs. Atlanta Falcons, Dec 09, 2018	
	7 vs. Dallas Cowboys, Nov 13, 2022	
	2 more at 7.	1
Sacks	1.0 at Minnesota Vikings, Sep 13, 2020	
	0.5 vs. Minnesota Vikings, Sep 16, 2018	
Passes Defensed	5 at Los Angeles Rams, Oct 28, 2018	1
	4 at Buffalo Bills, Oct 30, 2022	
	1 more at 4.	;
Forced Fumbles	1 at Chicago Bears, Jan 03, 2021	
	1 vs. Denver Broncos, Sep 22, 2019	

Fumble Recoveries Tackles For Loss	1 vs. Denver Broncos, Sep 22, 2019 2 at Chicago Bears, Dec 04, 2022 1 vs. New York Giants, Oct 09, 2022
Interceptions	8 more at 1. 1 at Miami Dolphins, Dec 25, 2022 1 at Chicago Bears, Dec 04, 2022 8 more at 1.
Interception Return Yards	37 at Dallas Cowboys, Oct 06, 2019 30 at San Francisco 49ers, Sep 26, 2021
Safeties	1 at Minnesota Vikings, Sep 13, 2020

DATE OPPONENT	P/S	TK S	А	SK	YDS	INT	PD	FF	FR
09/10 at Bears	S	33					1	0	0
09/17 at Falcons	S	55	0	0.0	0.0	0	1	0	0
2023 TOTALS	2-2	88	0	0.0	0.0	0	2	0	0



AT A GLANCE

- >> First-year player out of BYU.
- 33
- Pristyeal player out of BTO. Originally signed as an undrafted free agent in 2021 by the Kansas City Chiefs. Spent time on the Chiefs' practice squad in 2021-22, appearing in seven games and posting a tackle on special teams during the regular season. Anderson also played in three postseason contests for Kansas City and recorded a special teams tackle. »
- » This past offseason, he signed with the Buffalo Bills back in February.

2023 SEASON: Has been inactive (healthy scratch) for both games...At Chicago (Sept. 10): Inactive (healthy scratch)...At Atlanta (Sept. 17): Inactive (healthy scratch).

ZAYNE ANDERSON'S NFL REGULAR-SEASON DEFENSIVE STATISTICS

							FACKL	.ES			IN	TERC	EPT	TION	S							S 1			MIS	SC
YEAR	TEAM	GP	GS	ΤK	S	\ TFL	YDS	SK	YDS	QBH	NO	YDS	LG	TD	PD	FF	FR	TD	YDS	ΤK	S	Α	FF	FR	S	Α
2021	Chiefs	4	0	0	0	0 (0	0.0	0.0	0	0	0	0	0	0	0	0	0	0	1	1	0	0	0	0	0
2022	Chiefs	3	0	0	0	0 0	0	0.0	0.0	0	0	0	0	0	0	0	0	0	0	0	0	0	0	0	0	0
NFL T	OTALS	7	0	0	0 1	0 0	0	0.0	0.0	0	0	0	0	0	0	0	0	0	0	1	1	0	0	0	0	0

ZAYNE ANDERSON'S NFL POSTSEASON DEFENSIVE STATISTICS

					-			T	ACKL	ES			IN	ITERC	EPT		S	-	-			-		S 1	1		MI	SC
YEAR	TEAM	(GP	GS	ΤK	S	A	TFL	YDS	SK	YDS	QBH	NO	YDS	LG	TD	PD	FF	FR	TD	YDS	TK	S	Α	FF	FR	S	Α
2021	Chiefs		3	0	0	0	0	0	0	0.0	0.0	0	0	0	0	0	0	0	0	0	0	1	1	0	0	0	0	0
NFL TO	DTALS		3	0	0	0	0	0	0	0.0	0.0	0	0	0	0	0	0	0	0	0	0	1	1	0	0	0	0	0

SINGLE-GAME HIGHS: DEFENSIVE

Special Teams Tackles 1 vs. Pittsburgh Steelers, Dec 26, 2021

SINGLE-GAME HIGHS - POSTSEASON: DEFENSIVE

Special Teams Tackles 1 vs. Pittsburgh Steelers, Jan 16, 2022

DATE OPPONENT	P/S	TK S A SK YDS INT PD FF FR
09/10 at Bears		ON INACTIVE LIST
09/17 at Falcons		ON INACTIVE LIST
2023 TOTALS		0 0 0 0 0 0 0 0 0 0 0



Ht: 6-4 Wt: 310 Born: September 30, 1991 NFL Games Played/Started: 131/131 Acquired: D4a-13

AT A GLANC

- Last name is pronounced bock-tee-R-ee
- » Earned first-team All-Pro honors from The Associated Press in 2020 as he became the only tackle in the league to earn firstteam or second-team recognition each season from 2016 to 2020.
- » Is one of just two Green Bay offensive tackles in team history (Forrest Gregg, 1962-67) to earn AP All-Pro recognition in fiveplus consecutive seasons.
- Was named to his third career Pro Bowl in 2020 (also 2016 and 2019), his second straight year as an original selection.
 In 2018, became the first Packers offensive tackle to earn first-team AP All-Pro recognition since Gregg in 1967.
- >> Has started all 131 regular-season games he has appeared in at LT since entering the league in 2013.
 >> In 2013, became the first rookie to start every game at LT for Green Bay since the league went to a 16-game schedule in 1978.

2023 SEASON: Has started the one game he has appeared in...At Chicago (Sept. 10): Started at LT and played 55 of 60 snaps, coming out of the game for the final series with the Packers leading, 38-20. Part of a line that allowed just one sack of QB Jordan Love on the afternoon as he posted a 123.2 passer rating (15 of 27, 245 yards, three TDs, no INTs)...At Atlanta (Sept. 17): Inactive (knee).

DAVID BAKHTIARI'S NFL REGULAR-SEASON STATISTICS

DATE	TEAM	GP	GS
2013	Packers	16	16
2014	Packers	16	16
2015	Packers	14	14
2016	Packers	16	16
2017	Packers	12	12
2018	Packers	16	16
2019	Packers	16	16
2020	Packers	12	12
2021	Packers	1	1
2022	Packers	11	11
2023	Packers	1	1
NFL T	DTALS	131	131

DAVID BAKHTIARI'S NFL POSTSEASON STATISTICS

DATE	TEAM	GP	GS
2013	Packers	1	1
2014	Packers	2	2
2015	Packers	1	1
2016	Packers	3	3
2019	Packers	2	2
NFL TO	DTALS	9	9

2023 GXG REGU	LAR	SEASON (PACKERS)
DATE OPPONENT	P/S	
09/10 at Bears	S	
09/17 at Falcons		ON INACTIVE LIST
2023 TOTALS	1-1	



AT A GLANCE

- » Finished with 271/2 career sacks to rank No. 3 all-time in program history. Dating back to 2005, ranks No. 6 in the Mid-American Conference in sacks (www.sports-reference.com). >> Started all 52 games he played in over five seasons (2018-22), recording 167 tackles (77 solo), 46 tackles for a loss, an
- interception, six passes defensed, six forced fumbles and a fumble recovery.
- » Served as a team captain for his final two seasons
- Served as a team captain for his final two seasons.
 Ranked No. 3 in the conference and tied for No. 10 in the country in 2022 with a career-best 10 sacks and posted a career-best 18 tackles for a loss that ranked No. 3 in the MAC and tied for No. 9 in the nation.
 Selected first-team All-American by Pro Football Focus, honorable mention All-American by Pro Football Network and first-team All-MAC (PFF, PFN) in 2022 and earned third-team All-MAC honors and honorable mention All-AMAC (PFF) in 2021.
 Earned second-team all-state honors from the Detroit News and was a first-team all-conference selection while also being named to the Lansing State Journal "Dream Team" at Lansing (Mich.) Sexton High School.

2023 SEASON: Has played in both games, recording two tackles (one solo) on defense, a sack, a tackle for a loss, and a quarterback hit...At Chicago (Sept. 10): Appeared on 29 snaps on defense and two on special teams in his NFL debut. Recorded a solo tackle and hit: first career sack when he dropped QB Justin Fields for a loss of 9 yards on third down in the fourth quarter, forcing Chicago to punt...At Atlanta (Sept. 17): Played 23 snaps on defense and six on special teams, recording an assisted tackle when he helped S Darnell Savage bring down Falcons RB Bijan Robinson for a loss of 2 yards.

KARL BROOKS' NFL REGULAR-SEASON DEFENSIVE STATISTICS

							FACKL	.ES			IN	ITERC	EPT	101	IS							S 1			MI	SC
YEAR	TEAM	GP	GS	ΤK	S	\ TFL	YDS	SK	YDS	QBH	NO	YDS	LG	TD	PD	FF	FR	TD	YDS	ΤK	S	Α	FF	FR	S	Α
2023	Packers	2	0	2	1	1 1	9	1.0	9.0	1	0	0	0	0	0	0	0	0	0	0	0	0	0	0	0	0
NFL T	OTALS	2	0	2	1	1 1	9	1.0	9.0	1	0	0	0	0	0	0	0	0	0	0	0	0	0	0	0	0

SINGLE-GAME HIGHS: DEFENSIVE

Total Tackles	1 at Atlanta Falcons, Sep 17, 2023
	1 at Chicago Bears, Sep 10, 2023
Solo Tackles	1 at Chicago Bears, Sep 10, 2023

Sacks **Tackles For Loss** 1.0 at Chicago Bears, Sep 10, 2023 1 at Chicago Bears, Sep 10, 2023

DATE OPPONENT	P/S	TK	S	A	SK	YDS	INT	PD	FF	FR
09/10 at Bears	Р	1	1	0	1.0	9.0	0	0	0	0
09/17 at Falcons	Р	1	0	1	0.0	0.0	0	0	0	0
2023 TOTALS	2-0	2	1	1	1.0	9.0	0	0	0	0



AT A GLANC

- First name is pronounced duh-VONN-dray.
- » Played in 104 regular-season games with 99 starts over his first seven seasons, starting 13-plus games and posting 90-plus tackles in all but his rookie year.
- According to Stathead.com, was the only NFL linebacker and one of four players overall to post 95-plus tackles and multiple interceptions both of the last two seasons (2021-22).
 Named first-team All-Pro by *The Associated Press* in 2021, becoming the first Green Bay inside linebacker to earn first-team AP All-Pro honors since Ray Nitschke in 1966.
- »
- Prior to initial since hay initial and the initial seasons for the Atlanta Falcons (2016-19), who originally drafted him in the fourth round, and a season for the Arizona Cardinals (2020). After a season (2012) at Hutchinson (Kan.) Community College, played in 39 games with 27 starts during his three years (2013-15) at the University of Minnesota, earning All-Big Ten honorable mention as a senior. »

2023 SEASON: Has started both contests and is tied for the team lead and for No. 10 in the NFL with 21 tackles (11 solo)...At Chicago (Sept. 10): Led the linebackers with 55 snaps played on defense and tied for No. 3 on the team with seven tackles (four solo)...At Atlanta (Sept. 17): Played 68 snaps on defense and finished No. 2 on the team with 14 tackles (seven solo), including teaming with CB Keisean Nixon to stuff CB Desmond Ridder for no gain on third-and-1 late in the second quarter. Teamed with LB Guay Walker in the fourth quarter to stack up RB Bijan Robinson for a gain of a yard.

REGULAR-SEASON COMPARISON: DEFENSIVE - NEW ORLEANS SAINTS

				TACKLES								I	AISC	
DATE OPP	' W/	L GP/G	S TOT	SOLO	ASST	SACK	YDS.	INT	TFL	PD	QBH	TD	FF	FR
12/24/17 ATL	@NO Ĺ	S	3	1	2	0.0	0.0	0	0	0	0	0	0	0
11/28/19 ATL	vs. NO L	S	3	1	2	0.0	0.0	0	0	1	0	0	0	0
1/1/17 ATL	vs. NO W		4	2	2	0.0	0.0	0	0	1	0	0	0	0
12/7/17 ATL	vs. NO W		6	4	2	0.0	0.0	0	0	0	0	0	0	0
11/10/19 ATL	@ NO W	I S	6	4	2	1.0	9.0	0	1	0	1	0	0	0
9/23/18 ATL	vs. NO L	S	6	5	1	0.0	0.0	0	0	0	0	0	0	0
9/12/21 GB @	@NO L	S	6	5	1	0.0	0.0	0	0	0	0	0	0	0
11/22/18 ATL	@ NO L	S	8	6	2	0.0	0.0	0	2	0	0	0	0	0
TOTALS	3/	5 8/8	42	28	14	1.0	9.0	0	3	2	1	0	0	0

DE'V(ONDRE CA	MPBELL'	S NF	L RI	EGU	LAI	R-SE	ASC	DN I	DEF	INSI	VE	STA	TIS	IT	CS										
							TAC	KLES	;			IN	TERC	EPT	101	IS						S	T		MI	SC
YEAR	TEAM	GP	GS	TK	S	Α	TFL	YDS	SK	YDS	QBH	NO	YDS	LG	TD	PD	FF	FR	TD	YDS	TK	SA	FF	FR	S	Α
2016	Falcons	11	10	48	35	13	5	19	0.0	0.0	0	1	7	7	0	7	1	0	0	0	0	00	0	0	0	0
2017	Falcons	16	16	92	61	31	3	17	2.0	15.0	6	0	0	0	0	4	1	0	0	0	0	00	0	0	0	0
2018	Falcons	16	13	94	63	31	4	11	1.5	13.5	3	0	0	0	0	0	0	0	0	0	0	00	0	0	0	0
2019	Falcons	16	15	129	75	54	6	38	2.0	18.0	2	2	-5	0	0	5	3	1	0	0	0	00	0	0	0	0
2020	Cardinals	16	16	99	69	30	7	23	2.0	15.0	2	0	0	0	0	3	1	0	0	0	0	00	0	0	0	0
2021	Packers	16	16	145	101	44	6	16	2.0	8.0	6	2	15	13	0	5	2	1	0	3	1	10	0	0	0	0
2022	Packers	13	13	96	56	40	6	7	0.0	0.0	1	2	77	63t	1	3	0	0	0	0	0	00	0	0	0	0
2023	Packers	2	2	21	11	10	0	0	0.0	0.0	0	0	0	0	0	0	0	0	0	0	0	00	0	0	0	0
NFL TO	DTALS	106	101	724	471	253	37	131	9.5	69.5	20	7	94	63t	1	27	8	2	0	3	1	10	0	0	0	0

DE'VONDRE CAMPBELL'S NFL POSTSEASON DEFENSIVE STATISTICS

							T	ACKL	ES			IN	TERC	EPT	101	IS							ST	ī		MI	SC
YEAR	TEAM	GP	GS	TK	S	A	TFL	YDS	SK	YDS	QBH	NO	YDS	LG	TD	PD	FF	FR	TD	YDS	TK	S	Α	FF	FR	S	Α
2016	Falcons	3	3	11	8	3	0	0	0.0	0.0	1	0	0	0	0	0	0	0	0	0	0	0	0	0	0	0	0
2017	Falcons	2	2	8	8	0	2	14	1.0	7.0	2	0	0	0	0	0	0	0	0	0	0	0	0	0	0	0	0
2021	Packers	1	1	7	6	1	0	0	0.0	0.0	0	0	0	0	0	1	0	0	0	0	0	0	0	0	0	0	0
NFL T	DTALS	6	6	26	22	4	2	14	1.0	7.0	3	0	0	0	0	1	0	0	0	0	0	0	0	0	0	0	0

SINGLE-GAME HIGHS: DEFENSIVE

17 vs. Tennessee Titans, Sep 29, 2019
16 vs. Chicago Bears, Dec 12, 2021
12 vs. Cleveland Browns, Dec 25, 2021
11 vs. Washington Football Team, Oct 24, 2021
1 more at 11.
1.0 at Baltimore Ravens, Dec 19, 2021
1.0 at Arizona Cardinals, Oct 28, 2021
7 more at 1.0.
3 vs. Arizona Cardinals, Nov 27, 2016
2 vs. Washington Football Team, Sep 20, 2020 2 more at 2.
2 vs. Washington Football Team, Oct 24, 2021
2 vs. Tennessee Titans, Sep 29, 2019

Fumble Recoveries	1 at San Francisco 49ers, Sep 26, 2021
	1 at San Francisco 49ers, Dec 15, 2019
Tackles For Loss	3 at Washington Commanders, Oct 23, 2022
	2 at Arizona Cardinals, Oct 28, 2021
	4 more at 2.
Interceptions	1 at Miami Dolphins, Dec 25, 2022
	1 at Washington Commanders, Oct 23, 2022
	5 more at 1.
Interception Return Yards	63 at Washington Commanders, Oct 23, 2022
	14 at Miami Dolphins, Dec 25, 2022

DATE OPPONEN						YDS				
09/10 at Bears	S	7	4	3	0.0	0.0	0	0	0	0
09/17 at Falcons	s S	14	7	7	0.0	0.0	0	0	0	0
2023 TOTALS	2-2	21	11	10	0.0	0.0	0	0	0	0



AT A GLANC

- First name is pronounced ON-ders
- » Finished his collegiate career at Auburn ranked No. 2 in school history in scoring (410) and field goals made (79) and No. 3 in extra points made (173)
- extra points made (173).
 Appeared in 56 games in his five seasons with the Tigers (2018-22), connecting on 79 of 110 field goals fittade (13) and 100 s in 176 extra points (98.3 pct), with 184 touchbacks on 312 kickoffs (59.0 pct))
 Earned first-team All-Southeastern Conference honors from The Associated Press in 2020 after connecting on 20 of 22 field goals, a 90.9 percentage that ranks No. 2 in school single-season history (min. 10 FGs made).
 Selected by the Packers with the second of two picks in the sixth round (No. 207 overall) of the 2023 NFL Draft, becoming the first kicker drafted by the Packers since Mason Crosby in 2007 (sixth round).
 Was the nation's highest-rated kicker in 2016 and was named to the Under Armour All-America Game as a senior at The Classical Academy (Colorado Springs, Colo.).
 His older borther, Daniel, who is the all-time leading scorer in SEC history, earned first-team All-Pro recognition at kicker for the Las Vegas Raiders last season.

2023 SEASON: Has played in both games, connecting on both of his field-goal attempts and making all eight extra points...Six of his 11 kickoffs (54.5 pct.) have resulted in a touchback...At Chicago (Sept. 10): Made all five extra points and recorded his first career field goal from 52 yards out in his NFL debut. Posted two touchbacks on six kickoffs...At Atlanta (Sept. 17): Made all three extra points and connected on a 33-yard field goal. Recorded four touchbacks on five kickoffs...

ANDE	RS CARLSON'S	NFL REGU	JLAR-SEA	SON KI	CKING ST	ATIST	ICS				
DATE	TEAM	GP	FGM	FGA	PCT.	LG	ХР	XPA	PCT.	BLK	PTS
2023	Packers	2	2	2	100.0	52	8	8	100.0	0	14
NFL TO	DTALS	2	2	2	100.0	52	8	8	100.0	0	14

AND		ON'S NFL F	REGULA	R-SEASON	FIELD-	GOAL AC	CURACY	STATISTI	CS		
DATE	TEAM	1-19	PCT.	20-29	PCT.	30-39	PCT.	40-49	PCT.	50+	PCT.
2023	Packers	0-0	0.0	0-0	0.0	1-1	100.0	0-0	0.0	1-1	100.0
NFL T	OTALS	0-0	0.0	0-0	0.0	1-1	100.0	0-0	0.0	1-1	100.0

SINGLE-GAME HIGHS: KICKER

PATs Made	5 at Chicago Bears, Sep 10, 2023
	3 at Atlanta Falcons, Sep 17, 2023
PAT Attempts	5 at Chicago Bears, Sep 10, 2023
	3 at Atlanta Falcons, Sep 17, 2023
Points	8 at Chicago Bears, Sep 10, 2023
	6 at Atlanta Falcons, Sep 17, 2023

Kickoff Average
Extra Point Attempt Percentage Touchbacks

65.4 at Atlanta Falcons, Sep 17, 2023 65.2 at Chicago Bears, Sep 10, 2023 100.0 at Chicago Bears, Sep 10, 2023 4 at Atlanta Falcons, Sep 17, 2023 2 at Chicago Bears, Sep 10, 2023

			FIELD GO	ALS			EXT	RA POINTS		
DATE OPPONENT		FGM	FGA	PCT	LG	ХР	XPA	PCT	BLK	PTS
09/10 at Bears	Р	1	1	100.0	52	5	5	100.0	0	8
09/17 at Falcons	Р	1	1	100.0	33	3	3	100.0	0	6
2023 TOTALS	2	2	2	100.0	52	8	8	100.0	0	14



Ht: 6-3 | Wt: 314 | Born: October 4, 1995 | NFL Games Plaved/Started: 108/94 | Acquired: D1-16

AT A GLANC

- » Has earned two trips to the Pro Bowl (2019, 2021), joining Henry Jordan (1960-61, 1963, 1966) and Dave Hanner (1953-54) as the only Packers defensive tackles to make multiple Pro Bowls
- 33 Has led or tied for the lead on the defensive line in tackles (53, 48, 41, 89, 72, 78, 33) in each of his first seven years with the Packers
- » Among those listed as a DL or DT by Stathead.com, is one of only five players to post 40-plus tackles and multiple sacks in each of the last six seasons (2017-22). His 26½ sacks from 2017-22 rank No. 2 on the team over that span (LB Preston Smith, 33½) and his five forced fumbles are
- >>
- ^w His 2072 Sates from 2017 22 fails for the tent to the tent of and media as a junior at UCLA in 2015.

2023 SEASON: Has started both games, recording eight tackles (seven solo), a sack, a forced fumble and a team-best four QB hits. Recorded at least a half-sack in both of the first two games of the season for the second time in his career (2019)...At Chicago (Sept. To: Played at least a nair-sack in both of the first two games of the season for the second time in this career (2019). At **Chicago (Sept.** 10): Played 38 snaps on defense and registered two tackles (both assists), two QB hits and a half-sack when he teamed with DL Devonte Wyatt to bring down QB Justin Fields while forcing a fumble that was recovered by CB Rasul Douglas...**At Atlanta (Sept.** 17): Led the defensive line with 61 snaps played, recording six tackles (five solo), a half-sack and two QB hits. Bull rushed and hit QB Desmond Ridder as he threw to alter the ball that was intercepted by CB Rasul Douglas early in the first quarter. After LB Preston Smith hit QB Desmond Ridder, he teamed with LB Rashan Gary to take Ridder down for a loss of 2 yards at the Green Bay 15 on third-and-11 late in the third quarter.

REGULAR-SEASON COMPARISON: DEFENSIVE - NEW ORLEANS SAINTS

				1	ACKLES								Ν	VISC	
DATE (OPP	W/L	GP/GS	TOT	SOLO	ASST	SACK	YDS.	INT	TFL	PD	QBH	TD	FF	FR
9/12/21 (GB @ NO	Ĺ	S	5	3	2	0.0	0.0	0	0	0	0	0	0	0
10/22/17 (GB vs. NO	L	S	8	2	6	0.0	0.0	0	0	0	1	0	0	0
TOTALS		0/2	2/2	13	5	8	0.0	0.0	0	0	0	1	0	0	0

KENNY CLARK'S NFL REGULAR-SEASON DEFENSIVE STATISTICS

							TA	CKLES	3	INTERCEPTIONS										
YEAR	TEAM	GP	GS	TK	S	Α	TFL	YDS	SK	YDS	QBH	NO	YDS	LG	TD	PD	FF	FR	TD	YDS
2016	Packers	16	2	33	14	19	1	1	0.0	0.0	2	0	0	0	0	2	0	2	0	2
2017	Packers	15	15	78	39	39	6	24	4.5	26.5	6	0	0	0	0	1	2	0	0	0
2018	Packers	13	13	73	46	27	11	48	6.0	43.0	9	0	0	0	0	3	1	2	0	0
2019	Packers	16	16	89	52	37	11	34	6.0	36.5	28	0	0	0	0	0	1	0	0	0
2020	Packers	13	13	42	28	14	3	14	2.0	12.0	6	0	0	0	0	0	0	0	0	0
2021	Packers	16	16	48	27	21	6	34	4.0	46.0	13	0	0	0	0	0	0	1	0	0
2022	Packers	17	17	53	27	26	5	17	4.0	24.0	10	0	0	0	0	0	1	1	0	0
2023	Packers	2	2	8	1	7	0	0	1.0	1.0	4	0	0	0	0	0	1	0	0	0
NFL T	DTALS	108	94	424	234	190	43	172	27.5	189.0	78	0	0	0	0	6	6	6	0	2

KENNY CLARK'S NFL POSTSEASON DEFENSIVE STATISTICS

							T/				INTERCEPTIONS									
YEAR	TEAM	GP	GS	TK	S	А	TFL	YDS	OBH	NO	YDS	LG		PD	FF	FR	TD	YDS		
2016	Packers	3	0	9	5	4	1	2	SK 0.0	YDS 0.0	0	0	0	0	0	0	0	0	0	0
2019	Packers	2	2	7	5	2	1	2	1.0	2.0	3	0	0	0	0	0	0	0	0	0
2020	Packers	2	2	11	6	5	2	11	2.5	15.5	3	0	0	0	0	0	0	0	0	0
2021	Packers	1	1	6	4	2	1	6	1.0	6.0	2	0	0	0	0	0	0	0	0	0
NFL TO	DTALS	8	5	33	20	13	5	21	4.5	23.5	8	0	0	0	0	0	0	0	0	0

SINGLE-GAME HIGHS: DEFENSIVE

Total Tackles	10 at Washington Redskins, Sep 23, 2018 10 at Minnesota Vikings, Oct 15, 2017	Forced Fumbles	1 at Chicago Bears, Sep 10, 2023 1 vs. Minnesota Vikings, Jan 01, 2023
Solo Tackles	7 vs. Arizona Cardinals, Dec 02, 2018 7 at Washington Redskins, Sep 23, 2018 1 more at 7.	Fumble Recoveries	4 more at 1. 1 vs. Minnesota Vikings, Jan 01, 2023 1 vs. Pittsburgh Steelers, Oct 03, 2021
Sacks	2.0 at Tampa Bay Buccaneers, Sep 25, 2022 2.0 at Chicago Bears, Oct 17, 2021 3 more at 2.0.	Tackles For Loss	4 more at 1. 4 at Los Angeles Rams, Oct 28, 2018 3 vs. Chicago Bears, Dec 15, 2019
Passes Defensed	1 vs. Arizona Cardinals, Dec 02, 2018 1 at Washington Redskins, Sep 23, 2018 4 more at 1.	Longest Opp Fumble Return	

DATE OPPONENT	P/S	TK S	A S	K YDS	INT	PD	FF	FR
09/10 at Bears	S	20	2 0	.5 0.0	0	0	1	0
09/17 at Falcons	S	61	50	.5 1.0	0	0	0	0
2023 TOTALS	2-2	81	71	.0 1.0	0	0	1	0



AT A GLANCE

- Played in 51 games with 46 starts in five seasons (2018-22) and finished as Penn State's all-time leader in completion percentage (61.4), completions (833), passing yards (10,661), total yards (11,734), passing touchdowns (86), pass attempts 1,356) and wins as a starting quarterback (32)
- Is one of only two four-time captains in school history (LB Jonathan Sutherland). >>
- » One of two Nittany Lions to reach 11,000 yards of total offense (11,758) and was the only QB in school history to eclipse 10,000 passing yards.

- 10,000 passing yards.
 Finished his career ranked No. 3 in school history in passing efficiency (143.8) and 300-yard games (eight), No. 2 in TDs responsible for (100) and 200-yard passing games (27) and tied for No. 6 in yards per passing attempt (7.9).
 Among Penn State QBs, ranks No. 3 all-time in rushing yardage (1,073) and No. 4 in rushing TDs (15).
 Finished No. 4 in Big Ten history in career TD passes, No. 5 in passing yards and No. 7 in both completions and attempts.
 Was the first player to be a two-year team captain at St. Xavier High School (Cincinnati, Ohio), finishing his career ranked No. 4 in school history with 4,004 career passing yards.

2023 SEASON: Has appeared in one game ... At Chicago (Sept. 10): Made his NFL debut, taking over at quarterback for Jordan Love for the final series (five snaps) with under three minutes remaining in the game and the Packers leading, 38-20...At Atlanta (Sept. 17): Was the No. 2 QB, but did not see any action

SEAN	CLIFFORD	'S NFL R	REGUL	AR-SEA	SON PA	SSING	STATIS	STICS						
DATE	TEAM	GP	GS	ATT.	CMP.	PCT.	YDS	AVG.	TD	INT.	LG	SK	LST	RATE
2023	Packers	1	0	0	0	0.0	0	0.0	0	0	0	0	0	0.0
TOTAL	.S	1	0	0	0	0.0	0	0.0	0	0	0	0	0	0.0

SEAN		D'S NFL	REGUL	AR-SEASON RUSHING STATIST	ICS	
DATE	TEAM	NO.	YDS.	AVG.	LG	TD
2023	Packers	1	0	0.0	0	0
TOTAL	.S	1	0	0.0	0	0

SEAN CLIFFORD'S NFL REGULAR-SEASON PASSING/RUSHING STATISTICS

								PASS	ING							RU	SHING		
DATE	TEAM	GP	GS	ATT.	CMP.	PCT.	YDS	AVG.	TD	INT.	LG	SK	LST	RATE	NO.	YDS.	AVG.	LG	TD
2023	Packers	1	0	0	0	0.0	0	0.0	0	0	0	0	0	0.0	1	0	0.0	0	0
TOTAL	S	1	0	0	0	0.0	0	0.0	0	0	0	0	0	0.0	1	0	0.0	0	0

						P/	SSIN	G						RUSHII	IG	
DATE OPPONENT	P/S	ATT	CMP	YDS	PCT	Y/A	Y/C	TD	INT	LG	SK/YD	RATE	ATT	YDS	LG	TD
09/10 at Bears	Р	0	0	0	0.0	0.0	0.0	0	0	0	0/0	0.0	1	0	0	0
09/17 at Falcons			DID NOT PLAY													
2023 TOTALS	1-0	0	0	0	0.0	0.0	0.0	0	0	0	0/0	0.0	1	0	0	0



AT A GLANC

- » Signed by Green Bay as an undrafted free agent on May 5, 2023.
 » Spent one season at Georgia (2018) and three seasons at Florida (2020-22).
 » Appeared in 46 games with 34 starts during his collegiate career.
 » Registered 137 tackles (69 solo), 34 tackles for a loss, 15½ sacks, 40 QB hurries, 10 passes defensed, a forced fumble and a fumble recovery.
- Earned second-team All-SEC honors from *The Associated Press* after posting 41 tackles (21 solo), 9½ tackles for a loss, four sacks and a team-high 18 QB hurries in his first season at Florida (2020).

2023 SEASON: Has been inactive (healthy scratch) for both games...At Chicago (Sept. 10): Inactive (healthy scratch)...At Atlanta (Sept. 17): Inactive (healthy scratch).

2023 GXG REGUI										
DATE OPPONENT	P/S	TK	S	А	SK	YDS	INT	PD	FF	FR
09/10 at Bears				(n n	IACT	İVE L	IST.		
09/17 at Falcons				0	n n	ACT	IVE L	IST.		
2023 TOTALS		0	0	0	0.0	0.0	0	0	0	0



AT A GLANC

Ht: 6-4 | Wt: 252 | Born: April 2, 1997 | NFL Games Played/Started: 39/1 | Acquired: FA-21 (PS-Ind.)

» Played in all 17 games with one start last season, appearing on a team-high 342 plays on special teams and ranking No. 4 on the club with a career-high 10 tackles on special teams.

- 33 Appeared in 14 games for the Packers in 2021, recording four catches for 35 yards (8.8 avg.) along with five tackles on special teams.
- Branked No. 1 on the Packers with 15 tackles on special teams over the past two seasons (2021-22).
 Played in eight games as a rookie for the Jacksonville Jaguars in 2020, seeing time primarily on special teams.
 Appeared in 48 games with 26 starts during his collegiate career (Connecticut, 2016-18; Georgia Tech, 2019), posting 64 catches for 648 yards (10.1 avg.) and eight TDs.
 Posted six TD receptions as a junior at Connecticut in 2018, tied for the second most in a season in school history by a tight or the second most in a season in school histor
- end

2023 SEASON: Placed on injured reserve on Aug. 21.

TYLER DAVIS' NFL REGULAR-SEASON RECEIVING STATISTICS

					REC	EIVING		
DATE	TEAM	GP	GS	NO.	YDS.	AVG.	LG	TD
2020	Jaguars	8	0	0	0	0.0	0	0
2021	Packers	14	0	4	35	8.8	22	0
2022	Packers	17	1	4	26	6.5	23	0
NFL TO	DTALS	39	1	8	61	7.6	23	0

TYLER DAVIS' NFL POSTSEASON RECEIVING STATISTICS

						RECEIVING		
DATE	TEAM	GP	GS	NO.	YDS.	AVG.	LG	TD
2021	Packers	1	0	0	0	0.0	0	0
NFL T	OTALS	1	0	0	0	0.0	0	0

SINGLE-GAME HIGHS: RECEIVING

Receptions Receiving Yards

2 at Tampa Bay Buccaneers, Sep 25, 2022 2 vs. Minnesota Vikings, Jan 02, 2022 26 at Tampa Bay Buccaneers, Sep 25, 2022 22 at Baltimore Ravens, Dec 19, 2021

Longest Receptions

Special Teams Tackles

23 at Tampa Bay Buccaneers, Sep 25, 2022 22 at Baltimore Ravens, Dec 19, 2021 2 vs. Minnesota Vikings, Jan 01, 2023 2 vs. Los Angeles Rams, Dec 19, 2022 ...1 more at 2.





Ht: 6-2 | Wt: 238 | Born: February 14, 1997 | NFL Games Played/Started: 37/8 | Acquired: D3-20

AT A GLANC

- 33 Last name is pronounced duh-gwa-ruh.
- 33 Appeared in 33 games with five starts over the last two seasons and caught 38 passes for 359 yards (9.4 avg.) and two TDs.
- » Posted a career-long 62-yard TD catch in the 2021 season finale at Detroit, the longest TD catch by a Green Bay TE since Tom Crabtree's 72-yard score vs. Arizona on Nov. 4, 2012
- » Played in two games with one start as a rookie in 2020 and had one reception for 12 yards before sustaining a season-ending knee injury in Week 4 vs. Atlanta.
- knee injury in Week 4 vs. Atlanta. * Became just the second rookie TE to start for the Packers in Week 1 since the 1970 AFL-NFL merger (Richard Rodgers, 2014). * Posted 1,117 receiving yards at the University of Cincinnati, joining Brent Celek (1,135 yards) as the only tight ends in school history to post 1,000-plus receiving yards, and 92 career receptions, the most by a TE in school annals. * Was selected by the Packers in the third round (No. 94 overall) in 2020, becoming the highest-drafted player from the University of Cincinnati since Chiefs TE Travis Kelce in 2013 (No. 61 overall).

2023 SEASON: Has started both games and has posted two receptions for 5 yards (2.5 avg.) and a tackle on special teams...At Chicago (Sept. 10): Started as the Packers opened with two tight ends, appearing on 19 snaps on offense and 14 on special teams... Registered a tackle on special teams...At Atlanta (Sept. 17): Started and played 19 snaps on offense and 20 snaps on special teams, finishing with two receptions for 5 yards (2.5 avg.).

DECILLAD SEASON COMPADISON, DECEIVING - NEW ODI EANS SAINTS

DATE	OPP	W/L	GP/GS	REC	YDS.	AVG.	TD	LG	TGTS	YAC
9/12/21	GB @ NO	L	Р	0	0	0	0	0	0	0
TOTALS		0/1	1/0	0	0	0	0	0	0	0

JOSIAH DEGUARA'S NFL REGULAR-SEASON RECEIVING STATISTICS

						RECEIVING		
DATE	TEAM	GP	GS	NO.	YDS.	AVG.	LG	TD
2020	Packers	2	1	1	12	12.0	12	0
2021	Packers	16	2	25	245	9.8	62t	2
2022	Packers	17	3	13	114	8.8	25	0
2023	Packers	2	2	2	5	2.5	4	0
NFL TO	DTALS	37	8	41	376	9.2	62t	2

JOSIAH DEGUARA'S NFL POSTSEASON RECEIVING STATISTICS

						RECEIVING		
DATE	TEAM	GP	GS	NO.	YDS.	AVG.	LG	TD
2021	Packers	1	0	0	0	0.0	0	0
NFL T	DTALS	1	0	0	0	0.0	0	0

SINGLE-GAME HIGHS: RECEIVING

Receptions	5 at Detroit Lions, Nov 06, 2022 3 at Detroit Lions, Jan 09, 2022 2 more at 3.	Longest Receptions	62t at Detroit Lions, Jan 09, 2022 25 at Detroit Lions, Nov 06, 2022 2 more at 25.
Receiving Yards	66 at Detroit Lions, Jan 09, 2022 44 vs. Chicago Bears, Dec 12, 2021	Receiving TDs	1 at Detroit Lions, Jan 09, 2022 1 at Minnesota Vikings, Nov 21, 2021
Receiving Average	22.0 at Detroit Lions, Jan 09, 2022 14.7 vs. Chicago Bears, Dec 12, 2021		

			RECEIVING					RUSHING				
DATE	OPPONENT	P/S	NO.	YDS.	AVG.	LG	TD	NO.	YDS.	AVG.	LG	TD
09/10	at Bears	S	0	0	0.0	0	0	0	0	0.0	0	0
09/17	at Falcons	S	2	5	2.5	4	0	0	0	0.0	0	0
2023 TOT	ALS	2-2	2	5	2.5	4	0	0	0	0.0	0	0



Ht: 6-0 | Wt: 247 | Born: May 2, 1998 | NFL Games Played/Started: 47/6 | Acquired: D2-20

AT A GLANC

- » Was one of only two running backs in the league (Steelers RB Najee Harris) to rush for 750-plus vards and play in all 17 games each of the last two seasons (2021-22).
- Led the team with a career-best seven rushing TDs last season despite starting only three games, the most rushing TDs by a 33 Green Bay player with three or fewer starts since RB Vince Workman in 1991 (seven rushing TDs, zero starts). » Posted at least one rushing TD in five consecutive games last season (Weeks 12-13, 15-17), tied for the fourth-longest streak
- in franchise history
- In national methods.
 <p
- Posted a career-best 124 yards rushing and a career-high two TDs on 21 carries (5.9 avg.) in 2020 vs. Tennessee in Week 16, becoming the first rookie in franchise history to rush for 120-plus yards and two TDs in a game. Was a three-time All-Atlantic Coast Conference first-team selection and finished his career as Boston College's all-time leader »
- » in rushing yards (4,238), rushing TDs (38) and all-purpose yards (4,618).

2023 SEASON: Has appeared in two games with one start and has posted a team-high 74 rushing yards on 28 carries (2.6 avg.) along with three receptions for 25 yards (8.3 avg.)...At Chicago (Sept. 10): Played 29 snaps and rushed for 19 yards on 13 carries (1.5 avg.) while adding two receptions for 17 yards (8.5 avg.)...At Atlanta (Sept. 17): Started in place of an injured Aaron Jones (hamstring), posting 55 yards on 15 carries (3.7 avg.) along with an 8-yard reception.

REGULAR-SEASON COMPARISON: RECEIVING/RUSHING - NEW ORLEANS SAINTS

		RUSHING					RECEIVING								
DATE	OPP	W/L	GP/GS	NO.	YDS.	AVG.	LG	TD	NO.	YDS.	AVG.	LG	TD	TGTS	YAC
9/27/20	GB @ NO	Ŵ	Р	0	0	0	0	0	0	0	0	0	0	0	0
9/12/21	GB @ NO	L	Р	4	19	4.8	6	0	1	7	7.0	7	0	2	11
TOTALS		1/1	2/0	4	19	4.8	6	0	1	7	7.0	7	0	2	11

ALDILLON'S NEL REGULAR-SEASON RUSHING/RECEIVING STATISTICS

					RUS	SHING				REC	EIVING		
DATE	TEAM	GP	GS	NO.	YDS.	AVG.	LG	TD	NO.	YDS.	AVG.	LG	TD
2020	Packers	11	0	46	242	5.3	30t	2	2	21	10.5	16	0
2021	Packers	17	2	187	803	4.3	36	5	34	313	9.2	50	2
2022	Packers	17	3	186	770	4.1	27	7	28	206	7.4	17	0
2023	Packers	2	1	28	74	2.6	8	0	3	25	8.3	12	0
NFL T	OTALS	47	6	447	1,889	4.2	36	14	67	565	8.4	50	2

AJ DILLON'S NFL POSTSEASON RUSHING/RECEIVING STATISTICS

					RU	SHING				REC	EIVING		
DATE	TEAM	GP	GS	NO.	YDS.	AVG.	LG	TD	NO.	YDS.	AVG.	LG	TD
2020	Packers	2	0	9	44	4.9	9	0	1	13	13.0	13	0
2021	Packers	1	0	7	25	3.6	6t	1	0	0	0.0	0	0
NFL T	OTALS	3	0	16	69	4.3	9	1	1	13	13.0	13	0

SINGLE-GAME HIGHS: RUSHING/RECEIVING

Rush Attempts	21 vs. Seattle Seahawks, Nov 14, 2021 21 vs. Tennessee Titans, Dec 27, 2020	Receiving Yards	62 vs. Seattle Seahawks, Nov 14, 2021 49 at Cincinnati Bengals, Oct 10, 2021
Rushing Yards	124 vs. Tennessee Titans, Dec 27, 2020 93 at Chicago Bears, Dec 04, 2022	Receiving Average	12.3 at Cincinnati Bengals, Oct 10, 2021 11.7 vs. Los Angeles Rams, Dec 19, 2022
Rushing Average	8.0 at Philadelphia Eagles, Nov 27, 2022 5.9 vs. Tennessee Titans, Dec 27, 2020	Longest Receptions	50 vs. Seattle Seahawks, Nov 14, 2021 24 at Cincinnati Bengals, Oct 10, 2021
Longest Runs	36 at Chicago Bears, Oct 17, 2021 30t vs. Tennessee Titans. Dec 27, 2020	Receiving TDs	1 vs. Los Angeles Rams, Nov 28, 2021 1 at Cincinnati Bengals, Oct 10, 2021
Rushing TDs	2 vs. Los Angeles Rams, Dec 19, 2022 2 vs. Minnesota Vikings, Jan 02, 2022	All-Purpose Yards	129 vs. Tennessee Titans, Dec 27, 2020 128 vs. Seattle Seahawks, Nov 14, 2021
	2 more at 2.	Most TDs	2 vs. Los Angeles Rams, Dec 19, 2022
Receptions	6 at Minnesota Vikings, Nov 21, 2021 5 at Minnesota Vikings, Sep 11, 2022 1 more at 5.		2 vs. Minnesota Vikings, Jan 02, 2022 2 more at 2.

				RU	SHING				REC	EIVING		
DATE	OPPONENT	P/S	NO.	YDS.	AVG.	LG	TD	NO.	YDS.	AVG.	LG	TD
09/10	at Bears	Р	13	19	1.5	7	0	2	17	8.5	12	0
09/17	at Falcons	S	15	55	3.7	8	0	1	8	8.0	8	0
2023 TOT	ALS	2-1	28	74	2.6	8	0	3	25	8.3	12	0



Ht: 6-2 | Wt: 204 | Born: April 13, 2000 | NFL Games Played/Started: 15/8 | Acquired: D4a-22

AT A GLANC

- ast name is pronounced DOBBS
- » Played in 13 games with seven starts as a rookie last season and ranked No. 4 on the team with 42 catches for 425 yards (10.1 avg.) and three TDs (No. 4 on the team).
- Posted 26 catches in the first six games last season, the most in franchise history by a rookie in the team's opening six games. » Made his first NFL start at Tampa Bay in Week 3 and had a career-high eight catches, tied for the second most by a Green Bay rookie in a game behind only Max McGee's nine receptions at the L.A. Rams on Dec. 12, 1954.
- » Appeared in 45 games with 41 starts in four seasons at Nevada, finishing his career with 225 receptions for 3,322 yards (14.8 avg.) and 26 TDs.
- avg., and 26 105.
 Earned first-team All-Mountain West honors as a senior in 2021 after tying for the conference lead with 11 receiving TDs and ranking No. 2 in receiving yards per game (100.8).
 Led the Mountain West in receiving yards (1,002) as a junior in 2020 and was tied for the conference lead with nine TD catches. Among players with 50-plus catches, ranked No. 3 in the nation in yards per catch (17.3).

2023 SEASON: Has started both games and is tied for the team lead with six receptions for 56 yards (9.3 avg.) and two TDs (tied for team lead)...At Chicago (Sept. 10): Played 29 snaps and posted a career-high two receiving TDs, hauling in an 8-yard TD pass from QB Jordan Love on Green Bay's opening drive and a 4-yard score early in the fourth quarter. Finished with a team-high four catches for 26 yards (6.5 avg.)...At At Atlanta (Sept. 17): Started and played 38 snaps, hauling in two passes for 30 yards (15.0 avg.).

ROMEO DOUBS' NFL REGULAR-SEASON RUSHING/RECEIVING STATISTICS

					REC	EIVING				RUS	SHING		
DATE	TEAM	GP	GS	NO.	YDS.	AVG.	LG	TD	NO.	YDS.	AVG.	LG	TD
2022	Packers	13	7	42	425	10.1	26	3	1	11	11.0	11	0
2023	Packers	2	1	6	56	9.3	15	2	0	0	0.0	0	0
NFL T	OTALS	15	8	48	481	10.0	26	5	1	11	11.0	11	0

SINGLE-GAME HIGHS: RECEIVING

Receptions	8 at Tampa Bay Buccaneers, Sep 25, 2022	Longest Receptions	26 at Buffalo Bills, Oct 30, 2022
	5 vs. Los Angeles Rams, Dec 19, 2022 1 more at 5.		23 vs. Los Angeles Rams, Dec 19, 2022 1 more at 23.
Receiving Yards	73 at Tampa Bay Buccaneers, Sep 25, 2022	Receiving TDs	2 at Chicago Bears, Sep 10, 2023
neceivilly ratus		Receiving TDS	
	62 at Buffalo Bills, Oct 30, 2022		1 at Buffalo Bills, Oct 30, 2022
Receiving Average	15.5 at Buffalo Bills, Oct 30, 2022		2 more at 1.
	12.0 at Miami Dolphins, Dec 25, 2022	All-Purpose Yards	75 at Miami Dolphins, Dec 25, 2022
			73 at Tampa Bay Buccaneers, Sep 25, 2022

				REC	EIVING				RU	SHING		
DATE	OPPONENT	P/S	NO.	YDS.	AVG.	LG	TD	NO.	YDS.	AVG.	LG	TD
09/10	at Bears	Р	4	26	6.5	13	2	0	0	0.0	0	0
09/17	at Falcons	S	2	30	15.0	15	0	0	0	0.0	0	0
2023 TOT	ALS	2-1	6	56	9.3	15	2	0	0	0.0	0	0



Ht: 6-2 | Wt: 209 | Born: August 29, 1994 | NFL Games Played/Started: 91/52 | Acquired: FA-21 [PS-Ari.]

AT A GLANC

- First name is pronounced rah-sool.
- Prost name is photoniced raisson.
 Registered four-plus interceptions in both of the last two seasons (2021-22), becoming the first Packer to accomplish the feat since CB Tramon Williams in 2010-11. Is tied for No. 3 in the NFL with nine INTs since 2021.
 Finished the 2022 season ranked No. 2 in the secondary (No. 4 on the team) with a career-high 76 tackles (career-best 63 solo) and was No. 2 on the team in both INTS (four) and passes defensed (career-high-tying 13).

- solo) and was No. 2 on the team in both INIS (four) and passes derensed (career-high rying 13).
 Named a Pro Bowl alternate in his first season with Green Bay (2021) after leading the team in interceptions (career-high five) and finishing No. 2 in passes defensed (13).
 Started 11 of 14 games played for the Carolina Panthers in 2020, posting 62 tackles (50 solo).
 Played for Philadelphia for three seasons after being selected by the Eagles in the third round (No. 99 overall) of the 2017 NFL Draft out of West Virginia University, where he earned first-team All-Big 12 honors as a senior when he tied for the NCAA lead with back UTC with eight INTs.

2023 SEASON: Has started both contests, recording 12 tackles (10 solo, No. 3 on the team), an interception, a fumble recovery and a team-high three passes defensed (tied for No. 3 in the NFL)...Is one of five NFL players with an interception and a fumble recovery this season...At Chicago (Sept. 10): Was the only Packer to play all 74 defensive snaps and finished No. 2 on the team with eight tackles (six solo), including taking down RB Khalill Herbert for no gain as he tried to bounce a run to the outside in the second quarter. Also posted a pass defensed, knocking the ball away in the end zone on a third-and-11 in the second quarter. Registered his first career fumble recovery after DL Kenny Clark knocked the ball away from OB Justin Fields with just over five minutes to play in the third quarter. Also played 10 snaps on special teams...At Atlanta (Sept. 17): One of five Packers to play all 82 defensive snaps. Posted four tackles (all solo), a team-best two passes defensed and rose up to pick off OB Desmond Ridder after DL Kenny Clark hit Ridder as he was throwing, forcing the ball to float.

REGULAR-SEASON COMPARISON: DEFENSIVE - NEW ORLEANS SAINTS

				1	ACKLES								Ν	AISC	
DATE	OPP	W/L	GP/GS	TOT	SOLO	ASST	SACK	YDS.	INT	TFL	PD	QBH	TD	FF	FR
11/18/18	PHI @ NO	Ĺ	S	3	3	0	0.0	0.0	0	0	0	0	0	0	0
1/3/21	CAR vs. NO	L	S	4	3	1	0.0	0.0	0	0	0	0	0	0	0
TOTALS		0/2	2/2	7	6	1	0.0	0.0	0	0	0	0	0	0	0

RASUL DOUGLAS' NFL REGULAR-SEASON DEFENSIVE STATISTICS

							TAC	KLE	3			IN	TERC	EPT	101	IS						S	Г		MIS	SC
YEAR	TEAM	GP	GS	TK	S	A	TFL	YDS	SK	YDS	QBH	NO	YDS	LG	TD	PD	FF	FR	TD	YDS	TK	S A	FF	FR	S	Α
2017	Eagles	14	5	24	22	2	0	0	0.0	0.0	0	2	7	7	0	11	0	0	0	0	1	10	0	0	0	0
2018	Eagles	16	7	57	48	9	6	14	0.0	0.0	0	3	14	17	0	4	0	0	0	0	1	0 1	0	0	0	0
2019	Eagles	16	6	35	24	11	3	5	0.0	0.0	1	0	0	0	0	10	0	0	0	0	0	00	0	0	0	0
2020	Panthers	14	11	62	50	12	1	1	0.0	0.0	0	0	0	0	0	9	0	0	0	0	0	00	0	0	0	0
2021	Packers	12	9	52	48	4	1	4	0.0	0.0	0	5	105	55t	2	13	1	0	0	0	5	4 1	0	0	0	0
2022	Packers	17	12	76	63	13	4	7	1.0	0.0	1	4	26	22	0	13	1	0	0	0	9	63	0	0	0	0
2023	Packers	2	2	12	10	2	0	0	0.0	0.0	0	1	-2	0	0	3	0	1	0	0	0	00	0	0	0	0
NFL TO	DTALS	91	52	318	265	53	15	31	1.0	0.0	2	15	150	55t	2	63	2	1	0	0	16	11 5	0	0	0	0

RASUL DOUGLAS' NFL POSTSEASON DEFENSIVE STATISTICS

							T	ACKL	ES			IN	TERC	EPT	101	IS							ST	Г		MI	SC
YEAR	TEAM	GP	GS	ТΚ	S	A	TFL	YDS	SK	YDS	QBH	NO	YDS	LG	TD	PD	FF	FR	TD	YDS	ΤK	S	Α	FF	FR	S	Α
2017	Eagles	3	0	0	0	0	0	0	0.0	0.0	0	0	0	0	0	0	0	0	0	0	0	0	0	0	0	0	0
2018	Eagles	2	2	10	10	0	0	0	0.0	0.0	0	0	0	0	0	1	0	0	0	0	0	0	0	0	0	0	0
2019	Eagles	1	0	0	0	0	0	0	0.0	0.0	0	0	0	0	0	0	0	0	0	0	0	0	0	0	0	0	0
2021	Packers	1	1	4	2	2	0	0	0.0	0.0	0	0	0	0	0	1	0	0	0	0	1	1	0	0	0	0	0
NFL T	DTALS	7	3	14	12	2	0	0	0.0	0.0	0	0	0	0	0	2	0	0	0	0	1	1	0	0	0	0	0

SINGLE-GAME HIGHS: DEFENSIVE

Total Tackles	14 at Los Angeles Rams, Dec 16, 2018	Fumble Recoveries
	10 at Washington Commanders, Oct 23, 2022	Tackles For Loss
Solo Tackles	11 at Los Angeles Rams, Dec 16, 2018	
	9 at Arizona Cardinals, Oct 28, 2021	
	1 more at 9.	Interceptions
Sacks	1.0 at Buffalo Bills, Oct 30, 2022	
Passes Defensed	4 vs. Los Angeles Rams, Nov 28, 2021	
	3 at Washington Commanders, Oct 23, 2022 3 more at 3.	Interception Return Yards
Forced Fumbles	1 at Chicago Bears, Dec 04, 2022	Special Teams Tackles
	1 vs. Washington Football Team, Oct 24, 2021	

DATE OPPONENT	P/S	TK	S	А	SK	YDS	INT	PD	FF	FR
09/10 at Bears	S	8	6	2	0.0	0.0	0	1	0	1
09/17 at Falcons	S	4	4	0	0.0	0.0	1	2	0	0
2023 TOTALS	2-2	12	10	2	0.0	0.0	1	3	0	1



AT A GLANC

- » Last name is pronounced ee-nag-BAR-ee.
 » Played in all 17 games with seven starts as a rookie in 2022, registering 31 tackles (18 solo), three sacks, five tackles for a loss, eight QB hits and three passes defensed.
- Earned first-team All-Southeastern Conference honors and third-team All-America recognition from Pro Football Focus as a 33 senior in 2021 after leading the team in tackles for a loss (seven), sacks (41/2) and QB hurries (11)
- Finished his junior season (2020) with a career-high six sacks on his way to earning first-team All-SEC honors from the coaches and second-team recognition from The Associated Press.
- » Was name the Class AA Defensive Player of the Year and earned first-team all-state honors as a senior at Hapeville Charter Academy (Atlanta, Ga.).

2023 SEASON: Has started both games, recording four tackles (three solo) on defense, a pass defensed and a special teams tackle...At Chicago (Sept. 10): Started and played 41 defensive snaps, recording a solo tackle. Added a pass defensed on third down to hold Chicago to a field goal in the first quarter. Also saw action on eight special teams plays... At Atlanta (Sept. 17): Started and played 40 snaps on defense and eight snaps on special teams, recording three tackles (two solo) on defense and a tackle on special teams. Stopped RB Tyler Allgeier after a 1-yard gain to force a third-and-long in the second quarter that led to a turnover on downs by Atlanta

KING	SLEY EN	AGBARE'S	NFL F	REG	UL	AR-S	EAS	ON	DEF	ENS	IVE	ST/	ATI	ST	ICS											
	TACKLES INTERCEPTIONS ST MISC															SC										
YEAR	TEAM	GP	GS T	K	S A	TFL	YDS	SK	YDS	QBH	NO	YDS	LG	TD	PD	FF	FR	TD	YDS	TK	S	Α	FF	FR	S	Α
2022	Packers	17	73	1 1	8 13	5	17	3.0	8.0	8	0	0	0	0	3	0	0	0	0	0	0	0	0	0	0	0
2023	Packers	2	2	4	3 1	0	0	0.0	0.0	0	0	0	0	0	1	0	0	0	0	1	1	0	0	0	0	0
NFL T	DTALS	19	93	5 2	1 14	5	17	3.0	8.0	8	0	0	0	0	4	0	0	0	0	1	1	0	0	0	0	0

SINGLE-GAME HIGHS: DEFENSIVE

Total Tackles	7 at Philadelphia Eagles, Nov 27, 2022 5 vs. Dallas Cowbovs, Nov 13, 2022
Colo Tookloo	3 at Philadelphia Eagles, Nov 27, 2022
Solo Tackles	
	3 vs. Dallas Cowboys, Nov 13, 2022
Sacks	1.0 vs. Los Angeles Rams, Dec 19, 2022
	1.0 at Washington Commanders, Oct 23, 2022
	1 more at 1.0.

Passes Defensed Tackles For Loss

1 at Chicago Bears, Sep 10, 2023 1 at Miami Dolphins, Dec 25, 2022 .2 more at 1 1 vs. Los Angeles Rams, Dec 19, 2022 1 at Washington Commanders, Oct 23, 2022 .1 more at 1. Special Teams Tackles 1 at Atlanta Falcons, Sep 17, 2023

DATE OPPONENT	P/S	TK S	A	SK	YDS	INT	PD	FF	FR
09/10 at Bears		11					1	0	0
09/17 at Falcons	S	32	1	0.0	0.0	0	0	0	0
2023 TOTALS	2-2	43	1	0.0	0.0	0	1	0	0



AT A GLANC

- » Appeared in all 17 games with a career-best six starts in his first season with the Packers, recording 40 tackles (29 solo), a
- career-high three interceptions (No. 3 on the team), a forced fumble, a fumble recovery, a career-high-tying three passes defensed and four special teams tackles.
- Prior to joining Green Bay, played for the Arizona Cardinals (2017-18), Philadelphia Eagles (2019-20) and Jacksonville Jaguars (2021) and recorded 60 tackles (43 solo), two tackles for a loss, a half-sack, two QB hits, an INT, three passes defensed and 33 31 special teams tackles.
- » Appeared in 14 games with four starts for Jacksonville in 2021, setting career highs in tackles (50) and solo tackles (37), while
- Appeared in 14 games with 10ur starts for Jacksonvine in 2021, setting career ingits in tackies (or) and cost active (or), must posting his first career IIIT, a tackle for a loss and half-sack.
 Played in 52 games with 34 starts in his four seasons at Auburn, finishing with 275 tackles, 1½ sacks, 11½ tackles for loss, five INTs, three forced fumbles and a fumble recovery, leading the Tiggers in tackles in both 2014 (93) and 2015 (118).
 Earned third-team All-SEC honors from Phil Steele's College Football as a senior and third-team All-SEC recognition from the
- conference's coaches and media as a junior.

2023 SEASON: Has started both games and has recorded 11 tackles (six solo)...At Chicago (Sept. 10): Started and played 69 of 74 defensive snaps (second most on team) while recording four tackles (one solo)...At Atlanta (Sept. 17): Was one of five players to play every snap on defense and finished fourth on the team with seven tackles (five solo).

RUDY	' FORD'S N	IFL REGUL	.AR	-SE/	AS	DN	DE	FEN	SIV	E ST	ATI	STIC	CS														
	TACKLES INTERCEPTIONS ST MISC																										
YEAR	TEAM	GP	GS	TK	S	A	TFL	YDS	SK	YDS	QBH	NO	YDS	LG	TD	PD	FF	FR	TD	YDS	TK	S	Α	FF	FR	S	Α
2017	Cardinals	10	0	0	0	0	0	0	0.0	0.0	0	0	0	0	0	0	0	0	0	0	5	5	0	0	0	0	0
2018	Cardinals	13	1	3	1	2	0	0	0.0	0.0	0	0	0	0	0	0	0	0	0	0	6	6	0	0	0	0	0
2019	Eagles	10	0	2	1	1	0	0	0.0	0.0	0	0	0	0	0	0	0	0	0	0	4	2	2	0	0	0	0
2020	Eagles	8	1	4	3	1	1	1	0.0	0.0	0	0	0	0	0	0	0	0	0	0	11	10	1	0	0	0	0
2021	Jaguars	15	4	50	37	13	1	1	0.5	2.5	2	1	8	8	0	3	0	0	0	0	3	2	1	0	0	0	0
2022	Packers	17	6	40	29	11	0	0	0.0	0.0	0	3	87	34	0	3	1	1	0	1	4	2	2	0	0	0	0
2023	Packers	2	2	11	6	5	0	0	0.0	0.0	0	0	0	0	0	0	0	0	0	0	0	0	0	0	0	0	0
NFL TO	DTALS	75	14	110	77	33	2	2	0.5	2.5	2	4	95	34	0	6	1	1	0	1	33	27	6	0	0	0	0

T

SINGLE-GAME HIGHS: DEFENSIVE

Tackles For Loss	1 at Los Angeles Rams, Dec 05, 2021
	1 at Dallas Cowboys, Dec 27, 2020
Interceptions	2 vs. Dallas Cowboys, Nov 13, 2022
	1 vs. Minnesota Vikings, Jan 01, 2023
	1 more at 1.
Interception Return Yards	68 vs. Dallas Cowboys, Nov 13, 2022
	19 vs. Minnesota Vikings, Jan 01, 2023
Special Teams Tackles	3 at Washington Football Team, Sep 13, 2020
	2 at New York Giants, Nov 15, 2020
	4 more at 2.
Longest Opp Fumble Return	1 at Chicago Bears, Dec 04, 2022

DATE OPPONENT						YDS				
09/10 at Bears	S	4	1	3	0.0	0.0	0	0	0	0
09/17 at Falcons	S	7	5	2	0.0	0.0	0	0	0	0
2023 TOTALS	2-2	11	6	5	0.0	0.0	0	0	0	0



Ht: 6-5 | Wt: 277 | Born: December 3, 1997 | NFL Games Played/Started: 58/29 | Acquired: D1a-19

AT A GLANC

- From 2020-22, ranked in the top 10 among NFL linebackers in QB hits per game (1.27, No. 5), sacks per game (0.51, No. 8) and Next Gen Stats pressures per game (2.77, t-No. 8) according to TruMedia.
 Started nine contests in 2022 before a knee injury ended his season. From Weeks 1-9, ranked in the top 10 among NFL linebackers in QB hits, sacks (six, t-No. 8) and pressures (27, No. 9) according to TruMedia.
 Among NFL linebackers, ranked No. 3 in QB hits (39), No. 6 in pressures (84) and No. 8 in sacks (14½) in the 2020-21 contests (24) and No. 8 in sacks (14½) in the 2020-21 contests (24) and No. 8 in sacks (14½) in the 2020-21 contests (24) and No. 8 in sacks (14½) in the 2020-21 contests (24) and No. 8 in sacks (14½) in the 2020-21 contests (24) and No. 8 in sacks (14½) in the 2020-21 contests (24) and No. 8 in sacks (14½) in the 2020-21 contests (24) and No. 8 in sacks (14½) in the 2020-21 contests (24) and No. 8 in sacks (14½) in the 2020-21 contests (24) and No. 8 in sacks (14½) in the 2020-21 contests (24) and No. 8 in sacks (14½) in the 2020-21 contests (24) and No. 8 in sacks (14½) in the 2020-21 contests (24) and No. 8 in sacks (14½) in the 2020-21 contests (24) and No. 8 in sacks (14½) in the 2020-21 contests (24) and No. 8 in sacks (14½) in the 2020-21 contests (24) and No. 8 in sacks (14½) in the 2020-21 contests (24) and No. 8 in sacks (14½) in the 2020-21 contests (24) and No. 8 in sacks (14½) in the 2020-21 contests (24) and No. 8 in sacks (14½) in the 2020-21 contests (24) and No. 8 in sacks (24) and No. 8 in sac
- seasons (TruMedia). 33
- Led the team in both sacks (91/2) and QB hits (28, No. 7 in the NFL) in 2021 and finished No. 5 among NFL LBs with 53 QB
- ³⁰ Led the team in both sacks (9½) and UB hits (28, No. 7 in the NFL) in 2021 and trinshed No. 5 among NFL LBs with 53 UB pressures according to NFL best Gen Stats.
 ³⁰ Finished No. 2 on the team with five sacks and tied for No. 2 on the team with 11 QB hits in 2020. Also appeared in both postseason contests, finishing with 1½ sacks (No. 2 on the team) and three QB hits (ited for No. 1 on the team).
 ³⁰ Earned first-team All-Big Ten recognition from the league's coaches as a sophomore and as a junior at the University of Michigan, also earning second-team honors from *The Associated Press* in both of those seasons.

2023 SEASON: Has played 34 defensive snaps in two games and recorded two tackles (both assists), a half sack, a OB hit and a pass defensed. According to Next Generation Stats (TruMedia) he ranks No. 3 on the team with seven pressures...At Chicago (Sept. 10): Played 12 defensive snaps in his first game back from a season-ending knee injury. Posted a pass defensed and four pressures came on third downs that were not converted...At Atlanta (Sept. 17): Saw action on 22 defensive snaps and finished with two tackles (both assists), a OB hit and after LB Preston Smith hit OB Desmond Ridder he recorded a half sack when he teamed with DL Kenny Clark to take Ridder down for a loss of 2 yards at the GB 15-yard line on third-and-11 late in the third quarter. Registered three pressures on 14 pass rush snaps according to Next Generation Stats (TruMedia).

REGULAR-SEASON COMPARISON: DEFENSIVE - NEW ORLEANS SAINTS

				1	FACKLES								Ν	AISC	
DATE	OPP	W/L	GP/GS	TOT	SOLO	ASST	SACK	YDS.	INT	TFL	PD	QBH	TD	FF	FR
9/12/21	GB @ NO	Ĺ	S	0	0	0	0.0	0.0	0	0	0	2	0	0	0
9/27/20	GB @ NO	W	S	1	0	1	0.0	0.0	0	0	0	0	0	0	0
TOTALS		1/1	2/2	1	0	1	0.0	0.0	0	0	0	2	0	0	0

RASH	RASHAN GARY'S NFL REGULAR-SEASON DEFENSIVE STATISTICS																									
							T	ACKL	ES			IN	TERC	EPT	101	IS						S	Т		MI	SC
YEAR	TEAM	GP	GS	TK	S	Α	TFL	YDS	SK	YDS	QBH	NO	YDS	LG	TD	PD	FF	FR	TD	YDS	TK	S A	FF	FR	S	Α
2019	Packers	16	0	30	14	16	3	16	2.0	13.0	7	0	0	0	0	0	0	1	0	0	0	00	0	0	0	0
2020	Packers	15	4	35	19	16	5	27	5.0	31.0	11	0	0	0	0	1	0	1	0	1	0	00	0	0	0	0
2021	Packers	16	16	47	27	20	8	52	9.5	71.0	28	0	0	0	0	0	2	1	0	0	0	00	0	0	0	0
2022	Packers	9	9	32	21	11	7	41	6.0	45.0	12	0	0	0	0	1	1	1	0	0	0	00	0	0	0	0
2023	Packers	2	0	2	0	2	0	0	0.5	1.0	1	0	0	0	0	1	0	0	0	0	0	00	0	0	0	0
NFL TO	DTALS	58	29	146	81	65	23	136	23.0	161.0	59	0	0	0	0	3	3	4	0	1	0	0 0	0	0	0	0

RASHAN GARY'S NFL POSTSEASON DEFENSIVE STATISTICS

						1	FACKI	.ES			IN	ITERC	EPT	101	IS							ST	ī		MI	SC
YEAR	TEAM	GP	GS	ΤK	SI	TFL	YDS	SK	YDS	QBH	NO	YDS	LG	TD	PD	FF	FR	TD	YDS	TK	S	Α	FF	FR	S	Α
2019	Packers	2	0	2	0	2 0	0	0.0	0.0	0	0	0	0	0	0	0	0	0	0	0	0	0	0	0	0	0
2020	Packers	2	0	5	3 2	2 1	4	1.5	8.5	3	0	0	0	0	0	0	0	0	0	0	0	0	0	0	0	0
2021	Packers	1	1	4	4 () 3	10	2.0	10.0	3	0	0	0	0	0	0	0	0	0	0	0	0	0	0	0	0
NFL T	OTALS	5	1	11	7	4	14	3.5	18.5	6	0	0	0	0	0	0	0	0	0	0	0	0	0	0	0	0

SINGLE-GAME HIGHS: DEFENSIVE

Total Tackles	7 vs. New England Patriots, Oct 02, 2022 7 at Minnesota Vikings, Sep 11, 2022 1 more at 7.	Forced Fumbles	1 vs. New England Patriots, Oct 02, 2022 1 vs. Los Angeles Rams, Nov 28, 2021 1 more at 1.
Solo Tackles	4 vs. New York Jets, Oct 16, 2022 4 vs. New England Patriots, Oct 02, 2022 1 more at 4.	Fumble Recoveries	1 vs. New England Patriots, Oct 02, 2022 1 vs. Chicago Bears, Dec 12, 2021 2 more at 1.
Sacks	2.0 vs. New England Patriots, Oct 02, 2022 2.0 vs. Cleveland Browns, Dec 25, 2021 1 more at 2.0.	Tackles For Loss	2 vs. New York Jets, Oct 16, 2022 2 vs. Chicago Bears, Sep 18, 2022 2 more at 2.
Passes Defensed	1 at Indianapolis Colts, Nov 22, 2020	Longest Opp Fumble Return	1 at Chicago Bears, Jan 03, 2021

DATE OPPONENT	P/S	TK S	А	SK	YDS	INT	PD	FF	FR
09/10 at Bears	Р	00	0	0.0	0.0	0	1	0	0
09/17 at Falcons	Р	20	2	0.5	1.0	0	0	0	0
2023 TOTALS	2-0	20	2	0.5	1.0	0	1	0	0



- 33
- Signed by Green Bay as an undrafted free agent on May 5, 2023. Spent one season at Mississippi (2022), two at Mississippi State (2020-21) and two at Copiah-Lincoln Community College » (2018-19)
- Played in 34 games with 21 starts during his three seasons in the Southeastern Conference, posting 131 receptions for 1,720 yards (13.1 avg.) and 13 TDs. Appeared in all 13 games with 12 starts for the Rebels in 2022, earning third-team All-Southeastern Conference honors from Pro Football Focus after posting a team-high 60 receptions for a team-leading 971 yards (16.2 avg.) and five TDs. » »

2023 SEASON: Has appeared in both games, seeing time on offense and special teams...At Chicago (Sept. 10): Started and played 29 snaps as he became the first undrafted rookie to start at WR for the Packers in Week 1 since the 1970 AFL-NFL merger. Also appeared on four plays on special teams...At Atlanta (Sept. 17): Played on 10 snaps on offense and seven on special teams.

MALIK HEATH'S NEL DI	EGULAR-SEASON RUSHING/I	PECEIVING STATISTICS
	LOOLAN-SLASON NOSTING/	LOLIVING STATISTICS

					REC	EIVING				RUS	SHING		
DATE	TEAM	GP	GS	NO.	YDS.	AVG.	LG	TD	NO.	YDS.	AVG.	LG	TD
2023	Packers	2	1	0	0	0.0	0	0	0	0	0.0	0	0
NFL TO	DTALS	2	1	0	0	0.0	0	0	0	0	0.0	0	0

MALIK HEATH'S NFL REGULAR-SEASON RETURN STATISTICS

			KICKOFF	RETURNS					PUNT RETU	JRNS		
DATE	TEAM	RET.	YDS.	AVG.	LG	TD	NO.	FC	YDS.	AVG.	LG	TD
2023	Packers	0	0	0.0	0	0	0	0	0	0.0	0	0
NFL T	OTALS	0	0	0.0	0	0	0	0	0	0.0	0	0

				REC	EIVING				RUS	SHING		
DATE	OPPONENT	P/S	NO.	YDS.	AVG.	LG	TD	NO.	YDS.	AVG.	LG	TD
09/10	at Bears	S	0	0	0.0	0	0	0	0	0.0	0	0
09/17	at Falcons	Р	0	0	0.0	0	0	0	0	0.0	0	0
2023 TOT	ALS	2-1	0	0	0.0	0	0	0	0	0.0	0	0



Ht: 6-5 | Wt: 248 | Born: January 15, 1996 | NFL Games Played/Started: 57/7 | Acquired: W-22 (LAR)

AT A GLANC

- » Appeared in 10 games with five starts for the Los Angeles Rams last season before playing in six games for the Packers and
- Set single-season career highs in tackles (33), solo tackles (18), tackles for a loss (four), sacks (3½) and B hits (seven).
 Prior to joining Green Bay, played for the Derver Broncos (2019) and the Rams (2020-22), recording 92 tackles (56 solo), seven sacks, three passes defensed and three forced fumbles.
- Played in six postseason contests (2020-21) with the Rams, including two NFC title games and a Super Bowl (LVI), and posted eight tackles (five solo) and two QB hits.
- Started 37 games at Oregon and was tied for No. 1 in the country with eight forced fumbles from 2017-18. As a senior in 2018, was the only player in the country to register at least five sacks, five forced fumbles and an interception on » the season

2023 SEASON: Has played in both games, recording five tackles (three solo) on defense... At Chicago (Sept. 10): Appeared on 25 plays on defense and five on special teams while recording two tackles (both assisted) on defense... At Atlanta (Sept. 17): Played 26 snaps on defense and four snaps on special teams, recording three tackles (all solo) on defense.

REGULAR-SEASON COMPARISON: DEFENSIVE - NEW ORLEANS SAINTS

				TACKLES								N	AISC	
DATE OPP	W/L	GP/GS	TOT	SOLO	ASST	SACK	YDS.	INT	TFL	PD	QBH	TD	FF	FR
11/20/22 LA @ NO	Ĺ	Р	1	1	0	0.0	0.0	0	0	0	0	0	0	0
TOTALS	0/1	1/0	1	1	0	0.0	0.0	0	0	0	0	0	0	0

JUSTIN HOLLINS' NFL REGULAR-SEASON DEFENSIVE STATISTICS

							TA	CKLE	S			IN	TERC	EPT		IS						_	ST			MIS	SC
YEAR	TEAM	GP	GS	TK	S	A	TFL	YDS	SK	YDS	QBH	NO	YDS	LG	TD	PD	FF	FR	TD	YDS	TK	S	Α	FF	FR	S	Α
2019	Broncos	15	0	21	12	9	1	7	1.0	7.0	2	0	0	0	0	2	0	0	0	0	0	0	0	0	0	0	0
2020	Rams	16	0	25	16	9	3	15	3.0	37.0	5	0	0	0	0	1	1	0	0	0	3	2	1	0	0	0	0
2021	Rams	8	2	22	14	8	1	15	2.0	19.0	1	0	0	0	0	0	1	0	0	0	0	0	0	0	0	0	0
2022	Rams	10	5	24	14	10	1	4	1.0	11.0	3	0	0	0	0	0	1	1	0	0	2	1	1	0	0	0	0
2022	Packers	6	0	9	4	5	3	14	2.5	15.5	4	0	0	0	0	0	0	0	0	0	0	0	0	0	0	0	0
2022	TOTAL	16	5	33	18	15	4	18	3.5	26.5	7	0	0	0	0	0	1	1	0	0	2	1	1	0	0	0	0
2023	Packers	2	0	5	3	2	0	0	0.0	0.0	0	0	0	0	0	0	0	0	0	0	0	0	0	0	0	0	0
NFL TO	OTALS	57	7	106	63	43	9	55	9.5	89.5	15	0	0	0	0	3	3	1	0	0	5	3	2	0	0	0	0

JUSTIN HOLLINS' NFL POSTSEASON DEFENSIVE STATISTICS

							TACKI	E6			IN	TED	FPT		10							\$1			MI	22
YEAR	TEAM	GP	20	ТК	0		VNS	SK	YDS	OBH	NO		_		<u> </u>	EE	FR	TD	VDS	ТК	0	<u> </u>		FR	S	
							103		100	QDII		-									-				0	
2020	Rams	2	0	6	4	2 0		0.0			-							0			0					
2021	Rams	4	0	2	1	1 0		0.0			-							0			-		0			
NFL TO	DTALS	6	0	8	5	3 0	0	0.0	0.0	2	0	0	0	0	0	0	0	0	0	0	0	0	0	0	0	0

SINGLE-GAME HIGHS: DEFENSIVE

Total Tackles	8 vs. Chicago Bears, Sep 12, 2021 6 vs. Jacksonville Jaguars, Sep 29, 2019
Solo Tackles	6 vs. Chicago Bears, Sep 12, 2021 4 vs. Atlanta Falcons, Sep 18, 2022 1 more at 4.
Sacks	2.0 vs. Chicago Bears, Sep 12, 2021 1.0 vs. Minnesota Vikings, Jan 01, 2023 6 more at 1.0.
Passes Defensed	1 at Seattle Seahawks, Dec 27, 2020 1 vs. Oakland Raiders, Dec 29, 2019 1 more at 1.

2023 GXG REGULAR SEASON (PACKERS)

DATE OPPONENT	P/S	TK	S	А	SK	YDS	INT	PD	FF	FR
09/10 at Bears	Р	2	0	2	0.0	0.0	0	0	0	0
09/17 at Falcons	Р	3	3	0	0.0	0.0	0	0	0	0
2023 TOTALS	2-0	5	3	2	0.0	0.0	0	0	0	0

Forced Fumbles

Tackles For Loss

Special Teams Tackles

1 at Arizona Cardinals, Dec 06, 2020 2 at Philadelphia Eagles, Nov 27, 2022 1 vs. Minnesota Vikings, Jan 01, 2023 ...6 more at 1. 2 vs. New England Patriots, Dec 10, 2020

1 vs. Chicago Bears, Sep 12, 2021

1 vs. San Francisco 49ers, Nov 29, 2020



Ht: 6-5 | Wt: 311 | Born: December 26, 1995 | NFL Games Played/Started: 57/55 | Acquired: D2-19

AT A GLANC

- » Appeared in 55 games with 53 starts in his first four seasons and started games at four different positions on the line (36 at LG, eight at LT, six at RT, three at C).

- ^b Started all 15 games he appeared in last season (10 at LG and five at RT), earning Pro Bowl recognition for the second time in the last three seasons (replacement for Eagles G Landon Dickerson).
 ^b Was selected to his first career Pro Bowl in 2020, becoming just the third offensive lineman in team history to be named to the Pro Bowl within his first two seasons in the NFL (Deral Teteak, 1952; Charley Brock, 1940).
 ^b Started games at three different positions in 2020 (12 at LG, three at C, one at RT), becoming the first Green Bay offensive lineman to start a game at guard, center and tackle in the same season since the 1970 AFL-NFL merger.
 ^b Was part of a line that allowed one sack or zero sacks in a league-best 13 games in 2020, tied for the most in a season in team history (2044).
- history (2004). Was named to the PFWA All-Rookie team in 2019, only the second Packers guard to be selected since 1974 (Daryn Colledge,
- 2006), after appearing in all 16 games with 14 starts at LG.
- » Selected by the Packers in the second round (No. 44 overall) of the 2019 NFL Draft out of Mississippi State, where he opened games at four different spots on the line (26 at C, five at LT, two at LG, one at RT).

2023 SEASON: Has started both games at LG...At Chicago (Sept. 10): Started at LG and played 55 of 60 snaps, coming out of the game for the final series with the Packers leading, 38-20. Part of a line that allowed just one sack of OB Jordan Love on the afternoon as he posted a 123.2 passer rating (15 of 27, 245 yards, three TDs, no INTs)...At Atlanta (Sept. 17): Started at LG and played 18 snaps, but sustained a knee injury in the second quarter and did not return.

ELGTON JENKINS' NFL REGULAR-SEASON STATISTICS

DATE	TEAM	GP	GS
2019	Packers	16	14
2020	Packers	16	16
2021	Packers	8	
2022	Packers	15	15
2023	Packers	2	2
NFL TO	TALS	57	55

ELGT	ON JENKI	NS' NFL F	POSTS	EASON STATISTICS
DATE	TEAM	GP	GS	
2019	Packers	2	2	
2020	Packers	2	2	
NFL T	OTALS	4	4	

DATE	OPPONENT	P/S
09/10	at Bears	S
09/17	at Falcons	S
2023 T	OTALS	2-2



- » Played in 62 games, the second most in school history (Jake Hummel, 63, 2017-21), and set Iowa State and Big 12 records with 54 career starts 33
- Finished his collegiate career starting the final 53 games.
- » Spent his first four seasons at cornerback before switching to safety for his final season. >>
- Earned second-team All-Big 12 honors from the league's coaches in 2022 after earning honorable mention accolades from 2019-2021. Also earned first-team All-Big 12 honors from Phil Steele's College Football and honorable mention All-Big 12 from the Pro Football Network in 2022.
- In five seasons, posted 243 tackles (164 solo), 14 tackles for a loss, three sacks, 28 passes defensed, two interceptions and five forced fumbles. »
- » Was a three-year starter and twice earned all-state honors at St. Petersburg (Fla.) High School.

2023 SEASON: Has been inactive (knee) for both games...At Chicago (Sept. 10): Inactive (knee)...At Atlanta (Sept. 17): Inactive (knee).

2023 GXG REGU	LAR SEA	SON ((PACI	KER	S)			
DATE OPPONENT	P/S	TK S	A SK	YDS	INT	PD	FF	FR
09/10 at Bears			ON IN	IACTI	VE LI	IST		
09/17 at Falcons			ON IN	IACTI	VE LI	IST		
2023 TOTALS		0 0	0 0.0	0.0	0	0	0	0



Ht: 5-9 | Wt: 208 | Born: December 2, 1994 | NFL Games Played/Started: 87/75 | Acquired: D5b-17

AT A GLA

- Is one of only three players in NFL history to post 5,000-plus rushing yards and 60-plus scrimmage TDs and average 5.0-plus yards per carry in their first six seasons (2017-22), joining RB Jim Brown (1957-62) and RB Adrian Peterson (2007-12).
 Among RBs with 850-plus career carries, ranks No. 4 in league history with an average of 5.10 yards per carry.
 Is one of only six players in NFL history to post 5,000-plus rushing yards (5,284), 40-plus rushing TDs (43), 200-plus receptions (242) and 15-plus receiving TDs (17) in his first six seasons in the league (Marcus Allen, Roger Craig, Chuck Foreman, Alvin Kamara, Thurman Thomas).
- Is one of only three players in the NFL (Nick Chubb, Josh Jacobs) to post 1,150-plus yards from scrimmage and seven-plus scrimmage TDs each of the last four seasons (2019-22).
 Ranks No. 3 in franchise history in both rushing yards (5,325) and 100-yard rushing games (17) and No. 4 in rushing TDs
- (44)
- Ranked No. 4 in the league with 1,104 rushing yards and nine TDs on 201 carries (5.49 avg.) in 2020, setting a single-season franchise mark for vards per carry (min. 200 att.) as he surpassed FB Jim Taylor's mark of 5.42 yards per carry in 1962 (272-1,474)
- Was tied for the NFL lead in rushing TDs (16) in 2019, the second most in team history behind only Taylor (19 in 1962), and was tied for the leadue lead with 19 total TDs, which tied for the second most in franchise annals behind only RB Ahman Green » (20 in 2003).

2023 SEASON: Has started the one game he appeared in and has posted 41 rushing yards and a TD on nine carries (4.6 avg.) along with two receptions for 86 yards (43.0 avg.) and a TD...**At Chicago (Sept. 10)**: Rushed for 41 yards and a TD on nine carries (4.6 avg.) along and added a pair of receptions for 86 yards (43.0 avg.) and a TD. the marked the third straight season he posted a rushing TD and a receiving TD in a game against Chicago as he became only the second player in NFL history (Eagles RB Timmy Brown, 1962-64, vs. Washington) to do so against a single opponent in three straight seasons. His 86 receiving yards were his second most in a game, with his 51-yard catch early in the third quarter down to the Chicago 7 on a screen marking the second-longest receiving is careful to the next series, caught a pass over the middle on fourth down from OB Jordan Love and took it 35 yards for the socre. Left the agent (hore the TD), head to the second is careful to the second in the sective. the game (hamstring) after the TD grab and did not return...At Atlanta (Sept. 17): Inactive (hamstring).

REGULAR-SEASON COMPARISON: RECEIVING/RUSHING - NEW ORLEANS SAINTS

					RU	SHING					REC	EIVING			
DATE	OPP	W/L	GP/GS	NO.	YDS.	AVG.	LG	TD	NO.	YDS.	AVG.	LG	TD	TGTS	YAC
9/12/21	GB @ NO	Ĺ	S	5	9	1.8	3	0	2	13	6.5	7	0	2	14
9/27/20	GB @ NO	W	S	16	69	4.3	19	1	2	17	8.5	12	0	4	22
10/22/17	GB vs. NO	L	S	17	131	7.7	46t	1	3	7	2.3	4	0	5	13
TOTALS		1/2	3/3	38	209	5.5	46t	2	7	37	5.3	12	0	11	49

AARC	ON JONES'	NFL REG	ULAR	-SEASON	RUSHIN	IG/RECE	IVING	STATI	STICS				
					RUS	HING				REC	EIVING		
DATE	TEAM	GP	GS	NO.	YDS.	AVG.	LG	TD	NO.	YDS.	AVG.	LG	TD
2017	Packers	12	4	81	448	5.5	46t	4	9	22	2.4	9	0
2018	Packers	12	8	133	728	5.5	67	8	26	206	7.9	24t	1
2019	Packers	16	16	236	1,084	4.6	56t	16	49	474	9.7	67t	3
2020	Packers	14	14	201	1,104	5.5	77t	9	47	355	7.6	30	2
2021	Packers	15	15	171	799	4.7	57	4	52	391	7.5	26	6
2022	Packers	17	17	213	1,121	5.3	36	2	59	395	6.7	30	5
2023	Packers	1	1	9	41	4.6	9	1	2	86	43.0	51	1
NFL T	DTALS	87	75	1,044	5,325	5.1	77t	44	244	1,929	7.9	67t	18

ARON JONES' NFL POSTSEASON RUSHING/RECEIVING STATISTIC

					RUS	SHING				REC	EIVING		
DATE	TEAM	GP	GS	NO.	YDS.	AVG.	LG	NO.	YDS.	AVG.	LG	TD	
2019	Packers	2	2	33	118	3.6	23	3	6	31	5.2	9t	1
2020	Packers	2	2	20	126	6.3	60	1	5	21	4.2	14	0
2021	Packers	1	1	12	41	3.4	14	0	9	129	14.3	75	0
NFL TO	DTALS	5	5	65	285	4.4	60	4	20	181	9.1	75	1

SINGLE-GAME HIGHS: RUSHING/RECEIVING

Rush Attempts	25 at Detroit Lions, Dec 29, 2019 24 vs. Dallas Cowbovs. Nov 13, 2022	Receiving Average	22.7 at Kansas City Chiefs, Oct 27, 2019 18.7 at Philadelphia Eagles, Nov 27, 2022
Rushing Yards	168 vs. Detroit Lions, Sep 20, 2020 154 at Minnesota Vikings, Dec 23, 2019	Longest Receptions	67t at Kansas City Chiefs, Oct 27, 2019 51 at Chicago Bears, Sep 10, 2023
Longest Runs	77t vs. Philadelphia Eagles, Dec 06, 2020	Receiving TDs	3 vs. Detroit Lions, Sep 20, 2021
Rushing TDs	75t vs. Detroit Lions, Sep 20, 2020 4 at Dallas Cowboys, Oct 06, 2019		2 at Washington Commanders, Oct 23, 2022 1 more at 2.
Receptions	3 vs. Carolina Panthers, Nov 10, 2019 9 at Washington Commanders, Oct 23, 2022	All-Purpose Yards	236 vs. Detroit Lions, Sep 20, 2020 226 at Kansas City Chiefs, Oct 27, 2019
	7 at Arizona Cardinals, Oct 28, 2021 2 more at 7.	Most TDs	4 vs. Detroit Lions, Sep 20, 2021 4 at Dallas Cowboys, Oct 06, 2019
Receiving Yards	159 at Kansas City Chiefs, Oct 27, 2019 86 at Chicago Bears, Sep 10, 2023		4 at Danas COWDOYS, Oct 00, 2013

				RU	SHING			RECEIVING							
DATE	OPPONENT	P/S	NO.	YDS.	AVG.	LG	TD	NO.	YDS.	AVG.	LG	TD			
09/10	at Bears	S	9	41	4.6	9	1	2	86	43.0	51	1			
09/17	at Falcons					01	INACTI	VE LIST							
2023 TOT	ALS	1-1	9	41	4.6	9	1	2	86	43.0	51	1			



- » Was inactive (healthy scratch) for six games as a rookie in 2022 (Weeks 2-3, 15-18). Was signed to the Packers' active roster from the practice squad on Sept. 13.
- ^a Entered the league with Green Bay as an undrafted free agent on May 6, 2022.
 ^a Appeared in 41 games for the Hoosiers and started the final 30 contests, making 24 starts at right tackle and six at left tackle.
 ^a Started all 12 games at RT as a senior in 2021.

2023 SEASON: Has been inactive (healthy scratch) for both games...At Chicago (Sept. 10): Inactive (healthy scratch)...At Atlanta (Sept. 17): Inactive (healthy scratch).

DATE	OPPONENT	P/S	
09/10	at Bears		ON INACTIVE LIST
09/17	at Falcons		ON INACTIVE LIST
2023 TO	TALS	0-0	



- » Earned numerous All-America honors (third-team recognition in 2022; first- and second-team honors in 2021) and was a firstteam All-Missouri Valley Football Conference (MVFC) selection in each of his last two seasons
- Played in 32 games with 21 starts for South Dakota State, recording 99 receptions for 1,218 yards (12.3 avg.) and nine >> touchdowns in his four seasons (2019-22)
- » Ranked in the top 10 among FCS tight ends in receptions (92, No. 4), receiving yards (1,128, No. 5) and receiving TDs (nine, t-No. 7) in 2021-22 (Stats Pass).
- » Part of teams that brought the Jackrabbits to the first two FCS national championship games (2021-22) in school history,
- Part of teams that brought first title in 2022.
 Lettered for four years in football, basketball and track at Timber Lake (S.D.) High School. Primarily played running back, middle linebacker and punter while seeing limited action at quarterback.

2023 SEASON: Has appeared in both games, seeing time on offense and special teams...At Chicago (Sept. 10): Appeared on 13 plays on offense and four on special teams in his NFL debut... At Atlanta (Sept. 17): Played on two snaps on offense and seven on special teams

TUCKER KRAFT'S NFL REGULAR-SEASON RUSHING/RECEIVING STATISTICS

					REC	EIVING				RUS	SHING		
DATE	TEAM	GP	GS	NO.	YDS.	AVG.	LG	TD	NO.	YDS.	AVG.	LG	TD
2023	Packers	2	0	0	0	0.0	0	0	0	0	0.0	0	0
NFL TO	DTALS	2	0	0	0	0.0	0	0	0	0	0.0	0	0

TUCKER KRAFT'S NFL REGULAR-SEASON RETURN STATISTICS

			KICKOFF	RETURNS					PUNT RETU	JRNS		
DATE	TEAM	RET.	YDS.	AVG.	LG	TD	NO.	FC	YDS.	AVG.	LG	TD
2023	Packers	0	0	0.0	0	0	0	0	0	0.0	0	0
NFL T	OTALS	0	0	0.0	0	0	0	0	0	0.0	0	0

		RUSHING										
DATE	OPPONENT	P/S	NO.	YDS.	AVG.	LG	TD	NO.	YDS.	AVG.	LG	TD
09/10	at Bears	Р	0	0	0.0	0	0	0	0	0.0	0	0
09/17	at Falcons	Р	0	0	0.0	0	0	0	0	0.0	0	0
2023 TOT	ALS	2-0	0	0	0.0	0	0	0	0	0.0	0	0





Ht: 5-10 | Wt: 195 | Born: August 8, 1994 | NFL Games Played/Started: 61/1 | Acquired: FA-22

AT A GLANCI

- Name is pronounced DAL-in LEV-it.
- In five NL seasons (2018-22), has played in 59 games with one start and has registered 32 tackles (16 solo), four passes defensed and a fumble recovery along with 37 tackles and a fumble recovery on special teams. Also has appeared in one postseason contest

- postseason contest.
 Joined the Packers in 2022 and set career highs in games played (17) and special teams tackles (13, tied for the team lead).
 Posted 25 tackles on special teams in 2021-22, good for No. 5 in the NFL over that span.
 Prior to joining Green Bay, played four seasons for the Oakland/Las Vegas Raiders (2018-21) after originally signing with them as an undrafted rooking free agent in May 2018.
 In 2021, appeared in 16 games for the Raiders with one start, finishing with a career-high 23 tackles (12 solo) on defense, two passes defensed and a fumble recovery. Added a team-high 12 tackles and a fumble recovery on special teams.
 Played true years at Utah State after two years as Brigham Young, finishing with 211 tackles (121 solo), seven INTs, six tackles for a loss, 1½ sacks and eight passes defensed in 45 collegiate games.

2023 SEASON: Has played in both games, primarily seeing action on special teams and recording a solo tackle on defense...Leads the team in special teams snaps (44)...At Chicago (Sept. 10): Played a team-high 22 snaps on special teams while recording a solo tackle on five defensive snaps...At Atlanta (Sept. 17): Played a team-high 22 special teams snaps.

DALL	IN LEAVI	TT'S NFL R	REGU	JL/	۹R-	SE	ASC	DN D	EFI	INSI	VE S	STA	TIST	ПС	S												
							TA	CKLE	S			IN	TERC	EPT		S							ST			MI	SC
YEAR	TEAM	GP	GS	TK	S	A	TFL	YDS	SK	YDS	QBH	NO	YDS	LG	TD	PD	FF	FR	TD	YDS	ΤK	S	A	FF	FR	S	A
2018	Raiders	2	0	0	0	0	0	0	0.0	0.0	0	0	0	0	0	0	0	0	0	0	1	0	1	0	0	0	0
2019	Raiders	15	0	2	2	0	0	0	0.0	0.0	0	0	0	0	0	0	0	0	0	0	8	4	4	0	0	0	0
2020	Raiders	9	0	7	2	5	0	0	0.0	0.0	0	0	0	0	0	2	0	0	0	0	3	2	1	0	0	0	0
2021	Raiders	16	1	23	12	11	0	0	0.0	0.0	0	0	0	0	0	2	0	1	0	30	12	5	7	0	1	0	0
2022	Packers	17	0	0	0	0	0	0	0.0	0.0	0	0	0	0	0	0	0	0	0	0	13	7	6	0	0	0	0
2023	Packers	2	0	1	1	0	0	0	0.0	0.0	0	0	0	0	0	0	0	0	0	0	0	0	0	0	0	0	0
NFL TO	DTALS	61	1	33	17	16	0	0	0.0	0.0	0	0	0	0	0	4	0	1	0	30	37	18	19	0	1	0	0

DALLIN LEAVITT'S NFL POSTSEASON DEFENSIVE STATISTICS

						_	Т	ACKL	.ES			IN	ITERC	EPT	101	S							ST	1		MI	SC
YEAR	TEAM	GP	GS	ТΚ	S	A	TFL	YDS	SK	YDS	QBH	NO	YDS														
2021	Raiders	1	0	2	1	1	0	0	0.0	0.0	0	0	0	0	0	0	0	0	0	0	0	0	0	0	0	0	0
NFL TO	DTALS	1	0	2	1	1	0	0	0.0	0.0	0	0	0	0	0	0	0	0	0	0	0	0	0	0	0	0	0

SINGLE-GAME HIGHS: DEFENSIVE

Total Tackles	5 vs. Kansas City Chiefs, Nov 14, 2021
	5 vs. Philadelphia Eagles, Oct 24, 2021
Solo Tackles	5 vs. Kansas City Chiefs, Nov 14, 2021
	3 vs. Philadelphia Eagles, Oct 24, 2021
Passes Defensed	1 at Cleveland Browns, Dec 20, 2021
	1 at Pittsburgh Steelers, Sep 19, 2021
	2 more at 1.
Fumble Recoveries	1 vs. Cincinnati Bengals, Nov 21, 2021

Special Teams Tackles

Longest Opp Fumble Return

3 vs. Chicago Bears, Sep 18, 2022 3 at Denver Broncos, Oct 17, 2021 Special Teams Fumble Recoveries 1 at New York Giants, Nov 07, 2021 30 vs. Cincinnati Bengals, Nov 21, 2021

				.			-,			
DATE OPPONENT	P/S	TK	S	А	SK	YDS	INT	PD	FF	FR
09/10 at Bears	Р	1	1	0	0.0	0.0	0	0	0	0
09/17 at Falcons	Р	0	0	0	0.0	0.0	0	0	0	0
2023 TOTALS	2-0	1	1	0	0.0	0.0	0	0	0	0



Ht: 6-4 | Wt: 219 | Born: November 2, 1998 | NFL Games Played/Started: 12/3 | Acquired: D1-20

AT A GLANC

- 33 Appeared in four games last season and completed 14 of 21 passes (66.7 pct.) for 195 yards and a TD with no INTs for a 112.2 rating
- 33 Played in six games with one start in 2021, completing 36 of 62 passes (58.1 pct.) for 411 yards with two TDs and three INTs (68.7 rating).
- Was inactive (third QB) for all 16 games and both postseason contests as a rookie in 2020
- » Became just the fifth Utah State player in school history to be selected in the first round of the NFL draft, joining Bill Munson
- Became just the fifth Utah State player in school history to be selected in the first round of the WFL grant, joining bill Multison (L.A. Rams, 1964, No. 7 overall) as the only OBs in school history to be picked in the first round. Finished his career at Utah State ranked No. 2 in school history in passing yards (8,600), completions (689) and attempts (1,125), tied for No. 2 in TD passes (60), and No. 3 in completion percentage (61.2) despite playing just three seasons. Earned honorable mention All-Mountain West recognition as a junior in 2019 after setting a single-season school record with 293 completions and posting 3,402 passing yards, the second most in a season in school history. As a sophomore in 2018, set Utah State single-season records for TD passes (32), passing yards (3,567) and 300-yard »
- passing games (seven)

2023 SEASON: Has started both games, connecting on 29 of 52 passes (55.8 pct.) for 396 yards and six TDs with no INTs for a 118.8 passer rating... Ranks No. 1 in the NFL in passer rating and tied for No. 1 in TD passes...Is the only OB in the league with four-plus TD passes and no INTs...Is tied for No. 1 in the league with five completions of 30-plus yards, including two TDs (tied for No. 1)...Also has rushed for 35 yards on five carries (7.0 avg)...**Al** Chicago (Sept. 10). Threw for 245 yards and three TDs with no INTs on 15-of-27 passing (55.6 pct.) for a 123.2 rating. On third/fourth down, connected on 8 of 10 passes for 153 yards and two TDs with no INTs on 15-of-27 passing (55.6 pct.) for a 123.2 rating. On third/fourth down, connected on 8 of 10 passes for 153 yards and two TDs with no INTs on 15-of-27, 2013. Posted four completions of 30-plus yards (51, 37, 35, 30), tied for the most in the league in Week 1 and the most by a Green Bay QB since Rodgers posted four at San Francisco on Nov. 5, 2020...**Al Allanta (Sept. 17)**: Completed 14 of 25 passes (56.0 pct.) or 151 yards and three TDs with no INTs in both of the first two games of the season (Bert Favre, 1996). Became just the fourth NFL in NFL in box of the sing first three TD passes and zero INTs in both of the first two games of the season (Bert Favre, 1996). Became just the fourth NFL in box of the first two games of the season (Bert Favre, 1996). Became just the fourth NFL is the one of the season (Bert Favre, 1996). Became just the fourth NFL in box of the first two games of the season (Bert Favre, 1996). Became just the fourth NFL is become the season (Bert Favre, 1996). Became just the fourth NFL is become the season (Bert Favre, 1996). Became just the fourth NFL is become the season (Bert Favre, 1996). Became just the fourth NFL is become the season (Bert Favre, 1996). Became just the fourth NFL is become the season (Bert Favre, 1996). Became just the fourth NFL is become the season (Bert Favre, 1996). Became just the fourth NFL is beven the s (2013) and Patrick Mahomes (2017-18). Connected on TD passes of 9 and 10 yards to rookie WR Jayden Reed and a 32-yarder to rookie WR Dontayvion Wicks. Rushed for 23 yards on two carries (11.5 avg.), highlighted by a career-long 24-yard run to the Atlanta 19 late in the first quarter.

JORDAN LOVE'S NFL REGULAR-SEASON PASSING/RUSHING STATISTICS

								PASS	ING							RUS	SHING		
DATE	TEAM	GP	GS	ATT.	CMP.	PCT.	YDS	AVG.	TD	INT.	LG	SK	LST	RATE	NO.	YDS.	AVG.	LG	TD
2021	Packers	6	1	62	36	58.1	411	6.6	2	3	62t	3	23	68.7	12	27	2.3	10	0
2022	Packers	4	0	21	14	66.7	195	9.3	1	0	63t	0	0	112.2	1	-1	-1.0	0	0
2023	Packers	2	2	52	29	55.8	396	7.6	6	0	51	2	19	118.8	5	35	7.0	24	0
TOTAL	S	12	3	135	79	58.5	1,002	7.4	9	3	63t	5	42	94.7	18	61	3.4	24	0

SINGLE-GAME HIGHS: QUARTERBACK

Pass Attempts	34 at Kansas City Chiefs, Nov 07, 2021	Completion Percentage	58.8 at Detroit Lions, Jan 09, 2022
	27 at Chicago Bears, Sep 10, 2023		56.0 at Atlanta Falcons, Sep 17, 2023
Pass Completions	19 at Kansas City Chiefs, Nov 07, 2021	Passer Rating	123.2 at Chicago Bears, Sep 10, 2023
	15 at Chicago Bears, Sep 10, 2023		113.5 at Atlanta Falcons, Sep 17, 2023
Yards Passing	245 at Chicago Bears, Sep 10, 2023	Rush Attempts	5 at Kansas City Chiefs, Nov 07, 2021
	190 at Kansas City Chiefs, Nov 07, 2021		3 at Chicago Bears, Sep 10, 2023
TD Passes	3 at Atlanta Falcons, Sep 17, 2023		1 more at 3.
	3 at Chicago Bears, Sep 10, 2023	Rushing Yards	23 at Atlanta Falcons, Sep 17, 2023
Long Passes	63t at Philadelphia Eagles, Nov 27, 2022		23 at Kansas City Chiefs, Nov 07, 2021
	62t at Detroit Lions, Jan 09, 2022	Longest Runs	24 at Atlanta Falcons, Sep 17, 2023
			10 vs. Minnesota Vikings, Jan 02, 2022

2023 GXG REGULAR SEASON (PACKERS)

						P	ASSING	3						RUSHI	NG	
DATE OPPONENT	P/S	ATT	CMP	YDS	PCT	Y/A	Y/C	TD	INT	LG	SK/YD	RATE	ATT	YDS	LG	TD
09/10 at Bears	S	27	15	245	55.6	9.1	16.3	3	0	51	1/8	123.2	3	12	9	0
09/17 at Falcons	S	25	14	151	56.0	6.0	10.8	3	0	32t	1/11	113.5	2	23	24	0
2023 TOTALS	2-2	52	29	396	55.8	7.6	13.7	6	0	51	2/19	118.8	5	35	24	0



- » Saw action in all 17 games in 2022 and made his first career start. Posted 30 tackles (19 solo) on defense and was tied for the team lead with a career-high 13 special teams tackles.
- Played in 13 games as a rookie and registered two tackles on special teams while also appearing in the postseason contest, where he recorded a special teams tackle.
- Earned second-team All-Atlantic Coast Conference honors in 2020 after ranking No. 5 in the nation and No. 2 in the ACC with a career-best 107 tackles (54 solo).
- » According to Stathead.com, was one of three players in the FBS to post at least 100 tackles (107), three sacks (three) and six tackles for a loss (61/2) in 2020.
- A two-way performer at linebacker and running back who played for his dad, head coach Stevenson McDuffie, at Bennett High School in Buffalo, N.Y. Was a three-time captain and finished with school records for single-season tackles (161), single-game tackles (29), career touchdowns (70) and career rushing yards (5,529).

2023 SEASON: Has played in both games, contributing primarily on special teams...At Chicago (Sept. 10): Appeared on 19 snaps on both defense and special teams, recording three tackles (two solo) on defense and one tackle on special teams...At Atlanta (Sept. 17): Played 19 special teams snaps and two defensive snaps.

ISAIAH MCDUFFIE'S NFL REGULAR-SEASON DEFENSIVE STATISTICS

							T/	CKLE	S			IN	TERC	EPT	101	S						_	ST			MI	SC
YEAR	TEAM	GP	GS	TK	S	A	TFL	YDS	SK	YDS	QBH	NO	YDS	LG	TD	PD	FF	FR	TD	YDS	TK	S	A	FF	FR	S	A
2021	Packers	13	0	0	0	0	0	0	0.0	0.0	0	0	0	0	0	0	0	0	0	0	2	0	2	0	0	0	0
2022	Packers	17	1	30	19	11	0	0	0.0	0.0	0	0	0	0	0	0	0	0	0	0	13	8	5	0	1	0	0
2023	Packers	2	0	3	2	1	0	0	0.0	0.0	0	0	0	0	0	0	0	0	0	0	1	1	0	0	0	0	0
NFL T	OTALS	32	1	33	21	12	0	0	0.0	0.0	0	0	0	0	0	0	0	0	0	0	16	9	7	0	1	0	0

ISAIAH MCDUFFIE'S NFL POSTSEASON DEFENSIVE STATISTICS

						1	FACKL	.ES			IN	ITERC	EPT	101	S							S 1	[MI	SC
YEAR	TEAM	GP	GS	TK	SA	TFL	YDS	SK	YDS	QBH	NO	YDS	LG	TD	PD	FF	FR	TD	YDS	TK	S	A	FF	FR	S	Α
2021	Packers	1	0	0	0 0	0 0	0	0.0	0.0	0	0	0	0	0	0	0	0	0	0	1	1	0	0	0	0	0
NFL T	OTALS	1	0	0	0 (0	0	0.0	0.0	0	0	0	0	0	0	0	0	0	0	1	1	0	0	0	0	0

SINGLE-GAME HIGHS: DEFENSIVE

Total Tackles	12 vs. Dallas Cowboys, Nov 13, 2022
	4 vs. Minnesota Vikings, Jan 01, 2023
	2 more at 4.
Solo Tackles	7 vs. Dallas Cowboys, Nov 13, 2022
	3 at Buffalo Bills, Oct 30, 2022

2023 GXG REGULAR SEASON (PACKERS)

DATE OPPONENT	P/S	TK S A SK YDS INT PD FF F	R
09/10 at Bears	Р	3 2 1 0.0 0.0 0 0 0	0
09/17 at Falcons	Р	0 0 0 0.0 0.0 0 0 0	0
2023 TOTALS	2-0	3210.00.0000	0

Special Teams Tackles

2 vs. Detroit Lions, Jan 08, 2023 2 vs. Los Angeles Rams, Nov 28, 2021



- » Played in 34 games with 15 starts over four seasons (2019-22) at Oregon State, recording 47 receptions for 633 yards (13.5 avg.) and two touchdowns.
- From 2021-22, ranked No. 2 among Pacific-12 tight ends and No. 8 among tight ends in the Power Five in yards per reception 33 (14.3) according to Stats Pass.
- Posted 80-plus receiving yards in each of the first two games in 2022 before a knee injury ended his season 33

- Posted 80-plus receiving yards in each of the first two games in 2022 before a knee injury ended his season.
 Set career highs in 2021 in games played (13), games started (nine), receptions (22) and receiving yards (304). Also blocked a punt and returned it 27 yards for a TD.
 Was the highest-drafted tight end out of Oregon State in school history and was the highest-drafted TE by Green Bay since Bubba Franks (first round, No. 14 overall) in 2000.
 Earned first-team all-league recognition at both tight end and defensive end and earned Team MVP honors at Bend (Ore.) High School. Also was a first-team all-league selection in lacrosse as a sophomore and junior and was a champion in giant slalom and super giant slalom alpine ski racing.

2023 SEASON: Has started both games and has posted five receptions for 75 yards (15.0 avg.)...At Chicago (Sept. 10): Started and played 45 snaps, becoming just the fourth rookie tight end to start for the Packers in Week 1 since the 1970 AFL-NFL merger (Josiah Deguara, 2020; Richard Rodgers, 2014; Jackie Harris, 1990). Posted three catches for 50 yards (16.7 avg.), highlighted by a 37-yard reception down to the Chicago 4 early in the fourth quarter. His 50 receiving yards were the most in team history by a tight end in his first NFL game. Also played 11 snaps on special teams...At Milanta (Sept. 17): Started and played 44 of 50 snaps, hauling in two passes for 25 yards (12.5 avg.). Also appeared on 11 plays on special teams..

LUKE MUSGRAVE'S NFL REGULAR-SEASON RUSHING/RECEIVING STATISTICS

					REC	EIVING				RUS	SHING		
DATE	TEAM	GP	GS	NO.	YDS.	AVG.	LG	TD	NO.	YDS.	AVG.	LG	TD
2023	Packers	2	2	5	75	15.0	37	0	0	0	0.0	0	0
NFL T	OTALS	2	2	5	75	15.0	37	0	0	0	0.0	0	0

LUKE MUSGRAVE'S NFL REGULAR-SEASON RETURN STATISTICS

			KICKOFF	RETURNS					PUNT RETU	IRNS		
DATE	TEAM	RET.	YDS.	AVG.	LG	TD	NO.	FC	YDS.	AVG.	LG	TD
2023	Packers	0	0	0.0	0	0	0	0	0	0.0	0	0
NFL TO	DTALS	0	0	0.0	0	0	0	0	0	0.0	0	0

SINGLE-GAME HIGHS: RECEIVING

Receptions	3 at Chicago Bears, Sep 10, 2023
	2 at Atlanta Falcons, Sep 17, 2023
Receiving Yards	50 at Chicago Bears, Sep 10, 2023
	25 at Atlanta Falcons, Sep 17, 2023
Receiving Average	16.7 at Chicago Bears, Sep 10, 2023

Longest Receptions All-Purpose Yards

37 at Chicago Bears, Sep 10, 2023 17 at Atlanta Falcons, Sep 17, 2023 50 at Chicago Bears, Sep 10, 2023 25 at Atlanta Falcons, Sep 17, 2023

					RUSHING							
DATE	OPPONENT	P/S	NO.	YDS.	AVG.	LG	TD	NO.	YDS.	AVG.	LG	TD
09/10	at Bears	S	3	50	16.7	37	0	0	0	0.0	0	0
09/17	at Falcons	S	2	25	12.5	17	0	0	0	0.0	0	0
2023 TOT	ALS	5	75	15.0	37	0	0	0	0.0	0	0	



Ht: 6-5 | Wt: 310 | Born: July 16, 1998 | NFL Games Played/Started: 25/25 | Acquired: D2-21

AT A GLANCE

- » Started all 17 games at center last season, one of only two offensive linemen (G Jon Runyan) to open every game for the Packers in 2022. Appeared on a team-high 1,047 offensive snaps.
- 33 Was part of a line that helped the Packers rank No. 7 in the NFL in sacks allowed (32) last season, including just 17 in Weeks 7-18, tied for the third fewest in the league over that span.
- » Started at C in all six games he appeared in as a rookie in 2021, missing 10 contests due to a knee injury and one due to a finger injury.
- 33 Joined Corey Linsley (2014) as the only rookies to start at center for the Packers in the season opener since the 1970 AFL-NFL merger.
- merger.
 Played in 31 games in three years (2018-20) at Ohio State and started his final 21 contests at center for the Buckeyes.
 Was a part of teams that only lost one game each season he played, won three Big Ten titles with an overall record of 23-1, appeared in back-to-back College Football Playoffs for the first time in school history (2019-20), finished in the top three in the final poll by The Associated Press all three years and won a Rose Bowl (2018) and a Sugar Bowl (2020).
 In 2020, was a team captain, was named second-team All-American by Sporting News and first-team All-Big Ten by the coaches, and was a Rimington Trophy finalist, an award given to the nation's best center.

2023 SEASON: Has started both games at C, part of a line that has allowed only two sacks on the season (No. 7 in the NFL)...At Chicago (Sept. 10): Started at C and played all 60 snaps. Part of a line that allowed just one sack of OB Jordan Love on the afternoon as he posted a 123.2 passer rating (15 of 27, 245 yards, three TDs, no INTs)...At Atlanta (Sept. 17): Started at C and played all 50 snaps, helping to protect Love as he was sacked just once on the afternoon and as he threw three TD passes for the second straight game

JOSH MYERS' NFL REGULAR-SEASON STATISTICS

DATE	TEAM	GP	GS
2021	Packers	6	6
2022	Packers	17	17
2023	Packers	2	2
NFL TO	DTALS	25	25

JOSH MYERS' NFL POSTSEASON STATISTICS

DATE	TEAM	GP	GS
2021	Packers	1	1
NFL TO	OTALS	1	1

DATE	OPPONENT	P/S			
09/10	at Bears	S			
09/17	at Falcons	S			
2023 TO	TALS	2-2			



Ht: 6-5 | Wt: 310 | Born: August 17, 1997 | NFL Games Played/Started: 36/22 | Acquired: D4-21

AT A GLANC

- 33
- 33
- Appeared in all 34 games with 22 starts in his first two seasons, starting 21 games at right guard and one at right tackle. Played in all 17 games with six starts last season, opening five contests at RG (Weeks 2-6) and one at RT (Week 1). Appeared in all 17 games with 16 starts at RG in 2021, the most starts by a rookie guard for the Packers since the 1970 AFL-» NFL merger.
- Started in the season opener at New Orleans in 2021, becoming just the third Green Bay rookie to start at RG in Week 1 since the 1970 AFL-NFL merger (William Whitticker, 2005; Tony Moll, 2006).
 Played in 43 games over four seasons at Mississippi, starting the final 22 games in his last two seasons.
 Started all 10 games at RT in 2020 and helped Mississippi reach the Outback Bowl, its first bowl appearance since the 2015
- season

2023 SEASON: Has appeared in both games, seeing time on offense and special teams...At Chicago (Sept. 10): Took over at LG for Eigton Jenkins for the final series (five snaps) with the Packers leading, 38-20. Also appeared on six plays on special teams...At Atlanta (Sept. 17): Took over at LG for Jenkins (knee) in the second quarter and played the final 32 offensive snaps. Helped protect QB Jordan Love as he was sacked just once on the afternoon and as he threw three TD passes for the second straight game.

ROYC	E NEWMA	AN'S NFL F	REGUL	LAR-SEASON STATISTICS
DATE	TEAM	GP	GS	
2021	Packers	17	16	
2022	Packers	17	6	
2023	Packers	2	0	
NFL TO	DTALS	36	22	

ROYCE NEWMAN'S NFL POSTSEASON STATISTICS

DATE T	EAM	GP	GS
2021 F	Packers	1	0
NFL TOT/	ALS	1	0

DATE OPPO	NENT P/S	
09/10 at Bea	ars P	
09/17 at Fal	cons P	
2023 TOTALS	2-0	



Ht: 6-7 | Wt: 314 | Born: January 2, 1996 | NFL Games Played/Started: 52/21 | Acquired: FA-19

AT A GLANC

- First name rhymes with Josh and last name is pronounced NV-man.
 Played in all 50 games from 2020-22 with 21 starts, opening 11 games at right tackle and 10 at left tackle.
 Appeared in all 17 contests last season with a career-high 13 starts, opening 11 games at RT and two at LT.
 Played in all 17 games with eight starts at LT in 2021 (Weeks 3-5, 12, 14-17), helping the Packers go 8-0 in the games he started as Green Bay averaged 395.3 yards per game and 31.9 points per game in those eight contests.
 Appeared in all 16 regular-season games and both playoff contests in 2020, seeing limited action on offense and special
- teams.
- »
- Was inactive for three games (Weeks 13-15) as a rookie in 2019 before being placed on injured reserve (elbow) on Dec. 21. Spent the first 11 games of the season on Green Bay's practice squad. Played in 45 games with 32 starts over four seasons at Virginia Tech, lining up as a starter at left tackle for two seasons (2016-17) before moving to right tackle for his senior season in 2018. »

2023 SEASON: Has appeared in both games, seeing time on offense and special teams...At Chicago (Sept. 10): Took over at RT for Zach Tom for the final series (five snaps) with the Packers leading, 38-20. Also appeared on seven plays on special teams...At Atlanta (Sept. 17): Appeared on 12 plays on offense, rotating in at LT on 11 plays for Rasheed Walker as well as one snap at RT for Tom. Also played 10 snaps on special teams.

YOSH	I NIJMAN'	S NFL RE	GULAI	R-SEASON STATISTICS		
DATE	TEAM	GP	GS			
2020	Packers	16	0			
2021	Packers	17	8			
2022	Packers	17	13			
2023	Packers	2	0			
NFL TO	OTALS	52	21			

YOSH NIJMAN'S NFL POSTSEASON STATISTICS										
DATE	TEAM	GP	GS							
2020	Packers	2	0							
2021	Packers	1	0							
NFL T	DTALS	3	0							

DATE	OPPONENT	P/S
09/10	at Bears	Р
09/17	at Falcons	Р
2023 TO	TALS	2-0



Ht: 5-10 | Wt: 200 | Born: June 22, 1997 | NFL Games Played/Started: 59/8 | Acquired: FA-22

AT A GLANC

- First name is pronounced KEY-shawn.
- In his first year with the Packers in 2022, earned first-team All-Pro honors at kick returner from The Associated Press, becoming the first Packer to earn a spot on the AP All-Pro team at KR since the position was added in 1976. 33
- Ranked No. 2 in the NFL with an average of 28.83 yards per kickoff return, the best single-season mark in franchise history among players with 30-plus kickoff returns.
- among players with 30-plus known returns. Finished the season with a league-leading 1,009 yards on kickoff returns, becoming just the third player in team history to lead the NFL in the category (AI Carmichael in 1956 and 1957, Dave Hampton in 1971). * Led the league last season in kickoff returns of 50-plus yards (five) and 30-plus yards (11), the most by a Packer in both categories dating back to 2000.
- Spent the first three years of his career (2019-21) with the Oakland/Las Vegas Raiders, appearing in 40 games with two starts. Played two years at the University of South Carolina after transferring from Arizona Western College (Yuma, Ariz.), where he » earned second-team All-America honors.

2023 SEASON: Has started both games, recording nine tackles (six solo) and a tackle for a loss on defense...On special teams, has 2023 SEASON: Has started both games, recording nine tackles (six solo) and a tackle for a loss on detense...on special teams, has returned four kickoffs for 110 yards (27.5-yard average) and recorded a solo tackle...Is tied for No. 1 in the NFL in kickoff return yards (110 yards) and ranks No. 2 in kickoff return average (27.5)...**At Chicago (Sept. 10)**: Started and played 57 defensive snaps while recording a career-high seven tackles (six solo) and a tackle for loss when he brought down WR Darnell Mooney for a loss of 4 yards to force a third-and-long that led to a Chicago punt. On special teams, returned two kickoffs for 55 yards (27.5-yard average) and made one tackle...**At Atlanta (Sept. 17**): Started and played 38 snaps on defense and 12 on special teams, recording two tackles (both assisted) on defense. His tackles came on back-to-back plays in the second quarter, the second for kinch he combined with LB De'Vondre Campbell to force a fourth-and-1 situation for Atlanta. Also returned two kickoffs for 55 yards (27.5 avg.) with a long of 30 varde vards.

REGULAR-SEASON COMPARISON: DEFENSIVE - NEW ORLEANS SAINTS

	TACKLES														
DATE	OPP	W/L	GP/GS	TOT	SOLO	ASST	SACK	YDS.	INT	TFL	PD	QBH	TD	FF	FR
9/21/20	LV vs. NO	Ŵ	Р	0	0	0	0.0	0.0	0	0	0	0	0	0	0
TOTALS		1/0	1/0	0	0	0	0.0	0.0	0	0	0	0	0	0	0

KEIS	EAN NIXC	DN'S NFL R	EGU	LA	R-9	SE/	ASO	N DI	EFE	NSI	/E S	TAT	rist	ICS	3												
							TA	CKLE	S			IN	TERC	EPI	FI 01	S							ST			MIS	SC
YEAR	TEAM	GP	GS	TK	S	A	TFL	YDS	SK	YDS	QBH	NO	YDS	LG	TD	PD	FF	FR	TD	YDS	ΤK	S	A	FF	FR	S	Α
2019	Raiders	14	0	3	3	0	0	0	0.0	0.0	0	0	0	0	0	1	0	0	0	0	9	9	0	0	0	0	0
2020	Raiders	15	1	9	6	3	0	0	0.0	0.0	1	0	0	0	0	0	0	0	0	0	5	3	2	0	0	0	0
2021	Raiders	11	1	8	6	2	0	0	0.0	0.0	1	0	0	0	0	0	0	0	0	0	4	1	3	0	0	0	0
2022	Packers	17	4	17	14	3	1	2	0.0	0.0	0	1	1	1	0	2	1	0	0	0	6	4	2	0	0	0	0
2023	Packers	2	2	9	6	3	1	4	0.0	0.0	0	0	0	0	0	0	0	0	0	0	1	1	0	0	0	0	0
NFL TO	DTALS	59	8	46	35	11	2	6	0.0	0.0	2	1	1	1	0	3	1	0	0	0	25	18	7	0	0	0	0

KEISEAN NIXON'S NFL POSTSEASON DEFENSIVE STATISTICS

					_		T	ACKL	.ES			IN	ITERC	EPT		IS							S 1	Г		MI	SC
YEAR	TEAM	G	P GS	TK	S	A	TFL	YDS	SK	YDS	QBH	NO	YDS	LG	TD	PD	FF	FR	TD	YDS	TK	S	Α	FF	FR	S	Α
2021	Raiders		1 C	0	0	0	0	0	0.0	0.0	0	0	0	0	0	0	0	0	0	0	2	0	2	0	0	0	0
NFL T	DTALS		1 0	0	0	0	0	0	0.0	0.0	0	0	0	0	0	0	0	0	0	0	2	0	2	0	0	0	0

KEISEAN NIXON'S NFL REGULAR-SEASON RETURN STATISTICS

			KICKOF	F RETURN	8				PUNT RET	URNS		
DATE	TEAM	RET.	YDS.	AVG.	LG	TD	NO.	FC	YDS.	AVG.	LG	TD
2019	Raiders	3	63	21.0	26	0	0	0	0	0.0	0	0
2020	Raiders	3	21	7.0	18	0	0	0	0	0.0	0	0
2021	Raiders	0	0	0.0	0	0	0	0	0	0.0	0	0
2022	Packers	35	1,009	28.8	105t	1	11	0	140	12.7	24	0
2023	Packers	4	110	27.5	30	0	0	0	0	0.0	0	0
NFL T	DTALS	45	1,203	26.7	105t	1	11	0	140	12.7	24	0

SINGLE-GAME HIGHS: DEFENSIVE

7 at Chicago Bears, Sep 10, 2023
6 at Tampa Bay Buccaneers, Sep 25, 2022
6 at Chicago Bears, Sep 10, 2023
5 at Tampa Bay Buccaneers, Sep 25, 2022
1 at Chicago Bears, Dec 04, 2022
1 at Detroit Lions, Nov 06, 2022
1 more at 1.

SINGLE-GAME HIGHS: SPECIAL TEAMS

Kickoff Returns	5 at Philadelphia Eagles, Nov 27, 2022 5 vs. Tennessee Titans, Nov 17, 2022 1 more at 5.
Kickoff Return Yards	172 at Philadelphia Eagles, Nov 27, 2022
	113 at Miami Dolphins, Dec 25, 2022
Longest Kickoff Return	105t vs. Minnesota Vikings, Jan 01, 2023
	93 at Miami Dolphins, Dec 25, 2022
Punt Return Yards	38 vs. Detroit Lions, Jan 08, 2023
	37 vs. Tennessee Titans, Nov 17, 2022
Longest Punt Return	24 vs. Tennessee Titans, Nov 17, 2022
	19 vs. Los Angeles Rams, Dec 19, 2022

Punt Returns	4 vs. Detroit Lions, Jan 08, 2023
	2 vs. Los Angeles Rams, Dec 19, 2022
	2 more at 2.
Punt Return Average	9.5 vs. Detroit Lions, Jan 08, 2023
Kickoff Return Average	34.4 at Philadelphia Eagles, Nov 27, 2022
	25.5 at Chicago Bears, Dec 04, 2022
Special Teams Tackles	3 at Los Angeles Chargers, Dec 22, 2019
	2 at Washington Commanders, Oct 23, 2022
	3 more at 2.

1 at Tampa Bay Buccaneers, Sep 25, 2022 1 at Chicago Bears, Sep 10, 2023 1 at Philadelphia Eagles, Nov 27, 2022

1 at Chicago Bears, Dec 04, 2022

2023 GXG REGULAR SEASON (PACKERS)

DATE OPPONENT	P/S	TK	S	A	SK	YDS	INT	PD	FF	FR
09/10 at Bears	S	7	6	1	0.0	0.0	0	0	0	0
09/17 at Falcons	S	2	0	2	0.0	0.0	0	0	0	0
2023 TOTALS	2-2	9	6	3	0.0	0.0	0	0	0	0

2023 GXG REGULAR SEASON (PACKERS)

		l	KICKOFF	RETUR	NS			P	UNT RE1	URNS				
DATE OPPONENT	P/S	RET	YDS	AVG	LG	TD	NO	FC	YDS	AVG	LG	TD	W/L	SCORE
09/10 at Bears	S	2	55	27.5	28	0	0	0	0	0.0	0	0	W	38-20
09/17 at Falcons	S	2	55	27.5	30	0	0	0	0	0.0	0	0	L	24-25
2023 TOTALS	2-2	4	110	27.5	30	0	0	0	0	0.0	0	0	1-1	

Forced Fumbles Tackles For Loss Interceptions



- » Last name is pronounced OR-zick.
 » Appeared in 50 regular-season games during his first three seasons in the league, handling snapping duties for all 34 contests for the Los Angeles Rams in 2021-22 and all 16 games for the Jacksonville Jaguars in 2019.
 » Helped Rams K Matt Gay connect on 60 of 64 field goals in 2021-22, a 93.8 percentage that ranked No. 2 in the NFL over that
- span.
- span.
 Handled snapping duties for the Rams for all four of their postseason contests in 2021 as the team captured a world title with a win over the Cincinnati Bengals in Super Bowl LVI.
 As a rookie with Jacksonville in 2019, helped K Josh Lambo set a single-season team record for field goals made (33) and P Logan Cooke lead the NFL with a franchise-record net punting average of 44.5 yards.
 Played in 46 games with eight starts during his five seasons at Azusa Pacific (2013-15, 2017-18), seeing time at tight end and logo scance.
- long snapper.

2023 SEASON: Has played in both games, handling snapping duties for all punts and placements...At Chicago (Sept. 10): Appeared on 11 special teams snaps in his Packers debut, handling snapping duties for all punts and placements...At Atlanta (Sept. 17): Appeared on eight special teams snaps, handling snapping duties for all punts and placements.

REGULAR-SEASON COMPARISON: RECEIVING - NEW ORLEANS SAINTS

DATE OPI	P W/L	GP/GS	REC	YDS.	AVG.	TD	LG	TGTS	YAC
10/13/19 JAX	vs.NO L	Р	0	0	0	0	0	0	0
TOTALS	0/1	1/0	0	0	0	0	0	0	0

MATT	ORZECH	'S NFL REGUI	LAR-SEASON STATISTICS	
DATE	TEAM	GP		
2019	Jaguars	16		
2021	Rams	17		
2022	Rams	17		
2023	Packers	2		
NFL TO	DTALS	52		

MATT	ORZEC	H'S NFL POSTSE	ASON STATISTICS		
DATE	TEAM	GP			
2021	Rams	4			
NFL T	OTALS	4			

DATE OPPONEN	Г			ĺ.		
09/10 at Bears	Р					
09/17 at Falcons	P					
2023 TOTALS	2					



- Was signed by the Packers as a free agent on May 12, 2023.
 Appeared in 31 games with 19 starts for the Houston Texans in 2019-22, recording 141 tackles (92 solo), a sack, an nterception, five passes defensed and a fumble recovery.
- » Started all 17 games for the Texans in 2022 and registered career highs with 125 tackles (84 solo), a sack, four passes defensed and a QB hit.
- Among defensive backs, ranked No. 2 in the NFL in tackles last season behind only Texans S Jalen Pitre (147).
 Played in seven contests with two starts for Houston in 2021, posting his first career INT when he picked off Chargers QB Justin Herbert in Week 16. »
- Entered the league with the Arizona Cardinals as an undrafted free agent in April 2018 and spent his entire rookie season with the Cardinals on injured reserve.
- Appeared in 43 games with 33 starts at Missouri Western (2014-17), finishing his career with 259 tackles (155 solo), 2½ sacks, seven INTs, 23 passes defensed, four forced fumbles and two fumble recoveries. »

2023 SEASON: Has played in both games, recording two tackles (both solo) on defense and a team-high three special teams tackles...At Chicago (Sept. 10): Appeared on 14 snaps on defense and 20 on special teams, recording two tackles (both solo) on defense and one on special teams in his Packers debut...At Atlanta (Sept. 17): Played 17 special teams snaps and led the team with two tackles

JONATHAN OWENS' NFL REGULAR-SEASON DEFENSIVE STATISTICS

			_			_		0//1 5	•	_	_		TER				_		_								
							IA	CKLE	8				TERC	_	_	_							ST	·	_	MI	
YEAR	TEAM	GP	GS	TK	S	A	TFL	YDS	SK	YDS	QBH	NO	YDS	LG	TD	PD	FF	FR	TD	YDS	TK	S	A	FF	FR	S	Α
2019	Texans	1	0	0	0	0	0	0	0.0	0.0	0	0	0	0	0	0	0	0	0	0	0	0	0	0	0	0	0
2020	Texans	6	0	0	0	0	0	0	0.0	0.0	0	0	0	0	0	0	0	0	0	0	0	0	0	0	0	0	0
2021	Texans	7	2	16	8	8	0	0	0.0	0.0	0	1	7	7	0	1	0	1	0	6	2	2	0	0	0	0	0
2022	Texans	17	17	125	84	41	0	0	1.0	0.0	1	0	0	0	0	4	0	0	0	0	0	0	0	0	0	0	0
2023	Packers	2	0	2	2	0	0	0	0.0	0.0	0	0	0	0	0	0	0	0	0	0	3	3	0	0	0	0	0
NFL TO	DTALS	33	19	143	94	49	0	0	1.0	0.0	1	1	7	7	0	5	0	1	0	6	5	5	0	0	0	0	0

SINGLE-GAME HIGHS: DEFENSIVE

Total Tackles	15 vs. Indianapolis Colts, Sep 11, 2022
	12 at New York Giants, Nov 13, 2022
Solo Tackles	11 vs. Indianapolis Colts, Sep 11, 2022
	10 at New York Giants, Nov 13, 2022
Sacks	1.0 at Tennessee Titans, Dec 24, 2022
Passes Defensed	2 at Dallas Cowboys, Dec 11, 2022
	1 vs. Los Angeles Chargers, Oct 02, 2022
	2 more at 1.
Fumble Recoveries	1 vs. Los Angeles Chargers, Dec 26, 2021

2023 GXG REGULAR SEASON (PACKERS)

DATE OPPONENT	P/S	TK	S	A	SK	YDS	INT	PD	FF	FR	
09/10 at Bears	Р	2	2	0	0.0	0.0	0	0	0	0	
09/17 at Falcons	Р	0	0	0	0.0	0.0	0	0	0	0	
2023 TOTALS	2-0	2	2	0	0.0	0.0	0	0	0	0	

Interceptions Interception Return Yards Special Teams Tackles

1 vs. Los Angeles Chargers, Dec 26, 2021 7 vs. Los Angeles Chargers, Dec 26, 2021 1 at Chicago Bears, Sep 10, 2023 1 vs. Seattle Seahawks, Dec 12, 2021

Longest Opp Fumble Return

...1 more at 1. 6 vs. Los Angeles Chargers, Dec 26, 2021



- » Played three seasons at Michigan State (2020-22), finishing his career ranked No. 6 in school history in receptions (147) and tied for No. 7 in TD catches (18).
- 33 Earned second-team All-Big Ten honors from the coaches as a receiver and third-team recognition as a kick/punt returner from the media in 2022
- » Earned first-team All-America honors from the American Football Coaches Association as a junior in 2021 as an all-purpose
- Posted 10 TD catches, two TDs on punt return TDs (two) and ranking No. 2 in the conference in all-purpose yards (128 k yg).
 Posted 10 TD catches, two TDs on punt returns and a rushing TD in 2021, the only FBS player with 10-plus receiving TDs, multiple TDs on punt returns and a rushing TD in the same season since 2000.
 Took home Freshman All-America honors in 2018 at Western Michigan after registering 56 receptions for 797 yards (14.2
- avg.) and eight TDs.
- Aug.) and eight 105. Played in 44 games with 43 starts during his collegiate career, catching 203 passes for 2,866 yards (14.1 avg.) and 26 TDs while adding 581 yards and three TDs on punt returns (14.9 avg.) and 841 kickoff return yards (20.0 avg.). Selected by the Packers in the second round (No. 50 overall) of the 2023 NFL Draft, becoming the highest-drafted wide
- » receiver from Michigan State since Devin Thomas (second round. No. 34 overall) was selected by Washington in 2008.

2023 SEASON: Has played in both games with one start and is tied for the team lead with six catches for a team-best 85 yards (14.2 avg.) and two TDs (tied for team lead)...Is tied with Vikings WR Jordan Addison for the most TD catches by a rookie this season...Joins WR James Lofton (three in 1978) and WR Billy Howton (two in 1952) as the only Green Bay rookies with multiple TD catches in the first two games of the season...At Chicago (Sept. 10): Started in his NFL debut, appearing on 32 offensive snaps and posting two receptions for 48 yards (24.0 avg.) along with three punt returns for 54 yards (18.0 avg.). Registered a 30-yard catch and a 35-punt return, becoming just the third NFL player since 2000 (Eagles WR DeSean Jackson, 2008; Seahawks WR Golden Tate, 2010) to record a catch of 30-plus yards and a punt return of 35-plus yards in their NFL debut. His 35-yard punt return was the longest by a Green Bay rookie in Week 1 over the past 45 seasons...**At Atlanta (Sept. 17)**: Played 28 snaps and led the team with four catches for 37 yards (9.3 avg.), including the first two TD receptions of his career. Caught a 9-yard TD pass from OB Jordan Love early in the second quarter and then added a 10-yard scoring grab from Love late in the third quarter. Joined Lofton (Sept. 10, 1978) as the only Packers to have multiple receiving TDs in a game within his first two NFL games.

JAYDEN REED'S NFL REGULAR-SEASON RUSHING/RECEIVING STATISTICS

					REC	EIVING				BII	SHING		
DATE	TEADA	0.0	0.0	NO	VDO		1.0	TD	NO			1.0	TD
DATE	TEAM	GP	GS	NO.	YDS.	AVG.	LG	TD	NO.	YDS.	AVG.	LG	TD
2023	Packers	2	1	6	85	14.2	30	2	1	-2	-2.0	-2	0
NFL TO	DTALS	2	1	6	85	14.2	30	2	1	-2	-2.0	0	0

JAYDEN REED'S NEL REGULAR-SEASON RETURN STATISTICS

			KICKOFF	RETURNS					PUNT RETU	JRNS		
DATE	TEAM	RET.	YDS.	AVG.	LG	TD	NO.	FC	YDS.	AVG.	LG	TD
2023	Packers	0	0	0.0	0	0	3	1	54	18.0	35	0
NFL T	OTALS	0	0	0.0	0	0	3	1	54	18.0	35	0

SINCLE CAME HIGHS, DUSHING/DECEIVING

SHIGEL-GAME	Inono. Roomino/Receiving
Receptions	4 at Atlanta Falcons, Sep 17, 2023
	2 at Chicago Bears, Sep 10, 2023
Receiving Yards	48 at Chicago Bears, Sep 10, 2023
	37 at Atlanta Falcons, Sep 17, 2023
Receiving Average	9.3 at Atlanta Falcons, Sep 17, 2023
Longest Receptions	30 at Chicago Bears, Sep 10, 2023
	18 at Chicago Bears, Sep 10, 2023
Receiving TDs	2 at Atlanta Falcons, Sep 17, 2023

All-Purpose Yards Punt Return Yards Longest Punt Return Punt Returns Most TDs

100 at Chicago Bears, Sep 10, 2023 37 at Atlanta Falcons, Sep 17, 2023 54 at Chicago Bears, Sep 10, 2023 35 at Chicago Bears, Sep 10, 2023 15 at Chicago Bears, Sep 10, 2023 3 at Chicago Bears, Sep 10, 2023 2 at Atlanta Falcons, Sep 17, 2023

2023 GXG REGULAR SEASON (PACKERS)

				REC	EIVING				RU	SHING		
DATE	OPPONENT	P/S	NO.	YDS.	AVG.	LG	TD	NO.	YDS.	AVG.	LG	TD
09/10	at Bears	S	2	48	24.0	30	0	1	-2	-2.0	-2	0
09/17	at Falcons	Р	4	37	9.3	10t	2	0	0	0.0	0	0
2023 TOT	ALS	2-1	6	85	14.2	30	2	1	-2	-2.0	-2	0

				KICKOFF	RETUR	NS			P	UNT RE	TURNS				
DATE	OPPONENT	P/S	RET	YDS	AVG	LG	TD	NO	FC	YDS	AVG	LG	TD	W/L	SCORE
09/10	at Bears	S	0	0	0.0	0	0	3	0	54	18.0	35	0	W	38-20
09/17	at Falcons	Р	0	0	0.0	0	0	0	1	0	0.0	0	0	L	24-25
2023 T	OTALS	2-1	0	0	0.0	0	0	3	1	54	18.0	35	0	1-1	



- » Appeared in one contest for the Packers as a rookie in 2022, playing one snap on special teams at Detroit (Nov. 6) in his NFL debut. Dressed, but did not play in five contests (Week 1, Weeks 7-8, 11-12) and was inactive (healthy scratch) for five games (Weeks 2-6)
- »
- (Weeks 2-6). Selected by the Packers in the third round (No. 92 overall) of the 2022 NFL Draft, becoming the first UCLA offensive lineman to be drafted by Green Bay since C Mike Flanagan (third round) in 1996. Started all 31 games he appeared in at left tackle during his three years at UCLA. Started all 12 games at LT and earned first-team All-Pac-12 honors as a junior in 2021 from the league's coaches and *Phil Stele's College Football* and second-team recognition from *The Associated Press* and Pro Football Focus. Part of a line that paved the way for the Bruins to average over 200 yards per game on the ground for the second straight season (215.1). >> »

2023 SEASON: Has been active for one game, but has not seen any action...At Chicago (Sept. 10): Inactive (healthy scratch)...At Atlanta (Sept. 17): Was active, but did not play.

SEAN	RHYAN'S	NFL REG	ULAR-S	SEASON STATISTICS
DATE	TFAM	GP	GS	
2022	Packers	1	0	
NFL TO	DTALS	1	0	

DATE OPPONENT	P/S	
09/10 at Bears		ON INACTIVE LIST
09/17 at Falcons		DID NOT PLAY
2023 TOTALS	0-0	



Ht: 6-4 | Wt: 307 | Born: August 8, 1997 | NFL Games Played/Started: 52/35 | Acguired: D6a-20

AT A GLANC

- » Started 33 games over the past two seasons (22 at left guard, 11 at right guard), the most among Green Bay offensive linemen over that span.
- 33 In his 35 career starts, has been penalized just one time (holding penalty vs. Minnesota in Week 17 last season). Had the fewest penalties among NFL offensive linemen that made 30-plus starts in 2021-22.
- » Started all 17 games last season, opening 11 at RG and six at LG, and was part of a line that helped the Packers rank No. 7 in the NFL in sacks allowed (32). Appeared in all 17 games with 16 starts at LG in 2021, one of only two Green Bay offensive linemen (G/T Royce Newman) to
- Appeared inf an 'r gantes win't to ant to me be'n over any one on any and a senior, also taking home first-team and a senior, also taking home first-team and a senior, also taking home first-team recognition from the media as a senior in 2019.
 Earned first-team All-Big Ten honors from the conference's coaches as both a junior and a senior, also taking home first-team recognition from the media as a senior in 2019.

- » Appeared in 32 career games with 25 starts for the Wolverines, opening 24 contests at left tackle and one at right tackle.

2023 SEASON: Has started both games at RG, part of a line that has allowed only two sacks on the season (No. 7 in the NFL)...At Chicago (Sept. 10): Started at RG and played all 60 snaps. Part of a line that allowed just one sack of QB Jordan Love on the afternoon as he posted a 123.2 passer rating (15 of 27, 245 yards, three TDs, no INTs)...At Atlanta (Sept. 17): Started at RG and played all 50 snaps, helping to protect Love as he was sacked just once on the afternoon and as he threw three TD passes for the second straight game.

JON RUNYAN'S NFL REGULAR-SEASON STATISTICS

DATE	TEAM	GP	GS
2020	Packers	16	0
2021	Packers	17	16
2022	Packers	17	17
2023	Packers	2	2
NFL TO	DTALS	52	35

JON RUNYAN'S NFL POSTSEASON STATISTICS

DATE	TEAM	GP	GS
2020	Packers	2	0
2021	Packers	1	1
NFL TO	DTALS	3	1

DATE	OPPONENT	P/S
09/10	at Bears	S
09/17	at Falcons	S
2023 T	OTALS	2-2



Ht: 5-11 | Wt: 198 | Born: July 30, 1997 | NFL Games Played/Started: 64/61 | Acquired: D1b-19

AT A GLANCE

- » Was one of eight NFL safeties who posted 55-plus tackles, five-plus passes defensed and an interception each season from 2019-22 (Stathead.com). » Was one of six NFL safeties with five-plus INTs (nine), 30-plus passes defensed (33), multiple fumble recoveries (two) and
- multiple forced fumbles (two) from 2019-22 (Stathead.com). » Was tied with CBs Jaire Alexander and Rasul Douglas for the most INTs (nine) on the team from 2019-22.
- According to stathead.com, played on 3,861 defensive snaps from 2019-22, the second most on the Packers over that span (S Adrian Amos, 4,330).
- Registered multiple INTs in each of his first three seasons in the NFL (2019-21), the only Green Bay safety to do so since 1970. »
- Earned All-Big Ten honors from media and coaches in each of his final two seasons at Maryland, being named honorable mention in 2017 and second team in 2018.

2023 SEASON: Has started both games, recording 17 tackles (11 solo) and a tackle for loss on defense...Appeared on 23 special teams snaps...At Chicago (Sept. 10): Started and played 66 snaps on defense while leading the team with nine tackles (five solo) and a tackle for a loss (tied career high). Brought down RB D'Onta Foreman for a loss of 7 yards to record a TEL. Played 12 snaps on special teams...At Atlanta (Sept. 17): Was one of five players to play every snap on defense, recording eight tackles (six solo). Also played 11 snaps on special teams.

REGULAR-SEASON COMPARISON: DEFENSIVE - NEW ORLEANS SAINTS

				1	ACKLES								N	AISC	
DATE	OPP	W/L	GP/GS	TOT	SOLO	ASST	SACK	YDS.	INT	TFL	PD	QBH	TD	FF	FR
9/12/21	GB @ NO	Ĺ	S	1	0	1	0.0	0.0	0	0	0	0	0	0	0
9/27/20	GB @ NO	W	S	7	5	2	0.0	0.0	0	0	0	0	0	0	0
TOTALS		1/1	2/2	8	5	3	0.0	0.0	0	0	0	0	0	0	0

DARNELL SAVAGE'S NFL REGULAR-SEASON DEFENSIVE STATISTICS

							TA	CKLE	S			IN	TERO	EPT	101	IS						8	Т		MI	SC
YEAR	TEAM	GP	GS	TK	S	A	TFL	YDS	SK	YDS	QBH	NO	YDS	LG	TD	PD	FF	FR	TD	YDS	TK	S A	FF	FR	S	Α
2019	Packers	14	14	61	41	20	1	2	0.0	0.0	1	2	37	28	0	7	2	0	0	0	0	00	0	0	0	0
2020	Packers	15	15	75	56	19	3	14	1.0	10.0	2	4	13	9	0	12	0	1	0	0	0	00	0	0	0	0
2021	Packers	17	17	63	48	15	2	1	0.0	0.0	0	2	0	0	0	9	0	0	0	0	0	00	0	0	0	0
2022	Packers	16	13	57	42	15	2	6	0.0	0.0	0	1	75	75t	1	5	0	1	0	2	1	10	0	0	0	0
2023	Packers	2	2	17	11	6	1	7	0.0	0.0	0	0	0	0	0	0	0	0	0	0	0	0	0	0	0	0
NFL T	DTALS	64	61	273	198	75	9	30	1.0	10.0	3	9	125	75t	1	33	2	2	0	2	1	1 (0	0	0	0

DARNELL SAVAGE'S NFL POSTSEASON DEFENSIVE STATISTICS

							T	ACKL	ES			IN	TERC	EPT		IS							ST	ī		MI	SC
YEAR	TEAM	GP	GS	TK	S	A	TFL	YDS	SK	YDS	QBH	NO	YDS	LG	TD	PD	FF	FR	TD	YDS	TK	S	Α	FF	FR	S	Α
2019	Packers	2	2	12	9	3	1	4	0.0	0.0	0	0	0	0	0	0	0	0	0	0	0	0	0	0	0	0	0
2020	Packers	2	2	4	3	1	0	0	0.0	0.0	1	0	0	0	0	0	0	0	0	0	0	0	0	0	0	0	0
2021	Packers	1	1	0	0	0	0	0	0.0	0.0	0	0	0	0	0	0	0	0	0	0	0	0	0	0	0	0	0
NFL T	OTALS	5	5	16	12	4	1	4	0.0	0.0	1	0	0	0	0	0	0	0	0	0	0	0	0	0	0	0	0

SINGLE-GAME HIGHS: DEFENSIVE

Total Tackles	11 vs. Detroit Lions, Jan 08, 2023 10 at Chicago Bears, Jan 03, 2021
Solo Tackles	8 at Chicago Bears, Jan 03, 2021 8 at Detroit Lions, Dec 13, 2020
Sacks Passes Defensed	1.0 at Detroit Lions, Dec 13, 2020 3 vs. Tennessee Titans, Dec 27, 2020 2 vs. Detroit Lions, Jan 08, 2023 5 more at 2.
Forced Fumbles	1 vs. Washington Redskins, Dec 08, 2019 1 vs. Minnesota Vikings, Sep 15, 2019

2023 GXG REGULAR SEASON (PACKERS)

DATE OPPONENT	P/S	TK	S	А	SK	YDS	ÍNT	PD	FF	FR
09/10 at Bears	S	9	5	4	0.0	0.0	0	0	0	0
09/17 at Falcons	S	8	6	2	0.0	0.0	0	0	0	0
2023 TOTALS	2-2	17	11	6	0.0	0.0	0	0	0	0

Fumble Recoveries Tackles For Loss

Interceptions

Interception Return Yards

1 at Indianapolis Colts, Nov 22, 2020 1 at Chicago Bears, Sep 10, 2023 1 vs. Detroit Lions, Jan 08, 2023

...7 more at 1. 2 vs. Chicago Bears, Nov 29, 2020

1 vs. Cleveland Browns, Dec 25, 2021 ..5 more at 1.

28 at New York Giants, Dec 01, 2019 9 vs. Tennessee Titans, Dec 27, 2020 ...1 more at 9.



- » Was claimed by Green Bay off waivers from the Minnesota Vikings on Aug. 31, 2023. Was originally signed by the Vikings as an undrafted free agent on May 12, 2023.
- » Ended his collegiate career ranked in the top five among the school's tight ends in career touchdowns (No. 1, 12), receptions (No. 2, 78) and receiving yards (No. 4, 785).
- After appearing in 11 games over his first two seasons, played in 26 games with 24 starts over his final two years at Baylor.

2023 SEASON: Has played in both games...At Chicago (Sept. 10): Appeared on nine plays on offense in his NFL debut...At Atlanta (Sept. 17): Played on five snaps on offense.

BEN SIMS' NFL REGULAR-SEASON RUSHING/RECEIVING STATISTICS

					REC	EIVING				RUS	SHING		
DATE	TEAM	GP	GS	NO.	YDS.	AVG.	LG	TD	NO.	YDS.	AVG.	LG	TD
2023	Packers	2	0	0	0	0.0	0	0	0	0	0.0	0	0
NFL TO	DTALS	2	0	0	0	0.0	0	0	0	0	0.0	0	0

BEN SIMS' NFL REGULAR-SEASON RETURN STATISTICS

			KICKOFF	RETURNS					PUNT RETU	JRNS		
DATE	TEAM	RET.	YDS.	AVG.	LG	TD	NO.	FC	YDS.	AVG.	LG	TD
2023	Packers	0	0	0.0	0	0	0	0	0	0.0	0	0
NFL T	OTALS	0	0	0.0	0	0	0	0	0	0.0	0	0

				REC	EIVING				RU	SHING		
DATE	OPPONENT	P/S	NO.	YDS.	AVG.	LG	TD	NO.	YDS.	AVG.	LG	TD
09/10	at Bears	Р	0	0	0.0	0	0	0	0	0.0	0	0
09/17	at Falcons	Р	0	0	0.0	0	0	0	0	0.0	0	0
2023 TO1	TALS	2-0	0	0	0.0	0	0	0	0	0.0	0	0



Ht: 6-4 | Wt: 330 | Born: October 3, 1997 | NFL Games Played/Started: 36/4 | Acquired: D5a-21

AT A GLANCE

- » Joined S Adrian Amos as the only two Packers defenders to play all 35 games (including postseason) over the last two seasons.
- » In his first two seasons, has recorded 54 tackles (29 solo), two tackles for a loss, a sack, two QB hits, two passes defensed and a blocked FG. Also appeared in the 2021 Divisional Playoff and registered a tackle for a loss. Played in 45 games with 14 starts in four seasons at Florida (2017-20), recording 98 tackles (34 solo), 3½ sacks, 10 tackles
- »
- for a loss, nine QB hurries, a pass defensed and a fumble recovery. Was selected to the 2017 U.S. Army All-American Bowl as an offensive lineman following his senior season at American Heritage School (Plantation, Fla.), where he was coached by former NFL cornerback Patrick Surtain Sr.

2023 SEASON: Has started both games, recording five tackles (one solo), a quarterback hit and a pass defensed... At Chicago (Sept. 10): Started and played 40 defensive snaps while appearing on eight special teams plays. Recorded an assisted tackle and a pass defensed...At Atlanta (Sept. 17): Started and played 50 snaps on defense and 10 on special teams, tying a career high with four tackles (one solo) on defense and a quarterback hit.

REGULAR-SEASON COMPARISON: DEFENSIVE - NEW ORLEANS SAINTS

				1	FACKLES								Ν	AISC	
DATE	OPP	W/L	GP/GS	TOT	SOLO	ASST	SACK	YDS.	INT	TFL	PD	QBH	TD	FF	FR
9/12/21	GB @ NO	Ĺ	Р	2	2	0	0.0	0.0	0	0	0	0	0	0	0
TOTALS		0/1	1/0	2	2	0	0.0	0.0	0	0	0	0	0	0	0

T.J. SLATON'S NFL REGULAR-SEASON DEFENSIVE STATISTICS

							T/	CKLE	S			IN	TERC	EPT	101	S							ST			MIS	SC
YEAR	TEAM	GP	GS	TK	S	A	TFL	YDS	SK	YDS	QBH	NO	YDS	LG	TD	PD	FF	FR	TD	YDS	TK	S	A	FF	FR	S	A
2021	Packers	17	0	23	14	9	0	0	1.0	4.5	2	0	0	0	0	0	0	0	0	0	0	0	0	0	0	0	0
2022	Packers	17	2	31	15	16	2	0	0.0	0.0	0	0	0	0	0	2	0	0	0	0	0	0	0	0	0	0	0
2023	Packers	2	2	5	1	4	0	0	0.0	0.0	1	0	0	0	0	1	0	0	0	0	0	0	0	0	0	0	0
NFL TO	DTALS	36	4	59	30	29	2	0	1.0	4.5	3	0	0	0	0	3	0	0	0	0	0	0	0	0	0	0	0

T.J. SLATON'S NFL POSTSEASON DEFENSIVE STATISTICS

								T	ACKL	.ES			IN	TERC	EPT	ION	S							S 1	Г		MI	SC
YEAR	TEAM	G	P	GS	TK	S	A	TFL	YDS	SK	YDS	QBH	NO	YDS	LG	TD	PD	FF	FR	TD	YDS	ТΚ	S	A	FF	FR	S	Α
2021	Packers		1	0	1	1	0	1	2	0.0	0.0	0	0	0	0	0	0	0	0	0	0	0	0	0	0	0	0	0
NFL TO	TALS		1	0	1	1	0	1	2	0.0	0.0	0	0	0	0	0	0	0	0	0	0	0	0	0	0	0	0	0

Passes Defensed

Tackles For Loss

2 vs. Minnesota Vikings, Jan 01, 2023 1 at Chicago Bears, Sep 10, 2023

1 at Miami Dolphins, Dec 25, 2022

SINGLE-GAME HIGHS: DEFENSIVE

Total Tackles	4 at Atlanta Falcons, Sep 17, 2023
	4 vs. Minnesota Vikings, Jan 01, 2023
	3 more at 4.
Solo Tackles	3 at Kansas City Chiefs, Nov 07, 2021
	2 vs. Detroit Lions, Jan 08, 2023
	7 more at 2.
Sacks	0.5 at Cincinnati Bengals, Oct 10, 2021
	0.5 at San Francisco 49ers, Sep 26, 2021

DATE OPPONENT	P/S	TK	S	A SK	YDS	INT	PD	FF	FR
09/10 at Bears	S	1	0	1 0.0	0.0	0	1	0	0
09/17 at Falcons	S	4	1	3 0.0	0.0	0	0	0	0
2023 TOTALS	2-2	5	1	4 0.0	0.0	0	1	0	0



Ht: 6-5 | Wt: 265 | Born: November 17, 1992 | NFL Games Played/Started: 131/114 | Acquired: UFA [Was.]-19

AT A GLANC

- Was one of only two NFL players (T.J. Watt) with 50-plus sacks (58), five-plus interceptions (five) and five-plus forced fumbles (eight) from 2015-22.
- Was one of four players in the league (Cameron Jordan, Aaron Donald, Carlos Dunlap) with 30-plus tackles and four-plus sacks in each of the last eight seasons (2015-22).
- In 2022, posted his fifth season with eight-plus sacks, tied for No. 7 in the NFL since 2015.
- Was named a Pro Bowl alternate in 2019 in his first season with the Packers after ranking No. 8 in the NFL with a career-best 12 sacks and finishing No. 2 on the team with 29 QB hits and 43 QB pressures.
 Played in 64 games with 50 starts for the Washington Redskins (2015-18), including starts in all 48 games over his final three
- seasons with the team
- Second with the Game of the second se »

2023 SEASON: Has started both games and has 11 tackles (eight solo) and a QB hit...At Chicago (Sept. 10): Posted five tackles (four solo) on 35 defensive snaps and registered one pressure (Next Generation Stats). Recorded three tackles for no gain, including stopping TE Cole Kmet and QB Justin Fields on back-to-back plays to force a turnover on downs at the Chicago 40-yard line early in the first quarter...At Atlanta (Sept. 17): Played 58 defensive snaps, recording six tackles (four solo) and a QB hit. Also posted two pressures (Next Generation Stats), including a hit on QB Desmond Ridder, who was then sacked a couple steps later by DL Kenny Clark and LB Rashan Gary for a loss of 2 yards at the Green Bay 15 on third-and-11 late in the third quarter.

REGULAR-SEASON COMPARISON: DEFENSIVE - NEW ORLEANS SAINTS

				1	ACKLES								Ν	AISC	
DATE	OPP	W/L	GP/GS	TOT	SOLO	ASST	SACK	YDS.	INT	TFL	PD	QBH	TD	FF	FR
11/15/15	WAS vs. NO	Ŵ	Р	1	0	1	0.0	0.0	0	0	0	0	0	0	0
9/27/20	GB @ NO	W	S	3	1	2	0.0	0.0	0	0	0	0	0	0	0
10/8/18	WAS @ NO	L	S	4	2	2	0.0	0.0	0	0	0	0	0	0	0
11/19/17	WAS @ NO	L	S	4	3	1	0.0	0.0	0	1	0	1	0	0	0
9/12/21	GB @ NO	L	S	5	4	1	0.0	0.0	0	0	0	1	0	0	0
TOTALS		2/3	5/4	17	10	7	0.0	0.0	0	1	0	2	0	0	0

PRESTON SMITH'S NFL REGULAR-SEASON DEFENSIVE STATISTICS

							ТА	CKLE				IN	TERC	EDT		10						S	T		MIS	20
YEAR	TEAM	GP	GS	ТК	S	٨	TE	YDS	SK	YDS	OPH	NIO	Vne	LG	TD	DD	FF	ED	TD	vne	ти	_		FR		A
					-	A					цbп	NU	103		10	FD		rn	10	103	IN	•	•••		-	A
2015	Redskins	16	2	30	20	10	6	39	8.0	77.0	10	0	0	0	0	4	2	1	0	0	5	4	1	0	0	0
2016	Redskins	16	16	38	22	16	8	37	4.5	31.5	12	1	22	22	0	3	0	0	0	0	0	00	0	0	0	0
2017	Redskins	16	16	42	31	11	10	48	8.0	40.5	21	2	26	18	0	3	1	1	0	12	0	00	0	0	0	0
2018	Redskins	16	16	53	30	23	5	26	4.0	32.5	16	1	3	3	0	3	0	1	1	1	0	00	0	0	0	0
2019	Packers	16	16	75	42	33	11	69	12.0	88.0	29	1	5	5	0	3	1	0	0	0	0	00	0	0	0	0
2020	Packers	16	13	42	29	13	7	25	4.0	24.0	11	0	0	0	0	3	0	1	1	14	0	00	0	0	0	0
2021	Packers	16	16	38	25	13	9	55	9.0	65.0	17	0	0	0	0	2	2	1	0	6	0	00	0	0	0	0
2022	Packers	17	17	59	38	21	9	49	8.5	64.0	20	0	0	0	0	1	1	0	0	0	0	00	0	0	0	0
2023	Packers	2	2	11	8	3	0	0	0.0	0.0	1	0	0	0	0	0	0	0	0	0	0	00	0	0	0	0
NFL T	DTALS	131	114	388	245	143	65	348	58.0	422.5	137	5	56	22	0	22	7	5	2	33	5	4 1	1	0	0	0

PRESTON SMITH'S NFL POSTSEASON DEFENSIVE STATISTICS

							T	ACKL	ES			IN	TERC	EPT	101	IS							ST			MI	SC
YEAR	TEAM	GP	GS	ΤK	S	A	TFL	YDS	SK	YDS	QBH	NO	YDS	LG	TD	PD	FF	FR	TD	YDS	TK	S	A	FF	FR	S	Α
2015	Redskins	1	0	3	2	1	1	5	1.0	5.0	1	0	0	0	0	0	0	0	0	0	0	0	0	0	0	0	0
2019	Packers	2	2	7	4	3	1	6	2.0	6.0	3	0	0	0	0	0	0	0	0	0	0	0	0	0	0	0	0
2020	Packers	2	2	6	4	2	0	0	0.0	0.0	2	0	0	0	0	2	0	0	0	0	0	0	0	0	0	0	0
2021	Packers	1	1	9	6	3	0	0	0.0	0.0	0	0	0	0	0	0	0	0	0	0	0	0	0	0	0	0	0
NFL TO	OTALS	6	5	25	16	9	2	11	3.0	11.0	6	0	0	0	0	2	0	0	0	0	0	0	0	0	0	0	0

SINGLE-GAME HIGHS: DEFENSIVE

Total Tackles	9 vs. Carolina Panthers, Nov 10, 2019 9 at Los Angeles Chargers, Nov 03, 2019
Solo Tackles	7 vs. Carolina Panthers, Nov 10, 2019 6 at Los Angeles Chargers, Nov 03, 2019 1 more at 6.
Sacks	3.0 vs. Denver Broncos, Sep 22, 2019 3.0 at Philadelphia Eagles, Dec 26, 2015
Passes Defensed	1 vs. Minnesota Vikings, Jan 02, 2022 1 vs. Los Angeles Rams, Nov 28, 2021 19 more at 1.
Forced Fumbles	1 at Miami Dolphins, Dec 25, 2022 1 vs. Chicago Bears, Dec 12, 2021 5 more at 1.

Fumble Recoveries	1 vs. Los Angeles Rams, Nov 28, 2021
	1 vs. Chicago Bears, Nov 29, 2020 3 more at 1.
Tackles For Loss	2 vs. Los Angeles Rams, Dec 19, 2022
	2 vs. Chicago Bears, Sep 18, 2022 12 more at 2.
Interceptions	1 vs. Minnesota Vikings, Sep 15, 2019
	1 vs. Houston Texans, Nov 18, 2018 3 more at 1.
Interception Return Yards	22 vs. Minnesota Vikings, Nov 13, 2016 18 vs. Arizona Cardinals, Dec 17, 2017

DATE OPPONENT						YDS				
09/10 at Bears	S	5	4	1	0.0	0.0 0.0	0	0	0	0
09/17 at Falcons	S	6	4	2	0.0	0.0	0	0	0	0
2023 TOTALS	2-2	11	8	3	0.0	0.0	0	0	0	0



- » Started the first nine games of the 2022 season before ankle/knee injuries ended his season.
- Played in 16 games with 14 starts as a rookie and recorded a team-high 14 passes defensed, tied for No. 11 in the NFL and tied for No. 1 among NFL rookies in 2021.
- » For all NFL defensive backs targeted over 45 times in 2021, ranked No. 4 in the league in lowest completion percentage (49.5) when targeted (Stathead.com).
 Stated at CB in all incirc regular season games as a junior at Georgia in 2020, earning first-team All-Southeastern Conference.
- Started at CB in all nine regular-season games as a junior at Georgia in 2020, earning first-team All-Southeastern Conference honors from The Associated Press after finishing tied for No. 2 in the conference and tied for No. 8 in the nation with four interceptions.
- Was tied for No. 2 in the country in 2020 with two INT returns for TDs, posting a 30-yard TD at Arkansas and a 37-yard TD vs. Florida.
- » Earned Class 4A honorable mention from the Atlanta Journal-Constitution as a senior at Eastside High School (Covington, Ga.) in 2016 after posting 20 tackles, two INTs and five passes defensed.

2023 SEASON: Placed on reserve/physically unable to perform on Aug. 29.

ERIC STOKES' NFL REGULAR-SEASON DEFENSIVE STATISTICS

							- T/	ICKLI	ES 🛛			IN	ITERC	EPI	ΠΟΝ	IS							ST	i ,		MI	SC
YEAR	TEAM	GP	GS	TK	S	A	TFL	YDS	SK	YDS	QBH	NO	YDS	LG	TD	PD	FF	FR	TD	YDS	TK	S	A	FF	FR	S	Α
2021	Packers	16	14	55	43	12	0	0	0.0	0.0	0	1	0	0	0	14	0	0	0	0	0	0	0	0	0	0	0
2022	Packers	9	9	25	20	5	0	0	0.0	0.0	0	0	0	0	0	0	0	0	0	0	1	1	0	0	0	0	0
NFL T	OTALS	25	23	80	63	17	0	0	0.0	0.0	0	1	0	0	0	14	0	0	0	0	1	1	0	0	0	0	0

ERIC STOKES' NFL POSTSEASON DEFENSIVE STATISTICS

						T	ACKL	ES.			IN	ITERC	EPT	101	S							S 1	Γ		MI	SC
YEAR TEAN	GP	GS	ΤK	S	Α	TFL	YDS	SK	YDS	QBH	NO	YDS	LG	TD	PD	FF	FR	TD	YDS	TK	S	Α	FF	FR	S	Α
2021 Pack	rs 1	1	4	3	1	0	0	0.0	0.0	0	0	0	0	0	0	0	0	0	0	0	0	0	0	0	0	0
NFL TOTALS	1	1	4	3	1	0	0	0.0	0.0	0	0	0	0	0	0	0	0	0	0	0	0	0	0	0	0	0

SINGLE-GAME HIGHS: DEFENSIVE

Total Tackles 8 7 Solo Tackles 8

8 vs. Pittsburgh Steelers, Oct 03, 2021 7 at Baltimore Ravens, Dec 19, 2021 8 vs. Pittsburgh Steelers, Oct 03, 2021 7 at Baltimore Ravens, Dec 19, 2021

Passes Defensed	2 vs. Los Angeles Rams, Nov 28, 2021 2 vs. Pittsburgh Steelers, Oct 03, 2021
Interceptions	1 more at 2. 1 vs. Pittsburgh Steelers, Oct 03, 2021



- Last name is pronounced tuh-NOO-tuh.
 Appeared in three games for the Packers as a rookie in 2022, seeing limited action on offense and special teams. Was active but did not dress in three contests and was inactive for five games (healthy scratch).
 Drafted by the Buffalo Bills with the third of their three picks in the sixth round (No. 209 overall) of the 2022 NFL Draft.
 Played in 34 games with 26 starts at Virginia Tech (2019-21), opening 15 games at RT and 11 at LT.
 Started 12 games as a junior in 2021, opening 11 at LT and one at RT as he earned All-Atlantic Coast Conference honorable context.
- mention.

2023 SEASON: Placed on injured reserve on Aug. 31.

LUKE '	TENUTA'S	S NFL RE	GULAF	R-SEASON STATISTICS
DATE	TFAM	GP	GS	
	Packers	3	0	
NFL TOT	TALS	3	0	



Ht: 6-4 | Wt: 304 | Born: March 26, 1999 | NFL Games Played/Started: 11/7 | Acquired: D4b-22

AT A GLANCI

- 33 Played in nine games with five starts as a rookie last season, opening four contests at left tackle and one at left guard.
- Was part of a line that gave up a total of seven sacks in the five games he started in 2022.
 Made his first NFL start at Washington in Week 7, opening at LT in place of an injured David Bakhtiari, becoming the first Green Bay rookie to start a game at LT since Bakhtiari in 2013.
- » Appeared in 48 games with 37 starts (23 at left tackle, 14 at center) over the course of four seasons at Wake Forest (2018-21),

- Appealed in Fogures with or starts (c) at left data, if at before your the control to be before the restrict the restrict of the control to be before the restrict of the restric

2023 SEASON: Has started both games at RT, part of a line that has allowed only two sacks on the season (No. 7 in the NFL)...At Chicago (Sept. 10): Started at RT and played 55 of 60 snaps, coming out of the game for the final series with the Packers leading, 38-20. Part of a line that allowed just one sack of OB Jordan Love on the afternoon as he posted a 123.2 passer rating (15 of 27, 245 yards, three TDs, no INTS)... At Atlanta (Sept. 17): Started at RT and played 49 of 50 snaps, helping to protect Love as he was sacked just once on the afternoon and as he threw three TD passes for the second straight game.

ZACH TOM'S NFL REGULAR-SEASON STATISTICS

DATE	TEAM	GP	GS
2022	Packers	9	5
2023	Packers	2	2
NFL T	OTALS	11	7

DATE	OPPONENT	P/S
09/10	at Bears	S
09/17	at Falcons	S
2023 T	OTALS	2-2



Ht: 6-1 | Wt: 191 | Born: March 24, 1998 | NFL Games Played/Started: 13/2 | Acquired: D7d-22

AT A GLANC

- » Name is pronounced suh-MORE-ee too-ray.
- » Appeared in 11 games with two starts as a rookie in 2022 and posted five catches for 82 yards (16.4 avg.) and a TD.
 » Posted his first NFL touchdown in Week 8 at Buffalo, hauling in a 37-yard TD pass from QB Aaron Rodgers in the fourth quarter.
- As a senior at Nebraska in 2021, led the Big Ten in yards per reception (19.5 avg), the second-best single-season mark (min. 40 rec.) in school history, and matched the single-season school record with five 100-yard receiving games. As a junior at Montana in 2019, ranked No. 2 in the FCS with a school-record 1,495 receiving yards and 13 TDs on a school-
- record 87 receptions (17.2 avg.)
- Set a single-game school record with 303 receiving yards vs. Southeast Louisiana in 2019, also topping the mark set by Marshall WR Randy Moss (288 yards vs. Delaware in 1996) for the most receiving yards in an FCS playoff game. »

2023 SEASON: Has appeared in both games and has posted three receptions for 24 yards (8.0 avg.)...At Chicago (Sept. 10): Played 21 snaps and caught two passes for 18 yards (9.0 avg.), including a 16-yard grab over the middle in the second quarter on third-and-6 to pick up a first down... At Atlanta (Sept. 17): Appeared on 23 offensive plays and recorded a 6-yard reception.

SAMORI TOURE'S NFL REGULAR-SEASON RECEIVING STATISTICS

						RECEIVING		
DATE	TEAM	GP	GS	NO.	YDS.	AVG.	LG	TD
2022	Packers	11	2	5	82	16.4	37t	1
2023	Packers	2	0	3	24	8.0	16	0
NFL T	OTALS	13	2	8	106	13.3	37t	1

SINGLE-GAME HIGHS: RECEIVING

Receptions	2 at Chicago Bears, Sep 10, 2023
	2 at Detroit Lions, Nov 06, 2022
Receiving Yards	37 at Buffalo Bills, Oct 30, 2022
	34 at Detroit Lions, Nov 06, 2022
Longest Receptions	37t at Buffalo Bills, Oct 30, 2022
	32 at Detroit Lions, Nov 06, 2022

Receiving TDs All-Purpose Yards Most TDs

1 at Buffalo Bills, Oct 30, 2022 37 at Buffalo Bills, Oct 30, 2022 34 at Detroit Lions, Nov 06, 2022 1 at Buffalo Bills, Oct 30, 2022

				REC	EIVING				RU	SHING		
DATE	OPPONENT	P/S	NO.	YDS.	AVG.	LG	TD	NO.	YDS.	AVG.	LG	TD
09/10	at Bears	Р	2	18	9.0	16	0	0	0	0.0	0	0
09/17	at Falcons	Р	1	6	6.0	6	0	0	0	0.0	0	0
2023 TOT	ALS	2-0	3	24	8.0	16	0	0	0	0.0	0	0



- » Played in 35 career games with 25 straight starts to finish his career at Kentucky (2020-22).
- » Posted 119 career tackles (87 solo), three tackles for a loss, two sacks, 16 passes defensed, an interception, a forced fumble and a fumble recovery.
- In 2022, led the Wildcats and ranked No. 9 in the Southeastern Conference in passes defensed with 11.
- Ranked No. 4 on the team in 2021 with a career-best 61 tackles and was tied for No. 9 among SEC defensive backs with 46 solo tackles.
- Lettered four years in football at Archbishop Moeller High School in Cincinnati, Ohio, and earned first-team All-Southwest Ohio honors as a senior from area coaches. Also lettered three years in basketball and helped Moeller win a state championship in 2019.

2023 SEASON: Has played in both games, recording two tackles (both solo) on defense...At Chicago (Sept. 10): Saw action on 20 defensive snaps and 11 special teams snaps while recording two tackles (both solo) on defense in his NFL debut...At Atlanta (Sept. 17): Appeared on seven special teams snaps and two defensive snaps.

ALENTINE'S NFL REGULAR-SEASON DEFENSIVE STATIST	

							TACKI	.ES			IN	ITERC	EPT	ION	S							S 1	1		MI	SC
YEAR	TEAM	GP	GS	ΤK	S	A TF	L YDS	SK	YDS	QBH	NO	YDS	LG	TD	PD	FF	FR	TD	YDS	ΤK	S	Α	FF	FR	S	Α
2023	Packers	2	0	2	2	0	0 0	0.0	0.0	0	0	0	0	0	0	0	0	0	0	0	0	0	0	0	0	0
NFL TO	DTALS	2	0	2	2	0	0 0	0.0	0.0	0	0	0	0	0	0	0	0	0	0	0	0	0	0	0	0	0

SINGLE-GAME HIGHS: DEFENSIVE

Total Tackles

des 2 at Chicago Bears, Sep 10, 2023

Solo Tackles

2 at Chicago Bears, Sep 10, 2023

DATE OFFORENT	1/0	11	0	л	UK	100	1141	10			
09/10 at Bears	Р	2	2	0	0.0	0.0	0	0	0	0	
09/17 at Falcons	Р	0	0	0	0.0	0.0	0	0	0	0	
2023 TOTALS	2-0	2	2	0	0.0	0.0	0	0	0	0	



- >> Earned second-team All-Big Ten honors from the conference's coaches and media as a redshirt sophomore in 2022, playing both end and tackle and recording 38 tackles (17 solo), a team-high 11 tackles for a loss and 6½ sacks (tied for team lead). Was part of an lowa defense that ranked No. 2 in the country in 2022 in points allowed (13.3 ppg), No. 6 in passing defense
- 33
- (169.5 ypg) and No. 12 in rushing defense (101.3 ypg). Earned Freshman All-America recognition from the Football Writers Association of America and the Maxwell Football Club in 2021 after finishing with 33 tackles (17 solo), 8½ tackles for a loss and seven sacks. Selected by the Packers in the first round (No. 13 overall) of the 2023 NFL Draft, a pick obtained from the N.Y. Jets as part of
- 33
- the QB Aaron Rodgers trade. Became the first defensive player from the University of low at to be selected by the Packers in the first round. Was the highest-drafted defensive player out of low as ince DB Tom Knight was selected by the Arizona Cardinals with the No. 9 overall pick in 1997
- Earned first-team all-state honors from the Champaign News Gazette as a senior in 2019 at Barrington (III.) High School after posting 67 tackles, eight tackles for a loss, 17 QB pressures, five sacks, a forced fumble and a blocked punt.

2023 SEASON: Has played in both games, recording four tackles (three solo) on defense, two tackles for a loss, a sack and a quarterback hit...At Chicago (Sept. 10): Played 35 snaps on defense and 11 on special teams, posting two tackles (both solo) and a sack in his NFL debut. Recorded his first career sack when he brought down OB Justin Fields for a loss of 7 yards to force a third-and-long and help hold Chicago to a field goal...At Atlanta (Sept. 17): Played 18 snaps on defense and six on special teams before an elbow injury in the fourth quarter ended his day. Recorded two tackles (one solo) on defense, including a tackle for a loss.

LUKAS VAN NESS' NFL REGULAR-SEASON DEFENSIVE STATISTICS

							Т	ACKL	.ES			IN	ITERC	EPT	101	S							S 1			MI	SC
YEAR	TEAM	GP	GS	TK	S	A	TFL	YDS	SK	YDS	QBH	NO	YDS	LG	TD	PD	FF	FR	TD	YDS	TK	S	Α	FF	FR	S	Α
2023	Packers	2	0	4	3	1	2	8	1.0	7.0	1	0	0	0	0	0	0	0	0	0	0	0	0	0	0	0	0
NFL T	DTALS	2	0	4	3	1	2	8	1.0	7.0	1	0	0	0	0	0	0	0	0	0	0	0	0	0	0	0	0

SINGLE-GAME HIGHS: DEFENSIVE

Total Tackles

2 at Atlanta Falcons, Sep 17, 2023 2 at Chicago Bears, Sep 10, 2023

Solo Tackles

2 at Chicago Bears, Sep 10, 2023

DATE OPPONENT		TK S						
09/10 at Bears	Р	22	0 1.0	7.0	0	0	0	0
09/17 at Falcons	Р	21	1 0.0	0.0	0	0	0	0
2023 TOTALS	2-0	43	1 1.0	7.0	0	0	0	0



Ht: 6-4 | Wt: 241 | Born: May 8, 2000 | NFL Games Played/Started: 19/18 | Acquired: D1a-22

AT A GLANC

- Led the Packers and ranked No. 2 among NFL rookies with 119 total tackles in 2022, the fifth most by a Green Bay rookie since 1975 (Johnnie Gray, 123 in 1975 / Nick Barnett, 134 in 2003 / A.J. Hawk, 155 in 2006 / Rich Wingo, 166 in 1979).
 Led the team, ranked No. 2 among rookies and was tied for No. 6 in the NFL in 2022 with three forced fumbles. It was the most by a Green Bay rookie (par the Elias Sports Bureau) since RB Basil Mitchell in 1992.
 Errned All-Rookie team honors from the Pro Football Writers of America, the first Green Bay inside LB to be selected to the termer study a distribution.

- Earlied All-house team includes from the Providean where of America, the met of comercial and the team since taken to be the observe team ince taken is a conserve taken to be a conserve taken team since taken taken to be a conserve taken ta 33
- Informational Championismp since 1960. Earned Class 3A first-team all-state honors from the *Atlanta Journal-Constitution* as a senior at Crisp County High School (Cordele, Ga.) in 2017 after posting 76 tackles, 10 tackles for a loss and five passes defensed.

2023 SEASON: Has started both contests and is tied for the team lead as well as No. 10 in the NFL with 21 tackles (nine solo) to go with an interception, a tackle for a loss, a QB hit and two passes defensed...Is the only player in teh NFL with 20-plus tackles and an interception this season...**At Chicago (Sept. 10):** Played 49 snaps on defense and six on special teams before leaving the game with a concussion in the fourth quarter, Finished with four tackles (three solo), a tackle for a loss, a pass defensed and his first career interception when he picked off QB Justin Fields over the middle and broke tackles on the 37-yard return to post his first career touchdown and put the Packers up, 38-14, in the fourth quarter...**At Atlanta (Sept. 17):** One of five Packers to play all 82 defensive snaps, finishing with a career-best 17 tackles (eight solo), a QB hit and a pass defensed. Also posted four pressures (Next Generation Stats), two of which came on incompletions.

QUAY WALKER'S NFL REGULAR-SEASON DEFENSIVE STATISTICS

							TA	CKLE	S			IN	TERO	CEPT	ION	IS						5	Т		MI	SC
YEAR	TEAM	GP	GS	TK	S	A	TFL	YDS	SK	YDS	QBH	NO	YDS	LG	TD	PD	FF	FR	TD	YDS	ΤK	S /	FF	FR	S	Α
2022	Packers	17	16	119	73	46	5	8	1.5	13.5	4	0	0	0	0	7	3	1	0	63	2	20) (0 0	0	0
2023	Packers	2	2	21	9	12	1	0	0.0	0.0	1	1	37	37t	1	2	0	0	0	0	0	0 0		0 0	0	0
NFL T	DTALS	19	18	140	82	58	6	8	1.5	13.5	5	1	37	37t	1	9	3	1	0	63	2	20) (0 0	0	0

SINGLE-GAME HIGHS: DEFENSIVE

Total Tackles	17 at Atlanta Falcons, Sep 17, 2023 13 at Washington Commanders, Oct 23, 2022
Solo Tackles	8 at Atlanta Falcons, Sep 17, 2023 7 vs. Detroit Lions, Jan 08, 2023 2 more at 7.
Sacks	1.0 vs. Los Angeles Rams, Dec 19, 2022 0.5 vs. Tennessee Titans, Nov 17, 2022
Passes Defensed	2 vs. Los Angeles Rams, Dec 19, 2022 1 at Atlanta Falcons, Sep 17, 2023 6 more at 1.
Forced Fumbles	1 vs. Los Angeles Rams, Dec 19, 2022 1 at Buffalo Bills, Oct 30, 2022 1 more at 1.

2023 GXG REGULAR SEASON (PACKERS)

DATE OPPONENT	P/S	TK S	A SK	YDS	INT	PD	FF	FR
09/10 at Bears	S	41	3 0.0	0.0	1	1	0	0
09/17 at Falcons	S	178	9 0.0	0.0	0	1	0	0
2023 TOTALS	2-2	21 9	12 0.0	0.0	1	2	0	0

Fumble Recoveries Tackles For Loss

Interceptions Interception Return Yards Special Teams Tackles

1 at Philadelphia Eagles, Nov 27, 2022 1 at Chicago Bears, Sep 10, 2023 1 vs. Los Angeles Rams, Dec 19, 2022 ..4 more at 1. 1 at Chicago Bears, Sep 10, 2023

37 at Chicago Bears, Sep 10, 2023

- 1 vs. Tennessee Titans, Nov 17, 2022
- 1 vs. New England Patriots, Oct 02, 2022



- Appeared in one game for the Packers as a rookie in 2022, playing four snaps on special teams at Miami (Dec. 25) in his NFL debut. Was active for six other games (Weeks 1-2, 7-8, 13, 15), but did not see any action. Selected by the Packers with the third of four picks in the seventh round (No. 249 overall) of the 2022 NFL Draft, becoming the first offensive lineman drafted by Green Bay out of Penn State since G Marco Rivera in 1996. » 33
- Played in 36 games over four seasons at Penn State, starting the final 32 contests at left tackle.
 Was voted a team captain and started all 10 games he played in at LT as a senior in 2021, earning third-team All-Big Ten recognition from the media and honorable mention from the coaches.

2023 SEASON: Has appeared in both games with one start at LT...At Chicago (Sept. 10): Appeared on seven offensive snaps, coming into the game as an extra lineman on two plays and then taking over at LT for David Bakhtiari for the final series (five snaps) with the Packers leading, 38-20. Also appeared on six plays on special teams...At Atlanta (Sept. 17): Made his first NFL start, opening at LT in place of an injured Bakhtiari (knee) and playing 45 of 50 snaps. Played 39 snaps at L_ and six as an extra lineman, helping to protect QB Jordan Love as he was sacked just once on the afternoon and as he threw three TD passes for the second straight game.

RASH	IEED WAL	KER'S NFL	. REG	ULAR-SEASON STATISTICS
DATE	TEAM	GP	GS	
2022	Packers	1	0	
2023	Packers	2	1	
NFL T	DTALS	3	1	

DATE	OPPONENT	P/S
09/10	at Bears	Ρ
09/17	at Falcons	S
2023 T	DTALS	2-1



Ht: 6-4 | Wt: 208 | Born: May 12, 1999 | NFL Games Played/Started: 14/11 | Acquired: D2-22

- » Led the team with seven TD catches last season, the third most in team history by a rookie behind only Billy Howton (13 in 1952) and Max McGee (nine in 1954).
- Became only the third player in franchise history to post seven-plus receiving TDs and multiple rushing TDs in a season, joining Johnny "Blood" McNally (1931) and Don Hutson (1941). Joined Steelers WR Chase Claypool (2020) as the only rookie WRs in NFL history to accomplish that feat.
- Posted eight TDs from scrimmage in Weeks 10-13 last season, tied for the most over a four-game span by a rookie WR in league history (Vikings WR Randy Moss, 1998).

- league history (Vikings WR Randy Moss, 1998).
 Finished his career at North Dakota State ranked No. 2 in school history (min. 50 rec.) in yards per reception (20.4 avg.) and yards per kickoff return (26.4 avg.), No. 8 in receiving yards (2,140) and No. 10 in receptions (105).
 Earned second-team All-America honors at wide receiver from The Associated Press as a senior in 2021 after leading the Bison with a career-high 43 catches for a career-best 801 yards (18.6 avg.) and seven TDs.
 Earned first-team AP All-America recognition at kickoff returner as a junior in 2020 after averaging 33.8 yards on 10 kickoff returns. Was the only FCS player to register two kickoff return TDs (100, 94 yards) in 2020 as he tied the NDSU single-season ord exerciser treeored. and career records.

2023 SEASON: Has been inactive for both games (hamstring)...At Chicago (Sept. 10): Inactive (hamstring)...At Atlanta (Sept. 17): Inactive (hamstring).

CHRISTIAN WATSON'S NFL REGULAR-SEASON RUSHING/RECEIVING STATISTICS

		RECEIVING									SHING		
DATE	TEAM	GP	GS	NO.	YDS.	AVG.	LG	TD	NO.	YDS.	AVG.	LG	TD
2022	Packers	14	11	41	611	14.9	63t	7	7	80	11.4	46t	2
NFL T	DTALS	14	11	41	611	14.9	63t	7	7	80	11.4	46t	2

HRISTIAN WATSON'S NFL REGULAR-SEASON RETURN STATISTICS

			KICKOF	F RETURNS			PUNT RETU	JRNS				
DATE	TEAM	RET.	YDS.	AVG.	LG	TD	NO.	FC	YDS.	AVG.	LG	TD
2022	Packers	2	35	17.5	18	0	0	0	0	0.0	0	0
NFL T	OTALS	2	35	17.5	18	0	0	0	0	0.0	0	0

SINGLE-GAME HIGHS: RUSHING/RECEIVING

Rush Attempts	2 vs. Detroit Lions, Jan 08, 2023 1 at Chicago Bears, Dec 04, 2022	Receiving Average	27.5 at Philadelphia Eagles, Nov 27, 2022 26.8 vs. Dallas Cowboys, Nov 13, 2022
	4 more at 1.	Longest Receptions	63t at Philadelphia Eagles, Nov 27, 2022
Rushing Yards	46 at Chicago Bears, Dec 04, 2022		58t vs. Dallas Cowboys, Nov 13, 2022
	15 vs. New England Patriots, Oct 02, 2022	Receiving TDs	3 vs. Dallas Cowboys, Nov 13, 2022
Longest Runs	46t at Chicago Bears, Dec 04, 2022		2 vs. Tennessee Titans, Nov 17, 2022
	15t vs. New England Patriots, Oct 02, 2022	All-Purpose Yards	116 vs. Detroit Lions, Jan 08, 2023
Receptions	6 at Miami Dolphins, Dec 25, 2022		110 at Philadelphia Eagles, Nov 27, 2022
	5 vs. Detroit Lions, Jan 08, 2023		
Receiving Yards	110 at Philadelphia Eagles, Nov 27, 2022		
•	107 vs. Dallas Cowboys, Nov 13, 2022		

			RECEIVING RUSHING									
DATE	OPPONENT	P/S	NO.	YDS.	AVG.	LG	TD	NO.	YDS.	AVG.	LG	TD
09/10	at Bears		ON INACTIVE LIST									
09/17	at Falcons					ON	I INACTIVE	LIST				
2023 TOT	ALS	0-0	0	0	0.0	0	0	0	0	0.0	0	0



- » First-year player out of the University of California, Davis.
- » Entered the NFL as an undrafted free agent with the New Orleans Saints in May 2022 before being released by the Saints in late July.
- Played for the D.C. Defenders in 2023, earning All-XFL honors after ranking No. 3 in the league in both punting average (45.6) and punts inside the 20 (11).
 Finished his career at UC Davis (2017-21) ranked No. 1 in school history in punting average (44.0) and punts inside the 20
- Finished his career at UC Davis (2017-21) ranked No. 1 in school history in punting average (44.0) and punts inside the 20 (86).

2023 SEASON: Has played in both games, punting nine times for 448 yards (49.8-yard gross average, 39.1-yard net average)... His longest punt of 68 yards and his 448 total yards both rank No. 4 in the NFL and he also ranks No. 8 in gross punting average... At Chicago (Sept. 10): Made his NFL debut and became the first Irish-born player to play in the NFL since 1985 (K Neil O Donoghue). Punted five times for 249 yards (49.8-yard gross average, 38.6-yard net average), placing one inside the 20. His longest punt went for 68 yards, which was the longest by a player in his NFL debut since Seahawks P Michael Dickson posted a 69-yarder at Denver on Sept. 9, 2018...At Atlanta (Sept. 17): Punted four times for 199 yards, averaging 49.8 yards (39.8-yard net average) with a long of 59 yards.

DANIEL WHELAN'S NFL REGULAR-SEASON PUNTING STATISTICS

DATE	TEAM	GP	NO.	YDS.	AVG.	OPP. Ret.	YDS.	NET YDS.	AVG.	тв	IN20	LG	BK
2023	Packers	2	9	448	49.8	4	36	352	39.1	3	1	68	0
NFL T	OTALS	2	9	448	49.8	4	36	352	39.1	3	1	68	0

SINGLE-GAME HIGHS: PUNTER

Punts	5 at Chicago Bears, Sep 10, 2023 4 at Atlanta Falcons, Sep 17, 2023	Net Punting Avg	39.8 at Atlanta Falcons, Sep 17, 2023 38.6 at Chicago Bears, Sep 10, 2023
Gross Punting Yards	249 at Chicago Bears, Sep 10, 2023 199 at Atlanta Falcons, Sep 17, 2023	Longest Punts	68 at Chicago Bears, Sep 10, 2023 59 at Atlanta Falcons, Sep 17, 2023
Gross Punting Avg	49.8 at Atlanta Falcons, Sep 17, 2023 49.8 at Chicago Bears, Sep 10, 2023	Inside the 20	1 at Chicago Bears, Sep 10, 2023
Net Punting Yards	193 at Chicago Bears, Sep 10, 2023 159 at Atlanta Falcons, Sep 17, 2023		

						OPP.		NET					
DATE	OPPONENT		NO.	YDS.	AVG.	RET.	YDS.	YDS.	AVG	TB	IN20	LG	BK
09/10	at Bears	Р	5	249	49.8	2	16	193	38.6	2	1	68	0
09/17	at Falcons	Р	4	199	49.8	2	20	159	39.8	1	0	59	0
2023 T	OTALS	2	9	448	49.8	4	36	352	39.1	3	1	68	0



- » Set the University of Virginia single-season school record for receiving yards with 1,203 yards on 57 catches (21.1 avg.) in 2021, surpassing WR Herman Moore's mark of 1,190 yards in 1990. His average of 21.1 yards per reception in 2021 led the Atlantic Coast Conference and ranked No. 5 in the country
- 33
- » Registered six 100-yard receiving games in 2021, tying WR Germane Crowell (1997) for the most in a season in school history.

- history.
 Appeared in 30 games with 19 starts in three seasons (2019, 2021-22) with the Cavaliers, finishing his career with 90 receptions for 1,694 yards (18.8 avg.) and 12 TDs.
 Posted 34 career receptions of 20-plus yards, the most by a Cavalier since 2000.
 Selected by the Packers with the second of two choices in the fifth round (No. 159 overall), the first WR drafted by Green Bay out of the University of Virginia in franchise history.
 Earmed eccond term all-dictied thourses as a senior at Planuemine (La) High School where he played WR and OB
- Earned second-team all-district honors as a senior at Plaquemine (La.) High School, where he played WR and QB. 33

2023 SEASON: Has played in both games with one start and has posted two receptions for 40 yards (20.0 avg.) and a TD...At Chicago (Sept. 10): Appeared on 37 snaps on offense in his NFL debut. **...At Atlanta (Sept. 17):** Made his first NFL start and appeared on 25 snaps, finishing with a pair of receptions for 40 yards (20.0 avg.) and a TD. Posted his first career TD reception with 10:31 remaining in the third quarter, catching a pass from QB Jordan Love over the middle near the Atlanta 15 and then taking it the rest of the way for the 32-yard score. Also drew a 44-yard pass-interference penalty on CB A.J. Terrell on the opening play from scrimage.

DONTAYVION WICKS' NFL REGULAR-SEASON RUSHING/RECEIVING STATISTICS

		RECEIVING									SHING		
DATE	TEAM	GP	GS	NO.	YDS.	AVG.	LG	TD	NO.	YDS.	AVG.	LG	TD
2023	Packers	2	1	2	40	20.0	32t	1	0	0	0.0	0	0
NFL TO	OTALS	2	1	2	40	20.0	32t	1	0	0	0.0	0	0

ONTAYVION WICKS' NFL REGULAR-SEASON RETURN STATISTICS

			KICKOFF	RETURNS				PUNT RETU	IRNS			
DATE	TEAM	RET.	YDS.	AVG.	LG	TD	NO.	FC	YDS.	AVG.	LG	TD
2023	Packers	0	0	0.0	0	0	0	0	0	0.0	0	0
NFL T	OTALS	0	0	0.0	0	0	0	0	0	0.0	0	0

SINGLE-GAME HIGHS: RECEIVING

Receptions	2 at Atlanta Falcons, Sep 17, 2023	Receiving TDs	1 at Atlanta Falcons, Sep 17, 3
Receiving Yards	40 at Atlanta Falcons, Sep 17, 2023	All-Purpose Yards	40 at Atlanta Falcons, Sep 17,
Longest Receptions	32t at Atlanta Falcons, Sep 17, 2023 8 at Atlanta Falcons, Sep 17, 2023	Most TDs	1 at Atlanta Falcons, Sep 17, 2

2023 GXG REGULAR SEASON (PACKERS)

				REC	EIVING				RU	SHING		
DATE	OPPONENT	P/S	NO.	YDS.	AVG.	LG	TD	NO.	YDS.	AVG.	LG	TD
09/10	at Bears	Р	0	0	0.0	0	0	0	0	0.0	0	0
09/17	at Falcons	S	2	40	20.0	32t	1	0	0	0.0	0	0
2023 TOT	ALS	2-1	2	40	20.0	32t	1	0	0	0.0	0	0

2023 2023 2023



- » Signed by the Packers as a free agent on May 22, 2023. Signed with the Denver Broncos as an undrafted free agent on May
- 3) Signed by the factors as a new agent of may 22, 2023, signed with the Deriver bornoos as an intraffective agent of may 21, 2023, and was released on May 15.
 S Started all 17 games he appeared in at Fort Valley State (2021-22), rushing for 2,206 yards and 24 TDs on 356 carries (6.2 avg.) along with 35 receptions for 330 yards (9.4 avg.) and two TDs after beginning his career at Johnson C. Smith University in 2019.
- Started all 10 games in 2022, leading the Wildcats with 1,371 rushing yards and 17 TDs on 209 carries (6.6 avg.) on his way to earning second-team Division II All-America honors from the American Football Coaches Association.
 Was named the Southern Intercollegiate Athletic Conference Player of the Year and the conference's Offensive Player of the
- Year and earned first-team All-SIAC honors.

2023 SEASON: Has played in one game and has posted 5 rushing yards on three carries (1.7 avg.)...At Chicago (Sept. 10): Inactive (healthy scratch)...At Atlanta (Sept. 17): Made his NFL debut, carrying the ball three times for 5 yards (1.7 avg.).

EMANUEL WILSON'S NFL REGULAR-SEASON RUSHING/RECEIVING STATISTICS

					RUS	SHING				REC	EIVING		
DATE	TEAM	GP	GS	NO.	YDS.	AVG.	LG	TD	NO.	YDS.	AVG.	LG	TD
2023	Packers	1	0	3	5	1.7	7	0	0	0	0.0	0	0
NFL TO	DTALS	1	0	3	5	1.7	7	0	0	0	0.0	0	0

EMANUEL WILSON'S NFL REGULAR-SEASON RETURN STATISTICS

			KICKOFF	RETURNS					PUNT RETU	IRNS		
DATE	TEAM	RET.	YDS.	AVG.	LG	TD	NO.	FC	YDS.	AVG.	LG	TD
2023	Packers	0	0	0.0	0	0	0	0	0	0.0	0	0
NFL T	DTALS	0	0	0.0	0	0	0	0	0	0.0	0	0

SINGLE-GAME HIGHS: RUSHING/RECEIVING

Rush Attempts	3 at Atlanta Falcons, Sep 17, 2023	Longest Runs	7 at Atlanta Falcons, Sep 17, 2023
Rushing Yards	5 at Atlanta Falcons, Sep 17, 2023		3 at Atlanta Falcons, Sep 17, 2023
		All-Purpose Yards	5 at Atlanta Falcons, Sep 17, 2023

				RUS	SHING				REC	EIVING		
DATE	OPPONENT	P/S	NO.	YDS.	AVG.	LG	TD	NO.	YDS.	AVG.	LG	TD
09/10	at Bears					ON	INACTI	VE LIST				
09/17	at Falcons	Р	3	5	1.7	7	0	0	0	0.0	0	0
2023 TOT	ALS	1-0	3	5	1.7	7	0	0	0	0.0	0	0



Ht: 6-1 | Wt: 230 | Born: September 26, 1994 | NFL Games Played/Started: 93/27 | Acquired: FA-22 (PS-N0)

AT A GLANCE

- Was signed by Green Bay off the New Orleans Saints' practice squad on Oct. 4, 2022, and went on to tie for the team lead with a career-high 13 tackles on special teams in 13 games played.
 In his first six seasons in the NFL, appeared in 91 regular-season games with 27 starts for the Minnesota Vikings (2017-20), Philadelphia Eagles (2021), Houston Texans (2021) and Packers (2022), recording 258 tackles (138 solo), nine sacks, four interceptions, nine passes defensed, two forced fumbles and three fumble recoveries.
 Posted 39 special teams tackles from 2017-22, good for No. 11 in the NFL among linebackers over that span. According to TruMedia, was one of only four players in the NFL to post 250-plus tackles on defense and 35-plus tackles on special teams from 2017-22.

- According to Humetia, was one of only four pages in the Hir to page text place text place text place text place in tackles (121), sacks (three) and INTs (three), the only player in the NFL to register 100-plus tackles, three-plus sacks and three-plus INTs in 2020. Played in 38 games with 24 starts in his three seasons at the University of Cincinnati, earning first-team All-American Athletic Conference honors as a senior and recording 265 tackles (129 solo), 14% tackles for loss, three sacks, four passes defensed, the university of the sacks for loss. three forced fumbles and seven fumble recoveries during his career.

2023 SEASON: Has played in both games, recording two tackles (both assisted) on defense and one special teams tackle...At Chicago (Sept. 10): Played 10 snaps on defense and 19 on special teams. Recorded two tackles on defense (both assisted) and one tackle on special teams that pinned Chicago at its 11-yard line on a kickoff...At Atlanta (Sept. 17): Played 18 special teams snaps.

REGULAR-SEASON COMPARISON: DEFENSIVE - NEW ORLEANS SAINTS

				1	ACKLES								Ν	AISC	
DATE	OPP	W/L	GP/GS	TOT	SOLO	ASST	SACK	YDS.	INT	TFL	PD	QBH	TD	FF	FR
9/11/17	MIN vs. NO	Ŵ	Р	0	0	0	0.0	0.0	0	0	0	0	0	0	0
10/28/18	MIN vs. NO	L	Р	1	0	1	0.0	0.0	0	0	0	0	0	0	0
12/25/20	MIN @ NO	L	S	9	6	3	0.0	0.0	0	0	2	0	0	0	0
TOTALS		1/2	3/1	10	6	4	0.0	0.0	0	0	2	0	0	0	0

ERIC WILSON'S NFL REGULAR-SEASON DEFENSIVE STATISTICS

							_		_																	_	_
								KLES	_			_	TERC	_	_	_			_			_	ST		_	MIS	i C
YEAR	TEAM	GP	GS	TK	S	Α	TFL	YDS	SK	YDS	QBH	NO	YDS	LG	TD	PD	FF	FR	TD	YDS	TK	S	A	FF	FR	S	A
2017	Vikings	16	0	0	0	0	0	0	0.0	0.0	0	0	0	0	0	0	0	0	0	0	8	5	3	1	0	0	0
2018	Vikings	16	4	32	23	9	4	18	2.0	13.0	5	0	0	0	0	0	0	0	0	0	10	8	2	0	0	0	0
2019	Vikings	16	6	57	32	25	6	28	3.0	24.0	5	0	0	0	0	0	0	0	0	0	5	4	1	0	1	0	0
2020	Vikings	16	15	121	62	59	8	36	3.0	14.5	9	3	23	16	0	8	1	2	0	7	1	0	1	0	0	0	0
2021	Eagles	7	2	43	18	25	1	3	0.0	0.0	1	1	7	7	0	1	0	0	0	0	0	0	0	0	0	0	0
2021	Texans	7	0	1	1	0	0	0	0.0	0.0	0	0	0	0	0	0	0	0	0	0	2	1	1	0	0	0	0
2021	TOTAL	14	2	44	19	25	1	3	0.0	0.0	1	1	7	7	0	1	0	0	0	0	2	1	1	0	0	0	0
2022	Packers	13	0	4	2	2	1	2	1.0	2.0	0	0	0	0	0	0	0	0	0	0	13	7	6	0	0	0	0
2023	Packers	2	0	2	0	2	0	0	0.0	0.0	0	0	0	0	0	0	0	0	0	0	1	1	0	0	0	0	0
NFL TO	DTALS	93	27	260	138	122	20	87	9.0	53.5	20	4	30	16	0	9	1	2	0	7	40	26	14	1	1	0	0


RIC WILSON'S NFL POSTSEASON DEFENSIVE STATISTICS

							TACKI	.ES			IN	ITERC	EPT		IS							S 1	ſ		MI	SC
YEAR	TEAM	GP	GS	ΤK	S	A TF	L YDS	SK	YDS	QBH	NO	YDS	LG	TD	PD	FF	FR	TD	YDS	TK	S	Α	FF	FR	S	Α
2017	Vikings	2	0	0	0	0	0 0	0.0	0.0	0	0	0	0	0	0	0	0	0	0	1	0	1	0	0	0	0
2019	Vikings	2	2	13	9	4	0 0	0.0	0.0	1	0	0	0	0	0	0	0	0	0	0	0	0	0	0	0	0
NFL TO	OTALS	4	2	13	9	4	0 0	0.0	0.0	1	0	0	0	0	0	0	0	0	0	1	0	1	0	0	0	0

SINGLE-GAME HIGHS: DEFENSIVE

SINGLE-GAME	HIGHS: DEFENSIVE		
Total Tackles	13 vs. Detroit Lions, Nov 08, 2020 12 vs. Chicago Bears, Dec 29, 2019	Interceptions	1 vs. Kansas City Chiefs, Oct 03, 2021 1 vs. Detroit Lions, Nov 08, 2020
Solo Tackles	8 vs. Detroit Lions, Nov 08, 2020		2 more at 1.
	7 vs. Chicago Bears, Dec 29, 2019	Interception Return Yards	16 vs. Detroit Lions, Nov 08, 2020
	1 more at 7.		7 vs. Kansas City Chiefs, Oct 03, 2021
Sacks	2.0 vs. Oakland Raiders, Sep 22, 2019		1 more at 7.
	1.0 at Buffalo Bills, Oct 30, 2022	Special Teams Tackles	3 at Detroit Lions, Nov 06, 2022
	5 more at 1.0.		2 at Chicago Bears, Dec 04, 2022
Passes Defensed	2 at New Orleans Saints, Dec 25, 2020		5 more at 2.
	1 vs. Kansas City Chiefs, Oct 03, 2021	Special Teams Forced Fumbles	1 vs. Cincinnati Bengals, Dec 17, 2017
	6 more at 1.		1 vs. Denver Broncos, Nov 17, 2019
Forced Fumbles	1 vs. Green Bay Packers, Sep 13, 2020	Longest Opp Fumble Return	4 at Green Bay Packers, Nov 01, 2020
Fumble Recoveries	1 at Green Bay Packers, Nov 01, 2020		3 vs. Atlanta Falcons, Oct 18, 2020
	1 vs. Atlanta Falcons, Oct 18, 2020		
Tackles For Loss	3 at Detroit Lions, Dec 23, 2018		
	2 at Detroit Lions, Jan 03, 2021		
	3 more at 2.		

DATE OPPONENT	P/S	TK S A	SK YDS	INT	PD	FF	FR
09/10 at Bears	Р	202	0.0 0.0	0	0	0	0
09/17 at Falcons	Р	000	0.0 0.0	0	0	0	0
2023 TOTALS	2-0	202	0.0 0.0	0	0	0	0



- Appeared in 40 games with 36 starts in four seasons with the Tigers, finishing his career with 152 tackles (91 solo), 30 tackles for a loss, 15 sacks, 23 OB hurries, six passes defensed, three forced fumbles and three fumble recoveries.
 Earned third-team All-Southeastern Conference honors from Phil Steele's College Football as a senior in 2022 after recording career highs in sacks (six), tackles for a loss, 11/9) and QB hits (10).
 Started all 13 games as a junior in 2021 and earned All-SEC honorable mention from Pro Football Focus after posting a career-high 91 biologue with fine code and 916 bollogue and 916 b
- high 61 tackles (34 solo) along with five sacks and 8½ tackles for a loss. Was named to the SEC All-Freshman team in 2020, finishing the season with 42 tackles (19 solo) and a team-high 9½ tackles
- for a loss (No. 3 in the conference).
- » Selected by the Packers in the fourth round (No. 116 overall) of the 2023 NFL Draft, the fifth defensive lineman to be drafted by Green Bay out of Auburn in team history. Earned first-team all-state honors at Archer High School (Lawrenceville, Ga.), where he helped the Tigers advance to the Class
- 7A state semifinals

2023 SEASON: Has played in both games and has one assisted tackle...At Chicago (Sept. 10): Played 36 snaps on defense and recorded an assisted tackle in his NFL debut...At Atlanta (Sept. 17): Played 36 defensive snaps.

COLBY WOODEN'S NFL REGULAR-SEASON DEFENSIVE STATISTICS

							1	ACKL	.ES			IN	ITERC	EPT		S							S 1			MI	SC
YEAR	TEAM	GP	GS	TK	S	A	TFL	YDS	SK	YDS	QBH	NO	YDS	LG	TD	PD	FF	FR	TD	YDS	ΤK	S	Α	FF	FR	S	Α
2023	Packers	2	0	1	1	0	0	0	0.0	0.0	0	0	0	0	0	0	0	0	0	0	0	0	0	0	0	0	0
NFL T	DTALS	2	0	1	1	0	0	0	0.0	0.0	0	0	0	0	0	0	0	0	0	0	0	0	0	0	0	0	0

SINGLE-GAME HIGHS: DEFENSIVE

1 at Chicago Bears, Sep 10, 2023 Total Tackles

Solo Tackles

1 at Chicago Bears, Sep 10, 2023

DATE OPPONENT	P/S	TK S A SK YDS INT PD FF F	R
09/10 at Bears	Р	1 1 0 0.0 0.0 0 0 0	0
09/17 at Falcons	Р	0 0 0 0.0 0.0 0 0 0	0
2023 TOTALS	2-0	1 1 0 0.0 0.0 0 0 0	0



- » Appeared in 16 games as a rookie and recorded 15 tackles (eight solo), 1½ sacks, three QB hits, a pass defensed and a forced fumble
- 33 Was one of two rookie defensive linemen (Dallas DE Sam Williams) to record at least one sack, one forced fumble and three QB hits in 2022 (Stathead.com).
- » Earned second-team All-America honors from The Associated Press, first-team All-SEC recognition from the coaches and second-team AP All-SEC honors in 2021
- » Was part of a Georgia defense that ranked No. 1 in the country in 2021 in points allowed (10.2 ppg) and helped the Bulldogs win their first national championship since 1980. » Attended Towers High School (Decatur, Ga.) and earned Class 3A all-state honors as a senior in 2016 from the Atlanta
- Journal-Constitution and the Georgia Sportswriters Association.

2023 SEASON: Has played in both games, recording six tackles (two solo), a team-high 1.5 sacks, two tackles for a loss and two quarterback hits...At Chicago (Sept. 10): Played 30 defensive snaps while recording three tackles (two solo), 1.5 sacks (career high) and two tackles for a loss (career high). Sacked OB Justin Fields for an 11-yard loss on first down that led to a three-and-out by Chicago. Split another_sack with DL kenny Clark, who forced a fumble by Fields on the play that was recovered by CB Rasul Douglas. Collected his second TFL when he brought down Fields for a 1-yard loss on a first-down rush in the fourth quarter ... At Atlanta (Sept. 17): Played 48 snaps on defense, recording three tackles (all assisted).

DEVONTE WYATT'S NFL REGULAR-SEASON DEFENSIVE STATISTICS

	TACKLES INTERCEPTIONS													ST	MI	SC											
YEAR	TEAM	GP	GS	TK	S	A	TFL	YDS	SK	YDS	QBH	NO	YDS	LG	TD	PD	FF	FR	TD	YDS	TK	S	Α	FF	FR	S	Α
2022	Packers	16	0	15	8	7	0	0	1.5	6.5	3	0	0	0	0	1	1	0	0	0	0	0	0	0	0	0	0
2023	Packers	2	0	6	2	4	2	12	1.5	11.0	2	0	0	0	0	0	0	0	0	0	0	0	0	0	0	0	0
NFL TO	DTALS	18	0	21	10	11	2	12	3.0	17.5	5	0	0	0	0	1	1	0	0	0	0	0	0	0	0	0	0

SINGLE-GAME HIGHS: DEFENSIVE

Total Tackles	3 at Atlanta Falcons, Sep 17, 2023 3 at Chicago Bears, Sep 10, 2023
Solo Tackles	2 at Chicago Bears, Sep 10, 2023 2 at Washington Commanders, Oct 23, 2022

Sacks	
Tackles	For Loss

1.5 at Chicago Bears, Sep 10, 2023 1.0 vs. Detroit Lions, Jan 08, 2023 2 at Chicago Bears, Sep 10, 2023

DATE OPPONENT	P/S	TK S A S	K YDS	INT	PD	FF	FR
09/10 at Bears	Р	3211.	5 11.0	0	0	0	0
09/17 at Falcons	Р	3030.	0.0	0	0	0	0
2023 TOTALS	2-0	6241.	5 11.0	0	0	0	0