
REGULAR SEASON WEEK EIGHT NEW ORLEANS SAINTS AT MINNESOTA VIKINGS





U.S. BANK STADIUM || 10.28.18





WEEK 8 - NEW ORLEANS SAINTS AT MINNESOTA VIKINGS

SUNDAY, OCTOBER 28, 2018 - US.BANK STADIUM - 7:20 P.M. CT - NBC - VIKINGS,1RMG,COM

2018 VIKINGS SCHEDULE

REGULAR SEASON (4-2-1)

| Week) Date Opponent | | Time (CT) | <u>TV</u> | |
|---------------------|------------------|---------------------|-----------|----------|
| I | 1) 9/9 (Sun.) | SAN FRANCISCO | Noon | W, 24-16 |
| I | 2) 9/16 (Sun.) | at Green Bay | Noon | T, 29-29 |
| I | 3) 9/23 (Sun.) | BUFFALO BILLS | Noon | L, 27-6 |
| I | 4) 9/27 (Thurs.) | at Los Angeles Rams | 7:20 p.m. | L, 38-31 |
| I | 5) 10/7 (Sun.) | at Philadelphia | 3:25 p.m. | W, 23-21 |
| I | 6) 10/14 (Sun.) | ARIZONA | Noon | W, 27-17 |
| I | 7) 10/21 (Sun.) | at New York Jets | Noon | W, 37-17 |
| I | 8) 10/28 (Sun.) | NEW ORLEANS | 7:20 p.m. | NBC |
| I | 9) 11/4 (Sun.) | DETROIT | Noon | FOX |
| I | 10) 11/11 (Sun.) | BYE WEEK | | |
| I | 11) 11/18 (Sun.) | at Chicago | Noon* | FOX |
| I | 12) 11/25 (Sun.) | GREEN BAY | 7:20 p.m. | NBC |
| I | 13) 12/2 (Sun.) | at New England | 3:25 p.m. | FOX |
| I | 14) 12/10 (Mon.) | at Seattle | 7:15 p.m. | FOX |
| I | 15) 12/16 (Sun.) | MIAMI | Noon* | CBS |
| I | 16) 12/23 (Sat.) | at Detroit | Noon* | FOX |
| I | 17) 12/30 (Sun.) | CHICAGO | Noon* | FOX |
| I | Home games capit | alized | | |
| | | | | |

WEEKLY MEDIA SCHEDULE

Tuesday, October 23

No access

Wednesday, October 24

10:00 a.m. - Zimmer press conference

11:05 a.m. - Open locker room - Kirk Cousins available

*Game-time subject to change due to flexible scheduling

1:00 p.m. - Practice (Filming available at beginning)

Thursday, October 25

10: 15 a.m. – Mike Priefer press conference

11:05 a.m. - Coordinators press conferences and open locker room

1:00 p.m. – Practice (Filming available at beginning)

Friday, October 26

11:00 a.m. - Practice (Filming available at beginning)

12:30 p.m. – Zimmer press conference and open locker room

Saturday, October 27

No access

Sunday, October 28

7:20 p.m. CT - New Orleans Saints at Minnesota Vikings on NBC

Monday, October 29

12:15 p.m. - Open locker room

2:00 p.m. – Zimmer press conference

*Practice open to media at the beginning

Reminder - No tweeting from practice field during open portion of practice and no live streaming during any Vikings media availbilities unless previously approved

STAT OF THE WEEK

Vikings WR Adam Thielen's 7 consecutive games with 100+ receiving yards trails only Calvin Johnson's 8 straight games in 2012 for the most in NFL history.

Streaks of 100-yard receiving games, NFL all-time

| Rk) Player, Team, Year | Games |
|------------------------------------|-------|
| 1) Calvin Johnson, Detroit, 2012 | 8 |
| 2t) Adam Thielen, Minnesota, 2018 | 7 |
| 2t) Demaryius Thomas, Denver, 2014 | 7 |
| 2t) Michael Irvin, Dallas, 1995 | 7 |
| 2t) Bill Groman, Houston, 1961 | 7 |
| 2t) Charley Hennigan 1961 | 7 |

GAME SUMMARY

The Minnesota Vikings (4-2-1) host the New Orleans Saints (5-1) at U.S. Bank Stadium for the 3rd time since Week 1 of last season. The game, scheduled to kick off at 7:20 p.m. CT, is the 34th contest between the two franchises and the 18th played in Minnesota.

The Saints are coming off a 24-23 road win over Baltimore, their 5th consecutive win, the 2nd-longest active streak in the NFL (Rams, 7). The Vikings captured their 3rd straight victory in a 37-17 road victory at the New York Jets, giving Minnesota a 7-1 record in October the last 2 seasons (4-1 in 2017, 3-0 in 2018).

Minnesota enters Week 8 ranking 13th in the NFL in total yards per game with a 380.4 mark through 7 games. Vikings QB **Kirk Cousins** has thrown for 1,921 yards, the 2nd-highest total in the NFL. Cousins is 1 of 4 QBs (Jared Goff, Philip Rivers and Matt Ryan) league wide to rank in the top 10 in each of the following categories - completion percentage, passing yards and

WR Adam Thielen is on a record-breaking pace, recording 67 receptions (1st in the NFL), the most in NFL history through the 1st 7 games of a season. Thielen's 822 receiving yards, also 1st in the NFL, is tied for the 4th most through the 1st 7 games of a season in NFL history. Thielen and Stefon Diggs, who ranks 7th in the NFL with 48 receptions, are the WR duo in the NFL to rank in the top 15 in catches this season.

The Vikings defense, which ranks 11th in yards allowed (345.9 per game) in 2018, has held opponents to a 23.4%-3rd down conversion rate, the lowest in the NFL. Vikings DE Danielle Hunter is tied for 2nd in the NFL with 7.5.

BROADCAST COVERAGE

NATIONAL TELEVISION: NBC

Play-by-Play: Al Michaels Analyst: Cris Collinsworth

Sideline: Michele Tafova

NATIONAL TELEVISION: WESTWOOD ONE SPORTS Play-by-Play: Tom McCarthy Analyst: Jason Taylor

LOCAL RADIO: KFAN-FM 100.3/KTLK-AM 1130

Play-by-Play: Paul Allen Analyst: Pete Bercich Sideline Reporters: Greg Coleman and Ben Leber

Pre-Game Show: Mike Mussman - 5:00 p.m. CT

KFAN and KTLK serve as the flagship stations for the 72-station, 5-state Vikings Radio Network.

NORSEMAN NOTABLES

- WR Adam Thielen has totaled 7 games with at least 100 receiving yards, trailing only Randy Moss - 8 in 2003, 8 in 2000, 7 in 2002, 7 in 1999 - for the most in a single season in Vikings history.
- Thielen's 3 games with at least 10 receptions this season trails only Cris Carter in 1994 (4) and 1995 (4) for the most games with 10+ catches in a single season.
- CB Trae Waynes recorded 4 passes defensed at the New York Jets (10/21/18), tied for the most in a single game by any player this season.
- DE **Danielle Hunter** is the only player in the NFL to record at least a half sack in every game in 2018.
- TE Kyle Rudolph has started a league-leading (among TEs) 56 consecutive games, which is the longest streak for any TE all-time in Vikings team history and has caught 17 TD passes since the start of the 2016 season, tied with Jimmy Graham and Cameron Brate for the most among all TEs.
- Since the start of the 2017 season, S Harrison Smith has 7 INTs and 4.5 sacks, the only player in the NFL to have at least 5 INTs and at least 3.0 sacks in that span.
- QB Kirk Cousins' 2,162 passing yards are the 2nd-most passing yards through 7 games to start a season, trailing Daunte Culpepper in 2004 who threw for 2,180 yards. Cousins needs 188 yards to set a team record for the most passing yards through 8 games to start a season.
- WR Stefon Diggs' 48 receptions are tied for 7th in the NFL this season and the 5th most in team history through 7 games to start a season, trailing Randy Moss (49 in 2002), Percy Harvin (53 in 2012), Cris Carter (55 in 1994) and Adam Thielen (67 in 2018).
- Rudolph (350 receptions) ranks 8th all-time in team history, Diggs (248 receptions) ranks 15th all-time in team history and Thielen (247 receptions) ranks 16th all-time in Vikings history.





Our hearts go out to Jeanette and the entire Sparano family as we all mourn the loss of Tony. Tony was a passionate and driven individual who cared deeply about his family, and especially enjoyed spending time with his grandchildren. Tony's presence within the Vikings organization will be deeply missed. We are only thinking of Tony's family during this incredibly difficult time. We ask that the entire NFL and Vikings family keep the Sparanos in their thoughts.

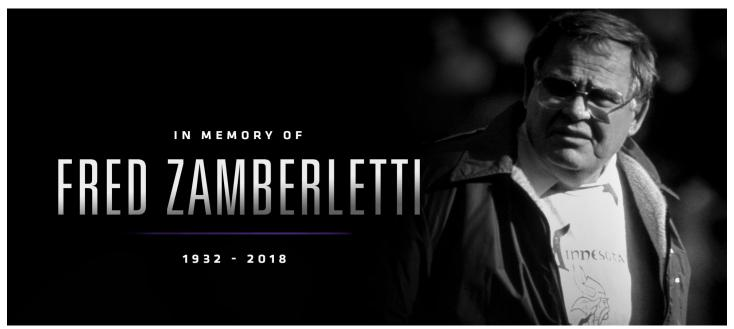
- Vikings Owners Mark and Zygi Wilf - 7/22/18

I love Tony Sparano. He was a great teacher, a grinder of a worker and had a toughness and fighting spirit that showed in our linemen. He was a great husband, father and grandfather and a great friend to me. This is just sinking in for us but Tony will be sorely missed by all.

- Vikings Head Coach Mike Zimmer - 7/22/18

I am at a loss for words with Tony's sudden passing. Tony loved the game of football and his players. More importantly, he was a strong man of faith who treasured his family. My heart is with the Sparanos today. As an organization we will support them in whatever ways we can.

- Vikings General Manager Rick Spielman - 7/22/18



The Minnesota Vikings family is devastated by the loss of our dear friend Fred Zamberletti. Fred was a staple of the franchise since its founding, helping build the Vikings from an expansion club in 1961 to a team ingrained in the fabric of life for Minnesota and the Upper Midwest. Fred worked tirelessly, at one point building a streak of 1,049 consecutive Vikings games attended, and was loved by everyone throughout the organization – players, coaches, and staff. He cared deeply about the health of his players as well as their lives off the field. With his incredible stories and his passion for the team, he was respected by us as owners. Each of us inside the Vikings has our own personal memories we shared with Fred and those will never be forgotten. Our thoughts are with the entire Zamberletti family.

- Vikings Owners Zygi and Mark Wilf - 9/2/18

Fred Zamberletti was the epitome of a Minnesota Vikings icon. He was more to players than just an athletic trainer; he was a friend, a mentor and a father figure who earned respect and admiration from everyone he encountered. If there was a category in the Hall of Fame for athletic trainers, Fred would be at the top of the list for inductees. We will miss him dearly.

- Vikings General Manager Rick Spielman - 9/2/18

When I reflect upon the legacy of Fred Zamberletti, I think of a man who was loyal, intelligent, hard-working, tough, and dedicated. Fred was a true Renaissance man. He was incredibly knowledgeable about wide-ranging subjects and could capture your attention with his storytelling ability. We rarely discussed football and primarily focused on family, faith, music and life. Fred had a powerful and unique ability to relate to everyone and was a man with a huge heart who deeply loved God and spent every day striving to make the world a better place. My prayers are with the Zamberletti family.

- Vikings Chief Operating Officer Kevin Warren - 9/2/18

HEAD COACH MIKE ZIMMER



NFL Head Coach: 5th year Overall NFL Experience: 25th Year Coaching Experience: 40th Year **Overall NFL Record:** 44-29-1 (.603)

Postseason: 1-2 (.333)

Record with MIN: 44-29-1 (.603)

Zimmer's Background **Plaver** 1974-76 .. Illinois State (QB/LB) Coach 1979-80 Missouri (Assistant Coach) 1981-82 Weber State (Assistant Coach 1983-88 Weber State (Defensive Coordinator) 1989-93 Washington State (Defensive Coordinator) 1994-1999... Dallas Cowboys (Assistant Coach) Dallas Cowboys (Defensive Coordinator) Atlanta Falcons (Defensive Coordinator) 2000-06.. 2007 Cincinnati Bengals (Defensive Coordinator) 2008-13... . Minnesota Vikings (Head Coach) 2014-..

| ZIMMER'S COACHING BACKGROUND | | | | | | | | |
|------------------------------|------------------|------------------|--------|---|---------------------------------|--|--|--|
| Year | | Position | W-L-T | Result | NFL Ranking Yds/Off Pts allowed | | | |
| 1979 | Missouri | Assistant Coach | 7-5 | Hall of Fame Bowl (W) | | | | |
| 1980 | Missouri | Assistant Coach | 8-4 | Liberty Bowl (L) | | | | |
| 1981 | Weber State | Assistant Coach | 7-4 | | | | | |
| 982 | | | | | | | | |
| 983 | | Def. Coordinator | 6-5 | | | | | |
| 984 | | | | | | | | |
| 985 | Weber State | Def. Coordinator | 6-5 | | | | | |
| 986 | Weber State | Def. Coordinator | 3-8 | | | | | |
| 987 | Weber State | Def. Coordinator | 10-3 | FCS Playoffs – 2nd Round | | | | |
| 988 | Weber State | Def. Coordinator | 5-6 | | | | | |
| 989 | Washington State | Def. Coordinator | 6-5 | | | | | |
| 990 | Washington State | Def. Coordinator | 3-8 | | | | | |
| 991 | Washington State | Def. Coordinator | 4-7 | | | | | |
| 992 | Washington State | Def. Coordinator | 9-3 | | | | | |
| 993 | Washington State | Def. Coordinator | 5-6 | | | | | |
| 994 | Dallas | DRs | 12-4 | NEC East Champs NEC Championship Game | | | | |
| 995 | Dallas | DBs | 12-4 | NFC East Champs, Super Bowl XXX Champions | | | | |
| 996 | | DBs | 10-6 | NFC East Champs, Divisional | | | | |
| 997 | Dallas | DBs | 6-10 | | | | | |
| 998 | Dallas | DBs | 10-6 | NFC East Champs, Wild Card | | | | |
| 999 | Dallas | DBs | 8-8 | Wild Card | | | | |
| 2000 | | Def. Coordinator | 5-11 | | 19/21 | | | |
| 2001 | Dallas | Def. Coordinator | 5-11 | | 4/19 | | | |
| 002 | Dallas | Def. Coordinator | 5-11 | | 18/12 | | | |
| .003 | Dallas | Def. Coordinator | 10-6 | NFC East Champs, Wild Card | 1/4 | | | |
| 004 | Dallas | Def. Coordinator | 6-10 | | 16/27 | | | |
| 005 | | | | | | | | |
| 006 | Dallas | | 9-7 | Wild Card | 13/21t | | | |
| 007 | | | | | | | | |
| 800 | Cincinnati | Def. Coordinator | 4-11-1 | | 12/1 | | | |
| 009 | Cincinnati | Def. Coordinator | 10-6 | AFC North Champs, Wild Card | 4/8t | | | |
| 2010 | | | | | | | | |
| 011 | | | | Wild Card | | | | |
| 012 | | | | Wild Card | | | | |
| 013 | Cincinnati | Def Coordinator | 11-5 | AFC North Champs, Wild Card | 3/4 | | | |
| 014 | Minnesota | Head Coach | 7-9 | | 14 /13 | | | |
| 015 | Minnesota | Head Coach | 11-5 | NFC North Champs, Wild Card | 13/9 | | | |
| 016 | | | | W C North Champs, who card | | | | |
| 2017 | Minnesota | Head Coach | 13-3 | NFC North Champs, NFC Championship Game | 1/1 | | | |
| 2017 2018 | Minnecota | Head Coach | | | 11/15 | | | |

2018 VIKINGS COACHING STAFF

COORDINATORS



JOHN DEFILIPPO Offensive Coordinator Coaching Experience: 19th Season NFL Experience: 12th Season Vikings Experience: 1st Season



GEORGE EDWARDS Defensive Coordinator Coaching Experience: 29th Season NFL Experience: 21st Season Vikings Experience: 5th Season



MIKE PRIEFER Special Teams Coordinator Coaching Experience: 25th Season NFL Experience: 17th Season Vikings Experience: 8th Season

ASSISTANT COACHES

CLANCY BARONE Co-Offensive Line Coach **TODD DOWNING** Tight Ends Coach **RYAN FICKEN** Assistant Special Teams Coach **JERRY GRAY** Defensive Backs Coach **DARRELL HAZELL** Wide Receivers Coach **ELLIS HILL** Assistant Strength & Conditioning Coach JEFF HOWARD Defensive Assistant/Assistant Defensive Backs* **ANDREW JANOCKO** Co-Offensive Line Coach* **DERIK KEYES** Assistant Strength & Conditioning Coach **CHAZ MAHLE** Assistant Strength & Conditioning Coach **TERENCE NEWMAN** Nickel/Defensive Backs Coach **ANDRE PATTERSON** Defensive Line Coach **DREW PETZING** Assistant Quarterbacks Coach* **KENNEDY POLAMALU** Running Backs Coach **NICK RALLIS** Defensive Quality Control* **ROBERT RODRIGUEZ** Assistant Defensive Line Coach* **KEVIN STEFANSKI** Quarterbacks Coach MARK UYEYAMA Head Strength & Conditioning Coach **ADAM ZIMMER** Linebackers Coach* *denotes in coaches booth in game

HEAD COACH MIKE ZIMMER

MIKE ZIMMER QUOTES FROM MONDAY, OCTOBER 22, 2018

Good team win yesterday. Part of our goal this last week was to take care of the football which I thought we did well. Had four turnovers. I thought our punter, Matt Wile, had a good game. Flipped the field position. Special teams played well. It's nice to finish out the game the way we did. It will be good to get back home in front of our fans this week. We need them to be loud and rowdy on a Sunday night.

Q: With the third down defense, how much of it is what you're doing on first and second down and how much of it is the mentality of getting off the field?

A: It's hard to say. The worst thing we've been doing defensively is first and second down. We haven't been very good there. Recently, we've been better. We work real hard at third downs. We've been working real hard on first and second downs the last few weeks. Guys are executing. We change up some calls here and there every week and try to figure out what is the best way to stop them and guys have executed.

Q: When you have a streak on third down like you had going, is that a point of pride or discussed at all?

A: Not really by me. I don't really know what everybody is saying over there because I'm not. The two that they converted, one was a quarterback sneak and one was a quarterback scramble.

Q: What are some of the keys with how the young guys on defense have developed?

A: We have good coaches, number one. I think that is good. I think they're talented guys. Just because a guy isn't drafted doesn't mean he's not a good football player. Nowadays with only seven rounds, there are a lot of players that are available after the draft that have opportunities to play. We've been very fortunate. We work real hard at getting those kind of guys.

Q: What is Holton Hill showing you that has translated from when you were looking at him as an undrafted free agent?

A: Obviously, the size and speed and toughness that he has. When he gets out there, the game is not too big for him. He just goes out and plays and does his job.

Q: What is the key to get young defensive backs playing as well as they have when they come in?

A: I think the biggest thing is these guys come in and pay attention to meetings. The older guys help these guys a lot. Xavier [Rhodes], Trae [Waynes], these guys all help these young guys. Marcus Sherels, all these guys. Terence [Newman] spends a lot of time with them. All that stuff helps them when they have to get out there. I wouldn't say that Holton has everything down pat. But he has a lot of physical attributes that can translate into being a good corner and now we're working on continuing to get better on technique, get better with fundamentals, get better with the knowledge of the game. That is usually what is different for young defensive backs in general coming into the NFL. It is a lot of technique, knowledge of the game, things like that.

Q: What do you think the biggest factors were in stopping the run game yesterday?

A: So one of the things we talked about all week long was perimeter run force, because a lot of their big runs had come from bounce outs to the perimeter with [Isaiah] Crowell. Trae [Waynes] made a couple of really nice tackles coming off the perimeter, I thought we were strong at the point of attack, I thought Jaleel Johnson played well, Sheldon [Richardson] played well inside. That helps, and then the linebackers were in the right place most of the time.

Q: What has Trae Waynes done to be so effective and being able to diagnose a play so quickly in the run game?

A: Part of it is reading your keys, that's part of it, being able to read your keys. Talking about young corners, if their eyes are in the wrong place, typically wrong things happen. He still has some issues sometimes where his eyes are in the wrong place, but the majority of the time now in the last couple of years, he's been really good with looking at his key. They get in all those different formations and they got three guys over there, if you're looking at the wrong one, you're looking at the quarterback, you're looking at the running back, that's where you get in trouble. If you focus on your key, typically that gives you a good read.

Q: How do you feel about Jalyn Holmes continued progress?

A: I thought he did better. I thought he played to his strength a little bit more than trying to be somebody he's not, so I think that helped him to have a better game.

Q: What does the three-man front in the nickel package with Eric Wilson present as opposed to the four-man front?

A: There's a number of different things. Usually with a four-down front in protection they're identifying four guys and one more guy, and in the three-down front they have to identify three down and one other guy, that might be [Anthony] Barr, that might be [Eric] Kendricks, that might be [Eric] Wilson. There's different ways to rush the quarterback, but you also have other guys in coverage, so you may have a guy covering a back, covering a tight end, doubling a guy. I guess it's a little more varied.

Q: Is the Double A gap just an adjustment to the adjustment?

A: Some of it. Every team in the league now is running double A gaps, so five, six years ago, whatever it was, seven years ago when we started all that stuff, it was free runners all day long. Now [they say,] "Okay, we're going to block it this way. We're going to do this, we're going to check to that, check to a screen, do this." Gives us something else to work on, and at some point we'll be back to our old self.

Q: Play calling plays a big part in having a successful defense, but how much does it come down to just having good tacklers?

A: Big. In today's NFL, the way everybody is playing in space now, if you're not a good tackler in space it makes it really hard to be a good defensive team, because they don't bunch everything up anymore. Everything is rockets, don't block this guy and leave this guy alone, five wide receivers. Yesterday they came out in three wide receivers and two tight ends a lot, and they had maximum protections and they had no backs, all five guys out. It becomes a space game, really, and that's partly why you want to get more cover guys in there if you can.

Q: With did you see that worked so well on some of the interior runs from Latavius Murray?

A: We did a good job with cutting off the backside. The first touchdown they ran a shell coverage and I think we got on the linebacker and then he beat the safety and the second one, the long one we kind of cut them out of their gaps and he made a good cut. One guy over ran it, he made a good cut.

Q: How have you seen Pat Elflein progress?

A: Yeah, he's doing really well. I thought he played well yesterday.

Q: Are you expecting the Saints to come in with a chip on their shoulder?

A: I think the Saints will come in with a chip on their shoulder because that's who they are. They're very aggressive on defense. They're aggressive offensively. They got a good football team, so I don't know. That was a long time ago.

Q: What is it like preparing for Drew Brees?

A: It's different than it has been in the last few weeks. This guy is amazing. I've always thought when you talk about Hall of Fame quarterbacks, he's going to be one, but he's very cerebral, accurate. He's moving well in the pocket. I was watching tape today and I thought, "How old is this guy? I thought he was getting old." He moves well in the pocket. He's not really a runner, but he scrambles and usually to find guys open and he knows where to go with the football, he's extremely accurate. They've got a great scheme, all kinds of things. They've got all different kinds of personnel groups. They use their backup quarterback, [Taysom] Hill, as a tight end, they use him as a running back, they use him as a quarterback to run the options. There's a lot of different things.

Q: Have you seen any physical deterioration from Drew Brees?

A: No. He should retire too.

Q: What did you see from Danny Isidora on film?

A: One of the runs for Latavius he cut the guy out. That was who it was, on the first run he cut the guy off. The guy was inside shade on him and he cut him off and allowed him [Latavius Murray] to get up in there. He did some good things in running and was decent in the pass game.

Q: Do you have an update on Tom Compton's knee?

A: No.

Q: Is there any update on Anthony Barr or Xavier Rhodes? Q: What do you see about Drew Bree's competitiveness? A: Well, I kind of know from when my son was there and he knows and he says he's one of the most completive guys there is. It didn't matter what they were playing, he was trying to win. Whether it's games out in the yard or whatever. From what I know, I know Sean [Payton] loves him. Q: Do you see Brian O'Neill settling in on the right tackle spot? A: Yeah, I thought he played well yesterday. Physical, much better in the pass protection, good in the running game. I thought he did well.

VIKINGS-SAINTS GAME INFORMATION

SEAN PAYTON



NFL Head Coach: 12th Year Overall NFL Experience: 21st Year Coaching Experience: 30th Year Overall NFL Record: 117-77 (.603) Regular Season: 110-72 (.604) Postseason: 7-5 (.583) Record with NO: 117-77 (.601) Record vs. MIN: 4-3 (.571) College: Eastern Illinois '86

Since he was hired as head coach of the New Orleans Saints in 2006, Sean Payton has established himself as one of the most successful coaches in the NFL. Payton has led the Saints to six playoff berths, four NFC South division titles and in 2009 captured the franchise's first World Championship with a 31-17 win over the Indianapolis Colts in Super Bowl XLIV.

Payton has a 112-76 overall record (.596), including a 7-5 postseason mark (.583) after the franchise had won only one playoff game prior to his arrival. Payton holds the club's top win total and winning percentage for a head coach.

As Payton enters the 2018 campaign he continues to represent the Saints as the model of stability not only within the NFC South, as he is the longest tenured head coach within the division, but also within the National Football League as only New England's Bill Belichick (2000), Cincinnati's Marvin Lewis (2003) and Green Bay's Mike McCarthy (hired one week prior to Payton in 2006) have been with their teams longer. Payton is also one of just eight active coaches to lead a team to a Super Bowl victory. The others are Belichick, Seattle's Pete Carroll, Oakland's Jon Gruden (with Tampa Bay in 2002), Baltimore's John Harbaugh, McCarthy, Philadelphia's Doug Pederson and Pittsburgh's Mike Tomlin.

Payton's presided over the NFL's most prolific offense since his arrival, leading the league in net yards per game in 2006, 2008, 2009, 2011, 2014 and 2016, and finishing first in scoring in 2008 and 2009. These are the only six times the Saints have led the NFL in offense. Ranking in the top ten offensively every season since Payton arrived, the Saints have the third-longest streak (12 seasons) in the NFL since the 1970 AFL-NFL merger. In team history, the Saints have scored at least 45 points on 21 separate occasions with 17 of these outputs occurring under Payton's watch, including two in 2017. Defensively, New Orleans has finished in the top five twice (2010 and 2013). He has also sent a total of 44 selections to the Pro Bowl and earned the honor of coaching the NFC squad following the 2006 and 2017 seasons.

The 2017 Saints produced an 11-5 regular season record, producing their first playoff berth since 2013, behind a squad that led by QB Drew Brees offensively and DE Cameron Jordan defensively featured seven players selected to the Pro Bowl, tied for the most in club history and four draft picks selected to the PFWA All-Rookie Team, two more than any other club. In RB Alvin Kamara and CB Marshon Lattimore, the 2017 Saints were the first team to have both the Associated Press NFL Offensive Rookie of the Year and Defensive Rookie of the Year since 1967. New Orleans, one of three NFC South teams to make the postseason, upended Carolina (11-5) and Atlanta (10-6) to finish first in the division and advanced to the Divisional Playoff round after capturing a 31-26 Wild Card victory over the Panthers in the Mercedes-Benz Superdome. The Saints' bid to reach their third NFC Championship game under Payton was cut short in Minnesota, where New Orleans fell to the Vikings 29-24, after coming back from a 17-0 halftime deficit to hold a 24-23 fourth quarter lead during a thrilling battle.

Offensively, New Orleans was the only team to rank in the top five in the NFL in both rushing yards per game (129.4) and net passing yards per game (261.8), while giving up only 20 sacks, the second lowest total in the league and turning the ball over a franchise-low 18 times. Brees was selected to his clubrecord tenth Pro Bowl as a Saint as he completed 386-of-536 passes (72.0%) with 23 touchdowns, eight interceptions and a 103.9 rating. Brees' completion percentage set an NFL record. His eight picks were his lowest total as a Saint. RBs Mark Ingram II and Alvin Kamara and WR Michael Thomas provided additional highlights on offense. Kamara led the team with 1,544 total yards from scrimmage, seventh in the NFL, as he carried 120 times for 728 yards with eight touchdowns and led NFL running backs in receiving yardage with 82 grabs for 826 yards and five touchdowns. His 6.1 yards per carry led the NFL. Adding a 106-yard kickoff return for a touchdown in Week 17, the longest play in club history, he set the club rookie record for touchdowns (14). Ingram ranked second on the club with 1,540 total yards from scrimmage as he and Kamara became the first running back duo in NFL history to each reach 1,500 yards. Ingram led the team in rushing with 230 carries for a career-high 1,124 yards and career-best 12 touchdowns. Thomas set a club record with 104 receptions for 1,245 yards and five scores. In addition to Brees, Ingram, Kamara and Thomas, RG Larry Warford, a free agent acquisition, also was named to his first Pro Bowl.

The Saints defense saw improvement in virtually every major statistical category. New Orleans moved up ten spots in total defense, including from 32nd to 15th against the pass. After ranking 31st in opponent points per game in 2016, New Orleans moved up to tenth in 2017, surrendering only 20.4 points per game. Led by Jordan, a first-team Associated Press All-Pro who posted a career-high 13 sacks, New Orleans racked up 42 takedowns (tied for seventh in the NFL). Lattimore, who led NFL rookies with five interceptions, joined Jordan as a Pro Bowl selection.

PAYTON'S COACHING/PLAYING BACKGROUND

| Player (QB) |
|--------------------------------|
| 1987Chicago Bears |
| 1987Ottawa Rough Riders (CFL) |
| 1987Chicago Bruisers (AFL) |
| 1982-86Eastern Illinois |
| Coach |
| 2006-presentNew Orleans Saints |
| 2003-05 |
| 1999-2002New York Giants |
| 1997-98Philadelphia Eagles |
| 1996Illinois |
| 1994-95Miami (Ohio) |
| 1992-93San Diègo State |
| 1990-91Indiana State |
| 1988-89San Diego State |
| 3 |

VIKINGS-SAINTS CONNECTIONS

Vikings-Saints Connections

- Vikings DT Tom Johnson appeared in his first NFL action with the New Orleans Saints in 2011. Johnson played 3 seasons with the Saints from 2011-2013 after spending time in NFL Europa, the CFL and Arena League.
- Vikings LB coach Adam Zimmer got his first coaching experience from 2006-2009 with the Saints. He served as the team's assistant defensive backs coach during the team's Super Bowl season in 2009.
- Saints FB Zach Line originally entered the NFL as an undrafted free agent with the Vikings in 2013. Line played for the Vikings from 2013-16, appearing in 35 games (10 starts) with Minnesota.
- Saints CB Josh Robinson was drafted by Minnnesota in the 3rd round of the 2012 NFL Draft and played for the Vikings from 2012-15, appearing in 47 games (21 starts) with the club. Robison was also teammates with Vikings RB Latavius Murray at UCF from 2009-11.

Local Connections

- Vikings DE Danielle Hunter and Tashawn Bower attended Louisiana State University in Baton Rouge, Louisiana.
- Vikings DT Tom Johnson, T Rashod Hill and QB Kyle Sloter (later transferred to Northern Colorado) attended the University of Southern Mississippi in nearby Hattiesburg, Mississippi. Johnson is a Moss Point, Mississippi native, located on the Gulf Coast less than a 2-hour drive east of New Orleans.
- Vikings Strength & Conditioning Assistant Derik Keyes held the same title at the University of Louisiana-Lafayette in 2011 after playing S there from 2004-08. Keyes also attended Lafayette (LA) High School Vikings

College Connections

- Vikings C Pat Elflein (2012-16) attended Ohio State with Saints WR Michael Thomas (2012-15), S Von Bell (2013-15) and CB Marshon Lattimore (2015-16).
- Saints LB Manti Te'o attended the University of Notre Dame with Vikings S Harrison Smith (2009-11) and TE Kyle Rudolph (2009-10).
- Saints CB P.J. Williams (2012-2014) was teammates with Vikings RB Dalvin Cook (2014-16) and CB Xavier Rhodes (2009-12) at Florida State.
- Saints C Will Clapp (2014-17) was teammates at LSU with Vikings DEs Tashawn Bower (2013-16) and Danielle Hunter (2012-14).
- Saints DE Marcus Davenport (2014-17) was teammates with Vikings TE David Morgan (2011-15) while at Texas-San Antonio.
- Vikings T Rashod Hill (2011-15) and QB Kyle Sloter (2013-14) were teammates with Saints C Cameron Tom (2013-16) while at Southern Miss.

VIKINGS-SAINTS GAME INFORMATION

VIKINGS TOP PERFORMERS VS. SAINTS

| Anthony Barr 3 games, 22 tackles, 1.0 sack, 2 TFL, 1 INT, 2 passes defensed |
|---|
| Dalvin Cook 1 game, 22 carries, 127 rush yards, 3 receptions, 10 rec. yards |
| Kirk Cousins |
| 7 TDs, 0 INTs, 78-yard TD pass, 150.3 passer rating, 1-1 record |
| Stefon Diggs2 games, 13 receptions, 230 receiving yards, 3 TDs |
| Latavius Murray 3 games, 35 carries, 115 rush yards, 2 TDs, |
| 3 receptions, 30 receiving yards |
| Andrew Sendejo 2 games, 10 tackles, 1 INT, 2 passes defensed |
| Harrison Smith 3 games, 17 tackles, 1.0 sack, 4 passes defensed |
| Adam Thielen 3 games 15 recentions 231 receiving yards |

VIKINGS BIG DAYS VS. SAINTS

- QB Kirk Cousins registered a perfect 158.3 passer rating vs. New Orleans (11/15/15) as a member of the Redskins. Cousins threw for 324 yards, a career-high-tying 4 TDs and 0 INTs on 20-of-25 passing in a 47-14 win. In his 2nd career outing against the Saints, Cousins threw for 322 yards, 3 TDs and 0 INTs on 20-of-32 passing at New Orleans (11/19/17), a 34-31 loss.
- During his rookie campaign, Vikings LB Anthony Barr recorded his 3rd
 of 4 straight games with double-digit tackles, tallying 10 at New Orleans
 (9/21/14). Barr also added a sack and a pass defensed in what was his 3rd
 career start. In last season's Divisional Round matchup, Barr intercepted
 QB Drew Brees, the 2nd INT of his career.
- RB Dalvin Cook made his NFL debut vs. New Orleans (9/11/17) running for 127 yards on 22 carries.
- WR Stefon Diggs caught 7 passes for 93 yards and 2TDs vs. New Orleans (9/11/17), 1 of 4 career games with multi-TDs. In last season's Divisional Round game, Diggs etched his place in Vikings history snagging a 61yard walk-off TD reception, giving the Vikings a 29-24 win. Diggs totaled 137 yards and 1TD on 6 receptions in the postseason contest.
- S Harrison Smith tied his career high with 3 passes defensed in at New Orleans (9/21/14). Smith totaled 8 tackles in the contest. In last season's Divisional Round matchup, Smith recorded his lone career postseason sack.
- WR **Adam Thielen** totaled 157 yards on 9 receptions vs. New Orleans (9/11/17), the 3rd highest total in his career.

A WIN WOULD..

- Move Zimmer's home record as a head coach to 26-10 and give him his 3rd win against the Saints in his 4th game vs. the franchise.
- Give the Vikings a 5-2-1 record. The last 2 teams that had a 4-2-1 record both made the playoffs 2016 Seahawks and 2014 Bengals.
- Be the Vikings 1st 4-game win streak of the 2018 season.
- Give the Vikings their 15th win at U.S. Bank Stadium and move their overall record in their home stadium to 15-5.

VIKINGS-SAINTS SERIES

VIKINGS VS. SAINTS ALL-TIME Won 22, Lost 11, Tied 0; Home 14-3, Away 8-8

| | , ===================================== | , |
|---------------|---|-------------------|
| | VIKINGS VS. SAI | NTS |
| Year | Site | Result |
| 1968 | New Orleans | New Orleans 20-17 |
| 1970 | Minnesota | Minnesota 26-0 |
| 1971 | New Orleans | Minnesota 23-10 |
| 1972 | Minnesota | Minnesota 37-6 |
| 1974 | Minnesota | Minnesota 29-9 |
| 1975 | New Orleans | Minnesota 20-7 |
| 1976 | New Orleans | Minnesota 40-9 |
| 1978 | New Orleans | New Orleans 31-24 |
| 1980 | New Orleans | Minnesota 23-20 |
| 1981 | Minnesota | Minnesota 20-10 |
| 1983 | New Orleans | New Orleans 17-16 |
| 1985 | Minnesota | New Orleans 30-23 |
| 1986 | Minnesota | Minnesota 33-17 |
| 1987 | New Orleans# | Minnesota 44-10 |
| 1988 | Minnesota | Minnesota 45-3 |
| 1990 | Minnesota | Minnesota 32-3 |
| 1991 | New Orleans | New Orleans 26-0 |
| | Minnesota | |
| 1994 | Minnesota | Minnesota 21-20 |
| 1995 | Minnesota | Minnesota 43-24 |
| | Minnesota | |
| 2000 | Minnesota* | Minnesota 34-16 |
| 2001 | New Orleans | New Orleans 28-15 |
| 2002 | New Orleans | Minnesota 32-31 |
| | New Orleans | |
| 2005 | Minnesota | Minnesota 33-16 |
| 2008 | New Orleans | Minnesota 30-27 |
| | New Orleans& | |
| 2010 | New Orleans | New Orleans 14-9 |
| | Minnesota | |
| | New Orleans | |
| | Minnesota | |
| | Minnesota* | Minnesota 29-24 |
| #NFC Wild C | | |
| *NFC Division | nal Playoff Game | |

#NFC Wild Card Game
*NFC Divisional Playoff Game
&NFC Championship Game

VIKINGS-SAINTS SERIES NOTES

- The Saints will now have played in Minnesota 4 times in the last 8 seasons.
- The Vikings have dominated the series while playing at home, collecting a 14-3 mark in Minnesota.
- The 2 franchises have met 4 times in the postseason with Minnesota holding a 3-1 edge.

VIKINGS-SAINTS SERIES BY THE NUMBERS

| Record vs. Saints | Vikinas 22-11 |
|--------------------------------|----------------------------------|
| Last regular season game | 3 |
| Vikings largest winning margin | Vikings 45, Saints 3 (1988) |
| Saints largest winning margin | Saints 26, Vikings 0 (1991) |
| Current series streak | Vikings 2 |
| Vikings longest win streak | 6 (1970-1978) |
| Saints longest win streak | |
| Most Points, Vikings | 45 (1988) |
| Most Points, Saints | 42 (2011) |
| Most Points, both teams | 69; Vikings 38, Saints 31 (2004) |
| Fewest Points, Vikings | 0 (1991) |
| Fewest Points, Saints | 0 (1970) |
| Fewest Points, both teams | 23; Saints 14, Vikings 9 (2010) |

VIKINGS-SAINTS GAME INFORMATION

2018 INDIVIDUAL LEADERS

| 2018 | Minnesota Vikings | |
|------|----------------------|--|
| Oua | lifying Players Only | |

| | Qualifying Players Only | | | |
|------------------------|-------------------------|--------|----------|----------|
| Category | Player | Total | NFC Rank | NFL Rank |
| Scoring | Bailey | 44 . | 12t | 25t |
| Passing Yds. | Cousins | 2,162. | 2 | 3 |
| Passing TDs | Cousins | 14. | 2t | 7t |
| Passer Rating | Cousins | 101.8. | 7 | 9 |
| Completion Pct. | Cousins | 70.0 . | 4 | 5 |
| Rushing Att. | Murray | 69. | 13t | 30t |
| Rushing Yds. | Murray | 330. | 11 | 23 |
| Rushing TDs | Murray | 3 . | 5t | 13t |
| Receptions | Thielen | 67 . | 1 | 1 |
| Receiving Yds. | Thielen | 822. | 1 | 1 |
| Receiving TDs | Thielen | 5 . | 3t | 7t |
| Interceptions | Smith | 2 | 8t | 11t |
| Tackles* | Kendricks | 44 . | 17 | 37t |
| Forced Fumbles | 7 tied | 1 . | 13t | 31t |
| Opp. FR | Johnson | 2 . | 1t | 2t |
| Sacks | Hunter | 7.5 . | 2 | 2t |
| FGs Made | Bailey | 11. | 8t | 15t |
| FG Pct. | Bailey | 78.6 . | 12 | 26 |
| Net Punting Avg | | | | |
| Punt Ret. Avg. | Sherels | 8.2. | 4 | 12 |
| KO Ret. Avg. | | 28.3 . | | |

2018 New Orleans Saints

| Category | Player | Total | NFC Rank | NFL Rank |
|------------------------|-----------------|-------|----------|----------|
| Scoring | Lutz | 54 | 5t | 11t |
| Passing Yds. | Brees | 1,870 | 6 | 13 |
| Passing TDs | Brees | 13 | 4t | 9t |
| Passer Rating | Brees | 121.6 | 1 | 1 |
| Completion Pct. | Brees | 77.3 | 1 | 1 |
| Rushing Att. | Kamara | 79 | 8 | 20t |
| Rushing Yds. | Kamara | 363 | 8 | 18 |
| Rushing TDs | Kamara | 6 | 2 | 3t |
| Receptions | Thomas | 53 | 3t | 3t |
| Receiving Yds. | Thomas | 588 | 7 | 11 |
| Receiving TDs | Thomas | 4 | 6t | 11t |
| Interceptions | Hardee/Williams | 1 | 16t | 36t |
| Tackles* | Davis | 49 | 13 | 24t |
| Forced Fum. | 6 tied | 1 | 13t | 31t |
| Opp. FR | 3 tied | 1 | 5t | 12t |
| Sacks | Jordan | 5.0 | 8t | 16t |
| FGs Made | Lutz | 12 | 6t | 11t |
| FG Pct. | Lutz | 92.3 | 5t | 10t |
| Net Punting Avg | . Morstead | 44.1 | 1 | 1 |
| Punt Ret. Avg. | Kamara | 5.6 | DNQ | |
| KO Ret. Avg. | Hill | 24.3 | DNQ | |

*League Stats #Rookie

2018 WEEK EIGHT SCHEDULE

THURSDAY, OCTOBER 25 Miami at Houston......

| SUNDAY, OCTOBER 28 Philadelphia at Jacksonville (London) Baltimore at Carolina | NoonNoonNoonNoonNoon |
|--|----------------------|
| Washington at NY Giants | Noon |
| Cleveland at Pittsburgh Indianapolis at Oakland | Noon |
| San Francisco at Arizona | 3:25 |
| New Orleans at Minnesota | |

MONDAY, OCTOBER 29

New England at Buffalo......7:15

BYES: Atlanta, Dallas, LA Chargers, Tennessee

2018 STATISTICAL SNAPSHOT

| 2018 NFL rankings in parenthesis | | | | |
|----------------------------------|---------------------------------|---------------|--|--|
| <u>Vikings</u> | | <u>Saints</u> | | |
| 4-2-1 | Record | 5-1 | | |
| 177 | Total Points Scored | 204 | | |
| 25.3 (14) | Points Per Game | 34.0 (2) | | |
| 143 | First Downs | 154 | | |
| 380.4 (13) | Total Offense Per Game | 409.8 (6) | | |
| 5.7 | Avg. Yards Per PlayAvg. Yards | 6.2 | | |
| 87.4 (27) | Net Rushing Yards Per Game | 108.3 (16) | | |
| 293.0 (7) | Net Passing Yards Per Game | 301.5 (6) | | |
| 3/24 | Had Intercepted/Yards Returned | 0/0 | | |
| 9 | Total Giveaways | 6 | | |
| 19/111 | Sacks Allowed/Yards Lost | 9/71 | | |
| 30:32 | Possession Average | 32:03 | | |
| 38/101-37.6% | Third Down Efficiency | 30/71-43.3% | | |
| 3/6-50.0% | Fourth Down Efficiency | 7/8-87.5% | | |
| 44/346 | Penalties/Yards | 38/398 | | |
| 165 | Opp. Total Points Scored | 163 | | |
| 23.6 (14) | Opp. Points Per Game | 27.2 (27) | | |
| 138 | Opp. First Downs | 131 | | |
| 345.9 (11) | Opp. Total Offense Per Game | 366.0 (17) | | |
| 5.7 | Opp. Avg. Yards Per Play | 6.0 | | |
| 89.7 (5) | Opp. Net Rushing Yards Per Game | 72.3 (1) | | |
| 256.1 (16) | Opp. Net Passing Yards Per Game | 293.7 (28) | | |
| 45/327 | Opp. Penalties/Yards | 33/326 | | |

VIKINGS PRONUNCIATION GUIDE

 7/123
 Defensive Interceptions/Yards Returned
 2/99

 12
 Total Takeaways
 5

 21/167
 Defensive Sacks/Yards
 13/89

 +3
 Turnover Ratio
 +1

 35/41.2
 Punts/Net Punting Avg
 15/44.1

| PLAYER | PRONUNCIATION |
|----------------------|-------------------|
| Chad Beebe | B-B |
| Jeff Badet | buh-DETT |
| Tashawn Bower | tuh-SHAWN |
| Reshard Cliett | reh-SHARD KLY-ett |
| Aviante Collins | |
| Stefon Diggs | |
| Pat Elflein | ELF-line |
| Ben Gedeon | |
| Cole Hikutini | hick-uh-TEA-knee |
| Jalyn Holmes | JAY-lyn |
| Danielle Hunter | |
| Danny Isidora | |
| Linval Joseph | |
| Jayron Kearse | |
| Andrew Sendejo | |
| Marcus Sherels | SHARE-els |
| Trevor Siemian | |
| Kyle Sloter | |
| Adam Thielen | THEE-lin |
| Jack Tocho | |
| Stephen Weatherly | |
| Matt Wile | 'WHILE' |
| | |

| COACH | PRONUNCIATION |
|----------------|----------------|
| Mike Priefer | PREE-fur |
| Andrew Janocko | juh-NO-coe |
| Mark Uyeyama | ooh-ee-YAH-muh |
| Nick Rallis | |

2018 VIKINGS NOTES

ATTENDANCE

| Game | Attendance |
|----------------------------|------------|
| vs. San Francisco (9/9) | 66,673 |
| at Green Bay (9/16) | 78,461 |
| vs. Buffalo (9/23) | 66,800 |
| at Los Angeles Rams (9/27) | 72,027 |
| at Philadelphia (10/7) | 69,696 |
| vs.Cardinals (10/14) | 66,801 |
| vs. New York Jets (10/21) | 77,982 |

GJALLARHORN SOUNDERS

| Game | Sounder (Description) |
|-------------------------|--|
| vs. Jacksonville (8/18) | Joe Berger (Former Vikings G) |
| vs. Seattle (8/24) | Ryan Dungey (Motocross/Supercross Champion and Belle Plaine, MN Native) |
| vs. San Francisco (9/9) | Todd Steussie (Former Vikings T and member of 1998 team) |
| vs. Buffalo (9/23) | Zach Green (Son of the late Vikings Ring of Honor inductee Dennis Green) |
| vs. Arizona (10/14) | Chris Doleman (Pro Football Hall of Famer and Vikings ROH |
| | member who is battling glioblastoma) |

BY THE NUMBERS

17

Touchdown receptions by TE **Kyle Rudolph** since the start of the 2016 season, tied for the most among TEs in the NFL with Packers TE Jimmy Graham and Buccaneers TE Cameron Brate. Rudolph also ranks 3rd among all TEs with 168 catches in that same span

19

Career interceptions for S **Harrison Smith** since entering the League in 2012. Smith is tied for 10th in the team history for most interceptions

43

Regular-season wins by the Vikings with **Mike Zimmer** at the helm, tied for the 5th most wins in the NFL since the start of the 2014 season

40

Games to reach 200 career receptions for WR **Stefon Diggs** setting a new team record. Randy Moss and Percy Harvin are tied for the 2nd fewest games to reach 200 career receptions at 42.

44.5

Sacks for DE **Everson Griffen** since becoming a full-time starter in 2014, ranking tied for 8th in the NFL in that span

3,065

Receiving yards for WR **Adam Thielen** since the beginning of the 2016 season, 3rd in the NFL during that span, trailing Julio Jones and Antonio Brown.

VIKINGS RETURNING NUMBERS

| Starters Returning | 20 (9 offense, 11 defense) |
|--------------------|---------------------------------|
| Starters Lost | 2 (Joe Berger, Case Keenum) |
| Leading Returners | Player (Total) |
| Passing Yards | None |
| Rushing Yards | |
| Rushing TDs | Latavius Murray (8) |
| Receiving Yards | Adam Thielen (1,276) |
| Receiving TDs | Stefon Diggs & Kyle Rudolph (8) |
| Tackles | Eric Kendricks (136) |
| Sacks | Everson Griffen (13.0) |
| Interceptions | Harrison Smith (5) |
| Punt Return Yards | Marcus Sherels (372) |
| Kick Return Yards | Marcus Sherels (271) |

NEW FACES

| EDEE ACENTS/TDADES | (MAIVEDC (12) | |
|---|---------------|--|
| FREE AGENTS/TRADES | Pos | Sahaal |
| Player Dan Bailey (FA-DAL) Tom Compton (FA-CHI) | POS. | Oklahoma Stato |
| Tom Compton (FA CUI) | | Courth Daketa |
| Kirk Cousing (EA M/AS) | OL | Michigan State |
| Kirk Cousins (FA-WAS) George Iloka (FA-CIN) | QD | Poice State |
| Tom Johnson (FA-SEA) | | Southorn Mississinni |
| Prott Iones (T NVC) | DI | Pogina (Canada) |
| Brett Jones (T-NYG) David Parry (FA) | OL | Ctanford |
| Sheldon Richardson (FA-SE | | Missouri |
| Aldrick Robinson (FA-S.F.) | .A) D1 | CAALI |
| Trovor Sigmian (T-DEN) | VV ∩ | Northwestern |
| Trevor Siemian (T-DEN) Matt Wile (W-PIT) | D | Michigan |
| Matt Wile (W-FIT) | Г | IVIICIIIgaii |
| | | |
| DRAFTED ROOKIES BY | ROUND (4) | |
| DRAFTED ROOKIES BY Round) Player | Don ' | School |
| Davind\ Dlaver | Don ' | School UCF |
| Davind\ Dlaver | Don ' | School UCF Pittsburgh |
| Davind\ Dlaver | Don ' | School UCF Pittsburgh Ohio State |
| Davind\ Dlaver | Don ' | School UCF Pittsburgh Ohio State Central Michigan |
| Davind\ Dlaver | Don ' | School UCF Pittsburgh Ohio State Central Michigan California |
| | Don ' | School UCF Pittsburgh Ohio State Central Michigan California |
| Davind\ Dlaver | PosCB | School |
| Round) Player 1) Mike Hughes (IR)* 2) Brian O'Neill 4) Jalyn Holmes 5) Tyler Conklin 7) Devante Downs UNDRAFTED ROOKIES | Pos | |
| Round) Player 1) Mike Hughes (IR)* 2) Brian O'Neill 4) Jalyn Holmes 5) Tyler Conklin 7) Devante Downs UNDRAFTED ROOKIES Player Mike Boone | Pos | |
| Round) Player 1) Mike Hughes (IR)* | Pos | |
| Round) Player 1) Mike Hughes (IR)* 2) Brian O'Neill 4) Jalyn Holmes 5) Tyler Conklin 7) Devante Downs UNDRAFTED ROOKIES | PosCB | DCF |

| ROS | TER NOTES | |
|---------------------------------|-------------------------|--------------------|
| Oldest Viking Player | Tom Johnson | 34, born 8/30/84 |
| Youngest Viking Player | Holton Hill | 21, born 3/11/97 |
| Most Seasons as a Viking | Everson Griffen | 9 |
| Most NFL Seasons | Everson Griffen | |
| | Linval Joseph | 9 |
| College with the most Vikings | UCLA | 3 |
| Largest Viking | Brian O'Neill | 6-7 |
| | Linval Joseph (Weight) | 329 lbs |
| Smallest Viking | 4 tied (Height) | 5-10 |
| | Marcus Sherels (Weight) | 175 lbs |
| 1st-Round Draft Picks On Roster | 8 | Anthony Barr |
| | | Mike Hughes |
| | | Riley Reiff |
| | | Xavier Rhodes |
| | | Sheldon Richardson |
| | | Harrison Smith |
| | | Laquon Treadwell |
| | | Trae Waynes |
| Pro Bowlers | 10 | Dan Bailey |
| | | Anthony Barr |
| | | Kirk Cousins |
| | | Everson Griffen |
| | | Linval Joseph |
| | | Latavius Murray |
| | | Xavier Rhodes ' |
| | | Kyle Rudolph |
| | | Harrison Smith |
| | | Adam Thielen |
| Coaches who played in the NFL | 2 | Jerry Gray |
| | | Terence Newman |

VIKINGS NOTES

STRENGTH OF SCHEDULE

League-wide strength of schedules in 2018 based on opponents' 2017 record.

| Rank Team | Combined W-LF | ct. |
|----------------------------|---------------|-----|
| 1. Green Bay Packers | 138-118! | 539 |
| T2. Detroit Lions | | 535 |
| T2. New Orleans Saints | 137-119! | 535 |
| 4. Tampa Bay Buccaneers | 136-120 | 531 |
| T5. Cleveland Browns | 134-122 | 523 |
| T5. Los Angeles Rams | 134-122 | 523 |
| T5. Seattle Seahawks | 134-122! | 523 |
| T8. Arizona Cardinals | 133-123 | 520 |
| T8. Chicago Bears | 133-123 | 520 |
| T8. Minnesota Vikings | 133-123! | 520 |
| T8. New York Giants | 133-123 | 520 |
| 12. Carolina Panthers | 131-125 | 512 |
| 13. Atlanta Falcons | | |
| 14. Washington Redskins | 129-127 | 504 |
| T15. San Francisco 49ers | 128-128 | 500 |
| T15. Dallas Cowboys | 128-1285 | 500 |
| T15 Miami Dolphins | 128-1285 | 500 |
| 18. Buffalo Bills | | 496 |
| T19. Philadelphia Eagles | | 492 |
| T19. Kansas City Chiefs | | 492 |
| 21. Baltimore Ravens | 125-131 | 188 |
| T-22. New England Patriots | 124-132 | 184 |
| T-22. Indianapolis Colts | 124-132 | 184 |
| 24. Los Angeles Chargers | 123-133 | 180 |
| T25. New York Jets | 122-134 | 477 |
| T25. Pittsburgh Steelers | 122-134 | 477 |
| T-25. Jacksonville Jaguars | 122-134 | 477 |
| T-25. Denver Broncos | 122-134 | 477 |
| T-29. Oakland Raiders | 121-135 | 473 |
| T-29. Cincinnati Bengals | 121-135 | 473 |
| 31. Tennessee Titans | | 465 |
| 32. Houston Texans | | 453 |

2018 REGULAR SEASON HONOR ROLL

Harrison Smith - NFC Defensive Player of the Week vs. San Francisco (9/9)

- Led the team with 8 tackles and registered a sack and 2 TFL His 10.0 career sacks now make him the team's all-time leader in career sacks by a DB
- Recorded 2 takeaways, recovering a fumble on a critical goal-line stand and and nabbing a game-sealing interception late in the 4th guarter.



VIKINGS COMMUNICATIONS STAFF



Bob Hagan VP of Football/Media Comms. 612-327-7069 haganb@vikings.nfl.net



Jeff Anderson
VP of Strategic/Corporate Comms.
612-247-4482
andersonj@vikings.nfl.net



Tom West
Director of PR
612-327-7075
westt@vikings.nfl.net



Jon Ekstrom PR Manager 612-418-6265 ekstromj@vikings.nfl.net



Sam Newton Football Comms. Manager 612-965-4712 newtons@vikings.nfl.net



Danielle Burns PR Intern 612-210-0075 burnsd@vikings.nfl.net



Carly Bonk
PR Intern
612-718-4093
bonkc@vikings.nfl.net



Jackson Riebel PR Intern 612-508-7423 riebelj@vikings.nfl.net

VIKINGS TEAM NOTES

FIRST ROUND FOCUS

The Vikings feature 8 players on the roster who entered the NFL as 1st-round draft choices, 6 of which were selected by the Vikings.

VIKINGS 1ST-ROUND TALENTS

| PLAYER, TEAM | SEASON, SELECTION |
|-----------------------------|-------------------|
| Riley Reiff, Detroit | 2012, #23 |
| Harrison Smith, Minnesota | 2012, #29 |
| Sheldon Richardson, NY Jets | 2013, #13 |
| Xavier Rhodes, Minnesota | 2013, #25 |
| Anthony Barr, Minnesota | 2014, #9 |
| Trae Waynes, Minnesota | 2015, #11 |
| Laquon Treadwell, Minnesota | 2016, #23 |
| Mike Hughes, Minnesota (IR) | |

ALOHA VIKINGS

The Vikings have 11 players who have earned a combined 20 Pro Bowl honors.

PRO BOWL BERTHS AMONG VIKINGS

| PLAYER | SEASONS |
|-------------------------------------|----------------|
| Everson Griffen, DE, 3 | 2015, '16, '17 |
| Harrison Smith, S, 3 | 2015, '16, '17 |
| Anthony Barr, LB, 3 | 2015,'16,'17 |
| Kyle Rudolph, TE, 2 | 2012, '17 |
| Xavier Rhodes, CB, 2 | 2016, '17 |
| Linval Joseph, DT, 2 | 2016, '17 |
| Adam Thielen, WR, 1 | 2017 |
| Sheldon Richardson, DT, 1 (NY Jets) | 2014 |
| Latavius Murray, RB, 1 (Oakland) | 2015 |
| Dan Bailey, K, 1 (Dallas) | 2015 |
| Kirk Cousins, QB, 1 (Washington) | 2016 |
| | |

SUPER MEN

The Vikings have 3 players and 6 coaches who have been in the Super Bowl, including Head Coach Mike Zimmer, who helped Dallas claim Super Bowl XXX. The team features 3 competitors from Super Bowl 50, a pair from Denver's team and 1 from Carolina.

VIKINGS WITH SUPER BOWL EXPERIENCE

| PARTICIPANT, TEAM | SUPER BOWL |
|--------------------------------------|-------------------------------------|
| Mike Zimmer, Dallas (coach) | XXX vs. Pittsburgh |
| Jerry Gray, Tennessee (coach) | XXXIV vs. St. Louis |
| Adam Zimmer, New Orleans (coach) | XLIV vs. Indianapolis |
| Linval Joseph, NY Giants (player) | XLVI vs. New England |
| Mark Uyeyama, San Francisco (coach) | XLVII vs. Baltimore |
| Clancy Barone, Denver (coach) | XLVIII vs. Seattle; 50 vs. Carolina |
| Trevor Siemian, Denver (player) | 50 vs. Carolina |
| Mike Remmers, Carolina (player) | 50 vs. Denver |
| John DeFilippo, Philadelphia (coach) | LII vs. New England |

4 DUARTERS OR MORE

The Vikings are 3-1-1 in OT under Mike Zimmer and are 5-1-2 in the past 7.

Vikings Recent OT Games

| Game | Score |
|-------------------------|---------|
| 9/17/18 at Green Bay | 29-29 T |
| 11/6/16 vs. Detroit | 16-22 L |
| 11/8/15 vs. St. Louis | 21-18 W |
| 12/7/14 vs. NY Jets | 30-24 W |
| 10/26/14 at Tampa Bay | 19-13 W |
| 12/1/13 vs. Chicago | 23-20 W |
| 11/24/13 at Green Bay | |
| 9/9/12 vs. Jacksonville | |

TEAM RECORDS SINCE 1970 MERGER

The Vikings **422 wins** since the 1970 AFL-NFL merger rank 6th in the NFL and trail only Dallas in the NFC. The Vikings have won 18 Division titles since the 1970 season, the 5th-most among NFL teams, and have made 27 playoff appearances, the 3rd-most in the NFL and 2nd in the NFC behind only Dallas.

Wins by NFL teams since the 1970 AFL-NFL merger

| Team | Wins |
|------------------|------|
| 1) Pittsburgh | 457 |
| 2) Dallas | 437 |
| 3) Denver | 433 |
| 4) Miami | 432 |
| 5) New England | 429 |
| 6) Minnesota | 422 |
| 7) San Francisco | 407 |

Playoff berths by NFL teams since the 1970 AFL-NFL merger

| Team | Playoffs |
|-------------------|----------|
| 1) Pittsburgh | 30 |
| 2) Dallas | 28 |
| | |
| 3) Minnesota | 27 |
| 4t) San Francisco | |

Division titles by NFL teams since the 1970 AFL-NFL merger

| Icaiii | riayons |
|-------------------|---------|
| 1) Pittsburgh | 23 |
| 2t) San Francisco | 19 |
| 2t) Dallas | 19 |
| 2t) New England | 19 |
| 5) Minnesota | 18 |

HOME FIELD ADVANTAGE

The Vikings were 5-3 at U.S. Bank Stadium in the inaugural season in 2016, 7-1 in 2017 and 2-1 in 2018. The Vikings began a 2-year stint at TCF Bank Stadium in 2014 hoping to continue the strong home record they have held throughout their history. The Vikings finished 11-6 (11-5 in 2014-15) in their 17 regular season games at TCF Bank Stadium. The Vikings have amassed the 3rd-most home wins by an NFL team since the 1970 AFL-NFL merger. The club moved from Metropolitan Stadium following the 1981 season, playing at Mall of America Field at HHH Metrodome starting in 1982. The Vikings played 260 regular season and playoff games indoors, notching a 168-92 record at the Dome. In 2010 the team endured the loss of the final 2 home games of the season following the collapse of the Dome roof due to heavy snows and blizzard conditions. The Vikings played "host" to the NY Giants at Detroit's Ford Field and played the regular season home finale at TCF Bank Stadium on the University of Minnesota campus when Chicago visited for a Monday Night Football matchup on 12/20/10. The game was 29 years to the day since the last outdoor Vikings game in Minnesota, the finale at Met Stadium on 12/20/81 against KC.

Home records of NFL teams since the 1970 AFL-NFL merger

| Team | Wins |
|---------------|-----------|
| Pittsburgh | 267-104-1 |
| Denver | 260-112-4 |
| Minnesota | 252-123-1 |
| Miami | 246-126-1 |
| Dallas | 244-130 |
| New England | 242-131 |
| Green Bay | 237-131-7 |
| San Francisco | 223-146-3 |

$\underline{\textbf{Vikings best home records-regular season}}$

| ecora | |
|-------|---------------------------------|
| 8-0 | |
| 8-0 | . 9-1 w/playoffs |
| 8-0 | |
| 7-0 | |
| 7-0 | |
| 7-0 | . 9-0 w/playoffs |
| 7-0 | . , |
| | 8-0 8-0 8-0 7-0 7-0 |

COUSINS BRINGS STABILITY



Kirk Cousins comes to the Vikings with a proven track record. A 2016 Pro Bowler, Cousins had a career-best 4,917 yards passing, a mark that would have set the Vikings season record by 200 yards and did set the Washington franchise record. In his 1st start at Lambeau, he threw for 425 yards and 4 TDs, the 2nd most passing yards by a Vikings QB in the series. He became only the 6th Vikings QB to throw for 425+ yards in a game. Cousins set an NFL record at Philadelphia with his 4th straight 30+ completion game.

| CUII | ISII | יצע | NEI | TOT | ZIA |
|------|------|-----|-----|-----|-----|

| YearGP/GS | Att | Comp | Pct | Yds | TD | INT | Lg | Sk/Yds | Rtg |
|------------------------------|-------------|-------------|---------------|-------------|---------|----------|---------|----------------|--------------|
| 2012 (Was)3/1 | 48 | 33 | 68.8% | 466 | 4 | 3 | 77t | 3/27 | 101.6 |
| Playoffs1/0 | 3 | 10 | 30.0% | 31 | 0 | 0 | 15 | 0/0 | 40.0 |
| 2013 (Was)5/3 | 155 | 81 | 52.3% | 854 | 4 | 7 | 62 | 5/32 | 58.4 |
| 2014 (Was)6/5 | 204 | 126 | 61.8% | 1,710 | 10 | 9 | 81t | 8/70 | 86.4 |
| 2015 (Was)16/16 | 543 | 379 | 69.8% | 4,166 | 29 | 11 | 78t | 26/186 | 101.6 |
| Playoffs1/1 | 29 | 46 | 63.0% | 329 | 1 | 0 | 38 | 6/59 | 91.7 |
| 2016 (Was)16/16 | 606 | 406 | 67.0% | 4,917 | 25 | 12 | 80t | 23/190 | 97.2 |
| 2017 (Was) 16/16 | 540 | 347 | 64.3% | 4,093 | 27 | 13 | 74 | 41/342 | 93.9 |
| 2018 (Min)7/7 | 300 | 210 | 70.0% | 2,162 | 14 | 3 | 75t | 19/111 | 101.8 |
| Totals 69/64 | 2,396 | 1,582 | 66.0% | 18,368 | 113 | 58 | 81t | 125/958 | 94.7 |
| Playoffs 2/1 | 32 | 56 | 57.1% | 360 | 1 | 0 | 38 | 6/59 | 82.4 |
| Record as Starter: 30-32-2 (| 1-0 in 2012 | , 0-3 in 20 | 013, 1-4 in 2 | 014, 9-7 in | 2015, 8 | 3-7-1 iı | 1 2016, | 7-9 in 2017, 4 | -2-1 in 2018 |

| FIRST 8 QBS DRAFTED IN 2012 | |
|--------------------------------|----------------|
| PLAYER, TEAM | DRAFT POSITION |
| Andrew Luck, Indianapolis | 1/1 |
| Robert Griffen III, Washington | |
| Ryan Tannehill, Miami | |
| Brandon Weeden, Cleveland | 1/22 |
| Brock Osweiler, Denver | 2/57 |
| Russell Wilson, Seattle | |
| Nick Foles, Philadelphia | |
| Kirk Cousins, Washington | |

Kirk Cousins is off to the best start of a season of his career through 7 games. Cousins ranks at the top of the NFL in passing yards and in completions.

Completions

2018 NFL PASSING COMPLETIONS

Player

| Andrew Luck, Indianapolis | 203 |
|------------------------------|-------|
| 2018 NFL PASSING YARDS | |
| Player | Yards |
| Matt Ryan, Atlanta | 2,335 |
| Patrick Mahomes, Kansas City | 2,223 |
| Kirk Cousins, Minnesota | 2,162 |
| Jared Goff, LA Rams | 2,130 |

Kirk Cousins, Minnesota......210

PROVEN PASSER

Since becoming a full-time starter in 2015, Cousins ranks toward the top of the NFL among all QBs in several key statistical categories.

NFL COMPLETIONS SINCE 2015

| PLAYER, TEAM | COMPLETIONS |
|---|-------------|
| Drew Brees, New Orleans | 1,455 |
| Kirk Cousins, Washington/Minnesota | 1,342 |
| Matthew Stafford, Detroit | 1,301 |
| Philip Rivers, San Diego/LA Chargers | |
| | |
| NFL COMPLETION PERCENTAGE SINCE 2015 | |
| PLAYER, TEAMCOMPLETI | |
| Drew Brees, New Orleans | |
| Sam Bradford, Philadelphia/Minnesota/Arizona | 68.4% |
| Kirk Cousins, Washington/Minnesota | 67.5% |
| Matt Ryan, Atlanta | 67.2% |
| | |
| NFL PASSING YARDS SINCE 2015 | |
| PLAYER, TEAM | |
| Drew Brees, New Orleans | , |
| Matt Ryan, Atlanta | |
| Philip Rivers, San Diego/LA Chargers | |
| Kirk Cousins, Washington/Minnesota | |
| Tom Brady, New England | 14,777 |
| NEL 200 - VARR CAMPS CINCE 2015 | |
| NFL 300+ YARD GAMES SINCE 2015 PLAYER, TEAM | CAMES |
| | |
| Drew Brees, New Orleans Philip Rivers, San Diego/LA Chargers | |
| Kirk Cousins, Washington/Minnesota | |
| Tom Brady, New England | |
| Ben Roethlisberger, Pittsburgh | |
| ben koetilisberger, Fittsburgii | 20 |
| NFL 100+ PASSER RATING GAMES SINCE 2015 | |
| PLAYER, TEAM | GAMES |
| Drew Brees, New Orleans | |
| Tom Brady, New England | |
| Matt Ryan, Atlanta | |
| Matthew Stafford, Detroit | |
| Kirk Cousins, Washington/Minnesota | |
| • • • • • • • • • • • • • • • • • • • | |
| NFL RUSHING TDs BY QBS SINCE 2015 | |
| PLAYER, TEAM | RUSHING TDs |
| Cam Newton, Carolina | |
| Tyrod Taylor, Buffalo/Cleveland | 15 |
| | |

Kirk Cousins, Washington/Minnesota.....14

COUSINS' CAREER 4TH-QUARTER/OVERTIME COMEBACK WINS/TIES

| | | Final | Pre Drive | | Drive | Drive | | Start | Last | Drive | Net | Time |
|----------|-------------------------|--------|------------------|-----|---------|-------|--|-------|------|-------|-----|-------|
| Date | Opponent | Score | Score | QTR | Start | End | Scoring Play | LOS | LOS | Plays | Yds | Poss. |
| 12/9/12 | vs. Baltimore | 31-28 | 28-20 | 4 | 4:47 | 0:29 | Garcon 11t catch, Cousins 2pt conv. run | WR15 | BR11 | 13 | 85 | 4:18 |
| | | 31-28 | 28-28 | OT | 13:23 | 11:37 | Forbath 34 FG | BR24 | BR16 | 3 | 8 | 1:46 |
| 10/4/15 | vs. Philadelphia | 23-20 | 16-20 | 4 | 6:05 | 0:26 | Garcon 4t catch | WR10 | PE4 | 15 | 90 | 5:39 |
| 10/25/15 | vs. Tampa Bay | 31-30 | 30-24 | 4 | 2:24 | 0:24 | Reed 6t catch | WR20 | TB6 | 11 | 80 | 2:00 |
| 9/25/16 | at NY Giants | 29-27 | 26-27 | 4 | 7:53 | 1:51 | Hopkins 37 FG | WR25 | NG19 | 10 | 56 | 6:02 |
| 10/2/16 | vs. Cleveland | 31-20 | 17-20 | 41 | 1:07(3) | 10:39 | Thompson 5t catch | WR9 | CB5 | 10 | 91 | 5:28 |
| | | 31-20 | 24-20 | 4 | 6:28 | 4:25 | Jones 1t run | CB39 | CB1 | 4 | 39 | 2:03 |
| 10/30/16 | vs. Cincinnati (London) | 27-27* | 24-27 | 4 | 3:15 | 1:07 | Hopkins 40 FG | WR33 | CB22 | 10 | 45 | 2:08 |
| 12/11/16 | at Philadelphia | 27-22 | 21-22 | 4 | 4:59 | 1:53 | Thompson 25t run | WR23 | PE25 | 8 | 77 | 3:06 |
| 11/5/17 | at Seattle | 17-14 | 10-14 | 4 | 1:34 | 0:59 | Kelley 1t run | WR30 | SS1 | 4 | 70 | 0:35 |
| 9/16/18 | at Green Bay | 29-29* | 21-29 | 4 | 1:45 | :31 | Thielen 22t catch, Diggs 2pt conv. catch | MV25 | GB22 | 8 | 75 | 1:14 |

Dak Prescott, Dallas

^{* -} game resulted in a tie following OT

FAST START UNDER CENTER

Kirk Cousins has made a quick impact on the Vikings offense and carved a place in the club record books through 5 games. His 40 pass completions vs. Buffalo (9/23) set a new Vikings record and his pair of 400-yard passing games in the opening 5 games ties the team mark in 400-yard games in a season. He set an NFL mark as the 1st QB to complete 30+passes in 4 consecutive games (at Green Bay - at Philadelphia).

VIKINGS PASSING YARDS IN OPENING 7 GAMES OF A SEASON

| Player, Season | YARDS |
|--|------------|
| Daunte Culpepper, 2004 | |
| Kirk Cousins, 2018 | |
| | |
| VIKINGS PASSING YARDS IN OPENING 8 GAMES OF A | SEASON |
| Player, Season | YARDS |
| Daunte Culpepper, 2004 | |
| Kirk Cousins, 2018 (through 7 games) | |
| | |
| VIKINGS 400+ YARD PASSING GAMES IN A SEASON | |
| Player, Season | 400+ GAMES |
| Daunte Culpepper, 2004 | 2 |
| Warren Moon, 1994 | 2 |
| Kirk Cousins, 2018 | |
| | |
| VIKINGS 400+ YARD PASSING GAMES IN A CAREER | |
| Player | 400+ GAMES |
| Tommy Kramer | 4 |
| Daunte Culpepper | 2 |

Kirk Cousins2

COMPLETIONS IN A GAME BY VIKINGS

| Player | Completions |
|---------------------------------------|-------------|
| Kirk Cousins, vs. Buffalo, 9/23/18 | 40 |
| Tommy Kramer, vs. Cleveland, 12/14/80 | 38 |
| Tommy Kramer, vs. Green Bay, 11/29/81 | 38 |

30+ COMPLETIONS GAMES IN A SEASON BY VIKINGS

| 30+ COMPLETIONS GAMES IN A SEASON DT VIKINGS | |
|--|----------------------|
| Player, Season | 30+ Completion Games |
| Sam Bradford, 2016 | 6 |
| Kirk Cousins, 2018 | 4 |
| Warren Moon, 1994 | 3 |
| Brett Favre, 2009 | 3 |

NEW LOOK LINE

The 2017 Vikings line was an overhaul from the previous season and the unit came together quickly. The 2018 version has had to adapt due to injuries but will feature a core of returning vets with experience. The revamped unit helped the 2017 Vikings climb to #11 in NFL offense up from #28 in 2016. The team welcomed back 2017 regular starting center Pat Elflein to the starting lineup for 2018 in the game at Los Angeles. The 2017 All-Rookie honoree started his 1st game of 2018 and helped solidify the line on the road.

2018 Vikings Offensive Line Starters and Experience

| Player, Position | Career GP/GS | 2017 | 2018 |
|-------------------------|--------------|-------|------|
| Riley Reiff, LT^ | 96/88 | 15/15 | 5/5 |
| Tom Compton, LG* | 77/20 | 11/5+ | 7/7 |
| Pat Elflein, C^ | 19/18 | 14/14 | 5/4 |
| Brett Jones, C/G+ | 36/17 | 16/13 | 6/3 |
| Mike Remmers, RT/LG/RG^ | 55/54 | 11/11 | 7/7 |
| Rashod Hill, RT^ | 19/13 | 12/7 | 7/7 |
| Danny Isidora, G | 13/1 | 7/1 | 6/0 |
| Brian O'Neill, T | 6/2 | | 6/2 |
| Aviante Collins, T | 5/0 | 5/0 | IR |
| Nick Easton, LG^ | 23/17 | 12/12 | IR |

^- 2017 Vikings regular, * FA from Chicago, + Trade from NYG

UNDRAFTED NOT UNDESERVING

The 2018 Vikings had 3 college free agents make the 53-man roster to start the season and continued a long history of undrafted players who have made an impact on the club. The current roster is highlighted by WR Adam Thielen, who went from undrafted out of Minnesota State, Mankato to earning a practice squad spot as a rookie in 2013 and then a berth in the Pro Bowl in 2017. The Vikings have featured Hall of Famers Mick Tingelhoff and John Randle who came to the team undrafted and earned their places in Canton.

2018 Undrafted Vikings

Player, Year, School

| Marcus Sherels, 2010, Minnesota | Vikings |
|---|------------|
| Adam Thielen, 2013, Minnnesota State, Mankato | Vikings |
| Anthony Harris, 2015, Virginia | Vikings |
| C.J. Ham, 2016, Augustana (SD) | |
| Eric Wilson, 2017, Cincinnati | Vikings |
| Aviante Collins, 2017, TCU (IR) | Vikings |
| Tashawn Bower, 2017, LSU | Vikings |
| Brandon Zylstra, 2018, Concordia-Moorhead | Vikings |
| Mike Boone, 2018, Cincinnati | Vikings |
| Roc Thomas, 2018, Jacksonville State | Vikings |
| Holton Hill, 2018, Texas | Vikings |
| Tom Johnson, 2006, Southern Mississippi | Colts |
| Andrew Sendejo, 2010, Rice | Cowboys |
| Dan Bailey, 2011, Oklahoma State | Cowboys |
| Mike Remmers, 2012, Oregon State | Buccaneers |
| Kevin McDermott, 2013, UCLA | |
| Brett Jones, 2015, Regina (Canada) | Giants |
| Matt Wile, 2015, Michigan | Panthers |
| Rashod Hill, 2016, Southern Miss | Jaguars |
| Kyle Sloter, 2017, Northern Colorado | Broncos |
| | |

IT'S GOOD FOOTBALL, EH?

The Vikings feature a pair of players who began their pro careers in the CFL, DL Tom Johnson, OL Brett Jones and WR Brandon Zylstra. Jones is a native of Saskatchewan and began his career in his homeland. The Vikings have a tradition of crossover with the CFL, most notably head coach Bud Grant, who played (1953-56) and coached (1957-66) with Winnipeg, winning 4 Grey Cups as coach.

Vikings with CFL Backgrounds

| Player, CFL leam | Seasons |
|---------------------------|---------|
| Tom Johnson, Calgary | 2009-10 |
| Brett Jones, Calgary | |
| Brandon Zylstra, Edmonton | |

BIGGER'S NOT ALWAYS BETTER

The Vikings have 3 players who have been fighting an uphill battle after playing collegiately at smaller Division II or DIII institutions. Adam Thielen is the Vikings leader among the small-school players with 63 career games and 29 starts. FB C.J. Ham out started as a rookie minicamp college tryout in 2016 and WR Brandon Zylstra is entering his 1st season in the NFL after joining the Vikings after 2 years in the CFL. Zylstra had Vikings connections before joining the team in 2018. He was teammates at Augustana College in Sioux Falls, SD for 2 seasons with Vikings FB C.J. Ham before he transferred to Division III Concordia College in Moorhead, MN, a member fo the Minnesota Intercollegiate Athletic Conference. Minnesota State, Mankato and Augustana are rivals in the Northern Sun Conference where Thielen and Ham continued their days of competition, dating back to high school when Thielen's Detroit Lakes High Lakers and Ham's Duluth Denfeld High Hunters squared off as conference opponents.

DIVISION II AND DIVISION III VIKINGS

| PLAYER, SCHOOL | NFL CAREER GP/GS |
|---|----------------------|
| Adam Thielen, Minnesota State, Mankato (Div. II) | 71/37 |
| C.J. Ham, RB, Augustana (Div. II) | 23/1 |
| Brandon Zylstra, Concordia-Moorhead (Div. III); Aug | justana (Div. II)7/0 |

DIGGS THIS



The hero of the Minneapolis Miracle, Vikings WR Stefon Diggs set the Vikings record for fewest games to reach 200 receptions, achieving the feat in 40 games. Diggs set a tram record for most catches in consecutive games with 26 in 2016 (13 vs. Det., 13 at Wash.). His 13 catches in straight weeks marks the 1st time an NFL player has had 13+ catches consecutively. Diggs has 6 receiving TDs in the past 9 regular season games to tie for 3rd in the NFL over that span. Diggs and fellow WR Adam Thielen have

had a pair of games in 2018 where they both broke the 100-yard receiving mark. They can tie the Vikings record for a duo achieving the feat if they get one more 100/100 game on the season to match the 2000 mark set by Cris Carter and Randy Moss.

| Vikings All-Time Receptions in a Game | |
|--|--|
| Player, Game | Catches |
| Rickey Young (RB), at New England, 12/16/79 | 15 |
| Adam Thielen, vs. Buffalo, 9/23/18 | 14 |
| Cris Carter, at Arizona, 10/2/94 | 1/ |
| | |
| Stefon Diggs, vs. Detroit (11/6/16) | |
| Stefon Diggs, at Washington (11/13/16) | 13 |
| Diggs' Career 100-Yard Games (9 w/playoffs) | |
| Game (*-playoffs) | Rec/Yds/TD |
| vs. Kansas City, 10/18/15, W 16-10 | |
| at Detroit, 10/25/15, W 28-19 | |
| at Tennessee, 9/11/16, W 25-16 | |
| vs. Green Bay, 9/18/16, W 17-14 | |
| at Washington 11/13/16 L 20-26 | 13/164/0 |
| vs. Tampa Bay, 9/24/17, W 34-17 | 8/173/2 |
| vs. New Orleans, 1/14/18, W 29-24* | 6/137/1 |
| at Green Bay, 9/16/18, T 29-29 | 9/128/1 |
| at LA Rams, 9/27/18, L 31-38 | |
| at LA Nams, 9/27/10, L 51 30 | 11/123/0 |
| Vikings Receptions in First 4 Seasons (*-joine | ed Vikings as rookie) |
| Player Seasons | Catches |
| Randy Moss (WR), 1998-2001* | 308 |
| Percy Harvin (WR), 2009-12* | 280 |
| Rickéy Young (RB), 1978-81 | 267 |
| Ahmad Rashad (WR), 1976-79 | 250 |
| Stefon Diggs (WR), 2015-18* | 248 |
| | |
| Vikings Career 100-Yard Receiving Games (re | |
| Player | 100+ Games |
| Randy Moss | 41 |
| Cris Carter | 40 |
| Anthony Carter | |
| Jake Reed | |
| | |
| Adam Thielen | |
| Sammy White | |
| John Gilliam | 13 |
| Ahmad Rashad | 13 |
| Percy Harvin | |
| Stefon Diggs | |
| | |
| Most 200-Yard Games in a Season by Vikings | Duos (100 vards each) |
| Plavers, Season | 200-Yard Games |
| Cris Carter/Randy Moss, 2000 | 3 |
| Cris Carter/Randy Moss, 1999 | 2 |
| Cris Carter/Randy Moss, 1998 | 2 |
| Cris Carter/Jake Reed, 1997 | 2 |
| Cris Carter/Jake Reed, 1994 | 2 |
| Stefon Diggs/Adam Thielen, 2018 | 2 |
| Villiana Farrat Carran Carrat Daniel 2 000 | |
| Vikings Fewest Career Games to Reach 3,000 | Yards |
| Player Gam Randy Moss, 1998-2000 | es to 3,000 Yards |
| | . 20 |
| Anthony Cartor 1005 00 | 36 |
| Anthony Carter, 1985-88 | 48 |
| Anthony Carter, 1985-88 | 48 |
| Stefon Diggs, 2015-1847 ga | 48 nmes/2,940 yards |
| Stefon Diggs, 2015-18 | 48 nmes/2,940 yards areer |
| Stefon Diggs, 2015-18 | arnes/2,940 yards areer |
| Stefon Diggs, 2015-18 | 48 nmes/2,940 yards areer 10+ Catch Games |
| Stefon Diggs, 2015-18 | 48 nmes/2,940 yards areer 10+ Catch Games 14 |

MORE THAN A THIELEN



WR Adam Thielen, a native of Detroit Lakes, MN and product of Minnesota State University, has been making the most of his opportunities since he was signed as a rookie free agent following the rookie tryout camp and eventually landed a spot on the 2013 Vikings practice squad where he stayed all season. Thielen tied his own team record with 12 catches against Green Bay, the most in the historic series. Thielen has notched 100+ yards in 9 of this last 14 regular season games and continues his streak of 7 straight with 100+ to open the

season, setting NFL and team records along the way.

| 2018 NFL Leading Receivers | |
|--|--|
| Player, Team | Receptions |
| Adam Thielen, Minnesota | |
| Zach Ertz, Philadelphia | 57 |
| Receptions by Vikings in Opening 8 Gam | es of a Season |
| DI C | D 4! |
| Adam Thielen, 2018 (through 7 games) | 67 |
| Cris Carter, 1994 | 60 |
| Percy Harvin, 2012 | 60 |
| | |
| Receiving Yards by Vikings in Opening 7 | Games of a Season |
| Player, Season Adam Thielen, 2018 | Receiving Yards |
| Randy Moss, 2003 | 8 22 |
| | |
| Receiving Yards by Vikings in Opening 8 | Games of a Season |
| NI C | D !! V ! - |
| Player, Season Randy Moss, 2003 Adam Thielen, 2018 (through 7 games) | 878 |
| Adam Thielen, 2018 (through 7 games) | 822 |
| | _ |
| Vikings Fastest to 1,000 Yards Receiving | in a Season |
| Player, Season Randy Moss, 2003 | Games (Yards) |
| Randy Moss, 2003 | 10 (1,023) |
| Adam Thielen, 2018 | 822 in 7 games |
| Vikings Single-Game Receiving Yards | |
| Player, Game | Yards |
| Sammy White, vs. Detroit, 11/7/76 | 210 |
| Randy Moss, at Chicago, 11/14/99 | 204 |
| Paul Flatley, at San Francisco, 10/24/65 | 202 |
| Adam Thielen, at Green Bay, 12/24/16 | 202 |
| Sidney Rice, vs. Detroit, 11/15/09 | |
| Randy Moss, at Green Bay, 10/5/98 | 190 |
| | |
| Anthony Carter, vs. Detroit, 11/6/88 | |
| Antony Carter, at Dallas, 11/26/87 | 184 |
| | 184 |
| Antony Carter, at Dallas, 11/26/87 | 184 |
| Antony Carter, at Dallas, 11/26/87 Stefon Diggs, vs. Green Bay, 9/18/16 <u>Thielen's 100-Yard Days (14)</u> Game | 184182 Yds/Rec/TD |
| Antony Carter, at Dallas, 11/26/87 Stefon Diggs, vs. Green Bay, 9/18/16 <u>Thielen's 100-Yard Days (14)</u> Game at Green Bay, 12/24/16 | 184182 Yds/Rec/TD202/12/2 |
| Antony Carter, at Dallas, 11/26/87 Stefon Diggs, vs. Green Bay, 9/18/16 Thielen's 100-Yard Days (14) Game at Green Bay, 12/24/16 at Washington, 11/12/17 | |
| Antony Carter, at Dallas, 11/26/87 Stefon Diggs, vs. Green Bay, 9/18/16 Thielen's 100-Yard Days (14) Game at Green Bay, 12/24/16 at Washington, 11/12/17 vs. New Orleans, 9/11/17 | |
| Antony Carter, at Dallas, 11/26/87 | Yds/Rec/TD 202/12/2 166/8/1 157/9/0 135/8/1 |
| Antony Carter, at Dallas, 11/26/87 Stefon Diggs, vs. Green Bay, 9/18/16 Thielen's 100-Yard Days (14) Game at Green Bay, 12/24/16 at Washington, 11/12/17 vs. New Orleans, 9/11/17 at LA Rams, 9/27/18 at Green Bay, 9/17/18 | Yds/Rec/TD 202/12/2 166/8/1 157/9/0 133/8/1 131/12/1 |
| Antony Carter, at Dallas, 11/26/87 Stefon Diggs, vs. Green Bay, 9/18/16 Thielen's 100-Yard Days (14) Game at Green Bay, 12/24/16 at Washington, 11/12/17 vs. New Orleans, 9/11/17 at LA Rams, 9/27/18 at Green Bay, 9/17/18 vs. Houston, 10/9/16 | Yds/Rec/TD 202/12/2 166/8/1 157/9/0 135/8/1 131/12/1 127/7/1 |
| Antony Carter, at Dallas, 11/26/87 | 784 |
| Antony Carter, at Dallas, 11/26/87 | Yds/Rec/TD 202/12/2 166/8/1 157/9/0 135/8/1 121/7/7/1 123/11/1 |
| Antony Carter, at Dallas, 11/26/87 | Yds/Rec/TD 202/12/2 166/8/1 157/9/0 135/8/1 127/7/1 123/11/1 123/6/1 116/7/1 |
| Antony Carter, at Dallas, 11/26/87 Stefon Diggs, vs. Green Bay, 9/18/16 Thielen's 100-Yard Days (14) Game at Green Bay, 12/24/16 at Washington, 11/12/17 vs. New Orleans, 9/11/17 at LA Rams, 9/27/18 at Green Bay, 9/17/18 vs. Houston, 10/9/16 vs. Arizona, 10/14/18 vs. Los Angeles, 11/19/17 at Philadelphia, 10/7/18 at NY Jets, 10/21/18 | Yds/Rec/TD 202/12/2 166/8/1 157/9/0 135/8/1 127/7/1 123/6/1 116/7/1 9/110/1 |
| Antony Carter, at Dallas, 11/26/87 | Yds/Rec/TD 202/12/2 166/8/1 157/9/0 135/8/1 131/12/1 123/6/1 116/7/1 110/7/1 105/14/0 |
| Antony Carter, at Dallas, 11/26/87 | Yds/Rec/TD 202/12/2 202/12/2 166/8/1 157/9/0 135/8/1 121/7/7/1 123/6/1 116/7/1 9/110/1 105/6/1 |
| Antony Carter, at Dallas, 11/26/87 | Yds/Rec/TD 202/12/2 166/8/1 157/9/0 135/8/1 131/12/1 127/7/1 123/11/1 123/6/1 116/7/1 9/110/1 105/14/0 105/6/0 |
| Antony Carter, at Dallas, 11/26/87 | Yds/Rec/TD 202/12/2 166/8/1 157/9/0 135/8/1 131/12/1 127/7/1 123/6/1 116/7/1 9/110/1 105/14/0 105/6/0 |
| Antony Carter, at Dallas, 11/26/87 | Yds/Rec/TD 202/12/2 166/8/1 157/9/0 135/8/1 131/12/1 127/7/1 123/11/1 123/6/1 116/7/1 9/110/1 105/14/0 105/6/0 101/4/0 a Season |
| Antony Carter, at Dallas, 11/26/87 | Yds/Rec/TD 202/12/2 166/8/1 157/9/0 135/8/1 131/12/1 127/7/1 123/11/1 123/6/1 116/7/1 9/110/1 105/14/0 105/6/0 101/4/0 a Season |
| Antony Carter, at Dallas, 11/26/87 | Yds/Rec/TD 202/12/2 166/8/1 157/9/0 135/8/1 131/12/1 122/71/1 123/11/1 123/6/1 116/7/1 9/110/1 105/6/4/0 101/4/0 a Season 10+ Catch Games |
| Antony Carter, at Dallas, 11/26/87 | Yds/Rec/TD 202/12/2 166/8/1 157/9/0 135/8/1 131/12/1 123/6/1 116/7/1 9/110/1 105/6/1 102/6/0 101/4/0 a Season 10+ Catch Games |
| Antony Carter, at Dallas, 11/26/87 | Yds/Rec/TD |
| Antony Carter, at Dallas, 11/26/87 | Yds/Rec/TD 202/12/2 166/8/1 135/8/1 135/8/1 131/12/1 127/7/1 123/6/1 116/7/1 9/110/1 105/14/0 105/6/0 101/4/0 a Season 10+ Catch Games 4 3 3 |
| Antony Carter, at Dallas, 11/26/87 | Yds/Rec/TD 202/12/2 166/8/1 135/8/1 135/8/1 131/12/1 127/7/1 123/6/1 116/7/1 9/110/1 105/14/0 105/6/0 101/4/0 a Season 10+ Catch Games 4 3 3 |
| Antony Carter, at Dallas, 11/26/87 | Yds/Rec/TD 202/12/2 166/8/1 157/9/0 135/8/1 131/12/1 127/7/1 123/6/1 116/7/1 9/110/1 105/14/0 105/6/0 101/4/0 a Season 10+ Catch Games 4 4 3 3 |
| Antony Carter, at Dallas, 11/26/87 | Yds/Rec/TD 202/12/2 202/12/2 166/8/1 157/9/0 135/8/1 131/12/1 122/7/7/1 123/6/1 116/7/1 9/110/1 105/6/1 105/6/1 101/4/0 a Season 10+ Catch Games 4 4 3 3 |
| Antony Carter, at Dallas, 11/26/87 | Yds/Rec/TD 202/12/2 166/8/1 157/9/0 135/8/1 131/12/1 127/7/1 123/6/1 116/7/1 9/110/1 105/14/0 105/6/0 101/4/0 a Season 10+ Catch Games 4 4 3 3 3 3 Yards |
| Antony Carter, at Dallas, 11/26/87 | Yds/Rec/TD 202/12/2 166/8/1 157/9/0 135/8/1 131/12/1 123/11/1 123/6/1 116/7/1 105/6/1 102/6/0 101/4/0 a Season 10+ Catch Games 4 4 3 3 3 4 7 Yards 102 |

RUDOLPH THE RED ZONE REINDEER



Kyle Rudolph became the 6th Vikings TE to break the 100-yard mark receiving in a game and his 106 yards vs. Green Bay rank 6th by a Vikings TE. The 2012 Pro Bowl MVP set a new Vikings record for career TDs by a TE with 29 and tied the Vikings record for a TE with 11 receptions in the 2016 regular season finale. Rudolph scored the 1st Vikings TD in U.S. Bank Stadium during the home opener against Green Bay (9/18). In the 2018 season opener Rudolph caught his 1st TD of the season on an 11-yard pass from Kirk Cousins, marking the 7th QB he has caught a TD

from during his Vikings career. Rudolph set a new Vikings record for a TE at the LA Rams by starting his 53rd consecutive game, breaking the previous mark of 52 held by Steve Jordan, streak now stands at 56.

| 2016-18 NFL TD Receptions by TEs | |
|--|------------|
| Player, Team | TDs |
| Kyle Rudolph, Minnesota | |
| Jimmy Graham, Seattle/Green Bay | |
| Cameron Brate, Tampa Bay | 17 |
| Travis Kelce, Kansas City | 15 |
| Vikings Career TD Receptions | |
| | TDs |
| Player Cris Carter, WR | |
| | |
| Randy Moss, WR | |
| Anthony Carter, WR | |
| Sammy White, WR Kyle Rudolph, TE | |
| Ahmad Rasahd, WR | |
| Jake Reed, WR | |
| , and the second | |
| Vikings Single-Season TD Receptions by TEs | |
| Player | TDs |
| Visanthe Shiancoe, 2009 | 11 |
| Kyle Rudolph, 2012 | 9 |
| Joe Senser, 1981 | 8 |
| Kyle Rudolph, 2017 | 8 |
| Kyle Rudolph, 2016 | 7 |
| Visanthe Shiancoe, 2008 | 7 |
| Joe Senser, 1980 | |
| Vikings Single-Game Receptions by TEs | |
| Player,Game | Red |
| Kyle Rudolph, vs. Chicago, 1/1/17 | |
| Joe Senser, vs. Green Bay, 11/29/81 | |
| Joe Senser, vs. NY Jets, 12/26/82 | |
| Jim Kleinsasser, at St. Louis, 11/30/03 | |
| Jermaine Wiggins, at Chicago, 10/16/05 | 10 |
| Kyle Rudolph, at Detroit, 11/24/16 | |
| Kyle Rudolph, vs. Carolina, 10/13/13 | |
| Andrew Glover, vs. New Orleans, 11/8/98 | |
| | |
| Vikings Single-Game Receiving Yards by TEs | |
| Player, Game | Yards |
| Steve Jordan, at Washington, 11/2/86 | |
| Visanthe Shiancoe, vs. Atlanta, 12/21/08 | |
| Gordon Smith, at San Francisco, 11/26/61 | |
| Kyle Rudolph, vs. Chicago, 1/1/17 | |
| Joe Senser, vs. NY Jets, 12/26/82 | |
| Steve Jordan, vs. Green Bay, 9/28/86 | |
| Kyle Rudolph, vs. Green Bay, 11/22/15 | 106 |
| Vikings Season Receptions by TEs | |
| Player | Receptions |
| Kyle Rudolph, 2016 | 83 |
| Joe Senser, 1981 | 79 |
| Vikings Career Receptions | |
| Player | Receptions |
| Cris Carter, WR | |
| Randy Moss, WR | |
| Steve Jordan, TE | |
| Anthony Carter, WR | |
| Jake Reed, WR | 413 |
| Ahmad Rashad, WR | 400 |
| Sammy White, WR | 393 |
| Kyle Rudolph, TE | 350 |
| Ted Brown, RB | |
| Chuck Foreman, RB | |
| | |

RUNNING BACKS TO THE FRONT



The Vikings lead backs- Latavius Murray and Dalvin Cook are both boosts to the passing game and have proven themselves on the ground. Murray was a Pro Bowler for Oakland in 2015 when he broke the 1,000-yard mark for the Raiders with 1,066 yards and a 4.0 yard average. A presence catching the ball, Murray had a career-high 41 catches in 2015 and followed it up with 33 receptions in 2016. Murray notched a career-high 155 yards on the ground vs. Arizona (10/14/18).



Cook was only the 4th Vikings rookie RB to start the season opener, joining Michael Bennett (2001), D.J. Dozier (1987) and Darrin Nelson (1982). He was leading the club in rushing when he was lost for the season in 2017 with a knee injury in the 4th game of the season, cutting short a promising rookie campaign. The Vikings ended 2016 ranked #32 in the NFL in rushing offense and leapt to #7 in rushing offense for 2017. In total NFL offense for 2017 the Vikings ranked #11, up from #28 in 2017 and the highest ranking since the 2009 season.

| NFL Rushing TDs 2016-18 | |
|--|------------------|
| Player Todd Gurley | Rush TDs |
| Todd Gurley | 30 |
| Ezekiel Elliott Melvin Gordon | |
| Latavius Murray | |
| LaGarrette Blount | |
| David Johnson | 21 |
| | |
| Murray's 100-Yard Games | |
| GAME | Att/Yds/TD |
| vs. Kansas City, 11/20/14 | |
| at Cleveland, 9/27/15 | 26/139/1 |
| vs. NY Jets, 11/1/15 | |
| vs. Denver, 11/6/16 | |
| at Kansas City, 12/8/16 | 22/103/1 |
| vs. Baltimore, 10/22/17 | 18/113/1 |
| vs. Chicago, 12/31/17 | |
| vs. Arizona, 10/14/18 | 24/155/1 |
| Dalvin Cook Career-High Receiving Days | |
| Game | Receptions/Yards |
| vs. Tampa Bay, 9/24/17 | 5/72 |
| vs. San Francisco, 9/9/18 | 6/55 |
| at Green Bay, 9/16/18 | |
| <i>,</i> , | |
| Vikings 150+ Yard Rushing Games | |
| Player | |
| Adrian Peterson | |
| Robert Smith | |
| Chuck Foreman | |
| Terry Allen | 2 |
| Chester Taylor | 2 |
| Latavius Murray | |
| Ted Brown | |
| Scottie Graham | |
| Dave Osborn | |
| Clinton Jones | |
| Michael Bennett | 1 |

<u>Vikings 100 Yd Receiver/100 Yd Rusher/300 Yd Passer in a Game</u> Players (rec yds, rush yds, pass yds), Game

J. Senser (101), T. Brown (129), S. Dils (361), vs. Tampa Bay, 11/9/81 (L)
A. Rashad (151), T. Brown (108), T. Kramer (330) vs. Atlanta, 11/23/81 (L)
D. Nelson (138), D. Nelson (119), S. Dils (303) vs. Green Bay, 11/13/83 (L)
J. Reed (127), T. Allen (113), W. Moon (326), vs. Miami, 9/25/94 (W)
R. Moss (122), R. Smith (107), R. Cunningham (309), vs. Chicago, 10/19/99 (L)
C. Carter (136), R. Moss (127), R. Smith (104), J. George (363), vs. S.D., 11/28/99 (W)
C. Carter (119), R. Moss (104), R. Smith (117), D. Culpepper (302) vs. AZ, 11/12/00 (W)
C. Carter (138), R. Moss (106), R. Smith (103), D. Culpepper (357), vs. Car., 11/19/00 (W)
R. Moss (158), M. Bennett (113), T. Bouman (348), vs. Tennessee, 12/9/01 (W)
N. Burleson (134), M. Moore (109), D. Culpepper (425), vs. NO, 10/17/04 (W)
S. Rice (134), A. Peterson (133), B. Favre (344), vs. Detroit, 11/15/09 (W)
J. Wright (132), J. McKinnon (135), T. Bridgewater (317), vs. Atlanta, 9/28/14 (W)
A. Thielen (157), D. Cook (127), S. Bradford (346), vs. NO, 9/11/17 (W)*

MR. SMITH GOES TO THE ENDZONE



Vikings S Harrison Smith broke the team record for career sacks by a DB with his 10th vs. San Francisco (9/9) in the season opener. Smith completed a defensive hat trick by notching a fumble recovery and snared an INT to preserve the win on the 49ers last posession. Smith's 12.0 career sacks not only sets the Vikings record but he has more sacks than any NFL DB since entering the NFL in 2012. The 2017 1st-Team AP All-Pro also holds the Vikings career mark for INT return TDs with 4.

| NFL Sacks by DBs since 2012 Player Harrison Smith Kenny Vaccaro Tony Jefferson | 8.5 |
|---|---------------------------------|
| Vikings Season Sacks by a DB Player, Season Robert Griffith, 1999 Harrison Smith, 2018 Brian Williams, 2003 Joey Browner, 1990 Tommy Hannon, 1979 | 3.0 3.0 3.0 3.0 3.0 3.0 |
| Vikings Career Sacks by a DB Player, Seasons Harrison Smith, 2012-18 Joey Browner, 1983-91 | Sacks 12.0 9.5 |
| Vikings Career INT Returns of 50-1 Player Harrison Smith, 2012-18 4 (56 Charlie West, 1968-73 | 50+ Returns 5t, 81t, 52, 52) |

| Smith's INT-Return TDs |
|--|
| Game Play |
| vs. Arizona, 10/21/1231t INT Return off John Skelton |
| vs. Chicago, 12/9/12 56t INT Return off Jay Cutler |
| at St. Louis, 9/7/1481t INT Return off Austin Davis |
| vs. NY Giants, 12/27/15 35t INT return off Eli Manning |

| Vikings Career Interceptions | |
|--------------------------------|------|
| Player, Seasons | INTs |
| Paul Krause, 1968-79 | 53 |
| Bobby Bryant, 1968-80 | 51 |
| Ed Sharockman, 1962-72 | 40 |
| Joey Browner, 1983-91 | 37 |
| Nate Wright, 1971-80 | 31 |
| Carl Lee, 1983-93 | 29 |
| Orlando Thomas, 1995-2001 | 22 |
| John Turner, 1978-83, '85, '87 | 22 |
| Antoine Winfield, 2004-12 | 21 |
| Harrison Smith, 2012-18 | 19 |
| Karl Kassulke, 1963-72 | 19 |
| Audray McMillian, 1989-93 | 19 |

| Vikings Career Interception Return Yards | |
|--|-------|
| Player, Seasons | Yards |
| Paul Krause, 1968-79 | 852 |
| Ed Sharockman, 1962-72 | 804 |
| Bobby Bryant, 1968-80 | 749 |
| Joey Browner, 1983-91 | 465 |
| Harrison Smith, 2012-18 | 384 |

SHELDON SHORES UP THE MIDDLE



Vikings DT Sheldon Richardson was the 2nd free agent signing the club made in the 2018 offseason. Richardson spent the opening 4 years of his career with the NY Jets, where he was drafted #13 overall in 2013. The former NFL Defensive Rookie of the Year and 2014 Pro Bowler will pair on the Vikings interior with NT Linval Joseph to give the Vikings a formidable front. Joseph has earned Pro Bowl honors in 2016 and 2017 while establishing himself as one of the premier run-stuffers in the NFL.

| Career Sacks By Vikings DTs | |
|-----------------------------|-------|
| Player | Sacks |
| Linval Joseph | 21.0 |
| Sheldon Richardson | 20.0 |

RHODES WORK



CB Xavier Rhodes set a Vikings record with the longest INT return in team history vs. Arizona (11/20/16). Rhodes earned his 1st Pro Bowl berth in 2016 and joins fellow defensive back safety Harrison Smith on the NFC squad. The duo were the 1st CB/S Vikings tandem to earn Pro Bowl honors since 1992. Rhodes followed it up by earning his 2nd straight Pro Bowl berth in 2017 and earned AP All-Pro honors.

| 2016-18 NFL Interception Leaders Among CBs | |
|--|-----------------|
| Player | INTs |
| Marcus Peters | 12 |
| Casey Hawyard | 11 |
| Darius Slay | 11 |
| Xavier Rhodes | |
| Stephon Gilmore | 8 |
| A.J. Bouye | 8 |
| Janoris Jenkins | 8 |
| Vikings Language INT Dates | |
| Vikings Longest INT Returns | INIT |
| Player, Game | |
| Xavier Rhodes, vs. Arizona, 11/20/16 | |
| Reggie Rutland, vs. LA Rams, 12/15/91 | 9/t |
| NFL 100-Yard Plays in a Game | |
| Players, Game | Plays |
| Xavier Rhodes, Cordarrelle Patterson, Minn. vs. Ariz 100 | • |
| Mike Gaetcher, Amos Marsh, Dall. vs. Phil | • |
| Trince Gacterier, 7 (1710) Trial Str. Dall. VS. 1 Till | zenti, ioitikon |

HE COULD GO LINVAL THE WAY



Linval Joseph notched his 1st career TD on a 64-yard fumble return at Philadelphia when Stephen Weatherly forced a fumble on QB Carson Wentz that Joseph plucked out of the air and scored on. The return was the 3rd-longest FRTD by a Vikings defensive lineman and gave the Vikings their 2nd defensive TD of the season to go along with Mike Hughes' pick-6 in the season opener.

| Player | FR |
|--|-----|
| Kevin Williams, vs. Jacksonville, 11/28/04 | 77t |
| Alan Page, at Chicago, 10/11/70 | 65t |
| Linval Joseph, at Philadelphia, 10/7/18 | 64t |
| 2018 NFL Longest FR Returns Player | FR |
| Clayton Fejedelem, S, Cincinnati at Indianapolis 9/9/18 Linval Joseph, DT, Minnesota at Philadelphia, 10/7/18 | |

KENDRICKS COMES UP BIG



Eric Kendricks led the Vikings in tackles for the 3rd straight season in 2017 and can put himself in elite company if he can repeat the feat in 2018. The savvy LB helps lead the NFL's #1 defensive unit from 2017 into the 2018 season.

In 2016, Kendricks scored his 1st career TD on a 77-yard INT return at Tennessee (9/11) and tied the 2ndbest day by a Vikings LB with 2.5 sacks at Green Bay (12/24/16).

| Vikings Consecutive Seasons Leading Team in Tackles | |
|---|-----------|
| Player | Seasons |
| Scott Studwell | |
| Chad Greenway6, | |
| Rip Hawkins4, | 1961-64 |
| Eric Kendricks | |
| Jack Del Rio | |
| Ed McDaniel3, | 1997-99 |
| Vikings Scoring Defensive TDs on FR and INT Same Game | |
| Game FR/IN | |
| vs. Green Bay, 10/13/63 (L)Roy Winston (26t FR) & Ed Sharockman | (47t INT) |
| vs. Detroit, 12/11/71 (W)Jim Lindsey (0t FR) & Roy Winston | |
| vs. Tampa Bay, 11/8/92 (W)Carlos Jenkins (25t FR) & Chris Doleman | |
| at Pittsburgh, 9/24/95 (W)Corey Fuller (12t FR) & Orlando Thomas | |
| vs. Detroit, 10/8/06 (W)Ben Leber (0t FR) and EJ Henderson at Tennessee, 9/11/16 (W)Danielle Hunter (24t FR) & Eric Kendricks | |
| at leillessee, 9/11/10 (W)Daillelle Hullter (24t FK) & Elic Kellulicks | (//(1141) |
| Vikings Career INT Return TDs by LBs | |
| Player | INT TDs |
| Rip Hawkins | 3 |
| Eric Kendricks | |
| Chad Greenway | |
| Mike Merriweather | 2 |
| Sacks in a Game by Vikings LBs | |
| Player, Game | Sacks |
| Lonnie Warwick, vs. Green Bay, 12/3/67 | |
| Broderick Thomas, vs. Tampa Bay, 12/3/95 | |
| Eric Kendricks, at Green Bay, 12/24/16 | 2.5 |

GETTING DEFENSIVE

The Vikings defense leads the NFL with a 23.4% conversion rate allowed on 3rd downs and is #1 in the League in forcing teams into 3&Out drives. The Vikings also stood out in those areas in 2017 en route to being the #1-ranked defense in the NFL. The Vikings

2018 NFL Sacks

| Team | Sacks |
|-------------------|--------------------------------------|
| Baltimore | 27 |
| Pittsburgh | 22 |
| Denver | 22 |
| Minnesota | 21 |
| Indianapolis | 21 |
| Detroit | 21 |
| 2018 NFI Opponent | 3rd Down Conversion % |
| Team | Opp. 3rd Down % |
| | 23.4% |
| | 28.6% |
| | |
| | 3&Out Drives Forced |
| Team | % Opp. 3 & Out (26/88) 26/8829.5% |
| | |
| Baitimore | 27.4% (23/84) |
| 2019 NEL Opponent | 20+ Yard Rushes Allowed |
| Team | 20+ Yard Rushes Allowed |
| | 0 |
| | |
| wasnington | |
| 2018 NFL Opponent | Red Zone TD % Allowed |
| Team | RZ TDs % |
| Tennessee | 33.0% |
| | 36.8% |
| | 40.7% |

OUARTERBACK HUNTER



Danielle Hunter enters 2018 with a growing arsenal of skills and the benefit of youth. In his 4th NFL season, Hunter turns 24 years old on 10/29/18, the day after the Vikings host the Saints on Sunday Night Football. He is only the 2nd Vikings player to notch a safety and have a fumble recovery for a TD in the same season, joining Jared Allen in 2009. Hunter led the Vikings with 12.0 sacks in 2016. **Hunter is tied for #2 in the NFL and leads the Vikings with 7.5 sacks in 2018, has notched a half sack in each of**

the opening 7 games of the season and can become only the 3rd player in team history to notch a sack in then opening 8 games of a season if he can notch one against New Orleans. In the past 3 seasons, 2016-18, Hunter is tied for 3rd in the NFL with 27.0 sacks.

| Vikings With A QB Sack in Each of the Opening 7 Games of a Season | | |
|---|-------|--|
| Player, Season | Sacks | |
| Jim Marshall, 1969 | 12.0 | |
| Everson Griffen, 2017 | 9.0 | |
| Danielle Hunter, 2018 | 7.5 | |

| Vikings With A QB Sack in Each of the Opening 8 Games of a Season | | |
|---|-------|--|
| Player, Season | Sacks | |
| Jim Marshall, 1969 | 13.0 | |
| Everson Griffen, 2017 | 10.0 | |

| <u>2018 NFL Sack</u> | |
|--------------------------------|-------|
| Players, Team | Sacks |
| Aaron Donald, LA Rams, DT | 8.0 |
| Danielle Hunter, Minnesota, DE | |
| Von Miller, Denver, LB | |

| 2016-18 NFL Sacks | |
|--------------------------------|-------|
| Player, Team | Sacks |
| Chandler Jones, Arizona, LB | 34.5 |
| Von Miller, Denver, LB | 31.0 |
| Danielle Hunter, Minnesota, DE | 27.0 |
| Aaron Donald, LA Rams, DT | 27.0 |
| Ryan Kerrigan Washington DF | 27 (|

 Vikings Most Sacks in First 4 Seasons w/ Team (* joined Vikings as rookie)

 Player, Seasons
 Sacks

 Jared Allen, 2008-11
 .62.0

 Alan Page, 1967-70*
 .39.0

 Jim Marshall, 1961-64
 .37.0

 John Randle, 1990-93*
 .34.5

 Lance Johnstone, 2001-04
 .33.5

 Doug Martin, 1980-83*
 .33.5

 Danielle Hunter, 2015-18*
 .33.0

 Keith Millard, 1985-88
 .33.0

 Kevin Williams, 2003-06*
 .31.5

GRIFFEN GRINDING



Vikings DE Everson Griffen's reputation as a disruptive pass rusher is strong entering 2018, after ranking 4th in the NFL with 13.0 sacks in 2017, setting his career-high for a season. Since the start of the 2014 season when Griffen took over as the starter at RDE for the Vikings he has 44.5 sacks and ranks among the NFL leaders. Griffen matched his career-high with 3.0 sacks at Carolina (10/3/17) in a win over the defending NFC champions. Griffen had a sack in 8 consecutive games to open the 2017 season.

| /ikings Consecutive Games with 1.0+ Sack | |
|--|-------------------|
| Player, Season | Consecutive Games |
| Everson Griffen, 2017 | 8 |
| lim Marshall, 1969 | 8 |
| lared Allen, 2011 | 8 |

VIKINGS SPECIAL TEAMS NOTES

SHIFTY SHERELS



Marcus Sherels holds the Vikings career record with 5 punt return TDs, notching his 5th vs. Houston (10/9/16). He broke the Vikings career punt return yardage record held by Leo Lewis since 1991 and now holds the career punt return and career punt return yardage records. A rookie free agent with the Vikings, Sherels began his NFL career as the longest of long shots in 2010 and earned a place as the Vikings club's all-time best punt returner.

| Vikings Career Punt Return TDs | | |
|---|------------------------|---------------|
| Player | | PR TDs |
| Marcus Sherels | | |
| Mewelde Moore | | |
| David Palmer | | 2 |
| Career Punt Returns of 50+ Yards in Vikings Player Marcus Sherels | History 50+ Returns | |
| Marcus Sherels David Palmer | 7 | |
| 2012-18 NFL Punt Return TDs | | |
| Player | | PR TDs |
| Marcus Sherels | | 5 |
| Darren Sproles | | |
| Travis Benjamin | | 4 |
| Tyreek Hill | | 4 |
| 2012-18 NFL Punt Returns of 20+ Yards | | |
| Player | PR | s of 20+ |
| Marcus Sherels | | |
| Dwayne Harris | | |
| Tavon Austin | | |
| Antonio Brown | | |
| Career Punt Return Average in Vikings Histo | wy /min 100 voture | -1 |
| Player | Avg. | 15) |
| Marcus Sherels | 709. | |
| David Palmer | | |
| | 5.5 (102/1,010) | |
| Punt Return TDs in Vikings History | | |
| Player, Game | Yards | |
| Marcus Sherels, vs. Houston (10/9/16) | | |
| Marcus Sherels, at Carolina (9/25/16) | | |
| Marcus Sherels, at Chicago (11/1/15) | | |
| Marcus Sherels, at NY Giants (10/21/13) | | |
| Marcus Sherels, at Detroit (9/30/12) | | |
| Bernard Berrian, at Arizona (12/14/08) | | |
| Mewelde Moore, vs. New England (10/30/06) | | |
| Mewelde Moore, at NY Giants (11/13/05) | | |
| Nate Burleson, at Indianapolis (11/8/04) | | |
| Randy Moss, at Kansas City (12/12/99) | | |
| David Palmer, at NY Giants (9/29/96) | | |
| David Palmer, at Detroit (11/23/95) | | |
| Leo Lewis, vs. Atlanta (11/22/87) | | |
| Charlie West, vs. Washington (11/3/68) | | |
| Billy Butler, vs. San Francisco (9/29/63) | | |
| Hugh McElhenny, at Chicago (12/17/61) | 81t | |
| Longest Punt Returns in Vikings History | | |
| Player, Game | Yards | |
| Charlie West, vs. Washington (11/3/68) | 98t | |
| Nate Burleson, at Indianapolis (11/8/04) | | |
| Marcus Sherels, at NY Giants (10/21/13) | | |
| Bernard Berrian, at Arizona (12/14/08) | | |
| Hugh McElhenny, at Chicago (12/17/61) | | |
| Bob Grim, vs. NY Giants, 11/5/67 | 81 | |
| Marcus Sherels, vs. Houston (10/9/16) | 79t | |
| Leo Lewis, vs. Atlanta (11/22/87) | 72t | |
| Marcus Sherels, at Detroit (9/30/12) | | |
| Ed Sharockman, vs. LA Rams (10/16/66) | | |
| David Palmer, at Detroit (11/23/95) | | |
| Mewelde Moore, vs. New England (10/30/06) | | |
| Mewelde Moore, at NY Giants (11/13/05) | | |
| David Palmer, at NY Giants (9/29/96) | | |
| David i alliet, at ivi dialits (7/27/30) | | |

BAILEY BOOMS IT



The Vikings acquired veteran kicker Dan Bailey going into the Week 3 matchup with Buffalo. Bailey spent his entire NFL career with Dallas from 2011-17, signing with the club as a rookie free agent from Oklahoma State. Bailey's ability on deep FGs ranks him among the NFL leaders over the past 8 seasons. His 28 career made FGs of 50+ would be the Vikings career record and he ranks 7th in the NFL since 2011 with those 28 makes. Bailey's 87.7% FG accuracy is 2nd in NFL history.

| • | • |
|--|----------------|
| NFL Career FG % Leaders | |
| Player | FG % |
| Justin Tucker | |
| Stephen Hauschka | 88.8% |
| Stephen Gostowski | |
| Dan Bailey | |
| | |
| | |
| NFL 50+ Field Goals Made 2011-18 | |
| | 50+ FGs Made |
| Player Justin Tucker | |
| Player | 36 |
| Player | 36 35 |
| Player Justin Tucker | 36 35 33 |
| Player Justin Tucker Matt Prater Matt Bryant | 36 35 33 |
| Player | |
| Player Justin Tucker Matt Prater Matt Bryant Phil Dawson | |

VIKINGS ACQUIRE WILE OFF WAIVERS

Minnesota punter Matt Wile joined the Vikings at the end of the preseason, claimed off waivers from Pittsburgh. Wile's NFL debut came in 2016 when he punted in 1 game for Atlanta, a 38-19 win over Arizona. He spent 1 week with the Falcons, joining the club on 11/22, playing in the game 11/27 and was released on 11/29. He booted a 59-yard long in the debut game and had 7 touchbacks on his 7 kickoffs. Weeks later, Wile was signed by Arizona to the practice squad on 12/6 and played in the final 3 games of the season for the Cardinals. In his career, Wile has 10 punts of 50+ with the Vikings with a career-best 70 yarder vs. Buffalo (9/23). Wile is the 1st Vikings punter to have multiple games with 2 punts of 60+ yards in a game.

WILE'S NFL TOTALS

| YearGP/GS | No | Yds | Gr Avg | Net Avg | Long | IN20 | TBs | Blk |
|-----------------|----|-------|--------|---------|------|------|-----|-----|
| 2016 (Atl)1/0 | 2 | 116 | 58.0 | 52.0 | 59 | 0 | 0 | 0 |
| 2016 (Ariz)3/0 | 10 | 437 | 43.7 | 37.5 | 59 | 2 | 0 | 1 |
| 2018 (Minn) 7/0 | 34 | 1,537 | 45.2 | 41.2 | 70 | 14 | 2 | 1 |
| Totals 11/0 | 46 | 2.090 | 45.4 | 40.8 | 70 | 16 | 2 | 2 |

| Multiple 60+ Yard Punts in a Game by Vikings | |
|--|------------|
| Player, Game | 60+ Punts |
| Bobby Walden, vs. Chicago (10/2/66) | 2 (70, 61) |
| Neil Clabo, at Chicago (11/20/77) | |
| Mitch Berger, vs. Cincinnati (11/15/98) | 2 (66, 66) |
| Chris Kluwe, at Detroit (9/16/07) | 2 (61, 61) |
| Chris Kluwe, vs. Chicago (11/30/08) | 2 (62, 60) |
| Matt Wile, vs. Buffalo (9/23/18) | 2 (70, 60) |
| Matt Wile, at NY Jets (10/21/18) | 2 (63, 66) |
| Multiple 60+ Yard Punts in a Season by Vikings | |
| Player, Season | 60+ Punts |
| Bobby Walden, 1964 | 6 |
| Chris Kluwe, 2007 | 5 |
| Harry Newsome, 1994 | 5 |
| Bobby Walden, 1966 | |
| Matt Wile, 2018 | |
| Mitch Berger, 1998 | 4 |
| Multiple 70+ Yard Punts in a Season by Vikings | |
| Player, Season | 70+ Punts |
| Bobby Walden, 1966 | |
| Jeff Locke, 2016 | |
| Matt Wile, vs. Buffalo (9/23/18) | |
| several others tied with | 1 |

VIKINGS EXTRA POINTS

DUICK HITS

Franchise Founded: January 28, 1960 First Head Coach: Norm Van Brocklin

First Regular Season Game: 9/17/61 - Vikings 37, Chicago Bears 13 First Playoff Game: 12/22/68 - Vikings 14, Baltimore Colts 24 First Super Bowl: Super Bowl IV (1/11/70) Vikings 7, Chiefs 23

Playoff Appearances/Games: 29/49

Super Bowl Appearances: 4 - Super Bowls IV, VIII, IX and XI All-Time Record (Reg. Season & Postseason): 491-415-11 All-Time NFC Record (Reg. Season & Postseason): 399-327-11 All-Time Home Record (Reg. Season & Postseason): 291-164-4 All-Time Away Record (Reg. Season & Postseason): 201-253-7 Home Stadiums (Regular Season & Postseason):

Metropolitan Stadium (1961-1981) - 97-59-4 HHH Metrodome (1982-2013) - 168-92-0 TCF Bank Stadium (2014-2015) - 11-7-0 U.S. Bank Stadium (2016-present) - 15-5-0

Stadium Info: U.S. Bank Stadium

Capacity: 66,467 (expandable to 72,000)

Address: 900 S. 5th St., Minneapolis, MN 55415

Playing Surface: UBU Sports' Speed Series S5-M synthetic turf

Training Facilities: Twin Cities Orthopedics Performance Center
Address: 2600 Vikings Circle, Eagan, MN 55121
Ticket Office Address: 801 4th St. S., Minneapolis, MN 55415

Owner/Chairman: Zygi Wilf Owner/President: Mark Wilf

SAINTS COME MARCHING IN AGAIN

The Vikings and Saints will meet for the 3rd time in Minnesota since the 2017 opener when New Orleans visits on Sunday Night Football. The Vikings have won the previous 2 meetings, 29-19 in the 2017 opener and 29-24 in the 2017 NFC Divisional Playoffs. The game Sunday will mark the 34th all-time meeting between the clubs, which includes 4 playoff meetings. These teams met in the 1987 NFC Wild Card round, the 2000 NFC Divisional Playoffs, the 2009 NFC Championship Game and the 2017 NFC Divisional Playoffs. The meeting this weekend will be the 3rd time the clubs have played in the Mike Zimmer coaching era with the Vikings.



VIKINGS YEAR-BY-YEAR

| | KIIVIIIA | ILMI DI ILMI | l . |
|------------|----------------|-------------------|-----------------|
| Year | Preseason | Regular Season | <u>Playoffs</u> |
| | | 3-11-0 | |
| | | 2-11-1 | |
| | | 5-8-1 | |
| | | 8-5-1 | |
| | | 7-7-0 | |
| | | 4-9-1 | |
| | | 3-8-3 | |
| | | 8-6-0 | |
| | | | |
| | | 12-2-0 12-2-0 | |
| | | 12-2-0 11-3-0 | |
| | | | |
| | | 7-7-0 12-2-0 | |
| | | 12-2-0 10-4-0 | |
| | | | |
| | | 12-2-0 | |
| | | 11-2-1 | |
| | | 9-5-0 | |
| | | 8-7-1 | |
| | | 7-9-0 | |
| | | 9-7-0 | |
| | | 7-9-0 | |
| | | 5-4-0 | |
| | | 8-8-0 | |
| | | 3-13-0 | |
| | | 7-9-0 | |
| | | 9-7-0 | |
| | | 8-7-0 | |
| | | 11-5-0 | |
| | | 10-6-0 | |
| | | 6-10-0 | |
| | | 8-8-0 | |
| | | 11-5-0 | |
| | | 9-7-0 | |
| | | 10-6-0 | |
| | | 8-8-0 | |
| | | 9-7-0 | |
| | | 9-7-0 | |
| | | 15-1-0 | |
| | | 10-6-0 | |
| | | 11-5-0 | |
| 2001 | 4-0-0 | 5-11-0 | 0-0 |
| | | 6-10-0 | |
| | | 9-7-0 | |
| 2004 | 2-2-0 | 8-8-0 | 1-1 |
| | | 9-7-0 | |
| | | 6-10-0 | |
| 2007 | 2-2-0 | 8-8-0 | 0-0 |
| | | 10-6-0 | |
| 2009 | 3-1-0 | 12-4-0 | 1-1 |
| | | 6-10-0 | |
| 2011 | 2-2-0 | 3-13-0 | 0-0 |
| | | 10-6-0 | |
| 2013 | 1-3-0 | 5-10-1 | 0-0 |
| 2014 | 4-0-0 | 7-9-0 | 0-0 |
| 2015 | 4-1-0 | 11-5 | 0-1 |
| 2016 | 4-0-0 | 8-8 | 0-0 |
| 2017 | 2-2-0 | 13-3 | 1-1 |
| 2018 | 3-1-0 | 4-2-1 | |
| Totals 157 | 7-100-3 (.608) | 473-392-11 (.551) | 20-29 (.408) |
| | | , | , , , , , , , |

VIKINGS COACHES

| <u>Years</u> | | | Regular Season (%) | | |
|---------------|-------------------|-----|--------------------|----------------|------------------|
| 1961-66 | Norm Van Brocklin | 84 | 29-51-4 (.369) | 0-0-0 (.000) | 29-51-4 (.369) |
| 1967-83, 1985 | Bud Grant | 281 | 158-96-5 (.618) | 10-12-0 (.454) | 168-108-5 (.607) |
| 1984 | Les Steckel | 16 | 3-13-0 (.188) | 0-0-0 (.000) | 3-13-0 (.188) |
| 1986-91 | Jerry Burns | 101 | 52-43-0 (.547) | 3-3-0 (.500) | 55-46-0 (.544) |
| 1992-2001 | Dennis Green | 171 | 97-62-0 (.610) | 4-8-0 (.333) | 101-70-0 (.591) |
| 2002-05 | Mike Tice | 67 | 32-33-0 (.492) | 1-1-0 (.500) | 33-34-0 (.493) |
| 2006-2010 | Brad Childress | 77 | 39-35-0 (.527) | 1-2-0 (.333) | 40-37-0 (.519) |
| 2010-2013 | Leslie Frazier | 55 | 21-32-1 (.398) | 0-1-0 (.000) | 21-33-1 (.391) |
| 2014-Present | Mike Zimmer | 74 | 43-27-1 (.613) | 1-2-0 (.610) | 44-29-1 (.609) |

VIKINGS YOUTH FOOTBALL PROGRAMMING

YOUTH FOOTBALL OUTREACH

The Vikings Youth Football mission statement is to grow, support and promote youth football through fair play, health/safety and academics. Innovative programs reach youngsters through the High School Player Development 7-on-7 Tournament, Youth Football Camps, USA Football Coaching School, equipment and field grants, the Vikings All-State Football Team, Minnesota Mr. Football, the High School Coach of the Week Program, Minnesota Mr. Football, the High School Coach of the Year. The Vikings are on the forefront of the USA Football Heads Up camps that teach youth players, parents and coaches the proper technique to make football safe and fun.



Mike Zimmer welcomed over 500 kids to his annual youth camp held at TCO Performance Center in the spring of 2018.

2018 HIGH SCHOOL CDACHES OF THE WEEK

The Vikings will honor a worthy Minnesota high school coach as the Coach of the Week in 2018. The school receives a \$1,000 donation from the Vikings Foundation and Gatorade products.

2018 Vikings High School Coaches of the Week

| Week 1 | Todd Bouman, Buffalo High School |
|--------|--|
| | Carl Fruechte, Caledonia High School |
| Week 3 | Matt Diediker, Tartan High School |
| Week 4 | Jack Negen, Armstrong High School |
| Week 5 | Ryan Weinandt, Dassel-Cokato High School |
| Week 6 | Ben Geisler, Blaine High School |
| Week 7 | Bob Fink, Springfield High School |
| Week 8 | |

VIKINGS PREP SPOTLIGHT GAMES

The Minnesota Vikings will host three separate high school football events during the 2018 season at Twin Cities Orthopedics Performance Center in collaboration with the individual schools, the Minnesota State High School League and the Vikings.

The newly-constructed TCO Performance Center and TCO Stadium will be utilized to continue the club's commitment to youth football programming to showcase and grow the game at the high school level. The facility will give high school players a unique opportunity to compete on the same fields as their NFL counterparts. The events will include a regular-season game on September 28 between Farmington and Eagan (home team), a regular-season game on October 12 between Lakeville North and Prior Lake (home team) and TCO will serve as an MSHSL Playoff host site for the state quarterfinals on November 9 and 10 for 3 games.

"The opportunity to share our new facility with the community and with the high school sports teams was always an emphasis of the design of TCO Performance Center from the beginning," Minnesota Vikings Chief Operating Officer Kevin Warren said. "The chance to connect with fans, parents and players at the high school level is an important part of our ongoing youth football events and we will proudly share our field with Minnesota high school teams."

Friday, September 28 – Farmington vs. Eagan; Farmington 41, Eagan 28 Friday, October 12 – Lakeville North vs. Prior Lake; Lakeville North 38, Prior Lake 3 Friday-Saturday, November 9-10 – MSHSL Quarterfinal Playoffs





The Vikings welcomed Farmington, Eagan, Prior Lake and Lakeville North to Twin Cities Orthopedics Performance Center in July during training camp to announce a pair of games during the regular season and that TCO Stadium would host state quarterfinal playoff games.



VIKINGS VITALS

- Offensive and Defensive Statistics
 - Rosters and Depth Chart
 - Participation Chart
 - How The Vikings Were Built
 - Roster Moves
 - Game-By-Game Statistics
 - The Last Time

2018 VIKINGS REGULAR SEASON STATISTICS

| Won 4, Lost 2, | Tied 1 | | | |
|----------------|----------|-----------|------------------|--------|
| 9/9 | W, 24-16 | VS | San Francisco | 66,673 |
| 9/16 | T, 29-29 | at | Green Bay | 78,461 |
| 9/23 | L, 6-27 | VS | Buffalo | 66,800 |
| 9/27 | L, 31-38 | at | Los Angeles Rams | 72,027 |
| 10/7 | W, 23-21 | at | Philadelphia | 69,696 |
| 10/14 | W, 27-17 | VS | Arizona | 66,801 |
| 10/21 | W, 37-17 | at | New York Jets | 77,982 |
| 10/28 | | VS | New Orleans | |
| 11/4 | | VS | Detroit | |
| 11/18 | | at | Chicago | |
| 11/25 | | VS | Green Bay | |
| 12/2 | | at | New England | |
| 12/10 | | at | Seattle | |
| 12/16 | | VS | Miami | |
| 12/23 | | at | Detroit | |
| 12/30 | | VS | Chicago | |
| | | Minnecota | Oppopent | |

| 12/30 | | VS C | nicago | , | | | | |
|-----------------------|----|------------|--------|------------|-------|-------|-----|-----|
| | | Minnesota | c | pponent | | | | |
| Total First Downs | | 143 | | 138 | | | | |
| Rushing | | 26 | | 43 | | | | |
| Passing | | 109 | | 77 | | | | |
| Penalty | | 8 | | 18 | | | | |
| 3rd Down: Made/Att | | 38/101 | | 18/77 | | | | |
| 3rd Down Pct. | | 37.6% | | 23.4% | | | | |
| 4th Down: Made/Att | | 3/6 | | 3/7 | | | | |
| 4th Down Pct. | | 50.0% | | 42.9% | | | | |
| Possession Avg. | | 30:32 | | 29:28 | | | | |
| Total Net Yards | | 2,663 | | 2,421 | | | | |
| Avg. Per Game | | 380.4 | | 345.9 | | | | |
| Total Plays | | 471 | | 428 | | | | |
| Avg. Per Play | | 5.7 | | 5.7 | | | | |
| Net Yards Rushing | | 612 | | 628 | | | | |
| Avg. Per Game | | 87.4 | | 89.7 | | | | |
| Total Rushes | | 152 | | 168 | | | | |
| Net Yards Passing | | 2,051 | | 1,793 | | | | |
| Avg. Per Game | | 293.0 | | 256.1 | | | | |
| Sacked/Yards Lost | | 19/111 | | 21/167 | | | | |
| Gross Yards | | 2,162 | | 1,960 | | | | |
| Attempts/Completion | S | 300/210 | | 239/148 | | | | |
| Completion Pct. | | 70.0% | | 61.9% | | | | |
| Had Intercepted | | 3 | | 7 | | | | |
| Punts/Average | | 35/43.9 | | 35/46.1 | | | | |
| Net Punting Avg. | | 41.2 | | 42.0 | | | | |
| Penalties/Yards | | 44/346 | | 45/327 | | | | |
| Fumbles/Ball Lost | | 10/6 20 | | 17/5 17 | | | | |
| Touchdowns Rushing | | 20 4 | | 4 | | | | |
| Passing | | 14 | | 11 | | | | |
| Returns | | 2 | | 2 | | | | |
| neturns | | 2 | | 2 | | | | |
| Score By Periods | Q1 | Q2 | Q3 | Q4 | ОТ | Pts | | |
| J | 37 | 40 | 49 | 51 | 0 | 177 | | |
| Opponents | 41 | 54 | 29 | 41 | 0 | 165 | | |
| Scoring | TD | Ru | Pa | Rt | PAT | FG | 2Pt | Pts |
| D.Bailey | 0 | 0 | 0 | 0 | 11/11 | 11/14 | 0 | 44 |
| A.Thielen | 5 | 0 | 5 | 0 | 0/0 | 0/0 | 0 | 30 |
| L.Murray | 3 | 3 | 0 | 0 | 0/0 | 0/0 | 1 | 20 |
| S.Diggs | 3 | 0 | 3 | 0 | 0/0 | 0/0 | 1 | 20 |
| A.Robinson | 3 | 0 | 3 | 0 | 0/0 | 0/0 | 0 | 18 |
| K.Rudolph | 2 | 0 | 2 | 0 | 0/0 | 0/0 | 0 | 12 |
| D.Carlson | 0 | 0 | 0 | 0 | 6/6 | 1/4 | 0 | 9 |
| M.Hughes | 1 | 0 | 0 | 1 | 0/0 | 0/0 | 0 | 6 |
| L.Joseph | 1 | 0 | 0 | 1 | 0/0 | 0/0 | 0 | 6 |
| K.Cousins | 1 | 1 | 0 | 0 | 0/0 | 0/0 | 0 | 6 |
| L.Treadwell | 1 | 0 | 1 | 0 | 0/0 | 0/0 | 0 | 6 |
| 3 | 20 | 4 | 14 | 2 | 17/17 | 12/18 | 2 | 177 |
| Opponents | 17 | 4 | 11 | 2 | 16/16 | 15/17 | 1 | 165 |
| | | | | | | | | |

2-Pt. Conversions: Vikings 2/3, Opponents: 1/1

Sacks: D. Hunter 7.5, H. Smith 3.0, M. Alexander 2.0, S. Weatherly 2.0, S. Richardson 1.0, L. Joseph 1.0, E. Griffen 1.0, D. Parry 1.0, J. Kearse 1.0, J. Holmes. 1.0, J. Johnson 0.5

Vikings: 21.0, Opponents: 19.0

| RUSHING L.Murray D.Cook K.Cousins M.Boone S.Diggs R.Thomas C.Ham Vikings Opponents | No. 69 36 23 8 7 7 2 152 168 | Yds 330 98 75 36 36 31 6 612 628 | 4.8 2.7 3.3 4.5 5.1 4.4 3.0 4.0 3.7 | Long 38t 15 19 20 20 23 5 38t 16 | TD 3 0 1 0 0 0 0 4 4 | | | |
|--|---|--|---|---|--|--|---|-------------|
| RECEIVING A.Thielen S.Diggs K.Rudolph L.Treadwell L.Murray D.Cook C.Ham D.Morgan A.Robinson T.Conklin M.Boone B.Zylstra R.Thomas K.Cousins Vikings Opponents | No. 67 48 28 22 12 2 9 8 5 5 4 2 2 2 1 1 1 210 148 | Yds 822 468 282 191 77 107 61 36 76 13 1 23 6 -1 2,162 1,960 | Avg 12.3 9.8 10.1 8.7 6.4 11.9 7.6 7.2 19.0 6.5 0.5 23.0 6.0 -1.0 10.3 13.2 | Long 68 75t 24 19 12 24 17 13 34t 7 1 23 6 -1 75t 70t | TD 5 3 3 2 1 1 0 0 0 0 0 0 0 0 0 0 0 0 0 0 14 11 1 1 1 | | | |
| INTERCEPTIONS H.Smith M.Hughes T.Waynes X.Rhodes H.Hill A.Harris Vikings Opponents | No. 2 1 1 1 1 7 3 | Yds 66 28 24 3 2 0 123 24 | Avg 33.0 28.0 24.0 3.0 2.0 0.0 17.6 8.0 | 52 28t 24 3 2 0 52 24 | TD 0 1 0 0 0 0 1 0 | | | |
| PUNTING M.Wile Vikings Opponents | | Yds 1537 1, 537 1, 615 | Avg 45.2 43.9 46.1 | Net 41.2 41.2 42.0 | TB 2 2 1 | 14 14 14 12 | Lg 70 70 63 | 1 1 0 |
| PUNT RETURNS M.Sherels B.Zylstra M.Hughes A.Thielen Vikings Opponents | | Ret 12 2 2 0 16 11 | FC 5 0 0 1 6 8 | Yds 98 14 13 0 125 56 | 8.2 7.0 6.5 0 7.8 5.1 | 20 9 13 0 20 14 | TD 0 0 0 0 0 | |
| KICKOFF RETURN M.Hughes H.Hill A.Robinson M.Sherels Vikings Opponents | No. 4 3 1 1 9 17 | 107 85 21 17 230 | Avg 26.8 28.3 21.0 17.0 25.6 23.5 | 46 30 21 17 46 53 | TD () () () () |))) | | |
| FIELD GOALS D.Bailey D.Carlson Vikings Opponents | ((| -19 0/0 0/0 0/0 0/0 | 20-29 3/4 0/0 3/4 3/4 | 30-39 4/4 0/1 4/5 7/7 | | 9- 49 3/5 1/3 4/8 3/3 | 50+ 1/1 0/0 1/1 2/3 | |
| FUMBLES/LOST K. Cousins D. Cook M. Hughes P. Elflein Vikings Opponents Opponent Fumb Total: 5 | le Reco | 7/5 1/1 1/0 1/0 10/6 17/5 veries: T. | Johnson 2 | 2, H. Smith | n 1, L. Jos | seph 1, E | . Kendricks | 1 |
| FIELD GOAL ATTI D. Bailey | EMPTS | | G, 40G), (2 | 28, 37G, 4 | 5, 22G, 5 | 2G), (37 | G, 48G), | |

(26G, 42, 22G, 43G) (48G) (48, 49, 35)

(48G) (48, 49, 35) (48G) (48, 49, 35), (37G, 39G, 40G), (28, 37G, 45, 22G, 52G), (37G, 48G) (26G, 42, 22G, 43G) (42G, 33G, 22G) (37G, 40G, 31G, 48G, 36G, 52) (30G, 50G), (34G, 28), (30G, 28G), (26G), (55G)

| PASSING | Att | Cmp | Yds | Cmp% | Yds/Att | TD | TD% | Int | Int% | Long | Sack/Yards | Rating |
|-----------|-----|-----|-------|-------|---------|----|------|-----|------|------|------------|--------|
| K.Cousins | 300 | 210 | 2,162 | 70.0% | 7.2 | 14 | 4.7% | 3 | 1.0% | 75t | 19/111 | 101.8 |
| Vikings | 300 | 210 | 2,162 | 70.0% | 7.2 | 14 | 4.7% | 3 | 1.0% | 75t | 19/111 | 101.8 |
| Opponents | 239 | 148 | 1,960 | 61.9% | 8.2 | 11 | 4.6% | 7 | 2.9% | 70t | 21/167 | 91.0 |

D. Carlson

Opponents

Vikings

2018 VIKINGS REGULAR SEASON STATISTICS

| DEFENSIVE STATS | | | | | | | | | | | | | | |
|---------------------|--|-----|-----|----|------|-----|----|---|---|----|--|--|--|--|
| | TKL AST COMB TFL SACK QBH FF FR INT PD | | | | | | | | | | | | | |
| Eric Kendricks | 31 | 18 | 49 | 2 | 0.0 | 2 | 1 | 1 | 0 | 4 | | | | |
| Harrison Smith | 30 | 10 | 40 | 4 | 3.0 | 6 | 1 | 1 | 2 | 6 | | | | |
| Anthony Barr | 23 | 16 | 39 | 3 | 0.0 | 4 | 1 | 0 | 0 | 2 | | | | |
| Linval Joseph | 20 | 13 | 33 | 2 | 1.0 | 7 | 1 | 1 | 0 | 0 | | | | |
| Danielle Hunter | 19 | 13 | 32 | 12 | 7.5 | 31 | 0 | 0 | 0 | 0 | | | | |
| Andrew Sendejo | 21 | 7 | 28 | 0 | 0.0 | 0 | 0 | 0 | 0 | 3 | | | | |
| Sheldon Richardson | 18 | 9 | 27 | 4 | 1.0 | 34 | 0 | 0 | 0 | 0 | | | | |
| Xavier Rhodes | 25 | 1 | 26 | 0 | 0.0 | 0 | 0 | 0 | 1 | 7 | | | | |
| Stephen Weatherly | 13 | 10 | 23 | 3 | 2.0 | 18 | 1 | 0 | 0 | 1 | | | | |
| Mike Hughes | 18 | 3 | 21 | 2 | 0.0 | 0 | 11 | 0 | 1 | 3 | | | | |
| Mackensie Alexander | 17 | 3 | 20 | 3 | 2.0 | 3 | 0 | 0 | 0 | 2 | | | | |
| Trae Waynes | 15 | 1 | 16 | 0 | 0.0 | 0 | 0 | 0 | 1 | 7 | | | | |
| Ben Gedeon | 9 | 2 | 11 | 0 | 0.0 | 0 | 0 | 0 | 0 | 2 | | | | |
| George Iloka | 7 | 3 | 10 | 0 | 0.0 | 0 | 0 | 0 | 0 | 0 | | | | |
| Jaleel Johnson | 3 | 6 | 9 | 1 | 0.5 | 1 | 0 | 0 | 0 | 0 | | | | |
| Jayron Kearse | 7 | 1 | 8 | 2 | 1.0 | 2 | 0 | 0 | 0 | 1 | | | | |
| Tom Johnson | 5 | 3 | 8 | 3 | 0.0 | 6 | 0 | 2 | 0 | 0 | | | | |
| Everson Griffen | 4 | 3 | 7 | 2 | 1.0 | 13 | 0 | 0 | 0 | 1 | | | | |
| Tashawn Bower | 4 | 2 | 6 | 1 | 0.0 | 0 | 0 | 0 | 0 | 0 | | | | |
| Holton Hill | 5 | 0 | 5 | 1 | 0.0 | 0 | 0 | 0 | 1 | 2 | | | | |
| Jalyn Holmes | 4 | 1 | 5 | 1 | 1.0 | 2 | 0 | 0 | 0 | 0 | | | | |
| David Parry | 4 | 1 | 5 | 1 | 1.0 | 1 | 0 | 0 | 0 | 0 | | | | |
| Athony Harris | 0 | 2 | 2 | 0 | 0.0 | 1 | 0 | 0 | 1 | 2 | | | | |
| Kentrell Brothers | 1 | 0 | 1 | 0 | 0.0 | 0 | 0 | 0 | 0 | 0 | | | | |
| Eric Wilson | 0 | 11 | 1 | 0 | 0.0 | 0 | 0 | 0 | 0 | 0 | | | | |
| TOTALS | 303 | 129 | 432 | 47 | 21.0 | 131 | 6 | 5 | 7 | 43 | | | | |

SPECIAL TEAMS STATS

| | SOLO | AST | тот | FF | FR | BL |
|---------------------|------|-----|-----|----|----|----|
| Jayron Kearse | 7 | 1 | 8 | 0 | 0 | 0 |
| Eric WIIson | 4 | 1 | 5 | 0 | 0 | 0 |
| Ben Gedeon | 2 | 3 | 5 | 0 | 0 | 0 |
| Anthony Harris | 3 | 1 | 4 | 0 | 0 | 0 |
| Roc Thomas | 3 | 1 | 4 | 0 | 0 | 0 |
| Holton Hill | 3 | 0 | 3 | 0 | 0 | |
| George Iloka | 3 | 0 | 3 | 1 | 0 | 0 |
| C.J. Ham | 1 | 1 | 2 | 0 | 0 | 0 |
| Brandon Zylstra | 1 | 1 | 2 | 0 | 0 | 0 |
| Mike Hughes | 1 | 0 | 1 | 0 | 0 | 0 |
| Mackensie Alexander | 0 | 1 | 1 | 0 | 0 | 0 |
| Marcus Sherels | 0 | 1 | 1 | 0 | 0 | 0 |
| Stephen Weatherly | 0 | 1 | 11 | 0 | 0 | 0 |
| TOTALS | 28 | 12 | 40 | 1 | 0 | 0 |

^{*}According to Vikings Coaches stats

SACKS

| | SACKS |
|---------------|-------|
| D. Hunter | 7.5 |
| H. Smith | 3.0 |
| S. Weatherly | 2.0 |
| M. Alexander | 2.0 |
| E. Griffen | 1.0 |
| J. Holmes | 1.0 |
| L. Joseph | 1.0 |
| J . Kearse | 1.0 |
| D. Parry | 1.0 |
| S. Richardson | 1.0 |
| J. Johnson | 0.5 |
| TOTALS | 21.0 |
| | |

TACKLES FOR LOSS

| | TFI |
|--------------------|-----|
| D. Hunter | 1. |
| S. Richardson | |
| H. Smith | |
| M. Alexander | |
| A. Barr | |
| T. Johnson | |
| S. Weatherly | |
| E. Griffen | |
| M. Hughes | |
| L. Joseph | |
| E. Kendricks | |
| J. Kearse | |
| T. Bower | |
| H. Hill | |
| J. Holmes | |
| J. Johnson | |
| | |
| D. Parry TOTALS | 4 |
| | |

QUARTERBACK HURRIES

| S. Richardson D. Hunter S. Weatherly E. Griffen L. Joseph H. Smith A. Barr T. Johnson M. Alexander E. Kendricks A. Harris J. Holmes J. Johnson J. Kearse | QBH 344 311 188 133 7 6 4 4 7 3 2 1 1 1 |
|--|--|
| D. Parry TOTALS | 131 |

PASSES DEFENSED

| X. Rhodes T. Waynes H. Smith E. Kendricks M. Hughes A. Sendejo M. Alexander A. Barr B. Gedeon A. Harris H. Hill E. Griffen | PD 7 7 6 4 3 3 2 2 2 2 2 1 |
|--|----------------------------|
| E. Griffen | 2 1 |
| J. Kearse S. Weatherly | 1 1 |
| TOTALS | 43 |

INTERCEPTIONS

| | INTS - YDS |
|-----------|------------|
| H. Smith | 2 - 66 |
| M. Hughes | 1 - 28 |
| T. Waynes | 1 - 24 |
| X. Rhodes | 1 - 3 |
| H. Hill | 1 - 2 |
| A. Harris | 1 - 0 |
| TOTALS | 7 - 123 |

2018 VIKINGS ALPHABETICAL ROSTER

| • | ated: October 22, 2018 | | | | | | _ | | | |
|-----|-------------------------------------|-----------|-------------------|------------------|------------------|-----------------------|------------|---|-------------------------------------|------------------------|
| | Name Alexander, Mackensie | Pos CB | <u>Ht</u> 5-10 | <u>Wt</u> 192 | <u>Age</u> 24 | Birthdate 11/12/93 | <u>Exp</u> | College Clemson | Hometown Immokalee, FL | Acquired D2 '16 |
| | Bailey, Dan | K | 6-0 | 190 | 30 | 1/26/88 | 7 | Oklahoma State | Yukon, OK | FA '18 |
| | Barr, Anthony | LB | 6-5 | 255 | 26 | 3/18/92 | 5 | UCLA | San Pedro, CA | D1a '14 |
| | Boone, Mike | RB | 5-10 | 206 | 23 | 6/30/95 | R | Cincinnati | Macclenny, FL | UDFA '18 |
| | Bower, Tashawn | DE | 6-5 | 250 | 23 | 2/18/95 | 2 | LSU | Somerville, NJ | UDFA '17 |
| 40 | Brothers, Kentrell | LB | 6-1 | 242 | 25 | 2/8/93 | 3 | Missouri | Edmond, OK | D5 '16 |
| | Compton, Tom | G | 6-6 | 315 | 29 | 5/10/89 | 7 | South Dakota | Rosemount, MN | FA '18 |
| | Conklin, Tyler | TE | 6-3 | 254 | 23 | 7/30/95 | R | Central Michigan | Chesterfield, MI | D5a '18 |
| | Cook, Dalvin Cousins, Kirk | RB QB | 5-10 6-3 | 210 202 | 23 30 | 8/10/95 8/19/88 | 2 7 | Florida State Michigan State | Miami, FL Holland, MI | D2 '17 FA '18 |
| | Diggs, Stefon | WR | 6-0 | 191 | 24 | 11/29/93 | 4 | Maryland | Gaithersburg, MD | D5b '15 |
| | Downs, Devante | LB | 6-2 | 252 | 23 | 10/18/95 | R | California | Mountlake Terrace, WA | D7 '18 |
| | Elflein, Pat | С | 6-3 | 303 | 24 | 7/6/94 | 2 | Ohio State | Pickerington, OH | D3 '17 |
| 42 | Gedeon, Ben | LB | 6-2 | 244 | 24 | 10/16/94 | 2 | Michigan | Hudson, OH | D4b '17 |
| | Griffen, Everson | DE | 6-3 | 273 | 30 | 12/22/87 | 9 | Southern California | Avondale, AZ | D4 '10 |
| | Ham, C.J. | FB | 5-11 | 235 | 25 | 7/22/93 | 2 | Augustana | Duluth, MN | UDFA '16 |
| | Harris, Anthony Hill, Holton | S CB | 6-1 6-2 | 202 196 | 27 21 | 10/9/91 3/28/97 | 4 R | Virginia Texas | Chesterfield, VA Houston, TX | UDFA '15 UDFA '18 |
| | Hill, Rashod | T | 6-6 | 313 | 26 | 1/12/92 | 3 | Southern Mississippi | Jacksonville, FL | PS (JAX) '16 |
| | Holmes, Jalyn | DT | 6-5 | 283 | 22 | 1/25/96 | R | Ohio State | Norfolk, VA | D4 '18 |
| | Hunter, Danielle | DE | 6-5 | 252 | 23 | 10/29/94 | 4 | LSU | Katy, TX | D3 '15 |
| | Iloka, George | S | 6-4 | 225 | 28 | 3/31/90 | 7 | Boise State | Houston, TX | FA '18 |
| | Isidora, Danny | G | 6-3 | 306 | 24 | 6/5/94 | 2 | Miami | Weston, FL | D5b '17 |
| | Johnson, Jaleel | DT | 6-3 | 316 | 24 | 7/12/94 | 2 | lowa | Brooklyn, NY | D4a '17 |
| | Johnson, Tom Jones, Brett | DT C | 6-3 6-2 | 285 315 | 34 27 | 8/30/84 7/29/91 | 8 | Southern Mississippi Regina (Canada) | Moss Point, MS Weyborn, SK | FA '18 T (NYG) '18 |
| | Joseph, Linval | DT | 6-2 6-4 | 329 | 30 | 10/10/88 | 9 | East Carolina | Gainesville, FL | FA '14 |
| | Kearse, Jayron | S | 6-4 | 215 | 24 | 2/11/94 | 3 | Clemson | Ft. Myers, FL | D7b '16 |
| 54 | Kendricks, Eric | LB | 6-0 | 232 | 26 | 2/29/92 | 4 | UCLA | Fresno, CA | D2 '15 |
| | McDermott, Kevin | LS | 6-5 | 240 | 28 | 1/12/90 | 6 | UCLA | Nashville, TN | FA '15 |
| | Morgan, David | TE | 6-4 | 265 | 25 | 5/19/93 | 3 | Texas-San Antonio | Marble Falls, TX | D6b '16 |
| | Murray, Latavius O'Neill, Brian | RB T | 6-3 6-7 | 230 297 | 28 23 | 1/18/90 9/15/95 | 6 R | Central Florida | Nedrow, N.Y. | FA '17 |
| | Parry, David | DT | 6-2 | 313 | 23 26 | 3/7/92 | 4 | Pittsburgh Stanford | Wilmington, DE Marion, IA | D2 '18 FA '18 |
| | Reiff, Riley | T | 6-6 | 305 | 29 | 12/1/88 | 7 | lowa | Parkston, SD | FA '17 |
| | Remmers, Mike | G | 6-5 | 310 | 29 | 4/11/89 | 6 | Oregon State | Portland, OR | FA '17 |
| 29 | Rhodes, Xavier | CB | 6-1 | 218 | 28 | 6/19/90 | 6 | Florida State | Miami, FL | D1b '13 |
| 93 | Richardson, Sheldon | DT | 6-3 | 295 | 27 | 11/29/90 | 6 | Missouri | St. Louis, MO | FA '18 |
| | Robinson, Aldrick | WR | 5-10 | 185 | 30 | 9/24/88 | 7 | SMU | Waxahchie, TX | FA '18 |
| | Rudolph, Kyle | TE | 6-6 | 265 | 28 | 11/9/89 | 8 | Notre Dame | Cincinnati, OH | D2 '11 |
| | Sendejo, Andrew Sherels, Marcus | S CB | 6-1 5-10 | 210 175 | 31 31 | 9/9/87 9/30/87 | 9 8 | Rice Minnesota | San Antonio, TX Rochester, MN | FA '11 UDFA '10 |
| | Siemian, Trevor | QB | 6-3 | 220 | 26 | 12/26/91 | 4 | Northwestern | Windermere, FL | T (DEN) '18 |
| | Sloter, Kyle | QB | 6-5 | 218 | 24 | 2/7/94 | 2 | Northern Colorado | John's Creek, GA | PS '17 |
| | Smith, Harrison | S | 6-2 | 214 | 29 | 2/2/89 | 7 | Notre Dame | Knoxville, TN | D1b '12 |
| 19 | Thielen, Adam | WR | 6-2 | 200 | 28 | 8/22/90 | 5 | Minnesota State | Detroit Lakes, MN | UDFA '13 |
| 32 | Thomas, Roc | RB | 5-10 | 198 | 23 | 9/2/95 | R | Jacksonville State | Oxford, AL | UDFA '18 |
| | Treadwell, Laquon | WR | 6-2 | 215 | 23 | 6/14/95 | 3 | Mississippi | Crete, IL | D1 '16 |
| | Waynes, Trae | CB | 6-0 | 190 | 26 | 7/25/92 | 4 | Michigan State | Kenosha, WI | D1 '15 |
| | Weatherly, Stephen | DE | 6-5 | 265 | 24 | 3/19/94 | 3 | Vanderbilt | Snellville, GA | D7a '16 |
| | Wilean Frie | Р | 6-2 | 225 | 26 | 6/20/92 | 2 | Michigan | San Diego, CA | W (PIT) '18 |
| | Wilson, Eric Zylstra, Brandon | LB WR | 6-1 6-2 | 230 215 | 24 25 | 9/26/94 3/25/93 | 2 R | Cincinnati Concordia-Moorhead | Redford, MI Spicer, MN | UDFA '17 FA '18 |
| 10 | Zyiotta, DianuUli | VVI | 0-2 | <u>د ان</u> | 20 | 3123183 | 17 | Concordia-WOOTHEAD | Opicei, iviiv | Active Roster - 5 |
| PRA | CTICE SQUAD | | | | | | | | | |
| | Badet, Jeff | WR | 5-11 | 182 | 24 | 8/2/94 | R | Oklahoma | Orlando, FL | UDFA '18 |
| 12 | Beebe, Chad | WR | 5-10 | 183 | 24 | 6/1/94 | R | Northern Illinois | Aurora, IL | UDFA '18 |
| | Cliett, Reshard | LB | 6-2 | 225 | 26 | 4/29/92 | 2 | South Florida | Thomasville, GA | FA '18 |
| | Cothran, Curtis | DT | 6-5 | 283 | 23 | 2/28/95 | R | Penn State | Newtown, PA | UDFA '18 |
| | Edison, Cornelius Gossett, Colby | C G | 6-3 6-5 | 312 311 | 25 23 | 7/10/93 6/23/95 | 3 R | Portland State Appalachian State | University Place, WA Cumming, GA | PS '17 |
| | Hikutini, Cole | TE | 6-4 | 240 | 23 24 | 6/23/95 | 2 | Appaiachian State Louisville | Elk Grove, CA | D6a '18 PS '18 |
| | James, Craig | CB | 5-10 | 195 | 22 | 4/29/96 | R | Southern Illinois | Edwardsville, IL | UDFA '18 |
| | Norton, Storm | T | 6-7 | 317 | 24 | 5/16/94 | 1 | Toledo | Toledo, OH | PS '17 |
| | Wynn, Jonathan | DE | 6-5 | 265 | 24 | 9/21/94 | R | Vanderbilt | Stone Mountain, GA | PS '18 |
| | IRED RESERVE | 55 | 0.5 | 000 | 0.1 | 4/07/0 | _ | Tologo | Aluma Nimani | D0F 140 |
| | Aruna, Ade | DE | 6-5 | 263 | 24 | 4/27/94 | R | Tulane TCU | Akure, Nigeria | D6b '18 |
| | Collins, Aviante Easton, Nick | T G | 6-4 6-3 | 292 303 | 25 26 | 4/21/93 6/16/92 | 2 4 | Harvard | Houston, TX Lenoir, N.C. | UDFA '17 T (SF) '15 |
| | Hughes, Mike | СВ | 5-10 | 189 | 21 | 2/11/97 | R | UCF | New Bern, NC | D1 '18 |
| | Lang, Cedrick | T | 6-7 | 300 | 26 | 5/12/92 | 2 | Texas-El Paso | Sioux Falls, SD | PS '17 |
| | Mata'afa, Hercules | DE | 6-2 | 254 | 23 | 9/18/95 | R | Washington State | Lahaina, HI | UDFA '18 |
| 87 | Price, Josiah | TE | 6-4 | 249 | 25 | 7/19/93 | 1 | Michigan State | Greentown, IN | FA '18 |
| | Stanton, Johnny | FB | 6-2 | 250 | 24 | 9/7/94 | R | UNLV | Rancho Santa Margarita, CA | UDFA '18 |
| MIN | NESOTA VIKINGS COACHIN | C STAF | - | | | | | | | |

MINNESOTA VIKINGS COACHING STAFF Head Coach: Mike Zimmer

Coordinators: George Edwards (Defensive Coordinator), John DeFilippo (Offensive Coordinator), Mike Priefer (Special Teams Coordinator). Assistants: Clancy Barone (Offensive Line), Todd Downing (Tight Ends), Ryan Ficken (Assistant Special Teams), Jerry Gray (Defensive Backs), Darrell Hazell (Wide Receivers), Ellis Hill (Assistant Strength & Conditioning), Jeff Howard (Defensive Assistant/Assistant Defensive Backs), Andrew Janocko (Offensive Line), Derik Keyes (Assistant Strength & Conditioning), Chaz Mahle (Assistant Stength & Conditioning), Terence Newman (Nickel/Defensive Backs), Andre Patterson (Defensive Line), Drew Petzing (Assistant Quarterbacks), Kennedy Polamalu (Running Backs), Nick Rallis (Defensive Quality Control), Robert Rodriguez (Assistant Defensive Line), Kevin Stefanski (Quarterbacks), Mark Uyeyama (Head Strength & Conditioning), Adam Zimmer (Linebackers).

2018 VIKINGS NUMERICAL ROSTER

| Upd | ated: October 22, 2018 | | | | | | | | | |
|-----|------------------------------------|----------|--------------|------------|----------|---------------------|--------|--|--|-----------------------|
| | <u>Name</u> | Pos | Ht | Wt | Age | Birthdate | | College | <u>Hometown</u> | Acquired |
| | Kyle Sloter | QB | 6-5 | 218 | 24 | 2/7/94 | 2 | Northern Colorado | John's Creek, GA | PS '17 |
| | Trevor Siemian Dan Bailey | QB K | 6-3 6-0 | 220 190 | 26 30 | 12/26/91 1/26/88 | 4 7 | Northwestern Oklahoma State | Windermere, FL Yukon, OK | T (DEN) '18 FA '18 |
| | Matt Wile | P | 6-2 | 225 | 26 | 6/20/92 | 2 | Michigan | San Diego, CA | W (PIT) '18 |
| | Kirk Cousins | QB | 6-3 | 202 | 30 | 8/19/88 | 7 | Michigan State | Holland, MI | FA '18 |
| | Laquon Treadwell | WR | 6-2 | 215 | 23 | 6/14/95 | 3 | Mississippi | Crete, IL | D1 '16 |
| | Stefon Diggs | WR | 6-0 | 191 | 24 | 11/29/93 | 4 | Maryland | Gaithersburg, MD | D5b '15 |
| | Brandon Zylstra | WR | 6-2 | 215 | 25 | 3/25/93 | R | Concordia-Moorhead | Spicer, MN | FA '18 |
| | Aldrick Robinson | WR | 5-10 | 185 | 30 | 9/24/88 | 7 | SMU | Waxahchie, TX | FA '18 |
| | Adam Thielen Mackensie Alexander | WR CB | 6-2 5-10 | 200 192 | 28 24 | 8/22/90 11/12/93 | 5 | Minnesota State Clemson | Detroit Lakes, MN | UDFA '13 D2 '16 |
| | Harrison Smith | S | 6-2 | 214 | 29 | 2/2/89 | 3 7 | Notre Dame | Immokalee, FL Knoxville, TN | D1b '12 |
| | George Iloka | S | 6-4 | 28 | 28 | 3/31/90 | 7 | Boise State | Houston, TX | FA '18 |
| | Holton Hill | СВ | 6-2 | 196 | 21 | 3/28/97 | R | Texas | Houston, TX | UDFA '18 |
| | Latavius Murray | RB | 6-3 | 230 | 28 | 1/18/90 | 6 | Central Florida | Nedrow, NY | FA '17 |
| 26 | Trae Waynes | CB | 6-0 | 190 | 26 | 7/25/92 | 4 | Michigan State | Kenosha, WI | D1 '15 |
| | Jayron Kearse | S | 6-4 | 215 | 24 | 2/11/94 | 3 | Clemson | Ft. Myers, FL | D7b '16 |
| | Xavier Rhodes | CB | 6-1 | 218 | 28 | 6/19/90 | 6 | Florida State | Miami, FL | D1b '13 |
| | C.J. Ham | FB | 5-11 | 235 | 25 | 7/22/93 | 2 | Augustana | Duluth, MN | UDFA '16 |
| | Roc Thomas Dalvin Cook | RB RB | 5-10 5-10 | 198 210 | 23 | 9/2/95 8/10/95 | 2 2 | Jacksonville State Florida State | Oxford, AL | UDFA '18 D2 '17 |
| | Andrew Sendejo | S | 6-1 | 210 | 31 | 9/9/87 | 9 | Rice | Miami, FL San Antonio, TX | FA '11 |
| | Marcus Sherels | СВ | 5-10 | 175 | 31 | 9/30/87 | 8 | Minnesota | Rochester, MN | UDFA '10 |
| | Kentrell Brothers | LB | 6-1 | 242 | 25 | 2/8/93 | 3 | Missouri | Edmond, OK | D5 '16 |
| | Anthony Harris | S | 6-1 | 202 | 27 | 10/9/91 | 4 | Virginia | Chesterfield, VA | UDFA '15 |
| | Ben Gedeon | LB | 6-2 | 244 | 24 | 10/16/94 | 2 | Michigan | Hudson, OH | D4b '17 |
| | Mike Boone | RB | 5-10 | 206 | 23 | 6/30/95 | R | Cincinnati | Macclenny, FL | UDFA '18 |
| | Kevin McDermott | LS | 6-5 | 240 | 28 | 1/12/90 | 6 | UCLA | Nashville, TN | FA '15 |
| 50 | Eric Wilson | LB | 6-1 | 230 | 24 | 9/26/94 | 2 | Cincinnati | Redford, MI | UDFA '17 |
| 54 | Eric Kendricks | LB | 6-0 | 232 | 26 | 2/29/92 | 4 | UCLA | Fresno, CA | D2 '15 |
| | Anthony Barr | LB | 6-5 | 255 | 26 | 3/18/92 | 5 | UCLA | San Pedro, CA | D1a '14 |
| | Devante Downs | LB | 6-2 | 252 | 23 | 10/18/95 | R | California | Mountlake Terrace, WA | D7 '18 |
| | Brett Jones | С | 6-2 | 315 306 | 27 | 7/29/91 | 3 2 | Regina (Canada) | Weyborn, SK | T (NYG) '18 |
| | Danny Isidora Pat Elflein | G C | 6-3 6-3 | 303 | 24 24 | 6/5/94 7/6/94 | 2 | Miami Ohio State | Weston, FL Pickerington, OH | D5b '17 D3 '17 |
| | Rashod Hill | T | 6-6 | 313 | 26 | 1/12/92 | 3 | Southern Mississippi | Jacksonville, FL | PS (JAX) '16 |
| | Riley Reiff | Ť | 6-6 | 305 | 29 | 12/1/88 | 7 | lowa | Parkston, SD | FA '17 |
| | Mike Remmers | G | 6-5 | 310 | 29 | 4/11/89 | 6 | Oregon State | Portland, OR | FA '17 |
| 75 | Brian O'Neill | Т | 6-7 | 297 | 23 | 9/15/95 | R | Pittsburgh | Wilmington, DE | D2 '18 |
| 79 | Tom Compton | G | 6-6 | 315 | 29 | 5/10/89 | 7 | South Dakota | Rosemount, MN | FA '18 |
| | Kyle Rudolph | TE | 6-6 | 265 | 28 | 11/9/89 | 8 | Notre Dame | Cincinnati, OH | D2 '11 |
| | Tyler Conklin | TE | 6-3 | 254 | 23 | 7/30/95 | R | Central Michigan | Chesterfield, MI | D5a '18 |
| | David Morgan | TE | 6-4 | 265 | 25 | 5/19/93 | 3 | Texas-San Antonio | Marble Falls, TX | D6b '16 |
| | Tashawn Bower Stephen Weatherly | DE DE | 6-5 6-5 | 250 265 | 23 24 | 2/18/95 3/19/94 | 2 | LSU Vanderbilt | Somerville, NJ Snellville, GA | UDFA '17 D7a '16 |
| | Jalyn Holmes | DT | 6-5 | 283 | 22 | 1/25/96 | R | Ohio State | Norfolk, VA | D4 '18 |
| | Sheldon Richardson | DT | 6-3 | 295 | 27 | 11/29/90 | 6 | Missouri | St. Louis, MO | FA '18 |
| | Jaleel Johnson | DT | 6-3 | 316 | 24 | 7/12/94 | 2 | Iowa | Brooklyn, NY | D4a '17 |
| 95 | David Parry | DT | 6-2 | 313 | 26 | 3/7/92 | 4 | Stanford | Marion, IA | FA '18 |
| | Tom Johnson | DT | 6-3 | 285 | 34 | 8/30/84 | 8 | Southern Mississippi | Moss Point, MS | FA '18 |
| | Everson Griffen | DE | 6-3 | 273 | 30 | 12/22/87 | 9 | Southern California | Avondale, AZ | D4 '10 |
| | Linval Joseph | DT | 6-4 | 329 | 30 | 10/10/88 | 9 | East Carolina | Gainesville, FL | FA '14 |
| 99 | Danielle Hunter | DE | 6-5 | 252 | 23 | 10/29/94 | 4 | LSU | Katy, TX | D3 '15 |
| 22 | OTIOE COLLAD | | | | | | | | | Active Roster - 53 |
| 40 | Chad Reebe | WD | 5.10 | 100 | 24 | 6/1/04 | Р | Northern Illinois | Aurora II | UDFA '18 |
| | Craig James | CB | 5-10 5-10 | 183 195 | 24 22 | 6/1/94 4/29/96 | R R | Northern Illinois Southern Illinois | Aurora, IL Edwardsville, IL | UDFA 18 |
| | Reshard Cliett | LB | 6-2 | 225 | 26 | 4/29/92 | 2 | South Florida | Thomasville, GA | FA '18 |
| | Jonathan Wynn | DE | 6-5 | 265 | 24 | 9/21/94 | R | Vanderbilt | Stone Mountain, GA | PS '18 |
| | Curtis Cothran | DT | 6-5 | 283 | 23 | 2/28/95 | R | Penn State | Newtown, PA | UDFA '18 |
| 67 | Cornelius Edison | С | 6-3 | 312 | 25 | 7/10/93 | 3 | Portland State | University Place, WA | PS '17 |
| 72 | Storm Norton | Т | 6-7 | 317 | 24 | 5/16/94 | 1 | Toledo | Toledo, OH | PS '17 |
| | Colby Gosset | G | 6-5 | 311 | 23 | 6/23/95 | R | Appalachian State | Cumming, GA | D6a '18 |
| | Jeff Badet | WR | 5-11 | 182 | 24 | 8/2/94 | R | Oklahoma | Orlando, FL | UDFA '18 |
| | Cole Hikutini | TE | 6-4 | 240 | 24 | 6/11/94 | 2 | Louisville | Elk Grove, CA | PS '18 |
| | JRED RESERVE | 0.0 | 5.40 | 400 | 0.4 | 0/11/07 | | 1105 | N B NO | D.1.110 |
| | Mike Hughes Johnny Stanton | CB FB | 5-10 6-2 | 189 250 | 21 24 | 2/11/97 | R R | UCF UNLV | New Bern, NC Rancho Santa Margarita, CA | D1 '18 UDFA '18 |
| | Hercules Mata'afa | DE | 6-2 6-2 | 250 254 | 23 | 9/7/94 9/18/95 | R | Washington State | Lahaina, HI | UDFA 18 |
| | Ade Aruna | DE | 6-5 | 263 | 24 | 4/27/94 | R | Tulane | Akure, Nigeria | D6b '18 |
| | Nick Easton | G | 6-3 | 303 | 26 | 6/16/92 | 4 | Harvard | Lenoir, N.C. | T (SF) '15 |
| | Cedrick Lang | T | 6-7 | 300 | 26 | 5/12/92 | 2 | Texas-El Paso | Sioux Falls, SD | PS '17 |
| | Aviante Collins | Т | 6-4 | 292 | 25 | 4/21/93 | 2 | TCU | Houston, TX | UDFA '17 |
| | Josiah Price | TE | 6-4 | 249 | 25 | 7/19/93 | 1 | Michigan State | Greentown, IN | FA '18 |
| MIN | NESOTA VIKINGS COACHING | 5 STAF | | | | | | | | |

Coordinators: George Edwards (Defensive Coordinator), John DeFilippo (Offensive Coordinator), Mike Priefer (Special Teams Coordinator). Assistants: Clancy Barone (Offensive Line), Todd Downing (Tight Ends), Ryan Ficken (Assistant Special Teams), Jerry Gray (Defensive Backs), Darrell Hazell (Wide Receivers), Ellis Hill (Assistant Strength & Conditioning), Jeff Howard (Defensive Assistant/Assistant Defensive Backs), Andrew Janocko (Offensive Line), Derik Keyes (Assistant Strength & Conditioning), Chaz Mahle (Assistant Stength & Conditioning), Terence Newman (Nickel/Defensive Backs), Andre Patterson (Defensive Line), Drew Petzing (Assistant Quarterbacks), Kennedy Polamalu (Running Backs), Nick Rallis (Defensive Quality Control), Robert Rodriguez (Assistant Defensive Line), Kevin Stefanski (Quarterbacks), Mark Uyeyama (Head Strength & Conditioning), Adam Zimmer (Linebackers).

2018 VIKINGS ROSTER BY POSITION

| Indatad: Oatobar 22 2019 | | | | | | | | | |
|--|---|--|---|--|---|---|---|--|--|
| Jpdated: October 22, 2018 DFFENSE (24): John DeFilippo | | | | | | | | | |
| Quarterbacks (3): Kevin Stefans | _ | v Petzi | na | | | | | | |
| No. Name | Pos | Ht | Wt | Age | Birthdate | Exn | College | Hometown | How Acq |
| 8 Cousins. Kirk | QB | 6-3 | 202 | 30 | 8/19/88 | 7 | Michigan State | Holland, MI | FA '18 |
| 3 Siemian, Trevor | QB | 6-3 | 220 | 26 | 12/26/91 | 4 | Northwestern | Windermere, FL | T (DEN) '18 |
| | | | | | | | | | , , |
| 1 Sloter, Kyle | QB | 6-5 | 218 | 24 | 2/7/94 | 2 | Northern Colorado | John's Creek, GA | PS '17 |
| Running Backs (5): Kennedy Po | | | | | | _ | . | | |
| lo. Name | Pos | Ht | Wt | Age | Birthdate | | College | Hometown | How Acq |
| 44 Boone, Mike | RB | 5-10 | 206 | 23 | 6/30/95 | R | Cincinnati | Macclenny, FL | UDFA '18 |
| 33 Cook, Dalvin | RB | 5-10 | 210 | 23 | 8/10/95 | 2 | Florida State | Miami, FL | D2 '17 |
| 30 Ham, C.J. | FB | 5-11 | 235 | 25 | 7/22/93 | 2 | Augustana | Duluth, MN | UDFA '16 |
| 25 Murray, Latavius | RB | 6-3 | 230 | 28 | 1/18/90 | 6 | Central Florida | Nedrow, NY | FA '17 |
| 32 Thomas, Roc | RB | 5-10 | 198 | 23 | 9/2/95 | Ř | Jacksonville State | Oxford, AL | UDFA '18 |
| /ide Receivers (5): Darrell Haz | | 3-10 | 130 | 20 | 3/2/33 | 11 | Jackson ville State | OXIOIG, AL | ODIA 10 |
| ` ' | _ | 114 | 18/4 | A | District | | Oallana | | 11 A |
| lo. Name | Pos | Ht | Wt | Age | Birthdate | | College | Hometown | How Acq |
| 14 Diggs, Stefon | WR | 6-0 | 191 | 24 | 11/29/93 | 4 | Maryland | Gaithersburg, MD | D5b '15 |
| 17 Robinson, Aldrick | WR | 5-10 | 185 | 30 | 9/24/88 | 7 | SMU | Waxahchie, TX | FA '18 |
| 19 Thielen, Adam | WR | 6-2 | 200 | 28 | 8/22/90 | 5 | Minnesota State | Detroit Lakes, MN | UDFA '13 |
| 11 Treadwell, Laquon | WR | 6-2 | 215 | 23 | 6/14/95 | 3 | Mississippi | Crete, IL | D1 '16 |
| 15 Zylstra, Brandon | WR | 6-2 | 215 | 25 | 3/25/93 | R | Concordia-Moorhead | Spicer, MN | FA '18 |
| = | **** | 0 - | | | 0/20/00 | ••• | Concordia McCorneda | Opicer, with | 171 10 |
| ight Ends (3): Todd Downing | Doc | ш | 18/4 | ۸ | Diethdata | Ev- | Collogo | Homotown | How Ass |
| lo. Name | Pos | Ht | Wt | Age | Birthdate | | Control Michigan | Hometown | How Acq |
| 83 Conklin, Tyler | TE | 6-3 | 254 | 23 | 7/30/95 | R | Central Michigan | Chesterfield, MI | D5a '18 |
| 89 Morgan, David | TE | 6-4 | 265 | 25 | 5/19/93 | 3 | Texas-San Antonio | Marble Falls, TX | D6b '16 |
| 82 Rudolph, Kyle | TE | 6-6 | 265 | 28 | 11/9/89 | 8 | Notre Dame | Cincinnati, OH | D2 '11 |
| ffensive Line (8): Clancy Baro | ne/And | rew Ja | nocko | | | | | | |
| lo. Name | Pos | Ht | Wt | Age | Birthdate | Ехр | College | Hometown | How Acq |
| 79 Compton, Tom | G | 6-6 | 315 | 29 | 5/10/89 | 7 | South Dakota | Rosemount, MN | FA '18 |
| 65 Elflein, Pat | C | 6-3 | 303 | 24 | 7/6/94 | 2 | Ohio State | Pickerington, OH | D3 '17 |
| | T | | | | | | | • | |
| 69 Hill, Rashod | | 6-6 | 313 | 26 | 1/12/92 | 3 | Southern Mississippi | Jacksonville, FL | PS (JAX) '1 |
| 63 Isidora, Danny | G | 6-3 | 306 | 24 | 6/5/94 | 2 | Miami | Weston, FL | D5b '17 |
| 61 Jones, Brett | С | 6-2 | 315 | 27 | 7/29/91 | 3 | Regina (Canada) | Weyborn, SK | T (NYG) '18 |
| 75 O'Neill, Brian | Т | 6-7 | 297 | 23 | 9/15/95 | R | Pittsburgh | Wilmington, DE | D2 '18 |
| 71 Reiff, Riley | Т | 6-6 | 305 | 29 | 12/1/88 | 7 | Iowa | Parkston, SD | FA '17 |
| 74 Remmers, Mike | G | 6-5 | 310 | 29 | 4/11/89 | 6 | Oregon State | Portland, OR | FA '17 |
| EFENSE (26): George Edward | | 0 0 | 0.0 | | | • | o.ogo otato | r ordana, ort | .,, ,, |
| . , | | a baut l | Do duio | | | | | | |
| efensive Line (10): Andre Patt | | | _ | | | _ | | | |
| lo. Name | Pos | Ht | Wt | Age | Birthdate | | College | Hometown | How Acq |
| 90 Bower, Tashawn | DE | 6-5 | 250 | 23 | 2/18/95 | 2 | LSU | Somerville, NJ | UDFA '17 |
| | | | | | | _ | Southern California | A | D 4 140 |
| 97 Griffen, Everson | DE | 6-3 | 273 | 30 | 12/22/87 | 9 | Southern California | Avongale, AZ | D4 '10 |
| | | | 273 283 | 30 22 | 12/22/87 1/25/96 | | | Avondale, AZ Norfolk VA | |
| 92 Holmes, Jalyn | DT | 6-5 | 283 | 22 | 1/25/96 | R | Ohio State | Norfolk, VA | D4 '18 |
| 92 Holmes, Jalyn 99 Hunter, Danielle | DT DE | 6-5 6-5 | 283 252 | 22 23 | 1/25/96 10/29/94 | R 4 | Ohio State LSU | Norfolk, VA Katy, TX | D4 '18 D3 '15 |
| 92 Holmes, Jalyn 99 Hunter, Danielle 94 Johnson, Jaleel | DT DE DT | 6-5 6-5 6-3 | 283 252 316 | 22 23 24 | 1/25/96 10/29/94 7/12/94 | R 4 2 | Ohio State LSU Iowa | Norfolk, VA Katy, TX Brooklyn, NY | D4 '18 D3 '15 D4a '17 |
| 92 Holmes, Jalyn 99 Hunter, Danielle 94 Johnson, Jaleel 95 Parry, David | DT DE DT DT | 6-5 6-5 6-3 6-2 | 283 252 316 313 | 22 23 24 26 | 1/25/96 10/29/94 7/12/94 3/7/92 | R 4 2 4 | Ohio State LSU Iowa Stanford | Norfolk, VA Katy, TX Brooklyn, NY Marion, IA | D4 '18 D3 '15 D4a '17 FA '18 |
| 97 Griffen, Everson 92 Holmes, Jalyn 99 Hunter, Danielle 94 Johnson, Jaleel 95 Parry, David 96 Johnson, Tom | DT DE DT | 6-5 6-5 6-3 | 283 252 316 | 22 23 24 | 1/25/96 10/29/94 7/12/94 | R 4 2 | Ohio State LSU Iowa | Norfolk, VA Katy, TX Brooklyn, NY | D4 '18 D3 '15 D4a '17 |
| 92 Holmes, Jalyn 99 Hunter, Danielle 94 Johnson, Jaleel 95 Parry, David 96 Johnson, Tom | DT DE DT DT | 6-5 6-5 6-3 6-2 | 283 252 316 313 | 22 23 24 26 | 1/25/96 10/29/94 7/12/94 3/7/92 | R 4 2 4 | Ohio State LSU Iowa Stanford | Norfolk, VA Katy, TX Brooklyn, NY Marion, IA | D4 '18 D3 '15 D4a '17 FA '18 |
| 92 Holmes, Jalyn 99 Hunter, Danielle 94 Johnson, Jaleel 95 Parry, David 96 Johnson, Tom 98 Joseph, Linval | DT DE DT DT DT DT | 6-5 6-5 6-3 6-2 6-3 6-4 | 283 252 316 313 285 329 | 22 23 24 26 34 30 | 1/25/96 10/29/94 7/12/94 3/7/92 8/30/84 10/10/88 | R 4 2 4 8 9 | Ohio State LSU Iowa Stanford Southern Mississippi East Carolina | Norfolk, VA Katy, TX Brooklyn, NY Marion, IA Moss Point, MS Gainesville, FL | D4 '18 D3 '15 D4a '17 FA '18 FA '18 FA '14 |
| 92 Holmes, Jalyn 99 Hunter, Danielle 94 Johnson, Jaleel 95 Parry, David 96 Johnson, Tom 98 Joseph, Linval 93 Richardson, Sheldon | DT DE DT DT DT DT DT | 6-5 6-5 6-3 6-2 6-3 6-4 6-3 | 283 252 316 313 285 329 295 | 22 23 24 26 34 30 27 | 1/25/96 10/29/94 7/12/94 3/7/92 8/30/84 10/10/88 11/29/90 | R 4 2 4 8 9 6 | Ohio State LSU Iowa Stanford Southern Mississippi East Carolina Missouri | Norfolk, VA Katy, TX Brooklyn, NY Marion, IA Moss Point, MS Gainesville, FL St. Louis, MO | D4 '18 D3 '15 D4a '17 FA '18 FA '18 FA '14 FA '18 |
| 92 Holmes, Jalyn 99 Hunter, Danielle 94 Johnson, Jaleel 95 Parry, David 96 Johnson, Tom 98 Joseph, Linval 93 Richardson, Sheldon 91 Weatherly, Stephen | DT DE DT DT DT DT DT DT | 6-5 6-5 6-3 6-2 6-3 6-4 | 283 252 316 313 285 329 | 22 23 24 26 34 30 | 1/25/96 10/29/94 7/12/94 3/7/92 8/30/84 10/10/88 | R 4 2 4 8 9 | Ohio State LSU Iowa Stanford Southern Mississippi East Carolina | Norfolk, VA Katy, TX Brooklyn, NY Marion, IA Moss Point, MS Gainesville, FL | D4 '18 D3 '15 D4a '17 FA '18 FA '18 FA '14 |
| 92 Holmes, Jalyn 99 Hunter, Danielle 94 Johnson, Jaleel 95 Parry, David 96 Johnson, Tom 98 Joseph, Linval 93 Richardson, Sheldon 91 Weatherly, Stephen nebackers (6): Adam Zimmer | DT DE DT DT DT DT DT DT | 6-5 6-5 6-3 6-2 6-3 6-4 6-3 6-5 | 283 252 316 313 285 329 295 265 | 22 23 24 26 34 30 27 24 | 1/25/96 10/29/94 7/12/94 3/7/92 8/30/84 10/10/88 11/29/90 3/19/94 | R 4 2 4 8 9 6 3 | Ohio State LSU Iowa Stanford Southern Mississippi East Carolina Missouri Vanderbilt | Norfolk, VA Katy, TX Brooklyn, NY Marion, IA Moss Point, MS Gainesville, FL St. Louis, MO Snellville, GA | D4 '18 D3 '15 D4a '17 FA '18 FA '18 FA '14 FA '18 D7a '16 |
| 92 Holmes, Jalyn 99 Hunter, Danielle 94 Johnson, Jaleel 95 Parry, David 96 Johnson, Tom 98 Joseph, Linval 93 Richardson, Sheldon 91 Weatherly, Stephen nebackers (6): Adam Zimmer | DT DE DT DT DT DT DT DT DT PS | 6-5 6-5 6-3 6-2 6-3 6-4 6-3 6-5 | 283 252 316 313 285 329 295 265 | 22 23 24 26 34 30 27 24 | 1/25/96 10/29/94 7/12/94 3/7/92 8/30/84 10/10/88 11/29/90 3/19/94 Birthdate | R 4 2 4 8 9 6 3 | Ohio State LSU lowa Stanford Southern Mississippi East Carolina Missouri Vanderbilt | Norfolk, VA Katy, TX Brooklyn, NY Marion, IA Moss Point, MS Gainesville, FL St. Louis, MO Snellville, GA | D4 '18 D3 '15 D4a '17 FA '18 FA '18 FA '14 FA '18 D7a '16 |
| 92 Holmes, Jalyn 99 Hunter, Danielle 94 Johnson, Jaleel 95 Parry, David 96 Johnson, Tom 98 Joseph, Linval 93 Richardson, Sheldon 91 Weatherly, Stephen nebackers (6): Adam Zimmer lo. Name | DT DE DT DT DT DT DT DT | 6-5 6-5 6-3 6-2 6-3 6-4 6-3 6-5 | 283 252 316 313 285 329 295 265 | 22 23 24 26 34 30 27 24 | 1/25/96 10/29/94 7/12/94 3/7/92 8/30/84 10/10/88 11/29/90 3/19/94 | R 4 2 4 8 9 6 3 | Ohio State LSU Iowa Stanford Southern Mississippi East Carolina Missouri Vanderbilt | Norfolk, VA Katy, TX Brooklyn, NY Marion, IA Moss Point, MS Gainesville, FL St. Louis, MO Snellville, GA | D4 '18 D3 '15 D4a '17 FA '18 FA '18 FA '14 FA '18 D7a '16 |
| 92 Holmes, Jalyn 99 Hunter, Danielle 94 Johnson, Jaleel 95 Parry, David 96 Johnson, Tom 98 Joseph, Linval 93 Richardson, Sheldon 91 Weatherly, Stephen inebackers (6): Adam Zimmer Io. Name 55 Barr, Anthony | DT DE DT DT DT DT DT DT DT PS | 6-5 6-5 6-3 6-2 6-3 6-4 6-3 6-5 | 283 252 316 313 285 329 295 265 | 22 23 24 26 34 30 27 24 | 1/25/96 10/29/94 7/12/94 3/7/92 8/30/84 10/10/88 11/29/90 3/19/94 Birthdate | R 4 2 4 8 9 6 3 | Ohio State LSU lowa Stanford Southern Mississippi East Carolina Missouri Vanderbilt | Norfolk, VA Katy, TX Brooklyn, NY Marion, IA Moss Point, MS Gainesville, FL St. Louis, MO Snellville, GA | D4 '18 D3 '15 D4a '17 FA '18 FA '18 FA '14 FA '18 D7a '16 |
| 92 Holmes, Jalyn 99 Hunter, Danielle 94 Johnson, Jaleel 95 Parry, David 96 Johnson, Tom 98 Joseph, Linval 93 Richardson, Sheldon 91 Weatherly, Stephen inebackers (6): Adam Zimmer Io. Name 55 Barr, Anthony 40 Brothers, Kentrell | DT DE DT DT DT DT DT DT DT DE Pos LB LB | 6-5 6-3 6-2 6-3 6-4 6-3 6-5 Ht 6-5 6-1 | 283 252 316 313 285 329 295 265 Wt 255 242 | 22 23 24 26 34 30 27 24 Age 26 25 | 1/25/96 10/29/94 7/12/94 3/7/92 8/30/84 10/10/88 11/29/90 3/19/94 Birthdate 3/18/92 2/8/93 | R 4 2 4 8 9 6 3 Exp 5 3 | Ohio State LSU lowa Stanford Southern Mississippi East Carolina Missouri Vanderbilt College UCLA Missouri | Norfolk, VA Katy, TX Brooklyn, NY Marion, IA Moss Point, MS Gainesville, FL St. Louis, MO Snellville, GA Hometown San Pedro, CA Edmond, OK | D4 '18 D3 '15 D4a '17 FA '18 FA '18 FA '14 FA '18 D7a '16 How Acq D1a '14 D5 '16 |
| 92 Holmes, Jalyn 99 Hunter, Danielle 94 Johnson, Jaleel 95 Parry, David 96 Johnson, Tom 98 Joseph, Linval 93 Richardson, Sheldon 91 Weatherly, Stephen inebackers (6): Adam Zimmer Io. Name 55 Barr, Anthony 40 Brothers, Kentrell 57 Downs, Devante | DT DE DT DT DT DT DT DT DE Pos LB LB LB | 6-5 6-3 6-2 6-3 6-4 6-3 6-5 Ht 6-5 6-1 6-2 | 283 252 316 313 285 329 295 265 Wt 255 242 252 | 22 23 24 26 34 30 27 24 Age 26 25 23 | 1/25/96 10/29/94 7/12/94 3/7/92 8/30/84 10/10/88 11/29/90 3/19/94 Birthdate 3/18/92 2/8/93 10/18/95 | R 4 2 4 8 9 6 3 Exp 5 3 R | Ohio State LSU lowa Stanford Southern Mississippi East Carolina Missouri Vanderbilt College UCLA Missouri California | Norfolk, VA Katy, TX Brooklyn, NY Marion, IA Moss Point, MS Gainesville, FL St. Louis, MO Snellville, GA Hometown San Pedro, CA Edmond, OK Mountlake Terrace, WA | D4 '18 D3 '15 D4a '17 FA '18 FA '18 FA '18 FA '16 D7a '16 How Acq D1a '14 D5 '16 D7 '18 |
| 92 Holmes, Jalyn 99 Hunter, Danielle 94 Johnson, Jaleel 95 Parry, David 96 Johnson, Tom 98 Joseph, Linval 93 Richardson, Sheldon 91 Weatherly, Stephen nebackers (6): Adam Zimmer 10. Name 55 Barr, Anthony 40 Brothers, Kentrell 57 Downs, Devante 42 Gedeon, Ben | DT DE DT DT DT DT DT DE Pos LB LB LB LB | 6-5 6-5 6-3 6-2 6-3 6-4 6-3 6-5 Ht 6-5 6-1 6-2 6-2 | 283 252 316 313 285 329 295 265 Wt 255 242 252 244 | 22 23 24 26 34 30 27 24 Age 26 25 23 24 | 1/25/96 10/29/94 7/12/94 3/7/92 8/30/84 10/10/88 11/29/90 3/19/94 Birthdate 3/18/92 2/8/93 10/18/95 10/16/94 | R 4 2 4 8 9 6 3 Exp 5 3 R 2 | Ohio State LSU lowa Stanford Southern Mississippi East Carolina Missouri Vanderbilt College UCLA Missouri California Michigan | Norfolk, VA Katy, TX Brooklyn, NY Marion, IA Moss Point, MS Gainesville, FL St. Louis, MO Snellville, GA Hometown San Pedro, CA Edmond, OK Mountlake Terrace, WA Hudson, OH | D4 '18 D3 '15 D4a '17 FA '18 FA '18 FA '18 FA '16 D7a '16 How Acq D1a '14 D5 '16 D7 '18 D4b '17 |
| 92 Holmes, Jalyn 99 Hunter, Danielle 94 Johnson, Jaleel 95 Parry, David 96 Johnson, Tom 98 Joseph, Linval 93 Richardson, Sheldon 91 Weatherly, Stephen nebackers (6): Adam Zimmer o. Name 55 Barr, Anthony 40 Brothers, Kentrell 57 Downs, Devante 42 Gedeon, Ben 54 Kendricks, Eric | DT DE DT DT DT DT DT DE Pos LB LB LB LB LB | 6-5 6-5 6-3 6-2 6-3 6-4 6-3 6-5 Ht 6-5 6-1 6-2 6-2 6-0 | 283 252 316 313 285 329 295 265 Wt 255 242 252 244 232 | 22 23 24 26 34 30 27 24 Age 26 25 23 24 26 | 1/25/96 10/29/94 7/12/94 3/7/92 8/30/84 10/10/88 11/29/90 3/19/94 Birthdate 3/18/92 2/8/93 10/18/95 10/16/94 2/29/92 | R 4 2 4 8 9 6 3 Exp 5 3 R 2 4 | Ohio State LSU lowa Stanford Southern Mississippi East Carolina Missouri Vanderbilt College UCLA Missouri California Michigan UCLA | Norfolk, VA Katy, TX Brooklyn, NY Marion, IA Moss Point, MS Gainesville, FL St. Louis, MO Snellville, GA Hometown San Pedro, CA Edmond, OK Mountlake Terrace, WA Hudson, OH Fresno, CA | D4 '18 D3 '15 D4a '17 FA '18 FA '18 FA '18 FA '16 D7a '16 How Acq D1a '14 D5 '16 D7 '18 D4b '17 D2 '15 |
| 92 Holmes, Jalyn 99 Hunter, Danielle 94 Johnson, Jaleel 95 Parry, David 96 Johnson, Tom 98 Joseph, Linval 93 Richardson, Sheldon 91 Weatherly, Stephen nebackers (6): Adam Zimmer lo. Name 55 Barr, Anthony 40 Brothers, Kentrell 57 Downs, Devante 42 Gedeon, Ben 54 Kendricks, Eric 50 Wilson, Eric | DT DE DT DT DT DT DT DE Pos LB LB LB LB LB LB | 6-5 6-3 6-2 6-3 6-4 6-3 6-5 Ht 6-5 6-1 6-2 6-2 6-0 6-1 | 283 252 316 313 285 329 295 265 Wt 255 242 252 244 232 230 | 22 23 24 26 34 30 27 24 Age 26 25 23 24 26 24 | 1/25/96 10/29/94 7/12/94 3/7/92 8/30/84 10/10/88 11/29/90 3/19/94 Birthdate 3/18/92 2/8/93 10/18/95 10/16/94 2/29/92 9/26/94 | R 4 2 4 8 9 6 3 Exp 5 3 R 2 | Ohio State LSU lowa Stanford Southern Mississippi East Carolina Missouri Vanderbilt College UCLA Missouri California Michigan | Norfolk, VA Katy, TX Brooklyn, NY Marion, IA Moss Point, MS Gainesville, FL St. Louis, MO Snellville, GA Hometown San Pedro, CA Edmond, OK Mountlake Terrace, WA Hudson, OH | D4 '18 D3 '15 D4a '17 FA '18 FA '18 FA '18 FA '16 D7a '16 How Acq D1a '14 D5 '16 D7 '18 D4b '17 |
| 92 Holmes, Jalyn 99 Hunter, Danielle 94 Johnson, Jaleel 95 Parry, David 96 Johnson, Tom 98 Joseph, Linval 93 Richardson, Sheldon 91 Weatherly, Stephen inebackers (6): Adam Zimmer Io. Name 55 Barr, Anthony 40 Brothers, Kentrell 57 Downs, Devante 42 Gedeon, Ben 54 Kendricks, Eric 50 Wilson, Eric efensive Backs (10): Jerry Gra | DT DE DT DT DT DT DT DE Pos LB | 6-5 6-5 6-3 6-2 6-3 6-4 6-3 6-5 Ht 6-5 6-1 6-2 6-0 6-1 Howard | 283 252 316 313 285 329 295 265 Wt 255 242 252 244 232 230 //Terer | 22 23 24 26 34 30 27 24 Age 26 25 23 24 26 24 26 24 ance Newi | 1/25/96 10/29/94 7/12/94 3/7/92 8/30/84 10/10/88 11/29/90 3/19/94 Birthdate 3/18/92 2/8/93 10/18/95 10/16/94 2/29/92 9/26/94 | R 4 2 4 8 9 6 3 Exp 5 3 R 2 4 2 | Ohio State LSU lowa Stanford Southern Mississippi East Carolina Missouri Vanderbilt College UCLA Missouri California Michigan UCLA Cincinnati | Norfolk, VA Katy, TX Brooklyn, NY Marion, IA Moss Point, MS Gainesville, FL St. Louis, MO Snellville, GA Hometown San Pedro, CA Edmond, OK Mountlake Terrace, WA Hudson, OH Fresno, CA Redford, MI | D4 '18 D3 '15 D4a '17 FA '18 FA '18 FA '14 FA '18 D7a '16 How Acq D1a '14 D5 '16 D7 '18 D4b '17 D2 '15 UDFA '17 |
| 92 Holmes, Jalyn 99 Hunter, Danielle 94 Johnson, Jaleel 95 Parry, David 96 Johnson, Tom 98 Joseph, Linval 93 Richardson, Sheldon 91 Weatherly, Stephen inebackers (6): Adam Zimmer Io. Name 55 Barr, Anthony 40 Brothers, Kentrell 57 Downs, Devante 42 Gedeon, Ben 54 Kendricks, Eric 50 Wilson, Eric efensive Backs (10): Jerry Gralo. Name | DT DE DT DT DT DT DT DE Pos LB LB LB LB LB LB | 6-5 6-3 6-2 6-3 6-4 6-3 6-5 Ht 6-5 6-1 6-2 6-2 6-0 6-1 | 283 252 316 313 285 329 295 265 Wt 255 242 252 244 232 230 | 22 23 24 26 34 30 27 24 Age 26 25 23 24 26 24 | 1/25/96 10/29/94 7/12/94 3/7/92 8/30/84 10/10/88 11/29/90 3/19/94 Birthdate 3/18/92 2/8/93 10/18/95 10/16/94 2/29/92 9/26/94 | R 4 2 4 8 9 6 3 Exp 5 3 R 2 4 2 | Ohio State LSU lowa Stanford Southern Mississippi East Carolina Missouri Vanderbilt College UCLA Missouri California Michigan UCLA | Norfolk, VA Katy, TX Brooklyn, NY Marion, IA Moss Point, MS Gainesville, FL St. Louis, MO Snellville, GA Hometown San Pedro, CA Edmond, OK Mountlake Terrace, WA Hudson, OH Fresno, CA | D4 '18 D3 '15 D4a '17 FA '18 FA '18 FA '18 FA '16 D7a '16 How Acq D1a '14 D5 '16 D7 '18 D4b '17 D2 '15 |
| 92 Holmes, Jalyn 99 Hunter, Danielle 94 Johnson, Jaleel 95 Parry, David 96 Johnson, Tom 98 Joseph, Linval 93 Richardson, Sheldon 91 Weatherly, Stephen inebackers (6): Adam Zimmer Io. Name 55 Barr, Anthony 40 Brothers, Kentrell 57 Downs, Devante 42 Gedeon, Ben 54 Kendricks, Eric 50 Wilson, Eric efensive Backs (10): Jerry Gralo. Name | DT DE DT DT DT DT DT DE Pos LB | 6-5 6-5 6-3 6-2 6-3 6-4 6-3 6-5 Ht 6-5 6-1 6-2 6-0 6-1 Howard | 283 252 316 313 285 329 295 265 Wt 255 242 252 244 232 230 //Terer | 22 23 24 26 34 30 27 24 Age 26 25 23 24 26 24 26 24 ance Newi | 1/25/96 10/29/94 7/12/94 3/7/92 8/30/84 10/10/88 11/29/90 3/19/94 Birthdate 3/18/92 2/8/93 10/18/95 10/16/94 2/29/92 9/26/94 | R 4 2 4 8 9 6 3 Exp 5 3 R 2 4 2 | Ohio State LSU lowa Stanford Southern Mississippi East Carolina Missouri Vanderbilt College UCLA Missouri California Michigan UCLA Cincinnati | Norfolk, VA Katy, TX Brooklyn, NY Marion, IA Moss Point, MS Gainesville, FL St. Louis, MO Snellville, GA Hometown San Pedro, CA Edmond, OK Mountlake Terrace, WA Hudson, OH Fresno, CA Redford, MI | D4 '18 D3 '15 D4a '17 FA '18 FA '18 FA '14 FA '18 D7a '16 How Acq D1a '14 D5 '16 D7 '18 D4b '17 D2 '15 UDFA '17 |
| 92 Holmes, Jalyn 99 Hunter, Danielle 94 Johnson, Jaleel 95 Parry, David 96 Johnson, Tom 98 Joseph, Linval 93 Richardson, Sheldon 91 Weatherly, Stephen inebackers (6): Adam Zimmer Io. Name 55 Barr, Anthony 40 Brothers, Kentrell 57 Downs, Devante 42 Gedeon, Ben 54 Kendricks, Eric 50 Wilson, Eric efensive Backs (10): Jerry Gra Io. Name 20 Alexander, Mackensie | DT DE DT DT DT DT DT DE Pos LB LB LB LB LB CB Auy/Jeff H Pos CB | 6-5 6-3 6-2 6-3 6-4 6-3 6-5 Ht 6-5 6-1 6-2 6-0 6-1 Howard Ht | 283 252 316 313 285 329 295 265 Wt 255 242 252 244 232 230 //Terer Wt | 22 23 24 26 34 30 27 24 Age 26 25 23 24 26 24 ace Newi | 1/25/96 10/29/94 7/12/94 3/7/92 8/30/84 10/10/88 11/29/90 3/19/94 Birthdate 3/18/92 2/8/93 10/18/95 10/16/94 2/29/92 9/26/94 man Birthdate 11/12/93 | R 4 2 4 8 9 6 3 3 Exp 5 3 R 2 4 2 Exp | Ohio State LSU lowa Stanford Southern Mississippi East Carolina Missouri Vanderbilt College UCLA Missouri California Michigan UCLA Cincinnati College Clemson | Norfolk, VA Katy, TX Brooklyn, NY Marion, IA Moss Point, MS Gainesville, FL St. Louis, MO Snellville, GA Hometown San Pedro, CA Edmond, OK Mountlake Terrace, WA Hudson, OH Fresno, CA Redford, MI Hometown Immokalee, FL | D4 '18 D3 '15 D4a '17 FA '18 FA '18 FA '14 FA '18 D7a '16 How Acq D1a '14 D5 '16 D7 '18 D4b '17 D2 '15 UDFA '17 How Acq D2 '16 |
| 92 Holmes, Jalyn 99 Hunter, Danielle 94 Johnson, Jaleel 95 Parry, David 96 Johnson, Tom 98 Joseph, Linval 93 Richardson, Sheldon 91 Weatherly, Stephen inebackers (6): Adam Zimmer Io. Name 55 Barr, Anthony 40 Brothers, Kentrell 57 Downs, Devante 42 Gedeon, Ben 54 Kendricks, Eric 50 Wilson, Eric efensive Backs (10): Jerry Gra Io. Name 20 Alexander, Mackensie 41 Harris, Anthony | DT DE DT DT DT DT DT DT DE Pos LB LB LB LB LB CB CB S S | 6-5 6-3 6-2 6-3 6-4 6-3 6-5 Ht 6-5 6-1 6-2 6-0 6-1 Howard tht 5-10 6-1 | 283 252 316 313 285 329 295 265 Wt 255 242 252 244 232 230 (/Terer Wt 192 202 | 22 23 24 26 34 30 27 24 Age 26 25 23 24 26 22 24 26 22 24 26 24 27 | 1/25/96 10/29/94 7/12/94 3/7/92 8/30/84 10/10/88 11/29/90 3/19/94 Birthdate 3/18/92 2/8/93 10/18/95 10/16/94 2/29/92 9/26/94 man Birthdate 11/12/93 10/9/91 | R 4 2 4 8 9 6 3 Exp 5 3 R 2 4 2 Exp 3 4 | Ohio State LSU lowa Stanford Southern Mississippi East Carolina Missouri Vanderbilt College UCLA Missouri California Michigan UCLA Cincinnati College Clemson Virginia | Norfolk, VA Katy, TX Brooklyn, NY Marion, IA Moss Point, MS Gainesville, FL St. Louis, MO Snellville, GA Hometown San Pedro, CA Edmond, OK Mountlake Terrace, WA Hudson, OH Fresno, CA Redford, MI Hometown Immokalee, FL Chesterfield, VA | D4 '18 D3 '15 D4a '17 FA '18 FA '18 FA '14 FA '18 D7a '16 How Acq D1a '14 D5 '16 D7 '18 D4b '17 D2 '15 UDFA '17 How Acq D2 '16 UDFA '15 |
| 92 Holmes, Jalyn 99 Hunter, Danielle 94 Johnson, Jaleel 95 Parry, David 96 Johnson, Tom 98 Joseph, Linval 93 Richardson, Sheldon 91 Weatherly, Stephen inebackers (6): Adam Zimmer Io. Name 55 Barr, Anthony 40 Brothers, Kentrell 57 Downs, Devante 42 Gedeon, Ben 54 Kendricks, Eric 50 Wilson, Eric efensive Backs (10): Jerry Gra Io. Name 20 Alexander, Mackensie 41 Harris, Anthony 24 Hill, Holton | DT DE DT DT DT DT DE LB LB LB LB LB CB CB CB CB | 6-5 6-5 6-3 6-2 6-3 6-4 6-5 Ht 6-5 6-1 6-2 6-0 1 Howard Ht 5-10 6-1 6-2 | 283 252 316 313 285 329 295 265 Wt 255 242 252 244 232 232 277 Wt 192 202 196 | 22 23 24 26 34 30 27 24 Age 26 25 23 24 26 24 Ace New Age 22 24 | 1/25/96 10/29/94 7/12/94 3/7/92 8/30/84 10/10/88 11/29/90 3/19/94 Birthdate 3/18/92 2/8/93 10/18/95 10/16/94 2/29/92 9/26/94 man Birthdate 11/12/93 10/9/91 3/28/97 | R 4 2 4 8 9 6 3 3 Exp 5 3 R 2 4 4 2 Exp 3 4 R | Ohio State LSU lowa Stanford Southern Mississippi East Carolina Missouri Vanderbilt College UCLA Missouri California Michigan UCLA Cincinnati College Clemson Virginia Texas | Norfolk, VA Katy, TX Brooklyn, NY Marion, IA Moss Point, MS Gainesville, FL St. Louis, MO Snellville, GA Hometown San Pedro, CA Edmond, OK Mountlake Terrace, WA Hudson, OH Fresno, CA Redford, MI Hometown Immokalee, FL Chesterfield, VA Houston, TX | D4 '18 D3 '15 D4a '17 FA '18 FA '18 FA '18 FA '16 How Acq D1a '16 Hob '16 D7 '18 D4b '17 D2 '15 UDFA '17 How Acq D1 '16 UDFA '17 UDFA '17 |
| 92 Holmes, Jalyn 99 Hunter, Danielle 94 Johnson, Jaleel 95 Parry, David 96 Johnson, Tom 98 Joseph, Linval 93 Richardson, Sheldon 91 Weatherly, Stephen Inebackers (6): Adam Zimmer Io. Name 155 Barr, Anthony 160 Brothers, Kentrell 161 Downs, Devante 162 Gedeon, Ben 163 Kendricks, Eric 160 Wilson, Eric 160 Effensive Backs (10): Jerry Gra 161 Ion 162 Alexander, Mackensie 163 Harris, Anthony 164 Hill, Holton 165 Johnson 166 Johnson 166 Johnson 166 Johnson 167 Johnson 168 Joh | DT DE DT DT DT DT DE LB LB LB LB CB CB S CB S | 6-5 6-5 6-3 6-2 6-3 6-4 6-3 6-5 Ht 6-5 6-1 6-2 6-0 6-1 Howard Ht 5-10 6-1 6-2 6-4 | 283 252 316 313 285 329 295 265 Wt 255 242 230 230 (Terer Wt 192 202 196 225 | 22 23 24 26 34 30 27 24 Age 26 25 23 24 26 24 26 22 24 27 21 28 | 1/25/96 10/29/94 7/12/94 3/7/92 8/30/84 10/10/88 11/29/90 3/19/94 Birthdate 3/18/92 2/8/93 10/18/95 10/16/94 2/29/92 9/26/94 man Birthdate 11/12/93 10/9/91 3/28/97 3/31/90 | R 4 2 4 8 9 6 3 8 Exp 5 3 R 2 4 2 Exp 3 4 R 7 | Ohio State LSU lowa Stanford Southern Mississippi East Carolina Missouri Vanderbilt College UCLA Missouri California Michigan UCLA Cincinnati College Clemson Virginia Texas Boise State | Norfolk, VA Katy, TX Brooklyn, NY Marion, IA Moss Point, MS Gainesville, FL St. Louis, MO Snellville, GA Hometown San Pedro, CA Edmond, OK Mountlake Terrace, WA Hudson, OH Fresno, CA Redford, MI Hometown Immokalee, FL Chesterfield, VA Houston, TX Houston, TX | D4 '18 D3 '15 D4a '17 FA '18 FA '18 FA '18 FA '16 How Acq D1a '14 D5 '16 D7 '18 D4b '17 D2 '15 UDFA '17 How Acq D2 '16 UDFA '15 UDFA '15 UDFA '18 FA '18 |
| 92 Holmes, Jalyn 99 Hunter, Danielle 94 Johnson, Jaleel 95 Parry, David 96 Johnson, Tom 98 Joseph, Linval 93 Richardson, Sheldon 91 Weatherly, Stephen inebackers (6): Adam Zimmer Io. Name 55 Barr, Anthony 40 Brothers, Kentrell 57 Downs, Devante 42 Gedeon, Ben 54 Kendricks, Eric 50 Wilson, Eric effensive Backs (10): Jerry Gra Io. Name 20 Alexander, Mackensie 41 Harris, Anthony 24 Hill, Holton 23 Iloka, George 27 Kearse, Jayron | DT DE DT DT DT DT DE LB LB LB LB CB CB S CB S S | 6-5 6-5 6-3 6-2 6-3 6-4 6-3 6-5 Ht 6-5 6-1 6-2 6-0 6-1 Howard Ht 5-10 6-1 6-2 6-4 6-4 | 283 252 316 313 285 329 295 265 Wt 255 242 232 230 (VTererr Wt 192 202 196 225 215 | 22 23 24 26 34 30 27 24 Age 26 25 23 24 26 24 26 27 21 28 24 | 1/25/96 10/29/94 7/12/94 3/7/92 8/30/84 10/10/88 11/29/90 3/19/94 Birthdate 3/18/92 2/8/93 10/18/95 10/16/94 2/29/92 9/26/94 man Birthdate 11/12/93 10/9/91 3/28/97 3/31/90 2/11/94 | R 4 2 4 8 9 6 3 8 Exp 5 3 R 2 4 2 Exp 3 4 R 7 3 | Ohio State LSU lowa Stanford Southern Mississippi East Carolina Missouri Vanderbilt College UCLA Missouri California Michigan UCLA Cincinnati College Clemson Virginia Texas Boise State Clemson | Norfolk, VA Katy, TX Brooklyn, NY Marion, IA Moss Point, MS Gainesville, FL St. Louis, MO Snellville, GA Hometown San Pedro, CA Edmond, OK Mountlake Terrace, WA Hudson, OH Fresno, CA Redford, MI Hometown Immokalee, FL Chesterfield, VA Houston, TX Houston, TX Ft. Myers, FL | D4 '18 D3 '15 D4a '17 FA '18 FA '18 FA '18 FA '18 D7a '16 How Acq D1a '14 D5 '16 D7 '18 D4b '17 D2 '15 UDFA '17 How Acq D2 '16 UDFA '15 UDFA '15 UDFA '15 UDFA '18 FA '18 D7b '16 |
| 92 Holmes, Jalyn 99 Hunter, Danielle 94 Johnson, Jaleel 95 Parry, David 96 Johnson, Tom 98 Joseph, Linval 93 Richardson, Sheldon 91 Weatherly, Stephen nebackers (6): Adam Zimmer 10. Name 155 Barr, Anthony 160 Brothers, Kentrell 161 Downs, Devante 162 Gedeon, Ben 163 Kendricks, Eric 163 Wilson, Eric 164 Eric Backs (10): Jerry Gra 165 Name 166 Name 167 Name 168 Alexander, Mackensie 168 Harris, Anthony 169 Hill, Holton 179 Holto | DT DE DT DT DT DT DE LB LB LB LB CB CB S CB S | 6-5 6-5 6-3 6-2 6-3 6-4 6-3 6-5 Ht 6-5 6-1 6-2 6-0 6-1 Howard Ht 5-10 6-1 6-2 6-4 | 283 252 316 313 285 329 295 265 Wt 255 242 230 230 (Terer Wt 192 202 196 225 | 22 23 24 26 34 30 27 24 Age 26 25 23 24 26 24 26 22 24 27 21 28 | 1/25/96 10/29/94 7/12/94 3/7/92 8/30/84 10/10/88 11/29/90 3/19/94 Birthdate 3/18/92 2/8/93 10/18/95 10/16/94 2/29/92 9/26/94 man Birthdate 11/12/93 10/9/91 3/28/97 3/31/90 | R 4 2 4 8 9 6 3 8 Exp 5 3 R 2 4 2 Exp 3 4 R 7 | Ohio State LSU lowa Stanford Southern Mississippi East Carolina Missouri Vanderbilt College UCLA Missouri California Michigan UCLA Cincinnati College Clemson Virginia Texas Boise State | Norfolk, VA Katy, TX Brooklyn, NY Marion, IA Moss Point, MS Gainesville, FL St. Louis, MO Snellville, GA Hometown San Pedro, CA Edmond, OK Mountlake Terrace, WA Hudson, OH Fresno, CA Redford, MI Hometown Immokalee, FL Chesterfield, VA Houston, TX Houston, TX | D4 '18 D3 '15 D4a '17 FA '18 FA '18 FA '18 FA '16 How Acq D1a '14 D5 '16 D7 '18 D4b '17 D2 '15 UDFA '17 How Acq D2 '16 UDFA '15 UDFA '15 UDFA '18 FA '18 |
| 92 Holmes, Jalyn 99 Hunter, Danielle 94 Johnson, Jaleel 95 Parry, David 96 Johnson, Tom 98 Joseph, Linval 93 Richardson, Sheldon 91 Weatherly, Stephen inebackers (6): Adam Zimmer Io. Name 55 Barr, Anthony 40 Brothers, Kentrell 57 Downs, Devante 42 Gedeon, Ben 54 Kendricks, Eric 50 Wilson, Eric efensive Backs (10): Jerry Gra Io. Name 20 Alexander, Mackensie 41 Harris, Anthony 24 Hill, Holton 23 Iloka, George 27 Kearse, Jayron 29 Rhodes, Xavier | DT DE DT DT DT DT DE LB LB LB LB CB S CB S CB | 6-5 6-5 6-3 6-2 6-3 6-4 6-3 6-5 Ht 6-5 6-1 6-2 6-0 6-1 Howard Ht 5-10 6-1 6-2 6-4 6-4 6-4 | 283 252 316 313 285 329 295 265 Wt 255 242 232 230 (Terer Wt 192 202 196 225 215 215 | 22 23 24 26 34 30 27 24 Age 26 25 23 24 26 22 24 22 24 22 24 22 24 28 24 28 | 1/25/96 10/29/94 7/12/94 3/7/92 8/30/84 10/10/88 11/29/90 3/19/94 Birthdate 3/18/92 2/8/93 10/18/95 10/16/94 2/29/92 9/26/94 man Birthdate 11/12/93 10/9/91 3/28/97 3/31/90 2/11/94 6/19/90 | R 4 2 4 8 9 6 3 R 2 4 2 Exp 3 4 R 7 3 6 | Ohio State LSU lowa Stanford Southern Mississippi East Carolina Missouri Vanderbilt College UCLA Missouri California Michigan UCLA Cincinnati College Clemson Virginia Texas Boise State Clemson Florida State | Norfolk, VA Katy, TX Brooklyn, NY Marion, IA Moss Point, MS Gainesville, FL St. Louis, MO Snellville, GA Hometown San Pedro, CA Edmond, OK Mountlake Terrace, WA Hudson, OH Fresno, CA Redford, MI Hometown Immokalee, FL Chesterfield, VA Houston, TX Houston, TX Ft. Myers, FL Miami, FL | D4 '18 D3 '15 D4a '17 FA '18 FA '18 FA '18 FA '18 D7a '16 How Acq D1a '14 D5 '16 D7 '18 D4b '17 D2 '15 UDFA '17 How Acq D2 '16 UDFA '15 UDFA '18 FA '18 FA '18 D7b '16 D1b '13 |
| 92 Holmes, Jalyn 99 Hunter, Danielle 94 Johnson, Jaleel 95 Parry, David 96 Johnson, Tom 98 Joseph, Linval 93 Richardson, Sheldon 91 Weatherly, Stephen inebackers (6): Adam Zimmer Io. Name 55 Barr, Anthony 40 Brothers, Kentrell 57 Downs, Devante 42 Gedeon, Ben 54 Kendricks, Eric 50 Wilson, Eric efensive Backs (10): Jerry Gra Io. Name 20 Alexander, Mackensie 41 Harris, Anthony 24 Hill, Holton 23 Iloka, George 27 Kearse, Jayron 29 Rhodes, Xavier 34 Sendejo, Andrew | DT DE DT DT DT DT DE LB LB LB LB CB S CB S CB S | 6-5 6-5 6-3 6-2 6-3 6-4 6-3 6-5 Ht 6-5 6-1 6-2 6-0 6-1 Howard Ht 5-10 6-1 6-2 6-4 6-4 6-1 6-1 | 283 252 316 313 285 329 295 265 Wt 255 242 252 244 232 230 (Terem Wt 192 202 196 225 215 218 210 | 22 23 24 26 34 30 27 24 Age 26 25 23 24 26 22 24 22 24 22 24 28 31 | 1/25/96 10/29/94 7/12/94 3/7/92 8/30/84 10/10/88 11/29/90 3/19/94 Birthdate 3/18/92 2/8/93 10/18/95 10/16/94 2/29/92 9/26/94 man Birthdate 11/12/93 10/9/91 3/28/97 3/31/90 2/11/94 6/19/90 9/9/87 | R 4 2 4 8 9 6 3 R 2 4 2 Exp 3 4 R 7 3 6 9 | Ohio State LSU lowa Stanford Southern Mississippi East Carolina Missouri Vanderbilt College UCLA Missouri California Michigan UCLA Cincinnati College Clemson Virginia Texas Boise State Clemson Florida State Rice | Norfolk, VA Katy, TX Brooklyn, NY Marion, IA Moss Point, MS Gainesville, FL St. Louis, MO Snellville, GA Hometown San Pedro, CA Edmond, OK Mountlake Terrace, WA Hudson, OH Fresno, CA Redford, MI Hometown Immokalee, FL Chesterfield, VA Houston, TX Ft. Myers, FL Miami, FL San Antonio, TX | D4 '18 D3 '15 D4a '17 FA '18 FA '18 FA '18 FA '18 D7a '16 How Acq D1a '14 D5 '16 D7 '18 D4b '17 D2 '15 UDFA '17 How Acq D2 '16 UDFA '15 UDFA '18 FA '18 D7b '16 D1b '13 FA '11 |
| 92 Holmes, Jalyn 99 Hunter, Danielle 94 Johnson, Jaleel 95 Parry, David 96 Johnson, Tom 98 Joseph, Linval 93 Richardson, Sheldon 91 Weatherly, Stephen inebackers (6): Adam Zimmer Io. Name 55 Barr, Anthony 40 Brothers, Kentrell 57 Downs, Devante 42 Gedeon, Ben 54 Kendricks, Eric 50 Wilson, Eric efensive Backs (10): Jerry Gra Io. Name 20 Alexander, Mackensie 41 Harris, Anthony 24 Hill, Holton 23 Iloka, George 27 Kearse, Jayron 29 Rhodes, Xavier 34 Sendejo, Andrew 35 Sherels, Marcus | DT DE DT DT DT DT DE LB LB LB LB CB S CB S CB S CB | 6-5 6-5 6-3 6-2 6-3 6-4 6-5 6-5 Ht 6-5 6-1 6-2 6-0 6-1 Howard Ht 5-10 6-1 6-2 6-4 6-4 6-4 6-1 6-1 5-10 | 283 252 316 313 285 295 265 Wt 255 242 232 230 //Terer Wt 192 202 196 225 215 218 210 175 | 22 23 24 26 34 30 27 24 Age 26 25 23 24 26 24 Age 24 27 21 28 24 28 31 31 | 1/25/96 10/29/94 7/12/94 3/7/92 8/30/84 10/10/88 11/29/90 3/19/94 Birthdate 3/18/92 2/8/93 10/18/95 10/16/94 2/29/92 9/26/94 man Birthdate 11/12/93 3/08/97 3/31/90 2/11/94 6/19/90 9/9/87 9/30/87 | R 4 2 4 8 9 6 3 R 2 4 2 Exp 3 4 R 7 3 6 9 8 | Ohio State LSU lowa Stanford Southern Mississippi East Carolina Missouri Vanderbilt College UCLA Missouri California Michigan UCLA Cincinnati College Clemson Virginia Texas Boise State Clemson Florida State Rice Minnesota | Norfolk, VA Katy, TX Brooklyn, NY Marion, IA Moss Point, MS Gainesville, FL St. Louis, MO Snellville, GA Hometown San Pedro, CA Edmond, OK Mountlake Terrace, WA Hudson, OH Fresno, CA Redford, MI Hometown Immokalee, FL Chesterfield, VA Houston, TX Houston, TX Ft. Myers, FL Miami, FL San Antonio, TX Rochester, MN | D4 '18 D3 '15 D4a '17 FA '18 FA '18 FA '14 FA '18 D7a '16 How Acq D1a '14 D5 '16 D7 '18 D4b '17 D2 '15 UDFA '17 How Acq D2 '16 UDFA '17 FA '18 FA '11 UDFA '10 |
| 92 Holmes, Jalyn 99 Hunter, Danielle 94 Johnson, Jaleel 95 Parry, David 96 Johnson, Tom 98 Joseph, Linval 93 Richardson, Sheldon 91 Weatherly, Stephen inebackers (6): Adam Zimmer Io. Name 55 Barr, Anthony 40 Brothers, Kentrell 57 Downs, Devante 42 Gedeon, Ben 54 Kendricks, Eric 50 Wilson, Eric efensive Backs (10): Jerry Gra Io. Name 20 Alexander, Mackensie 41 Harris, Anthony 24 Hill, Holton 23 Iloka, George 27 Kearse, Jayron 29 Rhodes, Xavier 34 Sendejo, Andrew 35 Sherels, Marcus | DT DE DT DT DT DT DE LB LB LB LB CB S CB S CB S | 6-5 6-5 6-3 6-2 6-3 6-4 6-3 6-5 Ht 6-5 6-1 6-2 6-0 6-1 Howard Ht 5-10 6-1 6-2 6-4 6-4 6-1 6-1 | 283 252 316 313 285 329 295 265 Wt 255 242 252 244 232 230 (Terem Wt 192 202 196 225 215 218 210 | 22 23 24 26 34 30 27 24 Age 26 25 23 24 26 22 24 22 24 22 24 28 31 | 1/25/96 10/29/94 7/12/94 3/7/92 8/30/84 10/10/88 11/29/90 3/19/94 Birthdate 3/18/92 2/8/93 10/18/95 10/16/94 2/29/92 9/26/94 man Birthdate 11/12/93 10/9/91 3/28/97 3/31/90 2/11/94 6/19/90 9/9/87 | R 4 2 4 8 9 6 3 R 2 4 2 Exp 3 4 R 7 3 6 9 | Ohio State LSU lowa Stanford Southern Mississippi East Carolina Missouri Vanderbilt College UCLA Missouri California Michigan UCLA Cincinnati College Clemson Virginia Texas Boise State Clemson Florida State Rice | Norfolk, VA Katy, TX Brooklyn, NY Marion, IA Moss Point, MS Gainesville, FL St. Louis, MO Snellville, GA Hometown San Pedro, CA Edmond, OK Mountlake Terrace, WA Hudson, OH Fresno, CA Redford, MI Hometown Immokalee, FL Chesterfield, VA Houston, TX Ft. Myers, FL Miami, FL San Antonio, TX | D4 '18 D3 '15 D4a '17 FA '18 FA '18 FA '18 FA '18 D7a '16 How Acq D1a '14 D5 '16 D7 '18 D4b '17 D2 '15 UDFA '17 How Acq D2 '16 UDFA '15 UDFA '18 FA '18 D7b '16 D1b '13 FA '11 |
| 92 Holmes, Jalyn 99 Hunter, Danielle 94 Johnson, Jaleel 95 Parry, David 96 Johnson, Tom 98 Joseph, Linval 93 Richardson, Sheldon 91 Weatherly, Stephen nebackers (6): Adam Zimmer 10. Name 155 Barr, Anthony 167 Downs, Devante 168 Gedeon, Ben 169 Kendricks, Eric 160 Wilson, Eric 160 Wilson, Eric 160 Mame 161 Alexander, Mackensie 162 Harris, Anthony 163 Iloka, George 176 Kearse, Jayron 178 Sendejo, Andrew 178 Sendejo, Andrew 178 Sendejo, Andrew 178 Johnson, Eric 178 Jerry Gra 179 Jerry Gra 179 Jerry Gra 179 Jerry Gra 179 Jerry Gra 170 Jerry Gra 1 | DT DE DT DT DT DT DE LB LB LB LB CB S CB S CB S CB | 6-5 6-5 6-3 6-2 6-3 6-4 6-5 6-5 Ht 6-5 6-1 6-2 6-0 6-1 Howard Ht 5-10 6-1 6-2 6-4 6-4 6-4 6-1 6-1 5-10 | 283 252 316 313 285 295 265 Wt 255 242 232 230 //Terer Wt 192 202 196 225 215 218 210 175 | 22 23 24 26 34 30 27 24 Age 26 25 23 24 26 24 Age 24 27 21 28 24 28 31 31 | 1/25/96 10/29/94 7/12/94 3/7/92 8/30/84 10/10/88 11/29/90 3/19/94 Birthdate 3/18/92 2/8/93 10/18/95 10/16/94 2/29/92 9/26/94 man Birthdate 11/12/93 3/08/97 3/31/90 2/11/94 6/19/90 9/9/87 9/30/87 | R 4 2 4 8 9 6 3 R 2 4 2 Exp 3 4 R 7 3 6 9 8 | Ohio State LSU lowa Stanford Southern Mississippi East Carolina Missouri Vanderbilt College UCLA Missouri California Michigan UCLA Cincinnati College Clemson Virginia Texas Boise State Clemson Florida State Rice Minnesota | Norfolk, VA Katy, TX Brooklyn, NY Marion, IA Moss Point, MS Gainesville, FL St. Louis, MO Snellville, GA Hometown San Pedro, CA Edmond, OK Mountlake Terrace, WA Hudson, OH Fresno, CA Redford, MI Hometown Immokalee, FL Chesterfield, VA Houston, TX Houston, TX Ft. Myers, FL Miami, FL San Antonio, TX Rochester, MN | D4 '18 D3 '15 D4a '17 FA '18 FA '18 FA '14 FA '18 D7a '16 How Acq D1a '14 D5 '16 D7 '18 D4b '17 D2 '15 UDFA '17 How Acq D2 '16 UDFA '15 UDFA '18 FA '18 FA '18 FA '18 FA '18 FA '18 D7b '16 D1b '13 FA '11 UDFA '10 |
| 92 Holmes, Jalyn 99 Hunter, Danielle 94 Johnson, Jaleel 95 Parry, David 96 Johnson, Tom 98 Joseph, Linval 93 Richardson, Sheldon 91 Weatherly, Stephen 10 Name 10 Name 11 Downs, Devante 12 Gedeon, Ben 13 Kendricks, Eric 14 Kendricks, Eric 15 Wilson, Eric 16 Wilson, Eric 17 Downs, Devante 18 Harris, Anthony 19 Holton 19 Holton 10 Iloka, George 10 Kanee 11 Harris, Anthony 12 Hill, Holton 13 Iloka, George 14 Kendricks, Xavier 15 Kendel, Andrew 16 Sherels, Marcus 17 Kendel, Marcus 18 Sherels, Marcus 18 Sherels, Marcus 18 Waynes, Trae | DT DE DT DT DT DT DE LB LB LB LB CB S CB S CB S CB S CB S CB | 6-5 6-5 6-3 6-2 6-3 6-4 6-5 6-5 Ht 6-5 6-1 6-2 6-0 6-1 Howard Ht 5-10 6-1 6-4 6-4 6-4 6-1 6-1 5-10 6-2 | 283 252 316 313 285 295 265 Wt 255 242 252 244 232 230 //Terer Wt 192 202 196 225 215 218 210 175 214 | 22 23 24 26 34 30 27 24 Age 26 25 23 24 26 24 27 21 28 24 28 31 31 29 | 1/25/96 10/29/94 7/12/94 3/7/92 8/30/84 10/10/88 11/29/90 3/19/94 Birthdate 3/18/92 2/8/93 10/18/95 10/16/94 2/29/92 9/26/94 man Birthdate 11/12/93 10/9/91 3/28/97 3/31/90 2/11/94 6/19/90 9/9/87 9/30/87 2/2/89 | R 4 2 4 8 9 6 3 R 2 4 2 Exp 3 4 R 7 3 6 9 8 7 | Ohio State LSU lowa Stanford Southern Mississippi East Carolina Missouri Vanderbilt College UCLA Missouri California Michigan UCLA Cincinnati College Clemson Virginia Texas Boise State Clemson Florida State Rice Minnesota Notre Dame | Norfolk, VA Katy, TX Brooklyn, NY Marion, IA Moss Point, MS Gainesville, FL St. Louis, MO Snellville, GA Hometown San Pedro, CA Edmond, OK Mountlake Terrace, WA Hudson, OH Fresno, CA Redford, MI Hometown Immokalee, FL Chesterfield, VA Houston, TX Houston, TX Ft. Myers, FL Miami, FL San Antonio, TX Rochester, MN Knoxville, TN | D4 '18 D3 '15 D4a '17 FA '18 FA '18 FA '14 FA '18 D7a '16 How Acq D1a '14 D5 '16 D7 '18 D4b '17 D2 '15 UDFA '17 How Acq D2 '16 UDFA '15 UDFA '18 FA '18 FA '18 FA '18 TO '16 D1b '13 FA '11 UDFA '10 D1b '12 |
| 92 Holmes, Jalyn 99 Hunter, Danielle 94 Johnson, Jaleel 95 Parry, David 96 Johnson, Tom 98 Joseph, Linval 93 Richardson, Sheldon 91 Weatherly, Stephen nebackers (6): Adam Zimmer o. Name 55 Barr, Anthony 40 Brothers, Kentrell 57 Downs, Devante 42 Gedeon, Ben 54 Kendricks, Eric 50 Wilson, Eric efensive Backs (10): Jerry Gra o. Name 20 Alexander, Mackensie 41 Harris, Anthony 24 Hill, Holton 23 Iloka, George 27 Kearse, Jayron 29 Rhodes, Xavier 34 Sendejo, Andrew 35 Sherels, Marcus 22 Smith, Harrison 26 Waynes, Trae PECIAL TEAMS (3): Mike Pries | DT DE DT DT DT DT DE LB LB LB LB CB S CB S CB S CB S CB | 6-5 6-5 6-3 6-2 6-3 6-4 6-5 6-1 6-2 6-0 6-1 6-2 6-4 6-1 6-1 6-2 6-4 6-1 6-1 6-2 6-4 6-1 6-1 6-2 6-3 6-1 6-1 6-2 6-3 6-1 6-1 6-3 6-1 6-1 6-1 6-1 6-1 6-1 6-1 6-1 6-1 6-1 | 283 252 316 313 285 295 265 Wt 255 242 252 244 232 230 //Terer Wt 192 202 196 225 215 218 210 175 214 | 22 23 24 26 34 30 27 24 Age 26 25 23 24 26 24 27 21 28 24 28 31 31 29 | 1/25/96 10/29/94 7/12/94 3/7/92 8/30/84 10/10/88 11/29/90 3/19/94 Birthdate 3/18/92 2/8/93 10/18/95 10/16/94 2/29/92 9/26/94 man Birthdate 11/12/93 10/9/91 3/28/97 3/31/90 2/11/94 6/19/90 9/9/87 9/30/87 2/2/89 | R 4 2 4 8 9 6 3 R 2 4 2 Exp 3 4 R 7 3 6 9 8 7 | Ohio State LSU lowa Stanford Southern Mississippi East Carolina Missouri Vanderbilt College UCLA Missouri California Michigan UCLA Cincinnati College Clemson Virginia Texas Boise State Clemson Florida State Rice Minnesota Notre Dame | Norfolk, VA Katy, TX Brooklyn, NY Marion, IA Moss Point, MS Gainesville, FL St. Louis, MO Snellville, GA Hometown San Pedro, CA Edmond, OK Mountlake Terrace, WA Hudson, OH Fresno, CA Redford, MI Hometown Immokalee, FL Chesterfield, VA Houston, TX Houston, TX Ft. Myers, FL Miami, FL San Antonio, TX Rochester, MN Knoxville, TN | D4 '18 D3 '15 D4a '17 FA '18 FA '18 FA '14 FA '18 D7a '16 How Acq D1a '14 D5 '16 D7 '18 D4b '17 D2 '15 UDFA '17 How Acq D2 '16 UDFA '17 UDFA '18 FA '18 FA '18 FA '18 TA '18 TA '11 UDFA '10 D1b '12 |
| 92 Holmes, Jalyn 99 Hunter, Danielle 94 Johnson, Jaleel 95 Parry, David 96 Johnson, Tom 98 Joseph, Linval 93 Richardson, Sheldon 91 Weatherly, Stephen nebackers (6): Adam Zimmer o. Name 55 Barr, Anthony 40 Brothers, Kentrell 57 Downs, Devante 42 Gedeon, Ben 54 Kendricks, Eric 50 Wilson, Eric efensive Backs (10): Jerry Gra o. Name 20 Alexander, Mackensie 41 Harris, Anthony 24 Hill, Holton 23 Iloka, George 27 Kearse, Jayron 29 Rhodes, Xavier 34 Sendejo, Andrew 35 Sherels, Marcus 22 Smith, Harrison 26 Waynes, Trae PECIAL TEAMS (3): Mike Priefer/Rya | DT DE DT DT DT DT DE LB LB LB LB CB S CB S CB S CB S CB S CB | 6-5 6-5 6-3 6-2 6-3 6-4 6-5 6-1 6-2 6-0 6-1 6-2 6-4 6-1 6-2 6-4 6-1 6-1 6-2 6-4 6-1 6-1 6-2 6-4 6-1 6-1 6-2 6-3 | 283 252 316 313 285 329 295 265 Wt 255 242 252 230 //Terer Wt 192 202 196 225 215 218 210 175 214 190 | 22 23 24 26 34 30 27 24 26 25 23 24 26 24 27 21 28 24 28 31 31 29 26 | 1/25/96 10/29/94 7/12/94 3/7/92 8/30/84 10/10/88 11/29/90 3/19/94 Birthdate 3/18/92 2/8/93 10/16/94 2/29/92 9/26/94 man Birthdate 11/12/93 10/9/91 3/28/97 3/31/90 2/11/94 6/19/90 9/9/87 9/30/87 2/2/89 7/25/92 | R 4 2 4 8 9 6 3 Exp 5 3 R 2 4 2 Exp 3 4 R 7 3 6 9 8 7 4 | Ohio State LSU lowa Stanford Southern Mississippi East Carolina Missouri Vanderbilt College UCLA Missouri California Michigan UCLA Cincinnati College Clemson Virginia Texas Boise State Clemson Florida State Rice Minnesota Notre Dame Michigan State | Norfolk, VA Katy, TX Brooklyn, NY Marion, IA Moss Point, MS Gainesville, FL St. Louis, MO Snellville, GA Hometown San Pedro, CA Edmond, OK Mountlake Terrace, WA Hudson, OH Fresno, CA Redford, MI Hometown Immokalee, FL Chesterfield, VA Houston, TX Houston, TX Ft. Myers, FL Miami, FL San Antonio, TX Rochester, MN Knoxville, TN Kenosha, WI | D4 '18 D3 '15 D4a '17 FA '18 FA '18 FA '14 FA '18 D7a '16 How Acq D1a '14 D5 '16 D7 '18 D4b '17 D2 '15 UDFA '17 How Acq D2 '16 UDFA '15 UDFA '15 UDFA '15 UDFA '15 UDFA '16 D1b '13 FA '11 UDFA '10 D1b '12 D1 '15 |
| 92 Holmes, Jalyn 99 Hunter, Danielle 94 Johnson, Jaleel 95 Parry, David 96 Johnson, Tom 98 Joseph, Linval 93 Richardson, Sheldon 91 Weatherly, Stephen Inebackers (6): Adam Zimmer Io. Name 55 Barr, Anthony 40 Brothers, Kentrell 57 Downs, Devante 42 Gedeon, Ben 54 Kendricks, Eric 50 Wilson, Eric 50 Wilson, Eric 50 Wilson, Eric 50 Harris, Anthony 24 Hill, Holton 23 Iloka, George 27 Kearse, Jayron 29 Rhodes, Xavier 34 Sendejo, Andrew 35 Sherels, Marcus 22 Smith, Harrison 26 Waynes, Trae PECIAL TEAMS (3): Mike Priefer/Rya | DT DE DT DT DT DT DT DE LB LB LB LB CB S CB S CB S CB S CB S CB | 6-5 6-5 6-3 6-2 6-3 6-4 6-5 Ht 6-5 6-1 6-2 6-0 6-1 6-1 6-2 6-4 6-1 6-1 6-1 6-1 6-1 6-2 6-4 6-1 6-1 6-1 6-1 6-1 6-1 6-1 6-1 6-1 6-1 | 283 252 316 313 285 329 295 265 Wt 255 242 252 230 //Terer Wt 192 202 196 225 215 218 210 175 214 190 | 22 23 24 26 34 30 27 24 Age 26 25 23 24 26 24 27 21 28 24 28 31 31 29 26 | 1/25/96 10/29/94 7/12/94 3/7/92 8/30/84 10/10/88 11/29/90 3/19/94 Birthdate 3/18/92 2/8/93 10/16/94 2/29/92 9/26/94 man Birthdate 11/12/93 10/9/91 3/28/97 3/31/90 2/11/94 6/19/90 9/9/87 9/30/87 2/2/89 7/25/92 Birthdate | R 4 2 4 8 9 6 3 Exp 5 3 R 2 4 2 Exp 3 4 R 7 3 6 9 8 7 4 Exp | Ohio State LSU lowa Stanford Southern Mississippi East Carolina Missouri Vanderbilt College UCLA Missouri California Michigan UCLA Cincinnati College Clemson Virginia Texas Boise State Clemson Florida State Rice Minnesota Notre Dame Michigan State College Cledge Clemson College | Norfolk, VA Katy, TX Brooklyn, NY Marion, IA Moss Point, MS Gainesville, FL St. Louis, MO Snellville, GA Hometown San Pedro, CA Edmond, OK Mountlake Terrace, WA Hudson, OH Fresno, CA Redford, MI Hometown Immokalee, FL Chesterfield, VA Houston, TX Houston, TX Houston, TX Ft. Myers, FL Miami, FL San Antonio, TX Rochester, MN Knoxville, TN Kenosha, WI | D4 '18 D3 '15 D4a '17 FA '18 FA '18 FA '14 FA '18 D7a '16 How Acq D1a '14 D5 '16 D7 '18 D4b '17 D2 '15 UDFA '17 How Acq D2 '16 UDFA '15 UDFA '18 FA '18 FA '18 FA '18 FA '18 FA '11 UDFA '10 D1b '12 D1 '15 How Acq |
| 92 Holmes, Jalyn 99 Hunter, Danielle 94 Johnson, Jaleel 95 Parry, David 96 Johnson, Tom 98 Joseph, Linval 93 Richardson, Sheldon 91 Weatherly, Stephen inebackers (6): Adam Zimmer Io. Name 55 Barr, Anthony 40 Brothers, Kentrell 57 Downs, Devante 42 Gedeon, Ben 54 Kendricks, Eric 50 Wilson, Eric efensive Backs (10): Jerry Gra Io. Name 20 Alexander, Mackensie 41 Harris, Anthony 24 Hill, Holton 23 Iloka, George 27 Kearse, Jayron 29 Rhodes, Xavier 34 Sendejo, Andrew 35 Sherels, Marcus 22 Smith, Harrison 26 Waynes, Trae PECIAL TEAMS (3): Mike Priefer/Rya | DT DE DT DT DT DT DE LB LB LB LB CB S CB S CB S CB S CB S CB | 6-5 6-5 6-3 6-2 6-3 6-4 6-5 6-1 6-2 6-0 6-1 6-2 6-4 6-1 6-2 6-4 6-1 6-1 6-2 6-4 6-1 6-1 6-2 6-4 6-1 6-1 6-2 6-3 | 283 252 316 313 285 329 295 265 Wt 255 242 252 230 //Terer Wt 192 202 196 225 215 218 210 175 214 190 | 22 23 24 26 34 30 27 24 26 25 23 24 26 24 27 21 28 24 28 31 31 29 26 | 1/25/96 10/29/94 7/12/94 3/7/92 8/30/84 10/10/88 11/29/90 3/19/94 Birthdate 3/18/92 2/8/93 10/16/94 2/29/92 9/26/94 man Birthdate 11/12/93 10/9/91 3/28/97 3/31/90 2/11/94 6/19/90 9/9/87 9/30/87 2/2/89 7/25/92 | R 4 2 4 8 9 6 3 Exp 5 3 R 2 4 2 Exp 3 4 R 7 3 6 9 8 7 4 | Ohio State LSU lowa Stanford Southern Mississippi East Carolina Missouri Vanderbilt College UCLA Missouri California Michigan UCLA Cincinnati College Clemson Virginia Texas Boise State Clemson Florida State Rice Minnesota Notre Dame Michigan State | Norfolk, VA Katy, TX Brooklyn, NY Marion, IA Moss Point, MS Gainesville, FL St. Louis, MO Snellville, GA Hometown San Pedro, CA Edmond, OK Mountlake Terrace, WA Hudson, OH Fresno, CA Redford, MI Hometown Immokalee, FL Chesterfield, VA Houston, TX Houston, TX Ft. Myers, FL Miami, FL San Antonio, TX Rochester, MN Knoxville, TN Kenosha, WI | D4 '18 D3 '15 D4a '17 FA '18 FA '18 FA '14 FA '18 D7a '16 How Acq D1a '14 D5 '16 D7 '18 D4b '17 D2 '15 UDFA '17 How Acq D2 '16 UDFA '15 UDFA '15 UDFA '15 UDFA '15 UDFA '16 D1b '13 FA '11 UDFA '10 D1b '12 D1 '15 |
| 92 Holmes, Jalyn 99 Hunter, Danielle 94 Johnson, Jaleel 95 Parry, David 96 Johnson, Tom 98 Joseph, Linval 93 Richardson, Sheldon 91 Weatherly, Stephen inebackers (6): Adam Zimmer Io. Name 55 Barr, Anthony 40 Brothers, Kentrell 57 Downs, Devante 42 Gedeon, Ben 54 Kendricks, Eric 50 Wilson, Eric efensive Backs (10): Jerry Gra Io. Name 20 Alexander, Mackensie 41 Harris, Anthony 24 Hill, Holton 23 Iloka, George 27 Kearse, Jayron 29 Rhodes, Xavier 34 Sendejo, Andrew 35 Sherels, Marcus 22 Smith, Harrison 26 Waynes, Trae PECIAL TEAMS (3): Mike Priefer/Rya Io. Name 5 Bailey, Dan | DT DE DT DT DT DT DT DE LB LB LB LB CB S CB S CB S CB S CB S CB | 6-5 6-5 6-3 6-2 6-3 6-4 6-5 Ht 6-5 6-1 6-2 6-0 6-1 6-1 6-2 6-4 6-1 6-1 6-1 6-1 6-1 6-2 6-4 6-1 6-1 6-1 6-1 6-1 6-1 6-1 6-1 6-1 6-1 | 283 252 316 313 285 329 295 265 Wt 255 242 252 230 //Terer Wt 192 202 196 225 215 218 210 175 214 190 | 22 23 24 26 34 30 27 24 Age 26 25 23 24 26 24 27 21 28 24 28 31 31 29 26 | 1/25/96 10/29/94 7/12/94 3/7/92 8/30/84 10/10/88 11/29/90 3/19/94 Birthdate 3/18/92 2/8/93 10/16/94 2/29/92 9/26/94 man Birthdate 11/12/93 10/9/91 3/28/97 3/31/90 2/11/94 6/19/90 9/9/87 9/30/87 2/2/89 7/25/92 Birthdate | R 4 2 4 8 9 6 3 Exp 5 3 R 2 4 2 Exp 3 4 R 7 3 6 9 8 7 4 Exp | Ohio State LSU lowa Stanford Southern Mississippi East Carolina Missouri Vanderbilt College UCLA Missouri California Michigan UCLA Cincinnati College Clemson Virginia Texas Boise State Clemson Florida State Rice Minnesota Notre Dame Michigan State College Cledge Clemson College | Norfolk, VA Katy, TX Brooklyn, NY Marion, IA Moss Point, MS Gainesville, FL St. Louis, MO Snellville, GA Hometown San Pedro, CA Edmond, OK Mountlake Terrace, WA Hudson, OH Fresno, CA Redford, MI Hometown Immokalee, FL Chesterfield, VA Houston, TX Houston, TX Houston, TX Ft. Myers, FL Miami, FL San Antonio, TX Rochester, MN Knoxville, TN Kenosha, WI | D4 '18 D3 '15 D4a '17 FA '18 FA '18 FA '14 FA '18 D7a '16 How Acq D1a '14 D5 '16 D7 '18 D4b '17 D2 '15 UDFA '17 How Acq D2 '16 UDFA '15 UDFA '18 FA '18 FA '18 FA '18 FA '18 FA '11 UDFA '10 D1b '12 D1 '15 How Acq |
| 92 Holmes, Jalyn 99 Hunter, Danielle 94 Johnson, Jaleel 95 Parry, David 96 Johnson, Tom 98 Joseph, Linval 93 Richardson, Sheldon 91 Weatherly, Stephen inebackers (6): Adam Zimmer No. Name 55 Barr, Anthony 40 Brothers, Kentrell 57 Downs, Devante 42 Gedeon, Ben 54 Kendricks, Eric 50 Wilson, Eric 150 Wilson, Eric 150 Wilson, Eric 151 Parry Gra 152 Name 153 Iloka, George 154 Kearse, Jayron 155 Rearse, Jayron 156 Rearse, Jayron 157 Rearse, Jayron 158 Sherels, Marcus 159 Sherels, Marcus 159 Sherels, Marcus 150 Waynes, Trae 150 PECIAL TEAMS (3): Mike Priefer/Rya 150 Name | DT DE DT DT DT DT DT DE LB LB LB LB CB S CB S CB S CB S CB S CB | 6-5 6-5 6-3 6-2 6-3 6-4 6-5 Ht 6-5 6-1 6-2 6-0 6-1 6-2 6-4 6-1 6-1 5-10 6-2 6-4 6-1 6-1 6-2 6-4 6-1 6-1 6-1 6-1 6-1 6-1 6-1 6-1 6-1 6-1 | 283 252 316 313 285 329 295 265 Wt 255 242 252 244 232 230 //Terer Wt 192 205 215 218 210 175 214 190 | 22 23 24 26 34 30 27 24 Age 26 25 23 24 26 24 27 21 28 24 28 31 31 29 26 | 1/25/96 10/29/94 7/12/94 3/7/92 8/30/84 10/10/88 11/29/90 3/19/94 Birthdate 3/18/92 2/8/93 10/18/95 10/16/94 2/29/92 9/26/94 man Birthdate 11/12/93 10/9/91 3/28/97 3/31/90 2/11/94 6/19/90 9/9/87 9/30/87 2/2/89 7/25/92 Birthdate 1/26/88 | R 4 2 4 8 9 6 3 Exp 5 3 R 2 4 2 Exp 3 4 R 7 3 6 9 8 7 4 Exp 7 | Ohio State LSU lowa Stanford Southern Mississippi East Carolina Missouri Vanderbilt College UCLA Missouri California Michigan UCLA Cincinnati College Clemson Virginia Texas Boise State Clemson Florida State Rice Minnesota Notre Dame Michigan State College Oklahoma State | Norfolk, VA Katy, TX Brooklyn, NY Marion, IA Moss Point, MS Gainesville, FL St. Louis, MO Snellville, GA Hometown San Pedro, CA Edmond, OK Mountlake Terrace, WA Hudson, OH Fresno, CA Redford, MI Hometown Immokalee, FL Chesterfield, VA Houston, TX Houston, TX Ft. Myers, FL Miami, FL San Antonio, TX Rochester, MN Knoxville, TN Kenosha, WI Hometown Yukon, OK | D4 '18 D3 '15 D4a '17 FA '18 FA '18 FA '14 FA '18 D7a '16 How Acq D1a '14 D5 '16 D7 '18 D4b '17 D2 '15 UDFA '17 How Acq D2 '16 UDFA '15 UDFA '18 FA '18 D7b '16 D1b '13 FA '11 UDFA '11 UDFA '11 UDFA '11 How Acq D1 '12 D1 '15 |

2018 VIKINGS ROSTER BY EXPERIENCE

9th Year (2) Everson Griffen Linval Joseph

8th Year (5) Kyle Rudolph Andrew Sendejo Marcus Sherels Dan Bailey Tom Johnson

7th Year (6)
Tom Compton
Kirk Cousins
George Iloka
Riley Reiff
Harrison Smith
Aldrick Robinson

6th Year (5)
Kevin McDermott
Latavius Murray
Mike Remmers
Xavier Rhodes
Sheldon Richardson

5th Year (2) Anthony Barr Adam Thielen

4th Year (7) Stefon Diggs Anthony Harris Danielle Hunter Eric Kendricks Trevor Siemian Trae Waynes David Parry

3rd Year (8)
Mackensie Alexander
Rashod Hill
Brett Jones
Jayron Kearse
David Morgan
Laquon Treadwell
Stephen Weatherly
Kentrell Brothers

2nd Year (10)
Tashawn Bower
Dalvin Cook
Pat Elflein
Ben Gedeon
C.J. Ham
Danny Isidora
Jaleel Johnson
Kyle Sloter
Matt Wile
Eric Wilson

Rookies (8) Mike Boone Tyler Conklin Devante Downs Holton Hill Jalyn Holmes Brian O'Neill Roc Thomas Brandon Zylstra

| | | HOW | THE 8 | 2018 | VIKINGS | WERE | BUI | LT |
|------|----|-------------------------|-------|----------|--------------|------|-----|--|
| YEAR | | DRAFT | | TRADES | 5 | | | FREE AGENCY/WAIVERS |
| 2010 | DE | Everson Griffen (4) | | | | | CB | Marcus Sherels* |
| 2011 | TE | Kyle Rudolph (2) | | | | | S | Andrew Sendejo** |
| 2012 | S | Harrison Smith (1) | | | | | | • |
| 2013 | CB | Xavier Rhodes (1) | | | | | WR | Adam Thielen* |
| 2014 | LB | Anthony Barr (1) | | | | | DT | Linval Joseph** |
| 2015 | CB | Trae Waynes (1) | | | | | S | Anthony Harris* |
| | LB | Eric Kendricks (2) | | | | | LS | Kevin McDermott** |
| | DE | Danielle Hunter (3) | | | | | | |
| | WR | Stefon Diggs (5) | | | | | | |
| 2016 | WR | Laquon Treadwell (1) | | | | | Т | Rashod Hill** |
| | CB | Mackensie Alexander (2) | | | | | FB | C.J. Ham* |
| | LB | Kentrell Brothers (5) | | | | | | |
| | TE | David Morgan (6) | | | | | | |
| | DE | Stephen Weatherly (7) | | | | | | |
| | S | Jayron Kearse (7) | | | | | | |
| 2017 | RB | Dalvin Cook (2) | | | | | RB | Latavius Murray** |
| | C | Pat Elflein (3) | | | | | Т | Riley Reiff** |
| | DT | Jaleel Johnson (4) | | | | | Т | Mike Remmers** |
| | LB | Ben Gedeon (4) | | | | | DE | Tashawn Bower* |
| | G | Danny Isidora (5) | | | | | QB | Kyle Sloter** |
| | | | | | | | LB | Eric Wilson* |
| 2018 | Т | Brian O'Neill (2) | OL | | nes (NYG) | | G | Tom Compton** |
| | DT | Jayln Holmes (4) | QB | Trevor S | iemian (DEN) | | QB | Kirk Cousins** |
| | TE | Tyler Conklin (5) | | | | | S | George Iloka** |
| | LB | Devante Downs (7) | | | | | RB | Mike Boone* |
| | | | | | | | DT | Sheldon Richardson** |
| | | | | | | | CB | Holton Hill* |
| | | | | | | | RB | Roc Thomas* |
| | | | | | | | P | Matt Wile** |
| | | | | | | | WR | Brandon Zylstra* Aldrick Robinson** |
| | | | | | | | WR | |
| | | | | | | | K | Dan Bailey** |
| | | | | | | | DT | Tom Johnson** |

^{*} Rookie free agent prior to joining Vikings

David Parry**

^{**} NFL veteran or had been in other NFL camps prior to joining Vikings

2018 VIKINGS UNOFFICIAL DEPTH CHART

| Update | ed: O | ctober 22, 2018 | | | | | | |
|--------|-------|--------------------|----|---------------------|----|------------------|----|------------|
| | | | | | | OFFENSE | | |
| WR: | 19 | Adam Thielen | 11 | Laquon Treadwell | 17 | Aldrick Robinson | | |
| LT: | 71 | Riley Reiff | | | | | | |
| LG: | 79 | Tom Compton | 63 | Danny Isidora | | | | |
| C: | 65 | Pat Elflein | 61 | Brett Jones | | | | |
| RG | 74 | Mike Remmers | 63 | Danny Isidora | | | | |
| RT: | 69 | Rashod Hill | 75 | Brian O'Neill | | | | |
| TE: | 82 | Kyle Rudolph | 89 | David Morgan | 83 | Tyler Conklin | | |
| WR: | 14 | Stefon Diggs | 15 | Brandon Zylstra | | | | |
| QB: | 8 | Kirk Cousins | 3 | Trevor Siemian | 1 | Kyle Sloter | | |
| FB: | 30 | C.J. Ham | | | | | | |
| HB: | 33 | Dalvin Cook | 25 | Latavius Murray | 44 | Mike Boone | 32 | Roc Thomas |
| | | | | | | | | |
| | | | | | | DEFENSE | | |
| LE: | 99 | Danielle Hunter | 90 | Tashawn Bower | | | | |
| DT: | 93 | Sheldon Richardson | 96 | Tom Johnson | 92 | Jalyn Holmes | | |
| NT: | 98 | Linval Joseph | 94 | Jaleel Johnson | 95 | David Parry | | |
| RE: | 97 | Everson Griffen | 91 | Stephen Weatherly | | | | |
| WLB: | 42 | Ben Gedeon | 50 | Eric Wilson | | | | |
| MLB: | 54 | Eric Kendricks | 40 | Kentrell Brothers | | | | |
| SLB: | 55 | Anthony Barr | 57 | Devante Downs | | | | |
| LCB: | 26 | Trae Waynes | 24 | Holton Hill | 35 | Marcus Sherels | | |
| RCB: | 29 | Xavier Rhodes | 20 | Mackensie Alexander | | | | |
| SS: | 34 | Andrew Sendejo | 27 | Jayron Kearse | 23 | George Iloka | | |
| FS: | 22 | Harrison Smith | 41 | Anthony Harris | | | | |
| | | | | | SP | PECIAL TEAMS | | |
| P: | 6 | Matt Wile | | | | | | |
| K: | 5 | Dan Bailey | | | | | | |
| LS: | 47 | Kevin McDermott | | | | | | |
| KR: | 35 | Marcus Sherels | 24 | Holton Hill | | | | |
| PR: | 35 | Marcus Sherels | 15 | Brandon Zylstra | | | | |
| | | | | | | | | |

Rookie Players Underlined

PRONUNCIATION GUIDE

| PLAYER | PRONUNCIATION |
|-------------------|---------------|
| Tashawn Bower | tuh-SHAWN |
| Stefon Diggs | Steff-ON |
| Pat Elflein | ELF-line |
| Ben Gedeon | Ged-E-uhn |
| Jalyn Holmes | JAY-lyn |
| Danielle Hunter | duh-KNEEL |
| Danny Isidora | izz-uh-DORA |
| Linval Joseph | |
| Jayron Kearse | JAY-rahn |
| Aldrick Robinson | ALL-drick |
| Andrew Sendejo | sin-DAY-ho |
| Marcus Sherels | SHARE-els |
| Trevor Siemian | |
| Kyle Sloter | slow-der |
| Adam Thielen | THEE-lin |
| Stephen Weatherly | STEE-ven |
| Matt Wile | WHILE |
| Brandon Zylstra | ZILL-strah |

| COACH | PRONUNCIATION |
|----------------|----------------|
| Mike Priefer | PREE-fur |
| Andrew Janocko | juh-NO-coe |
| Mark Uyeyama | ooh-ee-YAH-muh |
| Nick Rallis | |

MINNESOTA VIKINGS 2018 PARTICIPATION CHART

| Sametan Sameta | | | | | | | | | | | | | | | |
|--|----------------------|-------|-------|------|------|-------|-------|-------|-------|----|------|--------|----------|-----|-------|
| Nomericon Manufactor 1 | Date | 9/9 | 9/16 | 9/23 | 9/27 | 10/7 | 10/14 | 10/21 | 10/28 | | 2018 | Season | | Ca | ireer |
| Nove, Med. 8 | Opponent | SF | @ GB | BUF | @LAR | @ PHI | AZ | @NYJ | NO | GP | GS | DNP | IA | GP | GS |
| Nove, Med. 8 | Alexander, Mackensie | I | S | S | Р | S | S | Р | | 6 | 4 | - | 1 | 33 | 4 |
| Section 19 | | IR | | | | | | | | | | | | | |
| Side Control | | | | | | | | | | | | | | | |
| Personant | | | | | | | | | | | | - | | | |
| March Color Pi | Bailey, Dan | N | N | Р | Р | Р | Р | Р | | 5 | 0 | - | - | 113 | 0 |
| Money Name 1 | Barr, Anthony | S | S | S | S | S | S | S | | 7 | 7 | - | - | 65 | 65 |
| Money Name 1 | Beebe, Chad | PS | PS | PS | PS | PS | PS | PS | | 0 | 0 | - | - | 0 | 0 |
| Part | | | - | | | | | | | | | | 2 | | 0 |
| Tourises Controlled | | | | | | | | | | | | | | | |
| Cortinal Control P | Bower, Tashawn | | | | | | | | | | | - | 3 | | |
| Colon-Parameter Parameter | Brothers, Kentrell | SUS | SUS | SUS | SUS | P | P | P | | 3 | 0 | - | - | 29 | 0 |
| Color Decorpy P | Carlson, Daniel | Р | Р | N | N | N | N | N | | 2 | 0 | - | - | 2 | 0 |
| Color Decorpy P | Cliett. Reshard | PS | PS | PS | PS | PS | PS | PS | | 0 | 0 | - | - | 0 | 0 |
| Column Front 1 | | | | | | | | | | | | | | | |
| Compton from 0 9 0 0 0 0 0 0 0 0 0 0 0 0 0 0 0 0 0 | | | | | | | | | | | | | | | |
| Content Fig. | Collins, Aviante | | | | | | | | | 0 | 0 | - | 1 | | |
| Code | Compton, Tom | S | S | S | S | S | S | S | | 7 | 7 | - | - | 78 | 22 |
| Comment Comm | Conklin, Tyler | Р | Р | S | Р | P | Р | Р | | 7 | 1 | - | - | 7 | 1 |
| Comment Comm | Cook Dalvin | S | S | 1 | S | 1 | - | 1 | | 3 | 3 | | 4 | 7 | 7 |
| Courts (No. S | | | | | | | | | | | | | | | |
| Digoses Services Signature | | | | | | | | | | | | | | | |
| Page | Cousins, Kirk | S | | S | S | | S | S | | 7 | 7 | - | - | 69 | 64 |
| Cheens Learn Lea | Diggs, Stefon | S | S | S | S | S | S | S | | 7 | 7 | - | - | 47 | 41 |
| Cheens Learn Lea | Dooley, Garret | PS | PS | PS | PS | N | N | N | | 0 | 0 | - | - | 0 | 0 |
| Settles R | | | | | | | | | | | | | | | |
| Generic Communication PS | | | | | | | | | | | | | | | |
| Effect | | | | | | | | | | | | - | - | | |
| Geleger, Cherry S | Edison, Cornelius | PS | PS | | | | | | | | | - | - | | |
| Glebon Ben Ben S P P P P P P P P P P P P P P P P P P | Elflein, Pat | I | I | Р | S | S | S | S | | 5 | 4 | - | 2 | 19 | 18 |
| Genetic Cody P0 P3 P3 P5 P6 P6 P7 P7 P7 P7 P7 P7 | | S | Р | Р | | | | | | | 2 | | | | |
| Griffer, Cerevoro S | | | | | | | | | | | | | | | |
| New Col. P | | | | ro | | F 3 | r'o | r'o | | | | - | | | |
| Hearts Authory P | | | | I | ı | I | - 1 | | | | | - | | | |
| Manuse M | Ham, C.J. | Р | Р | Р | Р | Р | Р | Р | | 7 | 0 | | | 23 | 1 |
| Manuse M | Harris, Anthony | Р | Р | Р | - I | Р | Р | Р | | 6 | 0 | - | 1 | 42 | 8 |
| MRI-Selection | - | | | | | | | | | | | | | | |
| HIL Realized 18. Capacity 18 | | | | | | | | | | | | | | | |
| Hoffman, July | | | | | | | | | | | | - | | | |
| Process Proc | Hill, Rashod | S | S | S | S | | | | | | | - | | | |
| Namer, Demontals S. S | Holmes, Jalyn | 1 | I | I | I | P | P | P | | 3 | 0 | - | 4 | 3 | 0 |
| Filter Duriside S S S S S S S S S S S S S S S S S S | Hughes, Mike | Р | Р | Р | S | S | Р | IR | | 6 | 2 | - | - | 6 | 2 |
| INSECT Company P | | S | S | S | | | S | | | | | | | | |
| Selection Delivery P | | | | | | | | | | | | | | | |
| James, Carg N N N N N N N N N N N N N | | | | | | | | | | | | | | | |
| 2-bitestee, Name | Isidora, Danny | Р | Р | DNP | | Р | P | | | | | 1 | - | | 1 |
| Adhesing | James, Craig | N | N | N | N | N | N | PS | | 0 | 0 | - | - | 0 | 0 |
| Abhreson: Tom | Johnson, Jaleel | Р | Р | Р | Р | Р | Р | S | | 7 | 1 | - | - | 12 | 1 |
| Johns, Bert S S S S S S S S S S S S S S S S S S S | | N | N | р | 1 | р | Р | | | | Λ | | 1 | | 11 |
| Joseph Liver Joseph Joseph Liver Joseph Liver Joseph Liver Joseph Liver Joseph Joseph Liver Joseph | | | | | | | | | | | | | | | |
| Meanes, Jayron P | | | | | | | | | | | | | | | |
| Kendricks, Efc S S S S S S S S S | Joseph, Linval | S | | | S | | S | I | | 6 | 6 | - | 1 | 119 | 112 |
| King, Tawarres | Kearse, Jayron | P | P | P | P | P | P | P | | 7 | 0 | - | - | 38 | 1 |
| Ricog Towardes | Kendricks, Eric | S | S | S | S | S | S | S | | 7 | 7 | - | - | 52 | 48 |
| Lang Cestrick | | | | | | | | | | | n | | | | |
| Matafrafe, Hercutes R R R R R R R R R R R R R R R R R R R | | | | | | | | | | | | | | | |
| Matthews, Tray R | | | | | | | | | | | | - | - | | |
| McDemott, Kevin P P P P P P P P P P P P P P P P P P P | Mata'afa, Hercules | IR | IR | IR | IR | IR | IR | IR | | 0 | 0 | - | - | 0 | 0 |
| McDermolf, Kevin P P P P P P P P P T 0 - - 77 0 - 77 0 - 77 0 - 77 0 - 77 0 - 77 0 - 77 0 0 0 - - 68 46 Morgan, Davids P P S P P 6 3 - 1 21 9 Murray, Latavius P P S PS | Matthews, Tray | IR | N | N | N | N | N | N | | 0 | 0 | | | 0 | 0 |
| Morgan, David P S I S S P P 6 3 - I 21 9 Murray, Latavius P P S S S 7 4 - - 68 46 Myryinci, Jalen PS PS PS PS PS PS N 0 0 - - 0 < | | Р | Р | Р | Р | Р | Р | Р | | 7 | 0 | - | - | 77 | 0 |
| Murray, Latavius P P P S PS PS PS PS PS PS PS N 0 0 0 0 0 0 0 0 0 0 0 0 0 0 0 0 0 0 | | | | | | | | | | | | | | | |
| Myrick, Jalen | | | | | | | | | | | | - | ' | | |
| Norton, Storm | Murray, Latavius | | | | | | | | | | | - | - | | |
| O'Neill, Brian DNP P P P P P S S S 6 2 1 - 6 2 2 2 2 2 3 3 3 3 3 | Myrick, Jalen | PS | PS | PS | PS | PS | PS | N | | 0 | 0 | | <u> </u> | 0 | 0 |
| O'Neill, Brian DNP P P P P P S S S 6 2 1 - 6 2 2 2 2 2 3 3 3 3 3 | Norton, Storm | PS | PS | PS | PS | PS | PS | PS | | 0 | 0 | - | | 0 | 0 |
| Party, David P P P N N N N N P P 3 0 0 - 36 32 Price, Josish IIR IIR IIR IIR IIR IIR IIR IIR 0 0 0 0 0 0 Price, Josish IIR IIR IIR IIR IIR IIR IIR IIR 0 0 0 0 | | | | | | | | | | | | | | | |
| Price, Josiah IR O 0 0 0 0 0 Reff. Filley S S S S S S I I I S 5 5 | | | | | | | | | | | | | | | |
| Reiff, Riley S S S S S S S S S S S S S S S S S S S | | | | | | | | | | | | | | | |
| Remmers, Mike S S S S S S S S S S S S S S S S S S S | | | | | | | | | | | | | | | |
| Rhodes, Xavier S S S S S S S S S S S S S S S S S S S | Reiff, Riley | | | | | | | | | | | - | 2 | | |
| Rhodes, Xavier S | Remmers, Mike | S | S | S | S | S | S | S | | 7 | 7 | - | - | 56 | 55 |
| Richardson, Horace IR IR IR IR IR IR IR N N N 0 0 0 0 0 0 0 0 0 0 0 0 0 0 0 0 | | S | | | S | | | S | | | 7 | | - | 82 | 75 |
| Richardson, Sheldon S | | | | | | | | | | | | | | | |
| Robinson, Aldrick N N P I I I I P P I I I I P P P I I I I P P P I | | | | | | | | | | | | | - | | |
| Rudolph, Kyle S S S S S S S S S S S S S S S S S S S | | | | | | | | | | | | - | - | | |
| Sendejo, Andrew S | Robinson, Aldrick | N | N | P | P | P | Р | Р | | 5 | 0 | - | - | 73 | 5 |
| Sendejo, Andrew S | Rudolph, Kyle | S | S | S | S | S | S | S | | 7 | 7 | - | - | 103 | 95 |
| Shereis, Marcus P P I I I P P 4 0 - 3 112 6 Siemian, Trevor DNP DNP DNP DNP DNP DNP DNP O 0 7 - 26 24 Sioter, Kyle I | | | | | | | | | | | | | 2 | | |
| Siemian, Trevor DNP | | | | | | | | | | | | | | | |
| Sloter, Kyle | | | | | | | | | | | | | | | |
| Smith, Harrison S S S S S S S S S S 90 89 Stanton, Johnny IR IR IR IR IR IR IR IR 0 0 - - 0 0 0 - - 0 0 0 - - 0 0 0 - - 0 0 0 - - 0 0 0 - - 0 0 0 - - 0 0 0 - - 71 37 7 - - 71 37 7 - - 71 37 - - - 71 37 - - - 0 0 - - - 0 0 - - - 0 0 - - - 11 37 - - - 32 11 < | Siemian, Trevor | DNP | DNP | DNP | DNP | DNP | DNP | DNP | | | | 7 | | | |
| Smith, Harrison S T 7 7 - - 0 0 0 - - 0 0 0 - - 0 0 0 - - 0 0 - - 0 0 - - 0 0 0 - - 0 0 0 - - 0 0 0 - - 0 0 0 - - 0 0 0 - - 0 0 0 1 2 | Sloter, Kyle | 1 | 1 | 1 | 1 | 1 | 1 | | | 0 | 0 | - | 7 | 0 | 0 |
| Stanton, Johnny IR | | S | S | S | S | S | S | S | | 7 | 7 | - | - | 90 | 89 |
| Thielen, Adam S S S S S S S S S S S S S S S S S S S | | | | | | | | | | | | | | | |
| Tocho, Jack PS/IR PS/IR N N N N N N N N O 0 - - 0 0 Thomas, Roc I I I DNP P <t< td=""><td></td><td></td><td></td><td></td><td></td><td></td><td></td><td></td><td></td><td></td><td></td><td></td><td></td><td></td><td></td></t<> | | | | | | | | | | | | | | | |
| Thomas, Roc I I I DNP P P P P P 4 0 1 2 4 0 Treadwell, Laquon S P P P P P S S S 7 3 - 32 11 Waynes, Trae S S S S S I S S S S S S 7 3 3 - 1 52 31 Weatherly, Stephen P P S S S S S S S S S S S S S S S S S | | | | | | | | | | | | | | | |
| Treadwell, Laquon S P P P P S S 7 3 - - 32 11 Waynes, Trae S S S S I S S 6 6 6 - 1 52 31 Weatherly, Stephen P P P S S S S 7 5 - - 24 5 Wille, Matt P | Tocho, Jack | PS/IR | PS/IR | N | N | N | N | N | | 0 | 0 | | | 0 | 0 |
| Treadwell, Laquon S P P P P S S 7 3 - - 32 11 Waynes, Trae S S S S I S S 6 6 6 - 1 52 31 Weatherly, Stephen P P P S S S S 7 5 - - 24 5 Wille, Matt P | Thomas, Roc | - | 1 | DNP | Р | Р | Р | Р | | 4 | 0 | 1 | 2 | 4 | 0 |
| Waynes, Trae S S S I S S 6 6 - 1 52 31 Weatherly, Stephen P P P S S S S T 5 - - 24 5 Wile, Matt P | | S | р | | р | | | S | | | | | | 32 | |
| Weatherly, Stephen P P S S S S T 5 - - 24 5 Wile, Matt P | | | | | | | | | | | | | | | |
| Wile, Matt P | | | | | | | | | | | | - | | | |
| Wilson, Eric P <t< td=""><td>Weatherly, Stephen</td><td></td><td></td><td></td><td></td><td></td><td></td><td></td><td></td><td></td><td>5</td><td>-</td><td><u> </u></td><td></td><td>5</td></t<> | Weatherly, Stephen | | | | | | | | | | 5 | - | <u> </u> | | 5 |
| Wilson, Eric P <t< td=""><td>Wile, Matt</td><td>P</td><td>Р</td><td>Р</td><td>Р</td><td>Р</td><td>Р</td><td>Р</td><td></td><td>7</td><td>0</td><td>-</td><td>-</td><td>11</td><td>0</td></t<> | Wile, Matt | P | Р | Р | Р | Р | Р | Р | | 7 | 0 | - | - | 11 | 0 |
| Witzmann, Bryan N I I I I N N N 0 0 - 3 27 13 Wynn, Jonathan N N N N PS PS PS 0 0 - - 0 0 | | P | | | Р | | | | | | | | | | |
| Wynn, Jonathan N N N N PS PS PS 0 0 0 0 | | | | | | | | | | | | | | | |
| | | | | | | | | | | | | | | | |
| Zylstra, Brandon P P P P P P 7 0 - 7 0 | Wynn, Jonathan | | | | | | | | | | | - | - | | |
| | Zylstra, Brandon | P | Р | Р | Р | Р | Р | P | | 7 | 0 | - | - | 7 | 0 |

2018 VIKINGS ROSTER MOVES

| DATE | POS | PLAYER | TRANSACTION | DATE | POS | PLAYER | TRANSACTION |
|----------------------------|----------|----------------------------------|--|----------------------|----------|------------------------------------|---|
| October 16 | CB | HUGHES, Mike | Placed on Injured Reserve | August 22 | C | JUDD, Jacob | Waived |
| October 16 | DT | PARRY, David | Signed | August 22 | FB | McNITT, Luke | Claimed via waivers (Atlanta) |
| October 15 | CB | MYRICK, Jalen | Released from Pracice Squad | August 21 | S | ILOKA, George | Signed |
| October 15 | CB | JAMES, Craig | Signed to Practice Squad | August 20 | C | JUDD, Jacob | Signed |
| October 9 | WR | KING, Tavarres | Waived from Reserve/Injured | August 20 | G | ARE, Kareem | Signed |
| October 9 | CB | RICHARDSON, Horace | Waived from Reserve/Injured | August 20 | FB | McCRARY, Kobe | Signed |
| October 5 | G | WITZMANN, Bryan | Released | August 20 | T | LANG, Cedrick | Waived-Injured |
| October 5 | LB | BROTHERS, Kentrell | Activated to 53-Man Roster | August 20 | FB | STANTON, Johnny | Waived-Injured |
| October 1 | LB | DOOLEY, Garret | Released from Practice Squad | August 20 | TE | PRICE, Josiah | Waived-Injured |
| October 1 | DE | WYNN, Jonathan | Signed to Practice Squad | August 20 | DE | ARUNA, Ade | Placed on Injured Reserve |
| September 20 | S | TOCHO, Jack | Waived from Practice Squad/Injured | August 13 | K | FORBATH, Kai | Released |
| September 19 | DT | PARRY, David | Waived | August 13 | G | JOHNSON, Kaleb | Signed |
| September 19 | DT | JOHNSON, Tom | Signed | July 28 | G | EASTON, Nick | Placed on Injured Reserve |
| September 18 | WR | COLEY, Stacy | Waived | July 28 | TE | PRICE, Josiah | Signed |
| September 18 | K | BAILEY, Dan | Signed | July 25 | G | GONZALEZ, Chris | Waived |
| September 17 | K | CARLSON, Daniel | Waived | July 24 | C | ELFLEIN, Pat | Placed on PUP - Active |
| September 17 | WR | ROBINSON, Aldrick | Signed | July 24 | C | QUINN, J.P. | Signed |
| September 11 | DB | MATTHEWS, Tray | Waived from Reserve/Injured | July 19 | TE | PRICE, Josiah | Waived |
| September 10 | T | COLLINS, Aviante | Placed on Injured Reserve | June 20 | CB LB | HUGHES, Mike | Signed |
| September 10 | OL C | WITZMANN, Bryan ANDREWS, Josh | Signed Waived from Poson of Injured | June 20 | DE | NEEDHAM, Mike | Signed |
| September 6 | | BROWN, Mack | Waived from Reserve/Injured | May 16 | DT | MATA'AFA, Hercules PARRY, David | Placed on Injured Reserve |
| September 7 September 8 | RB DB | JAMES, Craig | Waived from Reserve/Injured Waived from Reserve/Injured | May 16 May 7 | DT | BRADLEY, Dylan | Signed Waived |
| September 5 | CB | MYRICK, Jalen | Signed to Practice Squad | May 7 | WR | BEEBE, Chad | Signed |
| September 5 | S | TOCHO, Jack | Placed on Practice Squad/Injured | May 7 | CB | JAMES, Craig | Signed |
| September 3 | TE | HIKUTINI, Cole | Signed to Practice Squad | May 7 | FB | STANTON, Johnny | Signed |
| September 2 | WR | BADET, Jeff | Signed to Fractice Squad | May 7 | LB | TAYLOR, Brett | Signed |
| September 2 | WR | BEEBE, Chad | Signed to Practice Squad | May 7 | LS | DOOLEY, Nick | Waived |
| September 2 | LB | CLIETT, Reshard | Signed to Practice Squad | May 7 | WR | FOREMAN, Armanti | Waived |
| September 2 | DT | COTHRAN, Curtis | Signed to Practice Squad | May 7 | DT | LYONS, Caushaud | Waived |
| September 2 | LB | DOOLEY, Garret | Signed to Practice Squad | May 5 | FB | PETTWAY, Kamryn | Waived |
| September 2 | C | EDISON, Cornelius | Signed to Practice Squad | May 5 | TE | CONKLIN, Tyler | Signed |
| September 2 | G | GOSSETT, Colby | Signed to Practice Squad | May 4 | DT | HOLMES, Jalyn | Signed |
| September 2 | T | NORTON, Storm | Signed to Practice Squad | May 3 | T | O'NEILL, Brian | Signed |
| September 2 | S | TOCHO, Jack | Signed to Practice Squad | May 3 | K | CARLSON, Daniel | Signed |
| September 2 | P | QUIGLEY, Ryan | Released | May 3 | G | GOSSETT, Colby | Signed |
| September 2 | Р | WILE, Matt | Acquired via waivers (Pittsburgh) | May 3 | DE | ARUNA, Ade | Signed |
| September 1 | LB | BROTHERS, Kentrell | Placed on Reserve/Suspended | May 3 | LB | DOWNS, Devante | Signed |
| September 1 | CB | NEWMAN, Terence | Placed on Reserve/Retired | May 3 | WR | BADET, Jeff | Signed |
| September 1 | G | ANDREWS, Josh | Released | May 3 | RB | BOONE, Mike | Signed |
| September 1 | WR | BADET, Jeff | Released | May 3 | DT | COTHRAN, Curtis | Signed |
| September 1 | WR | BEEBE, Chad | Released | May 3 | LB | DOOLEY, Garret | Signed |
| September 1 | TE | BELL, Blake | Released | May 3 | WR | FOREMAN, Armanti | Signed |
| September 1 | RB | BROWN, Mack | Released | May 3 | G | GONZALEZ, Chris | Signed |
| September 1 | LB | CLIETT, Reshard | Released | May 3 | CB | HILL, Holton | Signed |
| September 1 | DT | COTHRAN, Curtis | Released | May 3 | TE | HOPPES, Tyler | Signed |
| September 1 | LB | DOOLEY, Garret | Released | May 3 | DE | MATA'AFA, Hercules | Signed |
| September 1 | C | EDISON, Cornelius | Released | May 3 | CB | MATHIS, Trevon | Signed |
| September 1 | G | GOSSETT, Colby | Released | May 3 | S | MATTHEWS, Tray | Signed |
| September 1 | TE | HOPPES, Tyler | Released | May 3 | FB | PETTWAY, Kamryn | Signed |
| September 1 | CB | JAMES, Craig | Released | May 3 | QB | PUJALS, Peter | Signed |
| September 1 | WR | KING, Tavarres | Released | May 3 | WR | ROBERTSON, Korey | Signed |
| September 1 | S | MATTHEWS, Tray | Released | May 3 | RB | THOMAS, Roc | Signed |
| September 1 | T | NORTON, Storm | Released | May 3 | WR | WIENEKE, Jake | Signed |
| September 1 | DE | ODENIGBO, Ifeadi | Released | April 30 | DE | WYNN, Jonathan | Signed |
| September 1 | CB S | RICHARDON, Horace TOCHO, Jack | Released Released | April 16 April 16 | CB G | NEWMAN, Terence EASTON, Nick | Signed Signed Restricted Free Agent Tender |
| September 1 | WR | WRIGHT, Kendall | | April 16 April 5 | LB | KENDRICKS, Eric | Signed Nestricted Free Agent Tender Signed Contract Extension |
| September 1 | DE | WYNN, Jonathan | Released Released | March 30 | WR | KING, Tavarres | |
| September 1 September 1 | DE | ROBISON, Brian | Released | March 29 | WR | WRIGHT, Kendall | Signed Signed |
| August 31 | G | ARE, Kareem | Released | March 29 | CB | SHERELS, Marcus | Signed |
| August 31 | G | JOHNSON, Kaleb | Released | March 22 | LB | CLIETT, Reshard | Signed |
| August 31 | WR | JONES, Cayleb | Released | March 21 | G | COMPTON, Tom | Signed |
| August 31 | T | JOSEPH, Dieugot | Released | March 21 | LS | DOOLEY, Nick | Signed |
| August 31 | СВ | MATHIS, Trevon | Released | March 21 | K | FORBATH, Kai | Signed |
| August 31 | RB | McCRARY, Kobe | Released | March 21 | TE | PRICE, Josiah | Signed |
| August 31 | FB | McNITT, Luke | Released | March 19 | LB | WASHINGTON, Shaan | Waived |
| August 31 | LB | NEEDHAM, Mike | Released | March 16 | QB | SIEMIAN, Trevor | Acquired via trade (Denver) |
| August 31 | QB | PUJALS, Peter | Released | March 16 | WR | WRIGHT, Jarius | Released |
| August 31 | Č | QUINN, J.P. | Released | March 16 | DT | RICHARDSON, Sheldon | Signed |
| August 31 | WR | ROBERTSON, Korey | Released | March 15 | DT | BRADLEY, Dylan | Signed |
| August 31 | LB | TAYLOR, Brett | Released | March 12 | QB | COUSINS, Kirk | Signed |
| August 31 | WR | WIENEKE, Jake | Released | March 12 | S | HARRIS, Anthony | Re-Signed |
| August 27 | LB | WILLIAMS, Antwione | Released | February 12 | RB | BROWN, Mack | Re-Signed |
| August 27 | C | JONES, Brett | Acquired via trade (New York Giants) | January 29 | C | ANDREWS, Josh | Signed |
| | | | | | | | |

2018 GAME-BY-GAME STATISTICS

| VIKIN | GS | 5 | | | | | | | | | | | | | | | | | | | | | | | | | | | | | | | | |
|--------------------|-----|------|-----|----|------|-----|-----|---------|---------|-----|-----|-----|---|--------|-------|----|---------|----|-----|--------|-------|----|---|-------|-------|----|--------|------|---|----|-------|-------|---------|---|
| | 1s | t Do | wns | | | | | Total (| Offense | | | | | INTs B | y Min | n. | Punts | | Pu | ınt Re | turns | | | KO Re | turns | | Pen | Fum | | | Scori | ng | | |
| | T | R | Pa | Pe | Yd | Ru | At | Pa | Sk/Yd | Α | C | - 1 | N | Yd | Lg | TD | N/Avg. | N | Yd | FC | Lg | TD | N | Yd | Lg | TD | N/Yd | N/LT | R | PF | Rt P | AT | FG S | j |
| vs. SF - 9/9 19 | 1 | 3 | 15 | 1 | 343 | 116 | 32 | 227 | 3/17 | 36 | 20 | 0 | 3 | 45 | 28 | 1 | 6/38.3 | 3 | 7 | 1 | 8 | 0 | 0 | 0 | 0 | 0 | 7/52 | 1/1 | 0 | 2 | 1 | 3/3 | 1/1 0 |) |
| at GB - 9/16 24 | | 3 | 20 | 1 | 480 | 68 | 18 | 412 | 2/13 | 48 | 35 | 1 | 0 | 0 | 0 | 0 | 5/40.8 | 1 | 13 | 2 | 13 | 0 | 2 | 74 | 46 | 0 | 8/70 | 0/0 | 0 | 4 | 0 | 3/3 | 0/3 0 |) |
| vs. BUF - 9/23 21 | 1 | 1 | 17 | 3 | 292 | 14 | 6 | 278 | 4/18 | 55 | 40 | 1 | 0 | 0 | 0 | 0 | 5/51.8 | 1 | 0 | 0 | 0 | 0 | 4 | 82 | 23 | 0 | 6/59 | 4/2 | 0 | 1 | 0 | 0/0 | 0/0 0 |) |
| at LAR - 9/27 25 | | 3 | 22 | 0 | 446 | 54 | 17 | 392 | 4/30 | 50 | 36 | 0 | 0 | 0 | 0 | 0 | 4/39.8 | 0 | 0 | 0 | 0 | 0 | 0 | 0 | 0 | 0 | 4/35 | 1/1 | 0 | 3 | 0 | 2/2 | 3/3 0 |) |
| at PHI - 10/7 19 | | 5 | 13 | 1 | 375 | 77 | 23 | 298 | 1/3 | 37 | 30 | 0 | 0 | 0 | 0 | 0 | 2/39.0 | 2 | 22 | 1 | 13 | 0 | 0 | 0 | 0 | 0 | 4/23 | 2/1 | 0 | 1 | 1 | 2/2 | 3/5 0 |) |
| vs. ARI - 10/14 20 | 1 8 | 8 | 12 | 0 | 411 | 195 | 32 | 216 | 4/17 | 34 | 24 | 1 | 1 | 0 | 0 | 0 | 5/45.0 | 3 | 26 | 2 | 20 | 0 | 1 | 17 | 17 | 0 | 9/52 | 1/1 | 2 | 1 | 0 | 3/3 | 2/2 0 |) |
| at NYJ - 10/21 15 | | 3 | 10 | 2 | 316 | 88 | 24 | 228 | 1/13 | 40 | 25 | 0 | 3 | 78 | 52 | 0 | 8/47.8 | 6 | 57 | 0 | 20 | 0 | 2 | 57 | 30 | 0 | 6/55 | 1/0 | 2 | 2 | 0 | 4/4 | 3/4 0 |) |
| vs. NO - 10/28 | | | | | | | | | | | | | | | | | | | | | | | | | | | | | | | | | | |
| vs. DET - 11/4 | | | | | | | | | | | | | | | | | | | | | | | | | | | | | | | | | | |
| at CHI - 11/18 | | | | | | | | | | | | | | | | | | | | | | | | | | | | | | | | | | |
| vs. GB - 11/25 | | | | | | | | | | | | | | | | | | | | | | | | | | | | | | | | | | |
| at NE - 12/2 | | | | | | | | | | | | | | | | | | | | | | | | | | | | | | | | | | |
| at SEA - 12/10 | | | | | | | | | | | | | | | | | | | | | | | | | | | | | | | | | | |
| vs. MIA - 12/16 | | | | | | | | | | | | | | | | | | | | | | | | | | | | | | | | | | |
| at DET - 12/23 | | | | | | | | | | | | | | | | | | | | | | | | | | | | | | | | | | |
| vs CHI - 12/30 | | | | | | | | | | | | | | | | | | | | | | | | | | | | | | | | | | _ |
| TOTALS: 143 | 26 | 6 | 109 | 8 | 2663 | 612 | 152 | 2051 | 19/111 | 300 | 210 | 3 | 7 | 123 | 52 | 1 | 35/43.2 | 16 | 125 | 6 | 20 | 0 | 9 | 230 | 46 | 0 | 44/346 | 10/6 | 4 | 14 | 2 17 | /17 1 | 12/18 0 |) |

THIRD DOWN EFFICIENCY: 38/101, 37.6%

| vs. SF - 9/9 | 7/17 | 41.2% | at NYJ - 10/21 | 2/15 | 13.3% | at SEA - 12/10 |
|----------------|------|-------|----------------|------|-------|-----------------------|
| at GB - 9/16 | 7/14 | 50.0% | vs. NO - 10/28 | | | vs. MIA - 12/16 |
| vs. BUF - 9/23 | 5/14 | 35.7% | vs. DET - 11/4 | | | at DET - 12/23 |
| at LAR - 9/27 | 8/16 | 50.0% | at CHI - 11/18 | | | <u>vs CHI - 12/30</u> |
| at PHI - 10/7 | 4/11 | 36.4% | vs. GB - 11/25 | | | Total: |

at NE - 12/2

vs. ARI - 10/14 5/14 35.7% **OPPONENTS**

| | | 1st D | owns | | | | | Total (| Offense | | | | | INTs B | у Орр | | Punts | | Pı | ınt Re | turns | | | KO Ret | urns | | Pen | Fum | | | Sco | ring | | |
|-----------------|-----|-------|------|----|------|-----|-----|---------|---------|-----|-----|---|---|--------|-------|----|---------|----|----|--------|-------|----|----|--------|------|----|--------|------|---|-----|-----|-------|---------|--|
| | T | R | Pa | Pe | Yd | Ru | At | Pa | Sk/Yd | Α | C | | N | Yd | Lg | TD | N/Avg. | N | Yd | FC | Lg | TD | N | Yd | Lg | TD | N/Yd | N/LT | R | P R | lt | PAT | FG S | |
| vs. SF - 9/9 | 20 | 6 | 10 | 4 | 327 | 90 | 25 | 237 | 3/24 | 33 | 15 | 3 | 0 | 0 | 0 | 0 | 4/43.5 | 2 | 14 | 1 | 14 | 0 | 0 | 0 | 0 | 0 | 3/21 | 2/1 | 0 | 1 | 0 | 1/1 | 3/3 0 | |
| at GB - 9/16 | 24 | 9 | 11 | 4 | 351 | 98 | 24 | 253 | 4/28 | 42 | 30 | 0 | 1 | 24 | 24 | 0 | 5/51.8 | 2 | 0 | 1 | 0 | 0 | 1 | 8 | 8 | 0 | 7/54 | 2/0 | 0 | 1 | 1 | 2/2 | 5/6 0 | |
| vs. BUF - 9/23 | 16 | 7 | 6 | 3 | 292 | 128 | 38 | 164 | 3/32 | 22 | 15 | 0 | 1 | 0 | 0 | 0 | 6/43.2 | 1 | 13 | 0 | 13 | 0 | 0 | 0 | 0 | 0 | 12/84 | 3/0 | 2 | 1 | 0 | 3/3 | 2/2 0 | |
| at LAR - 9/27 | 25 | 4 | 19 | 2 | 556 | 100 | 20 | 456 | 1/9 | 34 | 26 | 0 | 0 | 0 | 0 | 0 | 2/35.5 | 1 | 4 | 2 | 4 | 0 | 3 | 53 | 27 | 0 | 2/15 | 1/0 | 0 | 5 | 0 | 5/5 | 1/2 0 | |
| at PHI - 10/7 | 21 | 4 | 15 | 2 | 364 | 81 | 17 | 283 | 3/28 | 35 | 24 | 0 | 0 | 0 | 0 | 0 | 4/46.8 | 0 | 0 | 0 | 0 | 0 | 4 | 86 | 24 | 0 | 8/52 | 2/2 | 0 | 2 | 0 | 2/2 | 2/2 0 | |
| vs. ARI - 10/14 | 16 | 5 | 9 | 2 | 269 | 61 | 20 | 208 | 4/32 | 31 | 21 | 1 | 1 | 0 | 0 | 0 | 6/48.0 | 3 | 17 | 1 | 10 | 0 | 3 | 60 | 27 | 0 | 5/30 | 1/1 | 1 | 0 | 1 | 2/2 | 1/1 0 | |
| at NYJ - 10/21 | 16 | 8 | 7 | 1 | 263 | 71 | 24 | 192 | 3/14 | 42 | 17 | 3 | 0 | 0 | 0 | 0 | 8/47.1 | 2 | 8 | 3 | 8 | 0 | 6 | 193 | 53 | 0 | 8/71 | 5/1 | 1 | 1 | 0 | 2/2 | 1/1 0 | |
| vs. NO - 10/28 | | | | | | | | | | | | | | | | | | | | | | | | | | | | | | | | | | |
| vs. DET - 11/4 | | | | | | | | | | | | | | | | | | | | | | | | | | | | | | | | | | |
| at CHI - 11/18 | | | | | | | | | | | | | | | | | | | | | | | | | | | | | | | | | | |
| vs. GB - 11/25 | | | | | | | | | | | | | | | | | | | | | | | | | | | | | | | | | | |
| at NE - 12/2 | | | | | | | | | | | | | | | | | | | | | | | | | | | | | | | | | | |
| at SEA - 12/10 | | | | | | | | | | | | | | | | | | | | | | | | | | | | | | | | | | |
| vs. MIA - 12/16 | | | | | | | | | | | | | | | | | | | | | | | | | | | | | | | | | | |
| at DET - 12/23 | | | | | | | | | | | | | | | | | | | | | | | | | | | | | | | | | | |
| vs CHI - 12/30 | | | | | | | | | | | | | | | | | | | | | | | | | | | | | | | | | | |
| TOTALS: | 138 | 43 | 77 | 18 | 2422 | 629 | 168 | 1793 | 21/167 | 239 | 148 | 7 | 3 | 24 | 24 | 0 | 35/45.1 | 11 | 56 | 8 | 14 | 0 | 17 | 400 | 53 | 0 | 45/327 | 16/5 | 4 | 11 | 2 1 | 17/17 | 15/17 0 | |

38/101 37.6%

18/77 23.4%

THIRD DOWN EFFICIENCY: 18/77, 23.4%

| I IIIINO DOWN I | | CI. 10///, 23.7/0 | | | | |
|-----------------|------|-------------------|----------------|------|-------|-----------------|
| vs. SF - 9/9 | 5/13 | 38.5% | at NYJ - 10/21 | 2/13 | 15.4% | at SEA - 12/10 |
| at GB - 9/16 | 4/13 | 30.8% | vs. NO - 10/28 | | | vs. MIA - 12/16 |
| vs. BUF - 9/23 | 4/13 | 30.8% | vs. DET - 11/4 | | | at DET - 12/23 |
| at LAR - 9/27 | 1/6 | 16.7% | at CHI - 11/18 | | | vs CHI - 12/30 |
| at PHI - 10/7 | 2/9 | 22.2% | vs. GB - 11/25 | | | Total: |
| vs. ARI - 10/14 | 0/10 | 0.0% | at NE - 12/2 | | | |
| | | | | | | |

SCORING SUMMARY

| | | | V | IKINGS | | | | | | | OPPOI | NENTS | | | |
|-----------------|-----|-----|-----|--------|----|-------|------------|-----------------|-----|-----|-------|-------|-----|-------|--------------------|
| | 1ST | 2ND | 3RD | 4TH | OT | TOTAL | MINN. FG | | 1ST | 2ND | 3RD | 4TH | OT. | TOTAL | OPP. FG |
| vs. SF - 9/9 | 3 | 7 | 14 | 0 | - | 24 | 48 | vs. SF - 9/9 | 0 | 3 | 10 | 3 | - | 16 | 42, 33, 22 |
| at GB - 9/16 | 7 | 0 | 0 | 22 | 0 | 29 | | at GB - 9/16 | 7 | 10 | 3 | 9 | 0 | 29 | 37, 40, 31, 48, 36 |
| vs. BUF - 9/23 | 0 | 0 | 0 | 6 | - | 6 | | vs. BUF - 9/23 | 17 | 10 | 0 | 0 | - | 27 | 30, 50 |
| at LAR - 9/27 | 7 | 13 | 8 | 3 | - | 31 | 37, 39, 40 | at LAR - 9/27 | 7 | 21 | 10 | 0 | - | 38 | 34 |
| at PHI - 10/7 | 3 | 14 | 3 | 3 | - | 23 | 37, 22, 52 | at PHI - 10/7 | 0 | 3 | 3 | 15 | - | 21 | 30, 28 |
| vs. ARI - 10/14 | 10 | 3 | 14 | 0 | - | 27 | 37, 48 | vs. ARI - 10/14 | 3 | 7 | 0 | 7 | - | 17 | 26 |
| at NYJ - 10/21 | 7 | 3 | 10 | 17 | - | 37 | 26, 22, 43 | at NYJ - 10/21 | 7 | 0 | 3 | 7 | - | 17 | 55 |
| vs. NO - 10/28 | | | | | | | | vs. NO - 10/28 | | | | | | | |
| vs. DET - 11/4 | | | | | | | | vs. DET - 11/4 | | | | | | | |
| at CHI - 11/18 | | | | | | | | at CHI - 11/18 | | | | | | | |
| vs. GB - 11/25 | | | | | | | | vs. GB - 11/25 | | | | | | | |
| at NE - 12/2 | | | | | | | | at NE - 12/2 | | | | | | | |
| at SEA - 12/10 | | | | | | | | at SEA - 12/10 | | | | | | | |
| vs. MIA - 12/16 | | | | | | | | vs. MIA - 12/16 | | | | | | | |
| at DET - 12/23 | | | | | | | | at DET - 12/23 | | | | | | | |
| vs CHI - 12/30 | | | | | | | | vs CHI - 12/30 | | | | | | | |
| TOTALS | 37 | 40 | 49 | 51 | - | 177 | | TOTALS | 41 | 54 | 29 | 41 | - | 165 | |

2018 GAME-BY-GAME RUSHING STATISTICS

| | | | | | <u> </u> | UNITE DI | UITIL | IVUL | HIIIN | <u> </u> | 7 IV | 1131163 | | | | | |
|-----------------|-----------|---------|--------|-----|----------|-----------------|-------------|---------|-------|----------|------|-----------------|-----------|---------|---------|----|----|
| 8 - | KIRK COI | JSINS · | QB | | | 14 | · STEFON I | DIGGS | WR | | | 19 · | ADAM TH | IELEN - | WR | | |
| OPPONENT | No | Yds | Avg | Lg | TD | OPPONENT | No | Yds | Avg | Lg | TD | OPPONENT | No | Yds | Avg | Lg | TD |
| vs. SF - 9/9* | 4 | 26 | 6.5 | 13 | 0 | vs. SF - 9/9* | 1 | 8 | 8.0 | 8 | 0 | vs. SF - 9/9* | 0 | 0 | 0.0 | 0 | 0 |
| at GB - 9/16* | 2 | 5 | 2.5 | 4 | 0 | at GB - 9/16* | 1 | 1 | 1.0 | 1 | 0 | at GB - 9/16* | 0 | 0 | 0.0 | 0 | 0 |
| vs BUF - 9/23* | 2 | 2 | 1.0 | 2 | 0 | vs BUF - 9/23* | 0 | 0 | 0.0 | 0 | 0 | vs BUF - 9/23* | 0 | 0 | 0.0 | 0 | 0 |
| at LAR - 9/27* | 4 | 28 | 7.0 | 19 | 0 | at LAR - 9/27* | 0 | 0 | 0.0 | 0 | 0 | at LAR - 9/27* | 0 | 0 | 0.0 | 0 | 0 |
| at PHI - 10/7* | 5 | 1 | 1.0 | 3 | 0 | at PHI - 10/7* | 2 | 25 | 12.5 | 20 | 0 | at PHI - 10/7* | 0 | 0 | 0.0 | 0 | 0 |
| vs ARI - 10/14* | 4 | 14 | 3.5 | 7t | 1 | vs ARI - 10/14* | 1 | 9 | 9.0 | 9 | 0 | vs ARI - 10/14* | 0 | 0 | 0.0 | 0 | 0 |
| at NYJ - 10/21* | 2 | -1 | -0.5 | 0 | 0 | at NYJ - 10/21* | 2 | -7 | -3.5 | -1 | 0 | at NYJ - 10/21* | 0 | 0 | 0.0 | 0 | 0 |
| vs NO - 10/28 | | | | | | vs NO - 10/28 | | | | | | vs NO - 10/28 | | | | | |
| vs DET - 11/4 | | | | | | vs DET - 11/4 | | | | | | vs DET - 11/4 | | | | | |
| at CHI - 11/18 | | | | | | at CHI - 11/18 | | | | | | at CHI - 11/18 | | | | | |
| vs GB - 11/25 | | | | | | vs GB - 11/25 | | | | | | vs GB - 11/25 | | | | | |
| at NE - 12/2 | | | | | | at NE - 12/2 | | | | | | at NE - 12/2 | | | | | |
| at SEA - 12/10 | | | | | | at SEA - 12/10 | | | | | | at SEA - 12/10 | | | | | |
| vs MIA - 12/16 | | | | | | vs MIA - 12/16 | | | | | | vs MIA - 12/16 | | | | | |
| at DET - 12/23 | | | | | | at DET - 12/23 | | | | | | at DET - 12/23 | | | | | |
| vs CHI - 12/30 | | | | | | vs CHI - 12/30 | - | | | | | vs CHI - 12/30 | | | | | |
| 2018 TOTALS | 23 | 75 | 3.3 | 19 | 1 | 2018 TOTALS | 7 | 36 | 5.1 | 20 | 0 | 2018 TOTALS | 0 | 0 | 0.0 | 0 | 0 |
| CAREER | 23 146 | 454 | 3.1 | 19 | 14 | CAREER | 21 | 72 | 3.4 | 20 | 0 | CAREER | 7 | 115 | 16.4 | 41 | 0 |
| CAREER | 140 | 404 | 3.1 | 19 | 14 | CAREER | 21 | 12 | 3.4 | 20 | U | CAREER | , | 113 | 10.4 | 41 | U |
| 25 · L/ | ATAVIUS I | MURRA | Y · RB | | | | 30 · C.J. H | AM · НІ | 3 | | | 32 | · ROC THO | OMAS · | RB | | |
| OPPONENT | No | Yds | Avg | Lg | TD | OPPONENT | No | Yds | Avg | Lg | TD | OPPONENT | No | Yds | Avg | Lg | TD |
| vs. SF - 9/9 | 11 | 42 | 3.8 | 9 | 0 | vs. SF - 9/9 | 0 | 0 | 0.0 | 0 | 0 | vs. SF - 9/9 | | INA | CTIVE | | |
| at GB - 9/16 | 4 | 19 | 4.8 | 9 | 0 | at GB - 9/16 | 1 | 5 | 5.0 | 5 | 0 | at GB - 9/16 | | INA | CTIVE | | |
| vs BUF - 9/23* | 2 | 1 | 0.5 | 2 | 0 | vs BUF - 9/23 | 0 | 0 | 0.0 | 0 | 0 | vs BUF - 9/23 | | DID N | OT PLAY | , | |
| at LAR - 9/27 | 2 | 2 | 1.0 | 2 | 0 | at LAR - 9/27 | 0 | 0 | 0.0 | 0 | 0 | at LAR - 9/27 | 1 | 4 | 4.0 | 4 | 0 |
| at PHI - 10/7* | 11 | 42 | 3.8 | 12 | 0 | at PHI - 10/7 | 0 | 0 | 0.0 | 0 | 0 | at PHI - 10/7 | 4 | 8 | 2.0 | 6 | 0 |
| vs ARI - 10/14* | 24 | 155 | 7 | 34 | 1 | vs ARI - 10/14 | 1 | 1 | 1.0 | 1 | 0 | vs ARI - 10/14 | 1 | -4 | -4.0 | -4 | 0 |
| at NYJ - 10/21* | 15 | 69 | 4.6 | 38t | 2 | at NYJ - 10/21 | 0 | 0 | 0.0 | 0 | 0 | at NYJ - 10/21 | 1 | 23 | 23.0 | 23 | 0 |
| vs NO - 10/28 | - | | | | _ | vs NO - 10/28 | | | | | | vs NO - 10/28 | | | | | |
| vs DET - 11/4 | | | | | | vs DET - 11/4 | | | | | | vs DET - 11/4 | | | | | |
| at CHI - 11/18 | - | | | | | at CHI - 11/18 | - | | | | | at CHI - 11/18 | - | | | | |
| vs GB - 11/25 | | | | | | vs GB - 11/25 | | | | | | vs GB - 11/25 | | | | | |
| at NE - 12/2 | - | | | | | at NE - 12/2 | - | | | | | at NE - 12/2 | - | | | | |
| at SEA - 12/10 | | | | | | at SEA - 12/10 | | | | | | at SEA - 12/10 | | | | | |
| vs MIA - 12/16 | - | | | | _ | vs MIA - 12/16 | | | | | | vs MIA - 12/16 | | | | | |
| at DET - 12/23 | | | | | _ | at DET - 12/23 | | | | | | at DET - 12/23 | | | | | |
| vs CHI - 12/30 | | | | | | vs CHI - 12/30 | | | | | | vs CHI - 12/30 | | | | | |
| 2018 TOTALS | 69 | 330 | 4.8 | 38t | 3 | 2018 TOTALS | 2 | 6 | 3.0 | 5 | 0 | 2018 TOTALS | 7 | 31 | 4.4 | 23 | 0 |
| CAREER | 828 | 3450 | 4.2 | 90t | | CAREER | 9 | 19 | 2.1 | 5 | 1 | CAREER | 7 | 31 | 4.4 | 23 | 0 |
| | | | | | | | | | | | | | | | | | |
| 33 | · DALVIN | соок | RB | | | 4 | 4 · MIKE BO | OONE . | RB | | | | | | | | |
| OPPONENT | No | Yds | Avg | Lg | TD | OPPONENT | No | Yds | Avg | Lg | TD | | | | | | |
| vs. SF - 9/9* | 16 | 40 | 2.5 | 15 | 0 | vs. SF - 9/9 | | | CTIVE | | | | | | | | |
| at GB - 9/16* | 10 | 38 | 3.8 | 9 | 0 | at GB - 9/16 | | INA | CTIVE | | | | | | | | |
| vs BUF - 9/23 | | INA | CTIVE | | | vs BUF - 9/23 | 2 | 11 | 5.5 | 11 | 0 | | | | | | |
| at LAR - 9/27* | 10 | 20 | 2.0 | 9 | 0 | at LAR - 9/27 | 0 | 0 | 0.0 | 0 | 0 | | | | | | |
| at PHI - 10/7 | | INA | CTIVE | | | at PHI - 10/7 | 1 | 1 | 1.0 | 1 | 0 | | | | | | |
| vs ARI - 10/14 | | INA | CTIVE | | | vs ARI - 10/14 | 1 | 20 | 20.0 | 20 | 0 | | | | | | |
| at NYJ - 10/21 | | INA | CTIVE | | | at NYJ - 10/21 | 4 | 4 | 1.0 | 9 | 0 | | | | | | |
| vs NO - 10/28 | | | | | | vs NO - 10/28 | | | | | | | | | | | |
| vs DET - 11/4 | | | | | | vs DET - 11/4 | | | | | | | | | | | |
| at CHI - 11/18 | | | | | | at CHI - 11/18 | | | | | | | | | | | |
| G. OIII 11/10 | | | | | | GD 44/05 | | | | | | | | | | | |

8

36

36

4.5 20 0

4.5 20 0

vs GB - 11/25

at NE - 12/2

at SEA - 12/10 vs MIA - 12/16

at DET - 12/23 vs CHI - 12/30

2018 TOTALS

CAREER

vs GB - 11/25

at NE - 12/2

at SEA - 12/10

vs MIA - 12/16 at DET - 12/23

vs CHI - 12/30 2018 TOTALS

CAREER

36

110

98

452

2.7 15 0

4.1 33 2

2018 GAME-BY-GAME PASSING STATISTICS

8 · KIRK COUSINS · QB

| OPPONENT | Att | Comp | Yds | Pct. | TD | INT | Lng | Sack | Lost | Rating |
|-----------------|-------|-------|--------|-------|-----|-----|-----|------|------|--------|
| vs. SF - 9/9* | 36 | 20 | 244 | 55.6% | 2 | 0 | 34 | 3 | 17 | 95.1 |
| at GB - 9/16* | 48 | 35 | 425 | 72.9% | 4 | 1 | 75t | 2 | 13 | 118.8 |
| vs BUF - 9/23* | 55 | 40 | 296 | 72.7% | 1 | 1 | 19 | 4 | 18 | 83.6 |
| at LAR - 9/27* | 50 | 36 | 422 | 72.0% | 3 | 0 | 45t | 4 | 30 | 117.2 |
| at PHI - 10/7* | 37 | 30 | 301 | 81.1% | 1 | 0 | 68 | 1 | 3 | 109.6 |
| vs ARI - 10/14* | 34 | 24 | 233 | 70.6% | 1 | 1 | 17 | 4 | 17 | 87.0 |
| at NYJ - 10/21* | 40 | 25 | 241 | 62.5% | 2 | 0 | 34t | 1 | 13 | 95.9 |
| vs NO - 10/28 | | | | | | | | | | |
| vs DET - 11/4 | | | | | | | | | | |
| at CHI - 11/18 | | | | | | | | | | |
| vs GB - 11/25 | | | | | | | | | | |
| at NE - 12/2 | | | | | | | | | | |
| at SEA - 12/10 | | | | | | | | | | |
| vs MIA - 12/16 | | | | | | | | | | |
| at DET - 12/23 | | | | | | | | | | |
| vs CHI - 12/30 | | | | | | | | | | |
| 2018 TOTALS | 300 | 210 | 2,162 | 70.0% | 14 | 3 | 75t | 19 | 111 | 101.8 |
| CAREER | 2,396 | 1,582 | 18,368 | 66.0% | 113 | 58 | 81t | 125 | 958 | 94.7 |

2018 GAME-BY-GAME RECEIVING STATISTICS

| OPPONENT | I QUON 1 No | Yds | Avg | Lg | TD | OPPONENT | STEFON No | Yds | Avg | Lg | TD | OPPONENT | ANDON No | Yds | Avg | Lg | TD |
|--------------------------------|-----------------------|-------|-----------------|------|----|----------------------------------|--------------|-------|--------|-----|----|--------------------------------|-------------|------|--------|------------|----|
| vs. SF - 9/9* | 2 | 18 | 9.0 | 16 | 0 | VS. SF - 9/9* | 3 | 43 | 14.3 | 22t | 1 | vs. SF - 9/9 | 0 | 0 | 0.0 | 0 | 0 |
| | 2 | 23 | 11.5 | 14t | 1 | | 9 | 128 | 14.2 | 75t | 2 | | 0 | 0 | 0.0 | 0 | 0 |
| at GB - 9/16 vs BUF - 9/23 | 4 | 33 | 8.3 | 14 | 0 | at GB - 9/16* vs BUF - 9/23* | 4 | 17 | 4.3 | 730 | 0 | at GB - 9/16 vs BUF - 9/23 | 0 | 0 | 0.0 | 0 | 0 |
| | 4 | 47 | 11.8 | 19 | 0 | | 11 | 123 | 11.2 | 34 | 0 | | 0 | 0 | 0.0 | 0 | 0 |
| at LAR - 9/27 at PHI - 10/7 | 3 | 21 | 7.0 | 8 | 0 | at LAR - 9/27* at PHI - 10/7* | 10 | 91 | 9.1 | 25 | 0 | at LAR - 9/27 at PHI - 10/7 | 0 | 0 | 0.0 | 0 | 0 |
| | 4 | 38 | 9.5 | 10 | 0 | | 3 | 33 | 11.0 | 16 | 0 | | 0 | 0 | 0.0 | 0 | 0 |
| vs ARI - 10/14* | 3 | 11 | 3.7 | 5 | 0 | vs ARI - 10/14* | 8 | 33 | 4.1 | 10 | 0 | vs ARI - 10/14 | 1 | 23 | 23.0 | 23 | 0 |
| at NYJ - 10/21* | | | 5.7 | | | at NYJ - 10/21* | | - 55 | 7.1 | 10 | | at NYJ - 10/21 | | 20 | 20.0 | 20 | |
| vs NO - 10/28 | | | | | | vs NO - 10/28 | | | | | | vs NO - 10/28 | | | | | |
| vs DET - 11/4 | | | | | | vs DET - 11/4 | - | | | | | vs DET - 11/4 | - | | | | |
| at CHI - 11/18 | | | | | | at CHI - 11/18 | | | | | | at CHI - 11/18 | | | | | |
| vs GB - 11/25 | | | | | | vs GB - 11/25 | - | | | | | vs GB - 11/25 | - | | | | |
| at NE - 12/2 | | | | | | at NE - 12/2 | | | | | | at NE - 12/2 | | | | | |
| at SEA - 12/10 | | | | | | at SEA - 12/10 | | | | | | at SEA - 12/10 | | | | | |
| vs MIA - 12/16 | | | | | | vs MIA - 12/16 | | | | | | vs MIA - 12/16 | | | | | |
| at DET - 12/23 | | | | | | at DET - 12/23 | | | | | | at DET - 12/23 | - | | | | |
| vs CHI - 12/30 | | | | | | vs CHI - 12/30 | | | | | | vs CHI - 12/30 | | | | | |
| 2018 TOTALS | 22 | 191 | 8.7 | 19 | 1 | 2018 TOTALS | 48 | 468 | 9.8 | 75t | 3 | 2018 TOTALS | 1 | 23 | 0.0 | 23 | 0 |
| CAREER | 43 | 406 | 9.4 | 25 | 1 | CAREER | 248 | 2940 | 11.9 | 75t | 18 | CAREER | 1 | 23 | 0.0 | 23 | 0 |
| 4= 4 | DDIOK | DOD!! | uoon. | 14/D | | 40 | | | | | | 05.14 | TAY/// | MUDE | | _ | |
| | LDRICK | | | | TD | | ADAM T | | | | | | TAVIUS | | | | |
| OPPONENT | No | Yds | Avg T WITH 1 | Lg | TD | OPPONENT | No | Yds | Avg | Lg | TD | OPPONENT | No | Yds | Avg | Lg | TD |
| vs. SF - 9/9 | | | | | | vs. SF - 9/9* | 6 | 102 | 17.0 | 34 | 0 | vs. SF - 9/9 | 0 | 0 | 0.0 | 0 | 0 |
| at GB - 9/16 | | | T WITH 1 | | | at GB - 9/16* | 12 | 131 | 10.9 | 25 | 1 | at GB - 9/16 | 0 | 0 | 0.0 | 0 | 0 |
| vs BUF - 9/23 | 1 | 9 | 9.0 | 9 | 0 | vs BUF - 9/23* | 14 | 105 | 7.5 | 19 | 0 | vs BUF - 9/23* | 5 | 30 | 6.0 | 12 | 0 |
| at LAR - 9/27 | 2 | 33 | 16.5 | 17t | 2 | at LAR - 9/27* | 8 | 135 | 16.9 | 45t | 1 | at LAR - 9/27 | 2 | 16 | 8.0 | 9 | 0 |
| at PHI - 10/7 | 0 | 0 | 0.0 | 0 | 0 | at PHI - 10/7* | 7 | 116 | 16.6 | 68 | 1 | at PHI - 10/7* | 2 | 14 | 7.0 | 8 | 0 |
| vs ARI - 10/14 | 0 | 0 | 0.0 | 0 | 0 | vs ARI - 10/14* | 11 | 123 | 11.2 | 17 | 1 | vs ARI - 10/14* | 1 | 3 | 3.0 | 3 | 0 |
| at NYJ - 10/21 | 1 | 34 | 34.0 | 34t | 1 | at NYJ - 10/21* | 9 | 110 | 12.2 | 34t | 1 | at NYJ - 10/21* | 2 | 14 | 7.0 | 7 | 0 |
| vs NO - 10/28 | | | | | | vs NO - 10/28 | | | | | | vs NO - 10/28 | | | | | |
| vs DET - 11/4 | | | | | | vs DET - 11/4 | | | | | | vs DET - 11/4 | | | | | |
| at CHI - 11/18 | | | | | | at CHI - 11/18 | | | | | | at CHI - 11/18 | | | | | |
| vs GB - 11/25 | | | | | | vs GB - 11/25 | | | | | | vs GB - 11/25 | | | | | |
| at NE - 12/2 | | | | | | at NE - 12/2 | | | | | | at NE - 12/2 | | | | | |
| at SEA - 12/10 | | | | | | at SEA - 12/10 | | | | | | at SEA - 12/10 | | | | | |
| vs MIA - 12/16 | | | | | | vs MIA - 12/16 | | | | | | vs MIA - 12/16 | | | | | |
| at DET - 12/23 | | | | | | at DET - 12/23 | | | | | | at DET - 12/23 | | | | | |
| vs CHI - 12/30 | | | | | | vs CHI - 12/30 | | | | | | vs CHI - 12/30 | | | | | |
| 2018 TOTALS | 4 | 76 | 19.0 | 34t | 3 | 2018 TOTALS | 67 | 822 | 12.3 | 68 | 5 | 2018 TOTALS | 12 | 77 | 0.0 | 12 | 0 |
| CAREER | 73 | 1267 | 17.4 | 68t | 12 | CAREER | 247 | 3346 | 13.5 | 75t | 15 | CAREER | 118 | 819 | 6.9 | 13 | 0 |
| | | | | | | | | | | | | | | | | | |
| | 30 · C.J | . HAM | ·FB | | | 32 - | ROC TI | HOMAS | ·RB | | | 33 · | DALVIN | COOF | (· RB | | |
| OPPONENT | No | Yds | Avg | Lg | TD | OPPONENT | No | Yds | Avg | Lg | TD | OPPONENT | No | Yds | Avg | Lg | TD |
| vs. SF - 9/9 | 0 | 0 | 0.0 | 0 | 0 | vs. SF - 9/9 | | IN | ACTIVE | | | vs. SF - 9/9* | 6 | 55 | 9.2 | 17 | 0 |
| at GB - 9/16 | 0 | 0 | 0.0 | 0 | 0 | at GB - 9/16 | | IN | ACTIVE | | | at GB - 9/16* | 3 | 52 | 17.3 | 24 | 0 |
| vs BUF - 9/23 | 5 | 47 | 9.4 | 17 | 0 | vs BUF - 9/23 | | DID | NOT PL | AY | | vs BUF - 9/23 | | IN | ACTIVE | | |
| at LAR - 9/27 | 2 | 7 | 3.5 | 6 | 0 | at LAR - 9/27 | 0 | 0 | 0.0 | 0 | 0 | at LAR - 9/27* | 0 | 0 | 0.0 | 0 | 0 |
| at PHI - 10/7 | 1 | 7 | 7.0 | 7 | 0 | at PHI - 10/7 | 1 | 6 | 6.0 | 6 | 0 | at PHI - 10/7 | | IN | ACTIVE | | |
| vs ARI - 10/14 | 0 | 0 | 0.0 | 0 | 0 | vs ARI - 10/14 | 0 | 0 | 0.0 | 0 | 0 | vs ARI - 10/14 | | IN | ACTIVE | | |
| at NYJ - 10/21 | 0 | 0 | 0.0 | 0 | 0 | at NYJ - 10/21 | 0 | 0 | 0.0 | 0 | 0 | at NYJ - 10/21 | | IN | ACTIVE | | |
| vs NO - 10/28 | | | | | | vs NO - 10/28 | | | | | | vs NO - 10/28 | | | | | |
| vs DET - 11/4 | | | | | | vs DET - 11/4 | | | | | | vs DET - 11/4 | | | | | |
| at CHI - 11/18 | | | | | | at CHI - 11/18 | - | | | | | at CHI - 11/18 | | | | | |
| vs GB - 11/25 | | | | | | vs GB - 11/25 | | | | | | vs GB - 11/25 | | | | | |
| at NE - 12/2 | | | | | | at NE - 12/2 | - | | | | | at NE - 12/2 | | | | | |
| at SEA - 12/10 | | | | | | at SEA - 12/10 | | | | | | at SEA - 12/10 | | | | | |
| | - | | | | | | - | | | | | | - | | | | |
| vs MIA - 12/16 | | | | | | vs MIA - 12/16 | | | | | | vs MIA - 12/16 | | | | | |
| at DET - 12/23 | | | | | | at DET - 12/23 | - | | | | | at DET - 12/23 | | | | | |
| vs CHI - 12/30 | | · · | | | | vs CHI - 12/30 | | | 0.0 | | | vs CHI - 12/30 | | 4 | 41.5 | . . | |
| 2018 TOTALS | 8 | 61 | 0.0 | 17 | 0 | 2018 TOTALS | 1 | 6 | 0.0 | 6 | 0 | 2018 TOTALS | 9 | 107 | 11.9 | 24 | 0 |
| CAREER | 15 | 129 | 8.6 | 17 | 0 | CAREER | 1 | 6 | 6.0 | 6 | 0 | CAREER | 20 | 197 | 9.9 | 36 | 0 |

2018 GAME-BY-GAME RECEIVING STATISTICS

44 · MIKE BOONE · RB

| | NI- | V-I- | A | 1 - | TD |
|----------------|-----|------|---------|---------|----|
| OPPONENT | No | Yds | Avg | Lg - | TD |
| vs. SF - 9/9 | | | INACTIV | | |
| at GB - 9/16 | | I | INACTIV | E | |
| vs BUF - 9/23 | 1 | 0 | 0.0 | 0 | 0 |
| at LAR - 9/27 | 1 | 1 | 1.0 | 1 | 0 |
| at PHI - 10/7 | 0 | 0 | 0.0 | 0 | 0 |
| vs ARI - 10/14 | 0 | 0 | 0.0 | 0 | 0 |
| at NYJ - 10/21 | 0 | 0 | 0.0 | 0 | 0 |
| vs NO - 10/28 | | | | | |
| vs DET - 11/4 | | | | | |
| at CHI - 11/18 | | | | | |
| vs GB - 11/25 | | | | | |
| at NE - 12/2 | | | | | |
| at SEA - 12/10 | | | | | |
| vs MIA - 12/16 | | | | | |
| at DET - 12/23 | | | | | |
| vs CHI - 12/30 | | | | | |
| 2018 TOTALS | 2 | 1 | 0.5 | 1 | 0 |
| CAREER | 2 | 1 | 0.5 | 1 | 0 |

82 · KYLE RUDOLPH · TE

| 82 · KYLE RUDOLPH · TE | | | | | | |
|------------------------|-----|------|------|-----|----|--|
| OPPONENT | No | Yds | Avg | Lg | TD | |
| vs. SF - 9/9* | 1 | 11 | 11.0 | 11t | 1 | |
| at GB - 9/16* | 7 | 72 | 10.3 | 23 | 0 | |
| vs BUF - 9/23* | 5 | 48 | 9.6 | 17 | 1 | |
| at LAR - 9/27* | 5 | 57 | 11.4 | 24 | 0 | |
| at PHI - 10/7* | 5 | 41 | 8.2 | 17 | 0 | |
| vs ARI - 10/14* | 4 | 37 | 9.3 | 17 | 0 | |
| at NYJ - 10/21* | 1 | 16 | 16.0 | 16 | 0 | |
| vs NO - 10/28 | | | | | | |
| vs DET - 11/4 | | | | | | |
| at CHI - 11/18 | | | | | | |
| vs GB - 11/25 | | | | | | |
| at NE - 12/2 | | | | | | |
| at SEA - 12/10 | | | | | | |
| vs MIA - 12/16 | | | | | | |
| at DET - 12/23 | | | | | | |
| vs CHI - 12/30 | | | | | | |
| 2018 TOTALS | 28 | 282 | 10.1 | 24 | 2 | |
| CAREER | 350 | 3435 | 9.8 | 47t | 39 | |
| | | | | | | |

83 · TYLER CONKLIN · TE

| OPPONENT | No | Yds | Avg | Lg | TD |
|----------------|-----|-----|-----|----|----|
| vs. SF - 9/9 | 1 | 6 | 6.0 | 6 | 0 |
| at GB - 9/16 | 0 | 0 | 0.0 | 0 | 0 |
| vs BUF - 9/23* | 1 | 7 | 7.0 | 7 | 0 |
| at LAR - 9/27 | 0 | 0 | 0.0 | 0 | 0 |
| at PHI - 10/7 | 0 | 0 | 0.0 | 0 | 0 |
| vs ARI - 10/14 | 0 | 0 | 0.0 | 0 | 0 |
| at NYJ - 10/21 | 0 | 0 | 0.0 | 0 | 0 |
| vs NO - 10/28 | · · | | | | |
| vs DET - 11/4 | | | | | |
| at CHI - 11/18 | | | | | |
| vs GB - 11/25 | | | | | |
| at NE - 12/2 | | | | | |
| at SEA - 12/10 | | | | | |
| vs MIA - 12/16 | | | | | |
| at DET - 12/23 | | | | | |
| vs CHI - 12/30 | | | | | |
| 2018 TOTALS | 2 | 13 | 6.5 | 7 | 0 |
| CARFER | 2 | 13 | 6.5 | 7 | 0 |

89 · DAVID MORGAN · TE

| OPPONENT | No | Yds | Avg | Lg | TD | | |
|----------------|----------|-----|-----|----|----|--|--|
| vs. SF - 9/9 | 1 | 9 | 9.0 | 9 | 0 | | |
| at GB - 9/16* | 2 | 19 | 9.5 | 13 | 0 | | |
| vs BUF - 9/23 | INACTIVE | | | | | | |
| at LAR - 9/27* | 1 | 3 | 3.0 | 3 | 0 | | |
| at PHI - 10/7* | 1 | 5 | 5.0 | 5 | 0 | | |
| vs ARI - 10/14 | 0 | 0 | 0.0 | 0 | 0 | | |
| at NYJ - 10/21 | 0 | 0 | 0.0 | 0 | 0 | | |
| vs NO - 10/28 | | | | | | | |
| vs DET - 11/4 | | | | | | | |
| at CHI - 11/18 | | | | | | | |
| vs GB - 11/25 | | | | | | | |
| at NE - 12/2 | | | | | | | |
| at SEA - 12/10 | | | | | | | |
| vs MIA - 12/16 | | | | | | | |
| at DET - 12/23 | | | | | | | |
| vs CHI - 12/30 | | | | | | | |
| 2018 TOTALS | 5 | 36 | 7.2 | 13 | 0 | | |
| CAREER | 16 | 135 | 8.4 | 23 | 1 | | |

2018 GAME-BY-GAME SPECIAL TEAMS STATISTICS

KICK RETURNS

| 1 | 17 - ALDI | RICK RC | BINSON | · WR | | | | 21 · M | NIKE HUG | HES · CB | | | |
|--|--|----------------------|---------------------------------------|----------------------|------------------------|-----------------------|---|--------------|---------------|---|--------------------|---------|---------|
| OPPONENT | No | Yds | Avg | FC | Lg | TD | OPPONENT | No | Yds | Avg | FC | Lg | TD |
| vs. SF - 9/9 | | | NOT WITH | | | | vs. SF - 9/9 | 0 | 0 | 0.0 | 0 | 0 | 0 |
| at GB - 9/16 | | | NOT WITH | | | | at GB - 9/16 | 1 | 46 | 46.0 | 0 | 46 | 0 |
| vs BUF - 9/23 | 1 | 21 | 21.0 | 0 | 21 | 0 | vs BUF - 9/23 | 3 | 61 | 20.3 | 0 | 23 | 0 |
| at LAR - 9/27 | 0 | 0 | 0.0 | 0 | 0 | 0 | at LAR - 9/27* | 0 | 0 | 0.0 | 0 | 0 | 0 |
| at PHI - 10/7 | 0 | 0 | 0.0 | 0 | 0 | 0 | at PHI - 10/7* | 0 | 0 | 0.0 | 0 | 0 | 0 |
| vs ARI - 10/14 | 0 | 0 | 0.0 | 0 | 0 | 0 | vs ARI - 10/14 | 0 | 0 | 0.0 | 0 | 0 | 0 |
| at NYJ - 10/21 | 0 | 0 | 0.0 | 0 | 0 | 0 | at NYJ - 10/21 | | INJ | URED / RE | SERVE | | |
| vs NO - 10/28 | | | | | | | vs NO - 10/28 | | | | | | |
| vs DET - 11/4 | | | | | | | vs DET - 11/4 | | | | | | |
| at CHI - 11/18 | | | | | | | at CHI - 11/18 | | | | | | |
| vs GB - 11/25 | | | | | | | vs GB - 11/25 | | | | | | |
| at NE - 12/2 | | | | | | | at NE - 12/2 | | | | | | |
| at SEA - 12/10 | | | | | | | at SEA - 12/10 | | | | | | |
| vs MIA - 12/16 | | | | | | | vs MIA - 12/16 | | | | | | |
| at DET - 12/23 | | | | | | | at DET - 12/23 | | | | | | |
| vs CHI - 12/30 | | | | | | | vs CHI - 12/30 | | | | | | |
| 2018 TOTALS | 1 | 21 | 0.0 | 0 | 21 | 0 | 2018 TOTALS | 4 | 107 | 26.8 | 0 | 46 | 0 |
| CAREER | 2 | 40 | 20.0 | 0 | 21 | 0 | CAREER | 4 | 107 | 26.8 | 0 | 46 | 0 |
| | | | | | | | | | | | | | |
| | 24 · F | HOLTON | HILL · C | В | | | | 35 · MA | RCUS SH | IERELS · (| СВ | | |
| OPPONENT | 24 · H | HOLTON Yds | HILL · C | B FC | Lg | TD | OPPONENT | 35 · MA | RCUS SH | IERELS · (| CB FC | Lg | TD |
| OPPONENT vs. SF - 9/9 | | | | | Lg 0 | TD 0 | OPPONENT vs. SF - 9/9 | | | | | Lg 0 | TD 0 |
| | No | Yds | Avg | FC | | | | No | Yds | Avg 0.0 0.0 | FC 0 | | |
| vs. SF - 9/9 | No 0 | Yds 0 | Avg 0.0 | FC 0 | 0 | 0 | vs. SF - 9/9 | No 0 | Yds 0 | Avg 0.0 0.0 INACTIV | FC 0 0 | 0 | 0 |
| vs. SF - 9/9 at GB - 9/16 | No 0 1 | Yds 0 28 | Avg 0.0 28 | FC 0 | 0 28 | 0 | vs. SF - 9/9 at GB - 9/16 | No 0 | Yds 0 | Avg 0.0 0.0 INACTIV | FC 0 0 E E | 0 | 0 |
| vs. SF - 9/9 at GB - 9/16 vs BUF - 9/23 | No 0 1 | Yds 0 28 0 | Avg 0.0 28 0.0 | FC 0 0 | 0 28 0 | 0 0 | vs. SF - 9/9 at GB - 9/16 vs BUF - 9/23 | No 0 | Yds 0 | Avg 0.0 0.0 INACTIV | FC 0 0 E E | 0 | 0 |
| vs. SF - 9/9 at GB - 9/16 vs BUF - 9/23 at LAR - 9/27 | No 0 1 0 0 | Yds 0 28 0 | Avg 0.0 28 0.0 0.0 | FC 0 0 0 0 0 | 0 28 0 0 | 0 0 0 | vs. SF - 9/9 at GB - 9/16 vs BUF - 9/23 at LAR - 9/27 | No 0 | Yds 0 | Avg 0.0 0.0 INACTIV | FC 0 0 E E | 0 | 0 |
| vs. SF - 9/9 at GB - 9/16 vs BUF - 9/23 at LAR - 9/27 at PHI - 10/7 | No 0 1 0 0 0 0 | Yds 0 28 0 0 0 0 | Avg 0.0 28 0.0 0.0 0.0 | FC 0 0 0 0 0 0 0 | 0 28 0 0 0 | 0 0 0 0 | vs. SF - 9/9 at GB - 9/16 vs BUF - 9/23 at LAR - 9/27 at PHI - 10/7 | No 0 0 | Yds 0 0 | 0.0 0.0 INACTIV INACTIV | FC 0 0 E E E | 0 | 0 |
| vs. SF - 9/9 at GB - 9/16 vs BUF - 9/23 at LAR - 9/27 at PHI - 10/7 vs ARI - 10/14 | No 0 1 0 0 0 0 0 0 0 0 0 0 0 0 0 0 0 0 0 | Yds 0 28 0 0 0 0 0 0 | Avg 0.0 28 0.0 0.0 0.0 | FC 0 0 0 0 0 0 0 0 0 | 0 28 0 0 0 | 0 0 0 0 0 | vs. SF - 9/9 at GB - 9/16 vs BUF - 9/23 at LAR - 9/27 at PHI - 10/7 vs ARI - 10/14 | No 0 0 | Yds 0 0 | Avg 0.0 0.0 INACTIV INACTIV 17.0 | FC 0 0 0 E E E 0 0 | 0 0 | 0 0 |
| vs. SF - 9/9 at GB - 9/16 vs BUF - 9/23 at LAR - 9/27 at PHI - 10/7 vs ARI - 10/14 at NYJ - 10/21 | No 0 1 0 0 0 0 0 0 0 0 0 0 0 0 0 0 0 0 0 | Yds 0 28 0 0 0 0 0 0 | Avg 0.0 28 0.0 0.0 0.0 | FC 0 0 0 0 0 0 0 0 0 | 0 28 0 0 0 | 0 0 0 0 0 | vs. SF - 9/9 at GB - 9/16 vs BUF - 9/23 at LAR - 9/27 at PHI - 10/7 vs ARI - 10/14 at NYJ - 10/21 | No 0 0 | Yds 0 0 | Avg 0.0 0.0 INACTIV INACTIV 17.0 | FC 0 0 0 E E E 0 0 | 0 0 | 0 0 |
| vs. SF - 9/9 at GB - 9/16 vs BUF - 9/23 at LAR - 9/27 at PHI - 10/7 vs ARI - 10/14 at NYJ - 10/21 vs NO - 10/28 | No 0 1 0 0 0 0 0 0 0 0 0 0 0 0 0 0 0 0 0 | Yds 0 28 0 0 0 0 0 0 | Avg 0.0 28 0.0 0.0 0.0 | FC 0 0 0 0 0 0 0 0 0 | 0 28 0 0 0 | 0 0 0 0 0 | vs. SF - 9/9 at GB - 9/16 vs BUF - 9/23 at LAR - 9/27 at PHI - 10/7 vs ARI - 10/14 at NYJ - 10/21 vs NO - 10/28 | No 0 0 | Yds 0 0 | Avg 0.0 0.0 INACTIV INACTIV 17.0 | FC 0 0 0 E E E 0 0 | 0 0 | 0 0 |
| vs. SF - 9/9 at GB - 9/16 vs BUF - 9/23 at LAR - 9/27 at PHI - 10/7 vs ARI - 10/14 at NYJ - 10/21 vs NO - 10/28 vs DET - 11/4 | No 0 1 0 0 0 0 0 0 0 0 0 0 0 0 0 0 0 0 0 | Yds 0 28 0 0 0 0 0 0 | Avg 0.0 28 0.0 0.0 0.0 | FC 0 0 0 0 0 0 0 0 0 | 0 28 0 0 0 | 0 0 0 0 0 | vs. SF - 9/9 at GB - 9/16 vs BUF - 9/23 at LAR - 9/27 at PHI - 10/7 vs ARI - 1-0/14 at NYJ - 10/21 vs NO - 10/28 vs DET - 11/4 | No 0 0 | Yds 0 0 | Avg 0.0 0.0 INACTIV INACTIV 17.0 | FC 0 0 0 E E E 0 0 | 0 0 | 0 0 |
| vs. SF - 9/9 at GB - 9/16 vs BUF - 9/23 at LAR - 9/27 at PHI - 10/7 vs ARI - 10/14 at NYJ - 10/21 vs DET - 11/4 at CHI - 11/18 | No 0 1 0 0 0 0 0 0 0 0 0 0 0 0 0 0 0 0 0 | Yds 0 28 0 0 0 0 0 0 | Avg 0.0 28 0.0 0.0 0.0 | FC 0 0 0 0 0 0 0 0 0 | 0 28 0 0 0 | 0 0 0 0 0 | vs. SF - 9/9 at GB - 9/16 vs BUF - 9/23 at LAR - 9/27 at PHI - 10/7 vs ARI - 10/14 at NVJ - 10/21 vs NO - 10/28 vs DET - 11/4 at CHI - 11/18 | No 0 0 | Yds 0 0 | Avg 0.0 0.0 INACTIV INACTIV 17.0 | FC 0 0 0 E E E 0 0 | 0 0 | 0 0 |
| vs. SF - 9/9 at GB - 9/16 vs BUF - 9/23 at LAR - 9/27 at PHI - 10/7 vs ARI - 10/14 at NYJ - 10/21 vs NO - 10/28 vs DET - 11/4 at CHI - 11/18 vs GB - 11/25 | No 0 1 0 0 0 0 0 0 0 0 0 0 0 0 0 0 0 0 0 | Yds 0 28 0 0 0 0 0 0 | Avg 0.0 28 0.0 0.0 0.0 | FC 0 0 0 0 0 0 0 0 0 | 0 28 0 0 0 | 0 0 0 0 0 | vs. SF - 9/9 at GB - 9/16 vs BUF - 9/23 at LAR - 9/27 at PHI - 10/7 vs ARI - 10/14 at NYJ - 10/21 vs NO - 10/28 vs DET - 11/4 at CHI - 11/18 vs GB - 11/25 | No 0 0 | Yds 0 0 | Avg 0.0 0.0 INACTIV INACTIV 17.0 | FC 0 0 0 E E E 0 0 | 0 0 | 0 0 |
| vs. SF - 9/9 at GB - 9/16 vs BUF - 9/23 at LAR - 9/27 at PHI - 10/7 vs ARI - 10/14 at NYJ - 10/21 vs NO - 10/28 vs DET - 11/4 vs GB - 11/25 at NE - 12/2 | No 0 1 0 0 0 0 0 0 0 0 0 0 0 0 0 0 0 0 0 | Yds 0 28 0 0 0 0 0 0 | Avg 0.0 28 0.0 0.0 0.0 | FC 0 0 0 0 0 0 0 0 0 | 0 28 0 0 0 | 0 0 0 0 0 | vs. SF - 9/9 at GB - 9/16 vs BUF - 9/23 at LAR - 9/27 at PHI - 10/7 vs. ARI - 10/14 at NYJ - 10/21 vs. NO - 10/28 vs. DET - 11/4 at CHI - 11/18 vs. GB - 11/25 at NE - 12/2 | No 0 0 | Yds 0 0 | Avg 0.0 0.0 INACTIV INACTIV 17.0 | FC 0 0 0 E E E 0 0 | 0 0 | 0 0 |
| vs. SF - 9/9 at CB - 9/16 vs BUF - 9/23 at LAR - 9/27 at PHI - 10/7 vs. ARI - 10/14 at NYJ - 10/21 vs. DC - 10/28 vs. DC - 11/4 at CHI - 11/18 vs. GB - 11/25 at NE - 12/2 at SEA - 12/10 | No 0 1 0 0 0 0 0 0 0 0 0 0 0 0 0 0 0 0 0 | Yds 0 28 0 0 0 0 0 0 | Avg 0.0 28 0.0 0.0 0.0 | FC 0 0 0 0 0 0 0 0 0 | 0 28 0 0 0 | 0 0 0 0 0 | vs. SF - 9/9 at GB - 9/16 vs BUF - 9/23 at LAR - 9/27 at PHI - 10/7 vs ARI - 10/14 at NYJ - 10/21 vs NO - 10/28 vs DET - 11/4 at CHI - 11/18 vs GB - 11/25 at NE - 12/2 at SEA - 12/10 | No 0 0 | Yds 0 0 | Avg 0.0 0.0 INACTIV INACTIV 17.0 | FC 0 0 0 E E E 0 0 | 0 0 | 0 0 |
| vs. SF - 9/9 at GB - 9/16 vs BUF - 9/23 at LAR - 9/27 at PHI - 10/7 vs ARI - 10/14 at NYJ - 10/21 vs NO - 10/28 vs DET - 11/14 at CHI - 11/18 vs GB - 11/25 at NE - 12/2 at SEA - 12/10 vs MIA - 12/16 | No 0 1 0 0 0 0 0 0 0 0 0 0 0 0 0 0 0 0 0 | Yds 0 28 0 0 0 0 0 0 | Avg 0.0 28 0.0 0.0 0.0 | FC 0 0 0 0 0 0 0 0 0 | 0 28 0 0 0 | 0 0 0 0 0 | vs. SF - 9/9 at GB - 9/16 vs BUF - 9/23 at LAR - 9/27 at PHI - 10/7 vs ARI - 10/14 at NYJ - 10/21 vs NO - 10/28 vs DET - 11/4 at CHI - 11/18 vs GB - 11/25 at NE - 12/2 at SEA - 12/10 vs MIA - 12/16 | No 0 0 | Yds 0 0 | Avg 0.0 0.0 INACTIV INACTIV 17.0 | FC 0 0 0 E E E 0 0 | 0 0 | 0 0 |
| vs. SF - 9/9 at GB - 9/16 vs BUF - 9/23 at LAR - 9/27 at PHI - 10/7 vs ARI - 10/14 at NVJ - 10/21 vs NO - 10/28 vs DET - 11/4 at CHI - 11/18 vs GB - 11/25 at NE - 12/2 at SEA - 12/10 vs MAI - 12/16 at DET - 12/23 | No 0 1 0 0 0 0 0 0 0 0 0 0 0 0 0 0 0 0 0 | Yds 0 28 0 0 0 0 0 0 | Avg 0.0 28 0.0 0.0 0.0 | FC 0 0 0 0 0 0 0 0 0 | 0 28 0 0 0 | 0 0 0 0 0 | vs. SF - 9/9 at GB - 9/16 vs BUF - 9/23 at LAR - 9/27 at PHI - 10/7 vs. ARI - 10/14 at NYJ - 10/21 vs. NO - 10/28 vs. DET - 11/4 at CHI - 11/18 vs. GB - 11/25 at NE - 12/2 at SEA - 12/10 vs. MIA - 12/16 at DET - 12/23 | No 0 0 | Yds 0 0 | Avg 0.0 0.0 INACTIV INACTIV 17.0 | FC 0 0 0 E E E 0 0 | 0 0 | 0 0 |

PUNT RETURNS

| | 5 · BRAN | IDON ZY | LSTRA · | WR | | | | 19 · A | ADAM T | HIELEN · | WR | | |
|--|------------------|-----------------------|---|-----------------------|-----------------------------|------------------|--|---------|----------|-----------------------------|-----------------------|---------|---------|
| OPPONENT | No | Yds | Avg | FC | Lg | TD | OPPONENT | No | Yds | Avg | FC | Lg | TD |
| vs. SF - 9/9 | 0 | 0 | 0.0 | 0 | 0 | 0 | vs. SF - 9/9* | 0 | 0 | 0.0 | 0 | 0 | 0 |
| at GB - 9/16 | 0 | 0 | 0.0 | 0 | 0 | 0 | at GB - 9/16* | 0 | 0 | 0.0 | 0 | 0 | 0 |
| vs BUF - 9/23 | 1 | 0 | 0.0 | 0 | 0 | 0 | vs BUF - 9/23* | 0 | 0 | 0.0 | 0 | 0 | 0 |
| at LAR - 9/27* | 0 | 0 | 0.0 | 0 | 0 | 0 | at LAR - 9/27* | 0 | 0 | 0.0 | 0 | 0 | 0 |
| at PHI - 10/7 | 1 | 9 | 9.0 | 0 | 9 | 0 | at PHI - 10/7* | 0 | 0 | 0.0 | 1 | 0 | 0 |
| vs ARI - 10/14 | 0 | 0 | 0.0 | 0 | 0 | 0 | vs ARI - 10/14* | 0 | 0 | 0.0 | 0 | 0 | 0 |
| at NYJ - 10/21 | 1 | 5 | 5.0 | 0 | 5 | 0 | at NYJ - 10/21* | 0 | 0 | 0.0 | 0 | 0 | 0 |
| vs NO - 10/28 | | | | | | | vs NO - 10/28 | | | | | | |
| vs DET - 11/4 | | | | | | | vs DET - 11/4 | | | | | | |
| at CHI - 11/18 | | | | | | | at CHI - 11/18 | | | | | | |
| vs GB - 11/25 | | | | | | | vs GB - 11/25 | | | | | | |
| at NE - 12/2 | | | | | | | at NE - 12/2 | | | | | | |
| at SEA - 12/10 | | | | | | | at SEA - 12/10 | | | | | | |
| vs MIA - 12/16 | | | | | | | vs MIA - 12/16 | | | | | | |
| at DET - 12/23 | | | | | | | at DET - 12/23 | | | | | | |
| vs CHI - 12/30 | | | | | | | vs CHI - 12/30 | | | | | | |
| 2018 TOTALS | 3 | 14 | 4.7 | 0 | 9 | 0 | 2018 TOTALS | 0 | 0 | 0.0 | 1 | 0 | 0 |
| CAREER | 3 | 14 | 4.7 | 0 | 9 | 0 | CAREER | 6 | 8 | 1.3 | 4 | 9 | 0 |
| OPPONENT | 21 · MI No | KE HUG | HES · CI | _ | | | | 35 · M/ | ARCUS | SHERELS | S · CB | | |
| OFFOINLINI | | | | | | | OPPONENT | No | Vdc | Δνα | EC | La | TD |
| CF 0/0 | | | | FC n | Lg 0 | TD_ | OPPONENT | No 3 | Yds 7 | Avg | FC 1 | Lg 8 | TD 0 |
| | 0 | 0 | 0.0 | 0 | 0 0 | 0 0 | vs. SF - 9/9 | No 3 | 7 13 | Avg 2.3 13.0 | FC 1 | Lg 8 | 0 0 |
| at GB - 9/16 | 0 | 0 | 0.0 | 0 | 0 | 0 | vs. SF - 9/9 at GB - 9/16 | 3 | 7 | 2.3 | 1 2 | 8 | 0 |
| at GB - 9/16 vs BUF - 9/23 | 0 | 0 | 0.0 | 0 | 0 | 0 | vs. SF - 9/9 at GB - 9/16 vs BUF - 9/23 | 3 | 7 | 2.3 | 1 2 TIVE | 8 | 0 |
| at GB - 9/16 vs BUF - 9/23 at LAR - 9/27* | 0 0 1 0 | 0 0 | 0.0 0.0 0.0 0.0 | 0 0 | 0 0 0 | 0 0 0 | vs. SF - 9/9 at GB - 9/16 vs BUF - 9/23 at LAR - 9/27 | 3 | 7 | 2.3 13.0 INAC | 1 2 TIVE | 8 | 0 |
| at GB - 9/16 vs BUF - 9/23 at LAR - 9/27* at PHI - 10/7* | 0 0 1 0 | 0 0 0 | 0.0 0.0 0.0 | 0 0 0 | 0 0 | 0 0 0 0 | vs. SF - 9/9 at GB - 9/16 vs BUF - 9/23 at LAR - 9/27 at PHI - 10/7 | 3 | 7 13 | 2.3 13.0 INAC INAC | 1 2 CTIVE | 8 13 | 0 |
| at GB - 9/16 vs BUF - 9/23 at LAR - 9/27* at PHI - 10/7* vs ARI - 10/14 | 0 0 1 0 | 0 0 0 0 0 | 0.0 0.0 0.0 0.0 13.0 | 0 0 0 0 0 | 0 0 0 0 0 13 | 0 0 0 | vs. SF - 9/9 at GB - 9/16 vs BUF - 9/23 at LAR - 9/27 at PHI - 10/7 vs ARI - 10/14 | 3 | 7 | 2.3 13.0 INAC | 1 2 TIVE | 8 | 0 |
| at GB - 9/16 vs BUF - 9/23 at LAR - 9/27* at PHI - 10/7* vs ARI - 10/14 at NYJ - 10/21 | 0 0 1 0 | 0 0 0 0 0 | 0.0 0.0 0.0 0.0 0.0 13.0 | 0 0 0 0 0 | 0 0 0 0 0 13 | 0 0 0 0 | vs. SF - 9/9 at GB - 9/16 vs BUF - 9/23 at LAR - 9/27 at PHI - 10/7 vs ARI - 10/14 at NYJ - 10/21 | 3 1 | 7 13 26 | 2.3 13.0 INAC INAC | 1 2 CTIVE CTIVE | 8 13 | 0 |
| at GB - 9/16 vs BUF - 9/23 at LAR - 9/27* at PHI - 10/7* vs ARI - 10/14 at NYJ - 10/21 vs NO - 10/28 | 0 0 1 0 | 0 0 0 0 0 | 0.0 0.0 0.0 0.0 0.0 13.0 | 0 0 0 0 0 | 0 0 0 0 0 13 | 0 0 0 0 | vs. SF - 9/9 at GB - 9/16 vs BUF - 9/23 at LAR - 9/27 at PHI - 10/7 vs ARI - 10/14 at NYJ - 10/21 vs NO - 10/28 | 3 1 | 7 13 26 | 2.3 13.0 INAC INAC | 1 2 CTIVE CTIVE | 8 13 | 0 |
| at GB - 9/16 vs BUF - 9/23 at LAR - 9/27* at PHI - 10/7* vs ARI - 10/14 at NYJ - 10/21 vs NO - 10/28 vs DET - 11/4 | 0 0 1 0 | 0 0 0 0 0 | 0.0 0.0 0.0 0.0 0.0 13.0 | 0 0 0 0 0 | 0 0 0 0 0 13 | 0 0 0 0 | vs. SF - 9/9 at GB - 9/16 vs BUF - 9/23 at LAR - 9/27 at PHI - 10/7 vs ARI - 10/14 at NYJ - 10/21 vs NO - 10/28 vs DET - 11/4 | 3 1 | 7 13 26 | 2.3 13.0 INAC INAC | 1 2 CTIVE CTIVE | 8 13 | 0 |
| at GB - 9/16 vs BUF - 9/23 at LAR - 9/27* at PHI - 10/7* vs ARI - 10/14 at NYJ - 10/21 vs NO - 10/28 vs DET - 11/4 at CHI - 11/18 | 0 0 1 0 | 0 0 0 0 0 | 0.0 0.0 0.0 0.0 0.0 13.0 | 0 0 0 0 0 | 0 0 0 0 0 13 | 0 0 0 0 | vs. SF - 9/9 at GB - 9/16 vs BUF - 9/23 at LAR - 9/27 at PHI - 10/7 vs ARI - 10/14 at NYJ - 10/21 vs NO - 10/28 vs DET - 11/4 at CHI - 11/18 | 3 1 | 7 13 26 | 2.3 13.0 INAC INAC | 1 2 CTIVE CTIVE | 8 13 | 0 |
| at GB - 9/16 vs BUF - 9/23 at LAR - 9/27* at PHI - 10/7* vs ARI - 10/14 at NYJ - 10/21 vs NO - 10/28 vs DET - 11/4 at CHI - 11/18 vs GB - 11/25 | 0 0 1 0 | 0 0 0 0 0 | 0.0 0.0 0.0 0.0 0.0 13.0 | 0 0 0 0 0 | 0 0 0 0 0 13 | 0 0 0 0 | vs. SF - 9/9 at GB - 9/16 vs BUF - 9/23 at LAR - 9/27 at PHI - 10/7 vs. ARI - 10/14 at NYJ - 10/21 vs. NO - 10/28 vs. DET - 11/4 at CHI - 11/18 vs. GB - 11/25 | 3 1 | 7 13 26 | 2.3 13.0 INAC INAC | 1 2 CTIVE CTIVE | 8 13 | 0 |
| at GB - 9/16 vs BUF - 9/23 at LAR - 9/27* at PHI - 10/7* vs ARI - 10/14 at NYJ - 10/21 vs NO - 10/28 vs DET - 11/4 at CHI - 11/18 vs GB - 11/25 at NE - 12/2 | 0 0 1 0 | 0 0 0 0 0 | 0.0 0.0 0.0 0.0 0.0 13.0 | 0 0 0 0 0 | 0 0 0 0 0 13 | 0 0 0 0 | vs. SF - 9/9 at GB - 9/16 vs BUF - 9/27 at LAR - 9/27 at PHI - 10/7 vs. ARI - 10/14 at NYJ - 10/21 vs. DC - 10/28 vs. DET - 11/4 at CHI - 11/18 vs. GB - 11/25 at NE - 12/2 | 3 1 | 7 13 26 | 2.3 13.0 INAC INAC | 1 2 CTIVE CTIVE | 8 13 | 0 |
| at GB - 9/16 vs BUF - 9/23 at LAR - 9/27 at LAR - 9/27 vs ARI - 10/14 at NYJ - 10/21 vs NO - 10/28 vs DET - 11/4 at NY - 11/25 at NE - 12/2 at SEA - 12/10 | 0 0 1 0 | 0 0 0 0 0 | 0.0 0.0 0.0 0.0 0.0 13.0 | 0 0 0 0 0 | 0 0 0 0 0 13 | 0 0 0 0 | vs. SF - 9/9 at GB - 9/16 vs BUF - 9/27 at LAR - 9/27 at PHI - 10/7 vs ARI - 10/14 at NYJ - 10/28 vs DET - 11/4 at CHI - 11/18 vs GB - 11/25 at NE - 12/2 at SEA - 12/10 | 3 1 | 7 13 26 | 2.3 13.0 INAC INAC | 1 2 CTIVE CTIVE | 8 13 | 0 |
| at GB - 9/16 vs BUF - 9/23 at LAR - 9/27* at PHI - 10/7* vs ARI - 10/14 at NYJ - 10/21 vs NO - 10/28 vs DET - 11/4 at CHI - 11/18 vs GB - 11/25 at NE - 12/2 at SEA - 12/10 vs MIA - 12/16 | 0 0 1 0 | 0 0 0 0 0 | 0.0 0.0 0.0 0.0 0.0 13.0 | 0 0 0 0 0 | 0 0 0 0 0 13 | 0 0 0 0 | vs. SF - 9/9 at GB - 9/16 vs BUF - 9/23 at LAR - 9/27 at PHI - 10/7 vs ARI - 10/14 at NYJ - 10/21 vs NO - 10/28 vs DET - 11/14 at CHI - 11/18 vs GB - 11/25 at NE - 12/2 at SEA - 12/10 vs MIA - 12/16 | 3 1 | 7 13 26 | 2.3 13.0 INAC INAC | 1 2 CTIVE CTIVE | 8 13 | 0 |
| at GB - 9/16 vs BUF - 9/23 at LAR - 9/27 at LAR - 9/27 vs ARI - 10/14 at NYJ - 10/21 vs NO - 10/28 vs OET - 11/4 at CHI - 11/18 vs GB - 11/25 at NE - 12/2 at SEA - 12/10 vs MMA - 12/16 at DET - 12/23 | 0 0 1 0 | 0 0 0 0 0 | 0.0 0.0 0.0 0.0 0.0 13.0 | 0 0 0 0 0 | 0 0 0 0 0 13 | 0 0 0 0 | vs. SF - 9/9 at GB - 9/16 vs BUF - 9/23 at LAR - 9/27 at PHI - 10/7 vs ARI - 10/14 at NYJ - 10/21 vs NO - 10/28 vs DET - 11/4 at CHI - 11/18 vs GB - 11/25 at NE - 12/2 at SEA - 12/10 vs MIA - 12/16 at DET - 12/23 | 3 1 | 7 13 26 | 2.3 13.0 INAC INAC | 1 2 CTIVE CTIVE | 8 13 | 0 |
| vs. SF - 9/9 at GB - 9/16 vs. BUF - 9/23 at LAR - 9/27 at PHI - 10/7 vs. ARI - 10/14 at NYJ - 10/21 vs. NO - 10/28 vs. DET - 11/4 at CHI - 11/18 vs. GB - 11/25 at NE - 12/2 at SEA - 12/10 vs. MIA - 12/16 at DET - 12/23 vs. CHI - 12/30 | 0 0 1 0 | 0 0 0 0 0 | 0.0 0.0 0.0 0.0 0.0 13.0 | 0 0 0 0 0 | 0 0 0 0 0 13 | 0 0 0 0 | vs. SF - 9/9 at GB - 9/16 vs BUF - 9/23 at LAR - 9/27 at PHI - 10/7 vs ARI - 10/14 at NYJ - 10/21 vs NO - 10/28 vs DET - 11/14 at CHI - 11/18 vs GB - 11/25 at NE - 12/2 at SEA - 12/10 vs MIA - 12/16 | 3 1 | 7 13 26 | 2.3 13.0 INAC INAC | 1 2 CTIVE CTIVE | 8 13 | 0 |

2018 GAME-BY-GAME SPECIAL TEAMS STATISTICS

PUNTING

| | | | 6 | 6 · MAT | T WILE · P | | | | | | |
|----------------|----|-------|------|---------|------------|----------|----------|----|-----|----|----|
| OPPONENT | No | Yds | Avg | Ret. | Ret. Yds. | Net Yds. | Net Avg. | ТВ | 120 | LG | BL |
| vs. SF - 9/9 | 6 | 230 | 38.3 | 2 | 14 | 216 | 36.0 | 0 | 4 | 56 | 0 |
| at GB - 9/16 | 5 | 204 | 40.8 | 2 | 0 | 204 | 40.8 | 1 | 2 | 58 | 1 |
| vs BUF - 9/23 | 5 | 259 | 51.8 | 1 | 13 | 246 | 49.2 | 1 | 1 | 70 | 0 |
| at LAR - 9/27 | 4 | 159 | 39.8 | 1 | 4 | 155 | 38.8 | 0 | 1 | 48 | 0 |
| at PHI - 10/7 | 2 | 78 | 39.0 | 0 | 0 | 78 | 39.0 | 0 | 0 | 43 | 0 |
| vs ARI - 10/14 | 5 | 225 | 45.0 | 3 | 17 | 208 | 41.6 | 0 | 2 | 51 | 0 |
| at NYJ - 10/21 | 8 | 382 | 47.8 | 2 | 8 | 374 | 46.8 | 0 | 4 | 66 | 0 |
| vs NO - 10/28 | | | | | | | | | | | |
| vs DET - 11/4 | | | | | | | | | | | |
| at CHI - 11/18 | | | | | | | | | | | |
| vs GB - 11/25 | | | | | | | | | | | |
| at NE - 12/2 | | | | | | | | | | | |
| at SEA - 12/10 | | | | | | | | | | | |
| vs MIA - 12/16 | | | | | | | | | | | |
| at DET - 12/23 | | | | | | | | | | | |
| vs CHI - 12/30 | | | | | | | | | | | |
| 2018 TOTALS | 35 | 1,537 | 43.9 | 11 | 56 | 1,481 | 42.3 | 2 | 14 | 70 | 1 |
| CAREER | 47 | 2,090 | 44.5 | 18 | 93 | 1,997 | 42.5 | 2 | 16 | 70 | 2 |

KICKING

| 5 · DAN BAILEY · K | | | | | | | | | | | | | | | |
|--------------------|---------------|----|----|-----|----|-----|----|-------|-------|----|-----|-----|--------|------|-----|
| | 1- | 19 | 20 | -29 | 30 | -39 | 40 | -49 | 50 |)+ | F | Gs | FG | PATs | |
| OPPONENT | М | Α | М | Α | М | Α | М | Α | M | Α | М | Α | Pct | М | Α |
| vs. SF - 9/9 | | | | | | | N | OT WI | TH TE | ΔM | | | | | |
| at GB - 9/16 | NOT WITH TEAM | | | | | | | | | | | | | | |
| vs BUF - 9/23 | 0 | 0 | 0 | 0 | 0 | 0 | 0 | 0 | 0 | 0 | 0 | 0 | 0.0% | | |
| at LAR - 9/27 | 0 | 0 | 0 | 0 | 2 | 2 | 1 | 1 | 0 | 0 | 3 | 3 | 100.0% | 3 | 3 |
| at PHI - 10/7 | 0 | 0 | 1 | 2 | 1 | 1 | 0 | 1 | 1 | 1 | 3 | 5 | 60.0% | 2 | 2 |
| vs ARI - 10/14 | 0 | 0 | 0 | 0 | 1 | 1 | 1 | 1 | 0 | 0 | 2 | 2 | 100.0% | 3 | 3 |
| at NYJ - 10/21 | 0 | 0 | 2 | 2 | 0 | 0 | 1 | 2 | 0 | 0 | 3 | 4 | 75.0% | 4 | 4 |
| vs NO - 10/28 | | | | | | | | | | | | | | | |
| vs DET - 11/4 | | | | | | | | | | | | | | | |
| at CHI - 11/18 | | | | | | | | | | | | | | | |
| vs GB - 11/25 | | | | | | | | | | | | | | | |
| at NE - 12/2 | | | | | | | | | | | | | | | |
| at SEA - 12/10 | | | | | | | | | | | | | | | |
| vs MIA - 12/16 | | | | | | | | | | | | | | | |
| at DET - 12/23 | | | | | | | | | | | | | | | |
| vs CHI - 12/30 | | | T | | T | | T | | Г | | 1 | | | | |
| 2018 TOTALS | 0 | 0 | 3 | 4 | 4 | 4 | 3 | 5 | 1 | 1 | 11 | 14 | 78.6% | 12 | 12 |
| CAREER | 5 | 5 | 45 | 48 | 64 | 67 | 55 | 64 | 28 | 41 | 197 | 225 | 87.6% | 288 | 290 |

2018 GAME-BY-GAME DEFENSIVE STATISTICS

| OPPONENT | 20 · MACKENSIE ALEXANDER U A T TFL SK C | ·CB QH FF FR INT PD | OPPONENT | 22 · HARRISON SMITH U A T TFL SK | | OPPONENT | | GE ILOKA · TFL SK | | R INT PD |
|--|--|---|---|---|---|--|---|--|--|---|
| vs. SF - 9/9 | U A T TFL SK C INACTIVE | KULLE EKLINI ED | vs. SF - 9/9* | U A T TFL SK | 1 0 1 1 1 | vs. SF - 9/9 | U A T 0 0 0 | 0 0.0 | | 0 0 0 |
| at GB - 9/16* | 7 0 7 1 1.0 | 1 0 0 0 0 | at GB - 9/16* | 6 2 8 1 0.0 | 0 0 0 0 1 | at GB - 9/16 | 0 0 0 | 0 0.0 | | 0 0 0 |
| vs BUF - 9/23* | | 0 0 0 0 | vs BUF - 9/23* | 4 1 5 0 1.0 | 1 1 0 0 0 | vs BUF - 9/23 | 0 0 0 | 0 0.0 | | 0 0 0 |
| at LAR - 9/27 at PHI - 10/7* | | 0 0 0 0 0 | at LAR - 9/27* at PHI - 10/7* | 2 0 2 0 0.0 4 1 5 0 0.0 | 0 0 0 0 0 0 2 | at LAR - 9/27 at PHI - 10/7 | 0 0 0 | 0 0.0 | | 0 0 0 |
| vs ARI - 10/14* | | 1 0 0 0 2 | vs ARI - 10/14* | 4 3 7 1 1.0 | 1 0 0 0 0 | vs ARI - 10/14* | 5 1 6 | 0 0.0 | | 0 0 0 |
| at NYJ - 10/21 | 0 0 0 0 0.0 | 0 0 0 0 0 | at NYJ - 10/21* | 3 2 5 0 0.0 | 1 0 0 1 2 | at NYJ - 10/21* | 1 2 3 | 0 0.0 | 0 0 | 0 0 0 |
| vs NO - 10/28 | | | vs NO - 10/28 | | | vs NO - 10/28 | | | | |
| vs DET - 11/4 at CHI - 11/18 | - | | vs DET - 11/4 at CHI - 11/18 | | | vs DET - 11/4 at CHI - 11/18 | - | | | |
| vs GB - 11/25 | | | vs GB - 11/25 | | | vs GB - 11/25 | | | | |
| at NE - 12/2 | | | at NE - 12/2 | | | at NE - 12/2 | | | | |
| at SEA - 12/10 | - | | at SEA - 12/10 | | | at SEA - 12/10 | | | | |
| vs MIA - 12/16 at DET - 12/23 | | | vs MIA - 12/16 at DET - 12/23 | | | vs MIA - 12/16 at DET - 12/23 | | | | |
| vs CHI - 12/30 | · | | vs CHI - 12/30 | | | vs CHI - 12/30 | - | | | |
| 2018 TOTALS | | 3 0 0 0 2 | 2018 TOTALS | 30 10 40 4 3.0 | 6 1 1 2 6 | 2018 TOTALS | 7 3 10 | 0.0 | | 0 0 0 |
| CAREER | 35 10 45 5 2.0 | 5 0 0 1 12 | CAREER | 428 211 639 29 12.0 | 35 4 5 19 48 | CAREER | 234 19 353 | 0.0 | 2 | 1 9 32 |
| ODDONENT | 24 · HOLTON HILL · CB | aulee enlikit no | ODDONENT | 26 · TRAE WAYNES · C | | ODDONENT | 27 · JAYRO | | | |
| OPPONENT vs. SF - 9/9 | | QH FF FR INT PD 0 0 0 0 0 | OPPONENT vs. SF - 9/9* | U A T TFL SK 2 0 2 0 0.0 | QH FF FR INT PD 0 0 0 1 | OPPONENT vs. SF - 9/9 | U A T | TFL SK 0 0.0 | | FR INT PD 0 0 0 |
| at GB - 9/16 | - | 0 0 0 0 0 | at GB - 9/16* | 5 0 5 0 0.0 | 0 0 0 0 0 | at GB - 9/16 | 0 0 0 | 0 0.0 | | 0 0 0 |
| vs BUF - 9/23 | - | 0 0 0 0 0 | vs BUF - 9/23* | 1 0 1 0 0.0 | 0 0 0 0 1 | vs BUF - 9/23 | 0 0 0 | 0.0 | 0 0 | 0 0 0 |
| at LAR - 9/27 | | 0 0 0 0 | at LAR - 9/27* | 2 0 2 0 0.0 INACTIV | 0 0 0 0 0 | at LAR - 9/27 | 1 0 1 | 0 0.0 | | 0 0 1 |
| at PHI - 10/7 vs ARI - 10/14 | | 0 0 0 0 0 | at PHI - 10/7* vs ARI - 10/14* | 2 0 2 0 0.0 | 0 0 0 0 1 | at PHI - 10/7 vs ARI - 10/14 | 1 0 1 | 0 0.0 | | 0 0 0 |
| at NYJ - 10/21 | | 0 0 0 1 2 | at NYJ - 10/21* | 3 1 4 0 0.0 | 0 0 0 1 4 | at NYJ - 10/21 | 3 1 4 | 2 1.0 | | 0 0 0 |
| vs NO - 10/28 | | | vs NO - 10/28 | | | vs NO - 10/28 | | | | |
| vs DET - 11/4 | | | vs DET - 11/4 | | | vs DET - 11/4 | | | | |
| at CHI - 11/18 vs GB - 11/25 | | | at CHI - 11/18 vs GB - 11/25 | | | at CHI - 11/18 vs GB - 11/25 | | | | |
| at NE - 12/2 | | | at NE - 12/2 | | | at NE - 12/2 | - | | | |
| at SEA - 12/10 | | | at SEA - 12/10 | | | at SEA - 12/10 | | | | |
| vs MIA - 12/16 | | | vs MIA - 12/16 | | | vs MIA - 12/16 | | | | |
| at DET - 12/23 | | | at DET - 12/23 | | | at DET - 12/23 vs CHI - 12/30 | | | | |
| vs CHI - 12/30 2018 TOTALS | 5 0 5 1 0.0 | 0 0 0 1 2 | vs CHI - 12/30 2018 TOTALS | 15 1 16 0 0.0 | 0 0 0 1 7 | 2018 TOTALS | 7 1 8 | 2 1.0 | 2 0 | 0 0 1 |
| CAREER | 5 0 5 1 0.0 | 0 0 0 1 2 | CAREER | 149 25 163 5 1.0 | 1 0 0 6 42 | CAREER | 10 8 18 | 3 1.0 | 2 0 | 0 0 1 |
| | 29 · XAVIER RHODES · CE | 3 | | 34 · ANDREW SENDEJO | · S | | 40 KENTDELL | BROTHER | SIB | |
| | | | | | | | 40 · KENTRELI | | | ii. |
| OPPONENT | U A T TFL SK C | OH FF FR INT PD | OPPONENT | U A T TFL SK | QH FF FR INT PD | OPPONENT | | TFL SK | QH FF F | R INT PD |
| vs. SF - 9/9* | U A T TFL SK C 2 1 3 0 0.0 | 0 0 0 1 1 | vs. SF - 9/9* | U A T TFL SK 2 1 3 0 0.0 | QH FF FR INT PD 0 0 0 0 2 | vs. SF - 9/9 | | TFL SK SUSPENI | QH FF F | R INT PD |
| | U A T TFL SK C 2 1 3 0 0.0 8 0 8 0 0.0 | | | U A T TFL SK 2 1 3 0 0.0 | QH FF FR INT PD | | | TFL SK | QH FF F DED DED | R INT PD |
| vs. SF - 9/9* at GB - 9/16* vs BUF - 9/23* at LAR - 9/27* | U A T TFL SK C 2 1 3 0 0.0 0 8 0 8 0 0.0 2 0 2 0 0.0 1 0 1 0 0.0 | $ \begin{array}{cccccccccccccccccccccccccccccccccccc$ | vs. SF - 9/9* at GB - 9/16* vs BUF - 9/23* at LAR - 9/27* | U A T TFL SK 2 1 3 0 0.0 7 1 8 0 0.0 4 1 5 0 0.0 3 2 5 0 0.0 | QH FF FR INT PD 0 0 0 2 0 0 0 0 0 0 0 0 0 0 0 0 0 0 0 0 | vs. SF - 9/9 at GB - 9/16 vs BUF - 9/23 at LAR - 9/27 | U A T | SUSPEND SUSPEND SUSPEND SUSPEND | QH FF F DED DED DED DED | |
| vs. SF - 9/9* at GB - 9/16* vs BUF - 9/23* at LAR - 9/27* at PHI - 10/7* | U A T TEL SK C 2 1 3 0 0.0 6 8 0 8 0 0.0 6 2 0 2 0 0.0 6 1 0 1 0 0.0 6 4 0 4 0 0.0 | 0 0 0 1 1 0 0 0 0 2 0 0 0 0 2 0 0 0 0 0 0 0 0 1 | vs. SF - 9/9* at GB - 9/16* vs BUF - 9/23* at LAR - 9/27* at PHI - 10/7* | U A T TFL SK 2 1 3 0 0.0 7 1 8 0 0.0 4 1 5 0 0.0 3 2 5 0 0.0 5 2 7 0 0.0 | QH FF FR INT PD 0 0 0 0 2 0 0 0 0 0 0 0 0 0 1 0 0 0 0 0 0 0 0 0 0 | vs. SF - 9/9 at GB - 9/16 vs BUF - 9/23 at LAR - 9/27 at PHI - 10/7 | U A T | SUSPENDENCE SUSPENDENCE SUSPENDENCE SUSPENDENCE 0 0.0 | QH FF F DED DED DED DED | 0 0 0 |
| vs. SF - 9/9* at GB - 9/16* vs BUF - 9/23* at LAR - 9/27* at PHI - 10/7* vs ARI - 10/14* | U A T TFL SK C 2 1 3 0 0.0 8 0 8 0 0.0 2 0 2 0 0.0 1 0 1 0 0.0 4 0 4 0 0.0 5 0 5 0 0.0 | 0 0 0 1 1 0 0 0 0 2 0 0 0 0 2 0 0 0 0 0 0 0 0 0 1 0 0 0 0 0 | vs. SF - 9/9* at GB - 9/16* vs BUF - 9/23* at LAR - 9/27* at PHI - 10/7* vs ARI - 10/14 | U A T TFL SK 2 1 3 0 0.0 7 1 8 0 0.0 4 1 5 0 0.0 3 2 5 0 0.0 5 2 7 0 0.0 | QH FF FR INT PD 0 0 0 2 2 0 0 0 0 0 | vs. SF - 9/9 at GB - 9/16 vs BUF - 9/23 at LAR - 9/27 at PHI - 10/7 vs ARI - 10/14 | U A T | TFL SK SUSPENI SUSPENI SUSPENI O 0.0 0 0.0 | QH FF F DED DED DED DED 0 0 | 0 0 0 |
| vs. SF - 9/9* at GB - 9/16* vs BUF - 9/23* at LAR - 9/27* at PHI - 10/7* vs ARI - 10/14* at NYJ - 10/21* | U A T TFL SK C 2 1 3 0 0.0 8 0 8 0 0.0 2 0 2 0 0.0 1 0 1 0 0.0 4 0 4 0 0.0 5 0 5 0 0.0 | 0 0 0 1 1 0 0 0 0 2 0 0 0 0 2 0 0 0 0 0 0 0 0 1 | vs. SF - 9/9* at GB - 9/16* vs BUF - 9/23* at LAR - 9/27* at PHI - 10/7* vs ARI - 10/14 at NYJ - 10/21 | U A T TFL SK 2 1 3 0 0.0 7 1 8 0 0.0 4 1 5 0 0.0 3 2 5 0 0.0 5 2 7 0 0.0 | QH FF FR INT PD 0 0 0 2 2 0 0 0 0 0 | vs. SF - 9/9 at GB - 9/16 vs BUF - 9/23 at LAR - 9/27 at PHI - 10/7 vs ARI - 10/14 at NYJ - 10/21 | U A T | SUSPENDENCE SUSPENDENCE SUSPENDENCE SUSPENDENCE 0 0.0 | QH FF F DED DED DED DED 0 0 | 0 0 0 |
| vs. SF - 9/9* at GB - 9/16* vs BUF - 9/23* at LAR - 9/27* at PHI - 10/7* vs ARI - 10/14* at NYJ - 10/21* | U A T TFL SK C 2 1 3 0 0.0 8 0 8 0 0.0 2 0 2 0 0.0 1 0 1 0 0.0 4 0 4 0 0.0 5 0 5 0 0.0 | 0 0 0 1 1 0 0 0 0 2 0 0 0 0 2 0 0 0 0 0 0 0 0 0 1 0 0 0 0 0 | vs. SF - 9/9* at GB - 9/16* vs BUF - 9/23* at LAR - 9/27* at PHI - 10/7* vs ARI - 10/14 | U A T TFL SK 2 1 3 0 0.0 7 1 8 0 0.0 4 1 5 0 0.0 3 2 5 0 0.0 5 2 7 0 0.0 | QH FF FR INT PD 0 0 0 2 2 0 0 0 0 0 | vs. SF - 9/9 at GB - 9/16 vs BUF - 9/23 at LAR - 9/27 at PHI - 10/7 vs ARI - 10/14 | U A T | TFL SK SUSPENI SUSPENI SUSPENI O 0.0 0 0.0 | QH FF F DED DED DED DED 0 0 | 0 0 0 |
| vs. SF - 9/9* at GB - 9/16* vs BUF - 9/23* at LAR - 9/27* at PHI - 10/7* vs ARI - 10/14* at NYJ - 10/21* vs NO - 10/28 vs DET - 11/4 at CHI - 11/18 | U A T TFL SK C 2 1 3 0 0.0 8 0 8 0 0.0 2 0 2 0 0.0 1 0 1 0 0.0 4 0 4 0 0.0 5 0 5 0 0.0 | 0 0 0 1 1 0 0 0 0 2 0 0 0 0 2 0 0 0 0 0 0 0 0 0 1 0 0 0 0 0 | vs. SF - 9/9* at GB - 9/16* vs BUF - 9/23* at LAR - 9/27* at PIH - 10/7* vs ARI - 10/14 at NYJ - 10/21 vs NO - 10/28 vs DET - 11/14 at CHI - 11/18 | U A T TFL SK 2 1 3 0 0.0 7 1 8 0 0.0 4 1 5 0 0.0 3 2 5 0 0.0 5 2 7 0 0.0 | QH FF FR INT PD 0 0 0 2 2 0 0 0 0 0 | vs. SF - 9/9 at GB - 9/16 vs BUF - 9/23 at LAR - 9/27 at PHI - 10/7 vs ARI - 10/14 at NYJ - 10/21 vs NO - 10/28 vs DET - 11/14 at CHI - 11/18 | U A T | TFL SK SUSPENI SUSPENI SUSPENI O 0.0 0 0.0 | QH FF F DED DED DED DED 0 0 | 0 0 0 |
| vs. SF - 9/9* at GB - 9/16* vs BUF - 9/23* at LAR - 9/27* at PHI - 10/7* vs ARI - 10/14* at NYJ - 10/21* vs NO - 10/28 vs DET - 11/4 at CHI - 11/18 vs GB - 11/25 | U A T TFL SK C 2 1 3 0 0.0 8 0 8 0 0.0 2 0 2 0 0.0 1 0 1 0 0.0 4 0 4 0 0.0 5 0 5 0 0.0 | 0 0 0 1 1 0 0 0 0 2 0 0 0 0 2 0 0 0 0 0 0 0 0 0 1 0 0 0 0 0 | vs. SF - 9/9* at GB - 9/16* vs BUF - 9/23* at LAR - 9/27* at PHI - 10/7* vs ARI - 10/14 at NYJ - 10/21 vs NO - 10/28 vs DET - 11/4 at CHI - 11/18 vs GB - 11/25 | U A T TFL SK 2 1 3 0 0.0 7 1 8 0 0.0 4 1 5 0 0.0 3 2 5 0 0.0 5 2 7 0 0.0 | QH FF FR INT PD 0 0 0 2 2 0 0 0 0 0 | vs. SF - 9/9 at GB - 9/16 vs BUF - 9/23 at LAR - 9/27 at PHI - 10/7 vs ARI - 10/14 at NYJ - 10/21 vs NO - 10/28 vs DET - 11/4 at CHI - 11/18 vs GB - 11/25 | U A T | TFL SK SUSPENI SUSPENI SUSPENI O 0.0 0 0.0 | QH FF F DED DED DED DED 0 0 | 0 0 0 |
| vs. SF - 9/9* at GB - 9/16* vs BUF - 9/23* at LAR - 9/27* at PHI - 10/7* vs ARI - 10/14* at NYJ - 10/21* vs NO - 10/28 vs DET - 11/4 at CHI - 11/18 | U A T TFL SK C 2 1 3 0 0.0 8 0 8 0 0.0 2 0 2 0 0.0 1 0 1 0 0.0 4 0 4 0 0.0 5 0 5 0 0.0 | 0 0 0 1 1 0 0 0 0 2 0 0 0 0 2 0 0 0 0 0 0 0 0 0 1 0 0 0 0 0 | vs. SF - 9/9* at GB - 9/16* vs BUF - 9/23* at LAR - 9/27* at PIH - 10/7* vs ARI - 10/14 at NYJ - 10/21 vs NO - 10/28 vs DET - 11/14 at CHI - 11/18 | U A T TFL SK 2 1 3 0 0.0 7 1 8 0 0.0 4 1 5 0 0.0 3 2 5 0 0.0 5 2 7 0 0.0 | QH FF FR INT PD 0 0 0 2 2 0 0 0 0 0 | vs. SF - 9/9 at GB - 9/16 vs BUF - 9/23 at LAR - 9/27 at PHI - 10/7 vs ARI - 10/14 at NYJ - 10/21 vs NO - 10/28 vs DET - 11/14 at CHI - 11/18 | U A T | TFL SK SUSPENI SUSPENI SUSPENI O 0.0 0 0.0 | QH FF F DED DED DED DED 0 0 | 0 0 0 |
| vs. SF - 9/9* at GB - 9/16* vs BUF - 9/23* at LAR - 9/27* at PHI - 10/7* vs ARI - 10/14* at NYJ - 10/21* vs NO - 10/28 vs DET - 11/4 at CHI - 11/18 vs GB - 11/25 at NE - 12/2 | U A T TFL SK C 2 1 3 0 0.0 8 0 8 0 0.0 2 0 2 0 0.0 1 0 1 0 0.0 4 0 4 0 0.0 5 0 5 0 0.0 | 0 0 0 1 1 0 0 0 0 2 0 0 0 0 2 0 0 0 0 0 0 0 0 0 1 0 0 0 0 0 | vs. SF - 9/9" at GB - 9/16" vs BUF - 9/23" at LAR - 9/27" at PHI - 10/7" vs ARI - 10/14 at NYJ - 10/21 vs NO - 10/28 vs DET - 11/4 at CHI - 11/18 vs GB - 11/25 at NE - 12/2 | U A T TFL SK 2 1 3 0 0.0 7 1 8 0 0.0 4 1 5 0 0.0 3 2 5 0 0.0 5 2 7 0 0.0 | QH FF FR INT PD 0 0 0 2 2 0 0 0 0 0 | vs. SF - 9/9 at GB - 9/16 vs BUF - 9/23 at LAR - 9/27 at PHI - 10/7 vs. ARI - 10/14 at NYJ - 10/21 vs. NO - 10/28 vs. DET - 11/18 vs. GB - 11/25 at NE - 12/2 | U A T | TFL SK SUSPENI SUSPENI SUSPENI O 0.0 0 0.0 | QH FF F DED DED DED DED 0 0 | 0 0 0 |
| vs. SF - 9/9* at GB - 9/16* vs. BUF - 9/27* at PH - 10/7* vs. ARI - 10/14* at NYJ - 10/21* vs. NO - 10/28 vs. DET - 11/14 at CHI - 11/18 vs. GB - 11/25 at NE - 12/2 at SEA - 12/10 vs. MIA - 12/16 at DET - 12/23 at DET - 12/23 | U A T TFL SK C 2 1 3 0 0.0 8 0 8 0 0.0 2 0 2 0 0.0 1 0 1 0 0.0 4 0 4 0 0.0 5 0 5 0 0.0 | 0 0 0 1 1 0 0 0 0 2 0 0 0 0 2 0 0 0 0 0 0 0 0 0 1 0 0 0 0 0 | vs. SF - 9/9° at GB - 9/16° vs BUF - 9/23° at LAR - 9/27° at PHI - 10/7° vs ARI - 10/14 at NYJ - 10/21 vs NO - 10/28 vs DET - 11/4 at NE - 12/2 at NE - 12/2 at SEA - 12/10 vs MIA - 12/16 at DET - 12/23 | U A T TFL SK 2 1 3 0 0.0 7 1 8 0 0.0 4 1 5 0 0.0 3 2 5 0 0.0 5 2 7 0 0.0 | QH FF FR INT PD 0 0 0 2 2 0 0 0 0 0 | vs. SF - 9/9 at GB - 9/16 vs BUF - 9/23 at LAR - 9/27 at PHI - 10/7 vs. ARI - 10/14 at NYJ - 10/21 vs. NO - 10/28 vs. DET - 11/18 vs. GB - 11/25 at NE - 12/2 at SEA - 12/10 vs. MIA - 12/16 at DET - 12/23 | U A T | TFL SK SUSPENI SUSPENI SUSPENI O 0.0 0 0.0 | QH FF F DED DED DED DED 0 0 | 0 0 0 |
| vs. SF - 9/9* at GB - 9/16* vs BUF - 9/23* at LAR - 9/27* at PHI - 10/7* vs ARI - 10/14* at NYJ - 10/21* vs NO - 10/28 vs DET - 11/4 at CHI - 11/18 vs GB - 11/25 at NE - 12/2 at SEA - 12/10 vs MMA - 12/16 at DET - 12/23 vs CHI - 12/30 | U A T TFL SK C 2 1 3 0 0.0 8 0 8 0 0.0 1 0 1 0 0 0 1 0 1 0 0.0 4 0 4 0 0.0 5 0 5 0 0.0 3 0 3 0 0.0 | 0 0 0 1 1 0 0 0 0 2 0 0 0 0 2 0 0 0 0 0 2 0 0 0 0 | vs. SF - 9/9° at GB - 9/16° vs BUF - 9/23° at LAR - 9/27° at PHI - 10/7° vs ARI - 10/14 at NYJ - 10/21 vs NO - 10/28 vs DET - 11/4 at CHI - 11/18 vs GB - 11/25 at NE - 12/2 at SEA - 12/10 vs MIA - 12/16 at DET - 12/23 vs CHI - 12/30 | U A T TFL SK 2 1 3 0 0.0 7 1 8 0 0.0 4 1 5 0 0.0 5 2 7 0 0.0 INACTIV | QH FF FR INT PD 0 0 0 0 2 0 0 0 0 0 0 0 | vs. SF - 9/9 at GB - 9/16 vs BUF - 9/23 at LAR - 9/27 at PHI - 10/7 vs. ARI - 10/14 at NYJ - 10/21 vs. NO - 10/28 vs. DET - 11/4 at CHI - 11/18 vs. GB - 11/25 at NE - 12/2 at SEA - 12/10 vs. MIA - 12/16 at DET - 12/23 vs. CHI - 12/30 | U A T | TFL SK SUSPENIC SUSPENIC SUSPENIC SUSPENIC O 0.0 0.0 0.0 0.0 0.0 | QH FF F F F F F F F F F F F F F F F F F | 0 0 0 0 0 0 0 0 0 0 0 |
| vs. SF - 9/9° at GB - 9/16° vs BUF - 9/23° at GB - 9/16° vs BUF - 9/23° at LAR - 9/27° at PHI - 10/7° vs ARI - 10/14° vs NO - 10/28° vs DET - 11/4 at CHI - 11/18° vs GB - 11/25 at NE - 12/2 at SEA - 12/10° vs MIA - 12/16 at DET - 12/23° vs CHI - 12/30° | U A T TFL SK C 2 1 3 0 0.0 0 8 0 8 0 0.0 0 1 0 1 0 0.0 0 4 0 4 0 0.0 0 5 0 5 0 0.0 0 3 0 3 0 0.0 0 | 0 0 0 1 1 0 0 0 0 2 0 0 0 0 2 0 0 0 0 0 0 0 0 0 1 0 0 0 0 0 | vs. SF - 9/9° at GB - 9/16° vs BUF - 9/23° at LAR - 9/27° at PHI - 10/7° vs ARI - 10/14 at NYJ - 10/21 vs NO - 10/28 vs DET - 11/4 at NE - 12/2 at NE - 12/2 at SEA - 12/10 vs MIA - 12/16 at DET - 12/23 | U A T TFL SK 2 1 3 0 0.0 7 1 8 0 0.0 4 1 5 0 0.0 3 2 5 0 0.0 5 2 7 0 0.0 | QH FF FR INT PD 0 0 0 2 2 0 0 0 0 0 | vs. SF - 9/9 at GB - 9/16 vs BUF - 9/23 at LAR - 9/27 at PHI - 10/7 vs. ARI - 10/14 at NYJ - 10/21 vs. NO - 10/28 vs. DET - 11/18 vs. GB - 11/25 at NE - 12/2 at SEA - 12/10 vs. MIA - 12/16 at DET - 12/23 | U A T | TFL SK SUSPENI SUSPENI SUSPENI O 0.0 0 0.0 | QH FF F DED DED 0 0 0 0 0 0 0 0 0 0 0 0 | 0 0 0 |
| vs. SF - 9/9* at GB - 9/16* vs. BUF - 9/23* at LAR - 9/27* at PH- 10/7* vs. ARI - 10/14* at NYJ - 10/21* vs. NO - 10/28 vs. DET - 11/4 vs. GB - 11/25 at NE - 12/2 at SE - 12/2 at SE - 12/2 at SE - 12/10 vs. MIA - 12/16 at DET - 12/23 vs. CHI - 12/30 2018 TOTAL S | U A T TFL SK C 2 1 3 0 0.0 8 0 8 0 0.0 1 0 1 0 0.0 1 0 1 0 0.0 4 0 4 0 0.0 5 0 5 0 0.0 3 0 3 0 0.0 25 1 26 0 0.0 266 59 325 9 0.0 | 0 0 0 1 1 0 0 0 0 2 0 0 0 0 2 0 0 0 0 0 2 0 0 0 0 | vs. SF - 9/9* at GB - 9/16* vs BUF - 9/23* at LAR - 9/27* at PHI - 10/7* vs ARI - 10/14 at NYJ - 10/21 vs NO - 10/28 vs DET - 11/4 at CHI - 11/18 vs GB - 11/25 at NE - 12/2 vs MIA - 12/16 at DET - 12/23 vs CHI - 12/30 2018 TOTALS | U A T TFL SK 2 1 3 0 0.0 7 1 8 0 0.0 4 1 5 0 0.0 3 2 5 0 0.0 5 2 7 0 0.0 INACTIVITY 21 7 28 0 0.0 263 158 421 6 1.0 | QH FF FR INT PD 0 0 0 0 2 0 0 0 0 0 0 0 | vs. SF - 9/9 at GB - 9/16 vs BUF - 9/23 at LAR - 9/27 at PHI - 10/7 vs. ARI - 10/14 at NYJ - 10/21 vs. NO - 10/28 vs. DET - 11/4 at CHI - 11/18 vs. GB - 11/25 at NE - 12/2 at SEA - 12/10 vs. MIA - 12/16 at DET - 12/23 2018 TOTALS | U A T | TFL SK SUSPENI SUSPENI SUSPENI 0 0.0 0 0.0 0 0.0 0 0.0 0 0.0 | QH FF F F F F F F F F | 0 0 0 0 0 0 0 0 0 0 |
| vs. SF - 9/9* at GB - 9/16* vs. BUF - 9/23* at LAR - 9/23* at LAR - 9/23* at PIH - 10/7* vs. ARI - 10/14* at NYJ - 10/21* vs. NO - 10/28 vs. DET - 11/4 vs. NO - 10/28 vs. DET - 11/4 vs. NO - 10/28 vs. DET - 11/4 at CHI - 11/1/8 vs. GB - 11/25 at NE - 12/2 at NE - 12/2 at SE - 12/2 vs. MIA - 12/16 at DET - 12/23 vs. CHI - 12/30 2018 TOTAL S | U A T TFL SK C 2 1 3 0 0.0 0 8 0 8 0 0.0 0 1 0 1 0 0.0 0 4 0 4 0 0.0 0 5 0 5 0 0.0 0 3 0 3 0 0.0 0 25 1 26 0 0.0 0 25 1 26 0 0.0 0 266 59 325 9 0.0 0 | 0 0 0 1 1 0 0 0 0 2 0 0 0 0 2 0 0 0 0 0 2 0 0 0 0 | vs. SF - 9/9* at GB - 9/16* vs BUF - 9/23* at LAR - 9/27* at PHI - 10/7* vs ARI - 10/14 at NYJ - 10/21 vs NO - 10/28 vs DET - 11/4 at CHI - 11/18 vs GB - 11/25 at NE - 12/2 us MIA - 12/16 at DET - 12/23 vs CHI - 12/30 2018 TOTALS | U A T TFL SK 2 1 3 0 0.0 7 1 8 0 0.0 4 1 5 0 0.0 5 2 7 0 0.0 1NACTIV 21 7 28 0 0.0 263 158 421 6 1.0 | QH FF FR INT PD 0 0 0 0 2 0 0 0 0 0 0 0 | vs. SF - 9/9 at GB - 9/16 vs BUF - 9/23 at LAR - 9/27 at PHI - 10/7 vs. ARI - 10/14 at NYJ - 10/21 vs. NO - 10/28 vs. DET - 11/4 at CHI - 11/18 vs. GB - 11/25 at NE - 12/2 at SEA - 12/10 vs. MIA - 12/16 at DET - 12/23 2018 TOTALS | 0 0 0 0 0 1 0 1 0 1 1 0 1 1 0 1 1 50 · ERIC | TFL SK SUSPENI SUSPENI SUSPENI 0 0.0 0 0.0 0 0.0 0 0.0 WILSON · L | QH FF F F F F F F F F | 0 0 0 0 0 0 0 0 0 0 |
| vs. SF - 9/9* at GB - 9/16* vs. BUF - 9/12* at LAR - 9/27* at PHI - 10/7* vs. ARI - 10/14* at NYJ - 10/21* vs. NO - 10/28 vs. DET - 11/4 at CHI - 11/18 vs. GB - 11/25 at NE - 12/2 at NE - 12/2 vs. MIA - 12/16 at DET - 12/23 vs. CHI - 12/30 CAREER | U A T TFL SK C 2 1 3 0 0.0 8 0 8 0 0.0 1 0 1 0 0.0 1 0 1 0 0.0 4 0 4 0 0.0 5 0 5 0 0.0 3 0 3 0 0.0 25 1 26 0 0.0 266 59 325 9 0.0 41 ANTHONY HARRIS S U A T TFL SK C 0 0 0 0 0.0 | 0 0 0 1 1 0 0 0 0 2 0 0 0 0 2 0 0 0 0 0 0 0 0 0 0 | vs. SF - 9/9* at GB - 9/16* vs BUF - 9/23* at LAR - 9/27* at PHI - 10/7* vs ARI - 10/14 at NYJ - 10/21 vs NO - 10/28 vs DET - 11/4 at CHI - 11/18 vs GB - 11/25 at NE - 12/2 at SEA - 12/10 vs MIA - 12/16 at DET - 12/23 vs CHI - 12/30 2018 TOTALS CAREER | U A T TFL SK 2 1 3 0 0.0 7 1 8 0 0.0 4 1 5 0 0.0 5 2 7 0 0.0 1NACTIV 21 7 28 0 0.0 263 158 421 6 1.0 | QH FF FR INT PD 0 0 0 0 2 0 0 0 0 0 0 0 0 0 0 0 0 | vs. SF - 9/9 at GB - 9/16 vs BUF - 9/23 at LAR - 9/27 at PHI - 10/7 vs. ARI - 10/14 at NYJ - 10/21 vs. NO - 10/28 vs. DET - 11/4 at CHI - 11/18 vs. GB - 11/25 at NE - 12/2 at SEA - 12/10 vs. MIA - 12/16 at DET - 12/23 2018 TOTALS CAREER | 0 0 0 0 0 1 0 1 0 1 1 0 1 1 0 1 1 50 · ERIC | TFL SK SUSPENI SUSPENI SUSPENI 0 0.0 0 0.0 0 0.0 0 0.0 WILSON · L | QH FF F F F F F F F F | 0 |
| vs. SF - 9/9° at GB - 9/16° vs. BUF - 9/12° at PHI - 10/7° vs. ARI - 10/14° at NYJ - 10/21° vs. NO - 10/28 vs. DET - 11/4 at CHI - 11/1/8 vs. GB - 11/25 at NE - 12/2 at NE - 12/2 at NE - 12/2 vs. NO - 10/28 vs. DET - 12/23 vs. CHI - 12/23 CAREER OPPONENT vs. SF - 9/9 at GB - 9/16 | U A T TFL SK C 2 1 3 0 0.0 8 0 8 0 0.0 1 0 1 0 0.0 1 0 1 0 0.0 4 0 4 0 0.0 3 0 3 0 0.0 3 0 3 0 0.0 25 1 26 0 0.0 266 59 325 9 0.0 41 • ANTHONY HARRIS • S U A T TFL SK C 0 0 0 0 0 0.0 0 0 0 0 0 0.0 | 0 0 0 1 1 0 0 0 0 2 0 0 0 0 2 0 0 0 0 0 0 0 0 0 0 | vs. SF - 9/9* at GB - 9/16* vs BUF - 9/23* at LAR - 9/27* at PHI - 10/7* vs ARI - 10/14 at NYJ - 10/21 vs NO - 10/28 vs DET - 11/4 at CHI - 11/18 vs GB - 11/25 at NE - 12/2 at SEA - 12/10 vs MIA - 12/16 at DET - 12/23 2018 TOTALS CAREER OPPONENT vs. SF - 9/9* at GB - 9/16 | U A T TFL SK 2 1 3 0 0.0 7 1 8 0 0.0 4 1 5 0 0.0 5 2 7 0 0.0 INACTIV | QH FF FR INT PD 0 0 0 0 2 0 0 0 0 0 0 0 | vs. SF - 9/9 at GB - 9/16 vs BUF - 9/23 at LAR - 9/27 at PHI - 10/7 vs. ARI - 10/14 at NYJ - 10/21 vs. NO - 10/28 vs. DET - 11/4 at CHI - 11/18 vs. GB - 11/25 at NE - 12/20 at SEA - 12/10 vs. MIA - 12/16 at DET - 12/23 2018 TOTALS CAREER OPPONENT vs. SF - 9/9 at GB - 9/16 | 0 0 0 0 0 1 0 1 1 0 1 1 1 0 1 1 1 0 1 1 1 0 | TFL SK SUSPENI SUSPENI SUSPENI 0 0.0 0 0.0 0 0.0 0 0.0 WILSON · L TFL SK 0 0.0 0 0.0 | QH FF F F F F F F F F | 0 0 0 0 0 0 0 0 0 0 0 0 0 0 0 0 0 0 0 |
| vs. SF - 9/9° at GB - 9/16° vs BUF - 9/23° at LAR - 9/27° at PHI - 10/7° vs ARI - 10/14° at NYJ - 10/21° vs NO - 10/28 vs DET - 11/4 at CHI - 11/18° vs GB - 11/25 at NE - 12/2 at NE - 12/2 at SE - 12/20° vs MIA - 12/16° at DET - 12/23° vs CHI - 12/30° 2018 TOTALS CAREER | U A T TFL SK C 2 1 3 0 0.0 8 0 8 0 0.0 1 0 1 0 0.0 1 0 1 0 0.0 4 0 4 0 0.0 5 0 5 0 0.0 3 0 3 0 0.0 25 1 26 0 0.0 266 59 325 9 0.0 41 · ANTHONY HARRIS - S U A T TFL SK C 0 0 0 0 0.0 0 0 0 0.0 | 0 0 0 1 1 0 0 0 0 2 0 0 0 0 2 0 0 0 0 0 0 0 0 0 0 | vs. SF - 9/9° at GB - 9/16° vs BUF - 9/23° at LAR - 9/27° at PHI - 10/7° vs ARI - 10/14 at NYJ - 10/21 vs NO - 10/28 vs DET - 11/4 at CHI - 11/18 vs GB - 11/25 at NE - 12/2 at SEA - 12/10 vs MIA - 12/16 at DET - 12/23 vs CHI - 12/30 2018 TOTALS CAREER OPPONENT vs. SF - 9/9° at GB - 9/16 vs BUF - 9/23 | U A T TFL SK 2 1 3 0 0.0 1 | QH FF FR INT PD 0 0 0 2 2 0 0 0 0 2 0 0 | vs. SF - 9/9 at GB - 9/16 vs BUF - 9/23 at LAR - 9/27 at PHI - 10/7 vs. ARI - 10/14 at NYJ - 10/21 vs. NO - 10/28 vs. DET - 11/14 at CHI - 11/16 at DET - 12/22 at SEA - 12/10 vs. CAREER OPPONENT vs. SF - 9/9 at GB - 9/16 vs. BUF - 9/23 | 0 0 0 0 0 1 0 1 1 0 1 1 1 0 1 1 1 0 1 1 0 1 1 0 | TFL SK SUSPENI SUSPENI SUSPENI 0 0.0 0 0.0 0 0.0 0 0.0 TFL SK 0 0.0 0 0.0 0 0.0 | QH FF F DED DED 0 0 0 0 0 0 0 0 0 0 0 0 0 0 0 0 0 0 0 | 0 0 0 0 0 0 0 0 0 0 0 0 0 0 0 0 0 0 0 |
| vs. SF - 9/9° at GB - 9/16° vs BUF - 9/23° at PH - 10/7° vs ARI - 10/14° at PH - 10/7° vs ARI - 10/14° at PH - 11/18° vs GB - 11/25° at NE - 12/2° at SEA - 12/10° vs MIA - 12/16° at DET - 12/23° vs CH - 12/3° vs | U A T TFL SK C 2 1 3 0 0.0 8 0 8 0 0.0 1 0 1 0 0.0 1 0 1 0 0.0 4 0 4 0 0.0 5 0 5 0 0.0 3 0 3 0 0.0 25 1 26 0 0.0 266 59 325 9 0.0 266 59 325 9 0.0 27 1 TFL SK C 0 0 0 0 0.0 0 0 0 0.0 0 0 0 0 0.0 0 0 0 0 | 0 0 0 1 1 0 0 0 0 2 0 0 0 0 2 0 0 0 0 0 0 0 0 0 0 0 0 0 0 1 0 0 0 0 1 0 0 0 0 1 0 0 0 0 1 0 0 0 0 86 3H FF FR INT PD 0 0 0 0 0 0 0 0 0 0 0 | vs. SF - 9/9° at GB - 9/16° vs BUF - 9/23° at LAR - 9/27° at PHI - 10/7° vs ARI - 10/14 at NYJ - 10/21 vs NO - 10/28 vs DET - 11/4 at CHI - 11/18 vs GB - 11/25 at NE - 12/2 at SEA - 12/10 vs MIA - 12/16 at DET - 11/23 vs CHI - 12/30 2018 TOTALS CAREER OPPONENT vs. SF - 9/9° at GB - 9/16 vs BUF - 9/23 at LAR - 9/27 | V | QH FF FR INT PD 0 0 0 0 2 0 0 0 0 0 0 0 | vs. SF - 9/9 at GB - 9/16 vs BUF - 9/23 at LAR - 9/27 at PHI - 10/7 vs. ARI - 10/14 at NYJ - 10/21 vs. NO - 10/28 vs. DET - 11/18 vs. GB - 11/25 at NE - 12/2 at SEA - 12/10 vs. MIA - 12/16 at DET - 12/23 vs. CHI - 12/30 20/18 TOTALS CAREER OPPONENT vs. SF - 9/9 at GB - 9/16 vs. BUF - 9/23 at LAR - 9/27 | 0 0 0 0 0 0 1 0 1 0 1 1 0 1 1 0 1 1 0 1 1 0 1 1 0 1 0 1 0 | TFL SK SUSPENI SUSPENI SUSPENI O 0.0 O 0.0 O 0.0 WILSON · L FFL SK O 0.0 | OH FF F F F F F F F F | 0 0 0 0 0 0 0 0 0 0 0 0 0 0 0 0 0 0 0 |
| vs. SF - 9/9° at GB - 9/16° vs BUF - 9/23° at LAR - 9/27° at PHI - 10/7° vs ARI - 10/14° at NYJ - 10/21° vs NO - 10/28 vs DET - 11/4 at CHI - 11/18 vs GB - 11/25 at NE - 12/2 at NE - 12/2 at DET - 12/23 vs CHI - 12/30 2018 TOTALS CAREER OPPONENT vs. SF - 9/9 at GB - 9/16 vs BUF - 9/23 at LAR - 9/27 at LAR - | 25 1 26 0 0.0 266 59 325 9 0.0 27 ANTHONY HARRIS S U A T TFL SK C 2 1 3 0 0.0 2 0 2 0 0.0 3 0 3 0 0.0 3 0 3 0 0.0 3 0 0 0 0 0.0 4 1 ANTHONY HARRIS S U A T TFL SK C 0 0 0 0 0 0.0 0 0 0 0 0.0 1 INACTIVE 0 0 0 0 0 0.0 | 0 0 0 1 1 0 0 0 0 2 0 0 0 0 2 0 0 0 0 0 0 0 0 0 0 | vs. SF - 9/9° at GB - 9/16° vs BUF - 9/23° at LAR - 9/27° at PHI - 10/7° vs ARI - 10/14 at NYJ - 10/21 vs NO - 10/28 vs DET - 11/4 at CHI - 11/18 vs GB - 11/25 at NE - 12/2 at SEA - 12/10 vs MIA - 12/16 at DET - 12/23 vs CHI - 12/30 2018 TOTALS CAREER OPPONENT vs. SF - 9/9° at GB - 9/16 vs BUF - 9/23 | U A T TFL SK 2 1 3 0 0.0 1 | QH FF FR INT PD 0 0 0 2 2 0 0 0 0 2 0 0 | vs. SF - 9/9 at GB - 9/16 vs BUF - 9/23 at LAR - 9/27 at PHI - 10/7 vs. ARI - 10/14 at NYJ - 10/21 vs. NO - 10/28 vs. DET - 11/14 at CHI - 11/16 at DET - 12/22 at SEA - 12/10 vs. CAREER OPPONENT vs. SF - 9/9 at GB - 9/16 vs. BUF - 9/23 | 0 0 0 0 0 1 0 1 1 0 1 1 1 0 1 1 1 0 1 1 0 1 1 0 | TFL SK SUSPENI SUSPENI SUSPENI 0 0.0 0 0.0 0 0.0 0 0.0 TFL SK 0 0.0 0 0.0 0 0.0 | QH FF F F F F F F F F | 0 0 0 0 0 0 0 0 0 0 0 0 0 0 0 0 0 0 0 |
| vs. SF - 9/9° at GB - 9/16° vs BUF - 9/23° at LAR - 9/23° at LAR - 9/23° at PIH - 10/7° vs ARI - 10/14° at NVJ - 10/218 vs DET - 11/4 at NVJ - 10/28 vs DET - 11/4 s NO - 10/28 vs DET - 11/4 at CHI - 11/18 vs GB - 11/25 at NE - 12/2 at NE - 12/2 at NE - 12/2 vs MIA - 12/16 at DET - 12/2 vs CHI - 12/30 20/18 TOTALS CAREER OPPONENT vs. SF - 9/9 at GB - 9/23 at LAR - 9/27 at LAR - 9/27 at LAR - 9/27 vs ARI - 10/14 | 25 1 26 0 0.0 3 0 3 0 0.0 4 0 4 0 0.0 3 0 3 0 0.0 4 0 4 0 0.0 3 0 3 0 0.0 2 1 0 1 0 0.0 4 0 4 0 0.0 5 0 5 0 0.0 6 59 325 9 0.0 6 41 ANTHONY HARRIS - S 0 A T TFL SK C 0 0 0 0 0.0 0 0 0 0.0 0 0 0 0 0.0 0 0 0 0 | 0 0 0 1 1 0 0 0 0 2 0 0 0 0 2 0 0 0 0 0 2 0 0 0 0 | vs. SF - 9/9° at GB - 9/16° vs BUF - 9/23° at LAR - 9/27° at PHI - 10/7° vs ARI - 10/14 at NYJ - 10/21 vs NO - 10/28 vs DET - 11/4 at CHI - 11/18 vs GB - 11/25 at NE - 12/2 at SEA - 12/10 vs MIA - 12/16 at DET - 12/30 vs CHI - 12/30 vs CHI - 12/30 cAREER OPPONENT vs. SF - 9/9° at GB - 9/16 vs BUF - 9/23 at LAR - 9/27 at PHI - 10/7 vs ARI - 10/14 at NYJ - 10/21° | U A T TFL SK 2 1 3 0 0.0 1 | QH FF FR INT PD 0 0 0 0 0 0 0 0 0 0 0 0 0 0 0 0 0 0 | vs. SF - 9/9 at GB - 9/16 vs BUF - 9/23 at LAR - 9/27 at PHI - 10/7 vs. ARI - 10/14 at NYJ - 10/21 vs. NO - 10/28 vs. DET - 11/16 at CHI - 11/16 at CHI - 11/15 at NE - 12/2 at SEA - 12/10 vs. MIA - 12/16 at DET - 12/23 vs. CHI - 12/30 vs. CHI - 12/30 cAREER OPPONENT vs. SF - 9/9 at GB - 9/16 vs. SF - 9/9 at LAR - 9/27 at PHI - 10/7 vs. ARI - 10/14 at NYJ - 10/21 | 0 0 0 0 0 1 0 1 1 1 1 1 1 1 1 1 1 1 1 1 1 1 1 1 1 1 1 | TFL SK SUSPENI SUSPENI 0 0.0 0 0.0 0 0.0 0 0.0 THE SK SUSPENI 0 0.0 0 0.0 0 0.0 0 0.0 0 0.0 0 0.0 0 0.0 0 0.0 0 0.0 0 0.0 0 0.0 0 0.0 | OH FF F F F F F F F F | 0 0 0 0 0 0 0 0 0 0 0 0 0 0 0 0 0 0 0 |
| vs. SF - 9/9° at GB - 9/16° vs. BUF - 9/23° at LAR - 9/27° at PHI - 10/7° vs. ARI - 10/14° at NYJ - 10/21° vs. NO - 10/28 vs. DET - 11/4 at NYJ - 10/21° vs. NO - 10/28 vs. DET - 11/4 at CHI - 11/18 vs. GB - 11/25 at CHI - 11/18 at DET - 12/2 at SEA - 12/10 vs. MIA - 12/16 at DET - 12/23 2018 TOTALS CAREER OPPONENT vs. SF - 9/9 at GB - 9/16 vs. BUF - 9/23 at LAR - 9/27 at PHI - 10/7 at PHI - 10/7 vs. ARI - 10/14 at NYJ - 10/14 vs. NO - 10/28 | 25 1 26 0 0.0 3 0 3 0 0.0 4 0 4 0 0.0 3 0 3 0 0.0 4 0 4 0 0.0 3 0 3 0 0.0 2 1 0 1 0 0.0 4 0 4 0 0.0 5 0 5 0 0.0 6 59 325 9 0.0 6 41 ANTHONY HARRIS - S 0 A T TFL SK C 0 0 0 0 0.0 0 0 0 0.0 0 0 0 0 0.0 0 0 0 0 | 0 0 0 1 1 0 0 0 0 2 0 0 0 0 2 0 0 0 0 0 0 0 0 0 1 0 0 0 0 1 0 0 0 0 1 0 0 0 0 | vs. SF - 9/9* at GB - 9/16* vs BUF - 9/23* at LAR - 9/27* at PHI - 10/7* vs ARI - 10/14 at NYJ - 10/21 vs NO - 10/28 vs DET - 11/4 at CHI - 11/18 vs GB - 11/25 at NE - 12/2 at SEA - 12/10 vs MIA - 12/16 at DET - 12/2 2018 TOTALS CAREER OPPONENT vs. SF - 9/9* at GB - 9/16 vs BUF - 9/23 at LAR - 9/27 at PHI - 10/7 vs ARI - 10/14 at NYJ - 10/21* vs NO - 10/28 | V | QH FF FR INT PD 0 0 0 2 2 0 0 0 0 2 0 0 | vs. SF - 9/9 at GB - 9/16 vs BUF - 9/23 at LAR - 9/27 at PHI - 10/7 vs. ARI - 10/14 at NYJ - 10/21 vs. NO - 10/28 vs. DET - 11/4 at CHI - 11/18 vs. GB - 11/25 at NE - 12/2 at SEA - 12/10 vs. MIA - 12/16 at DET - 12/20 2018 TOTALS CAREER OPPONENT vs. SF - 9/9 at GB - 9/16 vs. BUF - 9/27 at LAR - 9/27 at PHI - 10/7 vs. ARI - 10/14 at NYJ - 10/21 vs. NO - 10/28 | 0 0 0 0 0 1 0 1 1 0 1 1 1 0 1 1 1 0 1 1 1 0 1 1 0 1 0 | TFL SK SUSPENI SUSPENI SUSPENI 0 0.0 0 0.0 0 0.0 0 0.0 WILSON L TFL SK 0 0.0 0 0.0 0 0.0 0 0.0 0 0.0 0 0.0 0 0.0 0 0.0 0 0.0 | OH FF F F F F F F F F | 0 0 0 0 0 0 0 0 0 0 0 0 0 0 0 0 0 0 0 |
| vs. SF - 9/9° at GB - 9/16° vs. BUF - 9/23° at LAR - 9/27° at PHI - 10/7° vs. ARI - 10/14° at NYJ - 10/21° vs. NO - 10/28 vs. DET - 11/4 at CHI - 11/18° vs. GB - 11/25° at NE - 12/2 at NE - 12/2 vs. CHI - 12/23° vs. CHI - 12/30° CHI - 12/3 | 25 1 26 0 0.0 3 0 3 0 0.0 4 0 4 0 0.0 3 0 3 0 0.0 4 0 4 0 0.0 3 0 3 0 0.0 2 1 0 1 0 0.0 4 0 4 0 0.0 5 0 5 0 0.0 6 59 325 9 0.0 6 41 ANTHONY HARRIS - S 0 A T TFL SK C 0 0 0 0 0.0 0 0 0 0.0 0 0 0 0 0.0 0 0 0 0 | 0 0 0 1 1 0 0 0 0 2 0 0 0 0 2 0 0 0 0 0 0 0 0 0 1 0 0 0 0 1 0 0 0 0 1 0 0 0 0 | vs. SF - 9/9° at GB - 9/16' vs BUF - 9/23* at LAR - 9/27* at PHI - 10/7' vs ARI - 10/14 at NYJ - 10/21 vs NO - 10/28 vs DET - 11/4 at CHI - 11/18 vs GB - 11/25 at NE - 12/2 at SEA - 12/10 vs MIA - 12/16 at DET - 12/23 vs CHI - 12/30 2018 TOTALS CAREER OPPONENT vs. SF - 9/9° at GB - 9/16 vs BUF - 9/23 at LAR - 9/27 at PHI - 10/7 vs ARI - 10/14 at NYJ - 10/21* vs NO - 10/28 vs DET - 11/4 | V | QH FF FR INT PD 0 0 0 2 2 0 0 0 0 2 0 0 | vs. SF - 9/9 at GB - 9/16 vs BUF - 9/23 at LAR - 9/27 at PHI - 10/7 vs. ARI - 10/14 at NYJ - 10/21 vs. NO - 10/28 vs. DET - 11/4 at CHI - 11/18 vs. GB - 11/25 at NE - 12/2 at SEA - 12/10 vs. MIA - 12/16 at DET - 12/23 vs. CHI - 12/30 2018 TOTALS CAREER OPPONENT vs. SF - 9/9 at GB - 9/27 at PHI - 10/7 vs. ARI - 10/14 at NYJ - 10/21 vs. NO - 10/28 vs. DET - 11/4 | 0 0 0 0 0 1 0 1 1 0 1 1 1 0 1 1 1 0 1 1 1 0 1 1 0 1 0 | TFL SK SUSPENI SUSPENI SUSPENI 0 0.0 0 0.0 0 0.0 0 0.0 WILSON L TFL SK 0 0.0 0 0.0 0 0.0 0 0.0 0 0.0 0 0.0 0 0.0 0 0.0 0 0.0 | OH FF F F F F F F F F | 0 0 0 0 0 0 0 0 0 0 0 0 0 0 0 0 0 0 0 |
| vs. SF - 9/9° at GB - 9/16° vs. BUF - 9/23° at LAR - 9/27° at PHI - 10/7° vs. ARI - 10/14° at NVJ - 10/21° vs. NO - 10/28 vs. DET - 11/4 at CHI - 11/18 vs. GB - 11/25 at NE - 12/2 ovs. CHI - 12/30 vs. CHI - 12/30 vs. CHI - 12/30 vs. CHI - 12/30 at GB - 9/23 at LAR - 9/27 at PHI - 10/7 vs. SF - 9/9 at DET - 10/14 at NYJ - 10/21 vs. NO - 10/28 vs. ARI - 10/14 at NYJ - 10/21 vs. NO - 10/28 vs. DET - 11/14 at CHI - 11/18 | 25 1 26 0 0.0 3 0 3 0 0.0 4 0 4 0 0.0 3 0 3 0 0.0 4 0 4 0 0.0 3 0 3 0 0.0 2 1 0 1 0 0.0 4 0 4 0 0.0 5 0 5 0 0.0 6 59 325 9 0.0 6 41 ANTHONY HARRIS - S 0 A T TFL SK C 0 0 0 0 0.0 0 0 0 0.0 0 0 0 0 0.0 0 0 0 0 | 0 0 0 1 1 0 0 0 0 2 0 0 0 0 2 0 0 0 0 0 0 0 0 0 0 0 0 0 0 1 0 0 0 0 1 0 0 0 0 1 0 0 0 0 1 0 2 0 10 86 3 3 3 3 4 5 6 6 6 6 6 6 7 8 8 8 8 8 9 9 9 9 9 9 9 9 9 9 9 9 9 | vs. SF - 9/9° at GB - 9/16' vs BUF - 9/23* at LAR - 9/27" at PHI - 10/7' vs ARI - 10/14 at NYJ - 10/21 vs NO - 10/28 vs DET - 11/4 at CHI - 11/18 vs GB - 11/25 at NE - 12/2 at SEA - 12/10 vs MIA - 12/16 at DET - 12/23 vs CHI - 12/30 2018 TOTALS CAREER OPPONENT vs. SF - 9/9° at GB - 9/16 vs BUF - 9/23 at LAR - 9/27 at PHI - 10/7 vs ARI - 10/14 at NYJ - 10/21* vs NO - 10/28 vs DET - 11/18 | V | QH FF FR INT PD 0 0 0 0 2 0 0 0 0 0 | vs. SF - 9/9 at GB - 9/16 vs BUF - 9/23 at LAR - 9/27 at PHI - 10/7 vs. ARI - 10/14 at NYJ - 10/21 vs. NO - 10/28 vs. DET - 11/14 at CHI - 11/18 vs. GB - 11/25 at NE - 12/2 at SEA - 12/10 vs. MIA - 12/16 at DET - 12/23 vs. CHI - 12/30 2018 TOTALS CAREER OPPONENT vs. SF - 9/9 at GB - 9/16 vs. BUF - 9/23 at LAR - 9/27 at PHI - 10/7 vs. ARI - 10/14 at NYJ - 10/21 vs. NO - 10/28 vs. DET - 11/18 | 0 0 0 0 0 1 0 1 1 0 1 1 1 0 1 1 1 0 1 1 1 0 1 1 0 1 0 | TFL SK SUSPENI SUSPENI SUSPENI 0 0.0 0 0.0 0 0.0 0 0.0 WILSON L TFL SK 0 0.0 0 0.0 0 0.0 0 0.0 0 0.0 0 0.0 0 0.0 0 0.0 0 0.0 | OH FF F F F F F F F F | 0 0 0 0 0 0 0 0 0 0 0 0 0 0 0 0 0 0 0 |
| vs. SF - 9/9° at GB - 9/16° vs BUF - 9/23° at LAR - 9/27° at PHI - 10/7° vs ARI - 10/14° at NYJ - 10/21° vs NO - 10/28 vs GB - 11/25 at NE - 12/2 at SEA - 12/10 vs MIA - 12/16 at DET - 12/2 at SEA - 12/10 vs MIA - 12/16 at DET - 12/2 vs CHI - 12/23 2018 TOTALS CAREER OPPONENT vs. SF - 9/9 at GB - 9/23 at LAR - 9/27 at PHI - 10/7 vs ARI - 10/14 at NF - 12/10 vs MIA - 10/16 vs BUF - 9/23 at LAR - 9/27 at PHI - 10/7 vs. ARI - 10/14 at NYJ - 10/21 vs. NO - 10/28 vs. DET - 11/4 at CHI - 11/18 vs. GB - 11/15 | 25 1 26 0 0.0 3 0 3 0 0.0 4 0 4 0 0.0 3 0 3 0 0.0 4 0 4 0 0.0 3 0 3 0 0.0 2 1 0 1 0 0.0 4 0 4 0 0.0 5 0 5 0 0.0 6 59 325 9 0.0 6 41 ANTHONY HARRIS - S 0 A T TFL SK C 0 0 0 0 0.0 0 0 0 0.0 0 0 0 0 0.0 0 0 0 0 | 0 0 0 1 1 0 0 0 0 2 0 0 0 0 2 0 0 0 0 0 0 0 0 0 0 0 0 0 0 1 0 0 0 0 1 0 0 0 0 1 0 0 0 0 1 0 2 0 10 86 3 3 3 3 4 5 6 6 6 6 6 6 7 8 8 8 8 8 9 9 9 9 9 9 9 9 9 9 9 9 9 | vs. SF - 9/9° at GB - 9/16' vs BUF - 9/23* at LAR - 9/27* at PHI - 10/7' vs ARI - 10/14 at NYJ - 10/21 vs NO - 10/28 vs DET - 11/4 at CHI - 11/18 vs GB - 11/25 at NE - 12/2 at SEA - 12/10 vs MIA - 12/16 at DET - 12/23 vs CHI - 12/30 2018 TOTALS CAREER OPPONENT vs. SF - 9/9° at GB - 9/16 vs BUF - 9/23 at LAR - 9/27 at PHI - 10/7 vs ARI - 10/14 at NYJ - 10/21* vs NO - 10/28 vs DET - 11/4 | V | QH FF FR INT PD 0 0 0 0 2 0 0 0 0 0 | vs. SF - 9/9 at GB - 9/16 vs BUF - 9/23 at LAR - 9/27 at PHI - 10/7 vs. ARI - 10/14 at NYJ - 10/21 vs. NO - 10/28 vs. DET - 11/4 at CHI - 11/18 vs. GB - 11/25 at NE - 12/2 at SEA - 12/10 vs. MIA - 12/16 at DET - 12/23 vs. CHI - 12/30 2018 TOTALS CAREER OPPONENT vs. SF - 9/9 at GB - 9/27 at PHI - 10/7 vs. ARI - 10/14 at NYJ - 10/21 vs. NO - 10/28 vs. DET - 11/4 | 0 0 0 0 0 1 0 1 1 0 1 1 1 0 1 1 1 0 1 1 1 0 1 1 0 1 0 | TFL SK SUSPENI SUSPENI SUSPENI 0 0.0 0 0.0 0 0.0 0 0.0 WILSON L TFL SK 0 0.0 0 0.0 0 0.0 0 0.0 0 0.0 0 0.0 0 0.0 0 0.0 0 0.0 | OH FF F F F F F F F F | 0 0 0 0 0 0 0 0 0 0 0 0 0 0 0 0 0 0 0 |
| vs. SF - 9/9° at GB - 9/16° vs BUF - 9/23° at GB - 9/16° vs BUF - 9/23° at PIH - 10/7° vs ARI - 10/14° at NYJ - 10/21° vs NO - 10/28 vs DET - 11/4 at CHI - 11/78 vs GB - 11/25 at NE - 12/2 at SE - 12/20 vs MIA - 12/16° at DET - 12/20 vs MIA - 12/16° at DET - 12/20° vs MIA - 12/16° vs SUF - 9/9° at GB - 9/20° at PIH - 10/7° vs ARI - 10/14° at NYJ - 10/21° vs NO - 10/28° vs DET - 11/14° at CHI - 11/18° vs GB - 11/25° at NE - 11/22° at SEA - 12/20° at SEA - 12/10° at SEA - 12/20° at SEA - 12/ | 25 1 26 0 0.0 3 0 3 0 0.0 4 0 4 0 0.0 3 0 3 0 0.0 4 0 4 0 0.0 3 0 3 0 0.0 2 1 0 1 0 0.0 4 0 4 0 0.0 5 0 5 0 0.0 6 59 325 9 0.0 6 41 ANTHONY HARRIS - S 0 A T TFL SK C 0 0 0 0 0.0 0 0 0 0.0 0 0 0 0 0.0 0 0 0 0 | 0 0 0 1 1 0 0 0 0 2 0 0 0 0 2 0 0 0 0 0 0 0 0 0 0 0 0 0 0 1 0 0 0 0 1 0 0 0 0 1 0 0 0 0 1 0 2 0 10 86 3 3 3 3 4 5 6 6 6 6 6 6 7 8 8 8 8 8 9 9 9 9 9 9 9 9 9 9 9 9 9 | vs. SF - 9/9° at GB - 9/16° vs BUF - 9/23° at LAR - 9/27° at PHI - 10/7° vs ARI - 10/14 at NYJ - 10/21 vs NO - 10/28 vs DET - 11/4 vs GB - 11/25 at NE - 12/2 at SEA - 12/10 vs MIA - 12/16 at DET - 12/23 vs CHI - 12/30 2018 TOTALS CAREER OPPONENT vs. SF - 9/9° at GB - 9/16 vs BUF - 9/23 at LAR - 9/27 at PHI - 10/7 vs ARI - 10/14 at NYJ - 10/21° vs NO - 10/28 vs DET - 11/4 at CHI - 11/18 vs GB - 11/28 at NE - 12/2 at SEA - 12/10 | V | QH FF FR INT PD 0 0 0 0 2 0 0 0 0 0 | vs. SF - 9/9 at GB - 9/16 vs BUF - 9/23 at LAR - 9/27 at PHI - 10/7 vs. ARI - 10/14 at NYJ - 10/21 vs. NO - 10/28 vs. DET - 11/4 at CHI - 11/18 vs. GB - 11/25 at NE - 12/2 at SEA - 12/10 vs. MIA - 12/16 at DET - 12/23 vs. CHI - 12/30 2018 TOTALS CAREER OPPONENT vs. SF - 9/9 at GB - 9/16 vs. BUF - 9/23 at LAR - 9/27 at PHI - 10/7 vs. ARI - 10/14 at NYJ - 10/21 vs. NO - 10/28 vs. DET - 11/18 vs. GB - 11/15 at CHI - 11/18 vs. GB - 11/15 at NE - 12/2 at SEA - 12/10 | 0 0 0 0 0 1 0 1 1 0 1 1 1 0 1 1 1 0 1 1 1 0 1 1 0 1 0 | TFL SK SUSPENI SUSPENI SUSPENI 0 0.0 0 0.0 0 0.0 0 0.0 WILSON L TFL SK 0 0.0 0 0.0 0 0.0 0 0.0 0 0.0 0 0.0 0 0.0 0 0.0 0 0.0 | OH FF F F F F F F F F | 0 0 0 0 0 0 0 0 0 0 0 0 0 0 0 0 0 0 0 |
| vs. SF - 9/9° at GB - 9/16° vs. BUF - 9/23° at LAR - 9/27° at PHI - 10/7° vs. ARI - 10/14° at NYJ - 10/21° vs. NO - 10/28 vs. GB - 11/25 at NE - 12/2 at SEA - 12/10 vs. MI - 12/16 at DET - 11/4 at CHI - 11/18 vs. GB - 11/25 at NE - 12/2 at SEA - 12/10 vs. MIA - 12/16 vs. SF - 9/9 at GB - 9/16 vs. SF - 9/9 at GB - 9/16 vs. BUF - 9/23 at LAR - 9/27 at PHI - 10/7 vs. ARI - 10/14 vs. NO - 10/28 vs. DET - 11/4 at CHI - 11/18 vs. GB - 11/25 at NE - 12/2 at NE - 12/2 at NE - 11/25 at NE - 12/2 at SEA - 12/10 vs. MIA - 12/16 | 25 1 26 0 0.0 3 0 3 0 0.0 4 0 4 0 0.0 3 0 3 0 0.0 4 0 4 0 0.0 3 0 3 0 0.0 2 1 0 1 0 0.0 4 0 4 0 0.0 5 0 5 0 0.0 6 59 325 9 0.0 6 41 ANTHONY HARRIS - S 0 A T TFL SK C 0 0 0 0 0.0 0 0 0 0.0 0 0 0 0 0.0 0 0 0 0 | 0 0 0 1 1 0 0 0 0 2 0 0 0 0 2 0 0 0 0 0 0 0 0 0 0 0 0 0 0 1 0 0 0 0 1 0 0 0 0 1 0 0 0 0 1 0 2 0 10 86 3 3 3 3 4 5 6 6 6 6 6 6 7 8 8 8 8 8 9 9 9 9 9 9 9 9 9 9 9 9 9 | vs. SF - 9/9° at GB - 9/16° vs BUF - 9/23° at LAR - 9/27° at PHI - 10/7° vs ARI - 10/14 at NYJ - 10/21 vs NO - 10/28 vs DET - 11/4 at CHI - 11/18 vs GB - 11/25 at NE - 12/2 at SEA - 12/10 vs MIA - 12/16 CAREER OPPONENT vs. SF - 9/9° at GB - 9/16 vs BUF - 9/23 at LAR - 9/27 at PHI - 10/7 vs ARI - 10/14 at NYJ - 10/21° vs NO - 10/28 vs DET - 11/4 at NYJ - 10/21° vs NO - 10/28 vs DET - 11/4 at NYJ - 10/21° vs NO - 10/28 vs DET - 11/18 vs GB - 11/25 at NE - 12/2 at SEA - 12/10 vs MIA - 12/16 | V | QH FF FR INT PD 0 0 0 0 2 0 0 0 0 0 | vs. SF - 9/9 at GB - 9/16 vs BUF - 9/23 at LAR - 9/27 at PHI - 10/7 vs. ARI - 10/14 at NYJ - 10/21 vs. NO - 10/28 vs. DET - 11/18 vs. GB - 11/25 at NE - 12/2 at SEA - 12/10 vs. MIA - 12/16 at DET - 12/20 2018 TOTALS CAREER OPPONENT vs. SF - 9/9 at GB - 9/16 vs. BUF - 9/23 at LAR - 9/27 at PHI - 10/7 vs. ARI - 10/14 at NYJ - 10/21 vs. NO - 10/28 vs. DET - 11/14 at CHI - 11/18 vs. GB - 11/25 at NE - 12/2 at SEA - 12/10 vs. MIA - 12/16 at DET - 12/22 at SEA - 12/16 vs. MIA - 12/16 | 0 0 0 0 0 1 0 1 1 0 1 1 1 0 1 1 1 0 1 1 1 0 1 1 0 1 0 | TFL SK SUSPENI SUSPENI SUSPENI 0 0.0 0 0.0 0 0.0 0 0.0 WILSON L TFL SK 0 0.0 0 0.0 0 0.0 0 0.0 0 0.0 0 0.0 0 0.0 0 0.0 0 0.0 | OH FF F F F F F F F F | 0 0 0 0 0 0 0 0 0 0 0 0 0 0 0 0 0 0 0 |
| vs. SF - 9/9° at GB - 9/16° vs. BUF - 9/23° at LAR - 9/27° at PHI - 10/7° vs. ARI - 10/14° at NYJ - 10/21° vs. NO - 10/28 vs. DET - 11/4 at CHI - 11/16° vs. GB - 11/25° at NE - 12/20° at SEA - 12/10° vs. MIA - 12/16° at DET - 12/23° at NE - 12/20° at SEA - 12/10° vs. MIA - 12/16° at DET - 12/23° at NE - 12/20° at GB - 9/16° vs. BUF - 9/23° at LAR - 9/27° at LAR - 9/27° at CHI - 11/17° vs. ARI - 10/17° vs. ARI - 10/14° at NYJ - 10/21° vs. NO - 10/28° vs. GB - 11/25° at NE - 12/2° at SEA - 12/10° vs. MIA - 12/16° at DET - 12/23° at DE | 25 1 26 0 0.0 3 0 3 0 0.0 4 0 4 0 0.0 3 0 3 0 0.0 4 0 4 0 0.0 3 0 3 0 0.0 2 1 0 1 0 0.0 4 0 4 0 0.0 5 0 5 0 0.0 6 59 325 9 0.0 6 41 ANTHONY HARRIS - S 0 A T TFL SK C 0 0 0 0 0.0 0 0 0 0.0 0 0 0 0 0.0 0 0 0 0 | 0 0 0 1 1 0 0 0 0 2 0 0 0 0 2 0 0 0 0 0 0 0 0 0 0 0 0 0 0 1 0 0 0 0 1 0 0 0 0 1 0 0 0 0 1 0 2 0 10 86 3 3 3 3 4 5 6 6 6 6 6 6 7 8 8 8 8 8 9 9 9 9 9 9 9 9 9 9 9 9 9 | vs. SF - 9/9° at GB - 9/16' vs BUF - 9/23° at LAR - 9/27" at PHI - 10/7' vs ARI - 10/14 at NYJ - 10/21 vs NO - 10/28 vs DET - 11/4 at CHI - 11/18 vs GB - 11/25 at NE - 12/2 at SEA - 12/10 vs MIA - 12/16 at DET - 12/23 2018 TOTALS CAREER OPPONENT vs. SF - 9/9° at GB - 9/16 vs BUF - 9/23 at LAR - 9/27 at PHI - 10/7 vs ARI - 10/14 at NYJ - 10/21* vs NO - 10/28 vs DET - 11/4 at CHI - 11/18 vs NO - 10/28 vs DET - 11/4 at CHI - 11/18 vs GB - 11/25 at NE - 12/20 at SEA - 12/10 vs MIA - 12/16 at DET - 12/23 | V | QH FF FR INT PD 0 0 0 0 2 0 0 0 0 0 | vs. SF - 9/9 at GB - 9/16 vs BUF - 9/23 at LAR - 9/27 at PHI - 10/7 vs. ARI - 10/14 at NYJ - 10/21 vs. NO - 10/28 vs. DET - 11/4 at CHI - 11/18 vs. GB - 11/25 at NEE - 12/20 at SEA - 12/10 vs. MIA - 12/16 at DET - 12/23 2018 TOTALS CAREER OPPONENT vs. SF - 9/9 at GB - 9/16 vs. BUF - 9/23 at LAR - 9/27 at PHI - 10/7 vs. ARI - 10/14 at NYJ - 10/21 vs. NO - 10/28 vs. DET - 11/4 at CHI - 11/18 vs. GB - 11/25 at NEE - 12/2 at SEA - 12/10 vs. MIA - 12/20 at DET - 11/25 at DET - 12/23 | 0 0 0 0 0 1 0 1 1 0 1 1 1 0 1 1 1 0 1 1 1 0 1 1 0 1 0 | TFL SK SUSPENI SUSPENI SUSPENI 0 0.0 0 0.0 0 0.0 0 0.0 WILSON L TFL SK 0 0.0 0 0.0 0 0.0 0 0.0 0 0.0 0 0.0 0 0.0 0 0.0 0 0.0 | OH FF F F F F F F F F | 0 0 0 0 0 0 0 0 0 0 0 0 0 0 0 0 0 0 0 |
| vs. SF - 9/9* at GB - 9/16* vs. BUF - 9/23* at LAR - 9/27* at PHI - 10/7* vs. ARI - 10/14* at NYJ - 10/21* vs. NO - 10/28 vs. DET - 11/4 at CHI - 11/18 vs. GB - 11/25 at NE - 12/2 at SEA - 12/10 vs. MIA - 12/16 at DET - 12/30 2018 TOTALS CAREER OPPONENT vs. SF - 9/9 at GB - 9/16 vs. BUF - 9/23 at LAR - 9/27 at PHI - 10/7 vs. ARI - 10/14 at NYJ - 10/21 vs. NO - 10/28 vs. DET - 11/4 at NYJ - 10/21 vs. NO - 10/28 vs. DET - 11/4 at NYJ - 10/21 vs. NO - 10/28 vs. DET - 11/18 vs. GB - 11/25 at NE - 12/2 at CHI - 11/18 vs. GB - 11/25 at NE - 12/2 at SEA - 12/10 vs. MIA - 12/16 | 25 1 26 0 0.0 3 0 3 0 0.0 4 0 4 0 0.0 5 0 5 0 0.0 3 0 3 0 0.0 20 2 0 0 0.0 4 0 4 0 0.0 5 0 5 0 0.0 3 0 3 0 0.0 266 59 325 9 0.0 41 ANTHONY HARRIS S U A T TFL SK C 0 0 0 0 0.0 0 0 0 0.0 0 0 0 0.0 0 0 0 0 | 0 0 0 1 1 0 0 0 0 2 0 0 0 0 2 0 0 0 0 0 0 0 0 0 0 0 0 0 0 1 0 0 0 0 1 0 0 0 0 1 0 0 0 0 1 0 2 0 10 86 3 3 3 3 4 5 6 6 6 6 6 6 7 8 8 8 8 8 9 9 9 9 9 9 9 9 9 9 9 9 9 | vs. SF - 9/9° at GB - 9/16° vs BUF - 9/23° at LAR - 9/27° at PHI - 10/7° vs ARI - 10/14 at NYJ - 10/21 vs NO - 10/28 vs DET - 11/4 at CHI - 11/18 vs GB - 11/25 at NE - 12/2 at SEA - 12/10 vs MIA - 12/16 CAREER OPPONENT vs. SF - 9/9° at GB - 9/16 vs BUF - 9/23 at LAR - 9/27 at PHI - 10/7 vs ARI - 10/14 at NYJ - 10/21° vs NO - 10/28 vs DET - 11/4 at NYJ - 10/21° vs NO - 10/28 vs DET - 11/4 at NYJ - 10/21° vs NO - 10/28 vs DET - 11/18 vs GB - 11/25 at NE - 12/2 at SEA - 12/10 vs MIA - 12/16 | V | QH FF FR INT PD 0 0 0 0 2 0 0 0 0 0 | vs. SF - 9/9 at GB - 9/16 vs BUF - 9/23 at LAR - 9/27 at PHI - 10/7 vs. ARI - 10/14 at NYJ - 10/21 vs. NO - 10/28 vs. DET - 11/18 vs. GB - 11/25 at NE - 12/2 at SEA - 12/10 vs. MIA - 12/16 at DET - 12/20 2018 TOTALS CAREER OPPONENT vs. SF - 9/9 at GB - 9/16 vs. BUF - 9/23 at LAR - 9/27 at PHI - 10/7 vs. ARI - 10/14 at NYJ - 10/21 vs. NO - 10/28 vs. DET - 11/14 at CHI - 11/18 vs. GB - 11/25 at NE - 12/2 at SEA - 12/10 vs. MIA - 12/16 at DET - 12/22 at SEA - 12/16 vs. MIA - 12/16 | 0 0 0 0 0 1 0 1 1 0 1 1 1 0 1 1 1 0 1 1 1 0 1 1 0 1 0 | TFL SK SUSPENI SUSPENI SUSPENI 0 0.0 0 0.0 0 0.0 0 0.0 WILSON L TFL SK 0 0.0 0 0.0 0 0.0 0 0.0 0 0.0 0 0.0 0 0.0 0 0.0 0 0.0 | OH FF F F F F F F F F | 0 0 0 0 0 0 0 0 0 0 0 0 0 0 0 0 0 0 0 |

2018 GAME-BY-GAME DEFENSIVE STATISTICS

| | 54 · ERIC KENDRICKS· LB | 55 · ANTHONY BARR · LB | 90 · TASHAWN BOWER · DE |
|----------------------------------|---|--|--|
| OPPONENT | U A T TFL SK QH FF FR INT PD | OPPONENT U A T TFL SK QH FF FR INT PD | OPPONENT U A T TFL SK QH FF FR INT PD |
| vs. SF - 9/9* | 4 1 5 0 0.0 2 1 0 0 1 | vs. SF - 9/9* | vs. SF - 9/9 0 0 0 0 0 0 0 0 0 0 0 0 0 0 0 0 0 0 |
| at GB - 9/16* vs BUF - 9/23* | 3 5 8 0 0.0 0 0 0 1 5 2 7 1 0.0 0 0 0 0 0 | at GB - 9/16* 4 2 6 0 0.0 0 0 0 0 0 0 0 0 0 0 0 0 0 0 0 0 | at GB - 9/16 INACTIVE vs BUF - 9/23 4 2 6 1 0.0 0 0 0 0 0 |
| at LAR - 9/27* | 7 0 7 1 0.0 0 0 0 0 0 | at LAR - 9/27* 3 1 4 0 0.0 0 0 0 0 0 | at LAR - 9/27 0 0 0 0 0 0 0 0 0 0 |
| at PHI - 10/7* | 4 4 8 0 0.0 0 0 1 0 0 | at PHI - 10/7* 5 1 6 1 0.0 3 0 0 0 0 | at PHI - 10/7 INACTIVE |
| vs ARI - 10/14* | 4 3 7 0 0.0 0 0 0 0 | vs ARI - 10/14* 2 3 5 1 0.0 1 1 0 0 1 | vs ARI - 10/14 INACTIVE |
| at NYJ - 10/21* | 4 3 7 0 0.0 0 0 0 2 | at NYJ - 10/21* 3 3 6 0 0.0 0 0 0 0 | at NYJ - 10/21 0 0 0 0 0.0 0 0 0 0 |
| vs NO - 10/28 | | vs NO - 10/28 | vs NO - 10/28 |
| vs DET - 11/4 | | vs DET - 11/4 | vs DET - 11/4 |
| at CHI - 11/18 | | at CHI - 11/18 | at CHI - 11/18 |
| vs GB - 11/25 | | vs GB - 11/25 | vs GB - 11/25 |
| at NE - 12/2 at SEA - 12/10 | | at NE - 12/2 at SEA - 12/10 | at NE - 12/2 at SEA - 12/10 |
| vs MIA - 12/16 | | vs MIA - 12/16 | vs MIA - 12/16 |
| at DET - 12/23 | | at DET - 12/23 | at DET - 12/23 |
| vs CHI - 12/30 | | vs CHI - 12/30 | vs CHI - 12/30 |
| 2018 TOTALS | 31 18 49 2 0.0 2 1 1 0 4 | 2018 TOTALS 23 16 39 3 0.0 4 1 0 0 2 | 2018 TOTALS 4 2 6 1 0.0 0 0 0 0 0 |
| CAREER | 284 132 416 32 7.5 28 2 2 2 2 25 | CAREER 284 123 407 26 10.5 63 7 4 1 23 | CAREER 5 2 7 1 1.0 1 0 0 0 0 |
| | 91 · STEPHEN WEATHERLY · DE | 92 · JALYN HOLMES · DT | 93 · SHELDON RICHARDSON · DT |
| OPPONENT | U A T TFL SK QH FF FR INT PD | OPPONENT U A T TFL SK QH FF FR INT PD | OPPONENT U A T TFL SK QH FF FR INT PD |
| vs. SF - 9/9 | 0 0 0 0 0.0 0 0 0 0 | vs. SF - 9/9 INACTIVE | vs. SF - 9/9* 4 3 7 1 0.5 8 0 0 0 0 |
| at GB - 9/16 | 2 0 2 0 0.0 2 0 0 0 0 | at GB - 9/16 INACTIVE | at GB - 9/16* |
| vs BUF - 9/23* | 5 2 7 1 1.0 2 0 0 0 0 | vs BUF - 9/23 INACTIVE | vs BUF - 9/23* 2 1 3 0 0.0 1 0 0 0 |
| at LAR - 9/27* | 1 3 4 0 0.0 3 0 0 0 0 | at LAR - 9/27 INACTIVE | at LAR - 9/27* 4 2 6 2 0.0 3 0 0 0 0 |
| at PHI - 10/7* | 1 1 2 1 1.0 5 1 0 0 0 | at PHI - 10/7 1 0 1 0 0.0 0 0 0 0 | at PHI - 10/7* 1 0 1 0 0.0 5 0 0 0 |
| vs ARI - 10/14* | 3 2 5 0 0.0 2 0 0 0 0 | vs ARI - 10/14 2 1 3 0 0.0 1 0 0 0 | vs ARI - 10/14* 2 1 3 0 0.0 5 0 0 0 0 |
| at NYJ - 10/21* | 1 2 3 1 0.0 4 0 0 0 1 | at NYJ - 10/21 | at NYJ - 10/21* 5 0 5 0 0.0 4 0 0 0 0 |
| vs NO - 10/28 | | vs NO - 10/28 | vs NO - 10/28 |
| vs DET - 11/4 at CHI - 11/18 | | vs DET - 11/4 at CHI - 11/18 | vs DET - 11/4 at CHI - 11/18 |
| vs GB - 11/25 | | vs GB - 11/25 | vs GB - 11/25 |
| at NE - 12/2 | | at NE - 12/2 | at NE - 12/2 |
| at SEA - 12/10 | | at SEA - 12/10 | at SEA - 12/10 |
| vs MIA - 12/16 | | vs MIA - 12/16 | vs MIA - 12/16 |
| at DET - 12/23 | | at DET - 12/23 | at DET - 12/23 |
| vs CHI - 12/30 | | vs CHI - 12/30 | vs CHI - 12/30 |
| 2018 TOTALS CAREER | 13 10 23 3 2.0 18 1 0 0 1 18 10 28 5 2.0 19 1 0 0 1 | 2018 TOTALS 4 1 5 1 1.0 2 0 0 0 0 CAREER 4 1 5 1 1.0 2 0 0 0 0 | 2018 TOTALS 18 9 27 4 1.0 34 0 0 0 0 CAREER 187 126 313 47 20.0 94 6 5 1 7 |
| CARLLIN | 10 10 20 3 2.0 19 1 0 0 1 | OAKLEK 4 1 3 1 1.0 2 0 0 0 | OAKEEK 107 120 313 47 20.0 34 0 3 1 7 |
| | 94 · JALEEL JOHNSON · DT | 95 · DAVID PARRY · DT | 96 · TOM JOHNSON · DT |
| OPPONENT | U A T TFL SK QH FF FR INT PD | OPPONENT U A T TFL SK QH FF FR INT PD | OPPONENT U A T TFL SK QH FF FR INT PD |
| vs. SF - 9/9 | 0 2 2 0 0.0 0 0 0 0 | vs. SF - 9/9 0 0 0 0.0 0 0 0 | vs. SF - 9/9 NOT WITH TEAM |
| at GB - 9/16 | 1 0 1 0 0.0 0 0 0 0 0 | at GB - 9/16 1 1 2 1 1.0 1 0 0 0 0 | at GB - 9/16 NOT WITH TEAM |
| vs BUF - 9/23 | 0 0 0 0 0.0 0 0 0 0 | vs BUF - 9/23 NOT WITH TEAM at LAR - 9/27 NOT WITH TEAM | vs BUF - 9/23 |
| at LAR - 9/27 | 0 1 1 0 0.0 0 0 0 0 0 0 0 0 0 0.0 0 0 0 0 0 | NOT WITH TEAM | de Date O/E) |
| at PHI - 10/7 vs ARI - 10/14 | 0 1 1 0 0.0 0 0 0 0 0 | at PHI - 10/7 NOT WITH TEAM vs ARI - 10/14 NOT WITH TEAM | at PHI - 10/7 |
| at NYJ - 10/21* | 2 2 4 1 0.5 1 0 0 0 0 | at NYJ - 10/21 3 0 3 0 0.0 0 0 0 0 | at NYJ - 10/21 3 1 4 2 0.0 3 0 1 0 0 |
| vs NO - 10/28 | | vs NO - 10/28 | vs NO - 10/28 |
| vs DET - 11/4 | | vs DET - 11/4 | vs DET - 11/4 |
| at CHI - 11/18 | | at CHI - 11/18 | at CHI - 11/18 |
| vs GB - 11/25 | | vs GB - 11/25 | vs GB - 11/25 |
| at NE - 12/2 | | at NE - 12/2 | at NE - 12/2 |
| at SEA - 12/10 vs MIA - 12/16 | · | at SEA - 12/10 vs MIA - 12/16 | at SEA - 12/10 vs MIA - 12/16 |
| at DET - 12/23 | | at DET - 12/23 | at DET - 12/23 |
| vs CHI - 12/30 | - | vs CHI - 12/30 | vs CHI - 12/30 |
| 2018 TOTALS | 3 6 9 1 0.5 1 0 0 0 0 | 2018 TOTALS 4 1 5 1 1.0 1 0 0 0 0 | 2018 TOTALS 5 3 8 3 0.0 6 0 2 0 0 |
| CAREER | 5 6 11 1 0.5 1 0 0 0 0 | CAREER 53 31 84 9 5.0 12 0 0 0 0 | CAREER 132 91 223 21.0 2 2 1 2 |
| | 97 · EVERSON GRIFFEN · DE | 98 · LINVAL JOSEPH · DT | 99 · DANIELLE HUNTER· DE |
| OPPONENT | U A T TFL SK QH FF FR INT PD | OPPONENT U A T TFL SK QH FF FR INT PD | OPPONENT U A T TFL SK QH FF FR INT PD |
| vs. SF - 9/9* | 1 3 4 1 0.5 7 0 0 0 1 | vs. SF - 9/9* 6 1 7 0 0.0 3 1 0 0 0 | vs. SF - 9/9* 1 4 5 3 1.0 7 0 0 0 0 |
| at GB - 9/16* | 3 0 3 1 0.5 6 0 0 0 0 | at GB - 9/16* 4 2 6 1 0.0 0 0 0 0 | at GB - 9/16* 4 2 6 1 1.0 2 0 0 0 0 |
| vs BUF - 9/23 | INACTIVE | vs BUF - 9/23* 2 4 6 0 0.0 0 0 0 0 | vs BUF - 9/23* 5 0 5 2 1.0 1 0 0 0 0 |
| at LAR - 9/27 | INACTIVE | at LAR - 9/27* 2 3 5 0 0.0 2 0 0 0 | at LAR - 9/27* 3 3 6 1 1.0 4 0 0 0 0 |
| at PHI - 10/7 | INACTIVE | at PHI - 10/7* 4 1 5 1 1.0 1 0 1 0 0 | at PHI - 10/7* 2 0 2 2 1.0 3 0 0 0 0 |
| vs ARI - 10/14 | INACTIVE | vs ARI - 10/14* 2 2 4 0 0.0 1 0 0 0 0 | vs ARI - 10/14* 3 2 5 2 2.0 6 0 0 0 0 |
| at NYJ - 10/21 | INACTIVE | at NYJ - 10/21 INACTIVE | at NYJ - 10/21* 1 2 3 1 0.5 8 0 0 0 0 |
| vs NO - 10/28 vs DET - 11/4 | | vs NO - 10/28 vs DET - 11/4 | vs NO - 10/28 vs DET - 11/4 |
| at CHI - 11/18 | | at CHI - 11/18 | at CHI - 11/18 · |
| vs GB - 11/25 | | vs GB - 11/25 | vs GB - 11/25 |
| at NE - 12/2 | | at NE - 12/2 | at NE - 12/2 |
| at SEA - 12/10 | | at SEA - 12/10 | at SEA - 12/10 |
| vs MIA - 12/16 | | vs MIA - 12/16 | vs MIA - 12/16 |
| at DET - 12/23 | | at DET - 12/23 | at DET - 12/23 |
| vs CHI - 12/30 2018 TOTALS | 4 3 7 2 1.0 13 0 0 0 1 | vs CHI - 12/30 2018 TOTALS 20 13 33 2 1.0 7 1 1 0 0 | vs CHI - 12/30 2018 TOTALS 19 13 32 12 7.5 31 0 0 0 0 |
| CAREER | 207 116 323 89 62.0 367 8 6 1 15 | CAREER 345 232 577 21.0 7 5 0 6 | CAREER 110 69 179 48 33.0 156 3 2 0 4 |
| | | | |

2018 GAME-BY-GAME SPECIAL TEAMS STATISTICS

| 5 | · DAN BAILEY · K | 15 · BRA | ANDON 2 | ZYLS | TRA | WR | | | 20 · MACK | ACKENSIE ALEXANDER · CB | | | | 3 | | |
|---------------------------------|-------------------|----------|---------------------------------|----------|-------|------|----|----|-----------|-----------------------------------|--------|-------|--------|----|----|----|
| OPPONENT | U A T | | OPPONENT | U | Α | Т | FF | FR | BK | OPPONENT | U | Α | Т | | FR | BK |
| vs. SF - 9/9 | NOT WITH | | vs. SF - 9/9 | 0 | 0 | 0 | 0 | 0 | 0 | vs. SF - 9/9 | | | INAC | | | |
| at GB - 9/16 | NOT WITI | | at GB - 9/16 | 0 | 0 | 0 | 0 | 0 | 0 | at GB - 9/16* | 0 | 0 | 0 | 0 | 0 | 0 |
| vs BUF - 9/23 | 0 0 0 | 0 0 0 | vs BUF - 9/23 | 0 | 0 | 0 | 0 | 0 | 0 | vs BUF - 9/23* | 0 | 0 | 0 | 0 | 0 | 0 |
| at LAR - 9/27 | 0 0 0 | 0 0 0 | at LAR - 9/27 | 0 | 0 | 0 | 0 | 0 | 0 | at LAR - 9/27 | 0 | 1 | 1 | 0 | 0 | 0 |
| at PHI - 10/7 vs ARI - 10/14 | 0 0 0 | 0 0 0 | at PHI - 10/7 vs ARI - 10/14 | 0 | 0 | 0 | 0 | 0 | 0 | at PHI - 10/7* vs ARI - 10/14* | 0 | 0 | 0 | 0 | 0 | 0 |
| at NYJ - 10/21 | 0 0 0 | 0 0 0 | at NYJ - 10/21 | 1 | 1 | 2 | 0 | 0 | 0 | at NYJ - 10/21 | 0 | 0 | 0 | 0 | 0 | 0 |
| vs NO - 10/28 | | | vs NO - 10/28 | | • | | - | | | vs NO - 10/28 | | - | - | | | |
| vs DET - 11/4 | | | vs DET - 11/4 | | | | | | | vs DET - 11/4 | | | | | | |
| at CHI - 11/18 | - | | at CHI - 11/18 | | | | | | | at CHI - 11/18 | | | | | | |
| vs GB - 11/25 | | | vs GB - 11/25 | | | | | | | vs GB - 11/25 | | | | | | |
| at NE - 12/2 | | | at NE - 12/2 | | | | | | | at NE - 12/2 | | | | | | |
| at SEA - 12/10 | | | at SEA - 12/10 | | | | | | | at SEA - 12/10 | | | | | | |
| vs MIA - 12/16 | | | vs MIA - 12/16 | | | | | | | vs MIA - 12/16 | | | | | | |
| at DET - 12/23 | | | at DET - 12/23 | | | | | | | at DET - 12/23 | | | | | | |
| vs CHI - 12/30 | | | vs CHI - 12/30 | | | | | | | vs CHI - 12/30 | | | | | | |
| 2018 TOTALS | 0 0 0 | 0 0 0 | 2018 TOTALS | 1 | 1 | 2 | 0 | 0 | 0 | 2018 TOTALS | 0 | 1 | 1 | 0 | 0 | 0 |
| 21 · | MIKE HUGHES · CE | 3 | 23 · (| GEORGI | E ILO | KA - | s | | | 24 · | HOLTO | N HIL | L · CE | 3 | | |
| OPPONENT | U A T | FF FR BK | OPPONENT | U | Α | Т | FF | FR | BK | OPPONENT | U | Α | Т | FF | FR | BK |
| vs. SF - 9/9 | 0 0 0 | 0 0 0 | vs. SF - 9/9 | 0 | 0 | 0 | 0 | 0 | 0 | vs. SF - 9/9 | 1 | 0 | 1 | 0 | 0 | 0 |
| at GB - 9/16 | 0 0 0 | 0 0 0 | at GB - 9/16 | 0 | 0 | 0 | 0 | 0 | 0 | at GB - 9/16 | 1 | 0 | 1 | 0 | 0 | 0 |
| vs BUF - 9/23 | 0 0 0 | 0 0 0 | vs BUF - 9/23 | 0 | 0 | 0 | 0 | 0 | 0 | vs BUF - 9/23 | 0 | 0 | 0 | 0 | 0 | 0 |
| at LAR - 9/27* | 1 0 1 | 0 0 0 | at LAR - 9/27 | 0 | 0 | 0 | 0 | 0 | 0 | at LAR - 9/27 | 0 | 0 | 0 | 0 | 0 | 0 |
| at PHI - 10/7* | 0 0 0 | 0 0 0 | at PHI - 10/7 | 1 | 0 | 1 | 0 | 0 | 0 | at PHI - 10/7 | 0 | 0 | 0 | 0 | 0 | 0 |
| vs ARI - 10/14 | 0 0 0 | 0 0 0 | vs ARI - 10/14* | 2 | 0 | 2 | 0 | 0 | 0 | vs ARI - 10/14 | 0 | 0 | 0 | 0 | 0 | 0 |
| at NYJ - 10/21 | INJURED / I | RESERVE | at NYJ - 10/21* | 0 | 0 | 0 | 1 | 0 | 0 | at NYJ - 10/21 | 1 | 0 | 1 | 0 | 0 | 0 |
| vs NO - 10/28 | | | vs NO - 10/28 | | | | | | | vs NO - 10/28 | | | | | | |
| vs DET - 11/4 | | | vs DET - 11/4 | | | | | | | vs DET - 11/4 | | | | | | |
| at CHI - 11/18 | | | at CHI - 11/18 | | | | | | | at CHI - 11/18 | | | | | | |
| vs GB - 11/25 | | | vs GB - 11/25 | | | | | | | vs GB - 11/25 | | | | | | |
| at NE - 12/2 | | | at NE - 12/2 | | | | | | | at NE - 12/2 | | | | | | |
| at SEA - 12/10 | | | at SEA - 12/10 | | | | | | | at SEA - 12/10 | | | | | | |
| vs MIA - 12/16 | | | vs MIA - 12/16 | | | | | | | vs MIA - 12/16 | | | | | | |
| at DET - 12/23 | | | at DET - 12/23 | | | | | | | at DET - 12/23 | | | | | | |
| vs CHI - 12/30 2018 TOTALS | 1 0 1 | 0 0 0 | vs CHI - 12/30 2018 TOTALS | 3 | 0 | 3 | 1 | 0 | 0 | vs CHI - 12/30 2018 TOTALS | 3 | 0 | 3 | 0 | 0 | 0 |
| 2010 TOTALS | 1 0 1 | 0 0 0 | 2016 TOTALS | 3 | U | 3 | ' | U | U | 2010 TOTALS | 3 | U | J | U | U | U |
| | JAYRON KEARSE · : | | | · C.J. F | IAM · | FB | | | | | ROC TI | | | 3 | | |
| OPPONENT | U A T | FF FR BK | OPPONENT | U | Α | Т | FF | FR | BK | OPPONENT | U | Α | Т | FF | FR | BK |
| vs. SF - 9/9 | 0 0 0 | 0 0 0 | vs. SF - 9/9 | 0 | 0 | 0 | 0 | 0 | 0 | vs. SF - 9/9 | | | INAC | | | |
| at GB - 9/16 | 2 0 2 | 0 0 0 | at GB - 9/16 | 0 | 0 | 0 | 0 | 0 | 0 | at GB - 9/16 | | | INAC | | | |
| vs BUF - 9/23 | 0 0 0 | 0 0 0 | vs BUF - 9/23 | 0 | 0 | 0 | 0 | 0 | 0 | vs BUF - 9/23 | | | DID NO | | | |
| at LAR - 9/27 | 2 0 2 | 0 0 0 | at LAR - 9/27 | 0 | 0 | 0 | 0 | 0 | 0 | at LAR - 9/27 | 1 | 0 | 1 | 0 | 0 | 0 |
| at PHI - 10/7 | 1 0 1 | 0 0 0 | at PHI - 10/7 | 0 | 1 | 1 | 0 | 0 | 0 | at PHI - 10/7 | 0 | 0 | 0 | 0 | 0 | 0 |
| vs ARI - 10/14 | 1 1 2 | 0 0 0 | vs ARI - 10/14 | 0 | 0 | 0 | 0 | 0 | 0 | vs ARI - 10/14 | 2 | 0 | 0 | 0 | 0 | 0 |
| at NYJ - 10/21 | 1 0 1 | 0 0 0 | at NYJ - 10/21 | | U | U | U | U | 0 | at NYJ - 10/21 | | - 1 | 3 | 0 | 0 | |
| vs NO - 10/28 | | | vs NO - 10/28 | | | | | | | vs NO - 10/28 | | | | | | |
| vs DET - 11/4 | | | vs DET - 11/4 | | | | | | | vs DET - 11/4 | | | | | | |
| at CHI - 11/18 vs GB - 11/25 | | | at CHI - 11/18 vs GB - 11/25 | | | | | | | at CHI - 11/18 vs GB - 11/25 | | | | | | |
| at NE - 12/2 | - | | at NE - 12/2 | - | | | | | | at NE - 12/2 | | | | | | |
| at SEA - 12/10 | | | at SEA - 12/2 | | | | | | | at SEA - 12/10 | | | | | | |
| vs MIA - 12/16 | | | vs MIA - 12/16 | - | | | | | | vs MIA - 12/16 | | | | | | |
| at DET - 12/23 | | | at DET - 12/23 | | | | | | | at DET - 12/23 | | | | | | |
| vs CHI - 12/30 | | | vs CHI - 12/30 | | | | | | | vs CHI - 12/30 | - | | | | | |
| 2018 TOTALS | 7 1 8 | 0 0 0 | 2018 TOTALS | 1 | 1 | 2 | 0 | 0 | 0 | 2018 TOTALS | 3 | 1 | 4 | 0 | 0 | 0 |
| 20.01017120 | . • | | 20101017120 | • | - | - | - | - | - | 20101011120 | - | • | • | - | - | - |

2018 GAME-BY-GAME SPECIAL TEAMS STATISTICS

| OPPONENT U A T FF FR BK OPPONENT U A T FF Vs. SF - 9/9 0 <th< th=""><th>FR BK 0 0 0 0 0 0 0 0 0 0 0 0 0 0 0 0 0 0</th></th<> | FR BK 0 0 0 0 0 0 0 0 0 0 0 0 0 0 0 0 0 0 |
|---|---|
| at GB - 9/16* | 0 0 0 0 0 0 0 0 0 0 |
| Vs BUF - 9/23* 0 | 0 0 0 0 0 0 0 0 |
| at LAR - 9/27* 0 0 0 0 0 0 0 at LAR - 9/27 INACTIVE at PHI - 10/7* 0 0 0 0 0 0 0 at LAR - 9/27 INACTIVE at PHI - 10/7* 0 0 0 0 0 0 0 0 0 0 0 0 0 0 0 0 0 0 0 | 0 0 0 0 0 0 |
| at PHI - 10/7* | 0 0 0 |
| at PHI - 10/7* | 0 0 0 |
| SAINT Fig. Sain | 0 0 |
| at NYJ - 10/21 INACTIVE at NYJ - 10/21 0 1 1 0 0 at NYJ - 10/21 1 0 1 0 0 at NYJ - 10/21 1 0 1 0 vs NO - 10/28 vs DET - 11/4 at CHI - 11/18 vs DET - 11/4 at CHI - 11/18 vs DET - 11/4 at CHI - 11/18 vs GB - 11/25 vs GB - 11/25 vs GB - 11/25 at NE - 12/2 at SEA - 12/10 vs MIA - 12/16 vs MIA - 12/16 vs MIA - 12/16 vs MIA - 12/16 at DET - 12/23 at DET - 12/23 at DET - 12/23 vs CHI - 12/30 vs CHI - 12/30 vs CHI - 12/30 | |
| vs DET - 11/4 vs DET - 11/4 at CHI - 11/18 at CHI - 11/18 vs GB - 11/25 vs GB - 11/25 at NE - 12/2 at NE - 12/2 at SEA - 12/10 at SEA - 12/10 vs MIA - 12/16 vs MIA - 12/16 at DET - 12/23 at DET - 12/23 vs CHI - 12/30 vs CHI - 12/30 | 0 0 |
| vs DET - 11/4 vs DET - 11/4 at CHI - 11/18 at CHI - 11/18 vs GB - 11/25 vs GB - 11/25 at NE - 12/2 at NE - 12/2 at SEA - 12/10 at SEA - 12/10 vs MIA - 12/16 vs MIA - 12/16 at DET - 12/23 at DET - 12/23 vs CHI - 12/30 vs CHI - 12/30 | 0 0 |
| at CHI - 11/18 at CHI - 11/18 vs GB - 11/25 vs GB - 11/25 at NE - 12/2 at NE - 12/2 at SEA - 12/10 at SEA - 12/10 vs MIA - 12/16 vs MIA - 12/16 at DET - 12/23 at DET - 12/23 vs CHI - 12/30 vs CHI - 12/30 | 0 0 |
| vs GB - 11/25 vs GB - 11/25 at NE - 12/2 at NE - 12/2 at SEA - 12/10 at SEA - 12/10 vs MIA - 12/16 vs MIA - 12/16 at DET - 12/23 at DET - 12/23 vs CHI - 12/30 vs CHI - 12/30 | 0 0 |
| at NE - 12/2 at NE - 12/2 at SEA - 12/10 at SEA - 12/10 vs MIA - 12/16 vs MIA - 12/16 at DET - 12/23 at DET - 12/23 vs CHI - 12/30 vs CHI - 12/30 | 0 0 |
| at SEA - 12/10 at SEA - 12/10 vs MIA - 12/16 vs MIA - 12/16 at DET - 12/23 at DET - 12/23 vs CHI - 12/30 vs CHI - 12/30 at SEA - 12/10 vs MIA - 12/16 at DET - 12/23 vs CHI - 12/30 vs CHI - 12/30 | 0 0 |
| Vs MIA - 12/16 Vs MIA - 12/16 Vs MIA - 12/16 at DET - 12/23 at DET - 12/23 at DET - 12/23 vs CHI - 12/30 vs CHI - 12/30 vs CHI - 12/30 | 0 0 |
| at DET - 12/23 at DET - 12/23 at DET - 12/23 vs CHI - 12/30 vs CHI - 12/30 vs CHI - 12/30 | 0 0 |
| vs CHI - 12/30 vs CHI - 12/30 vs CHI - 12/30 | 0 0 |
| | 0 0 |
| 2016 D D B B B B B B B B B B B B B B B B B | |
| 2010 1011/2010 10 | |
| 42 · BEN GEDEON · LB 50 · ERIC WILSON · LB 57 · DEVANTE DOWNS · LB | |
| OPPONENT UAT FF FR BK OPPONENT UAT FF FR BK OPPONENT UAT FF | FR BK |
| vs. SF - 9/9* <u>1 0 1 0 0 0</u> vs. SF - 9/9 <u>0 0 0 0 0 0</u> vs. SF - 9/9 <u>0 0 0 0 0 0 0 0 0 0 0 0 0 0 0 0 0 0 0</u> | 0 0 |
| at GB - 9/16 0 0 0 0 0 0 at GB - 9/16 1 0 1 0 0 0 at GB - 9/16 0 0 0 0 | 0 0 |
| vs BUF - 9/23 <u>1 0 1 0 0 0</u> vs BUF - 9/23 <u>0 1 1 0 0 0</u> vs BUF - 9/23 <u>0 0 0 0</u> | 0 0 |
| <u>at LAR - 9/27 0 0 0 0 0 0 at LAR - 9/27 0 0 0 0 0 at LAR - 9/27 0 0 0 0 0 at LAR - 9/27 0 0 0 0 0 </u> | 0 0 |
| at PHI - 10/7 0 1 1 0 0 0 at PHI - 10/7 2 0 2 0 0 0 at PHI - 10/7 INACTIVE | |
| vs ARI - 10/14 0 1 1 0 0 0 vs ARI - 10/14 1 0 1 0 0 0 vs ARI - 10/14 INACTIVE | |
| at NYJ - 10/21* 0 1 1 0 0 0 at NYJ - 10/21 0 0 0 0 0 0 at NYJ - 10/21 INACTIVE | |
| <u>vs NO - 10/28</u> <u>vs NO - 10/28</u> <u>vs NO - 10/28</u> | |
| vs DET - 11/4 vs DET - 11/4 vs DET - 11/4 | |
| at CHI - 11/18 at CHI - 11/18 at CHI - 11/18 | |
| vs GB - 11/25 vs GB - 11/25 vs GB - 11/25 | |
| at NE - 12/2 at NE - 12/2 at NE - 12/2 | |
| at SEA - 12/10 at SEA - 12/10 at SEA - 12/10 | |
| vs MIA - 12/16 | |
| at DET - 12/23 at DET - 12/23 at DET - 12/23 | |
| vs CHI - 12/30 | |
| 2018 TOTALS 2 3 5 0 0 0 2018 TOTALS 4 1 5 0 0 0 2018 TOTALS 0 0 0 0 | 0 0 |
| 83 · TYLER CONKLIN · TE 89 · DAVID MORGAN · TE 91 · STEPHEN WEATHERLY · DE | |
| 83 · TYLER CONKLIN · TE 89 · DAVID MORGAN · TE 91 · STEPHEN WEATHERLY · DE OPPONENT U A T FF FR BK OPPONENT U A T FF FR BK OPPONENT U A T FF | FR BK |
| vs. SF - 9/9 0 0 0 0 0 0 0 vs. SF - 9/9 0 0 0 0 0 0 vs. SF - 9/9 0 0 0 0 | 0 0 |
| vs. si - 9/16 0 0 0 0 0 0 0 at GB - 9/16* 0 0 0 0 0 0 at GB - 9/16 0 0 0 0 0 | 0 0 |
| vs BUF - 9/23 0 0 0 0 0 0 0 0 0 0 0 0 0 0 0 0 0 0 0 | 0 0 |
| at LAR - 9/27 | 0 0 |
| at PHI - 10/7 0 0 0 0 0 0 0 at PHI - 10/7* 0 0 0 0 0 0 0 0 0 0 0 0 0 0 0 0 0 0 0 | 0 0 |
| | 0 0 |
| VO 7 (1 1 1 1 1 1 1 1 1 1 1 1 1 1 1 1 1 1 | 0 0 |
| 42 14 10 10/21 | 0 0 |
| <u>vs NO - 10/28</u> <u>vs NO - 10/28</u> <u>vs NO - 10/28</u> | |
| vs DET - 11/4 | |
| at CHI - 11/18 at CHI - 11/18 at CHI - 11/18 | |
| vs GB - 11/25 vs GB - 11/25 vs GB - 11/25 vs GB - 11/25 | |
| at NE - 12/2 at NE - 12/2 at NE - 12/2 | |
| at SEA - 12/10 at SEA - 12/10 at SEA - 12/10 at SEA - 12/10 | |
| <u>vs MIA - 12/16</u> <u>vs MIA - 12/16</u> <u>vs MIA - 12/16</u> | |
| at DET - 12/23 at DET - 12/23 at DET - 12/23 at DET - 12/23 | |
| <u>vs CHI - 12/30</u> <u>vs CHI - 12/30</u> <u>vs CHI - 12/30</u> | |
| 2018 TOTALS 0 0 0 0 0 0 2018 TOTALS 0 0 0 0 0 2018 TOTALS 0 1 1 0 | 0 0 |

THE LAST TIME...(PLAYOFF GAMES IN ITALICS)

| THE ENGLETHING | EIII EATON OANIE | III TIMEIOO7 |
|---|--|---|
| BY THE VIKINGS | CATEGORY | BY AN OPPONENT |
| 411 yards, vs Arizona, 10/14/18 403 yards, vs New Orleans, 1/14/18 | 400 Yards Total Offense | 556 yards, at Los Angeles Rams, 9/27/18 456 yards, at Philadelphia, 1/21/18 |
| 558 yards, vs. Atlanta, 9/28/14 Has never happened | 500 Yards Total Offense | 556 yards, at Los Angeles Rams, 9/27/18 518 yards, at N.Y. Giants, 1/14/01 |
| Kirk Cousins, 301 yards, at Philadelphia, 10/7/18 Case Keenum, 318 yards, vs. New Orleans, 1/14/18 | 300 Yards Passing In A Game By A Player | Carson Wentz, 311 yards, at Philadelphia, 10/7/18 Nick Foles, 352 yards, at Philadelphia, 1/21/18 |
| Kirk Cousins, 422 yards, at Los Angeles Rams, 9/27/18 Jeff George, 424 yards, at St. Louis, 1/16/00 | 400 Yards Passing In A Game By A Player | Jared Goff, 465 yards, at Los Angeles Rams, 9/27/18 Has never happened |
| Case Keenum, at Washington, 11/12/17 Brett Favre, vs Dallas, 1/17/10 | 4 TD Passes In A Game By A Player | Jared Goff, at Los Angeles Rams (5), 9/27/18 Kerry Collins (5), at N.Y. Giants, 1/14/01 |
| Latavius Murray, 155 yards, vs. Arizona, 10/14/18 Adrian Peterson, 122 yards, at New Orleans, 1/24/10 | 100 Yards Rushing In A Game By A Player | Jonathan Stewart, 103 yards, at Carolina, 12/10/17 Terry Kirby, 120 yards, at San Francisco, 1/3/98 |
| Adrian Peterson, 203 yards, at Oakland, 11/15/15 Has never happened | 200 Yards Rushing In A Game By A Player | Walter Payton, 275 yards, at Chicago, 11/20/77 Has never happened |
| Adam Thielen, 110 yards, at New York Jets, 10/21/18 Stefon Diggs, 137 yards, vs. New Orleans, 1/14/18 | 100 Yards Receiving In A Game By A Player | Zach Ertz, 110 yards, at Philadelphia, 10/7/18 Ike Hilliard, 155 yards, at N.Y. Giants, 1/14/01 |
| Adam Thielen, 202 yards, at Green Bay, 12/24/16 Anthony Carter, 227 yards, at S.F., 1/9/88 | 200 Yards Receiving In A Game By A Player | Alshon Jeffery, 249 yards, vs. Chicago, 12/1/13 Has never happened |
| Matt Asiata, vs. Washington, 11/2/14 Adrian Peterson, at New Orleans, 1/24/10 | 3 TDs Rushing In A Game By A Player | Jonathan Stewart, at Carolina, 12/10/17 Has never happened |
| Marcus Robinson (15, 15, 2), vs. Cleveland, 11/27/05 | 3 TD Catches In A Game By A Player | Jordan Cameron (19,11,7), vs. Cleveland, 9/22/13 Has never happened |
| Sidney Rice, (47, 16, 45), vs. Dallas, 1/17/10 Matt Asiata, vs. Washington, 11/2/14 (3 rushing) Adrian Peterson, at New Orleans, 1/24/10 (3 rushing) | 3 TD In A Game By A Player | Jonathan Stewart, at Carolina, 12/10/17 3 rushing) Nick Foles, at Philadelphia, 1/21/18 (3 passing) |
| Ahmad Rashad, vs. San Francisco, 9/2/79 (4 receiving) Has never happened | 4 TD In A Game By A Player | Steven Jackson, vs. St. Louis 12/31/06 (3 rushing, 1 receiving) Has never happened |
| Darren Sharper, at N.Y. Giants, 11/13/05 Has never happened | 3 INTs In A Game By A Player | Deltha O'Neal, at Cincinnati, 9/18/05 Has never happened |
| Marcus Sherels, 79 yards, vs. Houston, 10/9/16 Anthony Carter, 84 yards, at New Orleans, 1/3/88 | Punt Returned For A TD | Bryce Callahan, 59 yards, vs. Chicago, 12/31/17 Golden Richards, 63 yards, at Dallas, 12/30/73 |
| Cordarrelle Patterson, 104 yards, vs. Arizona, 11/20/16 Has never happened | Kickoff Returned For A TD | Josh Huff, 98 yards, at Philadelphia, 10/23/16 Tony Horne, 95 yards, at St. Louis, 1/16/00 |
| Mike Hughes, 28 yards, vs. San Francisco, 9/9/18 Reggie Rutland, 27 yards, at San Francisco, 1/9/88 | INT Returned For A TD | Vincent Rey, 25 yards, at Cincinnati, 12/22/13 Patrick Robinson, 50 yards, at Philadelphia, 1/21/18 |
| Linval Joseph, 64 yards, at Philadelphia, 10/7/18 Nate Wright, 20 yards, vs. St. Louis, 12/21/74 | Fumble Returned For A TD | Budda Baker, 36 yards, vs Arizona, 10/14/18 Kevin Miniefield, 48 yards, vs. Chicago, 1/1/95 |
| Adam Thielen and Jasper Brinkley, vs. Carolina, 11/30/14 Scott Studwell, at L.A. Rams, 12/31/78 | Punt Blocked | Geronimo Allison, at Green Bay, 9/16/18 Spencer Tillman, at San Francisco, 1/6/90 |
| Adam Thielen, 30 yards and Everson Griffen 43 yards vs. Carolina, 11/30/14 (Blocked by Adam Thielen and Jasper Brinkley, respectively) Terry Brown, recovered in end zone, vs. Pittsburgh 1/12/75 (Blocked by Matt Blair) | Punt Blocked For TD | Josh Jackson, Recovered in End Zone, at Green Bay, 9/16/18 (Blocked by Geronimo Allison) Doug Rogers recovered blocked kick in end zone, vs. Atlanta, 1/9/83 (Blocked by Paul Davis) |
| Mike Merriweather, vs. L.A. Rams, 11/5/89 Has never happened | Punt Blocked For Safety | Terrence Fede, at Miami, 12/21/14 Has never happened |
| Penalty on Mitch Trubisky enforced in end zone for a safety vs. Chicago, 12/31/17 Ron Jaworski tackled in end zone by Doug Martin and Matt Blair, at Philadelphia, 1/3/81 | Safety Recorded | Sam Bradford sacked in end zone by Leonard Floyd at Chicago, 10/9/17 Fran Tarkenton tackled in end zone, vs. Pittsburah, 1/12/75 |
| Linval Joseph, at Jacksonville, 12/11/16 Matt Blair, at Philadelphia, 1/3/81 | Field Goal Blocked | Jeremiah Ledbetter, at Detroit, 11/23/17 at Green Bay, 1/9/05 |
| Antoine Winfield, 59 yards, at New Orleans, 10/6/08 Bobby Bryant, 90 yards, vs. L.A. Rams, 12/26/76 | Blocked FG Returned For A TD | Chandler Jones, 58 yards, vs. New England, 9/14/14 Has never happened |
| Kai Forbath, at Detroit, 11/23/17 Chuck Nelson, at San Francisco, 1/1/89 | PAT Missed (1 pt.) | Jason Hanson (kick aborted), at Detroit, 12/19/04 Mike Cofer, at San Francisco, 1/6/90 |
| Everson Griffen, at New Orleans, 9/21/14 Carl Eller, at Dallas, 1/1/78 | PAT Blocked | A'Shawn Robinson, at Detroit, 11/23/17 Has never happened |
| Minnesota 50, Jacksonville 10, 12/20/98 Has never happened | 50 Points Scored In A Game | San Francisco 51, Minnesota 7, 12/8/84 Has never happened |
| Minnesota 49, N.Y. Giants 17, vs N.Y. Giants, 12/27/15 Minnesota 41, Arizona 21, 1/10/99 | 40 Points Scored In A Game | Green Bay 42, Minnesota 10, at Green Bay, 10/2/14 N.Y. Giants 41, Minnesota 0, 1/14/01 |
| Minnesota 16, Green Bay 0, 12/23/17 Has never happened | Shutout Scored | Green Bay 34, Minnesota 0, 11/11/07 N.Y. Giants 41, Minnesota 0, 1/14/01 |
| Minnesota 21, St. Louis 18, 11/8/15 Has never happened | Overtime Victory | Detroit 22, Minnesota 16, 11/6/16 New Orleans 31, Minnesota 28, 1/24/10 |
| Kirk Cousins pass to Latavius Murray, at Los Angeles Rams, 9/27/18 Leroy Hoard run, at St. Louis, 1/16/00 | Successful Two-Point Conversion | Wendell Smallwood rush, at Philadelphia, 10/7/18 Has never happened |
| | | |



MISCELLANEOUS STATS

- First Downs and Fourth Down Efficiency
 - Red Zone Efficiency
 - Takeaways And Turnovers
 - Scoring Drives
- Individual and Team Single-Game Bests
- Week-by-Week Leaders and Week-by-Week Starters
 - Vikings Record When
 - Long Plays
 - Gameday Inactives
 - Game Summaries

FIRST DOWNS EARNED - 2018 REGULAR SEASON

Total First Downs (First Downs on Third or Fourth Downs) One awarded to passer and receiver on passing plays

| PLAYER | RUSHING | RECEIVING | PASSING | TOTAL |
|------------------|---------|------------------|----------|-----------|
| Kirk Cousins | 6 (4) | | 109 (34) | 115 |
| Adam Thielen | | 43 (15) | | 43 |
| Stefon Diggs | 2 | 20 (4) | | 22 |
| Kyle Rudolph | | 17 (6) | | 17 |
| Latavius Murray | 11 (2) | 3 | | 14 |
| Laquon Treadwell | | 11 (5) | | 11 |
| Dalvin Cook | 2 | 5 (1) | | 7 |
| CJ Ham | 1(1) | 3 | | 4 |
| Aldrick Robinson | | 3 (2) | | 3 |
| Mike Boone | 2 | | | 2 |
| David Morgan | | 2 (1) | | 2 |
| Roc Thomas | 2 | | | 2 |
| Tyler Conklin | | 1 | | 1 |
| Brandon Zylstra | | 1 | | 1 |
| Penalty | 1 (1) | 5 | 5 | 8^+ |
| TOTAL | 26 (8) | 109 (34) | 109 (34) | 143 (42)* |

^{*} Does not include passing first downs

[^] One first down earned via neutral zone infraction vs. Buffalo (9/23/18)

⁺One first down earned via roughing the passer penalty resulting in no play at Philadelphia (10/7/18)

2018 FOURTH DOWN EFFICIENCY AND CHALLENGE SUMMARY

FOURTH DOWN EFFICIENCY

| JUKTA DUVVIN EFFICIE | EINCY | | |
|----------------------------|------------------------|------------|--|
| Game | Att. | Quarter | Play/Result/Drive Result |
| vs. San Francisco (9/9) | 4th-and-4 | 4th | K. Cousins pass / Fail / End of Game |
| at Green Bay (9/16) | | | |
| vs. Buffalo (9/23) | 4th-and-1 | 4th | K. Cousins pass incomplete / Fail / T.O.D. |
| at Los Angeles Rams (9/27) | 4th-and-1 4th-and-1 | 2nd 2nd | K. Cousins up the middle / Success / First Down K. Cousins up the middle / Success / First Down |
| at Philadelphia (10/7) | | | |
| vs. Arizona (10/14) | 4th-and-2 | 1st | K. Cousins pass / Fail / T.O.D. |
| at New York Jets (10/21) | 4th-and-8 | 4th | K. Cousins pass to A. Robinson / Success / Touchdown |
| vs. New Orleans (10/28) | | | |
| vs. Detriot (11/4) | | | |
| at Chicago (11/18) | | | |
| vs. Green Bay (11/25) | | | |
| at New England (12/2) | | | |
| at Seattle (12/10) | | | |
| vs. Miami (12/16) | | | |
| at Detroit (12/23) | | | |
| vs. Chicago (12/30) | | | |

TOTAL 3/6

2018 REPLAY CHALLENGES

| # | Date | Opponent | Quarter | Time on Clock | LOS | Original Play/Challenge | Challenged by | Result | Play Result |
|---|-------|---------------|---------|---------------|--------|-------------------------------|---------------|--------|-------------|
| 1 | 9/9 | San Francisco | 4th | 3:00 | MIN-37 | 4-yard run/Spot on the field | Minnesota | Stands | Fourth down |
| 2 | 9/23 | Buffalo | 2nd | 14:16 | MIN-6 | Fumble/Incomplete pass | Buffalo | Stands | Second down |
| 3 | 9/23 | Buffalo | 3rd | 7:39 | MIN-46 | First down/Spot on the field | Minnesota | Stands | First down |
| 4 | 10/7 | Philadelphia | 4th | 11:23 | MIN-28 | Complete pass/Incomplete pass | Philadelphia | Stands | First down |
| 5 | 10/14 | Arizona | 3rd | 13:01 | MIN-42 | Catch/Completed catch | Arizona | Stands | First down |

Regular Season

Vikings: 0/2 Opponents: 0/3

2018 RED ZONE EFFICIENCY

| VS. SAN F | RANCIS | CO (9 | /9) | | | | | | AT NEW | ENGL | AND | (12/ | '2) | | | | | |
|--------------------|-----------------------|----------|------------------|----------|-------------|-------|------|------|----------------|-----------------------|---------|-------|----------------|----|-------------|---------|-----------------------|-----|
| | 1st 2r | | | ОТ | Poss. | TDs | FGs | PTs | | | | | | ОТ | Poss. | TDs | FGs | PTs |
| OFFENSE | 0 0 | 1 | 1 | - | 2 | 1 | 0 | 7 | OFFENSE | - | - | - | - | - | - | - | - | - |
| DEFENSE | 0 1 | 2 | 1 | - | 4 | 0 | 2 | 6 | DEFENSE | - | - | - | - | - | - | - | - | - |
| AT GREEN | BAY (9/ 1st 2r | | l 4th | ОТ | Poss. | TDs | FGs | PTs | AT SEAT | | | | l 4th | ОТ | Poss. | TDs | FGs | PTs |
| OFFENSE | 1 0 | 0 | 1 | 1 | 3 | 2 | 0 | 14 | OFFENSE | _ | - | _ | _ | _ | - | _ | _ | - |
| DEFENSE | 0 2 | 1 | 2 | 0 | 5 | 1 | 4 | 19 | DEFENSE | - | - | - | - | - | - | - | - | - |
| VS. BUFF | | | | | _ | | | | VS. MIAN | | | | | | | | | |
| OFFENCE | 1st 2r | | | | | | FGs | PTs | OFFENCE | 1s ⁻ | t 2nd | d 3rc | l 4th | OI | Poss. | IDs | FGs | PTs |
| OFFENSE | 0 0 | 0 | 1 | - | 1 | 1 | 0 | 6 | OFFENSE | - | - | - | - | - | - | - | - | - |
| DEFENSE | 2 1 | 0 | 0 | - | 3 | 2 | 1 | 17 | DEFENSE | - | - | - | - | - | - | - | - | - |
| AT LOS AN | | | | | _ | | | | AT DETR | | | | | | | | | |
| 0555165 | 1st 2r | | | | | | | PTs | 0555165 | | t 2nd | d 3rc | 4th | OT | Poss. | TDs | FGs | PTs |
| OFFENSE | | 0 | 1 | - | 4 | 2 | 2 | 20 | OFFENSE | | - | - | - | - | - | - | - | - |
| DEFENSE | 1 1 | 1 | 1 | - | 4 | 2 | 1 | 17 | DEFENSE | - | - | - | - | - | - | - | - | - |
| AT PHILAI | | | | | | | | | VS. CHIC | | | | | | | | | |
| | 1st 2r | | | | | | | PTs | | | t 2nd | d 3rd | l 4th | OT | Poss. | TDs | FGs | PTs |
| OFFENSE | 2 1 | 1 | 0 | - | 4 | 1 | 2 | 13 | OFFENSE | | - | - | - | - | - | - | - | - |
| DEFENSE | 0 1 | 2 | 2 | - | 5 | 2 | 2 | 21 | DEFENSE | - | - | - | - | - | - | - | - | - |
| VS. ARIZO | | | | | | | | | SEASON | | | | | | _ | | | |
| | 1st 2r | | | | | | | PTs | | | | | | | Poss. | | | PTs |
| OFFENSE | 1 0 | 2 | 0 | - | 3 | 2 | 1 | 17 | OFFENSE | | 4 | 6 | 4 | 1 | 20 | 10 | 7 | 90 |
| DEFENSE | 1 1 | 0 | 1 | - | 3 | 1 | 1 | 10 | DEFENSE | 4 | 7 | 6 | 9 | 0 | 27 | 9 | 11 | 104 |
| AT NEW Y | | | | | | | | | | | | | | | | | | |
| | 1st 2r | | | | | | | PTs | | | | | | | | | | |
| OFFENSE | 0 1 | 2 | 0 | - | 3 | 1 | 2 | 13 | 2018 | COI | N T | 'OS | S | | | | | \ |
| DEFENSE | 1 0 | 0 | 2 | - | 3 | 2 | 0 | 14 | Date | Oppone | ent | | Call | Ac | tual | Result | | \= |
| VC NEW | NO A N. | - /40 | (20) | | | | | | 9/9 | vs. San | Francis | со | Tails | Ta | ils | SF wins | and defe | er |
| VS. NEW (| | | | ОТ | D | TD- | гс- | DT- | 9/16 | at Gree | - | | Heads | He | eads | | | |
| OFFENCE | 1st 2r | ia 3rc | 1 4tn | ΟI | POSS. | IDS | FGS | PTs | 9/23 | vs. Buffa | | | Heads | Ta | | | ns and de | |
| OFFENSE DEFENSE | | - | - | - | - | - | - | - | 9/27 | at Los Ar | - | | Heads | Ta | ils eads | | ns and de s and de | |
| DEFENSE | | - | - | - | - | - | - | - | 10/7 10/14 | at Phila vs. Arizo | - | | Tails Heads | Ta | | | s and de | |
| VC DETR | NT (11/ | ١١ | | | | | | | 10/21 | at New | | | ricads | 10 | 115 | | s and de | |
| VS. DETRO | 1st 2r | | l /1+h | ОТ | Docc | TDc | EC.c | DTc | 10/28 | vs. New | | | | | | | | |
| OFFENSE | 151 21 | - - | ı +(I) | - | г USS. - | - בעו | 1 US | L 12 | 11/4 | vs. Detr | | | | | | | | |
| DEFENSE | | - | _ | _ | _ | _ | _ | _ | 11/18 | at Chica | igo | | | | | | | |
| DEI LINDE | - | - | - | - | | | | | 11/25 | vs. Gree | - | | | | | | | |
| AT CHICA | GO (11/1 | ٥) | | | | | | | 12/2 | at New | - | d | | | | | | |
| AT CHICA | 1st 2r | | l /1+h | ОТ | Docc | TDc | EC.c | DTc | 12/10 | at Seatt | | | | | | | | |
| OFFENSE | 131 21 | ıu 310 | - - - | - | r USS. | - פטו | - 05 | 1 13 | 12/16 12/23 | vs. Miar at Detro | | | | | | | | |
| DEFENSE | | - | - | - | - | - | - | - | 12/23 | vs. Chic | | | | | | | | |
| Va | . D. 457. (c | . /o - ` | | | | | | | Regular Sea | son | | | | | | | | |
| VS. GREEN | | | | <u> </u> | D - | Τ. | F.C | DT- | Vikings: 3/7 | | | | | | | | | |
| | ict Dr | nd 3rc | ı 4th | ()[| POSS | IDs | FGs | PIS | _ | | | | | | | | | |
| OFFERICE | 151 21 | ia sic | | ٠. | . 055. | | | | Opponents: | 3/7 | | | | | | | | |
| OFFENSE DEFENSE | | - | - | - | - | - | - | - | Opponents: | 3/7 | | | | | | | | |

2018 TAKEAWAYS AND TURNOVERS

TAKEAWAYS

12 Takeaways (7 INT, 5 FR)
7 resulted in 33 Vikings points
1 inside Vikings 20

- 4 First Half Takeaways (0 INT, 4 FR)
 2 resulted in 10 Vikings points
 0 inside Vikings 20
- 2 1st Quarter Takeaways (0 INT, 2 FR) 2 resulted in 10 Vikings points 0 inside Vikings 20
- 2 2nd Quarter Takeaway (0 INT, 2 FR) 0 resulted in 0 Vikings points 1 inside Vikings 20
- 8 Second Half Takeaways (7 INT, 1 FR) 5 resulted in 23 Vikings points 0 inside Vikings 20
- 4 3rd Quarter Takeaways (3 INT, 1 FR) 2 resulted in 13 Vikings points 0 inside Vikings 20
- 4 4th Quarter Takeaways (4 INT, 0 FR) 2 resulted in 10 Vikings points 0 inside Vikings 20

TURNOVERS

9 Turnovers (3 INT, 6 FL) 3 resulted in 17 opponents points 1 inside opponents 20

- 5 First Half Turnovers (1 INT, 4 FL) 2 resulted in 10 opponents points 1 inside opponents 20
- 2 1st Quarter Turnovers (0 INT, 2 FL) 2 resulted in 10 opponents points 1 inside opponents 20
- 3 2nd Quarter Turnover (1 INT, 2 FL) 1 resulted in 7 opponents points 0 inside opponents 20
- 4 Second Half Turnovers (2 INT, 2 FL) 0 resulted in 0 opponents points 0 inside opponents 20
- 1 3rd Quarter Turnover (1 INT, 0 FL) 0 resulted in 0 opponents points 0 inside opponents 20
- 3 4th Quarter Turnovers (1 INT, 2 FL) 0 resulted in 0 opponents points 0 inside opponents 20

PLUS/MINUS TURNOVER RATIO

| First Half | 4 Takeaways | First Half | 5 Turnovers |
|----------------|-------------|----------------|-------------|
| First Quarter | 2 Takeaway | First Quarter | 2 Turnovers |
| Second Quarter | 2 Takeaway | Second Quarter | 3 Turnovers |
| Second Half | 8 Takeaways | Second Half | 4 Turnovers |
| Third Quarter | 4 Takeaways | Third Quarter | 1 Turnover |
| Fourth Quarter | 4 Takeaways | Fourth Quarter | 3 Turnovers |
| Overtime | - | Overtime | - |
| | | | |

Totals 12 Takeaways Totals 9 Turnovers

KEY

INT = Interception FR = Fumbles Recovered FL = Fumbles Lost

+3 Turnover Ratio

2018 TAKEAWAYS AND TURNOVERS BREAKDOWN

TAKEAWAYS - FUMBLE RECOVERIES & INTERCEPTIONS

| DATE | OPPONENT | TURNOVER | QTR. | YD-LINE | RESULT |
|----------|---------------|---|-------|---------|---------------------|
| 9/9/18 | San Francisco | Fumble - A. Morris; Forced - E. Kendricks, Recovered - H. Smith | 2nd | MIN-1 | End of Half |
| 9/9/18 | San Francisco | Interception - M. Hughes; 28-yard return | 3rd | SF-20 | Touchdown |
| 9/9/18 | San Francisco | Interception - X. Rhodes; 3-yard return | 4th | SF-31 | Punt |
| 9/9/18 | San Francisco | Interception - H. Smith | 4th | SF-11 | T.O.D / End of Game |
| 10/7/18 | Philadelphia | Fumble - C. Wentz ; Forced - S. Weathery, Recovered - L. Joseph; 64-yard return | n 2nd | MIN-31 | Touchdown |
| 10/7/18 | Philadelphia | Fumble - J. Ajayi; Recovered - E. Kendricks | 3rd | MIN-6 | Field Goal |
| 10/14/18 | Arizona | Fumble - D. Johnson; Forced - A. Barr; Recovered - T. Johnson | 1st | ARZ-21 | Field Goal |
| 10/14/18 | Arizona | Interception - A. Harris | 3rd | MIN-49 | Punt |
| 10/21/18 | New York Jets | Fumble - S. Darnold; Recovered - T. Johnson | 2nd | NYJ-45 | Punt |
| 10/21/18 | New York Jets | Interception - H. Smith; 52-yard return | 3rd | NYJ-33 | Field Goal |
| 10/21/18 | New York Jets | Interception - H. Hill; 2-yard return | 4th | NYJ-43 | Touchdown |
| 10/21/18 | New York Jets | Interception - T. Waynes; 24-yard return | 4th | NYJ-35 | Field Goal |

TURNOVERS - FUMBLES LOST & HAD INTERCEPTED

| DATE | OPPONENT | TURNOVER | QTR. | YD-LINE | RESULT |
|----------|------------------|---|--------|---------|-------------|
| 9/9/18 | San Francisco | Fumble - D. Cook; Forced - F. Warner, Recovered - R. Sherman | 2nd | MIN-48 | Fumble |
| 9/16/18 | Green Bay | Interception - H. Clinton-Dix; 24-yard return | 4th | MIN-25 | Missed FG |
| 9/23/18 | Buffalo | Fumble - K.Cousins; Forced - T. Murphy; Recovered - L. Alexand | er 1st | MIN-10 | Field Goal |
| 9/23/18 | Buffalo | Fumble - K.Cousins; Forced - J. Hughes; Recovered - M.Milano | 1st | MIN-27 | Touchdown |
| 9/23/18 | Buffalo | Interception - M. Milano; No return | 3rd | BUF-42 | Punt |
| 9/27/18 | Los Angeles Rams | Fumble - K. Cousins; Forced - J. Franklin, Recovered - N. Suh | 4th | MIN-48 | End of Game |
| 10/7/18 | Philadelphia | Fumble - K. Cousins; Recovered - N. Bradham | 4th | MIN-42 | Punt |
| 10/14/18 | Arizona | Interception - T. Boston | 2nd | MIN- 40 | T.O.D |
| 10/14/18 | Arizona | Fumble - K. Cousins, Forced - C. Jones, Recovered - B. Baker; 36-yard retur | n 2nd | MIN-36 | Touchdown |

FUMBLE BREAKDOWN

| FUMBLE BREAKDOWN | | |
|------------------|---------|------|
| PLAYER | FUMBLES | LOST |
| Kirk Cousins | 7 | 5 |
| Dalvin Cook | 1 | 1 |
| Mike Hughes | 1 | 0 |
| Pat Elflein | 1 | 0 |
| TOTAL | 10 | 6 |

2018 SCORING DRIVES

| | | Poss. | | Net | How | |
|------------------|-------|-------|---------|-------|--------------|--|
| Opponent | Plays | Time | Quarter | Yards | Acquired | Scoring Play |
| San Francisco | 7 | 3:21 | 1st | 40 | Punt | D. Carlson 48-yard FG |
| San Francisco | 6 | 2:32 | 2nd | 53 | Punt | S. Diggs 22-yard pass from K. Cousins |
| San Francisco | - | - | 3rd | - | Interception | M. Hughes 28-yard interception |
| San Francisco | 9 | 4:53 | 3rd | 75 | Punt | K. Rudolph 11-yard pass from K. Cousins |
| Green Bay | 8 | 4:24 | 1st | 57 | Kickoff | L. Treadwell 14-yard pass from K.Cousins |
| Green Bay | 9 | 4:02 | 4th | 9 | Punt | S. Diggs 3-yard pass from K. Cousins |
| Green Bay | 2 | 0:17 | 4th | 75 | Kickoff | S. Diggs 75-yard pass from K. Cousins |
| Green Bay | 8 | 1:14 | 4th | 75 | Kickoff | A. Thielen 22-yard pass from K. Cousins |
| Buffalo | 13 | 4:20 | 4th | 92 | Punt | K. Rudolph 4-yard pass from K. Cousins |
| Los Angeles Rams | 13 | 7:05 | 1st | 75 | Kickoff | A. Robinson 16-yard pass from K. Cousins |
| Los Angeles Rams | 12 | 6:50 | 2nd | 56 | Kickoff | D. Bailey 37-yard FG |
| Los Angeles Rams | 3 | 1:24 | 2nd | 75 | Kickoff | A. Robinson 17-yard pass from K. Cousins |
| Los Angeles Rams | 9 | 1:24 | 2nd | 49 | Kickoff | D. Bailey 39-yard FG |
| Los Angeles Rams | 5 | 1:46 | 3rd | 75 | Kickoff | A. Thielen 45-yard pass from K. Cousins |
| Los Angeles Rams | 9 | 4:35 | 4th | 58 | Missed FG | D. Bailey 40-yard FG |
| Philadelphia | 5 | 2:02 | 1st | 31 | Punt | D. Bailey 31-yard FG |
| Philadelphia | - | - | 2nd | - | Fumble | L. Joseph 64-yard fumble return |
| Philadelphia | 8 | 2:24 | 2nd | 56 | Punt | A. Thielen 3-yard pass from K. Cousins |
| Philadelphia | 91 | 2:01 | 3rd | 6 | Fumble | D. Bailey 22-yard FG |
| Philadelphia | 11 | 6:24 | 4th | 55 | Punt | D. Bailey 52-yard FG |
| Arizona | 6 | 2:45 | 1st | 75 | Kickoff | L. Murray 21-yard rush |
| Arizona | 6 | 3:23 | 1st | 12 | Fumble | D. Bailey 37-yard FG |
| Arizona | 7 | 1:13 | 2nd | 36 | Punt | D. Bailey 48-yard FG |
| Arizona | 10 | 4:54 | 3rd | 75 | Kickoff | A. Thielen 13-yard pass from K. Cousins |
| Arizona | 3 | 1:11 | 3rd | 43 | Punt | K. Cousins 7-yard rush |
| New York Jets | 4 | 1:38 | 1st | 68 | Kickoff | A. Thielen 34-yard pass from K. Cousins |
| New York Jets | 8 | 2:50 | 2nd | 27 | Punt | D. Bailey 26-yard FG |
| New York Jets | 9 | 5:06 | 3rd | 64 | Punt | L. Murray 11-yard rush |
| New York Jets | 4 | 2:06 | 3rd | 5 | Interception | D. Bailey 22-yard FG |
| New York Jets | 2 | 1:08 | 4th | 51 | Punt | L. Murray 38-yard rush |
| New York Jets | 7 | 3:17 | 4th | 61 | Interception | A. Robinson 34-yard pass from K. Cousins |
| New York Jets | 4 | 1:07 | 4th | -3 | Interception | D. Bailey 43-yard FG |

2018 VIKINGS INDIVIDUAL SINGLE GAME BESTS

VIKINGS OFFENSE

| RUSHING Yards Rushing Rushing Attempts TDs Rushing Longest Rush Longest TD Rush | 155 24 2 38t 38t | Latavius Murray vs. Arizona (10/14/18) Latavius Murray vs. Arizona (10/14/18) Latavius Murray at New York Jets (10/21/18) Latavius Murray at New York Jets (10/21/18) Latavius Murray at New York Jets (10/21/18) |
|--|------------------------------------|--|
| PASSING Yards Passing Passing Attempts Passes Completed TDs Passing Longest Pass Longest TD Pass | 425 55 40 4 75t 75t | Kirk Cousins at Green Bay (9/16/18) Kirk Cousins vs. Buffalo (9/23/18) Kirk Cousins vs. Buffalo (9/23/18) Kirk Cousins at Green Bay (9/16/18) Kirk Cousins at Green Bay (9/16/18) Kirk Cousins at Green Bay (9/16/18) |
| RECEIVING Yards Receiving Receptions Longest Reception TDs Receiving | 138 14 75t 2 | Adam Thielen at Green Bay (9/16/18) Adam Thielen vs. Buffalo (9/23/18) Stefon Diggs at Green Bay (9/16/18) Twice, last Aldrick Robinson at Los Angeles Rams (9/27/18) |

VIKINGS DEFENSE

| Interceptions | 1 | Seven times, last by multiple players at New York Jets (10/21/18) |
|-----------------------------|-----|---|
| Longest Interception Return | 52 | Harrison Smith at New York Jets (10/21/18) |
| Fumble Recoveries | 1 | Five times, last by Tom Johnson at New York Jets (10/21/18) |
| Longest Fumble Return | 64t | Linval Joseph at Philadelphia (10/7/18) |
| Forced Fumbles | 1 | Five times, last by Anthony Barr vs. Arizona (10/14/18) |
| QB Sacks | 2.0 | Danielle Hunter vs. Arizona (10/14/18) |
| Solo Tackles | 8 | Xavier Rhodes at Green Bay (9/16/18) |
| Assisted Tackles | 5 | Eric Kendricks at Green Bay (9/16/18) |
| Combined Tackles | 8 | Six times, last by Eric Kendricks at Philadelphia (10/7/18) |
| TFLs | 3 | Danielle Hunter vs. San Francisco (9/9/18) |
| QB Hurries | 8 | Twice, last by Danielle Hunter at New York Jets (10/21/18) |
| Passes Defensed | 4 | Trae Waynes at New York Jets (10/21/18) |

VIKINGS SPECIAL TEAMS

| Field Goals Made Field Goals Attempted Longest Field Goal Longest Punt Longest Punt Return Longest Kickoff Return Field Goal Block PAT Block | 3 5 52 70 20 46 | Three times, last Dan Bailey at New York Jets (10/21/18) Dan Bailey at Philadelphia (10/7/18) Dan Bailey at Philadelphia (10/7/18) Matt Wile vs. Buffalo (9/23/18) Twice, last by Marcus Sherles at New York Jets (10/21/18) Mike Hughes at Green Bay (9/16/18) |
|--|--------------------------------|---|
| Tackles | 3 | Twice, last by Roc Thomas at New York Jets (10/21/18) |
| Forced Fumble | 1 | George Iloka at New York Jets (10/21/18) |
| Fumble recoveries | - | |

2018 OPPONENT INDIVIDUAL SINGLE GAME BESTS

OPPONENTS OFFENSE

| RUSHING Yards Rushing Rushing Attempts TDs Rushing Longest Rush Longest TD Rush | 83 20 2 16 10t | Todd Gurley at Los Angeles Rams (9/27/18) Chris Ivory vs. Buffalo (9/23/18) Josh Allen vs. Buffalo (9/23/18) Ty Montgomery at Green Bay (9/16/18) Josh Allen vs. Buffalo (9/23/18) |
|--|------------------------------------|--|
| PASSING Yards Passing Passing Attempts Passes Completed TDs Passing Longest Pass Longest TD Pass | 465 42 30 5 70t 70t | Jared Goff at Los Angeles Rams (9/27/18) Twice, last Sam Darnold at New York Jets (10/21/18) Aaron Rodgers at Green Bay (9/16/18) Jared Goff at Los Angeles Rams (9/27/18) Jared Goff at Los Angeles Rams (9/27/18) Jared Goff at Los Angeles Rams (9/27/18) |
| RECEIVING Yards Receiving Receptions Longest Reception TDs Receiving | 162 10 70t 2 | Cooper Kupp at Los Angeles Rams (9/27/18) Zach Ertz at Philadelphia (10/7/18) Cooper Kupp at Los Angeles Rams (9/27/18) Cooper Kupp at Los Angeles Rams (9/27/18) |

OPPONENTS DEFENSE



OPPONENTS SPECIAL TEAMS

| Field Goals Made Field Goals Attempted Longest Field Goal Longest Punt Longest Punt Return Punt Block Longest Kickoff Return Field Goal Block PAT Block | 5 6 55 63 14 1 53 | Mason Crosby at Green Bay (9/16/18) Mason Crosby at Green Bay (9/16/18) Jason Myers at New York Jets (10/21/18) JK Scott at Green Bay (9/16/18) Dante Pettis vs. San Francisco (9/9/18) Geronimo Allison at Green Bay (9/16/18) Andre Roberts at New York Jets (10/21/18) |
|---|-------------------------------------|---|
| Tackles | 3 | Zeke Turner vs. Arizona (10/14/18) |

2018 VIKINGS & OPPONENTS SINGLE GAME BESTS

at Green Bay (9/16/18)

VIKINGS OFFENSE

| Points | 3/ | at New York Jets (10/21/18) |
|-------------------|-----|-------------------------------|
| First Downs | 25 | at Los Angeles Rams (9/27/18) |
| Total Offense | 480 | at Green Bay (9/16/18) |
| Net Yards Rushing | 195 | vs. Arizona (10/14/18) |

Net Yards Rushing 195 vs. Arizona (10/14/18) Net Yards Passing 412 at Green Bay (9/16/18)

Rushing Attempts 32 Twice, last vs. Arizona (10/14/18)

Passing Attempts 55 vs. Buffalo (9/23/18) Passes Completed 40 vs. Buffalo (9/23/18)

VIKINGS DEFENSE

| Interceptions | 3 | Twice, last at New York Jets (10/21/18) |
|-----------------------------|-----|---|
| Longest Interception Return | 52 | at New York Jets (10/21/18) |
| Longest Fumble Return | 64t | at Philadelphia (10/7/18) |
| QB Sacks | 4.0 | Twice, last vs. Arizona (10/14/18) |
| QB Hurries | 23 | Twice, last at New York Jets (10/21/18) |
| Tackles for Loss | 8 | at New York Jets (10/21/18) |
| Forced Fumbles | 1 | Five times, last vs. Arizona (10/14/18) |
| Passes Defensed | 12 | at New York Jets (10/21/18) |
| Solo Tackles | 56 | at Green Bay (9/16/18) |

73

OPPONENTS OFFENSE

Combined Tackles

| Points | 38 | at Los Angeles Rams (9/27/18) |
|-------------------|-----|---|
| First Downs | 25 | at Los Angeles Rams (9/27/18) |
| Total Offense | 556 | at Los Angeles Rams (9/27/18) |
| Net Yards Rushing | 128 | vs. Buffalo (9/23/18) |
| Net Yards Passing | 456 | at Los Angeles Rams (9/27/18) |
| Rushing Attempts | 38 | vs. Buffalo (9/23/18) |
| Passing Attempts | 42 | Twice, last at New York Jets (10/21/18) |
| Passes Completed | 30 | at Green Bay (9/16/18) |

OPPONENTS DEFENSE

| Interceptions | 1 | Three times, last vs. Arizona (10/14/18) |
|-----------------------------|-----|--|
| Longest Interception Return | 24 | at Green Bay (9/16/18) |
| Longest Fumble Return | 36t | vs. Arizona (10/14/18) |
| QB Sacks | 4.0 | Three times, last vs. Arizona (10/14/18) |
| QB Hurries | 11 | at Philadelphia (10/7/18) |
| Tackles for Loss | 11 | at New York Jets (10/21/18) |
| Forced Fumbles | 2 | vs. Buffalo (9/23/18) |
| Passes Defensed | 10 | vs. Buffalo (9/23/18) |
| Solo Tackles | 48 | at Los Angeles Rams (9/27/18) |
| Combined Tackles | 69 | vs. Arizona (10/14/18) |

| 2018 WEEK BY | WFFK | LEAHERS |
|---------------------|------|---------|
|---------------------|------|---------|

| OPPONENT 9/9 | RUSHES | RUSH YDS | RECEPT. | REC. YDS | SACKS | TACKLES |
|---------------------------|----------------|-----------------|----------------------------|------------------|---|--|
| vs. San Francisco | D.Cook (16) | L. Murray (42) | D. Cook (6) A. Thielen (6) | A. Thielen (102) | D. Hunter (1.0) H. Smith (1.0) | H. Smith (8) |
| 9/16 at Green Bay | D. Cook (10) | D. Cook (38) | | A. Thielen (131) | M. Alexander (1.0) D. Hunter (1.0) D. Parry (1.0) | E. Kendricks (8) X. Rhodes (8) A. Sendejo (8) H. Smith (8) |
| 9/23 vs. Buffalo | M. Boone (2) | M. Boone (11) | A. Thielen (14) | A. Thielen (105) | D. Hunter (1.0) H. Smith (1.0) S. Weatherly (1.0) | A. Barr (7) E. Kendricks (7) S. Weatherly (7) |
| 9/27 at Los Angeles | D. Cook (10) | K. Cousins (28) | S. Diggs (11) | A. Thielen (135) | D. Hunter (1.0) | M. Hughes (7) E. Kendricks (7) |
| 10/7 at Philadelphia | L. Murray (11) | L. Murray (42) | S. Diggs (10) | A. Thielen (116) | D. Hunter (1.0) L. Joseph (1.0) S. Weatherly (1.0 | E. Kendricks (8) |
| 10/14 vs. Arizona | L. Murray (24) | L.Murray (155) | A. Thielen (11) | A. Thielen (123) | D. Hunter (2.0) | E. Kendricks (7) H. Smith (7) |
| 10/21 at New York Jets | L. Murray (15) | L. Murray (69) | A. Thielen (9) | A. Thielen (110) | J. Holmes (1.0) J. Kearse (1.0) | E. Kendricks (7) |

10/28

vs. New Orleans

11/4

vs. Detroit

11/18

at Chicago

11/25

vs. Green Bay

12/2

at New England

12/10

at Seattle

12/16

vs. Miami

12/23

at Detroit

12/30

2018 GAME BY GAME STARTERS

VIKINGS OFFENSE

| Date/Opp. | WR | LT | LG | C | RG | RT | TE | WR/TE | QB | RB | FB/TE/WR |
|---------------------------|-----------|-------|---------|---------|---------|---------|---------|-------|---------|--------|-----------|
| 9/9 vs. San Francisco | o Thielen | Reiff | Compton | Jones | Remmers | Hill | Rudolph | Diggs | Cousins | Cook | Treadwell |
| 9/16 at Green Bay | Thielen | Reiff | Compton | Jones | Remmers | Hill | Rudolph | Diggs | Cousins | Cook | Morgan |
| 9/23 vs. Buffalo | Thielen | Reiff | Compton | Jones | Remmers | Hill | Rudolph | Diggs | Cousins | Murray | Conklin |
| 9/27 at Los Angeles | Thielen | Reiff | Compton | Elflein | Remmers | Hill | Rudolph | Diggs | Cousins | Cook | Morgan |
| 10/7 at Philadelphia | Thielen | Reiff | Compton | Elflein | Remmers | Hill | Rudolph | Diggs | Cousins | Murray | Morgan |
| 10/14 vs. Arizona | Thielen | Hill | Compton | Elflein | Remmers | O'Neill | Rudolph | Diggs | Cousins | Murray | Treadwell |
| 10/21 at New York Jets | Thielen | Hill | Compton | Elflein | Remmers | O'Neill | Rudolph | Diggs | Cousins | Murray | Treadwell |

10/28 vs. New Orleans

11/4 vs. Detroit

11/18 at Chicago

11/25 vs. Green Bay

12/2 at New England

12/10 at Seattle

12/16 vs. Miami

12/30 vs. Chicago

VIKINGS DEFENSE

| Date/Opp. | LE | DT | NT | RE | SLB | MLB | WLB/DB | LCB | RCB | FS | SS |
|---------------------------|--------|------------|------------|-----------|------|-----------|-----------|--------|--------|-------|----------------|
| 9/9 vs. San Francisco | Hunter | Richardson | Joseph | Griffen | Barr | Kendricks | Gedeon | Waynes | Rhodes | Smith | Sendejo |
| 9/16 at Green Bay | Hunter | Richardson | Joseph | Griffen | Barr | Kendricks | Alexander | Waynes | Rhodes | Smith | <u>Sendejo</u> |
| 9/23 vs. Buffalo | Hunter | Richardson | Joseph | Weatherly | Barr | Kendricks | Alexander | Waynes | Rhodes | Smith | <u>Sendejo</u> |
| 9/27 at Los Angeles | Hunter | Richardson | Joseph | Weatherly | Barr | Kendricks | Hughes | Waynes | Rhodes | Smith | <u>Sendejo</u> |
| 10/7 at Philadelphia | Hunter | Richardson | Joseph | Weatherly | Barr | Kendricks | Alexander | Hughes | Rhodes | Smith | <u>Sendejo</u> |
| 10/14 vs. Arizona | Hunter | Richardson | Joseph | Weatherly | Barr | Kendricks | Alexander | Waynes | Rhodes | Smith | lloka |
| 10/21 at New York Jets | Hunter | Richardson | J. Johnson | Weatherly | Barr | Kendricks | Gedeon | Waynes | Rhodes | Smith | lloka |

10/28 vs. New Orleans

11/4 vs. Detroit

11/18 at Chicago

11/25 vs. Green Bay

12/2 at New England

12/10 at Seattle

12/16 vs. Miami

12/23 at Detroit

2018 LONG PLAYS

RUSHES OF 15+ YARDS (10)

- Latavius Murray vs. Arizona (10/14/18)
- 28 Latavius Murray vs. Arizona (10/14/18)
- 26 Latavius Murray vs. Arizona (10/14/18)
- 23 Roc Thomas at New York Jets (10/21/18)
- 21 Latavius Murray at New York Jets (10/21/18)
- Latavius Murray vs. Arizona (10/14/18) 21
- 20 Mike Boone vs. Arizona (10/14/18)
- 20 Stefon Diggs at Philadelphia (10/8/18)
- Kirk Cousins at Los Angeles Rams (9/27/18) 19
- Dalvin Cook vs. San Francisco (9/9/18)

CATCHES OF 20+ YARDS (23)

- Stefon Diggs from Kirk Cousins at Green Bay (9/16/18)
- Adam Thielen from Kirk Cousins at Philadelphia (10/8/18) 68 45t
- Adam Thielen from Kirk Cousins at Los Angeles Rams (9/27/18)
- 38t Latavius Murray at New York Jets (10/21/18)
- 34t Adam Thielen from Kirk Cousins at New York Jets (10/21/18)
- 34t Aldrick Robinson from Kirk Cousins at New York Jets (10/21/18)
- 34 Stefon Diggs from Kirk Cousins at Los Angeles Rams (9/27/18)
- Adam Thielen from Kirk Cousins vs. San Francisco (9/9/18) 34
- 27 Adam Thielen from Kirk Cousins at Los Angeles Rams (9/27/18)
- 25 Stefon Diggs from Kirk Cousins at Philadelphia (10/8/18) 25 Adam Thielen from Kirk Cousins at Green Bay (9/16/18)
- Adam Thielen from Kirk Cousins at Philadelphia (10/8/18) 24
- 24 Stefon Diggs from Kirk Cousins at Philadelphia (10/8/18)
- 24 Kyle Rudolph from Kirk Cousins at Los Angeles Rams (9/27/18)
- 24 Stefon Diggs from Kirk Cousins at Los Angeles Rams (9/27/18)
- 24 Dalvin Cook from Kirk Cousins at Green Bay (9/16/18)
- 24 Dalvin Cook from Kirk Cousins at Green Bay (9/16/18)
- 23 Brandon Zylstra from Kirk Cousins at New York Jets (10/21/18) 23 Kyle Rudolph from Kirk Cousins at Green Bay (9/16/18)
- 22t Adam Thielen from Kirk Cousins at Green Bay (9/16/18)
- 22t Stefon Diggs from Kirk Cousins vs. San Francisco (9/9/18)
- 21 Adam Thielen from Kirk Cousins at New York Jets (10/21/18)
- Adam Thielen from Kirk Cousins at Green Bay (9/16/18)

PASSES OF 20+ YARDS (23)

- 751 Kirk Cousins to Stefon Diggs at Green Bay (9/16/18)
- 68 Kirk Cousins to Adam Thielen at Philadelphia (10/8/18)
- Kirk Cousins to Adam Thielen at Los Angeles Rams (9/27/18) 45t
- Kirk Cousins to Adam Thielen at New York Jets (10/21/18) 34t
- 34t Kirk Cousins to Aldrick Robinson at New York Jets (10/21/18)
- Kirk Cousins to Stefon Diggs at Los Angeles Rams (9/27/18) 34
- Kirk Cousins to Adam Thielen at Green Bay (9/16/18) 34
- 37 Kirk Cousins to Adam Thielen at Los Angeles Rams (9/27/18)
- 25 Kirk Cousins to Stefon Diggs at Philadelphia (10/8/18)
- 25 Kirk Cousins to Adam Thielen at Green Bay (9/16/18)
- 24 Kirk Cousins to Adam Thielen at Philadelphia (10/8/18)
- 24 Kirk Cousins to Stefon Diggs at Philadelphia (10/8/18) 24
- Kirk Cousins to Kyle Rudolph at Los Angeles Rams (9/27/18) 24 Kirk Cousins to Stefon Diggs at Los Angeles Rams (9/27/18)
- 24 Kirk Cousins to Dalvin Cook at Green Bay (9/16/18)
- 24 Kirk Cousins to Dalvin Cook at Green Bay (9/16/18)
- 23 Kirk Cousins to Brandon Zylstra at New York Jets (10/21/18)
- Kirk Cousins to Kyle Rudolph at Green Bay (9/16/18) 23
- Kirk Cousins to Adam Thielen vs. San Francisco (9/9/18) 22t Kirk Cousins to Stefon Diggs vs. San Francisco (9/9/18) 22t
- Kirk Cousins to Adam Thielen at New York Jets (10/21/18) 21 20
 - Kirk Cousins to Adam Thielen at Green Bay (9/16/18)

INTERCEPTION RETURNS OF 10+ YARDS (4)

- 52 Harrison Smith at New York Jets (10/21/18)
- 28t Mike Hughes vs. San Francisco (9/9/18)
- 24 Trae Waynes at New York Jets (10/21/18) Harrison Smith vs. San Francisco (9/9/18)

LONG FIELD GOALS OF 40+ YARDS (5)

- Dan Bailey at Philadelphia (10/8/18) 52
- Dan Bailey vs. Arizona (10/14/18)
- Daniel Carlson vs. San Francisco (9/9/18)
- 43 Dan Bailey at New York Jets (10/21/18) Dan Bailey at Los Angeles Rams (9/27/18)

LONG TOUCHDOWNS OF 15+ YARDS (8)

- 75t Stefon Diggs from Kirk Cousins at Green Bay (9/16/18)
- 45t Adam Thielen from Kirk Cousins at Los Angeles Rams (9/27/18)
- 38t Latavius Murray at New York Jets (10/21/18)
- Adam Thielen from Kirk Cousins at New York Jets (10/21/18) 34t Aldrick Robinson from Kirk Cousins at New York Jets (10/21/18)
- 22t Stefon Diggs from Kirk Cousins vs. San Francisco (9/9/18)
- Adam Thielen from Kirk Cousins at Green Bay (9/16/18) 22t
- 21t Latavius Murray vs. Arizona (10/14/18)

PUNTS OF 50+ YARDS (12)

- 70 Matt Wile vs. Buffalo (9/23/18)
- Matt Wile at New York Jets (10/21/18)
- 63 Matt Wile at New York Jets (10/21/18)
- 60 Matt Wile vs. Buffalo (9/23/18)
- 58 Matt Wile vs. Buffalo (9/23/18)
- 58 Matt Wile at Green Bay (9/16/18)
- 56 Matt Wile vs. San Francisco (9/9/18)
- 53 Matt Wile at New York Jets (10/21/18)
- 53 Matt Wile at New York Jets (10/21/18) Matt Wile at Green Bay (9/16/18) 52
- Matt Wlle vs. Arizona (10/14/18) 51
- Matt Wile vs. Arizona (10/14/18)

2018 GAMEDAY INACTIVES

VS. SAN FRANCISCO (9/9)

CB Mackensie Alexander, RB Mike Boone, T Aviante Collins, C Pat Elflein, DT Jayln Holmes, QB Kyle Sloter, RB Roc Thomas

AT GREEN BAY (9/16)

RB Mike Boone, DE Tashawn Bower, C Pat Elflein, DT Jayln Holmes, QB Kyle Sloter, RB Roc Thomas, G Bryan Witzmann

VS. BUFFALO (9/23)

RB Dalvin Cook, DE Everson Griffen, DT Jayln Holmes, TE David Morgan, CB Marcus Sherels, QB Kyle Sloter, G Bryan Witzmann

AT LOS ANGELES RAMS (9/27)

DE Everson Griffen, S Anthony Harris, DT Jayln Holmes, DT T. Johnson, CB Marcus Sherels, QB Kyle Sloter, G Bryan Witzmann

AT PHILADELPHIA (10/7)

DE Tashawn Bower, RB Dalvin Cook, LB Devante Downs, DE Everson Griffen, CB Marcus Sherels, QB Kyle Sloter, CB Trae Waynes

VS. ARIZONA (10/14)

DE Tashawn Bower, RB Dalvin Cook, LB Devante Downs, DE Everson Griffen, S Andrew Sendejo, QB Kyle Sloter, T Riley Reiff

AT NEW YORK JETS (10/21)

RB Dalvin Cook, LB Devante Downs, DE Everson Griffen, DT Lival Joseph, T Riley Reiff, S Andrew Sendejo, QB Kyle Sloter

VS. NEW ORLEANS SAINTS (10/28)

VS. DETROIT (11/4)

AT CHICAGO (11/18)

VS. GREEN BAY (11/25)

AT NEW ENGLAND (12/2)

AT SEATTLE SEAHAWKS (12/10)

VS. MIAMI (12/16)

AT DETROIT (12/23)

VS. CHICAGO (12/30)

VIKINGS 24, 49ERS 16

At U.S. Bank Stadium, September 9, 2018 Attendance – 66, 673

| | | 1 | 2 | 3 | 4 | ОТ | Total |
|----------|---------------------|---|---|----|---|----|-------|
| VISITOR: | San Francisco 49ers | 0 | 3 | 10 | 3 | 0 | 16 |
| HOME: | Minnesota Vikings | 3 | 7 | 14 | 0 | 0 | 24 |

- Scoring Plays

| Team | Qtr | Time | Play Description (Extra Point) (Drive Info) | Visitor | Home |
|--------------|------------|-------|--|---------|----------|
| Vikings | 1 | 3:56 | D.Carlson 48 yd. Field Goal (7-40, 3:21) | 0 | 3 |
| Vikings | 2 | 13:39 | S.Diggs 22 yd. pass from K.Cousins (D.Carlson kick) (6-53, 2:32) | 0 | 10 |
| 49ers | 2 | 11:42 | R.Gould 42 yd. Field Goal (7-51, 1:57) | 3 | 10 |
| Vikings | 3 | 10:41 | M.Hughes 28 yd. interception return (D.Carlson kick) | 3 | 17 |
| 49ers | 3 | 9:15 | R.Gould 33 yd. Field Goal (5-60, 1:26) | 6 | 17 |
| Vikings | 3 | 4:22 | K.Rudolph 11 yd. pass from K.Cousins (D.Carlson kick) (9-75, 4:53) | 6 | 24 |
| 49ers | 3 | 0:31 | D.Pettis 22 yd. pass from J.Garoppolo (R.Gould kick) (7-75, 3:51) | 13 | 24 |
| 49ers | 4 | 8:09 | R.Gould 22 yd. Field Goal (11-82, 5:34) | 16 | 24 |
| Paid Attenda | nce: 66.67 | 3 | | Tir | me: 3:12 |

Paid Attendance: 66,673

| | 49ERS | VIKINGS |
|--------------------|---------|---------|
| First Downs | 20 | 19 |
| Rushes/Yards | 25/90 | 32/116 |
| Passing Yards | 261 | 244 |
| Punt Return/Yards | 2/14 | 3/7 |
| KO Return/Yards | 0/0 | 0/0 |
| Passes (A-C-I) | 33-15-3 | 36-20-0 |
| Times Sacked/Yards | 3-24 | 3-17 |
| Punts | 4 | 6 |
| Fumbles/Lost | 2-1 | 1-1 |
| Penalties/Yards | 6-52 | 7-52 |
| Possession Time | 28:51 | 31:09 |

PASSING

VIKINGS – K. Cousins 20-36-244, 55.6%, 2 TD, 0 INT - 95.1 **49ERS** – J. Garoppolo 15-33-261, 45.5%, 1 TD, 3 INT - 45.1

RUSHING

VIKINGS – L.Murray 11-42, D. Cook 16-40, K. Cousins 4-26, S. Diggs 1-8 **49ERS** – M. Breida 11-46, A. Morris 12-38, J. Garoppolo 2-6

RECEIVING

VIKINGS – A. Thielen 6-102, D. Cook 6-55, S. Diggs 3-43-1 TD, L. Treadwell 2-18, K. Rudolph 1-11-1 TD, D. Morgan 1-9, T. Conklin 1-6 **49ERS** – G. Kittle 5-90, T. Taylor 4-28, D. Pettis 2-61-1 TD, P. Garcon 2-21, K. Juszczyk 1-56, M. Breida 1-5

SACKS

VIKINGS – D. Hunter 1.0, H. Smith 1.0, E. Griffen 0.5, S. Richardson 0.5 **49ERS** – D. Buckner 2.5, R. Blair 0.5

TACKLES

VIKINGS – H. Smith 7-1-8, L. Joseph 6-1-7, S. Richardson 4-3-7, B. Gedeon 5-0-5, E. Kendricks 4-1-5, A. Barr 2-3-5, D. Hunter 1-4-5, E. Griffen 1-3-4, M. Hughes 3-0-3, X. Rhodes 2-1-3, A. Sendejo 2-1-3, T. Waynes 2-0-2, J. Johnson 0-2-2, H. Hill 1-0-1, J. Kearse 1-0-1

49ERS - F. Warner 11-1-12, D. Buckner 3-4-7, J. Tartt 5-1-6, B. Coyle 4-2-6, A. Colbert 4-1-5, A. Armstead 3-2-5, E. Lee 3-1-4, K. Williams 3-0-3, C. Marsh 3-0-3, E. Mitchell 1-2-3, R. Blair 1-1-2, R. Sherman 0-2-2, S. Day 1-0-1, J. Ward 1-0-1, D. Jones 1-0-1, A. Witherspoon 0-1-1, S. Thomas 0-1-1

INTERCEPTIONS

VIKINGS – M. Hughes 1-28-1 TD, X. Rhodes 1-3, H. Smith 1-14 **49ERS** – None

- Minnesota has won its 3rd consecutive regular-season opening game, and 2nd straight season opener at home.
- Head Coach Mike Zimmer now holds a 4-1 record on opening day and a 2-0 record at home on kickoff weekend.
- Minnesota has won its 3rd consecutive regular-season opening game, and 2nd straight season opener at home.
- Head Coach Mike Zimmer now holds a 4-1 record on opening day and a 2-0 record at home on kickoff weekend. The Vikings outscored opponents 115-77 in Week 1 with Zimmer at the helm.
- The Vikings grabbed 3 INTs in today's competition. The team accomplished this 2 times last season, vs. the Bucaneers (9/24/17) and vs. the Packers (10/15/17). The last time Minnesota recorded 3 or more INTs in Week 1 was in 2003 (4 INTs).
- Rookie K **Daniel Carlson** notched his first career field goal, hitting from 48 yards out to put the 1st points of the game on the board. Carlson also kicked 3 successful extra points.
- QB Kirk Cousins threw his 1st TD as a Viking, tallying his 100th career passing TD on a 22-yard pass to WR Stefon Diggs.
- DT Sheldon Richardson tallied his 1st half-sack as a Viking, finishing with 6 total tackles (4 solo).
- Rookie TE Tyler Conklin caught his first career pass, a 6-yd reception from Cousins.
- CB **Mike Hughes** joined S **Harrison Smith** and LB **Eric Kendricks** as current Vikings that have tallied a defensive
 TD in an opening day game.
- S Harrison Smith recorded his 10th career sack. This
 marks the most careeer sacks by a DB in Vikings history,.
- WR Adam Thielen totaled 6 catches for 102 yards, marking the 2nd consecutive year he has recorded 100 or more yards in the team's Week 1 game.

VIKINGS 29, PACKERS 29

At Lambeau Field, September 16, 2018

| Attendance - 7 | endance – 78,461 1 | | | | 4 | ОТ | Total |
|----------------|---------------------------|---|----|---|----|----|-------|
| VISITOR: | Minnesota Vikings | 7 | 0 | 0 | 22 | 0 | 29 |
| HOME: | Green Bay Packers | 7 | 10 | 3 | 9 | 0 | 29 |

Scoring Plays

| Team | Qtr | Time | Play Description (Extra Point) (Drive Info) | Visitor | Home |
|---------------|------------|-------|--|---------|----------|
| Packers | 1 | 7:28 | J.Jackson blocked punt recovery in end zone (M.Crosby kick) | 0 | 7 |
| Vikings | 1 | 3:04 | L.Treadwell 14 yd. pass from K.Cousins (D.Carlson kick) (8-57, 4:24) | 7 | 7 |
| Packers | 2 | 12:28 | D.Adams 9 yd. pass from A.Rodgers (M.Crosby kick) (11-75, 5:36) | 7 | 14 |
| Packers | 2 | 0:00 | M.Crosby 37 yd. Field Goal (5-43, 1:37) | 7 | 17 |
| Packers | 3 | 6:32 | M.Crosby 40 yd. Field Goal (10-67, 5:04) | 7 | 20 |
| Vikings | 4 | 14:17 | S.Diggs 3 yd. pass from K.Cousins (D.Carlson kick) (9-71, 4:02) | 14 | 20 |
| Packers | 4 | 7:35 | M.Crosby 31 yd. Field Goal (10-62, 6:42) | 14 | 23 |
| Vikings | 4 | 7:18 | S.Diggs 75 yd. pass from K.Cousins (D.Carlson kick) (2-75, 0:17) | 21 | 23 |
| Packers | 4 | 2:13 | M.Crosby 48 yd. Field Goal (10-39, 5:05) | 21 | 26 |
| Packers | 4 | 1:45 | M.Crosby 36 yd. Field Goal (45, 0:19) | 21 | 29 |
| Vikings | 4 | 0:31 | A.Thielen 22 yd. pass from K.Cousins (K.Cousins-S.Diggs pass) (8-75, 1:14) | 29 | 29 |
| Paid Attendar | nce: 78,46 | 51 | | Tin | ne: 3:37 |

| | PACKERS | VIKINGS |
|--------------------|----------------|---------|
| First Downs | 24 | 24 |
| Rushes/Yards | 24/98 | 18/68 |
| Passing Yards | 281 | 425 |
| Punt Return/Yards | 2/0 | 1/13 |
| KO Return/Yards | 1/8 | 2/74 |
| Passes (A-C-I) | 42-30-0 | 48-35-1 |
| Times Sacked/Yards | 4-28 | 2-13 |
| Punts | 5 | 5 |
| Fumbles/Lost | 2-0 | 0-0 |
| Penalties/Yards | 7-54 | 8-70 |
| Possession Time | 38:08 | 31:52 |

PASSING

VIKINGS – K. Cousins 48-35-425, 72.9%, 4 TD, 1 INT - 118.8 **PACKERS** – A. Rodgers 42-30-281, 71.4%, 1 TD, 0 INT - 97.4

RUSHING

VIKINGS – D. Cook 10-38, L. Murray 4-19, K. Cousins 2-5, C. Ham 1-5, S. Diggs 1-1

PACKERS – J. Williams 16-59, T. Montgomery 5-31, A. Rodgers 3-8

RECEIVING

VIKINGS – A. Thielen 12-131-1 TD, S. Diggs 9-128-2 TD, K. Rudolph 7-72, D. Cook 3-52, L. Treadwell 2-23, D. Morgan 2-19

PACKERS – D. Adams 8-64- 1 TD, J. Graham 6-95, G. Allison 6-64, R. Cobb 4-30, J. Williams 3-12, T. Montgomery 1-9, L. Kendricks 1-4, M. Valdes-Scantling 1-3

SACKS

VIKINGS – M. Alexander 1.0, D. Hunter 1.0, D. Parry 1.0, E. Griffen 0.5, S. Richardson 0.5

PACKERS - K. Clark 1.0, J. Alexander 0.5, R. Gilbert 0.5

TACKLES

VIKINGS – X. Rhodes 8-0-8, A. Sendejo 7-1-8, H. Smith 6-2-8, E. Kendricks 3-5-8, M. Alexander 7-0-7, A. Barr 4-2-6, D. Hunter 4-2-6, L. Joseph 4-2-6, T. Waynes 5-0-5, E. Griffen 3-0-3, S. Weatherly 2-0-2, D. Parry 1-1-2, S. Richardson 0-2-2, M. Hughes 1-0-1, J. Johnson 1-0-1 PACKERS – B. Martinez 5-4-9, J. Alexander 6-1-7, K. Brice 4-2-6, T. Williams 5-0-5, K. Clark 2-2-4, A. Morrison 1-3-4, H. Clinton-Dix 3-0-3, J. Jackson 3-0-3, k. Toomer 3-0-3, J. Whitehead 2-1-3, C. Matthews 2-1-3, K. King 1-2-3, D. Lowry 2-0-2, N. Perry 2-0-2, D. House 1-1-2, M. Wilkerson 1-0-1, K. Fackrell 1-0-1, R. Gilbert 0-1-1

INTERCEPTIONS

VIKINGS – None

PACKERS - H. Clinton-Dix 1-24

- WR Stefon Diggs records career-long catch with a 75-yarder from QB Kirk Cousins.
- WR Diggs has had at least one TD in the last four contests versus Green Bay.
- DT David Parry recorded his first sack as a member of the Vikings.
- CB Mike Hughes 1st career KR went for 46 yards, the teams season-long.
- WR Laquon Treadwell recorded his first NFL TD on a 14-yard pass from Kirk Cousins.
- The WR duo of Adam Thielen and Stefon Diggs both record 100+ yard games, the first since Jarius Wright and Charles Johnson in 2014.
- QB Kirk Cousins' 48 pass attempts rank 4th in the team's history versus Green Bay and his 35 completions rank 2nd.
- WR Adam Thielen tied his own record against Green Bay with the most receptions with 12.
- QB Kirk Cousins' four TDs rank second in a single game against the Packers.
- This game was the 8th time the teams have played in overtime and 3rd time the game has resulted in a tie.
 The last tie was also at Green Bay (11/24/13).

BILLS 27, VIKINGS 6

At U.S. Bank Stadium, September 23, 2017 Attendance – 66,800

| | | _ | 2 | 3 | - | O1 | iotai |
|----------|-------------------|----|----|---|---|----|-------|
| VISITOR: | Buffalo Bills | 17 | 10 | 0 | 0 | 0 | 27 |
| HOME: | Minnesota Vikings | 0 | 0 | 0 | 6 | 0 | 6 |

| | Scoring Plays — | | | | |
|-------------|-----------------|-------|---|---------|----------|
| Team | Qtr | Time | Play Description (Extra Point) (Drive Info) | Visitor | Home |
| Bills | 1 | 10:01 | J.Allen 10 yd. run (S.Hauschka kick) (9-75, 4:59) | 7 | 0 |
| Bills | 1 | 7:24 | S.Hauschka 30 yd. Field Goal (4-4, 1:57) | 10 | 0 |
| Bills | 1 | 5:09 | J.Croom 26 yd. pass from J.Allen (S.Hauschka kick) (2-25, 0:48) | 17 | 0 |
| Bills | 2 | 12:14 | J.Allen 1 yd. run (S.Hauschka kick) (11-65, 5:45) | 24 | 0 |
| Bills | 2 | 6:16 | S.Hauschka 50 yd. Field Goal (8-17, 3:46) | 27 | 0 |
| Vikings | 4 | 2:59 | K.Rudolph 4 yd. pass from K.Cousins (pass failed) (13-92, 4:20) | 27 | 6 |
| Paid Attend | lance: 66,80 | 00 | | Tir | me: 3:06 |

| | BILLS | VIKINGS |
|--------------------|---------|---------|
| First Downs | 16 | 21 |
| Rushes/Yards | 38/128 | 6/14 |
| Passing Yards | 196 | 296 |
| Punt Return/Yards | 1/13 | 1/0 |
| KO Return/Yards | 0/0 | 4/82 |
| Passes (A-C-I) | 22-15-0 | 55-40-1 |
| Times Sacked/Yards | 2-12 | 0-0 |
| Punts | 6 | 5 |
| Fumbles/Lost | 3-0 | 4-2 |
| Penalties/Yards | 12-84 | 6-59 |
| Possession Time | 35:45 | 24:15 |

PASSING

VIKINGS – K. Cousins 40-55-296, 72.7%, 1 TD, 1 INT-83.6 **BILLS** – J. Allen 15-22-196, 68.2%, 1 TD, 0 INT-111.2

RUSHING

VIKINGS – M. Boone 2-11, K. Cousins 2-2, L. Murray 2-1 **BILLS** – C. Ivory 20-56, J. Allen 10-29-2 TDs, M. Murphy 8-33

RECEIVING

VIKINGS – A. Thielen 14-105, K. Rudolph 5-48-1 TD, C. Ham 5-47, L. Murray 5-30, L. Treadwell 4-33, S. Diggs 4-17, A. Robinson 1-9, T. Conklin 1-7, M. Boone 1-0

BILLS – C. Ivory 3-70, K. Benjamin 3-29, A. Holmes 3-29, C. Clay 2-18, J. Croom 1-26-1 TD, Z. Jones 1-17, R. McCloud 1-6, M. Murphy 1-1

SACKS

VIKINGS – D. Hunter 1.0, H. Smith 1.0, S. Weatherly 1.0 BILLS – J. Hughes 1.0, M. Milano 1.0, T. Murphy 1.0, K. Williams 1.0

TACKLES

VIKINGS – E. Kendricks 5-2-7, S. Weatherly 5-2-7, A. Barr 4-3-7, T. Bower 4-2-6, L. Joseph 2-4-6, D. Hunter 5-0-5, H. Smith 4-1-5, A. Sendejo 4-1-5, M. Hughes 1-3-4, S. Richardson 2-1-3, M. Alexander 2-1-3, X. Rhodes 2-0-2, T. Johnson 2-0-2, T. Waynes 1-0-1, B. Gedeon 1-0-1 **BILLS** – T. Edmonds 7-3-10, M. Hyde 7-1-8, M. Milano 4-4-8, R. Bush 6-0-6, T. Johnson 4-2-6, J. Poyer 2-3-5, T. White 4-0-4, T. Murphy 2-0-2, R. Lewis 2-0-2, J. Hughes 1-0-1, K. Williams 1-0-1, R. Humber 1-0-1, E. Yarbrough 1-0-1,

L. Alexander 0-1-1 INTERCEPTIONS

VIKINGS – NONE BILLS – M. Milano 1-0

- DE Stephen Weatherly notched his 1st career sack in his 1st career start.
- S **Harrison Smith** snagged his 2nd sack and 1st forced fumble of the season.
- WR Adam Thielen's 14-reception performance is the 1st time in his career that Thielen recorded 10 or more catches in back-to-back games. Thielen finished with 105 yards, marking the 1st time in his career recording 100 or more receiving yards in 3 consecutive games.
- WR Aldrick Robinson 9-yard reception marks his 1st catch as a Viking.
- With 5 receptions for 47 yards, C.J Ham posts the most receptions and yards in a single game in his career.
- WR Laquon Treadwell tied his career-high reception total of 3 grabs.
- TE Kyle Rudolph recorded his 2nd touchdown of the season and 39th of his career.

RAMS 38, VIKINGS 31

At Los Angeles Memorial Coliseum, September 27, 2018 Attendance – 72 027

| receriaariee | , 2,02, | 1 | 2 | 3 | 4 | ОТ | Total |
|--------------|-------------------|---|----|----|---|----|-------|
| VISITOR: | Minnesota Vikings | 7 | 13 | 8 | 3 | 0 | 31 |
| HOME: | Los Angeles Rams | 7 | 21 | 10 | 0 | 0 | 38 |

| Scoring Plays |
|-----------------------------------|
|-----------------------------------|

| Team | Qtr | Time | Play Description (Extra Point) (Drive Info) | Visitor | Home |
|--------------|-------------|-------|---|---------|----------|
| Vikings | 1 | 7:55 | A.Robinson 16 yd. pass from K.Cousins (D.Bailey kick) (13-75, 7:05) | 7 | 0 |
| Rams | 1 | 1:55 | T.Gurley 8 yd. pass from J.Goff (S.Ficken kick) (12-75, 6:00) | 7 | 7 |
| Vikings | 2 | 10:05 | D.Bailey 37 yd. Field Goal (12-56, 6:50) | 10 | 7 |
| Rams | 2 | 9:28 | C.Kupp 70 yd. pass from J.Goff (S.Ficken kick) (2-75, 0:37) | 10 | 14 |
| Vikings | 2 | 8:04 | A.Robinson 17 yd. pass from K.Cousins (D.Bailey kick) (3-75, 1:24) | 17 | 14 |
| Rams | 2 | 3:47 | C.Kupp 19 yd. pass from J.Goff (S.Ficken kick) (4-71, 1:50) | 17 | 21 |
| Rams | 2 | 1:26 | B.Cooks 47 yd. pass from J.Goff (S.Ficken kick) (2-73, 0:15) | 17 | 28 |
| Vikings | 2 | 0:02 | D.Bailey 39 yd. Field Goal (9-49, 1:24) | 20 | 28 |
| Rams | 3 | 5:21 | S.Ficken 34 yd. Field Goal (6-68, 3:01) | 20 | 31 |
| Vikings | 3 | 3:35 | A.Thielen 45 yd. pass from K.Cousins (K.Cousins-L.Murray pass) (5-75, 1:46) | 28 | 31 |
| Rams | 3 | 1:09 | R.Woods 31 yd. pass from J.Goff (S.Ficken kick) (5-75, 2:26) | 28 | 38 |
| Vikings | 4 | 3:46 | D.Bailey 40 yd. Field Goal (9-58, 4:35) | 31 | 38 |
| Paid Attenda | nce: 72,027 | 7 | | Tin | ne: 3:07 |

| | VIKINGS | RAMS |
|--------------------|---------|---------|
| First Downs | 25 | 25 |
| Rushes/Yards | 17/54 | 20/100 |
| Passing Yards | 422 | 465 |
| Punt Return/Yards | 0/0 | 1/4 |
| KO Return/Yards | 0/0 | 3/53 |
| Passes (A-C-I) | 50-36-0 | 34-26-0 |
| Times Sacked/Yards | 4/30 | 1/9 |
| Punts | 4 | 2 |
| Fumbles/Lost | 1/1 | 1/0 |
| Penalties/Yards | 4/35 | 2/15 |
| Possession Time | 32:14 | 27:46 |

PASSING

VIKINGS – K. Cousins 50-36-422, 72.0%, 3 TD, 0 INT - 117.2 **LIONS** – J. Goff 33-26-465, 78.8%, 5 TD, 0 INT - 158.3

RUSHING

VIKINGS – K. Cousins 4-28, D. Cook 10-20, R. Thomas 1-4, L. Murray 2-2 **RAMS** – T. Gurley 17-83, B. Cooks 1-10, J. Goff 2-7

RECEIVING

VIKINGS – S. Diggs 11-123, A. Thielen 8-135-1 TD, K. Rudolph 5-57, L. Treadwell 4-47, A. Robinson 2-33-2 TD, L. Murray 2-16, C. Ham 2-7, D. Morgan 1-3, M. Boone 1-1

RAMS – C. Kupp 9-162-2 TD, B. Cooks 7-116-1 TD, R. Woods 5-101-1 TD, T. Gurley 4-73-1 TD, G. Everett 1-13

SACKS

VIKINGS - D. Hunter 1.0

RAMS – A. Donald 2.0, J. Franklin 1.0, N. Suh 1.0

TACKLES

VIKINGS – M. Hughes 7-0-7, E. Kendricks 7-0-7, S. Richardson 4-2-6, D. Hunter 3-3-6, A. Sendejo 3-2-5, L. Joseph 2-3-5, A. Barr 3-1-4, S. Weatherly 1-3-4, H. Smith 2-0-2, T. Waynes 2-0-2, M. Alexander 1-1-2, H. Hill 1-0-1, J. Kearse 1-0-1, X. Rhodes 1-0-1, J. Johnson 0-1-1

RAMS – J. Johnson 6-5-11, C. Littleton 5-4-9, R. Wilson 7-0-7, M. Peters 6-0-6, M. Christian 5-1-6, L. Joyner 5-1-6, A. Donald 3-2-5, S. Shields 3-1-4, N. Robey 3-0-3, M. Brockers 1-2-3, N. Suh 2-0-2, S. Ebukam 1-1-2, J. Franklin 1-0-1, M. Longacre 1-0-1

INTERCEPTIONS VIKINGS – NONE RAMS – NONE

- WR Aldrick Robinson scored the 1st points of the matchup with a 16-yard TD reception, recording his first TD as a Viking and 10th career score. Robinson's last TD was against the Rams (12/31/17).
- On his 2nd and 3rd catch as a Viking, Robinson scores 2 TDs, recording Minnesota's 2nd TD of the game. Robinson connected from QB Kirk Cousins on a 16-yard pass. Robinson's 2 1st-half TDs tallied his 1st-career multiscoring game.
- QB Kirk Cousins' 8 TD passes are tied for the 3rd most in Vikings history through 4 games to start the season.
- K Dan Bailey kicks his 1st extra points and field goals as a Viking, totaling to 278 career PATs and 191 field goals made.
- TE **Kyle Rudolph** now has 340 career receptions, 8th most in team history.
- DE **Danielle Hunter** now has a streak of 4 straight games with a sack, a new career high, totaling 29.5 career sacks.
- QB Kirk Cousins set a team record for the most passing yards through the team's 1st 4 games with 1,387 yards, surpassing Daunte Culpepper 1,341 (2004).
- Cousins' 19-yard rush was his longest of the season and tied his career-long rush.
- Rookie RB **Roc Thomas** tallied his 1st career rushing attempt, a 4-yard gain.
- Thielen has set a team record for the most receiving yards through the first 4 games of the season with 473 receiving yards. Randy Moss previously held the record with 434 in 2003.
- Thielen now has 4 straight games of at least 5 catches and at least 100 yards, tying the team record held by Randy Moss (2 times), Cris Carter and Jake Reed.
- Tonight marks only the 2nd time ever WR duo Thielen and Diggs both recorded over 100 receiving yards in the same game, with the 1st time happening Week 2 (9/16/18) at Green Bay.

VIKINGS 23, EAGLES 21

At Lincoln Financial Field October 8, 2018

| Attendance – 69 | ,696 | 1 | 2 | 3 | 4 | ОТ | Total |
|-----------------|---------------------|---|----|---|----|----|-------|
| VISITOR: | Minnesota Vikings | 3 | 14 | 3 | 3 | 0 | 23 |
| HOME: | Philadelphia Eagles | 0 | 3 | 3 | 15 | 0 | 21 |

| | | | Scoring Plays | | |
|---------|-----|-------|--|---------|------|
| Team | Qtr | Time | Play Description (Extra Point) (Drive Info) | Visitor | Home |
| Vikings | 1 | 5:02 | D.Bailey 37 yd. Field Goal (5-31, 2:02) | 3 | 0 |
| Eagles | 2 | 12:24 | J.Elliott 30 yd. Field Goal (5-55, 2:11) | 3 | 3 |
| Vikings | 2 | 4:12 | L.Joseph 64 yd. fumble return (D.Bailey kick) | 10 | 3 |
| Vikings | 2 | 0:21 | A.Thielen 3 yd. pass from K.Cousins (D.Bailey kick) (8-56, 2:24) | 17 | 3 |
| Vikings | 3 | 7:32 | D.Bailey 22 yd. Field Goal (6-91, 2:01) | 20 | 3 |
| Eagles | 3 | 2:57 | J.Elliott 28 yd. Field Goal (8-67, 4:35) | 20 | 6 |
| Eagles | 4 | 12:05 | W.Smallwood 12 yd. pass from C.Wentz (W.Smallwood run) (10-66, 4:14) | 20 | 14 |
| Vikings | 4 | 2:47 | D.Bailey 52 yd. Field Goal (11-55, 6:24) | 23 | 14 |
| Eagles | 4 | 1:09 | Z.Ertz 7 yd. pass from C.Wentz (J.Elliott kick) (7-75, 1:38) | 23 | 21 |

Paid Attendance: 69,696

| | VIKINGS | EAGLES |
|--------------------|---------|---------------|
| First Downs | 19 | 21 |
| Rushes/Yards | 23/77 | 17/81 |
| Passing Yards | 301 | 311 |
| Punt Return/Yards | 2/2 | 0/0 |
| KO Return/Yards | 0/0 | 4/86 |
| Passes (A-C-I) | 37-30-0 | 35-24-0 |
| Times Sacked/Yards | 1-3 | 3-28 |
| Punts | 2 | 4 |
| Fumbles/Lost | 2-1 | 2-2 |
| Penalties/Yards | 4-23 | 8-52 |
| Possession Time | 32:47 | 27:13 |

PASSING

VIKINGS – K. Cousins 30-37-301, 81.0%, 1 TD, 0 INT - 109.6 **EAGLES** – C. Wentz 24-35-311, 68.6%, 2 TD, 0 INT - 115.3

RUSHING

VIKINGS – L. Murray 11-42, S. Diggs 2-25, R. Thomas 4-8, K. Cousins 5-1, M. Boone 1-1

EAGLES – J. Ajayi 8-29, W. Smallwood 3-27, C. Wentz 5-26, J. Adams 1-(-1)

RECEIVING

VIKINGS – S. Diggs 10-91, A. Thielen 7-116-1 TD, K. Rudolph 5-41, L. Treadwell 3-21, L. Murray 2-14, C. Ham 1-7, R. Thomas 1-6, D. Morgan 1-5 **EAGLES** – Z. Ertz 10-110-1 TD, N. Agholor 4-45, W. Smallwood 3-44, A. Jeffery 2-39, D. Goedert 2-16, S. Gibson 1-48, J. Ajayi 1-5, J. Matthews 1-4

SACKS

VIKINGS – D. Hunter 1.0, L. Joseph 1.0, S. Weatherly 1.0 EAGLES – B. Graham 1.0

TACKLES

VIKINGS – E. Kendricks 4-4-8, A. Sendejo 5-2-7, A. Barr 5-1-6, M. Hughes 5-0-5, L. Joseph 4-1-5, H. Smith 4-1-5, X. Rhodes 4-0-4, M. Alexander 3-0-3, D. Hunter 2-0-2, S. Weatherly 1-1-2, J. Holmes 1-0-1, G. Iloka 1-0-1, J. Kearse 1-0-1, S. Richardson 1-0-1, T. Johnson 0-1-1

EAGLES – J. Hicks 7-2-9, S. Jones 7-0-7, N. Bradham 5-2-7, M. Jenkins 5-0-5, J. Mills 4-0-4, R. Darby 4-0-4, B. Graham 3-0-3, A. Maddox 3-0-3, C. Long 2-0-2, F. Cox 1-0-1, M. Bennett 1-0-1, T. Hester 1-0-1, K. Grugier-Hill 1-0-1

INTERCEPTIONS

VIKINGS -NONE EAGLES - NONE

GAME NOTES

Time: 3:02

•K Dan Bailey hit from 22, 37 and 52 yards for 3 successful field goal attempts. Bailey's successful attempts totaled to 192 career field goals. Bailey now is 43-for-46 from 20-29 yards and 63-for-66 from 30-39 yards. Today's 52-yarder is his 28th career field goal from 50+ yards and 1st successful attempt from 50+ yards ths season.

•WR **Stefon Diggs** rushed for a total of 25 yards with a 20-yard attempt, the longest of his career. The 20-yard rush is the Vikings longest play on the ground this season.

•Diggs now has back-to-back games with 10+ receptions (11 at LAR, 10 at PHI).

•DE **Stephen Weatherly** recorded his 1st career forced fumble on defense that led to a Minnesota defensive TD.

•DT **Linval Joseph** recovered the Wentz fumble and ran 64 yards for his 1st career TD. The last fumble recovery for a TD was by Everson Griffen who went 20 yards (1/1/17) vs. Chicago.

•Joseph's fumble recovery TD was the 3rd longest in Vikings history by a DL, behind Kevin Williams vs Jacksonville (2004) and Alan Page at Chicago (1970).

•Joseph snagged his 1st sack of the season and his 21st sack of his career.

•Kirk Cousins' 11 TDs in the team's first 5 games ties him for 2nd most in Vikings history trailing Daunte Culpepper (2004, 18 TDs). Cousins' 1,688 passing yards through 5 games also trails Culpepper (1,766 in 2004) in franchise history.

•Today's game marked the 4th straight game Cousins completed 35+ pass attempts. Cousins is the 1st player in NFL history to record 30+ completions in 4 consecutive games.

•Cousins' 161 completions through 5 games is the most in franchise history.

•With 116 yards on the day, WR **Adam Thielen** now has the most receiving yards in Vikings history through the opening 5 games with 589 yards. Randy Moss is 2nd with 515 yards (2003) and Gene Washington ranks 3rd with 493 yards (1969).

 \bullet Thielen is the first WR in NFL history to have 5 straight 10+ yard games to begin the season.

•DE **Danielle Hunter** nailed his 5th sack of the season, tallying 1.0 sack in every game through Week 5. Hunter became the 8th player in NFL history to record 30.0 sacks before turning 24. Danielle's career sack total is now 30.5.

VIKINGS 27, CARDINALS 17

At U.S. Bank Stadium October 14, 2015 Attendance – 66,801

| | | 1 | 2 | 3 | 4 | O1 | rotai |
|----------|-------------------|----|---|----|---|----|-------|
| VISITOR: | Arizona Cardinals | 3 | 7 | 0 | 7 | 0 | 17 |
| HOME: | Minnesota Vikings | 10 | 3 | 14 | 0 | 0 | 27 |

Scoring Plays

| | | | 3 1,1 | | |
|-----------|-----|-------|--|---------|------|
| Team | Qtr | Time | Play Description (Extra Point) (Drive Info) | Visitor | Home |
| Cardinals | 1 | 8:18 | P.Dawson 26 yd. Field Goal (7-49, 2:47) | 3 | 0 |
| Vikings | 1 | 5:33 | L.Murray 21 yd. run (D.Bailey kick) (6-75, 2:45) | 3 | 7 |
| Vikings | 1 | 2:03 | D.Bailey 37 yd. Field Goal (6-12, 3:23) | 3 | 10 |
| Cardinals | 2 | 4:13 | B.Baker 36 yd. fumble return (P.Dawson kick) | 10 | 10 |
| Vikings | 2 | 0:07 | D.Bailey 48 yd. Field Goal (7-36, 1:13) | 10 | 13 |
| Vikings | 3 | 10:06 | A.Thielen 13 yd. pass from K.Cousins (D.Bailey kick) (10-75, 4:54) | 10 | 20 |
| Vikings | 3 | 6:37 | K.Cousins 7 yd. run (D.Bailey kick) (3-43, 1:11) | 10 | 27 |

6:57 D.Johnson 1 yd. run (P.Dawson kick) (7-69, 2:48)

Paid Attendance: 66,801

Cardinals

| VIKINGS | CARDINALS |
|---------|---|
| 25 | 14 |
| 35/140 | 17/77 |
| 285 | 197 |
| 4/23 | 1/9 |
| 4/107 | 4/85 |
| 35-25-0 | 26-18-0 |
| 4-31 | 7-59 |
| 2 | 6 |
| 2-1 | 0-0 |
| 3-31 | 5-30 |
| 36:27 | 23:33 |
| | 25 35/140 285 4/23 4/107 35-25-0 4-31 2 2-1 3-31 |

PASSING

VIKINGS – K. Cousins 24-34-233, 70.6%, 1 TD, 1 INT - 87.0 **CARDINALS** – J. Rosen 21-31-240, 67.7%, 0 TD, 1 INT - 77.4

RUSHING

VIKINGS – L. Murray 24-155-1 TD, M. Boone 1-20, K. Cousins 4-14-1 TD, S. Diggs 1-9, C. Ham 1-1, R. Thomas 1-(-4) **CARDINALS** – D. Johnson 18-55-1 TD, C. Edmonds 1-4, D. Coleman 1-2

RECEIVING

VIKINGS – A. Thielen 11-123-1 TD, L. Treadwell 4-38, K. Rudolph 4-37, S. Diggs 3-33, L. Murray 1-3, K. Cousins 1-(-1) **CARDINALS** – C. Kirk 6-77, R. Seals-Jones 5-69, L. Fitzgerald 5-39, D. Johnson 2-15, J. Gresham 1-26, J. Nelson 1-9, C. Williams 1-5

SACKS

VIKINGS – D. Hunter 2.0, M. Alexander 1.0, H. Smith 1.0 CARDINALS – C. Peters 2.0, C. Jones 1.5, M. Golden 0.5

TACKLES

VIKINGS – E. Kendricks 4-3-7, H. Smith 4-3-7, G. Iloka 5-1-6, X. Rhodes 5-0-5, D. Hunter 3-2-5, S. Weatherly 3-2-5, A. Barr 2-3-5, L. Joseph 2-2-4, J. Holmes 2-1-3, S. Richardson 2-1-3, T. Waynes 2-0-2, B. Gedeon 1-1-2, M. Hughes 1-0-1, J. Kearse 1-0-1, A. Harris 0-1-1, J. Johnson 0-1-1, T. Johnson 0-1-1

CARDINALS – A. Bethea 9-1-10, B. Baker 9-0-9, J. Bynes 3-5-8, H. Reddick 1-6-7, C. Jones 4-1-5, P. Peterson 4-1-5, C. Peters 2-3-5, R. Nkemdiche 2-3-5, B. Benwikere 3-1-4, T. Boston 2-2-4, M. Golden 2-1-3, B. Mayowa 0-2-2, Z. Moore 1-0-1, O. Pierre 0-1-1

INTERCEPTIONS

VIKINGS – A. Harris 1-0 CARDINALS – T. Boston 1-0

GAME NOTES

17

27

Time: 3:01

- •This win gave the Vikings their 1st back-to-back victotries of the 2018 season.
- •Minnesota held Arizona's offense 0-for-10 on 3rd down conversions.
- •With LB Anthony Barr's forced fumble today, the Vikings are averaging 2.0 forced fumbles per game, with 12 on the season. This is the 1st time the Vikings forced 12 fumbles in the 1st 6 games of the season since 2007.
- •RB Latavius Murray ran for Minnesota's 1st rushing TD of the season.
- •DE **Danielle Hunter** grabbed his 6th and 7th sacks of the season. Hunter has now logged at least 1 sack in each game this season.
- •WR **Adam Thielen** grabbed his 4th TD of the season on a 13-yard reception, his 14th career TD.
- •Thielen currently has 712 receiving yards on the season, a new franchise record for receiving yards through the first 6 games of any season.
- •QB **Kirk Cousins** scored on a 7-yard rush, the 14th rushing touchdown of his career. Cousins has the 3rd most rushing TDs among NFL quarterbacks since the start of the 2015 season, trailing only Cam Newton (24) and Tyrod Taylor (15).
- •Cousins' TD on the ground marked his 1st rushing TD as Minnesota Viking.
- •S Harrison Smith recorded his 3rd sack of the season. Smith extends his career sack total to 12.0, still leading the NFL with sacks as a DB since 2012.
- •DT **Tom Johnson** recovered his 1st career fumble in his 90th career appearance.
- •LB **Anthony Barr** earned his 1st forced fumble of the season and 7th career FF.
- •CB **Mackensie Alexander** wrapped up his 2nd sack of the season, both of his career sacks coming this season.
- •S Anthony Harris recorded his 1st career interception.
- •Rookie RB **Mike Boone** rushed for a 20-yard run, the longest rush of his career.
- •Rookie T Brian O'Neill made his 1st career start.
- •S George Iloka made his first start as a Minnesota Viking.
- •P **Matt Wile** booted 51 and 34 yard punts today, his 9th and 10th punt inside the 20 yard line this season. Wile ties a career high with 2 punts inside the 20.

VIKINGS 37, JETS 17

| At MetLife Octob | er 21, 2018 | | | | | | |
|-------------------|-------------------|---|---|----|----|----|-------|
| Attendance – 77,9 | 982 | 1 | 2 | 3 | 4 | ОТ | Total |
| VISITOR: | Minnesota Vikings | 7 | 3 | 10 | 17 | 0 | 37 |
| HOME: | New York Jets | 7 | 0 | 3 | 7 | 0 | 17 |

Scoring Plays

| Scotting Flays | | | | | | |
|----------------|---|--|---|---|--|--|
| Qtr | Time | Play Description (Extra Point) (Drive Info) | Visitor | Home | | |
| 1 | 13:22 | A.Thielen 34 yd. pass from K.Cousins (D.Bailey kick) (4-68, 1:38) | 7 | 0 | | |
| 1 | 1:01 | C.Herndon 12 yd. pass from S.Darnold (J.Myers kick) (6-86, 3:26) | 7 | 7 | | |
| 2 | 10:13 | D.Bailey 26 yd. Field Goal (8-27, 2:50) | 10 | 7 | | |
| 3 | 8:15 | L.Murray 11 yd. run (D.Bailey kick) (9-64, 5:06) | 17 | 7 | | |
| 3 | 5:49 | D.Bailey 22 yd. Field Goal (4-5, 2:06) | 20 | 7 | | |
| 3 | 2:39 | J.Myers 55 yd. Field Goal (7-9, 3:10) | 20 | 10 | | |
| 4 | 13:38 | L.Murray 38 yd. run (D.Bailey kick) (2-51, 1:08) | 27 | 10 | | |
| 4 | 10:27 | S.Darnold 1 yd. run (J.Myers kick) (9-59, 3:11) | 27 | 17 | | |
| 4 | 5:16 | A.Robinson 34 yd. pass from K.Cousins (D.Bailey kick) (7-61, 3:17) | 34 | 17 | | |
| 4 | 3:22 | D.Bailey 43 yd. Field Goal (43, 1:07) | 37 | 17 | | |
| | 1 1 2 3 3 3 4 4 4 | 1 13:22 1 1:01 2 10:13 3 8:15 3 5:49 3 2:39 4 13:38 4 10:27 4 5:16 | 1 13:22 A.Thielen 34 yd. pass from K.Cousins (D.Bailey kick) (4-68, 1:38) 1 1:01 C.Herndon 12 yd. pass from S.Darnold (J.Myers kick) (6-86, 3:26) 2 10:13 D.Bailey 26 yd. Field Goal (8-27, 2:50) 3 8:15 L.Murray 11 yd. run (D.Bailey kick) (9-64, 5:06) 3 5:49 D.Bailey 22 yd. Field Goal (4-5, 2:06) 3 2:39 J.Myers 55 yd. Field Goal (7-9, 3:10) 4 13:38 L.Murray 38 yd. run (D.Bailey kick) (2-51, 1:08) 4 10:27 S.Darnold 1 yd. run (J.Myers kick) (9-59, 3:11) 5:16 A.Robinson 34 yd. pass from K.Cousins (D.Bailey kick) (7-61, 3:17) | Qtr Time Play Description (Extra Point) (Drive Info) Visitor 1 13:22 A.Thielen 34 yd. pass from K.Cousins (D.Bailey kick) (4-68, 1:38) 7 1 1:01 C.Herndon 12 yd. pass from S.Darnold (J.Myers kick) (6-86, 3:26) 7 2 10:13 D.Bailey 26 yd. Field Goal (8-27, 2:50) 10 3 8:15 L.Murray 11 yd. run (D.Bailey kick) (9-64, 5:06) 17 3 5:49 D.Bailey 22 yd. Field Goal (4-5, 2:06) 20 3 2:39 J.Myers 55 yd. Field Goal (7-9, 3:10) 20 4 13:38 L.Murray 38 yd. run (D.Bailey kick) (2-51, 1:08) 27 4 10:27 S.Darnold 1 yd. run (J.Myers kick) (9-59, 3:11) 27 4 5:16 A.Robinson 34 yd. pass from K.Cousins (D.Bailey kick) (7-61, 3:17) 34 | | |

| | VIKINGS | JETS |
|--------------------|---------|---------|
| First Downs | 15 | 16 |
| Rushes/Yards | 24/88 | 24/71 |
| Passing Yards | 241 | 206 |
| Punt Return/Yards | 6/57 | 2/8 |
| KO Return/Yards | 2/57 | 6/193 |
| Passes (A-C-I) | 40-25-0 | 42-17-3 |
| Times Sacked/Yards | 1-13 | 3-14 |
| Punts | 8 | 8 |
| Fumbles/Lost | 1-0 | 5-1 |
| Penalties/Yards | 6-55 | 8-71 |
| Possession Time | 32:11 | 27:49 |

PASSING

Paid Attendance: 77,982

VIKINGS – K. Cousins 25-40-241, 62.5%, 2 TD, 0 INT - 95.9 **JETS** – S. Darnold 17-40-206, 42.5%, 1 TD, 3 INT -34.4

RUSHING

VIKINGS – L. Murray 15-69-2 TD, R. Thomas 1-23, M. Boone 4-4, K. Cousins -(-1), S. Diggs 2-(-7)

JETS - I. Crowell 11-29, B. Powell 5-20 S. Darnold 6-18-1 TD, T. Cannon 2-4

RECEIVING

VIKINGS – A. Thielen 9-110-1 TD, S. Diggs 8-33, L. Treadwell 3-11, L. Murray 2-14, A. Robinson 1-34, B. Zylstra 1-23, K. Rudolph 1-16 JETS – T. Cannon 4-69, C. Herndon 4-42-1 TD, R. Anderson 3-44, A. Roberts 2-21, I. Crowell 1-21, D. Burnett 1-9, B. Powell 1-5, E. Tomlinson 1-(-5)

SACKS

VIKINGS – J. Holmes 1.0, J. Kearse 1.0, D. Hunter 0.5, J. Johnson 0.5 **JETS** – B. Copeland 1.0

TACKLES

VIKINGS – E. Kendricks 4-3-7, A. Barr 3-3-6, S. Richardson 5-0-5, H. Smith 3-2-5, T. Johnson 3-1-4, J. Kearse 3-1-4, T. Waynes 3-1-4, J. Johnson 2-2-4, H. Hill 3-0-3, D. Parry 3-0-3, X. Rhodes 3-0-3, B. Gedeon 2-1-3, D. Hunter 1-2-3, G. Iloka 1-2-3, S. Weatherly 1-2-3, K. Brothers 1-0-1, J. Holmes 1-0-1, A. Harris 0-1-1, E. Wilson 0-1-1 JETS – D. Roberts 10-1-11, J. Adams 6-3-9, P. Nickerson 5-1-6, B. Copeland 3-2-5, A. Williamson 3-1-4, M. Claiborne 2-1-3, S. McLendon 1-2-3, D. Lee 2-0-2, J. Jenkins 2-0-2, H. Anderson 2-0-2, T. Brooks 2-0-2, D. Middleton 1-0-1, L. Williams 0-1-1, N. Shepherd 0-1-1

INTERCEPTIONS

VIKINGS –H. Smith 1-52, T. Waynes 1-24, H. Hill 1-2 JETS – NONE

GAME NOTES

Time: 3:29

- •Today marked the 1st 3-game win streak of the 2018 sea-son.
- •The Vikings earned their 1st ever win on the road against the Jets.
- •The Vikings defense held New York to 2-for-11 on 3rd down attempts.
- •Minnesota recorded 1 rushing TD and 1 passing TD in 2 consecutive games.
- •WR Adam Thielen caught a 34-yard TD pass to score the first points of the game. The TD reception marked Thielen's 5th TD of the season and 15th of his career. Thielen tied his career-high single-season TD total (5) from 2016.
- •CB Holton HIII posted a career-long kick return for 30 yards.
- •DT Jaleel Johnson grabbed his 1st career half sack. Johnson wrapped up Sam Darnold with DE Danielle Hunter for the Vikings 1st sack of the game.
- •DTTom Johnson recovered his 2nd career fumble, giving him fumble recoveries in back-to-back games.
- •P Matt Wile put a career-high 4 punts inside the 20-yard line.
- •Wile had 7 punts (career high) for a 49.3 net average, including 2 over 60 yards, and has 4 downed inside the 20.
- •CB Marcus Sherels matched a season long with a 20-yard punt return.
- •WR Brandon Zylstra caught a 23-yard pass, his 1st career reception.
- •Murray's TD moves his career total to 31 rushing TDs. Murray is tied with the 5th most rushing TDs (23) in the NFL since the start of the 2016 season.
- •S Harrison Smith recorded his 19th career INT and returned it for 52 yards, giving him his 4th career INT return over 50 yards, the most in team history.
- •S Jayron Kearse and DT Jalyn Holmes snagged their 1st career sacks.
- •RB Roc Thomas ran his 7th career carry for a career-long 20vard rush.
- •CB Holton Hill grabs his 1st INT of his career.
- •WR Adam Thielen's eighth catch of the day helped extend his record to 7 consectutive games with 100+ receiving yards., becoming the first player in NFL history (Super Bowl era) to do so to start the season.



UPDATED PLAYER BIOS

- Includes Updated Career Statistics
- Updated Coach and Player Bios Not Included in Media Guide



MACKENSIF ALEXANDER

POSITION: Cornerback **HEIGHT/WEIGHT:** 5-10/192

DOB: 11-12-93

HOMETOWN: Immokalee, FL

COLLEGE: Clemson

ACQUIRED: D2 (#54) 2016

NFL SEASON: 3 **VIKINGS SEASON: 3**

2018 GP/GS 6/4

Career GP/GS 32/4

20

Playoffs GP/GS 2/0

· Has started a career-high 4 games in 2018, and is tied for 1st among NFL CBs with 2.0 sacks.

· Proud of his Haitian heritage, his parents moved to Florida in 1980 and earned their living in the fruit and citrus fields.

OFF THE FIELD Honored by Collier County, Florida, when June 28, 2016, was recognized as Mackensie Alexander Day to honor his success and charitable works...Spoke to the Vikings 2017 rookie class during the team's Rookie Success Program in the offseason...Twin brother, Mackenro, played at Auburn and Northeast Mississippi Community College before transferring to Iowa State, where he finished his collegiate career...Born to Haitian immigrants in South Florida who picked tomatoes and oranges to provide for the family...Spoke at a migrant workers conference in Pennsylvania during the 2017 offseason... Friends with Raiders 2016 1st-round selection S Karl Joseph and his family, who also share Haitian heritage...Teamed up with Adidas to donate \$10,000 worth of shoes to the Collier County Boys and Girls Clubs in his hometown just days after being drafted...Majored in parks, recreation and tourism...Frequently visits Haiti, including a trip after the team's Thanksgiving game in 2017.

PRO Appeared in a career best 14 games in 2017, helping the Vikings defense rank #1 in scoring and yardage...Made his NFL debut at Tennessee (9/11/16)...Selected with the 54th overall pick in the 2016 NFL Draft...Teammates at Clemson in the defensive backfield with Vikings 7th-rounder Jayron Kearse... Was the 2nd of 9 Clemson Tigers to be picked in the 2016 draft, and 7 of the 9 Clemson selections were on the defensive side of the ball, including 3 DBs.

2018 Contributed on defense at New York (10/21)...Was all over the field vs. Arizona (10/14), totaling 5 tackles (4 solo), 2 TFL, 1 sack, 1 QBH, and 1 PBU...Finished with 3 solo tackles, 1 QBH and 1 ST tackle at Philadelphia (10/7)...Tallied 2 tackles (1 solo) at Los Angeles (9/27)...Registered 3 tackles (2 solo) vs. Buffalo (9/23)...Made his first career start at Green Bay (9/16), recording 7 tackles (7 solo) and coming up with a key sack, the first of his career, to halt an overtime drive...Inactive against San Francisco (9/9) with an ankle injury.

2017 Appeared in 14 games and helped the Vikings defense rank #1 in points allowed and yards allowed...Posted 2 tackles (1 solo) at Philadelphia (1/21/18) in the Vikings NFC Championship game loss...Tallied 2 tackles (1 solo) and a PD vs. New Orleans (1/14/18) in his first career playoff game...Played on defense and special teams vs. Chicago (12/31)...Made 1 solo tackle and his 2nd career TFL at Green Bay (12/23)...Inactive vs. Cincinnati (12/17) as the Vikings clinched the 2017 NFC North title...Tallied 2 tackles (1 solo) at Carolina (12/10)...Registered a PD at Atlanta (12/3)...Recorded the 2nd QBH of his career in as many weeks and a PD at Detroit (11/23)...Tallied his 1st career TFL vs. Los Angeles (11/19) along with 2 solo tackles and a PD...Snagged his 1st career INT, and 1st since his HS days, at Washington (11/12) on his 24th birthday, also adding a solo tackle and 2 PD...Totaled 3 tackles (2 solo) vs. Cleveland (10/29) at Twickenham Stadium in London, England as a part of the NFL's International Series...Inactive vs. Baltimore (10/22) due to a hip injury...Posted 3 total tackles (2 solo) and a PD vs. Green Bay (10/15)...Tallied a solo tackle at Chicago (10/9)...Contributed 2 tackles (1 solo) and a PD vs. Detroit (10/1)...Totaled 3 tackles (1 solo) and a PD vs. Tampa Bay (9/24)...Posted 1 solo tackle at Pittsburgh (9/17)...Played on both defense and special teams vs. New Orleans (9/11), credited with 1 PD.

2016 Finished his rookie campaign with 6 tackles (5 solo), 1 PD and 1 special teams stop after being placed on injured reserve on 12/23 with an abdominal injury...Backed up veteran nickel back Captain Munnerlyn...Inactive (groin) vs. Dallas (12/1)...Set a career high with 3 tackles (all solo) while seeing extended action in the absence of Munnerlyn at Washington (11/13)... Tallied 1 solo tackle and his 1st career PD vs. Houston (10/9)... Posted his 1st career tackle at Carolina (9/25)...Notched 1 special teams tackle in his NFL debut at Tennessee (9/11).

COLLEGE Declared for the NFL Draft following his redshirt sophomore season...Allowed only 2 TDs in his collegiate career and none in his final 23 games...Key cog on the back end of 2 nationally ranked defenses in 2014 and '15...Named a semifinalist for the lim Thorpe Award as well as selected 2nd-team All-American by the AP in his final season at Clemson...Recorded 4 tackles in the National Championship game against Alabama (1/11/16) before leaving the game with a hamstring injury...Had 30 tackles and 6 PD in his redshirt sophomore season in 2015... Was selected 1st-team Freshman All-American by FWAA and Honorable Mention All-ACC by both the media and coaches in 2014...Had 22 tackles, 2 TFL, 6 PD and 1 FR in 13 games as a redshirt freshman...Redshirted in 2013 after suffering an injury in the preseason.

PREP Was rated the #4 overall player in the nation and #2 player in Florida by ESPN...Played in the U.S. Army All-American game...1st-team all-state selection as a senior... Helped his Immokalee HS team to an 11-4 record and a berth in 5A title game in 2012...Totaled 139 tackles and 10 INTs in his HS career...Also ran track and wrestled...Rated in the top-15 wrestlers in Florida in his weight class.

ALEXANDER'S NFL TOTALS

| | Tacki | es | | | | | | | | Special |
|----------------|-------|-------|-------|-------|------|----|-----|-----|-------|---------|
| YearGP/GS | Solo | Asst. | Total | Sacks | INTs | PD | TFL | QBH | FF/FR | Teams |
| 2016 (Min)13/0 | 5 | 1 | 6 | 0.0 | 0 | 1 | 0 | 0 | 0/0 | 1 |
| 2017 (Min)14/0 | 13 | 6 | 19 | 0.0 | 1 | 9 | 2 | 2 | 0/0 | 2 |
| Playoffs2/0 | 2 | 2 | 4 | 0.0 | 0 | 0 | 0 | 0 | 0/0 | 0 |
| 2018 (Min)6/4 | 17 | 3 | 20 | 2.0 | 0 | 2 | 3 | 3 | 0/0 | 1 |
| Totals32/4 | 31 | 9 | 40 | 1.0 | 1 | 10 | 3 | 4 | 0/0 | 4 |
| Playoffs2/0 | 2 | 2 | 4 | 0.0 | 0 | 1 | 0 | 0 | 0/0 | 0 |

| SINGLE-GAME CAREER HIGHS | |
|--------------------------|-----------------------------------|
| Total Tackles7 | at Green Bay, 9/16/18 |
| Solo Tackle7 | at Green Bay, 9/16/18 |
| Pass Defensed2 | vs. Arizona, 10/14/18 |
| Special Teams Tackle1 | at Tennessee, 9/11/16 |
| Interception1 | at Washington, 11/12/17 |
| Tackle For Loss2 | vs. Arizona, 10/14/18 |
| QB Hurry1 | 4x, last at Philadelphia, 10/7/18 |
| Sack1 | 2x. last vs. Arizona. 10/14/18 |

| ALEXANDER'S INTERCEPTION | | |
|--------------------------|--------------|-----------|
| GAME | QB | INT (Yds) |
| at Washington, 11/12/17 | Kirk Cousins | 1 (10) |
| Total | | 1 (10) |

| ALEXANDER'S SACKS GAME | | |
|---------------------------|---------------|------------|
| GAME | QB | SACK (Yds) |
| at Green Bay, 9/16/18 | Aaron Rodgers | 1 (7) |
| vs. Arizona, 10/14/18 | Josh Rosen | 1 ((8) |
| Total | | 2 (15) |
| | | |

ALEXANDER'S CAREER GAME-BY-GAME (*starts)

| 2016U | Α | T | TFL | SK | QH | FF | FR | INT | PD |
|---------------------------------|------|----|-----|-----|----|----|----|-----|----|
| at TN - 9/110 | 0 | 0 | 0 | 0.0 | 0 | 0 | 0 | 0 | 0 |
| vs. GB - 9/180 | 0 | 0 | 0 | 0.0 | 0 | 0 | 0 | 0 | 0 |
| at CAR - 9/250 | 1 | 1 | 0 | 0.0 | 0 | 0 | 0 | 0 | 0 |
| vs. NYG - 10/30 | 0 | 0 | 0 | 0.0 | 0 | 0 | 0 | 0 | 0 |
| vs. HOU - 10/91 | 0 | 1 | 0 | 0.0 | 0 | 0 | 0 | 0 | 1 |
| at PHI - 10/230 | 0 | 0 | 0 | 0.0 | 0 | 0 | 0 | 0 | 0 |
| at CHI - 10/310 | 0 | 0 | 0 | 0.0 | 0 | 0 | 0 | 0 | 0 |
| vs. DET - 11/61 | 0 | 1 | 0 | 0.0 | 0 | 0 | 0 | 0 | 0 |
| at WAS - 11/133 | 0 | 3 | 0 | 0.0 | 0 | 0 | 0 | 0 | 0 |
| vs. ARI - 11/200 | 0 | 0 | 0 | 0.0 | 0 | 0 | 0 | 0 | 0 |
| at DET - 11/24 0 | 0 | 0 | 0 | 0.0 | 0 | 0 | 0 | 0 | 0 |
| vs. DAL - 12/1IN | ACTI | VE | | | | | | | |
| at JAX - 12/110 | 0 | 0 | 0 | 0.0 | 0 | 0 | 0 | 0 | 0 |
| vs. IND - 12/18 0 | 0 | 0 | 0 | 0.0 | 0 | 0 | 0 | 0 | 0 |
| at GB - 12/24INACTIVE | | | | | | | | | |
| vs. CHI - 1/1/17INJURED RESERVE | | | | | | | | | |
| 2016GP/GS: 13/05 | 1 | 6 | 0 | 0.0 | 0 | 0 | 0 | 0 | 1 |

| 2017U | Α | т | TFL | SK | QH | FF | FR | INT | PD |
|---------------------|------|----|-----|-----|----|----|----|-----|----|
| vs. NO - 9/110 | 0 | 0 | 0 | 0.0 | 0 | 0 | 0 | 0 | 1 |
| at PIT - 9/171 | 0 | 1 | 0 | 0.0 | 0 | 0 | 0 | 0 | 0 |
| vs. TB - 9/241 | 2 | 3 | 0 | 0.0 | 0 | 0 | 0 | 0 | 1 |
| vs. DET - 10/11 | 1 | 2 | 0 | 0.0 | 0 | 0 | 0 | 0 | 1 |
| at CHI - 10/91 | 0 | 1 | 0 | 0.0 | 0 | 0 | 0 | 0 | 0 |
| vs. GB - 10/152 | 1 | 3 | 0 | 0.0 | 0 | 0 | 0 | 0 | 1 |
| vs. BAL - 10/22 INA | ACTI | VE | | | | | | | |
| at CLE - 10/292 | 1 | 3 | 0 | 0.0 | 0 | 0 | 0 | 0 | 0 |
| at WAS - 11/121 | 0 | 1 | 0 | 0.0 | 0 | 0 | 0 | 1 | 2 |
| vs. LAR - 11/19 2 | 0 | 2 | 1 | 0.0 | 1 | 0 | 0 | 0 | 1 |
| at DET - 11/23 0 | 0 | 0 | 0 | 0.0 | 1 | 0 | 0 | 0 | 1 |
| at ATL - 12/30 | 0 | 0 | 0 | 0.0 | 0 | 0 | 0 | 0 | 1 |
| at CAR - 12/101 | 1 | 2 | 0 | 0.0 | 0 | 0 | 0 | 0 | 0 |
| vs. CIN - 12/17INA | λCTI | VE | | | | | | | |
| at GB - 12/231 | 0 | 1 | 1 | 0.0 | 0 | 0 | 0 | 0 | 0 |
| vs. CHI - 12/310 | 0 | 0 | 0 | 0.0 | 0 | 0 | 0 | 0 | 0 |
| 2017GP/GS: 14/013 | 6 | 19 | 2 | 0.0 | 2 | 0 | 0 | 1 | 9 |
| 2017 Playoffs | | | | | | | | | |
| vs. NO - 1/14/181 | 1 | 2 | 0 | 0.0 | 0 | 0 | 0 | 0 | 1 |
| vs. PHI - 1/21/181 | 1 | 2 | 0 | 0.0 | 0 | 0 | 0 | 0 | 0 |
| TotalsGP/GS: 2/02 | 2 | 4 | 0 | 0.0 | 0 | 0 | 0 | 0 | 1 |
| 2018U | A | T | TFL | SK | QH | FF | FR | INT | PD |
| vs. SF - 9/9INA | \CTI | VE | | | | | | | |
| at GB - 9/16*7 | 0 | 7 | 1 | 1.0 | 1 | 0 | 0 | 0 | 0 |
| vs. BUF - 9/23*2 | 1 | 3 | 0 | 0.0 | 0 | 0 | 0 | 0 | 0 |
| at LAR - 9/271 | 1 | 2 | 0 | 0.0 | 0 | 0 | 0 | 0 | 0 |
| at PHI - 10/7*3 | 0 | 3 | 0 | 0.0 | 1 | 0 | 0 | 0 | 0 |
| vs. AZ - 10/14*4 | 1 | 5 | 2 | 1.0 | 1 | 0 | 0 | 0 | 2 |
| at NYJ - 10/210 | 0 | 0 | 0 | 0.0 | 0 | 0 | 0 | 0 | 0 |
| vs. NO - 10/28 | | | | | | | | | |
| vs. DET - 11/4 | | | | | | | | | |
| at CHI - 11/18 | | | | | | | | | |
| vs. GB - 11/25 | | | | | | | | | |
| at NE - 12/2 | | | | | | | | | |
| at SEA - 12/10 | | | | | | | | | |
| vs. MIA - 12/16 | | | | | | | | | |
| at DET - 12/23 | | | | | | | | | |
| vs. CHI - 12/30 | | | | | | | | | |
| 2018GP/GS: 6/417 | 2 | 20 | 3 | 2.0 | 3 | 0 | 0 | 0 | 2 |

61

ADF ARIINA

POSITION: Defensive End HEIGHT/WEIGHT: 6-5/263

DOB: 4-27-94

HOMETOWN: Akure, Nigeria

HIGH SCHOOL: La Lumiere (Indiana)

COLLEGE: Tulane

ACQUIRED: Draft 6 (#218) 2018

NFL/VIKINGS SEASON: R

Playoffs GP/GS 2018 GP/GS Career GP/GS IR 0/0 0/0

· Moved to the United States in 2010 from Nigeria to play basketball.

· Competed in soccer, judo and gymnastics in Nigeria before coming to America.

OFF THE FIELD Full name is Adetarami Aruma...Earned degree in homeland security studies and seeking 2nd degree in public health...Trained with Vikings Legend Keith Millard in California prior to the draft...Enjoys cooking, especially Nigerian food...Bakes his own bread...Is a big fan of action movies.

PRO Selected in the 6th round (#218 overall) of the 2018 NFL Draft

2018 Placed on the reserve/injured list to start the regular season after sustaining an injury in a preseason bout against Jacksonville.

COLLEGE 3-year starter at Tulane appearing in 44 games with 34 starts in his career....Had his best season as a junior, wrapping up 43 total tackles, 5.0 sacks and 10 TFL...Compiled 25 tackles, 3.0 sacks and 3 TFL as a senior after a defensive scheme switch...Totaled 3.0 sacks and 5 TFL as a sophomore in his 1st season as a starter....Invited to the 2018 NFLPA Collegiate Bowl...As a freshman, recorded 4 kickoffs...Named to the 2015-16 and 2016-17 American Athletic Conference All-Academic Teams...Redshirted as a true freshman in 2013... Enjoyed visiting Children's Hospitals while at Tulane.

PREP Attended La Lumiere HS in La Porte, IN where he helped the Lakers to their 1st winning season in over a decade with a 5-4 record in his lone prep season playing football...Attended 3 high schools in 3 different states to play basketball before settling in Indiana as a senior...Also competed in basketball and track and field while in high school, competing in the 400 meters, discus, shotput and high jump...He guarded Minnesota Timberwolves star Andrew Wiggins while in high school.







POSITION: Kicker

HEIGHT/WEIGHT: 6-0/195

DOB: 1-26-88

HOMETOWN: Mustang, OK

COLLEGE: Oklahoma State

ACQUIRED: FA 2018

NFL SEASON: 8
VIKINGS SEASON: 1

 2018 GP/GS
 Career GP/GS
 Playoffs GP/GS

 5/0
 113/0 (DAL 108/0, MIN 5/0)
 3/0

The 3rd-most accurate kicker of NFL history, converting 87.6% of his career field goal attempts (197/225).
 Named to the 2015 Pro Bowl and the 2011 Pro Football Writers

 Named to the 2015 Pro Bowl and the 2011 Pro Football Writers of America All-Rookie Team.

 \bullet One of just three players to score over 800 points as a Dallas Cowboy.

OFF THE FIELD Earned his degree in business management from Oklahoma State...Involved in numerous charity and community events while in Dallas, including the 2013 Salvation Army Oklahoma Disaster Relief Phone Bank, the 2015-17 Dirk Nowitzki Heroes Celebrity Baseball Game, the Make-A-Wish Foundation of North Texas, and the Salvation Army Angel Tree Christmas Progam.

HONORS Selected to the Pro Bowl and recognized as a Second-Team All-Pro (AP, Pro Football Focus) for his efforts in the 2015 season...A 3-time NFC Special Teams Player of the Week...Named to the 2011 NFL All-Rookie Team.

PRO For his career, Bailey is 197-of-226 (87.6% - 3rd in NFL history) on field goals and one of just three Cowboys with 800 points (834-3rd)...Registered 296 touchbacks on 549 (53.5%) kickoffs through his first seven seasons...Originally signed with Dallas as an undrafted free agent just prior to training camp in 2011...Became one-of-three undrafted free agents to make the club out of training camp that season and went on to have one of the best kicking seasons in franchise and league history by a rookie...While finishing the season 32-of-37 (86.5%) on field goals and perfect on all 39 PAT tries, Bailey was named to the Pro Football Writers of America All-Rookie Team, set a club rookie record for most field goals made in a season (32), tied Chris Boniol for the second-most consecutive field goals made (26) and set a club rookie game record for field goals made (six)...His 93.5 (29-of-31) field goal percentage in 2012 ranked second in a season in club history while his 29 made tied for fourth...Finished the 2013 season 28-of-30 (93.3 - third in team history) on field goals and perfect on all 47 PAT tries... Also set the single-season club mark for 50-yard field goals (six) and has the most in a career in Cowboys history (27)... Was rewarded with a seven-year contract extension following the 2013 season...From 2013-14, Bailey connected on a teamrecord 30 consecutive field goals...In 2015, went 30-of-32 for an NFL-high tying 93.8 percentage to earn his first trip to the Pro Bowl...In 2016 Bailey led the Cowboys in scoring for the sixth overall and sixth consecutive time while converting all 46 PATs and going 27-of-32 (84.4) on field goal tries...The 2017 season saw Bailey miss four games with a groin injury, and he finished with 71 points, going 15-of-20 on field goals and 26-28 on PATs.

2018 Made 3-of-4 FG attempts on the road against the New York Jets (10/21) while also going 4-for-4 on PATs for a season-high 13 points...Was true on 2 FG attempts and 3 extra points, totaling 9 points vs. Arizona (10/14)...Went 3-of-5 on field goals at Philadelphia (10/7), hitting a key 52-yard try in the fourth quarter to help ice the game. Also made each of his 2 PAT attempts...Connected on 3-of-3 field goal tries (37, 39, and 40 yards) and 2 PAT attempts at Los Angeles (9/27)...

Made his Vikings debut vs. Buffalo, registering a touchback on his lone kickoff...Released by Dallas on 9/1/18...Signed with Minnesota on 9/17/18.

2017 Selected as a team captain and played in 12-of-16 games missing four with a groin injury...Finished the year 15-of-20 (75.0) on field goals and 26-of-28 on PATs...Had a streak of 273 consecutive PATs made snapped at the N.Y. Giants (12/10)... Tied his career-long and club record with a 56-yarder at Denver (9/17), then appeared in his 100th career game and hit his lone field goal attempt (34 yards and all three PATs) against the L.A. Rams (10/1)...Became the third Dallas Cowboy - second kicker to reach 800 career points, hitting two PATs before a groin injury sidelined him from the game at San Francisco (10/22)... Missed four games with the groin injury, returned against the L.A. Chargers (11/23) and had just two kickoffs...True on a season-high five PATs along with a 24-yard field goal against Washington (11/30)...Went four-of-six on field goals against Seattle (12/24), including two from 51 yards - his fifth career game with multiple makes from 50 vards-or-more.

2016 Voted a team captain and finished the year with a team-best 127 points, going 27-of-32 (84.4) on field goals and converting all 46 PATs...Opened the season against the N.Y. Giants (9/11) going four-of-four on field goals (23,56,25,54) with one PAT and four touchbacks on six kickoffs. It was his seventh career game with at least four field goals and his clubrecord 22nd with three-or-more. It was his fourth career match with two field goals made from 50 yards...Became the second kicker in team history (Rafael Septien) to reach 150 career field goals made after sinking two (22 and 31 yards) in the win at Washington (9/18)...Joined Septien as the only two Cowboys kickers to convert 50 field goals from 30-39 yards, hitting from 32, along with one from 44 and one from 22 in the win at Green Bay (10/16)...Was good on five PATs - tied for second in a game in his career - and topped 700 career points - third Cowboy, second kicker - in the game at Cleveland (11/6)...Hit the longest field goal in Heinz Field history - 53 yards - as he was true on all three of his tries for his 25th career game with three-or-more field goals at Pittsburgh (11/13)...Became the club's all-time field goal leader after making two tries against Baltimore (11/20) to give him 163 made for his career. Also hit three PATs and had five touchbacks on six kickoffs in the win...Attempted a season-high six field goals against Tampa Bay (12/18), making four (27,40,38,33) and missing two from 50-plus (56,52)... Against Detroit (12/26) tied his career-high with six PATs and forced five touchbacks on seven kickoffs...In the Divisional Playoff Game against Green Bay (1/15/17), hit both PATs and three field goals (50,33,52) to become the second kicker in NFL history to connect on at least two field goals of 50 yards in a playoff game.

2015 Earned his first career Pro Bowl selection after hitting on 30-of-32 field goals and all 25 PATs to tie Josh Brown with a league-best 93.8 field goal percentage...His 30 field goals were second in his career, fourth in team history, and his 93.8 percentage was tops in his career, second in team history...Opened the season against the N.Y. Giants (9/13) with two field goals and three PATs, giving him 182 career PATs made to pass Mike Clark (180) for second in team history. Also had touchbacks on all six kickoffs...For the fifth time in his career - most in team

history - converted at least four field goals in a game, making four against Seattle (11/1)...On Thanksgiving Day against Carolina (11/26), became the third Cowboy, second kicker, to reach 600 career points after converting two field goals (21 and 48). Also logged his 200th career touchback...Named NFC Special Teams Player of the Week at Washington (12/7) after hitting all four field goals, including the game-winning 54-yarder with 0:09 remaining. It was his 10th career game-winner and the longest game-winning field goal in franchise history...Hit his Ione PAT try at Green Bay (12/13) to give him 200 career PATs made, the second kicker (Septien) in club history to reach that mark...Logged his 21st career three-field goal game to tie Septien for the most in team history after hitting all three tries (27, 38 and 50) against the N.Y. Jets (12/19)...Reached 30 field goals on the season for the second time in his career, fourth time in team history, finishing two-of-three at Buffalo (12/27).

2014 Went 25-of-29 (86.2) on field goals and was good on all 56 PATs...His 56 PATs made tied Danny Villanueva (1966) for third in a season in team history...Opened the season against San Francisco (9/7) with a 29-yard field goal, two PATs and three touchbacks on three kickoffs. Extended his streak of consecutive field goals made to 22 - fourth in team history and passed Michael Irvin (392) for fifth on the club's all-time scoring chart with 395...Made all four field goal tries, three from 40-plus and one from 51, in the win at Tennessee (9/14). Became the 15th kicker with four field goals made of 40-plus and the seventh of that group with one from 50-plus. Extended his streak of field goals made to 26 to tie the second-longest streak in team history and topped 400 career points - the fifth Dallas Cowboy and second kicker to that mark...Hit both field goals (29 and 40) in the come-from-behind win at St. Louis (9/21) to extend his streak of consec- utive field goals made to a club-record 28. Also tied Nick Folk with 131 PATs made after hitting four...In the win against New Orleans (9/28), hit a 51-yard field goal to extend his club record streak to 29 straightmakes while hitting all five PATs. His 136 career PATs are third in team history...Snapped his club-record streak of consecutive field goals made (30), missing his second attempt (53 yards) at the end of regulation against Houston (10/5). Hit his then longest game-winner (49 yards) - his ninth gamewinning field goal, fifth in overtime. Was two-of-three on field goals and two-of-two on PATs...Was three-of-three on field goals, including a club-record tying 56-yarder at Seattle (10/12). His first field goal - a 42-yarder - was his 100th career field goal and officially made him the NFL's all-time most accurate placekicker...After finishing with two PATs and a field goal against Washington (10/27), reached 459 career points to pass Bob Hayes (456) for fourth on Dallas' all-time scoring chart... Was true on five PATs and his only field goal try (49 yards) at Philadelphia (12/14). Topped 500 career points, the fourth player - second kicker - in team history to reach 500. Reached 500 in 62 career games, the second-fastest kicker in NFL history and the second-fewest combined attempts (123 field goals and 168 PATs)...Attempted and made a career-best six PATs against Indianapolis (12/21). It was the most by a Cowboy since Folk hit six against the N.V. Giants (9/9/07). Closed the season

at Washington (12/28) with three field goals (36,32 and 23) and was true on five PATs. His 14 points gave him 521 for his career to move into third all-time in team history...Was one-of-two on field goals - missing from 41 yards but hitting a 51-yarder - three-of-three on PATs and had four touchbacks on five kickoffs in the Wild Card game against Detroit (1/4/15)...In the Divisional Playoff Game at Green Bay (1/11/15), had a 50-yard field goal try blocked and hit three PATs.

2013 Finished the season making 28-of-30 (93.3%) field goals and all 47 PATs for 131 points while forcing 52 touch-backs on 91 kickoffs. His 28 field goals tied for sixth in team history, and he made his last 21 straight...Set the single-season club mark for 50+ yard field goals (six) and had the most in a career in club history (11), converting two in a single game three times on the season...At Kansas City (9/15) made all three field goals, two from 50-plus, including a then career-long 53-yarder, to give him 67 career field goals made. Passed Folk and Toni Fritsch (64) for fifth in field goals in team history. Also extended his streak of consecutive field goals made to 20...For the second time this season, was good from 50 yards twice (53) and hit a 44-yarder at Detroit (10/27). His two games with two 50-plus yard field goals are the most in a career in team history and his nine career 50-yard field goals are the most. His 75 career field goals tie Richie Cunningham for third in squad history...Moved into third in team history with 77 field goals made after hitting two (41 and 44) against Minnesota (11/3)...Against Green Bay (12/15) went five-of-five on field goals, including two from 50 yards. Had six 50-yarders on the season and 11 for his career both club records. It was his third career game with multiple 50-yarders, one-of-eight players since 2000 to accomplish the feat. He had all three this season, the only one of the eight to do it in a single season. Also had nine touchbacks on nine kickoffs...Closed out the season against Philadelphia (12/29) with three field goals (44, 43 and 36) for 21 straight field goals made and one PAT. His 47 PATs made on the season tied for eighth in team history.

2012 Finished his second pro season second in team record books, tied for second in the NFL in 2012, with a 93.5 (29of-31) field goal percentage Tied for fourth in team history with 29 field goals made - tied for eighth in the NFL in 2012... Hit both PATs and all three field goals, including a 32-yarder with 0:02 left in regulation to force overtime and a 38-yard game-winner in the extra period against Cleveland (11/18). His game-winner was the fifth of his career, the second-most by a Cowboy behind Septien's seven...On Thanksgiving Day against Washington (11/22), again hit all three field goal tries, including a then career-high tying 51-yarder. It was his 10th career game with three field goals made to tie Boniol for the third-most games with three-or-more field goals made in team history. ..Hit a 40-yard field goal as time expired to give Dallas the 20-19 win at Cincinnati (12/9). It was his second game-winner of the season, sixth of his career. Was also true on a 37-yarder earlier in the game...Hit both field goals (50 and 21 vards) with the 21-varder coming with 13:36 remaining in overtime to beat Pittsburgh (12/26). It was his third game-winning kick of the

| TOIKT | int six against the N.T. diants (5/5/ | o//closed the seas | season and seventh of | his career | to tie Septien for the mos | | | | | | | |
|-------|---|--------------------|-----------------------|------------|----------------------------|--|--|--|--|--|--|--|
| | BAILEY'S CAREER 50-YARDERS (31) *playoffs | | | | | | | | | | | |
| 56 | at Seattle10/12/14 | 52 Arizo | na11/2/14 | 51 | *Detroit1/4/15 | | | | | | | |
| 56 | N.Y. Giants9/11/16 | 52 Seatt | tle11/1/15 | 51 | Seattle12/24/17 | | | | | | | |
| 56 | at Denver9/17/17 | 52 *Gree | en Bay1/15/17 | 51 | Seattle12/24/17 | | | | | | | |
| 54 | at Jax. (Lon)11/9/14 | 52 Phila | delphia10/7/18 | 50 | at Arizona12/4/11 | | | | | | | |
| 54 | at Washington12/7/15 | 51 at Ka | nsas City 9/15/13 | 50 | Pittsburgh12/16/12 | | | | | | | |
| 54 | N.Y. Giants9/11/16 | 51 St. Lo | ouis10/23/11 | 50 | Green Bay12/15/13 | | | | | | | |
| 53 | at Kansas City 9/15/13 | 51 N.Y. I | Giants10/28/12 | 50 | Green Bay12/15/13 | | | | | | | |
| 53 | at Detroit10/27/13 | 51 Wash | hington11/22/12 | 50 | N.Y. Jets12/19/15 | | | | | | | |
| 53 | at Detroit10/27/13 | 51 at Te | nnessee 9/14/14 | 50 | *Green Bay1/15/17 | | | | | | | |
| 53 | at Tampa Bay .11/15/15 | 51 New | Orleans 9/28/14 | | | | | | | | | |
| 53 | at Pittsburgh11/13/16 | 51 New | England10/11/15 | | | | | | | | | |

in team history.

2011 Finished the season 32-of-37 on field goal tries for the second-best field goal percentage by a rookie in franchise history (86.5). Also had a club rookie record for most field goals made in a season (32), longest streak of field goals by a rookie in team and NFL history (26) and most field goals made by a rookie in a single game in team history (six)...Named to the Pro Football Writers of America All-Rookie Team...Made his NFL debut and connected on his lone field goal try (34 yards) and all three PATs at the N.Y. Jets (9/11)...In the overtime win at San Francisco (9/18), was two-of-three on field goals, including a 48-yarder to send the game into overtime and the 19-yard game-winning field goal...Named NFC Special Teams Player of the Week following the home-opening win over Washington (9/26) after establishing a club rookie record and tying a league rookie record with six field goals made. His final try was a 40-yarder that gave Dallas an 18-16 advantage with 1:47 remaining...Improved his streak of field goals made to 16 with two made against St. Louis (10/23). Tied Folk for the fourth-longest streak in franchise history. Was also true on his first career 50-yard attempt (51)...Took over punting duties in the second half of the game at Philadelphia (10/30) with Mat McBriar (foot) sidelined and punted twice for a gross of 39.5 and net of 37.0 to go with a PAT...Made all three field goal tries to up his streak to 19 straight and pass Folk (16) and Richie Cunningham (18) for the third-longest streak in club history against Seattle (11/6)...Added three more without a miss in the win over Buffalo (11/13) and was true on a career-high five PAT tries...Made his third game-winning field goal with a 39-yarder in the overtime win at Washington (11/20)...Connected on a 28-yard field goal as time expired to give the Cowboys the win on Thanksgiving Day against Miami (11/24). Made two field goals to up his streak to 26 to tie Boniol (1995) for the secondlongest streak in club history. It was his fourth game-winning field goal of the season - a league rookie record...Had his streak

of consecutive field goals made snapped at 26, missing his first attempt (53 yards) at Arizona (12/4). Finished two-of-four on the day, converting from 50 and 37 yards out and missing from 53 and 49...Suffered his first career block on a 47-yard attempt against the N.Y. Giants (12/11). Was two-of-three (good from 49 yards twice). His 31 field goals made tied for fourth in a rookie season in league history.

COLLEGE Left OSU as the university's leading scorer (370 points - 57-of-72 field goals and 199-of-207 PATs) and fifthlead- ing scorer in conference history...Finished his final campaign with a team-best 149 points, splitting the uprights on 68-of-70 PATs and 27-of-31 field goals and was a Lou Groza Award winner and the Big 12 Special Teams Player of the Year... Had a streak of 182 PATs made snapped with a block at Texas.

PREP Was an all-state and all-conference kicker and firstteam all-city punter selected by The Oklahoman at Southwest Covenant High School in Mustang, Okla...Had 51 touchbacks on 61 kickoffs as a senior and holds the school's record for longest field goal (50 yards), most field goals in a season (seven) and career (14)...Was an individual state champion golfer.

| BAILEY'S CAREER GAME-WINNERS (11) *playoffs | | | | | | | | |
|---|-------|-------|-----------|--|--|--|--|--|
| Opp, Date | Yards | Score | Time Left | | | | | |
| @SF, 9/18/11 | 19 | 27-24 | 12:10-0T | | | | | |
| WAS, 9/26/11 | 40 | 18-16 | 1:52 | | | | | |
| @Was, 11/20/11 | 39 | 27-24 | 5:47-0T | | | | | |
| MIA, 11/24/11 | 28 | 20-19 | 0:00 | | | | | |
| CLE, 11/18/12 | 38 | 23-20 | 6:07-0T | | | | | |
| @Cin, 12/9/12 | 40 | 20-19 | 0:00 | | | | | |
| PIT, 12/16/12 | 21 | 27-24 | 13:36-OT | | | | | |
| @NYG, 11/24/13 | 35 | 24-21 | 0:00 | | | | | |
| HOU, 10/5/14 | 49 | 20-17 | 7:45-OT | | | | | |
| @Was, 12/7/15 | 54 | 19-16 | 0:09 | | | | | |
| @0ak, 12/17/17 | 19 | 20-17 | 1:44 | | | | | |

| BAILEY'S NFL TOTALS | | | | | | | | | | |
|---------------------|-------|-------|-------|-------|-------|-------|-------|-------|-------------|-----|
| SCORING | | | | | | | | | | |
| Year GP | FG | FGA | Pct | Lg | Blk | XP | XPA | Pct | Blk | Pts |
| 2011 (Dal)16 | 32 | 37 | 86.5 | 51 | 1 | 39 | 39 | 100.0 | 0 | 135 |
| 2012 (Dal)16 | 29 | 31 | 93.5 | 51 | 0 | 37 | 37 | 100.0 | 0 | 124 |
| 2013 (Dal)16 | 28 | 30 | 93.3 | 53 | 0 | 47 | 47 | 100.0 | 0 | 131 |
| 2014 (Dal)16 | 25 | 29 | 86.2 | 56 | 1 | 56 | 56 | 100.0 | 0 | 131 |
| Playoffs 2 | 1 | 3 | 33.3 | 51 | 1 | 6 | 6 | 100.0 | 0 | 9 |
| 2015 (Dal)16 | 30 | 32 | 93.8 | 54 | 0 | 25 | 25 | 100.0 | 0 | 115 |
| 2016 (Dal)16 | 27 | 32 | 84.4 | 56 | 0 | 46 | 46 | 100.0 | 0 | 127 |
| Playoffs1 | 3 | 3 | 100.0 | 52 | 0 | 2 | 2 | 100.0 | 0 | 11 |
| 2017 (Dal)12 | 15 | 20 | 75.0 | 56 | 0 | 26 | 28 | 92.9 | 0 | 71 |
| 2018 (Min) 5 | 11 | 14 | 78.6 | 52 | 0 | 8 | 8 | 100.0 | 0 | 35 |
| Totals113 | 197 | 225 | 87.6 | 56 | 2 | 287 | 289 | 99.3 | 0 | 878 |
| Playoffs3 | 4 | 6 | 66.7 | 52 | 1 | 8 | 8 | 100.0 | 0 | 20 |
| FIELD GOALS | | | | | | | | | | |
| Year1-19 | Pct | 20-29 | Pct | 30-39 | Pct | 40-49 | Pct | 50+ | Pct | |
| 2011 (Dal)1-1 | 100.0 | 8-9 | 88.9 | 11-11 | 100.0 | 10-12 | 83.3 | 2-4 | 50.0 | |
| 2012 (Dal)1-1 | 100.0 | 5-5 | 100.0 | 13-13 | 100.0 | 7-7 | 100.0 | 3-5 | 60.0 | |
| 2013 (Dal)2-2 | 100.0 | 2-2 | 100.0 | 8-9 | 88.9 | 10-10 | 100.0 | 6-7 | 85.7 | |
| 2014 (Dal) 0-0 | 0.0 | 6-6 | 100.0 | 6-7 | 85.7 | 8-9 | 88.9 | 5-7 | 71.4 | |
| Playoffs0/0 | | 0/0 | | 0/0 | | 0/1 | | 1/2 | 50.0 | |
| 2015 (Dal) 0-0 | 0.0 | 9-9 | 100.0 | 10-10 | 100.0 | 6-7 | 85.7 | 5-6 | 83.3 | |
| 2016 (Dal) 0-0 | 0.0 | 9-9 | 100.0 | 8-8 | 100.0 | 7-9 | 77.8 | 3-6 | 50.0 | |
| Playoffs0/0 | | 0/0 | | 1/1 | 100.0 | 0/0 | | 2/2 | 100.0 | |
| 2017 (Dal)1-1 | 100.0 | 3-4 | 75.0 | 4-5 | 100.0 | 4-5 | 100.0 | 3-5 | 60.0 | |
| 2018 (Min)0/0 | | 3/4 | 50.0 | 4/4 | 100.0 | 3/5 | 60.0 | 1/1 | 100.0 | |
| Totals5-5 | 100.0 | 45-48 | 93.8 | 64-67 | 95.5 | 55-64 | 85.9 | 28-41 | 68.3 | |
| Playoffs0/0 | | 0/0 | | 1/1 | 100.0 | 0/1 | 00.0 | 3/4 | <i>75.0</i> | |

| BAILEY'S CAREER GAME-BY-GAMES | | | | | | | |
|--|---|---|---|--|------------|-----------|------------------------------------|
| 2011 DALLAS PAT | FG | PTS | FGs (missed) | 2015 DALLAS PAT | FG | PTS | FGs (missed) |
| 9/11@ NY Jets3-3 | 1-1 | 8 | 34 | 9/13 NY Giants3/3 | 2/2 | 9 | 21, 32 |
| 9/18 @ San Francisco 3-3 | 2-3 | 11 | 19, (21), 48 | 9/20@ Philadelphia2/2 | 2/2 | 8 | 20, 28 |
| 9/26 Washington 0-0 | 6-6 | 6 | 27,23,32,41,41,40 | 9/27 Atlanta4/4 | 0/0 | 4 | |
| 10/2 Detroit 3-3 | 3-3 | 7 | 23, 35, 41 | 10/4 @ New Orleans 2/2 | 2/2 | 8 | 20, 38 |
| 10/16@ New England1-1 | 3-3 | 7 | 22, 26, 48 | 10/11 New England0/0 | 2/2 | 6 | 23, 51 |
| 10/23 Saint Louis4-4 10/31 @Philadelphia1-1 | 2-2 0-0 | 8 5 | 30, 51 | 10/25 @ NY Giants2/2 | 2/2 4/4 | 8 12 | 30, 48 27, 33, 35, 52 |
| 11/6 Seattle 2-2 | 3-3 | 11 | 20, 20, 42 | 11/1 Seattle0/0 11/8 Philadelphia 3/3 | 2/2 | 9 | 41, 44 |
| 11/13 Buffalo5-5 | 1-1 | 8 | 36, 31, 45 | 11/15 @ Tampa Bay0/0 | 2/3 | 6 | 42, (48), 53 |
| 11/20@ Washington 3-3 | 2-2 | 9 | 37, 39 | 11/22 @ Miami | 1/1 | 6 | 30 |
| 11/24 Miami 2-2 | 2-2 | 4 | 28, 32 | 11/26 Carolina0/0 | 2/2 | 6 | 21, 48 |
| 12/4@Arizona1-1 | 2-4 | 5 | 37, (49), (53), 50 | 12/7 @ Washington 1/1 | 4/4 | 13 | 20, 38, 34, 54 |
| 12/11 NY Giants4-4 | 2-3 | 11 | 49, 49, (47) | 12/13 @ Green Bay 1/1 | 0/0 | 1 | |
| 12/17 @ Tampa Bay4-4 | 1-1 | 8 | 30 | 12/19 NY Jets 1/1 | 3/3 | 10 | 27, 38, 50 |
| 12/24 Philadelphia1-1 | 0-0 | 9 | (==) | 12/27 @ Buffalo0/0 | 2/3 | 6 | 22, 46, (50) |
| 1/1/12 . @ NY Giants 2-2 | 0-1 | 4 | (52) | 1/3/16 Washington3/3 | 0/0 | 3 | |
| 201139-39 | 32-37 | 135 | | 201525/25 | 30/32 | 115 | |
| 2012 DALLAS PAT | FG | PTS | FGs (missed) | 2016 DALLAS PAT | FG | PTS | FGs (missed) |
| 9/5@ NY Giants3/3 | 1/1 | 6 | 33 | 9/11 NY Giants 1/1 | 4/4 | 13 | 23, 25, 56, 54 |
| 9/16@ Seattle 1/1 | 0/0 | 1 | | 9/18 @ Washington 3/3 | 2/2 | 9 | 22, 31 |
| 9/23 Tampa Bay 1/1 | 3/3 | 10 | 26, 22, 32 | 9/25 Chicago4/4 | 1/2 | 7 | 49, (47) |
| 10/1 Chicago 1/1 | 1/1 | 4 | 39 | 10/2 @ San Francisco 3/3 | 1/2 | 6 | 22, (47) |
| 10/14@ Baltimore2/2 | 3/4 | 11 | 34, 42, 43, (51) | 10/9 Cincinnati4/4 | 0/0 | 4 | |
| 10/21 @Carolina 1/1 | 4/4 | 13 | 19, 28, 38, 49 | 10/16 @ Green Bay3/3 | 3/3 | 12 | 22, 32, 44 |
| 10/28 . NY Giants 3/3 | 1/1 | 6 | 51 | 10/30 . Philadelphia2/2 | 3/3 | 11 | 23, 38, 49 |
| 11/4 @ Atlanta 1/1 | 2/3 | 7 | 23, 32, (54) | 11/6 @ Cleveland5/5 | 0/0 | 5 | 27.46.52 |
| 11/11 @ Philadelphia 5/5 | 1/1 | 8 | 30 | 11/13 @ Pittsburgh2/2 | 3/3 | 11 | 37, 46, 53 21. 30 |
| 11/18 Cleveland | 3/3 | 11 | 30, 33, 44 30, 33, 51 | 11/20 Baltimore 3/3 11/24 Washington4/4 | 2/2 | 9 7 | 46 |
| 11/22 Washington 2/2 12/2 Philadelphia 5/5 | 3/3 1/1 | 11 8 | 39 | 12/1 @ Minnesota2/2 | 1/1 1/1 | 5 | 39 |
| 12/9@ Cincinnati 2/2 | 2/2 | 8 | 37, 40 | 12/11 @ NY Giants 1/1 | 0/1 | 1 | (55) |
| 12/16 Pittsburgh 3/3 | 2/2 | 9 | 21, 50 | 12/18 Tampa Bay2/2 | 4/6 | 14 | 27, 38, 33, 40 (56) (52) |
| 12/23 New Orleans4/4 | 1/1 | 7 | 47 | 12/26 Detroit6/6 | 0/0 | 6 | 27/30/33/10 (30/(32/ |
| 12/30 . @ Washington 1/1 | 1/1 | 4 | 48 | 1/1/17 . @ Philadelphia 1/1 | 2/2 | 7 | 23, 49 |
| 201237/37 | 29/31 | 124 | | 2016 46/46 | 27/32 | 127 | |
| | | | | 2016 PLAYOFFS | | | |
| 2013 DALLAS PAT | FG | PTS | FGs (missed) | 1/15/17Green Bay2/2 | 3/3 | 11 | 33, 50, 52 |
| 9/8 NY Giants 3/3 | 3/3 | 12 | 30, 38, 45 | | | | |
| 9/15 @ Kansas City 1/1 | 3/3 | 10 | 30, 51, 53 | 2017 DALLAS PAT | FG | PTS | FGs (missed) |
| 9/22 St. Louis4/4 | 1/2 | 7 | 19, (35) | 9/10 NY Giants 1/1 | 4/4 | 13 | 21, 36, 48, 42 |
| 9/29@ San Diego3/3 | 0/1 | 3 | (56) | 9/17@ Denver2/2 | 1/1 | 5 4 | 56 |
| 10/6 Denver4/4 | 2/2 1/1 | 10 7 | 43, 48 30 | 9/25 @ Arizona | 0/0 1/1 | 6 | 34 |
| 10/13 Washington4/4 10/20.@ Philadelphia2/2 | 1/1 | 5 | 38 | 10/8 Green Bay4/4 | 1/1 | 7 | 43 |
| 10/27@ Detroit3/3 | 3/3 | 12 | 44, 53, 53 | 10/22 @ San Francisco 2/2 | 0/0 | 2 | 45 |
| 11/3 Minnesota 3/3 | 2/2 | 9 | 41, 44 | 10/29 . @ WashingtonINA | | | D |
| 11/10 @ New Orleans 2/2 | 1/1 | 5 | 37 | 11/5 Kansas CityINA | | | |
| 11/24 @ NY Giants 3/3 | 1/1 | 6 | 35 | 11/12 @ AtlantaINA | | | |
| 11/28 Oakland4/4 | 1/1 | 7 | 19 | 11/19 PhiladelphiaINA | CTIVE/I | NJURE | D |
| 12/9@ Chicago4/4 | 0/0 | 4 | | 11/23 LA Chargers0/0 | 0/0 | 0 | |
| 12/15 Green Bay 3/3 | 5/5 | 18 | 23, 47, 43, 50, 50 | 11/30 Washington 5/5 | 1/1 | 8 | 24 |
| 12/22@ Washington3/3 | 1/1 | 6 | 25 | 12/10 @ New York Giants3/4 | 1/3 | 6 | 21, (53), (50) |
| 12/29 Philadelphia 1/1 | 3/3 | 10 | 36, 44, 43 | 12/17 @ Oakland2/2 | 2/2 | 8 | 19, 45 |
| 201347/47 | 28/30 | 131 | | 12/24 Seattle0/0 12/31 @ Philadelphia 0/1 | 4/6 0/1 | 12 0 | 34, 39, (34), (48), 51, 51 (23) |
| 2014 DALLAS | FG | PTS | FGs (missed) | 201711/14 | 17/18 | 71 | (23) |
| 9/7 San Francisco 2/2 | 1/1 | 5 | 29 | | , 10 | | |
| 9/14 @ Tennessee 2/2 | 4/4 | 14 | 48, 44, 48, 51 | 2018 MINNESOTA PAT | FG | PTS | FGs (missed) |
| 9/21@ St. Louis4/4 | 2/2 | 10 | 29, 40 | 9/9San FranciscoNOT | WITH | TEAM | |
| 9/28 New Orleans 5/5 | 1/1 | 8 | 51 | 9/16 @ Green BayNOT | WITH | TEAM | |
| 10/5 Houston2/2 | 2/3 | 8 | 33, 49, (53) | 9/23 Buffalo0/0 | 0/0 | 0 | |
| 10/12@ Seattle3/3 | 3/3 | 12 | 31, 42, 56 | 9/27 @LA Rams2/2 | 3/3 | 11 | 37, 39, 40 |
| 10/19 NY Giants4/4 | 1/1 | 7 | 49 | 10/7@ Philadelphia2/2 | 3/5 | 11 | (28), 37, (45), 22, 52 |
| 10/27 Washington2/2 | 1/1 | 5 | (200) 52 | 10/14 Arizona3/3 | 2/2 | 9 | 37, 48 |
| | | _ | | 10/21 @ New York Jets 4/4 | 3/4 | 13 | 26, (42), 22, 43 |
| 11/2 Arizona | 1/2 | 5 7 | (35B), 52 (48B) 54 | | | | |
| 11/9 @ Jacksonville4/4 | 1/2 1/2 | 7 | (48B), 54 | 11/28 New Orleans | | | |
| 11/9 @ Jacksonville4/4 11/23 @ NY Giants4/4 | 1/2 1/2 1/1 | 7 7 | (48B), 54 38 | 11/28 New Orleans 11/4 Detroit Lions | | | |
| 11/9 @ Jacksonville4/4 11/23 @ NY Giants4/4 11/27 Philadelphia1/1 | 1/2 1/2 1/1 1/1 | 7 7 4 | (48B), 54 38 28 | 11/28 New Orleans 11/4 Detroit Lions 11/18 @ Chicago | | | |
| 11/9 @ Jacksonville4/4 11/23 @ NY Giants4/4 11/27 Philadelphia1/1 12/4 @ Chicago5/5 | 1/2 1/2 1/1 1/1 2/2 | 7 7 4 11 | (48B), 54 38 28 27, 35 | 11/28 New Orleans 11/4 Detroit Lions 11/18 @ Chicago 11/25 Green Bay | | | |
| 11/9 @ Jacksonville | 1/2 1/2 1/1 1/1 1/1 2/2 1/1 | 7 7 4 | (48B), 54 38 28 27, 35 49 | 11/28 New Orleans 11/4 Detroit Lions 11/18 @ Chicago 11/25 Green Bay 12/2 @ New England | | | |
| 11/9 @ Jacksonville4/4 11/23 @ NY Giants4/4 11/27 Philadelphia1/1 12/4 @ Chicago5/5 | 1/2 1/2 1/1 1/1 2/2 | 7 7 4 11 8 | (48B), 54 38 28 27, 35 | 11/28 New Orleans 11/4 Detroit Lions 11/18 @ Chicago 11/25 Green Bay | | | |
| 11/9 @ Jacksonville | 1/2 1/2 1/1 1/1 2/2 1/1 0/1 | 7 7 4 11 8 6 | (48B), 54 38 28 27, 35 49 (52) | 11/28 New Orleans 11/4 Detroit Lions 11/18 @ Chicago 11/25 Green Bay 12/2 @ New England 12/10 @ Seattle | | | |
| 11/9 @ Jacksonville 4/4 11/23 @ NY Giants 4/4 11/27 Philadelphia 1/1 12/4 @ Chicago 5/5 12/14 @ Philadelphia 5/5 12/21 Indianapolis 6/6 12/28 @ Washington 5/5 2014 | 1/2 1/2 1/1 1/1 2/2 1/1 0/1 3/3 25/29 | 7 7 4 11 8 6 14 131 | (48B), 54 38 28 27, 35 49 (52) 23, 36, 32 | 11/28 New Orleans | | | |
| 11/9 @ Jacksonville 4/4 11/23 @ NY Giants 4/4 11/27 Philadelphia 1/1 12/4 @ Chicago 5/5 12/14 @ Philadelphia 5/5 12/14 @ Washington 5/5 2014 56/56 2014 PLXOFFS 1/4/15 Detroit 3/3 | 1/2 1/2 1/1 1/1 2/2 1/1 0/1 3/3 25/29 | 7 7 4 11 8 6 14 131 | (48B), 54 38 28 27, 35 49 (52) 23, 36, 32 | 11/28 New Orleans | 8/10 | 31 | |
| 11/9 @ Jacksonville 4/4 11/23 @ NY Giants 4/4 11/27 Philadelphia 1/1 12/4 @ Chicago 5/5 12/14 @ Philadelphia 5/5 12/21 Indianapolis 6/6 12/28 @ Washington 5/5 2014 | 1/2 1/2 1/1 1/1 2/2 1/1 0/1 3/3 25/29 | 7 7 4 11 8 6 14 131 | (48B), 54 38 28 27, 35 49 (52) 23, 36, 32 | 11/28 New Orleans | 8/10 | | |



ANTHONY RARR

POSITION: Linebacker
HEIGHT/WEIGHT: 6-5/255

DOB: 3-18-92

HOMETOWN: San Pedro, CA

COLLEGE: UCLA

ACQUIRED: D1a (#9) 2014

NFL SEASON: 5
VIKINGS SEASON: 5

2018 GP/GS 7/7 Career GP/GS 65/65

55

Playoffs GP/GS 3/3

Started all 65 games in which he has anneared and h

 Started all 65 games in which he has appeared and helped lead the NFL's 1st-ranked defense (275.9 ypg) in 2017.

• The 2nd-highest LB drafted by Vikings, behind Hall of Famer Chris Doleman at #4 in 1985, who later moved to DE. Also the 1st draft pick of the Mike Zimmer regime.

OFF THE FIELD Majored in business...Launched the Anthony Barr Foundation to benefit single mothers by awarding college scholarships and providing financial support to gain their degrees in California and Minnesota...College roommate of Vikings LB Eric Kendricks...Father, Tony Brooks, was a 4thround draft pick (RB) by the Philadelphia Eagles in 1992 out of Notre Dame...Has 3 uncles who also played in the NFL.

HONORS Selected to the Pro Bowl after the 2015, 2016 and 2017 seasons...Named NFC Defensive Player of the Week for game at Tampa Bay (10/26/14).

PRO Key cog to a defense that ranked 1st in both yards per game (275.9) and points allowed (15.8) in 2017...3-time Pro Bowler earning the honor following the 2015, 2016 and 2017 seasons...5nared 1st career INT off future Hall of Famer Peyton Manning at Denver (10/4/15)...Ranks 6th in Vikings history for tackles by a rookie with 99 stops...Started 12 games before going on injured reserve (12/27/15), the 3rd-most starts by a rookie LB in team history...Notched the 1st game-winning FR-TD in OT in club history at Tampa Bay (10/26/14), forcing, recovering and returning the fumble 27 yards for the score on the 1st play from scrimmage of the OT period...Selected with the #9 overall pick in 2014 NFL Draft after Minnesota traded from #8 to #9 with Cleveland...The 2nd-highest drafted LB in Vikings history, behind only Chris Doleman at #4 in 1985.

2018 Made 6 tackles (3 solo) before leaving the game with an ankle injury at New York (10/14)...Finished with 5 tackles (2 solo), 1TFL, 1 QBH, 1FF and 1 PBU vs. Arizona (10/14)...Recorded 6 tackles (5 solo) along with 1 TFL and 3 QBH at Philadelphia (10/7)...Made 4 tackles (3 solo) at Los Angeles (9/27)...Notched 7 tackles (4 solo) vs. Buffalo (9/23)...Registered 6 tackles (4 solo) at Creen Bay (9/16) in the 60th start of his career...Tallied 5 tackles (2 solo) and a TFL vs. San Francisco (9/9).

2017 Grabbed 3 tackles (1 solo) and a QBH at Philadelphia (1/21/18) in the Vikings NFC Championship game loss...Snagged his 2nd career INT, and first in the playoffs, in the Vikings Divisional Round defeat of New Orleans (1/14/18), adding 4 solo tackles, a tackle for loss and a QBH...Totaled 98 tackles and started all 16 games for the 2nd straight season...Tallied a teamhigh 8 tackles (5 solo) and a TFL vs. Chicago (12/31)...Named to his 3rd straight Pro Bowl....Recorded 6 tackles (2 solo) and 1 QBH at Green Bay (12/23) as the Vikings shutout the Packers for the 1st time since 1971...Compiled 4 tackles (1 solo) vs. Cincinnati (12/17) as the Vikings clinched the NFC North title...Posted 5 tackles (3 solo) at Carolina (12/10)...Contributed 5 tackles (4 solo) at Atlanta (12/3)...Recorded 6 solo tackles and a QBH at Detroit (11/23) on Thanksgiving Day...Tallied a solo tackle vs. Los Angeles (11/19)...Contributed 3 solo tackles, 2 QBH, 1 TFL and a PD at Washington (11/12)...Registered 7 tackles (4 solo) and a PD vs. Cleveland (10/29) at Twickenham Stadium in London, England as a part of the NFL's International Series...Posted 13 tackles (10 solo), 3 TFL, 1.0 sack, 2 QBH and 1 PD vs. Baltimore (10/22)...Tallied 2 tackles (1 solo) 4 QBH and a PD vs. Green Bay (10/15)...Recorded 6 total tackles (4 solo), a QBH, TFL and a PD at Chicago (10/9)...Tallied 8 tackles (5 solo) a QBH and a PD vs. Detroit (10/1)...Compiled 4 solo tackles, 2 QBH and 1 TFL vs. Tampa Bay (9/24)...Contributed 12 tackles (9 solo) and 1 TFL at Pittsburgh (9/17)...Started and totaled 8 tackles (5 solo) and 1 TFL vs. New Orleans (9/11).

2016 Earned his 2nd Pro Bowl berth and totaled 91 tackles (61) solo), 4 TFL, 2 sacks, 20 QBHs, 5 PD, 1 FF and 1 FR, starting 16 games for the 1st time in his career, for the NFL's 3rd-ranked defense (314.9)...Tallied 9 tackles (5 solo) vs. Chicago (1/1/17)... Recorded 6 tackles (5 solo) and 3 QBHs at Green Bay (12/24)... Posted 5 tackles vs. Indianapolis (12/18)...Totaled 6 tackles (4 solo), 1 QBH and 2 PD at Jacksonville (12/11)...Forced a fumble, adding 4 tackles (1 solo), vs. Dallas (12/5)...Notched 5 tackles (4 solo), 1 TFL, 1 sack and 3 QBHs at Detroit (11/24)...Led Minnesota's LBs with 7 tackles (4 solo) vs. Arizona (11/20)... Tied a team high with 7 tackles (6 solo), 1 TFL and 1 PD at Washington, (11/13)...Registered a team-high 10 tackles (7 solo), 1 TFL and 1 OBH vs. Detroit (11/6)...Tallied 4 tackles (3 solo) at Chicago (10/31)...Registered 5 tackles (4 solo), 1 QBH and 1 FR part of 4 Eagles turnovers - at Philadelphia (10/23)...Notched 3 tackles (2 solo) and 4 QBHs vs. Houston (10/9)...Posted 3 tackles (all solo) and 1 PD vs. NY Giants (10/3)...Totaled a season-best 11 tackles (9 solo), 1 TFL, 1 sack and 2 QBHs at Carolina (9/25)... Tallied 3 tackles (2 solo) and 1 QBH vs. Green Bay (9/18)... Recorded 3 tackles (2 solo), 3 OBHs and 1 PD at Tennessee (9/11).

2015 Started 14 games and helped the Vikings defense rank 5th in scoring (18.9)...Named to Pro Bowl...Started the Wild Card playoff game vs. Seattle (1/10/16), recording 4 tackles and a QBH...Totaled 80 tackles, 3.5 sacks, 6 TFL, 12 QB hurries, 3 FFs, 1 INT and 7 PD...Set a new career best with 12 tackles in Week 1 at San Francisco (9/14)...Registered 1st sack of the season on Philip Rivers in Week 3 vs. San Diego (9/27)... Snagged 1st career INT at Denver (10/4) when grabbing a Peyton Manning pass and returning it 32 yards...Had a halfsack at Detroit (10/25)...Sacked Matt Ryan for the 2nd time in his career and totaled 9 tackles, 2 TFL, 1.0 sack, 2 FFs and 1 PD at Atlanta (11/29)...Chased down Falcons RB Tevin Coleman

GIVING BACK TO GIVING MOMS

The Raise the Barr Foundation was launched in spring 2016 as a way to provide support to single mothers through childcare assistance and providing scholarship funds for mothers wishing to continue their education. Barr was raised by his single mother, Lori, and took advantage of his platform as an NFL player to help give back. "As a young child, I witnessed my mother work hard to put herself through college after having me when she was only 19 years old," Barr said. "She worked as a classroom assistant in the morning hours, went to school in the afternoon, and waited tables at night. Even so, she still had to take out student loans to pay for college, loans she is still paying off today."



and recorded his 1st of a career-high 2 FFs early in the contest on a momentum-shifting play...In the NFC North-clinching win at Green Bay (1/3/16), had 5 tackles, 2 TFL, 1.0 sack and had a PD on Aaron Rodgers last-second hail mary attempt.

2014 Named to analyst Gil Brandt's NFL.com All-Rookie team...Started season opener at St. Louis (9/7), the lone rookie starter for the Vikings...Placed on injured reserve on 12/27... Ended season ranked 4th on team with 99 tackles, 2nd among Vikings LBs behind Chad Greenway...Started all 12 games he played, the 3rd-most starts in team history by a rookie LB... Scored game-winning TD at Tampa Bay (10/26) with a 27-yard FR TD on the 1st play from scrimmage of OT, marking the 1st time in team history an OT game was won on a defensive TD and only the 4th time in NFL history an OT game was won on a FR...Totaled 9 tackles, 1.0 sack, 3 OB hurries, 1 FF, 1 FR and 1 PD and was named NFC Defensive Player of the Week for game at Tampa Bay...Notched 11 tackles vs. New England (9/14).... Notched 1st career sack at New Orleans (9/21) and had 10 tackles...Sacked Falcons QB Matt Ryan vs. Atlanta (9/28) late in 4th quarter and recorded 10 tackles that game...Had a pair of FRs at Buffalo (10/19), nearly tying the Vikings record of 3 FRs in a game...Notched sack vs. Washington (11/2)....Inactive for game vs. NY Jets (12/7) and at Detroit (12/14) with knee injury.

COLLEGE Started 37 of his 51 career games for Bruins, 10 as a FB early in his career and 27 at LB...Earned All-America honors as a junior and senior...Capped collegiate career with consensus All-America honors as a senior in 2013 and unanimous All-Pac 12 honors...Earned All-America from Walter Camp, AFCA, *USA Today*, among others...UCLA defensive MVP and team captain...Was a finalist for Butkus, Lombardi and Bednarik Awards as a senior...Ranked 2nd in country with 4 FRs and 5th in country with 5 FFs...Notched 3 FFs against Nebraska in 2013...Was 2nd-Team All-American by *Associated Press* as a junior in 2012...Named 1st-Team All-Pac 12 as a junior...Ranked 8th in country with 13.5 sacks...Ranked 2nd on team with 83 tackles...Had 8 tackles and 1.5 sacks against Stanford in Pac-12

Championship Game...Had 9 tackles in Holiday Bowl against Baylor...Began his UCLA career as a FB...Started 7 games as a sophomore blocking back and scored his 1st TD...Started 4 of his 12 games as a freshman, earning the team Rookie of the Year award

PREP Was ranked the best athlete in the country as a senior at Loyola High (Los Angeles) by Torn Lemming and Max Preps... Selected to US Army All-America game but could not participate...Rivals had him ranked 5th-best athlete and Scout.com ranked him 10th among LBs...Missed majority of senior season with ankle injury...Earned All-State RB honors with 1,890 yards and 20 TDs as a junior...Standout in track.

| BARR'S SACKS | | |
|-------------------------|--------------------|-------|
| GAME | QB | SACKS |
| at New Orleans, 9/21/14 | Drew Brees | 1.0 |
| vs. Atlanta, 9/28/14 | Matt Ryan | 1.0 |
| at Tampa Bay, 10/26/14 | Mike Glennon | 1.0 |
| vs. Washington, 11/2/14 | Robert Griffin III | 1.0 |
| vs. San Diego, 9/27/15 | Philip Rivers | 1.0 |
| at Detroit, 10/25/15 | Matthew Stafford | 0.5 |
| at Atlanta, 11/29/15 | Matt Ryan | 1.0 |
| at Green Bay, 1/3/16 | Aaron Rodgers | 1.0 |
| at Carolina, 9/25/16 | Cam Newton | 1.0 |
| at Detroit, 11/24/16 | Matthew Stafford | 1.0 |
| vs. Baltimore, 10/22/17 | Joe Flacco | 1.0 |
| Total | | 10.5 |

| BARR'S INTERCEPTIONS (*playoffs) | | |
|---|----------------|-----------|
| GAME | QB | INT (Yds) |
| at Denver 10/4/15 | Peyton Manning | 1 (32) |
| vs. New Orleans, 1/14/18* | Drew Brees | 1 ((18) |
| Total | | 1(32) |
| vs. New Orleans, 1/14/18* Total Playoff Total | | 1(18) |

BARR'S NFL TOTALS

| | Tacki | es | | | | | | | | Special |
|--------------|-------|-------|-------|-------|--------|----|-----|-----|-------|---------|
| YearGP/GS | Solo | Asst. | Total | Sacks | INTs | PD | TFL | QBH | FF/FR | Teams |
| 2014 12/12 | 72 | 27 | 99 | 4.0 | 0 | 3 | 4 | 13 | 2/3 | 0 |
| 201514/14 | 61 | 19 | 80 | 3.5 | 1 (32) | 7 | 6 | 12 | 3/0 | 0 |
| Playoffs1/1 | 4 | 1 | 5 | 0.0 | 0 | 0 | 0 | 1 | 0/0 | 0 |
| 2016 16/16 | 61 | 30 | 91 | 2.0 | 0 | 5 | 4 | 20 | 1/1 | 0 |
| 2017 16/16 | 75 | 23 | 98 | 1.0 | 0 | 6 | 9 | 4 | 0/0 | 0 |
| Playoffs2/2 | 4 | 3 | 7 | 0 | 1 (18) | 1 | 1 | 1 | 0/0 | 0 |
| 20187/7 | 23 | 16 | 39 | 0.0 | 0 | 2 | 3 | 4 | 1/0 | 0 |
| Totals65/65 | 284 | 123 | 407 | 10.5 | 1 (32) | 23 | 26 | 63 | 7/4 | 0 |
| Playoffs 3/3 | 8 | 4 | 12 | 0.0 | 1 (18) | 1 | 1 | 2 | 0/0 | 0 |

SINGLE-GAME CAREER HIGHS

| Tackles | 13 vs. Baltimore, 10/22/17 |
|-------------------|---------------------------------------|
| Solo Tackles | 10 3x, last vs. Baltimore, 10/22/17 |
| Sack | 1.0 10x, last vs. Baltimore, 10/22/17 |
| QB Hurries | 4 2x, last vs. Green Bay, 10/15/17 |
| Tackles For Loss | 3 vs. Baltimore, 10/22/17 |
| Interception | 12x, last vs. New Orleans, 1/14/18* |
| Pass Defensed | 1 22x, last vs. Arizona, 10/15/18 |
| Forced Fumbles | 2 at Atlanta, 11/29/15 |
| Fumble Recoveries | 2 at Buffalo, 10/19/14 |
| Touchdown | 1 at Tampa Bay, 10/26/14 (27 FR) |

| BARR'S CAREER GAI | ME-I | BY-GA | ME (* | starts) |) | | | | | | | | | | | | | | |
|------------------------------|------|-------|-------|---------|----|----|----|-----|----|-----------------------|----|----|-----|-----|----|----|----|-----|----|
| 2014U | Α | т | TFL | SK | QH | FF | FR | INT | PD | 2017U | Α | T | TFL | SK | QH | FF | FR | INT | PD |
| at STL - 9/7 *10 | 1 | 11 | 0 | 0.0 | 1 | 0 | 0 | 0 | 0 | vs. NO - 9/11*5 | 3 | 8 | 1 | 0.0 | 0 | 0 | 0 | 0 | 0 |
| vs. NE - 9/14 * 8 | 3 | 11 | 0 | 0.0 | 0 | 0 | 0 | 0 | 0 | at PIT - 9/17*9 | 3 | 12 | 1 | 0.0 | 0 | 0 | 0 | 0 | 0 |
| at NO - 9/21 *8 | 2 | 10 | 1 | 1.0 | 1 | 0 | 0 | 0 | 1 | vs. TB - 9/24*4 | 0 | 4 | 1 | 0.0 | 2 | 0 | 0 | 0 | 0 |
| vs. ATL - 9/28 * 6 | 4 | 10 | 1 | 1.0 | 1 | 0 | 0 | 0 | 0 | vs. DET - 10/1* 5 | 3 | 8 | 0 | 0.0 | 1 | 0 | 0 | 0 | 1 |
| at GB - 10/2 *4 | 3 | 7 | 0 | 0.0 | 0 | 0 | 0 | 0 | 0 | at CHI - 10/9*4 | 2 | 6 | 1 | 0.0 | 1 | 0 | 0 | 0 | 1 |
| vs. DET - 10/12 *7 | 2 | 9 | 0 | 0.0 | 0 | 0 | 0 | 0 | 0 | vs. GB - 10/15*1 | 1 | 2 | 0 | 0.0 | 4 | 0 | 0 | 0 | 1 |
| at BUF - 10/19 *8 | 2 | 10 | 0 | 0.0 | 2 | 0 | 2 | 0 | 1 | vs. BAL - 10/22*10 | 3 | 13 | 3 | 1.0 | 2 | 0 | 0 | 0 | 1 |
| at TB - 10/26 *6 | 3 | 9 | 0 | 1.0 | 3 | 1 | 1 | 0 | 1 | at CLE - 10/29* 4 | 3 | 7 | 0 | 0.0 | 0 | 0 | 0 | 0 | 1 |
| vs. WAS - 11/2 *4 | 1 | 5 | 2 | 1.0 | 3 | 0 | 0 | 0 | n | at WAS - 11/12* 3 | 0 | 3 | 1 | 0.0 | 2 | 0 | 0 | 0 | 1 |
| at CHI - 11/16 *4 | 4 | 8 | 0 | 0.0 | 2 | 0 | 0 | 0 | 0 | vs. LAR - 11/19*1 | 0 | 1 | 1 | 0.0 | 0 | 0 | 0 | 0 | 0 |
| vs. GB - 11/23 *3 | 1 | 4 | 0 | 0.0 | 0 | 1 | 0 | 0 | 0 | at DET - 11/23* 6 | 0 | 6 | 0 | 0.0 | 1 | 0 | 0 | 0 | 0 |
| vs. CAR - 11/30 *4 | 1 | 5 | 0 | 0.0 | 0 | 0 | 0 | 0 | 0 | at ATL - 12/3*4 | 1 | 5 | 0 | 0.0 | 0 | 0 | 0 | 0 | 0 |
| vs. NYJ - 12/7 INA | | - | Ü | 0.0 | Ü | Ŭ | Ü | Ü | Ü | at CAR - 12/10*3 | 2 | 5 | 0 | 0.0 | 0 | 0 | 0 | 0 | 0 |
| at DET - 12/14INA | | | | | | | | | | vs. CIN - 12/17*1 | 3 | 4 | 0 | 0.0 | 0 | 0 | 0 | 0 | 0 |
| at MIA - 12/21INA | | | | | | | | | | at GB - 12/23*2 | 4 | 6 | 0 | 0.0 | 1 | 0 | 0 | 0 | 0 |
| vs. CHI - 12/28 INJ | | | FSFF | 2VF | | | | | | vs. CHI - 12/31* 5 | 3 | 8 | 1 | 0.0 | 0 | 0 | 0 | 0 | 0 |
| 2014 GP/GS: 12/1272 | | | 4 | 4.0 | 13 | 2 | 3 | 0 | 3 | 2017 GP/GS: 16/16 67 | | 98 | 9 | 1.0 | 14 | 0 | 0 | 0 | 6 |
| 201411 01 7 031 127 12 11.72 | | 33 | • | 4.0 | | - | - | ٠ | 1 | 2017 Playoffs | | | | | | | | | |
| 2015U | Α | Т | TFL | SK | ОН | FF | FR | INT | PD | vs. NO - 1/14/18* . 4 | 0 | 4 | 1 | 0.0 | 1 | 0 | 0 | 1 | 1 |
| at SF - 9/14 *10 | 2 | 12 | 1 | 0.0 | 0 | Ω | 0 | 0 | 1 | vs. PHI - 1/21/18*.1 | 2 | 3 | 0 | 0.0 | 1 | 0 | 0 | 0 | 0 |
| vs. DET - 9/20 *2 | 3 | 5 | 0 | 0.0 | 0 | 0 | 0 | 0 | 0 | TotalsGP/GS: 2/25 | 2 | 7 | 1 | 0.0 | 2 | 0 | 0 | 1 | 1 |
| vs. SD - 9/27 *5 | 1 | 6 | 1 | 1.0 | 3 | 1 | 0 | 0 | 0 | | | | | | | | | | |
| at DEN - 10/4 * 5 | 1 | 6 | 0 | 0.0 | 0 | 0 | 0 | 1 | 1 | 2018U | Α | т | TFL | SK | QH | FF | FR | INT | PD |
| vs. KC 10/18 *1 | 3 | 4 | n | 0.0 | 0 | 0 | n | 0 | 0 | vs. SF - 9/9*2 | 3 | 5 | 1 | 0.0 | 0 | 0 | 0 | 0 | 1 |
| at DET - 10/25 *2 | 2 | 4 | 0 | 0.5 | 2 | 0 | 0 | 0 | 0 | at GB - 9/16*4 | 2 | 6 | 0 | 0.0 | 0 | 0 | 0 | 0 | 0 |
| at CHI - 11/1 *4 | 0 | 4 | 0 | 0.0 | 3 | 0 | 0 | 0 | 0 | vs. BUF - 9/23*4 | 3 | 7 | 0 | 0.0 | 0 | 0 | 0 | 0 | 0 |
| vs. STL - 11/8 * 8 | n | 8 | n | 0.0 | 0 | n | n | n | 1 | at LAR - 9/27*3 | 1 | 4 | 0 | 0.0 | 0 | 0 | 0 | 0 | 0 |
| at OAK - 11/15 * 6 | 1 | 7 | 0 | 0.0 | 0 | 0 | 0 | 0 | 1 | at PHI - 10/7*5 | 1 | 6 | 1 | 0.0 | 3 | 0 | 0 | 0 | 0 |
| vs. GB - 11/22 *5 | 1 | 6 | 0 | 0.0 | 1 | 0 | 0 | 0 | 0 | vs. AZ - 10/14*2 | 3 | 5 | 1 | 0.0 | 1 | 1 | 0 | 0 | 1 |
| at ATL - 11/29 *7 | 2 | 9 | 2 | 1.0 | 1 | 2 | 0 | 0 | 1 | at NYJ - 10/21* 3 | 3 | 6 | 0 | 0.0 | 0 | 0 | 0 | 0 | 0 |
| vs. SEA - 12/6 * 0 | 0 | 0 | 0 | 0.0 | 0 | 0 | 0 | 0 | 0 | vs. NO - 10/28 | | | | | | | | | |
| at AZ - 12/10INA | | | - | | - | - | - | - | - | vs. DET - 11/4 | | | | | | | | | |
| vs. CHI - 12/20 INA | | | | | | | | | | at CHI - 11/18 | | | | | | | | | |
| vs. NYG - 12/27 *3 | 1 | 4 | 0 | 0.0 | 0 | 0 | 0 | 0 | 1 | vs. GB - 11/25 | | | | | | | | | |
| at GB - 1/3/16 *3 | 2 | 5 | 2 | 1.0 | 2 | 0 | 0 | 0 | 1 | at NE - 12/2 | | | | | | | | | |
| 2015 GP/GS: 14/1461 | | 80 | 6 | 3.5 | 12 | 3 | 0 | 1 | 7 | at SEA - 12/10 | | | | | | | | | |
| 2015 PLAYOFFS | | | | | | | | | | vs. MIA - 12/16 | | | | | | | | | |
| vs. SEA - 1/10/16 * . 3 | 1 | 4 | 0 | 0.0 | 1 | 0 | 0 | 0 | 0 | at DET - 12/23 | | | | | | | | | |
| | | | | | | | | | | vs. CHI - 12/30 | | | | | | | | | |
| 2016U | Α | T | TFL | SK | QH | FF | FR | INT | PD | 2018GP/GS: 7/723 | 16 | 39 | 3 | 0.0 | 4 | 1 | 0 | 0 | 2 |
| at TN - 9/11*2 | 1 | 3 | 0 | 0.0 | 3 | 0 | 0 | 0 | 1 | | | | | | | | | | |
| vs. GB - 9/18*2 | 1 | 3 | 0 | 0.0 | 2 | 0 | 0 | 0 | 0 | | | | | | | | | | |
| at CAR - 9/25*9 | 2 | 11 | 1 | 1.0 | 2 | 0 | 0 | 0 | 0 | | | | | | | | | | |
| vs. NYG - 10/3*3 | 0 | 3 | 0 | 0.0 | 0 | 0 | 0 | 0 | 1 | | | | | | | | | | |
| vs. HOU - 10/9*2 | 1 | 3 | 0 | 0.0 | 4 | 0 | 0 | 0 | 0 | | | | | | | | | | |
| at PHI - 10/23*4 | 1 | 5 | 0 | 0.0 | 1 | 0 | 1 | 0 | 0 | | | | | | | | | | |
| at CHI - 10/31* 3 | 1 | 4 | 0 | 0.0 | 0 | 0 | 0 | 0 | 0 | | | | | | | | | | |
| vs. DET - 11/6*7 | 3 | 10 | 1 | 0.0 | 1 | 0 | 0 | 0 | 0 | | | | | | | | | | |
| at WAS - 11/13* 6 | 1 | 7 | 1 | 0.0 | 0 | 0 | 0 | 0 | 1 | | | | | | | | | | |
| vs. ARI - 11/20*4 | 3 | 7 | 0 | 0.0 | 0 | 0 | 0 | 0 | 0 | | | | | | | | | | |
| at DET - 11/24* 4 | 1 | 5 | 1 | 1.0 | 3 | 0 | 0 | 0 | 0 | | | | | | | | | | |
| vs. DAL - 12/1*1 | 3 | 4 | 0 | 0.0 | 0 | 1 | 0 | 0 | 0 | | | | | | | | | | |
| at JAX - 12/11*4 | 2 | 6 | 0 | 0.0 | 1 | 0 | 0 | 0 | 2 | | | | | | | | | | |
| vs. IND - 12/18*0 | 5 | 5 | 0 | 0.0 | 0 | 0 | 0 | 0 | 0 | | | | | | | | | | |
| at GB - 12/24*5 | 1 | 6 | 0 | 0.0 | 3 | 0 | 0 | 0 | 0 | | | | | | | | | | |
| vs. CHI - 1/1/17* 5 | 4 | 9 | 0 | 0.0 | 0 | 0 | 0 | 0 | 0 | | | | | | | | | | |
| 2016 GP/GS: 16/1661 | | 91 | 4 | 2.0 | 20 | 1 | 1 | 0 | 5 | | | | | | | | | | |
| | | | | | | | | | | | | | | | | | | | |



85 JEFF RANFT

DOB: 8-2-94

POSITION: Wide Receiver **HEIGHT/WEIGHT:** 5-11/182

HOMETOWN: Orlando, FL

COLLEGE: Oklahoma **ACQUIRED:** UDFA 2018

NFL SEASON: R
VIKINGS SEASON: R

2018 GP/GS PS Career GP/GS 0/0 Playoffs GP/GS 0/0

OFF THE FIELD Graduated from Kentucky with a bachelor's degree in agricultural economics and pursued a master's degree in human relations while at OU...Very proud of his Haitian roots, has a tattoo of the Haitian flag on his stomach...His brother, luwan Petit-Frere, plays WR at Southeastern Louisiana

PRO Signed with Minnesota on 4/30/18 as an undrafted free agent.

2018 Joined the Vikings practice squad on 9/2/18 after being released during final cuts.

COLLEGE Appeared in 48 games with 30 starts over his collegiate career at both UK and OU...Spent the 2017 season at

Oklahoma after 3 seasons at UK, wanted to play with Heisman Trophy winning OB Baker Mayfield...Helped lead OU to a Big 12 Championship and the College Football Playoff in his only year with the team, hauling in 26 passes for 400 yards and 3 TDs... Became the 26th player in UK history to reach 1,000 career receiving yards, totaling 1,385 during his time in Lexington... Started 13 games in his redshirt junior season at UK and led the team in receiving yards (670) while ranking 2nd in receptions (31) and TD receptions (4)...Ranked 6th nationally in 2016 with a yards per catch average of 21.6 ...Contributed as a kick and punt returner throughout his career...Hauled in at least 20 receptions in each of his four seasons...Named team captain for 9 of UK's games in 2016.

PREP Caught 109 passes for 1,599 yards with 21 TDs over his final two HS seasons and helped lead Freedom HS to a state playoff berth as a senior.

12

CHAN REERE

POSITION: Wide Receiver **HEIGHT/WEIGHT:** 5-10/183

DOB: 6-1-94

HOMETOWN: Aurora, IL

COLLEGE: Northern Illinois
ACOUIRED: UDFA 2018

NFL SEASON: R
VIKINGS SEASON: R

2018 GP/GS

Career GP/GS

Playoffs GP/GS 0/0

• The son of former NFL star Don Beebe, who played in 6 Super Bowls for the Buffalo Bills and Green Bay Packers.

OFF THE FIELD Graduated with a communications/corporate business major.

PRO Signed with Minnesota on 5/7/18 as an undrafted free agent after participating in the team's rookie minicamp.

2018 Joined the Vikings practice squad on 9/2/18 after being released during final cuts.

COLLEGE Played in 44 games for the Huskies and finished his career ranking in the Top-10 in program history in punt returns (48) and punt return yards (329)...Averaged a team-high 14.9 yards per reception as a redshirt senior, totaling 417 yards on 28 catches...Was 2nd on the team with 775 all-purpose yards,

averaging 86.1 yards per game, in his final collegiate season... Turned in his best game of his career when he caught 6 passes for 125 yards at Bowling Green on 10/21/17...Finished his career with 64 receptions for 930 yards and 3 TDs as well as 5 rushes for 10 yards...Contributed as a return man throughout his career, returning punts for 3 seasons and returning kickoffs as a redshirt senior...Did not play in 2016 due to an offseason injury that resulted in him taking a redshirt year...Grabbed 21 receptions and 219 receiving yards, both 4th best on the team, in 2014 prior to suffering a broken arm in the MAC Championship game...Earned 3rd Team All-MAC honors as a punt returner by Phil Steele in 2014

PREP Earned IHSA All-State honors following his senior season of HS at Aurora Christian HS in Aurora, IL...Holds the Aurora Christian HS records for most career receptions and receiving yards



MIKE ROONE

POSITION: Running Back **HEIGHT/WEIGHT:** 5-10/206

DOB: 6-30-95

HOMETOWN: Macclenny, FL

COLLEGE: Cincinnati
ACQUIRED: UDFA 2018
NFL SEASON: R
VIKINGS SEASON: R

2018 GP/GS Career GP/GS 5/0 5/0 Playoffs GP/GS

Rushed for 195 yards on 49 carries in the 2018 preseason, including a 91 yard, 1 touchdown performance against

Jacksonville.

PRO Signed with Minnesota on 4/30/18 as an undrafted free

2018 Took a career-high 4 carries for 4 yards at New York (10/21)...Carried 1 time for a career-long 20 yards vs. Arizona (10/14)...Rushed 1 time for 1 yard at Philadelphia (10/7)...Caught 1 pass for 1 yard at Los Angeles (9/27)...Made his NFL debut vs. Buffalo (9/23), rushing 2 times for a team-leading 11 yards and catching 1 pass for no gain...Inactive vs. San Francisco (9/9) and at Green Bay (9/16).

COLLEGE Played in 10 games, starting 9, as a senior in 2017 (110 carries, 484 yards, 4 touchdowns; 24 catches, 177 yards, and

1 touchdown reception)...Saw action in 9 games in 2016 before a foot injury against BYU caused him to miss the rest of the season...Totaled 105 carries, 388 yards, 2 touchdowns, 20 catches, 249 receiving yards, 21 kick returns for 506 yards in those 9 games...Played in 10 games in 2015, totaling 717 rushing yards on 96 careers for an average of 7.5 yards per carry...Returned 14 kicks for 231 yards with a long of 37 yards...Finished the regular season ranked 6th in the conference and 83rd nationally with 105.5 all-purpose yards-per game...Ranked 9th in the league with 71.7 rushing yards per game...Driginally scheduled to redshirt in 2014 and ended up leading the team in rushing with 650 yards and 9 touchdowns in 9 games. Averaged 6.4 yards per carry and had only 5 lost yards and scored in 7 straight games

PREP Prepped at Baker County High School and helped the team to a 7-3 record as a senior, catching 57 passes for 1,068 yards and 18 touchdowns...Holds a school record of 211 receiving yards in a single game in 2013.

BOONE'S NFL TOTALS

| | | RUS | HING | | | RECEIVING | | | | | | | |
|---------------|-----|------|------|----|----|-----------|------|------|----|----|--|--|--|
| Year GP/GS | No. | Yds. | Avg. | Lg | TD | No. | Yds. | Avg. | Lg | TD | | | |
| 2018 (Min)5/0 | 8 | 36 | 4.5 | 20 | 0 | 2 | 1 | 1.0 | 1 | 0 | | | |
| Total5/0 | 2 | 1 | 1.0 | 1 | n | 4 | 32 | 8.0 | 20 | n | | | |

BOONE'S CAREER GAME-BY-GAMES

| | RUSHING | | | | | RECEIVING | | | |
|---------------------------|----------|------|------|----|-----|-----------|------|------|----|
| 2018Att. | Yards | Avg. | Long | TD | No. | Yards | Avg. | Long | TD |
| 9/9 San Francisco | INACTIVE | | | | | | | | |
| 9/16@ Green Bay | INACTIVE | | | | | | | | |
| 9/23 Buffalo2 | 11 | 5.5 | 11 | 0 | 1 | 0 | 0.0 | 0 | 0 |
| 9/27 @ Los Angeles Rams 0 | 0 | 0.0 | 0 | 0 | 1 | 1 | 1.0 | 1 | 0 |
| 10/7 @ Philadelphia 1 | 1 | 1.0 | 1 | 0 | 0 | 0 | 0.0 | 0 | 0 |
| 10/141 | 20 | 20.0 | 20 | 0 | 0 | 0 | 0.0 | 0 | 0 |
| 10/21 @ New York Jets 4 | 4 | 1.0 | 9 | 0 | 0 | 0 | 0.0 | 0 | 0 |
| 10/28 New Orleans | | | | | | | | | |
| 11/4 Detroit | | | | | | | | | |
| 11/18 @ Chicago | | | | | | | | | |
| 11/25 Green Bay | | | | | | | | | |
| 12/2@ New England | | | | | | | | | |
| 12/10 @ Seattle | | | | | | | | | |
| 12/16 Miami | | | | | | | | | |
| 12/23 @ Detroit | | | | | | | | | |
| 12/30 Chicago | | | | | | | | | |
| 2018 GP/GS: 4/08 | 36 | 4.5 | 20 | 0 | 2 | 1 | 0.5 | 1 | 0 |



TASHAWN BOWFR

POSITION: Defensive End HEIGHT/WEIGHT: 6-5/250

DOB: 2-18-95

HOMETOWN: Somerville, NJ

COLLEGE: LSU

ACQUIRED: UDFA 2017

NFL SEASON: 2 VIKINGS SEASON: 2

2018 GP/GS 4/0

Career GP/GS 6/0

90

Playoffs GP/GS 0/0

· Friends and teammates of Danielle Hunter, who hosted Tashawn on his collegiate visit, and followed his path from LSU to the Vikings.

OFF THE FIELD Majored in general business at LSU...has one sister, Olivia, and is a native of New Jersey...Pronounced tuh-SHAWN.

PRO Signed by the Vikings as an undrafted free agent following the 2017 draft and earned a roster spot after an impressive training camp and preseason.

2018 Appeared on defense at New York (10/21)...Inactive vs. Arizona (10/14) and at Philadelphia (10/7)...Appeared on defense and special teams at Los Angeles (9/27)...Tallied a career-high 6 tackles (4 solo) and a TFL vs. Buffalo (9/23)... Inactive at Green Bay (9/16)...Appeared on defense and on special teams against San Francisco (9/9).

2017 Inactive at Philadelphia (1/21/18)...Inactive for the Vikings Divisional Round playoff win vs. New Orleans (1/14/18)... Inactive Weeks 12-17...Tallied the 1st sack of his career vs. Los Angeles (11/19)...Inactive at Washington (11/12)...Made his NFL debut vs. Cleveland (10/29) at Twickenham Stadium in London, England as a part of the NFL's International Series and contributed on special teams...Inactive Weeks 1-7.

COLLEGE Appeared in 40 games at LSU, making 7 starts, during his 4-year career...Totaled 60 tackles, 12 TFL, 5.5 sacks, 8 QBH and 2 FFs throughout his collegiate career... Played DE his first 3 seasons before transitioning to hybrid OLB/DE under new DC Dave Aranda's 3-4 scheme as a senior...Totaled 23 tackles and 4.0 sacks as a senior in his new role...Part of a LSU defense that allowed the fewest TDs (16) and fewest TDs per game (1.3) in college football in 2016... Participated in the NFLPA Collegiate Bowl prior to the draft.

PREP Attended Immaculata HS...rated as a 4-star recruit by ESPN, Rivals.com, Scout.com and 247Sports.com...Participated in the Semper Fidelis All-American Bowl...Finished his high school career with 95 total tackles, 16 TFL, 11,0 sacks, 7 PD and 3 FFs.

| BOWER'S SACKS | | |
|---------------|---------------------|-------|
| GAME | QB | SACKS |
| | 11/19/17 Jared Goff | |
| Total | | 1.0 |

BOWER'S NFL TOTALS

| | Tack | es | | | | | | | | Special |
|---------------|------|-------|-------|-------|------|----|-----|-----|-------|---------|
| YearGP/GS | Solo | Asst. | Total | Sacks | INTs | PD | TFL | QBH | FF/FR | Teams |
| 2017 (Min)2/0 | 1 | 0 | 1 | 1.0 | 0 | 0 | 1 | 1 | 0/0 | 0 |
| 2018 (Min)4/0 | 4 | 2 | 6 | 0.0 | 0 | 0 | 1 | 0 | 0/0 | 0 |
| Totals 6/0 | 5 | 2 | 7 | 1.0 | 0 | 0 | 2 | 1 | 0/0 | 0 |

SINGLE-GAME CAPEED HIGHS

| Tackles | . 6 vs. Buffalo, 9/23/18 |
|----------|---------------------------------|
| Sack | 1 vs. Los Angeles Rams, 11/19/1 |
| QB Hurry | 1 2x, last vs. Buffalo, 9/23/18 |

| BOWER'S CAREER GAME-BY | -GAME | (*star | ts) | | | | | | | | |
|--------------------------|-------|--------|-----|----|----|-----|----|-----------------------------|-------|-----|----|
| 2017U A T | TFL | SK | QH | FF | FR | INT | PD | 2018U A T TFL SK QH | FF FR | INT | PD |
| vs. NO - 9/11INACTIVE | | | | | | | | vs. SF - 9/90 0 0 0 0.0 0 | 0 0 | 0 | 0 |
| at PIT - 9/17INACTIVE | | | | | | | | at GB - 9/16INACTIVE | | | |
| vs. TB - 9/24INACTIVE | | | | | | | | vs. BUF - 9/234 2 6 1 0.0 0 | 0 0 | 0 | 0 |
| vs. DET - 10/1INACTIVE | | | | | | | | at LAR - 9/270 0 0 0 0.0 0 | 0 0 | 0 | 0 |
| at CHI - 10/9INACTIVE | | | | | | | | at PHI - 10/7INACTIVE | | | |
| vs. GB - 10/15INACTIVE | | | | | | | | vs. AZ - 10/14INACTIVE | | | |
| vs. BAL - 10/22 INACTIVE | | | | | | | | at NYJ - 10/210 0 0 0 0.0 0 | 0 0 | 0 | 0 |
| at CLE - 10/290 0 0 | 0 | 0.0 | 0 | 0 | 0 | 0 | 0 | vs. NO - 10/28 | | | |
| at WAS - 11/12 INACTIVE | | | | | | | | vs. DET - 11/4 | | | |
| vs. LAR - 11/19 1 0 1 | 1 | 1.0 | 1 | 0 | 0 | 0 | 0 | at CHI - 11/18 | | | |
| at DET - 11/23 INACTIVE | | | | | | | | vs. GB - 11/25 | | | |
| at ATL - 12/3INACTIVE | | | | | | | | at NE - 12/2 | | | |
| at CAR - 12/10 INACTIVE | | | | | | | | at SEA - 12/10 | | | |
| vs. CIN - 12/17INACTIVE | | | | | | | | vs. MIA - 12/16 | | | |
| at GB - 12/23INACTIVE | | | | | | | | at DET - 12/23 | | | |
| vs. CHI - 12/31INACTIVE | | | | | | | | vs. CHI - 12/30 | | | |
| 2017GP/GS: 2/01 0 1 | 1 | 1.0 | 1 | 0 | 0 | 0 | 0 | 2018GP/GS: 4/04 2 6 1 0.0 0 | 0 0 | 0 | 0 |
| 2017 Playoffs | | | | | | | | | | | |

vs. NO - 1/14/18 ... INACTIVE

vs. PHI - 1/21/18... INACTIVE

Totals...GP/GS: 0/0.....0 0 0 0 0.0 0 0 0



KENTRELL BROTHERS

POSITION: Linebacker **HEIGHT/WEIGHT:** 6-1/242

DOB: 2-8-93

HOMETOWN: Edmond, OK

COLLEGE: Missouri

ACQUIRED: D5 (#160) 2016

NFL SEASON: 3
VIKINGS SEASON: 3

2018 GP/GS 3/0 Career GP/GS 29/0

40

Playoffs GP/GS 2/0

• Played primarily on special teams in 2017, recording a careerhigh 16 special teams tackles.

· Led the NCAA with 152 tackles as a senior at Mizzou.

OFF THE FIELD Earned degree in arts and sciences at Missouri in December 2015...Active with Boys and Cirls Clubs events...Aspires to a career in counseling or coaching after football...Has never been to an NFL game as a spectator...Mom is a nurse and step-dad is a health care provider.

PRO Totaled a career-high 2 special teams tackles vs. Arizona (11/20/16) and at Washington (11/13/16)...Made his NFL debut at Chicago (10/31/16)...The lone LB drafted by the Vikings in 2016...Trained with fellow Vikings 2016 draftee DE Stephen Weatherly during the pre-draft process in Atlanta...Selected in the 5th round (#160 overall)...1st Missouri player drafted by the Vikings since DT C.J. Mosley in 2005.

2018 Made his 1st career tackle at New York (10/21) while also pitching in on special teams...Appeared on special teams vs. Arizona (10/14)...Made his season debut at Philadelphia (10/7), appearing on special teams...Began the 2018 campaign on the Reserve/Suspended list for 4 games.

2017 Contributed mostly on special teams, recording a career best 16 special teams tackles, the 2nd most on the team... Played on special teams at Philadelphia (1/21/18)...Made a special teams tackle in the Vikings Divisional Round playoff victory vs. New Orleans (1/14/18)...Registered a special teams assisted tackle vs. Chicago (12/31)...Tallied a special teams tackle at Green Bay (12/23)...Played on defense for the 1st time in his career vs. Cincinnati (12/17) and posted 1 ST tackle to help the club secure the NFC North title...Led the ST unit with 3 tackles (2 solo) at Carolina (12/10)...Contributed on special teams at Atlanta (12/3)...Special teams captain at Detroit (11/23) on Thanksgiving Day...Played special teams vs. Los Angeles...Played on defense and special teams at Washington (11/12)...Posted 2 special teams tackles vs. Cleveland (10/29) at Twickenham Stadium in London, England as a part of the NFL's International Series...Tallied 2 special teams tackles vs. Baltimore (10/22)...Contributed 2 tackles (1 solo) on special teams vs. Green Bay (10/15)... Tallied 2 special teams tackles at Chicago (10/9)...Contributed on special teams vs. Detroit (10/1) and vs. Tampa Bay (9/24)...Played on special teams in Week 1 vs. New Orleans (9/11) and Week 2 at Pittsburgh (9/17), contributing 1 special teams tackle.

2016 Tied for 3rd on the team with 9 special teams tackles in 10 games played...Competed on special teams vs. Chicago (1/1/17)...Recorded a special teams stop at Green Bay (12/24), vs. Indianapolis (12/18), at Jacksonville (12/11) and vs. Dallas (12/1)...Saw action on special teams at Detroit (11/24)... Matched a career high with 2 special teams stops vs. Arizona (11/20)...Tallied 2 special teams stops at Washington (11/13)...Competed on special team vs. Detroit (11/6)...Notched 1 special teams tackle in his NFL debut at Chicago (10/31)...Inactive at Philadelphia (10/24), vs. Houston (10/9), vs. NY Giants (10/3), at Carolina (9/25), vs. Green Bay (9/18) and at Tennessee (9/11).

COLLEGE Ended career at Mizzou with 358 tackles, 4.5 sacks and 5 INTs...Helped Tigers win consecutive SEC East titles in 2013 and 2014...Defeated Minnesota Golden Gophers in Citrus Bowl to end 2014 season and helped defeat Oklahoma State in Cotton Bowl to end 2013...Capped productive college career with 1st-Team All-SEC honors for the Tigers after notching 2nd-Team All-SEC as a junior...Named Mizzou MVP as a senior along with LB of the Year for the squad and claimed the "Mo Award"...Led the nation in tackles with 152...Named SEC Defensive Player of the Week for game vs. Arkansas State as a senior when he had 16 tackles and 2 INTS...Posted 7 straight games with 10+ tackles during senior campaign...Had careerbest 17 stops at Georgia as a senior...Led squad in tackles as a junior with 122...Forced 3 fumbles to lead team...Notched season-best 14 tackles vs. Alabama in the SEC title game...Had 11 stops and forced a fumble that sealed the win over Arkansas with 2:13 left in the game...Stepped into starting lineup as a sophomore in 2013 and started every game, the only Tigers LB to do so...Ranked 4th on team with 70 tackles and ranked 2nd on squad with 3 INTs...Had season-high 10 tackles and snared an INT late in the game during win at #7 Georgia...Saw action in 11 games as a redshirt freshman in 2012...Notched season-high 5 tackles in season finale at Texas A&M...Competed in spring practice after being sidelined with injury for all of his true freshman season in 2011...Redshirted as true freshman with leg injury suffered in preseason scrimmage.

PREP Standout WR and LB at Guthrie High in Guthrie, OK... Ranked #9 overall prospect in Oklahoma...Helped team to 2007 Class 5A state title in football...Played guard on basketball team that won 2 state championships...

BROTHERS' NFL TOTALS

| | Tackl | es | | | | | | | | Special |
|----------------|-------|-------|-------|-------|------|----|-----|-----|-------|---------|
| YearGP/GS | Solo | Asst. | Total | Sacks | INTs | PD | TFL | QВН | FF/FR | Teams |
| 2016 (Min)10/0 | 0 | 0 | 0 | 0.0 | 0 | 0 | 0 | 0 | 0/0 | 9 |
| 2017 (Min)16/0 | 0 | 0 | 0 | 0.0 | 0 | 0 | 0 | 0 | 0/0 | 16 |
| Playoffs2/0 | 0 | 0 | 0 | 0.0 | 0 | 0 | 0 | 0 | 0/0 | 1 |
| 2018 (Min)3/0 | 1 | 0 | 1 | 0.0 | 0 | 0 | 0 | 0 | 0/0 | 0 |
| Totals29/0 | 1 | 0 | 1 | 0.0 | 0 | 0 | 0.0 | 0 | 0/0 | 25 |
| Playoffs2/0 | п | n | n | 0.0 | n | n | 0.0 | п | 0/0 | 1 |

SINGLE-GAME CAREER HIGHS

| Special Teams Tackles | 3 | at Carol | ina, 12/10 | /17 |
|-----------------------|---|----------|------------|----------|
| Tackles | 1 | at New | York Jets, | 10/21/18 |

BROTHERS' CAREER GAME-BY-GAMES

| 2018U | Α | T | TFL | SK | QH | FF | FR | INT | PD |
|------------------|-----|-----|-----|-----|----|----|----|-----|----|
| vs. SF - 9/9SU | SPE | NDE | D | | | | | | |
| at GB - 9/16SU | SPE | NDE | D | | | | | | |
| vs. BUF - 9/23SU | SPE | NDE | D | | | | | | |
| at LAR - 9/27SU | SPE | NDE | D | | | | | | |
| at PHI - 10/70 | 0 | 0 | 0 | 0.0 | 0 | 0 | 0 | 0 | 0 |
| vs. AZ - 10/140 | 0 | 0 | 0 | 0.0 | 0 | 0 | 0 | 0 | 0 |
| at NYJ - 10/211 | 0 | 1 | 0 | 0.0 | 0 | 0 | 0 | 0 | 0 |
| vs. NO - 10/28 | | | | | | | | | |
| vs. DET - 11/4 | | | | | | | | | |
| at CHI - 11/18 | | | | | | | | | |
| vs. GB - 11/25 | | | | | | | | | |
| at NE - 12/2 | | | | | | | | | |
| at SEA - 12/10 | | | | | | | | | |
| vs. MIA - 12/16 | | | | | | | | | |
| at DET - 12/23 | | | | | | | | | |
| vs. CHI - 12/30 | | | | | | | | | |
| 2018GP/GS: 3/01 | 0 | 1 | 0 | 0.0 | 0 | 0 | 0 | 0 | 0 |



43

RESHARD CLIFTT

POSITION: Linebacker
HEIGHT/WEIGHT: 6-2/225

DOB: 4-29-92

HOMETOWN: Thomasville, GA

COLLEGE: South Florida ACQUIRED: FA 2018 NFL SEASON: 2 VIKINGS SEASON: 1

2018 GP/GS PS Career GP/GS 0/0 Playoffs GP/GS 0/0

• Drafted by the Houston Texans 211th overall in the 6th round of the 2015 NFL Draft and missed entire rookie season with a torn ACL.

OFF THE FIELD Graduated with a degree in interdisciplinary social science at South Florida...Pronounced KLY-ett.

PRO Drafted 211th overall in the 6th round of the 2015 NFL Draft by the Houston Texans...Missed rookie season on IR (9/1/15) after tearing ACL...After being cut by the Texans on 9/4/16, was added to the Denver Broncos practice squad on 9/13/16...Released by Denver on 10/18/16 and added to the New York jets practice squad on 10/26/16...Released by New York on 11/1/16 and joined the Cardinals practice squad on 11/22/16...Cut by Arizona and re-added to the practice squad before signing a Reserve/Future contract with the Tennessee Titans on 1/4/17...Waived by Tennessee on 5/15/17 and claimed off waivers by Kansas City...Was waived/injured by Kansas City on 8/7/17...Signed with the Vikings on 3/29/18.

2018 Joined the Vikings practice squad on 9/2/18 after being released during final cuts.

2017 Signed to a Reserve/Future contract with the Teneesee Titans on 1/4...Waived by Tennessee on 5/15 and acquired off waivers to Kansas City...Waived/injured by Kansas City on 8/7. **2016** Spent the 2016 season on the practice squads of the Denver Broncos, New York Jets and Arizona Cardinals.

2015 Drafted to the Houston Texans before being placed on IR due to season-ending ACL injury on 9/1.

COLLEGE Saw action in 41 career games, starting 27 at LB... Recorded 135 career tackles, 17 TFL and 8 sacks on his career... In 2014, named a team captain and led USF and ranked 5th in the American Conference with a career-best 6 sacks...2nd on the team with 7.5 TFL, posting at least 1 in 7 games, as a senior...Invited to compete in the Medal of Honor Bowl and NFLPA Collegiate Bowl...In 2013, appeared in 11 games and started 10 finishing 2nd on the team with 56 tackles and added 7 TFL, 1 sack, and 3 pass break-ups...Led the team with 9 tackles, 2 TFL and 2 PD in the season-opener vs. McNeese State (8/31)...Awarded the Frank Morsani Leadership Award at the annual USF post-season banquet in 2013...In 2012, Appeared in 11 games, starting 6, at LB and on special teams and totaled 40 tackles, 2 TFL, a sack, 3 PD and a fumble recovery...Earned his 1st career start vs. Florida State (9/30/12)...In 2011, appeared in 9 games at linebacker and on special teams and totaled 5 tackles, a sack, 1.5 TFL, a pressure and a PD...Redshirted in 2010.

PREP Attended Thomas County Central HS in Thomasville, Georgia...Had 97 tackles and 4 interceptions as a senior from his safety position...missed all of his junior season due to injury...clocked a 4.5 40-yard dash...also received offers from Georgia Southern, Eastern Kentucky and South Alabama.



AVIANTE COLLINS

POSITION: Tackle

HEIGHT/WEIGHT: 6-4/292

DOB: 5-13-94

HOMETOWN: Houston, TX

COLLEGE: TCU

ACQUIRED: UDFA 2017

NFL SEASON: 2

VIKINGS SEASON: 2

 2018 GP/GS
 Career GP/GS
 Playoffs GP/GS

 IR
 4/0
 2/0

76

 Comes from a track family, Father, Bill, was inducted into the TCU Lettermen's Hall of Fame as a 3-time Southwest Conference championship sprinter. Brother, Lavon, was a 2-time All-American sprinter/hurdler for the Horned Frogs.

OFF THE FIELD Played final season at TCU as a graduate student after earning his degree in the spring of 2016...His grandfather served as a U.S. Marine...Pronounced AH-vee-on.

PRO Played in 3 regular season games and 2 playoff contests as a rookie. Signed as an undrafted free agent following the 2017 NFL draft...Earned a roster spot after an impressive 2017 offseason and preseason.

2018 Was inactive against San Francisco (9/9) before being placed on the injured reserve for the remainder of the season.

2017 Played on offense and special teams vs. Philadelphia (1/21/18)...Saw snaps on offense vs. New Orleans (1/14/18)... Saw his 1st extended action on offense vs. Chicago (12/31)... Inactive at Green Bay (12/23)...Active but did not play vs.

Cincinnati (12/17)...Inactive in Weeks 11-14...Active but did not play at Washington (11/12)...Saw action on special teams vs. Cleveland (10/29) in London, England...Made his NFL debut with a special teams snap at Chicago (10/9)...Active for the 1st time in his NFL career vs. Detroit (10/1) but did not play... Inactive Weeks 1-3.

COLLEGE Appeared in 49 career games, making 36 starts for the Horned Frogs, leading all TCU players following the 2016 season...STarted all 13 games in 2016, helping TCU earn its 14th bowl game appearance in the 16-year Gary Patterson era... Started 22 games during his 1st 2 seasons on campus, including 13 as a true freshman, with 16 at RT and 6 at LT...Earmed All-Freshman Team Honorable Mention by CollegeFootballNews. com following the 2012 season.

PREP Attended Willowridge (Houston, Texas) HS...Was a 3-year letterwinner in football and 4-year letterman in track.

| COLLINS' CAREER GAMES/STARTS Year | |
|-----------------------------------|-------|
| Year | GP/GS |
| 2017 (Min) | 4/0 |
| Playoffs | 2/0 |
| Totals | 4/0 |
| Playoffs | 2/0 |

U.S. BANK STADIUM SIGNATURE ITEMS

Vikings fans don't have to look far from the field in order to catch instant replays at U.S. Bank Stadium. The stadium boasts two of the best-positioned LED video boards in the NFL. Located in both the east and west end zones, the video boards have been strategically placed as close as possible to eye level to ensure fans can simply shift their eyes from the field to the boards without head movement.

The larger of the two boards – manufactured by Daktronics in Redwood Falls, Minnesota – measures 120x68, or 8,160 square feet. Placed on the west side of the stadium just beyond the five large pivoting glass doors, the board is 13 times larger than the Metrodome video boards.





79 TOM COMPTON

POSITION: Guard **HEIGHT/WEIGHT:** 6-6/315

DOB: 5-10-89

HOMETOWN: Rosemount, MN

COLLEGE: South Dakota ACQUIRED: FA 2018 NFL SEASON: 7 VIKINGS SEASON: 1

2018 GP/GS 7/7 Career GP/GS 78/22 (44/10-WAS, 16/0-ATL, 11/5-CHI, 7/7 MIN) **Playoffs GP/GS** 4/0 (1/0-WAS, 3/0-ATL)

- Grew up in Rosemount, MN, just 10 miles south of the Vikings new headquarters, TCO Perfomance Center.
- Entered the NFL in the same draft class as Vikings QB Kirk Cousins, both being drafted by Washington in 2012.

OFF THE FIELD Majored in political science at the University of South Dakota...Had a part in the movie *Sharknado 3: Oh Hell No!* playing the role of a reporter stationed in front of the White House...Roomed with Kirk Cousins early in their careers in Washington...Son of John and Karen Compton.

PRO Has started 17 games in his career, both at the T and G spots...Acquired by the Vikings as a free agent from Chicago during the 2018 offseason...Spent 2017 with the Bears, appearing in 11 games with 5 starts...Appeared in all 16 regular-season games and all 3 postseason contests, including Super Bowl LI, with the Falcons in 2016...A part of 2 division-winning teams - Washington in 2015 and Atlanta and 2016..Drafted 193rd overall (6th round) in 2012 by the Redskins.

2018 Started at LC at New York (10/21) before leaving the game with an ankle injury...Started at LG Weeks 3-6...Started at LG at Green Bay (9/16), protecting Kirk Cousins as he threw for 425 yards and 4 TDs...Started at LG in his Vikings debut against San Francisco (9/9).

2017 Appeared in 11 games, making 5 starts - 2 at LG (Weeks 1 & 2) and 3 at RG (Weeks 14, 15 & 17)...Helped RB Jordan Howard rush for 1,122 yards on the season.

2016 Appeared in all 16 regular-season games and all 3 post-season contests for the Falcons...Played on both offense and special teams in Super Bowl LI.

2015 Played in 13 regular-season games with 1 start, helping the Redskins capture the NFC East crown...Started game vs. Buffalo (12/20) at RT...Played in Wild Card game vs. Green Bay (1/10/16), making playoff debut.

2014 Appeared in all 16 regular-season games while starting the final 9 games...Made 1st career start at RT at Dallas (10/27), helping the team compile 409 yards of offense in an OT win.

2013 Played in 15 games, primarily on special teams...Made NFL debut vs. Philadelphia (9/9).

2012 Spent the 1st 12 weeks of the season on the team's practice squad before being activated in Week 13...Active but did not play vs. Philadelphia (12/23)...Did not see any game action...Drafted in the 6th round (193rd overall).

COLLEGE Started 43 consecutive games for the Coyotes from 2008-2010...Redshirted in 2007...Earned 1st team All-Great West Conference honors in both 2010 and 2011 and received USD's Most Valuable Lineman award in 2010...Helped the Coyotes beat the Minnesota Golden Gophers, 41-38, at TCF Bank Stadium in 2010.

PREP 2-year starter at Rosemount HS...Led his team to the section championship and a state semifinal appearance, playing in the Metrodome as a senior.

| COMPTON'S CAREER GAMES | |
|------------------------|-------|
| Year | |
| 2012 (Was) | 0/0 |
| 2013 (Was) | 15/0 |
| 2014 (Was) | 16/9 |
| 2015 (Was) | 13/1 |
| Playoffs | |
| 2016 (Atl) | 16/0 |
| Playoffs | 3/0 |
| 2017 (Chi) | |
| 2018 (Min) | 7/7 |
| Totals | 78/22 |
| Playoffs | 4/0 |



TYLER CONKLIN

POSITION: Tight End HEIGHT/WEIGHT: 6-3/254

DOB: 7-30-95

HOMETOWN: Chesterfield, MI

COLLEGE: Central Michigan **ACOUIRED:** Draft 5 (#157) 2018

NFL SEASON: R

| 2018 GP/GS | Career GP/GS | Playoffs GP/GS | | | | |
|--|--------------|----------------|--|--|--|--|
| 7/1 | 7/1 | 0/0 | | | | |
| Played NCAA II basketball at Northwood University for 1 | | | | | | |
| season before transferring to Central Michigan to play football. | | | | | | |

83

- Team captain in 2017 and earned All-MAC honors after grab-
- bing 35 passes for 504 yards and 5 TDs.Caught a 16-yard TD pass from Wyoming OB Josh Allen, whom

the Bills drafted at No. 7 overall, in the Senior Bowl.

OFF THE FIELD Earned degree in communications...Younger brother, Trevor, is a junior LB at Central Michigan...When Tyler declared for the NFL Draft, Trevor said he plans to switch to No. 83, Tyler's former number.

PRO Selected in the 5th round (#157) of the 2018 NFL Draft... Was 12 of 14 TEs drafted in 2018...Minnesota traded up 10 spots in the 5th round to select the Central Michigan TE.

2018 Saw time on offense and special teams in Weeks 4-7...
Made his first career start vs. Buffalo (9/23), hauling in 1 catch
for 7 yards...Contributed on offense and special teams at Green
Bay (9/16)...Made his NFL debut against San Francisco (9/9),
hauling in his first career catch for 6 yards in the 3rd quarter.

COLLEGE In 2017, appeared in 8 games, starting 5, after missing the first 5 with an injury...Named team captain and earned 3rd Team All-MAC honors as a senior...Named to John Mackey Preseason Watch List...Accepted an invitation to play in the Senior Bowl, where he caught a 16-yard TD pass from Wyoming QB Josh Allen, whom the Bills drafted at No. 7 overall...Had 28 catches for 406 yards and 5 TDs...Averaged 58.0 receiving yards

per game...Recorded 136 yards on 10 receptions, both careerbests, with 2 TDs in his season debut at Ohio (10/7)...Earned the John Mackey Tight End of the Week Award for his performance at Ohio...Caught 4 passes for 104 yards at Kent State (11/14)...In 2016, appeared in all 13 games, making 11 starts... Ranked 3rd on team in receptions (42) and receiving yards (560)...Recorded 6 receiving TDs on the year, which ranked 2nd on team...Caught a career-high 7 passes for 96 yards and 2 TDs at Oklahoma State (9/10)...Earned John Mackey Tight End of the Week award on 9/19 and was named to Mackey Award Midseason Watch List in October...6 catches for a career-high 97 yards at Virginia (9/24)...Caught a game-winning 25-yard TD pass in triple OT against Northern Illinois (10/19)...Part of honorable mention list for John Mackey Tight End of the Week award after NIU catch...Made 5 receptions for 74 yards and a TD at Toledo (10/22)...Caught four passes for 47 yards at Miami (11/4)...Caught 2 passes for 21 yards against Tulsa in the Miami Beach Bowl (12/19)...Named CMU's Offensive Newcomer of the Year...In 2015, had 6 catches for 95 yards...Had 5 tackles, 4 of them unassisted, on special teams...Did not see game action in 2014 due to transfer regulations...Played basketball during the 2013-14 season at Northwood University, a NCAA DII school nicknamed the Timberwolves in Midland, Michigan...Averaged 3.3 points/game in 8 career games.

PREP Starred in both football and basketball at L'Anse Creuse North HS...Led his basketball team to the Class A Final Four as a junior.

SINCLE-CAME CADEED HIGHS

CONKLIN'S NFL TOTALS

| | RECEIVING | | | | | | RUSHING | | | | | |
|---------------|-----------|------|------|----|----|-----|---------|------|----|----|--|--|
| Year GP/GS | No. | Yds. | Avg. | Lg | TD | No. | Yds. | Avg. | Lg | TD | | |
| 2018 (Min)7/1 | 2 | 13 | 6.5 | 7 | 0 | 0 | 0 | 0.0 | 0 | 0 | | |
| Total7/1 | 2 | 13 | 6.5 | 7 | 0 | 0 | 0 | 0.0 | 0 | 0 | | |

CONKLIN'S CAREER GAME-BY-GAMES

| CONKLIN 3 CAREER GAME-BT-GAM | E3 | | | | SINULE-UAME CAREER HIGHS |
|------------------------------|-----------|------|------|----|--|
| | RECEIVING | | | | Receptions12x, last vs. Buffalo, 9/23/18 |
| 2018No. | Yards | Avg. | Long | TD | Rec. Yards 7vs. Buffalo, 9/23/18 |
| 9/91 | 6 | 6.0 | 6 | 0 | |
| 9/16 @ Green Bay 0 | 0 | 0.0 | 0 | 0 | |
| 9/23 Buffalo*1 | 7 | 7.0 | 7 | 0 | |
| 9/27 @ Los Angeles Rams 0 | 0 | 0.0 | 0 | 0 | |
| 10/7 @ Philadelphia 0 | 0 | 0.0 | 0 | 0 | |
| 10/14 Arizona 0 | 0 | 0.0 | 0 | 0 | |
| 10/21 @ New York Jets 0 | 0 | 0.0 | 0 | 0 | |
| 10/28 New Orleans | | | | | |
| 11/4 Detroit | | | | | |
| 11/18 @ Chicago | | | | | |
| 11/25 Green Bay | | | | | |
| 12/2@ New England | | | | | |
| 12/10 @ Seattle | | | | | |
| 12/16 Miami | | | | | |

7

6.5



DAIVIN COOK



POSITION: Running Back **HEIGHT/WEIGHT:** 5-10/210

DOB: 8-10-95

HOMETOWN: Miami, FL

COLLEGE: Florida State **ACQUIRED:** D2 (#41) 2017

NFL SEASON: 2 VIKINGS SEASON: 2

2018 GP/GS 3/3 Career GP/GS 7/7 Playoffs GP/GS 0/0

- All-time leading rusher in Florida State history with 4,464 yards in just 3 seasons as a Seminole, passing Warrick Dunn, totaled 46 rushing TDs, tops in the FSU record book.
- 2-Time 1st-Team All-American in 2015 & 2016; winner of the Jim Brown Award, given to the nation's top RB, by the Touchdown Club of Columbus in 2015.

OFF THE FIELD Member of the Florida State Leadership Council in 2015 & 2016...Presented with the Community Service Award follwing the 2016 spring season...Visited several local Tallahassee schools to speak with students about education and making the most of opportunities...Bought toys for a local Miami children's hospital and passed them out over Christmas break...Visited an Atlanta hospital during Peach Bowl week... Raised by his grandmother, Betty Cook...Social Science major at FSU.

PRO Suffered a torn ACL in Week 4 in 2017...Set a Vikings team record for most rushing yards by a rookie through 1st 3 games with 288 yards...Selected with the 41st pick in the 2017 NFL draft...Declared for the NFL draft as a junior...Was the 3rd RB selected in the 2017 NFL Draft...Highest FSU player chosen in 2017.

2018 Inactive Weeks 5-7 while continuing to recover from an injured hamstring...Rushed 10 times for 20 yards in limited action as he returned from injury at Los Angeles (9/27)... Inactive with a hamstring injury vs. Buffalo (9/23)...Rushed for 38 yards on 10 carries and caught 3 passes for 52 yards at Green Bay (9/16)...Totaled 95 yards from scrimmage in his first regular season game back from a torn ACL suffered in 2017, rushing 16 times for 40 yards while grabbing 6 receptions for 55 yards against 5an Francisco (9/9).

2017 Missed the final 12 weeks of the season due to a torn ACL suffered vs. Detroit (10/1)...His 288 yards on the ground through 3 games was the most by any Vikings rookie RB through 3 games, passing Adrian Peterson (271, 2007) and Chuck Foreman (231, 1973)...Ran the ball 13 times for 66 yards (5.1 avg.) and a TD vs. Detroit (10/1) and added 1 catch for 8 yards before leaving the game with a knee injury...Totaled 169 yards from scrimmage vs. Tampa Bay (9/24), gaining 97 yards on the ground on 27 carries (3.6 avg.) and reaching the end zone for the 1st time in his career...Also added a career-high 72 receiving yards on a career-high 5 receptions (14.4 avg.) in the team's 34-17 victory...Ran the ball 12 times for 64 yards at Pittsburgh (9/17) with 2 catches for 0 yards in Week 2...Totaled 127 rushing yards on 22 carries (5.8 avg.) in his 1st career NFL game vs. New Orleans (9/11), the most rushing yards by a Viking rookie in their debut in club history...Caught 3 passes for 10 vards in Week 1.

COLLEGE Appeared in 38 games, making 28 starts during his Florida State career...All-time leader in rushing yards (4,464) and rushing TDs (46) at FSU...Posted 21 games with 100+ rushing yards...2nd in school history with 5,399 all-purpose yards...Two-times that-Team All-American in 2015 and 2016...Earmed All-ACC Honors all three seasons...Jim Brown Award winner in 2015... Only player in ACC history to break 4,000 rushing yards in 3

seasons...Finished his junior season with a career-high, and FSU record, 1,765 rushing yards with 19 TDs...Added 488 receiving yards which was 3rd most on the team...Totaled 20 TDs (19 rush, 1 rec.)...Led FSU to an Orange Bowl win over #6 Michicgan while earning MVP honors...Recorded 207 total yards while improving the Seminoles to 10-3... Eclipsed 200+ rushing yards twice during 2016 with a career-high 267 at USF...Compiled 329 yards from scrimmage (267 rush, 62 rec.), the most in the country since 2014 at the time...Found the end zone 4 times at Syracuse (tying the school record for rushing TDs) and racked up 225 yards while passing Warrick Dunn for the FSU rushing title...Excelled vs. #3 Clemson with 169 rushing yards and 4 TDs, including scores from 43 and 70 yards...1st FSU RB in 10 years to have a 100+ yard receiving game when Cook went for 101 vs. Ole Miss...Became the 1st FSU RB, just the 2nd Nole ever, to have a game with 100+ yards in both rushing and receiving when going for 140 on the ground and career-high 106 in the air vs. UNC...Career-long TD catch of 59 yards vs. Miami...Versus 5 ranked opponents in 2016, Cook averaged 157.6 ypg, more than 38 yards higher than the next RB...Totaled 1,691 rushing yards with 19 TDs as a sophomore during his 12 starts...Added 24 receptions for 244 yards and 1 TD...Career-long TD rush of 94 yards came at Wake Forest in 2015...Averaged 140.9 ypg...Led the ACC in 6 offensive categories...Led the nation with 168.2 vards from scrimmage per game...Posted 6 games with 150+rushing yards along with 2 games over 200, the 1st 200+ yard game at FSU since 1988 (Sammie Smith)...Would join Warrick Dunn as the only FSU RB to post multiple 1,000+ yard seasons...Had 5 TD runs of 50+ yards in 2015...Fastest player in FSU history to eclipse 1,000 rushing yards as it only took Cook 7 games...Named the team's Offensive MVP and 1 of 4 permanent captains during his 2nd season at FSU...Holds the school record for most rushing vards by a sophomore (1.691)...Became the 1st FSU freshman RB to break the 1,000-yard rushing mark...Holds the FSU record for 1st-year rushing yards with 1,008 while adding 8 TDs on just 170 carries...Appeared in 13 games with 3 starts as a true freshman... Added 22 receptions for 203 yards...Ranked 5th in the ACC in rushing yards...Had 5 contests with 100+ rushing yards...Rushed for 177 yards and a TD in just his 2nd career start on his way to earning MVP honors in the ACC Championship win vs. Georgia Tech...FSU's 3rd straight conference title...Paired with #1 overall pick QB Jameis Winston to go 13-0 in the regular season...Earned a playoff berth vs. Oregon in the Rose Bowl...Earned All-ACC honors from coaches and media.

PREP Led Miami Central to the Class 6A state title by rushing for 223 yards and 4 TDs in the 52-7 win over Seffner Armwood... Totaled 4,267 yards and 64 touchdowns during his prep career while leading Central to a 52-5 overall record...Won 3 state titles ...Didn't play for Miami Central until his sophomore season... Rushed for 1,940 yards and 24 TDs on just 177 carries (11.0 ypr) during his senior season...Tops in Miami-Dade County...Added 3 INTs...Two-time All-State Class 6A 1st-Team...Named Florida's Mr. Florida in 2013...Rated as the #1 prospect in Florida and the #2 RB in the nation by 2475ports...5-star prospect by Rivals and 2475ports...Selected FSU over Florida, Texas, Arkansas and Miami...Also ran track at Central...Attended same high school as current Falcons RB Devonta Freeman who was a senior when Cook was a freshman.

ROOKIE IN A RUSH

Dalvin Cook burst onto the scene for the Vikings in 2017 with some record-setting performances before being sidelined in the 4th game of his rookie campaign with a season-ending knee injury. Through 3 games to open the season Cook had set a Vikings rookie record with 288 rushing yards. Cook's impressive start, averaging 4.8 yards per rush, put him in elite company at the time of his injury. After 4 games in 2017. Cook ranked 3rd in the NFL in rushing yards (354) and yards from scrimmage (444) and had the 2nd-most 20+ yard rushes in the NFL with 4.

| PLAYER, SEASON | RUSHING YARDS |
|---|---------------------|
| Dalvin Coook, 2017 | 288 |
| Adrian Peterson, 2007 | 271 |
| Chuck Foreman, 1973 | 231 |
| | |
| VIKINGS RUSHING YARDS BY PLAYER IN 1ST GAME | WITH TEAM (*ROOKIE) |
| PLAYER, GAME | RUSHING YARDS |
| Herschel Walker, vs. Green Bay, 10/15/8 | 9148 |
| Dalvin Coook, vs. New Orleans, 9/11/17 | 7127 |
| | |
| VIKINGS OPENING-DAY RUSHING YARDS BY A ROO | KIE |
| PLAYER, GAME | RUSHING YARDS |
| Dalvin Coook, vs. New Orleans, 9/11/17 | 7127 |
| Adrian Peterson, vs. Atlanta, 9/9/07 | 103 |
| | |

RUSHING YARDS BY VIKINGS ROOKIES AFTER 3 GAMES TO START A SEASON



Dalvin Cook has a passion for cooking and takes every chance he gets to work on his craft. He was treated to a private lesson from prestigious James Beard-award winning Minnesota chef Gavin Kaysen.

COOK'S NFL TOTALS

| | RECEIVING | | | | | | RL | JSHING | | |
|---------------|-----------|------|------|----|----|-----|------|--------|----|----|
| Year GP/GS | No. | Yds. | Avg. | Lg | TD | No. | Yds. | Avg. | Lg | TD |
| 2017 (Min)4/4 | 11 | 90 | 8.2 | 36 | 0 | 74 | 354 | 4.8 | 33 | 2 |
| 2018 (Min)3/3 | 6 | 55 | 9.2 | 17 | 0 | 36 | 98 | 2.7 | 15 | 0 |
| Total 6/6 | 20 | 197 | 9.9 | 36 | 0 | 110 | 452 | 4.11 | 33 | 2 |

SINGLE-GAME CAREER HIGHS

| Rushing Attempts | 27 | vs. Tampa Bay, 9/24/17 |
|------------------|-----|-------------------------------|
| Rushing Yards | 127 | vs. New Orleans, 9/11/17 |
| Long Rush | 33 | vs. New Orleans, 9/11/17 |
| Rush TD | 1 | 2x, last vs. Detroit, 10/1/17 |
| Receptions | 6 | vs. San Francisco, 9/9/18 |
| Receiving Yards | 72 | vs. Tampa Bay, 9/24/17 |
| Long reception | 36 | vs. Tamna Bav. 9/24/17 |

| COOK'S TOUCHDOWNS GAME | PLAY |
|------------------------|---------------|
| vs.Tampa Bay, 9/24/17 | 1 rush |
| vs. Detroit, 10/1/17 | 5 rush |
| Total | 2 (2 rushing) |

| COOK'S 100-YARD RUSHING GAMES (1) | | | | | |
|-----------------------------------|------------|--|--|--|--|
| GAME | Att/Yds/TD | | | | |
| vs. New Orleans, 9/11/17 | 22/127/0 | | | | |

COOK'S CAREER GAME-BY-GAMES

| | R | ECEIVING | |
|--------------------------|-----|----------|------|
| 2017MINNESOTA | No. | Yards | Avg. |
| 9/11 New Orleans* | 3 | 10 | 3.3 |
| 9/17@ Pittsburgh* | 2 | 0 | 0.0 |
| 9/24 Tampa Bay* | 5 | 72 | 14.4 |
| 10/1 Detroit* | 1 | 8 | 8.0 |
| 10/9 @ Chicago | INJ | URED/RES | ERVE |
| 10/15 Green Bay | INJ | URED/RES | ERVE |
| 10/22 Baltimore | INJ | URED/RES | ERVE |
| 10/29 @ Cleveland | INJ | URED/RES | ERVE |
| 11/12 @ Washington | INJ | URED/RES | ERVE |
| 11/19 Los Angeles Rams . | INJ | URED/RES | ERVE |
| 11/23 @ Detroit | INJ | URED/RES | ERVE |
| 12/3 @ Atlanta | INJ | URED/RES | ERVE |
| 12/10 @ Carolina | INJ | URED/RES | ERVE |
| 12/17 Cincinnati | INJ | URED/RES | ERVE |
| 12/23 @ Green Bay | INJ | URED/RES | ERVE |
| 12/31 Chicago | INJ | URED/RES | ERVE |
| 2017 GP/GS: 4/4 | 11 | 90 | 8.2 |

| RUSHING | | | | | | |
|---------|----|------|-------|------|------|----|
| Long | TD | Att. | Yards | Avg. | Long | TD |
| 4 | 0 | 22 | 127 | 5.8 | 33 | 0 |
| 1 | 0 | 12 | 64 | 5.3 | 25 | 0 |
| 36 | 0 | 27 | 97 | 3.6 | 26 | 1 |
| 8 | 0 | 13 | 66 | 5.1 | 10 | 1 |

0

74

354

4.8

33

36

| | RECEIVING | | | | | RUSHING | | | |
|----------------------------|-----------|------|------|----|------|---------|------|------|----|
| 2018No. | Yards | Avg. | Long | TD | Att. | Yards | Avg. | Long | TD |
| 9/9San Francisco*6 | 55 | 9.2 | 17 | 0 | 16 | 40 | 2.5 | 15 | 0 |
| 9/16@ Green Bay*3 | 52 | 17.3 | 24 | 0 | 10 | 38 | 3.8 | 9 | 0 |
| 9/23 Buffalo | INACTIVE | | | | | | | | |
| 9/27 @ Los Angeles Rams* 0 | 0 | 0.0 | 0 | 0 | 10 | 20 | 2.0 | 9 | 0 |
| 10/7@ Philadelphia | INACTIVE | | | | | | | | |
| 10/14 Arizona | INACTIVE | | | | | | | | |
| 10/21 @ New York Jets | INACTIVE | | | | | | | | |
| 10/28 New Orleans | | | | | | | | | |
| 11/4 Detroit | | | | | | | | | |
| 11/18 @ Chicago | | | | | | | | | |
| 11/25 Green Bay | | | | | | | | | |
| 12/2@ New England | | | | | | | | | |
| 12/10 @ Seattle | | | | | | | | | |
| 12/16 Miami | | | | | | | | | |
| 12/23 @ Detroit | | | | | | | | | |
| 12/30 Chicago | | | | | | | | | |
| 2018 GP/GS: 3/39 | 107 | 11.9 | 24 | 0 | 36 | 98 | 2.7 | 15 | 0 |



66

CURTIS COTHRAN

POSITION: Defensive Tackle **HEIGHT/WEIGHT:** 6-5/283

DOB: 2-28-95

HOMETOWN: Newtown, PA VIKINGS SEASON: R

OFF THE FIELD Graduated in August of 2017 with a degree in criminology and began working on a second degree in media studies

PRO Signed with Minnesota on 4/30/18 as an undrafted free agent.

2018 Joined the Vikings practice squad on 9/2/18 after being released during final cuts.

COLLEGE Appeared in 37 games with 21 starts for the Nittany Lions, starting all 13 games during his senior season...Earned Honorable mention All-Big Ten honors from the conference coaches and Penn State's Quarterback Club Award, awarded to seniors that deserve special recognition...1 of 8 players to be a part of 3 straight seasons with at least 1 shutout, the longest streak for the team since 1989-91...Totaled a career-high 3.5 sacks while recording 16 total tackles and 4 TFL as a senior... Selected to play in the East-West Shrine game leading up to the draft...Part of a defense that totaled 14 TFL vs. Akron in 2017, thipping in 1 with a 0.5 sack and 0.5 TFL...Wrapped up a career-high 4.5 TFL in his junior season, his first season in a starting role as he started 8 of the 10 games he appeared in..Made his collegiate debut vs. UMass in his redshirt freshman season, his lone game action that season, and registered a TFL.

COLLEGE: Penn State

ACQUIRED: UDFA 2018

NFL SEASON: R

PREP 3-year letterman at Council Rock North HS while also competing in track and field, selected as a team captain as a senior and played in the Chesapeake Bowl and East-West Game ...Rated as a Top 40 high school DE by Rivals, Scout and 247 Sports

SPECIAL DELIVERY

The Vikings have notched 7 KO Return TDs, 5 PR TDs and 2 TDs on blocked punt returns during the 7 seasons (2011-17) Mike Priefer has led the Vikings special teams units. The Vikings return and coverage units rank among the NFL leaders in recent seasons. Marcus Sherels extended his own team record with his 5th career PR TD vs. Houston (10/9/16), double the number of the next 2 Vikings punt returners.

2011-17 NFL SPECIAL TEAMS TDS

| Team | Special Teams TD | | |
|-----------------|---------------------------------|--|--|
| | 14 - (5 PR, 7 KR, 2 BPR) | | |
| 2) Philadelphia | 13 - (5 PR, 4 KR, 4 BPR) | | |
| 2) Baltimore | 13 - (5 PR. 5 KR. 2 BPR. 1 BFG) | | |

2013-17 NFL PUNT RETURN AVERAGE

| Team | PR Ave |
|-----------------|--------|
| 1) Kansas City | |
| 2) Baltimore | 10.7 |
| 3) Philadelphia | |
| 4) Minnesota | |





KIRK COUSINS



POSITION: Quarterback **HEIGHT/WEIGHT:** 6-3/202

DOB: 8-19-88

HOMETOWN: Holland, MI

 2018 GP/GS
 Career GP/GS
 Playoffs GP/GS

 7/7
 69/64 (62/57-WAS,7/7-MIN)
 2/1-WAS

 Cousins' 2,162 passing yards and 14 passing TDs through 7 games are the 2nd most by a Vikings QB to start a season in team history, trailing only Dante Culpepper (2,180 yards and 20 TDs in 2004).

- Became the first QB in NFL History to record 30+ completions in 4 straight games by going 30-for-37 in Week 5.
- Holds Washington Redskins all-time career franchise records in completion percentage (65.5%) and passer rating (93.7).
- The 1st QB in NFL history to record at least 4,000 passing yards and 4 rushing TDs in 3 straight seasons.

OFF THE FIELD Married his wife, Julie, in the 2014 offseason and the couple had their 1st child, Cooper in the fall of 2017... Father, Don, is a minister and his mother, MaryAnn, is a flight attendant...Brother, Kyle, lettered 4 times as a pitcher at Calvin College in Grand Rapids, Michigan...Published his 1st book, Game Changers: Faith, Football, & Finding Your Way, in 2013...Graduated from Michigan State with 3.68 GPA while majoring in kinesiology...Frequently serves as a guest speaker at churches around the country... Has fostered dogs from the "Doodle Rescue" and "Friends To Homeless Animals" organizations, housing homeless dogs until they find a permanent home...Annually holds a summer youth football camp in Holland, Michigan...In October of 2018 launched the Julie and Kirk Cousins Foundation, which aims to inspire generosity in others and make famous the generous heart of God...Has his own website, KirkCousins.org.

HONORS 4-time NFC Offensive Player of the Week - 2015 Week 7 vs. Tampa Bay (10/25), 2015 Week 10 vs. New Orleans (11/15), 2016 Week 11 vs. Green Bay (11/20) and 2017 Week 3 vs. Oakland (9/24)...Earned NFC Offensive Player of the Month honors for November in 2016 and for December in 2015...Voted FedEx Air Player of the Week 2 times - vs. Green Bay (11/20/16) and at Philadelphia (9/21/14)....Pro Bowl selection after the 2016 season...Named the 2015 PFWA Co-Most Improved Player of the Year...Honored in the NFL Top 100 Players 3 times, #85 after 2015, #70 after 2016 and #94 after 2017...2-time captain for Washington (2016-17)...Won Pepsi NFL Rookie of the Week in his 1st career start at Cleveland (12/16/12).

PRO Selected by Washington with the 102nd overall pick (4th round) in the 2012 NFL Draft...Signed franchise tender for Washington on March 3, 2016 and again on March 13, 2017... Signed with the Vikings on March 15, 2018...Washington's all-time career leader in in completion percentage (65.5%) and passer rating (93.7).

2018 Completed 25-of-40 attempts for 241 yards and 2 TDs at New York (10/21)...Threw for 233 yards and 1 TD and 1 INT while completing 24-of-34 attempts vs. Arizona (10/14). Added 4 rushes for 14 yards and 1 TD, the 14th rushing TD of his career... Finished 30-for-37 for 301 yards and 1 TD (109.6 passer RT) at Philadelphia (10/7) to become the first player in NFL history to complete 30+ passes in 4 consecutive games. Cousins' 161 completions through 5 games set a new franchise record...Set a franchise record for most passing yards through the first 4 games of the season (1,387) by throwing for 422 yards (36-of-50, 3 TDs, 117.2 QBR) at Los Angeles (9/27). Also rushed 4 times for a team-high 28 yards...Completed 40-for-55 passes for 296 yards, 1 TD and 1 INT while fumbling twice vs. Buffalo (9/23)... Capped an 8-play, 75 yard fourth quarter touchdown drive with a two-point conversion throw to Stefon Diggs, forcing overtime and completing a second-half comeback against the Packers. Completed 35 of 48 passes for 425 yards and 4 TDs and 1 INT ACQUIRED: FA 2018
NFL SEASON: 7
VIKINGS SEASON: 1

Green Bay (9/16), earning a 118.8 passer rating...

COLLEGE: Michigan State

at Green Bay (9/16), earning a 118.8 passer rating...Made his first start as a Minnesota Vilking against San Francisco (9/9), completing 20 of 36 passes for 244 yards and 2 touchdowns while adding 26 yards on the ground...Threw his 100th career TD and first as a Viking, a 22-yard pass down the left sideline to WR Stefon Diegs in the 2nd quarter.

2017 Started all 16 games, completing 347-of-540 passes (64.3 percent) for 4,093 yards with 27 TDs and 13 INTs for a passer rating of 93.9... Had every pass attempt for the Redskins, becoming the first player in the team's 86-season history to record every passing attempt for the Redskins in a season...Led the Redskins in rushing TDs (4) for the 2nd time in his career (5 in 2015)...Became the 1st Redskins QB to lead the team in rushing TDs in multiple seasons since Norm Snead tied for the team lead in 1961 and 1962...Became the 1st player in league history to record at least 4,000 passing yards and 4 rushing TDs in 3 consecutive seasons... With his 1st of 3 TD passes of the game vs. DEN (12/24), his 25th of the season, he became the first quarterback in team history to record 3 25-TD seasons and also passed Mark Rypien (15,928) for the 4th-most career passing yards in Redskins history during the contest...Threw a TD pass on his first pass attempt of the day vs. ARI (12/17), doing so on his 1st individual passing attempt of a game for the 2nd time in his career and 1st since Sept. 14, 2014 vs. Jacksonville after entering the game in relief...Became the the 1st QB in Redskins history to record 3 consecutive 20-touchdown seasons after throwing for 251 yards with 2 TDs, pushing his total to 21 on the season, and 2 INTs for a passer rating of 84.4 at DAL (11/30)... Completed 19-of-31 passes for 242 yards with 2 TDs and 1 INTs in a Thanksgiving night win vs. NYG (11/23)...Threw for 322 yards with 3 TDs and 0 INTs for a passer rating of 132.6 at New Orleans (11/19), while starting his 42nd consecutive regular season game for the Redskins, passing Mark Rypien (41 from 1990-93) for the 2nd-longest streak by a Redskins QB since the 1970 AFL-NFL merger..On his 12th completion at New Orleans, he surpassed Mark Rypien (1,244) for the 4th-most career completions in team history...Completed 26-of-45 passes for 327 yards with 1 TD and 1 INT vs. Minnesota (11/12) and tied his career high with 2 rushing TDs passing Sonny Jurgensen (10) for the second-most career rushing touchdowns by a Redskins QB during the contest...Trailing 14-10 with 1:34 remaining at Seattle (11/5), helped engineer a 4-play, 70-yard, game-winning TD drive, that featured back-to-back completions of 31 and 38 yards...Completed 25-of-37 passes for 330 yards with 2 TDs and 1 INT for a passer rating of 102.3 in a win vs. San Francisco (10/15) while also rushing 4 times for 26 yards, including a 7-yard TD run that tied him with Sonny Jurgensen (10) for the 2nd-most career rushing TDs by a Redskins QB...Completed 14-of-24 passes for 220 yards with 2 TDs and no INTs for a passer rating of 116.7 at Kansas City (10/2) and also set career highs in rushing attempts (7) and rushing yards (38)...Earned 4th career NFC Offensive Player of the Week honors after completing 25-of-30 passes for 365 yards with 3 TDs and no INTs vs. Oakland (9/24)... Engineered a 10-play, 70-yard TD drive at Los Angeles Rams (9/17) that culminated in an 11-yard TD pass for the game-winning score...Completed 23-of-40 passes for 240 yards with 1 TD vs. Philadelphia (9/10) and matched his career high with 30 rushing yards on 4 carries and moved past Billy Kilmer (12,352) for the 5th-most career passing yards in Redskins history with the performance.

2016 Finished the year with single-season team records in attempts (606), completions (406) and passing yards (4,917) and matched his team record for 300-yard passing games (7)... His 4,917 passing yards ranked 3rd in the NFL and were the 15th-most in a season in NFL history...At 307.3 yards per game, he became the 1st quarterback in team history to average 300 passing yards per game in a season...Earned NFC Offensive

Player of the Month honors for November, posting an NFL-high 362.0 yards per game with an 8:0 touchdown-to-interception ratio in three games. The honor was the 2nd of his career, ioining linebacker Wilber Marshall as the only players in team history to win multiple Player of the Month awards...Completed 18-of-29 passes for 270 yards with 1 TD and no INTs for a passer rating of 104.1 in a win at Chicago (12/24) while also setting career highs in rushing yards (30) and rushing touchdowns (2) on 5 rushing attempts. Also threw a TD pass in his 18th consecutive road game, tying Joe Theismann for the longest streak of road games with a passing TD (18 from 1982-85). Became the second quarterback in NFL history to record 4,000 passing yards and four rushing touchdowns in consecutive seasons (Aaron Rodgers, 2008-09)...Completed 14-of-21 passes for 234 yards with 2 TDs and 1 INTs for a passer rating of 116.0 in a win at Philadelphia (12/11) and eclipsed 4,000 passing yards this season during the contest, becoming the 1st player in team history with multiple 4,000-yard passing seasons (2015 and 2016)...Threw 36 consecutive pass attempts without an INT until his 37th and final attempt of the game at Arizona (12/4), snapping a career-long streak of 187 consecutive pass attempts without an INT, dating back to Week 8 vs. Cincinnati in London, the 2nd-longest streak in Redskins history...Completed 41-of-53 passes for 449 yards with 3 TDs and 0 INTs on Thanksgiving Day at Dallas (11/24), breaking his own single-game team record with the 41 completions and also tying Mark Brunell's team record for most pass attempts in a game without an interception. Also claimed sole possession of the most career 400-yard passing games in team history with his 3rd career 400-yard effort, passing Sonny Jurgensen and Mark Rypien (2 each). The only player in team history to record multiple 400-yard passing games in a single season...Completed 21-of-30 passes for 375 yards and tied his season-high with 3 TD passes and 0 INTs in a win vs. Green Bay (11/20), earning NFC Offensive Player of the Week and FedEx Air Player of the Week honors...Completed 38-of-56 passes for 458 yards with 2 TDs and 1 INT in a tie against Cincinnati (10/30) in London. His 38 completions set a then team record, surpassing the previous mark of 33 set by Cousins (vs. Tampa Bay, 10/25/15) and Jason Campbell (at Dallas, 11/18/07). His career-high 458 passing yards were the second-most in a single game in team history, trailing only Brad Johnson's 471-yard performance at San Francisco (12/26/99)... Completed 30-of-39 passes for 301 yards with 1 passing TD at Detroit (10/23) and also added a career-long 19-yard touchdown run in the 4th quarter...Completed 28-of-46 passes for 364 yards with 1 TD and 1 INT vs. Dallas (9/18) and snapped a streak of 9 consecutive regular season games with a completion percentage of 65.0% or better, dating back to 2015, tied for the second-longest in the NFL since 1960, trailing only Joe Montana (10 in 1989)...With an INT on his 21st pass attempt vs. Pittsburgh (9/12), snapped a streak of 252 consecutive regular season pass attempts at FedExField without an INT, dating back to Week 1 of the 2015 season. The streak - which extended to 298 consecutive attempts when including postseason play - was the longest streak of consecutive home pass attempts without an INT in team history. It also ended the streak of consecutive games with a TD pass at 17, including postseason play, the second-longest in team history (23, Sonny Jurgensen).

2015 Started all 16 games and 1 postseason game after being named the starter in late August...Completed 379-of-543 passes (69.8 percent) for 4,166 yards with 29 touchdowns and 11 interceptions for a passer rating of 101.6 in the 2015 regular season and set single-season team records (which he would surpass or match in 2016) for attempts (543), completions (379), passing yards (4,166) and 300-yard passing games (7)... Shared PFWA Co-Most Improved Player honors with Panthers CB Josh Norman...Twice earned NFC Offensive Player of the Week honors (Weeks 7 and 10) and was named NFC Offensive Player of the Month in December...His 29 passing touchdowns tied Joe Theismann (29 in 1983) for the 2nd-most in a season in team history...Became the 1st player in team history to throw a touchdown in all 16 games in a season since the adoption of the 16-game schedule in 1978 and was 1 of only 2 NFL QBs to throw a touchdown pass in all 16 regular season games in 2015 (Russell Wilson)...Became the 1st Redskins QB to lead the NFL in completion percentage since Sonny Jurgensen in 1970...Completed 74.7% of his pass attempts in home games, the highest home completion percentage in a season in NFL history, surpassing Jim Harbaugh's 74.3% with the Indianapolis

FULL-TIME PRODUCTION

Since becoming a full-time starter in 2015, Cousins ranks toward the top of the NFL among all QBs.

| COMPLETIONS, NFL SINCE 2015 | | | | |
|-----------------------------|--------------------------------------|-------------|--|--|
| RK | PLAYER, TEAM | COMPLETIONS | | |
| 1 | Drew Brees, New Orleans | 1,455 | | |
| 2 | Kirk Cousins, Washington/Minnesota | 1,342 | | |
| 3 | Matt Ryan, Atlanta Falcons | 1,309 | | |
| 4 | Matthew Stafford, Detroit | 1,301 | | |
| 5 | Philip Rivers, San Diego/LA Chargers | 1,298 | | |
| | | | | |

| CON | APLETION PERCENTAGE, NFL SINCE 2015 |
|-----|--|
| RK | PLAYER, TEAM COMPLETION PERCENTAGE |
| 1 | Drew Brees, New Orleans70.8 |
| 2 | Sam Bradford, Philadelphia/Minnesota/Arizona68.4 |
| 3 | Kirk Cousins, Washington/Minnesota67.5 |
| 3 | Matt Ryan, Atlanta 67.5 |
| 5 | Alex Smith, Kansas City/Washington 66.3 |
| | |
| PAS | SING YARDS, NFL SINCE 2015 |

| RK | PLAYER, TEAMPASSING YARDS | | | |
|---------------------------------|--|--|--|--|
| 1 | Drew Brees, New Orleans16,282 | | | |
| 2 | Matt Ryan, Atlanta15,965 | | | |
| 3 | Philip Rivers, San Diego/LA Chargers15,701 | | | |
| 4 | Kirk Cousins, Washington/Minnesota 15,338 | | | |
| 5 | Tom Brady, New England14,777 | | | |
| | | | | |
| 300+ YARD GAMES, NFL SINCE 2015 | | | | |
| RK | PLAYER, TEAM GAMES | | | |

Drew Brees, New Orleans

| 4 | Tom Brady, New England | |
|------|-------------------------------------|--|
| 4 | Ben Roethlisberger, Pittsburgh20 | |
| 100- | PASSER RATING GAMES, NFL SINCE 2015 | |
| RK | PLAYER, TEAMGAMES | |
| 1 | Drew Brees, New Orleans | |
| 2 | Tom Brady, New England | |
| 2 | Matt Ryan, Atlanta | |
| 4 | Matthew Stafford, Detroit27 | |

Kirk Cousins, Washington/Minnesota...... 26

Philip Rivers, San Diego/LA Chargers 23

| RL | RUSHING TDs BY QBS, NFL SINCE 2015 | | | | |
|----|------------------------------------|-------------|--|--|--|
| RI | PLAYER, TEAM | RUSHING TDs | | | |
| 1 | Cam Newton, Carolina | 24 | | | |
| 2 | Tyrod Taylor, Buffalo/Cleveland | 15 | | | |
| 3 | Kirk Cousins, Washington/Minnesota | 14 | | | |
| 3 | Dak Prescott, Dallas | 14 | | | |
| 5 | Marcus Mariota. Tennessee | | | | |

Colts in 1997...117.0 passer rating in home games was the best by a Redskins QB since at least 1950, surpassing the 111.8 mark set by Jurgensen in 1970...Became the 12th Redskins QB (and the 1st since 2009) to start all 16 games in a season since the NFL adopted the 16-game schedule in 1978...Completed 29-of-46 passes for 329 yards with 1 passing TD and 1 rushing TD in his 1st postseason start in NFC Wild Card Round vs. Green Bay (1/10/16). Became the 1st Redskins QB to throw for a TD and run for a TD in a single postseason game and tied Todd Collins' franchise record for completions in a postseason game (29, NFC Wild Card Round at Seattle on Jan. 5, 2008)... Completed 12-of-15 passes for 176 yards with 3 TDs and 0 INTs for a passer rating of 155.1 in regular season finale at Dallas (1/3/16) before exiting in the 2nd quarter and became the first player in team history to throw 3 TDs in the 1st quarter of a game...Was his 6th consecutive game with a passer rating of 100.0 or better, the longest streak by a Redskins QB in records available back to 1960. Earned NFC Offensive Player of the Month for December... Completed 31-of-46 passes for 365 yards with 4 TDs and 0 INTs with a passer rating of 120.3 in a division-clinching win at Philadelphia (12/26)...Finished regular season home slate having thrown 232 consecutive pass attempts at home without an interception dating back to Week 1, the longest such home streak in team history according to the Elias Sports Bureau... Completed 22-of-28 passes for 319 yards and tied his career high with 4 passing TDs and added a 13-yard rushing TD in a win vs. Buffalo (12/20)...Completed 20-of-25 passes for 324 yards with a career-high 4 TDs and no INTs for a perfect passer rating of 158.3 in a 47-14 rout vs. New Orleans (11/15)...Earned NFC Offensive Player of the Weeks honors, as his perfect passer rating was the Redskins' 1st among QBs with at least 20

attempts in records available dating back to 1950...Became the 1st Redskins QB to pass for at least 300 yards and post a rating of at least 150.0 in a game since Pro Football Hall of Famer Sammy Baugh on Oct. 31, 1948...Completed 33-of-40 passes for 317 yards, 3 TDs, 0 INTs and also rushed 3 times for 15 yards with a rushing TD in the largest comeback win (24 points) in team history vs. Tampa Bay (10/25)...Earned NFC Offensive Player of the Week honors for his performance vs Tampa Bay, as his career-high 33 completions tied Jason Campbell's franchise record at Dallas (11/18/07)...Became the 1st Redskins QB to record at least 3 passing touchdowns and at least 1 rushing TD in a single game since Trent Green vs. Arizona (11/22/98)... Also became the 1st Redskins QB since 1960 to record 3 30-completion games in a single season...According to the Elias Sports Bureau, became the 1st player to throw game-winning passes in the final 30 seconds of the 4th quarter twice in the same calendar month since Drew Bledsoe in December 2005... Completed 21-of-32 passes for 219 yards with 1 TD and 1 INTs at Atlanta (10/11), forcing OT with a 4-play, 46-yard drive in 24 seconds to set up a game-tying FG...Recorded 31 completions on 46 attempts for 290 yards with 1 TD and 0 INTs vs. Philadelphia (10/4) in addition to scoring his first career rushing touchdown while engineering a 15-play, 90-yard drive culminating with a 4-yard TD pass to Pierre Garcon to complete his 1st 4th-quarter come-from-behind victory as a starter.

2014 Appeared in 6 games with 5 starts and totaled 1,710 yards, 10 TDs and 9 INTs on 126-of-204 passing...Started at Philadelphia (9/21) and completed 30-of-48 passes for 427 yards with 3 TDs and a passer rating of 103.4 marking the 1st 400-yard passing day of his career and the first by a Redskins quarterback since Donovan McNabb threw for 426 vs. Houston (9/19/10)...Earned FedEx Air Player of the Week honors for his performance at Philadelphia...Entered in relief vs. Jacksonville (9/14) and completed 22-of-33 passes of 250 yards with 2 TDs and a 109.4 passer rating, completing his first 12 passes, the longest consecutive completions vs. Dallas (12/22/13) lalss (12/22/13) his 10 consecutive completions vs. Dallas (12/22/13) lalss (12/22/13).

2013 Appeared in 5 games, starting the final 3 of the season... Compiled 854 yards, 4 TDs and 7 INTs on 81-for-155 pasing on the season...Started at Atlanta (12/15), completing 29-of-45 passes for 381 yards and 3 TDs, all career highs at the time... Became the 1st Redskins QB in the Super Bowl era to throw for 300 yards in each of his 1st 2 career starts, according to the Elias Sports Bureau...Threw for 248 yards in the first half at Atlanta, the most in a 1st half by a Redskins QB since Mark Rypien threw for 259 yards in the 1st 2 quarters vs. Atlanta (11/10/91).

2012 Played in 3 regular season games with 1 start and saw his 1st postseason action...Completed 3-of-10 passes for 31 yards in relief of an injured Robert Griffin III in the NFC Wild Card Round vs. SEA (1/6/13)...Made his 1st career start in a win at Cleveland (12/16). completing 26-of-37 passes for 329 yards

with 2 TDs, giving him his 1st 300-yard passing performance and also won Pepsi NFL Rookie of the Week...Led the 1st 4th-quarter comeback of his career, replacing Griffin III in the final two minutes of a win vs. Baltimore (12/9), leading an 8-point 4th-quarter comeback by connecting with Pierre Garçon for an 11-yard touchdown and then converted the game-tying two-point conversion on a QB draw, marking the first time in team history that the Redskins had scored a 2-point conversion to send a game to overtime....Saw his 1st action vs. Atlanta (10/7), entering in relief of the injured Griffin III in the 3rd quarter and completing 5-of-9 passes for 111 yards with 1 TD and 2 INTs, throwing the 1st TD pass of his career, finding Santana Moss for a 77-yard TD.

COLLEGE Appeared in 45 games, starting 39 of his last 40 contests, completing 723-of-1,128 passes (64.1%) for 9,131 yards, 66 TDs and 30 INTs...Gained 9,004 yards on 1,239 plays, an average of 7.3 yards per snap and 200.1 yards per game...Graduated as the school record-holder with 66 career TD passes, topping the previous mark of 61 by Jeff Smoker (2000-03)...Exited Michigan State ranking 10th on the Big Ten Conference all-time TD passes list (66)...His 25 TD passes in 2011 broke the old school season record of 22 by Drew Stanton in 2005...Threw for at least 2 TDs in 19 starts...Set school record for career pass completions (723)...His 34 completions vs. Notre Dame in 2011 were one shy of Smoker's school single-game record (35) vs. Ohio State in 2003)...1 of seven 7 players in school history to complete at least 60% of his passes for MSU, as his pass completion percentage of 64.1 was second in school history and tied for 7th in Big Ten Conference history... Established a Michigan State career-record with a 146.1 pass efficiency rating, topping the old mark of 142.3 by Gene Glick (1946-49)...Broke school record with 9,004 yards in total offense for his career... Was only the 2nd player in Spartan history to be named team captain as a sophomore and the 1st since 1949...Set the school career record with 26 games throwing for at least 200 yards...As of 2011, was 1 of only 16 players in the history of the university to earn Academic All-Big Ten Conference honors all 4 seasons.

PREP Attended Holland (Michigan) Christian H.S., where he lettered in football, baseball and basketball...Earmed All-Ottawa-Kent Conference honors as a QB for the football team, as a pitcher for the baseball squad and as a shooting guard for basketball...Was a 3-star prospect by Rivals.com...Finished prep career completing 198-07-366 passes for 3,204 yards, 40 TDs and 18 INTs in 16 games...In 2006, was an all-state and academic all-state honorable mention choice by the Michigan High School Football Coaches Association, as he went on to set 35 school game-, season- and career-records en route to garnering Area Player of the Year accolades...That season, he completed 130-of-231 throws (.563) for 2,088 yards, 28 TDs and 10 INTs as a senior, leading the Maroons to the playoffs for the 1st time in school history.

VIKINGS FANS VOTE ALL-MALL OF AMERICA FIELD TEAM

The All-Mall of America Field Team was voted on by fans during the final season at Mall of America Field at Hubert H. Humphrey Metrodome and members were honored during the 2nd-to-last game played at Mall of America Field on Sunday, December 15, 2013, against the Philadelphia Eagles. The team consisted of 27 players and is broken into 12 offensive players, 11 defensive players and 4 special teamers, as well as the head coach. The team was presented during halftime of the Vikings upset win over the playoff-bound Eagles and gave fans a chance to show their appreciation for their favorite players from the 32-season history of the Vikings home stadium.

VIKINGS ALL-MOA FIELD TEAM

| QB Daunte Culpepper, 1999-2005 |
|--------------------------------|
| RB Adrian Peterson, 2007-13 |
| RBRobert Smith, 1993-2000 |
| WRAnthony Carter, 1985-93 |
| WRCris Carter, 1990-2001 |
| WR Randy Moss, 1998-2004, '10 |
| TE Steve Jordan, 1982-94 |
| T Tim Irwin, 1981-93 |
| TGary Zimmerman, 1986-92 |
| GSteve Hutchinson, 2006-11 |
| G Randall McDaniel, 1988-99 |
| C Matt Birk, 1998-2008 |
| |

VIKINGS ALL-MOA FIELD TEAM

| AIMINGS WELL | MON FIELD LEMM |
|--------------|-----------------------------|
| DE | Jared Allen, 2008-13 |
| DE | Chris Doleman, 1985-93, '99 |
| DT | John Randle, 1990-2000 |
| DT | Kevin Williams, 2003-13 |
| LB | Chad Greenway, 2006-13 |
| LB | Ed McDaniel, 1992-2001 |
| LB | Scott Studwell, 1977-90 |
| CB | Carl Lee, 1983-93 |
| CB | Antoine Winfield, 2004-12 |
| S | Robert Griffith, 1994-2001 |
| S | Joey Browner, 1983-91 |
| | |

VIKINGS ALL-MOA FIELD TEAM

| Return Spec | Percy Harvin, | 2009-12 |
|---------------|-----------------|-----------|
| Special Teams | Chris Walsh, 19 | 94-2002 |
| P | Chris Kluwe, | 2005-12 |
| K | Ryan Longwell | , 2006-11 |
| | | |

Head Coach...... Dennis Green, 1992-2001

| | | | DTAL |
|--|--|--|------|
| | | | |

| YearGP/GS | Att | Comp | Pct | Yds | TD | INT | Lg | Sk/Yds | Rtg | Rush | Yds | TD |
|------------------|-------|-------|-------|--------|-----|-----|-----|---------|-------|------|-----|----|
| 2012 (Was)3/1 | 48 | 33 | 68.8% | 466 | 4 | 3 | 77t | 3/27 | 101.6 | 3 | 22 | 0 |
| Playoffs1/0 | 3 | 10 | 30.0% | 31 | 0 | 0 | 15 | 0/0 | 40.0 | 1 | 0 | 0 |
| 2013 (Was)5/3 | 155 | 81 | 52.3% | 854 | 4 | 7 | 62 | 5/32 | 58.4 | 4 | 14 | 0 |
| 2014 (Was)6/5 | 204 | 126 | 61.8% | 1,710 | 10 | 9 | 81t | 8/70 | 86.4 | 7 | 20 | 0 |
| 2015 (Was)16/16 | 543 | 379 | 69.8% | 4,166 | 29 | 11 | 78t | 26/186 | 101.6 | 26 | 48 | 5 |
| Playoffs1/1 | 29 | 46 | 63.0% | 329 | 1 | 0 | 38 | 6/59 | 91.7 | 2 | 2 | 1 |
| 2016 (Was)16/16 | 606 | 406 | 67.0% | 4,917 | 25 | 12 | 80t | 23/190 | 97.2 | 34 | 96 | 4 |
| 2017 (Was) 16/16 | 540 | 347 | 64.3% | 4,093 | 27 | 13 | 74 | 41/342 | 93.9 | 49 | 179 | 4 |
| 2018 (Min)7/7 | 300 | 210 | 70.0% | 2,162 | 14 | 3 | 75t | 19/111 | 101.8 | 23 | 75 | 1 |
| Totals69/64 | 2,396 | 1,582 | 66.0% | 18,368 | 113 | 58 | 81t | 125/958 | 94.7 | 146 | 454 | 14 |
| Playoffs2/1 | 32 | 56 | 57.1% | 360 | 1 | 0 | 38 | 6/59 | 82.4 | 3 | 2 | 1 |

Record as Starter: Record as Starter: 30-32-2 (1-0 in 2012, 0-3 in 2013, 1-4 in 2014, 9-7 in 2015, 8-7-1 in 2016, 7-9 in 2017. 4-2-1 in 2018)

SINGLE-GAME CAREER HIGHS

| Attempts | 56 | at Cincinnati, 10/30/16 |
|--------------------------|-------|---------------------------------------|
| Completions | 41 | at Dallas, 12/24/16 |
| Passing Yards | 458 | at Cincinnati, 10/30/16 |
| Passing TDs | 4 | 4x, last at Green Bay, 9/16/18 |
| Interceptions | 4 | vs. New York Giants, 9/25/14 |
| Passer Rating (min. 20). | 158.3 | vs. New Orleans, 11/15/15 |
| Completion Percentage. | 85.2% | vs. St. Louis, 9/20/15 |
| Long Pass | 81t | at Philadelphia, 9/21/14 |
| 2-Point Conversions | 1 | 2x, last at Green Bay, 9/16/18 (pass) |
| Rushes | 7 | at Kansas City, 10/2/17 |
| Rush Yards | 38 | at Kansas City, 10/2/17 |
| Rushing TD | 2 | 2x, last vs. Minnesota, 11/12/17 |
| Long Rush` | 19t | 2x, last at Los Angeles Rams, 9/27/18 |

COUSINS' CAREER GAME-BY-GAME (*starts; scores for games started only; games with 100+ passer rating in bold)

| COUSINS' CAREER GAME-BY-GAME (*st | arts; store | s for gam | es starteu | oniy; ga | mes wi | tn 100+ | passer rating | ili bolu) | | | | |
|--|---|---|------------------------------|----------------|------------------|----------------------|----------------------|------------------------------|-----------|-----------------|----------------|----------------------|
| 2012 WASHINGTON Att. | Comp. | Yards | Pct. | TD | INT | Lg | Sk/Yds | Rating | Rush | Yds | TD | Score |
| 9/9 at New Orleans D | ID NOT P | LAY | | | | | | | | | | |
| 9/16 at St. Louis D | ID NOT P | LAY | | | | | | | | | | |
| 9/23 vs. Cincinnati D | ID NOT P | LAY | | | | | | | | | | |
| 9/30 at Tampa Bay D | ID NOT P | LAY | | | | | | | | | | |
| 10/7 vs. Atlanta 9 | 5 | 111 | 55.5% | 1 | 2 | 77t | 1/6 | 97.2 | 0 | 0 | 0 | |
| 10/14 vs. Minnesota D | ID NOT P | LAY | | | | | | | | | | |
| 10/21 at NY Giants D | ID NOT P | LAY | | | | | | | | | | |
| 10/28 at Pittsburgh D | ID NOT P | LAY | | | | | | | | | | |
| 11/4 vs. Carolina D | ID NOT P | LAY | | | | | | | | | | |
| 11/18 vs. Philadelphia D | ID NOT P | LAY | | | | | | | | | | |
| 11/22 at Dallas D | ID NOT P | LAY | | | | | | | | | | |
| 12/3 vs. NY Giants D | ID NOT P | LAY | | | | | | | | | | |
| 12/9 vs. Baltimore 2 | 2 | 261 | 100.0% | 1 | 0 | 15 | 0/0 | 158.3 | 0 | 0 | 0 | |
| 12/16 at Cleveland*37 | 26 | 329 | 70.3% | 2 | 1 | 54t | 2/21 | 104.4 | 3 | 22 | 0 | W 38-21 |
| 12/23 at Philadelphia D | ID NOT P | LAY | | | | | | | | | | |
| 12/30 vs. Dallas D | ID NOT P | LAY | | | | | | | | | | |
| 201248 | 33 | 466 | 68.8% | 4 | 3 | 77t | 3/27 | 101.6 | 3 | 22 | 0 | |
| 2012 PLAYOFFS | | | | | | | | | | | | |
| | | | | | | | | | | | | |
| 1/6/13vs. Seattle10 | 3 | 31 | 30.0% | 0 | 0 | 15 | 0/0 | 40.0 | 1 | 0 | 0 | |
| 1/6/13vs. Seattle10 2013 WASHINGTONAtt. | 3 Comp. | 31 Yards | 30.0% Pct. | 0 TD | O INT | 15 Lg | 0/0 Sk/Yds | 40.0 Rating | 1 Rush | O Yds | 0 TD | Score |
| | Comp. | Yards | | | | | | | | | | Score |
| 2013 WASHINGTON Att. 9/9 vs. Philadelphia Di 9/15 at Green Bay D | Comp. ID NOT P ID NOT P | Yards LAY LAY | | | | | | | | | | Score |
| 2013 WASHINGTON | Comp. ID NOT P ID NOT P ID NOT P | Yards LAY LAY LAY | | | | | | | | | | Score |
| 2013 WASHINGTON Att. 9/9 vs. Philadelphia Di 9/15 at Green Bay D | Comp. ID NOT P ID NOT P ID NOT P | Yards LAY LAY LAY | | | | | | | | | | Score |
| 2013 WASHINGTON | Comp. ID NOT P ID NOT P ID NOT P ID NOT P | Yards LAY LAY LAY LAY | | | | | | | | | | Score |
| 2013 WASHINGTON Att. 9/9 D. 9/15 Teren Bay 9/22 D. 9/29 Teren Bay | Comp. ID NOT P | Yards LAY LAY LAY LAY LAY | | | | | | | | | | Score |
| 2013 WASHINGTON Att. 9/9 vs. Philadelphia D 9/15 at Green Bay D 9/22 vs. Detroit D 9/29 at Oakland D 10/13 at Dallas D | Comp. ID NOT P | Yards LAY LAY LAY LAY LAY LAY LAY | | | | | | | | | | Score |
| 2013 WASHINGTON Att. 9/9 vs. Philadelphia D 9/15 at Green Bay D 9/22 vs. Detroit D 9/29 at Oakland D 10/13 at Dallas D 10/20 vs. Chicago D | Comp. ID NOT P | Yards LAY LAY LAY LAY LAY LAY LAY LAY LAY | Pct. | TD | INT | Lg | Sk/Yds | Rating | Rush | Yds | TD | Score |
| 2013 WASHINGTON Att. 9/9 | Comp. ID NOT P | Yards LAY | Pct. | TD | INT | Lg | Sk/Yds | Rating | Rush | Yds | TD | Score |
| 2013 WASHINGTON | Comp. ID NOT P | Yards LAY | Pct. | TD | INT | Lg | Sk/Yds | Rating | Rush | Yds | TD | Score |
| 2013 WASHINGTON | Comp. ID NOT P S ID NOT P ID NOT P ID NOT P ID NOT P | Yards LAY | Pct. | TD | INT | Lg | Sk/Yds | Rating | Rush | Yds | TD | Score |
| 2013 WASHINGTON | Comp. ID NOT P | Yards LAY | Pct. | TD | INT | Lg | Sk/Yds | Rating | Rush | Yds | TD | Score |
| Att. | Comp. ID NOT P | Yards LAY | Pct. | TD | INT | Lg | Sk/Yds | Rating | Rush | Yds | TD | Score |
| 2013 WASHINGTON | Comp. ID NOT P | Yards LAY | Pct. 55.6% | 0 | 2 | Lg 17 | Sk/Yds 0/0 | Rating | Rush 1 | Yds 1 | 0 | Score L 26-27 |
| 2013 WASHINGTON | Comp. ID NOT P | Vards LAY | Pct. 555.6% | 0 | 2 0 | Lg 17 | 0/0 1/15 | 31.0 53.9 | Rush 1 | Yds 1 | 0 0 0 | |
| 2013 WASHINGTON | Comp. ID NOT P | Vards LAY | Pct. 55.6% 43.8% 64.4% | 0 0 3 | 2 0 2 | 17 15 62 | 0/0 1/15 1/8 | 31.0 53.9 94.8 | 1 0 0 0 | 1 0 0 0 | 0 0 0 | L 26-27 |
| 2013 WASHINGTON | Comp. ID NOT P ID NOT P | Vards LAY | Pct. 55.6% 43.8% 64.4% 58.3% | 0 0 3 1 | 2 0 2 1 | 17 15 62 28 | 0/0 1/15 1/8 0/0 | 31.0 53.9 94.8 71.2 | 1 0 0 0 2 | 1 0 0 0 10 | 0 0 0 0 | L 26-27 L 23-24 |

| 2014 WASHINGTON Att. | | Yards | Pct. | TD | INT | Lg | Sk/Yds | Rating | Rush | Yds | TD | Score |
|----------------------------|-------------|-------|--------------------|----|-----|-----|--------|--------|---------------|-----|----|---------|
| 9/7 at Houston | | | | | | | | | | | | |
| 9/14 vs. Jacksonville33 | 22 | | 66.7% | 2 | 0 | 31 | 2/21 | 109.4 | 1 | -1 | 0 | |
| 9/21 at Philadelphia* 48 | 30 | | 62.5% | 3 | 1 | 81t | 0/0 | 103.4 | 3 | 5 | 0 | L 34-27 |
| 9/25 vs. NY Giants*33 | 19 | 257 | 57.6% | 1 | 4 | 36 | 2/14 | 53.0 | 1 | 12 | 0 | L 14-45 |
| 10/6 vs. Seattle*36 | | | 58.3% | 2 | 0 | 60t | 1/8 | 102.0 | 2 | 4 | 0 | L 17-27 |
| 10/12 at Arizona* 38 | | | 63.2% | 2 | 3 | 64t | 2/19 | 78.2 | 0 | 0 | 0 | L 20-30 |
| 10/19 vs. Tennessee* 16 | 10 | | 62.5% | 0 | 1 | 50 | 1/8 | 64.3 | 0 | 0 | 0 | W 19-17 |
| 10/27 at Dallas | | Υ | | | | | | | | | | |
| 11/2 at Minnesota | | | | | | | | | | | | |
| 11/16vs. Tampa Bay | INACTIVE | | | | | | | | | | | |
| 11/23 at San Francisco | INACTIVE | | | | | | | | | | | |
| 11/30 at Indianapolis | | | | | | | | | | | | |
| 12/7vs. St. Louis | | | | | | | | | | | | |
| 12/14 at NY Giants | | | | | | | | | | | | |
| 12/20vs. Philadelphia | DID NOT PLA | Υ | | | | | | | | | | |
| 12/28vs. Dallas | DID NOT PLA | Υ | | | | | | | | | | |
| 2014GP/GS: 6/5204 | 126 | 1,710 | 61.8% | 10 | 9 | 81t | 8/70 | 86.4 | 7 | 20 | 0 | |
| 2015 WASHINGTON Att. | Comp. | Yards | Pct. | TD | INT | Lg | Sk/Yds | Rating | Rush | Yds | TD | Score |
| 9/13 vs. Miami* | | 196 | 67.7% | 1 | 2 | 25 | 1/8 | 68.8 | 2 | -1 | 0 | L 10-17 |
| 9/20 vs. St. Louis*27 | | | 85.2% | 1 | 0 | 35 | 2/12 | 110.3 | 0 | 0 | 0 | W 24-10 |
| 9/24 at NY Giants* 49 | 30 | 316 | 61.2% | 1 | 2 | 26 | 1/11 | 69.8 | 0 | 0 | 0 | L 21-32 |
| 10/4 vs. Philadelphia* 46 | 31 | 290 | | 1 | 0 | 43 | 1/0 | 91.8 | 1 | 1 | 1 | W 23-20 |
| 10/11at Atlanta*32 | | | 65.6% | 1 | 2 | 26 | 1/0 | 69.7 | 1 | 1 | 0 | L 19-25 |
| 10/18at NY Jets* | | 196 | 58.1% | 1 | 2 | 20 | 1/5 | 57.9 | 1 | 1 | 0 | L 20-34 |
| 10/25 vs. Tampa Bay* 40 | 33 | | | 3 | 0 | 38 | 1/12 | 124.7 | 3 | 15 | 1 | W 31-30 |
| 11/8 at New England* 40 | 22 | | 82.5% 55.0% | 1 | 1 | 36 | 1/12 | 68.4 | 0 | 0 | 0 | L 10-27 |
| 11/15 vs. New Orleans*25 | | | 80.0% | 4 | 0 | 78 | | 158.3 | 0 | 0 | 0 | W 47-14 |
| • | 22 | | | | | | 3/23 | | | 4 | 0 | |
| 11/22 at Carolina* 30 | | | 73.3% | 1 | 1 | 56 | 5/35 | 89.2 | 1 4 | | 1 | L 16-44 |
| 11/29 vs. NY Giants* 29 | | | 69.0% | 1 | 0 | 63 | 0/0 | 114.4 | | 1 | | W 20-14 |
| 12/7 vs. Dallas* | | | 71.0% | 1 | 0 | 28 | 3/26 | 101.4 | 1 | 6 | 0 | L 16-19 |
| 12/13 at Chicago* 31 | 24 | | 77.4% | 1 | 1 | 32 | 3/25 | 104.2 | 4 | 13 | 1 | W 24-14 |
| 12/20 vs. Buffalo* 28 | 22 | | 78.6% | 4 | 0 | 77 | 1/11 | 153.7 | 3 | 11 | 1 | W 35-15 |
| 12/26 at Philadelphia* 38 | | | 67.4% | 4 | 0 | 28 | 2/14 | 120.3 | 5 | -4 | 0 | W 38-24 |
| 1/3/16 at Dallas*15 | | | 80.0% | 3 | 0 | 44 | 0/0 | 155.1 | 0 | 0 | 0 | W34-23 |
| 2015 GP/GS: 16/16 543 | 379 | 4,166 | 69.8% | 29 | 11 | 78 | 26/186 | 101.6 | 26 | 48 | 5 | |
| 2015 PLAYOFFS | | | | | _ | | | | _ | _ | | |
| 1/10/16vs. Green Bay* 46 | 29 | 329 | 63.0% | 1 | 0 | 38 | 6/59 | 91.7 | 2 | 2 | 1 | L 18-35 |
| 2016 WASHINGTON Att. | Comp. | Yards | Pct. | TD | INT | Lg | Sk/Yds | Rating | Rush | Yds | TD | Score |
| 9/12vs. Pittsburgh* 43 | 30 | 329 | 69.8% | 0 | 2 | 33 | 0/0 | 72.7 | 1 | 8 | 0 | L 16-38 |
| 9/18 vs. Dallas* 46 | 28 | 364 | 60.9% | 1 | 1 | 57 | 2/14 | 84.0 | 2 | 20 | 0 | L 23-27 |
| 9/25 at NY Giants*35 | 21 | 296 | 60.0% | 2 | 0 | 55 | 2/14 | 106.4 | 3 | -5 | 0 | W 29-27 |
| 10/2vs. Cleveland*27 | 21 | 183 | 77.8% | 3 | 1 | 26 | 3/27 | 116.5 | 0 | 0 | 0 | W 31-20 |
| 10/9 at Baltimore* 41 | 29 | 260 | 70.7% | 1 | 1 | 27 | 1/10 | 85.4 | 1 | -1 | 0 | W 16-10 |
| 10/16 vs. Philadelphia* 34 | 18 | 263 | 52.9% | 2 | 1 | 37 | 0/0 | 85.8 | 2 | 8 | 0 | W 27-20 |
| 10/23 at Detroit*39 | 30 | 301 | 76.9% | 1 | 0 | 27 | 2/18 | 106.9 | 3 | 15 | 1 | L 17-20 |
| 10/30 at Cincinnati* 56 | 38 | 458 | 67.9% | 2 | 1 | 44 | 1/12 | 97.2 | 3 | -1 | 0 | T 27-27 |
| 11/13 vs. Minnesota*33 | | | 66.7% | 2 | 0 | 38 | 1/2 | 110.9 | 1 | -1 | 0 | W 26-20 |
| 11/20 vs. Green Bay* 30 | | | 70.0% | 3 | 0 | 70 | 2/11 | 145.8 | 4 | 4 | 0 | W 42-24 |
| 11/24 at Dallas*53 | | | 77.4% | 3 | 0 | 67 | 0/0 | 120.7 | 1 | 2 | 0 | L 26-31 |
| 12/4 at Arizona*37 | | | 56.8% | 1 | 1 | 59 | 2/25 | 77.6 | 2 | 0 | 1 | |
| 12/11 at Philadelphia*21 | | | 66.7% | 2 | 1 | 80 | 2/7 | 116.0 | 4 | 6 | o | W 27-22 |
| 12/19 vs. Carolina*47 | | | 68.1% | 0 | 1 | 23 | 1/9 | 77.9 | 2 | 11 | 0 | L 15-26 |
| 12/24 at Chicago* 29 | 18 | | 62.1% | 1 | 0 | 57 | 0/0 | 104.1 | 5 | 30 | 2 | W 41-21 |
| 1/1/17 vs. NY Giants*35 | | | 62.9% | 1 | 2 | 49 | 4/41 | 743 | 0 | 0 | 0 | L 10-19 |
| 2016GP/GS: 16/16606 | | 4,917 | 67.0% | 25 | 12 | 80 | 23/190 | 97.2 | 34 | 96 | 4 | |
| | | , | | | | - | , | | | | | |

| 2017 WASHINGTON Att. | Comp. | Yards | Pct. | TD | INT | Lg | Sk/Yds | Rating | Rush | Yds | TD | Score |
|---|--------------------------------|---|---|------------------------|-------------------------|---|---|---|--------------------------|--------------------------------|----------------|---|
| 9/10vs. Philadelphia* 40 | 23 | 240 | 57.5% | 1 | 1 | 34 | 4/40 | 72.9 | 4 | 30 | 0 | L 17-30 |
| 9/17 at LA Rams*27 | 18 | 179 | 66.7% | 1 | 0 | 12 | 2/23 | 97.6 | 3 | 7 | 0 | W 27-20 |
| 9/24 vs. Oakland* 30 | 25 | 365 | 83.3% | 3 | 0 | 74 | 1/9 | 150.7 | 1 | 2 | 0 | W 27-10 |
| 10/2 at Kansas City* 24 | 14 | 220 | 58.3% | 2 | 0 | 69 | 0/0 | 116.7 | 7 | 38 | 0 | L 20-29 |
| 10/15 vs. San Francisco* 37 | 25 | 330 | 67.6% | 2 | 1 | 51 | 1/5 | 102.3 | 4 | 26 | 1 | W 26-24 |
| 10/23 at Philadelphia* 40 | 30 | 303 | 75.0% | 3 | 1 | 32 | 4/34 | 110.7 | 3 | 18 | 0 | L 24-34 |
| 10/29 vs. Dallas* 39 | 26 | 263 | 66.7% | 1 | 1 | 41 | 4/27 | 83.6 | 1 | 0 | 0 | L 19-33 |
| 11/5 at Seattle* 31 | 21 | 247 | 67.7% | 0 | 0 | 38 | 6/54 | 91.7 | 3 | 4 | 0 | W 17-14 |
| 11/12 vs. Minnesota* 26 | 42 | 327 | 57.8% | 1 | 1 | 36 | 1/14 | 78.7 | 4 | 5 | 2 | L 30-38 |
| 11/19 at New Orleans*32 | 22 | 322 | 68.8% | 3 | 0 | 40 | 2/22 | 132.6 | 3 | 11 | 0 | L 31-34 |
| 11/23 vs NY Giants* 31 | 19 | 242 | 61.3% | 2 | 1 | 38 | 6/41 | 93.8 | 3 | 4 | 0 | W 20-10 |
| 11/30 at Dallas*37 | 26 | 251 | 70.3% | 2 | 2 | 33 | 4/27 | 84.4 | 3 | 6 | 0 | L 14-38 |
| 12/10 at LA Chargers* 27 | 15 | 151 | 55.6% | 1 | 1 | 28 | 2/15 | 68.6 | 2 | 8 | 0 | L 13-30 |
| 12/17 vs. Arizona* 26 | 18 | 196 | 69.2% | 2 | 0 | 36 | 1/9 | 116.8 | 2 | 0 | 0 | W 20-15 |
| 12/24vs. Denver*37 | 19 | 299 | 51.4% | 3 | 1 | 48 | 0/0 | 94.3 | 5 | 8 | 0 | W 27-11 |
| 12/31 at NY Giants*37 | 20 | 158 | 54.1% | 0 | 3 | 20 | 3/22 | 31.1 | 1 | 12 | 1 | L 10-18 |
| 2017GP/GS: 16/16540 | 347 | 4,093 | 64.3% | 27 | 13 | 74 | 41/342 | 93.9 | 49 | 179 | 4 | |
| 2017 | 347 | 4,055 | 04.3 70 | 21 | 13 | /4 | 41/342 | 33.3 | 43 | 1/3 | - 7 | |
| 2018 MINNESOTA Att. | Comp. | Yards | Pct. | TD | INT | Lg | Sk/Yds | Rating | Rush | Yds | TD | Score |
| | | Yards | | | | | - | | | | | Score W 24-16 |
| 2018 MINNESOTA Att. | Comp. | Yards 244 | Pct. | TD | INT | Lg | Sk/Yds | Rating | Rush | Yds | TD | W 24-16 |
| 2018 MINNESOTAAtt. 9/9vs. San Francisco* 36 | Comp. 20 | Yards 244 | Pct. 55.6% 72.9% | TD 2 | INT O | Lg 34 | Sk/Yds 3/17 | Rating 95.1 | Rush 4 | Yds 26 | TD | W 24-16 |
| 2018 MINNESOTAAtt. 9/9vs. San Francisco* 36 9/16at Green Bay*48 | Comp. 20 35 | Yards 244 425 295 | Pct. 55.6% 72.9% | TD 2 | INT 0 1 | Lg 34 75 t | Sk/Yds 3/17 2/13 | Rating 95.1 118.8 | Rush 4 2 | Yds 26 5 | TD 0 0 | W 24-16 T 29-29 |
| 2018 MINNESOTAAtt. 9/9vs. San Francisco* 36 9/16at Green Bay*48 9/27vs. Buffalo*55 | Comp. 20 35 40 | Yards 244 425 295 | Pct. 55.6% 72.9% 72.7% 72.0% | TD 2 4 1 | INT 0 1 | Lg 34 75t 19 | Sk/Yds 3/17 2/13 4/18 | 95.1 118.8 83.6 | Rush 4 2 2 | Yds 26 5 2 | TD 0 0 | W 24-16 T 29-29 L 27-6 |
| 2018 MINNESOTA | 20 35 40 32 | Yards 244 425 295 422 301 | Pct. 55.6% 72.9% 72.7% 72.0% | TD 2 4 1 3 | INT 0 1 1 | Lg 34 75t 19 45t | 5k/Yds 3/17 2/13 4/18 4/30 | 95.1 118.8 83.6 117.2 | Rush 4 2 2 4 | Yds 26 5 2 | TD 0 0 0 0 0 | W 24-16 T 29-29 L 27-6 L 31-38 W 23-21 |
| 2018 MINNESOTA | Comp. 20 35 40 32 30 | Yards 244 425 295 422 301 233 | Pct. 55.6% 72.9% 72.7% 72.0% 81.1% | TD 2 4 1 3 1 | INT 0 1 1 0 | Lg 34 75t 19 45t 68 | Sk/Yds 3/17 2/13 4/18 4/30 1/3 | 95.1 118.8 83.6 117.2 109.6 | Rush 4 2 2 4 5 5 | Yds 26 5 2 28 1 | TD 0 0 0 0 0 0 | W 24-16 T 29-29 L 27-6 L 31-38 W 23-21 |
| 2018 MINNESOTA | Comp. 20 35 40 32 30 24 | Yards 244 425 295 422 301 233 | Pct. 55.6% 72.9% 72.7% 72.0% 81.1% 70.6% | TD 2 4 1 3 1 1 | INT 0 1 1 0 0 1 1 1 0 1 | Lg 34 75t 19 45t 68 17 | Sk/Yds 3/17 2/13 4/18 4/30 1/3 4/17 | 95.1 118.8 83.6 117.2 109.6 87.0 | Rush 4 2 2 4 5 4 | Yds 26 5 2 28 1 14 | TD 0 0 0 0 0 1 | W 24-16 T 29-29 L 27-6 L 31-38 W 23-21 W 27-17 |
| 2018 MINNESOTA | Comp. 20 35 40 32 30 24 | Yards 244 425 295 422 301 233 | Pct. 55.6% 72.9% 72.7% 72.0% 81.1% 70.6% | TD 2 4 1 3 1 1 | INT 0 1 1 0 0 1 1 1 0 1 | Lg 34 75t 19 45t 68 17 | Sk/Yds 3/17 2/13 4/18 4/30 1/3 4/17 | 95.1 118.8 83.6 117.2 109.6 87.0 | Rush 4 2 2 4 5 4 | Yds 26 5 2 28 1 14 | TD 0 0 0 0 0 1 | W 24-16 T 29-29 L 27-6 L 31-38 W 23-21 W 27-17 |
| 2018 MINNESOTA | Comp. 20 35 40 32 30 24 | Yards 244 425 295 422 301 233 | Pct. 55.6% 72.9% 72.7% 72.0% 81.1% 70.6% | TD 2 4 1 3 1 1 | INT 0 1 1 0 0 1 1 1 0 1 | Lg 34 75t 19 45t 68 17 | Sk/Yds 3/17 2/13 4/18 4/30 1/3 4/17 | 95.1 118.8 83.6 117.2 109.6 87.0 | Rush 4 2 2 4 5 4 | Yds 26 5 2 28 1 14 | TD 0 0 0 0 0 1 | W 24-16 T 29-29 L 27-6 L 31-38 W 23-21 W 27-17 |
| 2018 MINNESOTA | Comp. 20 35 40 32 30 24 | Yards 244 425 295 422 301 233 | Pct. 55.6% 72.9% 72.7% 72.0% 81.1% 70.6% | TD 2 4 1 3 1 1 | INT 0 1 1 0 0 1 1 1 0 1 | Lg 34 75t 19 45t 68 17 | Sk/Yds 3/17 2/13 4/18 4/30 1/3 4/17 | 95.1 118.8 83.6 117.2 109.6 87.0 | Rush 4 2 2 4 5 4 | Yds 26 5 2 28 1 14 | TD 0 0 0 0 0 1 | W 24-16 T 29-29 L 27-6 L 31-38 W 23-21 W 27-17 |
| 2018 MINNESOTA | Comp. 20 35 40 32 30 24 | Yards 244 425 295 422 301 233 | Pct. 55.6% 72.9% 72.7% 72.0% 81.1% 70.6% | TD 2 4 1 3 1 1 | INT 0 1 1 0 0 1 1 1 0 1 | Lg 34 75t 19 45t 68 17 | Sk/Yds 3/17 2/13 4/18 4/30 1/3 4/17 | 95.1 118.8 83.6 117.2 109.6 87.0 | Rush 4 2 2 4 5 4 | Yds 26 5 2 28 1 14 | TD 0 0 0 0 0 1 | W 24-16 T 29-29 L 27-6 L 31-38 W 23-21 W 27-17 |
| 2018 MINNESOTA | Comp. 20 35 40 32 30 24 | Yards 244 425 295 422 301 233 | Pct. 55.6% 72.9% 72.7% 72.0% 81.1% 70.6% | TD 2 4 1 3 1 1 | INT 0 1 1 0 0 1 1 1 0 1 | Lg 34 75t 19 45t 68 17 | Sk/Yds 3/17 2/13 4/18 4/30 1/3 4/17 | 95.1 118.8 83.6 117.2 109.6 87.0 | Rush 4 2 2 4 5 4 | Yds 26 5 2 28 1 14 | TD 0 0 0 0 0 1 | W 24-16 T 29-29 L 27-6 L 31-38 W 23-21 W 27-17 |
| 2018 MINNESOTA | Comp. 20 35 40 32 30 24 | Yards 244 425 295 422 301 233 | Pct. 55.6% 72.9% 72.7% 72.0% 81.1% 70.6% | TD 2 4 1 3 1 1 | INT 0 1 1 0 0 1 1 1 0 1 | Lg 34 75t 19 45t 68 17 | Sk/Yds 3/17 2/13 4/18 4/30 1/3 4/17 | 95.1 118.8 83.6 117.2 109.6 87.0 | Rush 4 2 2 4 5 4 | Yds 26 5 2 28 1 14 | TD 0 0 0 0 0 1 | W 24-16 T 29-29 L 27-6 L 31-38 W 23-21 W 27-17 |
| 2018 MINNESOTA | Comp. 20 35 40 32 30 24 | Yards 244 425 295 422 301 233 | Pct. 55.6% 72.9% 72.7% 72.0% 81.1% 70.6% | TD 2 4 1 3 1 1 | INT 0 1 1 0 0 1 1 1 0 1 | Lg 34 75t 19 45t 68 17 | Sk/Yds 3/17 2/13 4/18 4/30 1/3 4/17 | 95.1 118.8 83.6 117.2 109.6 87.0 | Rush 4 2 2 4 5 4 | Yds 26 5 2 28 1 14 | TD 0 0 0 0 0 1 | W 24-16 T 29-29 L 27-6 L 31-38 W 23-21 W 27-17 |
| 2018 MINNESOTA | Comp. 20 35 40 32 30 24 | Yards 244 425 295 422 301 233 | Pct. 55.6% 72.9% 72.7% 72.0% 81.1% 70.6% | TD 2 4 1 3 1 1 | INT 0 1 1 0 0 1 1 1 0 1 | Lg 34 75t 19 45t 68 17 | Sk/Yds 3/17 2/13 4/18 4/30 1/3 4/17 | 95.1 118.8 83.6 117.2 109.6 87.0 | Rush 4 2 2 4 5 4 | Yds 26 5 2 28 1 14 | TD 0 0 0 0 0 1 | W 24-16 T 29-29 L 27-6 L 31-38 W 23-21 W 27-17 |

COUSINS' CAREER 4TH-QUARTER/OVERTIME COMEBACK WINS/TIES

| | Final | Pre Drive | | Drive | Drive | | Start | Last | Drive | Net | Time |
|----------------------|--------|-----------|-----|---------|-------|-------------------|-------|------|-------|-----|-------|
| DateOpponent | Score | Score | QTR | Start | End | Scoring Play | LOS | LOS | Plays | Yds | Poss. |
| 12/9/12Baltimore | 31-28 | 28-20 | 4 | 4:47 | 0:29 | Garcon 11t catch | WR15 | BR11 | 13 | 85 | 4:18 |
| | 31-28 | 28-28 | OT | 13:23 | 11:37 | Forbath 34 FG | BR24 | BR16 | 3 | 8 | 1:46 |
| 10/4/15Philadelphia | 23-20 | 16-20 | 4 | 6:05 | 0:26 | Garcon 4t catch | WR10 | PE4 | 15 | 90 | 5:39 |
| 10/25/15 Tampa Bay | 31-30 | 30-24 | 4 | 2:24 | 0:24 | Reed 6t catch | WR20 | TB6 | 11 | 80 | 2:00 |
| 9/25/16NY Giants | 29-27 | 26-27 | 4 | 7:53 | 1:51 | Hopkins 37 FG | WR25 | NG19 | 10 | 56 | 6:02 |
| 10/2/16 Cleveland | 31-20 | 17-20 | 4 | 1:07(3) | 10:39 | Thompson 5t catch | WR9 | CB5 | 10 | 91 | 5:28 |
| | 31-20 | 24-20 | 4 | 6:28 | 4:25 | Jones 1t run | CB39 | CB1 | 4 | 39 | 2:03 |
| 10/30/16Cincinnati | 27-27* | 24-27 | 4 | 3:15 | 1:07 | Hopkins 40 FG | WR33 | CB22 | 10 | 45 | 2:08 |
| 12/11/16Philadelphia | 27-22 | 21-22 | 4 | 4:59 | 1:53 | Thompson 25t run | WR23 | PE25 | 8 | 77 | 3:06 |
| 11/5/17 Seattle | 17-14 | 10-14 | 4 | 1:34 | 0:59 | Kelley 1t run | WR30 | SS1 | 4 | 70 | 0:35 |
| 9/16/18Green Bay | 29-29* | 21-29 | 4 | 1:45 | 0:36 | Thielen 22t catch | MV25 | GB22 | 8 | 75 | 1:14 |

^{* -} game resulted in a tie following OT

| COUSINS' TOUCHDOWNS (*playoffs) | |
|---------------------------------|---|
| GAME | Play |
| | |
| vs. Baltimore, 12/9/12 | |
| at Cleveland, 12/16/12 | 54 pass to L. Hankerson, 2 pass to L. Hankerson |
| | 23 pass to F. Davis, 53 pass to P. Garcon, 3 pass to S. Moss |
| vs. Dallas, 12/22/13 | 8 pass to P. Garcon |
| | 20 pass to D. Young, 2 pass to N. Paul |
| | 4 pass to D. Young, 4 pass to P. Garcon, 81 pass to D. Jackson |
| | |
| | |
| | |
| | |
| | 4 pass to C. Thompson |
| | 4 pass to P. Garcon, 1 run |
| | 7 pass to D. Carrier |
| | 2 pass to P. Garcon |
| | |
| | 3 pass to J. Reed |
| vs. New Orleans, 11/15/15 | |
| | |
| | |
| | |
| at Chicago, 12/13/15 | 5 pass to J. Reed, 3 run |
| | 3 pass to J. Reed, 18 pass to J. Reed, 77 pass to D. Jackson, 5 pass to P. Garcon, 13 run |
| at Philadelphia, 12/26/15 | 22 pass to J. Reed, 12 pass to J. Reed, 12 pass to C. Thompson, 13 pass to P. Garcon |
| | 5 pass to R. Grant, 39 pass to P. Garcon, 3 pass to J. Crowder |
| | 24 pass to J. Reed, 3 run |
| vs. Dallas, 9/18/16 | 11 pass to J. Crowder |
| at New York Liants, 9/25/16 | |
| vs. cieveiano, iu/2/16 | 8 pass to J. Reed, 9 pass to J. Reed, 5 pass to C. Thompson |
| at Baltimore, 10/9/16 | |
| 75. Pilliduelpilla, 10/16/16 | |
| | |
| | |
| vs. Green Bay, 11/20/16 | |
| at Dallas, 11/24/16 | |
| at Arizona. 12/4/16 | |
| at Philadelphia, 12/11/16 | |
| | |
| | 1 pass to J. Reed |
| | |
| | 11 pass to R. Grant |
| vs. Oakland, 9/24/17 | 22 pass to C. Thompson, 18 pass to V. Davis, 52 pass to J. Doctson |
| at Kansas City, 10/2/17 | |
| vs. San Francisco, 10/15/17 | 11 pass to J. Doctson, 3 pass to S. Perine, 7 run |
| | 7 pass to C. Thompson, 5 pass to J. Reed, 12 pass to J. Reed |
| | |
| vs. Minnesota, 11/12/1/ | |
| at New Uneans, 11/19/1/ | 15 pass to C. Thompson, 40 pass to R. Grant, 7 pass to J. Sprinkle |
| at Dallac 11/20/17 | |
| | 23 pass to V. Davis |
| | |
| vs Denver 12/24/17 | |
| | |
| vs. San Francisco. 9/9/18 | |
| at Green Bay, 9/16/18 | 14 pass to L. Treadwell, 3 pass to S. Diggs, 75 pass to S. Diggs, 22 pass to A. Thielen |
| vs. Buffalo, 9/23/18 | |
| at Los Angeles Rams, 9/27/18 | |
| | 3 pass to A. Thielen |
| vs. Arizona, 10/14/18 | 13 pass to A. Thielen, 7 run |
| | 34 pass to A. Thielen, 34 pass to A. Robinson |
| Total | 127 (113 passing, 14 rushing) |
| | |



STEFON DIGGS



POSITION: Wide Receiver **HEIGHT/WEIGHT:** 6-0/191

DOB: 11-29-93

HOMETOWN: Gaithersburg, MD

COLLEGE: Maryland

ACQUIRED: D5b (#146) 2015

NFL SEASON: 4
VIKINGS SEASON: 4

2018 GP/GS

Career GP/GS 47/41 Playoffs GP/GS 3/3

• Became the fastest Vikings WR to 200 receptions, catching his 200th in his 40th career game, breaking the record set by Randy Moss and Percy Harvin (42 games).

• 7th in the NFL with 48 receptions in 2018 through Week 7.

OFF THE FIELD Younger brothers, Trevon Diggs (Alabama) and Darez Diggs (UAB), both play DB collegiately in the state of Alabama...Majored in American studies at Maryland...College WRs coach in 2014 was former NFL WR Keenan McCardell... Takes part in several community outreach programs...Visited an Eagan elementary school after students authored a Vikings book featuring him so the kids could read their story to him... Helped dedicate fields along with U.S. Bank Places to Play program, bringing new or refurbished fields, courts and playgrounds to under-funded areas of Minnesota during the 2016 and 2017 offseasons...Visited the UK during the 2017 offseason helping the NFL promote the upcoming slate of international games...Going back to school in the offseason to complete his degree in African American studies with a minor in communications, he is 2 semesters shy of earning his degree... Dedicated his My Cause My Cleats cleats to the American Heart Association in honor of his dad and grandmother who both passed away from heart problems.

HONORS Honored on the NFL's Top 100 list for the 1st time following the 2017 season coming in at #65...Earned NFC Offensive Player of the Week for game vs. Green Bay (9/18/16)...Received the 2017 Bridgestone Performance Play of the Year award for his role in the Minneapolis Miracle... Named All-Rookie by PFWA in 2015...Pepsi Rookie of the Week vs. Kansas City (10/18/15)...Selected as Vikings 2015 Vikings Rookie of the Year.

PRO Became the 1st player in NFL history to record 13 receptions in consecutive games: 13 vs. Detroit (11/6/16) and 13

at Washington (11/13/16)...Totaled the 2nd-most receptions (119) in team history prior to turning 23, trailing only Percy Harvin (131)...Registered career highs in receptions (84) and receiving yards (904) during his sophomore campaign...Made huge impact on Vikings passing game despite not playing in the opening 3 games of the 2015 season...Led team with 52 receptions, the 1st rookie in team history to achieve the feat... Earned All-Rookie honors from PFWA...Joined 5 other Vikings rookie classmates to tie a team record with 6 rookies starting in a game at Arizona (12/10/15)...Selected in the 5th round (#146) of the 2015 NFL Draft...The 20th WR drafted in 2015...Was the 1st Terrapin selected by the Vikings since TE Jeff Dugan (7th round. #270) in 20104.

2018 Grabbed 8 passes for 33 yards at New York (10/21). Helped preserve the 2nd-half lead by recovering a Kirk Cousins fumble after Cousins threw backwards while attempting to ground a pass...Caught 3 passes for 33 yards while taking 1 carry for 9 yards vs. Arizona (10/14)...Turned in his second consecutive game of 10+ receptions by catching 10 passes for 91 yards at Philadelphia (10/7) while adding 2 rushes for 25 yards. His 20 yard carry in the 2nd quarter was a new career long rush...Racked up 11 receptions (7 in the first half, a career high) for 123 yards at Los Angeles (9/27)...Grabbed 4 receptions for 17 yards vs. Buffalo (9/23)...Reeled in 9 catches for 128 yards and 2 TDs at Green Bay, including at career-long 75-yard TD reception in the fourth quarter. Also caught the game-tying 2-point conversion pass from Kirk Cousins to force overtime and complete a second-half comback. Extended his scoring streak to 5 consecutive regular-season games...Opened the season vs. San Francisco (9/9) by notching 6 catches for 55 yards and a TD while adding 8 yards on 1 rushing attempt. His TD reception in the 2nd quarter was the 100th TD pass of QB Kirk Cousins' career.

2017 Finished the 2017 season with 64 receptions for 849 yards and a career-high 8 TDs while starting a career-high 14 games... Tallied 8 receptions for 70 yards vs. Philadelphia (1/21/18)... Made the play of a lifetime, coined as the 'Minneapolis Miracle'









"Case on a deep drop, steps up in the pocket, he'll fire to the right side, caught by Diggs. Oh my God. Loose! At the 30-10- Touch-down! Are you kidding me?! It's a Minneapolis Miracle! Stefon Diggs and the Minnesota Vikings have walked off on the New Orleans Saints. It's a GI-vard Minneapolis Miracle!"

- Voice of the Vikings Paul Allen's call of the "Minneapolis Miracle"

by Vikings PBP Paul Allen, hauling in a deep pass from Case Keenum and scampering for a 61-yard TD catch as time expired for a walk-off win vs. New Orleans (1/14/18) in the Divisional Playoff round, the first time in NFL history that a playoff game has ended on a touchdown on the final play. He finished with 6 catches for 137 yards and a TD...Hauled in 6 catches for 65 yards and a TD vs. Chicago (12/31), the 1st time in his career he has tallied a TD in 3 straight games...Caught 5 passes for 60 yards and his 7th TD of the season at Green Bay (12/23), his 7 TDs are the most by a Vikings WR since Sidney Rice in 2009... Helped the Vikings clinch the NFC North title with 5 catches for 30 yards and his 6th TD of the season vs. Cincinnati (12/17)... Caught 6 passes for 64 yards at Carolina (12/10)...Recorded 2 catches for 32 yards and 1 rush for 5 yards at Atlanta (12/3)... Hauled in 5 catches for 66 yards and tallied 1 rush for 9 yards at Detroit (11/23) on Thanksgiving Day...Caught 4 passes for 32 yards vs. Los Angeles (11/19)...Hauled in 4 passes for 78 yards and a TD at Washington (11/12) in his return to his home state of Maryland, having now totaled 17 receptions for 242 yards and a TD in 2 career games in Maryland...Returned from injury and caught 4 passes for 27 yards vs. Cleveland (10/29) in the NFL International Series game in London, England...Inactive due to a groin injury vs. Baltimore (10/22) and Green Bay (10/15)... Caught 1 pass for 4 yards at Chicago (10/9)...Led the team with 98 receiving yards on 5 catches vs. Detroit (10/1)...Tied his career-high with 2 receiving TDs along with 8 receptions for 173 yards vs. Tampa Bay (9/24) as the offense recorded 882 passing yards through 3 games, the 3rd-most in team history and most since 2004... ... Hauled in 2 passes for 27 yards and rushed the ball 1 time for 4 yards at Pittsburgh (9/17)...Caught 7 passes for 93 yards and 2 TDs (18, 2), his 2nd career multi-TD game. vs. New Orleans (9/11)... Joined Randy Moss (2004) as the last 2 Vikings to catch 2 TDs during Kickoff Weekend.

2016 Ranked 16th in receptions (84, team high) and 13th in receiving yards per game (69.5) in the NFL...Inactive (hip) vs. Chicago (1/1/17)...Caught 4 passes for 29 yards and 1 TD vs. Green Bay (12/24)...Secured 3 receptions for 55 yards, including a 45-yarder, at Jacksonville (12/11)...Caught a game-high 8 passes for 59 yards vs. Dallas (12/1)...Inactive (knee) at Detroit (11/24)...Recorded 37 yards on a team-high 6 receptions vs. Arizona (11/20)...Matched his career-high 13 receptions for 164 yards at Washington (11/13), becoming the 1st player in NFL history to reach 13 catches in consecutive weeks and setting a Vikings franchise record for total receptions in back-to-back games (26)...Totaled a career-high 13 receptions for 80 yards, posted a 12-yard rush and returned 3 punts for 29 yards vs. Detroit (11/6)...Caught 8 passes (game high) for 76 yards and returned 2 punts for 11 yards at Chicago (10/31)...Secured 2 receptions for 18 yards and 2 1st downs at Philadelphia (10/23)...Inactive (groin) vs. Houston (10/9)...Gained 47 yards on 5 receptions, including 3 for 1st downs, vs. NY Giants (10/3)... Registered 182 receiving yards on 9 catches (both career highs), including a career-long 46-yarder and 1 TD, vs. Green Bay (9/18)...Posted game highs with 7 receptions and 103 yards at Tennessee (9/11)...3rd Vikings WR with back-to-back 100-yard receiving games in Weeks 1 and 2 (1st since Cris Carter in 1997) and 2nd-most receiving yards by a Vikings WR after Weeks 1 and 2 in franchise history.

2015 Became 1st Vikings rookie to lead the team in receptions en route to All-Rookie honors from the PFWA...Ranked 3rd in team history in rookie receptions with 52 and 5th in rookie receiving yards with 720...Became 1st Vikings rookie WR since Randy Moss in 1998 to post consecutive 100-yard games - 129 vs. Kansas City (10/18) and 108 at Detroit (10/25)...Caught 1st career TD pass on a diving 36-yarder from Teddy Bridgewater at Detroit (10/25), earning Pepsi Rookie of the Week honors for the game...Had season-best 2 TD catches vs. Chicago (12/20)... Had 6 catches for 87 yards in his NFL debut at eventual Super Bowl 50 champion Denver, tying a Vikings record for most catches by a player in his debut game and ranking 3rd in club history for most yards receiving in a debut...Joined fellow rookie classmates OT T.J. Clemmings, LB Edmond Robinson, LB Eric Kendricks, CB Trae Waynes and S Anthony Harris to tie a Vikings record with 6 rookies starting a game when they all opened the Thursday Night Football matchup at Arizona (12/10)...His season-long 40-yard TD catch with 1:49 left in game at Chicago (11/1) tied the game 20-20 and set the stage for K Blair Walsh to win the game with a FG as time expired...

His 720 receiving yards and 13 catches of 20+ yards on the season ranked 2nd among NFL rookies behind Oakland's Amari Cooper...Caught a pass in every game he played...Helped team to NFC North title and Wild Card olavoff berth.

COLLEGE Started 24 of his 28 career games at Maryland... Ended college career with 150 receptions, 2,227 yards and 14 TDs in 28 games...Had 62 receptions for 792 yards and 5 TDs as a junior, his final year at Maryland...Named 2nd-Team All-Big Ten by the league's coaches in 2014...Caught 10 passes totaling 138 yards in the Foster Farms Bowl vs. Stanford (12/30/14)... Led the team in receptions his freshman and junior seasons and had his sophomore campaign cut short due to injury... Had 1,896 all-purpose yards his freshman season, 2nd most in school history.

PREP 1 of the top recruits in the nation and a consensus 5-star recruit at Good Counsel HS in Gaithersburg, MD... Decided to stay in his home state of Maryland after considering offers from Florida, USC and Auburm...Selected 2012 U.S. Army All-American...Named 1st-Team All-State and runner-up Gatorade Maryland Player of the Year as a junior.

DIGGS AGAINST THE DIVISION

In his young career, Stefon Diggs has produced big games against divisional opponents, totaling 87 receptions for 1,120 yards (12.9 average) and 11 TDs in 15 games in the NFC North.

Diggs' single-game career highs in receptions (13), receiving yards (182) and receiving TDs (2) have come against divisional opponents.

| DIGGS CAREER GAME-BY-GAME / AGAINST NFC NORTH | | | | | | | |
|---|------|-------|------|-----|----|--|--|
| OPPONENT | REC. | YARDS | AVG. | LG. | TD | | |
| at Detroit (10/25/15) | 6 | 108 | 18.0 | 36t | 1 | | |
| at Chicago (11/1/15) | 6 | 95 | 15.8 | 40t | 1 | | |
| vs. Green Bay (11/22/15) | 6 | 66 | 11.0 | 17 | 0 | | |
| vs. Chicago (12/20/15) | 3 | 55 | 18.3 | 33t | 2 | | |
| at Green Bay (1/3/16) | 1 | 8 | 8.0 | 8 | 0 | | |
| vs. Green Bay (9/18/16) | 9 | 182 | 20.2 | 46 | 1 | | |
| at Chicago (10/31/16) | 8 | 76 | 9.5 | 25t | 1 | | |
| vs. Detroit (11/6/16) | 13 | 80 | 6.2 | 12 | 0 | | |
| at Green Bay (12/24/16) | 5 | 29 | 7.3 | 13 | 1 | | |
| vs. Detroit (10/1/17) | 5 | 98 | 19.6 | 33 | 0 | | |
| at Chicago (10/9/17) | 1 | 4 | 4.0 | 4 | 0 | | |
| at Detroit (11/23/17) | 5 | 66 | 13.2 | 37 | 0 | | |
| at Green Bay (12/23/17) | 5 | 60 | 12.0 | 20 | 1 | | |
| vs. Chicago (12/31/17) | 6 | 65 | 10.8 | 26 | 1 | | |
| at Green Bay (9/16/18) | 9 | 128 | 14.2 | 75t | 2 | | |
| TOTAL | 87 | 1,120 | 12.9 | 75t | 11 | | |

PROLIFIC PACE

Stefon Diggs joined rare company in his opening 3 seasons with the club, setting a team record for fewest games needed to reach 200 career receptions.

| FEWEST GA | AMES NEEDED TO REACH 200 RECEPTIONS | BY VIKINGS |
|-----------|-------------------------------------|------------|
| PLAYER (S | EASONS) | GAMES |
| Stefon D | liggs (2015-17) | 40 |
| Randy M | loss (1998-00) | 42 |
| Percv Ha | rvin (2009-11) | 42 |

TOP-TIER DUO

The WR duo of Adam Thielen and Stefon Diggs has been the force behind the Vikings passing attack. Their combined 1,290 receiving yards ranks 1st in the NFL WR duos through Week 7.

| WR DUO // TEAM | YARDS |
|--------------------------------|---------|
| A. Thielen / S. Diggs // MIN | 822/468 |
| J. Jones / C. Ridley // ATL | 802/392 |
| R. Woods / B. Cooks // LAR | 602/569 |
| O. Beckham / S. Shepard // NYG | 649/508 |
| M. Evans / D. Jackson // TB | 591/526 |
| A. Green / T. Bovd // CIN | 611/482 |

DIGG THIS

In 2016, Stefon Diggs ranked 16th in receptions (84, team high) and 13th in receiving yards per game (69.5) in the NFL. The 2nd-year standout became just the 3rd wideout in franchise history to tally back-to-back 100-yard receiving games in Weeks 1 and 2 (1st since Cris Carter in 1997).

| BACK-TO-BACK 100-YARD RECEIVING GAMES IN | I WEEKS 1 AND 2 / VIKINGS |
|---|---------------------------|
| PLAYER, SEASON | RECEIVING YARDS |
| Gene Washington, 1969 | 152, 172 |
| Cris Carter, 1997 | 121, 107 |
| Stefon Diggs, 2016 | 103, 182 |

Only 1 player in team history totaled more receiving yards after the 1st 2 weeks of the season than Diggs.

RECEIVING YARDS AFTER 2 GAMES / VIKINGS

| RK | PLAYER, SEASON RECEIVING YAR | (DS |
|----|------------------------------|-----|
| 1 | Gene Washington, 1969 | 24 |
| 2 | Stefon Diggs, 20162 | 85 |
| 3 | Sammy White, 19812 | 32 |

In Week 2, Diggs chased the single-game record for most receiving yards against the Packers by a Vikings WR, helping elevate Minnesota to victory in the 1st-ever game at U.S. Bank Stadium.

RECEIVING YARDS AGAINST GREEN BAY / VIKINGS

| RK | PLAYER, DATE REC | EIVING YARDS |
|----|-------------------------|--------------|
| 1 | Adam Thielen, 12/24/16 | 202 |
| 2 | Randy Moss, 10/5/1998 | 190 |
| 3 | Stefon Diggs, 9/18/2016 | 182 |

DIGGS DOES IT AGAIN

Stefon Diggs secured a career-high 13 receptions vs. Detroit in Week 9 of the 2016 season and matched that effort the following week at Washington (11/13/16). Diggs' 13-catch performances rank 3rd in team history and tied for 2nd in the NFL in 2016.

Prior to Diggs, the last Viking to cross the dozen mark was Pro Football Hall of Fame inductee Cris Carter, who totaled 14 against the Cardinals in Sun Devil Stadium on 10/2/94.

SINGLE-GAME RECEPTIONS / VIKINGS HISTORY

| PLAYER (OPPONENT, DATE) | .RECEPTIONS |
|---|-------------|
| Rickey Young (at New England, 12/16/79) | 15 |
| Cris Carter (at Arizona, 10/2/94) | 14 |
| Adam Thielen (vs Buffalo, 9/23/18) | 14 |
| Stefon Diggs (Washington, 11/13/16) | 13 |
| Stefon Diggs (Detroit, 11/6/16) | |
| | |

2016 SINGLE-GAME RECEPTIONS / NFL

| PLAYER (OPPONENT, DATE) | RECEPTIONS |
|---------------------------------------|------------|
| Antonio Brown, Pit (Dallas, 11/13/16) | 14 |
| Stefon Diggs (Washington, 11/13/16) | 13 |
| Stefon Diggs (Detroit, 11/6/16) | 13 |
| Davante Adams, GB (Chicago, 10/20/16) | 13 |
| Doug Baldwin, Sea (Arizona, 12/24/16) | 13 |
| Zach Ertz, Phi (Dallas, 1/1/17) | 13 |
| | |

2016 8+ CATCH GAMES / NFL

| PLAYER (TEAM) | GAMES |
|--------------------------------------|-------|
| Antonio Brown (Pittsburgh) | 6 |
| Stefon Diggs (Minnesota) | 5 |
| A.J. Green (Cincinnati) | 5 |
| Larry Fitzgerald (Arizona) | |
| Julian Edelman (New England) | 5 |
| Odell Beckham, Jr. (New York Giants) | |
| | |

A STANDOUT WIDEOUT

Stefon Diggs led Minnesota in receptions in each of his 1st 2 years with the club, and his 136 career receptions are the 2nd most by a Viking in his 1st 2 seasons in the NFL.

No 2nd-year wideout in team history has averaged more receptions per game than Diggs, who has registered a 5.2 mark in his 26 career games.

RECEPTIONS BY A VIKING IN 1ST 2 NFL SEASONS

| PLAYER (SEASONS) | RECEPTIONS |
|-------------------------|------------|
| Randy Moss (1998-99) | |
| Stefon Diggs (2015-16) | |
| Percy Harvin (2009-10) | |
| Joe Senser (1980-81) | |
| Nate Burleson (2003-04) | 97 |

GETTIN' DIGGY WITH IT

Stefon Diggs became the 1st rookie in club history to lead the Vikings in receptions, and his 52 catches are the 3rd-most by a Vikings rookie in team history. He ranked 2nd in the NFL among rookie WRs with 720 yards receiving, despite only playing 13 games, and earned All-Rookie accolades.

RECEPTIONS BY VIKINGS ROOKIES

| PLAYER. SEASON | RECEPTIONS |
|--------------------|------------|
| Randy Moss, 1998 | 69 |
| Percy Harvin, 2009 | |
| Stefon Diggs, 2015 | |
| 3317 | |

RECEIVING YARDS BY 2015 NFL ROOKIES

| PLAYER | GMs/YARDS/AVG/REC |
|-------------------------|-------------------|
| Amari Cooper, Oakland | 16/1,070/14.9/72 |
| Stefon Diggs, Minnesota | 13/720/13.8/52 |

| RECEPTIONS OF 20+ YARDS BY 2015 NFL ROOKIES | | |
|---|---------------------------|--|
| PLAYER | 20+ CATCHES/TOTAL CATCHES | |
| Amari Cooper, Oakland | 16/72 | |
| Stefon Diggs, Minnesota | 13/52 | |

PLAYOFF PROWESS

The playoff performance by Stefon Diggs vs. New Orleans in the NFC Divisional Round in January 2018 was one for the record books. His game-winning TD as time expired and yardage for the game both stand with the top performances in club history for the post-season.

VIKINGS PLAYOFF RECEVING YARDS IN A GAME

| YARDS |
|-------|
| 227 |
| 188 |
| 159 |
| 149 |
| 141 |
| 137 |
| |

VIKINGS PLAYOFF LONG RECEPTIONS

| PLAYER, GAME | YARDS |
|---|-------|
| Gene Washington, vs. Cleveland, 1/4/70 | 75t |
| Moe Williams (RB), at Green Bay, 1/9/05 | 68t |
| Randy Moss, vs. New Orleans, 1/6/01 | 68t |
| Randy Moss, vs. Dallas, 1/9/00 | 68t |
| Cris Carter, at San Francisco, 1/3/98 | 66t |
| Antony Carter, at San Francisco, 1/9/88 | 63 |
| Stefon Diggs, vs. New Orleans, 1/14/18 | 61t |

| | RECEIVING | | | | | RUSHING | | | | |
|-----------------|-----------|-------|------|-----|----|---------|------|------|----|----|
| Year GP/GS | No. | Yds. | Avg. | Lg | TD | No. | Yds. | Avg. | Lg | TD |
| 2015 (Min)13/9 | 52 | 720 | 13.8 | 40t | 4 | 3 | 13 | 4.3 | 10 | 0 |
| Playoffs 1/1 | 4 | 26 | 6.5 | 9 | 0 | 1 | 6 | 6.0 | 6 | 0 |
| 2016 (Min)13/11 | 84 | 903 | 10.8 | 46 | 3 | 3 | 10 | 3.3 | 12 | 0 |
| 2017 (Min)14/14 | 64 | 849 | 13.3 | 59t | 8 | 8 | 13 | 1.6 | 9 | 0 |
| Playoffs2/2 | 6 | 137 | 22.8 | 61t | 1 | 0 | 0 | 0.0 | 0 | 0 |
| 2018 (Min)7/7 | 48 | 468 | 9.8 | 75t | 3 | 7 | 36 | 5.1 | 20 | 0 |
| Total47/41 | 248 | 2,940 | 11.9 | 75t | 18 | 21 | 72 | 3.43 | 20 | 0 |
| Playoffs 3/3 | 18 | 233 | 12.9 | 61t | 1 | 1 | 6 | 6.0 | 6 | 0 |

Other: 6 punt returns, 45 yards, 7.5 avg., 19 long; 1 kickoff return, 22 yards, 22.0 avg., 22 long

SINGLE-GAME CAREER HIGHS (* - playoffs)

| Receptions | 13 2x, I | ast at Washington, 11/13/16 |
|-------------------|----------|-----------------------------|
| Receiving Yards18 | 32 vs. C | Green Bay, 9/18/16 |
| Long reception7! | 5t at G | reen Bay, 9/16/18 |
| TD Receptions | 24x, I | ast at Green Bay, 9/16/18 |
| Rushing Attempts | 2 at P | hiladelphia, 10/7/18 |
| Rushing Yards 2 | 25 at P | hiladelphia, 10/7/18 |
| Long Rush2 | at P | hiladelphia, 10/7/18 |

| | DIGGS' TOUCHDOWNS |
|---|--|
| ı | GAME (*playoffs)PLAY |
| ı | at Detroit, 10/25/1536 pass from T. Bridgewater |
| ı | at Chicago, 11/1/15 40 pass from T. Bridgewater |
| ı | vs. Chicago, 12/20/1515, 33 pass from T. Bridgewater |
| ı | vs. Green Bay, 9/18/1625 pass from S. Bradford |
| ı | at Chicago, 10/31/1625 pass from S. Bradford |
| ı | at Green Bay, 12/24/16 3 pass from S. Bradford |
| ı | vs. New Orleans, 9/11/1718 , 2 pass from S. Bradford |
| ı | vs. Tampa Bay, 9/25/1717, 58 pass from C. Keenum |
| ı | at Washington, 11/12/173 pass from C. Keenum |
| ı | vs. Cincinnati, 12/17/1720 pass from C. Keenum |
| ı | at Green Bay, 12/23/174 pass from C. Keenum |
| ı | vs. Chicago, 12/31/17 15 pass from C. Keenum |
| ı | vs. New Orleans, 1/14/18* 61 pass from C. Keenum |
| ı | vs. San Francisco, 9/9/18 22 pass from K. Cousins |
| ı | at Green Bay, 9/16/183, 75 pass from K. Cousins |
| ı | Total |
| ı | |

| DIGGS' 100-YARD GAMES (9)*playoffs | |
|------------------------------------|------------|
| Game | Yds/Rec/TD |
| 10/18/15 vs. Kansas City | 129/7/0 |
| 10/25/15 at Detroit | 108/6/1 |
| 9/11/16 at Tennessee | 103/7/0 |
| 9/18/16 vs. Green Bay | 182/11/1 |
| 11/13/16 at Washington | 164/13/0 |
| 9/24/17 vs. Tampa Bay | 173/8/2 |
| 1/14/18 vs. New Orleans* | 137/6/1 |
| 9/16/18 at Green Bay | 128/9/2 |
| 9/27/18 vs. Los Angeles | 123/11/0 |
| | |

DIGGIN' THE COMPANY

Stefon Diggs led Minnesota in receptions in each of his 1st 2 years with the club, and his 200 career receptions in his 1st 40 career games are the fastest a Vikings WR has reached the 200 mark.

RECEPTIONS BY A VIKING IN 1ST 4 NFL REGULAR SEASONS PLAYER (SEASONS) RECEPTIONS Randy Moss (1998-2001) 308 Percy Harvin (2009-12) 280 Stefon Diggs (2015-18) 248 Chuck Foreman (1973-75) 218

| DIGGS' CAREER GAME-BY-GAME (*starts) | | | | | | | | | |
|--------------------------------------|-------|---------|------|----|------|---------|------|------|----|
| | RE | CEIVING | | | | RUSHING | | | |
| 2015 No. | Yards | Avg. | Long | TD | Att. | Yards | Avg. | Long | TD |
| 9/14 @ San Francisco | IN | ACTIVE | | | | | | | |
| 9/20 Detroit | IN | ACTIVE | | | | | | | |
| 9/27 San Diego | IN | ACTIVE | | | | | | | |
| 10/46 | 87 | 14.5 | 25 | 0 | 0 | 0 | 0.0 | 0 | 0 |
| 10/18 Kansas City*7 | 129 | 18.4 | 31 | 0 | 0 | 0 | 0.0 | 0 | 0 |
| 10/25 @ Detroit*6 | 108 | 18.0 | 36t | 1 | 1 | 9 | 9.0 | 9 | 0 |
| 11/1@ Chicago*6 | 95 | 15.8 | 40t | 1 | 0 | 0 | 0.0 | 0 | 0 |
| 11/83 | 42 | 14.0 | 30 | 0 | 0 | 0 | 0.0 | 0 | 0 |
| 11/15@ Oakland*2 | 46 | 23.0 | 37 | 0 | 1 | 10 | 10.0 | 10 | 0 |
| 11/226 | 66 | 11.0 | 17 | 0 | 0 | 0 | 0.0 | 0 | 0 |
| 11/29 @ Atlanta* 4 | 31 | 7.8 | 16 | 0 | 0 | 0 | 0.0 | 0 | 0 |
| 12/62 | 22 | 11.0 | 14 | 0 | 1 | -6 | -6.0 | -6 | 0 |
| 12/10 @ Arizona*2 | 12 | 6.0 | 7 | 0 | 0 | 0 | 0.0 | 0 | 0 |
| 12/20 Chicago3 | 55 | 18.3 | 33t | 2 | 0 | 0 | 0.0 | 0 | 0 |
| 12/27 NY Giants 4 | 19 | 4.8 | 10 | 0 | 0 | 0 | 0.0 | 0 | 0 |
| 1/3/16 @ Green Bay*1 | 8 | 8.0 | 8 | 0 | 0 | 0 | 0.0 | 0 | 0 |
| 2015 GP/GS: 13/9 52 | 720 | 13.8 | 40t | 4 | 3 | 13 | 4.3 | 10 | 0 |
| 2015 PLAYOFFS | | | | | | | | | |
| 1/10/16 Seattle* 4 | 26 | 6.5 | 9 | 0 | 1 | 6 | 6.0 | 6 | 0 |

| | RECEIVING | | | | | RUSHING | | | |
|---------------------------|-----------|---------|------|----|------|---------|------|------|----|
| 2016No. | Yards | Avg. | Long | TD | Att. | Yards | Avg. | Long | TD |
| 9/11 @ Tennessee* 7 | 103 | 14.7 | 33 | 0 | 1 | -1 | -1.0 | -1 | 0 |
| 9/189 | 182 | 20.2 | 46 | 1 | 0 | 0 | 0.0 | 0 | 0 |
| 9/25 @ Carolina* 4 | 40 | 10.0 | 16 | 0 | 0 | 0 | 0.0 | 0 | 0 |
| 10/3 NY Giants*5 | 47 | 9.4 | 21 | 0 | 1 | -1 | -1.0 | -1 | 0 |
| 10/9 Houston | IN | IACTIVE | | | | | | | |
| 10/23 @ Philadelphia*2 | 18 | 9.0 | 14 | 0 | 0 | 0 | 0.0 | 0 | 0 |
| 10/31 @ Chicago* 8 | 76 | 9.5 | 25t | 1 | 0 | 0 | 0.0 | 0 | 0 |
| 11/6 Detroit* 13 | 80 | 6.2 | 12 | 0 | 1 | 12 | 12.0 | 12 | 0 |
| 11/13 @ Washington*13 | 164 | 12.6 | 36 | 0 | 0 | 0 | 0.0 | 0 | 0 |
| 11/20 Arizona6 | 37 | 3.2 | 13 | 0 | 0 | 0 | 0.0 | 0 | 0 |
| 11/24 @ Detroit | IN | IACTIVE | | | | | | | |
| 12/1 Dallas* 8 | 59 | 7.4 | 15 | 0 | 0 | 0 | 0.0 | 0 | 0 |
| 12/11@ Jacksonville*3 | 55 | 18.3 | 45 | 0 | 0 | 0 | 0.0 | 0 | 0 |
| 12/18 Indianapolis2 | 13 | 6.5 | 11 | 0 | 0 | 0 | 0.0 | 0 | 0 |
| 12/24 @ Green Bay* 4 | 29 | 7.3 | 13 | 1 | 0 | 0 | 0.0 | 0 | 0 |
| 1/1/17 Chicago | IN | IACTIVE | | | | | | | |
| 2016 GP/GS: 13/1184 | 903 | 10.8 | 46 | 3 | 3 | 10 | 3.3 | 12 | 0 |
| | RECEIVING | | | | | RUSHING | | | |
| 2017 MINNESOTA No. | Yards | Avg. | Long | TD | Att. | Yards | Avg. | Long | TD |
| 9/117 | 93 | 13.3 | 30 | 2 | 1 | -6 | -6.0 | -6 | 0 |
| 9/17 @ Pittsburgh*2 | 27 | 13.5 | 21 | 0 | 1 | 4 | 4.0 | 4 | 0 |
| 9/24 Tampa Bay*8 | 173 | 21.6 | 59t | 2 | 0 | 0 | 0.0 | 0 | 0 |
| 10/15 | 98 | 19.6 | 33 | 0 | 0 | 0 | 0.0 | 0 | 0 |
| 10/9 @ Chicago*1 | 4 | 4.0 | 4 | 0 | 0 | 0 | 0.0 | 0 | 0 |
| 10/15 Green Bay | INACTIVE | | | | | | | | |
| 10/22 Baltimore | INACTIVE | | | | | | | | |
| 10/29 @ Cleveland* 4 | 27 | 6.8 | 10 | 0 | 1 | -1 | -1.0 | -1 | 0 |
| 11/12 @ Washington* 4 | 78 | 19.5 | 51 | 1 | 0 | 0 | 0.0 | 0 | 0 |
| 11/19 Los Angeles Rams* 4 | 32 | 8.0 | 10 | 0 | 0 | 0 | 0.0 | 0 | 0 |
| 11/23 @ Detroit*5 | 66 | 13.2 | 37 | 0 | 1 | 9 | 9.0 | 9 | 0 |
| 12/3 @ Atlanta*2 | 32 | 16.0 | 19 | 0 | 1 | 5 | 5.0 | 5 | 0 |
| 12/10 @ Carolina*6 | 64 | 10.7 | 22 | 0 | 0 | 0 | 0.0 | 0 | 0 |
| 12/17 Cincinnati*5 | 30 | 6.0 | 20t | 1 | 0 | 0 | 0.0 | 0 | 0 |
| 12/23 @ Green Bay*5 | 60 | 12.0 | 20 | 1 | 1 | 3 | 3.0 | 3 | 0 |
| 12/31 Chicago*6 | 65 | 10.8 | 26 | 1 | 1 | -8 | -8.0 | -8 | 0 |
| 2017 GP/GS: 14/1464 | 849 | 13.3 | 59t | 8 | 8 | 13 | 1.6 | 9 | 0 |
| 2017 Playoffs | | | | | | | | | |
| 1/14/18 New Orleans*6 | 137 | 22.8 | 61t | 1 | 0 | 0 | 0.0 | 0 | 0 |
| 1/21/18 Philadelphia* | 70 | 8.8 | 22 | 0 | 0 | 0 | 0.0 | 0 | 0 |
| Totals GP/GS: 2/2 14 | 207 | 14.8 | 61t | 1 | 0 | 0 | 0.0 | 0 | 0 |



Stefon Diggs joined local youths during the U.S. Bank Places to Play event during the 2016 and 2017 offseasons. Places to Play provides grants for playgrounds, fields and courts for under-funded areas across the state of Minnesota.

| | RECEIVING | | | | | RUSHING | | | |
|----------------------------|-----------|------|------|----|------|---------|------|------|----|
| 2018No. | Yards | Avg. | Long | TD | Att. | Yards | Avg. | Long | TD |
| 9/9 San Francisco*3 | 43 | 14.2 | 22t | 1 | 1 | 8 | 8.0 | 8 | 0 |
| 9/16 @ Green Bay*9 | 128 | 14.3 | 75t | 2 | 1 | 1 | 1.0 | 1 | 0 |
| 9/23 Buffalo* 4 | 17 | 4.3 | 7 | 0 | 0 | 0 | 0.0 | 0 | 0 |
| 9/27 @ Los Angeles Rams*11 | 123 | 11.2 | 34 | 0 | 0 | 0 | 0.0 | 0 | 0 |
| 10/7 @ Philadelphia*10 | 91 | 9.1 | 25 | 0 | 2 | 25 | 12.5 | 20 | 0 |
| 10/14 Arizona*3 | 33 | 11.0 | 16 | 0 | 1 | 9 | 9.0 | 9 | 0 |
| 10/21 @ New York Jets* 8 | 33 | 4.1 | 10 | 0 | 2 | -7 | -3.5 | -1 | 0 |
| 10/28 New Orleans | | | | | | | | | |
| 11/4 Detroit | | | | | | | | | |
| 11/18@ Chicago | | | | | | | | | |
| 11/25 Green Bay | | | | | | | | | |
| 12/2@ New England | | | | | | | | | |
| 12/10 @ Seattle | | | | | | | | | |
| 12/16 Miami | | | | | | | | | |
| 12/23@ Detroit | | | | | | | | | |
| 12/30 Chicago | | | | | | | | | |
| 2018 GP/GS: 7/748 | 468 | 9.8 | 75t | 3 | 7 | 36 | 5.1 | 20 | 0 |



57

DEVANTE DOWNS

POSITION: Linebacker **HEIGHT/WEIGHT:** 6-5/252

DOB: 10-18-95

HOMETOWN: Mountlake Terrace, WA

Playoffs GP/GS

COLLEGE: California

ACQUIRED: Draft 7 (#225) 2018

NFL SEASON: R

VIKINGS SEASON: R

2018 GP/GS Career GP/GS 4/0 4/0

0/0

 Despite missing the last half of the season he earned Cal's Bear Backers Defensive MVP and earned honorable mention All-Pac-12 honors.

OFF THE FIELD Son of John Downs and Rosa Cham-Sanchez...Earned degree in legal studies.

PRO Selected in the 7th round (#219) in the 2018 NFL Draft... The 9th player drafted from California, 3rd LB.

2018 Inactive Weeks 5-7...Active Weeks 2-4, appearing on special teams...Made his NFL debut against San Francisco (9/9), contributing on special teams.

COLLEGE Appeared in 40 career games, starting 20...Finished his career with 212 tackles, 14.5 TFL, 8.0 sacks, and 2 INTs... Despite missing the last half of the season he earned Cal's Bear Backers Defensive MVP and earned honorable mention All-Pac-12 honors as a senior...2nd on the team in tackles with 65... Named Pac-12 Defensive Player of the Week twice in the 1st 3 weeks of the 2017 season, both after victories over UNC and Ole

Miss...Posted a career-high and game-high-tying 14 tackles, 3 TFL and 2.0 sacks against Ole Miss (9/2)...Recorded a game-high 13 tackles and an INT returned for a career-high 39 yards... Tallied 5 tackles, 1.0 sack, 1 TFL, 1 FR, and 1 FF against Weber State...(9/9)...Led the Bears and posted a career-high 84 tackles in 2016...Registered 14 tackles against Stanford (11/19)... Forced 4 TOs during his sophomore campaign...Registered his 1st career pick-6 against Grambling State, also led the team in tackles with 6 (9/5)...Led the team in sacks as a freshman with 3.0...Led all freshman in tackles and TFL...Was 1 of 5 true freshman to play in all 12 games.

PREP 4-star recruit from Mountlake Terrace HS...Selected to play in the U.S. Army All-American Bowl following his senior year but was unable to due to injury...Rushed for 1,271 yards and 24 TDs during his junior campaign, adding 63 tackles, 17 TFL and 7.0 sacks...AP Washington Class 3A All-State honorable mention as a RB...3A Wesco South All-League offensive and defensive teams...Led his team to the postseason for the 2nd and 3rd times in school history in 2011 and 2012...Led Wesco South League with 19 rushing TDs as a freshman.

DOWNS' NFL TOTALS

| | Tackles | | | | | | | | Special | |
|---------------|---------|-------|-------|-------|------|----|-----|-----|---------|-------|
| YearGP/GS | Solo | Asst. | Total | Sacks | INTs | PD | TFL | QBH | FF/FR | Teams |
| 2018 (Min)4/0 | 0 | 0 | 0 | 0.0 | 0 | 0 | 0 | 0 | 0/0 | 0 |
| Totals 4/0 | 0 | 0 | 0 | 0.0 | 0 | 0 | 0.0 | 0 | 0/0 | 0 |

NICK FASTON



POSITION: Guard

HEIGHT/WEIGHT: 6-3/303

DOB: 6-16-92

HOMETOWN: Lenoir, NC

2018 GP/GS

Career GP/GS 23/17 Playoffs GP/GS 0/0

- Started a career-high 12 games in 2017 before being placed on IR.
- Originally entered NFL as a rookie free agent in 2015 with Baltimore before being traded to San Francisco on 9/5/15 and traded from 49ers to Vikings on 10/6/15.

OFF THE FIELD Majored in economics...His grandfather served in the U.S. Army...Joins former Vikings standout C Matt Birk as former Harvard players to suit up for the Vikings... Played for the 49ers when current Vikings offensive line coach Tony Sparano was tutoring the Niners TEs, Vikings TE Blake Bell was a 49ers TE and current Vikings strength coach Mark Uyeyama was also on staff...Shares Harvard alma mater with former Vikings Pro Bowl C Matt Birk.

PRO Has started 17 games over the 2016 and 2017 seasons at center and guard...Started career-high 12 games in 2017 before being sidelined with leg injury...Helped 2017 Vikings offense climb from #32 in rushing offense in 2016 to #7 in 2017.

Revamped offensive line was a key to the Vikings posting 13-3 regular season mark in 2017, the 2nd-most wins in franchise history...Recorded his 1st career start vs. Dallas (12/1/16)... Made his NFL debut, blocking on Matt Asiata's 1-yard TD run, vs. Houston (10/9/16)...Joined Vikings from San Francisco in trade during 2015 bye week...Inactive for each game with Vikings in 2015...Was traded twice during his rookie campaign, sent from Baltimore to San Francisco on 9/5/15 and from San Francisco to Minnesota on 10/6/15...Originally signed as a rookie free agent by Baltimore on 5/8/15.

2018 Placed on reserve/injured to start the regular season.

LAYING IT ON THE 0-LINE

The 2017 Vikings entered the season with a wholly revamped offensive line. Both starting tackles were free agent pickups in the offseason- LT Riley Reiff and RT Mike Remmers- the center- Pat Elflein- was a rookie 3rd-round draft pick and the guards- Nick Easton and Joe Berger were shuffled from their past guard and center spots. The result was a team that climbed from being #28 in offense in 2016 to #11 in 2017 and put an emphasis on running the ball, jumping from #32 in 2016 to #7 in the NFL in rushing offense.

VIKINGS RUSHING COMPARISON 2016 TO 2017

| Season | Rush Att/Yds/Avg/YPG/TDs |
|--------|--------------------------|
| 2016 | 380/1,205/3.2/75.3/9 |
| 2017 | 501/1,957/3.9/122.3/15 |

VIKINGS SACKS ALLOWED/SACK YARDS COMPARISON 2016 TO 2017

| 2016 | |
|------|--------|
| 2017 | 2//1/6 |

2017 NFL 3RD-DOWN CONVERSIONS

| Atlanta | 44.7% |
|------------|-------|
| Pittsburgh | 44.0% |
| Minnocoto | 43 E% |

2017 NFL FEWEST GIVEAWAYS

| Kansas City11 |
|---------------|
| New England12 |
| Minnesota 13 |

COLLEGE: Harvard
ACQUIRED: T (SF) 2015

NFL SEASON: 4 VIKINGS SEASON: 4

2017 Placed on reserve/injured on 12/26...Started at LG at Green Bay (12/23) but left the game due to injury...Helped the Vikings clinch the NFC North title as he started at LG vs. Cincinnati (12/17)...Started at C in place of injured Pat Elflein at Carolina (12/10)...Started at LG at Atlanta (12/3) and protected QB Case Keenum as he tallied his 4th straight game with a passer rating over 100...Started at LG at Detroit (11/23) on Thanksgiving Day...Returned from injury to start at LG vs. Los Angeles (11/19)...Inactive Weeks 6-8 due to a calf injury... Started at LG at Chicago (10/9) and vs. Detroit (10/1)...Started at LG vs. Tampa Bay (9/24) as the offense totaled 494 yards... Started at LG at Pittsburgh (9/17)...Started at LG for the 1st time on Monday Night Football Week 1 vs. New Orleans (9/11) for a unit that only allowed 1 sack and paved the way for RB Dalvin Cook to run for 127 yards on 22 carries (5.8 ave)...

2016 Part of a unit that did not allowed a sack in 5 contests (tied for most in the NFL)...Started at center vs. Chicago (1/1/17), at Green Bay (12/24) and vs. Indianapolis (12/18)... Started at center for an O-line that did not allow a sack, helping Sam Bradford complete 70.6% of his passes (24 of 34) for 292 yards, 1 TD and a 106.5 passer rating, at Jacksonville (12/11)... Replaced Joe Berger in the starting lineup for his 1st career start vs. Dallas (12/1)...Saw extended action at center for an injured Joe Berger, competing on 43 offensive snaps, at Detroit (11/24)...Part of an O-line that did not allow a sack, helping Sam Bradford complete 31 of 37 passes, against the Lions... Played 10 offensive snaps, including Adam Thielen's 3-yard TD reception, at Washington (11/13)...Was on the field for both Vikings TDs - 1-yard pass to Kyle Rudolph and 1-yard rush by Rhett Ellison - vs. Detroit (11/6)...Saw action from scrimmage at Chicago (10/31)...Competed on 13 offensive snaps in his NFL debut, including a 1-yard TD run by Matt Asiata, vs. Houston (10/9)...Inactive at Philadelphia (10/23), vs. NY Giants (10/3), at Carolina (9/25), vs. Green Bay (9/18) and at Tennessee (9/11).

2015 Spent final 12 regular-season games and the Wild Card playoff week with Vikings on the 53-man roster but was inactive for each game...Joined Vikings in trade on 10/6...Was active for 49ers for a pair of games but did not see game action... Active for 1st career game as a member of 49ers at Arizona (9/27) but did not play...Active but did not play vs. Green Bay (10/4)...Traded to San Francisco from Baltimore on 9/5...Joined Ravens as a rookie free agent following the 2015 NFL Draft where he competed in training camp and preseason.

COLLEGE Part of Ivy League championship at Harvard as a senior, posting an undefeated record...Honored as a 3rd-Team AP FCS All-American as a senior...Earned 1st-Team All-Ivy as a junior and senior...Started all 10 games as a senior in 2014.

PREP Was named All-State as a senior in football at Hibriten HS in Lenoir, NC...Team captain as a senior...Helped team to 1st-ever undefeated season as a senior...All-Conference and All-County as a junior and senior in football...Standout in discus, earning conference and county titles.

| Year | GP/GS |
|---------------|-------|
| 2015 (Min/SF) | 0/0 |
| Playoffs | 0/0 |
| 2016 (Min) | 11/5 |
| 2017 (Min) | |

EASTON'S CADEED CAMES/STADTS



CORNELIUS EDISON

POSITION: Center **HEIGHT/WEIGHT:** 6-3/312

DOB: 7-10-93

HOMETOWN: University Place, WA

COLLEGE: Portland State
ACQUIRED: PS 2017
NFL SEASON: 3
VIKINGS SEASON: 2

2018 GP/GS PS Career GP/GS 6/0 (6/0 - CHI) Playoffs GP/GS 0/0

OFF THE FIELD Majored in graphic design...Son of Vincent and Cathleen Edison...Has 2 brothers, George and Chris.

PRO Signed to the Chicago Bears practice squad on 11/30/15... Signed to the Bears active roster on 10/24/16 and appeared in 6 games...Signed by Atlanta as a free agent on 5/17/17 and released on 9/2/17...Signed to the Vikings practice squad on 11/1/17...Released by the Vikings on 10/30/17...Inactive vs. Cleveland (10/29) in London, England...Promoted to the Vikings active roster on 10/28/17.

2018 Joined the Vikings practice squad on 9/2/18 after being released during final cuts.

2017 Inactive at Philadelphia (1/21/18)...Inactive vs. New Orleans (1/14/18)...Active but did not play vs. Chicago (12/31)... Signed to the active roster on 12/31...Signed to the Vikings practice squad on 11/1/17...Released by the Vikings on 10/30/17... Inactive vs. Cleveland (10/29) in London, England...Promoted to the Vikings active roster on 10/28/17...Signed by Atlanta as

a free agent on 5/17/17 and released on 9/2/17...Signed to the Vikings practice squad on 9/4/17.

2016 Signed to the Chicago Bears practice squad on 11/30/15... Signed to the Bears active roster on 10/24/16 and appeared in 6 games with no starts.

COLLEGE Started every game his final 3 seasons at Portland State...Named a team co-captain as a senior...Earned 1st Team All-Big Sky and won the 2014 FCS Rimington Award as the nation's best center...Started at center in the FCS National Bowl All-Star Game...Helped the Vikings set numerous season records as a junior, including rushing yards (3,330) rushing average (277.7) and total offense (6,486).

PREP Attended Curtis HS...Earned 1st Team All-League as an offensive and defensive lineman in both his senior and junior seasons.

| EDISON'S CAREER GAMES/STARTS | |
|------------------------------|-------|
| Year | GP/GS |
| 2016 (Chi) | 6/0 |
| Totals | 6/0 |

50 GREATEST VIKINGS HONORED DURING VIKINGS 50TH SEASON

The 50 Greatest Vikings were recognized as the pinnacle of a season-long celebration of the club's 50th season in 2010. The Vikings legends took part in a weekend of activities leading up to the regular-season home finale vs. Chicago on 12/20/10.

50 GREATEST VIKINGS PLAYER, POSITION SEASONS Grady Alderman, T1961-74 Matt Birk, C.....1998-2008 Matt Blair, LB......1974-85 Bobby Bryant, CB..... Anthony Carter, WR1985-93 Cris Carter, WR1990-2001 Chris Doleman, DE.....1985-93, '99 Carl Eller, DE1964-78 Chuck Foreman, RB......1973-79 John Gilliam, WR 1972-75 Bud Grant, Head Coach......1967-83, '85 Wally Hilgenberg, LB Steve Hutchinson, G.......2006-11 Tim Irwin, T1981-93 Tommy Kramer, OB..... Paul Krause, S Gary Larsen, DT1965-74 Carl Lee, CB......1983-93

| Randall McDaniel, G Keith Millard, DT | |
|--|---|
| Randy Moss, WR | |
| Dave Osborn. RB | |
| Alan Page, DT | |
| Adrian Peterson, RB | |
| John Randle, DT | |
| Ahmad Rashad, WR | |
| Ed Sharockman, CB | |
| Jeff Siemon, LB | |
| Robert Smith, RB | |
| Scott Studwell, LB | |
| Doug Sutherland, DT | |
| | |
| Fran Tarkenton, OR | |
| Fran Tarkenton, QB Henry Thomas DT | 1961-66, '72-78 |
| Henry Thomas, DT | 1961-66, '72-78 1987-94 |
| Henry Thomas, DT Mick Tingelhoff, C | 1961-66, '72-78 1987-94 1962-78 |
| Henry Thomas, DT Mick Tingelhoff, C Stu Voigt, TE | 1961-66, '72-78 1987-94 1962-78 1970-80 |
| Henry Thomas, DT | 1961-66, '72-78 1987-94 1962-78 1970-80 1967-72 |
| Henry Thomas, DT | 1961-66, '72-78 1987-94 1962-78 1970-80 1967-72 |
| Henry Thomas, DT. Mick Tingelhoff, C. Stu Voigt, TE. Gene Washington, WR. Ed White, G. Sammy White, WR. | 1961-66, '72-781987-941962-781970-801967-721969-77 |
| Henry Thomas, DT. Mick Tingelhoff, C. Stu Voigt, TE. Gene Washington, WR | 1961-66, '72-78 1987-94 1962-78 1960-70 1967-72 1969-77 1976-86 2003-13 |
| Henry Thomas, DT. Mick Tingelhoff, C. Stu Voigt, TE. Gene Washington, WR. Ed White, G. Sammy White, WR. Kevin Williams, DT. Antoine Winfield, CB. | 1961-66, '72-78 1987-94 1962-78 1970-80 1967-72 1969-77 1976-86 2003-13 |
| Henry Thomas, DT. Mick Tingelhoff, C. Stu Voigt, TE. Gene Washington, WR. Ed White, G. Sammy White, WR. Kevin Williams, DT. Antoine Winfield, CB. Roy Winston, LB. | 1961-66, '72-78 1962-78 1962-78 1967-72 1969-77 1976-86 2003-13 2004-12 1962-76 |
| Henry Thomas, DT. Mick Tingelhoff, C. Stu Voigt, TE. Gene Washington, WR. Ed White, G. Sammy White, WR. Kevin Williams, DT. Antoine Winfield, CB. | 1961-66, '72-781987-941962-781970-801967-721969-771976-862003-132004-121962-761968-81 |



PAT FIFIFIN



POSITION: Center

HEIGHT/WEIGHT: 6-3/303

DOB: 7-6-94

HOMETOWN: Pickerington, OH

COLLEGE: Ohio State **ACQUIRED:** D3 (#70) 2017

NFL SEASON: 2
VIKINGS SEASON: 2

2018 GP/GS

Career GP/GS

well as being selected to the PFWA All-Rookie Team.

Playoffs GP/GS 2/2

- 5/4 19/18 2/2 • Named the Minnesota Vikings Rookie of the Year in 2017 as
- Had started 53 consecutive games dating back to his collegiate career before missing Week 14 at Carolina in 2017.

OFF THE FIELD Earned bachelor's degree in communication and played his final season as a graduate student...Older brother, Matt, played football at Ohio Dominican...Worked on concrete crew in the summers during high school...Boyhood friend and high school classmate in Pickerington, OH of former Michigan TE and fellow 2017 NFL draftee Jake Butt (Denver), who was roommates with Vikings 2017 4th-round pick LB Ben Gedeon while at Michigan.

HONORS Selected as the Minnesota Vikings Rookie of the Year in 2017...Named to PFWA All-Rookie Team.

PRO Tied Vikings record with 14 starts at center as a rookie, joining Hall of Famer Mick Tingelhoff...Selected with the 70th overall pick in the 2017 NFL Draft, the highest selected C by the Vikings since Ryan Cook was selected 51st overall in 2006...1st Ohio State O-lineman selected by the Vikings since Korey Stringer, who was selected in 1995 with the 24th overall pick...1 of 7 Buckeyes selected in the 2017 NFL Draft...The 1st of 5 Cs drafted in the 2017 NFL Draft.

2018 Started at C Weeks 4-7...Made his 2018 debut in relief of starting C Brett Jones vs. Buffalo (9/23)...Inactive at Green Bay (9/16) and vs. San Francisco (9/9).

2017 Started 16 total games in his rookie season, 14 regular season and 2 in the postseason, as the Vikings earned their 2nd-best record in franchise history at 13-3...Earned the team's Rookie of the Year honors as well as being named to the PFWA's All-Rookie Team...Joined Tingelhoff as the only rookie centers in team history to start a season opener...Started at C at Philadelphia (1/21/18)...Started at C vs. New Orleans (1/14/18) in his first career playoff game as the Vikings clinched a berth to the NFC Championship game for the first time since 2009 with a last second victory...Inactive vs. Chicago (12/31)... Started at C at Green Bay (12/23)... Returned from injury to start at C vs. Cincinnati (12/17) as the Vikings Clinched the NFC North title...Inactive due to a shoulder injury at Carolina (12/10)... Started at C at Atlanta (12/3) and protected QB Case Keenum

as the Vikings won their 5th consecutive road game for the 1st time since 1974...Started at C at Detroit (11/23) on Thanksgiving Day...Started at C vs. Los Angeles (11/19) and at Washington (11/12) and did not allow a sack in either game...Started at C at Twickenham Stadium in London, England vs. Cleveland (10/29) as a part of the NFL's International Series...Started at C in Weeks 5-7...Started at C vs. Detroit (10/1) in his 1st careen NFC North game...Started at C vs. Tampa Bay (9/24), has helped the Vikings average over 400 yards (400.3) of offense per game through the 1st 3 weeks, just the 2nd time since 1970 (422.7, 2004)...Started at C at Pittsburgh (9/17) and snapped for QB Case Keenum in his Vikings debut...Started at C on Monday Night Football Week 1 vs. New Orleans (9/11) for a unit that only allowed 1 sack and paved the way for RB Dalvin Cook to run for 127 yards on 22 carries (5.8 avg).

COLLEGE Decorated 5th-year senior from Ohio State who was named the Rimington Award winner and was 1 of 3 finalists for the Outland Trophy during his final season with the Buckeyes... Earned Big Ten's Rimington/Pace Offensive Lineman of the Year honors in 2016...Named 1st-Team Big Ten each of his final 3 seasons...Helped OSU lead Big Ten in scoring, total offense and rushing yards in 2016...Paved way for RB Ezekiel Elliot to rush for 3.699 yards in just 2 seasons (2014-15)...Started all 15 games - the opening 3 games at LG and the final 12 at RG - during the Buckeyes' National Championship run...Did not miss a game from 2013-16, appearing in 53 games while starting 42, including 41 consecutive...Redshirted as a true freshman in 2012.

PREP Attended Pickerington North HS in Pickerington, OH where he was teammates with Denver Broncos TE Jake Butt... Was rated the #33 C prospect in the nation by ESPN...Named 1st-Team All-State in Division 1 as a senior...2-time team captain in football and earned 12 letters in football, wrestling and track...Named Wrestler of the Year as a senior in Ohio Capital Conference, qualifying for state and national tournament.

| ELFLEIN'S CAREER GAMES/ST | ARTS |
|---------------------------|-------|
| Year | GP/GS |
| Year | 14/14 |
| Playoffs | 2/2 |
| Playoffs2018 (Min) | 4/3 |
| Totals | |
| Playoffs | 2/2 |

ROOKIES IN A RUSH

The Vikigns were represented on the 2017 All-Rookie team by center Pat Elflein, who joined the team as a 3rd-round draft pick. The Vikings have a history of outstanding performances by rookies and Elflein was the 14th player drafted under Vikings GM Rick Spielman to earn All-Rookie honors from the PFWA.

| VIKINGS PFW/PFWA | ALL-ROOKIE HONOREES |
|------------------|--------------------------|
| SEASON | PLAYER |
| 2017 | C Pat Elflein |
| 2015 | WR Stefon Diggs |
| 2015 | DE Danielle Hunter |
| 2015 | LB Eric Kendricks |
| 2014 | QB Teddy Bridgewater |
| 2013 | KR Cordarrelle Patterson |
| 2012 | T Matt Kalil |
| 2012 | S Harrison Smith |
| | K Blair Walsh |
| 2011 | TE Kyle Rudolph |
| 2009 | WR/KR Percy Harvin |
| 2009 | T Phil Loadholt |
| 2007 | RB Adrian Peterson |
| 2007 | DE Brian Robison |

| 2005 | P Chris Kluwe |
|------|-----------------------|
| 2003 | DT Kevin Williams |
| 2003 | RB Onterrio Smith |
| 2003 | P Eddie Johnson |
| 2000 | DT Chris Hovan |
| 1998 | WR Randy Moss |
| 1995 | S Orlando Thomas |
| | T Todd Steussie |
| 1994 | CB Dewayne Washington |
| 1994 | TE Andrew Jordan |
| | G Randall McDaniel |
| 1984 | RB Alfred Anderson |
| 1976 | WR Sammy White |
| 1974 | LB Matt Blair |
| 1973 | RB Chuck Foreman |
| 1972 | I B leff Siemon |



REN GEDENN

POSITION: Linebacker HEIGHT/WEIGHT: 6-2/244

DOB: 10-16-94

HOMETOWN: Hudson, OH

Playoffs GP/GS 2018 GP/GS Career GP/GS 7/2 23/11 2/0

42

OFF THE FIELD Graduated a semester early with a degree in economics from Michigan...Both of his brothers played football collegiately. Alex, was a captain of the Harvard football team, and Ben's other brother, Sam, played sprint football and rugby at the U.S. Naval Academy...Earned Michigan's U-M Athletic Academic Achievement award and was a 2x Academic All-Big Ten selection (2015,2016).

HONORS Selected the Vikings Special Teams Player of the

PRO Selected in the 4th round (120th overall) of the 2017 draft...Started 9 games and appeared in all 16 as a rookie, on his way to being selected the Vikings Special Teams Player of the Year.

2018 Made his second start of the season at New York (10/21), totaling 3 tackles (2 solo), and 1 ST tackle...Logged 2 tackles (1 solo), 1 PD and 1 ST tackle vs. Arizona (10/14)...Tallied a ST tackle at Philadelphia (10/7)...Appeared on defense and special teams at Los Angeles (9/27)...Registered 1 tackle (1 solo) and 1 special teams tackle vs. Buffalo (9/23)...Recorded a pass defense while playing on defense and special teams at Green Bay (9/16)...Totaled 5 tackles (5 solo) and a ST tackle against San Francisco (9/9).

2017 Started 16 total games in his rookie season, 14 regular and a team-leading 18 special teams tackles...Played on defense and special teams at Philadelphia (1/21/18)...Made a solo tackle in the Vikings Divisional Round playoff victory vs. New Orleans (1/14)...Made a career-high 5 tackles (4 solo) and 2 ST tackles vs. Chicago (12/31)...Recorded 2 tackles (1 solo) vs. Cincinnati (12/17) to help the team secure the NFC North title...Tallied 3 special teams tackles at Detroit (11/23) on Thanksgiving Day...

COLLEGE: Michigan

ACQUIRED: D4b (#120) 2017

NEL SEASON: 2 **VIKINGS SEASON: 2**

Recorded 2 solo tackles vs. Cleveland (10/29) at Twickenham Stadium as a part of the NFL's International Series...Started at LB and had 2 total tackles (1 solo) in his NFL debut Week 1 vs. New Orleans (9/11).

COLLEGE 4-year letterman that appeared in 51 games, starting 14 games, racking up 176 tackles, 21 TFL, 6.5 sacks and 2 PD...Started all 13 games as a senior, earning the team's Roger Zatkoff Award as the squad's top LB...Named All-Big Ten 2nd-Team by the media and 3rd-Team by the conference coaches... Registered 5 double-digit tackle games as he helped the Wolverines to a 10-3 record, including an 8-0 undefeated record at home...Posted 10 tackles, 2 TFL and 1 sack in a road matchup against rival Ohio State...Tallied 2 stops against Florida State and fellow Viking rookie Dalvin Cook in the Orange Bowl... Saw extended action for the first time in his career as a junior, appearing in 11 games and making 1 start...totaled 34 tackes and 3 TFL while contributing on special teams and as a reserve LB...Had the best performance of his season against rival Ohio State, making 7 tackles...Made 4 solo stops vs. Florida in the Citrus Bowl...Appeared in 11 games his sophomore season... recorded 17 tackles, 1.5 TFL and 1 sack...Showed out against Appalachian State, recording 4 tackles, 1 QBH and returning a blocked punt 32 yards for a TD...Appeared in 6 games as a true freshman, where he tallied 6 tackles and the 1st sack of his career vs. rival Ohio State.

PREP Attended Hudson HS...named AP Division I All-Ohio 1st-Team his senior season...Earned 3rd-Team All-State honors as a sophomore after racking up 105 tackles, 5 sacks, 500 rushing yards, 300 receiving yards and 300 passing yards...totaled 1,300 total yards of offense and 14 TDs as a senior. Chose Michigan over other offers including Stanford, Tennessee and Ohio State.

GEDEON'S NEL TOTALS

| | Tacki | es | | | | | | Special | | |
|----------------|-------|-------|-------|-------|------|----|-----|---------|-------|-------|
| YearGP/GS | Solo | Asst. | Total | Sacks | INTs | PD | TFL | QBH | FF/FR | Teams |
| 2017 (Min)16/9 | 20 | 13 | 33 | 0.0 | 0 | 1 | 0 | 0 | 0/0 | 18 |
| Playoffs2/0 | 1 | 0 | 1 | 0.0 | 0 | 0 | 0 | 0 | 0/0 | 1 |
| 2018 (Min)7/2 | 9 | 2 | 11 | 0.0 | 0 | 2 | 0 | 0 | 0/0 | 5 |
| Totals23/11 | 29 | 15 | 44 | 0.0 | 0 | 3 | 0.0 | 0 | 0/0 | 22 |
| Playoffs2/0 | 1 | 0 | 1 | 0.0 | 0 | 0 | 0 | 0 | 0/0 | 1 |

GEDEON'S SINGLE-GAME CAREER HIGHS

Solo Tackles 4...... vs. Chicago, 12/31/17 Passes Defensed1......3x, last vs. Arizona, 10/14/18

| GEDEON'S CAREER GAME- | BY-G | AME | (* - S1 | TARTS) | | | | | | | | | | | | | | | |
|-----------------------|------|-----|---------|--------|----|----|----|-----|----|-------------------|---|----|-----|-----|----|----|----|-----|----|
| 2017U | Α | T | TFL | SK | QH | FF | FR | INT | PD | 2018U | Α | T | TFL | SK | QH | FF | FR | INT | PD |
| vs. NO - 9/11*1 | 1 | 2 | 0 | 0.0 | 0 | 0 | 0 | 0 | 0 | vs. SF - 9/9*5 | 0 | 5 | 0 | 0.0 | 0 | 0 | 0 | 0 | 0 |
| at PIT - 9/17*2 | | | | 0.0 | 0 | 0 | 0 | 0 | 1 | at GB - 9/160 | 0 | 0 | 0 | 0.0 | 0 | 0 | 0 | 0 | 1 |
| vs. TB - 9/24*1 | | | | 0.0 | 0 | 0 | 0 | 0 | 0 | vs. BUF - 9/231 | 0 | 1 | 0 | 0.0 | 0 | 0 | 0 | 0 | 0 |
| vs. DET - 10/11 | | | | 0.0 | 0 | 0 | 0 | 0 | 0 | at LAR - 9/270 | 0 | 0 | 0 | 0.0 | 0 | 0 | 0 | 0 | 0 |
| at CHI - 10/9*2 | | | | 0.0 | 0 | 0 | 0 | 0 | 0 | at PHI - 10/70 | 0 | 0 | 0 | 0.0 | 0 | 0 | 0 | 0 | 0 |
| vs. GB - 10/150 | | | | 0.0 | 0 | 0 | 0 | 0 | 0 | vs. AZ - 10/141 | | | | 0.0 | 0 | 0 | 0 | 0 | 1 |
| vs. BAL - 10/22*2 | | | | 0.0 | 0 | 0 | 0 | 0 | 0 | at NYJ - 10/21* 2 | | | | | 0 | 1 | 0 | 0 | 0 |
| at CLE - 10/292 | | | | 0.0 | 0 | 0 | 0 | 0 | 0 | vs. NO - 10/28 | • | - | Ü | 0.0 | Ü | • | Ü | Ü | Ŭ |
| at WAS - 11/12*1 | | | | 0.0 | 0 | 0 | 0 | 0 | 0 | vs. DET - 11/4 | | | | | | | | | |
| vs. LAR - 11/19 0 | | | | 0.0 | 0 | 0 | 0 | 0 | 0 | = | | | | | | | | | |
| at DET - 11/23 0 | | | | 0.0 | 0 | 0 | 0 | 0 | 0 | at CHI - 11/18 | | | | | | | | | |
| at ATL - 12/3*1 | | | | 0.0 | 0 | 0 | 0 | 0 | 0 | vs. GB - 11/25 | | | | | | | | | |
| at CAR - 12/10 0 | 3 | 3 | 0 | 0.0 | 0 | 0 | 0 | 0 | 0 | at NE - 12/2 | | | | | | | | | |
| vs. CIN - 12/17*1 | | | | 0.0 | 0 | 0 | 0 | 0 | 0 | at SEA - 12/10 | | | | | | | | | |
| at GB - 12/232 | | | | 0.0 | 0 | 0 | 0 | 0 | 0 | vs. MIA - 12/16 | | | | | | | | | |
| vs. CHI - 12/31* 4 | 1 | 5 | 0 | 0.0 | 0 | 0 | 0 | 0 | 0 | at DET - 12/23 | | | | | | | | | |
| 2017GP/GS: 16/920 | 13 | 33 | 0 | 0.0 | 0 | 0 | 0 | 0 | 1 | vs. CHI - 12/30 | | | | | | | | | |
| 2017 PLAYOFFS | | | | | | | | | | 2018 GP/GS: 7/29 | 2 | 11 | 0 | 0.0 | 0 | 1 | 0 | 0 | 2 |
| vs. NO 1/14/181 | 0 | 1 | 0 | 0.0 | 0 | 0 | 0 | 0 | 0 | | | | | | | | | | |
| at PHI - 1/21/180 | 0 | 0 | 0 | 0.0 | 0 | 0 | 0 | 0 | 0 | | | | | | | | | | |



COLBY GOSSETT

POSITION: Guard HEIGHT/WEIGHT: 6-5/311

DOB: 6-23-95 HOMETOWN: Cumming, GA

2018 GP/GS PS

0/0

Playoffs GP/GS 0/0

Career GP/GS • The 1st Appalachian State player drafted by the Vikings and

only the 4th offensive lineman from the school ever drafted. OFF THE FIELD Earned bachelor's degree in business man-

agement in December 2018...Married in July 2018 to Hannah... Comes from a family with 4 sisters...Avid outdoorsman that enjoys hunting and fishing, especially waterfowl hunting.

PRO Was the 2nd of 2 offensive linemen selected in Vikings 2018 draft class, joining 2nd-round T Brian O'Neill from Pitt...Is the 1st Appalachian State player drafted by the Vikings in team history...Selected with the Vikings 1st pick of the 6th round, #213 overall, a compensatory pick...Was the 3rd player in App State history to earn a Senior Bowl invite, joining WRs Brian Quick (2012) and Dexter Jackson (2008).

2018 Joined the Vikings practice squad on 9/2/18 after being released during final cuts.

COLLEGE Ended his collegiate career with 46 consecutive starts and earned 1st-Team All-Sun Belt Conference honors as

COLLEGE: Appalachian State ACQUIRED: Draft 6 (#213) 2018

NFL SEASON: R VIKINGS SEASON: R

a junior and senior...Played in 47 career games with 46 starts... Team won the Sun Belt in 2016 and 2017...Helped squad win bowl games each of his final 3 seasons...Won consecutive Camellia Bowls over Toledo in 2016 and Ohio in 2015...The 2015 Moutaineer squad went 11-2...Appalachian moved to the FBS and the Sun Belt Conference in 2014 after being a perennial power in the FCS ranks previously...Started all 13 games at RG as a senior in 2017, helping team go 9-4 and win the Sun Belt... He did not allow a sack on the season and was only flagged for 3 penalties...Helped team to Sun Belt title in 2016 with a 10-3 mark...Started all 13 games at RG in 2016, allowing 1 sack on the season...Started all 13 games in 2015 as team went 11-2 and finished runner-up in the Sun Belt...Squad went on to win Camellia Bowl against Ohio University...Stepped into starting lineup as a redshirt freshman in the final 7 games of the 2014 season...Team went 6-1 in his 7 starts and rebounded from a slow start to finish with 7-5 record, winning final 6 games... Made 1st career start against Liberty...Redshirted in 2013.

PREP Was a 2-way OT/DE at North Forsyth High...Named 1st-Team All-Region as a senior OT...Rated a 2-star recruit by Rivals...Played in 2012 Chamber Bowl all-star game.



FVFRSON GRIFFFN

POSITION: Defensive End **HEIGHT/WEIGHT:** 6-3/273

DOB: 12-22-87

HOMETOWN: Avondale, AZ

COLLEGE: Southern California **ACOUIRED:** D4 (#100) 2010

NFL SEASON: 9
VIKINGS SEASON: 9

2018 GP/GS 2/2 Career GP/GS 123/65 Playoffs GP/GS 4/3

- Named to 3 straight Pro Bowls in 2015-17 and earned 2nd team All-Pro honors in 2017.
- Ranks tied for 8th in the NFL since 2014 with 44.5 sacks.
- His 62.0 career sacks ranks 7th all-time in Vikings history. His 13.0 sacks in 2017 is a new single-season career high.
- Attended same high school, Agua Fria in Avondale, AZ, as Vikings Hall of Famer Randall McDaniel.

OFF THE FIELD Active in the Leaders of Tomorrow program that makes meals available for school-age kids in Minnesota...Married, has 3 sons, Greyson, Ellis and Sebastian...Takes part in the annual Vikings blood drive and community events with teammates...One of the most active Vikings in the team's off-the-field charitable endeavors...Majored in sociology at USC...Enjoys fishing and being on the water in his free time, with boating, wave runners and water skiing among his favorite activities...Looked up to Vikings legend Randall McDaniel as a young athlete.

HONORS Was named a 2nd-team All-Pro edge rusher in 2017...Earned Pro Bowl honors in 2015, 2016 and 2017...Earned Sporting News First-Team All-Pro honors in 2017...Voted #92 and #19 on the NFL's Top 100 list after the 2016 and 2017 seasons, respectively...Named NFC Defensive Player of the Week for game at Carolina (9/25/16)...Named NFC Defensive Player of the Week for game at Green Bay (1/3/16)...Named NFC Defensive Player of the Month in October 2014...Tabbed 2014 Vikings Defensive MVP.

PRO Received 2nd-team All-Pro honors as an edge rusher in 2017...Named to 3 consecutive Pro Bowls following the 2015-17 seasons...Registered 8 sacks in 2016, 2nd on the team...Led Vikings with 10.5 sacks in 2015...Earned NFC Defensive Player of the Week in 2015 regular-season finale when team clinched NFC North title on Packers home field, taking the title away after a 4-year streak of Green Bay holding it...Has 10.0 career sacks against rival Aaron Rodgers of the Packers, including playoffs and 3.0 in 2016...Has scored 3 career TDs: fumble return vs. Chicago (1/1/17), INT return at St. Louis (12/16/12) and blocked punt return vs. Carolina (11/30/14)...Named the Vikings 2014 Defensive MVP...Re-signed with Vikings prior to the opening of free agency in 2014 offseason...Named NFC Defensive Player of the Month in October 2014 after recording 6.0 sacks and a FF in 4 contests... Recorded 5.5 sacks in 2013, including 2.5 in the last 2 games of season...Had 1st FF of his career vs. Pittsburgh in the NFL International Series in London (9/29/13)...Made impact on Vikings defense in 2012, ranking 3rd on team with 8.0 sacks... Scored 1st career TD on 1st career INT at St. Louis (12/16/12),

career-best 3.0 sacks vs. Green Bay (12/30/12) in regular season finale, a must-win game that gave the Vikings a playoff berth... Ranked 4th on team in 2011 with 4.0 sacks despite not starting a game...Notched 18 special teams tackles in 2011 (2nd on team)... Carved out role on special teams to get playing time as a rookie, seeing action in final 11 games of season...Burst onto scene with 5 tackles in his 1st career game at Green Bay (11/21/10)...Selected with the 2nd pick in the 4th round of the 2010 NFL Draft (100th overall)...Declared for draft as a junior.

2018 Inactive Weeks 3-7...Made 3 tackles (3 solo), 0.5 sacks, 1

taking back a Sam Bradford pass 29 yards for a TD...Posted

2018 Inactive Weeks 3-7...Made 3 tackles (3 solo), 0.5 sacks, 1 TFL and 6 QBHs at Green Bay (9/16)...Tallied 0.5 sacks, 7 QBHs and 4 tackles (1 solo) against San Francisco (9/9).

2017 Finished the season with 47 tackles and career-highs in sacks (13.0) and FF (3) for the leagues top ranked defense... Made 2 solo tackles and 2 QBH at Philadelphia (1/21/18) in the NFC Championship...Filled the stat sheet in the Vikings Divisional Round playoff win with 1 sack, 2 solo tackles, 1 TFL, 3 OBH, a FF and a PD vs. New Orleans (1/14/18)...Tallied 4 OBH. 1 PD and 1 solo tackle vs. Chicago (12/31) as the Vikings secured the No. 1 defense in the NFL...Made 1 solo tackle and 3 QBH at Green Bay (12/23) as the Vikings shutout the Packers in Lambeau for the 1st time ever...Compiled 3 tackles (2 solo) and 5 QBH vs. Cincinnati (12/17) to help the Vikings clinch the NFC North..Led the team with 4 QBH and tallied his career-high 13th sack of the season at Carolina (12/10), adding 5 tackles (2 solo) and a TFL...Tallied his 3rd multi-sack game of the season on Thanksgiving Day at Detroit (11/23) after the birth of his 3rd son, Sebastian, that morning. He finished the day with 2.0 sacks, 4 solo tackles, 2 TFL, 7 QBH and 1 FF, tying his career-high with 12.0 sacks on the year and setting a new career-high with 3 FF... Returned from injury and tallied 2 tackles (1 solo) and his teamleading 13th TFL of the season vs. Los Angeles Rams (11/19)... Inactive at Washington (11/12) due to a foot injury...Posted his 10th sack of the season vs. Cleveland (10/29) at Twickenham Stadium in London, England as a part of the NFL's International Series, extending his streak of games with a sack to 8 games, tying Jim Marshall and Jared Allen for the longest streak by a Viking and joining Robert Mathis (2005) and Dwight Freeney (2009) as the only players since 1982 to record a sack in the 1st 8 weeks...He also added 8 QBH a TFL and 2 tackles (1 solo)... Cracked the Vikings all-time sack leaders Top-10 with 2.0 sacks vs. Baltimore (10/22)...Also tallied 6 tackles (5 solo) 4 QBH, 2 TFL and his 2nd FF vs. Baltimore...Totaled 4 tackles (3 solo), 1.0 sacks, 1 TFL and 4 QBH vs. Green Bay (10/15)...Had 2 solo tackles, his 6th sack of the year, 2 TFL, 2 QBH and his 1st FF of the year at Chicago (10/9)...Led the team and tied a career-high with 11 QBH vs. Detroit (10/1), added his 5th sack of the season along with 5 tackles (4 solo) and a TFL...Recorded his 4th sack of the season vs. Tampa Bay (9/24) and added 4 QBH...Turned in his 9th career game with 2.0+ sacks at Pittsburgh (9/17), finishing the day with 4 solo tackles, 2.0 sacks...Corralled his 1st sack of the season, 3 QBH and 6 tackles (5 solo) vs. New Orleans (9/11).

GRIFFEN GRINDING

Everson Griffen is 4th in the NFL from 2014-17 with 43.5 sacks, trailing only Von Miller, Ryan Kerrigan and Chandler Jones and most among DE. Griffen totaled 12.0 sacks in 2014, 10.5 in 2015, 8.0 in 2016 and 13.0 in 2017.

2014-17 NFL SACKS

| PLAYER | SACKS |
|---------------------------------|-------|
| Von Miller, Denver, LB | 48.5 |
| Ryan Kerrigan, Washington, LB | 47.0 |
| Chandler Jones, LB | 46.5 |
| Everson Griffen, Minnesota, DE | 43.5 |
| Justin Houston, Kansas City, LB | 43.0 |

DOMINATING ENDS

Since Danielle Hunter was drafted in 2015 (Rd. 3, #88), he and teammate Everson Griffen have teamed as one of the most dominant pass rushing duos in the NFL. 2015-17 NFL SACK DUOS

2016 Named to 2nd consecutive Pro Bowl...Combined with Danielle Hunter (12.5) and Brian Robison (7.5) - the NFL's only DE trio with 7+ sacks each - for the NFL's 2nd-most sacks by DEs (28.0)...Helped lead the NFL's 3rd-ranked defense (314.9 ypg), totaling 61 tackles (41 solo), 10 TFL, 8.0 sacks, 68 QBHs, 2 FF, 3 FR (1 returned for a TD) and 1 PD...Posted 3 tackles, 2 QBHs and his 3rd-career TD on a 20-yard fumble return vs. Chicago (1/1/17)...Recorded 2 tackles and 3 QBHs at Green Bay (12/24)...Notched 3 tackles, 2.0 sacks, 2 TFL, 3 QBHs and 1 PD at Jacksonville (12/11)...Registered a career-high 10 tackles (8 solo), 5 QBHs, 1 FF and 1 FR vs. Dallas (12/1)...Forced a WR Lucky Whitehead fumble and recovered a QB Dak Prescott fumble, which was forced on a DE Brian Robison strip-sack, against the Cowboys...Notched 2 tackles and 3 QBHs in his 100th career game vs. Arizona (11/20)...Tallied 6 tackles, 5 QBHs and 1 FR, which led to a Minnesota TD 4 plays later, at Washington (11/13)...Posted a 7 stops, 2 TFL, 1 sack and 4 QBHs vs. Detroit (11/6)...Recorded 5 tackles, including 1 sack, at Chicago (10/31)... Registered 3 tackles and 2 QBHs at Philadelphia (10/23)... Notched 4 stops and a career-high 11 QBHs vs. Houston (10/9)... Recorded 1 solo stop vs. NY Giants (10/3)...Registered 4 tackles 3 TFL, 3.0 sacks and 9 QBHs at Carolina (9/25) and was named NFC Defensive Player of the Week... Totaled 3 tackles, including 2 TFL and 1 sack, 5 QBHs and 1 FF vs. Green Bay (9/18)...Tallied 3 tackles and 5 QBHs at Tennessee (9/11).

2015 Keyed Vikings run to NFC North title and playoff berth by leading team in sacks with 10.5...Earned Pro Bowl honors for the 1st time in his career and was tabbed NFC Defensive Player of the Week at Green Bay (1/3/16)...Helped Vikings defense rank #13 in total defense...Earned NFC honors for Green Bay game when he had 6 tackles, 2.0 sacks and forced a fumble on a sack that was returned 55 yards for a TD by Captain Munnerlyn to help win at Lambeau Field for the 1st time since 2009 and wrestle the NFC North title away from the Packers after 4 years...Started playoff game vs. Seattle (1/10/16) and notched a sack on Russell Wilson...Had 3-game streak with a sack in middle of season, at Oakland, vs. Green Bay and at Atlanta... Had season-high 6 tackles at Green Bay (1/3/16) and in Wild Card playoff game vs. Seattle (1/10/16).

2014 Had a breakout season in his 1st year as a full-time starter, helping the Vikings defense have the most improved defense in the NFL in 2014... 2014 Vikings Defensive MVP... Recorded a career-best 12.0 sacks on the season in 16 contests...Started 16 games after entering the season after posting 1 start in his opening 4 seasons...Named NFC Defensive Player of the Month in October after recording 6.0 sacks and a FF in 4 games...Returned a Jasper Brinkley blocked punt 43 yards vs. Carolina (11/30) for the longest blocked punt return TD in franchise history and the 2nd Vikings blocked punt return TD on the day, a franchise record and tying an NFL record for 2 blocked punt return TDs by the same team in 1 game...Recorded a sack in 5 consecutive games, a career-long streak...Had career day at Buffalo (10/19) when he recorded a career-high 9 tackles and tied a career-high with 3.0 sacks...Notched multiple sacks in 3 games, including the season-opening win at St. Louis.

2013 Finished with 5.5 sacks, including 2.5 in the final 2 games of the season...Recorded the game-winning strip-sack against Pittsburgh in the NFL International Series in London (9/29), the 1st FF of his career...Tipped a Jay Cutler pass at Chicago (9/15) that led to a Kevin Williams interception in the end zone for a touchback...Recorded sacks in back-to-back games twice during the season...Had a career-best 6 tackles and tied a career high with 3.0 TFL at Cincinnati (12/22).

2012 Came on strong late in season, posting 5.0 sacks, 1 INT, 1 TD and 16 QB hurries in the final 7 games...Had a sack in his playoff debut at Green Bay (1/5/13) in NFC Wild Card game...Posted career-best 3.0 sacks vs. Green Bay (12/30) in regular-season finale win over Packers that gave the Vikings a playoff berth...Started 1st career game at Houston (12/23)... Scored 1st career TD on 1st career INT at St. Louis (12/16/12), taking back a Sam Bradford pass 29 yards for a TD...His 29-yard INT return TD ranks as the 4th-longest in Vikings history by a defensive lineman...Posted a 22-yard sack against Andrew Luck at Indianapolis (9/16), the 3rd-longest sack in team history.

2011 Played in all 16 games, notching 4.0 sacks (4th on team)...Ranked 2nd on team with 18 special teams tackles... Posted 1st career sack vs. Tampa Bay (9/18) when he caught Josh Freeman...Notched career-best 3 special teams tackles at Kansas City (10/2) and vs. Green Bay (10/23)...Versatile special teamer that played as a gunner on punt coverage at times as well as serving as a regular on return units...Contributed to the Vikings 50.0 sacks on the season, tied for 1st in the NFL... Helped Vikings special teams unit set a then-team record with 26.9 kickoff return average for the season and tied for 1st in the NFL with 4 kickoff returns of 50+ yards.

2010 Played in final 11 games after being inactive for the opening 5 contests...Notched career-high 5 tackles vs. Green Bay (11/21)...Had 5 Ob hurries in a 5-game span with a season-high 2 vs. Buffalo (12/5)...Posted 8 special teams tackles, notching season-high 2 at Chicago (11/14) and at Detroit (1/2/11).

COLLEGE Helped USC win or tie for Pac-10 titles in 2007 and 2008...Trojans won Rose Bowl as a freshman and sophomore, topping Illinois as a freshman and Penn State as a sophomore... USC won Emerald Bowl over Boston College as a junior...Earned 2nd-Team All-Pac 10 honors as a junior...Burst onto the scene as a true freshman, starting 2 games...Started 2007 opener vs. Idaho as a true freshman, becoming the 1st USC true freshman to start an opener since Tim Ryan in 1986...Notched career-high 3.5 sacks vs. Oregon State as a true freshman.

PREP Attended Agua Fria High in Avondale, AZ...Named Super Prep and Scout.com Player of the Year in Arizona... Consensus All-American...Gatorade Circle of Champions Player of the Year for Arizona...Had 16.0 sacks on defense and ran for 1,251 yards and 20 TDs on offense as a senior...Earned 1st-Team All-Region honors in basketball...Competed as a shot putter... Played AAU hoops.

GRIFFEN'S NFL TOTALS

| | Tackles | | | | | | | | | Special |
|-----------------|---------|-------|-------|-------|---------|----|-----|-----|-------|---------|
| YearGP/GS | Solo | Asst. | Total | Sacks | INTs | PD | TFL | QBH | FF/FR | Teams |
| 2010 (Min)11/0 | 5 | 2 | 7 | 0.0 | 0 | 0 | 0 | 5 | 0/0 | 8 |
| 2011 (Min) 16/0 | 12 | 3 | 15 | 4.0 | 0 | 2 | 4 | 8 | 0/1 | 18 |
| 2012 (Min)16/1 | 21 | 15 | 36 | 8.0 | 1 (29t) | 3 | 10 | 27 | 0/2 | 7 |
| Playoffs1/0 | 3 | 1 | 4 | 1.0 | 0 | 0 | 1 | 1 | 0/0 | 0 |
| 2013 (Min)16/0 | 19 | 11 | 30 | 5.5 | 0 | 1 | 9 | 27 | 1/0 | 2 |
| 2014 (Min)16/16 | 46 | 29 | 75 | 12.0 | 0 | 2 | 21 | 70 | 1/0 | 0 |
| 2015 (Min)15/15 | 27 | 22 | 49 | 10.5 | 0 | 4 | 17 | 76 | 1/0 | 0 |
| Playoffs1/1 | 4 | 2 | 6 | 1.0 | 0 | 0 | 2 | 9 | 0/0 | 0 |
| 2016 (Min)16/16 | 41 | 20 | 61 | 8.0 | 0 | 1 | 10 | 68 | 2/3 | 0 |
| 2017 (Min)15/15 | 36 | 11 | 47 | 13.0 | 0 | 1 | 16 | 71 | 3/0 | 0 |
| Playoffs2/2 | 4 | 0 | 4 | 1.0 | 0 | 1 | 1 | 5 | 1/0 | 0 |
| 2018 (Min)2/2 | 4 | 3 | 7 | 1.0 | 0 | 1 | 2 | 13 | 0/0 | 0 |
| Total123/65 | 207 | 116 | 323 | 62.0 | 1 (29t) | 15 | 89 | 367 | 8/6 | 35 |
| Playoffs4/3 | 11 | 3 | 14 | 3.0 | 0 | 1 | 4 | 16 | 1/0 | 0 |

| at NO - 9/9 | GRIFFEN'S CAREER | | 1E-BY | | - | orts) QH | cc | FR | INT | DN | 2012 | | | TEI | cv | nu. | | rn. | INIT | nn |
|--|-------------------|----|-------|-----|-----|-------------|----|----|------|----|----------------------------|----|----|-----|------|-----|----|-----|------|---------|
| S MIA - 9/19INACTIVE VS DET - 9/26INACTIVE VS DET - 9/26 | | | | IFL | JIL | ŲII | rr | rn | 1141 | FU | 2013U | A | T | TFL | SK | QH | FF | FR | INT | PD O |
| VS DET-9/26 | | | | | | | | | | | | - | | | | | | - | - | - |
| Section Sect | • | | | | | | | | | | | | | | | | | | | 1 |
| Variable | | | | | | | | | | | | | | | | | | | | 0 |
| at CB - 10/24 0 0 0 0 0 0 0 0 0 0 0 0 0 0 0 0 0 0 | | | | | | | | | | | | | | | | | | | | 0 |
| at Net -10/31 | - | | | 0 | 0.0 | | 0 | | | 0 | | | | | | | - | - | - | 0 |
| VS ARI-11/7 | | - | - | - | | - | | | - | - | | | | | | | | | | 0 |
| Section Sect | | | | | | | | | | | | | | | | | | | | 0 |
| S GB - 11/21 | | | | | | | | | | | | | | | | | | | | 0 |
| at WAS - 11/28 1 0 1 0 0. 0 0 0 0 0 0 0 0 0 0 0 0 0 | | | | | | | | | | | | | | | | | | | | 0 |
| VS BUF - 12/5 0 0 0 0 0 0 0 0 0 0 0 0 0 0 0 0 0 | - | | | - | | | | | | | | | | | | | | _ | | 0 |
| VS NYG - 12/13 | • | | | | | | | | | | | | | | | | | - | - | 0 |
| VS CHI-12/20 | | | | | | | | | | | | | | | | | | | | 0 |
| at PHI - 12/26 | = | - | | | | - | | - | - | - | | | | | | | | | | 0 |
| State Stat | | - | - | - | | | | - | | - | | | | | | | | - | | 0 |
| 2011 2012 2013 2014 | • | - | - | - | | | | - | - | - | | | | | | | - | - | - | 0 |
| 1 | | | | | | | | | | | | | - | | | | | - | - | 0 |
| 2011 | 2010 6P/65: 11/05 | 2 | 1 | U | 0.0 | • | U | U | U | U | | | | | | | | • | • | 1 |
| at SD - 9/11 | 2011 11 | Α. | | TEI | cv | nμ | cc | ED | INT | DD | | | | | | • | | | | PD |
| VS TB - 9/18 | | | | | | | | | | | • | - | | - | | | - | - | - | 0 |
| VS DET - 9/25 | | | | | | | | | | | | | | | | | | - | - | 0 |
| THE CREATE STATE S | | - | | | | | | | | | | | | | | | | _ | • | 0 |
| NS ARI - 10/90 | | | | | | | | | | | | | | | | | | | - | 0 |
| at CHI - 10/16 | | | | | | | | | | | | | | - | | _ | | - | - | 0 |
| vs GB - 10/23 | | | | | | | | | | | - | | | | | | - | - | - | 0 |
| at CAR - 10/300 | | | | | | | | | | | | | | | | | | | | 0 |
| at CB = 11/14 | · · | | | | | | | | | | | | | | | - | | | - | 0 |
| VS OAK - 11/20 | | | | | | | | | | | | | | | | - | | - | - | 1 |
| at ATL - 11/27 | | | | | | | | | | | · | | | | | | | | | 0 |
| VS DEN - 12/4 | | | | | | | | | | | - | | | | | | | | | 0 |
| at DET - 12/11 | • | | | | | | | | | | | | | | | - | | | | 1 |
| VS NO - 12/18 | | | | | | | | | | | • | | | | | | | - | - | 0 |
| at WAS - 12/240 0 0 0 0 0 0 0 0 0 0 0 0 0 0 0 0 | | | | | | | | | | | · | | | | | | | | | 0 |
| VS CHI - 1/1 | | 0 | | | | | | 0 | | | | - | | | | | | - | | 0 |
| 2011 | | 0 | 0 | 0 | | | | | | 0 | | | | - | | | - | - | - | 2 |
| 2012 | | 3 | | | | 8 | | | 0 | | 20111101 / 031 10/ 1011110 | | | | | | | • | | - |
| vs JAC - 9/9 | | | | | | | | | | | 2045 | | | | eu | | | | | |
| at IND - 9/16 | | | | | | | | | | | | | | | | | | | | PD |
| vs SF - 9/23 | • | - | | | | | | - | | | · | | | | | | | | | 0 |
| at DET - 9/30 | | | | | | | | | | | | | | | | | | | | 0 |
| VS TEN - 10/70 0 0 0 0 0 0 0 0 0 0 0 0 0 0 0 | - | | | | | | | | | | | | - | | | | | | | 1 |
| at WAS - 10/141 | | | | | | | | | | | · | | | U | U.U | 2 | U | U | U | 0 |
| vs ARZ - 10/211 2 3 0 0.0 1 0 0 0 0 at CHI - 11/1* | | | - | - | | _ | | - | - | - | | | | , | 1 - | _ | 0 | 0 | | 0 |
| vs TB - 10/250 1 1 0 0.0 1 0 0 0 0 0 vs. STL - 11/8 * | | | | | | | | | | | • | | | | | | | | | 0 |
| at SEA - 11/4 | • | | | | | | | | | | | | | | | | | | | 0 |
| vs DET - 11/113 0 3 1 1.0 2 0 | | | | | | | | | | | | | | | | | | | | 0 |
| at CHI - 11/250 | | | | - | | | | - | - | - | | | | | | | - | - | - | |
| at GB - 12/2 | | | | | | | | | | | | | | | | | | | | 1 |
| vs CHI - 12/93 0 0 3 1 1 0.0 1 0 0 0 0 0 1 at AZ - 12/10 *1 1 2 1 1.0 9 0 0 0 0 0 0 at AZ - 12/10 *1 1 2 1 1.0 9 0 0 0 0 0 0 0 0 0 0 0 0 0 0 0 0 0 0 | | | | | | | | | | - | | | | | | | | | | 0 |
| at STL - 12/162 1 3 0 0 0.0 3 0 0 0 1 0 vs. CHI - 12/20 * 1 0 0 0 0 0 0 0 0 0 0 0 0 0 0 0 0 0 | | | | | | | | | | | | | | | | | | | | 0 |
| at HOU - 12/23*1 | | | | | | | | | | | | | | | | | | | | 0 |
| vs GB - 12/303 0 3 3 3 3.0 1 0 0 0 1 at GB - 1/3/16 *5 1 6 3 2.0 9 1 0 0 0 2012 GP/GS: 16/121 15 36 10 8.0 27 0 2 1 3 2015 GP/GS: 15/1527 22 49 17 10.5 76 1 0 0 2012 PLAYOFFS 2015 PLAYOFFS | | | | | | | | | | | | | | | | | | | | 0 |
| 2012GP/GS: 16/121 15 36 10 8.0 27 0 2 1 3 2015GP/GS: 15/1527 22 49 17 10.5 76 1 0 0 2012 PLAYOFFS 2015 PLAYOFFS | | • | | | | | | - | - | | | | | | | | - | - | | 1 |
| 2012 PLAYOFFS 2015 PLAYOFFS | | | | | | | | | | | | | | | | | | - | | 0 |
| | | 15 | 36 | 10 | 8.0 | 21 | U | 2 | 1 | 3 | | 22 | 49 | 1/ | 10.5 | /b | 1 | U | U | 4 |
| at ו כ ו או ווי או וויי וויי או כ ווייים וויייים וויייים ווייייים וויייייים וויייייים וויייייי | | 4 | | 1 | 10 | 4 | C | C | 0 | C | | 2 | _ | 2 | 10 | 0 | | | 0 | |
| | at up - 1/5/15 | 1 | 4 | 1 | 1.0 | ı | U | U | U | U | vs. 3EA - I/ IU/ Ib ^4 | 2 | ь | 2 | 1.0 | 9 | U | U | U | 0 |

| 2016U | Α | T | TFL | SK | QH | FF | FR | INT | PD | 2018U A T TFL SK QH FF FR INT I | PD |
|-----------------------|------|-----|-----|------|----|----|----|-----|----|------------------------------------|----|
| at TN - 9/11*3 | 0 | 3 | 0 | 0.0 | 5 | 0 | 0 | 0 | 0 | | 1 |
| vs. GB - 9/18*2 | 1 | 3 | 2 | 1.0 | 5 | 1 | 0 | 0 | 0 | at GB - 9/16*3 0 3 1 0.5 6 0 0 0 | 1 |
| at CAR - 9/25*3 | 1 | 4 | 3 | 3.0 | 9 | 0 | 0 | 0 | 0 | vs. BUF - 9/23 INACTIVE | |
| vs. NYG - 10/3*1 | 0 | 1 | 0 | 0.0 | 0 | 0 | 0 | 0 | 0 | at LAR - 9/27INACTIVE | |
| vs. HOU - 10/9*0 | 4 | 4 | 0 | 0.0 | 11 | 0 | 0 | 0 | 0 | at PHI - 10/7 INACTIVE | |
| at PHI - 10/23* 2 | 1 | 3 | 0 | 0.0 | 2 | 0 | 0 | 0 | 0 | vs. AZ - 10/14INACTIVE | |
| at CHI - 10/31* 5 | 0 | 5 | 1 | 1.0 | 3 | 0 | 0 | 0 | 0 | at NYJ - 10/21INACTIVE | |
| vs. DET - 11/6* 5 | 2 | 7 | 2 | 1.0 | 4 | 0 | 0 | 0 | 0 | vs. NO - 10/28 | |
| at WAS - 11/13* 2 | 4 | 6 | 0 | 0.0 | 5 | 0 | 1 | 0 | 0 | vs. DET - 11/4 | |
| vs. ARI - 11/20*1 | 1 | 2 | 0 | 0.0 | 3 | 0 | 0 | 0 | 0 | at CHI - 11/18 | |
| at DET - 11/24*1 | 1 | 2 | 0 | 0.0 | 3 | 0 | 0 | 0 | 0 | vs. GB - 11/25 | |
| vs. DAL - 12/1*8 | 2 | 10 | 0 | 0.0 | 5 | 1 | 1 | 0 | 0 | at NE - 12/2 | |
| at JAX - 12/11*3 | 0 | 3 | 2 | 2.0 | 7 | 0 | 0 | 0 | 1 | at SEA - 12/10 | |
| vs. IND - 12/18*2 | 1 | 3 | 0 | 0.0 | 1 | 0 | 0 | 0 | 0 | vs. MIA - 12/16 | |
| at GB - 12/24*1 | 1 | 2 | 0 | 0.0 | 3 | 0 | 0 | 0 | 0 | at DET - 12/23 | |
| vs. CHI - 1/1/17* 2 | 1 | 3 | 0 | 0.0 | 2 | 0 | 1 | 0 | 0 | vs. CHI - 12/30 | |
| 2016 GP/GS: 16/1641 | 20 | 61 | 10 | 8.0 | 68 | 2 | 3 | 0 | 1 | 2018GP/GS: 2/24 3 7 2 1.0 13 0 0 0 | 2 |
| 2017U | Α | T | TFL | SK | QH | FF | FR | INT | PD | | |
| vs. NO - 9/11*5 | 1 | 6 | 1 | 1.0 | 3 | 0 | 0 | 0 | 0 | | |
| at PIT - 9/17*4 | 0 | 4 | 2 | 2.0 | 7 | 0 | 0 | 0 | 0 | | |
| vs. TB - 9/24*1 | 0 | 1 | 1 | 1.0 | 4 | 0 | 0 | 0 | 0 | | |
| vs. DET - 10/1* 4 | 1 | 5 | 2 | 1.0 | 11 | 0 | 0 | 0 | 0 | | |
| at CHI - 10/9*2 | 0 | 2 | 2 | 1.0 | 2 | 1 | 0 | 0 | 0 | | |
| vs. GB - 10/15* 3 | 1 | 4 | 1 | 1.0 | 4 | 0 | 0 | 0 | 0 | | |
| vs. BAL - 10/22*5 | 1 | 6 | 2 | 2.0 | 4 | 1 | 0 | 0 | 0 | | |
| at CLE - 10/29* 1 | 1 | 2 | 1 | 1.0 | 8 | 0 | 0 | 0 | 0 | | |
| at WAS - 11/12 IN/ | ACTI | IVE | | | | | | | | | |
| vs. LAR - 11/19*1 | 1 | 2 | 1 | 0.0 | 0 | 0 | 0 | 0 | 0 | | |
| at DET - 11/23* 4 | 0 | 4 | 2 | 2.0 | 7 | 1 | 0 | 0 | 0 | | |
| at ATL - 12/3*1 | 0 | 1 | 0 | 0.0 | 5 | 0 | 0 | 0 | 0 | | |
| at CAR - 12/10*2 | 3 | 5 | 1 | 1.0 | 4 | 0 | 0 | 0 | 0 | | |
| vs. CIN - 12/17* 2 | 1 | 3 | 0 | 0.0 | 5 | 0 | 0 | 0 | 0 | | |
| at GB - 12/23*0 | 1 | 1 | 0 | 0.0 | 3 | 0 | 0 | 0 | 0 | | |
| vs. CHI - 12/31*1 | 0 | 1 | 0 | 0.0 | 4 | 0 | 0 | 0 | 1 | | |
| 2017 GP/GS: 15/1536 | 11 | 47 | 16 | 13.0 | 71 | 3 | 0 | 0 | 1 | | |
| 2017 PLAYOFFS | | | | | | | | | | | |
| vs. NO - 1/14/18* . 2 | 0 | 2 | 1 | 1.0 | 3 | 1 | 0 | 0 | 1 | | |
| at PHI - 1/21/18*2 | 0 | 2 | 0 | 0.0 | 2 | 0 | 0 | 0 | 0 | | |
| TOTALS GP/GS: 2/24 | 0 | 4 | 1 | 1.0 | 5 | 1 | 0 | 0 | 1 | | |

| s. NO - 1/14/18* .2 | 0 | 2 | 1 | 1.0 | 3 | 1 | 0 | 0 | 1 | |
|-----------------------|--------|-------|------|----------|-------|------|-------|-------|------|---|
| t PHI - 1/21/18*2 | 0 | 2 | 0 | 0.0 | 2 | 0 | 0 | 0 | 0 | |
| OTALS GP/GS: 2/24 | 0 | 4 | 1 | 1.0 | 5 | 1 | n | n | 1 | |
| OTALS 01 / 03. 2 / 24 | ۰ | 7 | | 1.0 | • | | ۰ | ٠ | • | |
| GRIFFEN'S SACKS (*PI | -woffe | · _ | | | | | | | | |
| GAME | | | | ΩĐ | | | | | VLNC | |
| vs. Tampa Bay, 9/ | | | | | | | | | | at Detroit, 10/25/15Matthew Stafford1.5 |
| @ Kansas City, 10/ | | | | | | | | | | at Oakland, 11/15/15 Derek Carr |
| vs. Green Bay, 10/ | | | | | | | | | | |
| @ Atlanta, 11/27/1 | | | | | | | | | | vs. Green Bay, 11/22/15 Aaron Rodgers 1.0 |
| | | | | | | | | | | at Atlanta, 11/29/15 Matt Ryan |
| @ Indianapolis, 9/ | | | | | | | | | | at Arizona, 12/10/15 Carson Palmer 1.0 |
| @ Detroit, 9/30/12 | | | | | | | | | | at Green Bay, 1/3/16 Aaron Rodgers |
| vs. Detroit, 11/11/1 | | | | | | | | | | vs. Seattle, 1/10/16* |
| vs. Chicago, 12/9/1 | | | | | | | | | | vs. Green Bay, 9/18/16 Aaron Rodgers 1.0 |
| vs. Green Bay, 12/3 | | | | | | | | | | at Carolina, 9/25/16Cam Newton3.0 |
| @ Green Bay, 1/5/ | | | | | | | | | | at Chicago, 10/31/16 Jay Cutler 1.0 |
| vs. Pittsburgh, 9/2 | | | | | | | | | | vs. Detroit, 11/6/16 Matthew Stafford 1.0 |
| @ Dallas, 11/3/13 | | | | | | | | | | at Jacksonville, 12/11/16Blake Bortles2.0 |
| vs. Washington, 11 | | | | | | | | | | vs. New Orleans, 9/11/17 Drew Brees 1.0 |
| @ Cincinnati, 12/2 | | | | | | | | | | at Pittsburgh, 9/17/17Ben Roethlisberger2.0 |
| vs. Detroit, 12/29/ | | | | | | | | | | vs. Tampa Bay, 9/24/17 Jameis Winston 1.0 |
| @ St. Louis, 9/7/14 | | | | | | | | | | vs. Detroit, 10/1/17 Matthew Stafford 1.0 |
| @ Green Bay, 10/2 | | | | | | | | | | at Chicago, 10/9/17 Mitchell Trubisky 1.0 |
| vs. Detroit, 10/12/ | | | | | | | | | | vs. Green Bay, 10/15/17 Brett Hundley 1.0 |
| @ Buffalo, 10/19/1 | | | | | | | | | | vs. Baltimore, 10/22/17 Joe Flacco2.0 |
| @ Tampa Bay, 10/ | | | | | | | | | | vs. Cleveland (UK), 10/29/17 DeShone Kizer1.0 |
| vs. Washington, 11 | | | | | | | | | | at Detroit, 11/23/17 |
| vs. Carolina, 11/30 | | | | | | | | | | at Carolina, 12/10/17 Cam Newton1.0 |
| vs. NY Jets, 12/7/1 | | | | | | | | | | vs. New Orleans, 1/14/18* Drew Brees 1.0 |
| @ San Francisco, 9 | | | | | | | | | | vs. San Francisco, 9/9/18 Jimmy Garoppolo0.5 |
| vs. Detroit, 9/20/1 | 15 | | | . Mattl | 1ew S | taff | ord. | | 1.0 | vs. Green Bay, 9/16/18 Aaron Rodgers0.5 |
| vs. San Diego, 9/2 | 7/15. | | | . Philip | Rive | rs | | | 1.5 | Total |
| | | | | | | | | | | |
| | | | | _ | | | | | | |
| | 1 | M E I | = 1/ | Q _ C | | ידו | - л т | · v/I | KIN | CS - VIKINGS 1DMC COM |

SINGLE-GAME CAREER HIGHS (* - playoffs)

| SINGLE-GAME CAREER HIGHS (- playons) |
|---|
| Tackles 10vs. Dallas, 12/1/16 |
| Solo Tackles88vs. Dallas, 12/1/16 |
| Sacks3.03x, last at Carolina, 9/25/16 |
| Interception |
| Long INT Return 29tat St. Louis, 12/16/12 |
| Fumble Recovery 15x, last vs. Dallas, 12/1/16 |
| Forced Fumble1 |
| QB Hurries112x, last vs. Detroit, 10/1/17 |
| Pass Breakup |
| Special Teams Tackles 32x, last vs. Green Bay, 10/23/11 |
| |

| GRIFFEN'S INTERCEPTION |
|--|
| GAME |
| @ St. Louis, 12/16/12 Sam Bradford |
| Total |
| |
| GRIFFEN'S TOUCHDOWNS |
| GAMEPLAY |
| @ St. Louis, 12/16/1229 INT Return |
| vs. Carolina, 11/30/1443 BP Return |
| vs. Chicago, 1/1/1720 FR Return |
| Total3 (1 INT, 1 BP, 1 FR) |
| 100000000000000000000000000000000000000 |
| GRIFFEN'S 3.0+ SACK PERFORMANCES (3) |
| GAMESACKS |
| vs. Green Bay, 12/30/12 Aaron Rodgers3.0 |
| @ Buffalo, 10/19/14 Kyle Orton |
| e burraio, 10/13/14Kyle Urtuli |

at Carolina, 9/25/16...... Cam Newton 3.0



30

C.J. HAM

POSITION: Fullback
HEIGHT/WEIGHT: 5-11/235

DOB: 7-22-93

HOMETOWN: Duluth, MN

7/0

Career GP/GS 23/1 Playoffs GP/GS 2/0

- Played at Division II Augustana College in Sioux Falls, SD, helping the Vikings advance to the NCAA playoffs, and led the Northern Sun Conference in rushing yards and TDs.
- Notched career-high 1,097 rushing yards as a senior and 16 TDs, matching the school record in rushing TDs, and becoming only 4th Augustana RB to top the 1,000-yard plateau.

OFF THE FIELD Earned degree in physical education and health in spring 2016... Aspires to a career in mentoring youth and working with non-profit organizations... Grandfather was a Golden Gloves boxer and a Navy veteran... Brother serves in the U.S. Army... Married to Stephanie and the couple has a daughter, Skylar.

PRO Signed to the Vikings active roster on 12/23/16 and dressed for his 1st game at Green Bay (12/24/16)...Signed to Minnesota's practice squad on 9/4/16 after being released by the team on 9/3/16...Joined Vikings on May 10, 2016, following Vikings rookie camp, signing with the team as a free agent after competing in the rookie camp on a tryout basis... Joins fellow Minnesota high school products Tom Compton (Rosemount), Adam Thielen (Detroit Lakes) Marcus Sherels (Rochester John Marshall), Jake Wieneke (Maple Grove) and Brandon Zylstra (Spicer).

2018 Appeared on offense and special teams at New York (10/21)...Rushed 1 time for 1 yard and recorded a ST tackle vs. Arizona (10/14)...Caught 1 pass for 7 yards while adding a ST tackle at Philadelphia (10/7)...Snagged 2 catches for 7 yards at Los Angeles (9/27)...Caught 5 passes for 47 yards vs. Buffalo (9/23), both career highs...Carried the ball for 5 yards and a first down to keep a fourth-quarter scoring drive alive at Green Bay (9/16)...Contributed on offense and special teams vs. San Francisco (9/9).

2017 Appeared in all 16 games as the only FB on roster...
Totaled 81 yards from scrimmage on 14 touches (7 receptions, 7 rushes) on the season...Played on offense and special teams at Philadelphia (1/21/18)...Appeared in his 1st career playoff game, vs. New Orleans (1/14/18) in the Divisional Round, recording a

COLLEGE: Augustana (SD) ACQUIRED: UDFA 2016 NFL SEASON: 2 VIKINGS SEASON: 2

career-long rush of 7 yards as the Vikings clinched a berth in the NFC title game for the first time since 2009...Hauled in 1 pass for 6 yards vs. Chicago (12/31)...Made 1st career start vs. Cincinnati (12/17) and made a ST tackle as the Vikings clinched the NFC North title...Tied career-long with a 12-yard reception and added a key 1-yard rush on 3rd down as well as corralling 2 special teams tackles at Atlanta (12/3)...Posted a special teams tackle at Detroit (11/23) on Thanksgiving Day...Set new careerhighs with 3 carries for 8 yards vs. Los Angeles (11/19)...Had 1 carry for 3 yards, converting a key 3rd down late in the Vikings win at Washington (11/12)...Contributed on offense and special teams vs. Cleveland (10/29) at Twickenham Stadium in London, England as a part of the NFL's International Series...Hauled in a 12-yard pass vs. Baltimore (10/22) tying a career long and added a career best 3 special teams tackles...Contributed on offense with his 1st NFL reception (12 yards) and added a special teams tackle vs. Tampa Bay (9/24)... Earned his 1st career NFL carry and ran it into the endzone from a yard out for his 1st career NFL TD at Pittsburgh (9/17/17)...Saw his 1st career NFL action vs. New Orleans (9/11), appearing on 9 plays on offense and 18 on special teams.

2016 Inactive vs. Chicago (1/1/17)...Elevated to the Vikings 53-man roster on 12/23 and was active, but did not play, at Green Bay (12/24)...Joined the Vikings practice squad on 9/4.

COLLEGE Played at Division II Augustana College in Sioux Falls, SD, helping the Vikings advance to the NCAA playoffs, and led the Northern Sun Conference in rushing yards and TDs...Notched career-high 1.097 rushing yards as a senior and 16 TDs, matching the school record for rushing TDs, and becoming only 4th Augustana RB to top the 1.000-yard plateau...Started all 12 games as a senior and had career-high 160 yards on the ground against Southwest Minnesota State...Ran for 2,662 yards in his career and 29 rushing TDs along with 96 catches for 949 yards and 6 TDs in 43 career games...Played in NSIC along with fellow Viking WR Adam Thielen.

PREP Twice named all-conference and rushed for more than 1,800 yards combined as a junior and senior at Duluth Denfeld H.S.

| | | RECE | IVING | | | RUSHING | | | | | | |
|----------------|-----|------|-------|----|----|---------|------|------|----|----|--|--|
| Year GP/GS | No. | Yds. | Avg. | Lg | TD | No. | Yds. | Avg. | Lg | TD | | |
| 2016 (Min)0/0 | 0 | 0 | 0.0 | 0 | 0 | 0 | 0 | 0.0 | 0 | 0 | | |
| 2017 (Min)16/1 | 7 | 68 | 9.7 | 12 | 0 | 7 | 13 | 1.9 | 3 | 1 | | |
| Playoffs2/0 | 0 | 0 | 0.0 | 0 | 0 | 1 | 7 | 7.0 | 7 | 0 | | |
| 2018 (Min)7/0 | 8 | 61 | 7.6 | 17 | 0 | 2 | 6 | 3.0 | 5 | 0 | | |
| Total23/1 | 15 | 129 | 8.6 | 17 | 0 | 9 | 19 | 2.1 | 5 | 1 | | |
| Playoffs2/0 | 0 | 0 | 0.0 | 0 | 0 | 1 | 7 | 7.0 | 7 | 0 | | |

HAM'S SINGLE-GAME CAREER HIGHS (* - playoffs)

| Rush3 | . vs. Los Angeles, 11/19/17 |
|-------------------------|-----------------------------|
| Rushing Yards 8 | . vs. Los Angeles, 11/19/17 |
| Rushing Long7 | . vs. New Orleans, 1/14/18* |
| Rushing TDs1 | . at Pittsburgh, 9/17/17 |
| Reception5 | . vs. Buffalo, 9/23/18 |
| Reception Long17 | . vs. Buffalo, 9/23/18 |
| Special Teams Tackles 3 | vs. Baltimore, 10/22/17 |

HAM'S CAREER GAME-BY-GAME (*starts)

| MAM 5 CAREER GAME-DI-GAME (STAILS) | | | | | | | | | | | |
|-------------------------------------|---------|------|------|----|--|--|--|--|--|--|--|
| | RUSHING | | | | | | | | | | |
| 2017 MINNESOTAAtt. | Yards | Avg. | Long | TD | | | | | | | |
| 9/11 New Orleans 0 | 0 | 0.0 | 0 | 0 | | | | | | | |
| 9/171 Pittsburgh1 | 1 | 1.0 | 1 | 1 | | | | | | | |
| 9/24 Tampa Bay 0 | 0 | 0.0 | 0 | 0 | | | | | | | |
| 10/10 | 0 | 0.0 | 0 | 0 | | | | | | | |
| 10/90 Chicago1 | 0 | 0.0 | 0 | 0 | | | | | | | |
| 10/15 Green Bay 0 | 0 | 0.0 | 0 | 0 | | | | | | | |
| 10/22Baltimore0 | 0 | 0.0 | 0 | 0 | | | | | | | |
| 10/29@ Cleveland 0 | 0 | 0.0 | 0 | 0 | | | | | | | |
| 11/120 Washington1 | 3 | 3.0 | 3 | 0 | | | | | | | |
| 11/193 | 8 | 2.7 | 3 | 0 | | | | | | | |
| 11/230 Detroit0 | 0 | 0.0 | 0 | 0 | | | | | | | |
| 12/31 | 1 | 1.0 | 1 | 0 | | | | | | | |
| 12/10 Carolina 0 | 0 | 0.0 | 0 | 0 | | | | | | | |
| 12/170 | 0 | 0.0 | 0 | 0 | | | | | | | |
| 12/230 Green Bay0 | 0 | 0.0 | 0 | 0 | | | | | | | |
| 12/31 Chicago 0 | 0 | 0.0 | 0 | 0 | | | | | | | |
| 2017 GP/GS: 16/1 7 | 13 | 2.0 | 3 | 1 | | | | | | | |
| 2017 Playoffs | | | | | | | | | | | |
| 1/14/18New Orleans1 | 7 | 7.0 | 7 | 0 | | | | | | | |
| 1/21/18Philadelphia 0 | 0 | 0.0 | 0 | 0 | | | | | | | |
| | | | | | | | | | | | |

R U D-2?

The Vikings have 3 players who have been fighting an uphill battle after playing collegiately at smaller Division II or DIII institutions. Adam Thielen is the Vikings leader among the small-school players with 63 career games and 29 starts. FB C.J. Ham out started as a rookie minicamp college tryout in 2016 and WR Brandon Zylstra is entering his 1st season in the NFL after joining the Vikings after 2 years in the CFL. Zystra had Vikings connections before joining the team in 2018. He was teammates at Augustana College in Sioux Falls, SD for 2 seaons with Vikings FB C.J. Ham before he transferred to Division III Concordia College in Moorhead, MN, a member fo the Minnesota Intercollegiate Athletic Conference.

DIVISION II AND DIVISION III VIKINGS

| PLAYER, SCHOOL | AREER GP/GS |
|--|-------------|
| Adam Thielen, Minnesota State, Mankato | 65/31 |
| C.J. Ham, RB, Augustana | 18/1 |
| Brandon Zylstra, Concordia (MN) III; Augustana | II2/0 |

| I | RECEIVING | | | | | RUSHING | | | |
|--------------------------|-----------|------|------|----|------|---------|------|------|----|
| 2018No. | Yards | Avg. | Long | TD | Att. | Yards | Avg. | Long | TD |
| 9/9 San Francisco 0 | 0 | 0.0 | 0 | 0 | 0 | 0 | 0.0 | 0 | 0 |
| 9/16 @ Green Bay 0 | 0 | 0.0 | 0 | 0 | 1 | 5 | 5.0 | 5 | 0 |
| 9/235 | 47 | 9.4 | 17 | 0 | 0 | 0 | 0.0 | 0 | 0 |
| 9/27 @ Los Angeles Rams2 | 7 | 3.5 | 6 | 0 | 0 | 0 | 0.0 | 0 | 0 |
| 10/7 @ Philadelphia 1 | 7 | 7.0 | 7 | 0 | 0 | 0 | 0.0 | 0 | 0 |
| 10/14 Arizona 0 | 0 | 0.0 | 0 | 0 | 1 | 1 | 1.0 | 1 | 0 |
| 10/21 @ New York Jets 0 | 0 | 0.0 | 0 | 0 | 0 | 0 | 0.0 | 0 | 0 |
| 10/28 New Orleans | | | | | | | | | |
| 11/4 Detroit | | | | | | | | | |
| 11/18 @ Chicago | | | | | | | | | |
| 11/25 Green Bay | | | | | | | | | |
| 12/2 @ New England | | | | | | | | | |
| 12/10 @ Seattle | | | | | | | | | |
| 12/16 Miami | | | | | | | | | |
| 12/23 @ Detroit | | | | | | | | | |
| 12/30 Chicago | | | | | | | | | |
| 2018 GP/GS: 7/08 | 61 | 7.6 | 17 | 0 | 2 | 6 | 3.0 | 5 | 0 |



ANTHONY HARRIS

POSITION: Safety
HEIGHT/WEIGHT: 6-1/202

DOB: 10-9-91

HOMETOWN: Chesterfield, VA

COLLEGE: Virginia ACQUIRED: UDFA 2015 NFL SEASON: 4

VIKINGS SEASON: 4

2018 GP/GS 6/0 Career GP/GS 42/8 Playoffs GP/GS 3/1

 Started 3 games in both 2016 adn 2017, totaling career bests in tackles (39), solo stops (29) and special teams tackles (9) in 2016.

 \bullet Joined 5 other Vikings rookie classmates to set a team record with 6 rookies starting a game at Arizona (12/10/15).

OFF THE FIELD Earned degree in sociology in December 2014...Visited his alma mater Floyd C. Bird HS to speak to students about success and making good choices during the 2017 offseason...Supports and mentors AAU girls basketball team, Team Loaded, in Richmond, VA...Owns a Cyrotherapy business, CryoRVA, in the Richmond, Virginia area...His grandfather is a Army veteran.

PRO Started 3 games and appeared in all 16 contributing on special teams and the NFL's top-ranked defense...Registered career highs with 39 tackles, 29 solo stops, 9 special teams tackles and his 1st-career FR in 16 games (3 starts) in 2016... Set a career high with 16 tackles in his 4th career start vs. Indianapolis (12/18/16)...Moved from Vikings practice squad to the 53-man roster for the game at Arizona (12/10/15) on Thursday Night Football and started the contest...Only Vikings rookie free agent in 2015 to start a game...Spent opening 12 games of the season on Vikings practice squad...Originally ioined Vikings as a rookie free agent.

2018 Made 1 assisted tackle and 1 ST tackle at New York (10/21)...Turned in a productive outing vs. Arizona (10/14), picking off Josh Rosen in the 3rd quarter for his 1st career INT and finishing with 1 assisted tackle, 1 QBH, 1 INT, 2 PBUs, and 3 ST tackles...Played on special teams at Philadelphia (10/7)... Inactive at Los Angeles (9/27)...Appeared on special teams against Buffalo (9/23), Green Bay (9/16) and San Francisco (9/9).

2017 Tied his career high with 3 starts while appearing in all 16 games...Had 16 tackles, 1 PD 1 FF, 2 FRs and 8 special teams tackles on the season...Totaled 6 tackles (5 solo) and and a ST tackle at Philadelphia (1/21/18)...Made 4 tackles (2 solo) filling in for injured Andrew Sendejo in the Vikings Divisional Round playoff win vs. New Orleans (1/14)...Saw action on defense and special teams, totaling 1 assisted tackle vs. Cincinnati (12/17) to help the club clinch the NFC North title...Appeared on special teams at Detroit (11/23) on Thanksgiving Day...Started his 3rd game of the season and led the team with 7 tackles (6 solo) and added a game-changing forced fumble which he recovered for his 2nd FR of the season vs. Los Angeles Rams (11/19)... Made his 2nd start of the season and compiled 6 tackles (4 solo) and the 2nd FR of his career vs. Cleveland (10/29) at Twickenham Stadium in London, England as a part of the NFL's International Series...Started in place of injured S Andrew Sendejo vs. Green Bay (10/15), totaling 2 solo tackles and a special teams tackle...Appeared on special teams vs. Detroit (10/1), vs. Tampa Bay (9/24), at Pittsburgh (9/17) and in the season opener vs. New Orleans (9/11).

2016 Started a career-high 3 games, competing in all 16 contests, and posted 39 tackles (29 solo), 1 PD and 1 FR for the NFL's 3rd-ranked defense (314.9 ypg)...Started and recorded 11 tackles (6 solo) and his 1st-career FR vs. Chicago (1/1/17)... Tallied 1 special teams stop at Green Bay (12/24)...Registered a team- and career-high 16 tackles (13 solo) and 1 PD in his 4th career start vs. Indianapolis (12/18)...Totaled 7 solo stops in his 3rd career start vs. Indianapolis (12/18)...Competed on special teams and from scrimmage vs. Dallas (12/1)...Notched 1 special teams stop at Detroit (11/24)...Saw action on special teams vs. Arizona (11/20)...Notched a special teams tackle at Washington (11/13)...Tallied 1 solo stop vs. Detroit (11/6)...Saw extended action on defense in the absence of starter Andrew Sendejo and recorded a season-high 4 tackles (2 solo) at Chicago (10/31).

2015 Started 2 games and played in the final 4 of the regular season and the playoff game vs. Seattle (1/10/16)... Moved from practice squad to 53-man roster due to injuries in defensive backfield and started the 1st game he played in, at Arizona (12/10), matching a Vikings team record with 6 rookies starting in the game (T T.J. Clemmings, WR Stefon Diggs, CB Trae Waynes, LB Eric Kendricks, LB Edmond Robinson, S Anthony Harris)...Notched career-high 10 tackles in Arizona game...Started again vs. Chicago (12/20) in place of injured Harrison Smith...Joined only QB Taylor Heinicke as Vikings rookie free agents to make the 53-man roster during the season...Competed during training camp and preseason for roster specific squad on 9/6.

COLLEGE Started 35 of his 49 career games played at Virginia... Ended career ranked 10th in school history with 11 INTS...Named 1st-Team All-ACC as a junior and earned 2nd-Team Walter Camp All-America honors when he had career-high 8 INTS...His 8 picks were most by a Cavalier since Ronde Barber in 1994...Set school record as a junior with an INT in 5 straight games...As a senior, earned 3rd-Team All-ACC when he posted career-high 108 tackles and started all 12 games...Ended college career with 289 tackles, 2.0 sacks, 11 INTS, 2 FFs .

PREP Standout at QB, WR and DB at Lloyd C. Bird High in Chesterfield, VA...Earned All-State honors as a junior and senior at DB...Notched more than 1,000 passing yards and 800 rushing yards as a junior QB...Starter on the basketball team.

| | | | 1 | ackles | | | | | | | | | | | | | | Spec | ial |
|--|-------|-------|------|---------|-------|----------------|------|--------|-------------------|--|--------|--------|--------|--------|----|----------|--------|------|-----|
| Year0 | GP/G | S | S | olo | Ass | it. | Tota | ıl | Sacks | INTs P | D | TF | L | QBH | | FF/F | R | Tea | ms |
| 2015 (Min) | .4/2 | 2 | | 11 | | 7 | 18 | 3 | 0.0 | 0 | 2 | (|) | 0 | | 0/ | 0 | | 0 |
| Playoffs | . 1/0 | 0 | | 0 | | 0 | | 0 | 0.0 | 0 | 0 | l |) | 0 | | 0/ | 0 | | 0 |
| 2016 (Min) | 16/3 | 3 | | 29 | 1 | 0 | 3 | 9 | 0.0 | 0 | 1 | (|) | 0 | | 0/ | 1 | | 9 |
| 2017 (Min) | 16/ | 3 | | 12 | | 4 | 10 | 5 | 0.0 | 0 | 1 | (|) | 0 | | 1/ | 2 | | 8 |
| Playoffs | | | | 7 | | 3 | 10 | | 0.0 | |) | (| | 0 | | | - 0 | | 3 |
| 2018 (Min) | | | | 0 | | 2 | | 2 | 0.0 | | 2 | (| | 1 | | 0/ | | | 4 |
| Total | | | | 52 | | | | | | | | | | | | | | | 21 |
| Playoffs | | | | 52 7 | 4 | 23 <i>3</i> | 7 | o O | 0.0 <i>0.0</i> | | 6 0 | |) D | 1 0 | | 1/ 0/ | | | 3 |
| HARRIS' CAREER GA | | | CAM | | utc) | , | , | U | 0.0 | U | U | | , | U | | U | U | | , |
| 2015U | | | TFL | | QH | FF | FR | INT | PD | 2017U | Α | т | TFL | SK | QH | FF | FR | INT | PD |
| at SF - 9/14PR | | | | | ų. | | | | | vs. NO - 9/110 | 0 | 0 | 0 | 0.0 | 0 | 0 | 0 | 0 | 0 |
| vs. DET - 9/20PR | | | | | | | | | | at PIT - 9/170 | 0 | 0 | 0 | 0.0 | 0 | 0 | 0 | 0 | 0 |
| vs. SD - 9/27PR | | | • | | | | | | | vs. TB - 9/240 | 0 | 0 | 0 | 0.0 | 0 | 0 | 0 | 0 | 0 |
| at DEN - 10/4PR | ACT | ICE ! | SQUA | AD | | | | | | vs. DET - 10/10 | 0 | 0 | 0 | 0.0 | 0 | 0 | 0 | 0 | 0 |
| vs. KC - 10/18PR | ACT | ICE ! | SQU/ | AD | | | | | | at CHI - 10/90 | 0 | 0 | 0 | 0.0 | 0 | 0 | 0 | 0 | 0 |
| at DET - 10/25 PR | ACT | ICE ! | SQU/ | AD | | | | | | vs. GB - 10/15*2 | 0 | 2 | 0 | 0.0 | 0 | 0 | 0 | 0 | 0 |
| at CHI - 11/1PR | ACT | ICE ! | SQU/ | AD | | | | | | vs. BAL - 10/22 0 | 0 | 0 | 0 | 0.0 | 0 | 0 | 0 | 0 | 0 |
| vs. STL - 11/8 PR | ACT | ICE ! | SQU/ | ΔD | | | | | | at CLE - 10/29*4 | 2 | 6 | 0 | 0.0 | 0 | 0 | 1 | 0 | 0 |
| at OAK - 11/15 PR | ACT | ICE ! | SQU/ | ΔD | | | | | | at WAS - 11/12 0 | 0 | 0 | 0 | 0.0 | 0 | 0 | 0 | 0 | 0 |
| vs. GB - 11/22 PR | ACT | ICE ! | SQU/ | ΔD | | | | | | vs. LAR - 11/19* 6 | 1 | 7 | 0 | 0.0 | 0 | 1 | 1 | 0 | 1 |
| at ATL - 11/29 PR | ACT | ICE : | SQU/ | ΔD | | | | | | at DET - 11/23 0 | 0 | 0 | 0 | 0.0 | 0 | 0 | 0 | 0 | 0 |
| vs. SEA - 12/6 PR | ACT | ICE : | SQU/ | ΔD | | | | | | at ATL - 12/30 | 0 | 0 | 0 | 0.0 | 0 | 0 | 0 | 0 | 0 |
| at AZ - 12/10 * 6 | 4 | 10 | 0 | 0.0 | 0 | 0 | 0 | 0 | 1 | at CAR - 12/10 0 | 0 | 0 | 0 | 0.0 | 0 | 0 | 0 | 0 | 0 |
| vs. CHI - 12/20 *4 | 1 | 5 | 0 | 0.0 | 0 | 0 | 0 | 0 | 1 | vs. CIN - 12/170 | 1 | 1 | 0 | 0.0 | 0 | 0 | 0 | 0 | 0 |
| vs. NYG - 12/271 | 2 | 3 | 0 | 0.0 | 0 | 0 | 0 | 0 | 0 | at GB - 12/230 | 0 | 0 | 0 | 0.0 | 0 | 0 | 0 | 0 | 0 |
| at GB - 1/3/16 0 | 0 | 0 | 0 | 0.0 | 0 | 0 | 0 | 0 | 0 | vs. CHI - 12/310 | 0 | 0 | 0 | 0.0 | 0 | 0 | 0 | 0 | 0 |
| 2015 GP/GS: 4/211 | 7 | 18 | 0 | 0.0 | 0 | 0 | 0 | 0 | 2 | 2017GP/GS: 16/312 | 4 | 16 | 0 | 0.0 | 0 | 1 | 2 | 0 | 1 |
| PLAYOFFS | | | | | | | | | | 2017 PLAYOFFS | | | | | | | | | |
| vs. SEA - 1/10/160 | 0 | 0 | 0 | 0.0 | 0 | 0 | 0 | 0 | 0 | vs. NO - 1/14/18* . 2 at PHI - 1/21/185 | 2 1 | 4 6 | 0 | 0.0 | 0 | 0 | 0 | 0 | 0 |
| 2016U | Α | т | TFL | SK | ОН | FF | FR | INT | PD | 2017GP/GS: 2/17 | 3 | 10 | 0 | 0.0 | 0 | 0 | 0 | 0 | 0 |
| at TN - 9/110 | 0 | 0 | 0 | 0.0 | 0 | 0 | 0 | 0 | 0 | | | | | | | - | - | | - |
| vs. GB - 9/180 | 0 | 0 | 0 | 0.0 | 0 | 0 | 0 | 0 | 0 | 2018U | A | T | TFL | SK | QH | FF | FR | INT | PD |
| at CAR - 9/250 | 0 | 0 | 0 | 0.0 | 0 | 0 | 0 | 0 | 0 | vs. SF - 9/90 | 0 | 0 | 0 | 0.0 | 0 | 0 | 0 | 0 | 0 |
| vs. NYG - 10/30 | 0 | 0 | 0 | 0.0 | 0 | 0 | 0 | 0 | 0 | at GB - 9/160 vs. BUF - 9/230 | 0 | - | 0 | 0.0 | 0 | 0 | 0 | 0 | 0 |
| vs. HOU - 10/9 0 | 0 | 0 | 0 | 0.0 | 0 | 0 | 0 | 0 | 0 | at LAR - 9/27IN | | 0 | U | 0.0 | 0 | U | U | U | U |
| at PHI - 10/23 0 | 0 | 0 | 0 | 0.0 | 0 | 0 | 0 | 0 | 0 | at PHI - 10/70 | 0 | 0 | 0 | 0.0 | 0 | 0 | 0 | 0 | 0 |
| at CHI - 10/312 | 2 | 4 | 0 | 0.0 | 0 | 0 | 0 | 0 | 0 | vs. AZ - 10/140 | 1 | 1 | 0 | 0.0 | 1 | 0 | 0 | 1 | 2 |
| vs. DET - 11/61 | 0 | 1 | 0 | 0.0 | 0 | 0 | 0 | 0 | 0 | at NYJ - 10/210 | 1 | 1 | 0 | 0.0 | 0 | 0 | 0 | 0 | 0 |
| at WAS - 11/13 0 | 0 | 0 | 0 | 0.0 | 0 | 0 | 0 | 0 | 0 | vs. NO - 10/28 | | | Ü | 0.0 | Ü | Ü | Ü | Ü | Ü |
| vs. ARI - 11/20 0 | 0 | 0 | 0 | 0.0 | 0 | 0 | 0 | 0 | 0 | vs. DET - 11/4 | | | | | | | | | |
| at DET - 11/24 0 | 0 | 0 | 0 | 0.0 | 0 | 0 | 0 | 0 | 0 | at CHI - 11/18 | | | | | | | | | |
| vs. DAL - 12/10 | 0 | 0 | 0 | 0.0 | 0 | 0 | 0 | 0 | 0 | vs. GB - 11/25 | | | | | | | | | |
| at JAX - 12/11*7 | 0 | 7 | 0 | 0.0 | 0 | 0 | 0 | 0 | 0 | at NE - 12/2 | | | | | | | | | |
| vs. IND - 12/18*13 | 3 | 16 | 0 | 0.0 | 0 | 0 | 0 | 0 | 1 | at SEA - 12/10 | | | | | | | | | |
| at GB - 12/240 | 0 | 0 | 0 | 0.0 | 0 | 0 | 0 | 0 | 0 | vs. MIA - 12/16 | | | | | | | | | |
| vs. CHI - 1/1/17* 6 | 5 | 11 | 0 | 0.0 | 0 | 0 | 1 | 0 | 0 | at DET - 12/23 | | | | | | | | | |
| 2016GP/GS: 16/329 | 10 | 39 | 0 | 0.0 | 0 | 0 | 1 | 0 | 1 | vs. CHI - 12/30 | | | | | | | | | |
| SINCLE CAME CAREER UP | ruc | | | | | | | | | 2018GP/GS: 6/00 | 2 | 2 | 0 | 0.0 | 1 | 0 | 0 | 1 | 2 |
| SINGLE-GAME CAREER HIGHS Interceptions | | | | | | | | | | | | | | | | | | | |
| Tackles | | | | | | | | Q /1C | | | | | | | | | | | |
| Solo Tackles | | | | | | | | | | | | | | | | | | | |
| JUIU IALKIES | | 13 | V | 5. ING | ıdıld | JUIIS, | 12/1 | o/ Ib | | | | | | | | | | | |



COLF HIKITINI

POSITION: Tight End HEIGHT/WEIGHT: 6-4/240

DOB: 6-11-94

HOMETOWN: Elk Grove, CA

COLLEGE: Louisville **ACQUIRED: PS 2018** NFL SEASON: 2 VIKINGS SEASON: 1

2018 GP/GS Pς

Career GP/GS 4/N

87

Playoffs GP/GS n/n

OFF THE FIELD Majored in political science at Louisville... Born Cole Kenna Hikutini on 6/11/94 in Wilton, CA...lists hunting as one of his favorite hobbies away from football...last name is pronounced hick-uh-TEA-knee.

PRO Made his NFL debut against the Washington Redskins on 10/15/17...recorded his first carrier reception against Dallas on 10/22/17...originally signed by San Francisco as an undrafted free agent on 5/4/17.

2018 Joined the Vikings practice squad on 9/3/18 after being released by San Francisco during final cuts.

2017 Originally signed as an undrafted free agent on 5/4/17... Waived by San Francisco on 9/2/17... Signed with the 49ers practice squad on 9/3/17...promoted to the 53-man roster on 10/14/17...was active in 4 games before being placed on the reserve/injured list on 11/16/17.

COLLEGE Appeared in 24 games (13 starts) and registered 69 recepts. for 1,016 yds. and 11 TDs in 2 seasons at Louisville (2015-16)...In 2016, appeared in 13 games (10 starts) and ranked 5th among TEs in FBS with 49 recepts. for 656 yds. and 8 TDs. ...As a junior, appeared in 11 games (3 starts) and totaled 19 recepts. for 348 yds. and 3 TDs...Transferred to Louisville after spending the 2014 season at the City College of San Francisco, where he registered 40 recepts. for 658 yds. and 4 TDs. Transferred to CCFC after spending two years at Sacramento State... In 2013, appeared in 9 games (4 starts) and recorded 21 receptions for 204 vds. and 5 TDs. Redshirted in 2012

PREP Attended Pleasant Grove (Elk Grove, CA) HS, where he earned second-team all-delta river league honors as a defensive back as a senior. Also caught 27 passes for 536 yds. and 6 TDs.



24

HNITAN HILL

POSITION: Cornerback

HEIGHT/WEIGHT: 6-2/196 DOB: 3-28-97

HOMETOWN: Houston, TX

ACQUIRED: UDFA 2018 NEL SEASON: R VIKINGS SEASON: R

COLLEGE: Texas

2018 GP/GS Career GP/GS Playoffs GP/GS 7/0 7/0 0/0

COLLEGE Competed in 26 career games, including 20 starts

OFF THE FIELD Majored in corporate communication...son of Sherell and Holton Hill; His father played football at UTEP from 1980-82. PRO Signed with Minnesota on 4/30/18 as an undrafted free

2018 Made his 1st career INT at New York (10/21), picking off Sam Darnold in the 4th quarter. Finished with 3 solo tackles, 1 INT and 2 PD while adding 1 ST tackle and returning 2 kickoffs for 57 yards, including a career long of 30 yards...Saw time on special teams vs. Arizona (10/14)...Played on defense and special teams at Philadelphia (10/7)...Logged 1 tackle and 1 TFL

at Los Angeles (9/27)...Appeared on defense and special teams vs. Buffalo (9/23)...Tallied a special teams tackle at Green Bay (9/16)...Made his first career tackle in his NFL debut vs. San HILL'S NEL TOTALS

over the span of 3 seasons at Texas...Played in and started the first 9 games of his junior year, becoming the 1st player in the past 10 season with both a pick-6 and blocked FG returned for a TD in the same game when playing Maryland (9/2/17)...Became the 3rd player in school history to return an interception for a TD in back-to-back games (Maryland/San Jose State) ... Had a career day against Oklahoma State when he tallied 9 total tackles (8

Francisco (9/9) while also contributing on special teams.

solo) and a PBU...Suited up for every game as a true freshman, starting 8 games

PREP He was 1 of 6 finalists for the Watkins Award which recognizes the nation's top African-American high school male athlete...Helped his high school to an 11-1 record, making an appearance in the 5A Division 1 regional playoffs in 2013...An All-American coming out of Lamar High School and rated one of the top cornerbacks in the nation.

| IIILLS III L TOTALS | | | | | | | | | | |
|---------------------|-------|----------|-------|-------|------|----|-----|-----|-------|---------|
| | Tacki | es | | | | | | | | Special |
| YearGP/GS | Solo | Asst. | Total | Sacks | INTs | PD | TFL | QBH | FF/FR | Teams |
| 2018 (Min)7/0 | 5 | 0 | 5 | 0.0 | 1 | 2 | 1 | 0 | 0/0 | 3 |
| Totals7/0 | 5 | 0 | 5 | 0.0 | 1 | 2 | 1 | 0 | 0/0 | 3 |
| | K | ckoff Re | turns | | | | | | | |
| Year KOR | Yds | Avg | Long | TD | | | | | | |
| 2018 (Min)3 | 85 | 28.3 | 30 | 0 | | | | | | |
| Totals3 | 85 | 28.3 | 30 | 0 | | | | | | |

HILL'S CAREER GAME-BY-GAME (*starts) 2018.....U A OH FF FR INT PD vs. SF - 9/91 1 0.0 0 0 0 0 at GB - 9/16 0 n Λ n n n n Π n Π vs. BUF - 9/23.....0 0 Ω Ω 0.0 Ω Ω Ω Ω Ω at LAR - 9/27......1 0 1 1 0.0 0 Ω Ω 0 Ω at PHI - 10/70 Π Π Λ n n Π n vs. AZ - 10/14......0 0 Ω Ω 0.0 Ω Ω Ω Ω Ω at NYJ - 10/21......3 0 3 0 0.0 Π n n vs. NO - 10/28...... vs. DET - 11/4...... at CHI - 11/18 vs. GB - 11/25 at NE - 12/2 at SEA - 12/10..... vs. MIA - 12/16..... at DET - 12/23...... vs. CHI - 12/30

SINGLE-GAME CAREER HIGHS

| Tackles | 3 at New York Jets, 10/21/18 | 3 |
|---------------------|-------------------------------|---|
| Solo Tackles | 3 at New York Jets, 10/21/18 | 3 |
| Long Kickoff Return | 30 at New York Jets, 10/21/18 | 3 |
| Interceptions | 1 at New York Jets, 10/21/18 | 3 |
| Passes Defensed | 2 at New York Jets, 10/21/18 | 3 |

| HILL'S INTERCEPTION | | |
|----------------------------|-------------|-----------|
| GAME | QB | INT (Yds) |
| at New York Jets, 10/21/18 | Sam Darnold | 1 (2) |
| Total | | 1 (2 |

2018....GP/GS: 7/0.....5 0

69

5 1 0.0

RASHOD HILL

POSITION: Tackle

HEIGHT/WEIGHT: 6-6/313

DOB: 1-12-92

HOMETOWN: Jacksonville, FL

COLLEGE: Southern Mississippi

ACQUIRED: PS 2016
NFL SEASON: 3
VIKINGS SEASON: 3

2018 GP/GS 7/7 Career GP/GS 19/14 Playoffs GP/GS 2/2

/// 19/14 2/2
 Has started 7 games in 2018, matching a career-high set

 4-year letterman and 3-year starter at Southern Miss, where he received 2015 2nd-Team All-Conference USA honors.

OFF THE FIELD Majored in criminal justice at Southern Miss...Full name is Rashod Demontary Hill.

PRO Played in a career high games (11) and started a career-high games (7) in 2017...Started both playoff contests in which he's appeared at RT vs. New Orleans (1/14/10) and at Philadelphia (1/21/18)...Made his NFL debut, subbing at LT, vs. Chicago (1/1/17)...Joined the Vikings 53-man roster from Jacksonville's practice squad on 11/15/16...Dressed but did not see the field vs. Baltimore (9/25/16) after being activated from the Jaguars practice squad on 9/24/16...Joined his hometown team as a rookie free agent on 5/2/16.

2018 Started in place of an injured Riley Reiff at LT at New York (10/21) and vs. Arizona (10/14)...Started at RT at Philadelphia (10/7) before shifting to LT when Riley Reiff exited with an injury...Started at RT at Los Angeles (9/27) and vs. Buffalo (9/23)...Started at RT at Green Bay (9/16) before leaving the game with an ankle injury...Started at RT vs. San Francisco (9/9).

2017 Started 7 games - 6 at RT and 1 at LT - while appearing in 11 games....Started at RT at Philadelphia (1/21/18)...Started at RT in this first career playoff game, vs. New Orleans (1/14/18) in the Divisional Round as the Vikings clinched a berth in the NFC title game for the first time since 2009 with a walk-off victory... Started at RT vs. Chicago (12/31)...Played on offense and ST at Green Bay (12/23)...Started at LT vs. Cincinnati (12/17) a week after making a start at RT, and helped the team clinch the NFC North title...Started at RT and finished the game at LT due to injuries at Carolina (12/10)...Started his 4th consecutive game in relief of Mike Remmers at RT at Atlanta (12/3)...Started at RT at

at Detroit (11/23) on Thanksgving Day...Started his 2nd career game at RT vs. Los Angeles Rams (11/19)...Made his 1st career start, starting at RT for injured Mike Remmers at Washington (11/12) and did not allow a sack...Subbed in for injured Mike Remmers vs. Cleveland (10/29) at Twickenham Stadium in London, England as a part of the NFL's International Series... Subbed in at LT for an injured Riley Reiff vs. Baltimore (10/22)... Active but did not play vs. Green Bay (10/15)...Inactive due to a knee injury at Chicago (10/9) and vs. Detroit (10/1)...Contributed on special teams vs. Tampa Bay (9/24)...Active but did not play at Pittsburgh (9/17) and vs. New Orleans (9/11).

2016 Subbed and saw extended action at LT in his NFL debut vs. Chicago (1/1/17)...Active but did not play at Green Bay (12/24) and vs. Indianapolis (12/18)...Inactive at Jacksonville (12/11), vs. Dallas (12/1), at Detroit (11/24) and vs. Arizona (11/20)...Signed to Minnesota's active roster from the Jaguars practice squad on 11/15...Was active but did not play vs. Baltimore (9/25) after being elevated to the Jaguars 53-man roster from the practice squad on 9/24...Originally signed with Jacksonville as a rookie free agent on 5/2.

COLLEGE 4-year letterman and 3-year starter at LT for the Golden Eagles...Helped lead the nation's 12th-ranked offense, averaging 509.5 yards per game (329.7 passing yards), as a senior in 2015...Earned 2015 2nd-Team All-Conference USA recognition...Started all 12 games for an offense that gained 3,231 passing yards and 1,149 rushing yards as a junior in 2014.

PREP Attended Ed White HS in Jacksonville, FL, where he led the Commanders to the 2010 District 4-4A championship...2-star recruit by Rivals.com and Scout.com.

| HILL'S CAREER GAMES/STARTS Year | |
|----------------------------------|-------|
| Year | GP/GS |
| 2016 (Min) | 1/0 |
| 2017 (Min) | 11/7 |
| Playoffs | 2/2 |
| 2018 (Min) | 7/7 |
| Totals | 19/14 |
| Playoffs | 2/2 |



JAIYN HOLMES

POSITION: Defensive Tackle HEIGHT/WEIGHT: 6-5/283

DOB: 1-25-96

HOMETOWN: Norfolk, VA

COLLEGE: Ohio State

ACOUIRED: Draft 4 (#102) 2018

NFL SEASON: R VIKINGS SEASON: R

2018 GP/GS 3/0

Career GP/GS 3/0

92

Playoffs GP/GS 0/0

 Part of Buckeye's 2014 National Championship team and won Big Ten titles in 2014 and 2017.

- · Teammates at Ohio State with Vikings C Pat Elflein.
- · Attended Lake Taylor HS in Norfolk. Virginia, the same HS as former Vikings LB Marvin Mitchell, current Seahawks CB Mike Tyson and UFC Fighter Brandon Vera.

OFF THE FIELD Majored in family resource management at Ohio State...Son of Tasha Holmes...High school teammates with current Seahawks CB Mike Tyson.

PRO Selected with the 102nd overall choice, the 2nd pick in the 4th round, in 2018...Pick #102 is the same as Kirk Cousins (Washington, 2012)...The 12th Ohio State Buckeye to be drafted by the Vikings.

2018 At New York (10/21), recorded his 1st career sack by bringing down Sam Darnold in the 4th quarter. Also added a QBH...Logged 3 tackles (2 solo) and 1 QBH vs. Arizona (10/14)... Made his NFL debut at Philadelphia (10/7), registering his first career tackle by bringing down Jay Ajayi in the 2nd quarter... Inactive Weeks 1-4.

COLLEGE Was a team captain for the Buckeyes as a senior in 2017...Played in 49 games with 9 starts and totaled 84 tackles, 14 TFL and 5.5 sacks in his career... Was a member of the Buckeyes' 2014 national championship season and was a part of bowl victories over Alabama (Sugar Bowl), Oregon (CFB national championship game), Notre Dame (Fiesta Bowl) and USC (Cotton Bowl)...Named 2-time All-Conference honorable mention.. Member of 2 Big Ten title-winning teams in 2014 and 2017...Appeared in every OSU game for 3 straight seasons from 2015-17 (40 games)...Registered all 9 of his career starts in 2017...Played behind future NFL defensive lineman Joey Bosa and Sam Hubbard early in his career...Chose Ohio State over Florida State and Clemson...Competed in the Senior Bowl prior to the NFL Draft

PREP Attended Lake Taylor in Norfolk, VA and helped the school win its 1st Virginia 4A state championship in 2012, capping off a perfect 15-0 season...High school teammates with current Seahawks CB Mike Tyson...Played in the U.S. Army All-American Bowl...Was a consensus 4-star prospect coming out of high school...Ranked among the Top-100 players in the nation according to 247Sports and Rivals...Also played basketball for 3 years.

HOLMES' NFL TOTALS

2018....GP/GS: 3/0.....4

| | Tackles | | | | | | Special | | | |
|---------------|---------|-------|-------|-------|------|----|---------|-----|-------|-------|
| YearGP/GS | Solo | Asst. | Total | Sacks | INTs | PD | TFL | QBH | FF/FR | Teams |
| 2018 (Min)3/0 | 4 | 1 | 5 | 1.0 | 0 | 0 | 1 | 2 | 0/0 | 0 |
| Total3/0 | 4 | 1 | 5 | 1.0 | 0 | 0 | 1 | 2 | 0/0 | 0 |

HOLMES' SINGLE-GAME CAREER HIGHS

| Total Tackles | 3 | vs. Arizona, 10/14/18 |
|---------------------|---|------------------------------------|
| Solo Tackles | 2 | vs. Arizona, 10/14/18 |
| Quarterback Hurries | 1 | 2x last at New York Jets, 10/21/18 |
| Sacks | 1 | at New York Jets, 10/21/18 |
| Tackles For Loss | 1 | at New York lets 10/21/18 |

| | HOLMES' SACK | | |
|---|----------------------------------|-------------|------|
| | GAME | QB | SACK |
| | at New York Jets, 10/21/18 Total | Sam Darnold | 1.0 |
| 3 | Total | | 1.0 |

| HOLMES' CAREER GAME-BY-GAME (*starts) | | | | | | | | | | |
|---------------------------------------|------|----|-----|-----|----|----|----|-----|----|--|
| 2018U | Α | T | TFL | SK | QH | FF | FR | INT | PD | |
| vs. SF - 9/9IN | ACTI | VE | | | | | | | | |
| at GB - 9/16IN | ACTI | VE | | | | | | | | |
| vs. BUF - 9/23IN | ACTI | VE | | | | | | | | |
| at LAR - 9/27IN | ACTI | VE | | | | | | | | |
| at PHI - 10/71 | 0 | 1 | 0 | 0.0 | 0 | 0 | 0 | 0 | 0 | |
| vs. AZ - 10/142 | 1 | 3 | 0 | 0.0 | 1 | 0 | 0 | 0 | 0 | |
| at NYJ - 10/211 | 0 | 1 | 1 | 1.0 | 1 | 0 | 0 | 0 | 0 | |
| vs. NO - 10/28 | | | | | | | | | | |
| vs. DET - 11/4 | | | | | | | | | | |
| at CHI - 11/18 | | | | | | | | | | |
| vs. GB - 11/25 | | | | | | | | | | |
| at NE - 12/2 | | | | | | | | | | |
| at SEA - 12/10 | | | | | | | | | | |
| vs. MIA - 12/16 | | | | | | | | | | |
| at DET - 12/23 | | | | | | | | | | |
| vs. CHI - 12/30 | | | | | | | | | | |

1 1.0



MIKE HUGHES

POSITION: Cornerback **HEIGHT/WEIGHT:** 5-10/189

DOB: 2-11-97

HOMETOWN: New Bern, NC

COLLEGE: UCF

ACQUIRED: Draft 1 (#30) 2018

NFL SEASON: R
VIKINGS SEASON: R

2018 GP/GS 6/2 Career GP/GS 6/2

21

Playoffs GP/GS 0/0

 Highest-drafted defensive player from UCF in school history at #30 overall and the 2nd selection the Vikings have made in the 1st round from the school - QB Daunte Culpepper at #11 in 1999.

- Key part of UCF going undefeated on the season and topping Auburn in the Chick-fil-a Peach Bowl, ranking #6 in the Associated Press poll to end the season, the highest ranking ever for the Knights.
- Was a 1st-Team selection as a CB and 2nd-Team choice as a return specialist on the 2017 All-American Athletic Conference team and is the only UCF player in school history to score a TD on a punt return, kick return and INT return in a season.

OFF THE FIELD Attended same junior college, Garden City, that former Vikings OT Phil Loadholt did...Comes to the Vikings on a 24-game college win streak and has played on undefeated teams in high school and a pair of college stops - CCCC and UCF.

PRO Placed on IR on 10/16/18 after tearing his ACL vs. Arizona ...Selected with the 30th pick in the 2018 NFL Draft...Is the highest-drafted defensive player in UCF history and the 4th player in school history to go in the 1st round...Was the 3rd CB to be selected in 2018 Draft...Was the 2nd CB selected in the 1st round in Mike Zimmer's tenure as Vikings head coach, joining Trae Waynes (#11, 2015)...Entered the draft as an early entrant, having played 3 seasons in college.

2018 Placed on injured reserve on 10/16 after being diagnosed with a torn ACL...Made 1 solo tackle before exiting with knee injury vs. Arizona (10/14)...Came up with 5 solo tackles and 1 TFL at Philadelphia (10/7) and returned 1 punt for 13 yards...Made his first career start at Los Angeles (9/27), leading the team with 7 total tackles (7 solo) while adding 1 TFL, 1 FF, and 1 STT... Registered 4 tackles (7 solo) while adding 1 TFL, 1 FF, and 1 STT... Registered 4 tackles (1 solo) and returned 3 kicks for 61 yards vs. Buffalo (9/23)...Recorded 1 tackle (1 solo) and returned 1 kickoff for 46 yards at Green Bay (9/16)...Became the first Vikings rookie to record a pick-six in his NFL debut when he intercepted Jimmy Caroppolo and scored against San Francisco (9/9)...Added 3 tackles (3 solo) and 3 passes defensed.

COLLEGE Spent 2017 at UCF, his lone season there, and earned 1st-Team All-American Athletic Conference honors at CB and

2nd-Team honors as a return specialist...Was honored as a 2nd-Team All-American by the Football Writers of America as a kick returner...Ranked #3 in the nation in kickoff return avg. at 31.7. and his 2 KOR TDs ranked tied for #7 in the nation...Played 3 seasons of college football, beginning at North Carolina (2015), Garden City (KS) Community College (2016) and UCF (2017)... Helped UCF to the best season in team history, going 13-0 and winning the Peach Bowl over Auburn...The Knights ended the season #6 in the final AP poll, the highest finish for the school... Scored 4 TDs in his season at UCF, 2 on KORs, 1 PR and an INT return...Scored on a 91-yard KOR vs. Austin Peay (11/4) and on a 95-yard KOR vs. South Florida (11/24), breaking a 42-42 tie in the rivalry game late in the 4th quarter and giving the Knights the lead en route to a win and berth in the AAC title game against Memphis...Returned INT 57 yards for a TD at Maryland (9/23) and took a punt back 66 yards for a score against East Carolina (10/14)...Had 4 INTs on the season to tie for the lead on the club and led the Knights with 11 pass breakups...Ranked 8th on team with 49 tackles...Had INTs against Maryland (9/23) he returned 57 yards in only his 2nd game as a Knight, vs. Memphis (9/30) he took back 35 yards, vs. Uconn (11/11) for 0 yards and vs. USF (11/24) for 0 yards...Blocked a PAT at Cincinnati (10/5)...Notched season-best 8 tackles vs. Memphis (9/30)...In his lone season at Garden City Community College, helped the Broncbusters to the national championship in junior college, topping Arizona Western 25-22 in the El Toro Bowl in Yuma, AZ...Earned National Junior College Athletic Association 1st-Team All-America honors at Garden City and was named Jayhawk Conference Defensive Player of the Year...Had 47 tackles in 11 games and 2 INTs as well as 3 PR TDs on special teams in 2016...Played in 11 games as a true freshman for his home-state UNC Tar Heels in 2015...Had 10 tackles and 3 PD on the season...Returned a kickoff 40 yards as a freshman vs. Miami...UNC lost to Clemson in the ACC title game and went on to face Baylor in the Russel Athletic Bowl.

PREP Led New Bern (NC) High as the club's QB to a 16-0 mark and the 4A state title en route to earning 1st-Team All-State honors by AP...New Bern won state titles in 2012 and 2014... Was MVP of state title game rushing for 106 yards and throwing for 133 and 2 TDs...Ended senior season with 1,537 passing yards and 1,724 rushing with a combined 41 TDs...Rated a 4-star prospect and North Carolina's #13 player by Rivals.com...Was team's punter.

| HUGHES' NFL TOTALS | | | | | | | | | | | |
|----------------------------------|---------|---------|----------|------------|-------|----------------------------------|----------|------------------|------|-------|-----------|
| | | Tackle | !S | | | | | | | | Special |
| YearGP/GS | S | olo | Asst. | Total | Sacks | INTs | PD | TFL | QBH | FF/FR | Teams |
| 2018 (Min)6/2 | | 18 | 3 | 21 | 0.0 | | 3 | 2 | 0 | 1/0 | 0 |
| Totals6/2 | | | 3 | | | | 3 | 2 | | | |
| 10talsb/2 | | 18 | 3 | 21 | 0.0 | 1 | 3 | 2 | 0 | 1/0 | 0 |
| | Punt Re | turns | | | | | к | ickoff Ret | urns | | |
| Year PR | | FC | Yds | Avg | Long | TD | KOR | Yds | Avg | Long | TD |
| 2018 (Min)2 | | 0 | 13 | 6.5 | 13 | • | 4 | 107 | 26.8 | 46 | 0 |
| Totals2 | | 0 | 13 | 6.5 | 13 | . 0 | 4 | 107 | 26.8 | 46 | 0 |
| | | | | | | | | | | | |
| SINGLE-GAME CAREER H | IGHS | | | | | | | | | | |
| Tackles | 7 v | /s. Los | Angele | s, 9/27/1 | 8 | | | | | | |
| Solo Tackles | | | _ | | | | | | | | |
| Interceptions | | | _ | | | | | | | | |
| Int. Return TDs | | | | | | | | | | | |
| | | | | | | | | | | | |
| Long Punt Return | . 13 8 | at Phil | adeipnia | a, 1U///18 | 3 | | | | | | |
| HUGHES' CAREER GAME- | BY-GAME | (*start | s) | | | | | | | | |
| DEFENSE | | | | | | KICK RETURI | | | | | |
| 2018U A | T TFL | | QH F | | NT PD | 2018 | | Yds Avg | Lg | TD | |
| vs. SF - 9/93 0 | 3 0 | 0.0 | 0 0 | | 1 3 | vs. SF - 9/11 | | 0 0.0 | | 0 | |
| at GB - 9/16 0 | 1 0 | 0.0 | 0 0 | | 0 0 | at GB - 9/16 | | 46 46. | | 0 | |
| vs. BUF - 9/231 3 | 4 0 | 0.0 | 0 0 | | 0 0 | vs. BUF - 9/23 at LAR - 9/27 | | 61 20.3 0 0.0 | | 0 | |
| at LAR - 9/27*7 0 | 7 1 | 0.0 | 0 1 | | 0 0 | at PHI - 10/7* | | 0 0.0 | 0 | 0 | |
| at PHI - 10/7*5 0 | 5 1 | 0.0 | 0 0 | | 0 0 | vs. AZ - 10/14 | | 0 0.0 | 0 | 0 | |
| vs. AZ - 10/141 0 | 1 0 | 0.0 | 0 0 | 0 | 0 0 | at NYJ - 10/21 | | | RVE | | |
| at NYJ - 10/21 | | | | | | vs. NO - 10/28 | 3 | | | | |
| vs. NO - 10/28 | | | | | | vs. DET - 11/4 | | | | | |
| vs. DET - 11/4 at CHI - 11/18 | | | | | | at CHI - 11/18 | | | | | |
| vs. GB - 11/25 | | | | | | vs. GB - 11/25 | | | | | |
| at NE - 12/2 | | | | | | at NE - 12/2 | | | | | |
| at SEA - 12/10 | | | | | | at SEA - 12/10 | | | | | |
| vs. MIA - 12/16 | | | | | | vs. MIA - 12/1 | | | | | |
| at DET - 12/23 | | | | | | at DET - 12/23 vs. CHI - 12/3 | | | | | |
| vs. CHI - 12/30 | | | | | | 2018 | | 107 26. | 8 46 | 0 | |
| 2018GP/GS: 6/218 3 | 21 2 | 0.0 | 0 1 | 0 | 1 3 | 2010 | | 107 20. | | ٠ | |
| | | | | • | • | HUGHES' INTE | RCEPTION | | | | |
| PUNT RETURNS | | | | | | GAME | | | QB | | INT (Yds) |
| | s Avg | FC | Lg | TD | | vs. San Fran | | | | | |
| vs. SF - 9/11 0 0 | 0.0 | 0 | 0 | 0 | | Total | | | | | 1 (28) |
| at GB - 9/16 0 0 | 0.0 | 0 | 0 | 0 | | | | | | | |
| vs. BUF - 9/23 1 0 | 0.0 | 0 | 0 | 0 | | HUGHES' TOU | | | | | |
| at LAR - 9/27* 0 0 | 0.0 | 0 | 0 | 0 | | GAME | | | | | |
| at PHI - 10/7*1 13 | 0.0 | 0 | 13 | 0 | | vs. San Frai | | | | | |
| vs. AZ - 10/14 0 0 | 0.0 | 0 | 0 | 0 | | 70tai | | | | | |

| Total1 (1 int) |
|----------------|
| |
| |
| |
| |
| |
| |
| |
| |

at NYJ - 10/21 vs. NO - 10/28 vs. DET - 11/4 at CHI - 11/18 vs. GB - 11/25 at NE - 12/2 at SEA - 12/10 vs. MIA - 12/16 at DET - 12/23 vs. CHI - 12/23

2018......2 13 6.5 0 13 0



DANIFILE HUNTER

POSITION: Defensive End **HEIGHT/WEIGHT:** 6-5/252

DOB: 10-29-94
HOMETOWN: Katy, TX

2018 GP/GS

Career GP/GS 53/24

99

Playoffs GP/GS 3/2

7/7 53/24 3/2

• Tied for 2nd in the NFL with 7.5 sacks through Week 7 of the 2018 season

- Has at least 0.5 sacks in each of the first 7 games of the 2018 season (the only player in the NFL to do so). His 7-game streak of at least 0.5 sacks is the longest active streak in the NFL.
- Became the youngest player in franchise history to lead the team in sacks with 12.5 - the most by an NFL DE and tied for 3rd in the league overall - in 2016.
- Only the 5th player in NFL history to record 31 sacks before turning the age of 24.
- · Born in Jamaica, moved to the United States at age 8.

OFF THE FIELD Name is pronounced Duh-neal...Parents are of Jamaican descent; the family moved to the United States when Danielle was 8 years old...Visited Iceland during the 2017 offseason with teammates DT Linval Joseph and TE Kyle Rudolph as a part of the team's Viking Heritage trip...Majored in sports administration at LSU...Enjoys flying his Inspire 1 drone...During 2016 NFL Draft, he announced the Vikings 4th-round pick, Willie Beavers from Western Michigan, during a community event at Mall of America...Enjoys motor sports and is a car and motor parts enthusiast...Uncle is a Marine.

HONORS Named to 2015 PEWA All-Rookie team.

PRO Signed contract extension on 6/27/18 prior to training camp...Ranks 1st among members of the 2015 NFL Draft class with 33.0 career sacks...Totaled 18.5 sacks in his 1st 2 years, the 5th-most QB drops by a Viking in his 1st 2 seasons with the team...Became the youngest player in franchise history to lead the team in sacks with 12.5, most among NFL DEs in 2016...Owns 2 2-sack performances: vs. Dallas (12/1/16) and vs. Arizona (11/20/16)...Scored his 1st-career TD on a 24-yard fumble recovery at Tennessee (9/11/16), pairing with LB Eric Kendricks (77-yard INT TD) to mark the 6th time in team history TDs were scored by INT and fumble returns in a single game... Gained playing time late in his rookie campaign, posting 3.5 sacks in the final 4 regular season games...Selected to Pro Football Writers of America All-Rookie team in 2015...Was the youngest player in the NFL in 2015, born 10/29/94, celebrating his 21st birthday 3 days before notching his 1st career full sack at Chicago (11/1) against Jay Cutler...The 3rd of 3 defensive players drafted by the Vikings with their opening 3 picks in 2015...The most recent LSU player drafted by the Vikings was DT Henry Thomas in the 3rd round (#72) of 1987 NFL Draft, the beginning of a standout career...Played 5 seasons of football, 2 as a prep and 3 in college, before being selected in the NFL... Drafted in 3rd round (#88) in 2015.

2018 Registered 3 tackles (1 solo), 1 TFL, a career-high 8 QBHs, and 0.5 sacks at New York (10/21), his 7th consecutive game of at least 0.5 of a sack...Extended his sack streak to 6 games by sacking Josh Rosen 2.0 times vs. Arizona (10/14). Also added 5 tackles (3 solo) and 6 QBHs...Notched his 5th straight game with at least one sack at Philadelphia (10/7), catching up with carson Wentz in the 3rd quarter and becoming the 8th player in NFL history to record 30 sacks before turning 24 years old. Finished the day with 2 solo tackles, 2 TFL, 1 sack, and 3 QBHs... Extended his sack streak to 4 straight games by bringing down Jared Goff in the 3rd quarter at Los Angeles (9/27). Added 6 tackles (3 solo) and 4 QBHs...Made 5 tackles (5 solo), 2 TFL, 1 sack and one QBH vs. Buffalo (9/23)...Tallied 6 tackles (4 solo)

NFL SEASON: 4 VIKINGS SEASON: 4

1 sack and 2 QBHs at Green Bay (9/16)...Recorded 5 tackles (1

solo), 3 TFL and 1 sack against San Francisco (9/9).

COLLEGE: LSU

ACQUIRED: D3 (#88) 2015

2017 Started all 16 games in his first full season as a starter with 49 tackles and 7.0 sacks for the league's top-ranked defense...Totaled 6 tackles (5 solo), 2 TFL, a sack and a QBH at Philadelphia (1/21/18)...Wrapped up 4 tackles (2 solo) and 3 QBH in the Vikings Divisional Round win vs. New Orleans (1/14/18)...Tallied 3 tackles (2 solo), 4 QBH and 1 TFL vs. Chicago (12/31) as the Vikings secured the top scoring and yardage defense in the NFL...Made 4 tackles (3 solo) and 4 OBH at Green Bay (12/23) as the Vikings shutout the Packers at Lambeau for the 1st time ever....Wrapped up his 7th sack of the season along with 4 tackles (3 solo) a TFL and 3 OBH vs. Cincinnati (12/17) to help the Vikings win the NFC North title...Registered 1 solo tackle, 1.0 sack, 1 TFL, 3 QBH and a FR at Detroit (11/23) on Thanksgiving Day...Totaled 3 tackles (1 solo) 1.0 sack, his 3rd in 4 games, a QBH and a TFL vs. Los Angeles Rams (11/19)...Recorded 4 solo tackles, 1.0 sack, 1 TFL and 5 QBH at Washington (11/12), extending the Vikings streak of games with a sack to 11 dating back to last season... Contributed 3 tackles (2 solo), a FF and 5 QBH vs. Cleveland (10/29) at Twickenham Stadium in London, England as a part of the NFL's International Series...Registered his 3rd sack of the season, 2 tackles (1 solo), 1 TFL and 1 QBH vs Baltimore (10/22)...Compiled 5 tackles (3 solo), tied his career-high with his first 2 sacks of the year, 2 TFL and 6 QBH vs. Detroit (10/1)...Started his 2nd career game vs. New Orleans (9/11) and recorded 1 tackle and 1 OBH

2016 Combined with Everson Griffen (8.0) and Brian Robison (7.5) - the NFL's only DE trio with 7+ sacks each - for the 2nd-most sacks by DEs (28.0)...Led NFL DEs with 12.5 sacks (3rd overall in the league), becoming the youngest player in franchise history to lead the team in sacks...Totaled 64 tackles (34 solo), 12.5 sacks, 14 TFL, 49 QBHs, 1 FF, 1 FR and 1 PD for the NFL's 3rd-ranked defense (314.9 ypg)...Tallied 5 tackles (1 solo), 0.5 sacks, 1 TFL and 3 QBHs vs. Chicago (1/1/17)...Registered 6 tackles (5 solo), 2 TFL, 1.5 sacks and 4 QBHs at Green Bay (12/24)...Posted 4 tackles (2 solo) and 2 QBHs vs. Indianapolis (12/18)...Recorded 7 tackles (5 solo), 1.0 sack, 1 TFL and 3 QBHs at Jacksonville (12/11)...Matched his single-game career high with 2.0 sacks, totaling 7 tackles (4 solo), 2 TFL and 4 QBHs, vs. Dallas (12/1)...Paired with S Andrew Sendejo to take down Lions QB Matthew Stafford in the 4th quarter, adding 2 tackles and 5 QBHs, at Detroit (11/24)...Totaled 2 tackles, 2.0 sacks, 2 TFL and 3 QBHs, his 1st career 2-sack performance, vs. Arizona (11/20)... Dropped Cardinals QB Carson Palmer on 4th-and-6 with 44 seconds remaining on the game clock to seal a Minnesota victory...Posted 5 tackles (1 solo), 1 TFL, 1.0 sack, 4 QBHs and 1 special teams stop at Washington (11/13)...Tabbed 1 tackle and 4 OBHs vs. Detroit (11/6)...Recorded 2 tackles (1 solo). including 1 TFL, at Chicago (10/31)...Notched 5 tackles (3 solo) at Philadelphia (10/23)...Recorded 3 tackles (1 solo), 1.0 sack, 1 TFL, 1 PD and a career-high-tying 7 QBHs vs. Houston (10/5)... Tallied 2 solo stops vs. NY Giants (10/3)...Posted 5 tackles (1 solo), 1.0 TFL, 1.0 sack and 4 QBHs at Carolina (9/25)...Dropped QB Cam Newton in the Panthers end zone for the Vikings 1st safety since 12/4/2011 (Jared Allen vs. Denver) and the 1st on the road since 10/5/03 (at Atlanta)...Became the 2nd player in team history (Jared Allen, 2009) to produce a safety (Week 3) and return a fumble for a TD (Week 1) in the same season... Recorded 4 tackles (3 solo), including 1 TFL and 1 sack, 2 QBHs and 1 FF vs. Green Bay (9/18)...Scored his 1st-career TD on a 24-yard fumble recovery at Tennessee (9/11)...Paired with LB Eric Kendricks (77-yard INT TD) to mark the 6th time in team history TDs were scored by INT and fumble returns in a single game...Also recorded 4 tackles (3 solo), 1.0 sack, 1 TFL and 5 QBHs against the Titans.

2015 Continued to develop throughout his rookie season, playing his best in the final month of the season...Earned spot on PFWA All-Rookie team...Was 1-of-7 Vikings rookies to start during the season...Ranked 2nd in the NFL for sacks by a rookie with 6.0, trailing only Washington LB Preston Smith... Started 1st career game vs. Kansas City (10/18) and notched 1st shared sack of his career, teaming with Sharrif Floyd to sack Alex Smith...Had season-best 6 tackles and 1.5 sacks vs. Chicago (12/20)...Had 3-game streak late in the regular season when he had a sack in each contest - at Arizona (12/10), vs. Chicago (12/20) and vs. NY Giants (12/27)...Played in 1st career playoff game vs. Seattle (1/10/16), notching 4 tackles in Wild Card Playoff game...Was inactive for a pair of games - vs. Detroit (9/20) and vs. San Diego (9/27).

COLLEGE Full-time starter for the Tigers as a sophomore and junior...Played in 38 games with 23 starts, capping his career with 23 consecutive starts...Had 4.5 sacks and 21.0 tackles for

loss in his career along with 142 tackles...Started all 13 games as a junior...Scored Ione career TD vs. Mississippi State when he picked up a QB Dak Prescott fumble and rumbled 25 yards for the score on the 1st play of the 2nd half...Led LSU with 13 tackles for loss and ranked 10th in the SEC...Keved Tigers defense that led the SEC with 316.8 yards allowed, 164.2 passing vards allowed and ranked #2 in the conference in points allowed at 17.5 points per game...Notched career-best 12 tackles against Auburn...Helped in upset win over #3 Ole Miss with 9 tackles and 2 tackles for loss in the 10-7 victory...Capped college career with 9 tackles against Notre Dame in Music City Bowl...Started 10 of the 13 games he played as a sophomore... Earned 1st start in 4th game of sophomore season against Auburn and never let go of the job...In 1st career start, had 8 tackles against eventual National Champion runner-up Auburn...Had 4 tackles and a sack in Outback Bowl win over lowa...Saw action in 12 games as a freshman...Played primarily on special teams as a freshman.

PREP 4-star recruit at Morton Ranch High in Katy, TX...Helped school earn 1st Class 5A state playoff appearance.

HUNTER'S NEL TOTALS

| | Tackles | | | | | | | | | Special |
|-----------------|---------|-------|-------|-------|------|----|-----|-----|-------|---------|
| YearGP/GS | Solo | Asst. | Total | Sacks | INTs | PD | TFL | QBH | FF/FR | Teams |
| 2015 (Min)14/1 | 24 | 10 | 34 | 6.0 | 0 | 1 | 10 | 25 | 1/0 | 5 |
| Playoffs 1/0 | 2 | 2 | 4 | 0.0 | 0 | 0 | 0 | 8 | 0/0 | 0 |
| 2016 (Min)16/0 | 34 | 30 | 64 | 12.5 | 0 | 1 | 14 | 49 | 1/1 | 2 |
| 2017 (Min)16/16 | 33 | 16 | 49 | 7.0 | 0 | 2 | 12 | 51 | 1/1 | 0 |
| Playoffs2/2 | 7 | 3 | 10 | 1.0 | 0 | 0 | 2 | 4 | 0/0 | 0 |
| 2018 (Min)7/7 | 19 | 13 | 32 | 7.5 | 0 | 0 | 12 | 31 | 0/0 | 0 |
| Total53/24 | 110 | 69 | 179 | 33.0 | 0 | 4 | 48 | 156 | 3/2 | 7 |
| Playoffs3/2 | 9 | 5 | 14 | 1.0 | 0 | 0 | 2 | 12 | 0/0 | 0 |

SINGLE-GAME CAREER HIGHS

| Tackles | 7 | 2x, last at Jacksonville, 12/11/16 |
|------------------|------|------------------------------------|
| Solo Tackles | 5 | 3x, last at Green Bay, 12/24/16 |
| Sacks | .2.0 | 4x, last vs. Arizona, 10/14/18 |
| Tackles For Loss | 0 | vs. San Francisco, 9/9/18 |
| Forced Fumble | 1 | 2x, last vs. Green Bay 9/18/16 |
| Fumble Recovery | 1 | 2x, last at Detroit, 11/23/17 |
| QB Hurries | 8 | at New York Jets, 10/21/18 |

OB HUNTER

Danielle Hunter is off to the best start of his career in 2018, and is currently tied for 2nd in the NFL with 7.5 sacks through Week 7.

TOTAL SACKS - 2018 | NFL

| RIV. | FLATER (TEAPI) | JACNJ |
|------|-----------------------|-------|
| 1. | Aaron Donald (LAR) | 8.0 |
| 2t. | Danielle Hunter (Min) | 7.5 |
| 2t. | Von Miller (Den) | 7.5 |
| 4t. | J.J. Watt (Hou) | 7.0 |
| 4t. | Myles Garret (CLE) | 7.0 |
| 6t. | Bradley Chubb (DEN) | 6.5 |
| 6t. | Chandler Jones (ARI) | 6.5 |
| | | |

HUNTER'S TOUCHDOWNS

| GAME | PLAY |
|----------------------|----------|
| @ Tennessee, 9/11/16 | |
| Total | 1 (1 FR) |
| | |
| HUNTEDIC CAPETY | |

HUNTER'S SAFETY

| GAME | PLAYER | SAFET |
|---------------------|----------------------|-------|
| @ Carolina, 9/25/16 | Cam Newton (sack EZ) | .1 |
| Total | | 1 |

| HUNTER'S SACKS (*playoffs) | | |
|----------------------------|------------------|-------|
| GAME | | |
| vs. Kansas City, 10/18/15 | . Alex Smith | . 0.5 |
| @ Chicago, 11/1/15 | . Jay Cutler | .1.0 |
| @ Oakland, 11/15/15 | . Derek Carr | .1.0 |
| @ Arizona, 12/10/15 | . Carson Palmer | .1.0 |
| vs. Chicago, 12/20/15 | . Jay Cutler | . 1.5 |
| vs. NY Giants, 12/27/15 | . Eli Manning | .1.0 |
| at Tennessee, 9/11/16 | | |
| vs. Green Bay, 9/18/16 | | |
| at Carolina, 9/25/16 | . Cam Newton | . 1.0 |
| vs. Houston, 10/9/16 | . Brock Osweiler | .1.0 |
| at Washington, 11/13/16 | . Kirk Cousins | .1.0 |
| vs. Arizona, 11/20/16 | . Carson Palmer | . 2.0 |
| at Detroit, 11/24/16 | | |
| vs. Dallas, 12/1/16 | | |
| at Jacksonville, 12/11/16 | . Blake Bortles | .1.0 |
| at Green Bay, 12/24/16 | . Aaron Rodgers | . 1.5 |
| vs. Chicago, 1/1/17 | | |
| vs. Detroit, 10/1/17 | | |
| vs. Baltimore, 10/22/17 | | |
| at Washington, 11/12/17 | | |
| vs. LA Rams, 11/19/17 | . Jared Goff | . 1.0 |
| at Detroit, 11/23/17 | | |
| vs. Cincinnati, 12/17/17 | | |
| at Philadelphia, 1/21/18* | . Nick Foles | . 1.0 |
| vs. San Francisco, 9/9/18 | | |
| at Green Bay, 9/16/18 | | |
| vs. Buffalo, 9/23/18 | | |
| at LA Rams, 9/27/18 | | |
| at Philadelphia, 10/7/18 | | |
| vs. Arizona, 10/14/18 | | |
| at New York Jets, 10/21/18 | | |
| Takal . | | 24.0 |

| HUNTER'S CAREER GAME-BY-GAME (*starts) 2017 | | | | | | | 2017U | Α | T | TFL | SK | QH | FF | FR | INT | PD | | | |
|---|--------|--------|--------|------------|--------|----|-------|-----|----|-----------------------------------|----|----|-----|-----|-----|----|----|-----|----|
| 2015U | Α | T | TFL | SK | QH | FF | FR | INT | PD | vs. NO - 9/11*2 | 0 | 2 | 0 | 0.0 | 5 | 0 | 0 | 0 | 0 |
| at SF - 9/141 | 0 | 1 | 0 | 0.0 | 0 | 0 | 0 | 0 | 0 | at PIT - 9/17*1 | 0 | 1 | 0 | 0.0 | 4 | 0 | 0 | 0 | 0 |
| vs. DET - 9/20IN | ACTI | VE | | | | | | | | vs. TB - 9/24*1 | 3 | 4 | 0 | 0.0 | 1 | 0 | 0 | 0 | 0 |
| vs. SD - 9/27IN | ACTI | VE | | | | | | | | vs. DET - 10/1* 3 | 2 | 5 | 2 | 2.0 | 6 | 0 | 0 | 0 | 1 |
| at DEN - 10/40 | 0 | 0 | 0 | 0.0 | 0 | 0 | 0 | 0 | 0 | at CHI - 10/9*2 | 2 | 4 | 1 | 0.0 | 4 | 0 | 0 | 0 | 1 |
| vs. KC - 10/18* 3 | 1 | 4 | 1 | 0.5 | 0 | 1 | 0 | 0 | 0 | vs. GB - 10/15* 2 | 0 | 2 | 1 | 0.0 | 4 | 0 | 0 | 0 | 0 |
| at DET - 10/25 0 | 0 | 0 | 0 | 0.0 | 2 | 0 | 0 | 0 | 0 | vs. BAL - 10/22*1 | 1 | 2 | 1 | 1.0 | 1 | 0 | 0 | 0 | 0 |
| at CHI - 11/11 | 0 | 1 | 1 | 1.0 | 4 | 0 | 0 | 0 | 0 | at CLE - 10/29* 2 | 1 | 3 | 0 | 0.0 | 5 | 1 | 0 | 0 | 0 |
| vs. STL - 11/81 | 1 | 2 | 0 | 0.0 | 3 | 0 | 0 | 0 | 1 | at WAS - 11/12* 4 | 0 | 4 | 1 | 1.0 | 5 | 0 | 0 | 0 | 0 |
| at OAK - 11/152 | 1 | 3 | 1 | 1.0 | 3 | 0 | 0 | 0 | 0 | vs. LAR - 11/19*1 | 2 | 3 | 1 | 1.0 | 1 | 0 | 0 | 0 | 0 |
| vs. GB - 11/221 | 2 | 3 | 1 | 0.0 | 0 | 0 | 0 | 0 | 0 | at DET - 11/23*1 | 0 | 1 | 1 | 1.0 | 3 | 0 | 1 | 0 | 0 |
| at ATL - 11/291 | 0 | 1 | 1 | 0.0 | 1 | 0 | 0 | 0 | 0 | at ATL - 12/3*1 | 1 | 2 | 0 | 0.0 | 0 | 0 | 0 | 0 | 0 |
| vs. SEA - 12/63 | 0 | 3 | 1 | 0.0 | 0 | 0 | 0 | 0 | 0 | at CAR - 12/10*4 | 1 | 5 | 2 | 0.0 | 1 | 0 | 0 | 0 | 0 |
| at AZ - 12/103 | 1 | 4 | 1 | 1.0 | 2 | 0 | 0 | 0 | 0 | vs. CIN - 12/17* 3 | 1 | 4 | 1 | 1.0 | 3 | 0 | 0 | 0 | 0 |
| vs. CHI - 12/205 | 1 | 6 | 2 | 1.5 | 0 | 0 | 0 | 0 | 0 | at GB - 12/23*3 | 1 | 4 | 0 | 0.0 | 4 | 0 | 0 | 0 | 0 |
| vs. NYG - 12/27 2 | 1 | 3 | 1 | 1.0 | 7 | 0 | 0 | 0 | 0 | vs. CHI - 12/31* 2 | 1 | 3 | 1 | 0.0 | 4 | 0 | 0 | 0 | 0 |
| at GB - 1/3/161 | 2 | 3 | 0 | 0.0 | 3 | 0 | 0 | 0 | 0 | 2017GP/GS: 16/1633 | 16 | 49 | 12 | 7.0 | 51 | 1 | 1 | 0 | 2 |
| 2015 GP/GS: 14/124 | 10 | 34 | 10 | 6.0 | 25 | 1 | 0 | 0 | 1 | 2017 PLAYOFFS | | | | | | | | | |
| PLAYOFFS | | | | | | | | | | vs. NO - 1/14/18* . 2 | 2 | 4 | 0 | 0.0 | 3 | 0 | 0 | 0 | 0 |
| vs. SEA - 1/10/16 2 | 2 | 4 | 0 | 0.0 | 8 | 0 | 0 | 0 | 0 | at PHI - 1/21/18*5 | 1 | 6 | 2 | 1.0 | 1 | 0 | 0 | 0 | 0 |
| | | | | | | | | | | 2017GP/GS: 2/27 | 3 | 10 | 2 | 1.0 | 4 | 0 | 0 | 0 | 0 |
| 2016U | Α | T | TFL | SK | QH | FF | FR | INT | PD | 2018U | Α | т | TFL | SK | QH | FF | FR | INT | PD |
| at TN - 9/113 | 1 | 4 | 1 | 1.0 | 5 | 0 | 1 | 0 | 0 | vs. SF - 9/9*1 | 4 | 5 | 3 | 1.0 | 7 | 0 | 0 | 0 | 0 |
| vs. GB - 9/183 | 1 | 4 | 1 | 1.0 | 2 | 1 | 0 | 0 | 0 | at GB - 9/16*4 | 2 | 6 | 1 | 1.0 | 2 | 0 | 0 | 0 | 0 |
| at CAR - 9/251 | 4 | 5 | 1 | 1.0 | 4 | 0 | 0 | 0 | 0 | vs. BUF - 9/23*5 | 0 | 5 | 2 | 1.0 | 1 | 0 | 0 | 0 | 0 |
| vs. NYG - 10/32 | 0 | 2 | 0 | 0.0 | 0 | 0 | 0 | 0 | 0 | at LAR - 9/27*3 | 3 | 6 | 1 | 1.0 | 4 | 0 | 0 | 0 | 0 |
| vs. HOU - 10/91 | 2 | 3 | 1 | 1.0 | 7 | 0 | 0 | 0 | 1 | at PHI - 10/7*2 | 0 | 2 | 2 | 1.0 | 3 | 0 | 0 | 0 | 0 |
| at PHI - 10/233 | 2 | 5 | 0 | 0.0 | 0 | 0 | 0 | 0 | 0 | vs. AZ - 10/14*3 | 2 | 5 | 2 | 2.0 | 6 | 0 | 0 | 0 | 0 |
| at CHI - 10/311 | 1 | 2 | 1 | 0.0 | 0 | 0 | 0 | 0 | 0 | at NYJ - 10/21*1 | 2 | 3 | 1 | 0.5 | 8 | 0 | 0 | 0 | 0 |
| vs. DET - 11/60 | 1 | 1 | 0 | 0.0 | 4 | 0 | 0 | 0 | 0 | vs. NO - 10/28 | | | | | | | | | |
| at WAS - 11/131 | 4 | 5 | 1 | 1.0 | 4 | 0 | 0 | 0 | 0 | vs. DET - 11/4 | | | | | | | | | |
| vs. ARI - 11/202 | 0 | 2 | 2 | 2.0 | 3 | 0 | 0 | 0 | 0 | at CHI - 11/18 | | | | | | | | | |
| at DET - 11/24 0 | 2 | 2 | 0 | 0.5 | 5 | 0 | 0 | 0 | 0 | vs. GB - 11/25 | | | | | | | | | |
| vs. DAL - 12/14 | 3 | 7 | 2 | 2.0 | 4 | 0 | 0 | 0 | 0 | at NE - 12/2 | | | | | | | | | |
| at JAX - 12/115 | 2 | 7 | 1 | 1.0 | 3 | 0 | 0 | 0 | 0 | at SEA - 12/10 | | | | | | | | | |
| vs. IND - 12/182 | 2 | 4 | 0 | 0.0 | 2 | 0 | 0 | 0 | 0 | vs. MIA - 12/16 | | | | | | | | | |
| | | | | | | | | | | , | | | | | | | | | |
| at GB - 12/245 | 1 | 6 | 2 | 1.5 | 4 | 0 | 0 | 0 | 0 | at DET - 12/23 | | | | | | | | | |
| at GB - 12/245 vs. CHI - 1/1/171 | 1 4 | 6 5 | 2 1 | 1.5 0.5 | 4 2 | 0 | 0 | 0 | 0 | at DET - 12/23 vs. CHI - 12/30 | | | | | | | | | |
| | 4 | | | | | | | | | | 13 | 32 | 12 | 7.5 | 31 | 0 | 0 | 0 | 0 |

DOMINATING ENDS

Since Danielle Hunter was drafted in 2015 (Rd. 3, #88), he and teammate Everson Griffen have teamed as one of the most dominant pass rushing duos in the NFL.

2015-17 NFL SACK DUOS

| PLAYERS TEAM | SACKS | |
|----------------------------------|-------|--|
| G. Atkins/C.Dunlap, Cincinnati | 58.0 | |
| E. Griffen/D. Hunter, Minnesota | 57.0 | |
| R. Kerrigan/P. Smith, Washington | 54.0 | |
| M. Addison/K. Short, Carolina | 51.0 | |
| V. Miller/S. Ray, Denver | 47.5 | |
| M. Bennett/C. Avril, Seattle | 45.0 | |

HOT OFF THE EDGE

With a career- and team-high 12.5 sacks, Danielle Hunter ranked 1st among NFL DEs and 3rd in the league overall (tied) in 2016. Since sacks became an official statistic in 1982, Hunter became just the 4th Vikings DE to lead all NFL DEs in a season: Jared Allen in 2009 and 2011, Chris Doleman in 1989 and Doug Martin in 1982. The 22-year-old also became the youngest player in franchise history to lead the team in sacks.

2016 SACKS BY DEs / NFL

| RK. | PLAYER (TEAM) | SACKS |
|-----|-----------------------|-------|
| 1. | Danielle Hunter (Min) | 12.5 |
| 2. | Cliff Avril (Sea) | 11.5 |
| | Cameron Wake (Mia) | 11.5 |
| 4. | Khalil Mack (Oak) | 11.0 |
| 5. | Joey Bosa (Oak) | 9.5 |
| 6. | Frank Clark (Sea) | 9.0 |



GEORGE ILOKA

POSITION: Safety

HEIGHT/WEIGHT: 6-4/225

DOB: 3-31-90

HOMETOWN: Houston, TX

COLLEGE: Boise State
ACQUIRED: FA 2018
NFL SEASON: 7
VIKINGS SEASON: 1

2018 GP/GS 7/2

Career GP/GS 90/78 (83/76 CIN, 7/2 MIN) Playoffs GP/GS 4/3

 Played in seven seasons with the Cincinnati Bengals to begin his career, only missing four games (all in 2015) since taking over a starting role in '13.

• Started all 16 games as the Bengals' FS in '17, ranking third on the team in tackles (79), with one INT and five PDs.

OFF THE FIELD Business Communications major at Boise State. Enjoys dining out, movies and internet shopping. Last name is pronounced "ie (rhymes with 'tie')-LO-kuh."

PRO Led Bengals with 10 total tackes against Cleveland on 10/23/16, a personal single-game high ... Recorded his first career interception by catching a deflected Matt Cassel pass while lying on the turf against Minnesota on 12/22/13 ... Made his first career start at Chicago on 9/8/13, logging four tackles ... Made his first NFL tackle on special teams against Cleveland on 9/16/12 ... Made NFL debut at Baltimore on 9/10/12 ... Signed with the Bengals on 5/10/12... Selected by Cincinnati in the fifth round of the 2012 NFL Draft (167th overall).

2018 Made 3 tackles (1 solo) and had 1 FF on special teams at New York (10/21) in his 2nd consecutive start...Made his 1st start as a Minnesota Viking in place of an injured Andrew Sendejo vs. Arizona (10/14), totaling 6 tackles (5 solo) and 2 ST tackles...Registered 1 solo tackle and 1 ST tackle at Philadelphia (10/7)...Active in Weeks 2-4, contributing on special teams... Made his Vikings debut against San Francisco (9/9), appearing on special teams...Signed with Minnesota on August 22... Released by Cincinnati on August 19.

2017 Started all 16 games ... Finished third on team with 79 tackles, including four TFLs ... Had one INT and five PDs ... His INT came late in fourth quarter on Oct. 8 vs. Buffalo with Bengals holding a one-score lead ... Had season-high eight tackles on Dec. 10 vs. Chicago, including seven solo stops ... Had another seven solo tackles on Nov. 6 at Jacksonville ... Recorded season-high two TFLs on Sept. 14 vs. Houston, both of which came in the fourth quarter of a one-score game.

2016 Started at FS in Games 1-16, with 73 tackles, three INTs, seven PDs and one special teams tackle ... On Oct. 30 vs. Washington in London, intercepted an overthrown Kirk Cousins deep pass at Bengals' 14 in second quarter ... On Nov. 14 at N.Y. Giants, had personal season-high of nine tackles, and intercepted deep Eli Manning pass at Bengals' 12 in fourth quarter ... Personal season-high three PDs Dec. 4 vs. Philadelphia, with one leading to INT by Shawn Williams in fourth quarter ... Logged third INT Dec. 11 at Cleveland, picking off a long Robert Griffin pass from end zone at Cleveland 47 in second quarter and returning to Browns' 26, setting up a FG.

| ILOKA'S INTERCEPTIONS | | |
|-------------------------|--------------------|-----------|
| GAME | QB | INT (YDS) |
| vs. Minnesota, 12/22 | /13 Matt Cassel | 1 (-1) |
| vs. Atlanta, 9/14/14. | Matt Ryan | 2 (42) |
| vs. Jacksonville, 11/2, | /14 Blake Bortles | 1 (16) |
| vs. St. Louis, 11/29/1 | 5Nick Foles | 1 (0) |
| vs. Washington, 10/3 | 30/16 Kirk Cousins | 1 (0) |
| at NY Giants, 11/14/1 | 6 Eli Manning | 1 (0) |
| at Cleveland, 12/11/10 | 6 Robert Griffin | 1 (21) |
| vs. Buffalo, 10/8/17. | Tyrod Taylor | 1 (14) |
| Total | | 9 (92) |
| | | |

2015 Played and started 12 games (Games 1-3, 5-11, 13 and 16) at SS ... Missed Game 4 due to ankle injury and Games 12 and 14-15 (groin) ... Led team in tackles with eight (personal season-high) on Nov. 16 vs. Houston ... On Nov. 29 vs. St. Louis, intercepted a Nick Foles deep pass at Bengals 18 in fourth quarter, and his pass breakup in second quarter enabled an INT by S Reggie Nelson ... Also vs. Rams, stopped RB Todd Gurley for three-yard loss on third down on first St. Louis possession, forcing a punt ... In Wild Card playoff vs. Pittsburgh, recovered a Markus Wheaton fumble at Bengals 47 in second quarter.

2014 Started at SS in Games 1-16 and in Wild Card playoff ... Had 74 tackles in regular season (fourth on team), three INTs (tied for second on team) and 10 PDs (fourth on team) ... On Sept. 14 vs. Atlanta, intercepted two Matt Ryan passes, with 42 return yards ... Led team with eight tackles Sept. 21 vs. Tennessee, and had a PD that led to an INT by DE Robert Geathers ... On Oct. 26 at Baltimore, his coverage of Steve Smith Sr. led to key offensive pass interference penalty in final minute, preserving Cincinnati win ... On Nov. 2 vs. Jacksonville, his end-zone INT against Blake Bortles helped seal victory in fourth quarter, ending a Jaguars drive that had reached Cincinnati 14-yard line.

2013 Started Games 1-16 and Wild Card playoff at SS ... Had one INT, two FFs, a FR and eight PDs ... Made first career start Sept. 8 at Chicago, logging four tackles ... Had big stop in win Sept. 16 vs. PittSburgh, forcing a punt by stopping RB Isaac Redman for one yard on third-and-two play ... Three tackles Oct. 6 vs. New England, and forced an Aaron Dobson fumble (Patriots recovered) ... On Dec. 1 at San Diego, recovered an Antonio Gates fumble at Bengals 18 on game's opening drive, and he forced a Keenan Allen fumble that Bengals recovered in fourth quarter ... Had first career INT Dec. 22 vs. Minnesota, catching deflected ball while lying on turf at Bengals' 25 following mid-air battle for pass.

2012 Rookie played in seven games and in Wild Card playoff ... Inactive for remaining contests ... Had two special teams tackles in regular season, both on Sept. 16 vs. Cleveland.

COLLEGE Played four seasons (2008-11) at Boise State, seeing action in all 53 possible games and starting every game his last three seasons ... Broncos went 50-3 in his four seasons, and from 2008-11, they finished with AP national rankings of No. 11, No. 4, No. 10 and No. 8 ... Started 11 games at FS and two at CB as senior in 2011 as BSU posted 12-1 record, outscoring foes by an average of 44-19 ... Earned All-Mountain West Conference first-team honors from league coaches as a senior and closed career with berth in Senior Bowl ... In 2008, was youngest player in the WAC at 17, and played in every game with five starts for team that went 12-0 before losing to Texas Christian in Poinsettia Bowl.

PREP Attended Kempner High School, where he was an all-league selection and team captain as a senior ... Played primarily WR as a prep junior.

SINGLE-GAME CAREER HIGHS


| Tackles | 10 vs. Cleveland, 10/23/16 |
|-----------------------|------------------------------------|
| Solo Tackles | 8 vs. Cleveland, 10/23/16 |
| Pass Defensed | 3 2x, last vs. PHI Eagles, 12/4/16 |
| Fumble Recovery | 1 vs. SD Chargers, 12/1/13 |
| Forced Fumble | 1 2x. last vs LA Chargers 12/1/13 |
| Special Teams Tackles | 2 vs. Cleveland, 9/16/12 |

| LORA S IN L TOTALS | | | | ackles | | | | | | | | | | | | | | Spec | ial |
|---|---------------|----------|-----|---------------|----------------|-----|------|-------|-------|--|---------------|--------|--------|-----|---------|------|----|------|--------|
| YearG | P/G | | | olo | Ass | at. | Tota | al | Sacks | INTs PD | | TF | | QBH | | FF/F | R | Tear | |
| 2012 (Cin) | | | _ | 0 | | 0 | | D | 0.0 | | | | | 0 | | 0/ | | | 2 |
| Playoffs | | | | 0 | | 0 | | 0 | 0.0 | | | l | | 0 | | 0/ | | | 0 |
| 2013 (Cin)1 | | | | 41 | | 25 | 61 | | 0.0 | | | (| | 0 | | | | | |
| | | | | | | | | | | | | | | | | 2/ | | | 0 |
| Playoffs | | | | 2 | | 0 | | 2 | 0.0 | | | (| | 0 | | | 0 | | 0 |
| 2014 (Cin)1 | | | | 48 | | 16 | 74 | | 0.0 | | | | 2 | 2 | | 0/ | | | 0 |
| Playoffs | | | | 2 | | 3 | | 5 | 0.0 | | | |) | 0 | | 0/ | | | 0 |
| 2015 (Cin)1 | 2/12 | 2 | | 35 | 1 | 12 | 4 | 7 | 0.0 | 1 4 | | 2 | 2 | 1 | | 0/ | 0 | | 0 |
| Playoffs | 1/ | 1 | | 4 | | 1 | | 5 | 0.0 | 0 0 | 1 | | 1 | 0 | | 0/ | 1 | | 0 |
| 2016 (Cin)1 | 6/16 | 5 | | 48 | 2 | !5 | 7 | 3 | 0.0 | 3 7 | | (|) | 0 | | 0/ | 0 | | 1 |
| 2017 (Cin)1 | 6/16 | 5 | | 54 | 2 | !5 | 7 | 9 | 0.0 | 1 5 | | (|) | 0 | | 0/ | 0 | | 1 |
| 2018 (Min) | 7/2 | 2 | | 7 | | 3 | 10 | 0 | 0.0 | 0 0 | | (|) | 0 | | 1/ | 0 | | 3 |
| Total9 | 0/78 | 3 | 2 | 233 | 11 | 16 | 34 | 9 | 0.0 | 9 32 | | 9 | 9 | 3 | | 3/ | 1 | | 7 |
| Playoffs | 4/ | 3 | | 8 | | 4 | 1 | 2 | 0.0 | 0 0 | 1 | | 1 | 0 | | 0/ | /1 | | 0 |
| | | | | | | | | | | | | | | | | | | | |
| | | | | _ / | | | | | | | | | | | | | | | |
| ILOKA'S' CAREER GA 2012U | | T - BY-1 | TFL | E (*sta SK | - | FF | FR | INT | PD | 2014U | Α. | т | TFL | SK | QH | FF | FR | INT | PD |
| at BAL - 9/10/0 | A O | 0 | 0 | 0.0 | QH O | 0 | 0 | 0 | 0 | at BAL - 9/7*4 | A 0 | 4 | 0 | 0.0 | ųn O | 0 | 0 | 0 | 0 |
| vs. CLE - 9/16/ 0 | 0 | 0 | 0 | 0.0 | 0 | 0 | 0 | 0 | 0 | vs. ATL - 9/14*1 | 0 | 1 | 0 | 0.0 | 0 | 0 | 0 | 2 | 3 |
| at WAS - 9/23/0 | 0 | 0 | 0 | 0.0 | 0 | 0 | 0 | 0 | 0 | vs. TEN - 9/21*7 | 1 | 8 | 0 | 0.0 | 0 | 0 | 0 | 0 | 1 |
| at JAX - 9/30/0 | 0 | 0 | 0 | 0.0 | 0 | 0 | 0 | 0 | 0 | at NE - 10/5*5 | 4 | 9 | 0 | 0.0 | 0 | 0 | 0 | 0 | 0 |
| vs. MIA - 10/7/INA | ACTI | VE | | | | | | | | vs. CAR - 10/12*0 | 2 | 2 | 0 | 0.0 | 1 | 1 | 0 | 0 | 1 |
| at CLE - 10/14/ INA | ACTI | VE | | | | | | | | at IND - 10/19*3 | 2 | 5 | 0 | 0.0 | 0 | 0 | 0 | 0 | 0 |
| vs. PIT - 10/21/ 0 | 0 | 0 | 0 | 0.0 | 0 | 0 | 0 | 0 | 0 | vs. BAL - 10/26*2 | 3 | 5 | 0 | 0.0 | 0 | 0 | 0 | 0 | 0 |
| vs. DEN - 11/4/INA | | | | | | | | | | vs. JAX - 11/2*5 | 0 | 5 | 0 | 0.0 | 0 | 0 | 0 | 1 | 2 |
| vs. NYG - 11/11/ 0 | 0 | 0 | 0 | 0.0 | 0 | 0 | 0 | 0 | 0 | vs CLE - 11/6*7 | 1 | 8 | 0 | 0.0 | 1 | 0 | 0 | 0 | 1 |
| at KC - 11/18/ 0 vs OAK - 11/25/ INA | 0 \CTI | 0 | 0 | 0.0 | 0 | 0 | 0 | 0 | 0 | at NO - 11/16*1 at HOU - 11/23*2 | 0 2 | 1 4 | 0 | 0.0 | 0 | 0 | 0 | 0 | 0 1 |
| at SD - 12/2/INA | | | | | | | | | | at. TB - 11/30*1 | 3 | 4 | 0 | 0.0 | 0 | 1 | 1 | 0 | 0 |
| vs. DAL - 12/9/INA | | | | | | | | | | vs. PIT - 12/7 *4 | 2 | 6 | 0 | 0.0 | 0 | 0 | 0 | 0 | 0 |
| at PHI - 12/13/ INA | | | | | | | | | | at CLE - 12/14 *2 | 1 | 3 | 0 | 0.0 | 0 | 0 | 0 | 0 | 0 |
| at PIT - 12/23/ INA | ACTI | VE | | | | | | | | vs. DEN - 12/22*0 | 2 | 2 | 0 | 0.0 | 0 | 0 | 0 | 0 | 1 |
| vs BAL - 12/30/INA | ACTI | VE | | | | | | | | at PIT - 12/28*4 | 3 | 7 | 2 | 0.0 | 0 | 0 | 0 | 0 | 0 |
| | 0 | 0 | 0 | 0.0 | 0 | 0 | 0 | 0 | 0 | 2014 GP/GS: 16/1648 | 26 | 74 | 2 | 0.0 | 2 | 0 | 0 | 3 | 10 |
| PLAYOFFS | • | | • | | • | | | | | PLAYOFFS | - | _ | | | | • | | • | |
| at HOU - 1/5/130 | 0 | 0 | 0 | 0.0 | 0 | 0 | 0 | 0 | 0 | vs. IND - 1/04/15* . 3 | 2 | 5 | 0 | 0.0 | 0 | 0 | 0 | 0 | 0 |
| 2013U | Α | т | TFL | SK | QH | FF | FR | INT | PD | 2015U | Α | т | TFL | SK | QH | FF | FR | INT | PD |
| at CHI - 9/8*3 | 1 | 4 | 0 | 0.0 | 0 | 0 | 0 | 0 | 0 | at OAK - 9/13*1 | 1 | 2 | 0 | 0.0 | 0 | 0 | 0 | 0 | 0 |
| vs. PIT - 9/16*1 | 2 | 3 | 0 | 0.0 | 0 | 0 | 0 | 0 | 0 | vs. SD - 9/20*5 | 0 | 0 | 0 | 0.0 | 0 | 0 | 0 | 0 | 0 |
| vs. GB - 9/22*2 | 1 | 3 | 0 | 0.0 | 0 | 0 | 0 | 0 | 1 | at BAL - 9/27*1 | 1 | 2 | 0 | 0.0 | 0 | 0 | 0 | 0 | |
| at CLE - 9/29*3 | 3 | 6 | 0 | 0.0 | 0 | 0 | 0 | 0 | 1 | vs.KC - 10/04IN | ACTI | VE | | | | | | | |
| vs. NE - 10/6*1 | 2 | 3 | 0 | 0.0 | 0 | 1 | 0 | 0 | 0 | vs. SEA - 10/11*3 | 1 | 4 | 0 | 0.0 | 1 | 0 | 0 | 0 | 1 |
| at BUF - 10/13*4 | 4 | 8 | 0 | 0.0 | 0 | 0 | 0 | 0 | 0 | at BUF - 10/18*4 | 2 | 6 | 0 | 0.0 | 0 | 0 | 0 | 0 | 0 |
| at DET - 10/20* 6 | 1 | 7 | 0 | 0.0 | 0 | 0 | 0 | 0 | 0 | at PIT - 11/1*4 | 0 | 4 | 0 | 0.0 | 0 | 0 | 0 | 0 | 1 |
| vs. NYJ - 10/27*1 | 0 | 1 | 0 | 0.0 | 0 | 0 | 0 | 0 | 0 | vs. CLE - 11/5*4 | 0 | 4 | 0 | 0.0 | 0 | 0 | 0 | 0 | 0 |
| at. MIA - 10/31* 6 at BAL - 11/10* 2 | 0 2 | 6 4 | 0 | 0.0 | 0 | 0 | 0 | 0 | 0 | vs. HOU - 11/16*3 at. ARI - 11/22*4 | 5 0 | 8 4 | 1 0 | 0.0 | 0 | 0 | 0 | 0 | 0 |
| vs. CLE - 11/17*1 | 3 | 4 | 0 | 0.0 | 0 | 0 | 0 | 0 | 1 | vs. STL - 11/29*3 | | | 1 | | 0 | 0 | 0 | 1 | 2 |
| at. SD - 12/1*4 | | 6 | 0 | 0.0 | 0 | 1 | 1 | 0 | 0 | at CLE - 12/06IN | | | | 5.0 | 5 | 3 | 3 | | - |
| | 1 | 3 | | 0.0 | 0 | 0 | 0 | 0 | 0 | vs. PIT - 12/13*1 | | | 0 | 0.0 | 0 | 0 | 0 | 0 | 0 |
| at PIT - 12/15 *4 | | 6 | 0 | 0.0 | 0 | 0 | 0 | 0 | 1 | at SF - 12/20IN | | | | | | | | | |
| vs. MIN - 12/22*1 | 1 | 2 | 0 | 0.0 | 0 | 0 | 0 | 1 | 1 | at. DEN - 12/28IN | | | | | | | | | |
| vs. BAL - 12/29*0 | 0 | 0 | 0 | 0.0 | 0 | 0 | 0 | 0 | 1 | vs BAL - 1/03/16 *2 | 1 | 3 | 0 | 0.0 | 0 | 0 | 0 | 0 | 0 |
| 2013 GP/GS: 16/1641 | 25 | 66 | 0 | 0.0 | 0 | 2 | 1 | 1 | 6 | 2015 GP/GS: 12/1235 | 12 | 47 | 2 | 0.0 | 1 | 0 | 0 | 1 | 4 |
| PLAYOFFS | | | | | | | | | | PLAYOFFS | | | | | | | | | |
| vs. SD - 1/5/14*2 | 0 | 2 | 0 | 0.0 | 0 | 0 | 0 | 0 | 0 | vs. PIT* - 1/9/16* 4 | 1 | 5 | 1 | 0.0 | 0 | 0 | 0 | 0 | 0 |
| | | | | | | | | | | | | | | | | | | | |

| 2016U A | ١ 1 | TFL | SK | QH | FF | FR | INT | PD | 2018U | Α | T | TFL | SK | QH | FF | FR | INT | PD |
|---|---|---|--|----------------|---|--|---|---|------------------|---|----|-----|-----|----|----|----|-----|----|
| at NYJ - 9/11* 2 | 2 4 | 0 | 0.0 | 0 | 0 | 0 | 0 | 0 | vs. SF - 9/90 | 0 | 0 | 0 | 0.0 | 0 | 0 | 0 | 0 | 0 |
| at PIT - 9/18*3 1 | 4 | 0 | 0.0 | 0 | 0 | 0 | 0 | 1 | at GB - 9/160 | 0 | 0 | 0 | 0.0 | 0 | 0 | 0 | 0 | 0 |
| vs. DEN - 9/25*4 |) 4 | 0 | 0.0 | 0 | 0 | 0 | 0 | 0 | vs. BUF - 9/230 | 0 | 0 | 0 | 0.0 | 0 | 0 | 0 | 0 | 0 |
| vs. MIA - 9/29*2 1 | 3 | 1 | 0.0 | 0 | 0 | 0 | 0 | 0 | at LAR - 9/270 | 0 | 0 | 0 | 0.0 | 0 | 0 | 0 | 0 | 0 |
| at DAL - 10/9* 0 1 | 1 | 0 | 0.0 | 0 | 0 | 0 | 0 | 0 | at PHI - 10/71 | 0 | 1 | 0 | 0.0 | 0 | 0 | 0 | 0 | 0 |
| at NE - 10/16*2 1 | 3 | 0 | 0.0 | 0 | 0 | 0 | 0 | 0 | vs. AZ - 10/14*5 | 1 | 6 | 0 | 0.0 | 0 | 0 | 0 | 0 | 0 |
| vs. CLE - 10/23*8 2 | ! 10 | 0 0 | 0.0 | 0 | 0 | 0 | 0 | 0 | at NYJ - 10/21*1 | 2 | 3 | 0 | 0.0 | 0 | 1 | 0 | 0 | 0 |
| vs. WAS - 10/30*.5 |) 5 | 0 | 0.0 | 0 | 0 | 0 | 1 | 1 | vs. NO - 10/28 | | | | | | | | | |
| at NYG - 11/14* 6 | 9 | 0 | 0.0 | 0 | 0 | 0 | 1 | 1 | vs. DET - 11/4 | | | | | | | | | |
| vs. BUF - 11/20*1 0 |) (| 0 | 0.0 | 0 | 0 | 0 | 0 | 0 | at CHI - 11/18 | | | | | | | | | |
| at BAL - 11/27* 2 1 | 3 | 0 | 0.0 | 0 | 0 | 0 | 0 | 0 | vs. GB - 11/25 | | | | | | | | | |
| vs. PHI - 12/4* 2 | 5 | 0 | 0.0 | 0 | 0 | 0 | 0 | 3 | at NE - 12/2 | | | | | | | | | |
| at CLE - 12/11* 2 | 3 | 0 | 0.0 | 0 | 0 | 0 | 1 | 1 | at SEA - 12/10 | | | | | | | | | |
| vs. PIT - 12/18* 2 | 2 4 | 0 | 0.0 | 0 | 0 | 0 | 0 | 0 | vs. MIA - 12/16 | | | | | | | | | |
| at HOU - 12/24*3 | B 6 | 0 | 0.0 | 0 | 0 | 0 | 0 | 0 | at DET - 12/23 | | | | | | | | | |
| vs. BAL - 1/1/17*4 4 | 1 8 | 0 | 0.0 | 0 | 0 | 0 | 0 | 0 | vs. CHI - 12/30 | | | | | | | | | |
| 2016 GP/GS: 16/1648 2 | 5 7 | 3 1 | 0.0 | 0 | 0 | 0 | 3 | 7 | 2018 GP/GS: 7/27 | 3 | 10 | 0 | 0.0 | 0 | 1 | 0 | 0 | 0 |
| | | | | | | | | | | | | | | | | | | |
| | | | | | | | | | | | | | | | | | | |
| 2017U A | 1 | TFL | SK | QН | FF | FR | INT | PD | | | | | | | | | | |
| 2017U A vs. BAL - 9/10*1 | | | SK 0.0 | QH O | FF O | FR O | INT O | PD 0 | | | | | | | | | | |
| | 2 3 | 0 | | | | | | | | | | | | | | | | |
| vs. BAL - 9/10*1 2 | 2 6 | 0 2 | 0.0 | 0 | 0 | 0 | 0 | 0 | | | | | | | | | | |
| vs. BAL - 9/10*1 2 vs. HOU - 9/14*4 2 | ? E | 0 2 0 | 0.0 | 0 | 0 | 0 | 0 | 0 | | | | | | | | | | |
| vs. BAL - 9/10*1 2 vs. HOU - 9/14*4 2 at GB - 9/24*2 2 | ? = = = = = = = = = = = = = = = = = = = | 0 2 0 0 | 0.0 0.0 0.0 | 0 | 0 0 0 | 0 0 0 | 0 0 0 | 0 0 0 | | | | | | | | | | |
| vs. BAL - 9/10*1 22 vs. HOU - 9/14*4 22 at GB - 9/24*2 22 at CLE - 10/1*1 0 | 2 | 0 2 0 0 | 0.0 0.0 0.0 0.0 | 0 0 0 | 0 0 0 0 | 0 0 0 | 0 0 0 0 | 0 0 0 | | | | | | | | | | |
| vs. BAL - 9/10*1 22 vs. HOU - 9/14*4 22 at GB - 9/24*2 22 at CLE - 10/1*1 02 vs. BUF - 10/8*3 22 | 2 3 2 6 2 4 3 1 4 5 | 0 2 0 0 0 | 0.0 0.0 0.0 0.0 0.0 | 0 0 0 0 | 0 0 0 0 | 0 0 0 0 | 0 0 0 0 | 0 0 0 0 | | | | | | | | | | |
| vs. BAL - 9/10*1 vs. HOU - 9/14*4 at GB - 9/24*2 at CLE - 10/1*1 vs. BUF - 10/8*3 at PIT - 10/22*3 1 | 2 6 2 2 2 2 2 2 2 2 2 2 2 2 2 2 2 2 2 2 | 0 2 0 0 0 0 | 0.0 0.0 0.0 0.0 0.0 | 0 0 0 0 0 0 | 0 0 0 0 0 | 0 0 0 0 0 | 0 0 0 0 1 | 0 0 0 0 1 | | | | | | | | | | |
| vs. BAL - 9/10*1 vs. HOU - 9/14*4 at GB - 9/24*2 at CLE - 10/1*1 vs. BUF - 10/8*3 at PIT - 10/22*3 1vs. IND - 10/29*4 1 | 2 | 0 2 0 0 0 0 | 0.0 0.0 0.0 0.0 0.0 0.0 | 0 0 0 0 0 0 0 | 0 0 0 0 0 | 0 0 0 0 0 | 0 0 0 0 1 0 | 0 0 0 0 1 0 | | | | | | | | | | |
| vs. BAL - 9/10*1 2 vs. HOU - 9/14*4 2 at GB - 9/24*2 2 at CLE - 10/1*1 0 vs. BUF - 10/8*3 2 at PIT - 10/22*3 1 vs. IND - 10/29*4 1 at JAX - 11/5*7 0 | 2 | 0 2 0 0 0 0 0 | 0.0 0.0 0.0 0.0 0.0 0.0 0.0 | | 0 0 0 0 0 0 | 0 0 0 0 0 0 | 0 0 0 0 1 0 0 | 0 0 0 0 1 0 1 | | | | | | | | | | |
| vs. BAL - 9/10*1 2 vs. HOU - 9/14*4 2 at CB - 9/24*2 2 at CLE - 10/1*3 1 vs. BUF - 10/22*3 1 at PIT - 10/22*3 1 at JAX - 11/5*7 2 at TEN - 11/12*3 4 | 2 6 2 6 2 4 1 5 1 5 1 7 1 7 | 0 2 0 0 0 0 0 0 | 0.0 0.0 0.0 0.0 0.0 0.0 0.0 0.0 | | 0 0 0 0 0 0 | 0 0 0 0 0 0 | 0 0 0 0 1 0 0 | 0 0 0 0 1 0 1 | | | | | | | | | | |
| vs. BAL - 9/10*1 2 vs. HOU - 9/14*4 2 at GB - 9/24*2 2 at CLE - 10/1*1 1 vs. BUF - 10/8*3 2 at PIT - 10/22*3 1 vs. IND - 10/29*4 1 at JAX - 11/15*7 2 at TEN - 11/12*3 4 at DEN - 11/19*3 3 | 2 3 6 6 6 6 6 6 6 6 6 6 6 6 6 6 6 6 6 6 | 0 2 0 0 0 0 0 0 0 | 0.0 0.0 0.0 0.0 0.0 0.0 0.0 0.0 | | | | 0 0 0 0 1 0 0 0 | 0 0 0 1 0 1 0 1 | | | | | | | | | | |
| vs. BAL - 9/10*1 2 vs. HOU - 9/14*4 2 at GB - 9/24*2 2 at CLE - 10/1*1 0 vs. BUF - 10/8*3 2 at PIT - 10/22*3 1 vs. IND - 10/29*4 1 at JAX - 11/5*7 0 at TEN - 11/12*3 1 vs. CLE - 11/12*3 5 | 2 | 0 2 0 0 0 0 0 0 0 | 0.0 0.0 0.0 0.0 0.0 0.0 0.0 0.0 0.0 | | | | 0 0 0 1 0 0 0 0 | 0 0 0 1 0 1 0 1 1 | | | | | | | | | | |
| vs. BAL - 9/10*1 2 vs. HOU - 9/14*4 2 at GB - 9/24*2 2 at CLE - 10/1*1 2 vs. BUF - 10/8*3 2 at PIT - 10/22*3 1 vs. IND - 10/29*4 1 at JAX - 11/5*7 c at TEN - 11/12*3 4 at DEN - 11/19*3 3 vs. CLE - 11/26*5 1 vs. PIT - 12/4*2 3 | 2 | 0 2 0 0 0 0 0 0 0 1 | 0.0 0.0 0.0 0.0 0.0 0.0 0.0 0.0 0.0 | | 0 0 0 0 0 0 0 0 | 0 0 0 0 0 0 0 0 0 | 0 0 0 1 0 0 0 0 | 0 0 0 1 0 1 0 1 1 0 | | | | | | | | | | |
| vs. BAL - 9/10*1 2 vs. HOU - 9/14*4 2 at GB - 9/24*2 2 at CLE - 10/1*3 2 at PIT - 10/22*3 1 vs. IND - 10/29*4 1 at JAX - 11/5*7 0 at TEN - 11/12*3 4 at DEN - 11/12*3 5 vs. CHI - 12/10*7 1 | 2 | 0 2 0 0 0 0 0 0 0 0 0 | 0.0 0.0 0.0 0.0 0.0 0.0 0.0 0.0 0.0 0.0 | | 0 0 0 0 0 0 0 0 0 | 0 0 0 0 0 0 0 0 0 | 0 0 0 0 1 0 0 0 0 0 | 0 0 0 1 0 1 0 1 1 0 | | | | | | | | | | |
| vs. BAL - 9/10*1 2 vs. HOU - 9/14*4 2 at GB - 9/24*2 2 at CLE - 10/1*1 2 vs. BUF - 10/8*3 2 at PIT - 10/22*4 1 at JAX - 11/5*7 0 at TEN - 11/12*3 4 at DEN - 11/19*3 1 vs. CLE - 11/26*5 1 vs. PIT - 12/4*2 1 at MIN - 12/17*0 0 | 22 | 0 2 0 0 0 0 0 0 0 0 1 0 0 0 0 0 0 0 0 0 | 0.0 0.0 0.0 0.0 0.0 0.0 0.0 0.0 0.0 0.0 | | | 0 0 0 0 0 0 0 0 0 0 | 0 0 0 1 0 0 0 0 0 0 | 0 0 0 1 0 1 0 1 1 0 0 0 1 | | | | | | | | | | |
| vs. BAL - 9/10*1 2 vs. HOU - 9/14*4 2 at CB - 9/24*2 2 at CLE - 10/1*1 0 vs. BUF - 10/8*3 2 at PIT - 10/22*3 1 vs. IND - 10/29*4 1 at JAX - 11/5*7 0 at TEN - 11/12*3 4 at DEN - 11/12*3 5 vs. CLE - 11/26*5 1 vs. PIT - 12/4*2 2 vs. CHI - 12/17*0 0 vs. DET - 12/24*5 1 | 2 | 0 2 2 0 0 0 0 0 0 0 0 0 0 0 0 0 0 0 0 0 | 0.0 0.0 0.0 0.0 0.0 0.0 0.0 0.0 0.0 0.0 | | | | 0 0 0 1 0 0 0 0 0 0 0 | 0 0 0 1 0 1 0 1 1 0 0 0 1 1 0 | | | | | | | | | | |

LONDON CALLING

The NFL has raised the profile of the game internationally in recent years, and in 2013, the Vikings experienced the 1st regular-season game on international soil in club history, a 34-27 victory over the Pittsburgh Steelers. The Vikings have a proud history of playing internationally and were among the ground-breaking teams in the NFL to play overseas, playing the 1st NFL game in London and the 1st NFL game in Sweden. The Vikings defeated the Cleveland Browns in London, 33-16, in 2017 at Twickenham Stadium.



Vikings practice in the shadow of Berlin's Olympic Stadium in the 1993 preseason.

VIKINGS INTERNATIONAL GAMES *preseason 8/6/83* .. London, England^... Minnesota 28, St. Louis 10 8/14/88* . Goteborg, Sweden ... Minnesota 28, Chicago 21 8/7/93* .. Berlin, Germany Minnesota 20, Buffalo 6 8/6/94* .. Tokyo, Japan Minnesota 17, Kansas City 9 9/29/13... London, England^... Minnesota 34, Pittsburgh 27 10/29/17. London, England+ ... Minnesota 33, Cleveland 16





DANNY ISIDORA

POSITION: Guard

HEIGHT/WEIGHT: 6-3/306

DOB: 6-5-94

HOMETOWN: Weston, FL

2018 GP/GS 6/0

Career GP/GS

63

Playoffs GP/GS 0/0

· Was a captain of the Miami Hurricanes as a senior and finished collegiate career with a streak of 39 consecutive games started.

OFF THE FIELD Earned criminology degree as a 5-year senior...Chose Miami over offers from Wisconsin and Florida State...Prounounced iz-uh-DORA.

PRO Appeared in 7 games and made 1st and only career start vs. Cleveland (10/29) at Twickenham stadium in London, England as a part of the NFL's International series...The 4th Hurricane drafted in the 2017 NFL draft out of 9, which marked the most selections from the University of Miami since 2006... Isidora joins his former teammate Stacy Coley as a fellow Minnesota 2017 draft pick...Selected with Vikings 2nd choice in the 5th round (#180 overall).

2018 Stepped in at LG in relief of an injured Tom Compton at New York (10/21)...Contributed on special teams in Weeks 4-6... Did not appear Week 3 vs. Buffalo (9/23)...Appeared on special teams at Green Bay (9/16) and vs. San Francisco (9/9).

2017 Inactive for both playoff contests - at Philadelphia (1/21/18) and vs. New Orleans (1/14/18)...Played on special teams vs. Chicago (12/31)...Played on offense and special teams at Green Bay (12/23) and at Cincinnati (12/17)...Filled in at LG at Carolina (12/10) due to injuries...Active but did not play Weeks 10-13...Made his 1st career NFL start at LG vs. Cleveland (10/29) at Twickenham stadium in London, England as a part of the NFL's International series...Saw 1st extended action as he filled in for injured Jeremiah Sirles at LG vs. Baltimore (10/22)...Made his NFL debut vs. Green Bay (10/15) and saw action on special teams...Inactive Weeks 1-5.

COLLEGE: Miami (FL) ACQUIRED: D5b (#180) 2017

NEL SEASON: 2 VIKINGS SEASON: 2

COLLEGE Started all 13 games at right guard as a senior, extending streak of consecutive games started to 39 to end career...Earned 2nd-Team All-ACC recognition from ACC coaches and 3rd-Team honors from Atlantic Coast Sports Media Association (ACSMA)...Offense averaged 425.9 yards per game in 2016...1 of 4 Miami Hurricanes players to start all 13 games during his junior season...Earned All-ACC Honorable Mention by the coaches in 2015...Helped lead his team to No. 29 national ranking in passing offense (277.4 yards) as a junior while the offensive line was 8th nationally in fewest tackles for loss allowed (4.31 average)...Team tied for 3rd-fewest sacks allowed of any team in ACC (15) in 2015...Started all 13 games at RG for the 1st time as a sophomore in 2014...Played a prominent role on the offensive line for an offensive unit that averaged 431.0 yards of total offense, including 179.9 rushing yards, and 29.9 points per game in the regular season in 2014...Sidelined 1st 10 games of season with foot injury in his redshirt freshman year (2013)...Made collegiate debut in home finale vs. Virginia on 11/23/13...Did not see any action as a true freshman, redshirted to retain eligibility.

PREP 4-star recruit according to ESPN and 3-star recruit according to Rivals and Scout coming out of Cypress Bay HS... No. 13 offensive guard prospect and No. 39 overall prospect in Florida according to ESPN...No. 14 offensive guard prospect and No. 53 overall prospect in Florida according to Rivals as well as No. 51 offensive guard prospect on Scout...Chose Miami over Wisconsin and Florida State.

| ISIDORA'S CAREER GAMES/STARTS | |
|--------------------------------------|-------|
| Year | GP/GS |
| 2017 (Min) | 7/1 |
| 2018 (Min) | 6/0 |
| ISIDDRA'S CAREER GAMES/STARTS Year | 13/1 |
| | |



94

JALEEL JOHNSON

POSITION: Defensive Tackle HEIGHT/WEIGHT: 6-3/316

DOB: 7-12-94

HOMETOWN: Brooklyn, NY

2018 GP/GS 7/1

Career GP/GS 12/1

Playoffs GP/GS 2/0

• Became the 1st player in Montini Catholic history to play in the NFL when he debuted on 10/9/17 at Chicago.

OFF THE FIELD Majored in sociology...1st player in Montini Catholic history to play in the NFL...Born in Brooklyn but raised in the Chicago area.

PRO Appeared in 5 games as a rookie in 2017...Marks the 8th Iowa Hawkeye drafted by the Vikings organization...Selected in the 4th round (109th overall).

2018 Made his 1st career start at New York (10/21), getting in on his 1st career sack and finishing with 4 tackles (2 solo), 1 TFL, 0.5 sacks and 1 QBH...Made 1 assisted tackle vs. Arizona (10/14)...Contributed on defense at Philadelphia (10/7)...Registered an assisted tackle at Los Angeles (9/27)...

COLLEGE: lowa

ACQUIRED: D4a (#109) 2017

NFL SEASON: 2 VIKINGS SEASON: 2

Appeared on defense and special teams vs. Buffalo (9/23)... Added 1 tackle (1 solo) at Green Bay (9/16)...Totaled 2 assisted tackles vs. San Francisco (9/9).

2017 Had 2 tackles in 5 games...Played on defense and special teams at Philadelphia (1/21/18)....Appeared on defense and special teams vs. New Orleans (1/14/18) in his first career playoff game...Played on defense and special teams vs. Chicago (12/31) as the Vikings clinched their 2nd-best record in franchise history...Inactive in Weeks 12-16...Played on defense vs. Los Angeles (11/19) and at Washington (11/12)...Inactive at Cleveland (10/29)...Active but did not play vs. Baltimore (10/22)...Contributed on defense vs. Green Bay (10/15) with 1 solo tackle...Made his NFL debut at Chicago (10/9) and tallied a solo tackle...Inactive Weeks 1-4.

COLLEGE Started the final 27 games of his career in Iowa City at DT, appearing in 47 games total over his 4-year playing career...Recorded at least 1 solo tackle in 23 of his final 27 games...Earned 1st-Team All-Big Ten honors his senior season after totaling 55 total tackles (29 solo), 10 TFL and 8.0 sacks... Awarded the Team Hustle Award...Earned Big Ten Defensive Player of the Week for his role in the Hawkeyes 14-13 upset of No. 2 Michigan, racking up 9 tackles (6 solo), 2 TFL, 1 sack and a safety that gave lowa its 1st points of the game as the Hawkeyes defense held the Wolverines to 201 yards of offense...Received Honorable Mention All-Big Ten honors by the league coaches and media following his junior season... Totaled 45 tackles (22 solo), 5.5 TFL and 4.0 sacks in 14 games, all starts at DT... Assisted with a strong defensive performance against Illinois State as the Hawkeyes allowed just 35 net rushing yards and 231 total yards of offense...Recorded 5 solo tackles and a sack against Iowa State as the Cylcones offense was held to no points and 66 yards of offense in the 2nd half...

Recorded 2 solo tackles in the Hawkeyes 45-16 Rose Bowl loss to Stanford...Received an increased role during his sophomore campaign as he appeared in all 13 games...Recorded 11 tackles (2 solo), 2.5 TFL and a sack on the year...Tallied 3 assisted tackles, a TFL and 0.5 sack in the lowa's loss to Tennessee in the TaxSlayer Bowl...Appeared in 7 games as a redshirt freshman, recording 1 assisted tackle...Appeared in the Hawkeyes Outback Bowl loss to LSU but did not register any statistics... Redshirted in 2012.

PREP Attended St. Joseph's HS for 3 years before graduating from Montini Catholic...Earned prep All-American honors and 1st-team all-state recognition as a senior...Was a team captain and played both offensive and defensive line as his team went 12-2 en route to winning the state championship...Wrestled in high school as well, earning two letters.

JOHNSON'S NFL TOTALS

| | Tackles | | | | | | | | | Special |
|---------------|---------|-------|-------|-------|------|----|-----|-----|-------|---------|
| YearGP/GS | Solo | Asst. | Total | Sacks | INTs | PD | TFL | QBH | FF/FR | Teams |
| 2017 (Min)5/0 | 2 | 0 | 2 | 0.0 | 0 | 0 | 0 | 0 | 0/0 | 0 |
| Playoffs2/0 | 0 | 0 | 0 | 0.0 | 0 | 0 | 0 | 0 | 0/0 | 0 |
| 2018 (Min)7/1 | 3 | 6 | 9 | 0.5 | 0 | 0 | 1 | 1 | 0/0 | 0 |
| Total12/1 | 5 | 6 | 11 | 0.5 | 0 | 0 | 1 | 1 | 0/0 | 0 |
| Dlauoffe 2/0 | 0 | n | n | 0.0 | 0 | 0 | 0 | 0 | 0.00 | n |

SINGLE-GAME CAREER HIGHS

| Tackles | 4 | at | New | York Jets, | 10/21/ | 18 |
|-----------------|----|----|-----|------------|--------|----|
| Solo Tackles | .2 | at | New | York Jets, | 10/21/ | 18 |
| Tackle For Loss | .1 | at | New | York Jets, | 10/21/ | 18 |
| UBH | 1 | at | New | Vork lets | 10/21/ | 18 |

INHNSON'S CARFFR GAMF-RY-GAMF

| JOHNSON'S CAREER GAME | -BY- | GAME | | | | | | | |
|-----------------------|------|------|-----|-----|----|----|----|-----|----|
| 2017U | Α | T | TFL | SK | QH | FF | FR | INT | PD |
| vs. NO - 9/11IN/ | ACTI | VE | | | | | | | |
| at PIT - 9/17IN/ | ACTI | VE | | | | | | | |
| vs. TB - 9/24IN/ | ACTI | VE | | | | | | | |
| vs. DET - 10/1IN/ | ACTI | VE | | | | | | | |
| at CHI - 10/91 | 0 | 1 | 0 | 0.0 | 0 | 0 | 0 | 0 | 0 |
| vs. GB - 10/151 | 0 | 1 | 0 | 0.0 | 0 | 0 | 0 | 0 | 0 |
| vs. BAL - 10/22 DII | ON C | T PL | .AY | | | | | | |
| at CLE - 10/29IN/ | ACTI | VE | | | | | | | |
| at WAS - 11/12 0 | 0 | 0 | 0 | 0.0 | 0 | 0 | 0 | 0 | 0 |
| vs. LAR - 11/19 0 | 0 | 0 | 0 | 0.0 | 0 | 0 | 0 | 0 | 0 |
| at DET - 11/23 IN/ | ACTI | VE | | | | | | | |
| at ATL - 12/3IN/ | ACTI | VE | | | | | | | |
| at CAR - 12/10 IN | ACTI | VE | | | | | | | |
| vs. CIN - 12/17IN | ACTI | VE | | | | | | | |
| at GB - 12/23IN/ | ACTI | VE | | | | | | | |
| vs. CHI - 12/310 | 0 | 0 | 0 | 0.0 | 0 | 0 | 0 | 0 | 0 |
| 2017GP/GS: 5/02 | 0 | 2 | 0 | 0.0 | 0 | 0 | 0 | 0 | 0 |
| 2017 PLAYOFFS | | | | | | | | | |
| vs. NO - 1/14/180 | 0 | 0 | 0 | 0.0 | 0 | 0 | 0 | 0 | 0 |
| at PHI - 1/21/180 | 0 | 0 | 0 | 0.0 | 0 | 0 | 0 | 0 | 0 |

| 2018U | Α | T | TFL | SK | QH | FF | FR | INT | PD |
|------------------|---|---|-----|-----|----|----|----|-----|----|
| vs. SF - 9/90 | 2 | 2 | 0 | 0.0 | 0 | 0 | 0 | 0 | 0 |
| at GB - 9/161 | 0 | 1 | 0 | 0.0 | 0 | 0 | 0 | 0 | 0 |
| vs. BUF - 9/230 | 0 | 0 | 0 | 0.0 | 0 | 0 | 0 | 0 | 0 |
| at LAR - 9/270 | 1 | 1 | 0 | 0.0 | 0 | 0 | 0 | 0 | 0 |
| at PHI - 10/70 | 0 | 0 | 0 | 0.0 | 0 | 0 | 0 | 0 | 0 |
| vs. AZ - 10/140 | 1 | 1 | 0 | 0.0 | 0 | 0 | 0 | 0 | 0 |
| at NYJ - 10/212 | 2 | 4 | 1 | 0.5 | 1 | 0 | 0 | 0 | 0 |
| vs. NO - 10/28 | | | | | | | | | |
| vs. DET - 11/4 | | | | | | | | | |
| at CHI - 11/18 | | | | | | | | | |
| vs. GB - 11/25 | | | | | | | | | |
| at NE - 12/2 | | | | | | | | | |
| at SEA - 12/10 | | | | | | | | | |
| vs. MIA - 12/16 | | | | | | | | | |
| at DET - 12/23 | | | | | | | | | |
| vs. CHI - 12/30 | | | | | | | | | |
| 2018 GP/GS: 7/13 | 6 | 9 | 1 | 0.5 | 1 | 0 | 0 | 0 | 0 |
| | | | | | | | | | |

| JOHNSON'S SACK Game | | |
|----------------------------|-------------|------|
| GAME | QB | SACK |
| at New York Jets, 10/21/18 | Sam Darnold | 0.5 |
| Total | | 0.5 |



NOSUHOL MOT

POSITION: Defensive Tackle HEIGHT/WEIGHT: 6-3/288

DOB: 8-30-84

HOMETOWN: Moss Point, MS

COLLEGE: Southern Mississippi

ACQUIRED: FA 2018 NFL SEASON: 8 VIKINGS SEASON: 5

2018 GP/GS 5/1

Career GP/GS 107/26(40/0-NO, (2/0 MIN, 1/1SEA) 1/1SEA, 66/25-MIN)

96

Playoffs GP/GS 3/0

· Played in NFL Europa, Arena Football League and Canadian Football League before landing a roster spot in 2011 with New Orleans, 5 years after his rookie season in 2006.

· Ranked 5th among NFC DTs with 6.5 sacks in 2014, his career high in sacks.

OFF THE FIELD Majored in coaching and sport administration...Aspires to a career in real estate when his football playing days are over... Has started a non-profit in his hometown of Moss Point, MS that promotes youth education...Has a daughter, Autumn Celeste Johnson...Father works as an electrician in the local shipyards in Mississippi.

PRO Ranks tied for 7th among NFL interior linemen from 2014 to 2017 with 15.0 sacks, the highest total by an undrafted DT in that span...Rejoined the Vikings as a free agent on 9/19/18... Released by Seattle on 9/15/17...Signed with the Seattle Seahawks on 3/23/18...Played in 5th career playoff game when Vikings hosted Seattle in Wild Card matchup (1/10/16)...Found a home on the Vikings line, notching best 2 seasons (2014-15) of his career in Minnesota...Re-signed with the Vikings during the 2015 offseason...Signed with the Vikings as a free agent in 2014 and had a career year, recording 6.5 sacks after entering the season with 5.0 sacks in 40 previous career games...Career took a winding path before finally earning a roster spot with New Orleans, playing in NFL Europa, the Arena Football League and Canadian Football League from 2007-10...Notched his 1st NFL sack against the Vikings in 2011...Originally entered NFL as a rookie free agent with Indianapolis in 2006 but did not see action in an NFL regular season game until 2011.

2018 Logged 4 tackles (2 solo), 2 TFL, 3 QBH and 1 FR at New York (10/21), his 2nd consecutive game with a fumble recovery...Made 1 assisted tackle and recorded his 1st career fumble recovery vs. Arizona (10/14)...Tallied 1 tackle (0 solo) and 3 QBH at Philadelphia (10/7)...Inactive at Los Angeles (9/27)...Contributed 2 tackles (2 solo) and a TFL vs. Buffalo (9/23)...Signed by Minnesota on 9/19/18...Released by Seattle on 9/15/18...Totaled 1 tackle (1 solo) in his first and only start as a Seahawk at Denver (9/9)... Signed with Seattle on 3/23/18.

2017 Made 2 solo tackles at Philadelphia (1/21/18)...Totaled 6 tackles (2 solo) and a QBH in the Vikings Divisional Playoff win vs. New Orleans (1/14/18)...Started a career-high 15 games for the NFL's #1 defense...Recorded 3 solo tackles vs. Chicago (12/31) as the Vikings secured the top scoring and yardage defense in the NFL...Made 1 assisted tackle and 4 OBH at Green Bay (12/23) as the Vikings recorded their 1st shutout since 1993...Compiled 3 solo tackles and 3 QBH vs. Cincinnati (12/17) to help clinch the NFC North title for the 2nd time in his Vikings career...Registered 3 solo tackles and a TFL at Carolina (12/10)...Tallied 2 tackles (1 solo) and a TFL at Atlanta (12/3)... Posted a solo tackle and a QBH at Detroit (11/23)...Contributed 2 assisted tackles vs. Los Angeles (11/19)...Recorded 4 total tackles (2 solo), 7 QBH and a key 3rd down TFL late in the game at Washington (11/12)...Compiled 2 solo tackles, a TFL, a sack and 3 QBH vs. Cleveland (10/29) at Twickenham stadium in London, England as a part of the NFL's International series... Posted 2 tackles (1 solo) his 1st sack of the season, 2 QBH and a TFL vs. Baltimore (10/22)...Turned in 2 assisted tackles and 4 QBH vs. Green Bay (10/15)...Tallied 3 solo tackles at Chicago (10/9)...Contributed 3 tackles (2 solo) and 2 OBH vs. Detroit (10/1)...Posted 2 solo tackles and 2 QBH vs. Tampa Bay (9/24) in his 90th NFL game...Recorded 1 solo tackle at Pittsburgh (9/17)...Started and collected 2 tackles (1 solo) vs. New Orleans (9/11), his former team.

2016 Totaled 26 tackles (16 solo), 6 TFL, 2.0 sacks, 51 QBHs, 1 INT and 1 PD for the NFL's 3rd-ranked defense (314.9 ypg) before being placed on injured reserve (12/20) before being injured in game against the Colts...Tallied 2 tackles (1 solo) and 3 QBHs vs. Indianapolis (12/18)...Registered 3 tackles (2 solo), 1 TFL and 7 QBHs at Jacksonville (12/11)...Recorded 2 tackles (1 solo) and 2 QBHs vs. Dallas (12/1)...Notched 1 solo stop, dropping Cardinals RB David Johnson for a 1-yard loss, and 2 QBHs vs. Arizona (11/20)...Totaled 5 tackles (2 solo) and 4 QBHs at Washington (11/13)...Subbed at DT vs. Detroit (11/6) and at Chicago (10/31)...Notched 1 tackle and 2 OBHs at Philadelphia (10/23)...Tallied 2 solo tackles, 1.0 sack, 1 TFL and a career-hightying 10 QBHs vs. Houston (10/9)...Recorded 2 tackles, 1 TFL and 1 QBH vs. NY Giants (10/3)...Posted 3 tackles (all solo) and his 1st career INT, becoming the 11th Vikings DT to notch a pick and the 1st since Kevin Williams (9/15/13 at Chi.), at Carolina (9/25)...Compiled 5 tackles (2 solo), including 2 TFL and 1.0 sack, and 7 QBHs vs. Green Bay (9/18)...Registered 3 QBHs at Tennessee (9/11).

2015 Started a career-high 8 games and played in all 16 along with Wild Card Playoff game...Helped Vikings claim NFC North title, winning the crown in the regular-season finale at Green Bay (1/3/16), snapping the Packers 4-year streak...Notched 5.5 sacks, trailing his career-high 6.5 set in his 2014 Vikings debut... Started 8 games at DT when Sharrif Floyd would shift to NT in place of injured Linval Joseph...Posted 1st career multi-sack game vs. NY Giants (12/27) when he caught Eli Manning twice... Had career-high 7 tackles vs. St. Louis (11/8), helping hold rookie standout Todd Gurley in check during Vikings OT victory.

2014 Had a breakout season as a reserve with the Vikings after signing as a free agent with the club during the 2014 offseason...Had streak of 4 straight weeks with at least 0.5 sack in a game - vs. Detroit (10/12), at Buffalo (10/19), at Tampa Bay (10/26) and vs. Washington (11/2)...Ranked 5th in NFC for sacks by a DT with 6.5...Started 1st career game against his old teammates at New Orleans (9/21) and later started at Detroit (12/14)...Recorded 6.5 sacks in 16 appearances after entering the season with 5.0 sacks in 40 career games in his 1st 3 seasons...Played a key role in the Vikings defensive transformation, the most improved defense in the NFL in 2014...Started the season with a strip-sack and 2 tackles in opener at St. Louis (9/7)...Notched career-high 5 tackles vs. Carolina (11/30).

2013 Played in 12 games as Saints went 11-5 and earned Wild Card berth in the playoffs...Saw action in Wild Card Playoff win at Philadelphia (1/4/14) and Divisional Game loss to eventual Super Bowl champions Seattle (1/11/14)... Had season-high 4 tackles at Seattle (12/4)...Had a pair of games with a sack - at New England (10/13) and vs. Dallas (11/10).

2012 Had career-high 33 tackles during the season and 2.0 sacks...Had season-high 4 tackles vs. Carolina (12/30)... Notched sacks at Oakland (11/18) and at Dallas (12/23).

2011 Made debut on an NFL regular-season roster for Saints club that went 13-3 and advanced to the NFC Divisional Playoffs...Played in both New Orleans playoff games, a win over Detroit in Wild Card round and loss at San Francisco in Divisional Round...Posted 1st career sack when he caught Christian Ponder at Minnesota (12/18).

2010 Played for Calgary in CFL...Helped Stampeders go 13-5 in regular season before losing in West Final to Saskatchewan... Had 4.0 sacks and 39 tackles.

2009 Saw action in 6 games for Calgary in his CFL debut season, starting all 6 games...Notched 3.0 sacks and 13 tackles... Club advanced to West Final before losing to Saskatchewan.

2008 Played in the Arena Football League with Philadelphia Soul and Grand Rapids Rampage.

2007 Allocated by Colts to NFL Europa's Cologne Centurions... Notched 2.5 sacks...Returned to the United States to go to training camp with Colts...Released on 8/28 in roster cutdown.

2006 Joined Colts as a rookie free agent on 5/9 and waived following preseason on 9/3...Was out of football for rest of 2006 season.

COLLEGE Played final 2 seasons with 12 starts at Southern Miss after transferring from Gulf Coast CC...Named 2nd-Team All-Conference USA as a senior at Southern Miss...Helped Golden Eagles to consecutive 7-5 seasons in 2004 and 2005.

capping each season with victory in New Orleans Bowl, over North Texas and Arkansas State respectively...In 1st career game with Southern Miss, helped upset Nebraska in Lincoln 21-17 in 2004 season opener...Notched 54 tackles as a senior... Earned 2nd-Team NJCAA All-America honors in 2003 at Culf Coast CC and was team's Defensive Line MVP both seasons

PREP Helped Moss Point (MS) High to Class 5A state title in 2000...Played football as a junior and senior, earning All-State and All-Coast honors as a senior...Invited to play in Mississippi state all-star game...Did not play football until junior year.

JOHNSON'S NFL TOTALS

| | Tackles | | | | | | | | |
|-----------------|---------|-------|-------|-------|------|-----|-----|-----|-------|
| YearGP/GS | Solo | Asst. | Total | Sacks | INTs | PBU | TFL | QBH | FF/FR |
| 2011 (NO)13/0 | 11 | 14 | 25 | 1.0 | 0 | 1 | | | 1/0 |
| Playoffs2/0 | 0 | 1 | 1 | 0.0 | 0 | 0 | | | 0/0 |
| 2012 (NO)15/0 | 21 | 12 | 33 | 2.0 | 0 | 0 | | | 0/0 |
| 2013 (NO) 12/0 | 6 | 9 | 15 | 2.0 | 0 | 0 | | | 0/0 |
| Playoffs2/0 | 0 | 1 | 1 | 0.0 | 0 | 0 | | | 0/0 |
| 2014 (Min)16/2 | 21 | 11 | 32 | 6.5 | 0 | 0 | 8 | 30 | 1/0 |
| 2015 (Min)16/8 | 26 | 21 | 47 | 5.5 | 0 | 0 | 10 | 50 | 0/0 |
| Playoffs1/0 | 1 | 1 | 2 | 0.0 | 0 | 0 | 0 | 1 | 0/0 |
| 2016 (Min)14/0 | 16 | 10 | 26 | 2.0 | 1 | 1 | 6 | 51 | 0/0 |
| 2017 (Min)16/15 | 25 | 11 | 36 | 2.0 | 0 | 0 | 5 | 30 | 0/0 |
| Playoff2/2 | 4 | 4 | 8 | 0.0 | 0 | 0 | 0 | 0 | 0/0 |
| 20182/1 | 3 | 1 | 4 | 0.0 | 0 | 0 | 1 | 3 | 0/0 |
| (Sea)1/1 | 1 | 0 | 1 | 0.0 | 0 | 0 | 1 | 0 | 0/0 |
| (Min)4/0 | 5 | 3 | 8 | 0.0 | 0 | 0 | 3 | 6 | 0/2 |
| Totals 107/26 | 132 | 91 | 223 | 21.0 | 1 | 2 | | | 2/2 |
| Playoffs7/2 | 5 | 7 | 12 | 0.0 | 0 | 0 | | 5 | 0/0 |

SINGLE-GAME CAREER HIGHS

| Tackles | 7 | . vs. St. Louis, 11/8/15 |
|------------------|-----|---------------------------------|
| Solo Tackles | 4 | . vs. NY Giants, 12/27/15 |
| Sacks | 2.0 | . vs. NY Giants, 12/27/15 |
| Interception | 1 | . at Carolina, 9/25/16 |
| Pass Break Up | 1 | . 2x, last at Carolina, 9/25/16 |
| Tackles For Loss | 2.0 | . 3x, last at NYJ, 10/21/18 |
| QB Hurries | 10 | . 2x, last vs. Houston, 10/9/16 |
| Forced Fumble | 1 | . 2x, last at St. Louis, 9/7/14 |
| Fumble Recovery | 1 | . 2x, last at NYJ, 10/21/18 |

| JOHNSON'S SACKS | | |
|-------------------------------|----------------------|------|
| GAME | | |
| @ Minnesota, 12/18/11 | . Christian Ponder | 1.0 |
| @ Oakland, 11/189/12 | . Carson Palmer | 1.0 |
| @ Dallas, 12/23/12 | . Tony Romo | 1.0 |
| @ New England, 10/13/13 | . Tom Brady | 1.0 |
| vs. Dallas, 11/10/13 | . Tony Romo | 1.0 |
| @ St. Louis, 9/7/14 | . Shaun Hill | 1.0 |
| vs. New England, 9/14/14 | . Tom Brady | 1.0 |
| vs. Detroit, 10/12/14 | . Matthew Stafford | 1.0 |
| @ Buffalo, 10/19/14 | . Kyle Orton | 1.0 |
| @ Tampa Bay, 10/26/14 | . Mike Glennon | 1.0 |
| vs. Washington, 11/2/14 | . Robert Griffin III | 0.5 |
| @ Miami, 12/21/14 | . Ryan Tannehill | 1.0 |
| vs. San Diego, 9/27/15 | . Philip Rivers | 1.0 |
| @ Detroit, 10/25/15 | . Matthew Stafford | 1.0 |
| vs. Chicago, 12/20/15 | . Jay Cutler | 1.0 |
| vs. NY Giants, 12/27/15 | . Eli Manning | 2.0 |
| @ Green Bay, 1/3/16 | . Aaron Rodgers | 0.5 |
| vs. Green Bay, 9/18/16 | . Aaron Rodgers | 1.0 |
| vs. Houston, 10/9/16 | . Brock Osweiler | 1.0 |
| vs. Baltimore, 10/22/17 | . Joe Flacco | 1.0 |
| vs. Cleveland (UK), 10/29/17. | . DeShone Kizer | 1.0 |
| Total | | 21.0 |
| | | |

JOHNSON'S CAREER GAME-BY-GAME (*starts)

| | | | | | , | | | | |
|--------------------|------|----|-----|-----|----|----|----|-----|----|
| 2011 (NO)U | | | TFL | SK | QН | FF | FR | INT | PD |
| at GB - 9/8IN/ | ACTI | VE | | | | | | | |
| vs. CHI - 9/18IN/ | ACTI | VE | | | | | | | |
| vs. HOU - 9/25IN | ACTI | VE | | | | | | | |
| at JAX - 10/20 | 0 | 0 | 0 | 0.0 | | 0 | 0 | 0 | 0 |
| at CAR - 10/90 | 1 | 1 | 0 | 0.0 | | 0 | 0 | 0 | 0 |
| at TB - 10/161 | 2 | 3 | 1 | 0.0 | | 0 | 0 | 0 | 0 |
| vs. IND - 10/231 | 3 | 4 | 0 | 0.0 | | 1 | 0 | 0 | 0 |
| at STL - 10/302 | 1 | 3 | 0 | 0.0 | | 0 | 0 | 0 | 0 |
| vs. TB - 11/61 | 1 | 2 | 0 | 0.0 | | 0 | 0 | 0 | 0 |
| at ATL - 11/131 | 0 | 1 | 0 | 0.0 | | 0 | 0 | 0 | 0 |
| vs. NYG - 11/28 2 | 2 | 4 | 1 | 0.0 | | 0 | 0 | 0 | 0 |
| vs. DET - 12/4 0 | 0 | 0 | 0 | 0.0 | | 0 | 0 | 0 | 0 |
| at TEN - 12/11 0 | 0 | 0 | 0 | 0.0 | | 0 | 0 | 0 | 1 |
| at MIN - 12/182 | 0 | 2 | 1 | 1.0 | | 0 | 0 | 0 | 0 |
| vs. ATL - 12/260 | 1 | 1 | 0 | 0.0 | | 0 | 0 | 0 | 0 |
| vs. CAR - 1/1/121 | 3 | 4 | 0 | 0.0 | | 0 | 0 | 0 | 0 |
| 2011 GP/GS: 13/011 | 14 | 25 | 3 | 1.0 | | 1 | 0 | 0 | 1 |
| 2011 PLAYOFFS | | | | | | | | | |
| vs. DET - 1/7/12 0 | 0 | 0 | 0 | 0.0 | | 0 | 0 | 0 | 0 |
| at SF - 1/14/12 0 | 1 | 1 | 0 | 0.0 | | 0 | 0 | 0 | 0 |
| TotalsGP/GS: 2/00 | 1 | 1 | 0 | 0.0 | | 0 | 0 | 0 | 0 |

| 2012 (NO)U | Α | T | TFL | SK | QH | FF | FR | INT | PD | 2015 (MIN)U | Α | T | TFL | SK | QH | FF | FR | INT | PD |
|-------------------------------------|------|--------|-----|-----|--------|--------|---------------|---------------|---------------|--|----|-----|-----|-----|----|----|----|-----|----|
| vs. WAS - 9/91 | 0 | 1 | 0 | 0.0 | | 0 | 0 | 0 | 0 | at SF - 9/142 | 0 | 2 | 0 | 0.0 | 0 | 0 | 0 | 0 | 0 |
| at CAR - 9/160 | 0 | 0 | 0 | 0.0 | | 0 | 0 | 0 | 0 | vs. DET - 9/200 | 1 | 1 | 0 | 0.0 | 3 | 0 | 0 | 0 | 0 |
| vs. KC - 9/231 | 1 | 2 | 1 | 0.0 | | 0 | 0 | 0 | 0 | vs. SD - 9/271 | 1 | 2 | 1 | 1.0 | 2 | 0 | 0 | 0 | 0 |
| at GB - 9/301 | 0 | 1 | 0 | 0.0 | | 0 | 0 | 0 | 0 | at DEN - 10/41 | 2 | 3 | 1 | 0.0 | 2 | 0 | 0 | 0 | 0 |
| vs. SD - 10/71 | 1 | 2 | 0 | 0.0 | | 0 | 0 | 0 | 0 | vs. KC - 10/181 | 0 | 1 | 0 | 0.0 | 3 | 0 | 0 | 0 | 0 |
| at TB - 10/212 | 1 | 3 | 0 | 0.0 | | 0 | 0 | 0 | 0 | at DET - 10/25*1 | 2 | 3 | 1 | 1.0 | 4 | 0 | 0 | 0 | 0 |
| at DEN - 10/283 | 0 | 3 | 0 | 0.0 | | 0 | 0 | 0 | 0 | at CHI - 11/1*1 | 0 | 1 | 0 | 0.0 | 4 | 0 | 0 | 0 | 0 |
| vs. PHI - 11/53 | 0 | 3 | 0 | 0.0 | | 0 | 0 | 0 | 0 | vs. STL - 11/8* 3 | 4 | 7 | 0 | 0.0 | 5 | 0 | 0 | 0 | 0 |
| vs. ATL - 11/112 | 1 | 3 | 0 | 0.0 | | 0 | 0 | 0 | 0 | at OAK - 11/15* 0 | 2 | 2 | 0 | 0.0 | 3 | 0 | 0 | 0 | 0 |
| at OAK - 11/182 | 0 | 2 | 1 | 1.0 | | 0 | 0 | 0 | 0 | vs. GB - 11/221 | 2 | 3 | 0 | 0.0 | 3 | 0 | 0 | 0 | 0 |
| vs. SF - 11/250 | 3 | 3 | 0 | 0.0 | | 0 | 0 | 0 | 0 | at ATL - 11/292 | 0 | 2 | 0 | 0.0 | 2 | 0 | 0 | 0 | 0 |
| at ATL - 11/29IN | ACTI | VE | | | | | | | | vs. SEA - 12/6* 3 | 0 | 3 | 1 | 0.0 | 1 | 0 | 0 | 0 | 0 |
| at NYG - 12/90 | 1 | 1 | 0 | 0.0 | | 0 | 0 | 0 | 0 | at AZ - 12/10*3 | 3 | 6 | 1 | 0.0 | 3 | 0 | 0 | 0 | 0 |
| vs. TB - 12/161 | 1 | 2 | 0 | 0.0 | | 0 | 0 | 0 | 0 | vs. CHI - 12/20* 2 | 0 | 2 | 2 | 1.0 | 4 | 0 | 0 | 0 | 0 |
| at DAL - 12/233 | 0 | 3 | 1 | 0.0 | | 0 | 0 | 0 | 0 | vs. NYG - 12/27 4 | 2 | 6 | 2 | 2.0 | 3 | 0 | 0 | 0 | 0 |
| vs. CAR - 12/301 | 3 | 4 | 0 | 0.0 | | 0 | 0 | 0 | 0 | at GB - 1/3/16*1 | 2 | 3 | 1 | 0.5 | 8 | 0 | 0 | 0 | 0 |
| 2012GP/GS: 15/021 | 12 | 33 | 3 | 1.0 | | 0 | 0 | 0 | 0 | 2015GP/GS: 16/826 | 21 | 47 | 10 | 5.5 | 50 | 0 | 0 | 0 | 0 |
| | | | | | | | | | | 2015 PLAYOFFS | | | | | | | | | |
| 2013 (NO)U | Α | T | TFL | SK | QH | FF | FR | INT | PD | vs. SEA - 1/10/161 | 1 | 2 | 0 | 0.0 | 1 | 0 | 0 | 0 | 0 |
| vs. ATL - 9/80 | 1 | 1 | | 0.0 | | 0 | 0 | 0 | 0 | | | | | | | | | | |
| at TB - 9/150 | 0 | 0 | | 0.0 | | 0 | 0 | 0 | 0 | 2016 (MIN)U | Α | Т | TFL | SK | QH | FF | FR | INT | PD |
| vs. ARI - 9/22IN | ACTI | VE | | | | | | | | at TN - 9/110 | 0 | 0 | 0 | 0.0 | 3 | 0 | 0 | 0 | 0 |
| vs. MIA - 9/30IN | ACTI | VE | | | | | | | | vs. GB - 9/182 | 3 | 5 | 2 | 1.0 | 7 | 0 | 0 | 0 | 0 |
| at CHI - 10/60 | 0 | 0 | | 0.0 | | 0 | 0 | 0 | 0 | at CAR - 9/253 | 0 | 3 | 0 | 0.0 | 10 | 0 | 0 | 1 | 1 |
| at NE - 10/131 | 1 | 2 | | 1.0 | | 0 | 0 | 0 | 0 | vs. NYG - 10/32 | 0 | 2 | 1 | 0.0 | 1 | 0 | 0 | 0 | 0 |
| vs. BUF - 10/271 | 1 | 2 | | 0.0 | | 0 | 0 | 0 | 0 | vs. HOU 10/92 | 0 | 2 | 1 | 1.0 | 10 | 0 | 0 | 0 | 0 |
| at NYJ - 11/30 | 0 | 0 | | 0.0 | | 0 | 0 | 0 | 0 | at PHI - 10/23 0 | 1 | 1 | 0 | 0.0 | 2 | 0 | 0 | 0 | 0 |
| vs. DAL - 11/101 | 0 | 1 | | 1.0 | | 0 | 0 | 0 | 0 | at CHI - 10/310 | 0 | 0 | 0 | 0.0 | 0 | 0 | 0 | 0 | 0 |
| vs. SF - 11/170 | 0 | 0 | | 0.0 | | 0 | 0 | 0 | 0 | vs. DET - 11/60 | 0 | 0 | 0 | 0.0 | 0 | 0 | 0 | 0 | 0 |
| at ATL - 11/211 | 2 | 3 | | 0.0 | | 0 | 0 | 0 | 0 | at WAS - 11/13 2 | 3 | 5 | 0 | 0.0 | 4 | 0 | 0 | 0 | 0 |
| at SEA - 12/22 | 2 | 4 | | 0.0 | | 0 | 0 | 0 | 0 | vs. ARI - 11/201 | 0 | 1 | 1 | 0.0 | 2 | 0 | 0 | 0 | 0 |
| vs. CAR - 12/80 | 2 | 2 | | 0.0 | | 0 | 0 | 0 | 0 | at DET - 11/24 0 | 0 | 0 | 0 | 0.0 | 0 | 0 | 0 | 0 | 0 |
| at STL - 12/220 | 0 | 0 | | 0.0 | | 0 | 0 | 0 | 0 | vs. DAL - 12/11 | 1 | 2 | 0 | 0.0 | 2 | 0 | 0 | 0 | 0 |
| at CAR - 12/22 IN | | | | 0.0 | | Ŭ | Ŭ | Ü | Ü | at JAX - 12/112 | 1 | 3 | 1 | 0.0 | 7 | 0 | 0 | 0 | 0 |
| vs. TB - 12/29IN | | | | | | | | | | vs. IND - 12/181 | 1 | 2 | 0 | 0.0 | 3 | 0 | 0 | 0 | 0 |
| 2013GP/GS: 12/06 | 9 | 15 | 0 | 2.0 | | 0 | 0 | 0 | 0 | at GB - 12/24INJ | | | | | | | | | |
| 2013 PLAYOFFS | - | | | | | • | • | • | • | vs. CHI - 1/1/17INJ | | | | | | | | | |
| at PHI - 1/4/14 0 | 1 | 1 | 0 | 0.0 | | 0 | 0 | 0 | 0 | 2016GP/GS: 14/016 | | 26 | 6 | 2.0 | 51 | 0 | 0 | 1 | 1 |
| at SEA - 1/11/14 0 | 0 | 0 | 0 | 0.0 | | 0 | 0 | 0 | 0 | | | | | | | | | | |
| TotalsGP/GS: 2/00 | 1 | 1 | 0 | 0.0 | | 0 | 0 | 0 | 0 | 2017U | Α | т | TFL | SK | QH | FF | FR | INT | PD |
| 2014 (MIN)U | A | Ť | TFL | SK | QH | FF | FR | INT | PD | vs. NO - 9/11*1 | 1 | 2 | 0 | 0.0 | 2 | 0 | 0 | 0 | 0 |
| at STL - 9/72 | 0 | 2 | 1 | 1.0 | 3 | 1 | 0 | 0 | 0 | at PIT - 9/17*1 | 0 | 1 | 0 | 0.0 | 0 | 0 | 0 | 0 | 0 |
| vs. NE - 9/141 | 0 | 1 | 1 | 1.0 | 0 | 0 | 0 | 0 | 0 | vs. TB - 9/24*2 | 0 | 2 | 0 | 0.0 | 2 | 0 | 0 | 0 | 0 |
| at NO - 9/21*2 | 0 | 2 | 0 | 0.0 | 1 | 0 | 0 | 0 | 0 | vs. DET - 10/1* 6 | 2 | 8 | 0 | 0.0 | 2 | 0 | 0 | 0 | 0 |
| vs. ATL - 9/280 | 1 | 1 | 0 | 0.0 | 2 | 0 | 0 | 0 | 0 | at CHI - 10/9*3 | 0 | 3 | 0 | 0.0 | 0 | 0 | 0 | 0 | 0 |
| at GB - 10/22 | 0 | 2 | 0 | 0.0 | 1 | 0 | 0 | 0 | 0 | vs. GB - 10/15*0 | 2 | 2 | 0 | 0.0 | 4 | 0 | 0 | 0 | 0 |
| vs. DET - 10/121 | 0 | 1 | 1 | 1.0 | 4 | 0 | 0 | 0 | 0 | vs. BAL - 10/22*1 | 1 | 2 | 1 | 1.0 | 2 | 0 | 0 | 0 | 0 |
| at BUF - 10/191 | 1 | 2 | 1 | 1.0 | 2 | 0 | 0 | 0 | 0 | at CLE - 10/29*2 | 0 | 2 | 1 | 1.0 | 3 | 0 | 0 | 0 | 0 |
| at TB - 10/261 | 0 | 1 | 1 | 1.0 | 2 | 0 | 0 | 0 | 0 | at WAS - 11/12 2 | 2 | 4 | 1 | 0.0 | 7 | 0 | 0 | 0 | 0 |
| vs. WAS - 11/20 | 1 | 1 | 1 | 0.5 | 2 | 0 | 0 | 0 | 0 | vs. LAR - 11/19* 0 | 2 | 2 | 0 | 0.0 | 0 | 0 | 0 | 0 | 0 |
| at CHI - 11/161 | 0 | 1 | 0 | 0.0 | 2 | 0 | 0 | 0 | 0 | at DET - 11/23*1 | 0 | 1 | 0 | 0.0 | 1 | 0 | 0 | 0 | 0 |
| | _ | _ | - | | | - | | | | | | | 1 | | | | 0 | _ | 0 |
| vs. GB - 11/232 vs. CAR - 11/302 | 0 | 2 5 | 0 | 0.0 | 0 4 | 0 | 0 | 0 | 0 | at ATL - 12/3*1 at CAR - 12/10*3 | 1 | 3 | 1 | 0.0 | 0 | 0 | 0 | 0 | 0 |
| | 3 | | 0 | 0.0 | | 0 | | 0 | | vs. CIN - 12/17* 3 | 0 | 3 | 0 | 0.0 | 3 | 0 | 0 | 0 | 0 |
| vs. NYJ - 12/72 | 1 | 3 | 1 | 0.0 | 1 | 0 | 0 | 0 | 0 | at GB - 12/23*0 | 1 | 1 | 0 | 0.0 | 4 | 0 | 0 | 0 | 0 |
| at DET - 12/14* 0 | 2 | 2 | 0 | 0.0 | 0 | 0 | 0 | 0 | 0 | | | | | | | | | | |
| | 4 | | | | 4 | 0 | 0 | 0 | 0 | vs. CHI - 12/31* 3 | 0 | 3 | 0 | 0.0 | 0 | 0 | 0 | 0 | 0 |
| at MIA - 12/213 | 1 | 4 | 1 | 1.0 | | 0 | 0 | 0 | 0 | 2017 CD/CC-16/16 20 | 12 | /11 | E | 2 0 | 30 | n | n | n | D. |
| vs. CHI - 12/281 | 1 | 2 | 0 | 0.0 | 2 | 0 | 0 | 0 | 0 | 2017GP/GS: 16/1529 | 12 | 41 | 5 | 2.0 | 30 | 0 | 0 | 0 | 0 |
| - | 1 | | | | | 0 1 | 0 0 | 0 0 | 0 0 | 2017 PLAYOFFS | | | | | | | | | |
| vs. CHI - 12/281 | 1 | 2 | 0 | 0.0 | 2 | | | | | 2017 PLAYOFFS vs. NO - 1/14/18* .2 | 4 | 6 | 0 | 0.0 | 1 | 0 | 0 | 0 | 0 |
| vs. CHI - 12/281 | 1 | 2 | 0 | 0.0 | 2 | | | | | 2017 PLAYOFFS | | | | | | | | | |

2018(SEA,MIN)U A T TFL SK QH FF FR at DEN - 9/9*......1 0 1 0 0.0 0 0 RELEASED BY SEATTLE 9/15/18 SIGNED WITH MINNESOTA 9/19/18 at GB - 9/16NOT ON NFL ROSTER Ω Ω at LAR - 9/27.....INACTIVE at PHI - 10/7 0 1 1 0 0.0 3 0 0 0 0 vs. AZ - 10/14...... 0 1 1 0 0.0 0 0 1 0 0 at NYI - 10/21......3 1 4 2 0.0 3 0 1 0 0 vs. NO - 10/28..... vs. DET - 11/4...... at CHI - 11/18 vs. GB - 11/25 at NE - 12/2 at SEA - 12/10..... vs. MIA - 12/16..... at DET - 12/23...... vs CHI - 12/30 2018....GP/GS: 5/1.....6 3 9 3 0.0 6 0 2 0

DENNIS GREEN HONORED WITH RING OF HONOR INDUCTION

The Vikings lost a member of the football family when former Head Coach Dennis Green passed away on July 22, 2016 at the age of 67. Green was with the Vikings from 1992-2001 and led a team that made 8 playoff appearances in his 10 seasons as head coach. The club advanced to the NFC Championship game in 1998 and 2000, but Green's impact was felt as much off the field as on it during his tenure. Green instituted "Community Tuesday" early in his coaching career with the Vikings and the concept spread NFL-wide as a weekly happening dedicated to giving back to communities that NFL franchises call home.

The Vikings will recognize Green's contributions to the franchise on September 23, 2018 vs. Buffalo when he is honored as the newest member of the Vikings Ring of Honor.

"He coached his players hard but he also loved hard

VIKINGS CAREER WINS Bud Grant - 158 Dennis Green - 97

VIKINGS CONSECUTIVE WINNING SEASONS

Bud Grant - 6 (1973-78)

Dennis Green - 5 (1996-00)



"He coached his players hard but he also loved hard. He was a man who loved his family and promoted the value of family time. I learned many life traits from Denny Green and appreciate him as a coach, husband and father. He led by example and was a true asset to our team. I will always remember Denny as a great leader of men. I am deeply saddened by the news. May he rest in peace."

Jake Reed - former Vikings WR





BRFTT JONES



POSITION: Center

HEIGHT/WEIGHT: 6-2/312

DOB: 7-29-91

HOMETOWN: Weyburn, Sask.

COLLEGE: Regina (Canada) **ACQUIRED:** T (NYG) 2018

NFL SEASON: 4
VIKINGS SEASON: 1

2018 GP/GS 7/3

Career GP/GS 37/17 Playoffs GP/GS 1/1

- Started a career-high 13 games for the New York Giants in
- Originally a 2nd-round (16th pick overall) draft choice by the Calgary Stampeders in the 2013 Canadian Football League draft...Signed as a free agent by the Giants on Feb. 11, 2015.

OFF THE FIELD Visited NYFD Engine 22, Ladder 13 with teammates on the 16th anniversary of 9/11 to hear stories and have dinner with the firefighters...During Salute to Service month, played video games at the Quest Diagnostics Training Center against military veterans through the Wounded Warrior Project and led the veterans through a tour of the facility... Joined Giants teammates to offload 1,500 turkeys to the Community Food Bank of N.J. to support families in our local community for Thanksgiving...Attended the Giants annual Jingle Jam holiday party for 600 New Jersey foster children, who each received winter coats, clothes, athletic equipment and enjoyed a night of dancing and activities...Raised awareness for the Community Low Income Centre during the NFL's "My Cause My Cleats" initiative in Week 13 of the 2017 season...Played in the Giants Foundation Golf Invitational with Foundation supporters, team sponsors/clients and teammates.

PRO Acquired by the Vikings via trade in August of 2018... The first Canadian-born player to suit up for the Vikings since WR Nate Burleson...In three seasons with the Ciants Jones played in 30 regular-season games with 14 starts, two at left guard and 12 at center...Also played in one postseason game... Played two seasons for the Calgary Stampeders of the CFL from 2013-2014, where he was regarded as one of the league's best offensive linemen...In 2014 Jones won the CFL's Most Outstanding Offensive Lineman award and was honored as a West Division all-star, CFL all-star and CFLPA all-star... Helped the Stampeders to a 15-3 regular season finish and the Grey Cup Championship...In 2013 was selected as a West Division all-star and awarded the CFL's Most Outstanding Rookie Award.

2018 Appeared on special teams Weeks 4-7...Started at C vs. Buffalo (9/23)...Started at C and snapped for Kirk Cousins as he threw for 428 yards at Green Bay (9/16)...Made his Vikings debut while starting at C vs. San Francisco (9/9).

2017 Played in all 16 games with 13 starts...Helped the Giants gain a season-high 504 yards vs. Philadelphia (12/17) and rush for a season-best 260 yards vs. Washington (12/31)...Beginning with a game vs. the Chargers (10/8), Jones started each of the season's last 12 games at center...Took over at center after Weston Richburg suffered a concussion at Tampa Bay (10/1)... started at left guard at Philadelphia (9/24).

2016 Played in his first 14 NFL games with one start...Made his first start at left guard in place of injured Justin Pugh vs. Cincinnati (11/14), but left in the first quarter with a calf injury...Filled in at left guard after a knee injury to Pugh vs. Philadelphia (11/6)...Other appearances were on special teams and as an extra offensive lineman.

2015 Suffered a knee injury in the preseason and spent the season on injured reserve.

COLLEGE Played four seasons for the University of Regina Rams in Regina, Saskatchewan, Canada...ln 2012, was a finalist for the J.P. Metras Trophy, which goes to the top lineman in CIS, and was named a first-team Canada West and Canadian Interuniversity Sport all-star and was Regina's male athlete of the year...Jones was also named a Canada West and Canadian Interuniversity Sport first-team all-star in 2011...ln both 2011 and 2012 was named Canada West's top student-athlete... Three-time member of the Canadian all-academic team... Played in the 2012 East-West Bowl.

PREP Played high-school football at Weyburn Comprehensive and won 3A-division city championships in both 2007 and 2008...Named the South Division's outstanding offensive lineman at the 2009 Senior Bowl...Also played hockey as a youngster.

| JONES' CAREER GAMES/STARTS | |
|----------------------------|-----------------|
| Year | GP/GS |
| 2015 (NYG) | INJURED RESERVE |
| 2016 (NYG) | 14/1 |
| Playoffs | 1/1 |
| Playoffs 2017 (NYG) | 16/13 |
| 2018 (MIN) | |
| Totals | 37/17 |
| Playoffs | 1/1 |
| | |



LINVAL JOSEPH

POSITION: Defensive Tackle **HEIGHT/WEIGHT:** 6-4/329

DOB: 10-10-88

HOMETOWN: Gainesville, FL

COLLEGE: East Carolina ACQUIRED: FA 2014 NFL SEASON: 9 VIKINGS SEASON: 5

 2018 GP/GS
 Career GP/GS
 Playoffs GP/GS

 6/6
 119/112 (53/46-NYC,66/66-MIN)
 7/7(4/4-NYG,3/3-MIN)

98

*Veteran DT earned Super Bowl XLVI title as a starter with NY

Giants in win over New England to cap the 2011 season.

- Made 41 consecutive starts (including 3 playoff games) before missing Week 7 of the 2018 season with an injury.
- Was born in the U.S. Virgin Islands and moved with his family to Florida when he was 10 years old.

OFF THE FIELD Born in the U.S. Virgin Islands and moved to the U.S. at age 10, settling with his family in Florida...Has a daughter, Elani...Visited Iceland during the 2017 offseason with teammates DE Danielle Hunter and TE Kyle Rudolph as a part of the team's Viking Heritage trip...Active with Open Door Ministry in his home town of Gainesville, FL...Majored in communications at ECU...Has a Maltses-Yorkic cross named Lucky...Was a state-champion weight lifter as a junior in high school...Had his #76 retired at Santa Fe HS during the 2015 offseason.

PRO Selected to the Pro Bowl following the 2016 and 2017 seasons...Named NFC Defensive Player of the Week vs. St. Louis (11/8/15), only the 4th time in Vikings history a DT has been presented the award and the 1st time in his career earning the honor...Signed with the Vikings as an unrestricted free agent in 2014...Starter on Giants run to Super Bowl XLVI title after the 2011 season when the team went from a 9-7 regular season to the Super Bowl win, including road wins in the NFC Divisional Round (at Green Bay) and NFC Championship Game (at San Francisco)...Durable player with 90 starts in 97 career games and has missed only 1 game from 2011-14...Has started all 44 games he's appeared in as a Viking...Originally selected in 2nd round (#46) by Giants in 2010.

HONORS Earned his 1st career Pro Bowl nod following the 2016 season and was selected again after the 2017 season... Voted #76 after the 2016 season and #83 after the 2017 season on the NFL Top 100 list...Selected as 2015 Vikings Defensive MVP...Named NFC Defensive Player of the Week vs. St. Louis (11/8/15).

2018 Was inactive at New York (10/21), snapping a start streak of 41 straight games for Minnesota...Had 4 tackles (2 solo) and 1 QBH vs. Arizona (10/14)...Scored his 1st career TD when he recovered a Carson Wentz fumble and returned it 64 yards for a score at Philadelphia (10/7). Joseph's rumble was the 3rd-longest fumble recovery TD by a DL in Vikings history. Also registered his first sack of the season along with 5 tackles (4 solo) and a QBH...Logged 5 tackles (2 solo) and 2 QBHs at Los Angeles (9/27)...Made 6 tackles (2 solo) vs. Buffalo... Contributed 6 tackles (4 solo) and 1 TFL at Green Bay (9/16)... Recorded 7 tackles (6 solo) and a crucial forced fumble on a goal-line stand against San Francisco (9/9).

2017 Set a career-high with 58 solo tackles while starting all 16 games for the #1-ranked scoring and yardage defense in the NFL, making his 2nd Pro Bowl...Made 5 tackles (3 solo) a TFL and a QBH at Philadelphia (1/21/18)...Led the defensive line with 9 tackles (5 solo) 4 QBH and 1 TFL vs. New Orleans (1/14/18) in the Vikings Divisional Round Playoff win...Recorded a team-high 7 QBH and 6 tackles (2 solo) vs. Chicago (12/31)... Made 6 tackles (4 solo) and 2 QBH at Green Bay (12/23) as the Vikings earned their 1st shutout since 1993...Totaled 4 tackles (3 solo) and 1 QBH vs. Cincinnati (12/17) to help the club win the NFC North title for the 2nd time in 3 seasons...Posted a team-high 8 solo tackles (10 total), 1.0 sack, 1 TFL and 2 QBH at Carolina (12/10)...Contributed 5 tackles (4 solo) at Detroit (11/23) on Thanksgiving Day...Started the 100th game of his

NFL career and posted 4 tackles (2 solo) vs. Los Angeles Rams (11/19)...Recorded 3 tackles (2 solo), a TFL, a sack and 3 QBH vs. Cleveland (10/29) at Twickenham Stadium in London, England as a part of the NFL's International Series...Contributed 5 tackles (1 solo) 2 TFL, 0.5 sacks and 4 QBH vs. Green Bay (10/15)... Tied for the team lead with 6 solo tackles (7 total) and his 1st FR of the season at Chicago (10/9)...Led the team with 11 total tackles (7 solo) vs. Detroit (10/1) and notched his 1st sack of the season along with 1 QBH and TFL...Posted 3 total tackles (2 solo) and 2 QBH vs. Tampa Bay (9/24) in the 100th game of his career.

2016 Earned his 1st career Pro Bowl bid...Became the 1st Vikings DT to record 100 tackles in a season since Henry Thomas (100) in 1991...Totaled 100 tackles (48 solo), 7 TFL, 4.0 sacks, 36 QBHs and 3 FF for the NFL's 3rd-ranked defense (314.9 ypg)...Recorded 7 tackles (2 solo), 1 TFL, 1 sack, 2 QBHs and 1 FF, which was returned 20 yards for a TD by Everson Griffen, vs. Chicago (1/1/17)...Totaled a career-high 15 tackles (8 solo) vs. Indianapolis (12/18)...Registered 5 tackles (2 solo) and 1 QBH, adding a blocked FG, at Jacksonville (12/11)...Led Minnesota's D-linemen with 7 tackles (4 solo) vs. Arizona (11/20)...Totaled 6 tackles (3 solo), 5 QBHs and 1 FF, which led to a Minnesota TD 4 plays later, at Washington (11/13)...Tabbed 5 tackles (2 solo) and 1 QBH vs. Detroit (11/6)...Lined up in the backfield on both Minnesota TDs against the Lions - a 1-yard reception by Kyle Rudolph and a 1-yard rush by Rhett Ellison... Posted 7 tackles (2 solo), 1 TFL, 1 sack and 3 QBHs at Carolina (9/25)...Recorded 8 tackles (5 solo), 1 sack, a career-high-tying 3 TFL and 5 QBHs vs. Green Bay (9/18)...Totaled 8 tackles (6 solo), 1 TFL, 1 sack, 2 QBHs and 1 FR at Tennessee (9/11).

2015 Helped lead stifling Vikings defense that keyed run to NFC North title...Played big role in Vikings ranking #5 in the NFL in scoring defense, allowing 18.9 points per game and ranking #13 in total defense...Named NFC Defensive Player of the Week for performance vs. St. Louis (11/8), the 1st time in his career being selected for the honor...Had a pair of 9-tackle games at Oakland (11/15) and vs. Green Bay (11/22)...Missed 4 games during the regular season but returned to start the Wild Card Playoff game vs. Seattle (1/10/16), his 5th career playoff start.

2014 1 of 3 new starters along the Vikings defensive line in 2014...Started all 16 games after signing with the club as an unrestricted free agent during the offseason...Finished 2nd along the defensive line with 73 tackles, trailing only Everson Griffen (75)...Made his Vikings debut, which included 6 tackles, 1 TFL, 1.0 sack and 4 QB hurries, in the season opening win at St. Louis (9/7)...Helped the Vikings defense become the NFL's most improved in 2014, allowing 7.1 fewer offensive points per game than in 2013...1 of 8 new defensive starters for the Vikings in 2014.

2013 Started 15 games...Part of NVG defense that ranked #12 in the NFL in total defense...Posted career-high 10 tackles at Carolina (9/22)...Notched 7 tackles and a sack against eventual Super Bowl champion vs. Seattle (12/15)...Missed 1 game with injury, inactive vs. Philadelphia (10/6)...Notched sack in a game at Philadelphia (10/27) when he caught Matt Barkley...Shared sack on Cowboys OB Tony Romo at Dallas (9/8).

2012 Started all 16 games for 1st time in career...Ranked 5th on team with 72 tackles...Notched career-high 4.0 sacks... Posted career-best 2.0 sacks at Dallas (10/28)

2011 Moved into full-time starter role with 15 starts and played in 16 games...Opened all 4 playoff games en route to Super Bowl XLVI title...Had career-high 9 solo tackles vs.

Green Bay (12/4)...Had a tackle and TFL in Super Bowl...Had 3 tackles each in opening 3 playoff games of run to the title... Notched 1st career sack on Dolphins QB Matt Moore vs. Miami (10/30/11).

2010 Saw time in 6 games as a rookie, inactive for 10...Had season-best 5 solo stops at Green Bay (12/26)...Played in 1st NFL game vs. Chicago (10/3).

COLLEGE Started 27 of his 41 career games at ECU, opening 9 at NT and 18 at RDE...Earned 1st-Team All-Conference USA

as a senior in 2009...Earned Honorable Mention All-Conference USA as a junior...Scored a rushing TD in 2009 for the Pirates on a 1-yard carry.

PREP Twice named Class AAA All-State and lettered 4 times in football...Earned state title in weightlifting as a junior... Competed in shot put and discus as team advanced to state meet...Holds the school record in the shot put and discus.

IOSEPH'S NFL TOTALS

| | lackies | | | | | | | | |
|-----------------|---------|-------|-------|-------|------|----|-----|-----|-------|
| YearGP/GS | Solo | Asst. | Total | Sacks | INTs | PD | TFL | QBH | FF/FR |
| 2010 (NYG)6/0 | 8 | 3 | 11 | 0.0 | 0 | 0 | | | 0/0 |
| 2011 (NYG)16/15 | 34 | 15 | 49 | 2.0 | 0 | 3 | | | 0/0 |
| Playoffs4/4 | 6 | 5 | 11 | 0.0 | 0 | 0 | | | 0/0 |
| 2012 (NYG)16/16 | 39 | 33 | 72 | 4.0 | 0 | 0 | | | 1/2 |
| 2013 (NYG)15/15 | 51 | 24 | 75 | 3.0 | 0 | 0 | | | 1/1 |
| 2014 (Min)16/16 | 44 | 29 | 73 | 3.0 | 0 | 1 | 7 | 27 | 0/0 |
| 2015 (Min)12/12 | 43 | 28 | 71 | 0.5 | 0 | 2 | 8 | 26 | 1/0 |
| Playoffs1/1 | 4 | 2 | 6 | 0.0 | 0 | 0 | 0 | 1 | 0/0 |
| 2016 (Min)16/16 | 48 | 52 | 100 | 4.0 | 0 | 0 | 7 | 36 | 3/0 |
| 2017 (Min)16/16 | 58 | 35 | 93 | 3.5 | 0 | 0 | 1 | 38 | 0/1 |
| Playoffs2/2 | 8 | 6 | 14 | 0.0 | 0 | 0 | 1 | 2 | 0/0 |
| 2018 (Min)6/6 | 20 | 13 | 33 | 1.0 | 0 | 0 | 2 | 4 | 1/1 |
| Totals119/112 | 345 | 232 | 577 | 21.0 | 0 | 6 | | | 7/5 |
| Playoffs7/7 | 18 | 13 | 31 | 0.0 | 0 | 0 | | | 0/0 |

SINGLE-GAME CAREER HIGHS

| Tackles | 15 | vs. Indianapolis, 12/18/16 |
|------------------|-----|--|
| Solo Tackles | 9 | vs. Green Bay, 12/4/11 |
| Sacks | 2.0 | at Dallas, 10/28/12 |
| Tackles for Loss | 3 | vs. St. Louis, 11/8/15; vs. Green Bay, 9/18/16 |
| Forced Fumble | 1 | 7y Jast vs. San Francisco, 9/9/18 |

Fumble Recovery......1........ 5x, last at Philadelphia, 10/7/18

IOSEPH'S SACKS GAME QBSACK vs. Miami, 10/30/11 Matt Moore 1.0 @ San Francisco, 11/13/11 Alex Smith 1.0 @ San Francisco, 10/14/12...... Alex Smith...........1.0 @ Dallas, 9/8/13 Tony Romo 0.5 @ Philadelphia, 10/27/13....... Matt Barkley......1.0 @ St. Louis, 9/7/14...... Austin Davis1.0 vs. Detroit, 10/12/14 Matthew Stafford 0.5 @ Buffalo, 10/19/14 Kyle Orton 1.0 vs. Chicago, 12/28/14......Jay Cutler............. 0.5 vs. St. Louis, 11/8/15 Nick Foles 0.5 at Tennessee, 9/11/16...... Marcus Mariota..........1.0 vs. Green Bay, 9/18/16...... Aaron Rodgers 1.0 at Carolina, 9/25/16...... Cam Newton 1.0 vs. Chicago, 1/1/17 Matt Barkley 1.0 vs. Detroit, 10/1/17...... Matthew Stafford.......1.0 vs. Green Bay, 10/15/17..... Brett Hundley 0.5 vs. Cleveland (UK), 10/29/17..... DeShone Kizer 1.0 at Philadelphia, 10/7/18 Carson Wentz 1.0

| JOSEPH'S TOUCHDOWN | |
|--------------------------|----------|
| GAME | PLAY |
| at Philadelphia, 10/7/18 | .64 FR |
| Total | 1 (1 FR) |

CENTURY CLUB

According to coaches stats, Linval Joseph registered career highs in tackles (100) and sacks (4, tied) in 2016, becoming just the 5th DT in franchise history, and 1st since Henry Thomas in 1991, to total at least 100 tackles and 4.0 sacks in a season. Alan Page accomplished the feat a team-record 6 times from 1972-77.

VIKINGS DTS WITH 100+ TACKLES AND 4.0+ SACKS IN A SEASON PLAYER SEASONS YEARS Alan Page 6 1972-77 James White 2 1980-81 Charlie Johnson 1 1984 Henry Thomas 2 1990-91 Linval Joseph 1 2016

INTERIOR FORCE

Linval Joseph was a dominant force on the Vikings defense in 2016, ranking 2nd in total tackles (77) and 3rd in solo stops (37) among interior defensive linemen in the NFL, according to league statistics. Joseph continued that success in 2017, ranking 2nd in total tackles (68) and solo tackles (38)

TOTAL TACKLES / NFL DTs / 2017 RK PLAYER (TEAM).......TOTAL TACKLES

| 1. | Damon Harrison (NYG) | 76 |
|-----|-------------------------------|--------------|
| 2. | Linval Joseph (Min) | 68 |
| 3. | Jurrell Casey (TEN) | 60 |
| 4t. | Michael Brockers (LAR) | 55 |
| 4t. | Kenny Clark (GB) | 55 |
| 4t. | Grady Jarrett (ATL) | |
| | SOLO TACKLES / NFL DTs / 2017 | |
| RK | PLAYER (TEAM) | SOLO TACKLES |
| 1. | Jurrell Casey (TEN) | 40 |
| 2. | Linval Joseph (Min) | 38 |
| 3. | Bennie Logan (KC) | 34 |

Michael Pierce (BAL)32

4

| JOSEPH'S VIKINGS C | ARE | ER (| SAM | E-BY-G | AME (| *star | ts) | | | 2017U A T TFL SK QH FF FR INT P |
|-------------------------------------|--------|---------------|----------|------------------|---------|---------|----------------|----------|----------------|--|
| 2014U | Α | T | TFL | SK | QH | FF | FR | INT | PD | vs. NO - 9/11*4 2 6 0 0.0 3 0 0 0 |
| at STL - 9/7* 5 | 1 | 6 | 1 | 1.0 | 4 | 0 | 0 | 0 | 0 | at PIT - 9/17* 6 2 8 0 0.0 5 0 0 0 |
| vs. NE - 9/14*1 | 3 | 4 | 0 | 0.0 | 1 | 0 | 0 | 0 | 0 | vs. TB - 9/24* 2 1 3 0 0.0 2 0 0 0 |
| at NO - 9/21*3 | 0 | 3 | 1 | 0.0 | 2 | 0 | 0 | 0 | 0 | vs. DET - 10/1* 7 4 11 1 1.0 1 0 0 0 |
| vs. ATL - 9/28* 5 | 1 | 6 | 0 | 0.0 | 2 | 0 | 0 | 0 | 0 | at CHI - 10/9*6 1 7 0 0.0 0 0 1 0 0 |
| at GB - 10/2* 3 | 2 | 5 | 0 | 0.0 | 0 | 0 | 0 | 0 | 0 | vs. GB - 10/15*1 4 5 2 0.5 4 0 0 0 |
| vs. DET - 10/12* 2 | 6 | 8 | 1 | 0.5 | 6 | 0 | 0 | 0 | 0 | vs. BAL - 10/22* 3 |
| at BUF - 10/19* 1 | 1 | 2 | 1 | 1.0 | 1 | 0 | 0 | 0 | 0 | at CLE - 10/29*2 1 3 1 1.0 3 0 0 0 |
| at TB - 10/26* 3 | 2 | 5 | 0 | 0.0 | 1 | 0 | 0 | 0 | 0 | at WAS - 11/12* 3 |
| vs. WAS - 11/2*1 | 1 | 2 | 0 | 0.0 | 2 | 0 | 0 | 0 | 0 | vs. LAR - 11/19* 2 2 4 0 0.0 0 0 0 0 |
| at CHI - 11/16* 3 | 1 | 4 | 0 | 0.0 | 0 | 0 | 0 | 0 | 0 | at DET - 11/23* 4 1 5 0 0.0 0 0 0 0 |
| vs. GB - 11/23* 3 | 4 | 7 | 1 | 0.0 | 0 | 0 | 0 | 0 | 0 | at ATL - 12/3*1 2 3 0 0.0 2 0 0 0 |
| vs. CAR - 11/30* 3 | 1 | 4 | 1 | 0.0 | 1 | 0 | 0 | 0 | 1 | at CAR - 12/10*8 2 10 1 1.0 2 0 0 0 |
| vs. NYJ - 12/7* 2 | 0 | 2 | 0 | 0.0 | 0 | 0 | 0 | 0 | 0 | vs. CIN - 12/17* 3 1 4 0 0.0 1 0 0 0 |
| at DET - 12/14* 4 | 2 | 6 | 0 | 0.0 | 2 | 0 | 0 | 0 | 0 | at GB - 12/23*4 2 6 0 0.0 2 0 0 0 |
| at MIA - 12/21* 4 | 2 | 6 | 0 | 0.0 | 4 | 0 | 0 | 0 | 0 | vs. CHI - 12/31* 2 4 6 0 0.0 7 0 0 0 |
| vs. CHI - 12/28*1 | 2 | 3 | 1 | 0.5 | 1 | 0 | 0 | 0 | 0 | 2017GP/GS: 16/1658 35 93 6 3.5 38 0 1 0 C |
| 2014 GP/GS: 16/1644 | | 73 | 7 | 3.0 | 27 | 0 | 0 | 0 | 1 | 2017 PLAYOFFS |
| 2011110170011071011111 | | | | 5.0 | | Ĭ | Ĭ | • | | vs. NO - 1/14/18* .5 4 9 1 0.0 1 0 0 0 |
| 2015U | Α | т | TFL | SK | QH | FF | FR | INT | PD | at PHI - 1/21/18*3 2 5 1 0.0 2 0 0 0 |
| at SF - 9/14*1 | 4 | 5 | 0 | 0.0 | 1 | 0 | 0 | 0 | 0 | 2017GP/G5: 2/28 6 14 2 0.0 3 0 0 0 |
| vs. DET - 9/20*4 | 1 | 5 | 1 | 0.0 | 4 | 0 | 0 | 0 | 0 | |
| vs. SD - 9/27*2 | 2 | 4 | 0 | 0.0 | 2 | 0 | 0 | 0 | 0 | 2018U A T TFL SK QH FF FR INT P |
| at DEN - 10/4*2 | 2 | 4 | 2 | 0.0 | 2 | 0 | 0 | 0 | 1 | vs. SF - 9/9*6 1 7 0 0.0 3 1 0 0 0 |
| vs. KC - 10/18*3 | 1 | 4 | 1 | 0.0 | 1 | 0 | 0 | 0 | 0 | at GB - 9/16*4 2 6 1 0.0 0 0 0 0 |
| at DET - 10/25*5 | 1 | 6 | 0 | 0.0 | 2 | 0 | 0 | 0 | 0 | vs. BUF - 9/23*2 4 6 0 0.0 0 0 0 0 |
| | 4 | 7 | 1 | 0.0 | 3 | 0 | 0 | 0 | 0 | at LAR - 9/27*2 3 5 0 0.0 2 0 0 0 |
| at CHI - 11/1*3 vs. STL - 11/8*5 | 3 | 8 | 3 | 0.5 | 4 | 0 | 0 | 0 | 0 | at PHI - 10/7*4 1 5 1 1.0 1 0 1 0 0 |
| | 4 | 9 | | | 4 | 1 | 0 | | 0 | vs. AZ - 10/14*2 2 4 0 0.0 1 0 0 0 |
| at OAK - 11/15* 5 | | 9 | 0 | 0.0 | | | | 0 | | at NYJ - 10/21 |
| vs. GB - 11/22*7 | 2 | | 0 | 0.0 | 3 | 0 | 0 | 0 | 0 | vs. NO - 10/28 |
| at ATL - 11/29*3 | 2 | 5 | 0 | 0.0 | 0 | 0 | 0 | 0 | 0 | vs. DET - 11/4 |
| vs. SEA - 12/6 IN/ | | | | | | | | | | at CHI - 11/18 |
| at AZ - 12/10IN/ | | | | | | | | | | vs. GB - 11/25 |
| vs. CHI - 12/20 IN/ | | | _ | | | _ | _ | | | at NE - 12/2 |
| | 2 | 5 | 0 | 0.0 | 0 | 0 | 0 | 0 | 1 | at SEA - 12/10 |
| at GB - 1/3/16 IN/ | | | | | | | | | | vs. MIA - 12/16 |
| 2015 GP/GS: 12/1243 | 28 | 71 | 8 | 0.5 | 26 | 1 | 0 | 0 | 2 | at DET - 12/23 |
| PLAYOFFS | _ | | | | | | | | | vs. CHI - 12/30 |
| vs. SEA - 1/10/16* 4 2016U | 2 A | 6 T | O TFL | 0.0 SK | 1 QH | O FF | 0 FR | O INT | 0 PD | 2018GP/GS: 6/620 13 33 2 1.0 7 1 1 0 0 |
| at TN - 9/11*2 | 6 | 8 | 1 | 1.0 | 2 | 1 | 0 | 0 | 0 | |
| vs. GB - 9/18*5 | 3 | 8 | 3 | 1.0 | 5 | 0 | 0 | 0 | 0 | |
| at CAR - 9/25*2 | 5 | 7 | 1 | 1.0 | 3 | 0 | 0 | 0 | 0 | |
| vs. NYG - 10/3*2 | 1 | 3 | 0 | 0.0 | 1 | 0 | 0 | 0 | 0 | SUPER MEN |
| • | | | | | 4 | | 0 | | | |
| vs. HOU - 10/9*4 | 2 5 | 6 | 0 | 0.0 | | 0 | 0 | 0 | 0 | Linval Joseph's veteran leadership shows on the field and ir |
| at PHI - 10/23*1 | | 6 | 0 | 0.0 | 0 | | | | | the locker room. One of the reasons is he speaks from having |
| at CHI - 10/31*5 | 1 | 6 | 1 | 0.0 | 2 | 0 | 0 | 0 | 0 | the experience of reaching the ultimate goal and hoisting the Lombardi Trophy. Joseph was a starter on the 2011 NV |
| vs. DET - 11/6*2 | 3 | 5 | 0 | 0.0 | 1 | 0 | 0 | 0 | 0 | Giants squad that topped New England for the Super Bow |
| at WAS - 11/13*3 | 3 | 6 | 0 | 0.0 | 5 | 1 | 0 | 0 | 0 | XLVI title in Indianapolis, a game where he had a tackle and |
| vs. ARI - 11/20*4 | 3 | 7 | 0 | 0.0 | 0 | 0 | 0 | 0 | 0 | tackle for a loss. |
| at DET - 11/24*1 | 1 | 2 | 0 | 0.0 | 2 | 0 | 0 | 0 | 0 | |
| vs. DAL - 12/1* 3 | 2 | 5 | 0 | 0.0 | 3 | 0 | 0 | 0 | 0 | VIKINGS WITH SUPER BOWL EXPERIENCE |
| at JAX - 12/11*2 | 3 | 5 | 0 | 0.0 | 1 | 0 | 0 | 0 | 0 | PARTICIPANT, TEAMSUPER BOWL Mike Zimmer, Dallas (coach)XXX vs. Pittsburgh |
| vs. IND - 12/18*8 | 7 | 15 | 0 | 0.0 | 2 | 0 | 0 | 0 | 0 | Jerry Gray, Tennessee (coach)XXXIV vs. Pittsburgh |
| at GB - 12/24*2 | 2 | 4 | 0 | 0.0 | 3 | 0 | 0 | 0 | 0 | Adam Zimmer, New Orleans (coach)XXXV vs. Indianapolis |
| CIII 1/1/17# 3 | _ | 7 | 4 | 10 | 2 | 4 | 0 | 0 | 0 | , |

| PARTICIPANT, TEAMSUPER BUWL |
|--|
| Mike Zimmer, Dallas (coach)XXX vs. Pittsburgh |
| Jerry Gray, Tennessee (coach)XXXIV vs. St. Louis |
| Adam Zimmer, New Orleans (coach)XLIV vs. Indianapolis |
| Linval Joseph, NY Giants (player) XLVI vs. New England |
| Mark Uyeyama, San Francisco (coach)XLVII vs. Baltimore |
| Clancy Barone, Denver (coach)XLVIII vs. Seattle |
| 50 vs. Carolina |
| Mike Remmers, Carolina (player)50 vs. Denver |
| Tom Compton, Atlanta (player)Ll vs. New England |
| Josh Andrews, Philadelphia (player, PS)LII vs. New England |
| John DeFilippo, Philadelphia (coach)LII vs. New England |
| |

0 0

0 0

vs. CHI - 1/1/17*...2 5 7 1 1.0 2 1 0

2016..GP/GS: 16/16...48 52 100 7 4.0 36 3 0



27 JAYRON KFARSF

POSITION: Safety **HEIGHT/WEIGHT:** 6-4/215

DOB: 2-11-94

HOMETOWN: Fort Myers, FL

COLLEGE: Clemson

ACQUIRED: D7b (#244) 2016

NFL SEASON: 3
VIKINGS SEASON: 3

 2018 GP/GS
 Career GP/GS
 Playoffs GP/GS

 7/0
 38/1
 2/0

- Nephew of former NFL standout DE Jevon Kearse.
- Played on youth football teams in South Florida with future Clemson and Vikings teammate Mackensie Alexander.

OFF THE FIELD Related to former NFL players DE Jevon Kearse (uncle) and CB Phillip Buchanon (cousin), both 1st-round selections...Majored in communication studies at Clemson...Has a daughter, Ja'riah...First name is pronounced JAY-ron.

PRO Selected in the 7th round (#244) of the 2016 NFL Draft after declaring after his junior year...Has appeared in 31 games with 1 start in his 1st 2 seasons, contributing mostly on special teams...Clemson's 9 players drafted in 2016 trailed only Ohio State's 12.

2018 Had a career game at New York (10/21), catching up to Sam Darnold for his 1st career sack and finishing with 4 tackles (3 solo), 2 TFL, 1.0 sack, 1 QBH and 1 ST tackle...Recorded 1 solo tackle and 2 ST tackles vs. Arizona (10/14)...Made 1 solo tackle and 1 ST tackle at Philadelphia (10/7)...Logged 1 solo tackle, 1PD and 2 special teams tackles at Los Angeles (9/27)... Appeared on defense and special teams vs. Buffalo (9/23)... Noted 2 special teams tackles at Green Bay (9/16)...Totaled 1 tackle (1 solo) vs. San Francisco, making key contribtions when called upon to play nickel corner.

2017 Appeared in 15 games contributing mostly on special teams, tallying 14 special teams tackles, 4th-most on the team...Made a ST tackle in the Vikings playoff win vs. New Orleans (1/14)...Wrapped up 3 tackles (2 solo) and his 1st career TFL vs. Cincinnati (12/17) to help win the NFC North title...Contributed a career-high 2 special teams tackles

at Washingotn (11/12)...Tallied a special teams tackle vs. Cleveland (10/29) at Twickenham Stadium in London, England as a part of the NFL's International Series...Inactive for the 1st time in his career at Chicago (10/9) due to a groin injury.

2016 Saw action in all 16 games (1 start), totaling 7 tackles (1 solo) on defense and 6 stops (3 solo) and 1 FR on special teams...Tallied 1 special teams tackle and recovered a muffed punt, seeing limited action on defense, vs. Chicago (1/1/17)... Subbed for an injured Andrew Sendejo and recorded his 1st career defensive statistics, 6 tackles (1 solo), at Philadelphia (10/23)...Tallied 1 special teams tackle in his NFL debut at Tennessee (9/11).

COLLEGE A 2-year starter at SS, appearing in 40 games with 29 starts at Clemson...Earned 1st-team All-American honors from the *AP* in 2015, totaling 87 tackles, 6.5 TFL, 1 INT and 8 PD...Shared Player of the Game honors after settling a careerbest with 3 TFL vs. Georgia Tech (10/10/15)...Had 10 tackles in the Capital One Orange Bowl vs. Oklahoma (12/31/15)... Recorded 3 tackles in the National Championship Game against Alabama (1/11/16)...Had 67 tackles, 5 TFL, 3.0 sacks, 2 INTs and 7 PD in 2014...Collected 4 tackles and 1 INT at #1 Florida State (9/20/14)...Had 4 tackles and 1 FR in the Russell Athletic Bowl vs. Oklahoma (12/29/14)...Totaled 55 tackles, 0.5 TFL and a career-high 4 INTs in 2013...Had 9 tackles and a key INT vs. Ohio State (1/13/14) in the Orange Bowl.

PREP Was rated the #16 athlete in the nation by Rivals. com...Named the area Defensive Player of the Year at South Fort Myers HS...Helped his team to an 11-2 record as a senior... Scored 10 total TDs on offense as a senior...Had 1,600 rushing yards and 17 TDs as a junior...Attended the same HS as Bills WR Sammy Watkins, who also played at Clemson...Played in the Offense-Defense Bowl in Houston.

KEARSE'S NFL TOTALS

| | Tacki | es | | | | Special | | | | |
|----------------|-------|-------|-------|-------|------|---------|-----|-----|-------|-------|
| YearGP/GS | Solo | Asst. | Total | Sacks | INTs | PD | TFL | QBH | FF/FR | Teams |
| 2016 (Min)16/1 | 1 | 6 | 7 | 0.0 | 0 | 0 | 0 | 0 | 0/0 | 6 |
| 2017 (Min)15/0 | 2 | 1 | 3 | 0.0 | 0 | 0 | 1 | 0 | 0/0 | 14 |
| Playoffs2/0 | 0 | 0 | 0 | 0.0 | 0 | 0 | 0 | 0 | 0/0 | 0 |
| 2018 (Min)7/0 | 7 | 1 | 8 | 1.0 | 0 | 1 | 2 | 1 | 0/0 | 8 |
| Totals 38/1 | 10 | 8 | 18 | 1.0 | 0 | 1 | 3 | 1 | 0/0 | 28 |
| Playoffs 2/0 | n | n | n | 0.0 | n | n | n | n | 0/0 | 1 |

SINGLE-GAME CAREER HIGHS

| Tackles | 6 | at Philadelphia, 10/23/16 |
|-----------------------|----|-------------------------------------|
| Solo Tackles | | at New York Jets, 10/21/18 |
| Special Teams Tackles | 2 | 3x, last vs. Arizona, 10/14/18 |
| Sacks | 1 | at New York Jets, 10/21/18 |
| Tackles for Loss | 2 | at New York Jets, 10/21/18 |
| Quarterhack Hurries | .2 | 2x. last at New York lets, 10/21/18 |

| KEARSE'S CAREER O | AM | E-BY | -GAMI | E (*sta | rts) | | | | | 2018U | Α | T | TFL | SK | QH | FF | FR | INT | PD |
|--------------------|------|------|-------|---------|------|----|----|-----|----|-----------------|---|---|-----|-----|----|----|----|-----|----|
| 2016U | Α | T | TFL | SK | QH | FF | FR | INT | PD | vs. SF - 9/91 | 0 | 1 | 0 | 0.0 | 1 | 0 | 0 | 0 | 0 |
| at TN - 9/11 0 | 0 | 0 | 0 | 0.0 | 0 | 0 | 0 | 0 | 0 | at GB - 9/160 | 0 | 0 | 0 | 0.0 | 0 | 0 | 0 | 0 | 0 |
| vs. GB - 9/18 0 | 0 | 0 | 0 | 0.0 | 0 | 0 | 0 | 0 | 0 | vs. BUF - 9/230 | 0 | 0 | 0 | 0.0 | 0 | 0 | 0 | 0 | 0 |
| at CAR - 9/25 0 | 0 | 0 | 0 | 0.0 | 0 | 0 | 0 | 0 | 0 | at LAR - 9/271 | 0 | 1 | 0 | 0.0 | 0 | 0 | 0 | 0 | 0 |
| vs. NYG - 10/3 0 | 0 | 0 | 0 | 0.0 | 0 | 0 | 0 | 0 | 0 | at PHI - 10/71 | 0 | 1 | 0 | 0.0 | 0 | 0 | 0 | 0 | 0 |
| vs. HOU - 10/9 0 | 0 | 0 | 0 | 0.0 | 0 | 0 | 0 | 0 | 0 | vs. AZ - 10/141 | 0 | 1 | 0 | 0.0 | 0 | 0 | 0 | 0 | 0 |
| at PHI - 10/231 | 5 | 6 | 0 | 0.0 | 0 | 0 | 0 | 0 | 0 | at NYJ - 10/213 | 1 | 4 | 2 | 1.0 | 1 | 0 | 0 | 0 | 0 |
| at CHI - 10/31* 0 | 1 | 1 | 0 | 0.0 | 0 | 0 | 0 | 0 | 0 | vs. NO - 10/28 | | | | | | | | | |
| vs. DET - 11/6 0 | 0 | 0 | 0 | 0.0 | 0 | 0 | 0 | 0 | 0 | vs. DET - 11/4 | | | | | | | | | |
| at WAS - 11/13 0 | 0 | 0 | 0 | 0.0 | 0 | 0 | 0 | 0 | 0 | at CHI - 11/18 | | | | | | | | | |
| vs. ARI - 11/20 0 | 0 | 0 | 0 | 0.0 | 0 | 0 | 0 | 0 | 0 | vs. GB - 11/25 | | | | | | | | | |
| at DET - 11/24 0 | 0 | 0 | 0 | 0.0 | 0 | 0 | 0 | 0 | 0 | at NE - 12/2 | | | | | | | | | |
| vs. DAL - 12/1 0 | 0 | 0 | 0 | 0.0 | 0 | 0 | 0 | 0 | 0 | at SEA - 12/10 | | | | | | | | | |
| at JAX - 12/110 | 0 | 0 | 0 | 0.0 | 0 | 0 | 0 | 0 | 0 | vs. MIA - 12/16 | | | | | | | | | |
| vs. IND - 12/18 0 | 0 | 0 | 0 | 0.0 | 0 | 0 | 0 | 0 | 0 | at DET - 12/23 | | | | | | | | | |
| at GB - 12/240 | 0 | 0 | 0 | 0.0 | 0 | 0 | 0 | 0 | 0 | vs. CHI - 12/30 | | | | | | | | | |
| vs. CHI - 1/1/17 0 | 0 | 0 | 0 | 0.0 | 0 | 0 | 0 | 0 | 0 | 2018GP/GS: 7/07 | 1 | 8 | 2 | 1.0 | 1 | 0 | 0 | 0 | 0 |
| 2016 TOTALS1 | 6 | 7 | 0 | 0.0 | 0 | 0 | 0 | 0 | 0 | | | | | | | | | | |
| 2016 GP/GS: 16/11 | 6 | 7 | 0 | 0.0 | 0 | 0 | 0 | 0 | 0 | | | | | | | | | | |
| 2017U | Α | т | TFL | SK | QH | FF | FR | INT | PD | | | | | | | | | | |
| vs. NO - 9/110 | 0 | 0 | 0 | 0.0 | 0 | 0 | 0 | 0 | 0 | | | | | | | | | | |
| at PIT - 9/170 | 0 | 0 | 0 | 0.0 | 0 | 0 | 0 | 0 | 0 | | | | | | | | | | |
| vs. TB - 9/240 | 0 | 0 | 0 | 0.0 | 0 | 0 | 0 | 0 | 0 | | | | | | | | | | |
| vs. DET - 10/10 | 0 | 0 | 0 | 0.0 | 0 | 0 | 0 | 0 | 0 | | | | | | | | | | |
| at CHI - 10/9IN/ | ACTI | VE | | | | | | | | | | | | | | | | | |
| vs. GB - 10/150 | 0 | 0 | 0 | 0.0 | 0 | 0 | 0 | 0 | 0 | | | | | | | | | | |
| vs. BAL - 10/22 0 | 0 | 0 | 0 | 0.0 | 0 | 0 | 0 | 0 | 0 | | | | | | | | | | |
| at CLE - 10/290 | 0 | 0 | 0 | 0.0 | 0 | 0 | 0 | 0 | 0 | | | | | | | | | | |
| at WAS - 11/12 0 | 0 | 0 | 0 | 0.0 | 0 | 0 | 0 | 0 | 0 | | | | | | | | | | |
| vs. LAR - 11/190 | 0 | 0 | 0 | 0.0 | 0 | 0 | 0 | 0 | 0 | | | | | | | | | | |
| at DET - 11/23 0 | 0 | 0 | 0 | 0.0 | 0 | 0 | 0 | 0 | 0 | | | | | | | | | | |
| at ATL - 12/30 | 0 | 0 | 0 | 0.0 | 0 | 0 | 0 | 0 | 0 | | | | | | | | | | |
| at CAR - 12/10 0 | 0 | 0 | 0 | 0.0 | 0 | 0 | 0 | 0 | 0 | | | | | | | | | | |
| vs. CIN - 12/172 | 1 | 3 | 1 | 0.0 | 0 | 0 | 0 | 0 | 0 | | | | | | | | | | |
| at GB - 12/230 | 0 | 0 | 0 | 0.0 | 0 | 0 | 0 | 0 | 0 | | | | | | | | | | |
| vs. CHI - 12/310 | 0 | 0 | 0 | 0.0 | 0 | 0 | 0 | 0 | 0 | | | | | | | | | | |
| 2017GP/GS: 15/02 | 1 | 3 | 1 | 0 | 0 | 0 | 0 | 0 | 0 | | | | | | | | | | |
| 2017 NFL PLAYOFFS | | | | | | | | | | | | | | | | | | | |
| vs. NO - 1/14/180 | 0 | 0 | 0 | 0.0 | 0 | 0 | 0 | 0 | 0 | | | | | | | | | | |
| at PHI - 1/21/180 | 0 | 0 | 0 | 0.0 | 0 | 0 | 0 | 0 | 0 | | | | | | | | | | |
| | | | | | | | | | | | | | | | | | | | |

VIKINGS MAKE THEIR MARKS ON NFL RECORD BOOK

Since the team's inception in 1961, many Vikings have found themselves at or near the top of the record books. Below is a compilation of NFL records and where notable Vikings stand.

| | INC. VADDE CARLED CAREED |
|--|---|
| | ING YARDS GAINED, CAREER |
| RK | WRYards |
| 1 | Jerry Rice, 1985-2004 |
| 2 | Terrell Owens, 1996-201015,934 |
| 3 | Randy Moss, 1998-201215,292 |
| | |
| | SEASONS 1,000+ RECEIVNG YARDS |
| RK | WRSEASONS |
| 1 | Jerry Rice, 1985-200414 |
| 2 | Randy Moss, 1998-2012 10 |
| 3 | Tim Brown, 1988-20049 |
| | |
| MOST (| SAMES 100+ RECEIVING YARDS |
| RK | WR |
| 1 | Jerry Rice, 1985-200476 |
| 2 | Randy Moss, 1998-201264 |
| 3 | Marvin Harrison, 1996-2008 59 |
| , | Marvin Hamson, 1550-2000 |
| MOCT | RECEIVING TDS. CAREER |
| RK | WRTDs |
| 1 | lerry Rice. 1985-2004 |
| | |
| 2 | Randy Moss, 1998-2012156 |
| 3 | Terrell Owens, 1996-2010153 |
| | |
| | |
| | T COMPLETION %, SINGLE SEASON |
| RK | QB (Season, Team)Percentage |
| RK 1 | QB (Season, Team) Percentage Drew Brees (2017, NO) 72.0 |
| RK 1 2 | QB (Season, Team) Percentage Drew Brees (2017, NO) 72.0 Sam Bradford (2016, Min) 71.6 |
| RK 1 | QB (Season, Team) Percentage Drew Brees (2017, NO) 72.0 |
| RK 1 2 3 | QB (Season, Team) |
| RK 1 2 3 | QB (Season, Team) Percentage Drew Brees (2017, NO) 72.0 Sam Bradford (2016, Min) 71.6 Drew Brees (2011, NO) 71.2 GT COMPLETION %, SINGLE SEASON - ROOKIE |
| RK 1 2 3 | QB (Season, Team) |
| RK 1 2 3 HIGHES | QB (Season, Team) Percentage Drew Brees (2017, NO) 72.0 Sam Bradford (2016, Min) 71.6 Drew Brees (2011, NO) 71.2 GT COMPLETION %, SINGLE SEASON - ROOKIE |
| RK 1 2 3 HIGHES | QB (Season, Team) Percentage Drew Brees (2017, NO) 72.0 Sam Bradford (2016, Min) 71.6 Drew Brees (2011, NO) 71.2 TO COMPLETION %, SINGLE SEASON - ROOKIE 98 (Season, Team) Percentage Ben Roethlisberger (2004, Pit) 66.44 |
| RK 1 2 3 HIGHES RK 1 | QB (Season, Team) Percentage Drew Brees (2017, NO) 72.0 Sam Bradford (2016, Min) 71.6 Drew Brees (2011, NO) 71.2 TO COMPLETION %, SINGLE SEASON - ROOKIE 08 (Season, Team) Percentage Robert Griffin III (2012, Was) 66.44 Robert Griffin III (2012, Was) 65.55 |
| RK 1 2 3 HIGHES RK 1 2 | QB (Season, Team) Percentage Drew Brees (2017, NO) 72.0 Sam Bradford (2016, Min) 71.6 Drew Brees (2011, NO) 71.2 TO COMPLETION %, SINGLE SEASON - ROOKIE 98 (Season, Team) Percentage Ben Roethlisberger (2004, Pit) 66.44 |
| RK 1 2 3 HIGHES RK 1 2 3 | QB (Season, Team) Percentage Drew Brees (2017, NO) 72.0 Sam Bradford (2016, Min) 71.6 Drew Brees (2011, NO) 71.2 OT COMPLETION %, SINGLE SEASON - ROOKIE Percentage QB (Season, Team) Percentage Ben Roethlisberger (2004, Pit) 66.44 Robert Griffin III (2012, Was) 65.65 Teddy Bridgewater (2014, Min) 64.43 |
| RK 1 2 3 HIGHES RK 1 2 3 | QB (Season, Team) |
| RK 1 2 3 HIGHES RK 1 2 3 MOST I | QB (Season, Team) |
| RK 1 2 3 HIGHES RK 1 2 3 MOST I RK 1 | QB (Season, Team) |
| RK 1 2 3 HIGHES RK 1 2 3 MOST I | QB (Season, Team) |
| RK 1 2 3 HIGHES RK 1 2 3 MOST I RK 1 | QB (Season, Team) |
| RK 1 2 3 HIGHES RK 1 2 3 MOST I RK 1 2 | QB (Season, Team) |
| RK 1 2 3 HIGHES RK 1 2 3 MOST I RK 1 2 | QB (Season, Team) |
| RK 1 2 3 HIGHES RK 1 2 3 MOST I RK 1 2 | QB (Season, Team) Percentage Drew Brees (2017, NO) 72.0 Sam Bradford (2016, Min) 71.6 Drew Brees (2011, NO) 71.2 ST COMPLETION %, SINGLE SEASON - ROOKIE QB (Season, Team) Ben Roethlisberger (2004, Pit) 66.44 Robert Griffin III (2012, Was) 65.65 Teddy Bridgewater (2014, Min) 64.43 RECEMING TOUCHDOWNS, ROOKIE, SINGLE SEASON WR (Season, Team) Touchdowns Randy Moss (1998, Min) 17 Bill Howton (1952, CB) 13 John Jefferson (1978, SD) 13 RECEINING VARDS GAINED, ROOKIE SEASON WR (Season, Team) |
| RK 1 2 3 HIGHES RK 1 2 3 MOST I RK 1 2 | QB (Season, Team) |
| RK 1 2 3 HIGHES RK 1 2 3 MOST I RK 1 2 | QB (Season, Team) Percentage Drew Brees (2017, NO) 72.0 Sam Bradford (2016, Min) 71.6 Drew Brees (2011, NO) 71.2 ST COMPLETION %, SINGLE SEASON - ROOKIE QB (Season, Team) Ben Roethlisberger (2004, Pit) 66.44 Robert Griffin III (2012, Was) 65.65 Teddy Bridgewater (2014, Min) 64.43 RECEMING TOUCHDOWNS, ROOKIE, SINGLE SEASON WR (Season, Team) Touchdowns Randy Moss (1998, Min) 17 Bill Howton (1952, CB) 13 John Jefferson (1978, SD) 13 RECEINING VARDS GAINED, ROOKIE SEASON WR (Season, Team) |

| | RUSHING YARDS GAINED, SINGLE SEASON |
|------|---|
| RK | RB (Season, Team)Yards |
| l | Eric Dickerson (1984, LA Rams)2,105 |
| 2 | Adrian Peterson (2012, Min)2,097 |
| 3 | Jamal Lewis (2003, Bal)2,066 |
| | |
| MOST | RUSHING YARDS GAINED, SINGLE GAME |
| RK | RB (Opponent)Yards |
| 1 | Adrian Peterson (vs. San Diego, 11/4/2007) 296 |
| 2 | Jamal Lewis (vs. Cleveland, 9/14/2003) |
| 3 | Jerome Harrison (vs. Kansas City, 12/20/2009) 286 |
| | |
| MOST | INTERCEPTIONS, CAREER |
| RK | PlayerINTs |
| | Paul Krause, 1964-1979 81 |
| 2 | Emlen Tunnell, 1948-196179 |
| 3 | Rod Woodson, 1987-200371 |
| | |
| MOST | OPPONENTS' FUMBLES RECOVERED, CAREER |
| RK | PlayerFRs |
| | Jim Marshall, 1960-197929 |
| lt | Jason Taylor, 1997-2011 |
| 3 | Rickey Jackson, 1981-1995 |
| | |
| MOST | OPPONENTS' FUMBLES RECOVERED, SEASON |
| RK | PlayerFRs |
| | Don Hultz (1963, Min)9 |
| 2 | Joe Schmidt (1955, Det)8 |
| 3 | Alan Page (1970, Min) and 3 others7 |
| | |
| MOST | CONSECUTIVE GAMES PLAYED. CAREER |
| RK | Player |
| ı | Jeff Feagles, 1988-2009352 |
| 2 | Brett Favre, 1991-2010299 |
| 3 | Jim Marshall, 1960-1979282 |
| | |
| MOST | CONSECUTIVE SEASONS, 10+ SACKS |
| RK | PlayerSeasons |
| 1 | Reggie White, 1985-19939 |
| 2 | John Randle, 1992-998 |
| 3 | Jared Allen, 2007-2013, and 3 others7 |
| | |
| | |
| | |



FRIC KENDRICKS

POSITION: Linebacker

HEIGHT/WEIGHT: 6-0/232

DOB: 2-29-92

HOMETOWN: Fresno, CA

2018 GP/GS 7/7 Career GP/GS 52/48 Playoff GP/GS 3/3

- Has led Vikings in tackles in 3 straight seasons to start his career. His 87 solo tackles, 49 assisted tackles, 136 total tackles and 13 QBH in 2017 all set career-highs.
- The 2nd Vikings rookie to lead team in tackles in team history and the 1st since 1961 expansion season when Rip Hawkins led the club.
- T-2nd most career INT Return TDs (2) in team history by a LB, trailing only Rip Hawkins (3)

OFF THE FIELD Earned his degree in political science... Father, Horace, was a RB at UCLA and went on to play in the Canadian Football League...Brother, Mychal, attended California and was drafted by the Philadelphia Eagles in the 2nd round (#46 overall) in the 2012 NFL Draft, 1 pick lower than younger brother Eric would go 3 years later...Named to the Athletic Director's Honor Roll each year from 2011-14..."Leap Year" baby born on 2/29/92 in Clovis, CA....1 of 8 siblings.

HONORS Named NFC Defensive Player of the Week for game at Tennessee (9/11/16)...Named to PFWA All-Rookie Team for 2015...Earned NFC Defensive Rookie of the Month for October 2015.

PRO Started all 16 games for the league's #1-ranked scoring and yards defense in 2017...Became the 2nd player and 1st LB in team history to record at least 10 TFL and 10 PD in the same season, after recording 126 tackles (86 solo), 10 TFL, 2.5 sacks, 4 QBHs, 1 FF, 1 FR, 1 INT and 11 PD in 2016...Scored his 1st-career TD, returning an INT 77 yards, at Tennessee (9/11/16)... Paired with DE Danielle Hunter (24-yard FR-TD) to mark the 6th time in team history TDs were scored by INT and fumble return in a game...Took over regular starting role for Vikings at MLB as a rookie in 2015...Became the 2nd Vikings rookie to lead team in tackles when he posted 105 in 2015 (Rip Hawkins, 1961)...Selected in the 2nd Round with the #45 overall pick in 2015 NFL Draft...College roommate and teammate of 2014 1st-round selection, Anthony Barr.

2018 Led the team with 7 tackles (4 solo) and logged 2 PBUs at New York (10/21)...Led the team with 7 tackles (4 solo) vs. Arizona (10/14)...Played in his 50th career game at Philadelphia (10/7), leading the team with 8 tackles (4 solo) and recovering a Jay Ajayi fumble at the goal line...Marked 7 tackles (7 solo) and 1TFL at Los Angeles (9/27)...Totaled 7 tackles (5 solo) and 1TFL vs. Buffalo (9/23)...Finished with 8 tackles (3 solo) and a PD at Green Bay (9/16)...Recorded 5 tackles (4 solo), 2 QBH and 1 forced fumble against San Francisco (9/9).

2017 Led the team with a career-high 136 tackles, starting all 16 games for the 1st time in his career for the #1 defense in the NFL...Registered 6 solo tackles and 2 PD at Philadelphia (1/21/18)...Had a team-high 10 tackles (7 solo) and 2 QBH in the Vikings Divisional Round win vs. New Orleans (1/14/18)... Made 8 tackles (5 solo) and a PD at Green Bay (12/23) as the Vikings shutout the Packers at Lambeau for the 1st time ever... Led the team with 6 tackles (4 solo), a TFL and his 2nd career INT Michic he returned 31 yards for his 2nd career INT TD vs. Cincinnati (12/17) to clinch the NFC North for the 2nd time in 3 seasons...Totaled 10 tackles (6 solo) at Carolina (12/10) for his 7th double-digit tackle game in 2017, also added 2 QBH...Led the team with 11 solo tackles, his 6th game this season with double-digit tackles, which pushes his season total over the century mark for the 3rd straight season, and a PD at Atlanta

COLLEGE: UCLA

ACQUIRED: D2 (#45) 2015

NFL SEASON: 4

VIKINGS SEASON: 4

(12/3)...Recorded a career-high 4 QBH at Detroit (11/23) on Thanksgiving Day while also tallying 3 tackles (1 solo)...Led the team in tackles for the 3rd consecutive week, totaling 13 tackles (8 solo) with a TFL, 2 QBH and 2 passes defensed vs. Cleveland (10/29) at Twickenham Stadium in London, England as a part of the NFL's International Series...Led the team with 13 tackles, tying a career-high (11 solo) and 4 TFL, also tying a career-high, vs. Baltimore (10/22)...Posted a team-high 11 tackles (9 solo) and a PD vs. Green Bay (10/15)...Compiled 9 tackles (5 solo), his 1st sack of the season along with 2 TFL and 2 QBH vs. Detroit (10/1)...Led the team with 13 total tackles (6 solo) at Pittsburgh (9/17).

2016 Totaled a career-high 126 tackles (86 solo) - including 49 in the final 4 games of the season - 10 TFL, 2.5 sacks, 4 QBHs, 1 FF, 1 FR, 1 INT and 11 PD...Became the 2nd Viking and 1st LB in team history to record at least 10 TFL and 10 PD in the same season...Matched a career high with 13 tackles (8 solo), adding 1 TFL and 1 QBH, vs. Chicago (1/1/17)...Registered career highs in tackles (13, tied), sacks (2.5) and TFL (4), adding 3 QBHs, at Green Bay (12/24)...Tied for 2nd among LBs in franchise history with his 2.5 sacks against the Packers...Led Minnesota's LBs with 12 tackles, reaching the 100-tackle mark for the 2nd time in his career, vs. Indianapolis (12/18)...Totaled a team-high 11 tackles, 1 TFL and 1 PD at Jacksonville (12/11)... Tallied 8 tackles and recovered a WR Lucky Whitehead fumble forced by DE Everson Griffen vs. Dallas (12/1)...Recorded 5 tackles, including 1 TFL, and 1 PD vs. Arizona (11/20)...Tabbed 1 tackle and 1 PD before leaving the game with a hip injury in the 1st quarter at Washington (11/13)...Inactive (concussion) vs. Detroit (11/6)...Notched a game-high 9 tackles at Chicago (10/31)...Led the team with 12 tackles at Philadelphia (10/23)... Competed against his brother, Eagles LB Mychal Kendricks, for just the 2nd time and 1st since college when Eric's UCLA Bruins played Mychal's Cal Bears...Led Vikings LBs with 8 tackles, adding 1 PD, at NY Giants (10/3)...Posted 5 stops, including 1 TFL, 1 FF (recovered by S Andrew Sendejo) and 1 PD vs. Green Bay (9/18)...Scored his 1st-career TD, returning an INT 77 yards, to give the Vikings its 1st lead of the day in the season opener at Tennessee (9/11)...Paired with DE Danielle Hunter (24-yard FR-TD) to mark the 6th time in team history TDs were scored by INT and fumble returns in a single game...Also posted 7 tackles, including 1 TFL, against the Titans en route to winning NFC Defensive Player of the Week.

2015 Stepped into starting role early in rookie campaign and

BIG PLAY 'BACKER

Eric Kendricks has established himself as a defensive leader of the Vikings in his opening 3 seasons is making a mark in the club's record book as well.

VIKINGS CAREER INTERCEPTION RETURN TDS BY LINEBACKERS

| PLAYER, SEASONS | INT TDs |
|----------------------------|---------|
| Rip Hawkins, 1961-65 | 3 |
| Eric Kendricks, 2015-17 | 2 |
| Chad Greenway, 2006-16 | 2 |
| Mike Merriweather, 1989-92 | 2 |

VIKINGS CONSECUTIVE SEASONS LEADING TEAM IN TACKLES

| PLAYER | SEASONS |
|----------------|------------|
| Scott Studwell | 6, 1980-85 |
| Chad Greenway | 6, 2008-13 |
| Rip Hawkins | 4, 1961-64 |
| Eric Kendricks | 3, 2015-17 |
| Jack Del Rio | 3, 1992-94 |
| Ed McDaniel | 3, 1997-99 |

went on to lead team in tackles with 105, the 2nd time in team history a rookie led the team in stops...Honored in postseason with spot on the PFWA/PFW All-Rookie Team...Selected as NFC Defensive Rookie of the Month for October 2015 when he had 25 tackles and 4 sacks in a 3-game span...Tied for 2nd in Vikings history with 4.0 sacks by a rookie LB and ranks tied for 4th in club history for starts by a rookie LB...Helped Vikings to an 11-5 mark and NFC North title...Part of rookie group that tied a team record by starting 6 players in a game when Kendricks joined T T.J. Clemmings, WR Stefon Diggs, LB Edmond Robinson, CB Trae Waynes and S Anthony Harris in the starting lineup at Arizona (12/10)...Notched season-best 13 tackles vs. Kansas City (10/18)...Had season-high 2.0 sacks at Detroit...Took over starting duties at MLB at Denver (10/4), a narrow 23-20 loss, and notched 1st career sack when he hauled down future Hall of Famer Peyton Manning...Missed 2 games, vs. St. Louis (11/8) and at Oakland (11/15) with injury... Had 3-game streak with a sack - at Denver, vs. Kansas City and at Detroit

COLLEGE All-time leading tackler in UCLA history with 481 tackles...Started 42 career games for the Bruins...Became UCLA's 1st Butkus Award winner in 2014...Won the Lott IMPACT Trophy, the 2nd straight season a Bruin won that award (Anthony Barr, 2013)...Earned All-American praise as a senior... Led UCLA in tackles each season from 2012-14...INT return

for TD vs. Virginia, 3rd TD of his career...Co-Captain in 2014... Presented at team banquet with Best Leadership Award, Heart Award and Most Valuable Player Award...Co-Captain in 2013, earning honorable mention all-conference and all-academic team...Started all 14 games as a sophomore and earned honorable mention All-Pac-12 and academic all-conference as sophomore...Started 3 of his 14 contests as a freshman and ranked 2nd on the team in tackles (76), earning the Bruins Rookie of the Year award...Honorable mention as freshman All-American and Pac-12 all-academic team...Took a redshirt in 2010 and was named the team's Outstanding Scout Team Player.

PREP 3-year letter winner at Herbert Hoover HS in Fresno, CA...Saw action at LB, QB, RB, K and P...Served as team captain during his junior and senior seasons...Notched 117 tackles and 2 INTs as a senior...Scored 14 TDs on offense...Named 1st-Team All-League defense by the Fresno Bee during junior and senior campaigns...Standout in basketball and baseball... Team captain and 1st-Team All-League in 2009 in basketball... 1st-Team All-League in 2009 in basketball... Tist-Team All-League in 2009-10 in baseball...Named 2010 Male Tri-Athlete of the Year at Herbert Hoover HS.

KENDRICKS' NFL TOTALS

| | Tackles | | | | | | | | |
|-----------------|---------|-------|-------|-------|------|----|-----|-----|-------|
| YearGP/GS | Solo | Asst. | Total | Sacks | INTs | PD | TFL | QBH | FF/FR |
| 2015 (Min)14/11 | 80 | 25 | 105 | 4.0 | 0 | 2 | 11 | 9 | 0/0 |
| Playoffs1/1 | 4 | 4 | 8 | 0.0 | 0 | 2 | 0 | 0 | 0/0 |
| 2016 (Min)15/14 | 86 | 40 | 126 | 2.5 | 1 | 11 | 10 | 4 | 1/1 |
| 2017 (Min)16/16 | 87 | 49 | 136 | 1.0 | 1 | 8 | 9 | 13 | 0/0 |
| Playoffs2/2 | 13 | 3 | 16 | 0.0 | 0 | 4 | 0 | 2 | 0/0 |
| 2018 (Min)6/6 | 27 | 115 | 42 | 0.0 | 0 | 2 | 2 | 2 | 1/1 |
| Totals51/47 | 280 | 129 | 409 | 7.5 | 2 | 23 | 32 | 28 | 2/2 |
| Playoffs3/3 | 17 | 7 | 24 | 0.0 | 0 | 4 | 0 | 2 | 0/0 |

SINGLE-GAME CAREER HIGHS

| Tackles | 13 | . 5x, last vs. Cleveland, 10/29/17 |
|------------------|-----|---------------------------------------|
| Solo Tackles | 11 | . 2x, last vs. Baltimore, 10/22/17 |
| Sacks | 2.5 | . at Green Bay, 12/24/16 |
| Tackles for Loss | 4.0 | . 2x, last vs. Baltimore, 10/22/17 |
| QB Hurries | 4 | . 2x, last at Detroit, 11/23/17 |
| Passes Defensed | 2 | . 4x, last at New York Jets, 10/21/18 |
| Interception | 1 | . 2x, last vs. Cincinnati, 12/17/17 |
| Long INT Return | 77t | at Tennessee, 9/11/16 |
| INT Return TDs | 1 | . 2x, last vs. Cincinnati, 12/17/17 |
| Forced Fumble | 1 | . 2x, last vs. San Francisco, 9/9/18 |
| Fumble Recovery | 1 | . 2x, last at Philadelphia, 10/7/18 |

| | KENDRICKS' INTERCEPTION | | |
|---|--------------------------|-----------------|-----------|
| ı | GAME | QB | INT (YDS) |
| ı | @ Tennessee, 9/11/16 | .Marcus Mariota | .1 (77t) |
| ı | vs. Cincinnati, 12/17/17 | .Andy Dalton | .1 (31t) |

| KENDRICKS' TOUCHDOWN GAME @ Tennessee, 9/11/16 | DLAV |
|--|--------|
| @ Tennessee, 9/11/16 | 77 INT |
| vs. Cincinnati, 12/17/17 | 31 INT |

| KENDRICKS' SACKS | | |
|-----------------------|------------------|------|
| GAME | QB | SACK |
| @ Denver, 10/4/15 | Peyton Manning | 1.0 |
| | Alex Smith | |
| @ Detroit, 10/25/15 | Matthew Stafford | 2.0 |
| @ Green Bay, 12/24/16 | Aaron Rodgers | 2.5 |
| vs. Detroit, 10/1/17 | Matthew Stafford | 1.0 |
| Total | | .7.5 |

```
KENDRICKS' CAREER GAME-BY-GAME (*starts)
2015.....U A
                          TEL
                              SK
                                   NH
                                       FF
                                           FR
                                               INT
                                                   PN
                                                        2017.....U A
                                                                              T TFL SK
                                                                                            NH
                                                                                                FF
                                                                                                   FR
                                                                                                        INT
                                                                                                            ΡN
                      т
at SF - 9/14......1
                  Ω
                      1
                          Ω
                             0.0
                                   Ω
                                       Ω
                                           Ω
                                               Ω
                                                    Ω
                                                        vs. NO - 9/11*.....5
                                                                           4
                                                                               9
                                                                                   Π
                                                                                       n n
                                                                                            1
                                                                                                n
                                                                                                    Λ
                                                                                                         n
                                                                                                             1
vs. DET - 9/20.....3
                  2
                      5
                          0
                             0.0
                                   0
                                       0
                                           0
                                                0
                                                    0
                                                        at PIT - 9/17* ...... 6
                                                                           7
                                                                               13
                                                                                   Ω
                                                                                       0.0
                                                                                            0
                                                                                                Ω
                                                                                                         Ω
                                                                                                             Ω
vs. SD - 9/27......8
                  1
                      9
                          Ω
                             0.0
                                   Ω
                                       0
                                          0
                                               0
                                                    0
                                                        vs. TB - 9/24* .....2 2
                                                                              4
                                                                                   0
                                                                                       0.0
                                                                                            0
                                                                                                0
                                                                                                    Ω
                                                                                                         0
                                                                                                             1
at DEN - 10/4 * .... 4
                  1
                      5
                          1
                             1.0
                                  1
                                       0 0
                                               Ω
                                                    Ω
                                                        vs. DET - 10/1*.....5 4 9
                                                                                   2
                                                                                                n n
                                                                                       1.0
                                                                                            7
                                                                                                        Π
                                                                                                             Π
                                 1
                                                   2
vs. KC 10/18 *......11 2 13 1 1.0
                                       0 0 0
                                                        at CHI - 10/9* ......5 3 8 0
                                                                                       0.0
                                                                                            Ω
                                                                                                0 0
                                                                                                        Ω
at DET - 10/25 *... 6 1 7 3 2.0 4
                                       0 0 0
                                                        vs. GB - 10/15* ..... 9 2 11 0
                                                                                       0.0
                                                                                            Ω
                                                                                                Ω
                                                                                                    Ω
                                                                                                       Ω
vs. BAL - 10/22* ..11 2 13 4
                                                                                       0.0
                                                                                            Π
                                                                                                Π
                                                                                                       Π
vs. STL - 11/8 ...... INACTIVE
                                                        at CLE - 10/29*....8 5 13
                                                                                   1
                                                                                       0.0
                                                                                            7
                                                                                                Π
                                                                                                    Π
                                                                                                        Π
                                                                                                             7
at OAK - 11/15 ..... INACTIVE
                                                        at WAS - 11/12* ... 7 3 10
                                                                                   1
                                                                                       0.0
                                                                                            Ω
                                                                                                Ω
                                                                                                    Ω
                                                                                                        Ω
                                                                                                             Ω
vs. GB - 11/22 * .... 5 3 8
                          1
                             0.0
                                   Ω
                                       Ω
                                          Ω
                                               Ω
                                                    Ω
                                                        vs. LAR - 11/19* ...1 3
                                                                               4
                                                                                   0
                                                                                       0.0
                                                                                            2
                                                                                                n
                                                                                                    Π
                                                                                                        0
                                                                                                             n
                  2
                      7
                                                0
at ATL - 11/29 *....5
                          1
                              0.0
                                   0
                                       0
                                           0
                                                    0
                                                        at DET - 11/23* ....1
                                                                           2
                                                                               3
                                                                                   0
                                                                                       0.0
                                                                                            4
                                                                                                Ω
                                                                                                    Ω
                                                                                                        Ω
                                                                                                             Ω
vs. SEA - 12/6 * ...3
                  4
                      7
                          0
                                               0
                                                    0
                                                                                   0
                                                                                                0
                              0.0
                                   1
                                       Ω
                                           Ω
                                                        at ATL - 12/3* ...... 11 0
                                                                               11
                                                                                       0.0
                                                                                            Ω
                                                                                                    Ω
                                                                                                        Ω
                                                                                                             1
at AZ - 12/10 * ..... 7
                  3
                      10
                          Ω
                             0.0
                                   Ω
                                       Ω
                                           Ω
                                               Ω
                                                    Ω
                                                        at CAR - 12/10*....6 4 10
                                                                                   Π
                                                                                            2
                                                                                                Π
                                                                                                        Λ
                                                                                       n n
                                                                                                    Λ
                                                                                                             Π
vs. CHI - 12/20 * ..6 1 7
                          n n n
                                   Π
                                       Π
                                          Π
                                               Π
                                                    Π
                                                        vs. CIN - 12/17* .... 4 2 6
                                                                                   1
                                                                                       0.0
                                                                                                Ω
                                                                                                         1
vs. NYG - 12/27 *..5 2 7
                                                        at GB - 12/23*.....5 3 8
                          0.0
                                                                                       0.0
at GB - 1/3/16 *....7 2 9
                          3 0.0
                                   2
                                                    Ω
                                                        vs. CHI - 12/31* .... 1 3 4
                                                                                   1
                                                                                      0.0
                                                                                           0
                                                                                                0 0
                                                                                                       0
2015.. GP/GS: 14/11...80 25 105 11 4.0
                                          n
                                                n
                                                    2
                                                        2017..GP/GS: 16/16...87 49 136 10 1.0
                                                                                                0 0
                                                                                          13
                                                                                                        1
                                                                                                             2
PLAYOFFS
                                                        2017 PLAYOFF
vs. SEA - 1/10/16 *.. 4 4
                       8
                          Ω
                             0.0
                                  Ω
                                       Ω
                                           Ω
                                               Ω
                                                    2
                                                         vs. NO - 1/14/18* .7 3
                                                                              10
                                                                                   0
                                                                                       0.0
                                                                                            2
                                                                                                n
                                                                                                    Π
                                                                                                         0
                                                                                                             2
2016.....U
                  Δ
                      т
                          TFL SK
                                   ΩН
                                       FF
                                           FR
                                               INT
                                                   PN
                                                        at PHI - 1/21/18*..6
                                                                           0
                                                                               6
                                                                                   0
                                                                                       0.0
                                                                                            0
                                                                                                0
                                                                                                    n
                                                                                                         0
                                                                                                             2
at TN - 9/11* ......5 2
                      7
                                                                                                0
                          1
                              0.0
                                   Ω
                                       Ω
                                           Ω
                                                1
                                                    1
                                                        2017....GP/GS: 2/2.....13 3
                                                                               16
                                                                                   0
                                                                                       0.0
                                                                                            2
                                                                                                    0
                                                                                                         0
vs. GB - 9/18* .....3 2
                      5
                          1
                             0.0
                                   Ω
                                       1
                                           Ω
                                                Ω
                                                    2
                                                        2018.....U A
                                                                               т
                                                                                   TFL SK
                                                                                            NH
                                                                                                FF
                                                                                                   FR
                                                                                                        INT
                                                                                                            DN
at CAR - 9/25*.....7 5 12 0 0.0
                                  Π
                                       Π
                                           0
                                               Π
                                                    1
                                                        vs. SF - 9/9* ......4
                                                                           1
                                                                                5
                                                                                   Π
                                                                                       0.0
                                                                                            2
                                                                                                1
                                                                                                         n
                                                                                                    Π
                                                                                                             1
vs. NYG - 10/3*....6 2 8
                          0.0
                                                        at GB - 9/16*.....3
                                                                           5
                                                                                8
                                                                                   0
                                                                                       0.0
                                                                                            0
                                                                                                Ω
                                                                                                    Ω
                                                                                                         Ω
                                                                                                             1
vs. HOU 10/9*.....5 0 5 0 0.0
                                   Ω
                                       Ω
                                          0
                                               Ω
                                                    2
                                                        vs. BUF - 9/23*....5 2
                                                                               7
                                                                                    1
                                                                                       n n
                                                                                            Π
                                                                                                n
                                                                                                    Π
                                                                                                        n
                                                                                                             Π
at PHI - 10/23* .... 9 3 12 0 0.0
                                  Π
                                       n n
                                               Π
                                                   Π
                                                        at LAR - 9/27*.....7 0 7
                                                                                            Π
                                                                                                Π
                                                                                                        Π
                                                                                                             n
                                                                                   1
                                                                                      ΠN
                                                                                                    Λ
at CHI - 10/31* .....7 2
                      9
                          0.0
                                   Ω
                                       Ω
                                           Ω
                                               Ω
                                                    Ω
                                                        at PHI - 10/7* .....4 4 8
                                                                                   0
                                                                                       0.0
                                                                                            0
                                                                                                0 1
                                                                                                        Ω
vs. DET - 11/6 ...... INACTIVE
                                                        vs. AZ - 10/14*.....4 3 7 0 0.0 0
at WAS - 11/13* ... 0 1
                      1
                          Π
                             0.0
                                   Λ
                                       Π
                                          Λ
                                               Π
                                                        at NYI - 10/21* ..... 4 3 7 0 0.0 0 0
vs. ARI - 11/20*....3
                  2
                      5
                          1
                              0.0
                                   Ω
                                       Ω
                                           Ω
                                               Ω
                                                    1
                                                        vs. NO - 10/28.....
                      5
at DET - 11/24 ..... 4 1
                          1
                             0.0
                                       Π
                                          Π
                                               Λ
                                                        vs. DET - 11/4......
vs. DAL - 12/1*.....5 3 8 0 0.0
                                   n
                                          1
                                               Π
                                                    n
                                                        at CHI - 11/18 ......
at JAX - 12/11*.....9 2 11
                         1
                             0.0
                                  Ω
                                       0 0
                                               Ω
                                                        vs. GB - 11/25 ......
vs. IND - 12/18*....7 5 12 0 0.0
                                  Ω
                                       0 0
                                               Ω
                                                    Ω
                                                        at NE - 12/2 .....
at GB - 12/24*.....8 5 13 4 2.5
                                   3
                                       n n
                                               Π
                                                    1
                                                        at SEA - 12/10.....
vs. CHI - 1/1/17* ... 8 5 13
                          1
                             0.0
                                  1
                                       0 0
                                               Ω
                                                    0
                                                        vs. MIA - 12/16.....
2016.. GP/GS: 15/14...86 40 126 10 2.5
                                   4
                                      1
                                          1
                                               1
                                                   11
                                                        at DET - 12/23.....
                                                        vs. CHI - 12/30 .....
```



2018....GP/GS: 7/7.....31 18 49 2 0.0

2 1 1

Vikings LB Eric Kendricks pictured at the team's Team Up To Give Back volunteer day during the 2018 offseason. The entire Minnesota Vikings team split into 3 groups to visit 3 separate local schools where Vikings and students partook in physical activity and the team gave away grade-appropriate books in backpacks to more than 1,600 students.



CEDRICK LANG

POSITION: Tackle

HEIGHT/WEIGHT: 6-7/300

DOB: 5-12-92

HOMETOWN: Sioux Falls, SD

COLLEGE: UTEP ACQUIRED: PS 2017

NFL SEASON: 1 VIKINGS SEASON: 1

2018 GP/GS

Career GP/GS n/n

68

Playoffs GP/GS

0/0

· Played 4 years of basketball at UTEP and used his 5th year of eligibilty to play football.

OFF THE FIELD Majored in communications at UTEP...2-time Academic Honor Roll and tabbed the 2013 Conference USA Men's Basketball All-Academic Team...Parents are Rick and Kay Lang and has one brother and one sister.

PRO Entered the NFL as an undrafted free agent signed by the New York Giants on 5/6/16...Waived by New York on 5/9/16... Joined the Broncos on a futures contract on 1/27/17...Cut by the Broncos on 9/2/17...Signed to the Vikings practice squad on 9/4/17.

2018 Placed on the reserve/injured list to start the regular season after sustaining an injury in preseason action.

2017 Signed by Denver on 1/27 and spent the entire offseason and preseason with the Broncos until being released on 9/2...

Signed to the Vikings practice squad on 9/4/17, where he spent the remainder of the 2017 season.

2016 Signed as an undrafted free agent with the New York Giants on 5/6 and waived on 5/9.

COLLEGE Began his career at UTEP on the basketball team, playing 4 years and appearing in 130 games before using his 5th year of eligibility to play football...Scored 10+ points in 20 games as a senior and finished the year shooting .620 from the field...Finished his career with the highest field goal percentage (.581) in school history... Appeared in 12 games (1 start) on the football field...catching 11 passes for 72 yards (6.5 avg.) and 1 TD.

PREP Attended O'Gorman HS in Sioux Falls, SD...Averaged a double-double as a senior, earning all-state and all-district honors...Nominated for South Dakota's Gatorade and McDonalds Player of the Year.



HERCIII ES MATA'AFA



POSITION: Defensive End **HEIGHT/WEIGHT:** 6-2/254

DOB: 9-18-94

HOMETOWN: Lahaina, HI

COLLEGE: Washington State

ACQUIRED: UDFA 2018

NFL SEASON: R
VIKINGS SEASON: R

2018 GP/GS Career GP/GS

Playoffs GP/GS 0/0

OFF THE FIELD One of seven kids...sister Gina-Bella is a water polo player at Durham University in the UK...younger sister Lalelei is a NFL Punt, Pass and Kick national champion.

PRO Signed with Minnesota as an undrafted free agent on 4/30/18.

2018 Placed on the reserve/injured list after sustaining an injury in offseason workouts.

COLLEGE 3-time All-PAC-12 selection, earning First-Team honors as a junior, Second-Team as a sophomore, and honorable mention as a freshman...Named AP Pac-12 Defensive Player of the Year after leading the conference in sacks (9.5) and TFL (21.5)...Declared for the NFL after having his best year during his junior campaign with the Cougars. He tallied 43 tackles, 21,5 TFL, 2 FF and a FR...Set a Washington State

single-season record with 22.5 TFL...Appeared in 39 games, making 25 starts. Finished his career with 123 tackles, 47 tackles for loss - 2nd in WSU history, and 22.5 sacks, good for 4th in school history...Earned Pac-12 Defensive Player of the Week honors after matching a career-high in tackles with 8, including a career-high 5 TFLs, and 3 sacks against Utah...Named to USA TODAY's Sports Freshman All-America First Team after leading the team in sacks as a freshman and ranking 4th in the Pac-12.


PREP Attended Lahainaluna High School in Hawaii. He was rated the #4 overall prospect coming out of Hawaii...He was a state finalist as a junior and senior in wrestling...Participated in the Alabama-Mississippi All-Star Game.

VIKINGS CARVE UP OPPONENTS ON THANKSGIVING

For the 5th time in team history and the 1st time in back-to-back seasons, the Vikings traveled to Detroit for a contest on Thanksgiving Day in 2017. The Vikings defeated Detroit, 30-23, last season and are now 6-2 overall on games played on the holiday. Before 2016 season, the Vikings had not been featured on Thanksgiving Day since 2000 and had not been to the Motor City for Turkey Day since 1995. The Vikings offense ruled the day in the 2000 game when Randy Moss, Robert Smith, Cris Carter and Daunte Culpepper all celebrated the win with a drumstick, pictured right.

VIKINGS THANKSGIVING DAY GAMES

| at Detroit, 11/27/69 | W, 27-0 |
|----------------------|---------------|
| at Dallas, 11/26/87 | W, 44-38 (OT) |
| at Detroit, 11/24/88 | W, 23-0 |
| at Detroit, 11/23/95 | L, 38-44 |
| at Dallas, 11/26/98 | W, 46-36 |
| at Dallas, 11/23/00 | W, 27-15 |
| at Detroit, 11/24/16 | L, 13-16 |
| at Detroit, 11/23/17 | W, 30-23 |
| | |





KEVIN McDERMOTT

POSITION: Long Snapper **HEIGHT/WEIGHT:** 6-5/240

DOB: 1-12-90

HOMETOWN: Nashville, TN

COLLEGE: UCLA
ACQUIRED: FA 2015
NFL SEASON: 6
VIKINGS SEASON: 4

 2018 GP/GS
 Career GP/GS
 Playoffs GP/GS

 7/0
 7/0 (16/0-SF; 7/0-BAL; 49/0-MIN.)
 4/0 (3/0-SF; 1/0-MIN.)

7/0 77/0 (16/0-5F; 7/0-BAL; 49/0-MIN) 4/0 (3/0-5F; 1/0-MIN)
 Handled all long-snapping duites since joining the Vikings in 2015 before suffering a shoulder injury at Green Bay (12/23/17).

• Brother, Conor, played T at UCLA and was drafted by the New England Patriots in the 6th round (#211) of the 2017 NFL Draft and is currenlty on roster with the Buffalo Bills.

OFF THE FIELD Political science major at UCLA...Has 1 brother, Conor, a standout T at UCLA, who was drafted by the New England Patriots in the 6th round of the 2017 NFL Draft... Grandfather is a U.S. Army veteran...Went on a safari and tracked gorillas in Africa during the offseason...Attended 2017 NHL Stanley Cup Finals in his hometown of Nashville... Took part in the Vikings Town Takeover in Morris, Minnesota during the 2017 offseason...Enjoys fishing and watching movies in free time...Has a white lab named Cash...Was a 3-sport athlete at Ensworth HS, competing in football, basketball and lacrosse...Got married during the 2015 offseason...Met his wife, Lauren, in college.

PRO Helped Vikings win NFC North title for first time since 2009 in his 1st season with Minnesota, taking over snapping duties for the entire regular season and Wild Card Playoff game...Joined Vikings on 4/6/15...Was teammates with Vikings 2016 free agent pickup Alex Boone in San Francisco...Played in 23 career games, including 16 as a rookie with the 49ers in 2013...Helped the 49ers advance to the NFC Championship Game in 2013, while appearing in all 3 playoff contests.

2018 Returned to regular snapping duties in Weeks 4-7... Snapped at Los Angeles (9/27) despite exiting briefly with a finger injury...Handled long snapping duties against Buffalo (9/23), Green Bay (9/16) and San Francisco (9/9).

2017 Placed on reserve/injured on 12/30...Handled snapping duties at Green Bay (12/23) before leaving the game due to injury...Snapped vs. Cincinnati (12/17) as the Vikings Clinched the NFC North title for the 2nd time in 3 seasons...Snapped at Carolina (12/10) as K Kai Forbath set a new career-high with his 27th FG of the season...Handled long snapping duties and was a special teams captain at Atlanta (12/3)...Handled long snapping duties at Detroit (11/23) on Thanksgiving Day...Handled long snapping duties at Washington (11/12) as Kai Forbath tied a team record after converting a FG from 50+ in 4 consecutive games...Snapped for Kai Forbath and Ryan Quigley at Twickenham Stadium in London, England vs. Cleveland (10/29).

2016 Handled all long-snapping duties in 2016...Snapped for Kai Forbath as he tied a career-high with 4 field goals made at Jacksonville (12/11)...Hayed in the 50th game of his career (27th with Minnesota) at Detroit (11/24)...Snapped for Forbath in his Vikings debut as he went 1-of-1 on FGs and 3-of-4 on PATs...Helped Jeff Locke set a new career-high with a 71-yard punt at Chicago (10/31)...Helped punt unit and Locke tie the team record for punts inside the 20 (5) vs. Green Bay (9/18)... Helped Blair Walsh connect on an NFL-best 4 FGs in Week 1 at Tennessee (9/11).

2015 Took over long-snapping duties during training camp and handled job throughout entire regular season and playoff game for the NFC North Champions...Snapped on Blair Walsh's NFL-leading 34 FGs during the season...Delivered snap on a pair of Walsh's game-winning FGs in consecutive games - a 36-yarder at Chicago (11/1) as time expired and a 40-yarder in OT vs. St. Louis (11/8)...Reunited during 2015 with college punter Jeff Locke, who served as the Vikings holder.

2014 Signed by Baltimore on 10/20 after Morgan Cox tore his ACL...Played in 7 games for the Ravens from 10/26 to 12/14.

2013 Appeared in all 16 regular-season and 3 playoff games for the 49ers during rookie campaign...Helped San Francisco advance to the NFC Championship Game at Seattle (1/19/14).

COLLEGE Appeared in 28 games as the long snapper in his final 2 seasons at UCLA...Snapped to former Vikings P Jeff Locke during the 2011 and 2012 campaigns, was teammates with Locke all 5 years the duo attended UCLA...Saw action in all 14 games in 2012, working as the snapper on all kicks during the season...Received honorable mention Academic All-Pac-12 team for the 2nd-consecutive year, selected to play in the Casino del Sol Collegiate All-Star Game as a senior....Saw action in all 14 games during the 2011 campaign, working as the snapper on all kicks during the season named honorable mention Academic All-Pac-12 team...Served as a reserve long snapper/ TE as a redshirt freshman and sophomore after not seeing any game action as a true freshman in 2008.

PREP Played 4 seasons at Ensworth HS in Nashville, Tennessee...Was team captain his senior year and a 3-time team captain for his basketball team...Was the 6th-ranked long snapper in the 2008 class by ProKicker.com...Was named to the TSSAA Basketball All-Region Tournament Team in 2008...Also played lacrosse for 3 seasons.

| McDERMOTT'S CAREER GAMES | |
|--------------------------|----|
| Year | GP |
| 2013 (SF) | 16 |
| Playoffs | 3 |
| 2014 (Bal) | 7 |
| 2015 (Min) | 16 |
| Playoffs | |
| 2016 (Min) | |
| 2017 (Min) | |
| 2018 (Min) | |
| Totals | 77 |
| Playoffs | 4 |

U.S. BANK STADIUM SIGNATURE ITEMS

With plenty of space inside the 1.75 million-square foot building, the Vikings turned to local artists to create a collection that will cover otherwise barren walls. Approximately 40 artists were commissioned following a selection process to create hundreds of pieces of art including 350 original pieces of work, 250 photographs and 12,000 square feet of wall graphics. Included in the stadium's art collection are three former players – Matt Blair (photography), Carl Eller (sculpture) and Jim Marshall (drawing).





DAVID MORGAN



POSITION: Tight End **HEIGHT/WEIGHT:** 6-4/265

DOB: 5-19-93

HOMETOWN: Marble Falls, TX

COLLEGE: Texas-San Antonio **ACQUIRED:** D6b (#188) 2016

NFL SEASON: 3
VIKINGS SEASON: 3

2018 GP/GS 6/3 Career GP/GS 33/9 Playoffs GP/GS 2/2

2/2

 Has started 4 games in 2018, contributing primarily as a blocking TE and stepping in as an emergency long snapper.

 The 1st player ever drafted to the NFL in UTSA history, a football program that began in 2010.

OFF THE FIELD Earned business management degree and played final season of college ball as a graduate...His Grandfather served in the U.S. Air Forcce during World War III...Enjoys hunting and fishing...Father played football at Shippensburg...Aspires to a career in high school coaching... is 2nd cousins with former PGA golfer Gil Morgan, a member of 2 Ryder Cup teams...UTSA played its home games at the Alamodome.

PRO Helped the Vikings claim the NFC North title in 2017 in his 2nd season with the team...The 1st player drafted from Texas-San Antonio in the history of the fledgling football program... Invited to 2016 Scouting Combine and to play in East-West Shrine Game but did not compete in game...Selected with Vikings 2nd choice in the 6th round (#188 overall).

2018 Saw time on offense at New York (10/21) and vs. Arizona (10/14)...Caught 1 pass for 5 yards at Philiadelphia (10/7)... Snared 1 catch for 3 yards and stepped in as the emergency long snapper when LS Kevin McDermott sustained a finger injury at Los Angeles (9/27)...Inactive vs. Buffalo (9/23)...Started alongside Kyle Rudolph at TE at Green Bay (9/16), making 2 catches for 19 yards...Caught 1 pass for 9 yards vs. San Francisco (9/9).

2017 Appeared in 15 games while starting 6 totaling 10 receptions for 95 yards in his 2nd season, serving primarily as a blocking TE...Started at Philadelphia (1/21/18) in the NFC Championship Game...Started in his 1st career playoff game in the Divisional round vs. New Orleans (1/14/18) as the Vikings won on a last-second TD to clinch a berth in the NFC title game...Tied his career-high with 3 receptions vs. Chicago (12/31), totaling a career-high 35 yards...Caught 2 passes for 26 yards and took over long snapping duties in the 2nd half when LS Kevin McDermott was injured at Green Bay (12/23)...Started

and played on offense and special teams at Detroit (11/23) on Thanksgiving Day...Hauled in the 1st TD of his career, a 1-yard TD reception, at Washington (11/12)...Started and set thencareer highs with 3 catches for 28 yards vs. Cleveland (10/29) at Twickenham Stadium in London, England as a part of the NFL's International Series...Made the 1st start of his NFL career when the team opened in a 2-TE set vs. Tampa Bay (9/24).

2016 Appeared in 12 games and contributed on offense, primarily as a blocker, and special teams throughout his rookie campaign...Hauled in his 1st career reception, a 4-yard grab, at Green Bay (12/24)...Appeared in his 1st NFL game at Tennessee (9/11).

COLLEGE Capped standout career at UTSA with best season as a senior...Hauled in 45 passes for 566 yards and 5 TDs as a senior...Earned 2nd-Team All-America honors by USA TODAY... Named 2nd-Team All-Conference USA as a senior and honorable mention as a junior...Set then-school records with 9 receptions in a game, achieving the feat twice, at Arizona and vs. Louisiana Tech in 2015...Set school record with 2 TD receptions in a game vs. Louisiana Tech in 2015...Had career-high 109 receiving yards against Arizona...Started all 12 games he played in 2015...Opened 6 of the 9 games he played as a junior... Caught his lone TD of the season vs. Arizona and had seasonbest 5 receptions...Started 2 of the 11 games he played in 2013 after being sidelined for 2012 season by injury...Missed season opener as a sophomore in 2013 due to lingering injury...Caught 7 passes on the season...Redshirted in 2012 with seasonending injury...Saw action in all 10 games and started 2 as a true freshman...Made 1st career start at Sam Houston State... Hauled in career-long reception with 63-yard catch-and-run in season opener vs. Northeastern State...Scored 1st career TD on 10-yarder at Southern Utah.

PREP Earned 2nd-Team Class 4A All-State honors as a senior at Marble Falls (TX) High...Named 1st-Team All-CenTex and All-District 25-4A as a WR...Reeled in 14 TDs as a senior and 8 as a junior...All-District hoice as a junior...Named Academic All-District 3 times and named Honoable Mention Academic All-State...Played basketball and soccer in high school.

No

TD

MORGAN'S CAREER GAME-BY-GAME (* starts)

MINNESOTA

2010

MORGAN'S NFL TOTALS

| | RECEIVING | | | | |
|----------------|-----------|------|------|----|----|
| YearGP/GS | No. | Yds. | Avg. | Lg | TD |
| 2016 (Min)12/0 | 1 | 4 | 4.0 | 4 | 0 |
| 2017 (Min)15/6 | 10 | 95 | 9.5 | 23 | 1 |
| Playoffs2/0 | 0 | 0 | 0.0 | 0 | 0 |
| 2018 (Min)6/3 | 5 | 36 | 7.2 | 13 | 0 |
| Totals 33/9 | 16 | 135 | 8.5 | 23 | 1 |
| Playoffs 2/2 | 0 | 0 | 0.0 | 0 | 0 |

SINGLE-GAME CAREER HIGHS

| Receptions | 3 2x last vs. Chicago, 1 | 2/31/18 |
|-----------------|---------------------------|---------|
| Receiving Yards | .35 vs. Chicago, 12/31/18 | |
| Long Reception | .23 at Green Bay, 12/23/ | 17 |

| 2016N0 | yarus | Avg. | Lg | ID | | | |
|-----------------------------|--------|------|----|----|--|--|--|
| 9/11 @ Tennessee 0 | 0 | 0.0 | 0 | 0 | | | |
| 9/18 vs. Green Bay 0 | 0 | 0.0 | 0 | 0 | | | |
| 9/25 @ Carolina 0 | 0 | 0.0 | 0 | 0 | | | |
| 10/3 vs. NY Giants INACTIVE | | | | | | | |
| 10/9 vs. Houston INACTIVE | | | | | | | |
| 10/23 @ Philadelphia 0 | 0 | 0.0 | 0 | 0 | | | |
| 10/31 @ Chicago 0 | 0 | 0.0 | 0 | 0 | | | |
| 11/6vs. DetroitIN | ACTIVE | | | | | | |
| 11/13 @ Washington0 | 0 | 0.0 | 0 | 0 | | | |
| 11/20 vs. Arizona INACTIVE | | | | | | | |
| 11/24 @ Detroit 0 | 0 | 0.0 | 0 | 0 | | | |
| 12/1 vs. Dallas 0 | 0 | 0.0 | 0 | 0 | | | |
| 12/11 @ Jacksonville 0 | 0 | 0.0 | 0 | 0 | | | |
| 12/18 vs. Indianapolis 0 | 0 | 0.0 | 0 | 0 | | | |
| 12/24 @ Green Bay1 | 4 | 4.0 | 4 | 0 | | | |
| 1/1/17 vs. Chicago 0 | 0 | 0.0 | 0 | 0 | | | |
| 2016 GP/GS: 12/01 | 4 | 4.0 | 4 | 0 | | | |

| 2017 MINNESOTA No. | Yards | Avg. | Long | TD | 2018 MINNESOTA | Yards | Avg. | Long | TD |
|------------------------------|----------|------|------|----------------|----------------------|--------|------|------|----|
| vs. New Orleans - 9/11 0 | 0 | 0.0 | 0 | 0 | 9/111 | 9 | 9.0 | 9 | 0 |
| at Pittsburgh - 9/17 0 | 0 | 0.0 | 0 | 0 | 9/16*@ Green Bay* 2 | 19 | 9.5 | 13 | 0 |
| vs. Tampa Bay - 9/24* 0 | 0 | 0.0 | 0 | 0 | 9/23BuffaloIN | ACTIVE | | | |
| vs. Detroit - 10/1 0 | 0 | 0.0 | 0 | 0 | 9/27@LA Rams*1 | 3 | 3 | 3 | 0 |
| at Chicago - 10/9 0 | 0 | 0.0 | 0 | 0 | 10/7@ Philadelphia*1 | 5 | 5.0 | 5 | 0 |
| vs. Green Bay - 10/15* 0 | 0 | 0.0 | 0 | 0 | 10/140 | 0 | 0.0 | 0 | 0 |
| vs. Baltimore - 10/22 0 | 0 | 0.0 | 0 | 0 | 10/210NY Jets0 | 0 | 0.0 | 0 | 0 |
| at Cleveland - 10/29* 3 | 28 | 9.3 | 14 | 0 | 10/28New Orleans | | | | |
| at Washington - 11/121 | 1 | 1.0 | 1 | 1 | 11/4Detroit | | | | |
| vs. LA Rams - 11/19*1 | 5 | 5.0 | 5 | 0 | 11/18@ Chicago | | | | |
| at Detroit - 11/23*0 | 0 | 0.0 | 0 | 0 | 11/25Green Bay | | | | |
| at Atlanta - 12/3* 0 | 0 | 0.0 | 0 | 0 | 12/2@ New England | | | | |
| at Carolina - 12/10 | INACTIVE | | | 12/10@ Seattle | | | | | |
| vs. Cincinnati - 12/17 0 | 0 | 0.0 | 0 | 0 | 12/16Miami | | | | |
| at Green Bay - 12/23 2 | 26 | 13.0 | 23 | 0 | 12/23@ Detroit | | | | |
| vs. Chicago - 12/313 | 35 | 11.7 | 17 | 0 | 12/30Chicago | | | | |
| 2017GP/GS: 15/610 | 95 | 9.5 | 23 | 1 | 2018GP/GS: 6/3 5 | 36 | 7.2 | 13 | 0 |
| 2017 PLAYOFFS | | | | | | | | | |
| vs. New Orleans - 1/14/18* 0 | 0 | 0.0 | 0 | 0 | | | | | |
| at Philadelphia - 1/21/18* 0 | 0 | 0.0 | 0 | 0 | | | | | |



LATAVIIIS MIIRRAY



POSITION: Running Back **HEIGHT/WEIGHT:** 6-3/230

DOB: 1-18-90

HOMETOWN: Nedrow, NY

COLLEGE: Central Florida ACQUIRED: FA 2017 NFL SEASON: 6 VIKINGS SEASON: 2

2018 GP/GS Career GP/GS Playoffs GP/GS 7/4 68/46 (45/31-OAK; 23/15-MIN) 3/3 (1/1-OAK, 2/2-MIN)

• Has 21 rushing TDs since 2016, tied for 5th best in the NFL.

• Became the 1st player in NFL history to gain at least 110 rushing yards on 5 or fewer carries, doing so vs. Kansas City (11/20/14) - rushing for 112 yards on 4 carries.

OFF THE FIELD Got engaged during the 2018 offseason to Shauntay Skanes, who is currently enlisted in the Navy... Participated in the NFL's 2018 USO Tour throughout Italy and Germany...Traveled to Haiti with former Raiders teammate Derek Carr to visit an orphanage during the 2016 and 2018 offseasons...Honored his late friend, Jonathan Diaz, during My Cause My Cleats in 2017 by auctioning off his cleats and donating the proceeds to Diaz's favorite cause, the Central New York Society for the Prevention of Cruelty to Animals (CNYSPCA)...Born in Titusville, Florida, but lists Nedrow, New York, as his hometown, where he attended Onondaga Central High School....While at UCF, tore his ACL during the offseason after his freshman year while playing basketball. He sat out the 2009 season with a medical redshirt...Currently pursuing his MBA online from Syracuse University...Regular on NFL Network's Good Morning Football program and filled in during the 2017 offseason while regular host and former Vikings WR Nate Burleson was out... Enjoys photography as a hobby.

HONORS Named to the 2015 Pro Bowl and as an alternate in 2016....Twice named the FedEx Ground Player of the Week in 2016, in Week 9 after a 3-TD performance vs. Denver and in Week 13 for his 2-TD, 80-yard day vs. Buffalo.

PRO Has appeared in 68 games and started 46 in his career... Totaled 3,450 rushing yards on 828 carries (4.2 YPC) with 31 rushing TDs through his career...Became the 1st Raider RB since Charlie Garner in 2001 to start all 16 games when doing so in 2015....Ist player in NFL history to gain at least 110 rushing yards on 5 or fewer carries, doing so vs. Kansas City (11/20/14) - rushing for 112 yards on 4 carries, including a 90-yard TD...Led the Raiders in rushing yards in both 2015 and 2016...Originally drafted by the Raiders in the 6th Rd. of the 2013 draft.

2018 Recorded his 2nd consecutive game with a score at New York (10/21), taking 15 carries for 69 yards and 2 TDs and catching 2 passes for 14 yards...Turned in a career day vs. Arizona (10/14), rushing 24 times for a career-high 155 yards and 1 TD, the team's 1st 100+ yard rushing performance of the 2018 season. Also caught 1 pass for 3 yards...Rushed 11 times for a team-high 42 yards and caught 2 passes for 14 yards in a start at Philadelphia (10/7)...Logged 2 carries for 2 yards and 2 receptions for 16 yards at Los Angeles (9/27)...Started in place of an injured Dalvin Cook vs. Buffalo (9/23), rushing 2 times for 1 yard and catching 5 passes for 30 yards...Carried the ball 4 times for 19 yards at Green Bay (9/16)...Rushed 11 times for 42 yards vs. San Francisco (9/9).

2017 Led the team with 842 rushing yards on 216 carries and tallied 8 TDs, his second-best single-season total...Carried the ball 6 times for 18 yards and caught 2 passes for 11 yards at Philadelphia (1/21/18) in the NFC Championship Game...Scored a 1-yd TD rush in his 2nd career playoff start, vs. New Orleans (1/14/18) in the Divisional Round Playoff game, and finished the day with 50 yards on 19 carries and 17 yards on 2 catches as the Vikings defeated the Saints on a last second Keenumto-Diggs TD pass...Tallied his 2nd 100-yd performance of the season, carrying the ball 20 times for 111 yards and 2 TDs vs. Chicago (12/31), his 6th multi-TD game of his career...Helped the team clinch the NFC North title with 20 carries for 76 yards, his 6th TD of the year and 1 catch for a season-long 28 yards vs. Cincinnati (12/17)...Started at Atlanta (12/3) and totaled 97 yards from scrimmage, carrying the ball 16 times for 76 yards and grabbing a season-high 3 catches for 21 yards...Appeared in his 1st Thanksgiving Day game and totaled 84 yards on 20 carries with 1 TD at Detroit (11/23)...Led the charge vs. LA Rams (11/19) with 95 yards on 15 carries (6.3 avg.) and 2 rushing TDs, his 5th multi-TD game...Led the team with 68 rushing yards on 17 carries at Washington (11/12) and scored his 2nd TD as a Viking, a 1-yard rush...Carried the ball 19 times for 39 yards and caught 1 pass for 8 yards vs. Cleveland (10/29) at Twickenham Stadium in London, England as a part of the NFL's International Series...Recorded his 1st TD as a Viking and his 1st 100-yard rushing performance as a Viking vs. Baltimore (10/22), finishing with 113 yards on 18 carries (6.3) with a 29-yard TD...Appeared in his 50th career game and made his 1st start as a Viking at Chicago (10/9), finishing the day with 31 yards on 12 carries and 2 catches for 12 yards...Had 7 carries for 21 yards vs. Detroit (10/1) after Dalvin Cook left the game with an injury...Totaled 6 yards on 2 carries vs. New Orleans (9/11) in his Vikings debut.

2016 Appeared in 14 games with 12 starts, missing Weeks 5 and 6 due to a toe injury...Compiled 788 rushing yards on 195 carries with a career-high 12 rushing TDs, 5th-most in the NFL, in addition to catching 33 passes for 264 receiving yards.... Ran the ball 12 times for 39 yards with a TD and 1 reception for 12 yards in his playoff debut at Houston (1/7)...Recorded his 3rd-straight game with at least 80 rushing yards, recording 81 yards on 13 carries at San Diego (12/18)...Registered his 2nd 100-yard game of the season with 103 yards on 22 carries with a TD at Kansas City (12/8)...Totaled 82 yards on 20 carries with 2 TDs vs. Buffalo (12/4)...Caught 5 passes for 59 yards while running the ball 12 times for 33 yards in a win against Houston in Mexico City (11/21)...Turned in one of his best performances as a pro with 20 carries for 114 yards and 3 goal-line TDs in a rivalry game victory vs. Denver (11/6)...Ran the ball 18 times for 59 yards with 2 TDs at Jacksonville (10/23)...Ran the ball 32 times for 153 yards through the first three weeks of the season, scoring a TD in each contest.

2015 Became the 1st Raider RB since Charlie Garner in 2001 to start all 16 games...Carried the ball a career-high 266 times for 1,066 yards (4.0 YPC). his 1st 1,000-yard season of his career, with 6 TDs...Contributed 79 yards on 19 carries with 1 TD as well as 5 receptions for 38 yards vs. San Diego (12/24)...Ran the ball 21 times for 78 yards vs. Green Bay (12/20)...Totaled 86 yards on 20 carries with a TD vs. Kansas City (12/6)...Compiled 96 yards on 17 rushes at Pittsburgh (11/8)...Registered his 2nd 100-yard game of the season when he rushed 20 times for 113 yards vs. New York Jets (11/1)...Ran 15 times for 85 yards with a TD at San Diego (10/25)...Turned in the 1st 100-yard game of his career with a career-high 139 yards on a career-high 26 carries with a TD at Cleveland (9/27).

2014 Appeared in 15 games, with 3 starts, totaling 424 rushing yards on 82 attempts (5.2 YPC) with 2 TDs to go along with 17 receptions for 143 yards...Carried the ball 23 times for 86 yards vs. Buffalo (12/21)...Rushed for 59 yards on 12 carries at Kansas City (12/14)...Totaled 76 yards on 23 carries vs. San Francisco (12/71)...Gained 112 yards on 4 carries with 2 TDs, including a 90-yarder, vs. KC (11/20), becoming the 1st player in NFL history to gain at least 110 rushing yards on 5 or fewer carries... Saw his first major action at San Diego (11/16), running the ball 4 times for 43 yards.

2013 Suffered a foot injury in training camp and was placed on the Reserve/Injured List on Aug. 27.

COLLEGE Played 4 years at UCF...Appeared in 45 career games, totaling 2,424 yards on 453 carries (5.4 YPC) with 37 TDs... Registered 50 receptions for 524 yards and 6 TDs...Finished his career ranked 2nd in school history in total TDs (44), 8th in rushing attempts (453), 6th in rushing varied (2,424) and 3rd in rushing 105(37)...Racked up 1,106 yards on 198 rushing attempts with 15 TDs as a senior...Named first-team All-Conference USA... Selected to the watch list for the Doak Walker Award, presented annually to the nation's top running back...Became the first player in UCF history to rush for a TD in 9 straight games...

Averaged 100.5 yards per game to lead the conference...Hauled in 27 passes for 231 yards and four TDs...Named team MVP during his junior campaign...Ran the ball 98 times for 549 yards and 8 TDs...As a sophomore, appeared in 14 games and totaled 637 rushing yards with 11 TDs on 111 attempts...Named MVP of the C-USA Championship game and the AutoZone Liberty Bowl...Redshirted sophomore season due to a knee injury...Saw action in 8 games as a true freshman and compiled 132 yards with 3 TDs on 36 carries

PREP Attended Onondaga Central HS in Nedrow, N.Y.... Named 2007 Gatorade Football Player of the Year in New York by Rise Magazine...As a senior, rushed for 2,194 yards and 28 TDs on 175 carries...Named 1st-Team all-state by the New York Sportswriters Association...Also garnered 1st-Team all-state honors as a junior, rushing for 2,030 yards and 30 TDs on 193 carries...Earned 3rd-team all-state honors as a sophomore after racking up 1,609-yards with 14 TDs...Ranked as the No. 5 prospect in New York by Rivals.com...Ranked as the No. 6 prospect in New York by Scout.com

MURRAY'S NFL TOTALS

| | | RU! | SHING | | | | RE | CEIVING | | | |
|------------------|-----|-------|---------|---------|----|-----|-----|---------|----|----|-----|
| YearGP/GS | No. | Yds. | Avg. | Lg | TD | No | Yds | Avg | Lg | TD | STT |
| 2013 (Oak)0/0 | | IN | JURED F | RESERVE | | | | | | | |
| 2014 (Oak)15/3 | 82 | 424 | 5.2 | 90t | 2 | 17 | 143 | 8.4 | 46 | 0 | 3 |
| 2015 (Oak) 16/16 | 266 | 1,066 | 4.0 | 54 | 6 | 41 | 232 | 5.7 | 23 | 0 | 0 |
| 2016 (Oak)14/12 | 195 | 788 | 4.0 | 42 | 12 | 33 | 264 | 8.0 | 39 | 0 | 0 |
| Playoffs1/1 | 12 | 39 | 3.3 | 18 | 1 | 1 | 12 | 12.0 | 12 | 0 | 0 |
| 2017 (Min)16/11 | 216 | 842 | 3.9 | 46 | 8 | 15 | 103 | 6.9 | 28 | 0 | 0 |
| Playoffs2/2 | 25 | 68 | 2.7 | 14 | 1 | 4 | 28 | 7.0 | 13 | 0 | 0 |
| 2018 (Min)7/4 | 69 | 330 | 4.8 | 38t | 3 | 12 | 77 | 6.4 | 12 | 0 | 0 |
| Total68/46 | 828 | 3,450 | 4.2 | 90t | 31 | 118 | 819 | 6.9 | 46 | 0 | 3 |
| Playoffs3/3 | 37 | 107 | 2.9 | 18 | 2 | 5 | 40 | 8.0 | 13 | 0 | 0 |

Other: 19 KO Returns, 429 yards, 22.6 avg., 38 long

MURRAY'S CAREER GAME-BY-GAME (* starts)

| MURRAY'S CAREER GAME-BY-GAME (* starts |) | | | | | | | | |
|--|---------|---------|------|----|-----|-------|----------|------|----|
| | | RUSHING | | | | R | ECEIVING | | |
| 2014Att. | Yards | Avg. | Long | TD | No. | Yards | Avg. | Long | TD |
| 9/7 @ New York Jets 0 | 0 | 0.0 | 0 | 0 | 0 | 0 | 0.0 | 0 | 0 |
| 9/14 Houston 1 | 6 | 6.0 | 6 | 0 | 0 | 0 | 0.0 | 0 | 0 |
| 9/21 @ New England3 | 1 | 0.3 | 1 | 0 | 0 | 0 | 0.0 | 0 | 0 |
| 9/28 Miami 0 | 0 | 0.0 | 0 | 0 | 0 | 0 | 0.0 | 0 | 0 |
| 10/12 San Diego 0 | 0 | 0.0 | 0 | 0 | 0 | 0 | 0.0 | 0 | 0 |
| 10/19 Arizona 0 | 0 | 0.0 | 0 | 0 | 0 | 0 | 0.0 | 0 | 0 |
| 10/26 @ Cleveland 0 | 0 | 0.0 | 0 | 0 | 0 | 0 | 0.0 | 0 | 0 |
| 11/2 @ Seattle 0 | 0 | 0.0 | 0 | 0 | 2 | 12 | 6.0 | 13 | 0 |
| 11/92 | 4 | 2.0 | 3 | 0 | 1 | 7 | 7.0 | 7 | 0 |
| 11/16 @ San Diego 4 | 43 | 10.8 | 23 | 0 | 3 | 16 | 5.3 | 10 | 0 |
| 11/204 | 112 | 28.0 | 90t | 2 | 0 | 0 | 0 | 0 | 0 |
| 11/30 @ St. Louis I | NACTIVE | | | | | | | | |
| 12/7San Francisco23 | 76 | 3.3 | 16 | 0 | 2 | 9 | 4.5 | 5 | 0 |
| 12/14 @ Kansas City* 12 | 59 | 4.9 | 25 | 0 | 2 | 17 | 8.5 | 11 | 0 |
| 12/21 Buffalo*23 | 86 | 3.7 | 25 | 0 | 3 | 22 | 7.3 | 19 | 0 |
| 12/28 @ Denver*10 | 37 | 3.7 | 8 | 0 | 4 | 60 | 15.0 | 46 | 0 |
| 2014 GP/GS: 15/3 82 | 424 | 5.2 | 90t | 2 | 17 | 143 | 8.4 | 46 | 0 |
| 2015Att. | Yards | Avg. | Long | TD | No. | Yards | Avg. | Long | TD |
| 9/1311 | 44 | 4.0 | 12 | 0 | 7 | 36 | 5.1 | 11 | 0 |
| 9/20 Baltimore*15 | 65 | 4.3 | 9 | 1 | 3 | 22 | 7.3 | 12 | 0 |
| 9/27 @ Cleveland*26 | 139 | 5.3 | 54 | 1 | 1 | 10 | 10.0 | 10 | 0 |
| 10/4 @ Chicago*15 | 49 | 3.3 | 8 | 0 | 3 | 12 | 4.0 | 11 | 0 |
| 10/1113 | 39 | 3.0 | 11 | 0 | 3 | 18 | 6.0 | 14 | 0 |
| 10/25 @ San Diego*15 | 85 | 5.7 | 24 | 1 | 1 | 1 | 1.0 | 1 | 0 |
| 11/1 New York Jets* 20 | 113 | 5.7 | 26 | 0 | 1 | 6 | 6.0 | 6 | 0 |
| 11/8 @ Pittsburgh* 17 | 96 | 5.6 | 44 | 0 | 2 | -1 | -0.5 | 3 | 0 |
| 11/15 Minnesota*12 | 48 | 4.0 | 14 | 0 | 5 | 29 | 5.8 | 8 | 0 |
| 11/22 @ Detroit*13 | 28 | 2.2 | 16 | 1 | 0 | 0 | 0.0 | 0 | 0 |
| 11/29 @ Tennessee*22 | 59 | 2.7 | 8 | 0 | 1 | 23 | 23.0 | 23 | 0 |
| 12/6 Kansas City*20 | 86 | 4.3 | 35 | 1 | 4 | 11 | 2.8 | 9 | 0 |
| 12/13 @ Denver*16 | 27 | 1.7 | 7 | 0 | 0 | 0 | 0.0 | 0 | 0 |
| 12/20 Green Bay*21 | 78 | 3.7 | 22 | 0 | 1 | 2 | 2.0 | 2 | 0 |
| 12/2419 | 79 | 4.2 | 22t | 1 | 5 | 38 | 7.6 | 14 | 0 |
| 1/3/16 @ Kansas City*11 | 31 | 2.8 | 9 | 0 | 4 | 25 | 6.3 | 11 | 0 |
| 2015 GP/GS: 16/16 266 | 1,066 | 4.0 | 54 | 6 | 41 | 232 | 5.7 | 23 | 0 |

| | RUSHING | | | | | RECEIVING | | | |
|----------------------------|---------|------|------|----|-----|-----------|------|------|----|
| 2016Att. | Yards | Avg. | Long | TD | No. | Yards | Avg. | Long | TD |
| 9/11 @ New Orleans* 14 | 59 | 4.2 | 10 | 1 | 1 | 13 | 13.0 | 13 | 0 |
| 9/18 Atlanta* | 57 | 7.1 | 18 | 1 | 6 | 44 | 7.3 | 11 | 0 |
| 9/25 @ Tennessee* 10 | 37 | 3.7 | 22t | 1 | 1 | 1 | 1.0 | 1 | 0 |
| 10/2 @ Baltimore* 8 | 19 | 2.4 | 4 | 0 | 2 | 5 | 2.5 | 4 | 0 |
| 10/9 San Diego | | 2.7 | 7 | Ü | - | , | 2.5 | - | Ü |
| 10/16 Kansas City | | | | | | | | | |
| 10/23 @ Jacksonville 18 | 59 | 3.3 | 10 | 2 | 2 | 4 | 2.0 | 6 | 0 |
| 10/30 @ Tampa Bay*11 | 48 | 4.4 | 19 | 0 | 5 | 23 | 4.6 | 12 | 0 |
| 11/6 Denver*20 | 114 | 5.7 | 42 | 3 | 1 | 13 | 13.0 | 13 | 0 |
| 11/21 Houston (Mex.) 12 | 33 | 2.8 | 6 | 0 | 5 | 59 | 11.8 | 39 | 0 |
| 11/27 Carolina* | 45 | 2.4 | 7 | 1 | 3 | 43 | 14.3 | 32 | 0 |
| 12/4 Buffalo*20 | 82 | 4.1 | 22 | 2 | 3 | 23 | 7.7 | 10 | 0 |
| 12/8 @ Kansas City* 22 | 103 | 4.7 | 12 | 1 | 0 | 0 | 0.0 | 0 | 0 |
| 12/18 @ San Diego* 13 | 81 | 6.2 | 33 | 0 | 1 | 11 | 11.0 | 11 | 0 |
| 12/24 Indianapolis* 15 | 40 | 2.7 | 8 | 0 | 2 | 11 | 5.5 | 11 | 0 |
| 1/1/16 @ Denver*5 | 11 | 2.7 | 5 | 0 | 1 | 14 | 14.0 | 14 | 0 |
| 2016 GP/GS: 14/12195 | 788 | 4.0 | 42 | 12 | 33 | 264 | 8.0 | 39 | 0 |
| 2016 PLAYOFFS | /00 | 4.0 | 42 | 12 | 33 | 204 | 0.0 | 33 | U |
| 1/7/17 @ Houston* | 39 | 3.3 | 18 | 1 | 1 | 12 | 12.0 | 12 | 0 |
| 1/7/1712 | 33 | 5.5 | 10 | ' | ' | 12 | 12.0 | 12 | U |
| 2017Att. | Yards | Avg. | Long | TD | No. | Yards | Avg. | Long | TD |
| 9/11 New Orleans2 | 6 | 3.0 | 3 | 0 | 0 | 0 | 0.0 | 0 | 0 |
| 9/17 @ Pittsburgh3 | 6 | 2.0 | 4 | 0 | 0 | 0 | 0.0 | 0 | 0 |
| 9/24 Tampa Bay2 | 5 | 2.5 | 3 | 0 | 0 | 0 | 0.0 | 0 | 0 |
| 10/1 Detroit | 21 | 3.0 | 5 | 0 | 2 | 8 | 4.0 | 6 | 0 |
| 10/9 @ Chicago*12 | 31 | 2.6 | 8 | 0 | 2 | 12 | 6.0 | 9 | 0 |
| 10/15 Green Bay*15 | 28 | 1.9 | 10 | 0 | 1 | 10 | 9.0 | 9 | 0 |
| 10/22Baltimore*18 | 113 | 6.3 | 35 | 1 | 0 | 0 | 0.0 | 0 | 0 |
| 10/29 @ Cleveland* | 39 | 2.1 | 10 | 0 | 1 | 8 | 8.0 | 8 | 0 |
| 11/12 @ Washington* 17 | 68 | 4.0 | 14 | 1 | 0 | 0 | 0.0 | 0 | 0 |
| 11/19 Los Angeles Rams* 15 | 95 | 6.3 | 34 | 2 | 1 | 1 | 1.0 | 1 | 0 |
| 11/23 @ Detroit*20 | 84 | 4.2 | 46 | 1 | 0 | 0 | 0.0 | 0 | 0 |
| 12/3 @ Atlanta*16 | 76 | 4.8 | 30 | 0 | 3 | 21 | 7.0 | 12 | 01 |
| 12/10 @ Carolina*9 | 14 | 1.6 | 11 | 0 | 2 | 6 | 3.0 | 4 | 0 |
| 12/17 Cincinnati*20 | 76 | 3.8 | 14 | 1 | 1 | 28 | 28.0 | 28 | 0 |
| 12/23 @ Green Bay* | 69 | 3.3 | 14 | 0 | 1 | 6 | 6.0 | 6 | 0 |
| 12/31 Chicago | 111 | 5.6 | 22 | 2 | 1 | 3 | 3.0 | 3 | 0 |
| 2017GP/GS: 16/11216 | 842 | 3.9 | 46 | 8 | 15 | 103 | 6.9 | 28 | 0 |
| 2017 PLAYOFFS | | | | | | | | | |
| 1/14/18 New Orleans* | 50 | 2.6 | 14 | 1 | 2 | 17 | 8.5 | 13 | 0 |
| 1/21/18 @Philadelphia*6 | 18 | 3.0 | 6 | 0 | 2 | 11 | 5.5 | 11 | 0 |
| 2017 GP/GS: 2/2 | 68 | 2.7 | 14 | 1 | 4 | 28 | 7.0 | 13 | 0 |
| | | | | | • | | 7.0 | | |
| 2018Att. | Yards | Avg. | Long | TD | No. | Yards | Avg. | Long | TD |
| 9/911 | 42 | 3.8 | 9 | 0 | 0 | 0 | 0.0 | 0 | 0 |
| 9/16 @ Green Bay 4 | 19 | 4.8 | 9 | 9 | 0 | 0 | 0.0 | 0 | 0 |
| 9/23 Buffalo*2 | 1 | 0.5 | 2 | 0 | 5 | 30 | 6.0 | 12 | 0 |
| 9/27 @ Los Angeles Rams2 | 2 | 1.0 | 2 | 0 | 2 | 16 | 8.0 | 9 | 0 |
| 10/7 @ Philadelphia*11 | 42 | 3.8 | 12 | 0 | 2 | 14 | 7.0 | 8 | 0 |
| 10/14 Arizona*24 | 155 | 6.5 | 34 | 1 | 1 | 3 | 3.0 | 3 | 0 |
| 10/21 @ New York Jets* 15 | 69 | 4.6 | 38t | 2 | 2 | 14 | 7.0 | 7 | 0 |
| 10/28 New Orleans | | | | | | | | | |
| 11/4 Detroit | | | | | | | | | |
| 11/18 @ Chicago | | | | | | | | | |
| 11/25 Green Bay | | | | | | | | | |
| 12/2 @ New England | | | | | | | | | |
| 12/10 @ Seattle | | | | | | | | | |
| 12/16 Miami | | | | | | | | | |
| 12/23 @ Detroit | | | | | | | | | |
| 12/30 Chicago | | | | | | | | | |
| 2018 GP/GS: 7/469 | 330 | 4.8 | 38t | 3 | 12 | 77 | 6.4 | 12 | 0 |
| | | | | _ | | | | | _ |

| MURRAY'S TOUCHDOWNS *playoff game | |
|-----------------------------------|------------------------|
| GAME | PLAY |
| vs. Kansas City, 11/20/14 | 11 rush, 90 rush |
| vs. Baltimore 9/20/15 | 1 rush |
| @ Cleveland, 9/27/15 | 6 rush |
| @ San Diego, 10/25/15 | 1 rush |
| @ Detroit, 11/22/15 | 1 rush |
| vs. Kansas City, 12/6/15 | 2 rush |
| vs. San Diego, 12/24/15 | 22 rush |
| @ New Orleans, 9/11/16 | 6 rush |
| vs. Atlanta, 9/18/16 | 1 rush |
| @ Tennessee, 9/25/16 | 22 rush |
| @ Jacksonville, 10/23/16 | 2 rush, 9 rush |
| vs. Denver, 11/6/16 | 1 rush, 1 rush, 1 rush |
| vs. Carolina, 11/27/16 | 4 rush |
| vs. Buffalo, 12/4/16 | 1 rush, 3 rush |
| @ Kansas City, 12/8/16 | 1 rush |
| @ Houston, 1/7/17* | 2 rush |
| vs. Baltimore, 10/22/17 | 29 rush |
| at Washington, 11/12/17 | 1 rush |
| vs. LA Rams, 11/19/17 | 8 rush, 2 rush |
| vs. Detroit, 11/23/17 | 2 rush |
| vs. Cincinnati, 12/17/17 | |
| vs. Chicago, 12/31/17 | 1 rush, 1 rush |
| vs. New Orleans, 1/14/18* | 1 rush |
| vs. Arizona, 10/14/18 | |
| at New York Jets, 10/21/18 | 11 rush, 38 rush |
| Total | 33 (33 rush) |

SINGLE-GAME CAREER HIGHS

| Rushing Attempts | 26 @ Cleveland, 9/27/15 |
|------------------|------------------------------|
| Rushing Yards | 155 vs Arizona, 10/14/18 |
| Long Rush | 90t vs. Kansas City, 11/20/1 |
| Rushing TD | 3 vs. Denver, 11/6/16 |
| Receptions | 7 vs. Cincinnati, 9/13/15 |
| Receiving Yards | 60 @ Denver, 12/28/14 |
| Long Reception | 46 @ Denver, 12/28/14 |
| | |



72

STORM NORTON

POSITION: Tackle **HEIGHT/WEIGHT:** 6-7/317

DOB: 5-16-94
HOMETOWN: Toledo. OH

HUMETUWN: Toledo, OF

2018 GP/GS PS Career GP/GS 0/0 Playoffs GP/GS 0/0

 Added to the Vikings practice squad late in the 2017 campaign and signed a futures contract with the club in February

OFF THE FIELD Majored in communications...Son of Phil and Karen Norton and has an older brother, Beau...Full name is Storm Willis Norton...Recently had a son, Ryker Lee, in March

PRO Entered the NFL as an undrafted free agent with the Detroit Lions following the 2017 NFL Draft...Added to the Lions practice squad on 9/3/17...Signed to Detroit's active roster on 9/9/17 and was inactive for the next day vs Arizona (9/10/17)...Cut and added back to the Lions practice squad on 9/13/17...Released from Detroit's practice squad on 19/25/17 and then brought back to the practice squad on 10/26/17... Cut from the Lions practice squad on 10/31/17 and signed to the Cardinals practice squad on 11/6/17...Released from the Cardinals practice squad on 11/30/17 and signed to the Vikings on 1/29/18.

COLLEGE: Toledo
ACQUIRED: PS 2017
NFL SEASON: 1
VIKINGS SEASON: 1

2018 Joined the Vikings practice squad on 9/2/18 after being released during final cuts.

2017 Signed as an undrafted free agent with the Detroit Lions following the 2017 NFL Draft...Spent the offseason, training camp and preseason with the Lions before being added to Detroit's practice squad to start the season...Added to the Lions 53-man roster and was inactive vs. Arizona (9/10/17)... Added back to Lions practice squad on 9/13/17...Brief stint on the Cardinals practice squad before signing to the Vikings practice squad on 12/12/17...Signed a futures contract with the Vikings on 1/29/18.

COLLEGE Appeared in 46 games with 28 starts...A key part of Toledo's high-powered offenses from 2014-16...1st Team All-MAC in 2015...Redshirted his 1st year on campus in 2012.

PREP Attended Whitmer HS in Toledo, Ohio...1st-team All-State as a senior...Named the district lineman of the year as a senior...Also participated in track and field while in high school.



RRIAN N'NFILL

POSITION: Tackle HEIGHT/WEIGHT: 6-7/297

DOB: 9-15-95

HOMETOWN: Wilmington, DE

HIGH SCHOOL: Salesianum COLLEGE: Pittsburgh ACQUIRED: Draft 2 (#62) 2018

NFL/VIKINGS SEASON: R

2018 GP/GS Career GP/GS Playoffs GP/GS 6/2 6/2 0/0 · Made his 1st career start vs. Arizona (10/14), playing RT as

75

- Rashod Hill moved to LT in place of Riley Reiff.
- · Highest-drafted Pitt player by the Vikings since Hall of Famer Chris Doleman at #4 overall in 1985.
- The 3rd-highest OL drafted by the Vikings since 2007, behind Matt Kalil at #4 in 2012 and Phil Loadholt at #54 in 2009.
- · Father, Brendan, is a former Dartmouth RB in the 1970s.

OFF THE FIELD Earned bachelor's degree in finance in December 2018...Enjoys golf in his free time...Has strong athletic background in his family - father played RB at Dartmouth, mother was a swimmer at Northeastern and had a brother who played soccer at Northwestern...High school teammates with Villanova star and Final Four MVP Donte DiVincenzo...Has been active working with Autism Delaware charity events.

PRO The highest drafted Pitt player by the Vikings since Chris Doleman was selected #4 overall in 1985...Declared for the NFL Draft following his junior season...Highest drafted Pitt offensive lineman since Jeff Otah went to Carolina with the #19 overall pick in 2008...Shares alma mater with Vikings assistant offensive line coach Andrew Janocko and former Vikings Pro Bowl C Jeff Christy, who played for the Vikings from 1993-99... Was part of 45 players drafted from the ACC in 2018, the 2ndmost from a conference behind the SEC's 53... Selected with the #62 overall choice by the Vikings in 2018.

2018 Started at RT at New York (10/21)...Made his 1st career start vs. Arizona (10/14), playing RT as Rashod Hill moved to LT in place of Riley Reiff...Stepped in at RT at Philadelphia (10/7) after starter Rashod Hill moved to LT for an injured Riley Reiff... Contributed on special teams at Los Angeles (9/27)...Saw action at RT vs. Buffalo (9/23)...Made his NFL debut at RT at Green Bay (9/16) when Rashod Hill left with an injury, helping to protect Kirk Cousins as he threw for 428 passing yards...Was active but did not appear vs. San Francisco (9/9).

COLLEGE Started the final 37 games and played in 38 during his Panthers career, 2015 and 2016 at RT and 2017 at LT...Opened

| O'NEILL'S CAREER GAMES Year | |
|-----------------------------|-----|
| Year | GP |
| 2018 (Min) | 6/2 |
| Totals | 6/2 |

all 12 games as a senior...Helped Pitt to bowl games in 2015 and 2016 with 8-5 records, falling to Navy in the Military Bowl in 2015 and Northwestern in the Pinstripe Bowl in 2016...Team was 5-7 in 2017 but won the final game of the season and the final game of his Pitt career with a stunning 24-14 upset over #2 Miami...The Panthers had achieved the feat in 2016 as well with a huge upset of #2 Clemson on the road 43-42...Capped his final season at Pitt as an All-Atlantic Coast Conference choice by the Associated Press and conference coaches...Scored a pair of TDs on running plays and caught a pass he nearly scored on during his Pitt career...Nearly scored on a throwback lateral against North Carolina State but was stopped just shy of the end zone after a 10-yard gain... Moved from TE to OT as a redshirt freshman in 2015 and went on to start 12 games at RT...Opened all 13 games at RT in 2016...Scored both career TDs on rushes during the 2016 season - a 24-yarder vs. Georgia Tech and a 5-yard score against Virginia Tech...Threw a pair of incomplete passes on the season...Earned 2nd-Team All-ACC from conference coaches and 3rd-Team All-ACC from media in 2016...Made 1st career start at Akron (9/12)...Redshirted as a TE in 2014.

PREP Helped Salesianum High to Delaware Division I state championship as a standout TE/DE with an 11-1 mark...He averaged 18.6 yards per catch with 33 catches for 614 yards and 8 TDs...Named 1st-Team All-State as a senior after 3rd-Team honors as a sophomore and junior...During his final 3 seasons, squad went 31-7...Earned Delaware Basketball Player of the Year honors as a senior after leading team to 1st state title with a 22-2 mark...Averaged 13.5 ppg and 8.2 rpg on the hardwood.

TACKLE FOOTBALL

The Vikings selected Pitt OT Brian O'Neill in the 2nd round of the 2018 Draft with the #62 overall selection. O'Neill was the 5th OT selected in 2018 and is one of the highest-drafted OTs in club history.

HIGHEST SELECTED OTS IN 2018 NFL DRAFT

| PLAYER | SELECTION, TEAM |
|-----------------------------|--------------------------|
| Mike McGlinchey, Notre Dame | Rd. 1/#9, San Francisco |
| Kolton Miller, UCLA | Rd. 1/#15, Oakland |
| Isaiah Wynn, Georgia | . Rd. 1/#23, New England |
| Austin Corbett, Nevada | Rd. 2/#33, Cleveland |
| Connor Williams, Texas | Rd. 2/#50, Dallas |
| Brian O'Neill. Pitt | Rd. 2/#62. Minnesota |

VIKINGS HIGHEST-DRAFTED OTS

| PLAYER | ROUND/YEAR |
|----------------------------|------------|
| Ron Yary, USC | 1/1968 |
| Archie Sutton, Illinois | 2/1965 |
| Steve Riley, USC | 1/1974 |
| Todd Steussie, Cal | 1/1994 |
| Korey Stringer, Ohio State | 1/1995 |
| Bryant McKinnie, Miami | 1/2002 |
| Phil Loadholt, Oklahoma | 2/2009 |
| Matt Kalil, USC | 1/2012 |
| Bryan O'Neill, Pitt | 2/2018 |



DAVID PARRY

POSITION: Defensive Tackle **HEIGHT/WEIGHT:** 6-2/317

DOB: 3-7-92

HOMETOWN: Marion, IA

COLLEGE: Stanford ACQUIRED: FA 2018 NFL SEASON: 4 VIKINGS SEASON: 1

2018 GP/GS Career GP/GS Playoffs GP/GS 2/0 35/32 (32/32 -IND, 0/1 -NO, 2/0 - MIN) 0/0

95

 Has started 33 of 32 games in his career, including a streak of 32 consecutive to start his career

 Began his career at Stanford as a walk-on and was a Burlsworth Trophy semifinalist, which is awarded annually to the most outstanding college football player who began his career as a walk-on.

OFF THE FIELD Majored in political science at Stanford... his brother, George, played football at Harvard from 2000-04... Was born in Carrollton, Texas.

PRO Selected in the 5th round (#151) of the 2015 NFL Draft by the Colts...Started all 32 games in his 1st two seasons in the league...Released from the Colts as a part of final roster cuts on 9/2/17...Signed to the Saints practice squad on 9/4/17... Signed to the active roster on 9/20/17...Declared as a free agent on 3/14/18...Signed with the Vikings on 5/16/18...Released by Minnesota on 9/19/18...Resigned with the Vikings on 10/16/18.

2018 Totaled 3 solo tackles at New York (10/21)...Resigned with the team on 10/16/18...Released by Minnesota on 9/19/18...Recorded his 1st sack as a Minnesota Viking at Green Bay (9/16), finishing with 2 tackles (1 solo), 1 TFL, 1.0 sack and 1 QBH...Made his Vikings debut against San Francisco (9/9), appearing on special teams.

2017 Signed to the Saints practice squad on 9/4/17 after being released from the Colts as a part of final roster cuts...Activated to the active roster prior to Week 3 and tallied 1 assisted tackle

before suffering a leg injury...Placed on IR prior to Week 4 and missed the remainder of the season.

2016 Started all 16 games at NT for the 2nd straight season, finishing with 49 tackles, 3.0 sacks and 4 TFL...In a Week 9 win at Green Bay (11/6), finished with 4 tackles, 1.0 sack and 1 TFL while recording his 1st sack of the season when he dropped Aaron Rodgers.

2015 Started all 16 games at NT as a rookie...Totaled 31 tackles (15 solo) with 1.0 sack, 4 TFL and 3 QBH...Made his NFL debut at Buffalo (9/14) and registered a solo tackle...Grabbed 3 total tackles (1 solo) and his 1st career TFL vs. New York Jets (9/21)... Wrapped up his 1st career sack at Tennessee (9/27)...Totaled a career-high 5 tackles (2 solo) at Miami (12/27).

COLLEGE Appeared in 40 games with 23 starts during his 5 years at Stanford after walking on to the team as a freshman and redshirting in 2010...Tallied 91 tackles (43 solo), 17.5 TFL, 6.5 sacks and 2 PD...Was a Burlsworth Trophy semifinalist, which is awarded annually to the most outstanding college football player who began his career as a walk-on...Named All-Pac-12 honorable mention as a senior after registering 34 tackles, 7.5 TFL and 4.5 sacks in his 12 games played...3-time member of the Pac-12 All-Academic Team, including earning 1st-Team honors as a senior.

PREP Graduated from Linn-Mar HS (Marion, Iowa)...3-year letterwinner in football, playing on both the offensive and defensive line...Named team MVP as a senior and participated in the Iowa Shring All-Star Game...Named a 1st-Team Iowa Preps Elite All-State selection as well as a 1st-Team Iowa Newspaper Association 4A All-State choice as a senior.

PARRY'S NFL TOTALS

| | Tackl | es | | | | | | | | Special |
|-----------------|-------|-------|-------|-------|------|-----|-----|-----|-------|---------|
| YearGP/GS | Solo | Asst. | Total | Sacks | INTs | PBU | TFL | QBH | FF/FR | Teams |
| 2015 (IND)16/16 | 15 | 16 | 31 | 1.0 | 0 | 0 | 4 | 3 | 0/0 | 0 |
| 2016 (IND)16/16 | 34 | 13 | 47 | 3.0 | 0 | 0 | 4 | 8 | 0/0 | 0 |
| 2017 (NO)1/0 | 0 | 1 | 1 | 0.0 | 0 | 0 | 0 | 0 | 0/0 | 0 |
| 2018 (MIN)2/0 | 4 | 1 | 5 | 1.0 | 0 | 0 | 1 | 1 | 0/0 | 0 |
| Totals35/32 | 53 | 31 | 84 | 5.0 | 0 | 0 | 9 | 12 | 0/0 | 0 |

SINGLE-GAME CAREER HIGHS

| Tackles | 5 | . 2x, last at Detroit, 9/18/16 |
|-----------------|------|-----------------------------------|
| Solo Tackles | 5 | . at Detroit, 9/18/16 |
| Sacks | .1.0 | . 5x, last at Green Bay, 9/16/18 |
| QB Hurries | 1 | . 12x, last at Green Bay, 9/16/18 |
| Tackle For Loss | 1 | 9x. last at Green Bay, 9/16/18 |

| PARRY'S SACKS | | |
|---------------------------|----------------|------|
| GAME | QB | SACK |
| at Tennessee, 9/27/15 | Marcus Mariota | 1.0 |
| at Green Bay, 11/6/16 | Aaron Rodgers | 1.0 |
| vs. Tennessee, 11/20/16 | Marcus Mariota | 1.0 |
| at New York Jets, 12/5/16 | Bryce Petty | 1.0 |
| at Green Bay, 9/16/18 | Aaron Rodgers | 1.0 |
| | _ | |
| | | |

| PARRY'S CAREER G | AME | -BY- | GAM | ES | | | | | | | |
|---|---|---|--|---|---|---|--|--|----------------------------|--|---|
| 2015 - (IND)U | Α | T | TFL | SK | QH | FF | FR | INT | PD | 2017 -(NO)U A T TFL SK QH FF FR INT P | D |
| at BUF - 9/13 *1 | 0 | 1 | 0 | 0.0 | 0 | 0 | 0 | 0 | 0 | at MIN - 9/11PRACTICE SQUAD | |
| vs. NYJ - 9/21 *1 | 2 | 3 | 1 | 0.0 | 0 | 0 | 0 | 0 | 0 | vs. NE - 9/17 PRACTICE SQUAD | |
| at TEN - 9/27* 2 | 0 | 2 | 1 | 1.0 | 1 | 0 | 0 | 0 | 0 | at CAR - 9/24 0 1 1 0 0.0 0 0 0 0 0 |) |
| vs. JAX - 10/4* 0 | 2 | 2 | 0 | 0.0 | 0 | 0 | 0 | 0 | 0 | at MIA - 10/1INJURED RESERVE | |
| at HOU - 10/8*2 | 0 | 2 | 1 | 0.0 | 0 | 0 | 0 | 0 | 0 | vs. DET - 10/15INJURED RESERVE | |
| vs. NE - 10/18*1 | 0 | 1 | 0 | 0.0 | 0 | 0 | 0 | 0 | 0 | at GB - 10/22INJURED RESERVE | |
| vs. NO - 10/25*0 | 2 | 2 | 0 | 0.0 | 0 | 0 | 0 | 0 | 0 | vs. CHI - 10/29 INJURED RESERVE | |
| at CAR - 11/2*1 | 2 | 3 | 0 | 0.0 | 1 | 0 | 0 | 0 | 0 | vs. TB - 11/5INJURED RESERVE | |
| vs. DEN - 11/8*0 | 0 | 0 | 0 | 0.0 | 1 | 0 | 0 | 0 | 0 | at BUF - 11/12INJURED RESERVE | |
| at ATL - 11/22*0 | 1 | 1 | 0 | 0.0 | 0 | 0 | 0 | 0 | 0 | vs. WAS - 11/19 INJURED RESERVE | |
| vs. TB - 11/29* 0 | 1 | 1 | 0 | 0.0 | 0 | 0 | 0 | 0 | 0 | at LAR - 11/26INJURED RESERVE | |
| at PIT - 12/6*2 | 0 | 2 | 0 | 0.0 | 0 | 0 | 0 | 0 | 0 | vs. CAR - 12/3INJURED RESERVE | |
| at JAX - 12/13* 2 | 1 | 3 | 0 | 0.0 | 0 | 0 | 0 | 0 | 0 | at ATL - 12/7INJURED RESERVE | |
| vs. HOU - 12/20*1 | 2 | 3 | 1 | 0.0 | 0 | 0 | 0 | 0 | 0 | vs. NYJ - 12/17INJURED RESERVE | |
| at MIA - 12/27*2 | 3 | 5 | 0 | 0.0 | 0 | 0 | 0 | 0 | 0 | vs. ATL - 12/24INJURED RESERVE | |
| vs. TEN - 1/3/16* . 0 | 0 | 0 | 0 | 0.0 | 0 | 0 | 0 | 0 | 0 | at TB - 12/31INJURED RESERVE | |
| 2015 GP/GS: 16/1615 | 16 | 31 | 4 | 1.0 | 3 | 0 | 0 | 0 | 0 | 2017 GP/GS: 1/00 1 1 0 0.0 0 0 0 0 0 |) |
| | | | | | | | | | | | |
| 2045 (WP) | | | | | | _ | | | | | |
| 2016 - (IND)U | A | T | | | QН | FF | FR | INT | PD | 2018U A T TFL SK QH FF FR INT P | |
| vs. TEN - 9/11*1 | 0 | 1 | 0 | 0.0 | 0 | 0 | 0 | 0 | 0 | vs. SF - 9/9 0 0 0 0 0.0 0 0 0 0 0 |) |
| vs. TEN - 9/11*1 at DET - 9/18*5 | 0 | 1 5 | 0 | 0.0 | 0 | 0 | 0 | 0 | 0 | vs. SF - 9/9 0 0 0 0 0.0 0 0 0 0 0 0 0 0 0 0 |) |
| vs. TEN - 9/11*1 at DET - 9/18*5 vs. SD - 9/25*2 | 0 0 2 | 1 5 4 | 0 0 0 | 0.0 0.0 0.0 | 0 0 1 | 0 0 0 | 0 0 0 | 0 0 0 | 0 0 0 | vs. SF - 9/9 0 0 0 0 0.0 0 0 0 0 0 0 0 0 |) |
| vs. TEN - 9/11*1 at DET - 9/18*5 vs. SD - 9/25*2 at JAX - 10/2*1 | 0 0 2 0 | 1 5 4 1 | 0 0 0 1 | 0.0 0.0 0.0 0.0 | 0 0 1 0 | 0 0 0 | 0 0 0 | 0 0 0 | 0 0 0 | vs. SF - 9/90 0 0 0 0.0 0 0 0 0 0 0 0 0 0 0 |) |
| vs. TEN - 9/11*1 at DET - 9/18*5 vs. SD - 9/25*2 at JAX - 10/2*1 vs. CHI - 10/9*2 | 0 0 2 0 | 1 5 4 1 2 | 0 0 0 1 | 0.0 0.0 0.0 0.0 0.0 | 0 0 1 0 | 0 0 0 0 | 0 0 0 0 | 0 0 0 0 | 0 0 0 0 | vs. SF - 9/90 0 0 0 0.0 0 0 0 0 0 0 0 0 0 0 |) |
| vs. TEN - 9/11*1 at DET - 9/18*5 vs. SD - 9/25*2 at JAX - 10/2*1 vs. CHI - 10/9*2 at HOU - 10/16*2 | 0 0 2 0 0 | 1 5 4 1 2 3 | 0 0 0 1 0 | 0.0 0.0 0.0 0.0 0.0 0.0 | 0 0 1 0 1 | 0 0 0 0 0 | 0 0 0 0 0 | 0 0 0 0 0 | 0 0 0 0 0 | vs. SF - 9/90 0 0 0 0.0 0 0 0 0 0 0 0 0 0 0 | 0 |
| vs. TEN - 9/11*1 at DET - 9/18*5 vs. SD - 9/25*2 at JAX - 10/2*1 vs. CHI - 10/9*2 at HOU - 10/16*2 at TEN - 10/23*0 | 0 0 2 0 0 1 3 | 1 5 4 1 2 3 | 0 0 0 1 0 0 | 0.0 0.0 0.0 0.0 0.0 0.0 | 0 0 1 0 1 1 | 0 0 0 0 0 | 0 0 0 0 0 | 0 0 0 0 0 0 | 0 0 0 0 0 0 | vs. SF - 9/90 0 0 0 0.0 0 0 0 0 0 0 0 0 0 0 | 0 |
| vs. TEN - 9/11*1 at DET - 9/18*5 vs. SD - 9/25*2 at JAX - 10/2*1 vs. CHI - 10/9*2 at HOU - 10/16*2 at TEN - 10/23*0 vs. KC - 10/30*3 | 0 0 2 0 0 1 3 | 1 5 4 1 2 3 3 | 0 0 0 1 0 0 | 0.0 0.0 0.0 0.0 0.0 0.0 0.0 | 0 0 1 0 1 1 0 | 0 0 0 0 0 0 | 0 0 0 0 0 0 | 0 0 0 0 0 0 | 0 0 0 0 0 0 | vs. SF - 9/90 0 0 0 0.0 0 0 0 0 0 0 0 0 0 0 | 0 |
| vs. TEN - 9/11*1 at DET - 9/18*5 vs. SD - 9/25*2 at JAX - 10/2*1 vs. CHI - 10/16*2 at HOU - 10/16*2 at TEN - 10/23*0 vs. KC - 10/30*3 at GB - 11/6*4 | 0 0 2 0 0 1 3 0 | 1 5 4 1 2 3 3 4 | 0 0 0 1 0 0 0 | 0.0 0.0 0.0 0.0 0.0 0.0 0.0 0.0 | 0 0 1 0 1 1 0 0 | 0 0 0 0 0 0 | 0 0 0 0 0 0 | 0 0 0 0 0 0 | | vs. SF - 9/90 0 0 0 0.0 0 0 0 0 0 0 0 0 0 0 | 0 |
| vs. TEN - 9/11*1 at DET - 9/18*5 vs. SD - 9/25*2 at JAX - 10/2*1 vs. CHI - 10/9*2 at HOU - 10/16*2 at TEN - 10/23*3 at GB - 11/6*4 vs. TEN - 11/20*3 | 0 0 2 0 0 1 3 0 0 | 1 5 4 1 2 3 3 4 3 | 0 0 0 1 0 0 0 0 | 0.0 0.0 0.0 0.0 0.0 0.0 0.0 1.0 | 0 0 1 0 1 1 0 0 | | 0 0 0 0 0 0 0 | 0 0 0 0 0 0 0 | | vs. SF - 9/90 0 0 0 0.0 0 0 0 0 0 0 0 0 0 0 | 0 |
| vs. TEN - 9/11*1 at DET - 9/18*5 vs. SD - 9/25*2 at JAX - 10/2*1 vs. CHI - 10/9*2 at HOU - 10/16*2 at TEN - 10/23*3 at GB - 11/6*4 vs. TEN - 11/20*3 vs. PIT - 11/24*2 | 0 0 2 0 0 1 3 0 0 | 1 5 4 1 2 3 3 4 3 4 | 0 0 1 0 0 0 0 1 1 | 0.0 0.0 0.0 0.0 0.0 0.0 0.0 1.0 1.0 | 0 0 1 0 1 1 0 0 1 1 | | | | | vs. SF - 9/90 0 0 0 0.0 0 0 0 0 0 0 0 0 0 0 | 0 |
| vs. TEN - 9/11*1 at DET - 9/18*5 vs. SD - 9/25*2 at JAX - 10/2*1 vs. CHI - 10/9*2 at HOU - 10/16*2 at TEN - 10/23*0 vs. KC - 10/30*3 at GB - 11/6*4 vs. TEN - 11/20*3 vs.PIT - 11/24*2 at NYJ - 12/5*1 | 0 0 2 0 0 1 3 0 0 0 0 2 | 1 5 4 1 2 3 3 4 3 4 1 | 0 0 0 1 0 0 0 1 1 0 | 0.0 0.0 0.0 0.0 0.0 0.0 0.0 1.0 1.0 1.0 | 0 0 1 0 1 1 0 0 1 1 1 0 | 0 0 0 0 0 0 0 0 | 0 0 0 0 0 0 0 0 0 | | | vs. SF - 9/90 0 0 0 0.0 0 0 0 0 0 0 0 0 0 0 | 0 |
| vs. TEN - 9/11*1 at DET - 9/18*5 vs. SD - 9/25*2 at JAX - 10/2*1 vs. CHI - 10/9*2 at HOU - 10/16*2 at TEN - 10/23*0 vs. KC - 10/30*3 at GB - 11/6*4 vs. TEN - 11/20*3 vs. PIT - 11/24*2 at NYJ - 12/5*1 vs. HOU - 12/11*3 | 0 0 2 0 0 1 3 0 0 0 2 0 | 1 5 4 1 2 3 3 4 3 4 1 4 | 0 0 1 0 0 0 0 1 1 0 0 | 0.0 0.0 0.0 0.0 0.0 0.0 0.0 1.0 1.0 0.0 | 0 0 1 0 1 1 0 0 1 1 1 0 0 1 1 | 0 0 0 0 0 0 0 0 0 | 0 0 0 0 0 0 0 0 0 | | | vs. SF - 9/90 0 0 0 0.0 0 0 0 0 0 0 0 0 0 0 | 0 |
| vs. TEN - 9/11*1 at DET - 9/18*5 vs. SD - 9/25*2 at JAX - 10/2*1 vs. CHI - 10/9*2 at HOU - 10/16*2 at TEN - 10/23*0 vs. KC - 10/30*3 at GB - 11/6*4 vs. TEN - 11/20*3 vs.PIT - 11/24*2 at NYJ - 12/5*1 vs. HOU - 12/11*3 at MIN - 12/18*0 | 0 0 2 0 0 1 3 0 0 0 2 0 1 | 1 5 4 1 2 3 3 4 3 4 1 4 0 | 0 0 0 1 0 0 0 0 1 1 0 0 | 0.0 0.0 0.0 0.0 0.0 0.0 1.0 1.0 0.0 1.0 0.0 | 0 0 1 0 1 1 0 0 1 1 1 0 0 1 1 1 0 | 0 0 0 0 0 0 0 0 0 | 0 0 0 0 0 0 0 0 0 0 | 0 0 0 0 0 0 0 0 0 0 | | vs. SF - 9/90 0 0 0 0.0 0 0 0 0 0 0 0 0 0 0 | 0 |
| vs. TEN - 9/11*1 at DET - 9/18*5 vs. SD - 9/25*2 at JAX - 10/2*1 vs. CHI - 10/9*2 at HOU - 10/16*2 at TEN - 10/23*0 vs. KC - 10/30*3 at GB - 11/6*4 vs. TEN - 11/20*3 vs. PIT - 11/24*2 at NYJ - 12/5*1 vs. HOU - 12/11*3 | 0 0 2 0 0 1 3 0 0 0 2 0 | 1 5 4 1 2 3 3 4 3 4 1 4 | 0 0 1 0 0 0 0 1 1 0 0 | 0.0 0.0 0.0 0.0 0.0 0.0 0.0 1.0 1.0 0.0 | 0 0 1 0 1 1 0 0 1 1 1 0 0 1 1 | 0 0 0 0 0 0 0 0 0 | 0 0 0 0 0 0 0 0 0 | | | vs. SF - 9/90 0 0 0 0.0 0 0 0 0 0 0 0 0 0 0 | 0 |



2016.. GP/GS: 16/16...34 13 47 4

87

3.0

JOSIAH PRICE

0

POSITION: Tight End **HEIGHT/WEIGHT:** 6-4/249

DOB: 7-19-93

HOMETOWN: Greentown, IN

2017 GP/GS

Career GP/GS

Playoffs GP/GS 0/0

• Michigan State's all-time leader among TEs for most TD catches (21), which also ranks 4th among all players in MSU history.

OFF THE FIELD 2016 Wuerffel Trophy semifinalist awarded for outstanding community service...1 of 25 players in MSU history to earn Academic All-Big Ten honors 4 times... Received bachelor's degree in hospitality business in December 2016...2016 National Football Foundation National Scholar-Athlete Semifinalist...2-time recipient of the MSU Football Players Association Community Service Award (2015, 2016)... Teammates with Vikings CB Trae Waynes at MSU from 2012-14.

PRO Originally signed with Minnesota as an undrafted free agent after the 2017 NFL Draft...Spent the 2017 offseason with the Vikings and was released on 9/2/17...Spent the 2017 regular season out of football and signed with the Vikings on 3/21/18.

2018 Placed on the reserve/injured list after sustaining an injury in preseason action.

2017 Signed with the Vikings on 5/5 and released on 9/2... Spent the 2017 regular season out of football before signing again with Minnesota on 3/21/18

2018....GP/GS: 3/0.....4 1 5 1 1.0

COLLEGE: Michigan State

ACQUIRED: FA 2018

VIKINGS SEASON: 1

NFL SEASON: 1

COLLEGE 4-year letter winner with 104 catches, 1,238 receiving yards and 21 TDs (Most in MSU history among TEs) in 51 career games (25 starts)...Twice named 3rd-Team All-Big Ten (2015-16)...Set career highs in receptions (38) and receiving yards (387) as a senior in 2016...Scored a career-high 6 TDs as a junior in 2015 and as a sophomore in 2014...Played in all 14 games with 6 starts as a redshirt freshman helping the Spartans to the 100th Rose Bowl Game and a Big Ten Championship... Redshirted in 2012.

PREP 4-year starter at Eastern HS in Greentown, Indiana... Earned 1st team all-state honors as a senior...Had 130 receptions for 1,920 yards (14.8 avg.) in his high school career... Participated in basketball and track and field, scoring more than 1,000 career points in basketball.



RILFY RFIFF



POSITION: Tackle

HEIGHT/WEIGHT: 6-6/305

DOB: 12-1-88

HOMETOWN: Parkston, SD

ACQUIRED: FA 2017 NFL SEASON: 7 VIKINGS SEASON: 2

COLLEGE: lowa

 2018 GP/GS
 Career GP/GS
 Playoffs GP/GS

 5/5
 97/89 (77/69 - DET; 20/20 - MIN)
 3/3 (1/1-DET, 2/2-MIN)

 Native of Parkston, South Dakota, grew up near former Vikings LB Chad Greenway's hometown and signed with the team as a free agent just days after Greenway's retirement.

OFF THE FIELD Avid outdoorsman, enjoys hunting and fishing in all 4 seasons...Majored in interdepartmental studies at lowa....Younger brother, Brady, is a defensive lineman at lowa... A standout wrestler with 3 state titles under his belt and a 121-1 record, was recruited for wrestling and football at South Dakota State...Took part in 2nd annual Celebrity Walleye Classic fishing tournament hosted by the Boys & Girls Clubs of the Sioux Empire in his home state of South Dakota to raise money to support their programs for local kids.

PRO Started all 15 regular-season games he appeared in and both playoff contests for the Vikings in his 1st season with the team...Acquired by the Vikings as a free agent from Detroit, he was the 1st player signed by the club when free agency opened on 3/9/17...Only missed 3 games in 5 seasons for Detroit, starting 69 of his 77 regular-season games played and the 1 playoff contest...Protected Lions QB Matthew Stafford as he set franchise record for career TD passes...Paved the way for Reggie Bush to rush for 1,006 yards in 2013, the lone 1,000-yard RB during his tenure with the Lions...Helped Detroit ascend from a 4-12 record during his rookie season to make the playoffs in 2014 and 2016, notching an 11-5 mark in 2014; the 11-5 mark was the best by the Lions since the 12-4 record in 1991...Originally joined the Lions as the 23rd overall pick in the 2012 Draft, the 2nd T selected that year behind Minnesota taking Matt Kalii.

2018 Inactive at New York (10/21) and vs. Arizona (10/14)... Started at Philadelphia (10/7) at LT before exiting the game with an ankle injury...Started at LT at Los Angeles (9/27) and vs. Buffalo (9/23)...Started at LT at Green Bay (9/16), protecting Kirk Cousins as he threw for 428 passing yards...Started at LT in the season opener vs. San Francisco (9/9).

2017 Started all 15 games he appeared in during his 1st season with the team, helping the Vikings finish 7th in rushing after finishing last in 2016...Started at LT at Philadelphia (1/21/18) in the NFC Championship Game...Started at LT as the Vikings defeated New Orleans (1/14/18) in the Divisional round on a 61-yard TD pass as time expired, the first time in NFL playoff history that a team has won on a TD as time expired in regulation....Started at LT vs. Chicago (12/31) as the Vikings clinched the 2nd-most wins in franchise history... Inactive vs. Cincinnati (12/17)...Started at LT at Detroit (11/23) on Thanksgiving Day...Started at LT vs. LA Rams (11/19) and helped the Vikings tie the franchise record (since 1982) with a 5th game without allowing a sack...Started at LT vs. Cleveland (10/29) at Twickenham Stadium in London, England as a part of the NFL's International Series...Started at LT vs. Baltimore (10/22) and left due to a knee injury...Started at LT in his 1st game against his former team vs. Detroit (10/1)...Started at LT vs. New Orleans (9/11) in his Vikings debut and paved the way for Vikings rookie RB Dalvin Cook to set the Vikings rookie record for rushing yards in their debut (127).

2016 Started 14 games at RT, missing 2 regular-season contests and the Wild Card Playoff game...Helped Lions go 9-7 and finish runner-up in the NFC North...Lions had 8 comeback

wins during the season to set NFL record...Lions offense had #11 passing attack in the NFL and featured 5 players with 50+catches, the 5th time the feat has been achieved in NFL history and the 1st time in Lions history...Helped QB Matthew Stafford pass 30,000 career passing yards in the fewest games in NFL history (109), breaking the mark of 114 held by Dan Marino and Kurt Warner.

2015 Started all 16 games at LT...Lions notched 7-9 mark on the season...Team ranked #9 in NFL in passing offense... Helped Stafford throw for 4,327 yards and 32 TDs, giving him a tie for 2nd-most TD passes in a season and trailing only his own club record of 41...Was the only Lions lineman to start every game during the season.

2014 Started all 15 games at LT...Helped Lions notch 11-5 mark to finish 2nd in NFC North and earn playoff berth...The 11 wins was the best by the club since 1991 when the team went 12-4...Lions posted the #12 passing offense in the NFL...Missed 1st game of his career in annual Thanksgiving Day match vs. Chicago (11/27)...Lions offense had a pair of 1,000+ yard WRs with Golden Tate (1,331) and Calvin Johnson (1,077) while Stafford passed for 4,257 yards.

2013 Started all 16 games at LT and helped Lions rank #6 in NFL in total offense and #3 in passing offense...Club averaged 392.1 yards per game...Ranked #2 in the NFL with only 23 sacks allowed...Lions posted 7-9 mark on the season...Bush led team on the ground with 1,006 yards and Stafford threw for 3,650 and 29 TDs.

2012 Selected by teammates as the Mel Farr Rookie of the Year award winner...Played in all 16 games with 8 starts as team went 4-12...Lions offense ranked #3 in NFL total offense and #2 in passing offense in the league...Started as a TE in an unbalanced line formation vs. Minnesota (9/30)...Opened sts career game at LT vs. Houston (11/22) in Thanksgiving Day game in place of injured Jeff Backus...Returned a short kickoff for 10 yards at Green Bay (12/9)...Protected Stafford as he threw for 4,967 yards, the 2nd-best total in Lions history behind his own 5,038 in 2011.

COLLEGE Started 37 of 39 career games for Hawkeyes... Named 1st-Team All-Big 10 as a senior and started all 13 games...Helped pave the way for lowa's offense to churn out 403 yards of offense in FedEx Orange Bowl win over Georgia Tech...Orange Bowl win was 1st major bowl win for team since 1959 Rose Bowl.

PREP Honored as South Dakota's Gatorade Player of the Year as a senior at Parkston High...Earned 1st-Team All-State 3 times, at DE as a sophomore and junior and at TE as a senior... Won 3 state wrestling titles and amassed a 121-1 record.

| REIFF'S CAREER GAMES | |
|----------------------|-------|
| Year | GP |
| 2012 (Det) | 16/8 |
| 2013 (Det) | 16/16 |
| 2014 (Det) | 15/15 |
| Playoffs | 1/1 |
| 2015 (Det) | 16/16 |
| 2016 (Det) | 14/14 |
| Playoffs | 0/0 |
| 2017 (Min) | 15/15 |
| Playoffs | 2/2 |
| 2018 (Min) | 5/5 |
| Totals | 97/89 |
| Playoffs | 3/3 |



MIKE REMMERS



POSITION: Tackle/Guard HEIGHT/WEIGHT: 6-5/310

DOB: 4-11-89

HOMETOWN: Portland, OR

2018 CD/CS Career GP/GS Playoffs GP/GS 56/55 (1/0-SD; 37/37-CAR;18/18-MIN) 7/7- (5/5- CAR, 2/2-MIN) 7/7

· In his 2nd stint with the club after originially joining the team during 2013 season (Weeks 13-14 and 16-17) and 2014 offseason with Minnesota.

OFF THE FIELD Loves golfing, drones and photography... Married to Kelly and the couple has a son, Wyatt.

PRO Started all 11 regular-season games he appeared in (10 at RT, 1 at RG) and started both playoff contests at LG in his first year in Minnesota...Helped Carolina earn a 15-1 regular-season record and a trip to Super Bowl 50 following the 2015 regular season...Started 50 consecutive games - 45 regular season and 5 playoff (including Super Bowl 50) - for the Panthers after being elevated from the Rams practice squad in 2014 and continued the streak in Minnesota until Week 8 of 2017.

2018 Started at RG in Weeks 3-7...Started his 50th career game at Green Bay (9/16), playing RG as Kirk Cousins went for 428 yards passing...Started the season opener against San Francisco (9/9) at RG.

2017 Started all 11 games he appeared in his 1st season as a starter with the Vikings, helping them finish 7th in rushing after finishing last in 2016...Started at LG at Philadelphia (1/21/18) in the NFC Championship Game...Started at LG for the first time in his career as the Vikings defeated New Orleans (1/14/18) in the Divisional Round on a 61-yard TD pass as time expired, the first time in NFL playoff history that a team has won on a TD as time expired in regulation...Started at RG vs. Chicago (12/31) due to injuries as the Vikings clinched the 2nd-most wins in franchise history with 13...Returned from injury to help clinch the NFC North title vs. Cincinnati (12/17) as he started at RT...Inactive in Weeks 10-14...Started at RT vs. Cleveland (10/29) at Twickenham Stadium in London, England as a part of the NFL's International Series and left due to a concussion...Started at RT vs. Baltimore (10/22) and led the way for Latavius Murray to rack up 113 yards on 18 carries (6.3 avg) while also not allowing a sack...Started at RT vs. Tampa Bay (9/24), protecting Case Keenum as he set a career-high with 369 passing yards...Started at RT in his Vikings debut vs. New Orleans (9/11) and led the way for Vikings rookie RB Dalvin Cook as he set the Vikings rookie record for rushing yards in their debut (127).

2016 Started all 16 games (13 at LT and 3 at RT) for the 2nd-consecutive season, helping the Panthers rank 10th in the NFL in rushing yards (1,814) and rushing TDs (16, tied)...Helped paved the way for an offensive unit that gained 100+ rushing yards in 11 games and blocked for a rushing attacked that averaged 4.0 yards per carry.

| ÚR PROTECTORS | |
|---|-------|
| MOST GAMES WITHOUT A SACK VIKINGS SINGLE-SEASON HIS | TORY |
| YEAR | GAMES |
| 2017 | 5 |
| 2016 | 5 |
| 1991 | 5 |
| 1998 | 4 |

COLLEGE: Oregon State ACQUIRED: FA 2017 NEL SEASON: 6 VIKINGS SEASON: 2

2015 Started all 16 games at RT, helping the Panthers finish the season with a 15-1 record and advance to Super Bowl 50... Part of an offensive unit that gained the NFL's 2nd-most rushing yards (2,282) and the 10th-best yards-per-carry average (4.3)...Part of the NFL's only offense to gain 100+ rushing yards in all 16 regular-season games, reaching the 100-yard mark on the ground in all 3 playoff games, as well...Helped set team record with an NFL-leading 500 points and 59 touchdowns... Protected Cam Newton as the QB finished the season with 3,837 passing yards, 35 passing TDs, 636 rushing yards and 10 rushing TDs on his way to earning the 2015 NFL MVP award.

2014 Started 7 conseuctive games, including both playoff contests, at RT after being elevated to the Panthers active roster from the Rams practice squad on 10/28...Helped the Panthers average 195.0 rushing yards per game and secure 4 wins in his 5 starts after the team averaged 96.5 rushing yards in the 1st 11 games of the season... Helped pave the way for the Panthers to rush for 320 yards in their 2 playoff games...Made the first start of his NFL career at RT at Minnesota (11/30)... Spent the offseason with the Vikings prior to being added to the Rams practice squad before Week 1.

2013 Joined the Vikings on 11/25 after being waived by San Diego on 11/23...Made his NFL debut with the Chargers at Jacksonville (10/20)...Elevated to the Chargers active roster from Tampa Bay's practice squad...Joined the Buccaneers practice squad after spending the offseason and training camp with the club

2012 Spent most of the season on Tampa Bay's practice squad after signing with the club in Week 2... Spent the offseason and training camp with the Broncos after signing with the club as a rookie free agent.

COLLEGE Walked on at Oregon State, where he appeared in 50 games (44 starts) at both LT and RT...Started 12 games at LT as a senior and 12 games at RT as a junior...Finalist for the Burlsworth Trophy, given annually to the best player in the country who began his career as a walk-on, as a junior... All-Pac-10 honorable mention as a junior...Earned a scholarship prior to his sophomore season.

PREP Attended Jesuit HS in Portland, Oregon...2-sport athlete that helped lead the Crusaders to 2 state championships in football.

| REMMERS' CAREER GAMES/STA | RTS |
|----------------------------------|-------|
| Year | GP/GS |
| 2012 (TB) | PS |
| 2013 (SD) | 1/0 |
| 2014 (CAR) | |
| Playoffs | 2/2 |
| 2015 (CAR) | 16/16 |
| Playoffs | 3/3 |
| 2016 (CAR) | 16/16 |
| 2017 (MIN) | 11/11 |
| Playoffs | 2/2 |
| 2018 (MIN) | |
| Totals | 56/55 |
| Playoffs | |



XAVIFR RHODES

POSITION: Cornerback **HEIGHT/WEIGHT:** 6-1/218

DOB: 6-19-90 HOMETOWN: Miami, FL

 2018 GP/GS
 Career GP/GS
 Playoffs GP/GS

 7/7
 82/75
 3/3

• Named to the Pro Bowl in back-to-back seasons in 2016-17.

• Set a new career high with 5 INTs in 2016, including 2 vs. Arizona, 11/20/16, the most by a Vikings CB since Brian Williams (5) in 2003.

OFF THE FIELD Majored in social science at Florida State and is 16 credits shy of graduating...Attended the 2018 NFL Draft in Dallas and visited the Vilings fan section spending time chatting and taking photos with fans in attendance...Joined teammates for the Adoption Family FunFest at Winter Park during 2013 season, supporting families who adopt...Hosts annual holiday shopping sprees for Uoff Masonic Children's Hospital patients to spread some cheer...Attended the same high school (Miami Norland) as Steelers WR Antonio Brown, where they overlapped in 2005...Would like to run his own business after football...Active with his college coach Jimbo Fisher's charity, Kidz1stFund, and regularly attends fundraisers and donates to the cause...Has a son, Justin, and daughter, Journey.

HONORS Earned 1st-Team All-Pro honors at CB by the AP, Sporting News and PFWA and 2nd-Team honors at DB by the AP in 2017...Named to the All-NFL team by PFWA in 2017... Voted #66 after the 2016 season and #55 after the 2017 season on the NFL's Top 100 list...Selected as the 2016 Minnesota Vikings Defensive MVP...Named to the 2016 and 2017 Pro Bowl and the NFC Defensive Player of the Week 11/20/16 vs. Arizona.

PRO Has 10 career INTs...Consistently asked to cover the opposing #1 WR anywhere on the field...Named 1st-Team All Pro after starting all 16 games for the NFL's top-ranked defense in scoring and yards allowed... Earned his 1st career Pro Bowl nod and 2016 Minnesota Vikings Defensive MVP honors after snagging a career-best 5 INTs...Finished 4th in the NFL, 2nd in the NFC, with 18 passes defensed in 2014...Led team in PBUs during 2013-14 seasons...1st NFL interception at Chicago (11/16/14) off Jay Cutler...Started 6 of the 13 games he played as a rookie, missing the final 3 games with ankle injury...Set Vikings rookie record with 23 PD in 2013...Part of the Vikings 3-member, 1st-round draft class in 2013, only the 2nd time in team history the team has had 3 picks in the 1st round, the other coming in 1967...Selected #25 overall in 2013 by the Vikings...Declared for NFL Draft after his junior season at FSU... Was the 4th DB in team history selected in the 1st round and the 2nd CB among the 4, joining 2012 pick Harrison Smith in consecutive seasons at DB in 1st round.

2018 Secured 3 solo tackles and 1 PBU before exiting with an ankle injury at New York (10/21)...Notched 5 solo tackles vs. Arizona (10/14)...Shadowed Alshon Jeffery at Philadelphia (10/7), limiting the Pro Bowl WR to just 2 catches for 39 yards. Notched 4 solo tackles and 1 PD on the day...Made 1 solo tackle at Los Angeles (9/27)...Totaled 2 tackles (2 solo) and 2 passes defensed vs. Buffalo (9/23)...Racked up 8 tackles (8 solo) and two PDs at Green Bay (9/16) in his 70th career start...Recorded the 10th INT of his career in the season opener vs. San Francisco (9/9) when he picked off Jimmy Garoppolo...Also made 3 tackles (2 solo).

2017 Finished the season with 63 tackles and 2 INTs as he started all 16 games for the 3rd time in his career...Earned 1st-Team All-Pro honors at CB, the 1st time receiving the honor in his career, as well as All-NFL honors by PFWA...Made 2 solo tackles at Philadelphia (1/21/18) in the NFC Championship Game...Tallied 5 tackles (4 solo) and 2 PD vs. New Orleans (1/14/18) in the Vikings Divisional Playoff

COLLEGE: Florida State
ACQUIRED: D1b (#25) 2013

NFL SEASON: 6
VIKINGS SEASON: 6

Round win...Made 6 solo tackles and 1 PBU at Green Bay (12/23) as the Vikings shutout the Packers for the 1st time since 1971... Held A.J. Green to 2 catches for 30 yards and tallied 4 tackles (3 solo) vs. Cincinnati (12/17) as the Vikings clinched the NFC North title for the 2nd time in 3 seasons...Compiled 7 tackles (6 solo) at Atlanta (12/3) as All-Pro WR Julio Jones was held to 2 catches for 24 yards...Tallied 8 tackles (5 solo), an INT and 2 PD at Detroit (11/23)...Made 2 solo tackles at Washington (11/12)... Recorded 3 tackles (2 solo) and a PBU vs. Cleveland (10/29) at Twickenham Stadium in London, England as a part of the NFL's International Series...Totaled 2 tackles (1 solo) vs. Baltimore (10/22) and helped limit the Ravens to 186 passing yards... Tallied 4 solo tackles, his 1st INT of the year and a PD vs. Green Bay (10/15)...Posted 1 solo tackle at Chicago (10/9) and was not thrown at for the 1st time in his NFL career...Registered 5 tackles (4 solo) vs. New Orleans (9/11) to open the season.

2016 Started all 14 games he appeared in, having his best season as a pro...Hauled in his 5th INT of the season to increase his single-season career high while also contributing 5 total tackles (4 solo) vs. Chicago (1/1)...Posted a season-high 8 tackles (6 solo) vs. Indianapolis (12/18)...Tallied 2 solo tackles and a PD at Jacksonville (12/11)...Secured his second TFL of the season along with 2 solo tackles vs. Dallas (12/1)...Had the best performance of his career vs. Arizona tallying 2 INTs, including 1 returned 100 yards for a score while also contributing 3 total tackles...Tallied 5 tackles (4 solo) as well as a season-high 3 passes defensed at Chicago (10/31)....1 of 3 players (Yannick Ngakoue, JAX & Ramik Wilson, KC) to have an INT, FF and TFL in the same game in 2016 after totaling 4 tackles, 1 TFL, 1 FF, 1 INT and 2 passes defensed at Philadelphia (10/23)...Had 2 tackles and a PD vs. Houston (10/9)...Caught 1st INT of the season and helped limit Odell Beckham, Jr. to a career-low 23 receiving yards on 3 catches vs. New York Giants (10/3)...Started at Carolina (9/25) and had 1 PBU in his return from a knee injury... Inactive at Tennessee (9/11) and vs. Green Bay (9/18).

2015 Started every game in regular season and Wild Card playoff game for NFC North champions...Snared INT off Aaron Rodgers in end zone of game at Lambeau (1/3/16) in regular-season finale that gave Vikings the Division title...Helped Vikings rank #5 in NFL in points allowed per game and rank #12 in NFL in passing defense...Part of Vikings defensive backfield that featured 4 players who were 1st-round draft picks - Harrison Smith, Trae Waynes, Terence Newman and Rhodes...Notched season-high 7 tackles at San Francisco (9/14) in season opener and had season-high 3 passes defensed at Arizona (12/10).

2014 Started all 16 games in a breakout season for the 2ndyear CB...Finished the season with a team-high 18 passes defensed, ranked 4th in the NFL and 2nd in the NFC...A major part in the Vikings pass defense improving to 7th overall in the NFL after being ranked 31st in 2013...Recorded his 1st NFL interception off Jay Cutler at Chicago (11/16)...Tied career-high with 4 passes defensed vs. Atlanta (9/28)...Posted 4 games with multiple passes defensed.

2013 Set Vikings rookie record with 23 passes defensed, the 2nd most in team history...Started 6 games and saw action in 3, missing final 3 with ankle injury...Opened game at Green Bay (11/24), ended with season-high 9 tackles and 4 passes defensed...Started consecutive games at Dallas (11/3) and vs. Washington (11/7)...Started NFL debut in season opener at Detroit (9/8) when team opened in nickel defense...Notched season-high 8 tackles, a TFL and PD vs. Green Bay (10/27).

COLLEGE Appeared in 43 games at Florida State, making 38 starts...Was part of teams that went 38-16 during his FSU

career...Won the ACC Atlantic Division in 2010 and 2012...Won the ACC Championship in 2012...4-0 in bowl games at FSU with wins at the Gator Bowl, Chick-Fil-A Bowl, Champs Sports Bowl and the BCS Orange Bowl...Earned 1st-Team All-ACC honors following his junior season...ACC Defensive Rookie of the Year in 2010.

PREP Attended Norland High in Miami, playing RB and WR... Led Norland in both rushing and receiving as a senior, earned *Miami Herald* All-Dade honors on both offense and defense.

| RHODES' INTERCEPTIONS | |
|---------------------------|-------------------------|
| GAME | QB INTs (Yds) |
| @ Chicago, 11/16/14 | Jay Cutler 1 (0) |
| @ Green Bay, 1/3/16 | Aaron Rodgers 1 (0) |
| vs. NY Giants, 10/3/16 | Eli Manning1 (29) |
| @ Philadelphia, 10/23/16 | Carson Wentz 1 (0) |
| vs. Arizona, 11/20/16 | Carson Palmer 2 (100) |
| vs. Chicago, 1/1/17 | Matt Barkley1 (4) |
| vs. Green Bay, 10/15/17 | Brett Hundley1 (2) |
| at Detroit, 11/23/17 | Matthew Stafford 1 (21) |
| vs. San Francisco, 9/9/18 | Jimmy Garoppolo1 (3) |
| Total | 10 (159) |

2014.....U A T TFL SK QH FF FR INT PD

RHODES' NFL TOTALS

| | Tacki | es | | Speci | | | | | | | | |
|------------------|-------|-------|-------|-------|----------|-----|-----|-----|-------|-------|--|--|
| YearGP/GS | Solo | Asst. | Total | Sacks | INTs | PBU | TFL | QBH | FF/FR | Teams | | |
| 2013 (MIN)13/6 | 48 | 13 | 61 | 0.0 | 0 | 23 | 2 | 0 | 1/0 | 1 | | |
| 2014 (MIN) 16/16 | 43 | 10 | 53 | 0.0 | 1 (0) | 18 | 3 | 0 | 0/0 | 0 | | |
| 2015 (MIN)16/16 | 55 | 13 | 68 | 0.0 | 1 (0) | 13 | 1 | 0 | 0/0 | 0 | | |
| Playoffs1/1 | 3 | 0 | 3 | 0.0 | 0 | 2 | 0 | 0 | 0/0 | 0 | | |
| 2016 (MIN)14/14 | 42 | 12 | 54 | 0.0 | 5 (133) | 14 | 2 | 0 | 1/0 | 0 | | |
| 2017 (MIN)16/16 | 53 | 10 | 63 | 0.0 | 2 (23) | 11 | 1 | 0 | 0/0 | 0 | | |
| Playoffs2/2 | 6 | 1 | 7 | 0.0 | 0 | 2 | 0 | 0 | 0/0 | 0 | | |
| 2018 (MIN)7/7 | 25 | 1 | 26 | 0.0 | 1 (3) | 7 | 0 | 0 | 0/0 | 0 | | |
| Totals82/75 | 266 | 59 | 325 | 0.0 | 10 (159) | 86 | 9 | 0 | 2/0 | 1 | | |
| Playoffs3/3 | 9 | 1 | 10 | 0.0 | 0 | 2 | 0 | 0 | 0/0 | 0 | | |

SINGLE-GAME CAREER HIGHS

| Tackles | 9 | at Green Bay, 11/24/13 |
|-----------------|-----|------------------------------------|
| Solo Tackles | .7 | 3x, last vs. Chicago, 12/1/13 |
| Interception | .2 | vs. Arizona, 11/20/16 |
| Passes Defensed | 4 | 4x, last vs. Atlanta, 9/28/14 |
| Tackle For Loss | .1 | 9x, last vs. Detroit 10/1/17 |
| Forced Fumble | .1 | 3x, last at Philadelphia, 10/23/16 |
| ST Tackle | . 1 | vs. Pittsburgh, 9/29/13 |
| | | |

| RHODES | CAREER | GAME-BY-GAME | (* starts) |
|--------|--------|--------------|------------|
|--------|--------|--------------|------------|

| 2013U | Α | T | TFL | SK | QH | FF | FR | INT | PD | at STL - 9/7*0 | 0 | 0 | 0 | 0.0 | 0 | 0 | 0 | 0 | 0 |
|---------------------|------|----|-----|-----|----|----|----|-----|----|--------------------|----|----|---|-----|---|---|---|---|----|
| at DET - 9/8*2 | 0 | 2 | 0 | 0.0 | 0 | 0 | 0 | 0 | 0 | vs. NE - 9/14*4 | 0 | 4 | 0 | 0.0 | 0 | 0 | 0 | 0 | 0 |
| at CHI - 9/151 | 2 | 3 | 0 | 0.0 | 0 | 0 | 0 | 0 | 1 | at NO - 9/21*2 | 3 | 5 | 0 | 0.0 | 0 | 0 | 0 | 0 | 0 |
| vs. CLE - 9/221 | 0 | 1 | 0 | 0.0 | 0 | 0 | 0 | 0 | 0 | vs. ATL - 9/28* 3 | 1 | 4 | 1 | 0.0 | 0 | 0 | 0 | 0 | 4 |
| vs. PIT - 9/294 | 0 | 4 | 0 | 0.0 | 0 | 0 | 0 | 0 | 1 | at GB - 10/2*3 | 1 | 4 | 0 | 0.0 | 0 | 0 | 0 | 0 | 1 |
| vs. CAR - 10/13 2 | 0 | 2 | 0 | 0.0 | 0 | 0 | 0 | 0 | 2 | vs. DET - 10/12* 2 | 1 | 3 | 0 | 0.0 | 0 | 0 | 0 | 0 | 1 |
| at NYG - 10/214 | 0 | 4 | 0 | 0.0 | 0 | 0 | 0 | 0 | 3 | at BUF - 10/19*4 | 0 | 4 | 0 | 0.0 | 0 | 0 | 0 | 0 | 1 |
| vs. GB - 10/277 | 1 | 8 | 1 | 0.0 | 0 | 0 | 0 | 0 | 1 | at TB - 10/26*2 | 0 | 2 | 0 | 0.0 | 0 | 0 | 0 | 0 | 0 |
| at DAL - 11/3* 6 | 1 | 7 | 0 | 0.0 | 0 | 0 | 0 | 0 | 2 | vs. WAS - 11/2*2 | 0 | 2 | 0 | 0.0 | 0 | 0 | 0 | 0 | 1 |
| vs. WAS - 11/7*7 | 0 | 7 | 0 | 0.0 | 0 | 0 | 0 | 0 | 0 | at CHI - 11/16*5 | 0 | 5 | 0 | 0.0 | 0 | 0 | 0 | 1 | 1 |
| at SEA - 11/171 | 1 | 2 | 0 | 0.0 | 0 | 0 | 0 | 0 | 1 | vs. GB - 11/23*2 | 1 | 3 | 0 | 0.0 | 0 | 0 | 0 | 0 | 2 |
| at GB - 11/24*4 | 5 | 9 | 0 | 0.0 | 0 | 0 | 0 | 0 | 4 | vs. CAR - 11/30*1 | 0 | 1 | 0 | 0.0 | 0 | 0 | 0 | 0 | 3 |
| vs. CHI - 12/1*7 | 1 | 8 | 1 | 0.0 | 0 | 0 | 0 | 0 | 4 | vs. NYJ - 12/7*3 | 1 | 4 | 0 | 0.0 | 0 | 0 | 0 | 0 | 3 |
| at BAL - 12/8* 2 | 2 | 4 | 0 | 0.0 | 0 | 1 | 0 | 0 | 4 | at DET - 12/14* 3 | 1 | 4 | 1 | 0.0 | 0 | 0 | 0 | 0 | 0 |
| vs. PHI - 12/15IN/ | ACTI | VE | | | | | | | | at MIA - 12/21* 5 | 1 | 6 | 1 | 0.0 | 0 | 0 | 0 | 0 | 0 |
| at CIN - 12/22IN/ | ACTI | VE | | | | | | | | vs. CHI - 12/28*2 | 0 | 2 | 0 | 0.0 | 0 | 0 | 0 | 0 | 1 |
| vs. DET - 12/29 IN/ | ACTI | VE | | | | | | | | 2014GP/GS: 16/1643 | 10 | 53 | 3 | 0.0 | 0 | 0 | 0 | 1 | 18 |
| 2013 GP/GS: 13/6 48 | 13 | 61 | 2 | 0.0 | 0 | 1 | 0 | 0 | 23 | | | | | | | | | | |

| 2015 UA | т | TFL | SK | QH | FF | FR | INT | PD | | 2017U | Α | т | TFL | SK | QH | FF | FR | INT | PD |
|--|---|--|--|--|----------------|--|---|--|---|--|---|--|------------------------------|--|----------------------------|-----------------------------|-----------------------------|------------------------------|-------------------|
| at SF - 9/14 *5 | 2 | 7 | 0 | 0.0 | 0 | 0 | 0 | 0 | 0 | vs. NO - 9/11*4 | 1 | 5 | 0 | 0.0 | 0 | 0 | 0 | 0 | 0 |
| vs. DET - 9/20 *1 | 5 | 6 | 0 | 0.0 | 0 | 0 | 0 | 0 | 2 | at PIT - 9/17*4 | 0 | 4 | 0 | 0.0 | 0 | 0 | 0 | 0 | 1 |
| vs. SD - 9/27 *4 | 0 | 4 | 0 | 0.0 | 0 | 0 | 0 | 0 | 0 | vs. TB - 9/24*4 | 0 | 4 | 0 | 0.0 | 0 | 0 | 0 | 0 | 1 |
| at DEN - 10/4 * 4 | 0 | 4 | 0 | 0.0 | 0 | 0 | 0 | 0 | 0 | vs. DET - 10/1* 4 | 0 | 4 | 1 | 0.0 | 0 | 0 | 0 | 0 | 1 |
| vs. KC - 10/18 * 3 | 0 | 3 | 0 | 0.0 | 0 | 0 | 0 | 0 | 1 | at CHI - 10/9*1 | 0 | 1 | 0 | 0.0 | 0 | 0 | 0 | 0 | 0 |
| at DET - 10/25 *5 | 1 | 6 | 0 | 0.0 | 0 | 0 | 0 | 0 | 0 | vs. GB - 10/15* 4 | 0 | 4 | 0 | 0.0 | 0 | 0 | 0 | 1 | 1 |
| at CHI - 11/1 *5 | 0 | 5 | 0 | 0.0 | 0 | 0 | 0 | 0 | 0 | vs. BAL -10/22*1 | 1 | 2 | 0 | 0.0 | 0 | 0 | 0 | 0 | 0 |
| vs. STL - 11/8 * 2 | 0 | 2 | 0 | 0.0 | 0 | 0 | 0 | 0 | 1 | at CLE - 10/29* 2 | 1 | 3 | 0 | 0.0 | 0 | 0 | 0 | 0 | 1 |
| at OAK - 11/15 * 4 | 0 | 4 | 0 | 0.0 | 0 | 0 | 0 | 0 | 0 | at WAS - 11/12* 2 | 0 | 2 | 0 | 0.0 | 0 | 0 | 0 | 0 | 0 |
| vs. GB - 11/22 *1 | 0 | 1 | 0 | 0.0 | 0 | 0 | 0 | 0 | 0 | vs. LAR - 11/19* 2 | 0 | 2 | 0 | 0.0 | 0 | 0 | 0 | 0 | 0 |
| at ATL - 11/29 *2 | 0 | 2 | 0 | 0.0 | 0 | 0 | 0 | 0 | 1 | at DET - 11/23* 5 | 3 | 8 | 0 | 0.0 | 0 | 0 | 0 | 1 | 2 |
| vs. SEA - 12/6 * 5 | 0 | 5 | 0 | 0.0 | 0 | 0 | 0 | 0 | 0 | at ATL - 12/3* 6 | 1 | 7 | 0 | 0.0 | 0 | 0 | 0 | 0 | 0 |
| at AZ - 12/10 *1 | 4 | 5 | 1 | 0.0 | 0 | 0 | 0 | 0 | 3 | at CAR - 12/10*3 | 1 | 4 | 0 | 0.0 | 0 | 0 | 0 | 0 | 2 |
| vs. CHI - 12/20 *5 | 0 | 5 | 0 | 0.0 | 0 | 0 | 0 | 0 | 2 | vs. CIN - 12/17* 3 | 1 | 4 | 0 | 0.0 | 0 | 0 | 0 | 0 | 0 |
| vs. NYG - 12/27 *3 | 1 | 4 | 0 | 0.0 | 0 | 0 | 0 | 0 | 1 | at GB - 12/23*6 | 0 | 6 | 0 | 0.0 | 0 | 0 | 0 | 0 | 1 |
| at GB - 1/3/16 *5 | 0 | 5 | 0 | 0.0 | 0 | 0 | 0 | 1 | 2 | vs. CHI - 12/31* 2 | 1 | 3 | 0 | 0.0 | 0 | 0 | 0 | 0 | 1 |
| 2015 GP/GS: 16/1655 | 13 | 68 | 1 | 0.0 | 0 | 0 | 0 | 1 | 13 | 2017GP/GS: 16/1653 | 10 | 63 | 1 | 0 | 0 | 0 | 0 | 2 | 11 |
| 2015 PLAYOFFS | | | | | | | | | | 2017 PLAYOFF | | | | | | | | | |
| vs. SEA - 1/10/16*3 | 0 | 3 | 0 | 0.0 | 0 | 0 | 0 | 0 | 2 | vs. NO - 1/14/18* .4 | 1 | 5 | 0 | 0.0 | 0 | 0 | 0 | 0 | 2 |
| | | | | | | | | | | -+ DIII 1/21/10* 2 | _ | - | _ | 0 0 | _ | _ | | 0 | 0 |
| | | | | | | | | | | at PHI - 1/21/18*2 | 0 | 2 | 0 | 0.0 | 0 | 0 | 0 | 0 | U |
| 2016U | A | | TFL | SK | QH | FF | FR | INT | PD | 2017 GP/GS: 2/26 | 1 | 7 | 0 | 0.0 | 0 | 0 | 0 | 0 | 2 |
| at TN - 9/11IN/ | ACT | VE | TFL | SK | QН | FF | FR | INT | PD | 2017 GP/GS: 2/26 | 1 | 7 | 0 | 0 | 0 | 0 | 0 | 0 | 2 |
| at TN - 9/11IN/ vs. GB - 9/18IN/ | ACT | VE | TFL | SK | QH | FF | FR | INT | PD | 2017GP/GS: 2/26 2018U | 1 A | 7 T | 0 TFL | O SK | O QH | 0 FF | 0 FR | O INT | 2 PD |
| at TN - 9/11IN/ vs. GB - 9/18IN/ at CAR - 9/25*0 | ACT | VE | TFL O | SK 0.0 | QH 0 | FF 0 | FR O | INT 0 | PD | 2017GP/GS: 2/26 2018U vs. SF - 9/9*2 | 1 A 1 | 7 T 3 | O TFL O | SK 0.0 | 0 QH О | O FF 0 | 0 FR 0 | 0 INT 1 | PD |
| at TN - 9/11IN/ vs. GB - 9/18IN/ | ACT ACT | IVE IVE | | | Ì | | | | | 2017GP/GS: 2/26 2018 | 1 A 1 0 | 7 T 3 8 | 0 TFL 0 | 0 SK 0.0 0.0 | QH 0 0 | 0 FF 0 0 | 0 FR 0 0 | 0 INT 1 0 | PD 1 2 |
| at TN - 9/11IN/ vs. GB - 9/18IN/ at CAR - 9/25* 0 vs. NYG - 10/3* 2 vs. HOU - 10/9* 2 | ACT ACT | IVE IVE 0 | 0 | 0.0 | 0 | 0 | 0 | 0 | 1 | 2017GP/GS: 2/26 2018 | 1 A 1 0 | 7 T 3 8 2 | 0 TFL 0 0 | 0 SK 0.0 0.0 0.0 | QH 0 0 0 | 0 FF 0 0 | 0 FR 0 0 | 0 INT 1 0 | PD 1 2 2 |
| at TN - 9/11IN/ vs. GB - 9/18IN/ at CAR - 9/25* 0 vs. NYG - 10/3* 2 vs. HOU - 10/9* 2 at PHI - 10/23* 4 | ACTI 0 0 0 0 | IVE IVE 0 2 2 | 0 | 0.0 | 0 | 0 | 0 | 0 1 0 | 1 2 1 2 | 2017GP/G5: 2/26 2018 | 1 A 1 0 0 | 7 T 3 8 2 | 0 TFL 0 0 0 | 0 SK 0.0 0.0 0.0 | QH 0 0 0 0 | 0 FF 0 0 0 | 0 FR 0 0 0 | 0 INT 1 0 0 | PD 1 2 2 0 |
| at TN - 9/11IN/ vs. GB - 9/18IN/ at CAR - 9/25*0 vs. NYG - 10/3*2 vs. HOU - 10/9*2 at PHI - 10/23*4 at CHI - 10/31*4 | ACTI ACTI O O O O | VE VE 0 2 2 4 5 | 0 0 | 0.0 0.0 0.0 | 0 0 | 0 0 | 0 0 | 0 1 0 | 1 2 1 2 3 | 2017GP/GS: 2/26 2018 | 1 A 1 0 0 0 | 7 T 3 8 2 1 4 | 0 TFL 0 0 0 | 0 SK 0.0 0.0 0.0 0.0 | QH 0 0 0 0 0 0 | 0 FF 0 0 0 | 0 FR 0 0 0 | 0 INT 1 0 0 0 | PD 1 2 2 0 1 |
| at TN - 9/11IN/ vs. GB - 9/18IN/ at CAR - 9/25*0 vs. NYG - 10/3*2 vs. HOU - 10/9*2 at PHI - 10/23*4 at CHI - 10/31*4 vs. DET - 11/6*5 | ACTI 0 0 0 0 | IVE IVE 0 2 2 | 0 0 0 | 0.0 0.0 0.0 0.0 | 0 0 0 | 0 0 0 | 0 0 0 | 0 1 0 | 1 2 1 2 | 2017GP/GS: 2/26 2018 | 1 A 1 0 0 0 0 | 7 T 3 8 2 1 4 5 | 0 TFL 0 0 0 0 | 0 SK 0.0 0.0 0.0 0.0 0.0 | QH 0 0 0 0 0 0 | 0 FF 0 0 0 0 | 0 FR 0 0 0 0 | 0 INT 1 0 0 0 | PD 1 2 2 0 1 0 0 |
| at TN - 9/11IN/ vs. GB - 9/18IN/ at CAR - 9/25* 0 vs. NYG - 10/3* 2 vs. HOU - 10/9* 2 at PHI - 10/23* 4 at CHI - 10/31* 4 vs. DET - 11/6* 5 at WAS - 11/13* 2 | ACTI ACTI O O O O | IVE 0 2 2 4 5 7 6 | 0 0 0 1 | 0.0 0.0 0.0 0.0 0.0 0.0 | 0 0 0 0 0 0 0 | 0 0 0 1 | 0 0 0 0 | 0 1 0 1 0 0 | 1 2 1 2 3 0 | 2017GP/GS: 2/26 2018 | 1 A 1 0 0 0 | 7 T 3 8 2 1 4 | 0 TFL 0 0 0 | 0 SK 0.0 0.0 0.0 0.0 | QH 0 0 0 0 0 0 | 0 FF 0 0 0 | 0 FR 0 0 0 | 0 INT 1 0 0 0 | PD 1 2 2 0 1 |
| at TN - 9/11IN/vs. GB - 9/18IN/ at CAR - 9/25*0 vs. NYG - 10/3*2 vs. HOU - 10/9*2 at PHI - 10/23*4 at CHI - 10/31*4 vs. DET - 11/6*5 at WAS - 11/13*2 vs. ARI - 11/20*2 | ACT ACT 0 0 0 0 1 2 | IVE IVE 0 2 2 4 5 | 0 0 0 1 0 | 0.0 0.0 0.0 0.0 0.0 | 0 0 0 0 0 0 | 0 0 0 1 0 | 0 0 0 0 0 | 0 1 0 1 0 | 1 2 1 2 3 0 | 2017GP/GS: 2/26 2018 | 1 A 1 0 0 0 0 | 7 T 3 8 2 1 4 5 | 0 TFL 0 0 0 0 | 0 SK 0.0 0.0 0.0 0.0 0.0 | QH 0 0 0 0 0 0 | 0 FF 0 0 0 0 | 0 FR 0 0 0 0 | 0 INT 1 0 0 0 | PD 1 2 2 0 1 0 0 |
| at TN - 9/11IN/ vs. GB - 9/18IN/ at CAR - 9/25* 0 vs. NYG - 10/3* 2 vs. HOU - 10/9* 2 at PHI - 10/23* 4 at CHI - 10/31* 4 vs. DET - 11/6* 5 at WAS - 11/13* 2 | ACTI O O O O 1 2 | IVE 0 2 2 4 5 7 6 | 0 0 0 1 0 0 | 0.0 0.0 0.0 0.0 0.0 0.0 | 0 0 0 0 0 0 0 | 0 0 0 1 0 0 | 0 0 0 0 0 | 0 1 0 1 0 0 | 1 2 1 2 3 0 | 2017GP/GS: 2/26 2018 | 1 A 1 0 0 0 0 | 7 T 3 8 2 1 4 5 | 0 TFL 0 0 0 0 | 0 SK 0.0 0.0 0.0 0.0 0.0 | QH 0 0 0 0 0 0 | 0 FF 0 0 0 0 | 0 FR 0 0 0 0 | 0 INT 1 0 0 0 | PD 1 2 2 0 1 0 0 |
| at TN - 9/11IN/ vs. GB - 9/18 IN/ at CAR - 9/25* 0 vs. NYG - 10/3* 2 vs. HOU - 10/9* 2 at PHI - 10/23* 4 at CHI - 10/31* 4 vs. DET - 11/6* 5 at WAS - 11/121* 2 at DET - 11/24* 3 vs. DAL - 12/1* 2 | ACTI 0 0 0 0 1 2 4 | VE 0 2 2 4 5 7 6 3 4 2 | 0 0 0 1 0 0 | 0.0 0.0 0.0 0.0 0.0 0.0 | | 0 0 0 1 0 0 | 0 0 0 0 0 0 | 0 1 0 1 0 0 0 | 1 2 1 2 3 0 0 2 0 | 2017GP/GS: 2/26 2018 | 1 A 1 0 0 0 0 | 7 T 3 8 2 1 4 5 | 0 TFL 0 0 0 0 | 0 SK 0.0 0.0 0.0 0.0 0.0 | QH 0 0 0 0 0 0 | 0 FF 0 0 0 0 | 0 FR 0 0 0 0 | 0 INT 1 0 0 0 | PD 1 2 2 0 1 0 0 |
| at TN - 9/11IN/vs. GB - 9/18IN/vs. GB - 9/18IN/at CAR - 9/25*0 vs. NYG - 10/3*2 vs. HOU - 10/9*2 at PHI - 10/23*4 at CHI - 10/31*4 vs. DET - 11/6*5 at WAS - 11/13*2 vs. ARI - 11/20*3 vs. DAL - 12/11*2 at JAX - 12/11*2 | ACTI 0 0 0 0 1 2 4 1 | VE 0 2 4 5 7 6 3 | 0 0 0 1 0 0 0 | 0.0 0.0 0.0 0.0 0.0 0.0 0.0 | | 0 0 0 1 0 0 0 | | 0 1 0 1 0 0 0 2 | 1 2 1 2 3 0 0 2 | 2017GP/GS: 2/26 2018 | 1 A 1 0 0 0 0 | 7 T 3 8 2 1 4 5 | 0 TFL 0 0 0 0 | 0 SK 0.0 0.0 0.0 0.0 0.0 | QH 0 0 0 0 0 0 | 0 FF 0 0 0 0 | 0 FR 0 0 0 0 | 0 INT 1 0 0 0 | PD 1 2 2 0 1 0 0 |
| at TN - 9/11IN/vs. GB - 9/18IN/vs. GB - 9/18IN/at CAR - 9/25*0 vs. NYG - 10/3*2 vs. HOU - 10/9*2 at PHI - 10/23*4 at CHI - 10/31*4 vs. DET - 11/6*5 at WAS - 11/13*2 vs. ARI - 11/20*2 at DET - 11/24*3 vs. DAL - 12/1*2 vs. IND - 12/18*6 | ACTI 0 0 0 0 1 2 4 1 0 | VE 0 2 2 4 5 7 6 3 4 2 | 0 0 0 1 0 0 0 0 | 0.0 0.0 0.0 0.0 0.0 0.0 0.0 0.0 | | 0 0 0 1 0 0 0 0 | | 0 1 0 1 0 0 0 2 0 | 1 2 1 2 3 0 0 2 0 | 2017GP/GS: 2/26 2018 | 1 A 1 0 0 0 0 | 7 T 3 8 2 1 4 5 | 0 TFL 0 0 0 0 | 0 SK 0.0 0.0 0.0 0.0 0.0 | QH 0 0 0 0 0 0 | 0 FF 0 0 0 0 | 0 FR 0 0 0 0 | 0 INT 1 0 0 0 | PD 1 2 2 0 1 0 0 |
| at TN - 9/11IN/ vs. GB - 9/18IN/ at CAR - 9/25*0 vs. NYG - 10/3*2 vs. HOU - 10/9*2 at PHI - 10/23*4 at CHI - 10/31*4 vs. DET - 11/6*5 at WAS - 11/13*2 vs. ARI - 11/20*2 at DET - 11/24*2 vs. DAL - 12/1*2 vs. IND - 12/18*6 at GB - 12/24*4 | ACTII 0 0 0 0 1 2 4 1 1 0 0 2 | VE VE 0 2 2 4 5 7 6 3 4 2 2 8 4 | 0 0 0 1 0 0 0 0 0 0 | 0.0 0.0 0.0 0.0 0.0 0.0 0.0 0.0 0.0 0.0 | | 0 0 0 1 0 0 0 0 0 0 | 0 0 0 0 0 0 0 0 0 | 0 1 0 1 0 0 0 2 0 0 0 | 1 2 1 2 3 0 0 2 0 0 1 1 0 0 | 2017GP/GS: 2/26 2018 | 1 A 1 0 0 0 0 | 7 T 3 8 2 1 4 5 | 0 TFL 0 0 0 0 | 0 SK 0.0 0.0 0.0 0.0 0.0 | QH 0 0 0 0 0 0 | 0 FF 0 0 0 0 | 0 FR 0 0 0 0 | 0 INT 1 0 0 0 | PD 1 2 2 0 1 0 0 |
| at TN - 9/11IN/vs. GB - 9/18IN/vs. GB - 9/18IN/at CAR - 9/25* 0 vs. NYG - 10/3* 2 vs. HOU - 10/9* 2 at PHI - 10/23* 4 at CHI - 10/31* 4 vs. DET - 11/6* 5 at WAS - 11/13* 2 vs. ARI - 11/20* 2 at DET - 11/24* 3 vs. DAL - 12/1* 2 vs. IND - 12/18* 6 at GB - 12/24* 4 vs. CHI - 1/1/17* 4 | ACTI ACTI 0 0 0 0 1 2 4 1 1 0 0 2 0 | VE VE 0 2 2 4 5 7 6 3 4 2 2 8 4 5 | 0 0 0 1 0 0 0 0 0 0 | 0.0 0.0 0.0 0.0 0.0 0.0 0.0 0.0 0.0 0.0 | | 0 0 0 1 0 0 0 0 0 0 | 0 0 0 0 0 0 0 0 0 | 0 1 0 1 0 0 0 2 0 0 0 0 | 1 2 1 2 3 0 0 2 0 0 1 1 0 1 | 2017GP/GS: 2/26 2018 | 1 A 1 0 0 0 0 | 7 T 3 8 2 1 4 5 | 0 TFL 0 0 0 0 | 0 SK 0.0 0.0 0.0 0.0 0.0 | QH 0 0 0 0 0 0 | 0 FF 0 0 0 0 | 0 FR 0 0 0 0 | 0 INT 1 0 0 0 | PD 1 2 2 0 1 0 0 |
| at TN - 9/11IN/ vs. GB - 9/18IN/ at CAR - 9/25*0 vs. NYG - 10/3*2 vs. HOU - 10/9*2 at PHI - 10/23*4 at CHI - 10/31*4 vs. DET - 11/6*5 at WAS - 11/13*2 vs. ARI - 11/20*2 at DET - 11/24*2 vs. DAL - 12/1*2 vs. IND - 12/18*6 at GB - 12/24*4 | ACTI ACTI 0 0 0 0 1 2 4 1 1 0 0 2 0 | VE VE 0 2 2 4 5 7 6 3 4 2 2 8 4 | 0 0 0 1 0 0 0 0 0 0 | 0.0 0.0 0.0 0.0 0.0 0.0 0.0 0.0 0.0 0.0 | | 0 0 0 1 0 0 0 0 0 0 | 0 0 0 0 0 0 0 0 0 | 0 1 0 1 0 0 0 2 0 0 0 | 1 2 1 2 3 0 0 2 0 0 1 1 0 0 | 2017GP/GS: 2/26 2018 | 1 A 1 0 0 0 0 | 7 T 3 8 2 1 4 5 | 0 TFL 0 0 0 0 | 0 SK 0.0 0.0 0.0 0.0 0.0 | QH 0 0 0 0 0 0 | 0 FF 0 0 0 0 | 0 FR 0 0 0 0 | 0 INT 1 0 0 0 | PD 1 2 2 0 1 0 0 |
| at TN - 9/11IN/vs. GB - 9/18IN/vs. GB - 9/18IN/at CAR - 9/25* 0 vs. NYG - 10/3* 2 vs. HOU - 10/9* 2 at PHI - 10/23* 4 at CHI - 10/31* 4 vs. DET - 11/6* 5 at WAS - 11/13* 2 vs. ARI - 11/20* 2 at DET - 11/24* 3 vs. DAL - 12/1* 2 vs. IND - 12/18* 6 at GB - 12/24* 4 vs. CHI - 1/1/17* 4 | ACTI ACTI 0 0 0 0 1 2 4 1 1 0 0 2 0 | VE VE 0 2 2 4 5 7 6 3 4 2 2 8 4 5 | 0 0 0 1 0 0 0 0 0 0 | 0.0 0.0 0.0 0.0 0.0 0.0 0.0 0.0 0.0 0.0 | | 0 0 0 1 0 0 0 0 0 0 | 0 0 0 0 0 0 0 0 0 | 0 1 0 1 0 0 0 2 0 0 0 0 | 1 2 1 2 3 0 0 2 0 0 1 1 0 1 | 2017GP/GS: 2/26 2018 | 1 A 1 0 0 0 0 0 0 | 7 T 3 8 2 1 4 5 3 | 0 TFL 0 0 0 0 | 0 SK 0.0 0.0 0.0 0.0 0.0 | QH 0 0 0 0 0 0 | 0 FF 0 0 0 0 | 0 FR 0 0 0 0 | 0 INT 1 0 0 0 | PD 1 2 2 0 1 0 0 |



Vikings CB Xavier Rhodes posing for a photo in the Vikings fan section on the field at AT&T Stadium in Dallas for the 2018 NFL Draft.

SHELDON RICHARDSON



POSITION: Defensive Tackle **HEIGHT/WEIGHT:** 6-3/295

DOB: 11-29-90

HOMETOWN: Saint Louis, MO

COLLEGE: Missouri ACQUIRED: FA 2018 NFL SEASON: 6 VIKINGS SEASON: 1

• The lone newcomer starting on the Vikings defense in 2018, a unit that ranked 1st in the NFL in points allowed and yards allowed in 2017.

OFF THE FIELD Son of Zelda and Michael Richardson... Lettered in basketball and baseball and participated in track and field in high school...Proud Missouri alum and actively supports Mizzou football...Reunites with college teammate Vikings LB Kentrell Brothers...Has one daughter named Riley.

HONOR5 2013 *AP* Defensive Rookie of the Year and a member of the 2013 All-Rookie Team...Named to his only career Pro Bowl in 2014...Twice honored in the NFL Top 100 - #94 in 2014 and #55 in 2015.

PRO Acquired by the Vikings as a free agent from Seattle on 3/17/18...Traded to Seattle from the Jets on 9/1/17...Started all but 2 games he has appeared in since entering the league in 2013...Drafted #13 overall by the New York Jets in 2013...Tied DL William "The Refrigerator" Perry for the most rushing TDs by a DL in a season (2) and tied with Perry and Dontari Poe for career rushing TDs (2) by a DL.

2018 Made 5 solo tackles and forced 4 QBHs at New York (10/21) in his first game against the team that drafted him... Logged 3 tackles (2 solo) and 5 QBHs vs. Arizona (10/14)... Made 1 solo tackle and 5 QBHs at Philadelphia (10/7)...Tallied 6 tackles (4 solo), 2 TFL and 3 QBH at Los Angeles (9/27)... Registered 3 tackles (1 solo) and 1 QBH vs. Buffalo (9/23)... Notched his 20th career sack while adding 2 tackles (0 solo), and 8 QBHs at Green Bay (9/16)...Made his Vikings debut against San Francisco (9/9), making 7 tackles (4 solo), 0.5 sacks and 8 QBHs.

2017 Started in 15 games in his 1st season in Seattle... Recorded 44 tackles (27 solo), tied a career-high 2 FRs, and registered his 1st career INT...Recovered and returned a fumble 20 yards, while also recording his 1st career INT, returning it 5 yards at Los Angeles Rams (10/8)...Returned from injury to register his 2nd FR at Arizona (11/9)...Sacked Matt Ryan and recorded a season-high 6 tackles vs. Atlanta (11/20)...Forced a fumble that resulted in a touchback vs. Philadelphia (12/3).

2016 Played in 15 games, starting 14...Finished the season with 62 total tackles, 13 tackles for loss, nine QB hurries and 1.5 sacks...Forced and recovered a fumble that led to a FG against Buffalo (1/1)...Sacked Joe Flacco and helped limit the Ravens to a franchise-low 6 rushing yards vs. Baltimore (10/23)...Tied a career-high in solo tackles with 7 at Arizona (10/17)...Recorded his 1st FR of the season at Pittsburgh (10/9)...In his 1st game off suspension recorded 4 tackles in a win at Buffalo (9/15).

2015 Started 11 games after missing the 1st 4 with a suspen-

sion and Week 11 matchup with an injury...Finished 2nd on the team with 5.0 sacks...Registered 35 tackles on the year with 15 QB hurries, 4 TFL, 2 PBUs, and 2 FFs...Contributed on the #1 defense in the AFC, 2nd in the NFL...Registered 6 tackles to close out the season against Buffalo...Corralled his 5th sack on the year when bringing down QB Tom Brady in Week 16 at New England (12/27)...Tallied a career-high 4 QB hurries and 5 tackles in a win over vs. Jaguars (11/8).

2014 Started all 16 games for the first time in his career...
Tallied 67 total tackles with a career-high 8.0 sacks and 21
OBH...Finished up the year sacking Ryan Tannehill in a win at
Miami (12/28)...Recorded a career-high 9 tackles vs. Buffalo
(10/26)...Tallied 3.0 sacks and seven tackles in Week 14 at
Minnesota (12/7)...For 3 consecutive weeks he recorded at
least 3 tackles and 1 sack from 9/22-10/5.

2013 As a rookie, appeared in 16 games and started the final 15 for the Jets...Won 2013 Defensive Rookie of the Year honors...Named Rookie of the Month for November...Totaled 78 tackles, 3.5 sacks, 2 rushing TDs, 1PD, and 1FF...Only defensive player in 2013 to score 2 rushing TDs...Forced 1st career fumble at Atlanta (10/7)...Recorded his 1st solo sack in Week 3 vs. Buffalo (9/22)...In NFL debut recorded 7 tackles (3 solo) and shared a sack vs. Tampa Bay (9/8).

COLLEGE Started 23 of the 34 college games he played, including 13 starts in 24 contests in 2 seasons at Missouri... Recorded 116 tackles, 6.0 sacks, 9 QBH, 4 FFs and 2 FRs while at Missouri...Earned All-America Dream Team and All-SEC 2nd-Team honors from The NFL Draft Report...Led SEC defensive tackles with a career-high 79 tackles in 2012...In his lone season at College of the Sequoias, he registered 65 tackles (17 TFL), 2.5 sacks, 15 QBH and 2 PD.

PREP Attended Gateway Tech HS...#1 overall player coming out of Missouri...Named 2008 EA Sports 1st Team All-American as a senior after registering 88 tackles, 19 sacks, 7 FRs. 5 FFs and an INT.

SINGLE-GAME CAREER HIGHS

| Tackles | 9 | 3x, last vs. Buffalo , 10/26/14 |
|------------------|-----|-----------------------------------|
| Solo Tackles | 7 | 2x, last Arizona, 10/17/16 |
| Sacks | 3.0 | at Minnesota, 12/7/14 |
| Tackles For Loss | 4 | at Baltimore, 11/24/13 |
| Forced Fumble | 1 | 6x, last vs. Philadelphia 12/3/17 |
| Fumble Recovery | 1 | 5x, last at Arizona 11/9/17 |
| QB Hurries | 8 | 2x, last at Green Bay 9/16/18 |
| Interception | 1 | at L.A. Rams, 10/8/17 |
| Rushing TD | 1 | 2x, last at Miami, 12/29/13 |

| | Tackles | | | | | | | | |
|-----------------|---------|-------|-------|-------|------|-----|-----|-----|-------|
| YearGP/GS | Solo | Asst. | Total | Sacks | INTs | PBU | TFL | QBH | FF/FR |
| 2013 (NYJ)16/15 | 42 | 36 | 78 | 3.5 | 0 | 1 | 12 | 8 | 1/0 |
| 2014 (NYJ)16/16 | 42 | 25 | 67 | 8.0 | 0 | 1 | 11 | 21 | 1/1 |
| 2015 (NYJ)11/11 | 20 | 15 | 35 | 5.0 | 0 | 2 | 4 | 15 | 2/0 |
| 2016 (NYJ)15/14 | 38 | 24 | 62 | 1.5 | 0 | 2 | 13 | 9 | 1/2 |
| 2017 (SEA)15/15 | 27 | 17 | 44 | 1.0 | 1 | 1 | 3 | 7 | 1/2 |
| 2018 (MIN)7/7 | 18 | 9 | 27 | 1.0 | 0 | 0 | 4 | 34 | 0/0 |
| Total80/78 | 187 | 126 | 313 | 20.0 | 1 | 7 | 47 | 94 | 6/5 |

```
2013 (NYI) ......U A T TFL SK
                                FF FR
                                      INT PD
                                               2016 (NYI) ......U A T TFL SK OH FF FR INT
vs. TB - 9/8*......3 4 7 0 0.5
                             1
                                Π
                                   Π
                                       Π
                                           Π
                                              vs. CIN - 9/11......SUSPENDED
at NE - 9/12*......2 3 5
                     1 0.0
                            0
                                0
                                   0
                                       n
                                           Π
                                              Λ
                                                                                          Π
                                0 0 0
vs. BUF - 9/22*....3 2 5 2 1.0
                            1
                                           Π
                                              at KC - 9/25* ......5 1 6 1 0.5 1
                                                                               n n
                                                                                      Π
                                                                                          n
at TEN - 9/29* ..... 0 3 3 0 0.0 0
                               0 0 0
                                             vs. SEA - 10/2* .... 2 0 2 1 0.0
                                                                               n n
                                           Π
at ATL - 10/7*.....3 2 5 2 1.0 1 1 0 0
                                             at PIT - 10/9*......1 1 2 0 0.0
                                                                           0
                                                                               n n n
                                                                                          Π
vs. PIT - 10/13......5 1 6 1 0.0 1
                                             at ARI - 10/17*.....7 0 7
                                0 0 0
                                           Ω
                                                                    1 11 11
                                                                           Π
                                                                              n n n
                                                                                          Π
                                             vs. BAL - 10/23* .. 6 1 7 3 1.0
vs. NE - 10/20* .... 3 2 5 0 0.0 0
                                0 0 0
                                           Π
                                                                            7
                                                                               n n
                                                                                      Λ
                                                                                          1
at CIN - 10/27*.....0 2 2 0 0.0
                            0
                                0 0
                                      0
                                           0
                                              at CLE - 10/30*....0 0
                                                                    0
                                                                        0.0
                                                                            0
                                                                               0
                                                                                  0
                                                                 Ω
                                                                                      Ω
                     0.0
vs. NO - 11/3*......2 2
                  4
                             1
                                Ω
                                   Ω
                                       Ω
                                           Ω
                                              at MIA - 11/6 ....... 5
                                                                 6
                                                                    Π
                                                                       nη
                                                                            Π
                                                                               Π
                                                                                  Λ
                                                                                      Π
                     1 0.0
at BUF - 11/17*.....5 4 9
                             Λ
                                Π
                                   0
                                       Π
                                           0
                                              vs I AR - 11/13* 3 4
                                                                 7
                                                                     2 0.0
                                                                               Π
                                                                                  Π
                                                                                      Π
                                                                                          n
                                                                            1
at BAL - 11/24* .... 7 2 9 4 1.0
                             1
                                n n
                                       Π
                                           Π
                                              2
                                                                               0 0
                                                                                      Π
                                                                                          Π
vs. MIA - 12/1* ..... 3 2 5 1 0.0 0
                               0 0 0
                                           Π
                                             at SF - 12/11* ...... 1 1 2 1 0.0 0
                                                                               n n
                                                                                      n n
vs. OAK - 12/8*....1 1 2 0 0.0 1
                                n n n
                                           Π
                                            vs. MIA - 12/17* ... 2  0  2  0  0.0  1
                                                                               Λ 1
at CAR - 12/15*....1 3 4 0 0.0 0 0 0
                                             at NE - 12/24*.....1 7 8 1 0.0 1
                                                                               0 0
                                                                                      0 0
                                              vs. BUF - 1/1/17*..3 3 6 2 0.0 0 1 0 0
vs. CLE - 12/22*...3 3 6 0 0.0 1 0 0
                                           Ω
at MIA - 12/29*....1 0 1 0 0.0 0 0 0
                                              2016..GP/GS: 15/14...33 16 49 12 1.5 51 1 1 0
                                           Π
                                                                                          2
2013.. GP/GS: 16/15...42 36 78 12 3.5 8 1 0
                                      n
                                           1
                                               2017 (SEA) ......U A T TFL SK
                                                                           ОН
                                                                               FF FR INT
                                                                                         PN
2014 (NYJ) ......U A T TFL SK QH FF FR INT
                                          PN
                                               at GB - 9/10* ......4 0 4
                                                                    0.0
                                                                           1
                                                                               0
                                                                                  n
                                                                                      Λ
                                                                                          Λ
vs. OAK - 9/7* ..... 0 0 0 0.0 1
                                Π
                                       Π
                                           Π
                                               vs. SF - 9/17*......0 2 2 0 0.0
                                                                               n n
                                   1
                                                                           1
                                                                                      Ω
                                                                                          Π
at GB - 9/14*......3 1 4 0 0.0 1
                                0 0
                                       Π
                                           Π
                                               at TEN - 9/24*.....2 0 2 0 0.0 0
                                                                               n n
                                                                                      0
vs. CHI - 9/22* ..... 1 2 3 1 1.0
                                n n n
                                              vs. IND - 10/1*.....1 3 4 0 0.0 0 0
vs. DET - 9/28*....4 4 8 1 1.0
                           1
                                n n n
                                           Λ
                                             at LAR - 10/8*.....0 0 0 0.0 0 0 0
                                                                                     1
at SD - 10/5*......4 1 5 1 1.0
                                n n n
                                              at NYG - 10/22* ... 1 1 2 0 0.0 0 0 0
                           2
                                           Π
                                                                                      0
                                                                                          Λ
vs. DEN - 10/12*...4 3 7 1 0.0
                                      0
                                              vs. HOU - 10/29*..0 1 1 0 0.0 0
                            Π
                                1 N
                                           Π
                                                                              n n
                                                                                      Π
                                                                                          n
                  5 0 0.0
at NE - 10/16*.....2 3
                             1
                                0
                                   Π
                                       Π
                                           n
                                              vs. WAS - 11/5.....INACTIVE
vs. BUF - 10/26*..5 4
                  9
                     2 0.5
                             1
                                Ω
                                   Ω
                                       Ω
                                           Ω
                                              at ARI - 11/9*......2 0 2
                                                                    1 0.0 0
                                                                                  Π
                                                                                      Π
                                                                                          n
                                                                               1
at KC - 11/2*......3 1 4 0 0.0
                                n n
                                      Π
                                           Λ
                                              vs. ATL - 11/20* ... 4 2 6
                                                                    2 1.0
                                                                               Π
                                                                                  Π
                                                                                      Π
                                                                                          n
                             1
                                                                           1
vs. PIT - 11/9* ......1 3 4 1 0.0 0
                               0 0 0
                                           Π
                                             at SF - 11/26*......4 2 6 0 0.0 2
                                                                               n n
                                                                                      Ω
                                                                                          Π
at BUF - 11/24*....1 0 1 0 0.0 2 0 0
                                           Ω
                                            vs. PHI - 12/3* ..... 2 2 4 0 0.0 2
                                                                               Λ 1
vs. MIA - 12/1* ..... 1 0 1 0 0.0 2 0 0 0
                                           Π
                                             at IAX - 12/10*.....2 0 2 0 0.0 0 0 0
at MIN - 12/11*.....5 2 7 3 3.0 4 0 0 0
                                             vs. LAR - 12/17*...1 1 2 0 0.0 0 0
                                           Π
                                                                                      0 0
at TEN - 12/14*....3 0 3 0 0.0 1 0 0 0
                                              at DAL - 12/24*....2 2 4 0 0.0 0
                                           Ω
                                                                               0 0 0
                                                                                         Π
vs. NE - 12/21* ..... 2 1 3 0 0.5
                            1
                               0 0
                                      0
                                          Π
                                               vs. ARI - 12/31*....2 1 3 0 0.0 0
                                                                               0 0 0
                                                                                         Λ
at MIA - 12/28* ... 3 0 3
                     1 1.0
                                0 0
                                      0
                                               2017.. GP/GS: 15/15...27 17 44 3 1.0
                             1
                                          0
                                                                               1 2
2014.. GP/GS: 16/16...42 25 67 11 8.0 21 1 1
2015 (NYJ) ......U A T TFL SK QH FF FR INT PD
                                               2018.....U A T TFL SK
                                                                           OH FF FR
                                                                                      INT
                                                                                         PN
vs. CLE - 9/13......SUSPENDED
                                               vs. SF - 9/9* ......4 3 7 1 0.5
                                                                            8
                                                                               n n
                                                                                      Λ
                                                                                          Ω
                                               at GB - 9/16*......0 2 2 1
at IND - 9/21.....SUSPENDED
                                                                        0.5
                                                                            8
                                                                               0 0
                                                                                      Ω
                                                                                          Ω
                                               vs. BUF - 9/23*....2 1 3 0 0.0
vs. PHI - 9/27......SUSPENDED
                                                                            1
                                                                               n n
                                                                                      Π
                                                                                          Π
at MIA - 10/4 ...... SUSPENDED
                                               at LAR - 9/27*.....4 2
                                                                        0.0
                                                                               0
                                                                                  0
                                                                 6
                                                                     2
                                                                            3
                                                                                      Ω
                                                                                          Ω
vs. WAS - 10/18* . 0 3 3 0 0.5 1
                               0 0
                                      Π
                                           n
                                               at PHI - 10/7* ......1 0
                                                                 1
                                                                    0.0
                                                                            5
                                                                               0 0
                                                                                      Ω
at NE - 10/25* .....4 0
                  4
                     1 1.0
                             1
                                1
                                   0
                                       0
                                           0
                                               vs. AZ - 10/14*.....2 1 3 0 0.0 5 0 0 0
0
                                Π
                                   0
                                       n
                                           1
                                              at NYJ - 10/21......
vs. JAX - 11/8*.....2 3 5 0 0.5 4 0 0 0
                                           Π
                                              vs. NO - 10/28......
vs. BUF - 11/12*....1 4 5 0 0.5 2 0 0 0
                                           0 vs. DET - 11/4......
at HOU - 11/22 ..... INACTIVE
                                              at CHI - 11/18 ......
vs. MIA - 11/29*...1 0 1 0 1.0 2 1 0 0
                                              vs. GB - 11/25.....
at NYG - 12/6* ..... 3 0 3 0 0.0 1
                               \mathsf{n} \mathsf{n} \mathsf{n}
                                           N
                                              at NE - 12/2 ......
vs. TEN - 12/13*...1 1 1 0 0.0 0 0 0
                                      Ω
                                           Ω
                                               at SEA - 12/10.....
at DAL - 12/19* .... 1 2 3 0 0.5
                            2
                                0 0
                                       0
                                           0
                                              vs. MIA - 12/16.....
vs. NE - 12/27*.....1
               1
                  2
                     1 1 1 1
                            2
                                n n
                                       Π
                                           Λ
                                              at DET - 12/23.....
vs. CHI - 12/30 .....
2015...GP/GS: 11/11...33 16 49 12 7.0 51 2 1 0 2
                                               2018....GP/GS: 6/6.....13 9 22 4 1.0 30 0 0
```

| ۰ | | | |
|---|---------------------------|---------------------|-------|
| | RICHARDSON'S SACKS | | |
| | GAME | | |
| | vs. Tampa Bay 9/8/13 | | |
| | vs. Buffalo 9/22/13 | . E.J. Manuel | . 1.0 |
| | at Atlanta, 10/7/13 | . Matt Ryan | . 1.0 |
| | at Baltimore, 11/24/13 | . Joe Flacco | . 1.0 |
| | vs. Chicago, 9/22/14 | . Jay Cutler | . 1.5 |
| | vs. Detroit, 9/28/14 | . Matthew Stafford | .1.0 |
| | at San Diego, 10/5/14 | . Philip Rivers | .1.0 |
| | vs. Buffalo, 10/26/14 | . Kyle Orton | . 0.5 |
| | at Minnesota, 12/7/14 | . Teddy Bridgewater | . 3.0 |
| | vs. New England, 12/21/14 | . Tom Brady | . 0.5 |
| | at Miami, 12/28/14 | . Ryan Tannehill | .1.0 |
| | vs. Washington, 10/18/15 | . Kirk Cousins | . 0.5 |
| | at New England, 10/25/15 | . Tom Brady | .1.0 |
| | vs. Jacksonville, 11/8/15 | . Blake Bortles | . 0.5 |
| | vs. Buffalo, 11/12/15 | . Tyrod Taylor | . 0.5 |
| | vs. Miami, 11/29/15 | . Ryan Tannehill | .1.0 |
| | at Dallas, 12/19/15 | . Kellen Moore | . 0.5 |
| | vs. New England, 12/27/15 | . Tom Brady | .1.0 |
| | at Kansas City, 9/25/16 | . Alex Smith | . 0.5 |
| | vs. Baltimore, 10/23/16 | . Joe Flacco | .1.0 |
| | vs. Atlanta, 10/29/17 | . Matt Ryan | .1.0 |
| | vs. San Francisco, 9/9/18 | . Jimmy Garoppolo | . 0.5 |
| | at Green Bay, 9/16/18 | . Aaron Rodgers | . 0.5 |
| | Total | | |
| | | | |

| RICHARDSON'S TOUCHDOWNS | |
|--|---------------|
| GAME | PLAY |
| at Carolina, 12/15/13 | 2 rush |
| at Miami, 12/29/13 | 2 rush |
| RICHARDSON'S TOUCHDOWNS GAME at Carolina, 12/15/13 at Miami, 12/29/13 Total. | 2 (2 rushing) |



17

ALDRICK ROBINSON

POSITION: Wide Receiver **HEIGHT/WEIGHT:** 5-10/187

DOB: 9-24-88

HOMETOWN: Waxahachie, TX

2018 GP/GS 5/0 Career GP/GS 73/5 Playoffs GP/GS 4/0

- Has 3 TDs on 4 total receptions in the 2018 season.
- Was a teammate of QB Kirk Cousins with the Washington Redskins from 2012 to 2013.
- Ranks second in Southern Methodist school history in rec. yards (3.313) and TD recepts. (30) behind Denver Broncos WR Emmanuel Sanders (3,791 rec. yds. and 34 TD recepts.).

OFF THE FIELD Outside of football, Robinson is an avid bowler. Despite only picking up the game four years ago, he is already a semi-pro and has a goal of being a professional bowler after his NFL career. On two occasions, he has been one throw away from a perfect game and currently has a high score of 290. In his spare time Robinson often visits hospitals and spends time with the less fortunate. Growing up, his cousin spent a lot of time in the hospital, where Robinson used to visit her every day...Majored in philosophy at Southern Methodist.

PRO Signed with the Vikings on 9/17/18...Released by San Francisco on 8/31/18...Signed a two-year deal with San Francisco on 3/10/17...Signed by Atlanta on 3/15/16...Waived by Baltimore on 8/31/15...Signed by Baltimore on 1/22/15... Signed to the Ravens' practice squad on 12/9/14...Waived by Washinton on 12/6/14...Re-signed by Washington on 2/6/12...Promoted to Washington's active roster on 12/27/11... Signed to the Redskins practice squard on 9/4/11...Waived by Washington on 9/3/11...Originally a 6th-round (178th overall) draft choice by Washington in the 2011 NFL Draft.

2018 Caught his 3rd TD of the season at New York (10/21), a 34-yard strike from Kirk Cousins, tying his career high for TDs in a season (3)..Saw time on offense vs. Arizona (10/14) and at Philadelphia (10/7)...Logged his 1st career multi-score game at Los Angeles (9/27) by catching 2 passes for 2 TDs, scoring on plays of 16 and 17 yards...Made his Vikings debut vs. Buffalo (9/23), catching 1 pass for 9 yards and returning 1 kickoff for

COLLEGE: Southern Methodist

ACQUIRED: FA 2018
NFL SEASON: 7
VIKINGS SEASON: 1

21 yards...Released by San Francisco on 8/31/18...Signed with Minnesota on 9/17/18.

2017 As a San Francisco 49er, played in all 16 games (1 start) and recorded 19 recepts. for 260 yds. and 2 TDs, while adding 5 tackles and 1 FR on special teams...Registered his 1st career special teams FR vs. LAR (9/21), catching the loose ball from Rams WR Pharoh Cooper that was knocked out by WR Victor Bolden Jr. The takeway led to a 1-yd. TD run by RB Carlos Hyde...Hauled in a 45-yd. TD pass from QB C.J. Beathard at Was. (10/15), marking his 1st TD with the 49ers and 8th of his career...Caught a 12-yd. TD pass from QB Jimmy Garoppolo at LAR (12/31), marking his 2nd TD of the season and 9th of his career.

2016 Saw action in 16 games (1 start) or the Atlanta Falcons, registering 20 recepts. for 323 yds. and 2 TDs. Appeared in all three postseason contests, including Super Bowl 51...Recorded 2 recepts. for 45 yds. and 1 TD vs. Car. (10/2), a 35-yd. TD pass from Falcons QB Matt Ryan...Started vs. SF (12/18) and registered the 1st 100-yd. rec. game of his career, totaling 4 recepts. for 111 yds.

2015 Out of football.

2014 Appeared in 5 games with the Washington Redskins and recorded 1 recept. for 6 yds...Waived by Washington on 12/6, signed with Baltimore on 12/9 and spent the final month of the season on the Ravens practice squad.

2013 Saw action in all 16 games (1 start) and totaled 18 recepts. for a career-high 365 yds. and 2 TDs...Registered 2 recepts. for 75 yds. and 1 TD vs. Chi. (10/20), a 45-yd. TD recept. from Redskins QB Robert Griffin III...Hauled in a 41-yd. TD recept. at Phi. (11/17).

2012 Appeared in 15 games (2 starts) and recorded 11 recepts. for 237 yds. and 3 TDs. Saw action in the Washington's lone playoff game...Made his NFL debut at NO (9/9) and registered 4 recepts. for 52 yds. and 1 TD, a 5-yd. TD pass from Redskins QB Robert Griffin III...Recorded a 68-yd. TD recept. at Dal. (11/22).

the longest recept. of his career.

2011 Spent the majority of the season on the Redskins' practice squad...Promoted to the active roster on 12/27 and was inactive for Week 17.

COLLEGE Appeared in 46 games during his four-year career at SMU...Finished his career ranked 2nd in rec. yds. (3,3,13) and rec. TDs. (30) while ranking 7th in recepts. (181)...Saw action in 14 games as a senior and recorded 65 recepts. for a team-high 1,301 yds. and a Mustang single-season record 14 TDs...Earned First-Team All-Conference USA honors in 2010... In 2009, totaled 47 recepts. for 800 yds. and 5 TDs...Started 10 games and registered 59 recepts. for 1,407 yds. and 11 TDs in 2008...As a freshman in 2007, recorded 10 recepts. for 166 yds.

PREP Attended Waxahachie (TX) HS, where he earned team MVP honors as a senior with 29 recepts. for 647 yds. and 8 TDs.

SINGLE-GAME CAREER HIGHS (* - playoffs)

| Receptions | 4 | 4x, | last | at | San | Francisco, |
|-----------------|-----|-------|--------|-------|---------|------------|
| 12/18/16 | | | | | | |
| Receiving Yards | 111 | vs. S | an Fr | anci | sco, 12 | 2/18/16 |
| Long reception | 68t | at D | allas, | 11/2 | 2/12 | |
| TD Receptions | 2 | at L | A Ran | ns, 9 | /27/1 | 8 |

ROBINSON'S NFL TOTALS

| | RECEIVING | | | | | | RUSHING | | | | |
|-----------------|-----------|-------|------|-----|----|-----|---------|------|----|----|--|
| Year GP/GS | No. | Yds. | Avg. | Lg | TD | No. | Yds. | Avg. | Lg | TD | |
| 2011 (Was)0/0 | 0 | 0 | 0.0 | 0 | 0 | 0 | 0 | 0.0 | 0 | 0 | |
| 2012 (Was)15/2 | 11 | 237 | 21.5 | 68t | 3 | 1 | 14 | 14.0 | 14 | 0 | |
| Playoffs1/0 | 0 | 0 | 0.0 | 0 | 0 | 0 | 0 | 0.0 | 0 | 0 | |
| 2013 (Was)16/1 | 18 | 365 | 20.3 | 62 | 2 | 3 | -4 | -1.3 | 9 | 0 | |
| 2014 (Was)5/0 | 1 | 6 | 6.0 | 6 | 0 | 0 | 0 | 0 | 0 | 0 | |
| 2016 (Atl) 16/1 | 20 | 323 | 16.2 | 59 | 2 | 0 | 0 | 0.0 | 0 | 0 | |
| Playoffs3/0 | 0 | 0 | 0.0 | 0 | 0 | 0 | 0 | 0.0 | 0 | 0 | |
| 2017 (SF)16/1 | 19 | 260 | 13.7 | 45t | 2 | 0 | 0 | 0.0 | 0 | 0 | |
| 2018 (Min)5/0 | 4 | 76 | 19.0 | 34t | 3 | 0 | 0 | 0.0 | 0 | 0 | |
| Total73/5 | 73 | 1,267 | 17.4 | 68t | 12 | 4 | 10 | 2.5 | 14 | 0 | |
| Plavoffs 4/0 | 0 | 0 | 0.0 | 0.0 | 0 | 0 | 0 | 0.0 | 0 | 0 | |

| Total73/5 | 73 | 1,267 | 17. | 4 | 68t | 12 | | 4 | 10 | 2.5 | 14 | 0 | | |
|----------------------------|-------------|---------|-------|------|-----|----|---------|---|-----------|------------|---------|-------|------|----|
| Playoffs4/0 | 0 | 0 | 0. | 0 | 0.0 | 0 | | 0 | 0 | 0.0 | 0 | 0 | | |
| ROBINSON'S CAREER GAME-BY- | AME (* | starts) | | | | | | | | | | | | |
| | | EIVING | | | | | | | | | | | | |
| 2011 WASHINGTON | No. | Yards | Avg. | Long | TD | 2 | 013V | NASHIN | GTON | No | . Yards | Avg. | Long | TD |
| 9/11 NYG | PR <i>A</i> | CTICE | SQUAD |) | | | | | | 0 | 0 | 0 | 0 | 0 |
| 9/18 Arz | PR <i>A</i> | CTICE | SQUAD |) | | | | | | 1 | 13 | 13.0 | 13 | 0 |
| 9/26 @ Dal | PR <i>A</i> | CTICE | SQUAD |) | | 9 | /22[| Det | | 0 | 0 | 0 | 0 | 0 |
| 10/2@ StL | PR <i>A</i> | CTICE | SQUAD |) | | 9 | /290 | @ Oak. | | 0 | 0 | 0 | 0 | 0 |
| 10/16 Phi | PR <i>A</i> | CTICE | SQUAD |) | | 1 | 0/130 | @ Dal | | 0 | 0 | 0 | 0 | 0 |
| 10/23 @ Car | PR <i>A</i> | CTICE | SQUAD |) | | 1 | 0/20 (| | | 2 | 75 | 37.5 | 45t | 1 |
| 10/30@ Buf | PR <i>A</i> | CTICE | SQUAD |) | | 1 | 0/27 0 | Den. | | 0 | 0 | 0 | 0 | 0 |
| 11/6 SF | PR <i>A</i> | CTICE | SQUAD |) | | 1 | 1/3 9 | 5D | | 1 | 4 | 4.0 | 4 | 0 |
| 11/13 @ Mia | PR <i>A</i> | CTICE | SQUAD |) | | 1 | 1/7 | @ Min. | | 0 | 0 | 0 | 0 | 0 |
| 11/20 Dal | PR <i>A</i> | CTICE | SQUAD |) | | 1 | 1/170 | @ Phi | | 2 | 60 | 30.0 | 41t | 1 |
| 11/27@ Sea | PR <i>A</i> | CTICE | SQUAD |) | | 1 | 1/259 | 5F | | 0 | 0 | 0 | 0 | 0 |
| 12/4 NYJ | PR <i>A</i> | CTICE | SQUAD |) | | 1. | 2/11 | NYG | | 0 | 0 | 0 | 0 | 0 |
| 12/11 NE | PR <i>A</i> | CTICE | SQUAD | 1 | | 1: | 2/8 ŀ | <c< td=""><td></td><td>4</td><td>67</td><td>16.8</td><td>30</td><td>0</td></c<> | | 4 | 67 | 16.8 | 30 | 0 |
| 12/18 @ NYG | PR <i>A</i> | CTICE | SQUAD |) | | 1: | 2/150 | ⊚ Atl | | 4 | 99 | 24.8 | 62 | 0 |
| 12/24 Min | PR <i>A</i> | CTICE | SQUAD |) | | 1: | 2/22[| Dal | | 1 | 14 | 14.0 | 14 | 0 |
| 1/1/12@ Phi | INA | CTIVE | | | | 1: | 2/29 0 | ⊚ NYG | * | 3 | 33 | 11.0 | 14 | 0 |
| Totals GP/GS: 0/0 | 0 | 0 | 0.0 | 0 | 0 | Т | otals0 | GP/GS | 16/1 | 18 | 365 | 20.3 | 62 | 2 |
| 2012 WASHINGTON | No. | Yards | Avø. | Long | TD | , | N14 V | NASHIN | CTON /RAI | LTIMORE No | . Yards | Avg. | Long | TD |
| 9/9 @ NO | | 52 | 13.0 | 29 | 1 | | | | | 0112.110 | 0 | 0 | 0 | 0 |
| 9/16@ StL* | | 40 | 20.0 | 28 | 0 | | | | | 1 | 6 | 6.0 | 6 | 0 |
| 9/23 Cin | 1 | 12 | 12.0 | 12 | 0 | | , , | | | 0 | 0 | 0 | 0 | 0 |
| 9/30 @ TB | INA | CTIVE | | | | | , | | | 0 | 0 | 0 | 0 | 0 |
| 10/7 Atl | 1 | 10 | 10.0 | 10 | 0 | 1 | 0/69 | 5ea | | 0 | 0 | 0 | 0 | 0 |
| 10/14 Min | 0 | 0 | 0 | 0 | 0 | | • | | | IN | ACTIVE | | | |
| 10/21 @ NYG | 0 | 0 | 0 | 0 | 0 | 1 | 0/197 | Геп | | IN | ACTIVE | | | |
| 10/28@ Pit | 0 | 0 | 0 | 0 | 0 | 1 | 0/27 a | at Dal . | | IN | ACTIVE | | | |
| 11/4 Car* | 1 | 6 | 6.0 | 6 | 0 | | • | | | IN | | | | |
| 11/18 Phi | 1 | 49 | 49.0 | 49t | 1 | 1 | 1/16 1 | гв | | IN | ACTIVE | | | |
| 11?22@ Dal | 1 | 68 | 68.0 | 68t | 1 | 1 | 1/23 a | at SF | | IN | ACTIVE | | | |
| 12/3 NYG | 0 | 0 | 0 | 0 | 0 | 1 | 1/30 a | at Ind . | | IN | ACTIVE | | | |
| 12/9 Bal | 0 | 0 | 0 | 0 | 0 | | | | AS ON 12 | | | | | |
| 12/16 @ Cle | 0 | 0 | 0 | 0 | 0 | S | IGNED : | TO BA | PRACT | ICE SQUAI | ON 12/9 | 9 | | |
| 12/23@ Phi | 0 | 0 | 0 | 0 | 0 | | | | | PF | | |) | |
| 12/30 Dal | 0 | 0 | 0 | 0 | 0 | 1. | 2/21 a | at Hou | | PF | RACTICE | SQUAD |) | |
| Totals GP/GS: 15/2 | 11 | 237 | 21.5 | 68t | 3 | 1: | 2/280 | : :::::::::::::::::::::::::::::::::::: | | PF | RACTICE | SQUAD |) | |
| 2012 PLAYOFFS | | | | | | Т | otals0 | GP/GS | 15/2 | 1 | 6 | 6.0 | 6 | 0 |
| 1/6 Sea | 0 | 0 | 0 | 0 | 0 | | | | | | | | | |
| Totals GP/GS: 1/0 | 0 | 0 | 0.0 | 0 | 0 | | | | | | | | | |

| 2016 ATLANTA No. | Yards | Avg. | Long | TD |
|-----------------------|-------|------|------|----|
| Sep 11TB0 | 0 | 0 | 0 | 0 |
| Sep 18 @ Oak3 | 39 | 13.0 | 20 | 0 |
| Sep 26 . @ NO1 | 4 | 4.0 | 4 | 0 |
| Oct 22 | 48 | 24.0 | 35t | 1 |
| Oct 9@ Den0 | 0 | 0 | 0 | 0 |
| Oct 16 @ Sea1 | 8 | 8.0 | 8 | 0 |
| Oct 23 SD0 | 0 | 0 | 0 | 0 |
| Oct 30GB | 0 | 0 | 0 | 0 |
| Nov 3 @ TB0 | 0 | 0 | 0 | 0 |
| Nov 13 @ Phi1 | 2 | 2.0 | 2 | 0 |
| Nov 27 . Arz0 | 0 | 0 | 0 | 0 |
| Dec 4 KC2 | 18 | 9.0 | 13 | 1 |
| Dec 11@ LAR3 | 42 | 14.0 | 25 | 0 |
| Dec 18 SF*4 | 111 | 27.8 | 59 | 0 |
| Dec 24@ Car1 | 5 | 15.0 | 15 | 0 |
| Jan 1 NO2 | 36 | 18.0 | 19 | 0 |
| Totals GP/GS: 16/120 | 323 | 16.2 | 59 | 2 |
| 2016 PLAYOFFS | | | | |
| 1/14 Sea0 | 0 | 0 | 0 | 0 |
| 1/22 GB | 0 | 0 | 0 | 0 |
| 2/20 | 0 | 0 | 0 | 0 |
| Totals GP/GS: 1/00 | 0 | 0.0 | 0 | 0 |
| | | | | |
| 2017 SAN FRANCISCONo. | Yards | Avg. | Long | TD |
| Sep 10 . Car1 | 7 | 7.0 | 7 | 0 |
| Sep 17 . at Sea0 | 0 | 0 | 0 | 0 |
| Sep 21 .LAR2 | 23 | 11.5 | 17 | 0 |
| Oct 1 at Arz3 | 52 | 17.3 | 24 | 0 |
| Oct 8 at Ind1 | 5 | 5.0 | 5 | 0 |
| Oct 15 at Was2 | 66 | 33.0 | 45t | 1 |
| Oct 22 . Dal1 | 15 | 15.0 | 15 | 0 |
| Oct 29 .at Phi0 | 0 | 0 | 0 | 0 |
| Nov 5Arz*2 | 18 | 9.0 | 11 | 0 |
| Nov 12 . NYG1 | 12 | 12.0 | 12 | 0 |
| Nov 26 Sea1 | 8 | 8.0 | 8 | 0 |
| Dec 3 at Chi0 | 0 | 0 | 0 | 0 |
| Dec 10 . at Hou2 | 27 | 13.5 | 27 | 0 |
| Dec 17 . Ten1 | 3 | 3.0 | 3 | 0 |
| Dec 24 . Jax1 | 12 | 12.0 | 12 | 0 |
| Dec 31 .at LAR1 | 12 | 12.0 | 12 | 1 |
| Totals GP/GS: 16/119 | 260 | 13.7 | 45t | 2 |
| | | | | |

| 2018 MINNESOTANo. | Yards | Avg. | Long | TD |
|---------------------|---------|------|------|----|
| 9/9N | OT WITH | TEAM | | |
| 9/16 @ Green Bay N | OT WITH | TEAM | | |
| 9/231 | 9 | 9 | 9 | 0 |
| 9/27 @LA Rams 2 | 33 | 16.5 | 17 | 2 |
| 10/70 Philadelphia0 | 0 | 0.0 | 0 | 0 |
| 10/140 | 0 | 0.0 | 0 | 0 |
| 10/211 | 34 | 34.0 | 34t | 1 |
| 10/28New Orleans | | | | |
| 11/4Detroit | | | | |
| 11/18@ Chicago | | | | |
| 11/25Green Bay | | | | |
| 12/2@ New England | | | | |
| 12/10@ Seattle | | | | |
| 12/16Miami | | | | |
| 12/23@ Detroit | | | | |
| 12/30Chicago | | | | |
| 2018GP/GS: 5/04 | 76 | 19.0 | 34t | 3 |
| | | | | |

VIKINGS ORIGINAL STARTING LINEUP

The Vikings have seen the NFL change dramatically over the years. The players who started the upset win over Chicago in the 1961 opener were a mix of future stars and aging veterans who were embarking on a new adventure with the NFL's fledgling franchise. The team started veteran signal-caller Ceorge Shaw instead of rookie phenom Fran Tarkenton, a footnote in history to Tarkenton's Hall of Fame career. Tarkenton came off the bench late in the 1st quarter to spearhead the Vikings to a win over the same Bears club that posted a dominating 30-7 win only two weeks prior in a preseason game played in Cedar Rapids, lowa.



Tarkenton thew 4 TD passes and hit on 17-of-23 passes for 250 yards. The Vikings opened the scoring in the game with a Mike Mercer FC. Tarkenton connected with Bob Schnelker on the 1st TD pass of his career on a 14-yard toss. Tarkenton went on to throw TDs to Jerry Reichow from 29 yards, Hugh McElhenny from a yard out and ran for a 3-yard TD himself on a D8 keeper. He rounded out the day with a 2-yard TD pass to Dave Middleton, and the upstart Vikings notched a 37-13 win.

| VIKINGS STARTING LINEUP IN 1961 OPENER VS. CHICAGO |
|--|
| WR Dave Middelton, 6-1, 190, 7th Year, Auburn |
| LTGrady Alderman, 6-3, 235, 2nd Year, Detroit |
| LGGerry Huth, 5-11, 228, 4th Year, Wake Forest |
| CBill Lapham, 6-3, 250, 2nd Year, Iowa |
| RG Mike Rabold, 6-2, 240, 3rd Year, Indiana |
| RTFrank Youso, 6-4, 260, 4th Year, Minnesota |
| TE Bob Schnelker, 6-4, 215, 9th Year, Bowling Green |
| WR Dick Haley, 5-10, 195, 2nd Year, Pittsburgh |
| QBGeorge Shaw, 6-0, 185, 7th Year, Oregon |
| HB Hugh McElhenny, 6-1, 190, 10th Year, Washington |
| FBMel Triplett, 6-1, 215, 7th Year, Toledo |
| DE Jim Marshall, 6-3, 230, 2nd Year, Ohio State |
| DT Bill Bishop, 6-4, 250, 10th Year, North Texas State |
| DT Ed Culpepper, 6-1, 255, 4th Year, Alabama |
| DE |
| LBDick Grecni, 6-1, 230, Rookie, Ohio |
| LBRip Hawkins, 6-3, 230, Rookie, North Carolina |
| LB Clancy Osborne, 6-3, 217, 3rd Year, Arizona State |
| CBlack Morris, 6-0, 190, 4th Year, Oregon |
| CBDick Pesonen, 6-0, 190, 2nd Year, Minnesota-Duluth |
| SSRich Mostardi, 5-11, 188, 2nd Year, Kent State |
| FS Charlie Sumner, 6-1, 195, 5th Year, William & Mary |
| rs Channe summer, o-r, 195, Still Year, William & Mary |



2018 GP/GS

KYLF RIINNI PH

POSITION: Tight End HEIGHT/WEIGHT: 6-6/265

DOB: 11-9-89

Playoffs GP/GS

HOMETOWN: Cincinnati, OH

Career GP/GS 7/7 103/95 4/4 · Has started 56 consecutive games, a franchise record among

82

- . The 1st TE selected in the 2011 NFL Draft, #43 overall, the 2nd-highest drafted TE in Vikings history behind Hal Bedsole (#19) in 1964.
- · Holds the record for most career TD receptions by a TE in franchise history with 37, and is 5th all-time among all Viking players.

OFF THE FIELD Married Jordan during 2016 offseason, and the couple had their 1st children, twin girls - Andersyn and Finley - born in early October...Named the 2017 Minnesota Vikings Community Man of the Year...Visited Iceland during the 2017 offseason with teammates DT Linval Joseph and DE Danielle Hunter as a part of the team's Viking Heritage trip... Working with University of Minnesota Masonic Children's Hospital to develop Kyle Rudolph's End Zone, a play area for children receiving treatment and their families...Majored in management-consulting at Notre Dame and is 2 semesters shy of earning his degree...Member of National Honor Society at Cincinnati's Elder High...Active with the Vikings Fuel Up To Play 60 initiative with the Vikings and Midwest Dairy Association, a program that works with local schools to raise awareness about proper diet and physical fitness...Has worked closely with the Minnesota Muscular Dystrophy Association "Muscle Team."

HONORS Named the 2017 Minnesota Vikings Community Man of the Year... Selected to the Pro Bowl in 2012 and 2017... Named 2012 Pro Bowl MVP...Earned All-Rookie honors from Pro Football Weekly and National Football Post.

PRO Selected to 2012 Pro Bowl and named Pro Bowl MVP, an honor only won by 4 other Vikings - Fran Tarkenton, Ahmad Rashad, Randy Moss and Adrian Peterson...Earned Pro Bowl honors in 2017...Became only the 4th Vikings TE selected to play in the Pro Bowl...Climbed atop the Vikings record books for most career TDs by a TE (29) and most receptions in a single-season by a TE (83) in club histoy in 2016...Has caught a TD from 6 different Viking starting QBs since 2011 (Christian Ponder, Joe Webb, Matt Cassel, Teddy Bridgewater, Sam Bradford and Case Keenum)...In 2012, scored 9 TDs, the 2nd most in a season by a Vikings TE and tied for the 2ndmost by an NFL TE in 2012...Tied Vikings record for TDs in a game by a TE with 2 vs. San Francisco (9/23/12)...Scored all 3 of his TDs in the final 7 games of his rookie year...Was the 1st TE selected in the 2011 NFL Draft...Selected #43 overall, the 2nd-highest drafted TE in Vikings history behind Hal Bedsole (#19 overall) in 1964.

2018 Caught 1 pass for 16 yards at New York (10/21)... Registered 4 receptions for 37 yards vs. Arizona (10/14)... Grabbed 5 catches for 41 yards at Philadelphia (10/7), his 4th straight game of at least 5 receptions ... Made 5 receptions for 57 yards at Los Angeles (9/27), his 100th career game...Caught 5 passes for 48 yards and 1 TD vs. Buffalo (9/23)...Hauled in 7 receptions for 72 yards at Green Bay (9/16)...Began the season by catching an 11-yard TD pass vs. San Francisco (9/9).

2017 Started all 16 games for the 4th time in his career and totaled 532 yards on 57 receptions with 8 TDs to earn his 2nd trip to the Pro Bowl...Caught a 25-yard TD pass, his 1st career

VIKINGS SEASON: 8 playoff score, at Philadelphia (1/21/18)...Hauled in 5 catches

COLLEGE: Notre Dame

NFL SEASON: 8

ACQUIRED: D2 (#43) 2011

for 28 yards vs. New Orleans (1/14/18) in the Divisional Round as the Vikings clinched a berth to the NFC title game...Hauled in 1 pass for 3 yards vs. Chicago (12/31) as the Vikings clinched the 2nd best record in team history with their 13th win...Made 1 catch for 6 yards at Green Bay (12/23)...Battled through an ankle injury to help the Vikings clinch the NFC North for the 3rd time in his career with a win vs. Cincinnati (12/17), catching his 8th TD of the season, totaling 17 yards on 2 catches...Hauled in 3 receptions for 41 yards, including his 7th TD of the year and 4th in his last 3 games...Caught 4 passes for 36 yards and a TD at Atlanta (12/3), giving him 36 career TDs, breaking a tie for 5th all-time in Vikings history with ROH member Ahmad Rashad... Hauled in 4 passes for 63 yards and 2 TDs at Detroit (11/23) on Thanksgiving Day, the 2nd multi-TD game of his career...Set a new career-high with 6 consecutive games with at least 5 receptions, catching 5 passes for 58 yards vs. LA Rams (11/19)... Hauled in 5 catches for 37 yards at Washington (11/12)...Shared the team-lead with 6 receptions for 27 yards and his 3rd TD of the season vs. Cleveland (10/29) at Twickenham stadium in London, England as a part of the NFL's International series.. Caught 5 passes for 43 yards vs. Baltimore (10/22)...Hauled in 5 passes for a season-high 47 yards vs. Green Bay (10/15)... Recorded season-highs with 6 catches for 45 yards and his 2nd TD grab of the year at Chicago (10/9)...Hauled in 2 passes for 34 yards vs. Detroit (10/1)...Tallied 1 reception for 4 yards vs. Tampa Bay (9/24)...Caught 4 passes for 45 yards at Pittsburgh (9/17)...Started at TE vs. New Orleans (9/11), hauling in 3 receptions for 26 yards and TD, his 30th career TD grab.

2016 Played in all 16 games in back-to-back seasons for the 1st time in his career...Capped 2016 off with the best singlegame performance on his career vs. Chicago (1/1/17), hauling in a career-high 11 catches for a career-high 117 yards while breaking Steve Jordan's franchise-record with his 29th career TD reception...Hauled in a season-high 97 yards on 8 receptions at Indianapolis (12/18)...Totaled 4 receptions for 60 yards and his 6th TD of the year and 28th of his career at Jacksonville (12/11), tying Steve Jordan for the most career TDs by a TE in franchise history...Hauled in a game-high 9 catches for 64 yards at Detroit (11/24)...Totaled 5 receptions for 69 yards and a TD at Washington (11/13) his 2nd consecutive game with a TD... Hauled in his 4th TD reception of the year vs. Detroit (11/6)... Moved into 2nd place all-time for most receptions by a TE in Vikings history with 213 career grabs after grabbing 5 passes for 31 yards at Chicago (10/31)...Registered his 3rd consecutive game with a TD after hauling in 5 passes for 55 yards, including a 7-yard TD vs NY Giants (10/9)...Caught 7 passes for 70 yards while catching his 2nd TD of the year at Carolina (9/25)...Had 3 receptions for 31 yards and his 1st TD of the season and the first Vikings TD in U.S. Bank Stadium history vs. Green Bay (9/18)...Caught 4 passes for 65 yards at Tennessee (9/11) in the season opener.

2015 Played in every game, including Wild Card Playoff, starting every contest...Helped team win NFC North title for 1st time in his career...Earned 2nd career playoff berth...Cleared way for Adrian Peterson to lead the NFL in rushing with 1,485 yards on the ground...Had career-high 495 yards receiving and had 2nd-best totals of his career in receptions (49) and TDs (5)... Set single-game career high with 106 yards receiving vs. Green Bay (11/22), including a career-long 47-yard TD...Caught seasonhigh 7 passes in win at Atlanta (11/29).

2014 Opened the season with a 7-yard TD reception from Matt Cassel in win at St. Louis (9/7)...Hampered by sports hernia and ankle injuries that would hold him out 7 weeks during the season...Had season-high 7 receptions and 69 receiving yards at Detroit (12/14)...2nd TD of the season came vs. Carolina (11/30) on the opening drive on a 4-yard TD toss from Teddy Bridgewater...Appeared in 9 games, making 8 starts.

2013 Had promising season cut short by injury after 30 catches and 3 TDs in the opening 8 games of the season...Placed on injured reserve on 12/9...lnactive for 5 games after foot injury suffered at Dallas...Caught 31-yard TD at Dallas (11/3), his longest play of the season, and injured foot on play...Hauled in 1st TD of the season on 20-yarder from Ponder at Chicago (9/15)... Started season opener at Detroit (9/8) and caught 2 passes... Hauled in career-best 9 catches for career-best 97 yards and a 23-yard TD vs. Carolina (10/13)...Led team with 4 catches for 51 yards vs. Green Bay (10/27).

2012 Tabbed as Pro Bowl MVP after a 5-reception, 122-yard 1-TD effort in the all-star game...Late addition to Pro Bowl rost by far Vikings TE in a season in team history...His 9 TD catches were tied for 2nd-most by a TE in the NFL in 2012...Had career-best 2 TD catches vs. San Francisco (9/23), matching the Vikings single-game best by a TE...Caught a TD pass and 2-point conversion pass at Washington (10/14)...Hauled in 6-yard TD pass with 31 seconds remaining in game at Indianapolis (9/16) to tie game 20-20 after being down 20-6 entering the 4th quarter of

game that Colts won on late FG 23-20...Pulled in career-high 7 catches vs. Detroit (11/11) and had a then career-best 67 yards vs. Jacksonville (9/9) in the season opener.

2011 Earned All-Rookie honors from *Pro Football Weekly* and National Football Post...Assumed larger role in offense as season progressed, catching all 3 of his TDs in the final 7 games of the season...Started 8 games and played in 15...Snared season-long 41-yard pass at Kansas City (10/2)...Had season-high 3 catches in 5 games...Scored 1st career TD on 1-yard pass from fellow rookie Christian Ponder vs. Oakland (11/20)...Hauled in TDs vs. Denver (12/4) and at Washington (12/24).

COLLEGE Ended 3-season Notre Dame career ranked among the all-time leading TEs in school history...Set ND record for receiving yards in a game by a TE vs. Michigan in 2010 with 164 yards...Ranks 2nd for receptions in a game by an Irish TE with 8 catches vs. Michigan and at Michigan State in consecutive games in 2010...Hauled in the 2nd-longest pass play in Notre Dame history with a 95-yard TD vs. Michigan in 2010...Was just shy of the school-record 96-yard pass play...Became the 1st Irish true freshman TE to start a season opener in 2008.

PREP Played 2 sports at Cincinnati's Elder High...Selected to play in U.S. Army All-America game...Earned 1st Team All-America honors by USA TODAY as a senior...Named All-State by AP...Named conference basketball player of the year 3 times as a prep...Ended high school career as the 2nd-leading scorer in Elder High history and the 2nd player to break the 1,000-point mark.

HAWAIIN DELIGHT

Kyle Rudolph joined rare company when he was named the MVP of the 2012 Pro Bowl, a feat achieved for only the 5th time in Vikings history. Rudolph is 1 of 4 Vikings TEs to earn a Pro Bowl berth in Vikings history and earned MVP accolades in the 2012 contest after hauling in 5 catches for 122 yards and a TD from Eli Manning in the 62-35 NFC victory. He gifted the complimentary car that accompanies MVP to his father.

VIKINGS PRO BOWL TES

| PLAYER | SEASON |
|-------------------|-------------------------|
| Joe Senser | 1981 |
| Steve Jordan1986, | '87, '88, '89, '90, '91 |
| Byron Chamberlain | 2001 |
| Kyle Rudolph | 2012, 17 |
| | |

| VIKINGS PRO BOWL MVPs | |
|-----------------------|----------|
| PLAYER | SEASON |
| Fran Tarkenton | 1964 |
| Ahmad Rashad | 1978 |
| Randy Moss | 1999 |
| Adrian Peterson | 2007 |
| Kyle Rudolph | 2012, 17 |

RUDOLPH THE END ZONE REINDEER

Kyle Rudolph has been a scoring threat since entering the NFL in 2011, highlighted by his 9-TD season in 2012. He continued to climb the Vikings record book in 2016.

VIKINGS CAREER TD RECEPTIONS

| PLAYER | TDs |
|----------------|-----|
| Cris Carter | 110 |
| Randy Moss | 92 |
| Anthony Carter | 52 |
| Sammy White | |
| Kyle Rudolph | |
| -, | |

VIKINGS SINGLE-SEASON TO RECEPTIONS BY TES

| PLAYER, YEAR TDs | |
|---------------------------|--|
| Visanthe Shiancoe, 200911 | |
| Kyle Rudolph, 20129 | |
| Kyle Rudolph, 20178 | |

VIKINGS CAREER RECEPTIONS BY TES

| PLAYER | REC |
|---------------------------------------|-----|
| Steve Jordan | 498 |
| Kyle Rudolph | |
| · · · · · · · · · · · · · · · · · · · | |

VIKINGS CAREER RECEIVING YARDS BY TES

| PLAYERREC. YUS | , |
|--------------------|---|
| Steve Jordan 6,307 | 1 |
| Kyle Rudolph3,435 | |

RUDOLPH'S NFL TOTALS

| | RECEIVING | | | | | | | | | | | |
|-----------------|-----------|-------|------|-----|----|--|--|--|--|--|--|--|
| YearGP/GS | No. | Yds. | Avg. | Lg | TD | | | | | | | |
| 2011 (Min) 15/8 | 26 | 249 | 9.6 | 41 | 3 | | | | | | | |
| 2012 (Min)16/16 | 53 | 493 | 9.3 | 29 | 9 | | | | | | | |
| Playoffs1/1 | 3 | 42 | 14.0 | 23 | 0 | | | | | | | |
| 2013 (Min)8/8 | 30 | 313 | 10.4 | 31t | 3 | | | | | | | |
| 2014 (Min)9/8 | 24 | 231 | 9.6 | 23 | 2 | | | | | | | |
| 2015 (Min)16/16 | 49 | 495 | 10.1 | 47t | 5 | | | | | | | |
| Playoffs1/1 | 1 | 24 | 24.0 | 24 | 0 | | | | | | | |
| 2016 (Min)16/16 | 83 | 840 | 10.1 | 44 | 7 | | | | | | | |
| 2017 (Min)16/16 | 57 | 532 | 9.3 | 34 | 8 | | | | | | | |
| Playoffs2/2 | 6 | 53 | 8.8 | 25t | 1 | | | | | | | |
| 2018 (Min)7/7 | 28 | 282 | 10.1 | 24 | 2 | | | | | | | |
| Totals103/95 | 350 | 3,435 | 9.8 | 47t | 39 | | | | | | | |
| Playoffs4/4 | 10 | 119 | 10.4 | 25t | 1 | | | | | | | |

SINGLE-GAME CAREER HIGHS

| Receptions11 | vs. Chicago, 1/1/17 |
|-----------------------|-------------------------------|
| Receiving Yards117 | vs. Chicago, 1/1/17 |
| Long Reception 47t | vs. Green Bay, 11/22/15 |
| Long TD Reception 47t | vs. Green Bay, 11/22/15 |
| TD Receptions2 | 2x, last at Detroit, 11/23/17 |
| 2-Point Conversion1 | at Washington, 10/14/12 |



Kyle Rudolph has taken a leading role providing good spirit and his own Kyle Rudolph's End Zone play area at UofM Masonic Children's Hospital. Rudolph and his wife regularly visit and host parties for patients and their families.

Long TD

2013...... MINNESOTANo. Yards Avg.

RUDOLPH'S CAREER GAME-BY-GAME (* starts)

| 2011 MINNESOTANo. | Yards | Avg. | Long | TD | |
|--|--|---|--|--|--|
| 9/11 @ San Diego*0 | 0 | 0.0 | 0 | 0 | |
| 9/18 Tampa Bay*1 | 15 | 15.0 | 15 | 0 | |
| 9/25 Detroit3 | 39 | 13.0 | 20 | 0 | |
| 10/2 @ Kansas City* 3 | 44 | 14.7 | 41 | 0 | |
| 10/9 Arizona0 | 0 | 0.0 | 0 | 0 | |
| 10/16 @ Chicago* 2 | 20 | 10.0 | 18 | 0 | |
| 10/23 Green Bay0 | 0 | 0.0 | 0 | 0 | |
| 10/30 @ Carolina 2 | 15 | 7.5 | 13 | 0 | |
| 11/14 Green Bay3 | 37 | 12.3 | 21 | 0 | |
| 11/20 Oakland 3 | 7 | 2.3 | 4 | 1 | |
| 11/27 @ Atlanta IN. | ACTIVE | | | | |
| 12/41 | 19 | 19.0 | 19t | 1 | |
| 12/11 @ Detroit*1 | 0 | 0.0 | 0 | 0 | |
| 12/18 New Orleans 2 | 15 | 7.5 | 8 | 0 | |
| 12/24 @ Washington* 2 | 23 | 11.5 | 17t | 1 | |
| 1/1/12 Chicago*3 | 15 | 5.0 | 9 | 0 | |
| 2011 GP/GS: 15/8 26 | 249 | 9.6 | 41 | 3 | |
| | | | | | |
| 2012 MINNESOTA No. | Yards | Avg. | Long | TD | |
| | | | | | |
| 9/9 Jacksonville* 5 | 67 | 13.4 | 29 | 0 | |
| | | - | - | | |
| 9/9 Jacksonville*5 | 67 | 13.4 | 29 | 0 | |
| 9/9 Jacksonville* 5 9/16 @ Indianapolis* 3 | 67 35 | 13.4 11.7 | 29 15 | 0 1 | |
| 9/9 Jacksonville* 5 9/16 @ Indianapolis* 3 9/23 San Francisco* 5 | 67 35 36 | 13.4 11.7 7.2 | 29 15 16 | 0 1 2 | |
| 9/99aksonville*5 9/16@ Indianapolis*3 9/23San Francisco*5 9/30@ Detroit*2 | 67 35 36 8 | 13.4 11.7 7.2 4.0 | 29 15 16 7 | 0 1 2 0 | |
| 9/9Jacksonville* | 67 35 36 8 23 | 13.4 11.7 7.2 4.0 5.8 | 29 15 16 7 15t | 0 1 2 0 1 | |
| 9/9Jacksonville* | 67 35 36 8 23 56 | 13.4 11.7 7.2 4.0 5.8 9.3 | 29 15 16 7 15t 18 | 0 1 2 0 1 | |
| 9/9Jacksonville* | 67 35 36 8 23 56 | 13.4 11.7 7.2 4.0 5.8 9.3 0.0 | 29 15 16 7 15t 18 | 0 1 2 0 1 1 | |
| 9/9 | 67 35 36 8 23 56 0 | 13.4 11.7 7.2 4.0 5.8 9.3 0.0 8.5 | 29 15 16 7 15t 18 0 | 0 1 2 0 1 1 0 | |
| 9/9 | 67 35 36 8 23 56 0 17 | 13.4 11.7 7.2 4.0 5.8 9.3 0.0 8.5 0.0 | 29 15 16 7 15t 18 0 12 | 0 1 2 0 1 1 0 0 | |
| 9/9 | 67 35 36 8 23 56 0 17 0 64 | 13.4 11.7 7.2 4.0 5.8 9.3 0.0 8.5 0.0 9.1 | 29 15 16 7 15t 18 0 12 0 | 0 1 2 0 1 1 0 0 | |
| 9/9 | 67 35 36 8 23 56 0 17 0 64 55 | 13.4 11.7 7.2 4.0 5.8 9.3 0.0 8.5 0.0 9.1 11.0 | 29 15 16 7 15t 18 0 12 0 20t 25 | 0 1 2 0 1 1 0 0 0 | |
| 9/9 | 67 35 36 8 23 56 0 17 0 64 55 | 13.4 11.7 7.2 4.0 5.8 9.3 0.0 8.5 0.0 9.1 11.0 8.5 0.0 7.3 | 29 15 16 7 15t 18 0 12 0 20t 25 21 0 | 0 1 2 0 1 1 0 0 0 1 1 1 0 | |
| 9/9 | 67 35 36 8 23 56 0 17 0 64 55 51 | 13.4 11.7 7.2 4.0 5.8 9.3 0.0 8.5 0.0 9.1 11.0 8.5 0.0 | 29 15 16 7 15t 18 0 12 0 20t 25 21 | 0 1 2 0 1 1 0 0 0 1 1 1 | |
| 9/9 | 67 35 36 8 23 56 0 17 0 64 55 51 0 22 39 | 13.4 11.7 7.2 4.0 5.8 9.3 0.0 8.5 0.0 9.1 11.0 8.5 0.0 7.3 13.0 | 29 15 16 7 15t 18 0 12 0 20t 25 21 0 14 27 | 0 1 2 0 1 1 0 0 0 1 1 1 0 0 0 1 1 | |
| 9/9 | 67 35 36 8 23 56 0 17 0 64 55 51 0 22 | 13.4 11.7 7.2 4.0 5.8 9.3 0.0 8.5 0.0 9.1 11.0 8.5 0.0 7.3 | 29 15 16 7 15t 18 0 12 0 20t 25 21 0 | 0 1 2 0 1 1 0 0 0 1 1 1 0 | |
| 9/9 | 67 35 36 8 23 56 0 17 0 64 55 51 0 22 39 20 493 | 13.4 11.7 7.2 4.0 5.8 9.3 0.0 8.5 0.0 9.1 11.0 8.5 0.0 7.3 13.0 10.0 9.3 | 29 15 16 7 15t 18 0 12 0 20t 25 21 0 14 27 10 29 | 0 1 2 0 1 1 0 0 0 1 1 1 0 0 0 1 1 1 0 0 0 0 | |
| 9/9 | 67 35 36 8 23 56 0 17 0 64 55 51 0 22 39 | 13.4 11.7 7.2 4.0 5.8 9.3 0.0 8.5 0.0 9.1 11.0 8.5 0.0 7.3 13.0 | 29 15 16 7 15t 18 0 12 0 20t 25 21 0 14 27 | 0 1 2 0 1 1 0 0 0 1 1 1 0 0 0 1 1 | |

| 9/22 Cleveland*5 | 28 | 5.6 | 9 | 0 |
|-----------------------|-----------|-------|------|----|
| 9/29 Pittsburgh* 2 | 6 | 3.0 | 6 | 0 |
| 10/13 Carolina*9 | 97 | 10.8 | 23t | 1 |
| 10/21 @ NY Giants* 3 | 27 | 9.0 | 21 | 0 |
| 10/27 Green Bay*4 | 51 | 12.8 | 17 | 0 |
| 11/3 @ Dallas* 2 | 35 | 17.5 | 31t | 1 |
| 11/7 Washington IN | VACTIVE | | | |
| 11/17 @ Seattle IN | IACTIVE | | | |
| 11/24 @ Green Bay IN | IACTIVE | | | |
| 12/1 Chicago IN | | | | |
| 12/8 @ Baltimore IN | IACTIVE | | | |
| 12/15 Philadelphia IN | JURED RES | SERVE | | |
| 12/22 @ CincinnatiIN | JURED RES | SERVE | | |
| 12/29 DetroitIN | JURED RES | SERVE | | |
| 2013 GP/GS: 8/830 | 313 | 10.4 | 31t | 3 |
| | | | | |
| 2014 MINNESOTA No. | Yards | Avg. | Long | TD |
| 9/7 @ St. Louis* 2 | 16 | 8.0 | 9 | 1 |
| 9/14 New England*5 | 53 | 10.6 | 17 | 0 |
| 9/21 @ New Orleans* 3 | 27 | 9.0 | 10 | 0 |
| 9/28 Atlanta IN | IACTIVE | | | |
| 10/2 @ Green Bay IN | IACTIVE | | | |
| 10/12 Detroit IN | IACTIVE | | | |
| 10/19 @ Buffalo IN | IACTIVE | | | |
| 10/26 @ Tampa Bay IN | IACTIVE | | | |
| 11/2 Washington IN | VACTIVE | | | |
| 11/16 @ Chicago0 | 0 | 0.0 | 0 | 0 |
| 11/23 Green Bay* 3 | 50 | 16.7 | 23 | 0 |
| 11/30 Carolina* 2 | 7 | 3.5 | 4t | 1 |
| 12/7 NY Jets*2 | 9 | 4.5 | 6 | 0 |
| 12/14 @Detroit* 7 | 69 | 9.9 | 21 | 0 |
| 12/21 @ Miami IN | IACTIVE | | | |
| 12/28 Chicago*0 | 0 | 0.0 | 0 | 0 |
| 2014 GP/GS: 9/824 | 231 | 9.6 | 23 | 2 |
| | | | | |
| | | | | |

| 2015 MINNESOTA No. | Yards | Avg. | Long | TD | 2017 MINNESOTA No. | Yards | Avg. | Long | TD |
|---|---|---|--|--|--|----------------------------------|---|----------------------------|-----------------------|
| 9/14 @ San Francisco* 5 | 53 | 10.6 | 19 | 0 | 9/11 vs. New Orleans* . 3 | 26 | 8.7 | 15 | 1 |
| 9/20 Detroit* 5 | 30 | 6.0 | 11 | 1 | 9/17 @ Pittsburgh* 4 | 45 | 11.3 | 27 | 0 |
| 9/27 San Diego* 2 | 14 | 7.0 | 10 | 0 | 9/24vs. Tampa Bay*1 | 4 | 4.0 | 4 | 0 |
| 10/4 at Denver* 2 | 7 | 3.5 | 6 | 0 | 10/1 vs. Detroit* 2 | 34 | 17.0 | 19 | 0 |
| 10/18 Kansas City* 2 | 9 | 4.5 | 5 | 1 | 10/9 @ Chicago* 6 | 45 | 7.5 | 13t | 1 |
| 10/25 @ Detroit* 2 | 10 | 5.0 | 9 | 1 | 10/15 vs. Green Bay* 5 | 47 | 9.4 | 16 | 0 |
| 11/1 @ Chicago* 2 | 22 | 11.0 | 16 | 0 | 10/22 vs. Baltimore* 5 | 43 | 8.6 | 19 | 0 |
| 11/8 St. Louis* 2 | 30 | 15.0 | 15 | 0 | 10/29 @ Cleveland* 6 | 27 | 4.5 | 6 | 1 |
| 11/15 @ Oakland*1 | 7 | 7.0 | 7 | 0 | 11/12 @ Washington* 5 | 37 | 7.4 | 12 | 0 |
| 11/22 Green Bay* 6 | 106 | 17.7 | 47t | 1 | 11/19 vs. LA Rams* 5 | 58 | 11.6 | 28 | 0 |
| 11/29 @ Atlanta*7 | 53 | 7.6 | 13 | 0 | 11/23@ Detroit* 4 | 63 | 15.8 | 34 | 2 |
| 12/6 Seattle* 3 | 13 | 4.3 | 6 | 0 | 12/3 @ Atlanta * 4 | | 9.0 | 16 | 1 |
| 12/10@ Arizona*6 | 67 | 11.2 | 17 | 0 | | 36 | | | |
| 12/20 Chicago* 2 | 21 | 10.5 | 12 | 0 | 12/10 @ Carolina* 3 | 41 | 13.7 | 18t | 1 |
| 12/27 NY Giants* 2 | 53 | 26.5 | 28t | 1 | 12/17 vs. Cincinnati* 2 | 17 | 8.5 | 16 | 1 |
| 1/3/16 @ Green Bay* 0 | 0 | 0.0 | 0 | 0 | 12/23@ Green Bay*1 | 6 | 6.0 | 6 | 0 |
| 2015 GP/GS: 16/16 49 | 495 | 10.1 | 47t | 5 | 12/31vs. Chicago*1 | 3 | 3.0 | 3 | 0 |
| 2015 PLAYOFFS | | | | | 2017 GP/GS: 16/1657 | 532 | 9.3 | 34 | 8 |
| 1/10/16Seattle*1 | 24 | 24.0 | 24 | 0 | 2017 PLAYOFF | | | | |
| | | | | | 1/14/18 vs. New Orleans* . 5 | 28 | 5.6 | 18 | 0 |
| 2016 MINNESOTA No. | Yards | Avg. | Long | TD | 1/21/18@ Philadelphia*1 | 25 | 25.0 | 25t | 1 |
| 9/11 @ Tennessee* 4 | 65 | 16.3 | 21 | 0 | 2017 GP/GS: 2/26 | 53 | 8.8 | 25t | 1 |
| 9/18 vs. Green Bay* 3 | 31 | 10.3 | 19 | 1 | | | | | |
| 9/25 @ Carolina*7 | 70 | 10.0 | 18 | 1 | | | | | |
| | | | | | 2018 MINNESOTANo. | Yards | Avg. | Long | TD |
| 10/3 vs. NY Giants* 5 | 55 | 11.0 | 16 | 1 | 2018 MINNESOTANo. 9/11San Francisco*1 | Yards 11 | Avg. 11.0 | Long 11 | TD 1 |
| 10/9 vs. Houston* 2 | 55 15 | 11.0 7.5 | 16 14 | 0 | | | - | - | |
| 10/9 vs. Houston* 2 10/23 @ Philadelphia* 5 | 55 15 55 | 11.0 7.5 11.0 | 16 14 22 | 0 | 9/111 | 11 | 11.0 | 11 | 1 |
| 10/9 vs. Houston* | 55 15 55 31 | 11.0 7.5 11.0 6.2 | 16 14 22 11 | 0 0 0 | 9/11San Francisco*1 9/16@ Green Bay*7 9/23Buffalo*5 | 11 72 | 11.0 10.3 9.6 | 11 23 | 1 0 1 |
| 10/9 vs. Houston* 2 10/23 @ Philadelphia* 5 10/31 @ Chicago* 5 11/6 vs. Detroit* 1 | 55 15 55 31 1 | 11.0 7.5 11.0 6.2 1.0 | 16 14 22 11 | 0 0 0 1 | 9/11San Francisco*1 9/16@ Green Bay*7 9/23Buffalo*5 9/27@LA Rams*5 | 11 72 48 57 | 11.0 10.3 9.6 11.4 | 11 23 17 24 | 1 0 1 0 |
| 10/9 vs. Houston* 2 10/23 @ Philadelphia* 5 10/31 @ Chicago* 5 11/6 vs. Detroit* 1 11/13 @ Washington* 5 | 55 15 55 31 1 69 | 11.0 7.5 11.0 6.2 1.0 13.8 | 16 14 22 11 1 20 | 0 0 0 1 1 | 9/11San Francisco*1 9/16@ Green Bay*7 9/23Buffalo*5 9/27@LA Rams*5 10/7@ Philadelphia*5 | 11 72 48 57 41 | 11.0 10.3 9.6 11.4 8.2 | 11 23 17 24 17 | 1 0 1 0 |
| 10/9 vs. Houston* 2 10/23 @ Philadelphia* 5 10/31 @ Chicago* 5 11/6 vs. Detroit* 1 11/13 @ Washington* 5 11/20 vs. Arizona* 2 | 55 15 55 31 1 69 12 | 11.0 7.5 11.0 6.2 1.0 13.8 6.0 | 16 14 22 11 1 20 8 | 0 0 0 1 1 | 9/11San Francisco*1 9/16@ Green Bay*7 9/23Buffalo*5 9/27@LA Rams*5 10/7@ Philadelphia*5 | 11 72 48 57 41 37 | 11.0 10.3 9.6 11.4 8.2 9.3 | 11 23 17 24 17 | 1 0 1 0 0 |
| 10/9 vs. Houston* 2 10/23 @ Philadelphia* 5 10/31 @ Chicago* 5 11/6 vs. Detroit* 5 11/13 @ Washington* 5 11/20 vs. Arizona* 2 11/24 @ Detroit* 9 | 55 15 55 31 1 69 12 64 | 11.0 7.5 11.0 6.2 1.0 13.8 6.0 7.1 | 16 14 22 11 1 20 8 18 | 0 0 0 1 1 0 | 9/11San Francisco*1 9/16@ Green Bay*7 9/23 | 11 72 48 57 41 | 11.0 10.3 9.6 11.4 8.2 | 11 23 17 24 17 | 1 0 1 0 |
| 10/9 vs. Houston* 2 10/23 @ Philadelphia* 5 10/31 @ Chicago* 5 11/6 vs. Detroit* 1 11/13 @ Washington* 5 11/24 ws. Arizona* 2 11/24 @ Detroit* 9 12/1 vs. Dallas* 6 | 55 15 55 31 1 69 12 64 45 | 11.0 7.5 11.0 6.2 1.0 13.8 6.0 7.1 7.5 | 16 14 22 11 1 20 8 18 17 | 0 0 1 1 0 0 | 9/11San Francisco*1 9/16@ Green Bay*7 9/23Buffalo* | 11 72 48 57 41 37 | 11.0 10.3 9.6 11.4 8.2 9.3 | 11 23 17 24 17 | 1 0 1 0 0 |
| 10/9 vs. Houston* 2 10/23 @ Philadelphia* 5 10/31 @ Chicago* 5 11/6 vs. Detroit* 1 11/13 @ Washington* 5 11/20 vs. Arizona* 2 11/24 @ Detroit* 9 12/1 vs. Dallas* 6 12/11 @ Jacksonville* 4 | 55 15 55 31 1 69 12 64 45 60 | 11.0 7.5 11.0 6.2 1.0 13.8 6.0 7.1 7.5 | 16 14 22 11 1 20 8 18 17 44 | 0 0 0 1 1 0 0 | 9/11San Francisco*1 9/16@ Green Bay*7 9/23Buffalo* | 11 72 48 57 41 37 | 11.0 10.3 9.6 11.4 8.2 9.3 | 11 23 17 24 17 | 1 0 1 0 0 |
| 10/9 vs. Houston* 2 10/23 @ Philadelphia* 5 10/31 @ Chicago* 5 11/6 vs. Detroit* 1 11/13 @ Washington* 5 11/20 vs. Arizona* 2 11/24 @ Detroit* 9 12/1 vs. Dallas* 6 12/11 @ Jacksonville* 4 12/18 vs. Indianapolis* 8 | 55 15 55 31 1 69 12 64 45 60 97 | 11.0 7.5 11.0 6.2 1.0 13.8 6.0 7.1 7.5 15.0 | 16 14 22 11 1 20 8 18 17 44 28 | 0 0 0 1 1 0 0 0 | 9/11San Francisco* | 11 72 48 57 41 37 | 11.0 10.3 9.6 11.4 8.2 9.3 | 11 23 17 24 17 | 1 0 1 0 0 |
| 10/9 vs. Houston* 2 10/23 @ Philadelphia* 5 10/31 @ Chicago* 5 11/6 vs. Detroit* 5 11/13 @ Washington* 5 11/20 vs. Arizona* 2 11/24 @ Detroit* 9 12/1 vs. Dallas* 6 12/11 @ Jacksonville* 4 12/18 vs. Indianapolis* 8 12/24 @ Green Bay* 6 | 55 15 55 31 1 69 12 64 45 60 97 | 11.0 7.5 11.0 6.2 1.0 13.8 6.0 7.1 7.5 15.0 12.1 8.8 | 16 14 22 11 1 20 8 18 17 44 28 21 | 0 0 0 1 1 0 0 0 | 9/11San Francisco*1 9/16@ Green Bay*7 9/23Buffalo*5 9/27@ Philadelphia*5 10/14Arizona*4 10/21@Ny Jets* | 11 72 48 57 41 37 | 11.0 10.3 9.6 11.4 8.2 9.3 | 11 23 17 24 17 | 1 0 1 0 0 |
| 10/9 vs. Houston* 2 10/23 @ Philadelphia* 5 10/31 @ Chicago* 5 11/6 vs. Detroit* 1 11/13 @ Washington* 5 11/20 vs. Arizona* 2 11/24 @ Detroit* 9 12/1 vs. Dallas* 6 12/11 @ Jacksonville* 4 12/18 vs. Indianapolis* 8 12/24 @ Green Bay* 6 1/1/17 vs. Chicago* 11 | 55 15 55 31 1 69 12 64 45 60 97 53 | 11.0 7.5 11.0 6.2 1.0 13.8 6.0 7.1 7.5 15.0 12.1 8.8 10.6 | 16 14 22 11 1 20 8 18 17 44 28 21 | 0 0 0 1 1 0 0 0 1 0 | 9/11San Francisco* | 11 72 48 57 41 37 | 11.0 10.3 9.6 11.4 8.2 9.3 | 11 23 17 24 17 | 1 0 1 0 0 |
| 10/9 vs. Houston* 2 10/23 @ Philadelphia* 5 10/31 @ Chicago* 5 11/6 vs. Detroit* 5 11/13 @ Washington* 5 11/20 vs. Arizona* 2 11/24 @ Detroit* 9 12/1 vs. Dallas* 6 12/11 @ Jacksonville* 4 12/18 vs. Indianapolis* 8 12/24 @ Green Bay* 6 | 55 15 55 31 1 69 12 64 45 60 97 | 11.0 7.5 11.0 6.2 1.0 13.8 6.0 7.1 7.5 15.0 12.1 8.8 | 16 14 22 11 1 20 8 18 17 44 28 21 | 0 0 0 1 1 0 0 0 | 9/11San Francisco* | 11 72 48 57 41 37 | 11.0 10.3 9.6 11.4 8.2 9.3 | 11 23 17 24 17 | 1 0 1 0 0 |
| 10/9 vs. Houston* 2 10/23 @ Philadelphia* 5 10/31 @ Chicago* 5 11/6 vs. Detroit* 1 11/13 @ Washington* 5 11/20 vs. Arizona* 2 11/24 @ Detroit* 9 12/1 vs. Dallas* 6 12/11 @ Jacksonville* 4 12/18 vs. Indianapolis* 8 12/24 @ Green Bay* 6 1/1/17 vs. Chicago* 11 | 55 15 55 31 1 69 12 64 45 60 97 53 | 11.0 7.5 11.0 6.2 1.0 13.8 6.0 7.1 7.5 15.0 12.1 8.8 10.6 | 16 14 22 11 1 20 8 18 17 44 28 21 | 0 0 0 1 1 0 0 0 1 0 | 9/11San Francisco*1 9/16@ Green Bay*7 9/23 | 11 72 48 57 41 37 | 11.0 10.3 9.6 11.4 8.2 9.3 | 11 23 17 24 17 | 1 0 1 0 0 |
| 10/9 vs. Houston* 2 10/23 @ Philadelphia* 5 10/31 @ Chicago* 5 11/6 vs. Detroit* 1 11/13 @ Washington* 5 11/20 vs. Arizona* 2 11/24 @ Detroit* 9 12/1 vs. Dallas* 6 12/11 @ Jacksonville* 4 12/18 vs. Indianapolis* 8 12/24 @ Green Bay* 6 1/1/17 vs. Chicago* 11 | 55 15 55 31 1 69 12 64 45 60 97 53 | 11.0 7.5 11.0 6.2 1.0 13.8 6.0 7.1 7.5 15.0 12.1 8.8 10.6 | 16 14 22 11 1 20 8 18 17 44 28 21 | 0 0 0 1 1 0 0 0 1 0 | 9/11San Francisco* | 11 72 48 57 41 37 | 11.0 10.3 9.6 11.4 8.2 9.3 | 11 23 17 24 17 | 1 0 1 0 0 |
| 10/9 vs. Houston* 2 10/23 @ Philadelphia* 5 10/31 @ Chicago* 5 11/6 vs. Detroit* 1 11/13 @ Washington* 5 11/20 vs. Arizona* 2 11/24 @ Detroit* 9 12/1 vs. Dallas* 6 12/11 @ Jacksonville* 4 12/18 vs. Indianapolis* 8 12/24 @ Green Bay* 6 1/1/17 vs. Chicago* 11 | 55 15 55 31 1 69 12 64 45 60 97 53 | 11.0 7.5 11.0 6.2 1.0 13.8 6.0 7.1 7.5 15.0 12.1 8.8 10.6 | 16 14 22 11 1 20 8 18 17 44 28 21 | 0 0 0 1 1 0 0 0 1 0 | 9/11San Francisco*1 9/16@ Green Bay*7 9/23 | 11 72 48 57 41 37 | 11.0 10.3 9.6 11.4 8.2 9.3 | 11 23 17 24 17 | 1 0 1 0 0 |
| 10/9 vs. Houston* 2 10/23 @ Philadelphia* 5 10/31 @ Chicago* 5 11/6 vs. Detroit* 1 11/13 @ Washington* 5 11/20 vs. Arizona* 2 11/24 @ Detroit* 9 12/1 vs. Dallas* 6 12/11 @ Jacksonville* 4 12/18 vs. Indianapolis* 8 12/24 @ Green Bay* 6 1/1/17 vs. Chicago* 11 | 55 15 55 31 1 69 12 64 45 60 97 53 | 11.0 7.5 11.0 6.2 1.0 13.8 6.0 7.1 7.5 15.0 12.1 8.8 10.6 | 16 14 22 11 1 20 8 18 17 44 28 21 | 0 0 0 1 1 0 0 0 1 0 | 9/11San Francisco* | 11 72 48 57 41 37 | 11.0 10.3 9.6 11.4 8.2 9.3 | 11 23 17 24 17 | 1 0 1 0 0 |

| RUDOLPH'S TOUCHDOWNS (* - playoffs) | 1 |
|--|--------------------|
| GAME | PLAY |
| vs. Oakland, 11/20/111 pa | ss from C. Ponder |
| vs. Denver, 12/4/1119 pa | ss from C. Ponder |
| @ Washington, 12/24/1117 p | |
| @ Indianapolis, 9/16/12 6 pa | ss from C. Ponder |
| vs. San Francisco, 9/23/121 pass, 2 pa | ass from C. Ponder |
| vs. Tennesssee, 10/7/1215 pa | ss from C. Ponder |
| @ Washington, 10/14/121 pa | ss from C. Ponder |
| vs. Detroit, 11/11/1220 pa | ss from C. Ponder |
| @ Chicago, 11/25/12 2 pa | ss from C. Ponder |
| @ Green Bay, 12/2/127 pa: | ss from C. Ponder |
| @ Houston, 12/23/12 3 pa | ss from C. Ponder |
| @ Chicago, 9/15/13 20 pa | ss from C. Ponder |
| vs. Carolina, 10/13/1323 pa | ss from C. Ponder |
| @ Dallas, 11/3/1331 pa | ss from C. Ponder |
| @ St. Louis, 9/7/147 pa | ss from M. Cassel |
| vs. Carolina, 11/30/14 4 pass fro | m T. Bridgewater |
| vs. Detroit, 9/20/15 5 pass fro | m T. Bridgewater |
| vs. Kansas City, 10/18/15 4 pass fro | m T. Bridgewater |
| @ Detroit, 10/25/151 pass fro | m T. Bridgewater |
| vs. Green Bay, 11/22/1547 pass fr | om T. Bridgewater |

| vs. NY Giants, 12/27/1528 pa | ss from T. Bridgewater |
|------------------------------|------------------------|
| vs. Green Bay, 9/18/16 8 | pass from S. Bradford |
| @ Carolina, 9/25/1615 | pass from S. Bradford |
| vs. NY Giants, 10/3/167 | pass from S. Bradford |
| vs. Detroit,11/6/16 1 | pass from S. Bradford |
| vs. Washington, 11/13/1620 | pass from S. Bradford |
| vs. Jacksonville, 12/11/163 | pass from S. Bradford |
| vs. Chicago, 1/1/1722 | pass from S. Bradford |
| vs. New Orleans, 9/11/1715 | pass from S. Bradford |
| @ Chicago, 10/9/1713 | pass from C. Keenum |
| @ Cleveland (UK), 10/29/17 4 | pass from C. Keenum |
| @ Detroit, 11/23/171 pass | 22 pass from C. Keenum |
| @ Atlanta, 12/3/17 | 6 pass from C. Keenum |
| @ Carolina, 12/10/17 | |
| vs. Cincinnati, 12/17/17 | |
| at Philadelphia, 1/21/18* | |
| vs. San Francisco, 9/9/18 | |
| vs. Buffalo, 9/23/18 | 4 pass from K. Cousins |
| Total | 40 (40 receiving) |
| | |



From his End Zone project and holiday-themed Halloween, Thanksgiving and Christmas parties at U of M Masonic Children's Hospital to football camps for kids and countless other charities, Kyle Rudolph stood tall as the Vikings Man of the Year for 2017. His work inspires teammates to find a cause close to their heart they can get involved with and spread a positive message.



ANDREW SENDE LO

POSITION: Safety **HEIGHT/WEIGHT:** 6-1/210

DOB: 9-9-87

HOMETOWN: San Antonio, TX

COLLEGE: Rice
ACQUIRED: FA 2011
NFL SEASON: 9
VIKINGS SEASON: 8

2018 GP/GS 5/5

Career GP/GS 95/58 (2/0-DAL; 93/58-MIN) Playoffs GP/GS

- Started a career-high 14 games in 2016.
- Had career-best 17 tackles vs. Washington (11/7/13).
- Began pro career with UFL's Sacramento Mountain Lions playing for Vikings Ring of Honor member Dennis Green.

OFF THE FIELD Donated the Andrew V. Sendejo Nutrition Center to the football program at Rice University...Took part in the Over The Edge challenge to raise funds and awareness for Make-A-Wish® Central and South Texas during the 2016 offseason...Took part in Vikings Arctic Blast snowmobile rally during the 2014 offseason...Teammates at Rice with Corey Frazier, son of former Vikings Head Coach Leslie Frazier... Earned sports management degree from Rice...Plays guitar and piano...Has extensive background in martial arts, and his father was an instructor.

HONORS Vikings Special Teams Player of the Year in 2014.

PRO Had career-best 17 tackles to lead team in win vs. Washington (11/7/13) on Thursday Night Football...Earned 1st career starts in 2013, starting 10 of the career-high 16 games he played on the season - 9 in place of Harrison Smith and 1 in place of Jamarca Sanford...Played in 13 games and the Wild Card Playoff in 2012...Regular contributor on special teams... Led the team in special teams tackles in 2014 with 13...Saw action in 3 games for the Vikings in 2011...Played 2 games as a rookie in 2010 for Dallas...Began pro career with UFL's Sacramento Mountain Lions in 2010 under Dennis Green.

2018 Inactive with a groin injury at New York (10/21) and vs. Arizona (10/14)...Notched 7 tackles (5 solo) at Philadelphia (10/7)...Logged 5 tackles (3 solo) at Los Angeles (9/27)...Totaled 5 tackles (4 solo) and 1 pass defense vs. Bufffalo (9/23)... Recorded 8 tackles (7 solo) at Green Bay (9/16)...Made 2 tackle (2 solo) and broke up 2 passes against San Francisco (9/9).

2017 Totaled 97 tackles and 2 INTs in the 13 games he started and appeared in...Tallied 4 solo stops at Philadelphia (1/21/18)...Made 4 tackles (2 solo), an INT and 2 PD in the Vikings Divisional Round win vs. New Orleans (1/14/18) before leaving due to a concussion...Posted 6 tackles (5 solo) and a PBU vs. Chicago (12/31)...Made 7 tackles (6 solo) at Green Bay (12/23) as the Vikings shutout the Packers for the 2nd time ever...Contributed 5 tackles (4 solo) vs. Cincinnati (12/17) as the Vikings clinched the NFC North for the 3rd time in Sendejo's tenure....Compiled 9 tackles (8 solo), his 2nd INT of the year and a PD at Carolina (12/10)...Totaled 7 tackles (2 solo) and 2 PD at Atlanta (12/3)...Led the team with 9 tackles (6 solo) at Detroit (11/23) on Thanksgiving Day...Inactive vs. L.A. Rams (11/19)... Posted 10 tackles (7 solo) and 2 PD at Washington (11/12)... Suspended for the team's Week 8 matchup vs. Cleveland (10/29)...Recorded 5 tackles (4 solo) vs. Baltimore (10/22)... Inactive vs. Green Bay (10/15) due to a groin injury...Appeared in his 80th game as a Viking while making his 45th career start, totaling 5 solo tackles at Chicago (10/9)...Compiled 10 tackles (5 solo) vs. Detroit (10/1)...Totaled 7 tackles (4 solo), 2 passes defensed and the 5th INT of his career vs. Tampa Bay (9/24) in his 80th career game...Contributed 10 tackles (8 solo) and a

TFL at Pittsburgh (9/17)...Registered 6 tackles (2 solo) vs. New Orleans (9/11)...

2016 Started a career-best 14 games and finished 5th on the team with 72 tackles...Placed on Injured Reserve on 12/31... Posted 7 tackles (3 solo), 1 TFL, 1 PD and the 2nd half-sack of his career at Detroit (11/24)...Contributed a team-high 7 tackles (3 solo) at Washington (11/3)...Returned from injury vs. Detroit (11/6) and registered 3 tackles (2 solo)...Inactive with an ankle injury at Chicago (10/31)...Had an INT at Philadelphia (10/23), giving him picks in back to back games...Left game against Eagles with an ankle injury...Snagged his 1x INT of the season and had 6 tackles vs. Houston (10/9)... Led the Vikings with a season-high 11 tackles and recovered a fumble for the 2nd straight game vs Green Bay (9/18)...Registered 5 tackles (3 solo) and recovered a fumble he returned 2 yards at Tennessee (9/11)...Tied for team lead with 2 special teams tackles against the Titans.

2015 Ranked 2nd on team with 100 tackles despite missing 3 games on the season...Helped Vikings rank #5 in NFL in offensive points allowed...Notched 1st career sack when he shared one with Linval Joseph vs. 5t. Louis (11/8) on QB Nick Foles...Started 1st career playoff game in Wild Card vs. Seattle (1/10/16)...Posted season-best 14 tackles at Green Bay (1/3/16) in game that sealed NFC North title for the Vikings and wrestled crown away from Packers after 4-year stretch of winning division...Had 10+ tackles in 5 games on season... Scooped up 1st career FR and had 28-yard return vs. Detroit (9/20), gathering a Lance Moore fumble forced by fellow DB Captain Munnerlyn.

2014 Led the team with 13 special teams tackles...Appeared in all 16 games, making 3 starts...Forced his 1st career fumble close to the goal line vs. N.Y. Jets (12/7) that was recovered by Captain Munnerlyn and kept the Jets out of the end zone... Season-high 10 tackles at Detroit (12/14)...Had 3 games with multiple special teams tackles.

2013 Ranked 3rd on team and led Vikings DBs with 104 tackles despite not starting a game until the 4th week of the season and 3rd on team with 13 special teams stops...Led team with 12 tackles at Seattle (11/17)...Had 4 games with 10+ tackles... Snared 1st career INT at Baltimore (12/8)...Started and had career-high 17 tackles vs. Washington (11/7) on Thursday Night Football...Started on Sunday Night Football vs. Green Bay (10/27) and had 13 tackles...Started 1st NFL game vs. Pittsburgh (9/29) in International Series game at London...Started on Monday Night Football at N.Y. Giants (10/21) in place of injured Smith...Replaced Sanford mid-game following injury vs. Cleveland (9/22).

2012 Ranked 4th on team with 11 special teams tackles... Played in career-best 13 games and played in 1st career playoff game in Wild Card matchup at Green Bay (1/5/13)...Missed a pair of games with ankle injury in Weeks 4-5 but bounced back to play in final 11 regular season games...Had a pair of special teams stops in Wild Card Playoff game.

2011 Played in 3 games with the Vikings and was inactive for 2...Played in 1st game for Vikings in his 2nd week with the team at Detroit (12/11)...Saw time in the final 2 games of season at Washington (12/24) and vs. Chicago (1/1/12)...Signed by Vikings on 11/29...Spent preseason with Dallas, released before regular season...Joined N.Y. Jets on 9/4 and was inactive for season opener vs. Dallas (9/11)...Released by Jets and signed to their practice squad on 9/14 before his release on 9/27.

2010 Made NFL debut as a rookie with Dallas...Moved from Dallas practice squad to 53-man roster on 11/29...Played in a pair of games, notching a special teams tackle vs. Washington (12/19)...Played in 1st career game vs. Philadelphia (12/12)... Spent time with Sacramento Mountain Lions of the UFL...Tied for 2nd in UFL in tackles.

COLLEGE Ended collegiate career as an honorable mention All-Conference USA choice as a junior and senior...Left Rice ranked tied for 2nd in career tackles and tied for 7th in career

SINGLE-GAME CAREER HIGHS

| Tackles | 17 | vs. Washington, 11/7/13 |
|------------------|----|----------------------------------|
| Solo Tackles | 16 | vs. Washington, 11/7/13 |
| Interception | 1 | 5x, last vs. Tampa Bay (9/24/17) |
| Passes Defensed | 3 | at Baltimore, 12/8/13 |
| Forced Fumble | 1 | vs. New York Jets, 12/7/14 |
| Fumble Recovery | 1 | 3x, last vs. Green Bay, 9/18/16 |
| Tackles for Loss | 1 | 6x, last at Pittsburgh, 9/17/17 |
| | | |

Special Teams Tackles3..... 2x, last vs. Green Bay, 10/27/13 SENDEJO'S NFL TOTALS

INTs...Promising senior season was cut short by injury, playing in only 7 games...Notched 318 tackles, 9 INTs, 2 sacks and 7 FFs...Started all 12 games as a true freshman en route to Freshman All-America honors.

PREP Standout in football, track and soccer at Smithson Valley High in Spring Branch, Texas...Named honorable mention All-State as a junior and senior...Earned county Defensive Player of the Year as a senior.

| SENDEJO'S INTERCEPTIONS (| * - playoffs) | |
|---------------------------|----------------------|---|
| GAME | QBINT | |
| @ Baltimore, 12/8/13 | Joe Flacco 1 (1) | 1 |
| vs. NY Giants, 12/27/15 | Eli Manning1 (9) | 1 |
| vs. Houston, 10/9/16 | Brock Osweiler1 (2) | 1 |
| @ Philadelphia, 10/23/16 | Carson Wentz 1 (16) | 1 |
| vs. Tampa Bay, 9/24/17 | Jameis Winston1 (36) | 1 |
| @ Carolina, 12/10/17 | Cam Newton | 1 |
| vs. New Orleans, 1/14/18* | Drew Brees 1 (0) | 1 |
| Total | 7 (98) | 1 |

| | Tacki | es | | | | | | | | Special |
|-----------------|-------|-------|-------|-------|---------|-----|-----|-----|-------|---------|
| YearGP/GS | Solo | Asst. | Total | Sacks | INTs | PBU | TFL | QBH | FF/FR | Teams |
| 2010 (Dal)2/0 | 0 | 0 | 0 | 0.0 | 0 | 0 | 0 | 0 | 0/0 | 1 |
| 2011 (Min)3/0 | 0 | 0 | 0 | 0.0 | 0 | 0 | 0 | 0 | 0/0 | 3 |
| 2012 (Min)13/0 | 0 | 0 | 0 | 0.0 | 0 | 0 | 0 | 0 | 0/0 | 11 |
| Playoffs 1/0 | 0 | 0 | 0 | 0.0 | 0 | 0 | 0 | 0 | 0/0 | 2 |
| 2013 (Min)16/10 | 67 | 37 | 104 | 0.0 | 1 (1) | 4 | 4 | 1 | 0/0 | 13 |
| 2014 (Min)16/3 | 14 | 6 | 20 | 0.0 | 0 | 1 | 0 | 1 | 1/0 | 13 |
| 2015 (Min)13/13 | 57 | 43 | 100 | 0.5 | 1 (9) | 6 | 0 | 1 | 0/1 | 2 |
| Playoffs1/1 | 3 | 0 | 3 | 0.0 | 0 | 2 | 0 | 0 | 0/0 | 0 |
| 2016 (Min)14/14 | 40 | 32 | 72 | 0.5 | 2 (18) | 5 | 1 | 1 | 0/2 | 6 |
| 2017 (Min)13/13 | 64 | 33 | 97 | 0.0 | 2 (70) | 8 | 1 | 0 | 0/0 | 3 |
| Playoffs2/2 | 6 | 2 | 8 | 0.0 | 1(0) | 2 | 0 | 0 | 0/0 | 0 |
| 2018 (Min)5/5 | 21 | 7 | 28 | 0.0 | 0 (0) | 3 | 0 | 0 | 0/0 | 0 |
| Totals95/58 | 263 | 158 | 421 | 1.0 | 5 (100) | 27 | 6 | 4 | 1/3 | 52 |
| Playoffs 4/3 | 9 | 2 | 11 | 0.0 | 1 (0) | 4 | 0 | 0 | 0/0 | 2 |

SENDEJO'S CAREER GAME-BY-GAME (* starts)

| SENDEJO S CARLEER | | | DEFEN | | ui to, | | | | | | | | | | | | | | |
|--------------------|----|-----|-------|-----|--------|----|----|-----|----|-------------------|---|----|-----|-----|----|----|----|-----|----|
| 2013U | Α | T | TFL | SK | QH | FF | FR | INT | PD | 2014U | Α | Т | TFL | SK | QH | FF | FR | INT | PD |
| at DET - 9/80 | 0 | 0 | 0 | 0.0 | 0 | 0 | 0 | 0 | 0 | at STL - 9/70 | 0 | 0 | 0 | 0.0 | 0 | 0 | 0 | 0 | 0 |
| at CHI - 9/150 | 0 | 0 | 0 | 0.0 | 0 | 0 | 0 | 0 | 0 | vs. NE - 9/140 | 0 | 0 | 0 | 0.0 | 0 | 0 | 0 | 0 | 0 |
| vs. CLE - 9/222 | 0 | 2 | 0 | 0.0 | 0 | 0 | 0 | 0 | 0 | at NO - 9/210 | 0 | 0 | 0 | 0.0 | 0 | 0 | 0 | 0 | 0 |
| vs. PIT - 9/29*4 | 2 | 6 | 0 | 0.0 | 0 | 0 | 0 | 0 | 0 | vs. ATL - 9/280 | 0 | 0 | 0 | 0.0 | 0 | 0 | 0 | 0 | 0 |
| vs. CAR - 10/13 3 | 2 | 5 | 1 | 0.0 | 0 | 0 | 0 | 0 | 0 | at GB - 10/20 | 0 | 0 | 0 | 0.0 | 0 | 0 | 0 | 0 | 0 |
| at NYG - 10/21*3 | 3 | 6 | 0 | 0.0 | 0 | 0 | 0 | 0 | 0 | vs. DET - 10/120 | 0 | 0 | 0 | 0.0 | 0 | 0 | 0 | 0 | 0 |
| vs. GB - 10/27*7 | 6 | 13 | 0 | 0.0 | 0 | 0 | 0 | 0 | 0 | at BUF - 10/190 | 0 | 0 | 0 | 0.0 | 0 | 0 | 0 | 0 | 0 |
| at DAL - 11/3* 4 | 0 | 4 | 1 | 0.0 | 0 | 0 | 0 | 0 | 0 | at TB - 10/260 | 0 | 0 | 0 | 0.0 | 0 | 0 | 0 | 0 | 0 |
| vs. WAS - 11/7*16 | 1 | 17 | 0 | 0.0 | 1 | 0 | 0 | 0 | 0 | vs. WAS - 11/20 | 0 | 0 | 0 | 0.0 | 0 | 0 | 0 | 0 | 0 |
| at SEA - 11/17*6 | 6 | 12 | 1 | 0.0 | 0 | 0 | 0 | 0 | 0 | at CHI - 11/160 | 0 | 0 | 0 | 0.0 | 0 | 0 | 0 | 0 | 0 |
| at GB - 11/24* 4 | 3 | 7 | 0 | 0.0 | 0 | 0 | 0 | 0 | 1 | vs. GB - 11/23 0 | 0 | 0 | 0 | 0.0 | 0 | 0 | 0 | 0 | 0 |
| vs. CHI - 12/1* 9 | 5 | 14 | 0 | 0.0 | 0 | 0 | 0 | 0 | 0 | vs. CAR - 11/30 0 | 0 | 0 | 0 | 0.0 | 0 | 0 | 0 | 0 | 0 |
| at BAL - 12/8*1 | 6 | 7 | 0 | 0.0 | 0 | 0 | 0 | 1 | 3 | vs. NYJ - 12/71 | 0 | 1 | 0 | 0.0 | 0 | 1 | 0 | 0 | 0 |
| vs. PHI - 12/15* 4 | 0 | 4 | 1 | 0.0 | 0 | 0 | 0 | 0 | 0 | at DET - 12/14* 5 | 5 | 10 | 0 | 0.0 | 0 | 0 | 0 | 0 | 0 |
| at CIN - 12/222 | 1 | 3 | 0 | 0.0 | 0 | 0 | 0 | 0 | 0 | at MIA - 12/21* 3 | 0 | 3 | 0 | 0.0 | 0 | 0 | 0 | 0 | 0 |
| vs. DET - 12/29 2 | 2 | 4 | 0 | 0.0 | 0 | 0 | 0 | 0 | 0 | vs. CHI - 12/28*5 | 1 | 6 | 0 | 0.0 | 1 | 0 | 0 | 0 | 1 |
| 2013GP/GS:16/1067 | 37 | 104 | 4 | 0.0 | 1 | 0 | 0 | 1 | 4 | 2014 GP/GS:16/314 | 6 | 20 | 0 | 0.0 | 1 | 1 | 0 | 0 | 1 |

| | | _ | | | | | | | | | | | | | | | | | |
|---|---|--|--|--|---------------------------------|-----------------|---------------|---------------------------------|--------------------------------------|---|---------------------|--------------------|-------|-------------------|---------|-----|--------|-----|----|
| 2015U | A | - | TFL | | QH | FF | FR | INT | PD | 2017U | Α | | TFL | SK | QH | FF | FR | INT | PD |
| at SF - 9/14 *2 | 2 | 4 | 0 | 0.0 | 0 | 0 | 0 | 0 | 0 | vs. NO - 9/11*2 | 4 | 6 | 0 | 0.0 | 0 | 0 | 0 | 0 | 0 |
| vs. DET - 9/20 *4 | 3 | 7 | 0 | 0.0 | 0 | 0 | 1 | 0 | 0 | at PIT - 9/17* 8 | | 10 | 1 | 0.0 | 0 | 0 | 0 | 0 | 0 |
| vs. SD - 9/27 *3 | | | 0 | 0.0 | 0 | 0 | 0 | 0 | 1 | vs. TB - 9/24*4 | | 7 | 0 | 0.0 | 0 | 0 | 0 | 1 | 2 |
| at DEN - 10/4INA | | | | | | | | | | vs. DET - 10/1* 5 | 5 | 10 | 0 | 0.0 | 0 | 0 | 0 | 0 | 0 |
| vs. KC - 10/18 * 8 | 2 | 10 | 0 | 0.0 | 0 | 0 | 0 | 0 | 1 | at CHI - 10/9*4 | 3 | 7 | 0 | 0.0 | 0 | 0 | 0 | 0 | 0 |
| at DET - 10/25 *4 | 6 | 10 | 0 | 0.0 | 0 | 0 | 0 | 0 | 0 | vs. GB - 10/15INA | ACTI | VE | | | | | | | |
| at CHI - 11/1 *2 | 7 | 9 | 0 | 0.0 | 0 | 0 | 0 | 0 | 0 | vs. BAL - 10/22*4 | 1 | 5 | 0 | 0.0 | 0 | 0 | 0 | 0 | 0 |
| vs. STL - 11/8 *5 | 2 | 7 | 0 | 0.5 | 1 | 0 | 0 | 0 | 1 | at CLE - 10/29SU | SPE | NDE | D | | | | | | |
| at OAK - 11/15 * 5 | 4 | 9 | 0 | 0.0 | 0 | 0 | 0 | 0 | 0 | at WAS - 11/12*7 | 3 | 10 | 0 | 0.0 | 0 | 0 | 0 | 0 | 2 |
| vs. GB - 11/22 * 5 | 5 | 10 | 0 | 0.0 | 0 | 0 | 0 | 0 | 0 | vs. LAR - 11/19 INA | ACTI | VE | | | | | | | |
| at ATL - 11/29 *3 | 0 | 3 | 0 | 0.0 | 0 | 0 | 0 | 0 | 0 | at DET - 11/23* 6 | 3 | 9 | 0 | 0.0 | 0 | 0 | 0 | 0 | 0 |
| vs. SEA - 12/6 INA | ACT | VE | | | | | | | | at ATL - 12/3*2 | 5 | 7 | 0 | 0.0 | 0 | 0 | 0 | 0 | 2 |
| at AZ - 12/10INA | ACT | VE | | | | | | | | at CAR - 12/10*8 | 1 | 9 | 0 | 0.0 | 0 | 0 | 0 | 1 | 1 |
| vs. CHI - 12/20 *3 | 0 | 3 | 0 | 0.0 | 0 | 0 | 0 | 0 | 2 | vs. CIN - 12/17* 3 | 1 | 4 | 0 | 0.0 | 0 | 0 | 0 | 0 | 0 |
| vs. NYG - 12/27 *3 | 1 | 4 | 0 | 0.0 | 0 | 0 | 0 | 1 | 1 | at GB - 12/23*6 | 1 | 7 | 0 | 0.0 | 0 | 0 | 0 | 0 | 0 |
| at GB - 1/3/16 *10 | 4 | 14 | 0 | 0.0 | 0 | 0 | 0 | 0 | 0 | vs. CHI - 12/31* 5 | 1 | 6 | 0 | 0.0 | 0 | 0 | 0 | 0 | 1 |
| 2015 GP/GS:13/1357 | 43 | 100 | 0 | 0.5 | 1 | 0 | 1 | 1 | 6 | 2017 GP/GS: 13/1364 | 33 | 97 | 1 | 0 | 0 | 0 | 0 | 2 | 8 |
| 2015 PLAYOFFS | | | | | | | | | | 2017 PLAYOFFS | | | | | | | | | |
| vs. SEA - 1/10/16 *3 | 0 | 3 | 0 | 0.0 | 0 | 0 | 0 | 0 | 2 | vs. NO - 1/14/18*.2 | 2 | 4 | 0 | 0.0 | 0 | 0 | 0 | 1 | 2 |
| | | | | | | | | | | at PHI - 1/21/18*4 | 0 | 4 | 0 | 0.0 | 0 | 0 | 0 | 0 | 0 |
| 2016U | Α | T | TFL | SK | QH | FF | FR | INT | PD | 2017GP/GS: 2/26 | 2 | 8 | 0 | 0.0 | 0 | 0 | 0 | 1 | 2 |
| at TN - 9/11*3 | 2 | 5 | 0 | 0.0 | 0 | 0 | 1 | 0 | 0 | 2018U | Α | т | TFL | SK | ОН | FF | FR | INT | PD |
| vs. GB - 9/18* 8 | 3 | 11 | 0 | 0.0 | 0 | 0 | 1 | 0 | 0 | vs. SF - 9/9*2 | A 1 | 3 | 0 | 0.0 | ųn O | 0 | n O | 0 | 2 |
| at CAR - 9/25*4 | 2 | 6 | 0 | 0.0 | 0 | 0 | 0 | 0 | 0 | at GB - 9/16*7 | 1 | 8 | 0 | 0.0 | 0 | 0 | 0 | | |
| | | | | | | | | | | | | 0 | | | | | U | 0 | 0 |
| vs. NYG - 10/3* 3 | 1 | 4 | 0 | 0.0 | 0 | 0 | 0 | 0 | 1 | | - | _ | | | | 0 | 0 | 0 | |
| vs. NYG - 10/3* 3 vs. HOU - 10/9* 2 | 1 4 | 4 6 | 0 | 0.0 | 0 | 0 | 0 | 0 1 | 1 1 | vs. BUF - 9/23*4 | 1 | 5 | 0 | 0.0 | 0 | 0 | 0 | 0 | 1 |
| | - | | - | | | | - | - | | vs. BUF - 9/23*4 at LAR - 9/27*3 | 1 | 5 | 0 | 0.0 | 0 | 0 | 0 | 0 | 0 |
| vs. HOU - 10/9*2 | 4 | 6 1 | 0 | 0.0 | 0 | 0 | 0 | 1 | 1 | vs. BUF - 9/23*4 at LAR - 9/27*3 at PHI - 10/7*5 | 1 2 2 | 5 7 | 0 | 0.0 | 0 | | | | |
| vs. HOU - 10/9*2 at PHI - 10/23*0 | 4 | 6 1 | 0 | 0.0 | 0 | 0 | 0 | 1 | 1 | vs. BUF - 9/23*4 at LAR - 9/27*3 at PHI - 10/7*5 vs. AZ - 10/14INA | 1 2 2 ACTI | 5 7 VE | 0 | 0.0 | 0 | 0 | 0 | 0 | 0 |
| vs. HOU - 10/9*2 at PHI - 10/23*0 at CHI - 10/31INA | 4 1 ACT 1 | 6 1 VE | 0 | 0.0 | 0 | 0 | 0 | 1 | 1 | vs. BUF - 9/23*4 at LAR - 9/27*3 at PHI - 10/7*5 vs. AZ - 10/14INA at NYJ - 10/21INA | 1 2 2 ACTI | 5 7 VE | 0 | 0.0 | 0 | 0 | 0 | 0 | 0 |
| vs. HOU - 10/9*2 at PHI - 10/23*0 at CHI - 10/31INA vs. DET - 11/6*2 | 4 1 ACT 1 | 6 1 VE 3 | 0 0 | 0.0 | 0 | 0 | 0 0 | 1 1 0 | 1 1 0 | vs. BUF - 9/23*4 at LAR - 9/27*3 at PHI - 10/7*5 vs. AZ - 10/14INA at NYJ - 10/21INA vs. NO - 10/28 | 1 2 2 ACTI | 5 7 VE | 0 | 0.0 | 0 | 0 | 0 | 0 | 0 |
| vs. HOU - 10/9*2 at PHI - 10/23*0 at CHI - 10/31INA vs. DET - 11/6*2 at WAS - 11/13*3 | 4 1 ACT 1 4 | 6 1 VE 3 7 | 0 0 0 | 0.0 0.0 0.0 0.0 | 0 0 | 0 0 | 0 0 | 1 1 0 0 | 1 1 0 0 | vs. BUF - 9/23*4 at LAR - 9/27*3 at PHI - 10/7*5 vs. AZ - 10/14INA at NYJ - 10/21INA vs. NO - 10/28 vs. DET - 11/4 | 1 2 2 ACTI | 5 7 VE | 0 | 0.0 | 0 | 0 | 0 | 0 | 0 |
| vs. HOU - 10/9*2 at PHI - 10/23*0 at CHI - 10/31 IN/ vs. DET - 11/6*2 at WAS - 11/13*3 vs. ARI - 11/20*1 | 4 1 ACT 1 4 3 | 6 1 VE 3 7 4 | 0 0 0 0 0 | 0.0 0.0 0.0 0.0 0.0 | 0 0 0 0 0 | 0 0 0 0 0 | 0 0 0 0 0 | 1 1 0 0 0 0 | 1 1 0 0 | vs. BUF - 9/23* 4 at LAR - 9/27* 3 at PHI - 10/7* 5 vs. AZ - 10/14 INA at NYJ - 10/21 INA vs. NO - 10/28 vs. DET - 11/4 at CHI - 11/18 | 1 2 2 ACTI | 5 7 VE | 0 | 0.0 | 0 | 0 | 0 | 0 | 0 |
| vs. HOU - 10/9*2 at PHI - 10/23*0 at CHI - 10/31IN/ vs. DET - 11/6*2 at WAS - 11/13*3 vs. ARI - 11/20*1 at DET - 11/24*3 | 4 1 ACT 1 4 3 | 6 1 VE 3 7 4 | 0 0 0 0 0 | 0.0 0.0 0.0 0.0 0.0 0.0 | 0 0 0 0 0 | 0 0 0 0 0 0 | 0 0 0 0 0 0 | 1 1 0 0 0 | 1 1 0 0 1 1 | vs. BUF - 9/23* 4 at LAR - 9/27* 3 at PHI - 10/7* 5 vs. AZ - 10/14 IN/ at NYJ - 10/21 IN/ vs. NO - 10/28 vs. DET - 11/4 at CHI - 11/18 vs. GB - 11/25 | 1 2 2 ACTI | 5 7 VE | 0 | 0.0 | 0 | 0 | 0 | 0 | 0 |
| vs. HOU - 10/9*2 at PHI - 10/23*0 at CHI - 10/31IN/ vs. DET - 11/6*2 at WAS - 11/13*3 vs. ARI - 11/20*1 at DET - 11/24*3 vs. DAL - 12/1*4 at JAX - 12/11*0 | 4 1 ACT 1 4 3 4 | 6 1 VE 3 7 4 7 | 0 0 0 0 0 0 | 0.0 0.0 0.0 0.0 0.0 0.5 0.0 | 0 0 0 0 0 1 | 0 0 0 0 0 0 0 | 0 0 0 0 0 0 0 | 1 1 0 0 0 0 | 1 1 0 0 1 1 | vs. BUF - 9/23* 4 at LAR - 9/27* 3 at PHI - 10/7* 5 vs. AZ - 10/14 IN/ at NYJ - 10/21 IN/ vs. NO - 10/28 vs. DET - 11/4 vs. GB - 11/25 at NE - 12/2 | 1 2 2 ACTI | 5 7 VE | 0 | 0.0 | 0 | 0 | 0 | 0 | 0 |
| vs. HOU - 10/9*2 at PHI - 10/23*0 at CHI - 10/31IN/ vs. DET - 11/6*2 at WAS - 11/13*3 vs. ARI - 11/20*1 at DET - 11/24*3 vs. DAL - 12/11*4 at JAX - 12/11*0 vs. IND - 12/18*5 | 4 1 ACT 1 4 3 4 1 | 6 1 VE 3 7 4 7 5 | 0 0 0 0 0 1 0 | 0.0 0.0 0.0 0.0 0.0 0.5 0.0 | 0 0 0 0 0 0 | 0 0 0 0 0 0 0 0 | | 1 1 0 0 0 0 | 1 1 0 0 1 1 0 0 | vs. BUF - 9/23* 4 at LAR - 9/27* 3 at PHI - 10/7* 5 vs. AZ - 10/14 IN/ at NYJ - 10/21 IN/ vs. NO - 10/28 vs. DET - 11/4 at CHI - 11/18 vs. GB - 11/25 at NE - 12/2 at SEA - 12/10 | 1 2 2 ACTI | 5 7 VE | 0 | 0.0 | 0 | 0 | 0 | 0 | 0 |
| vs. HOU - 10/9*2 at PHI - 10/23*0 at CHI - 10/31INA vs. DET - 11/6*2 at WAS - 11/13*3 vs. ARI - 11/20*1 at DET - 11/24*3 vs. DAL - 12/1*4 at JAX - 12/11*0 vs. IND - 12/18*5 at GB - 12/24*2 | 4 1 ACTI 1 4 3 4 1 2 2 | 6 1 VE 3 7 4 7 5 2 7 | 0 0 0 0 0 1 0 0 | 0.0 0.0 0.0 0.0 0.0 0.5 0.0 0.0 | 0 0 0 0 0 1 0 | | | 1 1 0 0 0 0 0 | 1 1 0 0 1 1 0 0 | vs. BUF - 9/23* 4 at LAR - 9/27* 3 at PHI - 10/7* 5 vs. AZ - 10/14 IN/ at NYJ - 10/21 IN/ vs. NO - 10/28 vs. DET - 11/4 at CHI - 11/18 at NE - 12/2 at SEA - 12/10 vs. MIA - 12/16 | 1 2 2 ACTI | 5 7 VE | 0 | 0.0 | 0 | 0 | 0 | 0 | 0 |
| vs. HOU - 10/9*2 at PHI - 10/23*0 at CHI - 10/31IN/ vs. DET - 11/6*2 at WAS - 11/13*3 vs. ARI - 11/20*1 at DET - 11/24*3 vs. DAL - 12/1*4 at JAX - 12/11*0 vs. IND - 12/18*5 at GB - 12/24*2 vs. CHI - 1/1/17INJ | 4 1 1 4 3 4 1 2 2 2 URE | 6 1 VE 3 7 4 7 5 2 7 4 | 0 0 0 0 0 1 0 0 | 0.0 0.0 0.0 0.0 0.0 0.5 0.0 0.0 | 0 0 0 0 0 1 0 | | | 1 1 0 0 0 0 0 | 1 1 0 0 1 1 0 0 | vs. BUF - 9/23* 4 at LAR - 9/27* 3 at PHI - 10/7* 5 vs. AZ - 10/14 INA at NYJ - 10/21 INA vs. NO - 10/28 vs. DET - 11/4 at CHI - 11/18 vs. GB - 11/25 at NE - 12/2 at SEA - 12/10 at DET - 12/23 | 1 2 2 ACTI | 5 7 VE | 0 | 0.0 | 0 | 0 | 0 | 0 | 0 |
| vs. HOU - 10/9*2 at PHI - 10/23*0 at CHI - 10/31INA vs. DET - 11/6*2 at WAS - 11/13*3 vs. ARI - 11/20*1 at DET - 11/24*3 vs. DAL - 12/1*4 at JAX - 12/11*0 vs. IND - 12/18*5 at GB - 12/24*2 | 4 1 1 4 3 4 1 2 2 2 URE | 6 1 VE 3 7 4 7 5 2 7 4 | 0 0 0 0 0 0 1 0 0 0 | 0.0 0.0 0.0 0.0 0.5 0.0 0.0 0.0 | 0 0 0 0 1 0 0 0 0 | | | 1 1 0 0 0 0 0 0 0 0 0 0 0 | 1 0 0 1 1 0 0 0 | vs. BUF - 9/23* 4 at LAR - 9/27* 3 at PHI - 10/7* 5 vs. AZ - 10/14 INA at NYJ - 10/21 INA vs. NO - 10/28 vs. DET - 11/4 at CHI - 11/18 vs. GB - 11/25 at NE - 12/2 at SEA - 12/10 vs. MIA - 12/16 at DET - 12/23 vs. CHI - 12/30 | 1 2 2 ACTI | 5 7 VE VE | 0 0 0 | 0.0 0.0 0.0 | 0 0 0 | 0 0 | 0 0 | 0 | 0 |
| vs. HOU - 10/9*2 at PHI - 10/23*0 at CHI - 10/31IN/ vs. DET - 11/6*2 at WAS - 11/13*3 vs. ARI - 11/20*1 at DET - 11/24*3 vs. DAL - 12/1*4 at JAX - 12/11*0 vs. IND - 12/18*5 at GB - 12/24*2 vs. CHI - 1/1/17INJ | 4 1 1 4 3 4 1 2 2 2 URE | 6 1 VE 3 7 4 7 5 2 7 4 | 0 0 0 0 0 0 1 0 0 0 | 0.0 0.0 0.0 0.0 0.5 0.0 0.0 0.0 | 0 0 0 0 1 0 0 0 0 | | | 1 1 0 0 0 0 0 0 0 0 0 0 0 | 1 0 0 1 1 0 0 0 | vs. BUF - 9/23* 4 at LAR - 9/27* 3 at PHI - 10/7* 5 vs. AZ - 10/14 INA at NYJ - 10/21 INA vs. NO - 10/28 vs. DET - 11/4 at CHI - 11/18 vs. GB - 11/25 at NE - 12/2 at SEA - 12/10 at DET - 12/23 | 1 2 2 ACTI | 5 7 VE VE | 0 | 0.0 | 0 | 0 | 0 | 0 | 0 |

VIKINGS AMONG NFL LEADERS SINCE THE MERGER

The Vikings have won 418 games since the 1970 AFL-NFL merger and rank 6th in the League over that span, trailing only Dallas in the NFC. The Vikings have won 18 Division titles since the 1970 season, the 5th-most among NFL teams and have made the playoffs 27 times, the 3rd-most in the NFL and again trailing only Dallas in the NFC. In the 48 seasons since the merger the Vikings have made the playoffs over half the seasons, have posted 10+ wins in 18 seasons and have only suffered a losing record in 10 seasons.

| WINS BY NFL TEAMS | SINCE 1970 MERGER |
|---------------------|--------------------|
| Pittsburgh | 455 |
| Dallas | 435 |
| Denver | 431 |
| Miami | 429 |
| New England | |
| Minnesota | 418 |
| San Francisco | 407 |
| DI AVOFF REDTHS SIN | CE THE 1970 MEDGES |

| San Francisco | 40/ |
|--------------------------------|-----------------|
| PLAYOFF BERTHS SINCE | THE 1970 MERGER |
| Pittsburgh | 30 |
| Dallas | 28 |
| Minnesota | 27 |
| | |
| DIVISION TITLES SINCE T | HE 1970 MERGER |
| Pittsburgh | 23 |
| | 23 |
| Pittsburgh | 23 19 |
| Pittsburgh | 23 19 19 |

Minnesota.....18





MARCIIS SHEREIS

POSITION: Cornerback/Punt Returner

HEIGHT/WEIGHT: 5-10/175

DOB: 9-30-87

HOMETOWN: Rochester, MN

COLLEGE: Minnesota

ACQUIRED: UDFA 2010

NFL SEASON: 8
VIKINGS SEASON: 8

2018 GP/GS

Career GP/GS

35

Playoffs GP/GS

- 4/0 111/6 4/0
 Holds Vikings career record with 5 career punt return TDs.
- Vikings all-time leader in punt return yards with 2,217; his 372 PR yards in 2017 are the 4th-most in a single-season by a Viking
- Local product attended Rochester John Marshall High and University of Minnesota.

OFF THE FIELD Earned bachelor's degree in political science in spring 2010...Aspires to attend law school after his playing career...Older brother, Mike, played LB for the Gophers from 2004-07 and captained the team as a junior and senior. He was invited to Vikings rookie minicamp for a tryout in 2008...Brother, Mike, is a former Cophers LBs Coach...Earned Academic All-Big Ten as a sophomore.

HONORS Named NFC Special Teams Player of the Week for game at Chicago (11/1/15)...2016 Vikings Special Teams Player of the Year.

PRO Holds Vikings record with 2,269 career punt return yards, passing the 1,812 mark set by Leo Lewis (1981-91); also has a Vikings record 5 career PR TDs, passing career marks of 2 held by Mewelde Moore and David Palmer...Ranks 1st in the NFL in PR TDs (5) and in punt return yards (1,992) since 2012....Started career-high 4 games in 2013...Set Vikings single-season record with a 15.2 PR avg, breaking the previous mark of 13.2 set by David Palmer in 1995...Ranks 1st in Vikings history with a 10.3 career punt return avg. (220 for 2,269)...Holds team record with 7 career PRs of 50+ and set team mark with 2 PRs of 50+ in a season in 2013 and 2016...Notched the 3rd-longest PR TD in club history with 86-yarder at N.Y. Giants (10/21)...Set Vikings single-game record with 119 punt return yards on Monday Night Football at N.Y. Giants (10/21)...Became the 10th player in Vikings history to return a punt for a TD with a 77-yard return for a score at Detroit (9/30/12), the 7th-longest punt return in team history and the 6th-longest PR TD in team history...Set Vikings preseason record with a 109-yard KOR TD vs. Tennessee in the 2013 preseason finale at MOA Field...Climbed from rookie free agent to seeing game action in 2010 regular season finale at Detroit (1/2/11)...Signed as a rookie free agent on 5/4/10 after performance in Vikings rookie camp where he participated on a tryout basis.

2018 Took back 5 punts for 52 yards at New York (10/21)... Returned from injury vs. Arizona in Week 6 (10/14), returning 3 punts for 26 yards (2 fair catches) along with 1 kickoff for 17 yards...lnactive Weeks 3-5...Returned 1 punt for 13 yards at Green Bay (9/16) before exiting the game with a chest injury... Returned 3 punts for 7 yards vs. San Francisco (9/9).

2017 Returned 39 punts for 372 yards (9.5 avg.), a single-season career-high and the 4th most in Vikings history, and 11 KOR for 271 yards (24.6 avg.) in 2017...Tallied 3 FC at Philadelphia (1/21/18)...Appeared in his 3rd career playoff game vs. New Orleans (1/14/18) in the Divisional Round and tallied 1 PR for 19 yards...Totaled 8 returns for 75 yards vs. Chicago (12/31)... Returned 1 punt for 11 yards at Green Bay (12/23)...Returned 5 punts for 41 yards and caught 2 KOR for TBs vs. Cincinnati (12/17) as the Vikings clinched the NFC North for the 3rd time in Sherels' career...Recorded 5 PR for 54 yards and 1 KOR for 27 yards at Carolina (12/10)...Registered 1 PR for 10 yards and 2 KOR for 51 yards at Atlanta (12/3)...Returned 2 punts for 14 yards and 2 KOR for 46 yards at Detroit (11/23) on Thanksgiving Day...Returned 1 punt for 9 yards and tallied a ST tackle vs. L.A. Rams (11/19)...Tallied 1 PR for 9 yards and 2 KOR for 79 yards at Washington (11/12); his 41-yard return marked his longest KOR since 2014...Appeared in the 100th game of his NFL career vs.

Cleveland (10/29) at Twickenham Stadium in London, England, as a part of the NFL's International Series and returned 2 punts for 15 yards while tallying 2 fair catches...Recorded 3 PR for 83 yards and 1 KOR for 20 yards vs. Baltimore (10/22)...Returned 1 punt for -5 yards vs. Green Bay (10/15)... Tallied 3 PR for 41 yards at Chicago (10/9)... Returned 4 punts for 16 yards vs. Detroit (10/1)...Handled punt return duties vs. Tampa Bay (9/24), calling 3 fair catches...Returned 1 punt for 12 yards at Pittsburgh (9/17) becoming the Vikings all-time leader in punt return yardage (1,822) as he passed Leo Lewis (1,812)...Served as the team's primary punt returner, returning 2 punts for 11 yards vs. New Orleans (9/11).

2016 Finished with a 13.9 punt return average - the 2nd-best mark of his career - giving him the top 2 seasons for punt return average in Vikings history...Returned his 5th career punt for a TD on a 79-yard return vs. Houston (10/9), extending his team career record...Recovered a muffed punt early in the game vs. NY Giants (10/3) to gain momentum...Returned a punt 54 yards for a score at Carolina (9/25), a Vikings record 4th of his career... Recorded his lone PBU on the season and returned his 1st KO of the season 18 yards vs. the Panthers.

2015 Scored his Vikings-record 3rd career punt return TD, notching a 65-yard TD return at Chicago (11/1), helping break an 8-game losing streak at Soldier Field...Set Vikings record with his 5th career punt return of 50+ yards...Earned 1st career NFC Special Teams Player of the Week honors for game at Chicago (11/1)...Jumped on a 49ers FG blocked by teammate Andrew Sendejo at San Francisco (9/14) in season opener and returned it 44 yards...Ranked 5th on team with 8 special teams tackles.

2014 Became the franchise leader in career punt return average with a 10.5 (114 for 1,196) average...1.0 punt return average on the season...Tied for 6th in the NFL, 3rd in the NFC, in punt return average...Longest punt return came at Detroit (12/14) with a 35-yard return...Returned 4 kickoffs for 110 yards a 27.5 average and a long return of 46 yards at Green Bay (10/2)...4th on the team with a career-high 11 special teams tackles while adding 1 forced fumble...Appeared in all 16 games.

2013 Set team record with a 15.2 avg on PRs for the season-breaking the previous mark by 2 yards per return (David Palmer, 13.2 in 1995)...Tied Vikings career record with his 2nd career PR TD, an 86-yard score at N.Y. Giants, while also setting the team record for single-game PR yards with 119 (10/21)...Set Vikings mark with 2 PRs of 50+ yards on season and is tied for club's career record with 4 PRs of 50+ for his career..Snared 1st career INT at Baltimore (12/8)...Had a pair of 8-tackle games during season, at Dallas (11/3) and at Cincinnati (12/22)...Notched 4 tackles at Green Bay (11/24)...Started at RCB for International Series game in London vs. Pittsburgh (9/29)...Stepped in for injured Chris Cook vs. Cleveland (9/22) and tied for team-high with career-best 10 tackles, including 9 solos, and led team with 4 passes defensed...Had 2 tackles and a TFL vs. Green Bay (10/27) on Monday Night Football.

2012 Handled all punt return duties and tied for team-high in kickoff returns with 16...Ranked 7th in NFC in PR average at 9.0 yards per...Scored 1st career TD on a 77-yard punt return at Detroit (9/30), helping match a Vikings record with a punt return and KO return in the same game when Percy Harvin also scored on a 105-yard KOR TD...The Vikings set an NFL record by posting their 3rd all-time game with a PR TD and KO return TD in the same game in club history...His 77-yard PR TD was the 1st since 2008 for the Vikings and ranks as the 7th-longest PR in team history...Returned 16 kickoffs during the season, tied with Percy Harvin for the team-lead.

2011 Moved from special teams role to start 3 games as a CB or

nickel back as injuries took their toll on the Vikings backfield... Handled all punt return duties and tied for 2nd on team with 16 kickoff returns...Earned 1st career start vs. Arizona (10/9), the 1st win of the season...Notched the Vikings longest punt return of season with 53-yarder vs. Detroit (9/25) and the 3rd-longest kickoff return with a 78-yarder at Carolina (10/30)...Helped Vikings post a team-record 26.9-yard kickoff return average as a team...Started other 2 games of season vs. New Orleans (12/18) and at Washington (12/24)...Notched 1st career sack against Aaron Rodgers vs. Green Bay (10/23).

2010 Impressed the Vikings coaches enough to earn a spot on the 2010 practice squad...Released on 9/28/10 but was re-signed to the practice squad 10/13/10...Spent a total of 15 weeks on practice squad in 2010...Signed to the Vikings active roster on 12/31/10 and made his NFL debut in Detroit on 1/2/11...Originally joined Vikings as a rookie free agent.

COLLEGE Worked his way from walk-on to full-time starter as a junior and senior at CB for the Gophers...Excelled on special

MANY HAPPY RETURNS

| PUNT RETURN TDs IN VIKINGS HISTORY | |
|---|-----|
| Marcus Sherels, vs. Houston (10/9/16) | 79t |
| Marcus Sherels, at Carolina (9/25/16) | 54t |
| Marcus Sherels, at Chicago (11/1/15) | 65t |
| Marcus Sherels, at N.Y. Giants (10/21/13) | 86t |
| Marcus Sherels, at Detroit (9/30/12) | |
| Bernard Berrian, at Arizona (12/14/08) | |
| Mewelde Moore, vs. New England (10/30/06) | |
| Mewelde Moore, at N.Y. Giants (11/13/05) | |
| Nate Burleson, at Indianapolis (11/8/04) | |
| Randy Moss, at Kansas City (12/12/99) | |
| David Palmer, at N.Y. Giants (9/29/96) | |
| David Palmer, at Detroit (11/23/95) | |
| Leo Lewis, vs. Atlanta (11/22/87) | |
| Charlie West, vs. Washington (11/3/68) | |
| Billy Butler, vs. San Francisco (9/29/63) | |
| Hugh McElhenny, at Chicago (12/17/61) | |
| 5,,5- (-, ., - , | |
| LONGEST PUNT RETURNS IN VIKINGS HISTORY | |
| Charlie West, vs. Washington (11/3/68) | 98t |
| Nate Burleson, at Indianapolis (11/8/04) | |
| Marcus Sherels, at N.Y. Giants (10/21/13) | |
| Bernard Berrian, at Arizona (12/14/08) | |
| Bob Grim, vs. N.Y. Giants (11/5/67) | |
| Hugh McElhenny, at Chicago (12/17/61) | |
| Marcus Sherels, vs. Houston (10/9/16) | |
| Leo Lewis, vs. Atlanta (11/22/87) | |
| Marcus Sherels, at Detroit (9/30/12) | |

ACTIONS SPEAK LOUDER THAN WORDS

Marcus Sherels has made a splash in the Vikings record book for PR average and TDs in his 5 seasons as the primary punt return man.

VIVINCE CINCLE CEACON DUNT DETUDN AVEDACE

| VIKINGS SINGLE-SEASON PUNT RETURN AVERAGE | |
|---|------|
| PLAYER, SEASON, RETS/YDS | AVG |
| Marcus Sherels, 2013, 22/335 | 15.2 |
| Marcus Sherels, 2016, 21/292 | 13.9 |
| David Palmer, 1995, 26/342 | 13.2 |
| | |
| VIKINGS CAREER PUNT RETURN AVERAGE | |
| PLAYER, RETS/YDS | |
| Mewelde Moore (74/768) | |
| Marcus Sherels (212/2,191) | 10.3 |
| | |
| CAREER PUNT RETURN TDs IN VIKINGS HISTORY | |
| Marcus Sherels | |
| David Palmer | |
| Mewelde Moore | 2 |
| VIKINGS CAREER PUNT RETURNS OF 50+ YARDS | |
| | |
| PLAYER 50+ RETU | |
| Marcus Sherels | |
| David Palmer | 4 |
| | |
| VIKINGS CAREER PUNT RETURN YARDAGE | |
| | |

PLAYER (SEASONS)...... YARDS

Marcus Sherels (2010-18)2,191

teams during career as a return man and in coverage...Had a pair of INTs as a junior and senior...Notched an 88-yard fumble return as a senior.

PREP Earned Honorable Mention All-State as a senior RB at Rochester John Marshall...Standout in basketball.

SINGLE-GAME CAREER HIGHS

SHERELS' TOUCHDOWNS

| Punt Returns | 6 | at Houston, 12/23/12 |
|----------------------|-----|----------------------------------|
| Punt Return Yards | 119 | at N.Y. Giants, 10/21/13 |
| Long Punt Return | 86t | at N.Y. Giants, 10/21/13 |
| Punt Return TD | 1 | 5x, last vs. Houston, 10/9/16 |
| Kickoff Returns | 5 | vs. Denver, 12/4/11 |
| Kickoff Return Yards | 124 | vs. Green Bay, 12/30/12 |
| Long Kickoff Return | 78 | at Carolina, 10/30/11 |
| Tackles | 10 | vs. Cleveland, 9/22/13 |
| Sack | 1.0 | vs. Green Bay, 10/23/11 |
| Tackle For Loss | 1.0 | 2x, last vs. Green Bay, 10/27/13 |
| Interception | 1 | at Baltimore, 12/8/13 |
| Pass Defensed | 4 | vs. Cleveland, 9/22/13 |
| | | |

| GAME | PLAY |
|-----------------------|-------------------|
| @ Detroit. 9/30/12 | 77-yd punt return |
| | 86-yd punt return |
| | 65-yd punt return |
| | 54-yd punt return |
| | 79-yd punt return |
| Total | 5 (5 PR) |
| | |
| SHERELS' SACK | |
| GAME | QBSACK |
| | Åaron Rodgers1.0 |
| | 1.0 |
| | |
| SHERELS' INTERCEPTION | |
| GAME | QBINT |
| | joe Flacco 1 (0) |
| | |
| | |



Marcus Sherels and Saints P Thomas Morstead teamed up during Super Bowl LII week to turn a negative into a positive. Morestead was injured in the Vikings-Saints playoff game tackling Marcus Sherels on a punt return. Limited the rest of the game, he continued to play and earned the respect of Vikings fans worldwide for his courage and sportsmanship when he returned to the field after Stefon Diggs game-winning catch for the mandatory point-after try. Fan donations poured in for his What You Give Will Grow Foundation to show appreciation for his effort. The generosity was so overwhelming that Morstead vowed to come back to Minnesota for the Super Bowl and donate back to a local charity. He held true to his word and presented a check for over \$221,000 to Children's Hospital Minnesota with Sherels on hand to take part in the event.

| SHERELS' NFL TOTALS | | | | | | | | | | | | | | | | | | | | |
|---|--------|----------------|---------------|-------------------|---------------|---------------------------|---------------|-------------------|---------------|-----------------------------|------|----------|---------------|---------------|-------------------|---------------|---------------|---------------|---------------|---------------|
| SHEREES IN E TOTAL | | | | | | | | | | Speci | al | | | | | | | | | |
| YearGP | /r.s | | | Fackle olo | Ass | | Tota | | Sacks | INTs | PBU | | TFL | | овн | | FF/FI | | Tean | |
| 2010 (Min) | - | | - | 0 | | 0 | .014 | | 0.0 | 0 | 0 | | 0 | | 0 | | 0/ | | ·cui | 0 |
| 2010 (Min)1 | | | | 20 | | 4 | 24 | | 1.0 | 0 | 3 | | 1 | | 0 | | | 0/0 | | 6 |
| 2012 (Min)1 | | | | 2 | | 3 | | † 5 | 0.0 | 0 | 0 | | 0 | | 2 | 0/0 | | | | 6 |
| | | | | 0 | | | | 0 | | 0 | 0 | | | | | | | - | | 1 |
| Playoffs | | | | | | 0 | | | 0.0 | | | | 0 | | 0 | | | - | | |
| 2013 (Min)1 | | | | 39 | | 7 | 41 | | 0.0 | | | | 2 | | 0 | | 0/1 | | | 7 |
| 2014 (Min) | | | | 0 | | 0 | (| | 0.0 | 0 | 0 | | 0 | | 0 | | 0/1 | | | 11 |
| 2015 (Min)1 | | | | 1 | | 0 | | 1 | 0.0 | 0 | 0 | | 0 | | 0 | | 0/ | | | 8 |
| Playoffs | | | | 0 | | 0 | | 0 | 0.0 | 0 | 0 | | 0 | | 0 | | 0/ | | | 0 |
| 2016 (Min)1 | | | | 0 | | 0 | (| | 0.0 | 0 | 1 | | 0 | | 0 | | 0/ | | | 6 |
| 2017 (Min)1 | | | | 0 | | 0 | (| | 0.0 | 0 | 0 | | 0 | | 0 | | 0/ | D | | 9 |
| Playoffs | | | | 0 | | 0 | l | | 0.0 | 0 | 0 | | 0 | | 0 | | 0/ | | | 0 |
| 2018 (Min) | | | | 0 | | 0 | (| כ | 0.0 | 0 | 0 | | 0 | | 0 | | 0/ | D | | 0 |
| Totals11 | 11/6 | | | 62 | 1 | 4 | 7 | 5 | 1.0 | 1 (0) | 18 | | 3 | | 2 | | 0/ | 0 | | 52 |
| Playoffs | 4/0 | 1 | | 0 | | 0 | - | 0 | 0.0 | 0 | 0 | | 0 | | 0 | | 0/ | 0 | | 1 |
| | Pu | S | | | | | Kick | off Re | eturi | 15 | | | | | | | | | | |
| Year | PR | ! | | FC | Yo | s | Av | g | Long | TD | KOR | | Yds | | Avg | | Lon | g | 1 | ΓD |
| 2011 (Min) | 33 | | | 20 | 27 | 7 | 8.4 | 4 | 53 | 0 | 16 | | 445 | | 27.8 | | 7 | 8 | | 0 |
| 2012 (Min) | 32 | ! | | 27 | 28 | 7 | 9.0 | כ | 77t | 1 | 16 | | 422 | | 26.4 | | 4 | 1 | | 0 |
| Playoffs | 3 | ? | | 5 | 2 | 25 | 8 | 3 | 17 | 0 | 2 | | | | 30.0 | | 3 | 7 | | 0 |
| 2013 (Min) | 22 | ! | | 27 | 33 | 5 | 15. | 2 | 86t | 1 0 | | | 0 | | 0.0 | 0 | | D | 0 | |
| 2014 (Min) | 27 | , | | 26 | 29 | 17 | 11.0 | כ | 35 | | | | 110 | | 27.5 | | 4 | 46 | | 0 |
| 2015 (Min) | 34 | | | 15 | 3 | 11 | 9. | 1 | 65t | | | | 33 | | 16.5 | | 21 | | | 0 |
| Playoffs | | | | 0 | | 7 | 3. | | 10 | | | | 0 | | 0.0 | | 0 | | | 0 |
| 2016 (Min) | | | | 17 | 29 | 2 | 13.9 | 9 | 79t | 2 | 2 | | 35 | | 17.5 | | 18 | | | 0 |
| 2017 (Min) | | | | 24 | 37 | | 9. | | 46 | 0 | 11 | | 271 | | 24.6 | | 4 | | | |
| Playoffs | | | | 5 | | 9 | 19.1 | | 19 | 0 0 | | | 0 | | 0.0 | | | 0 | | 0 |
| 2018 (Min) | | | | 5 | | | 6.1 | | 20 | | 0 1 | | | | 17.0 | | 1 | | | 0 |
| Totals | | | | 161 | | 46 6.6 269 10.3 | | | 86t 5 | | | 52 1,333 | | | 25.6 | | 7 | | | 0 |
| Playoffs | | | | 10 | | 51 | 7. | | 19 | 0 | 2 | | 60 | | 30.0 | | | 7 | | 9 |
| r iuyon siiiiiiiiiiiiiiiiiiiiiiiiiiiiiiiiiiii | | | | | | | *** | | | | _ | | - | | 30.0 | | - | • | | |
| SHERELS' CAREER GA | AME | | GAME Defei | | ırts) | | | | | | | | | | | | | | | |
| 2011U | Α | T | TFL | SK | QH | FF | FR | INT | PD | 2012 U | | T | TFL | SK | QH | FF | FR | INT | PD | |
| at SD - 9/110 | 0 | 0 | 0 | 0.0 | 0 | 0 | 0 | 0 | 0 | vs JAC - 9/9 | | 0 | 0 | 0 | 0.0 | 0 | 0 | 0 | 0 | 0 |
| vs TB - 9/180 | 0 | 0 | 0 | 0.0 | 0 | 0 | 0 | 0 | 0 | at IND - 9/1 | | 1 | 1 | 0 | 0.0 | 0 | 0 | 0 | 0 | 0 |
| vs DET - 9/250 | 0 | 0 | 0 | 0.0 | 0 | 0 | 0 | 0 | 0 | vs SF - 9/23 | | 0 | 0 | 0 | 0.0 | 0 | 0 | 0 | 0 | 0 |
| at KC - 10/20 vs ARI - 10/9*0 | 0 | 0 | 0 | 0.0 | 0 | 0 | 0 | 0 | 0 | at DET - 9/3 vs TEN - 10 | | 0 | 0 | 0 | 0.0 | 0 | 0 | 0 | 0 | 0 |
| at CHI - 10/160 | 0 | 0 | 0 | 0.0 | 0 | 0 | 0 | 0 | 0 | at WAS - 10 | | 0 | 0 | 0 | 0.0 | 0 | 0 | 0 | 0 | 0 |
| vs GB - 10/235 | 0 | 5 | 1 | 1.0 | 0 | 0 | 0 | 0 | 0 | vs ARZ - 10 | | 0 | 0 | 0 | 0.0 | 0 | 0 | 0 | 0 | 0 |
| at CAR - 10/302 | 1 | 3 | Ö | 0.0 | 0 | 0 | 0 | 0 | 0 | vs TB - 10/2 | | 0 | 1 | 0 | 0.0 | 0 | 0 | 0 | 0 | 0 |
| at GB - 11/140 | 0 | 0 | 0 | 0.0 | 0 | 0 | 0 | 0 | 0 | at SEA - 11/ | | 0 | 0 | 0 | 0.0 | 0 | 0 | 0 | 0 | 0 |
| vs OAK - 11/20 0 | 0 | 0 | 0 | 0.0 | 0 | 0 | 0 | 0 | 0 | vs DET - 11/ | | 0 | 0 | 0 | 0.0 | 0 | 0 | 0 | 0 | 0 |
| at ATL - 11/273 | 0 | 3 | 0 | 0.0 | 0 | 0 | 0 | 0 | 1 | at CHI - 11/2 | 25 0 | 0 | 0 | 0 | 0.0 | 0 | 0 | 0 | 0 | 0 |
| vs DEN - 12/40 | 0 | 0 | 0 | 0.0 | 0 | 0 | 0 | 0 | 0 | at GB - 12/2 | 20 | 0 | 0 | 0 | 0.0 | 0 | 0 | 0 | 0 | 0 |
| at DET - 12/112 | 1 | 3 | 0 | 0.0 | 0 | 0 | 0 | 0 | 1 | vs CHI - 12/ | | 0 | 0 | 0 | 0.0 | 0 | 0 | 0 | 0 | 0 |
| vs NO - 12/18*5 | 1 | 6 | 0 | 0.0 | 0 | 0 | 0 | 0 | 0 | at STL - 12/ | | 0 | 1 | 0 | 0.0 | 2 | 0 | 0 | 0 | 0 |
| at WAS - 12/24* 3 | 1 | 4 | 0 | 0.0 | 0 | 0 | 0 | 0 | 1 | at HOU - 12 | | 0 | 0 | 0 | 0.0 | 0 | 0 | 0 | 0 | 0 |
| vs CHI - 1/10 | 0 4 | 0 24 | 0 1 | 0.0 1.0 | 0 0 | 0 0 | 0 0 | 0 0 | 0 3 | vs GB - 12/3 | | 2 | 2 5 | 0 0 | 0.0 0.0 | 0 2 | 0 0 | 0 0 | 0 0 | 0 0 |
| 2011 GP/GS:16/320 | 4 | 24 | | 1.0 | U | U | U | U | 3 | 2012 GP/GS 2012 PL AVI | | 3 | , | U | 0.0 | 2 | U | U | U | U |

2012 PLAYOFFS

at GB - 1/5/13........ 0 0 0 0 0.0 0 0 0 0

| 2013U | Α | т | TFL | SK | QH | FF | FR | INT | PD | 2015U | А Т | TFL | SK | QH | FF | FR |
|--------------------------------------|---------|----|------------|-----|---------|----|----|-----|----|-------------------------------------|----------|--------------|-----|----------|----|----|
| at DET - 9/80 | 0 | 0 | 0 | 0.0 | 0 | 0 | 0 | 0 | 0 | at SF - 9/140 | 0 0 | | 0.0 | 0 | 0 | 0 |
| at CHI - 9/150 | 0 | 0 | 0 | 0.0 | 0 | 0 | 0 | 0 | 0 | vs. DET - 9/200 | 0 0 | | 0.0 | 0 | 0 | 0 |
| vs. CLE - 9/229 | 1 | 10 | 1 | 0.0 | 0 | 0 | 0 | 0 | 4 | vs. SD - 9/270 | 0 0 | | 0.0 | 0 | 0 | 0 |
| vs. PIT - 9/29* 0 | 0 | 0 | 0 | 0.0 | 0 | 0 | 0 | 0 | 1 | at DEN - 10/40 | 0 0 | | 0.0 | 0 | 0 | 0 |
| vs. CAR - 10/13 2 | 0 | 2 | 0 | 0.0 | 0 | 0 | 0 | 0 | 0 | vs. KC - 10/180 | 0 0 | | 0.0 | 0 | 0 | 0 |
| | 1 | 1 | 0 | | | 0 | 0 | 0 | 0 | at DET - 10/250 | | | | | | 0 |
| at NYG - 10/210 | | | | 0.0 | 0 | | | | | | 0 0 | | 0.0 | 0 | 0 | |
| vs. GB - 10/271 | 1 | 2 | 1 | 0.0 | 0 | 0 | 0 | 0 | 0 | at CHI - 11/10 | 0 0 | | 0.0 | 0 | 0 | 0 |
| at DAL - 11/36 | 2 | 8 | 0 | 0.0 | 0 | 0 | 0 | 0 | 0 | vs. STL - 11/80 | 0 0 | | 0.0 | 0 | 0 | 0 |
| vs. WAS - 11/72 | 0 | 2 | 0 | 0.0 | 0 | 0 | 0 | 0 | 2 | at OAK - 11/15 0 | 0 0 | | 0.0 | 0 | 0 | 0 |
| at SEA - 11/171 | 0 | 1 | 0 | 0.0 | 0 | 0 | 0 | 0 | 1 | vs. GB - 11/220 | 0 0 | | 0.0 | 0 | 0 | 0 |
| at GB - 11/243 | 1 | 4 | 0 | 0.0 | 0 | 0 | 0 | 0 | 0 | at ATL - 11/29 0 | 0 0 | | 0.0 | 0 | 0 | 0 |
| vs. CHI - 12/11 | 0 | 1 | 0 | 0.0 | 0 | 0 | 0 | 0 | 1 | vs. SEA - 12/6 0 | 0 0 | | 0.0 | 0 | 0 | 0 |
| at BAL - 12/83 | 0 | 3 | 0 | 0.0 | 0 | 0 | 0 | 1 | 1 | at AZ - 12/100 | 0 0 | | 0.0 | 0 | 0 | 0 |
| vs. PHI - 12/15* 4 | 0 | 4 | 0 | 0.0 | 0 | 0 | 0 | 0 | 2 | vs. CHI - 12/20 0 | 0 0 | 0 | 0.0 | 0 | 0 | 0 |
| at CIN - 12/22*7 | 1 | 8 | 0 | 0.0 | 0 | 0 | 0 | 0 | 2 | vs. NYG - 12/271 | 0 1 | 0 | 0.0 | 0 | 0 | 0 |
| vs. DET - 12/29 0 | 0 | 0 | 0 | 0.0 | 0 | 0 | 0 | 0 | 0 | at GB - 1/3/16 0 | 0 0 | 0 | 0.0 | 0 | 0 | 0 |
| 2013 GP/GS:16/339 | 7 | 46 | 2 | 0.0 | 0 | 0 | 0 | 1 | 14 | 2015 GP/GS:16/01 | 0 1 | 0 | 0.0 | 0 | 0 | 0 |
| | | | | | | | | | | | | | | | | _ |
| | IT RE | | | | | | TD | | | 2013No | Yds | Avg | FC | Lg | | TD |
| 2011No | | | Avg | FC | Lg | | TD | | | at DET - 9/8 1 | 6 | 6.0 | 0 | 6 | | 0 |
| at SD - 9/112 | 17 | | 8.5 | 1 | 15 | | 0 | | | at CHI - 9/15 0 | 0 | 0.0 | 2 | 0 | | 0 |
| vs TB - 9/18 2 | 3 | | 1.5 | 2 | 2 | | 0 | | | vs. CLE - 9/22 2 | 2 | 1.0 | 3 | 2 | | 0 |
| vs DET - 9/25 4 | | | 22.5 | 3 | 53 | | 0 | | | vs. PIT - 9/29*1 | 0 | 0.0 | 2 | 0 | | 0 |
| at KC - 10/21 | 12 | | 12.0 | 1 | 12 | | 0 | | | vs. CAR - 10/13 0 | 0 | 0.0 | 2 | 0 | | 0 |
| vs ARI - 10/9* 2 | 4 | | 22.5 | 1 | 23 | | 0 | | | at NYG - 10/21 4 | 119 | 29.8 | 2 | 86 | T | 1 |
| at CHI - 10/16 1 | 0 | | 0.0 | 1 | 0 | | 0 | | | vs. GB - 10/27 0 at DAL - 11/3 2 | 0 | 0.0 | 0 | 0 | | 0 |
| vs GB - 10/23 2 | 12 | | 6.0 0.7 | 0 | 10 9 | | 0 | | | vs. WAS - 11/7 2 | 35 34 | 17.5 17.0 | 0 | 26 20 | | 0 |
| at CAR - 10/30 3 | 2 | | | 0 | | | | | | at SEA - 11/17 0 | 0 | 0.0 | 3 | 0 | ' | 0 |
| at GB - 11/14 2 | 1: 3 | | 6.5 7.C | 0 | 8 | | 0 | | | at GB - 11/24 2 | 0 | 0.0 | 3 | 0 | | 0 |
| vs OAK - 11/20 5 at ATL - 11/27 3 | 5 | | 7.6 1.7 | 0 | 15 7 | | 0 | | | vs. CHI - 12/1 2 | 13 | 6.5 | 2 | 13 | | 0 |
| vs DEN - 12/4 3 | 14 | | 4.7 | 2 | 11 | | 0 | | | at BAL - 12/8 1 | 14 | 14.0 | 0 | 14 | | 0 |
| at DET - 12/11 2 | 2 | | 11.0 | 2 | 12 | | 0 | | | vs. PHI - 12/15* 1 | 13 | 13.0 | 1 | 13 | | 0 |
| vs NO - 12/18* 0 | 0 | | 0.0 | 1 | 0 | | 0 | | | at CIN - 12/22* 1 | 22 | 22.0 | 2 | 22 | | 0 |
| at WAS - 12/24* 1 | 4 | | 4.0 | 1 | 4 | | 0 | | | vs. DET - 12/29 3 | 77 | 25.7 | 1 | 50 | | 0 |
| vs CHI - 1/10 | 0 | | 0.0 | 5 | 0 | | 0 | | | 2013 22 | | 15.2 | 26 | 86 | | 1 |
| 201133 | | | 8.4 | 20 | 86 | t | 0 | | | | | | | | | |
| | | | | | | | | | | 2014 No | Yds | Avg | FC | Lg | | TD |
| 2012No | Y | ds | Avg | FC | Lg | | TD | | | at STL - 9/71 | 6 | 6.0 | 2 | 6 | | 0 |
| vs. JAC - 9/9 2 | 2 | 2 | 11.0 | 1 | 15 | | 0 | | | vs. NE - 9/14 1 | 11 | 11.0 | 2 | 11 | | 0 |
| at IND - 9/16 5 | 5 | 1 | 10.2 | 0 | 14 | | 0 | | | at NO - 9/21 4 | 11 | 2.8 | 0 | 13 | | 0 |
| vs. SF - 9/23 0 | 0 | 1 | 0.0 | 0 | 0 | | 0 | | | vs. ATL - 9/28 2 | 39 | 19.5 | 2 | 24 | | 0 |
| at DET - 9/30 1 | 7 | 7 | 77.0 | 3 | 77 | t | 1 | | | at GB - 10/2 2 | 9 | 4.5 | 2 | 7 | | 0 |
| vs. TEN - 10/7 2 | -1 | 1 | -0.5 | 3 | 0 | | 0 | | | vs. DET - 10/12 3 | 37 | 12.3 | 2 | 16 | | 0 |
| at WAS - 10/14 1 | -2 | 2 | -2.0 | 0 | -2 | | 0 | | | at BUF - 10/19 2 | 23 | 11.5 | 2 | 12 | | 0 |
| vs. ARZ - 10/21 1 | 0 | 1 | 0.0 | 4 | 0 | | 0 | | | at TB - 10/26 4 | 25 | 6.3 | 2 | 13 | | 0 |
| vs. TB - 10/25 3 | 3 | 1 | 10.3 | 0 | 16 | | 0 | | | vs. WAS - 11/2 1 | 8 | 8.0 | 2 | 8 | | 0 |
| at SEA - 11/4 3 | 1 | | 0.3 | 0 | 2 | | 0 | | | at CHI - 11/16 0 | 0 | 0.0 | 1 | 0 | | 0 |
| vs. DET - 11/11 2 | 6 | | 3.0 | 4 | 5 | | 0 | | | vs. GB - 11/23 1 | 5 | 5.0 | 1 | 5 | | 0 |
| at CHI - 11/25 1 | 0 | ı | 0.0 | 1 | 0 | | 0 | | | vs. CAR - 11/30 2 | 45 | 22.5 | 0 | 26 | | 0 |
| at GB - 12/22 | 1 | | 0.5 | 2 | 1 | | 0 | | | vs. NYJ - 12/7 1 | 10 | 10.0 | 2 | 10 | | 0 |
| vs. CHI - 12/9 0 | 0 | 1 | 0.0 | 5 | 0 | | 0 | | | at DET - 12/14 2 | 37 | 18.5 | 4 | 35 | | 0 |
| at STL - 12/16 1 | 15 | 5 | 15.0 | 1 | 15 | | 0 | | | at MIA - 12/21 0 | 0 | 0.0 | 1 | 0 | | 0 |
| at HOU - 12/23 6 | 5 | 0 | 8.3 | 1 | 19 | | 0 | | | vs. CHI - 12/28 1 | 31 | 31.0 | 1 | 31 | | 0 |
| CD 42/20 2 | _ | _ | 40 0 | _ | 25 | | _ | | | 2014 27 | 207 | 44.0 | 20 | 25 | | |

vs. GB - 12/30....... 2 36 18.0 0 25 0 **2012......32 287 9.0 25 86t 1**

at GB - 1/5/13....... 3 25 8.3 5 17 0

2012 PLAYOFFS

2014.....27 297 11.0 26 35 0

| 2015 No | Yds | Avg | FC | Lg | TD | 2017 No | Yds | Avg | FC | Lg | TD |
|---------------------|------|------|----|-----|----|---------------------|------|------|----|----|----|
| at SF - 9/14 2 | 9 | 4.5 | 1 | 9 | 0 | vs. NO - 9/112 | 11 | 5.5 | 0 | 13 | 0 |
| vs. DET - 9/20 3 | 39 | 13.0 | 0 | 31 | 0 | at PIT - 9/171 | 12 | 12.0 | 2 | 12 | 0 |
| vs. SD - 9/27 3 | 38 | 12.7 | 1 | 20 | 0 | vs. TB - 9/24 0 | 0 | 0.0 | 3 | 0 | 0 |
| at DEN - 10/41 | 7 | 7.0 | 0 | 7 | 0 | vs. DET - 10/1 4 | 16 | 4.0 | 2 | 8 | 0 |
| vs. KC 10/182 | 14 | 7.0 | 2 | 8 | 0 | at CHI - 10/93 | 41 | 13.7 | 0 | 21 | 0 |
| at DET - 10/25 4 | 23 | 5.8 | 2 | 8 | 0 | vs. GB - 10/16 1 | -5 | -5.0 | 4 | -5 | 0 |
| at CHI - 11/1 3 | 77 | 25.7 | 1 | 65t | 1 | vs. BAL - 10/22 3 | 83 | 27.7 | 0 | 46 | 0 |
| vs. STL - 11/8 4 | 40 | 10.0 | 1 | 26 | 0 | at CLE - 10/29 2 | 15 | 7.5 | 2 | 10 | 0 |
| at OAK - 11/15 2 | 15 | 7.5 | 0 | 9 | 0 | at WAS - 11/12 1 | 9 | 9.0 | 0 | 9 | 0 |
| vs. GB - 11/22 1 | 0 | 0.0 | 1 | 0 | 0 | vs. LAR - 11/19 1 | 9 | 9.0 | 2 | 9 | 0 |
| at ATL - 11/29 2 | 3 | 1.5 | 0 | 3 | 0 | at DET - 11/23 2 | 14 | 7.0 | 1 | 10 | 0 |
| vs. SEA - 12/6 2 | 24 | 12.0 | 0 | 15 | 0 | at ATL - 12/3 2 | | | 3 | | |
| at AZ - 12/10 1 | 0 | 0.0 | 1 | 0 | 0 | | 10 | 0.0 | | 10 | 0 |
| vs. CHI - 12/20 0 | 0 | 0.0 | 3 | 0 | 0 | at CAR - 12/10 5 | 54 | 10.8 | 1 | 29 | 0 |
| vs. NYG - 12/27 1 | 1 | 1.0 | 2 | 1 | 0 | vs. CIN - 12/17 5 | 41 | 8.2 | 2 | 16 | 0 |
| at GB - 1/3/16 3 | 21 | 7.0 | 0 | 11 | 0 | at GB - 12/231 | 11 | 11.0 | 2 | 11 | 0 |
| 2015 34 | 311 | 9.1 | 15 | 65t | 1 | vs. CHI - 12/31 7 | 51 | 7.3 | 0 | 12 | 0 |
| 2015 PLAYOFFS | _ | 2.5 | | 40 | • | 2017 39 | 372 | 9.5 | 24 | 46 | 0 |
| vs. SEA - 1/10/16 2 | 7 | 3.5 | 0 | 10 | 0 | 2017 PLAYOFFS | | | | | |
| | | | | | | vs. NO - 1/14/18 1 | 19 | 19.0 | 2 | 19 | 0 |
| 2016 No | Yds | Avg | FC | Lg | TD | at PHI - 1/21/18 0 | 0 | 0.0 | 3 | 0 | 0 |
| at TN - 9/11 3 | 10 | 3.3 | 1 | 12 | 0 | 20171 | 19 | 19.0 | 5 | 19 | 0 |
| vs. GB - 9/18 0 | 0 | 0.0 | 3 | 0 | 0 | | | | | | |
| at CAR - 9/25 2 | 58 | 29.0 | 1 | 54t | 1 | 2018 No | Yds | Avg | FC | Lg | TD |
| vs. NYG - 10/3 2 | 13 | 6.5 | 1 | 8 | 0 | vs. SF - 9/11 3 | 7 | 2.3 | 1 | 8 | 0 |
| vs. HOU 10/9 4 | 100 | 25.0 | 1 | 79t | 1 | at GB - 9/161 | 13 | 13.0 | 2 | 13 | 0 |
| at PHI - 10/23 2 | 9 | 4.5 | 1 | 9 | 0 | vs. BUG - 9/23 INAC | TIVE | | | | |
| at CHI - 10/31 INAC | TIVE | | | | | at LAR - 9/27 INAC | TIVE | | | | |
| vs. DET - 11/6 1 | 2 | 2.0 | 0 | 2 | 0 | at PHI - 10/7 INAC | TIVE | | | | |
| at WAS - 11/13 INAC | TIVE | | | | | vs. AZ - 10/14 3 | 26 | 8.7 | 2 | 20 | 0 |
| vs. ARI - 11/20 3 | 35 | 11.7 | 2 | 23 | 0 | at NYJ - 10/21 5 | 52 | 10.2 | 0 | 20 | 0 |
| at DET - 11/24 INAC | TIVE | | | | | vs. NO - 10/28 | | | - | | - |
| vs. DAL - 12/1 INAC | TIVE | | | | | vs. DET - 11/4 | | | | | |
| at JAX - 12/11 INAC | TIVE | | | | | at CHI - 11/18 | | | | | |
| vs. IND - 12/18 0 | 0 | 0.0 | 3 | 0 | 0 | vs. GB - 11/25 | | | | | |
| at GB - 12/24 2 | 20 | 10.0 | 3 | 20 | 0 | at NE - 12/2 | | | | | |
| vs. CHI - 1/1/17 2 | 45 | 22.5 | 1 | 36 | 0 | at SEA - 12/10 | | | | | |
| 2016 21 | | 13.9 | 17 | 79t | 2 | vs. MIA - 12/16 | | | | | |
| | | | | | | | | | | | |
| | | | | | | at DET - 12/23 | | | | | |
| | | | | | | vs. CHI - 12/30 | | | | | |



the feat at Cincinnati (9/26/16)

3 TREVOR SIEMIAN

POSITION: Quarterback
HEIGHT/WEIGHT: 6-3/220
DOB: 12-26-91

HOMETOWN: Windermere, FL

2018 GP/GS Career GP/GS Playoffs GP/GS 0/0 26/24 (0/0-MIN, 26/24-DEN) -/-

• Traded to the Vikings on 3/19/18 after spending his 1st 3 seasons in the league with Denver

Became the 1st QB in NFL history to throw for 300 yards, 4
TDs and 0 INTs in 1st career road start when he accomplished

OFF THE FIELD Majored in communication studies while at Northwestern...Got engaged to his girlfriend, Bo, a Minnesota native, in February of 2018.

PRO Selected by Denver with the 250th overall selection (7th round) in the 2015 NFL Draft...Appeared in 26 games with 24 starts with the Broncos over 3 seasons...Made his 1st career start on 9/8/16 vs. Carolina...Part of the 2015 Super Bowl 50

COLLEGE: Northwestern
ACQUIRED: Trade (DEN) 2018

NFL SEASON: 4 VIKINGS SEASON: 1

2018 12

championship team as a rookie...Traded to the Vikings on 3/19/18

2018 Active in weeks 1-7, but did not make a game appearance.

2017 Appeared in 11 games with 10 starts before missing the end of the season due to a shoulder injury...Passed for 67 yards on 5-of-9 passing at Indianapolis (12/14) before leaving the game with an injury...Threw for 200 yards for the 2nd consecutive week, going 19-of-31 with a TD in the Broncos 23-0 shutout victory vs. NY Jets (12/10)...Went 19-of-41 for 200 yards with 3 INTs at Miami (12/3)...Turned in a passer rating of 107.0 with 149 yards on 11-of-21 passing with 2 TDs at Oakland (11/26) when he came in in relief of Paxton Lynch... Active but did not play in Weeks 9-11...Passed for 198 yards on 19-of-36 passing with 1 TD and 3 INTs and 2 rushes for 20

yards at Kansas City (10/30)...Went 25-of-35 for 207 yards and an INT at L.A. Chargers (10/22)...Turned his 3rd career 50 attempt performance, going 29-of-50 for 376 yards with 1 TD and 2 INTs vs. N.Y. Giants...Defeated Oakland (10/1) after passing for 179 yards on 16-of-26 passing with 1 TD...Completed 24-of-40 passes for 259 yards with 2 INTs in the team's loss at Buffalo (9/24)...Started the season with back-to-back wins after defeating after the team's home win vs. Dallas (9/17), passing for 231 yards with 4 TDs, 1 INT and a passer rating of 116.0...Completed 17-of-28 passes for 219 yards with 2 TDs and 1 INT vs. L.A. Chargers in the team's season opening win.

2016 Started a career-high 14 games for the defending Super Bowl champs, totaling 3,401 yards with 18 TDs and 10 INT on 289-of-486 (59.5%) passing for a passer rating of 84.6, all career-high marks...He finished the season with an 8-6 record as a starter as the Broncos finished the year 9-7 overall... Passed for 206 yards on 17-of-27 passing with 2 TDs and 1 INT vs. Oakland (1/1/17) as the Broncos won 24-6 to secure a winning record...Went 17-of-43 in a loss at Kansas City (12/25) for 183 yards with a 1 INT...Completed 25-of-40 passes for 282 yards with 1 rush for 4 yards in a loss vs. New England (12/18)... Attempted a career-high 51 passes on 35-of-51 passing for 282 yards and 1 TD at Tennessee (12/11)...Missed the team's Week 13 matchup with Jacksonville (12/4) due to a sprained left foot...Went 20-of-34 for 368 yards, a season-high, with 3 TDs for a passer rating of 125.6 in a close loss vs. Kansas City (11/27), marking 3 straight games with at least 2 TD passes for Siemian...Threw 40 times, with 25 completions for 258 yards with 2 TDs and 2 INTs at New Orleans (11/13)...Passed for 283 yards on 18-of-37 passing with 2 TDs and 1 INT in a loss at Oakland (11/6)...Went 20-of-38 for 276 yards and an INT vs. San Diego (10/30)...Passed for 157 yards of 14-of-25 passing for a passer rating of 88.3 vs. Houston (10/24)...Attempted 50 passes, completing 30, for 230 yards and a TD at San Diego (10/13)...Missed the team's matchup with Atlanta (10/9) with a shoulder injury...Completed 5-of-7 passes for 68 yards and a TD at Tampa Bay (10/2) before leaving the game due to injury... Went 23-of-32 for 312 yards with 4 TDs at Cincinnati (9/25) for a passer rating of 132.1, his 1st career game with a rating of 100.0+to give Denver its 3rd straight win...Passed for 266 yards on 22-of-33 passing with an INT vs. Indianapolis (9/18)...Made his 1st career NFL start vs. Carolina (9/8) and completed 18-of-26 passes for 178 yards with a TD and 2 INTs.

2015 Served as the 3rd-string quarterback behind future HOF QB Peyton Manning and Brock Osweiler for the Super Bowl 50 champions...Appeared in 1 regular-season game, kneeling the ball to end the 1st half at PIT, (12/20)...Did not appear in any of the team's playoff games...drafted in the 7th round (250th overall) in the 2015 draft.

COLLEGE Played 44 games (14 starts) during his Wildcat career...Passing for 5,931 yards on 550-of-934 passing (58.9 percent) with 27 TDs and 24 INTs...Started 11 games his redshirt senior season before missing the end of the season with a torn ACL.

PREP Attended Olympia HS in Windermere, Florida where he threw for an Orange County-record 6,144 yards and 53 TDs... He was named the Orlando Sentinel's 2009 Central Florida Offensive Player of the Year...Also lettered in baseball.

SIEMIAN'S NFL TOTALS

| YearGP/GS | Att | Comp | Pct | Yds | TD | INT | Lg | Sk/Yds | Rtg | Rush | Yds | TD |
|-----------------|-----|------|-------|-------|----|-----|-----|--------|------|------|-----|----|
| 2015 (Den)1/0 | 0 | 0 | - | 0 | 0 | 0 | - | 0/0 | - | 1 | -1 | 0 |
| 2016 (Den)14/14 | 486 | 289 | 59.5% | 3,401 | 18 | 10 | 76t | 31/187 | 84.6 | 28 | 57 | 0 |
| 2017 (Den)11/10 | 349 | 206 | 59.0% | 2,285 | 12 | 14 | 44 | 33/220 | 73.3 | 31 | 127 | 1 |
| 2018 (Min)0/0 | 0 | 0 | 0.0% | 0 | 0 | 0 | 0 | 0/0 | 0.0 | 0 | 0 | 0 |
| Totals26/24 | 835 | 495 | 59.3% | 5.686 | 30 | 24 | 76t | 64/407 | 79.9 | 60 | 183 | 1 |

Record as Starter: Record as Starter: 13-11 (8-6 in 2016, 5-5 in 2017)

SINGLE-GAME CAREER HIGHS

SIEMIAN'S CAREER GAME-BY-GAME (*starts; scores for games started only; games with 100+ passer rating in bold)

| 2015 DENVER Att. | Comp. | Yards | Pct. | TD | INT | Lg | Sk/Yds | Rating | Rush | Yds | TD | Score |
|-----------------------|-------|-------|------|----|-----|----|--------|--------|------|-----|----|----------|
| 12/20 at Pittsburgh 0 | 0 | 0 | - | 0 | 0 | - | 0/0 | - | 1 | -1 | 0 | L, 27-34 |
| 2015GP/GS: 1/0 | n | n | | n | n | | 0/0 | | 1 | - 4 | n | |

| 2016 DENVERAtt. | Comp. | Yards | Pct. | TD | INT | Lg | Sk/Yds | Rating | Rush | Yds | TD | Score |
|-------------------------------|----------|-------|-------|----|-----|-----|--------|--------|------|-----|----|----------|
| 9/8 vs. Carolina* 26 | 18 | 178 | 69.2 | 1 | 2 | 25t | 2/19 | 69.1 | 5 | 20 | 0 | W, 21-20 |
| 9/18 vs. Indianapolis*33 | 22 | 266 | 66.7 | 0 | 1 | 44 | 1/0 | 78.6 | 1 | 7 | 0 | W, 34-20 |
| 9/25 at Cincinnati*35 | 23 | 312 | 65.7 | 4 | 0 | 55t | 2/9 | 132.1 | 3 | 5 | 0 | W, 29-17 |
| 10/2 at Tampa Bay*7 | 3 | 68 | 71.4 | 1 | 0 | 19 | 3/20 | 141.7 | 0 | 0 | 0 | W, 27-7 |
| 10/13 at San Diego* 50 | 30 | 230 | 60.0 | 1 | 0 | 20 | 2/10 | 77.9 | 1 | 1 | 0 | L, 13-21 |
| 10/24vs. Houston*25 | 14 | 157 | 56.0 | 1 | 0 | 31 | 0/0 | 88.3 | 1 | -1 | 0 | W, 27-9 |
| 10/30 vs. San Diego* 38 | 20 | 276 | 52.6 | 0 | 1 | 40 | 1/9 | 65.2 | 3 | -2 | 0 | W, 27-19 |
| 11/6 at Oakland*37 | 18 | 283 | 48.6 | 2 | 1 | 69t | 2/17 | 81.3 | 0 | 0 | 0 | L, 20-30 |
| 11/13 at New Orleans* 40 | 25 | 258 | 62.5 | 2 | 2 | 18 | 6/24 | 76.9 | 6 | 5 | 0 | W, 25-23 |
| 11/27 vs. Kansas City* 34 | 20 | 368 | 58.8 | 3 | 0 | 76t | 5/28 | 125.6 | 5 | 23 | 0 | L, 27-30 |
| 12/11 at Tennessee* 51 | 35 | 334 | 68.6 | 1 | 0 | 34 | 3/20 | 93.1 | 0 | 0 | 0 | L, 10-13 |
| 12/18 vs. New England* . 40 | 25 | 282 | 62.5 | 0 | 1 | 31 | 4/31 | 73.1 | 1 | 4 | 0 | L, 3-16 |
| 12/25 at Kansas City* 43 | 17 | 183 | 39.5 | 0 | 1 | 26 | 0/0 | 43.1 | 0 | 0 | 0 | L, 10-33 |
| 1/1/17 vs. Oakland*27 | 17 | 206 | 63.0 | 2 | 1 | 43t | 0/0 | 95.6 | 2 | -5 | 0 | W, 24-6 |
| 2013486 | 289 | 3,401 | 59.5% | 18 | 10 | 62 | 31/187 | 84.6 | 28 | 57 | 0 | |
| 2017 DENVER Att. | Comp. | Yards | Pct. | TD | INT | Lg | Sk/Yds | Rating | Rush | Yds | TD | Score |
| 9/11 vs. LA Chargers* 28 | 17 | 219 | 60.7 | 2 | 1 | 44 | 4/38 | 94.2 | 6 | 19 | 1 | W, 24-21 |
| 9/17 vs. Dallas*32 | 22 | 231 | 68.8 | 4 | 1 | 27 | 2/29 | 116.0 | 5 | 14 | 0 | W, 42-17 |
| 9/24 at Buffalo* 40 | 24 | 259 | 60.0 | 0 | 2 | 29 | 3/4 | 58.2 | 3 | 12 | 0 | L, 16-26 |
| 10/1 vs. Oakland* 26 | 16 | 179 | 61.5 | 1 | 0 | 29 | 4/24 | 94.9 | 4 | 1 | 0 | W, 16-10 |
| 10/15 vs. NY Giants* 50 | 29 | 376 | 58.0 | 1 | 2 | 40 | 4/28 | 71.8 | 1 | 9 | 0 | |
| 10/22 at LA Chargers*35 | 25 | 207 | 71.4 | 0 | 1 | 23 | 5/25 | 74.3 | 2 | 14 | 0 | L, 0-21 |
| 10/30 at Kansas City* 36 | 19 | 198 | 52.8 | 1 | 3 | 29 | 3/11 | 43.5 | 2 | 20 | | L, 19-29 |
| 11/26 at Oakland21 | 11 | 149 | 52.4 | 2 | 0 | 34 | 1/7 | 107.0 | 2 | 9 | 0 | |
| 12/3 at Miami*41 | 19 | 200 | 46.3 | 0 | 3 | 36 | 3/33 | 30.5 | 3 | 16 | | L, 9-25 |
| 12/10 vs. New York Jets* . 31 | 19 | 200 | 61.3 | 1 | 0 | 27 | 2/11 | 90.8 | 3 | 13 | 0 | W, 23-0 |
| 12/14 at Indianapolis* 9 | 5 | 67 | 55.6 | 0 | 1 | 26 | 2/10 | 39.8 | 0 | 0 | 0 | W, 25-13 |
| 2017GP/GS: 11/10204 | 126 | 1,710 | 61.8% | 10 | 9 | 81t | 8/70 | 86.4 | 7 | 20 | 0 | , |
| 2018 MINNESOTA Att. | Comp. | Yards | Pct. | TD | INT | Lg | Sk/Yds | Rating | Rush | Yds | TD | Score |
| 9/9 vs. San Francisco D | ID NOT P | LAY | | | | | | | | | | |
| 9/16 at Green Bay D | ID NOT P | LAY | | | | | | | | | | |
| 9/27 vs. Buffalo | | | | | | | | | | | | |
| 10/7 at LA Rams D | | | | | | | | | | | | |
| 10/14 at Philadelphia D | ID NOT P | LAY | | | | | | | | | | |
| 10/21vs. Arizona | | | | | | | | | | | | |
| 10/28 at NY lets | | | | | | | | | | | | |
| 11/4 New Orleans | | | | | | | | | | | | |
| 11/11 Detroit | | | | | | | | | | | | |
| | | | | | | | | | | | | |
| 11/25 Green Bay | | | | | | | | | | | | |
| 12/2 at New England | | | | | | | | | | | | |
| 12/10 at Seattle | | | | | | | | | | | | |
| 12/16 Miami | | | | | | | | | | | | |
| 12/23 at Detroit | | | | | | | | | | | | |
| 12/30 Chicago | | | | | | | | | | | | |
| 2018GP/GS: 0/00 | 0 | 0 | 0% | 0 | 0 | 0 | 0/0 | 0.0 | 0 | 0 | 0 | |
| | | | | | | | - | | | | | |

| SIEMIAN'S TOUCHDOWNS | |
|---------------------------|---|
| GAME | Play |
| vs. Carolina. 9/8/16 | |
| at Cincinnati 9/25/16 | 41 nace to F. Sanders, 7 nace to F. Sanders, 1 nace to I. Philling, 55 nace to D. Thomas |
| at Tampa Bay, 10/2/16 | 11 pass to D. Thomas |
| at San Diego, 10/13/16 | 5 pass to B. Fowler |
| vs. Houston, 10/24/16 | 4 pass to D. Thomas |
| at Oakland, 11/6/16 | |
| at New Orleans, 11/13/16 | 14 pass to I. Taylor, 2 pass to D. Thomas |
| vs. Kansas Litv. 11/2//16 | b pass to I. Lavior. 35 pass to E. Sanders. /6 pass to B. Fowler |
| at Tennessee, 12/11/16 | |
| vs. Oakland, 1/1/17 | |
| vs. LA Chargers, 9/11/17 | |
| vs. Dallas. 9/17/1710 |) nass to E. Sanders. 16 nass to C. Anderson. 6 nass to E. Sanders. 2 nass to V. Green |
| vs. Oakland, 10/1/17 | |
| νε NV Giants 10/15/17 | 13 nass to l Heijerman |
| at Kansas City, 10/30/17 | |
| at Oakland, 11/26/17 | 11 pass to A. Derby 25 pass to C. Latimer, 22 pass to B. Fowler 20 pass to D. Thomas 31 (30 passing, 1 rushing) |
| vs. NY Jets, 12/10/17 | |
| Total | |
| | |



KYLE SLOTER

POSITION: Quarterback HEIGHT/WEIGHT: 6-5/218

DOB: 2-7-94

HOMETOWN: Johns Creek, GA

COLLEGE: Northern Colorado

ACQUIRED: PS 2017 NFL SEASON: 2 VIKINGS SEASON: 2

2018 GP/GS n/n

Career GP/GS n/n

Playoffs GP/GS n/n

· Teammates with fellow Vikings T Rashod Hill before transferring to Northern Colorado.

OFF THE FIELD Had a job offer with Ashford Advisors, a financial company in his hometown of Atlanta before deciding to pursure a career in the NFL.

PRO Entered the NFL as a rookie free agent following the 2017 NFL Draft...Signed by the Broncos on 5/11/17...Released by Denver on 9/2/17...Signed to the Vikings practice squad on 9/4/17...Signed to the Vikings active roster on 9/16/17.

2018 Inactive Weeks 1-7.

2017 Active for 6 games in 2017 but did not appear in a game... Inactive at Philadelphia (1/21/18)...Inactive for the Vikings Divisional Round defeat of the Saints (1/14/18)...Inactive in Weeks 10-17...Active but did not play Weeks 6-8.. Inactive at Chicago (10/9)...Active but did not play vs. Detroit (10/1) Tampa Bay (9/24) and at Pittsburgh (9/17)...Signed to the Vikings active roster on 9/16.

COLLEGE Began his collegiate career at Southern Mississippi as a wide receiver... Saw action in 13 games (2 starts) during his 3 seasons at USM, catching 7 passes for 47 yards (6.7 avg.) with 1 TD...Earned placement on Conference-USA Commissioner's Honor Roll in all 3 years at Southern Miss (2012-14)..Played 11 games in his 1st season at UNC, catching 6 passes for 60 yards before transitioning to QB...Completed 197-of-318 passes (61.9%) for 2,665 yards with 29 TDs and 10 INTs while also running in 3 TDs.

PREP Attended Mount Pisgah Christian School in Johns Creek, Georgia...Earned All-State honors in both football and bas-



22

HARRISON SMITH

POSITION: Safety HEIGHT/WEIGHT: 6-2/214

DOB: 2-2-89 HOMETOWN: Knoxville. TN COLLEGE: Notre Dame

ACQUIRED: D1b (#29) 2012

NFL SEASON: 7 VIKINGS SEASON: 7

2018 GP/GS 7/7

Career GP/GS 90/89

Playoffs GP/GS 4/4

· Named First Team All-Pro in 2017, the first All-Pro honor of

- · Set Vikings record in 2015 with his 4th career INT return TD, returning 4 of his 12 INTs for scores in his 4 NFL seasons.
- · Ranks 7th all-time in Vikings history in tackles among DBs with 639 career tackles.
- · Has 12.0 career sacks, a franchise record among defensive backs. His 3.0 total sacks thus far in 2018 are tied for a career
- · Currently tied for 10th all-time in team history in career INTs with 19

OFF THE FIELD Graduated with a management-entrepreneurship degree in 2011 and was enrolled in graduate studies program during his senior season...His grandfather served in the U.S. Navy...His aunt, Elaine Hendrix, is an actress and has appeared in such films and shows as Friends, NCIS, and The Parent Trap...Active with hospital visits to the U of M Masonic Children's Hospital and assisted with the Greenway Gridiron Gallop 5k race on Father's Day...Hosts annual Kickin' It With Harrison kickball event at the team's headquarters that welcomes participants from Big Brothers Big Sisters of the Twin Cities, an organization he supports year-round...Earned his pilot's license at a local Minnesota airport, attending classes and lessons during the offseason.

HONORS Named 1st-Team All-Pro in 2017 by the AP, PFWA and Sporting News...Earned Pro Bowl honors in 2015, 2016 and 2017..Named to the All-NFL and All-NFC team by PFWA in 2017...Selected the 2017 Minnesota Vikings Defensive Player of the Year...Voted #73 after 2015, #74 after 2016 and #46 after 2017 on the NFL's Top 100 list...Named All-Rookie in 2012 by Pro Football Weekly/PFWA and National Football Post...Voted the Vikings Rookie of the Year in 2012...Received NFC Defensive Player of the Week honors at Green Bay (12/23/17).

PRO Has more sacks (12.0) than any other DB in franchise history...Signed contract extension in 2016 offseason...Earned Pro Bowl berths following the 2015, 2016 and 2017 seasons... Set Vikings record by returning his 4th career INT TD vs. N.Y. Giants (12/27/15), breaking old mark of 3 shared by 8 players... Ranks 6th in Vikings history with 332 career INT return yards... Led the team in tackles and interceptions in 2014...Tied for 3rd in the NFL with 5 INTs and 2nd in INT return yards with 150 in 2014...Only player in the NFL in 2014 with at least 3.0 sacks and 3 INTs...Career-long INT return at St. Louis (9/7/14) when taking an Austin Davis pass 81 yards for a TD...4 career INT return TDs is Vikings franchise record...His 3 INT returns of 50+ yards is a Vikings record...5 INTs in 2014 is most by a Vikings safety since Darren Sharper snagged 9 in 2005...Earned All-Rookie honors in 2012...Tied Vikings rookie record with 2 INT return TDs on the season and was 1 shy of the team record for a season... Returned 2 of his opening 3 NFL INTs for TDs...Became 1st Vikings rookie safety to start all 16 games in a season...Selected #29 overall in 2012 by the Vikings...Became just the 3rd Notre Dame player and 3rd DB chosen by the Vikings in the 1st round in team history.

2018 Totaled 5 tackles (3 solo) 1 QBH, 2 PD and 1 INT at New York (10/21). Returned his 3rd quarter INT of Sam Darnold 52 yard, the 4th INT return of 50+ yards in his career, a franchise record...Recorded his 3rd sack of the season vs. Arizona (10/14), tying his career-high season total set in 2014. Finished with 7 tackles (4 solo), 1 TFL, 1 sack, and 1 QBH...Made 5 tackles (4 solo), 2 QBHs and 2 PBUs at Philadelphia (10/7). Laid a big hit on WR Alshon leffery to force a key redzone incompletion and stall a 4th quarter Eagles drive...Tallied 2 solo tackles at Los Angeles (9/27)...Recorded 5 tackles (4 solo), 1 sack, 1 QBH and 1 FF vs. Buffalo (9/23)...Notched 8 tackles (6 solo), 1 TFL and 1 PD at Green Bay (9/16)...Awarded NFC Defensive Player of the Week for his efforts against San Francisco on 9/9, where he became the Vikings' all-time leader in career sacks amongst defensive backs (10.0) when he sacked Jimmy Garoppolo in the 4th quarter...Also tallied 8 tackles (7 solo) and a game-sealing interception.

2017 Started all 16 games for the 3rd time in his career and totaled 93 tackles with a team-high 5 INTs, earning AP All-Pro honors, a trip to the Pro Bowl and All-NFL and All-NFC honors by PFWA...Totaled 6 solo tackles at Philadelphia (1/21/18) in the NFC Championship...Made 6 tackles (4 solo), 1 sack, 1 TFL and 1 QBH vs. New Orleans (1/14/18) in the Vikings Divisional Playoff Round victory....Had a standout performance at Green Bay (12/23) as the Vikings forced their 1st shutout of the Packers since 1971, totaling 7 tackles (6 solo) 2 INTs, his 1st career multi-INT day, 2 PBU, 1 TFL and 1 OBH... Posted 4 tackles (2 solo) and a TFL vs. Cincinnati (12/17) to help the Vikings clinch the NFC North title...Registered 6 tackles (4 solo) and a PD at Detroit (11/23) on Thanksgiving Day...Led the team and set a new season-high with 12 tackles (10 solo) and 2 TFL at Washington (11/12)...Recorded a 10 tackles (7 solo), 2 QBHs, a TFL and a PBU vs. Cleveland (10/29) at Twickenham Stadium in London, England as a part of the NFL's International Series... Posted 4 tackles (2 solo) and a TFL vs. Baltimore (10/22) as the Vikings defense held the Rayens to 208 yards of total offense... Became the 2nd DB in 2017 to record a sack and an INT in the same game, totaling 5 tackles (4 solo) 1.5 sacks, 2 TFL, 4 QBH, 1 INT and 2 PD vs. Green Bay (10/15)...Posted 3 solo tackles, 2 PD, a TFL, QBH and his 2nd INT of the season at Chicago (10/9)... Led the team with 8 total tackles (6 solo), 2 PD and the 13th INT of his career and 1st since 2015 vs. Tampa Bay (9/24).

2016 Played through an ankle injury and totaled 104 tackles and 2.0 sacks in 14 games, all starts, while earning his 2nd career Pro Bowl nod...Returned from injury at Green Bay (12/24) and registered 4 solo tackles to surpass 500 tackles in his career...Posted 8 tackles (7 solo) and a TFL vs. Dallas (12/1)... Posted his 2nd double-digit tackle performance of the season. tallying 10 total tackles (9 solo) and his 2nd sack of the year vs. Arizona (11/20); his 7.5 career sacks are 2.0 sacks shy of setting the Vikings all-time record for sacks by a DB...Posted 11 tackles and his 4th career FR at Philadelphia (10/3)...Led the Vikings in tackles for the 2nd consecutive game, totaling 8 tackles and 1 PD vs. Houston (10/9)...Led the Vikings in tackles with 9 vs. NY Giants (10/3)...Had 6 tackles, and the 1st sack of the season at Carolina (9/25)...Had 9 tackles (6 solo), 1 TFL and 1 PD at Tennessee (9/11), the 1st game in his home state since high school...Had INT called back after a roughing the passer penalty against the Titans.

2015 Named to Pro Bowl for 1st time in his career...Key part of Vikings defense that set the tone for NFC North Champions, ranking #5 in the NFL in scoring defense and jumping to #12 in the NFL in passing defense, #13 in total defense...Set Vikings record with 4th career INT return TD on his 12th career pick... Snared INTs off both Peyton and Eli Manning during the season...Started all 13 regular-season games he played and Wild Card Playoff...Missed 3 games with injury...Sacked Matthew Stafford at Detroit (10/25) and shared sack of Aaron Rodgers at Green Bay (1/3/16) with DT Tom Johnson...Notched season-high 11 tackles vs. San Diego (9/27) and had season-high 8 solo stops vs. San Diego (9/27) and to Oakland (11/15).

2014 Led the team with a career-high 5 INTs, that ranked tied for 3rd in the NFL and tied for 2nd in the NFC...His 150 INT return yards was 2nd best in the NFL...Led the team in tackles for the 1st time in his career...Career highs in tackles (120), solo tackles (82), sacks (3.0), TFL (4.0) and INTs (5)...Was the only player in the NFL to have at least 3 INTs and 3 sacks...His 5 INTs were the most by a Vikings safety since Darren Sharper had 9 in 2005...Played a major role in improving the Vikings pass defense from 31st in 2013 to 7th in 2014...Career-long INT return for a TD Week 1 at St. Louis (9/7) when taking back an Austin Davis pass 81 yards for a TD. 9th longest INT return in team history...He is tied for the franchise record with 3 INTs returned for TD...His 3 INT returns of 50+ yards is a team record...Set a career-high in tackles vs. New England (9/14) with 13...His 2 TFL vs. Carolina (11/30) was a career-high...3 passes defensed against Drew Brees at New Orleans (9/21) was a career-high... Started all 16 games.

2013 Averaged over 8 tackles per game, notching 66 in 8 games played...Returned to the field for the final 3 games of regular season, coming back vs. Philadelphia (12/15) in upset win over playoff-bound Eagles...Vikings went 2-1 in final 3 games of season...Missed 8 games as he recovered from injury yet finished 5th on team in tackles...Suffered injured toe vs. Carolina (10/13) and was placed on injured reserve for recall... Grabbed 2nd INT in consecutive games vs. Cleveland (9/22)... Snagged 1st INT of season at Chicago (10/15) when he picked off Jay Cutler...Started season opener at Detroit (9/8) and led DBs with 10 tackles...Intercepted multiple passes (2) for the 2nd time in his career, finishing 2nd on the team.

2012 Impact rookie had record-setting debut...Started all 16 games and Wild Card playoff game...Tied Vikings rookie record with 2 INT-return TDs and was 1 shy of overall club record for a season...Ranked tied for 3rd in NFL with pair of INT-return scores and ranked 2nd among NFL rookies...Led all NFL safeties with 2 INTs return TDs...Ranked 2nd on team with 129 tackles and led team with 87 yards on INT returns while matching the team-high with 3 INTs...Set Vikings record with 16 starts by a



Harrison Smith hosts his annual Kickin' It With Harrison dodgeball event for Big Brothers Big Sisters of the Twin Cities at the Vikings facility.

rookie safety, passing previous high of 14 by Chuck Lamson in 1962...Ranks 3rd in INT return yards by a Vikings rookie...Had 10+ tackles in 5 games on the season and season-high 12 stops at Green Bay (12/2) and at St. Louis (12/16)...Notched lone sack at Houston (12/23), catching Matt Schaub.

COLLEGE Started in 47 of his 51 collegiate contests...Is the only player in Irish history to register more than 200 tackles (309), 15 TEL (18.5) and 15 pass breakups (28) in a career...Was the lone captain of the 2011 Fighting Irish, an honor that has only been bestowed on 4 players at Notre Dame in the past 40 years...Split time at Notre Dame at outside linebacker and safety...Made 15 starts at LB before making the full-time switch to

safety 6 games into the 2009 season...Started final 38 games... Ranks 2nd in ND history with 28 career pass breakups...Is 9th all-time with 309 career tackles...Had 3 INTs vs. Miami in 2010 Sun Bowl, setting ND single-game record.

PREP Named the Gatorade Player of the Year in Tennessee in 2006...Attended Knoxville Catholic HS...Honored as 2006 American General Tennessee Mr. Football Back of the Year after rushing for 1,340 yards and 19 TDs...Named 2006 Tennessee Class 3A All-State DB...East Tennessee HS Player of the Year in 2007...Earned Tennessee Class 3A 1st-team All-State honors as a junior...Played basketball.

SMITH'S NFL TOTALS

| | Tacki | es | | | | | | | | Special |
|-----------------|-------|-------|-------|-------|----------|-----|-----|-----|-------|---------|
| YearGP/GS | Solo | Asst. | Total | Sacks | INTs | PBU | TFL | QBH | FF/FR | Teams |
| 2012 (Min)16/16 | 79 | 50 | 129 | 1.0 | 3 (87) | 13 | 2 | 5 | 1/1 | 9 |
| Playoffs1/1 | 7 | 1 | 8 | 0.0 | 0 | 0 | 2 | 0 | 0/0 | 0 |
| 2013 (Min)8/7 | 50 | 16 | 66 | 0.0 | 2 (4) | 3 | 2 | 0 | 0/1 | 5 |
| 2014 (Min)16/16 | 82 | 38 | 120 | 3.0 | 5 (150) | 9 | 4 | 3 | 1/0 | 1 |
| 2015 (Min)13/13 | 56 | 31 | 87 | 1.5 | 2 (35) | 2 | 3 | 6 | 1/0 | 0 |
| Playoffs1/1 | 3 | 1 | 4 | 0.0 | 0 | 1 | 1 | 0 | 0/0 | 0 |
| 2016 (Min)14/14 | 70 | 34 | 104 | 2.0 | 0 | 3 | 4 | 5 | 0/2 | 0 |
| 2017 (Min)16/16 | 61 | 32 | 93 | 1.5 | 5 (42) | 13 | 10 | 10 | 0/0 | 0 |
| Playoffs2/2 | 10 | 2 | 12 | 1 | 1.0 | 1 | 0 | 0 | 0 | 0 |
| 2018 (Min)7/7 | 30 | 10 | 40 | 3.0 | 2 (56) | 6 | 4 | 6 | 1/1 | 0 |
| Totals90/89 | 428 | 211 | 639 | 12.0 | 19 (384) | 48 | 29 | 35 | 4/5 | 15 |
| Playoffs 4/4 | 20 | 4 | 24 | 1.0 | 0 | 1 | 4 | 1 | 0/0 | 0 |

SINGLE-GAME CAREER HIGHS

| Tackles 13vs. New England, 9/14/14 |
|---|
| Solo Tackles |
| Interception2at. Green Bay, 12/23/17 |
| Long INT Return 81tat St. Louis, 9/7/14 |
| INT Return TDs14x, last vs. NY Giants, 12/27/15 |
| Sack 1.5vs. Green Bay, 10/15/17 |
| Tackles For Loss2.03x, last at Washington, 11/12/17 |
| QB Hurries42x, last vs. Green Bay, 10/15/17 |
| Passes Defensed32x, last at New Orleans, 9/21/14 |
| Forced Fumble14x, last vs. Detroit, 9/20/15 |
| Fumble Recovery14x, last at Philadelphia, 10/23/16 |

SMITH'S CAREER GAME-BY-GAME (* starts)

| 2012 PD | U | A | T | TFL | SK | QH | FF | FR | INT | |
|---------------------|-------|----|-----|-----|-----|----|----|----|-----|---|
| vs JAC - 9/9*. | 3 | 4 | 7 | 0 | 0.0 | 0 | 0 | 0 | 0 | 1 |
| at IND - 9/16* | ·7 | 2 | 9 | 0 | 0.0 | 0 | 0 | 0 | 0 | 1 |
| vs SF - 9/23* | 3 | 6 | 9 | 0 | 0.0 | 0 | 0 | 0 | 0 | 1 |
| at DET - 9/30 | *3 | 2 | 5 | 0 | 0.0 | 0 | 0 | 0 | 0 | 3 |
| vs TEN - 10/7 | *2 | 0 | 2 | 0 | 0.0 | 0 | 0 | 1 | 0 | 0 |
| at WAS - 10/1 | 4*1 | 3 | 4 | 0 | 0.0 | 0 | 0 | 0 | 0 | 1 |
| vs ARZ - 10/2 | 1*5 | 4 | 9 | 0 | 0.0 | 0 | 0 | 0 | 1 | 1 |
| vs TB - 10/25 | *10 | 1 | 11 | 0 | 0.0 | 0 | 0 | 0 | 0 | 0 |
| at SEA - 11/4 | ·6 | 4 | 10 | 0 | 0.0 | 0 | 0 | 0 | 0 | 0 |
| vs DET - 11/11 | *4 | 3 | 7 | 0 | 0.0 | 0 | 0 | 0 | 0 | 0 |
| at CHI - 11/25 | *5 | 2 | 7 | 1 | 0.0 | 0 | 0 | 0 | 0 | 0 |
| at GB - 12/2*. | 8 | 4 | 12 | 0 | 0.0 | 0 | 0 | 0 | 1 | 1 |
| vs CHI - 12/9* | 4 | 3 | 7 | 0 | 0.0 | 1 | 0 | 0 | 1 | 1 |
| at STL - 12/16 | i*8 | 4 | 12 | 0 | 0.0 | 0 | 0 | 0 | 0 | 0 |
| at HOU - 12/2 | 3*5 | 5 | 10 | 1 | 1.0 | 4 | 1 | 0 | 0 | 1 |
| vs GB - 12/30 | *5 | 3 | 8 | 0 | 0.0 | 0 | 0 | 0 | 0 | 2 |
| 2012GP/GS:16, 13 | /1679 | 50 | 129 | 2 | 1.0 | 5 | 1 | 1 | 3 | |
| 2012 PLAYOF | FS | | | | | | | | | |

| 2013U PD | A | T | TFL | SK | QH | FF | FR | INT | |
|----------------------|-----|-------|-------|---------|-------|-----|-----|------|----|
| at DET - 9/8*7 | 3 | 10 | 0 | 0.0 | 0 | 0 | 1 | 0 | 1 |
| at CHI - 9/15*8 | 3 | 11 | 0 | 0.0 | 0 | 0 | 0 | 1 | 1 |
| vs. CLE - 9/22*6 | 0 | 6 | 1 | 0.0 | 0 | 0 | 0 | 1 | 1 |
| vs. PIT - 9/29* 6 | 2 | 8 | 0 | 0.0 | 0 | 0 | 0 | 0 | 0 |
| vs. CAR - 10/13*3 | 3 | 6 | 0 | 0.0 | 0 | 0 | 0 | 0 | 0 |
| at NYG - 10/21*INJU | JRE | D RES | SERVI | ED - DI | ESIGN | ATE | FOR | RETU | RN |
| vs. GB - 10/27*INJU | JRE | D RES | SERVI | ED - DE | ESIGN | ATE | FOR | RETU | RN |
| at DAL - 11/3* INJU | JRE | D RES | SERVI | ED - DE | ESIGN | ATE | FOR | RETU | RN |
| vs. WAS - 11/7* INJU | JRE | D RES | SERVI | ED - DE | ESIGN | ATE | FOR | RETU | RN |
| at SEA - 11/17*INJL | JRE | D RES | SERVI | ED - DE | ESIGN | ATE | FOR | RETU | RN |
| at GB - 11/24* INJU | JRE | D RES | SERVI | ED - DE | ESIGN | ATE | FOR | RETU | RN |
| vs. CHI - 12/1* INJU | JRE | D RES | SERVI | ED - DE | ESIGN | ATE | FOR | RETU | RN |
| at BAL - 12/8* INJU | JRE | D RES | SERVI | ED - DE | ESIGN | ATE | FOR | RETU | RN |
| vs. PHI - 12/156 | 3 | 9 | 0 | 0.0 | 0 | 0 | 0 | 0 | 0 |
| at CIN - 12/22*6 | 1 | 7 | 0 | 0.0 | 0 | 0 | 0 | 0 | 0 |
| vs. DET - 12/29*8 | 1 | 9 | 1 | 0.0 | 0 | 0 | 0 | 0 | 0 |
| 2013 GP/GS:8/750 | 16 | 66 | 2 | 0.0 | 0 | 0 | 1 | 2 | 3 |

| 2014U | Α | т | TFL | SK | QH | FF | FR | INT | PD | 2017U | Α | т | TFL | SK | QH | FF | FR | INT | PD |
|-----------------------------------|----|--------|--------|------------|--------|----|----|-----|--------|----------------------|----|----|-----|-----|----|----|----|-----|----|
| at STL - 9/7*4 | 0 | 4 | 1 | 1.0 | 2 | 0 | 0 | 1 | 1 | vs. NO - 9/11*3 | 4 | 7 | 0 | 0.0 | 0 | 0 | 0 | 0 | 1 |
| vs. NE - 9/14*7 | 6 | 13 | 0 | 0.0 | 0 | 0 | 0 | 0 | 0 | at PIT - 9/17*2 | 4 | 6 | 0 | 0.0 | 0 | 0 | 0 | 0 | 0 |
| at NO - 9/21*4 | 4 | 8 | 0 | 0.0 | 0 | 0 | 0 | 0 | 3 | vs. TB - 9/24* 6 | 2 | 8 | 0 | 0.0 | 0 | 0 | 0 | 1 | 2 |
| vs. ATL - 9/28*5 | 4 | 9 | 0 | 0.0 | 0 | 0 | 0 | 1 | 1 | vs. DET - 10/1* 4 | 0 | 4 | 1 | 0.0 | 1 | 0 | 0 | 0 | 0 |
| at GB - 10/2*6 | 1 | 7 | 0 | 0.0 | 0 | 0 | 0 | 1 | 1 | at CHI - 10/9*1 | 5 | 6 | 1 | 0.0 | 1 | 0 | 0 | 1 | 2 |
| vs. DET - 10/12*2 | 2 | 4 | 0 | 0.0 | 0 | 0 | 0 | 0 | 0 | vs. GB - 10/15* 4 | 1 | 5 | 2 | 1.5 | 4 | 0 | 0 | 1 | 2 |
| at BUF - 10/19*5 | 0 | 5 | 0 | 0.0 | 1 | 1 | 0 | 0 | 0 | vs. BAL - 10/22*2 | 2 | 4 | 1 | 0.0 | 0 | 0 | 0 | 0 | 0 |
| at TB - 10/26*2 | 4 | 6 | 0 | 0.0 | 0 | 0 | 0 | 0 | 0 | at CLE - 10/29*7 | 3 | 10 | 1 | 0.0 | 2 | 0 | 0 | 0 | 1 |
| vs. WAS - 11/2*10 | 2 | 12 | 0 | 0.0 | 0 | 0 | 0 | 0 | 0 | at WAS - 11/12*10 | 2 | 12 | 2 | 0.0 | 0 | 0 | 0 | 0 | 0 |
| at CHI - 11/16*2 | 2 | 4 | 0 | 0.0 | 0 | 0 | 0 | 1 | 1 | vs. LAR - 11/19* 2 | 0 | 2 | 0 | 0.0 | 0 | 0 | 0 | 0 | 2 |
| vs. GB - 11/23* 6 | 6 | 12 | 0 | 0.0 | 0 | 0 | 0 | 0 | 1 | at DET - 11/23* 4 | 2 | 6 | 0 | 0.0 | 0 | 0 | 0 | 0 | 1 |
| vs. CAR - 11/30*6 | 2 | 8 | 2 | 1.0 | 0 | 0 | 0 | 0 | 0 | at ATL - 12/3* 5 | 1 | 6 | 0 | 0.0 | 1 | 0 | 0 | 0 | 0 |
| vs. NYJ - 12/7*7 | 2 | 9 | 1 | 1.0 | 0 | 0 | 0 | 0 | 0 | at CAR - 12/10*0 | 1 | 1 | 0 | 0.0 | 0 | 0 | 0 | 0 | 0 |
| at DET - 12/14* 8 | 0 | 8 | 0 | 0.0 | 0 | 0 | 0 | 0 | 0 | vs. CIN - 12/17* 2 | 2 | 4 | 1 | 0.0 | 0 | 0 | 0 | 0 | 0 |
| at MIA - 12/21* 5 | 2 | 7 | 0 | 0.0 | 0 | 0 | 0 | 1 | 1 | at GB - 12/23*5 | 2 | 7 | 1 | 0.0 | 1 | 0 | 0 | 2 | 2 |
| vs. CHI - 12/28*3 | 1 | 4 | 0 | 0.0 | 0 | 0 | 0 | 0 | 0 | vs. CHI - 12/31* 4 | 1 | 5 | 0 | 0.0 | 0 | 0 | 0 | 0 | 2 |
| 2014GP/GS:16/1682 | 38 | 120 | 4 | 3.0 | 3 | 1 | 0 | 5 | 9 | 2017GP/GS: 16/1661 | 32 | 93 | 10 | 1.5 | 10 | 0 | 0 | 5 | 15 |
| | | | | | | | | | | 2017 PLAYOFFS | | | | | | | | | |
| 2015U | Α | T | TFL | SK | QH | FF | FR | INT | PD | vs. NO - 1/14/18* .4 | 2 | 6 | 1 | 1.0 | 0 | 0 | 0 | 0 | 1 |
| at SF - 9/14 *7 | 3 | 10 | 0 | 0.0 | 0 | 0 | 0 | 0 | 0 | at PHI - 1/21/18*6 | 0 | 6 | 0 | 0.0 | 0 | 0 | 0 | 0 | 0 |
| vs. DET - 9/20 *4 | 3 | 7 | 0 | 0.0 | 2 | 1 | 0 | 0 | 0 | 2017GP/GS: 2/210 | 2 | 12 | 1 | 1.0 | 0 | 0 | 0 | 0 | 1 |
| vs. SD - 9/27 * 8 | 3 | 11 | 1 | 0.0 | 1 | 0 | 0 | 0 | 0 | | | | | | | | | | |
| at DEN - 10/4 * 4 | 4 | 8 | 0 | 0.0 | 0 | 0 | 0 | 1 | 1 | 2018U | Α | T | TFL | SK | QH | FF | FR | INT | PD |
| vs. KC - 10/18 *3 | 2 | 5 | 0 | 0.0 | 0 | 0 | 0 | 0 | 0 | vs. SF - 9/9*7 | 1 | 8 | 2 | 1.0 | 1 | 0 | 1 | 1 | 1 |
| at DET - 10/25 *4 | 4 | 8 | 1 | 1.0 | 0 | 0 | 0 | 0 | 0 | at GB - 9/16*6 | 2 | 8 | 1 | 0.0 | 0 | 0 | 0 | 0 | 1 |
| at CHI - 11/1 *3 | 5 | 8 | 0 | 0.0 | 2 | 0 | 0 | 0 | 0 | vs. BUF - 9/23*4 | 1 | 5 | 0 | 1.0 | 1 | 1 | 0 | 0 | 0 |
| vs. STL - 11/8 *2 | 0 | 2 | 0 | 0.0 | 1 | 0 | 0 | 0 | 0 | at LAR - 9/27*2 | 0 | 2 | 0 | 0.0 | 0 | 0 | 0 | 0 | 0 |
| at OAK - 11/15 * 8 | 2 | 10 | 0 | 0.0 | 0 | 0 | 0 | 0 | 0 | at PHI - 10/7*4 | 1 | 5 | 0 | 0.0 | 2 | 0 | 0 | 0 | 2 |
| vs. GB - 11/22 *3 | 2 | 5 | 0 | 0.0 | 0 | 0 | 0 | 0 | 0 | vs. AZ - 10/14*4 | 3 | 7 | 1 | 1.0 | 1 | 0 | 0 | 0 | 0 |
| at ATL - 11/29 IN | | | | | | | | | | at NYJ - 10/21*3 | 2 | 5 | 0 | 0.0 | 1 | 0 | 0 | 1 | 2 |
| vs. SEA - 12/6 *2 | 0 | 2 | 1 | 0.0 | 0 | 0 | 0 | 0 | 0 | vs. NO - 10/28 | | | | | | | | | |
| at AZ - 12/10IN | | | | | | | | | | vs. DET - 11/4 | | | | | | | | | |
| vs. CHI - 12/20 IN | | | | | | | | | | at CHI - 11/18 | | | | | | | | | |
| vs. NYG - 12/27 * .3 | 3 | 6 | 0 | 0.0 | 0 | 0 | 0 | 1 | 1 | vs. GB - 11/25 | | | | | | | | | |
| at GB - 1/3/16 *5 | 0 | 5 | 0 | 0.5 | 0 | 0 | 0 | 0 | 0 | at NE - 12/2 | | | | | | | | | |
| 2015GP/GS:13/1356 | 31 | 87 | 3 | 1.5 | 6 | 1 | 0 | 2 | 2 | at SEA - 12/10 | | | | | | | | | |
| 2015 PLAYOFFS | | | | | • | • | | • | | vs. MIA - 12/16 | | | | | | | | | |
| vs. SEA* - 1/10/16 * 3 | 1 | 4 | 1 | 0.0 | 0 | 0 | 0 | 0 | 1 | at DET - 12/23 | | | | | | | | | |
| 2045 | | | | eu | | | | | | vs. CHI - 12/30 | 40 | | | | _ | | | | _ |
| 2016U | A | T | TFL | SK | ÕН | FF | FR | INT | PD | 2018 GP/GS: 7/730 | 10 | 40 | 4 | 3.0 | 6 | 1 | 1 | 2 | 6 |
| at TN - 9/11*6 vs. GB - 9/18*5 | 3 | 9 | 1 | 0.0 | 0 | 0 | 0 | 0 | 1 0 | | | | | | | | | | |
| at CAR - 9/25*6 | 3 | 8 6 | 0 1 | 0.0 1.0 | 0 1 | 0 | 0 | 0 | 0 | | | | | | | | | | |
| vs. NYG - 10/3*6 | 3 | 9 | 0 | 0.0 | 0 | 0 | 0 | 0 | 0 | | | | | | | | | | |
| vs. HOU - 10/9*5 | 3 | 8 | 0 | 0.0 | 0 | 0 | 0 | 0 | 1 | | | | | | | | | | |
| at PHI - 10/23*4 | 7 | 11 | 0 | 0.0 | 0 | 0 | 1 | 0 | 0 | | | | | | | | | | |
| at CHI - 10/31*4 | 2 | 6 | 0 | 0.0 | 0 | 0 | 0 | 0 | 0 | | | | | | | | | | |
| vs. DET - 11/6* 5 | 4 | 9 | 0 | 0.0 | 1 | 0 | 0 | 0 | 0 | | | | | | | | | | |
| at WAS - 11/13* 3 | 3 | 6 | 0 | 0.0 | 0 | 0 | 0 | 0 | 1 | | | | | | | | | | |
| vs. ARI - 11/20*9 | 1 | 10 | 1 | 1.0 | 1 | 0 | 0 | 0 | 0 | | | | | | | | | | |
| at DET - 11/24* 3 | 4 | 7 | 0 | 0.0 | 2 | 0 | 0 | 0 | 0 | | | | | | | | | | |
| vs. DAL - 12/1*7 | 1 | 8 | 1 | 0.0 | 0 | 0 | 0 | 0 | 0 | | | | | | | | | | |
| at JAX - 12/11IN | | | | 5.0 | 5 | 5 | 5 | J | 5 | | | | | | | | | | |
| vs. IND - 12/18IN | | | | | | | | | | | | | | | | | | | |
| at GB - 12/24*4 | 0 | 4 | 0 | 0.0 | 0 | 0 | 0 | 0 | 0 | | | | | | | | | | |
| vs. CHI - 1/1/17* 3 | 0 | 3 | 0 | 0.0 | 0 | 0 | 0 | 0 | 0 | | | | | | | | | | |
| 2016GP/GS:14/1470 | | | | 2.0 | 5 | 0 | 1 | 0 | 3 | | | | | | | | | | |
| | | | | | | | | | | | | | | | | | | | |

| SMITH'S TOUCHDOWNS | |
|--------------------------------|-------------|
| GAME | ΡΙΔΥ |
| vs. Arizona, 10/21/12 | |
| vs. Chicago. 12/9/12 | |
| @ St. Louis, 9/7/14 | |
| vs. N.Y. Giants. 12/27/15 | |
| Total | |
| TOTAL | 4 (4 IN 15) |
| SMITH'S INTERCEPTIONS | |
| GAMEQB | INT (Vds) |
| vs. Arizona, 10/21/12Joh | |
| @ Green Bay. 12/2/12Aa | |
| vs. Chicago, 12/9/12lay | |
| @ Chicago, 9/15/13lay | |
| vs. Cleveland, 9/22/13Bri | |
| @ St. Louis, 9/7/14Au | |
| vs. Atlanta. 9/28/14Ma | |
| @ Green Bay, 10/2/14 Ma | |
| @ Chicago, 11/16/14lay | |
| @ Miami, 12/21/14Rv | |
| | |
| @ Denver, 10/4/15 Per | |
| vs. N.Y. Giants, 12/27/15 Eli | |
| vs. Tampa Bay, 9/24/17Jan | |
| at Chicago, 10/9/17Mit | |
| vs. Green Bay, 10/15/17 Bre | |
| at Green Bay, 12/23/17 Bre | |
| vs. San Francisco, 9/9/18 Jim | |
| at New York Jets, 10/21/18 Sai | |
| Total | 19 (384) |
| CANTUS CASUS | |
| SMITH'S SACKS | |
| GAMEQB | |
| @ Houston, 12/23/12T.J. | |
| @ St. Louis, 9/7/14Au | |
| vs. Carolina, 11/30/14Car | |
| vs. New York Jets, 12/7/14 Ge | |
| @ Detroit, 10/25/15 Ma | |
| @ Green Bay, 1/3/16 Aa | |
| @ Carolina, 9/25/16Car | |
| vs. Arizona, 11/20/16Cai | |
| vs. Green Bay, 10/15/17 Bre | |
| vs. San Francisco, 9/9/18 Jim | |
| vs. Buffalo, 9/23/18Jos | |
| vs. Arizona, 10/14/18Jos | h Rosen1.0 |
| Total | 12.0 |
| | |

HARASSIN' SMITH

Safety Harrison Smith set a Vikings record with his 4th career INT return TD, snapping the mark of 3 that was shared by 8 players. Smith's nose for the end zone has made him one of the top big-play defenders in the NFL since he entered the

| league in 2012. |
|--|
| VIKINGS CAREER INTERCEPTIONS RETURNED FOR TDS PLAYER TDS/INTS Harrison Smith 4/17 Daren Sharper 3/18 Jimmy Hitchcock .3/9 Dewayne Washington 3/10 Audray McMillan 3/19 Joey Browner 3/37 Bobby Bryant 3/51 Ed Sharockman 3/40 Rip Hawkins 3/12 |
| VIKINGS SEASON INTERCEPTIONS RETURNED FOR TDs PLAYER, YEAR TDs Jimmy Hitchcock, 1998 3 Darren Sharper, 2005 2 Carl Lee, 1988 2 Dewayne Washington, 1994 2 Anthony Parker, 1994 2 Audray McMillian, 1992 2 Audray McMillian, 1992 2 Harrison Smith, 2012 2 |
| VIKINGS CAREER INT RETURNS OF 50+ YARDS PLAYER, YEARS 50+ RETURNS Harrison Smith, 2012-18 4 (56t, 81t, 52, 52) Charlie West, 1968-73 3 (89, 54, 50) |
| VIKINGS SINGLE-SEASON SACKS BY DEFENSIVE BACKS PLAYER, YEAR SACKS Robert Ciriffith, 1999 .4 Harrison Smith, 2014, 2018 .3 Brian Williams, 2003 .3 Joey Browner, 1990 .3 Tommy Hannon, 1979 .3 |
| VIKINGS CAREER SACKS BY DEFENSIVE BACKS PLAYER SACKS Harrison Smith 12.0 Joey Browner 9.5 Robert Griffith 7.5 Karl Kassulke 7.5 |
| VIKINGS CAREER TACKLES BY DEFENSIVE BACKS PLAYER YEAR Tommy Hannon 1,056 Joey Browner 987 Antoine Winfield 769 Robert Griffith 714 |

48

NOTHATS YNNHOL

POSITION: Fullback HEIGHT/WEIGHT: 6-2/250

DOB: 9/7/94

HOMETOWN: Greenwood, MS

COLLEGE: UNLV **ACQUIRED: UDFA 2018** NFL SEASON: R

VIKINGS SEASON: R

Carl Lee

Harrison Smith639

Paul Krause ..

John Turner

2018 GP/GS

Career GP/GS 0/0

Playoffs GP/GS 0/0

· Former collegiate quarterback transitioning to fullback with the Vikings.

OFF THE FIELD Full name is Johnny Richard Stanton IV and is the son of John Stanton III

PRO Sgned with Minnesota on 5/7/18 after participating in the team's rookie minicamp.

2018 Placed on the reserve/injured list after sustaining an injury in preseason action.

COLLEGE Began his collegiate career at Nebraska before spending a year at Saddelback College in Mission Viejo, California and finishing out his career at UNLV...Played in 12 games with the Rebels with 7 starts. Started the 1st 4 games of the 2016 season before missing the rest of the season due to injury, but still led the team with 676 passing yards and 6 TDs...Played in 8 games with 3 starts in 2017, totaling 724 yards on 55-of-88 passing with 4 TDs while also rushing 37 times for 126 yards and 2 TDs for the run-first Rebels...He was rated as a 3-star prospect coming out of junior college by ESPN, Rivals and 247 Sports...Named 2015 CCCFCA First Team All-American and Offensive Player of the Year by the Junior College Athletic Bureau...Totaled 3,471 yards with 27 TDs on 293-of-465 passing while also leading the team in rushing with 747 yards on 183 attempts with 12 TDs...Spent 2 seasons with Nebraska and played in 2 games as a redshirt freshman

PREP Ranked among the Top-15 dual-threat quarterbacks by both Rivals and 247Sports coming out of Santa Margarita HS



ADAM THIELEN

POSITION: Wide Receiver **HEIGHT/WEIGHT:** 6-2/200

DOB: 8-22-90

HOMETOWN: Detroit Lakes, MN

COLLEGE: Minnesota State
ACQUIRED: UDFA 2013

NFL SEASON: 5
VIKINGS SEASON: 5

2018 GP/GS 7/7 Career GP/GS 71/37

19

Playoffs GP/GS 3/2

- Selected to his 1st career Pro Bowl and earned 2nd Team All-Pro honors in 2017.
- 1st in the NFL in receptions (67) and receiving yards (822) through Week 7 of the 2018 season.
- Thielen's 67 receptions and 822 receiving yards are the most by a Vikings receiver through the first 7 games of any season.
- The 1st player in NFL history (Super Bowl Era) to record 7 consecutive games of 100+ receiving yards to start a season.

OFF THE FIELD Majored in management and earned bachelor's degree from MSU...Married to college sweetheart, Caitlin, who played soccer at Minnesota State-Mankato, in May of 2015 and the couple had a son, Asher, born in October of 2016... Joins Tom Compton (Rosemount), C.J. Ham (Duluth), Marcus Sherels (Rochester), Jake Wieneke (Maple Grove) and Brandon Zylstra (Spicer) as Minnesotans on the Vikings roster in 2018... Avid golfer, spends time golfing in Arizona and Florida in the offseason...A Detroit Lakes, Minnesota native, was a 4-sport standout athlete in HS for the Lakers (football, basketball, baseball, golf)...Helped his team to a state championship on the golf course...Active in Vikings community relations efforts, including work with the Humane Society with his wife, as well as attending the 2015 Vikings Arctic Blast in Thief River Falls and 2016 Winterfest in Duluth...Hosts youth football camps in the Twin Cities and his hometown Detroit Lakes...Opened a gym, ETS Elite Thielen during the 2016 offseason in Lakeville, Minnesota, just south of the Twin Cities.

HONORS Named 2nd-Team All-Pro in 2017...Selected to the 2017 Pro Bowl...Named the 2017 Minnesota Vikings Offensive Player of the Year...Man of the Match vs. Cleveland (10/29/17) at Twickenham Stadium (London, England)...Voted #36 on the NFL's Top 100 list after the 2017 season...2015 Vikings Special Teams Player of the Year...NFC Special Teams Player of the Week vs. Carolina (11/30/14).

PRO Detroit Lakes, native had a breakout season in 2016 after playing mostly on special teams early in his career, setting career highs in receptions (69), receiving yards (967), 100-yard games (3) and receiving touchdowns (5)...Signed an extension with the Vikings during the 2017 offseason... Turned in the best game of his young career at Green Bay (12/24/16) with 12 receptions for 202 yards and 2 TDs, the only Viking with 12+ receptions against the Packers..Has 10 career 100+ yard receiving games...Played in all 16 games for the Vikings the past 3 seasons...Named Vikings Vikings Special Teams Player of the Year in 2015...Earned NFC Special Teams Player of the Week honors after scoring his first NFL TD against the Carolina Panthers (11/30/14), blocking a Brad Nortman punt and returning it 30 yards for a TD...Became the 4th player to block a punt and return it for a TD in Vikings history...Hauled in his 1st receiving TD Week 17 against Chicago (12/28/14), a 44-yard pass from Teddy Bridgewater, marking the game's only TD...Continued to develop throughout 2013 season and spent all 16 weeks on Vikings practice squad...Earned invitation to continue with team following 2013 Vikings rookie camp and earned rookie free agent contract...Competed in scouting regional in Chicago and Dallas that led to his invite to the Vikings rookie camp in 2013.

2018 With 9 receptions for 110 yards and 1 TD at New York (10/21), became the 1st player in NFL history (Super Bowl Era) to record 7 straight games of 100+ receiving yards to start a season. Thielen's 67 receptions and 822 yards through 7 games to start a season were also a franchise record. His 1st-quarter

TD extended his scoring streak to 4 consecutive games, a new career high, and tied his career high of 5 TDs in a season set in 2016...Recorded his 6th consecutive game of 100+ receiving yards by catching 11 passes for 123 yards and 1 TD, setting franchise records for receptions (58) and receiving vards (712) through the first 6 games of a season...Posted 7 receptions for 116 yards and 1 TD at Philadelphia (10/7), becoming the first player in NFL history to post 5 consecutive games of 100+ receiving yards to start a season. Set a new franchise record for most receiving yards through the first 5 games of the season (589). Also fair-caught a punt and recovered an onside kick in the 4th quarter to seal the win...Caught 8 balls for 135 yards and 1 TD at Los Angeles (9/27), pushing his season vardage total to 473 and surpassing Randy Moss to set the franchise record for most receiving yards in the first 4 games of a season...Posted his 3rd straight game with at least 100 receiving yards by catching a career-high 14 passes for 105 yards vs. Buffalo (9/23), both team-highs...Matched his career high of 12 receptions, going for 131 yards and 1 TD at Green Bay (9/16). His acrobatic TD grab completed a fourth-quarter comeback...Tallied 6 receptions for 102 yards against San Francisco (9/9).

2017 Finished with career-highs in receptions (91), receiving yards (1,276) and games started (16), finishing with the 9th most yards in team history and 7th-most receptions to earn All-Pro honors...Hauled in 3 catches for 28 yards at Philadelphia (1/21/18)...Caught 6 passes for 74 yards in his first career playoff start, vs. New Orleans (1/14/18) in the Divisional Round, as the Vikings beat the Saints on a 61-yard TD as time expired... Grabbed 6 catches for 61 yards vs. Chicago (12/31) to finish the regular season with 91 catches for 1,276 yards, joining Rod Smith and Wes Welker as the only undrafted players to record a season with at least 90 catches and 1,200 yards...Hauled in 2 catches for 24 yards at Green Bay (12/23)...Caught 3 passes for 30 yards vs. Cincinati (12/17) as the Vikings clinched the NFL North title...Recorded his 4th 100-yard performance of the season, hauling in 6 catches for 105 yards and a 52-yard TD at Carolina (12/10)...Caught 4 passes for 51 yards at Atlanta (12/3)...Grabbed 8 catches for 89 yards at Detroit (11/23) on Thanksgiving Day...Posted his 3rd 100-yard performance of the season, tying a single-season career-high and grabbed a TD in a third consecutive game, a new career-high, finishing the day vs. L.A. Rams (11/19) with 6 catches for 123 yards and a TD... Came out of the bye week firing on all cyclinders, racking up 166 yards on 8 catches at Washington (11/12) with his 2nd TD in as many games, extending his streak of at least 5 catches to 9 games, tied for tops in the NFL, while also collecting his 5th game with over 100 receiving yards in his career...Continued his streak of at least 5 receptions in each game of 2017, hauling in 5 for 98 yards and his 1st TD of the season to earn 'Man of the Match' honors vs. Cleveland (10/29) at Twickenham Stadium in London, England as a part of the NFL's International Series... Caught 5 passes for 41 yards vs. Baltimore (10/22) becoming the only player in the NFL to have at least 5 catches in each of the 1st 7 weeks...Led the team with 9 catches for 96 yards vs. Green Bay (10/15) and has now totaled 21 catches for 298 yards in his last 2 games vs. GB...Tallied 5 catches for 34 yards at Chicago (10/9) with 1 rush for 11 yards...Caught 5 passes for 59 yards vs. Detroit (10/1)...Hauled in 5 catches for 98 yards vs. Tampa Bay (9/24) and currently sits 2nd in the NFL in receiving yards (299) behind Antonio Brown (354)...Led the Vikings with 5 receptions at Pittsburgh (9/17) totaling 44 yards...His 5 receptions pushed him over the 100 reception mark for his career...Turned in a career-game to start off the season vs. New Orleans (9/11) with 9 catches for 157 yards, the 2nd-most receiving yards by a Vikings WR in a season opening game and the 3rd most by a Vikings WR on Monday Night Football.

2016 Turned in a banner year with career-highs in receptions

(69), receiving yards (967) and touchdowns (5) as he quickly developed a rapport with new Vikings QB Sam Bradford...His 967 receiving yards led the team, and his 3 100-yard receiving games was tied with Stefon Diggs for the team lead...Turned in the best game of his young career at Green Bay (12/24) with 12 receptions for 202 yards and 2 TDs, the 3rd Viking to haul in 200+ yards and the first Viking with 12+ receptions against the Packers...Registered the 2nd 100-yard receiving game of his career with 101 yards on 4 catches at Jacksonville (12/11) as well as moving over the 1,000 receiving yards mark for his career...Set a then career-high with 8 receptions for 53 yards at Detroit (11/24)...Caught 4 passes for 68 yards vs. Detroit including 3 passes for 52 yards on the final drive of the 4th quarter...Started and set new career bests in receptions (7) and receiving yards (127), as well as scoring his 3rd career receiving TD vs Houston (10/9)...Caught 3 passes for 29 yards at Carolina (9/25), including a diving, 1-handed, 19-yard reception in the 4th quarter converting on a key 3rd down...Also had 1 special teams stop against the Panthers...Tied for the team lead with 2 special teams tackles and caught 4 passes for 54 yards at Tennessee (9/11).

2015 Took over leadership role on special teams and played in every phase...Honored as Vikings Special Teams Player of the Year...Ranked tied for 2nd in special teams tackles with 10...Notched 1st career rushing attempts, posting best offensive day in regular-season finale at Green Bay (1/3/16) when the Vikings clinched NFC North title at Lambeau Field, wrestling the crown away from the Packers after a 4-year run as champs...Ran for 67 yards on 2 carries, with a long of 41 on a fake punt, at Green Bay and added a 16-yard catch, ranking tied for 2nd in Vikings history for rushing yards in a game by a WR with the effort...Hauled in career-high 6 passes for 70 yards at eventual Super Bowl champions Denver (10/4)...Had season-long 30-yard catch at Detroit (10/25).

2014 Earned a spot on the 53-man roster to start the 2014 campaign...Made NFL debut at St. Louis (9/7)...A special

teams ace, finished tied for 2nd in special teams tackles, totaling 12 on the season...Named NFC Special Teams Player of the Week after blocking a punt against Carolina (11/30) and returning it 30 yards to paydirt, at the time was the longest blocked punt returned for a TD in team history, a record that was broken in the same game by DE Everson Griffen...1st NFL reception came at Green Bay (10/2), led the team in receiving that game, finishing with 4 receptions for 57 yards...Recorded 1st NFL receiving TD Week 17 vs. the Bears (12/28), a 44-yard strike from QB Teddy Bridgewater, marking the game's only TD.

2013 Earned practice squad position throughout entire season...Saw preseason action with Vikings at WR and on special teams...Was signed on 5/6 to rookie free agent contract following Vikings rookie camp when unsigned rookies are invited to practice with draft choices and rookie free agent signings to showcase their ability...Released on 8/31 and signed on 9/1 to the Vikings practice squad for the remainder of the season.

COLLEGE Started 37 of his 46 career games at Minnesota State...Ended college career ranked #2 in school history in receptions (198), 3rd in receiving yards (2,802), 3rd in receiving TDs (20), 3rd in punt return yards (582) and 3rd in punt returns (57)...Had 74 receptions for 1,176 yards and 8 TDs as a senior...Named 1st-Team All-Northern Sun Conference South Division as a senior and 2nd-Team as a junior...Helped lead the Mavericks to a 13-1 record and a national semifinal berth as a senior...7th MSU Alumni to play in the NFL, joining Bob Bruer (1979-80 with San Francisco; 1980-83 with Minnesota) and Tywan Mitchell (2000-01 with Arizona) as the only 3 former Mavericks to play in a non-lockout NFL regular season.

PREP 4-sport standout at Detroit Lakes High in Northern Minnesota, competing in football, basketball, golf and base-ball...Helped team to a 9-1 mark as a senior and named All-State...Member of Lakers state champs golf team...Played basketball for the Lakers and considered playing collegiality.

THIELEN'S NFL TOTALS

| | | RUS | HING | | | | RE | EIVING | | | |
|-----------------|-----|------|------|----|----|-----|-------|--------|-----|----|-----|
| Year GP/GS | No. | Yds. | Avg. | Lg | TD | No. | Yds. | Avg. | Lg | TD | STT |
| 2014 (Min)16/2 | 0 | 0 | 0.0 | 0 | 0 | 8 | 137 | 17.1 | 44t | 1 | 12 |
| 2015 (Min)16/2 | 4 | 89 | 22.3 | 41 | 0 | 12 | 144 | 12.0 | 30 | 0 | 10 |
| Playoffs1/0 | 0 | 0 | 0.0 | 0 | 0 | 0 | 0 | 0.0 | 0 | 0 | 0 |
| 2016 (Min)16/10 | 2 | 15 | 7.5 | 11 | 0 | 69 | 967 | 14.0 | 71t | 5 | 3 |
| 2017 (Min)16/16 | 1 | 11 | 11.0 | 11 | 0 | 91 | 1,276 | 14.0 | 65t | 4 | 0 |
| Playoffs2/2 | 0 | 0 | 0.0 | 0 | 0 | 6 | 74 | 12.3 | 24 | 0 | 0 |
| 2018 (Min)7/7 | 0 | 0 | 0.0 | 0 | 0 | 67 | 822 | 12.3 | 68 | 5 | 0 |
| Total71/37 | 7 | 115 | 16.4 | 41 | 0 | 247 | 3,346 | 13.5 | 71t | 15 | 25 |
| Playoffs 3/2 | 0 | 0 | 0.0 | 0 | 0 | 9 | 102 | 11.3 | 24 | 0 | 0 |

SINGLE-GAME CAREER HIGHS

| Receptions142x, vs. Buffalo, 9/23/18 |
|--|
| Receiving Yards 202 at Green Bay, 12/24/16 |
| Long Reception71t at Green Bay, 12/24/16 |
| TD Receptions2 at Green Bay, 12/24/16 |
| Rushes2 at Green Bay, 1/3/16 |
| Rushing Yards67 at Green Bay, 1/3/16 |
| Long Rush 41 at Green Bay, 1/3/16 |
| Special Teams Tackles3 at Chicago, 11/16/14 |
| Blocked Punt Return1 vs. Carolina, 11/30/14 |
| Long Blocked Punt Return30t vs. Carolina, 11/30/14 |
| Kickoff Return 1 3x, last at Green Bay, 12/24/16 |
| Long Kickoff Return 21 vs. Green Bay, 11/23/14 |
| Punt Return22x, last vs. Dallas, 12/1/16 |
| Long Punt Return 9 at Jacksonville, 12/11/16 |

| THIELEN'S TOUCHDOWNS |
|---|
| GAME PLAY |
| vs. Carolina, 11/30/1430-yard blocked punt return |
| vs. Chicago, 12/28/1444-yard catch from Bridgewater |
| vs. Houston, 10/9/1636-yard catch from Bradford |
| at Washington, 11/13/161-yard catch from Bradford |
| vs. Arizona, 11/20/16 16-yard catch from Bradford |
| at Green Bay, 12/24/1671-yard catch from Bradford |
| 8-yard catch from Bradford |
| at Cleveland (UK), 10/29/1718-yard catch from Keenum |
| at Washington, 11/12/171-yard catch from Keenum |
| vs. L.A. Rams, 11/19/17 65-yard catch from Keenum |
| at Carolina, 12/10/17 52-yard catch from Keenum |
| at Green Bay, 9/16/1822-yard catch from Cousins |
| at Los Angeles, 9/27/1845-yard catch from Cousins |
| at Philadelphia, 10/7/18 3-yard catch from Cousins |
| vs. Arizona, 10/14/1813-yard catch from Cousins |
| at New York Jets, 10/21/18 34-yard catch from Cousins |
| Total16 (1 BPR, 15 receiving) |

| THIELEN'S 100-YARD GAMES (14) | |
|-------------------------------|------------|
| Game | Yds/Rec/TD |
| 10/9/16 vs. Houston | 127/7/1 |
| 12/11/16 at Jacksonville | 101/4/0 |
| 12/24/16 at Green Bay | 202/12/2 |
| 9/11/17 vs. New Orleans | 157/9/0 |
| 11/12/17 at Washington | 166/8/1 |
| 11/19/17 vs. L.A. Rams | 123/6/1 |
| 12/10/17 at Carolina | 105/6/1 |
| 9/19/18 vs. San Francisco | 102/6/0 |
| 9/16/18 at Green Bay | 131/12/1 |
| 9/23/18 vs. Buffalo | 105/14/0 |
| 9/27/18 at Los Angeles Rams | 135/8/1 |
| 10/7/18 at Philadelphia | 116/7/1 |
| 10/14/18 vs. Arizona | 123/11/1 |
| 10/21/18 at New York Jets | 110/9/1 |

| VIKINGS 200-YARD RECEIVING DAYS (Regul | ar season only) |
|--|-----------------|
| PLAYER / GAME | Yds/Rec/TD |
| Sammy White, vs. Detroit, 11/7/76 | 210/7/2 |
| Randy Moss, at Chicago, 11/14/99 | 204/12/0 |
| Adam Thielen, at Green Bay, 12/24/16 | 202/12/2 |
| Paul Flatley, at San Francisco, 10/24/65 | 202/7/2 |
| Sidney Rice, vs. Detroit, 11/15/09 | 201/7/0 |

THIELEN'S CAREER GAME-BY-GAME (* starts)

| REC | | |
|-----|--|--|
| | | |
| | | |

| Varde | Ave | Long | TD |
|-------|---|---------------------------------------|---|
| | - | - | |
| U | U | U | 0 |
| 0 | 0 | 0 | 0 |
| 0 | 0 | 0 | 0 |
| 0 | 0 | 0 | 0 |
| 57 | 14.3 | 17 | 0 |
| 0 | 0 | 0 | 0 |
| 0 | 0 | 0 | 0 |
| 0 | 0 | 0 | 0 |
| 0 | 0 | 0 | 0 |
| 0 | 0 | 0 | 0 |
| 0 | 0 | 0 | 0 |
| 0 | 0 | 0 | 0 |
| 0 | 0 | 0 | 0 |
| 0 | 0 | 0 | 0 |
| 12 | 12.0 | 12 | 0 |
| 68 | 22.6 | 44t | 1 |
| 137 | 17.1 | 44t | 1 |
| | 0 0 57 0 0 0 0 0 0 0 0 0 | 0 0 0 0 0 0 0 0 0 0 0 0 0 0 0 0 0 0 0 | 0 0 0 0 0 0 0 0 0 0 0 0 57 14.3 17 0 0 0 0 0 0 0 0 0 0 0 0 0 0 0 0 0 0 0 0 0 0 0 0 0 0 0 12 12.0 12 68 22.6 44t |

CAN'T FIGHT THIS THIELEN ANYMORE

Adam Thielen has shown a knack for making big plays in big situations during his Vikings career. He has excelled on special teams, receiving and rushing the ball.

| teams, receiving and rashing the ban. | |
|---|------|
| MOST RUSHING YARDS IN A GAME BY VIKINGS WRs | |
| PLAYER, GAME YA | RDS |
| Cordarrelle Patterson, at St. Louis, 9/7/14 | 102 |
| Adam Thielen, at Green Bay, 1/3/16 | 67 |
| Percy Harvin, at Kansas City, 10/2/11 | . 67 |
| | |
| LONGEST VIKINGS FAKE PUNTS | |
| PLAYER, GAME YA | RDS |
| Andrew Sendejo, at Chicago, 9/7/1448 | |
| Bobby Walden, vs. San Francisco, 10/30/6645 | run |
| Adam Thielen, at Green Bay, 1/3/1641 | run |
| | |
| LONGEST BLOCKED PUNT RETURN TDs BY VIKINGS | |
| PLAYER, GAME YA | RDS |
| Everson Griffen, vs. Carolina, 11/30/14 | 43t |
| Adam Thielen, vs. Carolina, 11/30/14 | 30t |
| Nate Allen, vs. NY Giants, 10/17/76 | 28t |



Adam and his wife, Caitlin, partnered with his trainer, Ryan Englebert, and his wife, Heidi, to open ETS South Metro located in Lakeville. ETS Thielen utilizes the training programs that Thielen used to work his way from undrafted free agent to All Pro.

| | RI | ECEIVING | | | | | RUSHING | | |
|------------------------|-------|----------|------|----|------|-------|---------|------|----|
| 2015 No. | Yards | Avg. | Long | TD | Att. | Yards | Avg. | Long | TD |
| 9/14 @ San Francisco 0 | 0 | 0.0 | 0 | 0 | 0 | 0 | 0.0 | 0 | 0 |
| 9/20 Detroit 0 | 0 | 0.0 | 0 | 0 | 0 | 0 | 0.0 | 0 | 0 |
| 9/272 | 16 | 8.0 | 11 | 0 | 0 | 0 | 0.0 | 0 | 0 |
| 10/46 | 70 | 11.7 | 18 | 0 | 0 | 0 | 0.0 | 0 | 0 |
| 10/18 Kansas City 0 | 0 | 0.0 | 0 | 0 | 0 | 0 | 0.0 | 0 | 0 |
| 10/25 @ Detroit1 | 30 | 30.0 | 30 | 0 | 0 | 0 | 0.0 | 0 | 0 |
| 11/1 @ Chicago 0 | 0 | 0.0 | 0 | 0 | 0 | 0 | 0.0 | 0 | 0 |
| 11/8 St. Louis 0 | 0 | 0.0 | 0 | 0 | 0 | 0 | 0.0 | 0 | 0 |
| 11/15 @ Oakland 0 | 0 | 0.0 | 0 | 0 | 1 | 14 | 14.0 | 14 | 0 |
| 11/22 Green Bay 0 | 0 | 0.0 | 0 | 0 | 0 | 0 | 0.0 | 0 | 0 |
| 11/29 @ Atlanta 0 | 0 | 0.0 | 0 | 0 | 0 | 0 | 0.0 | 0 | 0 |
| 12/6 Seattle 0 | 0 | 0.0 | 0 | 0 | 0 | 0 | 0.0 | 0 | 0 |
| 12/10 @ Arizona1 | 7 | 7.0 | 7 | 0 | 0 | 0 | 0.0 | 0 | 0 |
| 12/20 Chicago* 0 | 0 | 0.0 | 0 | 0 | 1 | 8 | 8.0 | 8 | 0 |
| 12/27 N.Y. Giants*1 | 5 | 5.0 | 5 | 0 | 0 | 0 | 0.0 | 0 | 0 |
| 1/3/16 @ Green Bay1 | 16 | 16.0 | 16 | 0 | 2 | 67 | 33.5 | 41 | 0 |
| Totals GP/GS: 16/212 | 144 | 12.0 | 30 | 0 | 4 | 89 | 22.3 | 41 | 0 |
| PLAYOFFS | | | | | | | | | |
| 1/10/16 Seattle 0 | 0 | 0.0 | 0 | 0 | 0 | 0 | 0.0 | 0 | 0 |

| RE | CEIVING | | | |
|--|--|---|-----------------------------|---|
| 2016 MINNESOTANo. | Yards | Avg. | Long | TD |
| 9/11@ Tennessee4 | 54 | 13.5 | 21 | 0 |
| 9/18vs. Green Bay*4 | 41 | 10.3 | 15 | 0 |
| 9/25 @ Carolina3 | 29 | 9.7 | 19 | 0 |
| 10/3vs. NY Giants2 | 21 | 10.5 | 18 | 0 |
| 10/9 vs. Houston*7 | 127 | 18.1 | 36t | 1 |
| 10/23@ Philadelphia*2 | 52 | 26.0 | 27 | 0 |
| 10/31@ Chicago3 | 40 | 13.3 | 21 | 0 |
| 11/64 | 68 | 17.0 | 29 | 0 |
| 11/13@ Washington3 | 21 | 7.0 | 11 | 1 |
| 11/20 vs. Arizona*5 | 65 | 13.0 | 22 | 1 |
| 11/24 @ Detroit*8 | 53 | 6.6 | 10 | 0 |
| 12/17 | 86 | 12.3 | 23 | 0 |
| 12/11 @ Jacksonville*4 | 101 | 25.3 | 41 | 0 |
| 12/18 vs. Indianapolis*0 | 0 | 0.0 | 0 | 0 |
| 12/24 @ Green Bay*12 | 202 | 16.8 | 71t | 2 |
| 1/1/17 vs. Chicago*1 | 7 | 7.0 | 7 | 0 |
| Totals GP/GS: 16/10 69 | 967 | 14.0 | 71t | 5 |
| | | | | |
| 2018 MINNESOTANo. | Yards | Avg. | Long | TD |
| 2018 MINNESOTANo. 9/11San Francisco* 6 | Yards 102 | Avg. 17.0 | Long 34 | |
| | | - | _ | 0 |
| 9/11 6 | 102 | 17.0 | 34 | 0 |
| 9/11 San Francisco* 6 9/16 @ Green Bay* 12 | 102 131 | 17.0 10.9 | 34 25 | 0 1 0 |
| 9/11San Francisco*6 9/16@ Green Bay*12 9/23Buffalo*14 | 102 131 105 | 17.0 10.9 7.5 | 34 25 19 | 0 1 0 |
| 9/11San Francisco*6 9/16@ Green Bay*12 9/23Buffalo*14 9/27@LA Rams*8 | 102 131 105 135 | 17.0 10.9 7.5 16.9 | 34 25 19 45t | 0 1 0 1 |
| 9/11San Francisco*6 9/16@ Green Bay*12 9/23Buffalo*14 9/27@LA Rams*8 10/7@ Philadelphia*7 | 102 131 105 135 116 | 17.0 10.9 7.5 16.9 16.6 | 34 25 19 45t 68 | 0 1 0 1 1 |
| 9/11San Francisco*6 9/16@ Green Bay*12 9/23Buffalo*14 9/27@LA Rams*8 10/7@ Philadelphia*7 10/14Arizona*11 | 102 131 105 135 116 123 | 17.0 10.9 7.5 16.9 16.6 11.2 | 34 25 19 45t 68 | 0 1 0 1 1 |
| 9/11San Francisco*6 9/16@ Green Bay*12 9/23Buffalo*14 9/27@LA Rams*8 10/7@ Philadelphia*7 10/14Arizona*11 10/21@NY Jets*9 | 102 131 105 135 116 123 | 17.0 10.9 7.5 16.9 16.6 11.2 | 34 25 19 45t 68 | 0 1 0 1 1 |
| 9/11San Francisco*6 9/16@ Green Bay*12 9/23Buffalo*14 9/27 | 102 131 105 135 116 123 | 17.0 10.9 7.5 16.9 16.6 11.2 | 34 25 19 45t 68 | 0 1 0 1 1 |
| 9/11San Francisco* 6 9/16@ Green Bay* 12 9/23Buffalo* 14 9/27@ Philadelphia* 7 10/14Arizona* 11 10/21@NY Jets* 9 10/28New Orleans 11/4 | 102 131 105 135 116 123 | 17.0 10.9 7.5 16.9 16.6 11.2 | 34 25 19 45t 68 | 0 1 0 1 1 |
| 9/11San Francisco* 6 9/16@ Green Bay* 12 9/23Buffalo* 14 9/27 | 102 131 105 135 116 123 | 17.0 10.9 7.5 16.9 16.6 11.2 | 34 25 19 45t 68 | 0 1 0 1 1 |
| 9/11San Francisco* 6 9/16@ Green Bay* 12 9/23Buffalo* 14 9/27 | 102 131 105 135 116 123 | 17.0 10.9 7.5 16.9 16.6 11.2 | 34 25 19 45t 68 | 0 1 0 1 1 |
| 9/11San Francisco* 6 9/16@ Green Bay* 12 9/23Buffalo* 14 9/27 | 102 131 105 135 116 123 | 17.0 10.9 7.5 16.9 16.6 11.2 | 34 25 19 45t 68 | 0 1 0 1 1 |
| 9/11San Francisco*6 9/16@ Green Bay*12 9/23Buffalo*14 9/27 | 102 131 105 135 116 123 | 17.0 10.9 7.5 16.9 16.6 11.2 | 34 25 19 45t 68 | 0 1 0 1 1 |
| 9/11San Francisco* 6 9/16@ Green Bay* 12 9/23Buffalo* 14 9/27 | 102 131 105 135 116 123 | 17.0 10.9 7.5 16.9 16.6 11.2 | 34 25 19 45t 68 | 0 1 0 1 1 |
| 9/11San Francisco*6 9/16@ Green Bay*12 9/23Buffalo*14 9/27 | 102 131 105 135 116 123 | 17.0 10.9 7.5 16.9 16.6 11.2 | 34 25 19 45t 68 | 1 0 1 1 1 1 1 1 1 1 1 1 1 1 1 1 1 1 1 1 |



In September of 2018 Adam and his wife Caitlin announced the launch of the Thielen Foundation, which aims to create programs that serve, educate and inspire individuals so they're equipped and empowered to reach their full potential. The Thielen Foundation will partner with Pediatric Behavioral Health at University of Minnesota Masonic Children's Hospital to help kids overcome adversity and manage mental health challenges.

| 2017 MINNESOTA No. | Yards | Avg. | Long | TD |
|----------------------------|-------|------|------|-----|
| 9/11 vs. New Orleans* 9 | 157 | 17.4 | 44 | 0 |
| 9/17 at Pittsburgh* 5 | 44 | 8.8 | 24 | 0 |
| 9/24 s. Tampa Bay* 5 | 98 | 19.6 | 45 | 0 |
| 10/1 vs. Detroit* 5 | 59 | 11.8 | 24 | 0 |
| 10/9 at Chicago* 5 | 34 | 6.9 | 14 | 0 |
| 10/15vs. Green Bay* 9 | 96 | 10.7 | 23 | 0 |
| 10/22vs. Baltimore* 5 | 41 | 8.2 | 14 | 0 |
| 10/29 at Cleveland* 5 | 98 | 19.6 | 25 | 1 |
| 11/12 at Washington* 6 | 166 | 20.8 | 49 | - 1 |
| 11/19 vs. LA Rams* 5 | 123 | 20.5 | 65t | 1 |
| 11/23 at Detroit* 8 | 89 | 11.1 | 16 | 0 |
| 12/3 at Atlanta* 4 | 51 | 12.8 | 22 | 0 |
| 12/10 at Carolina* 6 | 105 | 17.5 | 52 | 1 |
| 12/17 vs. Cincinnati* 3 | 30 | 10.0 | 21 | 0 |
| 12/23 at Green Bay* 2 | 24 | 12.0 | 21 | 0 |
| 12/31 vs. Chicago* 6 | 61 | 10.2 | 16 | 0 |
| TOTALs GP/GS: 16/1691 | 1,267 | 14.0 | 65t | 4 |
| 2017 PLAYOFFS | | | | |
| 1/14/18 vs. New Orleans* 6 | 74 | 12.3 | 24 | 0 |
| 1/21/18 at Philadelphia* 3 | 28 | 9.3 | 12 | 0 |
| TOTALs GP/GS: 2/29 | 102 | 11.3 | 24 | 0 |
| | | | | |

DETROIT LAKES FINEST

After a breakout campaign in 2016, Adam Thielen has continued his success in 2017 and 2018. The 5th-year WR has been crucial to the Vikings offense, leading the club in both receptions and receiving yards

| tions and receiving yards. | |
|---|-----------|
| RECEIVING YARDS // 1ST 7 GAMES // VIKINGS | S HISTORY |
| PLAYER, YEAR | YARDS |
| Adam Thielen, 2018 | 822 |
| Randy Moss, 2003 | |
| Jake Reed, 1997 | 641 |
| Randy Moss, 2000 | |
| | |
| GAMES WITH 5+ RECEPTIONS // 2017 - 2018 | |
| PLAYER, TEAM | GAMES |
| 1) Jarvis Landry, MIA/CLE | 21 |
| 2) Adam Thielen, MIN | 20 |
| 3) Michael Thomas, NO | 18 |
| | |
| 3RD-DOWN RECEPTIONS // 2017 - 2018 | |

| 3) Michael Thomas, NU | 18 |
|---|------------|
| 3RD-DOWN RECEPTIONS // 2017 - 2018 | |
| PLAYER, GAME | RECEPTIONS |
| 1) Adam Thielen, MIN | 53 |
| 2) Keenan Allen, LAC | 47 |
| 3) Jarvis Landry, MIA/CLE | 41 |
| 4t) Michael Thomas, NO | 39 |
| 4t) Golden Tate, DET | 39 |
| 4t) Julio Jones, ATL | 39 |
| | |
| 3RD-DOWN RECEPTIONS FOR 1ST DOWNS // 20 | 17 - 2018 |
| PLAYER, GAME | RECEPTIONS |

| BRD-DOWN RECEPTIONS FOR 1ST DOWNS // 2017 - 2018 |
|--|
| PLAYER, GAME RECEPTIONS |
| 1) Adam Thielen, MIN40 |
| 2) Keenan Allen, LAC38 |
| 3) Julio Jones, ATL32 |
| 4) DeAndre Hopkins, HOU31 |
| • |

THIELEN GOOD

Adam Thielen took another stride in 2017 as a playmaker for the Vikings offense in his 4th NFL season.

| VIKINGS CATCHES OF 20+ YARDS IN 2017 | |
|--------------------------------------|----------------|
| PLAYER | 20+ RECEPTIONS |
| Adam Thielen | 20 |
| Stefon Diggs | 14 |
| Jerick McKinnon | 7 |

| VIKINGS GAMES WITH 100+ RECEIV | /ING YARDS in 2017 |
|--------------------------------|-------------------------------------|
| PLAYER | 100+ RECEIVING YARD GAMES |
| Adam Thielen | 4 (vs. NO, at Was, vs. LAR, at Car) |
| Stefon Diggs and Jerick McKinn | onTied wtih 1 |



ROC THOMAS

POSITION: Running Back **HEIGHT/WEIGHT:** 5-10/198

DOB: 9-2-95

HOMETOWN: Oxford, AL

COLLEGE: Jacksonville State **ACQUIRED:** UDFA 2018

NFL SEASON: R
VIKINGS SEASON: R

32

 As a senior at Jacksonville State garnered Second-Team All-American honors and repeated as a First-Team All-Conference selection after the regular season.

OFF THE FIELD Son of Iona Turner and Frank Thomas...has two brothers, Quenton and Michael, and a sister, Franquesnia.

PRO Signed with Minnesota as an undrafted free agent on 4/30/18.

2018 Took 1 carry for a career-long 23 yards at New York (10/21) while adding 3 ST tackles...Rushed 1 time for -4 yards vs. Arizona (10/14)...Carried 4 times for 8 yards and added 1 reception for 6 yards at Philadelphia (10/7)...Made his NFL debut at Los Angeles (9/27), taking his 1st career carry for 4 yards... Active but did not appear vs. Buffalo (9/23)...Inactive at Green Bay (9/16) and vs. San Francisco (9/9).

COLLEGE Recorded 1,065 yards and 13 touchdowns on 178 carries in 2017, while also catching 21 passes for 244 yards... Recorded 100+ rushing yards 5 times in 2017...Set a career-high 190 all-purpose yards and longest rush attempt of 76 yards

against UTCHAT (8/26)...Appeared in 9 games during his 1st season as a Gamecock in 2016...Earned All-OVC First-Team honors and selected as the OVC Newcomer of the Week on 4 different occasions...Finished the 2016 season with 782 rushing yards and 7 touchdowns on 127 carries...Recorded 16 receptions for 173 receiving yards and 1 touchdown, finishing the year with 955 all-purpose yards...Set a career high in rushing touchdowns with 3 in his first game at JSU in its season opener against North Alabama on 9/1 before later matching the mark at Murray State on 11/12...Rushed over 100 yards in a game on 4 different occasions and set a career-high in rushing yards in a game when he had a 165-rushing yard, 3-rushing touchdown performance on just 10 carries against the Racers...Ran for 144 yards in a Top 25 Showdown against Coastal Carolina on 9/17... Enrolled at Jacksonville State in June of 2016 after transferring from Auburn, where he tallied 475 yards and 3 touchdowns on the ground and caught 17 passes for 227 yards in 2 years with the Tigers.

PREP Prepped at Oxford High School under current Jacksonville State Head Coach John Grass...Named the Alabama Sports Writers Association's Mr. Football and the Alabama Gatorade Player of the Year after rushing for 2,211 yards, scoring 32 touchdowns and averaging 9.8 yards a carry during his senior year

THOMAS'S CAREER GAME-BY-GAME

| | RUSHING | | | | | RECEIVING | | | |
|---------------------------|-------------|------|------|----|------|-----------|------|------|----|
| 2018No. | Yards | Avg. | Long | TD | Att. | Yards | Avg. | Long | TD |
| 9/9 San Francisco | INACTIVE | | | | | | | | |
| 9/16 @ Green Bay | INACTIVE | | | | | | | | |
| 9/23 Buffalo | OID NOT PLA | ΑY | | | | | | | |
| 9/27 @ Los Angeles Rams 1 | 4 | 4.0 | 4 | 0 | 0 | 0 | 0.0 | 0 | 0 |
| 10/7 @ Philadelphia 4 | 8 | 2.0 | 6 | 0 | 1 | 6 | 6.0 | 6 | 0 |
| 10/141 | -4 | -4.0 | -4.0 | 0 | 0 | 0 | 0.0 | 0 | 0 |
| 10/21 @ New York Jets 1 | 23 | 23.0 | 23 | 0 | 0 | 0 | 0.0 | 0 | 0 |
| 10/28 New Orleans | | | | | | | | | |
| 11/4 Detroit | | | | | | | | | |
| 11/18 @ Chicago | | | | | | | | | |
| 11/25 Green Bay | | | | | | | | | |
| 12/2@ New England | | | | | | | | | |
| 12/10 @ Seattle | | | | | | | | | |
| 12/16 Miami | | | | | | | | | |
| 12/23 @ Detroit | | | | | | | | | |
| 12/30 Chicago | | | | | | | | | |
| 2018 GP/GS: 4/0 7 | 31 | 4.4 | 23 | 0 | 1 | 6 | 6.0 | 6 | 0 |

SINGLE-GAME CAREER HIGHS

| Rushing Attempts | 4 at Philadelphia, 10/ //18 |
|------------------|-------------------------------|
| Rushing Yards | 23 at New York Jets, 10/21/18 |
| Long Rush | 23 at New York Jets, 10/21/18 |
| ST tackles | 3 at New York Jets, 10/21/18 |



LAOUON TREADWELL

POSITION: Wide Receiver **HEIGHT/WEIGHT:** 6-2/215

DOB: 6-14-95

HOMETOWN: Crete, IL

COLLEGE: Mississippi **ACQUIRED:** D1 (#23) 2016

NFL SEASON: 3
VIKINGS SEASON: 3

2018 GP/GS 7/3

Career GP/GS 32/12 Playoffs GP/GS 2/0

 Holds 12 University of Mississippi records, including singleseason receptions (82), single-season receiving yards (1,153), single-season receiving TDs (11) and career catches (202).

• The 1st Ole Miss WR drafted in the 1st round in school history and the 2nd Mississippi player drafted in 1st round by Vikings.

OFF THE FIELD Hosted his 1st football camp before the 2016 NFL Draft in Oxford, Mississippi, with the proceeds providing scholarships to low-income and underprivileged players... Stayed up until 2 a.m. following the Rebels Sugar Bowl victory, his final collegiate game, to sign autographs for every child and fan at team hotel...Spoke at 3 Chicago-area schools: Crete-Monee, Balmoral Elementary and Cottage Grove Upper Grade Center prior to the NFL Draft to encourage and thank the students...Close with his mother, Tami, who raised him along with 3 brothers and 2 sisters...Has a daughter, Madison, who attended the NFL Draft in his hometown of Chicago and went on stage with him when selected...Enjoys fishing and cooking and would like to start his own business.

PRO Enters his 3rd season as the 2nd-youngest Vikings WR on roster and younger than any 1st-round WR selected in the 2017 NFL Draft...Selected with the 23rd pick in the 2016 NFL draft...Declared for the NFL Draft as a junior...Was the 2nd of 3 Ole Miss players to be selected in the 1st round of 2016...4th WR chosen in the 1st round of 2016...1st Mississippi WR drafted in the 1st round in school history...Formed a bond with Vikings 2nd-year WR Stefon Diggs, who offered guidance and support leading up to the NFL Draft.

2018 Caught 3 balls for 11 yards at the New York Jets (10/21), setting a new career mark for receptions in a season (22)... Again tied his career high of 4 catches vs. Arizona (10/14), good for 38 yards...Grabbed 3 catches for 21 yards at Philadelphia (10/7)...Matched a career high with 4 receptions at Los Angeles (9/27), totaling 47 yards...Caught a career-high 4 passes for 33 yards vs. Buffalo (9/23)...Scored his first career TD at Green Bay (9/16) with a 14-yard grab in the 1st quarter. Totaled 2 catches for 23 yards and 1 TD on the day...Made 2 catches for 18 yards vs. San Francisco (9/9).

2017 Totaled 20 catches for 200 yards while making 7 starts and appearing in all 16 games in his 2nd season...Played on offense at Philadelphia (1/21/18) in the NFC Championship Game...Played in his 1st career playoff game vs. New Orleans (1/14/18) as the Vikings clinched a berth to the NFC title game... Tied his career-high with 3 catches for 16 yards vs. Chicago (12/31)...Caught 1 pass for 9 yards and a key 3rd down conversion at Atlanta (12/3)...Played on offense at Detroit (11/23) on

Thanksgiving Day...Caught 1 pass for 21 yards vs. Cleveland (10/29) at Twickenham Stadium in London, England as a part of the NFL's International Series...Tied his career-high with 3 catches and set a new career-high with 51 yards including a highlight-reel1-handed catch vs. Green Bay (10/15)...Set career-highs with 3 catches for 33 yards at Pittsburgh (9/17)...Hauled in his 2nd career reception, a 7-yard grab vs. New Orleans (9/11) in the 1st start of his career.

2016 Appeared in 9 games...Hauled in his 1st career reception for 15 yards vs. Detroit (11/6)...Contributed on offense and special teams during his rookie campaign.

COLLEGE Appeared in 35 games, making 31 starts during his Mississippi career...Caught at least 2 passes in all 35 games... Had career highs in receptions (82), receiving yards (1,153) and TDs (11) as a junior...Biletnikoff Award finalist for best WR in the nation...All-American honors from multiple national outlets...All-SEC 1st-Team as voted on by the coaches...Midseason Comeback Player of the Year award from ESPN.com...Led SEC with 1,153 receiving yards and 2nd with 82 receptions...6 games with 100+ yards and 6-consecutive games with 1+ TD, both are single-season school records...Caught 5 passes for 80 yards and 1 TD while winning at #2 Alabama (9/19)...Career highs in receptions (14) and receiving yards (144) at #22 Memphis (10/17) and threw a 68-yard TD pass...Shined in the Sugar Bowl victory over Oklahoma State with 6 catches for 71 yards and a careerhigh 3 TDs...All-SEC 2nd-Team as a sophomore after having his season cut short due to a severe leg/ankle injury...Played in 9 games with 8 starts while totaling 48 receptions, 632 receiving yards and 5 TDs...Appeared in 13 games, making 12 starts at slot receiver as a true freshman...Named SEC Freshman of the Year by league coaches...1st player in school history to win the award...1st-Team Freshman All-American by 3 national outlets... Established freshman records at Ole Miss in receptions (72), receiving yards (608) and TDs (5). The 72 catches were 2nd-most in team history at the time.

PREP Led Crete-Monee to its 1st-ever Illinois Class 6A state title...All-American selection by numerous national outlets...#1 WR prospect by various recruiting websites...Named Illinois Male Athlete of the Year by the NWI Times along with Chicago Player of the Year...1st-Team All-State as a junior and senior... As a senior, produced 81 catches for 1,424 yards and 16 TDs while rushing for 257 yards and 7 TDs while adding 56 tackles and 6 INTs on defense...Played DE and complied 45 tackles, 10 TFL and 8.0 sacks as a junior...Recorded 75 catches for 1,391 yards and 18 TDs...Also played basketball at Crete-Monee.

TREADWELL'S NFL TOTALS

| | | RECE | IVING | | | |
|----------------|-----|------|-------|----|----|-----|
| Year GP/GS | No. | Yds. | Avg. | Lg | TD | STT |
| 2016 (Min)9/1 | 1 | 15 | 15.0 | 15 | 0 | 0 |
| 2017 (Min)16/7 | 20 | 200 | 10.0 | 25 | 0 | 0 |
| Playoffs2/0 | 0 | 0 | 0.0 | 0 | 0 | 0 |
| 2018 (Min)7/3 | 22 | 191 | 8.7 | 19 | 1 | 0 |
| Total32/12 | 43 | 406 | 9.4 | 25 | 1 | 0 |
| Playoffs2/0 | 0 | 0 | 0.0 | 0 | 0 | 0 |

SINGLE-GAME CAREER HIGHS

TREADWELL'S CAREER GAME-BY-GAME (* starts)

DECEIVIN

| REC | EIVING | | | | |
|---------------------------|--------|------|------|------|----|
| 2016 MINNESOTANo. | Yards | Avg. | Long | TD. | |
| 9/11 @ TennesseeDID | NOT PL | .AY | | | |
| 9/18 vs. Green Bay0 | 0 | 0.0 | 0 | 0 | |
| 9/25 @ CarolinaINA | CTIVE | | | | |
| 10/3vs. NY Giants0 | 0 | 0.0 | 0 | 0 | |
| 10/9 vs. Houston0 | 0 | 0.0 | 0 | 0 | |
| 10/23@ PhiladelphiaINA | CTIVE | | | | |
| 10/31@ Chicago0 | 0 | 0.0 | 0 | 0 | |
| 11/6 vs. Detroit1 | 15 | 15.0 | 15 | 0 | |
| 11/13@ WashingtonINA | CTIVE | | | | |
| 11/20 vs. Arizona0 | 0 | 0.0 | 0 | 0 | |
| 11/24 @ Detroit*0 | 0 | 0.0 | 0 | 0 | |
| 12/10 | 0 | 0.0 | 0 | 0 | |
| 12/11@ Jacksonville0 | 0 | 0.0 | 0 | 0 | |
| 12/18vs. IndianapolisINA | | | | | |
| 12/24@ Green BayINA | CTIVE | | | | |
| 1/1/17 vs. ChicagoINA | CTIVE | | | | |
| 2016 (GP/GS: 9/1)1 | 15 | 15.0 | 15 | 0 | |
| 2017 MINNESOTA No. | Yards | Av | ζ. | Long | TD |
| 9/11 vs. New Orleans*1 | 7 | 7.0 |) | 7 | 0 |
| 9/17 at Pittsburgh* 3 | 33 | 11.0 | כ | 15 | 0 |
| v9/24 vs. Tampa Bay1 | 2 | 2.0 |) | 2 | 0 |
| 10/1 vs. Detroit 0 | 0 | 0.0 |) | 0 | 0 |
| 10/9 at Chicago* 0 | 0 | 0.0 |) | 0 | 0 |
| 10/15 vs. Green Bay 3 | 51 | 17.0 | כ | 25 | 0 |
| 10/22vs. Baltimore* 3 | 28 | 9.3 | 3 | 11 | 0 |
| 10/29 at Cleveland1 | 21 | 21. | 0 | 21 | 0 |
| 11/12 at Washington* 0 | 0 | 0.0 |) | 0 | 0 |
| 11/19 vs. LA Rams 2 | 10 | 5.0 |) | 10 | 0 |
| 11/23 at Detroit 0 | 0 | 0.0 |) | 0 | 0 |
| 12/31 | 9 | 9.0 |) | 9 | 0 |
| 12/10 at Carolina 2 | 23 | 11. | 5 | 15 | 0 |
| 12/17 vs. Cincinnati 0 | 0 | 0.0 |) | 0 | 0 |
| 12/23 at Green Bay* 0 | 0 | 0.0 |) | 0 | 0 |
| 12/31 vs. Chicago* 3 | 16 | 5.3 | 3 | 12 | 0 |
| 2017 GP/GS: 16/720 | 200 | 10. | 0 | 25 | 0 |
| 2017 PLAYOFFS | | | | | |
| 1/14/18 vs. New Orleans 0 | 0 | 0.0 |) | 0 | 0 |
| 1/21/18 at Philadelphia 0 | 0 | 0.0 |) | 0 | 0 |
| | | | | | |

| 2018 MINNESOTA | Yards | Avg. | Long | |
|-----------------------|-------|------|------|--|
| 9/11 San Francisco* 2 | 18 | 9.0 | 16 | |
| 9/16@ Green Bay 2 | 23 | 11.5 | 14t | |
| 9/23 Buffalo 4 | 33 | 8.3 | 14 | |
| 9/27 @LA Rams 4 | 47 | 11.8 | 19 | |
| 10/7 Philadelphia 3 | 21 | 7.0 | 8 | |
| 10/144 | 38 | 9.5 | 10 | |
| 10/21 @NY Jets* 3 | 11 | 3.7 | 5 | |
| 10/28New Orleans | | | | |
| 11/4Detroit | | | | |
| 11/18@ Chicago | | | | |
| 11/25Green Bay | | | | |
| 12/2@ New England | | | | |
| 12/10@ Seattle | | | | |
| 12/16Miami | | | | |
| 12/23@ Detroit | | | | |
| 12/30Chicago | | | | |
| 2018GP/GS: 7/3 22 | 191 | 8.7 | 19 | |

TD

1

VIKINGS-RAMS RENEW RIVALRY IN LOS ANGELES FOR FIRST TIME SINCE 1992

Including playoff action, the Rams and Vikings have met 45 times with the Vikings holding a 27-16-2 all-time series advantage. The Vikings have played the Rams 7 times in the playoffs, tied with Dallas for the most in club history. The 1961 expansion Vikings were assigned to the NFL's Western Conference, joining Baltimore, Chicago, Detroit, Green Bay, Los Angeles and San Francisco. In that debut season, the Vikings played 5 preseason games against Western Conference foes and played 12 games against Western Conference foes and a pair of games against Dallas from the Eastern Conference. The Vikings struggled to a 3-11 mark to finish in the bottom of the conference, 1 game behind LA, who the Vikings topped 42-21 on 12/3/61 for their 3rd and final win of the season.

During the 1970s the teams were bitter rivals that met in the playoffs 4 times in 5 seasons. The Vikings won NFC Championship games over the Rams in 1974 to go to Super Bowl IX and in 1976 to go to Super Bowl XI. Both Championship game meetings were at Met Stadium in Bloomington. The teams also squared off in the NFC Divisional Playoffs in 1977 and '78 with the Vikings winning the '77 meeting in Los Angeles. The Vikings 1st playoff win was a 12/27/69 victory over the Rams in the NFL Divisional Round playoffs en route to the club winning the final NFL title before the 1970 merger and advancing to Super Bowl IV.

The founding figures of the Vikings had strong Rams ties. The club tabbed Rams PR Director Bert Rose to serve as the Vikings 1st General Manager and Norm Van Brocklin parlayed a successful 12-year career as a QB into being named the 1st Head Coach in Vikings history, a playing career that began with the Rams from 1949-57. The 1st Vikings game at Met Stadium was the 1961 preseason finale against the Rams on 9/10/61, a 21-17 Rams win.

Dallas Cowboys(1971, '73, '75, '77, '96, '99, '09)









TRAF WAYNES

POSITION: Cornerback **HEIGHT/WEIGHT:** 6-0/190

DOB: 7-25-92

HOMETOWN: Kenosha, WI

COLLEGE: Michigan State **ACQUIRED:** D1 (#11) 2015

NFL SEASON: 4 VIKINGS SEASON: 4

2018 GP/GS 6/6 Career GP/GS 52/31

26

Playoffs GP/GS 3/2

• Is the highest-drafted DB in Vikings history and the 5th DB selected in the 1st round.

- Set career-highs in 2017 with 16 games started and played as well as 72 total tackles and 1.0 sack.
- Has been friends since youth with Chargers RB Melvin Gordon, a fellow 1st-round pick in 2015, going 4 choices later at #15 overall. The high school friends met on the field in Week 3, of their rookie campaigns when San Diego visited the Vikings and the duo faced each other again in the opening preseason game at U.S. Bank Stadium on 8/28/16, the first-ever NFL game at the new Vikings home and the team's 3rd game of the 2016 preseason.

OFF THE FIELD Majored in psychology at Michigan State... Brother, Mason, ran track at Eastern Michigan...Son of Ron and Erin Waynes, who both work as guidance counselors... Both parents were track and field student-athletes at Kansas State University...Celebrated 23rd birthday the day the Vikings reported for 2015 Training Camp in Mankato as a rookie...Big supporter of the Humane Society, as he has rescued 3 dogs, including picking up one dog that was dodging traffic in the middle of the street while Waynes was in college.

PRO Started all 16 games in 2017 for the 1st time in his career... Appeared in 15 games and started 7 in an expanded role during his 2nd season in the NFL...Snagged 3 INTs in 2016, 2nd on the team behind Pro Bowl CB Xavier Rhodes...Started 1 of the 15 games he played in as a rookie in 2015 for the NFC North champions...Grabbed 1st career INT in Wild Card Playoff vs. Seattle (1/10/16)...Selected with the 11th pick in the 2015 NFL draft, passing Dewayne Washington (#18 in 1994) as the highest drafted DB in Vikings history...Declared for the NFL draft as a redshirt junior...Joined CB Terence Newman, S Harrison Smith and CB Xavier Rhodes as former 1st-round picks in the Vikings 2015 secondary...Became the 3rd DB selected by Vikings in the 1st round from 2012-15 and 5th overall DB drafted by the team in the 1st round

2018 Came up with his 1st INT of the season and tied a career-high with 4 PBUs at New York Jets (10/21) while adding 4 tackles (3 solo)...Notched 2 solo tackles and 1 PBU vs. Arizona (10/14)...Inactive at Philadelphia (10/7)...Playing in his 50th career game at Los Angeles (9/27), made 2 solo tackles before sustaining an injury in the 3rd quarter...Made 1 solo tackles and 1 pass defense before exiting with an injury vs. Buffalo (9/23)... Recorded 5 tackles (5 solo) at Green Bay (9/16)...Totalled 2 tackles (2 solo) and a PB vs. San Francisco (9/9) before leaving with an injury.

2017 Started all 16 games in his first year as a full-time starter for the league's #1 defense, setting career-highs with 63 solo tackles, 72 total tackles and 4 TFL while grabbing 2 INTs... Contributed 3 tackles (2 solo) and a PD at Philadelphia (1/21/18) in the NFC Championship Game...Made 5 tackles (4 solo) and a PD vs. New Orleans (1/14/18) in his first career playoff start... Tallied his 1st career sack at Green Bay (12/23), finishing with 2 solo stops, 1 TFL, 1 sack, 1 PBU and 1 QBH as the Vikings shut out the Packers for the 1st time since 1971...Wrapped up 2 solo tackles vs. Cincinnati (12/17) to help the Vikings clinch the NFC North title for the 2nd time in 3 years...Registered 4 solo tackles, a TFL and a PD at Detroit (11/23) on Thanksgiving Day...

Tallied 2 solo tackles and a career-high 4 PBUs vs. Cleveland (10/29) at Twickenham Stadium in London, England as a part of the NFL's International Series...Compiled 7 tackles (6 solo), a TFL, his 2nd INT of the year and 1 PD vs. Green Bay (10/15)...Tied for the team lead with 6 solo tackles (7 total) at Chicago (10/9), added a PD...Totaled 4 solo tackles and his 4th career INT vs. Tampa Bay (9/24)...Led the Vikings with 11 solo tackles in their season opening victory over New Orleans (9/11).

2016 Totaled 54 tackles and 3 INTs, both career highs, while playing in 15 games and starting 7...Hauled in his 3rd INT of the year, added 2 solo tackles and tied his career-high with 3 passes defensed vs. Chicago (1/1/17)...Registered 2 tackles (2 solo) and set a career-high with 3 passes defensed vs. Detroit (11/6)...Tallied 1 tackle on defense and 1 special teams tackle at Chicago (10/31)...Caught his 2nd INT in as many weeks when he picked off Cam Newton and totaled 6 tackles at Carolina (9/25)...Recorded his 1st career regular-season INT vs. Green Bay (9/18) to help seal the victory...Also had 5 tackles and 2 PBUs against the Packers in Week 2...Started his 2nd career game at Tennessee (9/11) and led the Vikings with 12 tackles (11 solo)...Added 2 PBUs and 1 TFL at Tennessee (9/11).

2015 Saw time in 15 games during his rookie campaign and Wild Card Playoff vs. Seattle (1/10/16)...Led Vikings with 14 special teams tackles...Started 1st career game at Arizona (12/10), a game when 6 rookies started the contest, matching a Vikings team record, joining T T.J. Clemmings, WR Stefon Diggs, LB Edmond Robinson, LB Eric Kendricks and S Anthony Harris...Started game at Arizona (12/10) at LCB, taking over for regular starter Terence Newman, who moved to S for the game with the Vikings defensive backs decimated by injuries... Snared 1st career INT in Wild Card Playoff vs. Seattle (1/10/16), picking off Russell Wilson...Notthed season-high 4 tackles in a pair of games, vs. San Diego (9/27) and at Arizona (12/10)... Had season-best 4 special teams tackles vs. N.Y. Giants (12/27)...

COLLEGE Appeared in 36 games at Michigan State, making 27 starts...Was a major part of a stingy Spartans defense that ranked in the top 10 in total defense the past two seasons while serving as a full-time starter...Recorded a career 101 tackles, 6 INTs - 3 each in 2013 and 2014 - and 13 pass break ups... Snagged 1st career INTs vs. Minnesota (11/30/13), collecting 2 in the contest...Won the Big Ten Championship in 2013, defeating Ohio State, and went on to beat Stanford in the 2014 Rose Bowl that same season...Helped team win 2015 Cotton Bowl by taking down Baylor...Spartans were 4-0 in bowl games during tenure, winning the 2012 Outback Bowl, 2012 Buffalo Wild Wings Bowl, 2014 Rose Bowl and 2015 Cotton Bowl...Earned 2nd-Team All-American and 1st-Team All-Big Ten as a junior in 2014...Was a 2014 Thorpe Award finalist...Recipient of the MSU's Tommy Love Award (most-improved player) in 2013 and the Jim Adams Award (unsung hero: defense) in 2014...Redshirted his 1st year at Michigan State in 2011.

PREP Attended Mary D. Bradford HS in Kenosha, Wisconsin... Teammates with Chargers RB Melvin Gordon in HS...Excelled in baseball and track in addition to football for the Red Devils...1st-Team All-state and All-Region as a senior by the Wisconsin Football Coaches Association despite missing 3 games due to injury...Earned 1st-Team All-County honors in baseball (2010) as an outfielder, leading his team in home runs (3) and finishing 2nd in batting average (.452, 28-of-62)...Finished 3rd in the 100 (10.7 seconds) in 2011 Division I state track.

| WAYNES' NFL TOTA | LS | | | | | | | | | | | | | | | | | | | |
|--------------------------------------|------------|-------------|-------|----------|-----------|--------|--------|--------|------------|----------------------------------|----------------|--------|--------|--------|--------|------|----------|-------|-------|---------|
| | | | 1 | ackle | S | | | | | | | | | | | | | | Speci | ial |
| YearGI | P/G | 5 | So | olo | Ass | t. | Tota | ıl | Sacks | INTs | PBU | | TFL | | QBH | | FF/FI | 2 | Tean | ns |
| 2015 (Min) | . 15/ | 1 | | 14 | | 5 | 1 | 9 | 0.0 | 0 | 5 | | 0 | | 0 | | 0/ | 0 | | 14 |
| Playoffs | 1/1 | 0 | | 1 | | 0 | | 1 | 0.0 | 1 (24) | 3 | | 0 | | 0 | | 0/ | 0 | | 2 |
| 2016 (Min) | .15/8 | 3 | | 44 | 1 | 0 | 5 | 4 | 0.0 | 3 (4) | 16 | | 1 | | 0 | | 0/0 | 0 | | 4 |
| 2017 (Min)1 | 16/1 | 5 | | 63 | | 9 | 7 | 2 | 1.0 | 2 (21) | 13 | | 4 | | 0 | | 0/ | D | | 0 |
| Playoffs | | | | 6 | | 2 | | 8 | 0 | 0.0 | 2 | | 0 | | 0 | | | 0 | | 1 |
| 2018 (Min) | | | | 15 | | 1 | 1 | | 0.0 | 1 (24) | 7 | | 0 | | 0 | | 0/ | | | 0 |
| | | | | | | | | | | | | | | | | | | | | |
| Totals | - | | 1 | 146 7 | 4 | 24 | 15 | 9 9 | 1.0 0.0 | 6 (49) 1 (24) | 38 <i>5</i> | | 5 0 | | 1 0 | | 0/ 0/ | | | 18 2 |
| SINGLE-GAME CARE | | | IS (* | nlavo | ffs) | | | | | WAYNES' II | NTEDCE | DTIO | NS (| /* nl | avoff | :e1 | | | | |
| Tackles | | | | | | e, 9 | /11/16 | 5 | | GAME | | | | | | | | NT (Y | ds) | |
| Solo Tackles | | | | | | | | | 11/17 | vs. Seattle, | | | | | | | | | | |
| Passes Defensed | | 4 | 2 | x, last | at N | IY Je | ts, 10 | /21/1 | 18 | vs. Green Ba at Carolina, | | | | | | | | | | |
| Interception | | 1 | 6 | x, last | t at N | IY Je | ts, 10 |)/21/1 | 18 | vs. Chicago, | | | | | | | | | | |
| Special Teams Tackle | ·s | 4 | V | s. NY | Gian | ts, 12 | 2/27/ | 15 | | vs. Tampa E | | | | | | | | | | |
| Sack | | | | | | | | | | vs. Green Ba | | | | | | | | | | |
| QB Hurry | | 1 | a | t Gree | n Ba | y, 12 | /23/1 | 17 | | at New York Total | | | | | | | | | | |
| | | | | | | | | | | WAYNES' S | | | | | | | | | ,,, | |
| | | | | | | | | | | GAME | | | | | | | | | | |
| MAYNES' CADEED C | A 841 | E DV (| CAME | /* -t | ۱ | | | | | at Green Ba | y, 12/23 | /17 | E | Brett | Huno | lley | | | 1 | |
| WAYNES' CAREER G 2015U | AMI A | E-BY-I T | TFL | SK | ts) QH | FF | FR | INT | PD | 2017 | - 11 | Α | т | TFL | SK | QH | FF | FR | INT | PD |
| at SF - 9/140 | 0 | 0 | 0 | 0.0 | 0 | 0 | 0 | 0 | 0 | vs. NO - 9/11* | | 0 | 11 | 0 | 0.0 | 0 | 0 | 0 | 0 | 0 |
| vs. DET - 9/200 | 0 | 0 | 0 | 0.0 | 0 | 0 | 0 | 0 | 0 | at PIT - 9/17* | | 1 | 4 | 0 | 0.0 | 0 | 0 | 0 | 0 | 0 |
| vs. SD - 9/274 | 0 | 4 | 0 | 0.0 | 0 | 0 | 0 | 0 | 2 | vs. TB - 9/24 | 4 | 0 | 4 | 0 | 0.0 | 0 | 0 | 0 | 1 | 1 |
| at DEN - 10/40 | 0 | 0 | 0 | 0.0 | 0 | 0 | 0 | 0 | 0 | vs. DET - 10/1 | *5 | 1 | 6 | 0 | 0.0 | 0 | 0 | 0 | 0 | 1 |
| vs. KC - 10/183 | 0 | 3 | 0 | 0.0 | 0 | 0 | 0 | 0 | 0 | at CHI - 10/9* | 6 | 1 | 7 | 0 | 0.0 | 0 | 0 | 0 | 0 | 1 |
| at DET - 10/25 0 | 0 | 0 | 0 | 0.0 | 0 | 0 | 0 | 0 | 0 | vs. GB - 10/15 | * 6 | 1 | 7 | 1 | 0.0 | 0 | 0 | 0 | 1 | 1 |
| at CHI - 11/10 | 0 | 0 | 0 | 0.0 | 0 | 0 | 0 | 0 | 0 | vs. BAL - 10/2 | | 1 | 4 | 0 | 0.0 | 0 | 0 | 0 | 0 | 1 |
| vs. STL - 11/82 | 0 | 2 | 0 | 0.0 | 0 | 0 | 0 | 0 | 1 | at CLE - 10/29 | | 0 | 2 | 0 | 0.0 | 0 | 0 | 0 | 0 | 4 |
| at OAK - 11/15 0 | 2 | 2 | 0 | 0.0 | 0 | 0 | 0 | 0 | 0 | at WAS - 11/1 | | 1 | 3 | 0 | 0.0 | 0 | 0 | 0 | 0 | 1 |
| vs. GB - 11/220 | 0 ^ C T | 0 | 0 | 0.0 | 0 | 0 | 0 | 0 | 0 | vs. LAR - 11/1 | | 0 | 3 | 0 | 0.0 | 0 | 0 | 0 | 0 | 0 |
| at ATL - 11/29IN/ vs. SEA - 12/60 | AL I | O O | 0 | 0.0 | 0 | 0 | 0 | 0 | 0 | at DET - 11/23 at ATL - 12/3 | | 0 1 | 4 6 | 1 0 | 0.0 | 0 | 0 | 0 | 0 | 1 0 |
| at AZ - 12/10*1 | 3 | 4 | 0 | 0.0 | 0 | 0 | 0 | 0 | 2 | at CAR - 12/1 | | 2 | 8 | 0 | 0.0 | 0 | 0 | 0 | 0 | 0 |
| vs. CHI - 12/203 | 0 | 3 | 0 | 0.0 | 0 | 0 | 0 | 0 | 0 | vs. CIN - 12/17 | | 0 | 2 | 0 | 0.0 | 0 | 0 | 0 | 0 | 0 |
| vs. NYG - 12/271 | 0 | 1 | 0 | 0.0 | 0 | 0 | 0 | 0 | 0 | at GB - 12/23 | | 0 | 2 | 1 | 1.0 | 1 | 0 | 0 | 0 | 1 |
| at GB - 1/3/160 | 0 | 0 | 0 | 0.0 | 0 | 0 | 0 | 0 | 0 | vs. CHI - 12/3 | | 0 | 1 | 1 | 0.0 | 0 | 0 | 0 | 0 | 2 |
| 2015GP/GS:15/114 | 5 | 19 | 0 | 0.0 | 0 | 0 | 0 | 0 | 5 | 2017 GP/GS: 16 | /1663 | 9 | 72 | 4 | 1.0 | 1 | 0 | 0 | 1 | 14 |
| 2015 PLAYOFFS | | | | | | | | | | 2017 PLAYOFFS | | | | | | | | | | |
| vs. SEA - 1/10/161 | 0 | 1 | 0 | 0.0 | 0 | 0 | 0 | 1 | 3 | vs. NO - 1/14/ | | 1 | 5 | 0 | 0.0 | 0 | 0 | 0 | 0 | 1 |
| 2016U | Α | T | TFL | SK | QH | FF | FR | INT | PD | at PHI - 1/21/ | | 1 | 3 | 0 | 0.0 | 0 | 0 | 0 | 0 | 1 |
| at TN - 9/11*11 | 1 | 12 | 1 | 0.0 | 0 | 0 | 0 | 0 | 2 | 2017 GP/GS: 2 | | 2 | 8 | 0 | 0.0 | 0 | 0 | 0 | 0 | 2 |
| vs. GB - 9/18*3 | 2 | 5 | 0 | 0.0 | 0 | 0 | 0 | 1 | 2 | 2018 | | A | T | TFL | SK | QH | FF | FR | INT | PD |
| at CAR - 9/256 vs. NYG - 10/30 | 0 | 6 0 | 0 | 0.0 | 0 | 0 | 0 | 1 | 1 2 | vs. SF - 9/9*. at GB - 9/16*. | | 0 | 2 5 | 0 | 0.0 | 0 | 0 | 0 | 0 | 1 0 |
| vs. HOU - 10/90 | 0 | 0 | 0 | 0.0 | 0 | 0 | 0 | 0 | 0 | vs. BUF - 9/2 | | 0 | 1 | 0 | 0.0 | 0 | 0 | 0 | 0 | 1 |
| at PHI - 10/232 | 0 | 2 | 0 | 0.0 | 0 | 0 | 0 | 0 | 0 | at LAR - 9/27 | | 0 | 2 | 0 | 0.0 | 0 | 0 | 0 | 0 | 0 |
| at CHI - 10/311 | 0 | 1 | 0 | 0.0 | 0 | 0 | 0 | 0 | 0 | at PHI - 10/7 | | | | - | | - | - | - | _ | - |
| vs. DET - 11/62 | 0 | 2 | 0 | 0.0 | 0 | 0 | 0 | 0 | 3 | vs. AZ - 10/14 | | 0 | 2 | 0 | 0.0 | 0 | 0 | 0 | 0 | 1 |
| at WAS - 11/13*3 | 1 | 4 | 0 | 0.0 | 0 | 0 | 0 | 0 | 0 | at NYJ - 10/21 | | 1 | 4 | 0 | 0.0 | 0 | 0 | 0 | 1 | 4 |
| vs. ARI - 11/20*6 | 3 | 9 | 0 | 0.0 | 0 | 0 | 0 | 0 | 1 | vs. NO - 10/28 | | | | | | | | | | |
| at DET - 11/24*4 | 1 | 5 | 0 | 0.0 | 0 | 0 | 0 | 0 | 1 | vs. DET - 11/4 | | | | | | | | | | |
| vs. DAL - 12/1* 0 | 0 | 0 | 0 | 0.0 | 0 | 0 | 0 | 0 | 0 | at CHI - 11/18 | | | | | | | | | | |
| at JAX - 12/11*0 | 2 | 2 | 0 | 0.0 | 0 | 0 | 0 | 0 | 1 | vs. GB - 11/25 | | | | | | | | | | |
| vs. IND - 12/18 IN | ACT | IVE | | | | | | | | at NE - 12/2 | | | | | | | | | | |
| at GB - 12/244 | 0 | 4 | 0 | 0.0 | 0 | 0 | 0 | 0 | 0 | at SEA - 12/10 | | | | | | | | | | |
| vs. CHI - 1/1/17*2 | 0 | 2 | 0 | 0.0 | 0 | 0 | 0 | 1 | 3 | vs. MIA - 12/1 | | | | | | | | | | |
| 2016GP/GS:15/844 | 10 | 54 | 1 | 0.0 | 0 | 0 | 0 | 3 | 16 | at DET - 12/2 | | | | | | | | | | |
| | | | | | | | | | | VC CUI 12/2 | n | | | | | | | | | |

vs. CHI - 12/30



STEPHEN WEATHERLY

POSITION: Defensive End HEIGHT/WEIGHT: 6-5/265

DOB: 3-19-94

HOMETOWN: Snellville, GA

COLLEGE: Vanderbilt **ACQUIRED:** D7a (#227) 2016

NFL SEASON: 3 VIKINGS SEASON: 3

Francisco (9/9).

2018 GP/GS 7/5

Career GP/GS 24/5

91

Playoffs GP/GS 2/0

- · Has started a career-high 5 games in 2018.
- · Middle name, Dian, is a tribute to his grandmother, a Harvard and MIT graduate.
- · Only 2nd Vanderbilt player drafted by the Vikings and was teammates with Vikings 2018 UDFA Jonathan Wynn

OFF THE FIELD Majored in sociology at Vanderbilt...Active with the One Love Foundation, dedicated to eliminating relationship violence through education and empowerment on college campuses and worked closely with Vanderbilt's Project Safe Center while in school...Traveled through Germany as a teen with the Fulton County Youth Commission...Part of his high school's robotics team...Has a musical side, having learned to play 9 instruments: flute, clarinet, trumpet, trombone, baritone, tuba, tenor sax, steel drums and piano...Aspires to a career in high school coaching following his playing days... Played in 2014 and 2015 at Vanderbilt under former Vikings assistant defensive backs coach Derek Mason, who took over the Vandy head coaching job in 2014... Has developed an interest and passion for day trading and cryptocurrencies.

PRO Appeared in 2 games during his rookie season...The 2nd Vanderbilt player ever drafted by the Vikings, joining DT James Manley in 1996 (2nd round, #45)...The lone defensive lineman selected by Vikings in 2016...The 3rd of 3 SEC players drafted by the Vikings, joining WR Laquon Treadwell (1st round) and LB Kentrell Brothers (5th round)...Selected with 1st of 2 picks by Vikings in the 7th round (#227 overall)...Cut prior to the regular season ... Signed to the Vikings practice squad on 9/4/16.

2018 Made 3 tackles (1 solo), 1 TFL, 4 QBHs, and tallied his 1st career PBU at New York Jets (10/21)...Logged 5 tackles (3 solo) and 2 QBHs vs. Arizona (10/14)...Came up with his 1st career FF in the 2nd quarter at Philadelphia (10/7), which DT Linval Joseph returned 64 yards for a TD. Finished with 2 tackles (1 solo), 1 sack, 1 TFL, 5 QBHs and 1 FF...Totaled 4 tackles (1 solo) and 3 QBH at Los Angeles (9/27)...Made his first career start vs. Buffalo (9/23), registering 7 tackles (5 solo), 2 QBH and his first career sack...Recorded 2 solo tackles and 2 OBHs at Green Bay (9/16)...Contributed on defense and special teams vs. San 2017 Contributed on defense and special teams at Philadelphia

(1/21/18)...Played on ST vs. New Orleans (1/14/18) in the Vikings Divisinal Playoff Round win...Tallied 1 OBH and 2 ST tackles at Green Bay (12/23) as the Vikings posted their 1st shutout since 1993...Grabbed a solo tackle and ST tackle vs. Cincinnati (12/17) as the club clinched the NFC North title...Saw extended action on defense for the 1st time in his career at Washington (11/12), recording a career-high 3 solo tackles and a TFL...Inactive due to a knee injury vs. Cleveland (10/29).

2016 Registered a special teams tackle, the 1st of his career, vs. Chicago (1/1/17)...Made his NFL debut while contributing on special teams at Jacksonville (12/11)...Inactive at Green Bay (12/24) and vs. Indianapolis (12/18)...Inactive vs. Dallas (12/1), at Detroit (11/24)...Elevated to the active roster on 11/20...Joined the Vikings practice squad on 9/4/16 after being released during final cuts.

COLLEGE Started 21 of the 36 career games he played at Vanderbilt...Started all 12 games as a junior in 2015 at OLB... Ended collegiate career with streak of 17 straight starts... Notched season-high 8 tackles against Georgia...Vandy capped 2016 season with a 4-8 mark...Had career-best 4.5 sacks and 12.5 tackles for loss in 2014...Started 9 games at OLB as team moved to 3-4 defensive scheme...Started final 5 games of the season...Set school record with 5 tackles for loss vs. Tennessee...Set career-high at Missouri with 2.0 sacks... Notched career-best with 12 tackles vs. Mississippi State... Started 1st career game vs. Temple...Saw action in 12 of possible 13 games as a redshirt freshman in 2013...Helped squad post 9-4 mark and advance to the Compass Bowl where the Commodores topped Houston 41-24...The bowl win was the 1st for Vandy since the 1982 Hall of Fame Bowl...Had 3 tackles and 1.5 sacks in win over rival Tennessee to cap the regular season... Redshirted in 2012

PREP As a senior, attended Shiloh High after spending freshman-junior seasons at North Atlanta...Earned All-Area honors as a senior...Competed in Gwinnett County All-Star Game following senior season.

WEATHERLY'S NEL TOTALS

| | Tackl | es | | | | | | | | Special |
|----------------|-------|-------|-------|-------|-------|-----|-----|-----|-------|---------|
| YearGP/GS | Solo | Asst. | Total | Sacks | INTs | PBU | TFL | QBH | FF/FR | Teams |
| 2016 (Min)2/0 | 0 | 0 | 0 | 0.0 | 0 | 0 | 0 | 0 | 0/0 | 1 |
| 2017 (Min)15/0 | 4 | 0 | 4 | 0.0 | 0 | 0 | 2 | 1 | 0/0 | 8 |
| Playoffs2/0 | 0 | 0 | 0 | 0.0 | 0 | 0 | 0 | 0 | 0 | 0 |
| 2018 (Min)7/5 | 13 | 10 | 23 | 2.0 | 0 | 1 | 3 | 18 | 1/0 | 1 |
| Totals24/5 | 18 | 10 | 28 | 2.0 | 0 | 1 | 5 | 19 | 1/0 | 10 |
| Playoffs2/0 | 0 | 0 | 0 | 0.0 | 0 (0) | 0 | 0 | 0 | 0/0 | 0 |

SINGLE-GAME CAREER HIGHS

Tackles

| Idtkies/ | . VS. DUTTAIO, 3/23/10 |
|-----------------|-------------------------------------|
| Solo Tackles5 | . vs. Buffalo, 9/23/18 |
| Sacks1.0 | . 2x, last at Philadelphia, 10/7/18 |
| Forced Fumble1 | . at Philadelphia, 10/7/18 |
| QB Hurries5 | . at Philadelphia, 10/7/18 |
| Pass Break Ups1 | . at New York Jets, 10/21/18 |

us Duffala 0/22/10

| QB | SACK |
|--------------|----------------------------------|
| Josh Allen | 1.0 |
| Carson Wentz | 1.0 |
| | 2.0 |
| | QB Josh Allen Carson Wentz |

| 2016U | A | T | TFL | SK | QH | FF | FR | INT | PD | 2018U | A | T | TFL | SK | QH | FF | FR | INT | PD |
|--------------------|------|-------|------|-----|----|----|----|-----|----------------|------------------|----|----|-----|-----|----|----|----|-----|----|
| at TN - 9/11PR | ACT | ICE S | SQU/ | ΔD | | | | | | vs. SF - 9/90 | 0 | 0 | 0 | 0.0 | 0 | 0 | 0 | 0 | 0 |
| vs. GB - 9/18PR | ACT | ICE S | SQU | ΔD | | | | | | at GB - 9/162 | 0 | 2 | 0 | 0 | 2 | 0 | 0 | 0 | 0 |
| at CAR - 9/25PR | ACT | ICE S | SQU/ | ΔD | | | | | | vs. BUF - 9/23*5 | 2 | 7 | 1 | 1.0 | 2 | 0 | 0 | 0 | 0 |
| vs. NYG - 10/3PR | ACT | ICE S | SQU/ | ٩D | | | | | | at LAR - 9/27*1 | 3 | 4 | 0 | 0.0 | 3 | 0 | 0 | 0 | 0 |
| vs. HOU - 10/9 PR | ACT | ICE S | SQU/ | ٩D | | | | | | at PHI - 10/7*1 | 1 | 2 | 1 | 1.0 | 5 | 1 | 0 | 0 | 0 |
| at PHI - 10/23 PR | ACT | ICE S | SQU/ | ٩D | | | | | | vs. AZ - 10/14*3 | 2 | 5 | 0 | 0.0 | 2 | 0 | 0 | 0 | 0 |
| at CHI - 10/31PR | ACT | ICE S | SQU/ | ٩D | | | | | | at NYJ - 10/21*1 | 2 | 3 | 1 | 0.0 | 4 | 0 | 0 | 0 | 1 |
| vs. DET - 11/6PR | ACT | ICE S | SQU/ | ٩D | | | | | | vs. NO - 10/28 | | | | | | | | | |
| at WAS - 11/13 PR | ACT | ICE S | SQU/ | ٩D | | | | | | vs. DET - 11/4 | | | | | | | | | |
| vs. ARI - 11/20 IN | ACTI | VΕ | | | | | | | | at CHI - 11/18 | | | | | | | | | |
| at DET - 11/24 IN | ACTI | IVE | | | | | | | | vs. GB - 11/25 | | | | | | | | | |
| vs. DAL - 12/1IN | ACTI | IVE | | | | | | | | at NE - 12/2 | | | | | | | | | |
| at JAX - 12/110 | 0 | 0 | 0 | 0.0 | 0 | 0 | 0 | 0 | 0 | at SEA - 12/10 | | | | | | | | | |
| vs. IND - 12/18 IN | ACTI | IVE | | | | | | | | vs. MIA - 12/16 | | | | | | | | | |
| at GB - 12/24IN | IVE | | | | | | | | at DET - 12/23 | | | | | | | | | | |
| vs. CHI - 1/1/170 | 0 | 0 | 0 | 0.0 | 0 | 0 | 0 | 0 | 0 | vs. CHI - 12/30 | | | | | | | | | |
| 2016GP/GS: 2/00 | 0 | 0 | 0 | 0.0 | 0 | 0 | 0 | 0 | 0 | 2018GP/GS: 7/513 | 10 | 23 | 3 | 2.0 | 18 | 1 | 0 | 0 | 1 |
| 2017U | Α | T | TFL | SK | QH | FF | FR | INT | PD | | | | | | | | | | |
| vs. NO - 9/110 | 0 | 0 | 0 | 0.0 | 0 | 0 | 0 | 0 | 0 | | | | | | | | | | |
| at PIT - 9/170 | 0 | 0 | 0 | 0.0 | 0 | 0 | 0 | 0 | 0 | | | | | | | | | | |
| vs. TB - 9/240 | 0 | 0 | 0 | 0.0 | 0 | 0 | 0 | 0 | 0 | | | | | | | | | | |
| vs. DET - 10/10 | 0 | 0 | 0 | 0.0 | 0 | 0 | 0 | 0 | 0 | | | | | | | | | | |
| at CHI - 10/90 | 0 | 0 | 0 | 0.0 | 0 | 0 | 0 | 0 | 0 | | | | | | | | | | |
| vs. GB - 10/150 | 0 | 0 | 0 | 0.0 | 0 | 0 | 0 | 0 | 0 | | | | | | | | | | |
| vs. BAL - 10/22 0 | 0 | 0 | 0 | 0.0 | 0 | 0 | 0 | 0 | 0 | | | | | | | | | | |
| at CLE - 10/29IN | ACTI | IVE | | | | | | | | | | | | | | | | | |
| at WAS - 11/123 | 0 | 3 | 1 | 0.0 | 0 | 0 | 0 | 0 | 0 | | | | | | | | | | |
| vs. LAR - 11/191 | 0 | 1 | 1 | 0.0 | 0 | 0 | 0 | 0 | 0 | | | | | | | | | | |
| at DET - 11/230 | 0 | 0 | 0 | 0.0 | 0 | 0 | 0 | 0 | 0 | | | | | | | | | | |
| at ATL - 12/30 | 0 | 0 | 0 | 0.0 | 0 | 0 | 0 | 0 | 0 | | | | | | | | | | |
| at CAR - 12/10 0 | 0 | 0 | 0 | 0.0 | 0 | 0 | 0 | 0 | 0 | | | | | | | | | | |
| vs. CIN - 12/170 | 0 | 0 | 0 | 0.0 | 0 | 1 | 0 | 0 | 0 | | | | | | | | | | |
| at GB - 12/230 | 0 | 0 | 0 | 0.0 | 0 | 0 | 0 | 0 | 0 | | | | | | | | | | |
| vs. CHI - 12/310 | 0 | 0 | 0 | 0.0 | 0 | 0 | 0 | 0 | 0 | | | | | | | | | | |
| 2017GP/GS: 15/04 | 0 | 4 | 2 | 0 | 0 | 1 | 0 | 0 | 0 | | | | | | | | | | |
| 2017 Playoffs | | | | | | | | | | | | | | | | | | | |
| vs. NO - 1/14/180 | 0 | 0 | 1 | 0.0 | 0 | 0 | 0 | 0 | 0 | | | | | | | | | | |
| vs. PHI - 1/21/180 | 0 | 0 | 0 | 0.0 | 0 | 0 | 0 | 0 | 0 | | | | | | | | | | |
| TotalsGP/GS: 2/00 | 0 | 0 | 0 | 0.0 | 0 | 0 | 0 | 0 | 0 | | | | | | | | | | |
| | | | | | | | | | | | | | | | | | | | |



6 MATT WILE

POSITION: Punter

HEIGHT/WEIGHT: 6-2/215 **DOB:** 6-20-92

HOMETOWN: San Diego, CA

COLLEGE: Michigan
ACQUIRED: FA 2018
NFL SEASON: 2
VIKINGS SEASON: 1

 2018 GP/GS
 Career GP/GS
 Playoffs GP/GS

 7/0
 11/0 (1/0-ATL; 3/0-ARI, 7/0 MIN)
 0/0

- Has recorded 4 punts of 60+ yards in 2018, including a careerlong 70 yard blast vs. Buffalo (9/23).
- Made his NFL debut on 11/27/16 as a member of the Atlanta Falcons, booting a 59-yard long punt and notching 7 touchbacks on 7 kickoffs.

OFF THE FIELD Last name pronounced "While"...majored in Industrial and Operations Engineering.

PRO Signed by the Vikings on 9/2/18...released by the Steelers on 9/1/18...signed a Reserve/Future contract with the Steelers on 1/19/18... released by the Cardinals on 9/4/17... promoted to the Arizona Cardinals' 53-man roster on 12/13/16 after joining the team's practice squad on 12/6/16...released by the Falcons on

11/29/16...signed by the Atlanta Falcons on 12/22/16...released by the Cowboys on 9/3/16...signed by the Dallas Cowboys on 3/31/16...released by the Panthers on 8/30/15 after joining the team on 8/17/15...released by Carolina on 8/5/15...signed by Carolina on 6/30/15...released by the Panthers on 5/10/15... originally entered the NFL as an undrafted rookie free agent with the Carolina Panthers on 5/4/15.

2018 Kicked a career-high 8 punts at the New York Jets, (10/21), downing a career-high 4 punts within the 20...Tied a career-high with 2 punts within the 20 yard line vs. Arizona (10/14) while punting 5 times for 225 yards with a long of 51...Punted 2 times for 78 yards at Philadelphia (10/7) and did not allow a return yard...Hit 4 punts for 159 yards at Los Angeles (9/27), downing 1 within the 20-yard-line...Made 5 punts for 259 yards vs. Buffalo (9/23), including a career-long 70-yard boot in the second quar-

ter...Booted 4 punts at Green Bay (9/16) for 204 yards and a long of 58, dropping 2 kicks inside the 20-yard line. Had 1 punt blocked and returned for a TD...Punted 6 times for 240 yards with a long of 56 against San Francisco (9/9).

2017 Was not on an NFL roster after being release by the Arizona Cardinals on 9/4/17.

2016 Appeared in 4 total games (1 with Falcons, 3 with Cardinals), punting 12 times for 553 yards (46.08 avg)... punted 10 times for 437 yards (43.7 avg) while with Arizona...made 2 punts for 116 yards (58.0 avg) while also recording touchbacks on all 7 kickoff attempts in his lone game with the Atlanta Falcons.

COLLEGE Played in 51 games at Michigan as a kicker, punter and kickoff specialist, recording 108 touchbacks on 284 kickoffs, converting 20-of-29 field goal attempts and punting 91 times for 3,658 yards (40.2 avg.), landing 29 inside-the-20...converted 15-of-21 field goal tries and 24 touchbacks on 52 kickoffs as a senior in 2014...totaled 2,476 yards on 61 punts (40.6 avg.) as

a junior, along with 37 touchbacks on 76 kickoffs...also made three-of-five field goal attempts... punted 12 times for a 35.9-yard average, making each of his two field goal attempts, and had 28 touchbacks on 77 kickoffs as a sophomore...logged 19 touchbacks and averaged 41.1 yards on 14 punts as a freshman in 2011.

PREP Played at Francis W. Parker High School (San Diego, Calif.), where he was named to the MaxPreps.com Small Schools All-American team as a junior...converted 10-of-13 field goal attempts as a senior while logging 91 touchbacks on 101 kick-offs...made 9-of-12 field goal tries and recorded touchbacks on 89.9 percent of his kickoffs in junior year.

WILE'S NEL TOTALS

| YearGP/GS | No | Yds | Gr Avg | Net Avg | Long | IN20 | TBs | Blk |
|----------------|----|-------|--------|---------|------|------|-----|-----|
| 2016 (Atl) 1/0 | 2 | 116 | 58.0 | 52.0 | 59 | 0 | 0 | 0 |
| 2016 (Ari)3/0 | 10 | 437 | 43.7 | 37.5 | 59 | 2 | 0 | 1 |
| 2018 (MIn)7/0 | 34 | 1,537 | 45.2 | 42.4 | 70 | 14 | 2 | 1 |
| Totals | 46 | 2.090 | 45.4 | 42.5 | 70 | 16 | 2 | 2 |

SINGLE-GAME CAREER HIGHS

| Punts | 8 | . at New York Jets, 10/21/18 |
|-------------------|---|------------------------------|
| | | . at New York Jets, 10/21/18 |
| - | | . vs. Arizona, 11/27/16 |
| 3 3 | | . vs. Arizona, 11/27/16 |
| - | | . vs Buffalo, 9/23/18 |
| Inside 20-Yd line | 4 | . at New York Jets, 10/21/18 |
| | | . vs. Arizona. 11/27/16 |



50

ERIC WILSON

POSITION: Linebacker HEIGHT/WEIGHT: 6-1/230 DOB: 3-19-94

HOMETOWN: Redford, MI

 2018 GP/GS
 Career GP/GS
 Playoffs GP/GS

 7/0
 23/0
 2/0

OFF THE FIELD Earned his degree in sports management... Served as an intern in the UC athletics facilities and operations department... Enjoys skateboarding in his free time...The oldest of 3 children, has 2 younger sisters.

PRO Entered the NFL as a rookie free agent following the 2017 NFL Draft...Signed by the Vikings on 5/5/17.

2018 Registered his 1st career assisted tackle at the New York Jets (10/21)...Made 1 ST tackle vs. Arizona (10/14)...Served as a captain at Philadelphia (10/7) and made 2 ST tackles... Appeared on defense and special teams at Los Angeles (9/27) and vs. Buffalo (9/23)...Tallied a special teams tackle at Green Bay (9/16)...Contributed on defense and special teams vs. San Francisco (9/9).

2017 Played a vital role on special teams in his rookie season, appearing in all 16 games after joining the team as an undrafted free agent...Played on special teams at Philadelphia (1/21/18) in the NFC Championship Game...Notched a ST tackle vs. New Orleans (1/14/18) in his 1st career playoff game...Contributed

NFL SEASON: 2
VIKINGS SEASON: 2
2 tackles (1 solo) in his first action on defense vs. Cincinnati

COLLEGE: Cincinnati

ACOUIRED: UDFA 2017

(12/17) and a ST tackle as the Vikings clinched the NFC North title...Led team with 2 special teams tackles at Pittsburgh (9/17)...Contributed on special teams vs. New Orleans (9/11) in his NFL debut.

COLLEGE Began his collegiate career at Northwestern, where he was teammates with fellow Vikings QB Trevor Siemian and DE Ifeadi Odenigbo, before transferring to Cincinnati... Started 24 of his 38 career games at Cincinnati...Led Bearcats in tackles as both a junior and senior...Named First-Team All-American Athletic Conference as a senior in 2016 and named Claude Rust Award winner as the team's MVP...Tallied a career-best 126 tackles and 3.0 sakcs in his senior campaign...Earned Second-Team All-AAC as a junior and was named the AAC Defensive Player of the Week for an 18-tackle performance at Miami (Ohio).

PREP Attended Thurston (Redford, Michigan) HS...Helped Thurston to 4 consecutive conference titles in football, earning All-State honors...Also competed in track and basketball... Ranked the 25th best overall football prospect in Michigan by ESPN as a senior.

[•] Special teams contributor in all 16 games as a rookie in 2017.

WILSON'S NFL TOTALS

Tackles

| | | | - 1 | rackle | 5 | | | | | | | | | | | | | | Speci | ial |
|--------------------|-------|------|-------|---------|------|----|------|-----|-------|----------------|------|---|-----|-----|-----|----|-----|----|-------|-----|
| YearG | P/GS | | So | olo | Ass | t. | Tota | al | Sacks | INTs | PBU | | TFL | - | QBH | - | F/F | R | Tean | ns |
| 2017 (Min) | 16/0 | | | 0 | | 0 | | 0 | 0.0 | 0 | 0 | | 0 |) | 0 | | 1/ | 0 | | 5 |
| Playoffs | .2/0 | 1 | | 0 | | 0 | | 0 | 0 | 0 | 0 | | (|) | 0 | | 0/ | 0 | | 0 |
| 2018 (Min) | . 7/0 | | | 0 | | 1 | | 1 | 0.0 | 0 | 0 | | 0 |) | 0 | | 0/ | 0 | | 5 |
| Totals | .23/0 | 1 | | 0 | | 1 | | 1 | 0.0 | 0 | 0 | | (|) | 0 | | 1/ | 0 | | 10 |
| Playoffs | 2/0 | 1 | | 0 | | 0 | | 0 | 0.0 | 0 | 0 | | ı |) | 0 | | 0/ | 0 | | 0 |
| WILSON'S CAREER O | AMI | E-BY | -GAMI | E (*sta | rts) | | | | | | | | | | | | | | | |
| 2017U | Α | т | TFL | SK | QH | FF | FR | INT | PD | 2018 | U | Α | т | TFL | SK | QH | FF | FR | INT | PD |
| vs. NO - 9/110 | 0 | 0 | 0 | 0.0 | 0 | 0 | 0 | 0 | 0 | vs. SF - 9/9 | 0 | 0 | 0 | 0 | 0.0 | 0 | 0 | 0 | 0 | 0 |
| at PIT - 9/170 | 0 | 0 | 0 | 0.0 | 0 | 0 | 0 | 0 | 0 | at GB - 9/16 . | 0 | 0 | 0 | 0 | 0.0 | 0 | 0 | 0 | 0 | 0 |
| vs. TB - 9/240 | 0 | 0 | 0 | 0.0 | 0 | 0 | 0 | 0 | 0 | vs. BUF - 9/2 | 30 | 0 | 0 | 0 | 0.0 | 0 | 0 | 0 | 0 | 0 |
| vs. DET - 10/10 | 0 | 0 | 0 | 0.0 | 0 | 0 | 0 | 0 | 0 | at LAR - 9/27 | 70 | 0 | 0 | 0 | 0.0 | 0 | 0 | 0 | 0 | 0 |
| at CHI - 10/90 | 0 | 0 | 0 | 0.0 | 0 | 0 | 0 | 0 | 0 | at PHI - 10/7 | 0 | 0 | 0 | 0 | 0.0 | 0 | 0 | 0 | 0 | 0 |
| vs. GB - 10/150 | 0 | 0 | 0 | 0.0 | 0 | 0 | 0 | 0 | 0 | vs. AZ - 10/14 | 40 | 0 | 0 | 0 | 0.0 | 0 | 0 | 0 | 0 | 0 |
| vs. BAL - 10/22 0 | 0 | 0 | 0 | 0.0 | 0 | 0 | 0 | 0 | 0 | at NYJ - 10/21 | 10 | 1 | 1 | 0 | 0.0 | 0 | 0 | 0 | 0 | 0 |
| at CLE - 10/290 | 0 | 0 | 0 | 0.0 | 0 | 0 | 0 | 0 | 0 | vs. NO - 10/2 | 8 | | | | | | | | | |
| at WAS - 11/12 0 | 0 | 0 | 0 | 0.0 | 0 | 0 | 0 | 0 | 0 | vs. DET - 11/4 | ł | | | | | | | | | |
| vs. LAR - 11/19 0 | 0 | 0 | 0 | 0.0 | 0 | 0 | 0 | 0 | 0 | at CHI - 11/18 | | | | | | | | | | |
| at DET - 11/23 0 | 0 | 0 | 0 | 0.0 | 0 | 0 | 0 | 0 | 0 | vs. GB - 11/25 | i | | | | | | | | | |
| at ATL - 12/30 | 0 | 0 | 0 | 0.0 | 0 | 0 | 0 | 0 | 0 | at NE - 12/2 . | | | | | | | | | | |
| at CAR - 12/10 0 | 0 | 0 | 0 | 0.0 | 0 | 0 | 0 | 0 | 0 | at SEA - 12/1 | 0 | | | | | | | | | |
| vs. CIN - 12/170 | 0 | 0 | 0 | 0.0 | 0 | 1 | 0 | 0 | 0 | vs. MIA - 12/1 | | | | | | | | | | |
| at GB - 12/230 | 0 | 0 | 0 | 0.0 | 0 | 0 | 0 | 0 | 0 | at DET - 12/2 | 3 | | | | | | | | | |
| vs. CHI - 12/310 | 0 | 0 | 0 | 0.0 | 0 | 0 | 0 | 0 | 0 | vs. CHI - 12/3 | | | | | | | | | | |
| 2017GP/GS: 16/00 | 0 | 0 | 0 | 0 | 0 | 1 | 0 | 0 | 0 | 2018GP/GS: 7 | 7/00 | 1 | 1 | 0 | 0.0 | 0 | 0 | 0 | 0 | 0 |
| 2017 Playoffs | | | | | | | | | | | | | | | | | | | | |
| vs. NO - 1/14/180 | 0 | 0 | 1 | 0.0 | 0 | 0 | 0 | 0 | 0 | | | | | | | | | | | |
| vs. PHI - 1/21/180 | 0 | 0 | 0 | 0.0 | 0 | 0 | 0 | 0 | 0 | | | | | | | | | | | |
| TotalsGP/GS: 2/00 | 0 | 0 | 0 | 0.0 | 0 | 0 | 0 | 0 | 0 | | | | | | | | | | | |



60

JONATHAN WYNN

POSITION: Defensive End **HEIGHT/WEIGHT:** 6-5/265

DOB: 9-21-94

HOMETOWN: Stone Mountain, GA

COLLEGE: Vanderbilt
ACQUIRED: UDFA 2018
NFL SEASON: R

VIKINGS SEASON: R

2018 GP/GS

Career GP/GS 0/0 Playoffs GP/GS

• Joins former Vanderbilt teammate Stephen Weatherly in the Minnesota defensive line room.

OFF THE FIELD Majored in Educational Studies and History... Son of Todd and Donna Wynn...Has a sister, Sierra...Dad is an

Son of Todd and Donna Wynn...Has a sister, Sierra...Dad is an engineer, mom works in technical support.

PRO Signed to the Vikings practice squad on 10/1/18...Cut by

Minnesota on 9/1/18 following the 2018 preseason...Originally signed with Minnesota as an UDFA on 4/30/18.

2018 Joined the Vikings practice squad on 10/1/18 after spending the 2018 offseason and preseason with the team.

COLLEGE Finished his 5-year career at Vanderbilt with 46 games played and 24 starts, compiling 85 tackles (48 solo), 10.5 TFL and 4.5 sacks during that time...Earned 2016 Fall SEC Academic Honor Roll honors.

Enecial

PREP Senior captain for one of Atlanta's top public school programs, Stephenson High... Started two years at DE for Jaguars... As senior earned First Team All-State and All-District DL recognition after posting 19 tackles for loss and 11 sacks among 87 total tackles... Also contributed a pair of forced fumbles and an INT helping 2012 Jags advance to second round of AAAAA state playoffs... As a first-year starter in 2011, registered 51 tackles and eight sacks for 9-2 team that also reached state playoffs... Two-year letterwinner in track & field.



BRANDON 7YI STRA

POSITION: Wide Receiver HEIGHT/WEIGHT: 6-2/215

DOB: 3-25-93

HOMETOWN: Spicer, MN

COLLEGE: Concordia-Moorhead

yards...Saw action on offense and special teams at Los Angeles (9/27)...Contributed on special teams vs. Buffalo (9/23)...

Appeared on offense and special teams at Green Bay (9/16)...

Made his NFL debut against San Francisco (9/9), appearing

COLLEGE During his time at Concordia-Moorhead, he totaled

120 catches for 1,932 yards and 18 TDs...Recorded career-highs

with 774 receiving yards and 7 TDs during his sophomore sea-

son...Caught at least 5 TD passes in each season he saw play-

ing time for the Cobbers...Played in 29 games for the Cobbers football squad...Originally attended D-II Augustana (SD) and

ACQUIRED: UDFA 2018 NFL SEASON: R **VIKINGS SEASON: R**

2018 GP/GS 7/0

Career GP/GS 7/0

15

Playoffs GP/GS

· Joins fellow native Minnesotans, T Tom Compton, FB C.J. Ham, CB Marcus Sherels and WR Adam Thielen on the Vikings roster.

OFF THE FIELD Younger brother, Shane, is a standout WR at Minnesota State University, Mankato. He was named Northern Sun Conference Offensive Player of the Year in 2017 and tied the MSU season record with 15 receving TDs...Grew up a Vikings

on 1/3/18...Spent the past 2 seasons in the CFL with the Edmonton Eskimos...Led the CFL in receiving yards in 2017 with 1.687 vards on 100 receptions...Named Player of the Month for September 2017 after recording 532 yards on 31 catches with 2 TDs, with 3 100-yard performances...Set a career-high with 201 receiving yards vs. Montreal...Named Most Outstanding Rookie after his 2016 campaign, in which he played in 6 games with 5 starts...Finished 2016 with 34 catches for 508 yards and a TD.

2018 Notched his 1st career reception at the New York Jets (10/21), catching a 23-yard pass from Kirk Cousins. Also returned 1 punt for 5 yards and made 2 ST tackles...Got in on special teams vs. Arizona (10/14)...Played on special teams at Philadelphia (10/7), taking his 1st career punt return for 9

fan and lists Cris Carter and Randy Moss as his football heroes PRO Signed a reserve/future contract with Minnesota

was teammates with current Vikings FB C.J. Ham before transferring to Concordia-Moorhead.

on special teams.

PREP Attended New London-Spicer High School in Minnesota... Won a MSHSL state championship in 2009.

ZYLSTRA'S CAREER GAME-BY-GAME

| 2018 MINNESOTANo. | Yards | Avg. | Long | TD |
|---------------------|-------|------|------|----|
| 9/110 | 0 | 0.0 | 0 | 0 |
| 9/160 Green Bay0 | 0 | 0.0 | 0 | 0 |
| 9/23 Buffalo 0 | 0 | 0.0 | 0 | 0 |
| 9/27 @LA Rams 0 | 0 | 0.0 | 0 | 0 |
| 10/70 Philadelphia0 | 0 | 0.0 | 0 | 0 |
| 10/140 | 0 | 0.0 | 0 | 0 |
| 10/21@NY Jets1 | 23 | 23.0 | 23 | 0 |
| 10/28New Orleans | | | | |
| 11/4Detroit | | | | |
| 11/18@ Chicago | | | | |
| 11/25Green Bay | | | | |
| 12/2@ New England | | | | |
| 12/10@ Seattle | | | | |
| 12/16Miami | | | | |
| 12/23@ Detroit | | | | |
| 12/30Chicago | | | | |
| 2018GP/GS: 7/01 | 23 | 23.0 | 23 | 0 |

SINGLE-GAME CAREER HIGHS

| Receptions | 1 at New York Jets, 10/21/18 |
|-----------------------|-------------------------------|
| Receiving Yards | 23 at New York Jets, 10/21/18 |
| Long Reception | 23 at New York Jets, 10/21/18 |
| Special Teams Tackles | 2 at New York Jets, 10/21/18 |
| Punt Returns | 12x , last at NYJ, 10/21/18 |
| Punt Return Yards | 9 at Philadelphia, 10/7/18 |
| Long Punt Return | 9 at Philadelphia, 10/7/18 |