

CLEVELANDBROWNS WEEKIGAME 15 VS. NEW ORLEANS SAINTS



P1 @ JACKSONVILLE w 24-13 P2 PHILADELPHIA L 21-20 **P3 CHICAGO L 21-20** W1 @ CAROLINA w 26-24 W2 N.Y. JETS L 31-30 W3 PITTSBURGH w 29-17 N4 @ ATLANTA L 23-20 WS LA, CHARGERS 1 30-28 6 NEW ENGLAND L 38-15 W7 (a) BALTIMORE L 23-20 W8 CINCINNATI w 32-13 **W9 BYE WEEK** W10 @ MIAMI L 39-17 W11 @ BUFFALO L 31-23 W12 TAMPA BAY w (0T) 23-17 W13 @ HOUSTON w 27-14 W14 @ CINCINNATI L 23-10 W15 BALTIMORE w 13-3 W16 NEW ORLEANS DEC. 24, 1 P.M. ET W17 @ WASHINGTON JAN. 1, 1 P.M. ET W18 @ PITTSBURGH DATE TBD, TIME TBD

MIN.



NOTABLE STORYLINES

• The Browns (6-8) will host the New Orleans Saints (5-9) at 1:00 p.m. Sunday, Dec. 24. The Browns are 13-5 all-time against the Saints, including an 8-3 mark at home. The last time the team met at FirstEnergy Stadium, the Browns claimed a 26-24 victory on Sept. 14, 2014.

• Last week the Browns topped the Baltimore Ravens 13-3. It was the fewest points allowed by the Browns in a game since a 23-3 victory at the New York Jets on Sept. 16, 2019. The Browns defense forced two turnovers and limited the Ravens to O-for-3 on fourth down attempts. WR Donovan Peoples-Jones recorded the game's only touchdown on a 3-yard reception.

• Including last week's win, the Browns are 24-10 on Saturday games with a 11-5 record at home. The Browns are 4-3 at home this season, including wins in their past two contests. Under head coach Kevin Stefanski the Browns are 16-8 at FirstEnergy Stadium.

• RB Nick Chubb is third the NFL in rushing yards (1,252) and tied for third in rushing touchdowns (12). Chubb has recorded a league-high 39 rushes of 10-plus yards, and leads the NFL with 413 fourth quarter rushing yards this season. He has recorded a league-high 16 rushes of 10-plus yards in the fourth frame, four more than any other NFL player this season. Chubb joined LaDainian Tomlinson and Adrian Peterson as the only players in NFL history to rush for at least 950 yards and eight rushing touchdowns in each of their first five seasons. Chubb also joined Jim Brown (1958-61) as the only Browns to record four straight 1,000-yard rushing seasons. Chubb ranks third in team history in career touchdowns (48) and fourth in rushing yards (6,068). Chubb and Minnesota's Dalvin Cook are the only NFL players to reach 1,000 rushing yards in each of the past four seasons.

• DE Myles Garrett recorded 1.5 sacks against the Ravens and leads the team with 13.5 sacks this season, third-most in the NFL. He has six games with multiple sacks this season (tied for most in the NFL), including the past two games. His 13.5 sacks are tied for the third-most by a Browns in a single season. Earlier this season, Garrett became the Browns all-time sack leader a figure he has since increased to 72.0. He is the only Browns player to record multiple double-digit sack seasons, a feat he has accomplished each of the past five years. Garrett is just the seventh player in NFL history to record 10-or-more sacks in five of his first six seasons, joining Richard Dent, Bruce Smith, Derrick Thomas, Reggie White, Von Miller and DeMarcus Ware.

• WR Amari Cooper leads the Browns in receiving yards (932), receptions (67) and receiving touchdowns (seven). He ranks tied for seventh in the NFL in receiving touchdowns this season. His seven receiving scores are the most by a Brown since TE Gary Barnidge recorded nine in 2015 and the most by a Browns WR since Josh Gordon had nine in 2013.

• QB Deshaun Watson improved to 2-1 as a starter for the Browns. In each of his starts this season his completion percentage and QB rating has increased. Last week, he completed 64.3% of his passes, while registering a 91.5 rating.

• TE David Njoku has recorded 51 receptions, 551 receiving yards and three touchdowns. Njoku has recorded 18 career receiving touchdowns, the second-most by a tight end in Browns history, trailing only Pro Football Hall of Famer Ozzie Newsome's 47. Njoku also ranks fourth in club history in receiving yards by a tight end, trailing only Newsome, Milt Morin and Kellen Winslow Jr.

• CB Denzel Ward recorded his second interception of the season last week. He has recorded at least two interceptions each season since being drafted in the first round in 2018. He has 12 career interceptions. This season, he leads the team with 12 passes defensed, while adding two defensive scores, both on fumble returns.

TABLE OF CONTENTS	
How they compare	5-6
Notable connections	7
Series history	8
Probable starters	9-11
What to look for	13
Team notes	14
Player notes	15-24
Head coach bio	25-26
Rosters	27-30
How the team was built	31
Depth chart	32
Pronunciation guide	32
Participation	33
Transactions	34-41
The last time in the regular season	42-44
Statistics	45-47
2022 game summaries	48-54
2022 supplemental stats	55-71
2022 supplemental bios	72-91

BROADCAST INFORMATION

TELEVISION CBS

- · Spero Dedes, play-by-play
- · Jay Feely, analyst
- · Aditi Kinkhabwala, sideline reporter

LOCAL RADIO University Hospitals Cleveland Browns Radio Network, 92.3 The Fan (WKRK-FM), 850 ESPN Cleveland and WNCX (98.5 FM).

- Jim Donovan, play-by-play
- Nathan Zegura, analyst
- Jerod Cherry, sideline reporter

BROWNS ONLINE MEDIA CENTER

The Browns PR staff invites media members to utilize the Browns Media Center available at **browns.lrmg.com**.

The online media center is designed to better assist media in their coverage of the Browns. Materials provided by the Browns PR Department on the site include the media schedule, training camp information, transcripts and press releases, feature clips, roster and bios, transactions, press conferences, a photo portal, media request/question link, Browns community information, artwork/logo pack, credential request link, twitter feed and 2022 game-by-game informational breakdown (each week's game release, depth chart, flip card, injury report, game summary, game notes and postgame quotes).

Additionally, there is an archive for information from past seasons.

All information is available to view, download and print on the site and is available via desktop or mobile platform. We encourage you to bookmark the page and familiarize yourself with its benefits.

If you have any questions, please contact a member of the Browns PR staff.

UPCOMING MEDIA SCHEDULE

TUESDAY, DEC. 20

- 11:45 a.m. Open locker room
- 1:30 p.m. Kevin Stefanski available
- · 1:55 p.m. Practice*

WEDNESDAY, DEC. 21

- 11:15 a.m. Open locker room
- 12:30 p.m. Special teams coordinator Mike Priefer available
- 12:45 p.m. Offensive coordinator Alex Van Pelt available
- 1 p.m. Defensive coordinator Joe Woods available
- 1:25 p.m. Practice*

THURSDAY, DEC. 22

• 10 a.m. - TE coach T.C. McCartney coach and defensive run game coordinator Ben Bloom available

11 a.m. - Practice*

• After practice - Kevin Stefanski and open locker room

FRIDAY, DEC. 23

• No media availability

SATURDAY, DEC. 24

· 1 p.m. - New Orleans Saints vs. Cleveland Browns

SUNDAY, DEC. 25

• No media availability

Schedule subject to change. Practice times are approximate

*Regular Season Practice Access

BROWNS COMMUNICATIONS STAFF

PETER JOHN-BAPTISTE, SENIOR VICE PRESIDENT, COMMUNICATIONS pjohn-baptiste@clevelandbrowns.com, (440) 891-5015

DAN MURPHY, DIRECTOR, FOOTBALL COMMUNICATIONS

dmurphy@clevelandbrowns.com, (440) 824-3659

ROB MCBURNETT, DIRECTOR, COMMUNITY & CORPORATE COMMUNICATIONS

rmcburnett@clevelandbrowns.com, (440) 824-6175

MIKE ANNARELLA, COORDINATOR, COMMUNICATIONS

mannarella@clevelandbrowns.com, (440) 891-5096

DOMINIQUE PAGE, COORDINATOR, COMMUNICATIONS

dpage@clevelandbrowns.com, (440) 891-5025

LUKE POTOSKY, INTERN, COMMUNICATIONS

lpotosky@clevelandbrowns.com, (440) 429-7643

MEDIA PRACTICE ACCESS AND REPORTING POLICY

 Regular season practice sessions are open to approved local media through the individual period of practice (approximately 30 minutes).

• Do not report on offensive or defensive strategy without addressing questions to the head coach. This includes describing formations, personnel groups, deployment of personnel, starting lineups, players working in first-team, second-team or third-team, or non-conventional plays.

• Do not quote, paraphrase or report the comments made by coaches or players during a practice session.

• During the regular season, there is no reporting during the open portion of practice. This includes tweeting, blogging, radio updates or phone interviews (exception made for tweeting on injured players return to practice participation).

• Media are prohibited from interacting with players and coaches during practice.

• Media are asked to silence cell phones before entering the practice area.

• Only pre-approved media are permitted to attend practice and must be approved 24 hours in advance of any practice. All requests to attend practice must be submitted to Dominique Page via email (dpage@clevelandbrowns.com) at least 24 hours in advance.

• All requests to conduct live shots from facility, including the parking lot, must be submitted to Rob McBurnett via email.

• The Browns reserve the right to change their access policy without prior notice.



DENNIS ALLEN: 13-37, FOURTH SEASON AS A HEAD COACH. FIRST WITH THE SAINTS. Allen was named the 17th HC of the Saints on Feb. 8, 2022 and he's been a member of the team's coaching staff for 12 seasons. Now in his 27th year in coaching and 21st in the NFL, Allen has played for, coached with and learned from some of the best coaches in all of football. He was recruited to play at Texas A&M by R.C. Slocum and in the NFL he has honed his skills on the staff of Super Bowl XLIV champion head coach Sean Payton for 12 seasons and also for Super Bowl participants John Fox and Dan Reeves. A native of Hurst, Texas, Allen earned four letters for Texas A&M as a safety from 1992-95.







KEVIN STEFANSKI: 25-22, THIRD SEASON AS A HEAD COACH. THIRD WITH THE BROWNS. On January 13, 2020, the Cleveland Browns announced the hiring of Kevin Stefanski as the 18th full-time head coach in franchise history. In his first season with the Browns, he led the club to their first playoff appearance since 2002 and first playoff victory in 26 years, earning him AP Coach of the Year. The 40-year old spent 14 seasons in various roles with the Minnesota Vikings prior to Cleveland. Stefanski joined the Vikings in 2006 as an assistant to the head coach and elevated up the coaching ladder, serving as assistant quarterbacks coach (2009-13), tight ends (2014-15) and lone season (2016) coaching running backs. From 2017-18, he coached the quarterbacks and added the role of interim offensive coordinator for the final three games in 2018 before being named the team's offensive coordinator in 2019. Stefanski played defensive back at University of Pennsylvania.


	C-0
5-9 2022 RECORD	2022 RECORD 6-8
1-5 AWAY IN 2022	HOME IN 2022 4-3
9-23 CAREER VS. AFC	CAREER VS. NFC 9-3
2-6 CAREER VS. AFC NORTH	CAREER VS. NFC SOUTH 2-1
O-1 CAREER VS. CLE	CAREER VS. NO O-O
3-21 CAREER AWAY	CAREER HOME 16-8
13-37 CAREER RECORD	CAREER RECORD 25-22 2022 Cleveland Browns Weekly Release • Week 16, Game 155 • 5













2022 RECEIVING

164 ATT, 641 YDS, 1 TD

AMARI COOPER 67 REC, 932 YDS, 7 TD





2022 SACKS

S OLAVE







2022 PASS DEFENSE

NTAE TAYLOR

DENZEL WARD



2022 Cleveland Browns Weekly Release • Week 16, Game 155 • 6

7 PD

FI

6.5 SACKS, 42 YDS

A LOOK AT THIS WEEK'S GAME

NOTABLE CONNECTIONS

• Saints offensive coordinator **Pete Carmichael** (2000, tight ends coach/offensive assistant), area scout **Jon Sandusky** (2010-14, player personnel associate/director of player personnel), LB **Demario Davis** (2016), TE **J.P. Holtz** (2016-17, practice squad), pro scout **Tosan Eyetsemitan** (2017-21, scouting assistant), head athletic trainer **Shone Gipson** (2018-19, assistant trainer), and WR **Jarvis Landry** (2018-21) are all former Browns.

• Browns strength and conditioning assistant **Evan Marcus** (2000-02) worked in the same role in his first NFL job with the Saints.

•Saints LB Andrew Bowell (Lakewood/St. Edward), CB Marshon Lattimore (Cleveland/Glenville), DE Niko Lalos (Akron/St. Vincent-St. Mary, practice squad) assistant offensive line coach Zach Strief (Cincinnati/Milford), and strength and conditioning assistants Charles Byrd (Oxford/Talawanda), & Rob Wenning (Coldwater) all have Ohio hometowns and went to high school in Ohio.

• Browns LB **Deion Jones** (New Orleans) and CB **Greedy Williams** (Shreveport) have Louisiana hometowns. S **Grant Delpit** was born in New Orleans, but moved after Hurricane Katrina in 2005.

• Saints TE Adam Trautman (Dayton), combine scout Matt Phillips (Ohio), and strength and conditioning assistant Rob Wenning (Findlay) attended college in Ohio.

• Browns offensive assistant **Jonathan DeCoster** (Louisiana) and tight ends coach **T.C. McCartney** (LSU) both attended college in Louisiana.

• Saints CB Marshon Lattimore (2014-16) was teammates with Browns CB Denzel Ward (2015-17) at Ohio State. Ward was teammates with Saints LB Pete Werner (2017-20), and Werner was teammates with Browns DT Tommy Togiai (2018-20) and Saints WR Chris Olave (2018-21). Saints CB Bradley Roby (2010-13) played for the Buckeyes.

• Saints assistant to the head coach Kevin Petry (2010-13) attended LSU with FS Tyrann Mathieu (2010-11), WR Jarvis Landry (2011-13), and Browns LB Deion Jones (2012-15). CB Greedy Williams (2016-18), S Grant Delpit (2017-19) and K Cade York (2019-21) also played for LSU. Tight ends coach T.C. McCartney (2011, 2016) and offensive assistant Jonathan DeCoster (2017-19) each served as assistants for the Tigers.

• Saints strength and conditioning assistants **Charles Byrd** (Miami, 2006) and **Rob Wenning** (Ohio State, 2007-08) started their careers in Ohio. **Byrd** was also part of the Browns' offseason and training camp rosters as a DB.

• Saints senior defensive assistant **Peter Giunta** (2001-05) and Browns pass gmae coordinator/wide receivers coach **Chad O'Shea** (2003-05) worked on the Kansas City Chiefs for three years. Browns special teams coordinator **Mike Priefer** (2006-08) and Saints senior offensive assistant **Bob Bicknell** (2007-09) spent two years together on the Chiefs. Saints S **Daniel Sorensen** (2014-21) and DE **Tanoh Kpassagnon** (2017-20) played in Kansas City with Browns RB **Kareem Hunt** (2017-18), LB **Reggie Ragland** (2017-19), and Saints FS **Tyrann Mathieu** (2019-21).

• Saints FS Tyrann Mathieu (2018) was teammates with Browns DE Jadeveon Clowney (2014-18), C Greg Mancz (2015-20), and QB Deshaun Watson (2017-21) on the Houston Texans. TE Pharaoh Brown (2020-22) played with Saints CB Bradley Roby (2019-20), RB Mark Ingram (2021), and CB Isaac Yiadom (2022).

• Browns linebackers coach Jason Tarver (2001-10, 2015-17) worked on the San Francisco 49ers with Saints co-defensive coordinator/secondary coach Kris Richard (2005, player), passing game coordinator/quarterbacks coach **Ronald Curry** (2013-15), senior offensive assistant **Bob Bicknell** (2016), and Browns tight ends coach **T.C. McCartney** (2015, 2017-18). Saints DT **Kentavius Street** (2019-21) was part of the 49ers with Browns defensive line coach **Chris Kiffin** (2018-19) and defensive coordinator **Joe Woods** (2019).

• Browns run game coordinator **Ben Bloom** (2011-19) was part of the Dallas Cowboys with offensive line coach **Bill Callahan** (2012-14), Saints defensive assistant **Sterling Moore** (2012-14, player), Saints co-defensive coordinator/secondary coach **Kris Richard** (2018-19), and Browns WR **Amari Cooper** (2018-21). **Cooper** was also teammates with Saints QB **Andy Dalton** (2020).

• Saints CB Chris Harris Jr. (2011-19) was part of the Denver Broncos with head coach Dennis Allen (2011), CB Bradley Roby (2014-18), CB Isaac Yiadom (2018-19), Browns defensive coordinator Joe Woods (2015-18), and tight ends coach T.C. McCartney (2019).

• Browns offensive line coach **Bill Callahan** (1998-2003) worked with Saints pass game coordinator/quarterbacks coach Ronald Curry (2002-08) on the Oakland Raiders. Browns defensive coordinator **Joe Woods** (2014), linebackers coach **Jason Tarver** (2012-14), and Saints head coach **Dennis Allen** (2012-14) also worked in Oakland at the same time.

• Saints QB Andy Dalton (2011-19) was part of the Cincinnati Bengals with Browns offensive coordinator Alex Van Pelt (2018-19) and Saints senior offensive assistant Bob Bicknell (2018-20).

• Saints offensive line coach **Doug Marrone** (2015-20) was the head coach of Browns S **Ronnie Harrison Jr.** (2018-19) and DT **Taven Bryan** (2018-21) on the Jacksonville Jaguars.

• Saints S Marcus Maye (2017-21) was part of the New York Jets with Browns chief of staff/assistant wide receivers coach Callie Brownson (2017) and run game coordinator/ running backs coach Stump Mitchell (2017-18).

• Browns director of performance **Shaun Huls** (2013-19) worked with Saints senior offensive assistant **Bob Bicknell** (2013-15) and G **Josh Andrews** (2015-16).

• Saints FS **Tyrann Mathieu** (2013-17) was part of the Arizona Cardinals with Browns run game coordinator/running backs coach **Stump Mitchell** (2013-16).

• Browns LB **Deion Jones** (2016-21) played for the Atlanta Falcons with Saints G **Josh Andrews** (2021).

• Saints QB Andy Dalton (2021) played for the Chciago Bears with Browns CB Thomas Graham Jr. (2021).

• Browns P **Corey Bojorquez** (2021) played for the Green Bay Packers with Saints CB **Isaac Yiadom** (2021).

• Browns QB **Jacoby Brissett** (2017-20) played for the Indianapolis Colts with Saints G **Josh Andrews** (2018-19).

• Saints assistant head coach/special teams coordinator **Darren Rizzi** (2009-18) worked with Browns strength and conditioning assistant **Evan Marcus** (2008-10) on the Miami Dolphins.

• Browns pass game coordinator/wide receivers coach **Chad O'Shea** (2009-18) was part of the New England Patriots with Saints. defensive assistant **Sterling Moore** (2011-12, player).

• Browns run game coordinator/running backs coach **Stump Mitchell** (1999-2007) was part of the Seattle Seahawks with Saints co-defensive coordinator/secondary coach **Kris Richard** (2002-04, player).

A LOOK AT THIS WEEK'S GAME

SERIES HISTORY

ALL-TIME GAME RESULTS VS. SAINTS

Team	Date	Result	Score
at New Orleans	10/1/1967	W	42-7
at New Orleans	9/15/1968	W	24-10
New Orleans	11/10/1968	W	35-170
at New Orleans	10/12/1969	W	27-17
at New Orleans	12/12/1971	W	21-17
New Orleans	11/30/1975	W	17-16
at New Orleans	10/8/1978	W	24-16
New Orleans	10/18/1981	W	20-17
New Orleans	10/28/1984	L	14-16
at New Orleans	9/13/1987	L	21-28
at New Orleans	10/14/1990	L	20-25
New Orleans	12/5/1993	W	17-13
at New Orleans	10/31/1999	W	21-16
at New Orleans	11/24/2002	W	24-15
New Orleans	9/10/2006	L	14-19
at New Orleans	10/24/2010	W	30-17
New Orleans	9/14/2014	W	26-24
at New Orleans	9/16/2018	L	18-21
All-time totals		13-5	.722
Home		5-2	.714
Away		8-3	.727

2022 NFL REGULAR SEASON RANKINGS (GAMES THRU 12/19)

	BROWNS	SAINTS
Points PG	22.4 (13)	20.4 (21)
Total YPG	362.6 (8)	343.8 (17)
Rushing YPG	149.0 (5)	111.3 (21)
Passing YPG	213.6 (20)	232.5 (12)
Points APG	23.3 (20)	22.5 (16)
Total Defensive YPG	342.4 (17)	327.6 (11)
Rushing Defensive YPG	133.1 (24)	132.6 (23)
Passing Defensive YPG	209.4 (12)	195.1 (7)
Turnover Ratio	-3 (T24)	-12 (T32)



A LOOK AT THE NEXT GAME

CLEVELAND VS. WASHINGTON Jan. 1, 1 p.m. et



In the first game of 2023, the Browns will travel to the nation's capital to take on the Commanders. Holding a 34-12-1 record all-time, Cleveland will look for its second victory in a row against Washington after winning 34-20 in 2020. Both teams have won games with stellar line play, so the matchup between Browns G Wyatt Teller and Commanders DT Daron Payne will be one to watch.



X-FACTOR Wyatt Teller vs. Daron Payne



53 TKLS, 8.5 SK, 1 FR, 5 PD

THE LAST TIME VS. NEW ORLEANS

×			Aercedes-	BROWNSI SAINTS 2 Sept. 16, 20 Benz Superdom	1)18	,la.	
TEAM			1	2	3	4	F
Clevela New Or		ns	3 3	3 0	6 0	6 18	18 21
SCORING SUMMARY Team o time play							
Browns		8:29		: 39 yd. Field Goal (6	6-25, 3:02)		
Saints	1	2:47		yd. Field Goal (11-63			
Browns	2	1:55	Z.Gonzalez	39 yd. Field Goal (7	-45, 2:21)		
Browns	3	6:43	C.Hyde 1 yd	d. run (kick failed) (12-79, 6:27)		
Saints	4	8:41	M.Thomas 2 yd. pass from D.Brees (W.Lutz kick) (9-66, 5:35)				
Saints	4	2:40	M.Thomas 5 yd. pass from D.Brees (A.Kamara run) (4-18, 2:17)				
Browns	4	1:16	A.Callaway 47 yd. pass from T.Taylor (kick failed) (6-75, 1:24)				
Saints	4	0:21	W.Lutz 44	yd. Field Goal (6-49	, 0:55)		
TEAM S	TAT	FISTIC	5		CLE		NO

TEAM STATISTICS	CLE	NO
FIRST DOWNS:	16	18
TIME OF POSSESSION:	27:19	32:41
TOTAL NET YARDS: (RU/PA):	327 (93/234)	275 (62/213)
SACKS/YARDS	3/30	3/12
PUNTS/AVERAGE:	3-39.3	4-44.8
PENALTIES/YARDS:	4-43	4-53
FUMBLES/LOST:	3/0	5/5

INDIVIDUAL STATISTICS

PASSING: CLE: T.Taylor 22-30-246 (TD, INT); NO: D.Brees 28-45-243 (2 TD).

RUSHING: CLE: C.Hyde 16-43 (TD), T.Taylor 4-26, N.Chubb 2-14, A.Callaway 2-7, D.Johnson 3-3; NO: A.Kamara 13-46, M.Gillislee 8-18, J.Williams 1-(-1), D.Brees 1- (-1).

RECEIVING: CLE: A.Callaway 3-81 (TD), J.Landry 5-69, R.Higgins 5-47, D.Njoku 4-20, D.Fells 2-15, C.Hyde 1-7, D.Johnson 2-7; **NO**: M.Thomas 12-89 (2 TD), T.Ginn 4-55, A.Kamara 6-53, B.Watson 3-19, T.Smith 1-18, J.Hill 1-1, Z.Line 1-1.



2022 Cleveland Browns Weekly Release • Week 16, Game 155 • 8

4 SKS ALLOWED IN 737 SNAPS

OFFENSIVE STARTERS

WR AMARI COOPER Team leader in receptions (67), receiving yards (932) and receiving touchdowns (seven) this season...His four 100yard receiving performances tie Jarvis Landry for the most by a Brown in a season since 2018...Eighth-year player out of Alabama... Acquired by the Browns this offseason via trade from the Dallas Cowboys...Four-time Pro Bowler (2015-16, 2018-19).

LT JEDRICK WILLS JR. Third-year player out of Alabama started at LT every game this season...Part of a Browns offensive line that has paved the way for a rushing attack that ranks fifth in NFL (second in the AFC) in rushing yards with 2,086.

LG JOEL BITONIO 2022 Browns Walter Payton Man of the Year... Longest tenured Brown...2021 first-team All-Pro...Part of Browns offensive line that helps team rank fourth in NFL (top of AFC) in rushing scores (18)...The first guard in franchise history named to four consecutive Pro Bowls (2018-21) since Pro Football Hall of Famer Gene Hickinson made six straight (1966-71)...Threetime second-team All-Pro (2018-20)...Inked three-year contract extension prior to Week 10 of last season that carries through 2025.

G HJALTE FROHOLDT Six starts this season (four at C and two at RG)... Has appeared in 28 career games with New England in 2020 (eight) and Cleveland in 2021-22 (20)...First-ever Danish player invited to the NFL Combine in 2019.

RG WYATT TELLER Made second-team All-Pro in 2020-21...Earned first Pro Bowl nod for his play in 2021...Inked four-year contract extension prior to Week 10 of last season that carries through 2025.

RT JACK CONKLIN Started at RT 12 games this season after missing the first two...2022 Ed Block Courage Award winner...Seven-year pro was awarded first-team All-Pro honors in 2016 and 2020... Has started in every NFL game played in his career, including postseason (98).

QB DESHAUN WATSON Sixth-year pro was acquired via trade by the Browns in March...Completed 18 of his 28 passes for 161 yards and one touchdown (second as a Brown) Week 15 vs. Bal...Led the NFL in passing yards with 4,823 in 2020....First-round (No.12 overall) pick by the Texans in 2017.

RB NICK CHUBB Third in league in rushing yards (1,252) and tied for third in rushing touchdowns (12)...Tied a career-high three rushing touchdowns Week 2 vs. NYJ...His 48 career rushing TDs are third most in franchise history...Garnered his third straight Pro Bowl nod in 2021.

TE DAVID NJOKU Third on team with 551 receiving yards (seventh in NFL) and second in touchdown receptions (three)...His 18 TDs are the second most touchdowns by a Browns tight end in club history...Inked four-year contract extension with the Browns this offseason. **TE HARRISON BRYANT** Third-year player out of Florida Atlantic...Scored his first receiving TD of the season (seventh career) Week 10 at Mia.

WR DONOVAN PEOPLES-JONES One of three players in the NFL this season with a punt return for TD (76 yards Week 13 at Hou)...Second on team in receiving yards with 782 (career-high)...Browns' primary punt returner...Michigan product was drafted in the sixth round by the Browns in the 2020 NFL Draft...Has four career touchdowns of 50-plus yards (three rec.), notching two in 2021 (seven total).

OFFENSIVE RESERVES

WR DAVID BELL Inactive (thumb/toe) Week 15 vs. Bal...Rookie has three starts this season...Drafted in the third round by the Browns in the 2022 NFL Draft...Concluded collegiate career with 232 catches for 1,946 yards and 21 touchdowns...First-team All-Big Ten (2020-21).

QB JACOBY BRISSETT Won fourth game as a Brown Week 12 vs. TB after completing 23-of-37 passes for 210 yards, and one TD... Seventh-year pro signed to the Browns this offseason after one in Miami...Has started 48 career games with Cleveland (11), New England (two), Indianapolis (30) and Miami (five).

TE PHARAOH BROWN Fifth-year player out of Oregon...Four starts with Cleveland this season...Originally an undrafted free agent with the Raiders in 2017...Spent first four weeks with Houston this year.

WR JAELON DARDEN Claimed via waivers from Tampa Bay during Week 14...Inactive (coach's decision) Weeks 14-15... Appeared in 12 games with the Buccaneers this season.

RB DEMETRIC FELTON JR. Started second game of season at WR Week 15 vs. Bal...Named to PFWA's 2021 All-Rookie team as a returner... Drafted by the Browns in the sixth round of the 2021 NFL Draft.

G DREW FORBES Claimed by the Browns during Week 5 after starting the season with Detroit...Sixth-round draft pick by the Browns in 2019...Opted out of the 2020 season and spent 2021 on the Browns' injured reserve.

RB JEROME FORD Rookie has appeared in 10 games this season... Browns' primary kick returner...Fifth-round draft pick by the Browns out of Cincinnati...Returned the opening kickoff Week 10 at Mia for 48 yards, the longest by a Brown in 2022.

T CHRIS HUBBARD Inactive (coach's decision) Weeks 14-15...Appeared in three games this season...Inactive the first eight games of the season...Started 35 of 46 games played for Cleveland since joining the team as an unrestricted free agent in 2018.

T JAMES HUDSON III Started sixth NFL game (fifth at RT) Week 2 vs. NYJ...Fourth-round selection by the Browns in 2021 out of Cincinnati...Appeared in 26 games with six starts in career.

PROBABLE STARTERS

RB KAREEM HUNT Sixth-year player out of Toledo has four total touchdowns this season (three rushing; one receiving)...One of five active players with 30-plus rushing scores and at least 15 receiving touchdowns since 2017...Registered the third-most touchdowns by a Brown in postseason play with three in 2020.

RB D'ERNEST JOHNSON Appeared in 12 games this season...Posted career highs in carries (100), rushing yards (534) and touchdowns (three) last season.

C GREG MANCZ Signed to the Browns during Week 12...Did not play Weeks 12-15...Seven-year player out of Toledo...Has played in 64 career games in NFL career.

QB KELLEN MOND Inactive each game this season (coach's decision)... Second-year player out of Texas A&M...Has played in one game in NFL career.

WR MICHAEL WOODS II Rookie has appeared in seven games this season...Selected by the Browns in the sixth round of the 2022 NFL Draft...Played in 43 games with 38 starts in his collegiate career from 2018-21.

DEFENSIVE STARTERS

DE MYLES GARRETT Browns' all-time sack leader with 72.0...Lone Brown to log five consecutive seasons with double-digit sacks... Third in league with 13.5 sacks...First-team All-Pro two years in a row (2020-21) and second team in 2018...Three time Pro Bowler (2018, 2020-21).

DT JORDAN ELLIOTT Started at DT in every game this season...Blocked first FG of season Week 15 vs. Bal...Drafted by the Browns in the third round of the 2020 NFL Draft.

DT TAVEN BRYAN Started at DT in 12 games this season (one at DE)... His 2.5 sacks this season are a single-season career high...Signed to the Browns as an unrestricted free agent this offseason... Originally a first-round selection by the Jacksonville Jaguars in 2018.

DE JADEVEON CLOWNEY Nine-year vet re-signed to the club in the offseason has 2.0 sacks in 2022...Three time Pro Bowler (2016-18)... Entered the league as the first overall draft pick by the Houston Texans in 2014...Four career touchdowns (three fumble recoveries and one interception return).

SAM DEION JONES Caught first interception of the season (12th career) Week 14 at Cin...Joined the Browns after being traded from Atlanta during Week 6...Has appeared in 93 games with 87 starts...Spent the first five weeks of the season on the Falcons' injured reserve...2017 Pro Bowler.

CB DENZEL WARD Caught second interception of season Week 15 vs. Bal...Leads team in pass deflections with 12 (tied for eighth in NFL)...Two-time Pro Bowler (2018 and 2021) inked five-year extension with the club in April 2022...Fourth overall pick by the Browns in the 2018 NFL Draft.

CB GREG NEWSOME II Recorded a season-high six tackles Week 14 at Cin...Named to PFWA's 2021 NFL All-Rookie team...First-round pick by the Browns out of Northwestern in 2021.

S GRANT DELPIT Leads team in tackles with 84, third on team with seven pass deflections and third on team with four solo special teams stops...Second-round draft choice by the Browns in 2020... Browns 2021 Ed Courage Award winner.

S JOHN JOHNSON III Sixth-year vet is second on team with 78 tackles... Has a single-season career high two forced fumbles on the season...Signed to the Browns as an unrestricted free agent in 2021...Third-round draft choice by the Los Angeles Rams in 2017.

DEFENSIVE RESERVES

S D'ANTHONY BELL Undrafted rookie out of West Florida made first NFL start Week 10 at Mia...Tied for team lead in solo special teams stops (six)...Transferred to West Florida in January 2019 after a season at Butler Community College...First undrafted free agent to make the initial 53-man roster under Andrew Berry era.

LB JERMAINE CARTER JR. Has appeared in four games with the Browns this season, appearing mostly on special teams...Signed to the Browns' practice squad during Week 4...Fifth-year player out of Maryland.

CB MARTIN EMERSON JR. Rookie second on team in pass deflections with 11...Six starts on the season...Selected by the Browns in the third round of the 2022 NFL Draft...Finished his career at Mississippi State with 28 starts in 36 games played.

LBTONY FIELDS II Notched a career-high six tackles Week 15 vs. Bal... Scored first career TD on first career interception and notched his first career forced fumble Week 13 at Hou...Fifth-round pick by the Browns in 2021.

CB THOMAS GRAHAM JR. Inactive (coach's decision) Week 15 vs. Bal... Has appeared in seven games with the Browns this season... Initially signed to the Browns active roster from the Bears' practice squad on Sept. 13...Sixth-round pick by the Bears in 2021.

CB A.J. GREEN Originally signed to the Browns as an undrafted free agent in 2020...Caught second career interception Week 8 vs. Cin...Has played in 28 career games with two starts.

S RONNIE HARRISON JR. Joined the Browns after being traded from Jacksonville prior to Week 1 of the 2020 season...Third-round pick by the Jaguars in 2018...Has played in 64 career games, starting 45.

LB JORDAN KUNASZYK Started NFL first game Week 15 vs. Bal...Has appeared in every game this season...Leads team with 10 special teams tackles (six solo)...Spent Weeks 1-2 on the Browns' practice squad...Originally signed by Carolina as an undrafted free agent in 2019.

PROBABLE STARTERS

LB REGGIE RAGLAND Signed to the Browns during Week 14...Saw action in first game as a Brown Week 15 vs. Bal...Seventh-year player out of Alabama...has appeared in 76 career games with 47 starts.

DT BEN STILLE Started first career game Week 15 vs. Bal...Signed off the Miami Dolphins' practice squad during Week 11...Undrafted free agent signed to Miami in 2022.

DE ISAIAH THOMAS Inactive (coach's decision) Week 15 vs. Bal... Registered his first career sack Week 8 vs. Cin...Rookie drafted by the Browns in the seventh round of the 2022 NFL Draft.

DT TOMMY TOGIAI Inactive (coach's decision) Weeks 12-15...Started two games this season...Second-year player drafted in the fourth round out of Ohio State.

CB GREEDY WILLIAMS Second-round pick by the Browns in 2019...Spent most of his time on special teams and defense as a reserve this season...Spent 2020 on the Browns' injured reserve.

DT PERRION WINFREY Fourth-round pick by the Browns in 2022... Logged first career (half-sack) Week 15 vs. Bal...All-Big 12 Second Team selection in 2020 and 2021.

DE CHASE WINOVICH Saw action in Week 15 vs. Bal...Spent Weeks (3-10) on injured reserve...Fourth-year player acquired via trade with New England in the offseason.

DE ALEX WRIGHT Has appeared in every game (four starts) this season...Third-round draft choice by the Browns in the 2022 NFL Draft...Two career pass deflections.


SPECIAL TEAMS

P COREY BOJORQUEZ Notched the second longest punt (tied) in the NFL this season after a 76-yarder Week 7 at Bal...Fifth-year punter signed by the Browns in March...Owns the second longest punt in the league since 2021 (82-yarder at Chi, 10/17/21)...Set a Packers single-season record with a 46.5 average last season.

K CADE YORK Highest-drafted kicker in the NFL since 2016 after being selected by the Browns in the fourth round (124th overall) of the 2022 NFL Draft...Second Browns 2022 Maurice Bassett Award winner for standout training camp performance by a rookie.

LS CHARLEY HUGHLETT Handled Browns long snapping duties in every game since 2015...Has logged a total of 22 career special teams stops...Signed to the Browns' active roster the Chiefs' practice squad on Dec. 24, 2014...One of 11 Browns players to appear in 100-or-more games since 1999.

2022 AWARDS AND HONORS







2022 Cleveland Browns Weekly Release • Week 16, Game 155 • 12

WHAT TO LOOK FOR THIS WEEK



NICK CHUBB

• One touchdown gives him a new career-high of 13, his most since recording 12 in 2020. Also ties Jim Brown for the sixth most by a Browns player in a single season.

• Chubb aims to be the only player in the league with 50-ormore scrimmage yards in all 15 games this season, if Austin Ekeler and Josh Jacobs do not accomplish the feat this Saturday.

• Chubb aims for 100-plus scrimmage yards and a rushing score in six of eight home games in 2022.

• Chubb looks for at least 100 rushing yards in three out of his past four Saturday games played in.



MYLES GARRETT

• Half-sack moves him into a tie for second by a Brown in single season (14 with Camp in 1984). Garrett already owns the most (2021), third (2018) and ties for fifth (2020).

• Aims for at least one sack in seven out of his past nine contests. Also looks for his sixth consecutive game with a tackle for loss and fifth straight game at FirstEnergy Stadium with at least 1.5 sacks.

• Can tie T.J. Watt (seven) for the second-most forced fumbles against the AFC North since 2017 with one. 1.5 sacks can tie Watt for the third-most by a player in their first 82 games.

TEAM/MISC.

• With a win, the team will finish with a 5-2 record at home in 2022, the first time finishing above .500 at home for three straight seasons since doing so from 1985 to 1989.

• The Browns look for their first win against the New Orleans Saints since the 2014 season, when they won 26-24. They can finish the season 3-1 against the NFC South.

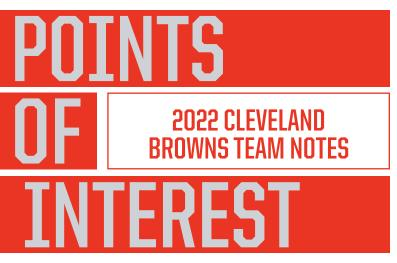
• The team can win their 25th game on Saturday and up their overall record to 25-10. A win also improves their Saturday home record to 12-5.

• A 100-yard performance from WR Amari Cooper gives him the most (five) by a Brown in a single-season since Josh Gordon in 2013, along with sole possession of second most. Cooper is 60 receiving yards away from entering the 1,000 yard club for 2022. • TE David Njoku is just six receptions and 89 receiving yards away from a new single-season career high he totaled in 2018 (56 receptions, 639 yards and four touchdowns).

• QB Deshaun Watson can tally his 13th career game with 250 passing yards and 40 rushing yards and grab sole possession of sixth-most (Michael Vick) in NFL history.

• CB Denzel Ward needs four tackles for a new single-season career high of 54 total tackles. An interception will tie a single-season career high (2018 and 2021) of three.

• K Cade York needs one point after touchdown to pass Jeff Jaeger (29) for the most points scored after a touchdown by a Browns rookie.



• The Browns enter Week 16 with a 4.68 rushing average. The team had a 5.09 rushing average last season, **the best mark in the NFL**, and a 4.89 average since then, **the fourth best in the league**.

• Cleveland's 149.0 rushing yards per game are the fifth best in the league this year. The Browns' 145.4 average was **fourth in the NFL** in 2021 and their 147.0 average in the same category since that time is **fourth in the league** (Eagles, 159.2; Ravens, 154.4; Bears, 149.5).

• The Browns rushed for 2,086 yards this year, fifth in the NFL and 4,557 since last season, fourth among all teams (Eagles, 4,935, Ravens, 4,785 and Bears, 4,634). The Browns' 217 rushing yards in Week 1 tied for the fifth most in a season opener in team history (1963), as well as the most since that time.

• Cleveland rushed for 122 first downs this season, **sixth in the league** and 260 since last season, third in the NFL (Eagles, 307 and Ravens, 303). **The team's 13 in Week 4 of this year tied for the sixth most by the team since 1994**.

• The Browns **rushed for 100 yards or more in 35 games** since 2020, tied for third in the NFL with Buffalo, behind the Ravens (43) and Eagles (37). The team is **24-11** in those games.

• The Browns posted 18 rushing scores in 2022, fourth in the NFL behind the Eagles' 30, Cowboys' 22 and Lions' 19, and now have 38 since last season, **second in the NFL** behind the Eagles' 55.

• The 2022 Browns rushing attack notched 66 rushes for 10plus yards, **fourth in the league** (Ravens, 74; Bears, 72; Eagles, 67). **Since last year, the team is first in the league with 147**.

• The Browns have posted **328 rushes for 10-plus yards and 86 rushes for 20-plus yards since 2018, both second in the NFL** behind Baltimore. Additionally, the team's 57 carries for 20-plus yards and 221 for 10-plus yards since 2020 are second (Ravens) and tied for first (Ravens), respectively, in the NFL. The Browns also registered 11 rushing attempts for 50-plus yards since 2018 (third) and five since 2020 (tied for fifth with Seattle).

• The Browns offense has combined for a 4.81 rushing average since 2018, **the second-highest average in the NFL** (Ravens, 5.13). The unit has also posted 10,725 rushing yards, third in that span behind the Ravens (13,593) and Titans (11,043).

• The Browns have proven to be hard to take down since 2019, posting 6,479 rushing yards after contact since that time (third in the NFL behind Titans, 6,746, and Ravens, 6,513). Since 2020, the team ranks first in the category with 5,061. The Browns were first in 2021 (1,860) and are second in 2022 (1,582 behind the Bears, 1,739).

• The Browns scored three rushing touchdowns in Weeks 2, 5 and 8 (the second-most games in the NFL in 2022, behind Philadelphia) and have now done so in nine games since 2020, **first in the league since that time**.

• The Browns rushed for at least 150 yards in the first five games of the season, the second consecutive year the Browns have rushed for 150 yards in five games to start the season and third time overall (1947). The team has done so in **24 games dating back to 2020 (second behind Baltimore's 27)**.

• The Browns offense has combined for 201 plays of 10-plus yards, fifth (Miami, 204; Philadelphia, 210; Minnesota, 205 and Kansas City, 224) in the NFL this season. The team's seven rushing touchdowns of 10-plus yards are the fourth most in the NFL in 2022.

• The Browns are **tied with Eagles for the second-most games** (10 behind the Ravens' 12) since 2020 with at least 200 rushing yards and the team is 7-3 in those games.

• The Browns are **14-5** (.737) when they've scored **25-plus** points since 2020, as well as 17-7 when they score at least one rushing touchdown and one receiving touchdown in the same span.

• The Browns have posted **14 games without a turnover since 2020** and they're 12-2 in those contests.

• Cleveland has held a time of possession of 30:00 or greater 31 times since 2020, **tied for the second most in the league** since that time. Cleveland is 22-9 in those games.

• The Browns converted first downs at least 20 times in a game in 31 different contests since 2020, **tied for ninth in the NFL** (20-11 in those games).

• The Browns defense tallied five sacks in Week 8, which is the **most by the team in a single game this season**.

• In Week 12, the Browns became the **second team** since the regular season overtime rule was instituted in 1974 to score a **game-tying touchdown in the final minute of the fourth quarter and game-winning touchdown in the final minute of overtime in the same game**, joining the Bears on Sept. 23, 1991. Week 12 also marked the team's **first overtime win** since a 12-9 victory against the Ravens on Oct. 7, 2018 and was also the club's **first overtime win via touchdown** since a 30-24 victory against the Chargers on Oct. 20, 1991.

• In Week 13, the Browns became the first team with two defensive touchdowns and a special teams touchdown in a game since Green Bay in Week 11 of the 2014 season. It was also the first time the team tallied three non-offensive touchdowns in a game in team history.

• Week 13 also marked the **first time the Browns have won consecutive games** in 2022.

• The team also opened the Week 13 game with an interception by S John Johnson III on the first play. It was the **first time the Browns opened a game with a defensive interception** on the first play since Nov. 17, 2008 at Buffalo.

• In Week 15, the Browns improved to **24-10 on Saturday games** with an **11-5 record at home**, while HC Kevin Stefanski is now 16-8 at FirstEnergy Stadium.

• The three points the team in Week 15 tied for the fewest allowed in any game against the Ravens and they were the **fewest points allowed by the Browns** against an AFC North opponent since 2014. They were also the fewest allowed by the Browns in a game since a 23-3 victory at the New York Jets on Sept. 16, 2019.

2018 1ST TEAM ALL-**CONFERENCE PRO FOOTBALL** WRITERS • 2018 2ND TEAM ASSOCIATED PRESS • 2020 1ST RRUM TEAM ALL-CONFERENCE PRO FOOTBALL WRITERS · 2020 1ST TEAM ASSOCIATED PRESS • 2020 1ST **TEAM PRO FOOTBALL** WRITERS • 2020 1ST **TEAM SPORTING** NEWS • 2021 1ST TEAM ALL-CONFERENCE PRO FOOTBALL WRITERS • 2021 1ST TEAM **ASSOCIATED PRESS** • 2021 1ST TEAM PRO **FOOTBALL WRITERS** • 2021 1ST TEAM SPORTING NEWS



All-Pro DE Myles Garrett became the franchise's new career sacks leader (72) in Week 6 when he passed Clay Matthews' 62. Garrett has 13.5 sacks (third), 15 TFLs (tied for fourth) and two forced fumbles on the year. He's also added four pass breakups and 22 OB hits to his stat line this year. His 72 sacks are also the fourth most by a player in his first 81 career games in history, behind Hall of Famer Reggie White (89), J.J. Watt (74.5) and T.J. Watt (73.5). His 72 career sacks are also first among all No. 1 overall picks in their first 81 games and he has the second-most sacks by a No. 1 overall pick in their first six years, trailing Bruce Smith's 76.5. His career sacks total is third in the NFL behind the Watt brothers for most by an active player in his first 81 career games, as well as fifth in the NFL by an active first-round pick in his first six years of experience, trailing the Watts and Von Miller and tied with Aaron Donald. Garrett is the seventh player since 1982, when the individual sack became an official statistic, to record 10-ormore sacks in at least five of his first six seasons, joining Pro Football Hall of Famers Richard Dent, Smith, Derrick Thomas and White, as well as Miller and DeMarcus Ware,

ALL-TIME BROWNS SACKS LEADERS

	Player	<u>Sacks</u>
1.	Myles Garrett (81 GP)	73
2.	Clay Matthews (232 GP)	62
З.	Michael Dean Perry (109 GP)	51.5
4.	Rob Burnett (93 GP)	40.5
5.	Carl Hairston (92 GP)	37.5

ALL-TIME BROWNS SACKS LEADERS: SINGLE SEASON

	Player	Sacks
1.	Myles Garrett (2021)	16
2.	Reggie Camp (1984)	14
3t.	Myles Garrett (2022)	13.5
Зt.	Myles Garrett (2018)	13.5
4.	Jamir Miller (2001)	13
5.	Myles Garrett (2020)	12

SACK ATTACK

Since entering the NFL in 2017, Garrett's 73 sacks in 81 career games averages out to 0.89 sacks per game, the second highest in NFL history:

	Player	Sacks	Sacks/GP
1.	T.J. Watt (84 GP)	76	0.90
2.	Myles Garrett (81 GP)	73	0.89
З.	Micah Parsons (30 GP)	26	0.87
4t.	Reggie White (232 GP)	198	0.85
5t.	Nick Bosa (47 GP)	39	0.83
5t.	Mark Gastineau (89 GP)	74	0.83
7.	Lawrence Taylor (168 GP)	132.5	0.79

2022 Cleveland Browns Weekly Release • Week 16, Game 155 • 15

SWEET '17

• Since entering the league in 2017, **Garrett is third in the NFL** with **73 sacks (second in the AFC)**, despite playing in the least amount of games than any other player in the top five.

• His 12 career strip-sacks are the most by a Brown since 2000.

• He is tied for the second-most games with more than one sack in the NFL since 2017 (20) with Donald and behind T.J. Watt (21).

• Garrett is **one of three players to have at least 73 sacks and 13 forced fumbles since 2017** (Donald and T.J. Watt).

• Garrett has posted **35.5 sacks in 40 games played on the road since 2017, fifth in the NFL**, while his 36.5 in 41 games played in Cleveland are second (T.J. Watt) in that span. His eight forced fumbles at home are tied for fourth.

• Garrett has 27 sacks in October since he was drafted in 2017 and 23 since 2018, both first in the NFL. His 19.5 sacks in October since 2019 are also the most in the NFL, as are his 15.5 since 2020. His six last year tied his total from Sept. 2019 for **the most by a Brown in any given month in history**. His six sacks also tied for sixth among all active players in the month of October in history.

ELITE COMPANY

 Garrett is currently the only player in the NFL to have an active streak of five consecutive seasons with double-digit sacks and he is the only player in Browns history to accomplish the feat. It's also tied for the ninth-longest streak in NFL history.

• Garrett is just **one of seven players in history to have at least 73 sacks and 13 forced fumbles in his first six years.** He's seen action in just 81 career games, fewest on the list, with the next highest number of games played being 83. Garrett is the only NFL player to have reached those numbers in 81 career games or fewer.

• His 20 career multi-sack games are **tied for the fifth most by a player in his first 81 games in history**.

BEST OF THE BROWNS

• It had been 20 years since a Brown recorded a sack, forced fumble, fumble recovery and a fumble recovery returned for a touchdown in a game, before Garrett did in Week 14 (first score of his career) last year. He's just the second Brown to do so, along with Courtney Brown in Week 8 of 2001.

• Garrett has posted two or more sacks in 14 games in his career, the **most by a Brown in his first six years** and passed Michael Dean Perry in Week 6 for the most overall by a Brown.

• His 20 career multi-sack games are the most ever by a Brown.

• His 13 career forced fumbles are tops by a Brown since 1994.

MYLES BY THE NUMBERS

OB The number of games Garrett has registered two sacks and a forced fumble since his rookie year, tied for first in the NFL (T.J. Watt and Donald).

- **b** The number of sacks Garrett had in September 2019 and October 2020, the most by a Brown in any month in history. His September 2019 total is also fifth among all active defenders in the month of September in any given year and his six last October are tied for sixth in the same category.
 - The number of games he's recorded a forced fumble and a half-sack since he entered the league, tied for eighth in the NFL (DeMarcus Lawrence).

22 The number of sacks Garrett has in September since 2017, best in the NFL since that time.

12

A TOP-TIER 2021

• His 16 sacks were **third in the NFL and are tied for the most sacks in a season by a DE** since he was drafted in 2017 (J.J. Watt in 2018).

• His 17 TFLs **tied for sixth in the NFL with Robert Quinn and are the second most by a Brown in a season since 1999**, behind Jamir Miller (22) in 2001.

• His 33 QBHs were second in the NFL (T.J. Watt, 39) and are the most ever by a Brown in a season.

THERE WHEN IT MATTERS

Garrett posted nine sacks in the second half/overtime of games in 2021, **fourth in the NFL**, behind T.J. Watt (12.5), Trey Hendrickson (10.5) and Nick Bosa (10). **Since being drafted in 2017, Garrett ranks third in the category** with 34.5 sacks and first among all defensive ends. The 34.5 sacks are also the **most by a Brown**, followed by Burnett (1991-95) with 22.5 and Pleasant (1991-95) with 17.5.

FAMILIAR FOES

• Since 2017, Garrett has taken down opposing AFC quarterbacks 50 times, the **second-most sacks in the NFL in that span**, only behind T.J. Watt (55). His 10 sacks against AFC teams last year were also second to Watt's 14.5. He's also posted 15.5 sacks against the AFC North since 2020, the third-most sacks by a player versus his own division.

 Having only played in 28 career division games, Garrett is already second in team history for most sacks against the AFC North (23), behind Clay Matthews (26.5 sacks, 82 games).

• He's also already **first all time** for most sacks by a Brown versus the AFC with 50 in 61 career games. The previous record holder was Matthews with 43.5 sacks in 164 games.

2019 1ST TEAM ALL-CONFERENCE PRO FOOTBALL WRITERS • 2020 1ST TEAM ALL-CONFERENCE PRO FOOTBALL WRITERS • 2021 1ST TEAM ALL-CONFERENCE PRO FOOTBALL WRITERS • 2021 1ST TEAM PRO FOOTBALL WRITERS





Pro Bowl RB **Nick Chubb** continues to be one of the NFL's best running backs this season. His **1,252** rushing yards are third in the league this year. Chubb is just the second Brown to have 1,252 rushing yards and 12 rushing scores through the first 14 games of a season, fifth time overall, along with Jim Brown (1958-59, 1963 and 1965). Only he (6,068) and Derrick Henry (6,866) have at least 6,000 rushing yards since 2018. Chubb is just the 23rd player to reach 6,000 rushing yards in his first five seasons and first to do it since Ezekiel Elliott from 2016-20. Additionally, Chubb is one of only nine players in history to have accomplished the feat in 72 games or less, joining Brown, Terrell Davis, Edgerrin James, Clinton Portis, Ricky Williams, Earl Campbell, Ottis Anderson and Elliott. He and Jim Brown are the only Browns to have rushed for at least 6,000 yards in their first five years. Chubb is currently fourth in attempts (252), tied for third in rushing scores and tied for fourth in overall touchdowns

	ALL-TIME BROWNS RUSHING TDs LEADERS	
	Player	TD
1.	Jim Brown (118 games played)	106
2.	Leroy Kelly (136 games played)	74
З.	Nick Chubb (72 games played)	48
4.	Mike Pruitt (124 games played)	47
5.	Kevin Mack (99 games played)	46
6.	Otto Graham (126 games played)	44
7.	Earnest Byner (99 games played)	27
8.	Greg Pruitt (118 games played)	25
9.	Isaiah Crowell (64 games played)	21
10.	Bo Scott (73 games played)	18

(12), tied for fifth in rushing first downs (56), first in rushes of 10-plus yards (39), first in rushes of 20-plus yards (12) and third in rushing yards per game (89.4). Last week was also Chubb's 62nd game tallying 50-or-more scrimmage yards, the most by a Brown in their first 72 career games. Additionally, Chubb has reached 50 rushing yards in 58 games since he was drafted in 2018, the most by a Brown in their first five years. The 58 games are also the most among all Browns in their first 72 career games. Chubb is second on the Browns' all-time rushing list among players in their first five years with 6,068 rushing yards (Brown, 6,463), as well as second in the same category with 48 rushing touchdowns (Brown, 49). He joined Brown (1958-59, 1962-63 and 1965) and Kelly (1966 and 1968) as the only Browns to record 12 rushing scores in the first 15 weeks of a season. **He's also fourth on the Browns all-time rushing yards list and is third in rushing scores**.

	ALL-TIME BROWNS RUSHING YARDS LEADERS	
	Player	YDS
1.	Jim Brown (118 games played)	12,312
2.	Leroy Kelly (136 games played)	7,274
З.	Mike Pruitt (124 games played)	6,540
4.	Nick Chubb (72 games played)	6,068
5.	Greg Pruitt (118 games played)	5,496
6.	Kevin Mack (99 games played)	5,123
7.	Earnest Byner (99 games played)	3,364
8.	Ernie Green (89 games played)	3,204
9.	Isaiah Crowell (64 games played)	3,118
10.	Jamal Lewis (40 games played)	2,806

2022 Cleveland Browns Weekly Release • Week 16, Game 155 • 17

HUNDO

• Chubb has 28 100-yard rushing games in his career, **second in the NFL since 2018** (Henry, 30) and is the most by a player in his first five seasons since that time.

• His 28 games are also **the most by an active player in his first 72 career games (tied with Elliott)**. The Browns are 20-8 when Chubb rushes for 100 yards.

• The 28 games are also the **second most by a Brown** in his career (Brown, 58).

• Chubb has the **second-most games (19) since 2018 with 100 rushing yards and a rushing score (Henry, 24)** and passed Mike Pruitt for sole possession of third on the Browns' all-time list in the same category in 2021.

DROP AND GIVE ME 50

Chubb has reached 50 rushing yards in 58 games since he was drafted in 2018, passing **Brown for the most by a Brown in his first five years**. The 58 games are also the most among all Browns in their first 72 games. Chubb holds the record for first four years (46), three years (33) and two years (23).

BIG-PLAY BACK

Chubb ranks **first by a Brown since 1991 in carries for 10-plus yards** with 181 and has the most carries for 20-plus yards (58) and 50-plus yards (nine) in the same timeframe.

Since entering the league in 2018, Chubb ranks first in the NFL with 181 rushes for 10-plus yards, first with 58 rushes for 20-plus yards and third with nine rushes for 50-plus yards (Henry, 11, and Barkley, 10).

MOST RUSH YDS IN FIRST FIVE YEARS OF CAREER BY AN ACTIVE PLAYER







NICK NOTES

• Tied with Brown for the **most consecutive seasons** (four) of 1,000-plus rushing yards in team annals from 2019-22. He also joined Hall of Famers Jim Brown (seven times) and Leroy Kelly (twice) as the **only Browns to rush for more than 1,200 yards in multiple seasons** (2019 and 2021-22). He's also the **first Brown in history** to record 1,000-plus scrimmage yards in each of his first five seasons (2018-22).

• Chubb is the **first Brown to surpass 1,000 rushing yards in four consecutive seasons** (2019-22) since Brown (1958-61) and he joined him as the only two players in franchise history with eight touchdowns in each of their first five years (2018-22).

• Additionally, he has rushed for the **fourth-most games of multiple TDs in club annals (11)**.

• With his 70-yard TD run in Week 9 of 2021, **he's recorded three rushes of 70-plus yards in his career**, one behind Brown for the most in team history. Chubb owns the longest (92 in 2018) and third-longest (88 in 2019) rushes in team history.

• Chubb is just one of seven running backs since 2000 to be selected to **at least three Pro Bowls (three) in the first four years of a career**, along with Alvin Kamara (four), Ezekiel Elliott (three), Todd Gurley (three), Arian Foster (three), Chris Johnson (three) and Adrian Peterson (four).

• In team history, Chubb is **one of just six Browns to accomplish the feat** and the first to do it since Joe Thomas (four) from 2007-10. The list also includes Jim Brown (four), Chip Banks (three), Michael Dean Perry (three) and Greg Pruitt (three).

2018-22 NFL RUSHING TDs LEADERS

	Player	TD
1.	Derrick Henry	67
2.	Nick Chubb	48
З.	Dalvin Cook	45

2018-22 NFL RUSHING YARDS LEADERS

	Player	YDS
1.	Derrick Henry	6,866
2.	Nick Chubb	6,068
З.	Ezekiel Elliott	5,546

ANYTHING BUT AVERAGE

Chubb's career rushing average (5.23) through his first five years is tops in Browns history (min. 750 attempts). It's also the fourth highest in the NFL since 2018 and is the second highest among all RBs (min. 400 attempts). Additionally, Chubb's 5.23 career rushing average is the second highest in history among RBs with a minimum of 750 rushing attempts:

	Player	AVG
1.	Jamaal Charles (2008-18)	5.38
2.	Nick Chubb (2018-22)	5.23
З.	Jim Brown (1957-65)	5.22

-5HAUN



• Watson **led the NFL in passing yards in 2020 with 4,823**. He also became the eighth QB since 1970 to lead the NFL in passing yards within their first four

seasons. Watson is only the eighth different quarterback to lead the league in passing yards since 2005.

QB **Deshaun Watson** has been selected to three Pro Bowls (2018-20) and led the NFL in passing yards in 2020 with 4,823 yards. **He's recorded the third-highest completion percentage in NFL history (67.5) among all players with at least 1,500 passing attempts**. Originally a first-round pick by Houston in 2017, Watson has appeared in 57 career games and has **completed 1,242 of his 1,840 passes for 15,107 yards with 106 touchdowns, 38 interceptions and a 103.1 rating**. He has added 1,753 rushing vards with 17 touchdowns.

Watson has totaled 15 games with three-plus passing scores in his career, tied for the seventh most by a quarterback in their first 57 career games in NFL history. He owns seven career games with four-plus touchdown passes, which is tied for the third most by a quarterback in their first 57 career games in NFL history.

Watson owns 20 career games with at least 300 passing yards, which is tied for the ninth most by a player in their first 57 games in NFL history.

Watson became the fifth quarterback in NFL history to record over 275 passing yards and a 105.0 passer rating in five consecutive games in 2020. He was the first player to accomplish the feat since Peyton Manning in 2013 and the youngest to do it.

Watson is 176-for-260 passing (67.7) for 2,263 yards, 22 touchdowns, four interceptions and a 116.6 passer rating in primetime in his career. He's also 6-3 as a starter in those games.

• Watson finished the 2020 season in the top-10 of several passing and rushing categories among all quarterbacks. He set single-season career highs in almost every passing category and recorded the second-most rushing yards (444) and third-most rushing touchdowns (three) in a single season in his career.

• Watson **notched the seventh-best passer rating (112.4) in a single season (min. 500 attempts) in NFL history in 2020** and logged 12 games with at least a 100 passer rating in 2020, which is tied for the fourth most in a single season. He also completed a touchdown pass to 12 different receivers, joining Matt Ryan (2016), Patrick Mahomes (2018), Andrew Luck (2018) and Tom Brady (2015) as the only players to do so and pass for at least 4,500 yards in the same season.

• In 2020, Watson **combined for 5,267 passing and rushing yards, which was the eighth most in a single season in NFL history**. Watson joined Peyton Manning (2013), Patrick Mahomes (2018) and Drew Brees (2011) as the only quarterbacks to record at least 5,200 total yards and at least a 110.0 passer rating in a single season. Both Manning and Mahomes won the NFL MVP Award that season and Brees was Offensive Player of the Year.

• Watson has thrown at least 15 passing scores and rushed for at least 250 yards in four of his first six NFL seasons, **tied for the fourth most in NFL history among players in their first six years**.

• Watson is **one of 12 quarterbacks in NFL history with at least 370 passing yards, two touchdowns and a completion percentage better than 80.0 percent (min. 40 attempts) in a game**. He is one of only four to do so on the road.

• Watson is **fifth in the league with 45 passing touchdowns** in the month of October since entering the NFL in 2017.

70 PERCENT

Watson is one of just 13 players in NFL history to complete at least 70 percent of his passes in a single season (2020). Among players with at least a 70 completion percentage, Watson, Drew Brees (2011 and 2016) and Joe Burrow (2021) are the only players to pass for at least 4,500 yards in the same season. He is the only player in NFL history to complete at least 70 percent of his passes, throw for at least 4,500 yards and total fewer than 10 interceptions in the same year. Watson also recorded 13 games in which he completed at least 65 percent of his passes, which is tied for the third most in a single season in NFL history.

40 PERCENT

He and Aaron Rodgers (2020) are the only players in league history to achieve a 70 completion percentage and a 40 first down percentage, while maintaining an interception percentage below 1.5 in a single season (min. 500 attempts).

300YARDS

Watson is **tied for sixth in NFL history** with three games of at least 300 passing yards, two touchdown passes and a rushing touchdown in their first six seasons.

104.5RATE

Watson has the the **third-highest career passer rating (103.1) in NFL history** (min. 1,500 attempts), trailing only Mahomes (105.6) and Rodgers (103.8).

2SEASONS

In 2019, Watson became the first player in NFL history to record consecutive seasons (2018-19) with at least 25 passing touchdowns and five rushing touchdowns and **his two seasons with over 25 passing touchdowns and five rushing touchdowns tied with Steve Young and Lamar Jackson for the second-most such seasons in NFL history.** He also became the fifth player since the AFL/NFL merger to record over 26 passing touchdowns and seven rushing touchdowns in a season.



Watson owns the seventh-most rushing yards (1,753), eighthmost rushing touchdowns (17), seventh-most rushing first downs (113) and the eighth-most rushes of 10 or more yards (61) among QBs since 2017.

Watson has registered nine career games with at least one passing touchdown and one rushing touchdown, which is tied for the eighth most in the NFL since 2017. He's tied for the 14th-most games with at least one passing touchdown and one rushing touchdown through a player's first 57 career games in NFL history.

Watson also owns six games with multiple passing touchdowns and a rushing touchdown, which is tied for the seventh most since entering the NFL in 2017. He also has two games with at least three passing touchdowns and a rushing touchdown, which ties for the eighth most in the league since 2017.

Watson is tied with Randall Cunningham (1988), Jackson (2021) and Allen (2022) for the second-most games with over 250 passing yards and 40 rushing yards in a season in NFL history (five). He owns 12 career games with 250 passing yards and 40 rushing yards, which is tied for the sixth-most in NFL history and tied for the third most in the NFL since 2017.

IN GOOD COMPANY

Watson posted three games in the 2020 season with at least 300 passing yards, three touchdowns and a 130.0 passer rating. Watson's three games with these totals tied for the sixth most in a single season ever, trailing only Josh Allen, Drew Brees, Peyton Manning, Matt Ryan and Kurt Warner with four.

Watson (2020) joined Aaron Rodgers (2011) as the only players in NFL history with at least 4,500 passing yards, a 110.0 passer rating and three rushing touchdowns in a single season.

Watson, Matt Ryan (2016), Aaron Rodgers (2011) and Peyton Manning (2004) are the only players who have totaled at least 4,500 passing yards, a 110.0 passer rating and 8.9 yards per passing attempt in a single season in NFL history.

Watson's two seasons with at least 4,000 passing yards and 25 passing touchdowns are tied for the seventh most in NFL history among QBs in their first six years.

• Ward has the **most pass breakups** versus the AFC North since he was drafted in 2018 _____with 30.

• Ward's 16 pass breakups versus the Bengals since 2018 are the **most by any NFL player** versus a single opponent.

• His 30 passes defensed versus the AFC North are **the most in the NFL** by a player versus his own division since 2018.

• Ward's 43 PDs versus the AFC are **second** by a player versus the AFC since 2018.

• Ward's 62 career passes defensed are **third** in the NFL since 2018.





In Week 13, Pro Bowl CB Denzel Ward logged a

and two fumble recoveries this year and he's the first Brown to do so since Joe Haden in 2014 (fifth time overall). He was the only player in the NFL last year to have three or more passes defensed in three games and is tied for first in the NFL with six games of threeplus pass breakups since 2018. His six career games with three passes defensed rank third in team history and the Browns are 5-0-1 in those contests. His nine career games with at least a pair of pass breakups and an interception are second in team history and are the third most in the NFL since 2018. • Ward is **second** on the Browns' all-time passes defensed list.

• Ward has posted the **most interceptions** versus the AFC North since he was drafted in 2018 with eight. His 10 total takeaways also place **first** and his two interceptions returned for touchdowns are **tied for first** (Minkah Fitzpatrick).

• His 62 passes defensed are also the **second most** by a Brown who in 63 career games or less since 1999 (Haden, 71).

• Ward is also **tied for fifth** in passes defensed by an active player in 63 career games or less.

• Ward **led the league** with three games consisting of at least three pass breakups last season. The three games tied a single-season high by a Brown.

• Ward is **second** on the Browns' all-time list of games with multiple pass breakups (18).

• He's the first Brown to have 12 PDs, two interceptions and two fumble recoveries returned for scores in the same year since 1999 and the fourth player in the NFL to do so in the same timeframe, joining Ronde Barber (2004), Kherry Rhodes (2010) and Marlon Humphrey (2019).

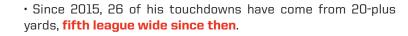
	ALL-I IME BRU	WNS PASSES DEFENSED LEADERS	
	Player		PD
1.	Joe Haden		101
2.	Denzel Ward		62
3t.	Daylon McCutcheor	1	53
3t.	Eric Turner		53
5.	Corey Fuller		50
		2022 Clausianal Province Washing Palasasa, Washi 10. (150 01

2022 Cleveland Browns Weekly Release • Week 16, Game 155 • 21

Dating back to last year, Cooper had caught a touchdown pass in seven consecutive home games, the **longest active streak in the NFL**, until Week 12. His five straight games as a Brown tied the fourth-longest streak in team history and was the **longest streak since Michael Jackson recorded five games from Sept. 5, 1993-Nov. 7, 1993**.

• Cooper has been a reliable target and particularly efficient at moving the chains when it matters most, **recording 123 first down receptions** (ninth in the NFL) in the second half or overtime during games since 2018.

• Cooper's 53 career receiving touchdowns are sixth by a top-five pick in his first eight years.



• Cooper has registered a first down or touchdown on 42.7percent of his plays since 2020, which ranks **seventh among all wide receivers with at least 225 receptions**.

• Since the start of 2018, his **seven games with 10-plus** catches rank tied for eighth in the NFL (Ekeler, Travis Kelce and Keenan Allen).

• Since 2015, his seven games with 10-plus catches and a score rank seventh in the NFL.

• Cooper has three games with at least 10 catches, over 100 receiving yards and two touchdowns, making him **one of 20 players since 2000 with at least three such games**.

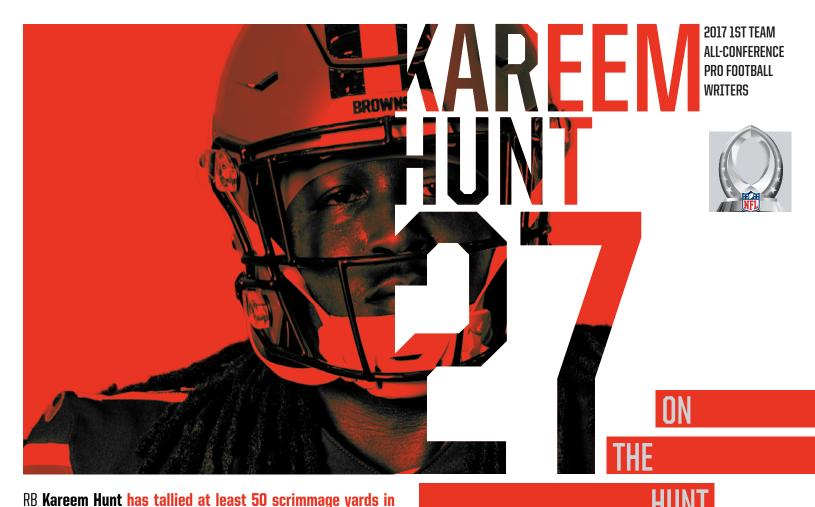
• Cooper, Diggs, Ja'Marr Chase, Davante Adams, Justin Jefferson, Amon-Ra St. Brown and Kupp are the only players to have at least seven catches, 100 receiving yards and a receiving TD in back-to-back games in 2022.

• Cooper's six games with a receiving touchdown are **tied for the sixth-most games in the NFL this year**.

• Of Cooper's 67 catches in 2020, 52 have been for first downs, the **fourth-highest first-down percentage in the NFL (77.6)**.



Four-time Pro Bowler WR Amari Cooper has impressed as a Cleveland Brown, leading the team with 67 catches for 932 yards and seven touchdowns. He ranks tied for seventh in the NFL in receiving touchdowns this season and his seven receiving scores are the most by a Brown since TE Gary Barnidge (nine) in 2015, as well as most by a Browns WR since Josh Gordon (nine) in 2013, and he has recorded at least one receiving touchdown in five of the Browns' seven home games. Cooper has posted five games with at least 70 receiving yards and a receiving score this year, tied for the third-most games in a year in his career and is also tied for the third most in the NFL this season. Additionally, it's tied for the eighth-most games by a Brown Weeks 1-15 and marks the first time it's happened since Gordon in 2013. His 67 catches are the most by a Brown since Jarvis Landry (72) in 2020. Weeks 2-3 marked the first time he had 100 receiving yards in back-to-back games since 2016 and the first time ever recording 100 receiving vards and a touchdown in consecutive games. For his career, Cooper has caught 584 passes for 8,008 yards and 53 receiving touchdowns. He has the eighth-most receiving yards in the NFL since entering the league in 2015, as well as tied for the eighth-most receiving touchdowns, eighth-most receiving first downs (374) and tied for the seventh-most catches for 25-plus yards (76).



27 of the 37 games he's played in since 2020. This season, he's totaled 110 rushing attempts, 447 rushing yards and three rushing scores, as well as 28 receptions for 182 yards and a receiving touchdown. **He's one of just six players since 2020 to accrue at least 14 rushing TDs and six receiving TDs**, along with Alvin Kamara, Austin Ekeler, Aaron Jones, Joe Mixon and D'Andre Swift. Since he entered the league in 2017, Hunt is ninth among all RBs in rushes for 10-plus yards (115), tied for ninth in rushes for 20-plus yards (26) and fourth in receiving touchdowns (17). His 48 scrimmage touchdowns are 13th in the same category. **Hunt is just one of eight players ever to post at least 31 rushing touchdowns and 17 receiving touchdowns in his first six years**.

31 RUSH TDS AND 17 REC TDS IN FIRST SIX YEARS (SINCE 1932) Plaver Years **Kareem Hunt** 2017-22 1956-61 Lenny Moore Christian McCaffrey 2017-22 Alvin Kamara 2017-22 David Johnson 2015-20 Abner Haynes 1960-65 Chuck Foreman 1973-78 Larry Brown 1969-74

• Hunt has registered 32 career games with 50-plus scrimmage yards and a scrimmage touchdown since 2017 and his teams have gone **24-8** in those contests.

Hunt has added 100 scrimmage yards and a touchdown 15 times and his teams are 12-3 in those games.


• Hunt has totaled 10 games with at least 50 scrimmage yards and two touchdowns in his career and his teams are **8-2** during those instances, as well as seven games with 100 scrimmage yards and a pair of touchdowns **(6-1)**.

• He's fifth in the NFL with seven games consisting of at least one receiving touchdown and one rushing touchdown since 2017 **(6-1)**.

• Hunt's teams' record when he scores a touchdown since he joined the league in 2017 is **26-9**.

• Hunt has notched 15 games with at least one receiving touchdown since he entered the league in 2017, the fourth-most games by a running back since that time and tied for 16th among running backs in thier first six years of experience since 1950. Hunt's teams have gone 11-4 in those games.

• Hunt has posted two touchdowns in 11 career games, **tied for 10th in the NFL since 2017 among running backs (Ekeler and Josh Jacobs)**, and his teams are 9-2 in those contests.



• K Cade York put the first FG of his career through the uprights in Week 1, a 26-yarder in the second quarter to put the team up, 17-7. York also made on from 34, 36 and 58 yards out, breaking the team record for most field goals made by a Brown in his first career game by two. York's 58-yard game winner was the longest by a Brown since 1984.

• York's four field goals made tied a Browns rookie record for most in a single game (Austin Seibert in 2019).

 His game-winning 58-yard field goal was the longest made FG by a rookie in their team's first game of the season in NFL history.

• The 58-yarder is also tied for the the year, a new career high. second-longest made by a Brown in history (Steve Cox, Dec. 4, 1983). York's 58-yard game-winning field goal marked the second-longest game-winning field goal by a rookie in the final two minutes of regulation or in overtime in NFL history, trailing only Jake Elliott (61-yard field goal with no time remaining on Sept. 24, 2017).

• His 22 field goals made this year are the most by a Brown through 14 weeks since Austin Seibert in 2019 and his 95 points are the second most by a **games** this year. Browns rookie since Seibert (2019).



Two weeks ago, WR Donovan Peoples-Jones returned a punt 76 yards for a touchdown, the first of his first of career. It was the first time a Brown has done so since Travis Benjamin took one 78 yards on Sept. 20, 2015.

· He is one of three players this season with a punt return for TD.

• In Week 14, he caught a career-high eight passes for a career-high 114 yards.

In Week 15, reached 782 receiving yards on

 In Week 11, he posted his seventh straight game with 50 receiving yards.


 The last time a Brown had 50 receiving yards in seven straight games was Josh •CB Martin Emerson is third among all play-Gordon in 2013.

 He joined Stefon Diggs (nine), CeeDee Lamb (eight), Chris Olave (seven), Amon-Ra St. Brown (seven) and Travis Kelce (eight) as the only NFL players with a streak of at least 50 receiving yards in seven straight



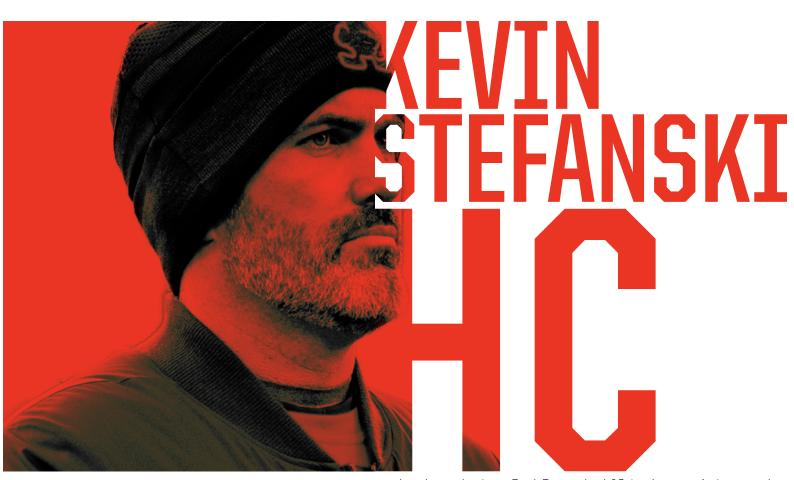
 TE David Njoku reached 2,000 receiving yards in Week 5, becoming one of just four tight ends in team history to accomplish the feat. Nioku's 18 career receiving touchdowns are second on the Browns' all-time list by a tight end. Njoku passed Gary Barnidge for the fourth-most receiving yards by a tight end in club history in Week 4.

· Among tight ends in 2022, Njoku is seventh in receiving yards (551), tied for third in receptions per game (4.6), fourth in yards per game (50.1), tied for fifth in first downs (31) and sixth in yards after catch (299).



ers in their first year or younger this season (Gardner, 16 and Woolen, 13).

• The 11 PDs are tied for the third most by a Brown in his first season (since 1999) are the second most by a rookie Brown drafted in the third round or later since Anthony Henry in 2001 (17).



Kevin Stefanski was named the 18th full-time head coach in Cleveland Browns history on January 13, 2020. He spent the previous 14 seasons with the Minnesota Vikings, where he moved up the coaching ladder from assistant to the head coach to offensive coordinator.

During his first two seasons, Stefanski has led the Browns to 20 total wins, trailing only Hall of Famer Paul Brown (23 in 1950-51) and Blanton Collier (21 in 1963-64) for the most NFL wins by a Browns coach in his first two seasons. During the Browns 75-year history, the team has surpassed 6,000 scrimmage yards in a single season just five times, including both years under Stefanski.

In his first season with the Browns, Stefanski led the team to its first playoff appearance since 2002 and first playoff victory in 26 years. He notched the most wins (11) by a first-year Browns

head coach since Paul Brown had 12 in the team's inaugural season in 1946. Stefanski's 11 regular season wins were the most by a first-year head coach in 2020 and marked just the 11th time since 1970 a first-year coach has won 11 or more games. Stefanski was named the NFL Coach of the Year and joined Forrest Gregg (1976) as the second coach in franchise history to earn the honor.

Stefanski's first season was unlike any other in NFL history as he and the club had to navigate the new realities and protocols presented by the COVID-19 pandemic. During his first offseason program, he and the staff had to install a new offensive and defensive system entirely virtual. Stefanski and his coaching staff didn't meet most of the players in-person until training camp, which was completely revamped to adhere to the league's protocols. During the second half of the season, the Browns dealt with numerous stops and starts to their schedule, including complete closures of the team facility, because of positive COVID-19 tests.

Despite the new norms, Stefanski, who serves as the team's play-caller, helped the Browns offense to some of its best numbers in generations. Cleveland's 408 points were its second-most in franchise history, while the club also finished with its second-best total in scrimmage touchdowns (48) and tied for the second-most first downs (355). The Browns finished third in the league in rushing with an average of 148.4 yards per game (the team's best since 1978).

Stefanski helped several Browns earn individual honors as DE Myles Garrett and RT Jack Conklin were named first-team All-Pros by the Associated Press, while G Joel Bitonio and G Wyatt Teller each earned second team honors. Garrett, Bitonio and RB Nick Chubb were selected to the Pro Bowl.

He didn't just bring the team together on the field, he also brought them together in the community. As protests for social

justice erupted all across the country during the summer of 2020, Stefanski carved out meeting time to allow the players time to discuss how they felt in the moment. They were also given time off during the funeral of George Floyd, whose controversial death spurred the movement. Stefanski then empowered them to "get in the arena" and use their platform to make a difference however they saw fit.

In 2021, the Browns led the NFL in rushing average with a 5.09 mark, which helped Chubb finish second in the league in rushing yards. The club's rush average was the highest by a Browns team since 1966. The team's 6,090 scrimmage yards were the fourth-most by the club in a single-season.

Defensively, the Browns finished the season fifth in the NFL in total defense, marking just the third time since 1970 that the team has ranked in the top-five and the club's highest finish since 1987. Garrett set the single-season franchise record with 16 sacks.

Stefanski helped five Browns earn Pro Bowl honors, the most by the team since 2013. Bitonio, Chubb, Garrett, Teller and CB Denzel Ward all earned Pro Bowl honors. Bitonio and Garrett also earned first team All-Pro honors, while Teller was named to the second team.

Stefanski joined the Vikings in 2006 as an assistant to the head coach and remained with the organization under three different head coaches. After serving as assistant quarterbacks coach from 2009-13, Stefanski spent two seasons (2014-15) coaching the tight ends and one season (2016) as running backs coach. From 2017-18, he coached the quarterbacks and added the role of interim offensive coordinator for the final three games before being named the team's offensive coordinator in 2019.

In 2019, the Vikings posted a 10-6 record and earned their first road playoff win since January 9, 2005, after defeating the Saints, 26-20, in New Orleans. Three offensive players were selected to the Pro Bowl as RB Dalvin Cook and FB C.J. Ham were each named to their first career Pro Bowl with Cook voted a starter. QB Kirk Cousins was also named to the Pro Bowl.

In his first full year under Stefanski, Cousins set a singleseason career high for passer rating with a 107.4 mark, fourth best in the NFL in 2019. Cousins also finished with a careerlow six interceptions, while adding 26 touchdowns and a 69.1 completion percentage, fourth in the NFL in 2019. He set a Vikings record for completions in a season with 425 and finished with the second-most passing yards (4,298) and passer rating (107.4) in Vikings history.

With 1,135 rushing yards, Cook became the eighth player in Vikings history to rush for 1,000 yards in a single season and the first since Adrian Peterson in 2015. Despite missing the final two games of the season, Cook finished fourth in the NFL with 13 rushing touchdowns and seventh in scrimmage yards with 1,654.

WR Stefon Diggs set a career high with 1,130 receiving yards, giving him back-to-back 1,000-receiving yard seasons for the first time in his career. Diggs finished fourth in the NFL with an average of 17.9 yards per reception in 2019.

Stefanski was elevated from quarterbacks coach to interim offensive coordinator in Week 15 of the 2018 season and promptly guided the unit to two of its best showings of the season. In his first game calling plays, Minnesota scored a season-high 41 points and recorded 418 yards of offense en route to a 41-17 victory over the Dolphins.

As quarterbacks coach in 2017, the Vikings were forced to go to their backup, Case Keenum, early in the season after starter Sam Bradford went down with an injury. Keenum, who had completed 58 percent of his passes previously owned a 9-15 career record as a starter, went on to complete nearly 68 percent of his throws with 22 touchdowns and seven interceptions while leading the Vikings to a record of 11-3.

In his lone season coaching the running backs in 2016, the Vikings battled injuries along the offensive line and to RB Adrian Peterson that caused the runner to miss 13 games. The running game leaned on veterans Jerick McKinnon and Matt Asiata as the duo combined for 941 yards and eight rushing touchdowns.

As tight ends coach, Stefanski helped develop Pro Bowl TE Kyle Rudolph. In 2015, his unit helped clear the way for Adrian Peterson to lead the NFL in rushing with 1,485 yards.

Stefanski was elevated to assistant quarterbacks coach in 2009, where he had a hands-on role in one of the most successful offensive seasons in Vikings history. Veteran QB Brett Favre signed with the team in mid-August and closed the season with 4,202 passing yards and 33 touchdowns. The Vikings finished the season 12-4 and won the NFC North.

Stefanski spent 2006-08 working directly with Head Coach Brad Childress on administrative duties and special projects. Stefanski first worked with Childress during Eagles training camp in 2005 as part of the team's operations department.

Stefanski spent the 2005 season at his alma mater, Pennsylvania, as assistant director of football operations, coordinating all aspects of the Quakers' day-to-day operations.

A team captain as a senior in 2003, Stefanski was part of one of the most successful stretches in the history of the Quaker football program. The team won three Ivy League titles (2000, 2002 and 2003), and went 10-0 in 2003 to become the first undefeated Penn team in a decade. During Stefanski's tenure, the squad posted a 42-7 overall record and a 32-3 mark in Ivy League play.

Stefanski earned a bachelor's degree in communications from Pennsylvania and attended St. Joseph's Prep in Philadelphia.

In 2022, the Browns received inaugural John B. Wooten Award by the Fritz Pollard Alliance. The award honors NFL teams that embody workplace diversity, equity and inclusion across the hierarchy. The Browns have filled their business and football operations departments with multiple fellowships and minority hires that have helped the organization grow. Stefanski, along with EVP and GM Andrew Berry, created the Bill Willis Coaching Fellowship for a rising minority coach with a focus on the offensive side of the ball. Stefanski also hired Callie Brownson as Chief of Staff in 2020, who later became first woman to coach an NFL position group in a regular-season game.

The Stefanski family has made a name in athletics as Kevin's father, Ed, was a basketball standout at Penn and works in the front office of the Detroit Pistons. He has previously held executive positions with the NBA's New Jersey Nets, Philadelphia 76ers, Toronto Raptors and Memphis Grizzlies.

Stefanski and wife, Michelle, have a daughter and two sons.

2022 ALPHABETICAL ROSTER

<u>NO</u> 37	NAME Bell, D'Anthony	<u>РОS</u> s	<u>HT</u> 6-1	<u>WT</u> 211	DOB 10/17/96	AGE 26	EXP R	COLLEGE West Florida	HOMETOWN Covington, Ga.	HOW ACQ FA - '22	GP/GS/DNP/ 13/1/0/1
18	Bell, David	WR	6-1		12/14/00	22	R	Purdue	Indianapolis, Ind.	D3c - '22	13/3/0/1
75	Bitonio, Joel	G	6-4	320	10/11/91	31	9	Nevada	Long Beach, Calif.	D2 - '14	14/14/0/0
13	Bojorquez, Corey	Р	6-0	217	9/13/96	26	5	New Mexico	Bellflower, Calif.	UFA (G.B.) - '22	14/0/0/0
7	Brissett, Jacoby	QB	6-4	235	12/11/92	30	7	N.C. State	Palm Beach Gardens, Fla.	UFA (Mia.) - '22	14/12/0/0
84	Brown, Pharaoh	TE	6-6	258	5/4/94	28	5	Oregon	Lyndhurst, Ohio	FA - '22	12/6/0/1*
99	Bryan, Taven	DT	6-5	291	, ,	26	5	Florida	Casper, Wyo.	UFA (Jac.) - '22	13/13/0/1
88	Bryant, Harrison	TE	6-5	230	4/23/98	24	3	Florida Atlantic	Gray, Ga.	D4 - '20	14/6/0/0
40 24	Carter Jr., Jermaine Chubb, Nick	LB RB	6-0 5-11	265 227	1/14/95 12/27/95	27 26	5 5	Maryland Georgia	Rockville, Md. Cedartown, Ga.	FA - '22 D2b - '18	4/0/0/0 14/14/0/0
24 90	Clowney, Jadeveon	DE	6-5	255	2/14/93	26 29	9	South Carolina	Rock Hill, S.C.	UFA (Ten.) - '21	14/14/0/0
78	Conklin, Jack	T	6-6	308	2/14/93 8/17/94	28	7	Michigan State	Plainwell, Mich.	UFA (Ten.) - '20	12/12/0/2
2	Cooper, Amari	WR	6-1	211	6/17/94	28	8	Alabama	Miami, Fla.	Tr. (Dal.) - '22	14/14/0/0
16	Darden, Jaelon	WR	5-8	175	1/14/99	23	2	North Texas	Houston, Texas	W. (T.B.) - '22	12/0/0/2*
22	Delpit, Grant	S	6-3	208	9/20/98	24	3	Louisiana State	Houston, Texas	D2 - '20	14/13/0/0
96	Elliott, Jordan	DT	6-4	303	11/23/97	25	3	Missouri	Missouri City, Texas	D3a - '20	14/14/0/0
23	Emerson Jr., Martin	СВ	6-2	201	9/27/00	22	R	Mississippi State	Pensacola, Fla.	D3a - '22	14/6/0/0
25	Felton Jr., Demetric	RB	5-9	190	7/16/98	24	2	UCLA	Memphis, Ten.	D6 - '21	8/2/0/6
42	Fields II, Tony	LB	6-0	222	6/18/99	23	2	West Virginia	Las Vegas, Nev.	D5a - '21	14/3/0/0
70	Forbes, Drew	G	6-5	308	1/18/97	25	3	Southeast Missouri State	Bonne Terre, Mo.	W. (Det.) -'22	7/0/2/3*
34	Ford, Jerome	RB	5-10	210	9/12/99	23	R	Cincinnati	Tampa, Fla.	D5 - '22	10/0/0/0
72	Froholdt, Hjalte	G	6-5	310	8/20/96	26	4	Arkansas	Svendborg, Denmark	FA - '21	14/6/0/0
95	Garrett, Myles	DE	6-4	272	12/29/95	26	6	Texas A&M	Arlington, Texas	D1a - '17	13/13/0/1
31	Graham Jr., Thomas	СВ	5-11	197	6/26/99	23	1	Oregon	Rancho Cucamonga, Calif.	FA - '22	7/0/1/3
38	Green, A.J.	СВ	6-2	198	6/9/98	24	2	Oklahoma State	DeSoto, Texas	FA - '21	14/1/0/0
	Harrison Jr., Ronnie	S	6-3	214	4/18/97	25	5	Alabama	Tallahassee, Fla.	Tr. (Jax) - '20	13/5/1/0
74	Hubbard, Chris	т	6-4	295	4/23/91	31	9	UAB	Columbus, Ga.	UFA (Pit.) - '18	3/1/1/10
66	Hudson III, James	Т	6-5	313	5/13/99	23	2	Cincinnati	Toledo, Ohio	D4a - '21	14/2/0/0
	Hughlett, Charley	LS	6-4	248	5/16/90	32	8	Central Florida	Tampa, Fla.	FA - '14	14/0/0/0
27	Hunt, Kareem	RB	5-11	216	8/6/95	27	6	Toledo	Willoughby, Ohio	FA - '19	14/0/0/0
	Johnson, D'Ernest	RB	5-10	208	2/27/96	26	4	South Florida	Immokalee, Fla.	FA - '19	12/0/0/2
	Johnson III, John	S	6-1		12/19/95	27	6	Boston College	Hyattsville, Md.	UFA (LAR) - '21	14/14/0/0
	Jones, Deion	LB	6-1	227	11/4/94	28	7	Louisiana State	New Orleans, La.	Tr. (Atl.) - '22	8/4/0/0
51	Kunaszyk, Jordan	LB	6-3		10/15/96	26	4	California	Sacramento, Calif.	FA - '22	14/1/0/0
	Mancz, Greg	C	6-4	310	4/23/92	30	7	Toledo	Cincinnati, Ohio	FA - '22	1/0/4/0*
B	Mond, Kellen	QB	6-3	217	6/22/99	23	2	Texas A&M	San Antonio, Texas	W. (Min.) - '22	0/0/0/14
20	Newsome II, Greg	CB	6-0	192	5/18/00	22	2	Northwestern	Chicago, III.	D1-'21	12/12/0/2
35	Njoku, David	TE	6-4	246	7/10/96	26	6	Miami (Fla.)	Cedar Grove, N.J.	D1c - '17	11/11/0/3
L1	Peoples-Jones, Donovan	WR	6-2	204	2/19/99	23	3	Michigan	Detroit, Mich.	D6 - '20	14/12/0/0
19	Ragland, Reggie	LB	6-2		9/23/93	29	7	Alabama	Madison, Ala.	FA - '22	1/0/0/1
	Stille, Ben	DT	6-4		11/12/97	25	R	Nebraska	Ashland, Neb.	FA - '22	6/1/0/0*
	Teller, Wyatt	G	6-4		11/21/94	28	5	Virginia Tech	Bealeton, Va.	Tr. (Buf.) - '19	12/12/0/2
	Thomas, Isaiah	DE	6-5	266	12/3/98	24	R	Oklahoma	Tulsa, Okla.	D7a - '22	9/0/1/4
	Togiai, Tommy	DT	6-2	296	9/19/99	23	2	Ohio State	Pocatello, Idaho	D4b - '21	10/2/0/4
	Ward, Denzel	СВ	5-11	190	4/28/97	25	5	Ohio State	Macedonia, Ohio	D1b - '18	11/11/0/3
4	Watson, Deshaun	QB	6-3	223	9/14/95	27	6	Clemson	Gainesville, Ga.	Tr. (Hou.) - '22	3/3/0/0
	Williams, Greedy	СВ	6-2	185	12/3/97	25	4	Louisiana State	Shreveport, La.	D2 - '19	8/0/0/1
71	Wills Jr., Jedrick	T	6-4	307	5/17/99	23	3	Alabama	Lexington, Ky.	D1 - '20	14/14/0/0
97 60	Winfrey, Perrion	DT	6-4	290	8/15/00	22	R	Oklahoma	Maywood, III.	D4a - '22	10/0/0/4
	Winovich, Chase	DE WR	6-3	251	, ,	27	4	Michigan	Jefferson Hills, Pa.	Tr. (N.E.) - '22	5/0/0/2
12 94	Woods II, Michael	DE	6-1 6-5	204	3/19/00	22 22	R R	Oklahoma UAB	Magnolia, Texas	D6 - '22 D3b - '22	7/0/0/7 14/4/0/0
	Wright, Alex	K	6-5 6-1	267 206	9/5/00	22	R		Elba, Ala.	D30 - 22 D4b - '22	14/4/0/0
5	York, Cade	n	0-T	206	1/27/01	21	R	Louisiana State	McKinney, Texas	D40 - 22	14/0/0/0
Daea	ve/injured (15):										
	Deaton, Dawson (knee, 8/16)	G	6-1	306	5/6/99	23	R	Texas Tech	Frisco, Texas	D7b - '22	0/0/0/0
52 58	Dunn, Michael (back, 11/19)	G	6-5	306	5/6/99 8/28/94	23 28	3	Maryland	Bethesda, Md.	FA - '20	8/2/0/1
)	Grant Sr., Jakeem (Achilles, 8/10)	ŴR	5-6	170	10/30/92	30	7	Texas Tech	Athens, Texas	UFA (Chi.) - '22	0/0/0/0
	Haeg, Joe (concussion, 10/29)	т	6-6		3/11/93	29	7	North Dakota State	Lake Shore, Minn.	FA - '22	1/0/1/5
	Harris, Nick (knee, 8/16)	c	6-1	293	11/13/98	24	3	Washington	Inglewood, Calif.	D5 - '20	0/0/0/0
	James, Jesse (biceps, 9/20)	TE	6-7	247	6/4/94	28	8	Penn State	Glassport, Penn.	FA - '22	2/0/0/0
61	Odom, Chris (knee, 8/29)	DE	6-4	255	9/16/94	28	2	Arkansas State	Arlington, Texas	FA - '22	0/0/0/0
28	Owusu-Koramoah, Jeremiah (foot, 12/13)	LB	6-2	221	, ,	23	2	Notre Dame	Hampton, Va.	D2-'21	11/10/0/2
	Phillips, Jacob (pectoral, 10/26)	LB	6-3	228	4/1/99	23	3	Louisiana State	Nashville, Tenn.	D3b - '20	7/4/0/0
	Pocic, Ethan (knee, 11/22)	c	6-6	320	8/5/95	27	6	Louisiana State	Lemont, III.	UFA (Sea.) - '22	10/10/0/0
	Schwartz, Anthony (concussion, 12/7)	WR	6-0	186	9/5/00	22	2	Auburn	Pembroke Pines, Fla.	D3 - '21	11/1/0/1
	Takitaki, Sione (knee, 12/7)	LB	6-1	238	6/8/95	27	4	Brigham Young	Fontana, Calif.	D3 - '19	12/8/0/0
5	Walker Jr., Anthony (quad, 9/25)	LB	6-1	235	8/8/95	27	6	Northwestern	Miami, Fla.	UFA (Ind.) - '21	3/3/0/0
91	Weatherly, Stephen (knee, 8/6)	DE	6-5	265	3/19/94	28	7	Vanderbilt	Atlanta, Ga.	UFA (Den.) - '22	0/0/0/0
17	Weston, Isaiah (knee, 8/1)	WR	6-4	214	10/25/97	25	R	Northern Iowa	Albertville, Minn.	FA - '22	0/0/0/0
	ce Squad (16):										
	Baldwin, Daylen	WR	6-2		11/24/99	23	R	Michigan	Southfield, Mich.	FA - '22	1/0/0/0
36	Bolden, Bubba	S	6-2	200	5/28/99	23	R	Miami (Fla.)	Las Vegas, Nev.	FA - '22	0/0/0/0
48	Brown, Mike	S	6-2	222	4/7/99	23	R	Miami (Ohio)	Grand Rapids, Mich.	FA - '22	3/0/0/0
67 - C	Cunningham, Myron	T	6-5		10/21/97	25	R	Arkansas	Warren, Ohio	FA - '22	0/0/0/0
	Davis, Tae	LB	6-0	222		26	4	Chattanooga	Oxford, Ala.	FA - '22	2/0/0/0
	Forristall, Miller	TE	6-5		3/11/98	24	1	Alabama Miami (Fla.)	Cartersville, Ga.	FA - '22	4/0/0/1
	Harley Jr., Mike	WR	5-10		12/13/97	25	R	Miami (Fla.)	Fort Lauderdale, Fla.	FA - '22	0/0/0/0
	Jackson, Storey	LB	6-2	225	4/8/98	24	R	Liberty	Kansas City, Kansas	FA - '22	0/0/0/0
	Kamara, Sam	DE	6-0		12/21/97	25	2	Stony Brook	Carteret, N.J.	FA - '22	0/0/0/0
	Kelly Jr., John	RB	5-10		10/4/96	26	3	Tennessee	Detroit, Mich.	FA - '22	0/0/0/0
	Miller, Herb	CB	6-1		11/11/97	25	2	Florida Atlantic	Miramar, Fla.	FA - '22	4/0/0/0
	Mitchell-Paden, Zaire	TE	6-5	257	, ,	23	R	Florida Atlantic	Rockville, Md.	FA - '22	0/0/0/0
	Perry II, Roderick	DT	6-1	304	12/3/97	25	R	Illinois	Raleigh, N.C.	FA - '22	1/0/2/0
	Rochell, Isaac	DE	6-4	280	4/22/95	27	6	Notre Dame	McDonough, Ga.	FA - '22	6/1/0/1
15	Stevenson, Marquez	WR	5-10	180	3/26/98	24	2	Houston	Shreveport, La.	FA - '22	0/0/0/0
	Wheatley Jr., Tyrone	т	6-6	320	2/4/97	25	1	Stony Brook	Buffalo, N.Y.	FA - '22	0/0/0/0
	wheatley Jr., Tyrone										
79	ice Squad/injured (1):	•									

*Brown appeared in three games with Houston, Darden appeared in 12 games with Tampa Bay, Forbes appeared in one game with Detroit, Mancz appeared in one game with Buffalo, Stille appeared in one game with Miami

2022 NUMERICAL ROSTER

<u>NO</u> 2	NAME Amari Cooper	POS WR	<u>HT</u> 6-1	<u>WT</u> 211	DOB	AGE	<u>EXP</u>	COLLEGE Alabama	HOMETOWN Miami, Fla.	HOW ACQ	GP/GS/DNP/IA
2	Cade York	K	6-1	206	6/17/94 1/27/01	28 21	8 R	Louisiana State	Marin, Fia. McKinney, Texas	Tr. (Dal.) - '22 D4b - '22	14/14/0/0 14/0/0/0
4	Deshaun Watson	QB	6-3	206 223	9/14/95	21	к 6	Clemson	Gainesville, Ga.		
7	Jacoby Brissett	QB QB	6-3 6-4		9/14/95 12/11/92	30	7	N.C. State	Palm Beach Gardens, Fla.	Tr. (Hou.) - '22 UFA (Mia.) - '22	3/3/0/0 14/12/0/0
8	Kellen Mond	QB	6-3	233	6/22/99	23	2	Texas A&M	San Antonio, Texas	W. (Min.) - '22	0/0/0/14
11	Donovan Peoples-Jones	WR	6-2	204	2/19/99	23	3	Michigan	Detroit, Mich.	D6 - '20	14/12/0/0
12	Michael Woods II	WR	6-1	204	3/19/00	22	R	Oklahoma	Magnolia, Texas	D6 - '22	7/0/0/7
13	Corey Bojorquez	P	6-0	217	9/13/96	26	5	New Mexico	Bellflower, Calif.	UFA (G.B.) - '22	14/0/0/0
16	Jaelon Darden	WR	5-8	175	1/14/99	23	2	North Texas	Houston, Texas	W. (T.B.) - '22	12/0/0/2*
18	David Bell	WR	6-1	212	12/14/00	22	R	Purdue	Indianapolis, Ind.	D3c - '22	13/3/0/1
19	Reggie Ragland	LB	6-2	252	9/23/93	29	7	Alabama	Madison, Ala.	FA - '22	1/0/0/1
20	Greg Newsome II	СВ	6-0	192	5/18/00	22	2	Northwestern	Chicago, III.	D1-'21	12/12/0/2
21	Denzel Ward	СВ	5-11	190	4/28/97	25	5	Ohio State	Macedonia, Ohio	D1b - '18	11/11/0/3
22	Grant Delpit	S	6-3	208	9/20/98	24	3	Louisiana State	Houston, Texas	D2 - '20	14/13/0/0
23	Martin Emerson Jr.	СВ	6-2	201	9/27/00	22	R	Mississippi State	Pensacola, Fla.	D3a - '22	14/6/0/0
24	Nick Chubb	RB	5-11	227	12/27/95	26	5	Georgia	Cedartown, Ga.	D2b - '18	14/14/0/0
25	Demetric Felton Jr.	RB	5-9	190	7/16/98	24	2	UCLA	Memphis, Ten.	D6 - '21	8/2/0/6
26	Greedy Williams	СВ	6-2	185	12/3/97	25	4	Louisiana State	Shreveport, La.	D2 - '19	8/0/0/1
27	Kareem Hunt	RB	5-11	216	8/6/95	27	6	Toledo	Willoughby, Ohio	FA - '19	14/0/0/0
30	D'Ernest Johnson	RB	5-10	208	2/27/96	26	4	South Florida	Immokalee, Fla.	FA - '19	12/0/0/2
31	Thomas Graham Jr.	СВ	5-11	197	6/26/99	23	1	Oregon	Rancho Cucamonga, Calif.	FA - '22	7/0/1/3
33	Ronnie Harrison Jr.	S	6-3	214	4/18/97	25	5	Alabama	Tallahassee, Fla.	Tr. (Jax) - '20	13/5/1/0
34	Jerome Ford	RB	5-10	210	9/12/99	23	R	Cincinnati	Tampa, Fla.	D5 - '22	10/0/0/0
37	D'Anthony Bell	S	6-1	211	10/17/96	26	R	West Florida	Covington, Ga.	FA - '22	13/1/0/1
38	A.J. Green	CB	6-2	198	6/9/98	24	2	Oklahoma State	DeSoto, Texas	FA - '21	14/1/0/0
40	Jermaine Carter Jr.	LB LB	6-0	265 222	1/14/95	27 23	5	Maryland West Virginia	Rockville, Md.	FA - '22	4/0/0/0
42	Tony Fields II	S	6-0 6-1	222	6/18/99	23 27	2	West Virginia	Las Vegas, Nev.	D5a - '21	14/3/0/0
43	John Johnson III Charley Hughlett	S LS	6-1 6-4	208 248	12/19/95	27 32	6 8	Boston College	Hyattsville, Md.	UFA (LAR) - '21 FA - '14	14/14/0/0
47 51	, ,	LS LB		248 235	5/16/90	32 26	8 4	Central Florida	Tampa, Fla. Sacramento, Calif	FA - '14 FA - '22	14/0/0/0
51 54	Jordan Kunaszyk Deion Jones	LB LB	6-3 6-1	235 227	10/15/96 11/4/94	26 28	4	California Louisiana State	Sacramento, Calif. New Orleans, La.		14/1/0/0 8/4/0/0
	Ben Stille	DT	6-1 6-4	300		28 25	R	Nebraska		Tr. (Atl.) - '22 FA - '22	
57 58	Ben Stille Isaiah Thomas	DI	6-4 6-5	300 266	11/12/97 12/3/98	25 24	R	Nebraska Oklahoma	Ashland, Neb. Tulsa. Okla.	FA - '22 D7a - '22	6/1/0/0* 9/0/1/4
58 65	Greg Mancz	C	6-5 6-4	200 310	4/23/98	24 30	к 7	Toledo	Cincinnati, Ohio	FA - '22	9/0/1/4 1/0/4/0*
66 66	Greg Mancz James Hudson III	T	6-4 6-5	310	4/23/92 5/13/99	30 23	2	Cincinnati	Toledo, Ohio	FA - '22 D4a - '21	1/0/4/0*
69	Chase Winovich	DE	6-3	251	3/13/99 4/19/95	23 27	4	Michigan	Jefferson Hills, Pa.	Tr. (N.E.) - '22	5/0/0/2
70	Drew Forbes	G	6-5	308	4/19/95 1/18/97	25	3	Southeast Missouri State	Bonne Terre, Mo.	W. (Det.) - 22	7/0/2/3*
71	Jedrick Wills Jr.	т	6-4	307	5/17/99	23	3	Alabama	Lexington, Ky.	D1 - '20	14/14/0/0
72	Hjalte Froholdt	G	6-5	310	8/20/96	26	4	Arkansas	Svendborg, Denmark	FA - '21	14/6/0/0
74	Chris Hubbard	т	6-4	295	4/23/91	31	9	UAB	Columbus, Ga.	UFA (Pit.) - '18	3/1/1/10
75	Joel Bitonio	G	6-4	320	10/11/91	31	9	Nevada	Long Beach, Calif.	D2 - '14	14/14/0/0
77	Wyatt Teller	G	6-4		11/21/94	28	5	Virginia Tech	Bealeton, Va.	Tr. (Buf.) - '19	12/12/0/2
78	Jack Conklin	Ť	6-6	308	8/17/94	28	7	Michigan State	Plainwell, Mich.	UFA (Ten.) - '20	12/12/0/2
84	Pharaoh Brown	TE	6-6	258	5/4/94	28	5	Oregon	Lyndhurst, Ohio	FA - '22	12/6/0/1*
85	David Njoku	TE	6-4	246	7/10/96	26	6	Miami (Fla.)	Cedar Grove, N.J.	D1c - '17	11/11/0/3
88	Harrison Bryant	TE	6-5	230	4/23/98	24	3	Florida Atlantic	Gray, Ga.	D4 - '20	14/6/0/0
90	Jadeveon Clowney	DE	6-5	255	2/14/93	29	9	South Carolina	Rock Hill, S.C.	UFA (Ten.) - '21	11/9/0/3
93	Tommy Togiai	DT	6-2	296	9/19/99	23	2	Ohio State	Pocatello, Idaho	D4b - '21	10/2/0/4
94	Alex Wright	DE	6-5	267	9/5/00	22	R	UAB	Elba, Ala.	D3b - '22	14/4/0/0
95	Myles Garrett	DE	6-4	272	12/29/95	26	6	Texas A&M	Arlington, Texas	D1a - '17	13/13/0/1
96	Jordan Elliott	DT	6-4	303	11/23/97	25	3	Missouri	Missouri City, Texas	D3a - '20	14/14/0/0
97	Perrion Winfrey	DT	6-4	290	8/15/00	22	R	Oklahoma	Maywood, III.	D4a - '22	10/0/0/4
99	Taven Bryan	DT	6-5	291	3/11/96	26	5	Florida	Casper, Wyo.	UFA (Jac.) - '22	13/13/0/1
Rese	erve/injured (15):										
5	Anthony Walker Jr. (quad, 9/25)	LB	6-1	235	8/8/95	27	6	Northwestern	Miami, Fla.	UFA (Ind.) - '21	3/3/0/0
9	Jakeem Grant Sr. (Achilles, 8/10)	WR	5-6	170	10/30/92	30	7	Texas Tech	Athens, Texas	UFA (Chi.) - '22	0/0/0/0
10	Anthony Schwartz (concussion, 12/7)	WR	6-0	186	9/5/00	22	2	Auburn	Pembroke Pines, Fla.	D3 - '21	11/1/0/1
17	Isaiah Weston (knee, 8/1)	WR	6-4	214	10/25/97	25	R	Northern Iowa	Albertville, Minn.	FA - '22	0/0/0/0
28	Jeremiah Owusu-Koramoah (foot, 12/13)	LB	6-2	221	11/4/99	23	2	Notre Dame	Hampton, Va.	D2 - '21	11/10/0/2
44	Sione Takitaki (knee, 12/7)	LB	6-1	238	6/8/95	27	4	Brigham Young	Fontana, Calif.	D3 - '19	12/8/0/0
50	Jacob Phillips (pectoral, 10/26)	LB	6-3	228	4/1/99	23	3	Louisiana State	Nashville, Tenn.	D3b - '20	7/4/0/0
52	Dawson Deaton (knee, 8/16)	G	6-1	306	5/6/99	23	R	Texas Tech	Frisco, Texas	D7b - '22	0/0/0/0
53	Nick Harris (knee, 8/16)	C	6-1	293	11/13/98	24	3	Washington	Inglewood, Calif.	D5 - '20	0/0/0/0
55	Ethan Pocic (knee, 11/22)	С	6-6	320	8/5/95	27	6	Louisiana State	Lemont, III.	UFA (Sea.) - '22	10/10/0/0
59	Joe Haeg (concussion, 10/29)	т	6-6	304	3/11/93	29	7	North Dakota State	Lake Shore, Minn.	FA - '22	1/0/1/5
61	Chris Odom (knee, 8/29)	DE	6-4	255	9/16/94	28	2	Arkansas State	Arlington, Texas	FA - '22	0/0/0/0
68	Michael Dunn (back, 11/19)	G	6-5	315	8/28/94	28	3	Maryland	Bethesda, Md.	FA - '20	8/2/0/1
81	Jesse James (biceps, 9/20)	TE	6-7	247	6/4/94	28	8	Penn State	Glassport, Penn.	FA - '22	2/0/0/0
91	Stephen Weatherly (knee, 8/6)	DE	6-5	265	3/19/94	28	7	Vanderbilt	Atlanta, Ga.	UFA (Den.) - '22	0/0/0/0
Dec	tice Sauge (16)										
	tice Squad (16):	W/D	E 40	100	2/26/06	24	•	Houston	Shrovoport I a	EA 100	0/0/0/0
15 17	Marquez Stevenson	WR WR	5-10 6-2		3/26/98	24 23	2	Houston	Shreveport, La.	FA - '22 FA - '22	
17 29	Daylen Baldwin Herb Miller	CB	6-2 6-1	212 201	11/24/99 11/11/97	23 25	R 2	Michigan Elorida Atlantic	Southfield, Mich.	FA - '22 FA - '22	1/0/0/0
29 36	Herb Miller Bubba Bolden	CB S	6-1 6-2	201	11/11/97 5/28/99	25 23	2 R	Florida Atlantic Miami (Fla.)	Miramar, Fla. Las Vegas, Nev.	FA - '22 FA - '22	4/0/0/0 0/0/0/0
30 41	John Kelly Jr.	RB	6-2 5-10	200	5/28/99 10/4/96	23 26	к 3	Tennessee	Detroit, Mich.	FA - 22 FA - '22	0/0/0/0
41	Mike Brown	S	6-2	208	4/7/99	20	R	Miami (Ohio)	Grand Rapids, Mich.	FA - '22	3/0/0/0
49	Storey Jackson	LB	6-2	225	4/8/98	23	R	Liberty	Kansas City, Kansas	FA - '22	0/0/0/0
-5 56	Tae Davis	LB	6-0	222	4/0/38 8/14/96	26	4	Chattanooga	Oxford, Ala.	FA - '22	2/0/0/0
64	Roderick Perry II	DT	6-1	304	12/3/97	25	R	Illinois	Raleigh, N.C.	FA - '22	1/0/2/0
67	Myron Cunningham	T	6-5	320	10/21/97	25	R	Arkansas	Warren, Ohio	FA - '22	0/0/0/0
79	Tyrone Wheatley Jr.	Ť	6-6	320	2/4/97	25	1	Stony Brook	Buffalo, N.Y.	FA - '22	0/0/0/0
82	Mike Harley Jr.	WR	5-10	180	12/13/97	25	R	Miami (Fla.)	Fort Lauderdale, Fla.	FA - '22	0/0/0/0
83	Zaire Mitchell-Paden	TE	6-5	257	8/20/99	23	R	Florida Atlantic	Rockville, Md.	FA - '22	0/0/0/0
86	Miller Forristall	TE	6-5	245	3/11/98	24	1	Alabama	Cartersville, Ga.	FA - '22	4/0/0/1
92	Sam Kamara	DE	6-0	272	12/21/97	25	2	Stony Brook	Carteret, N.J.	FA - '22	0/0/0/0
98	Isaac Rochell	DE	6-4	280	4/22/95	27	6	Notre Dame	McDonough, Ga.	FA - '22	6/1/0/1
					,, 00		-				=
Prac	tice Squad/injured (1):										
62	Will Holden	т	6-7	312	9/14/93	29	5	Vanderbilt	Green Cove Springs, Fla.	FA - '22	0/0/0/0

*Brown appeared in three games with Houston, Darden appeared in 12 games with Tampa Bay, Forbes appeared in one game with Detroit, Mancz appeared in one game with Buffalo, Stille appeared in one game with Miami

2022 ROSTER BY POSITION

	RTERBACKS (4)	POS	HT	WT	DOB	AGE		COLLEGE	HOMETOWN	HOW ACQ
7	Brissett, Jacoby	QB	6-4	235	12/11/92	30	7	N.C. State	Palm Beach Gardens, Fla.	UFA (Mia.) - '22
8 4	Mond, Kellen Watson, Deshaun	QB QB	6-3 6-3	217 223	6/22/99 9/14/95	23 27	2 6	Texas A&M Clemson	San Antonio, Texas Gainesville, Ga.	W. (Min.) - '22 Tr. (Hou.) - '22
-	Watson, Desnaun	QD	0-5	225	5/ 14/ 55	21	0	Cicilison	damesvine, da.	n. (nou.) - 22
RUN	INING BACKS (5)									
24	Chubb, Nick	RB	5-11	227	12/27/95	26	5	Georgia	Cedartown, Ga.	D2b - '18
25	Felton Jr., Demetric	RB	5-9	190	7/16/98	24	2	UCLA	Memphis, Ten.	D6-'21
34	Ford, Jerome	RB	5-10	210	9/12/99	23	R	Cincinnati	Tampa, Fla.	D5 - '22
27	Hunt, Kareem	RB	5-11	216	8/6/95	27	6	Toledo	Willoughby, Ohio	FA - '19
30	Johnson, D'Ernest	RB	5-10	208	2/27/96	26	4	South Florida	Immokalee, Fla.	FA - '19
	E RECEIVERS (8)		6.4	010	10 (14 (00		_	D	lastic secolity last	B0. 100
18 2	Bell, David Cooper, Amari	WR WR	6-1 6-1	212 211	12/14/00 6/17/94	22 28	R 8	Purdue Alabama	Indianapolis, Ind. Miami, Fla.	D3c - '22 Tr. (Dal.) - '22
16	Darden, Jaelon	WR	5-8	175	1/14/99	23	2	North Texas	Houston, Texas	W. (T.B.) - '22
* 12	Grant Sr., Jakeem	WR	5-6	170	10/30/92	30	7	Texas Tech	Athens, Texas	UFA (Chi.) - '22
11	Peoples-Jones, Donovan	WR	6-2	204	2/19/99	23	3	Michigan	Detroit, Mich.	D6 - '20
* 10	Schwartz, Anthony	WR	6-0	186	9/5/00	22	2	Auburn	Pembroke Pines, Fla.	D3 - '21
* 17	Weston, Isaiah	WR	6-4	214	10/25/97	25 22	R R	Northern Iowa	Albertville, Minn.	FA - '22
12	Woods II, Michael	WR	6-1	204	3/19/00	22	R	Oklahoma	Magnolia, Texas	D6 - '22
TIG	IT ENDS (4)									
84	Brown, Pharaoh	TE	6-6	258	5/4/94	28	5	Oregon	Lyndhurst, Ohio	FA - '22
88	Bryant, Harrison	TE	6-5	230	4/23/98	24	3	Florida Atlantic	Gray, Ga.	D4 - '20
* 81	James, Jesse	TE	6-7	247	6/4/94	28	8	Penn State	Glassport, Penn.	FA - '22
85	Njoku, David	TE	6-4	246	7/10/96	26	6	Miami (Fla.)	Cedar Grove, N.J.	D1c - '17
OFF										
UFF 75	ENSIVE LINEMEN (14) Bitonio, Joel	G	6-4	320	10/11/91	31	9	Nevada	Long Beach, Calif.	D2 - '14
78	Conklin, Jack	т	6-6	308	8/17/94	28	7	Michigan State	Plainwell, Mich.	UFA (Ten.) - '20
* 52	Deaton, Dawson	G	6-1	306	5/6/99	23	R	Texas Tech	Frisco, Texas	D7b - '22
* 68	Dunn, Michael	G	6-5	315	8/28/94	28	3	Maryland	Bethesda, Md.	FA - '20
70	Forbes, Drew	G	6-5	308	1/18/97	25	3	Southeast Missouri State	Bonne Terre, Mo.	W. (Det.) -'22
72	Froholdt, Hjalte	G	6-5	310	8/20/96	26	4	Arkansas	Svendborg, Denmark	FA - '22
* 59 * 53	Haeg, Joe Harris, Nick	т С	6-6 6-1	304 293	3/11/93 11/13/98	29 24	7 3	North Dakota State Washington	Lake Shore, Minn. Inglewood, Calif.	FA - '212 D5 - '20
74	Hubbard, Chris	т	6-4	295	4/23/91	31	9	UAB	Columbus, Ga.	UFA (Pit.) - '18
66	Hudson III, James	т	6-5	313	5/13/99	23	2	Cincinnati	Toledo, Ohio	D4a - '21
65	Mancz, Greg	С	6-4	310	4/23/92	30	7	Toledo	Cincinnati, Ohio	FA - '22
* 55	Pocic, Ethan	С	6-6	320	8/5/95	27	6	Louisiana State	Lemont, III.	UFA (Sea.) - '22
77	Teller, Wyatt	G	6-4	315	11/21/94	28	5	Virginia Tech	Bealeton, Va.	Tr. (Buf.) - '19
71	Wills Jr., Jedrick	т	6-4	307	5/17/99	23	3	Alabama	Lexington, Ky.	D1-'20
DEE	ENSIVE LINEMEN (12)									
99	Bryan, Taven	DT	6-5	291	3/11/96	26	5	Florida	Casper, Wyo.	UFA (Jac.) - '22
90	Clowney, Jadeveon	DE	6-5	255	2/14/93	29	9	South Carolina	Rock Hill, S.C.	UFA (Ten.) - '21
96	Elliott, Jordan	DT	6-4	303	11/23/97	25	3	Missouri	Missouri City, Texas	D3a - '20
95	Garrett, Myles	DE	6-4	272	12/29/95	26	6	Texas A&M	Arlington, Texas	D1a - '17
* 61	Odom, Chris	DE	6-4	255	9/16/94	28	2	Arkansas State	Arlington, Texas	FA - '22
57 58	Stille, Ben	DT DE	6-4 6-5	300 266	11/12/97 12/3/98	25 24	R R	Nebraska	Ashland, Neb. Tulsa, Okla.	FA - '22 D7a - '22
93	Thomas, Isaiah Togiai, Tommy	DT	6-2	200	9/19/99	24	2	Oklahoma Ohio State	Pocatello, Idaho	D4b - '21
* 91	Weatherly, Stephen	DE	6-5	265	3/19/94	28	7	Vanderbilt	Atlanta, Ga.	UFA (Den.) - '22
97	Winfrey, Perrion	DT	6-4	290	8/15/00	22	R	Oklahoma	Maywood, III.	D4a - '22
69	Winovich, Chase	DE	6-3	251	4/19/95	27	4	Michigan	Jefferson Hills, Pa.	Tr. (N.E.) - '22
94	Wright, Alex	DE	6-5	267	9/5/00	22	R	UAB	Elba, Ala.	D3b - '22
LINE 40	BACKERS (9) Carter Jr., Jermaine	LB	6-0	265	1/14/95	27	5	Maryland	Rockville, Md.	FA - '22
42	Fields II, Tony	LB	6-0	203	6/18/99	23	2	West Virginia	Las Vegas, Nev.	D5a - '21
54	Jones, Deion	LB	6-1	227	11/4/94	28	7	Louisiana State	New Orleans, La.	Tr. (Atl.) - '22
51	Kunaszyk, Jordan	LB	6-3	235	10/15/96	26	4	California	Sacramento, Calif.	FA - '22
* 28	Owusu-Koramoah, Jeremiah	LB	6-2	221	11/4/99	23	2	Notre Dame	Hampton, Va.	D2 - '21
* 50	Phillips, Jacob	LB	6-3	228	4/1/99	23	3	Louisiana State	Nashville, Tenn.	D3b - '20
19	Ragland, Reggie	LB	6-2	252	9/23/93	29	7 4	Alabama Bridham Yaund	Madison, Ala.	FA - '22
* 44 * 5	Takitaki, Sione Walker Jr., Anthony	LB LB	6-1 6-1	238 235	6/8/95 8/8/95	27 27	4 6	Brigham Young Northwestern	Fontana, Calif. Miami, Fla.	D3 - '19 UFA (Ind.) - '21
•	i i antor sin, i antorig			200	0, 0, 00		Ũ			0177 (iiidi) ==
DEF	ENSIVE BACKS (10)									
37	Bell, D'Anthony	S	6-1	211	10/17/96	26	R	West Florida	Covington, Ga.	FA - '22
22	Delpit, Grant	S	6-3	208	9/20/98	24	3	Louisiana State	Houston, Texas	D2 - '20
23 31	Emerson Jr., Martin Graham Jr., Thomas	CB CB	6-2 5-11	201 197	9/27/00 6/26/99	22 23	R 1	Mississippi State Oregon	Pensacola, Fla. Rancho Cucamonga, Calif.	D3a - '22 FA - '22
38	Green, A.J.	СВ	6-2	198	6/9/98	24	2	Oklahoma State	DeSoto, Texas	FA - '21
33	Harrison Jr., Ronnie	s	6-3	214	4/18/97	25	5	Alabama	Tallahassee, Fla.	Tr. (Jax) - '20
43	Johnson III, John	s	6-1	208	12/19/95	27	6	Boston College	Hyattsville, Md.	UFA (LAR) - '21
20	Newsome II, Greg	СВ	6-0	192	5/18/00	22	2	Northwestern	Chicago, III.	D1-'21
21	Ward, Denzel	СВ	5-11	190	4/28/97	25	5	Ohio State	Macedonia, Ohio	D1b - '18
26	Williams, Greedy	СВ	6-2	185	12/3/97	25	4	Louisiana State	Shreveport, La.	D2 - '19
enr	CIALISTS (2)									
3PE 13	CIALISTS (3) Bojorquez, Corey	Р	6-0	217	9/13/96	26	5	New Mexico	Bellflower, Calif.	UFA (G.B.) - '22
47	Hughlett, Charley	LS	6-4	248	9/13/98 5/16/90	32	8	Central Florida	Tampa, Fla.	FA - '14
3	York, Cade	ĸ	6-1	206	1/27/01	21	R	Louisiana State	McKinney, Texas	D4b - '22
-	, · · ·				, ,	-			·/ · · · ·	

2022 Cleveland Browns Weekly Release • Week 16, Game 155 • 29

2022 ROSTER BY EXPERIENCE

		<u>N0</u>	NAME	<u>P0S</u>	<u>ht</u>	<u>wt</u>	DOB	<u>AGE</u>	<u>EXP</u>	<u>COLLEGE</u>	HOMETOWN	HOW ACQ
9th Year (3)		75	Bitonio, Joel	G	6-4	320	10/11/91	31	9	Nevada	Long Beach, Calif.	D2 - '14
		90	Clowney, Jadeveon	DE _	6-5	255	2/14/93	29	9	South Carolina	Rock Hill, S.C.	UFA (Ten.) - '21
		74	Hubbard, Chris	т	6-4	295	4/23/91	31	9	UAB	Columbus, Ga.	UFA (Pit.) - '18
8th Year (3)		2	Cooper, Amari	WR	6-1	211	6/17/94	28	8	Alabama	Miami, Fla.	Tr. (Dal.) - '22
		47	Hughlett, Charley	LS	6-4	248	5/16/90	32	8	Central Florida	Tampa, Fla.	FA - '14
	*	81	James, Jesse	TE	6-7	247	6/4/94	28	8	Penn State	Glassport, Penn.	FA - '22
7th Year (8)		7	Brissett, Jacoby	QB	6-4	235	12/11/92	30	7	N.C. State	Palm Beach Gardens, Fla.	UFA (Mia.) - '22
		78	Conklin, Jack	т	6-6	308	8/17/94	28	7	Michigan State	Plainwell, Mich.	UFA (Ten.) - '20
	*	9	Grant Sr., Jakeem	WR	5-6	170	10/30/92	30	7	Texas Tech	Athens, Texas	UFA (Chi.) - '22
	*	59	Haeg, Joe	Т	6-6	304	3/11/93	29	7	North Dakota State	Lake Shore, Minn.	FA - '22
		54 65	Jones, Deion	LB C	6-1 6-4	227 310	11/4/94	28 30	7 7	Louisiana State Toledo	New Orleans, La.	Tr. (Atl.) - '22 FA - '22
		19	Mancz, Greg Ragland, Reggie	LB	6-4 6-2	252	4/23/92 9/23/93	29	7	Alabama	Cincinnati, Ohio Madison, Ala.	FA - 22 FA - '22
	*	91	Weatherly, Stephen	DE	6-5	265	3/19/94	28	7	Vanderbilt	Atlanta, Ga.	UFA (Den.) - '22
6th Year (7)		95	Garrett, Myles	DE	6-4	272	12/29/95	26	6	Texas A&M	Arlington, Texas	D1a - '17
••••••••••(•)		27	Hunt, Kareem	RB	5-11	216	8/6/95	27	6	Toledo	Willoughby, Ohio	FA - '19
		43	Johnson III, John	S	6-1	208	12/19/95	27	6	Boston College	Hyattsville, Md.	UFA (LAR) - '21
		85	Njoku, David	TE	6-4	246	7/10/96	26	6	Miami (Fla.)	Cedar Grove, N.J.	D1c - '17
	*	55	Pocic, Ethan	С	6-6	320	8/5/95	27	6	Louisiana State	Lemont, III.	UFA (Sea.) - '22
	*	5	Walker Jr., Anthony	LB	6-1	235	8/8/95	27	6	Northwestern	Miami, Fla.	UFA (Ind.) - '21
		4	Watson, Deshaun	QB	6-3	223	9/14/95	27	6	Clemson	Gainesville, Ga.	Tr. (Hou.) - '22
5th Year (8)		13	Bojorquez, Corey	Р	6-0	217	9/13/96	26	5	New Mexico	Bellflower, Calif.	UFA (G.B.) - '22
		84	Brown, Pharaoh	TE	6-6	258	5/4/94	28	5	Oregon	Lyndhurst, Ohio	FA - '22
		99 40	Bryan, Taven	DT	6-5	291	3/11/96	26	5 5	Florida	Casper, Wyo.	UFA (Jac.) - '22
		40 24	Carter Jr., Jermaine Chubb. Nick	LB RB	6-0 5-11	265 227	1/14/95 12/27/95	27 26	5 5	Maryland Georgia	Rockville, Md. Cedartown, Ga.	FA - '22 D2b - '18
		33	Harrison Jr., Ronnie	S	6-3	214	4/18/97	25	5	Alabama	Tallahassee, Fla.	Tr. (Jax) - '20
		77	Teller, Wyatt	G	6-4	315	11/21/94	28	5	Virginia Tech	Bealeton, Va.	Tr. (Buf.) - '19
		21	Ward, Denzel	СВ	5-11	190	4/28/97	25	5	Ohio State	Macedonia, Ohio	D1b - '18
4th Year (6)		72	Froholdt, Hjalte	G	6-5	310	8/20/96	26	4	Arkansas	Svendborg, Denmark	FA - '22
		30	Johnson, D'Ernest	RB	5-10	208	2/27/96	26	4	South Florida	Immokalee, Fla.	FA - '19
		51	Kunaszyk, Jordan	LB	6-3	235	10/15/96	26	4	California	Sacramento, Calif.	FA - '22
	*	44	Takitaki, Sione	LB	6-1	238	6/8/95	27	4	Brigham Young	Fontana, Calif.	D3 - '19
		26 69	Williams, Greedy Winovich, Chase	CB DE	6-2 6-3	185 251	12/3/97 4/19/95	25 27	4 4	Louisiana State Michigan	Shreveport, La. Jefferson Hills, Pa.	D2 - '19 Tr. (N.E.) - '22
										-	·	
3rd Year (9)		88	Bryant, Harrison	TE	6-5	230	4/23/98	24	3	Florida Atlantic	Gray, Ga.	D4 - '20
	*	22 68	Delpit, Grant Dunn, Michael	S G	6-3 6-5	208 315	9/20/98	24 28	3 3	Louisiana State Maryland	Houston, Texas Bethesda, Md.	D2 - '20 FA - '20
		96	Elliott, Jordan	DT	6-4	303	8/28/94 11/23/97	28 25	3	Missouri	Missouri City, Texas	D3a - '20
		70	Forbes, Drew	G	6-5	308	1/18/97	25	3	Southeast Missouri State	Bonne Terre, Mo.	W. (Det.) -'22
	*	53	Harris, Nick	С	6-1	293	11/13/98	24	3	Washington	Inglewood, Calif.	D5 - '20
		11	Peoples-Jones, Donovan	WR	6-2	204	2/19/99	23	3	Michigan	Detroit, Mich.	D6 - '20
	*	50	Phillips, Jacob	LB	6-3	228	4/1/99	23	3	Louisiana State	Nashville, Tenn.	D3b - '20
		71	Wills Jr., Jedrick	т	6-4	307	5/17/99	23	3	Alabama	Lexington, Ky.	D1-'20
2nd Year (11)		16	Darden, Jaelon	WR	5-8	175	1/14/99	23	2	North Texas	Houston, Texas	W. (T.B.) - '22
		25	Felton Jr., Demetric	RB	5-9	190	7/16/98	24	2	UCLA	Memphis, Ten.	D6 - '21
		42 38	Fields II, Tony	LB CB	6-0 6-2	222 198	6/18/99	23 24	2 2	West Virginia Oklahoma State	Las Vegas, Nev.	D5a - '21 FA - '21
		38 66	Green, A.J. Hudson III, James	Т	6-2 6-5	313	6/9/98 5/13/99	24	2	Cincinnati	DeSoto, Texas Toledo, Ohio	D4a - '21
		8	Mond, Kellen	QB	6-3	217	6/22/99	23	2	Texas A&M	San Antonio, Texas	W. (Min.) - '22
		20	Newsome II, Greg	СВ	6-0	192	5/18/00	22	2	Northwestern	Chicago, III.	D1-'21
	*	61	Odom, Chris	DE	6-4	255	9/16/94	28	2	Arkansas State	Arlington, Texas	FA - '22
	*	28	Owusu-Koramoah, Jeremiah	LB	6-2	221	11/4/99	23	2	Notre Dame	Hampton, Va.	D2 - '21
		10	Schwartz, Anthony	WR	6-0	186	9/5/00	22	2	Auburn	Pembroke Pines, Fla.	D3 - '21
	*	10			6-2	296	9/19/99	23	2	Ohio State	Pocatello, Idaho	D4b - '21
	*	93	Togiai, Tommy	DT	0-2							
1st Year (1)	*		Togiai, Tommy Graham Jr., Thomas	DT CB	5-11	197	6/26/99	23	1	Oregon	Rancho Cucamonga, Calif.	FA - '22
1st Year (1) Rookie (12)	*	93 31 37	Graham Jr., Thomas Bell, D'Anthony	CB S	5-11 6-1	211	10/17/96	26	R	West Florida	Covington, Ga.	FA - '22
.,		93 31 37 18	Graham Jr., Thomas Bell, D'Anthony Bell, David	CB S WR	5-11 6-1 6-1	211 212	10/17/96 12/14/00	26 22	R R	West Florida Purdue	Covington, Ga. Indianapolis, Ind.	FA - '22 D3c - '22
.,	*	93 31 37 18 52	Graham Jr., Thomas Bell, D'Anthony Bell, David Deaton, Dawson	CB S WR G	5-11 6-1 6-1 6-1	211 212 306	10/17/96 12/14/00 5/6/99	26 22 23	R R R	West Florida Purdue Texas Tech	Covington, Ga. Indianapolis, Ind. Frisco, Texas	FA - '22 D3c - '22 D7b - '22
.,		93 31 37 18 52 23	Graham Jr., Thomas Bell, D'Anthony Bell, David Deaton, Dawson Emerson Jr., Martin	CB S WR G CB	5-11 6-1 6-1 6-1 6-2	211 212 306 201	10/17/96 12/14/00 5/6/99 9/27/00	26 22 23 22	R R R R	West Florida Purdue Texas Tech Mississippi State	Covington, Ga. Indianapolis, Ind. Frisco, Texas Pensacola, Fla.	FA - '22 D3c - '22 D7b - '22 D3a - '22
.,		93 31 37 18 52	Graham Jr., Thomas Bell, D'Anthony Bell, David Deaton, Dawson	CB S WR G	5-11 6-1 6-1 6-1	211 212 306	10/17/96 12/14/00 5/6/99	26 22 23	R R R	West Florida Purdue Texas Tech	Covington, Ga. Indianapolis, Ind. Frisco, Texas	FA - '22 D3c - '22 D7b - '22
.,		93 31 37 18 52 23 34	Graham Jr., Thomas Bell, D'Anthony Bell, David Deaton, Dawson Emerson Jr., Martin Ford, Jerome	CB S WR G CB RB	5-11 6-1 6-1 6-2 5-10	211 212 306 201 210	10/17/96 12/14/00 5/6/99 9/27/00 9/12/99	26 22 23 22 23	R R R R	West Florida Purdue Texas Tech Mississippi State Cincinnati	Covington, Ga. Indianapolis, Ind. Frisco, Texas Pensacola, Fla. Tampa, Fla.	FA - '22 D3c - '22 D7b - '22 D3a - '22 D5 - '22
.,		93 31 37 18 52 23 34 57	Graham Jr., Thomas Bell, D'Anthony Bell, David Deaton, Dawson Emerson Jr., Martin Ford, Jerome Stille, Ben	CB S WR G CB RB DT	5-11 6-1 6-1 6-2 5-10 6-4	211 212 306 201 210 300	10/17/96 12/14/00 5/6/99 9/27/00 9/12/99 11/12/97	26 22 23 22 23 23 25	R R R R R	West Florida Purdue Texas Tech Mississippi State Cincinnati Nebraska	Covington, Ga. Indianapolis, Ind. Frisco, Texas Pensacola, Fla. Tampa, Fla. Ashland, Neb.	FA - '22 D3c - '22 D7b - '22 D3a - '22 D5 - '22 FA - '22
.,	*	93 31 37 18 52 23 34 57 58	Graham Jr., Thomas Bell, D'Anthony Bell, David Deaton, Dawson Emerson Jr., Martin Ford, Jerome Stille, Ben Thomas, Isaiah	CB S WR G CB RB DT DE	5-11 6-1 6-1 6-2 5-10 6-4 6-5	211 212 306 201 210 300 266	10/17/96 12/14/00 5/6/99 9/27/00 9/12/99 11/12/97 12/3/98	26 22 23 22 23 25 24	R R R R R R R	West Florida Purdue Texas Tech Mississippi State Cincinnati Nebraska Oklahoma	Covington, Ga. Indianapolis, Ind. Frisco, Texas Pensacola, Fla. Tampa, Fla. Ashland, Neb. Tulsa, Okla.	FA - '22 D3c - '22 D7b - '22 D3a - '22 FA - '22 FA - '22 FA - '22 FA - '22 D7a - '22 D4a - '22
.,	*	 93 31 37 18 52 23 34 57 58 17 97 12 	Graham Jr., Thomas Bell, D'Anthony Bell, David Deaton, Dawson Emerson Jr., Martin Ford, Jerome Stille, Ben Thomas, Isaiah Weston, Isaiah Winfrey, Perrion Woods II, Michael	CB S WR G CB RB DT DE WR DT WR	5-11 6-1 6-1 6-2 5-10 6-4 6-5 6-4 6-4 6-1	211 212 306 201 210 300 266 214 290 204	10/17/96 12/14/00 5/6/99 9/27/00 9/12/99 11/12/97 12/3/98 10/25/97 8/15/00 3/19/00	26 22 23 22 23 25 24 25 22 22 22	R R R R R R R R R R	West Florida Purdue Texas Tech Mississippi State Cincinnati Nebraska Oklahoma Oklahoma Oklahoma	Covington, Ga. Indianapolis, Ind. Frisco, Texas Pensacola, Fla. Tampa, Fla. Ashland, Neb. Tulsa, Okla. Albertville, Minn. Maywood, III. Magnolia, Texas	FA - '22 D3c - '22 D7b - '22 D3a - '22 FA - '22 FA - '22 FA - '22 FA - '22 D4a - '22 D4a - '22
.,	*	 93 31 37 18 52 23 34 57 58 17 97 	Graham Jr., Thomas Bell, D'Anthony Bell, David Deaton, Dawson Emerson Jr., Martin Ford, Jerome Stille, Ben Thomas, Isaiah Weston, Isaiah Winfrey, Perrion	CB S WR G CB RB DT DE WR DT	5-11 6-1 6-1 6-2 5-10 6-4 6-5 6-4 6-4	211 212 306 201 210 300 266 214 290	10/17/96 12/14/00 5/6/99 9/27/00 9/12/99 11/12/97 12/3/98 10/25/97 8/15/00	26 22 23 22 23 25 24 25 22	R R R R R R R R	West Florida Purdue Texas Tech Mississippi State Cincinnati Nebraska Oklahoma Northern Iowa Oklahoma	Covington, Ga. Indianapolis, Ind. Frisco, Texas Pensacola, Fla. Tampa, Fla. Ashland, Neb. Tulsa, Okla. Albertville, Minn. Maywood, III.	FA - '22 D3c - '22 D7b - '22 D3a - '22 FA - '22 FA - '22 FA - '22 FA - '22 D7a - '22 D4a - '22

* Denotes player on a reserve list

Walver	Jaelon Darden (T.B.) Drev Forbes (Det.) Kellen Mond (Min.)							
Trade	Amari Cooper (Dal.) Deion Jones (At:) Deshaun Watson (Hou.) Chase Winovich (N.E.)		Ronnie Harrison Jr. (Jax)	Wyatt Teller (Buf.)				
Street Free Agent	Pharaoh Brown Jermanne Carrer Jr. Jermanne Carrer Jr. Thomas Graham Jr. *Jose Jammes *Jeses Jammes dreg Mancz Greg Mancz Chits Odom Ben Stile	A.J. Green	*Michael Dunn	Kareem Hunt			Charley Hughlett	
Undrafted Free Agent	D'Anthony Bell *Isalah Weston			D'Ernest Johnson				
Unrestricted Free Agent	Jacoby Brissett (Mia.) Corey Bolorquez (G.B.) Taven Bryan (J.ac.) *Jakeem Gant Sr. (Ch.) *Stephen Weatherly (Den.) *Stephen Weatherly (Den.)	Jadeveon Clowney (Ten.) John Johnson III (LAR) *Anthony Walker Jr. (Ind.)	Jack Conklin (Ten.)		Chris Hubbard (Pit.)			
7th Round Pick	salah Thomas • Dawson beaton						_	
6th Round Pick	Michael Woods	Demetric Felton Jr.	Donovan Peoples-Jones					
5th Round Pick	Jerome Ford	Tony Fields II	*Nick Harris					
4th Round Pick	Pertion Winfrey Cade York	James Hudson III Tommy Toglai	Harrison Bryant					
3rd Round Pick	Martin Emerson Jr. Alex Wright David Bell	*Anthony Schwartz	Jordan Elliott *Jacob Phillips	*Sione Talkitalki				
2nd Round Pick		*Jeremiah Owusu-Koramoah	Grant Deipit	Greedy Williams	Nick Chubb		Joel Bitonio	e list
1st Round Pick		Greg Newsome II	Jedrick Wills Jr.		Denzel Ward	Myles Garrett David Njoku		* Denotes player on a reserve list
YEAR	2022	2021	2020	2019	2018	2017	2014	* Denot

Roster breakdowm: 30 draft picks (5 first round picks. 5 2nd round picks, 7 3rd round picks, 5 4th round picks, 3 5th round picks, 2 7th round picks). 29 free agents (11 unrestricted free agents, 3 undrafted free agents, 15 street free agents). 6 vial waivers.

HOW THE 2022 BROWNS WERE BUILT

OFFENSE

WR	2 Amari Cooper	25 Demetric Felton Jr.	12 Michael Woods II	
LT	71 Jedrick Wills Jr.	66 James Hudson III		
LG	75 Joel Bitonio	70 Drew Forbes		
С	72 Hjalte Froholdt	65 Greg Mancz		
RG	77 Wyatt Teller			
RT	78 Jack Conklin	74 Chris Hubbard		
TE	85 David Njoku			
WR	11 Donovan Peoples-Jones	18 David Bell	16 Jaelon Darden	
QB	4 Deshaun Watson	7 Jacoby Brissett	8 Kellen Mond	
RB	24 Nick Chubb	27 Kareem Hunt	30 D'Ernest Johnson	34 Jerome Ford
TE	88 Harrison Bryant	84 Pharaoh Brown		
DEEF	ENSE			
DE	95 Myles Garrett	<u>58</u> <u>Isaiah Thomas</u>	69 Chase Winovich	
DT	96 Jordan Elliott	93 Tommy Togiai	57 Ben Stille	
DT				
DT	99 Taven Bryan	97 Perrion Winfrey		
DE	99 Taven Bryan (90 Jadeveon Clowney)	97 Perrion Winfrey 94 Alex Wright		
	•	-		
DE	(90 Jadeveon Clowney)	94 Alex Wright		
DE WILL	(90 Jadeveon Clowney) 51 Jordan Kunaszyk	<u>94</u> <u>Alex Wright</u> 40 Jermaine Carter Jr.		
DE WILL MIKE	(90 Jadeveon Clowney) 51 Jordan Kunaszyk 54 Deion Jones	<u>94</u> <u>Alex Wright</u> 40 Jermaine Carter Jr.	38 A.J. Green	
DE WILL MIKE SAM	 (90 Jadeveon Clowney) 51 Jordan Kunaszyk 54 Deion Jones 42 Tony Fields II 	<u>94</u> <u>Alex Wright</u> 40 Jermaine Carter Jr. 19 Reggie Ragland		
DE WILL MIKE SAM CB	 (90 Jadeveon Clowney) 51 Jordan Kunaszyk 54 Deion Jones 42 Tony Fields II 21 Denzel Ward 	94 <u>Alex Wright</u> 40 Jermaine Carter Jr. 19 Reggie Ragland 26 Greedy Williams	38 A.J. Green	

SPECIAL TEAMS

FS

Р	13 Corey Bojorquez
Κ	3 Cade York
н	13 Corey Bojorquez
KR	34 Jerome Ford
PR	11 Donovan Peoples-Jones
LS	47 Charley Hughlett

43 John Johnson III

Rookies are underlined Injured players are in [brackets]

PRONUNCIATION GUIDE

37 D'Anthony Bell

Joel Bitonio	buh-TONE-ee-oh	Greg Mancz	MANTS
Corey Bojorquez	boh-HOR-kez	David Njoku	nuh-JOE-koo
Jadeveon Clowney	JUH-deh-VEE-uhn	Jeremiah Owusu-Koramoah	oh-WOO-sue COR-ah-MO-uh
Demetric Felton	duh-ME-trick	Ben Stille	still-EE
Hjalte Froholdt	YELL-duh FRO-holt	Tommy Togiai	TOE-ghee-eye
Charley Hughlett	HEW-lit	Perrion Winfrey	PAIR-ee-ahn
Jordan Kunaszyk	kuh-NAW-shick		

2022 PARTICIPATION CHART

E Week ite ipponent	1 9/11 at CAR	2 9/18 Nyj	3 9/22 PIT	4 10/2 at ATL	5 10/9 LAC	6 10/16 NE	7 10/23 at BAL	8 10/31 CIN	10 11/13 at MIA	11 11/20 at BUF	12 11/27 TB	13 12/4 at HOU	14 12/11 at CIN	15 12/18 BAL	16 12/24 No	17 1/1 at WAS	18 1/8 at PIT	GP	GS	DNP I
en, Dakota Idwin, Daylen II, D'Anthony II, David	PS PS SUB WR	PS PS SUB SUB	PS PS SUB SUB	PS PS SUB SUB	SUB PS SUB SUB	SUB PS SUB SUB	SUB PS SUB SUB	SUB PS SUB WR	PS PS S SUB	PS PS IA SUB	Signed PS SUB SUB	by DEN- 11, PS SUB WR	PS SUB SUB	SUB SUB IA				4 1 13 13	U 0 1 3	0
tonio, Joel jorquez, Corey Iden, Bubba issett, Jacoby	LG SUB <mark>Not on 1</mark> OB	LG SUB <mark>eam</mark> QB	lg SUB QB	lg SUB QB	LG SUB QB	LG SUB QB	lg SUB QB	LG SUB OB	LG SUB OB	LG SUB OB	LG SUB PS OB	LG SUB PS SUB	LG SUB PS SUB	LG SUB PS SUB				14 14 0 14	14 0 0 12	0 0 0
own, Mike own, Pharaoh* yan, Taven	Not on 1 Not on 1 DT	leam Team DT	ΠΤ	IA TE	TE DT TE	TE DT TE	SUB DT TE	QB PS SUB DT	OB PS TE DT TE	QB SUB SUB DT	QB PS SUB DT	SUB SUB TE DT	SUB SUB SUB DT	SUB PS SUB DE				3 12 13 14	0 6 13 6	Ŭ O O
ant, Harrison ter Jr., Jermaine Jbb, Nick wney, Jadaveon	SUB <mark>Not on 1</mark> RB DE	TE leam RB DE	SÜB RB IA	TE PS RB IA	TE PS RB DE	TE PS RB IA	TE PS RB DE	SÜB PS RB SUB	TE SUB RB DE	ŠUB SUB RB DE	SÚB SUB RB DE	SÜB PS RB DE	SÜB PS RB DE	ŠŪB SUB RB SUB				14 4 14 11	6 0 14 9	0 0 0
klin, Jack per, Amari ningham, Myron	IA WR Not on	IA WR	RT WR	RT WR	RT WR	RT WR	RT WR	RT WR	RT WR	RT WR	RT WR	RT WR PS	RT WR PS	RT WR PS				11 12 14 0	12 14 0	0 0 0
den, Jaelon* is, Tae ison, Tyeler	Not on 1 Not on 1 Not on 1	leam leam				PS	PS	PS	PS	Signe	d by LAC- 1	PS	IA SUB	IA SUB				12 2 0	0 0 0	0 0 0
ton, Dawson bit, Grant bs, Joshua n, Michael	<mark>IR-R on</mark> SS DNP SUB	8/16 SS DNP SUB	SS DNP OL	SS DNP SUB	SS DNP SUB	SS DNP SUB	SS DNP SUB	SS DNP OL	SUB DNP IA	S DNP IR-R (S DNP W In 11/19	S aived on 11,	55 28	SS				0 14 0 8	0 13 0 2	0 0 11 0
ott, Jordan Prson Jr., Martin on Jr., Demetric	DT SUB SUB	DT SUB SUB	DT SUB IA	DT SUB SUB	DT SUB IA	DT CB IA	DT CB SUB	DT CB SUB	DT SUB IA	DT CB IA	DT CB TA	DT SUB SUB	DT CB WR	DT SUB WR				14 14 8	14 6 2	0 0 0
ds II, Tony bes, Drew* I, Jerome	SUB Not on SUB	SUB eam SUB	SUB	SUB SUB <mark>IR</mark> -	SUB IA R on 10/4	SUB IA	SÜB DNP	SUB SUB	SUB SUB SUB	SUB IA SUB	SAM SUB SUB	SAM SUB SUB	SUB SUB SUB	SAM SUB SUB				14 7 10	3 0 0	0 2 0
istall, Miller Ioldt, Hjalte rett, Myles nam Jr., Thomas	PS SUB DE Not Un Tea	PS SUB DE SUB	SUB SUB DE SUB	SUB SUB IA SUB	IA SUB DE SUB	PS SUB DE PS	PS RG DE PS	SUB RG DE SUB	SUB SUB DE IA	PS SUB DE SUB	PS C DE SUB	PS C DE IA	PS C DE DNP	PS C DE IA				4 14 13 7	U 6 13 N	0 0 0 1
it Sr., Jakeem ison, Cyril en, A.J.	IR-R on Not on 1 SUB	8/10	SUB		SUB	SUB	SUB	SUB		eased on 1 CB		SUB	SUB	SUB				0 0 14	0 0 1	0 0 0
g, Joe ey Jr., Mike ris, Nick rison k. Bannia	DNP PS <u>LR-R on</u>	PS 8/16	IA PS	SUB IA PS	IA PS	IA PS	PS	on 10/29 PS	PS	PS	PS	PS	PS	PS				1 0 0 12	0 0 0	1 0 0 1
ison Jr., Ronnie man, Brock len, Will bard, Chris	S PS Not on 1 IA	S PS Ieam IA	DNP PS IA	SUB PS IA	DB PS IA	SUB PS IA	S PS IA	SUB PS <mark>Rei</mark> IA	S eased on 11 DNP	SUB 1/7 SUB	SUB	SUB PS/IR SUB	SUB	SUB				13 0 0 3	0 0 1	
son İII, James hlett, Charlie t, Kareem	RT SUB SUB	rt SUB SUB	SUB SUB SUB	SUB SUB SUB	SUB SUB SUB	SUB SUB SUB	SUB SUB SUB	SUB SUB SUB	SUB SUB SUB	SUB SUB SUB	SÜB SUB SUB	SUB SUB SUB	SUB SUB SUB	SUB SUB SUB				14 14 14	2 0 0	
es, Jesse ison, D'Ernest ison III, John 1, Shaun	SUB IA FS PS	SUB <mark>IR-</mark> IA FS PS	R on 9/20 SUB FS	SUB FS by LAR- 9/1	SUB FS	SUB FS	SUB FS	SUB FS	SUB FS	SUB FS	SUB S	SUB S	SUB FS	SUB FS				2 12 14	0 0 14 0	0 0 0
, Snaun is, Deion ara, Sam į Jr., John		leam/IR-R leam PS	on 9/1 PS	PS	PS PS	PS PS	SUB PS PS	MIKE PS PS	MIKE PS PS	SUB PS PS	SUB PS PS	SUB PS PS	MIKE PS PS	MIKE PS PS				8 0 0	4 0 0	0 0 0
aszyk, Jordan iunte III, Richard cz, Greg*	SUB IA Not on	SUB IA eam	SUB IA	SUB SUB	SUB PS	SUB PS <mark>Rele</mark>	SUB ased on Il	SUB //19	SUB	SUB	SUB DNP	SUB DNP	SUB DNP	WILL DNP				14 1 1	1 0 0	0 0 4
edith, Jordan er, Herb hell-Paden, Zaire d, Kell <u>e</u> n	Not on 1 SUB PS TA	eam PS PS IA PS	PS PS TA	PS PS IA PS CB	PS PS IA	SUB PS IA	SUB PS IA	SUB PS IA	PS PS PS IA	PS <mark>Rei</mark> PS PS IA	eas <mark>ed on 1</mark> PS PS IA	PS PS IA	PS PS IA	PS PS IA				0 4 0 0	0 0 0	0 0 0
re Jr., David some II, Greg su, David	IA PS CB TE	PS CB TE	PS IA PS CB TE	PS CB TE	PS <mark>Rele</mark> CB TE	ased on 10 CB TE	/13 CB TE	CB	CB	IA TE	IA TE	CB	CB	CB				Ŭ 12 11	Ö 12 11	0 0 0
isah, Elijah n, Chris su-Koramoah, Jeremi		8/29 WILL	WILL	WILL WR	WILL	i on 10/10 SUB SUB	WILL WR	IA WR	IA WR	WILL	WILL	WILL		-R on 12/1				0 0 11	0 0 10 12	0 0 0
lles-Jones, Donovan y II, Roderick ips, Jacob c, Ethan	n WR PS SUB C	WR DNP SUB C	WR PS SUB C	DNP MIKE C	SUB PS MIKE C	PS MIKE C	PS	PS R-R on 10/a C	SUB	WR PS DTR-R	WR PS on 11/22	WR PS	WR PS	WR PS				14 1 7 10	12 0 4 10	0 2 0
and, Reggie Iell, Isaac ers, Chester	SUB Not Un lea	eam PS am PS	SUB SUB	DE PS	SUB SUB	SUB SUB	IA PS		aived on 11 PS			PS eased on 11,	IA PS 28	SUB PS				163	0 1 0	0 0 0
en, Josh vartz, Anthony e, Ben* taki, Ciene		PS SUB leam	PS SUB	PS SUB	SUB	l on 10/10 SUB	IA	SUB	SUB	WR SUB SAM	SUB SUB MIKE		R-R on 12/7 SUB					0 11 6 12	0 1 1 8	0 0 0
aki, Sione ır, Alex r, Wyatt nas, Isaiah	SUB PS RG IA	SUB PS <mark>Rele</mark> RG SUB	SAM ased on 9/i RG DNP	SAM 20 RG SUB	SUB RG SUB	SAM Rg SUB	SUB IA SUB	SAM IA SUB	SAM RG SUB	RG	RG SUB	RG	IR-R on 12/ RG SUB	RG				12 0 12 9	0 12 0	0 0 1
ai, Tommy ær Jr., Anthony 1. Denzel	SUB MIKE CB	SUB MIKE CB	SUB	DŤ {-R on 9/24 CB	SUB	DT IA	SUB SUB IA	SÜB	SŬB CB	ŜŬB CB	IA CB	IA CB	IA CB	IA CB				10 3 11	2 3 11	
son, Deshaun therly, Stephen ver, Curtis	Suspen IR-R on Not on 1 IR-P on	eam		<u>DNP</u> Re	eased on	10/4						QB	QB	QB				3 0 3	3 0 0 0	0 0 1 0
ton, Isaiah atley Jr., Tyrone ams, Greedy 5 Jr., Jedrick	IR-R on Not on 1 IR-R on	leam	PS IT	PS IT	PS IT	PS SUB LT	PS SUB IT	PS SUB IT	PS SUB IT	PS SUB IT	PS SUB LT	PS SUB IT	PS IA IT	PS SUB IT				U 0 8 14	U 0 0 14	U 0 0
frey, Perrion ovich, Chase ods II, Michael	SUB SUB IA SUB	IA	LT SUB R on 9/20 TA DE	SUB IA DE	ŠUB IA	SUB SUB DE	SUB SUB SUB	LT IA SUB SUB	LT IA SUB SUB	IA SUB SUB SUB	SUB IA IA SUB	SUB SUB IA	ŠUB IA SUB	SUB SUB SUB SUB SUB				10 5 7	0 0 0	Ŭ O O
ght, Alex k, Cade	SÚB SUB	SÚB SUB	DÉ SUB	DÉ SUB	SÚB SUB	DË SUB	SUB SUB	SÜB SUB	SÜB SUB	ŠŬB SUB	SÚB SUB	SÚB SUB	ŠŬB SUB	ŠŬB K				14 14	4 0	Ŭ O

*: Brown appeared in three games with Houston, Darden appeared in 12 games with Tampa Bay, Forbes appeared in one game with Detroit, Mancz appeared in one game with Buffalo, Stille appeared in one game with Miami.

	2022 TRANSACTIONS
Jan. 10	Signed TE Miller Forristall to the Reserve/Future list. Signed G Hjalte Froholdt to the Reserve/Future list. Signed TE Nick Guggemos to the Reserve/Future list. Signed CB Nate Meadors to the Reserve/Future list. Signed G David Moore to the Reserve/Future list. Signed FB Johnny Stanton IV to the Reserve/Future list. Signed T Alex Taylor to the Reserve/Future list. Signed DE Curtis Weaver to the Reserve/Future list.
Jan. 11	Signed K Chris Blewitt to the Reserve/Future list. Signed LB Willie Harvey Jr. to the Reserve/Future list. Signed T Elijah Nkansah to the Reserve/Future list.
Jan. 13	Signed CB Herb Miller to the Reserve/Future list.
Jan. 19	Signed RB John Kelly Jr. to the Reserve/Future list.
Feb. 1	Signed P Joseph Charlton to the Reserve/Future list.
March 7	Designated TE David Njoku as franchise player. Tendered WR Ja'Marcus Bradley as exclusive rights free agent. Tendered G Michael Dunn as exclusive rights free agent. Tendered OL Blake Hance as exclusive rights free agent.
March 14	Tendered restricted free agent RB D'Ernest Johnson. Terminated contract of WR Jarvis Landry.
March 15	Terminated contract of C JC Tretter.
March 16	Traded 2022 5th round pick and 2022 6th round pick to Dallas for WR Amari Cooper and 2022 6th round pick. Traded LB Mack Wilson Sr. to New England for DE Chase Winovich. Agreed to terms with unrestricted free agent DT Taven Bryan. Agreed to terms with unrestricted free agent WR Jakeem Grant Sr. Agreed to terms with T Chris Hubbard. Agreed to terms with LB Anthony Walker Jr.
March 17	Terminated contract of TE Austin Hooper.
March 20	Traded 2022 1st, 2022 4th, 2023 1st, 2023 3rd, 2024 1st and 2024 4th round picks to Houston for QB Deshaun Watson and 2024 6th round pick. Traded QB Case Keenum to Buffalo for 2022 7th round pick.
March 25	Signed unrestricted free agent QB Jacoby Brissett.
April 4	Signed unrestricted free agent P Corey Bojorquez.
April 5	Re-signed unrestricted free agent K Chase McLaughlin.
April 6	Signed unrestricted free agent C Ethan Pocic.
April 12	Re-signed unrestricted free agent S Ronnie Harrison Jr.
April 13	Signed T Blake Hance as exclusive rights free agent.
April 14	Signed unrestricted free agent QB Joshua Dobbs.
April 18	Re-signed unrestricted free agent DT Sheldon Day. Signed unrestricted free agent DE Stephen Weatherly Signed WR Ja'Marcus Bradley as exclusive rights free agent. Signed G Michael Dunn as exclusive rights free agent.

	2022 TRANSACTIONS
April 20	Signed unrestricted free agent DE Isaac Rochell.
	Signed WR Javon Wims. Signed CB Denzel Ward to 5-year contract extension.
April 29	Traded 2022 2nd round pick to Houston for 2022 3rd, 4th and 4th round picks.
	Drafted CB Martin Emerson Jr. with the 68th overall pick.
	Drafted DE Alex Wright with the 78th overall pick. Drafted WR David Ball with the 89th overall pick
	Drafted WR David Bell with the 99th overall pick.
April 30	Traded 2022 4th round pick to Minnesota for 2022 5th round pick and 2023 4th round pick. Traded SP Trav Lill to Parse for 2022 5th round pick
	Traded CB Troy Hill to Rams for 2023 5th round pick. Drafted DT Perrion Winfrey with the 108th overall pick.
	Drafted K Cade York with the 124th overall pick
	Drafted RB Jerome Ford with the 156th overall pick.
	Drafted WR Michael Woods with the 202nd overall pick.
	Drafted DE Isaiah Thomas with the 223rd overall pick.
	Drafted OL Dawson Deaton with the 246th overall pick.
May 2	Waived K Chris Blewitt.
nay L	Waived K Chase McLaughlin.
	Signed TE Marcus Santos-Silva.
May 12	Signed CB Martin Emerson Jr.
	Signed DE Alex Wright.
	Signed WR David Bell.
	Signed RB Jerome Ford.
	Signed WR Michael Woods II. Signed DE Isaiah Thomas.
	Signed G Dawson Deaton.
	Signed o Bawson Beaton.
May 13	Signed S D'Anthony Bell.
	Signed CB Junior Faulk.
	Signed WR Mike Harley Jr. Signed WR Travell Harris.
	Signed C Brock Hoffman.
	Signed CB Shaun Jolly.
	Signed LB Silas Kelly.
	Signed DT Glen Logan.
	Signed TE Zaire Mitchell-Paden.
	Signed DT Roderick Perry II.
	Signed T Ben Petrula.
	Signed WR Isaiah Weston. Waived RB Tre Harbison with non-football injury.
May 15	Signed QB Felix Harper.
-	Waived CB Junior Faulk.
May 16	
May 17	Claimed S Luther Kirk via waivers from Atlanta. Claimed SR Regarie Robinson II via waivers from Hauston
	Claimed CB Reggie Robinson II via waivers from Houston.
May 18	Waived CB Reggie Robinson II (failed physical).
	Signed CB Parnell Motley.
May 22	Signed CB Reggie Robinson II.
May 23	Waived QB Felix Harper.
May 24	Signed TE Nakia Griffin-Stewart. Waived TE Nick Guggemos.

	2022 TRANSACTIONS
May 25	Re-signed DE Jadeveon Clowney.
lune 1	Signed TE David Njoku to 4-year contract extension.
lune 6	Signed restricted free agent RB D'Ernest Johnson.
lune 16	Signed K Cade York.
lune 21	Signed LB Dakota Allen.
luly 12	Traded QB Baker Mayfield to Carolina for 2024 conditional draft pick.
luly 22	Signed QB Josh Rosen. Signed DT Perrion Winfrey. Placed WR David Bell on active/PUP.
luly 26	Placed T Jack Conklin on active/PUP. Placed CB Denzel Ward on active/PUP. Placed DT Sheldon Day on active/non-football injury. Placed LB Anthony Walker Jr. on active/non-football injury. Placed WR Javon Wims on active/non-football illness.
luly 29	Claimed S Jovante Moffatt via waivers from the Jets.
lug. 1	Activated T Jack Conklin from active/PUP. Signed WR Derrick Dillon. Waived/injured WR Isaiah Weston.
lug. 3	Signed WR Daylen Baldwin. Waived S Nate Meadors.
Aug. 5	Signed CB Lavert Hill. Waived/injured CB Reggie Robinson II.
lug. 6	Activated WR David Bell from active/PUP. Activated LB Anthony Walker Jr. from active/non-football injury. Activated WR Javon Wims from active/non-football illness. Placed DE Stephen Weatherly on injured reserve. Signed DE Chris Odom.
lug. 9	Signed LB Jordan Kunaszyk. Waived/injured LB Silas Kelly.
\ug. 10	Placed WR Jakeen Grant Sr. on injured reserve.
\ug. 11	Waived CB Reggie Robinson II from injured reserve.
Aug. 15	Activated CB Denzel Ward from active/PUP. Waived WR Derrick Dillon.
Aug. 16	Terminated the contract of DT Sheldon Day. Waived T Elijah Nkansah with an injury designation. Placed C Nick Harris on injured reserve. Placed OL Dawson Deaton on injured reserve Waived LB Silas Kelly from injured reserve. Claimed WR Easop Winston via waivers from New Orleans.
Aug. 17	Signed T Wyatt Miller.

	2022 TRANSACTIONS
Aug. 22	Waived P Joseph Charlton. Waived S Luther Kirk IV. Waived T Wyatt Miller Waived CB Parnell Motley. Waived TE Marcus Santos-Silva
Aug. 29	Placed DE Chris Odom on injured reserve. Terminated contract of WR Javon Wims. Waived WR Ja'Marcus Bradley. Waived DT Glen Logan. Waived S Jovante Moffatt. Waived T Ben Petrula. Waived DE Curtis Weaver.
Aug. 30	Terminated contract of RB John Kelly Jr. Terminated contract of QB Josh Rosen. Waived LB Dakota Allen. Waived WR Daylen Baldwin. Waived TE Miller Forristall. Waived TE Nakia Griffin-Stewart. Waived G Blake Hance. Waived G Blake Harley Jr. Waived LB Wille Harvey Jr. Waived LB Wille Harvey Jr. Waived C Brock Hoffman. Waived C Brock Hoffman. Waived C Brock Hoffman. Waived C B Horb Miller. Waived TE Zaire Mitchell-Paden. Waived T Alex Taylor. Waived T Alex Taylor. Waived DT Roderick Perry II. Waived FB Johnny Stanton IV. Waived WR Easop Winston. QB Deshaun Watson on reserve/suspended by commissioner.
Aug. 31	Claimed QB Kellen Mond via waivers from Minnesota. Terminated the contract of DE Isaac Rochell. Signed LB Dakota Allen to practice squad. Signed WR Daylen Baldwin to practice squad. Signed TE Miller Forristall to practice squad. Signed WR Mike Harley Jr. to practice squad. Signed C Brock Hoffman to practice squad. Signed CB Shaun Jolly to practice squad. Signed RB John Kelly Jr. to practice squad. Signed CB Herb Miller to practice squad. Signed TE Mitchell Zaire-Paden to practice squad. Signed G David Moore Jr. to practice squad. Signed DT Roderick Perry II to practice squad. Signed T Alex Taylor to practice squad.
Sept. 1	Signed DE Isaac Rochell to practice squad. Signed QB Josh Rosen to practice squad.
Sept. 5	Signed T Joe Haeg. Signed TE Jesse James. Waived G Drew Forbes. Waived LB Jordan Kunaszyk.

	2022 TRANSACTIONS
Sept. 6	Signed LB Jordan Kunaszyk to practice squad.
Sept. 7	Waived CB Lavert Hill from injured reserve.
Sept. 9	Placed CB Greedy Williams on injured reserve. Signed CB Herb Miller to active roster from practice squad.
Sept. 10	Elevated LB Jordan Kunaszyk to active roster from practice squad. Elevated DE Isaac Rochell to active roster from practice squad.
Sept. 12	LB Jordan Kunaszyk reverted to practice squad. DE Isaac Rochell reverted to practice squad. Waived CB Herb Miller.
Sept. 13	Signed CB Thomas Graham Jr. to active roster from Bears' practice squad. Signed WR Chester Rogers to practice squad. Signed CB Herb Miller to practice squad.
Sept. 17	Elevated LB Jordan Kunaszyk to active roster from practice squad. Elevated DT Roderick Perry II to active roster from practice squad.
Sept. 19	LB Jordan Kunaszyk reverted to practice squad. DT Roderick Perry II reverted to practice squad.
Sept. 20	Placed TE Jesse James on injured reserve. Placed DE Chase Winovich on injured reserve. Signed T Tyrone Wheatley Jr. to practice squad. Released T Alex Taylor from practice squad.
Sept. 21	Signed LB Jordan Kunaszyk to active roster from practice squad. Signed DE Isaac Rochell to active roster from practice squad.
Sept. 22	Elevated TE Miller Forristall to active roster from practice squad. Elevated WR Chester Rogers to active roster from practice squad.
Sept. 25	Placed LB Anthony Walker Jr. on injured reserve.
Sept. 26	TE Miller Forristall reverted to practice squad. WR Chester Rogers reverted to practice squad.
Sept. 27	Signed LB Jermaine Crter Jr. to practice squad. Signed DE Curtis Weaver to practice squad.
Oct. 1	Signed TE Miller Forristall to active roster from practice squad. Elevated DE Curtis Weaver to active roster from practice squad. Elevated DT Roderick Perry II to active roster from practice squad.
Oct. 3	DE Curtis Weaver reverted to practice squad. DT Roderick Perry II reverted to practice squad. Claimed G Drew Forbes via waivers from Detroit. Waived S Richard LeCounte III.
Oct. 4	Placed RB Jerome Ford on injured reserve. Signed DE Sam Kamara to practice squad. Released DE Curtis Weaver from practice squad.
Oct. 5	Designated CB Greedy Williams for return from injured reserve. Signed S Richard LeCounte III to practice squad. Signed TE Pharaoh Brown.

	2022 TRANSACTIONS
Oct. 8	Elevated LB Dakota Allen from practice squad. Elevated WR Chester Rogers from practice squad.
0ct. 10	Traded 2024 6th round pick to Atlanta for LB Deion Jones and 2024 7th round pick. Waived TE Miller Forristall. Released QB Josh Rosen from practice squad. LB Dakota Allen reverted to practice squad. WR Chester Rogers reverted to practice squad.
Oct. 11	Signed DT Tyeler Davison to practice squad.
Oct. 12	Designated LB Deion Jones for return from injured reserve. Waived CB Thomas Graham Jr. Signed TE Miller Forristall to practice squad.
Oct. 13	Signed CB Thomas Graham Jr. to practice squad. Released DL David Moore from practice squad.
Oct. 15	Activated CB Greedy Williams from injured reserve. Signed LB Dakota Allen to activer roster from practice squad. Elevated CB Herb Miller. Elevated WR Chester Rogers.
Oct. 17	CB Herb Miller reverted to practice squad. WR Chester Rogers reverted to practice squad.
Oct. 18	Waived LB Dakota Allen.
Oct. 19	Released S Richard LeCounte III from practice squad.
Oct. 20	Signed LB Dakota Allen to practice squad.
Oct. 22	Activated LB Deion Jones from injured reserve. Elevated CB Herb Miller. Elevated LB Dakota Allen.
Oct. 24	CB Herb Miller reverted to practice squad. LB Dakota Allen reverted to practice squad.
Oct. 25	Signed S Mike Brown to practice squad.
Oct. 26	Placed LB Jacob Phillips on injured reserve.
Oct. 29	Placed T Joe Haeg on injured reserve.
Oct. 31	Signed CB Herb Miller to active roster from practice squad. Signed CB Thomas Graham Jr. to active roster from practice squad. Elevated LB Dakota Allen. Elevated TE Miller Forristall.
Nov. 1	LB Dakota Allen reverted to practice squad. TE Miller Foristall reverted to practice squad.
Nov. 7	Designated RB Jerome Ford to return from injured reserve. Designated DE Chase Winovich to return from injured reserve. Signed C Jordan Meredith to practice squad. Released C Brock Hoffman from practice squad.
Nov. 8	Waived CB Herb Miller. Signed WR Cyril Grayson to practice squad.

	2022 TRANSACTIONS	
Nov. 10	Signed CB Herb Miller to practice squad.	
Nov. 12	Activated RB Jerome Ford from injured reserve. Signed DT Roderick Perry II to active roster from practice squad. Elevated LB Jermaine Carter Jr. from practice squad. Elevated TE Miller Forristall from practice squad. Waived DE Isaac Rochell.	
Nov. 14	LB Jermaine Carter Jr. reverted to practice squad. TE Miller Forristall reverted to practice squad. Waived DT Roberick Perry II.	
Nov. 15	Signed DE Isac Rochell to practice squad. Released WR Cyril Grayson from practice squad.	
Nov. 16	Signed DT Ben Stille to active roster from Miami's practice squad. Signed DT Roderick Perry II to practice squad. DT Tyeler Davison signed from practice squad to Chargers active roster.	
Nov. 19	Activated DE Chase Winovich from injured reserve. Placed G Michael Dunn on injured reserve. Elevated LB Jermaine Carter Jr. from practice squad. Elevated S Mike Brown from practice squad.	
Nov. 21	LB Jermaine Carter Jr. reverted to practice squad. S Mike Brown reverted to practice squad. Released C Jordan Meredith from practice squad.	
Nov. 22	Signed C Greg Mancz. Placed C Ethan Pocic on injured reserve. Signed S Bubba Bolden to practice squad. Signed T Will Holden to practice squad. LB Dakota Allen signed from practice squad to Broncos active roster.	
Nov. 26	Elevated LB Jermaine Carter Jr. from practice squad.	
Nov. 28	QB Deshaun Watson suspension lifted by commissioner. Waived QB Joshua Dobbs. LB Jermaine Carter Jr. reverted to practice squad. Signed T Myron Cunningham to practice squad. Placed T Will Holden on practice squad/injured. Released WR Chester Rogers from practice squad.	
Nov. 29	Signed LB Tae Davis to practice squad.	
Dec. 3	Elevated S Mike Brown from practice squad.	
Dec. 5	S Mike Brown reverted to practice squad.	
Dec. 6	Placed LB Sione Takitaki on injured reserve.	
Dec. 7	Signed LB Reggie Ragland to active roster from Las Vegas practice squad. Claimed WR Jaelon Darden via waivers from Tampa Bay. Placed WR Anthony Schwartz on injured reserve.	
Dec. 10	Elevated S Mike Brown from practice squad. Elevated LB Tae Davis from practice squad.	
Dec. 12	S Mike Brown reverted to practice squad. LB Tae Davis reverted to practice squad.	

	2022 TRANSACTIONS
Dec. 14	Signed LB Jermaine Carter Jr. to active roster from practice squad. Signed LB Storey Jackson to practice squad. Signed WR Marquez Steveson to practice squad.
Dec. 15	Elevated WR Daylen Baldqwin from practice squad. Elevated LB Tae Davis from practice squad.
Dec. 19	WR Daylen Baldwin reverted to practice squad. LB Tae Davis reverted to practice squad.

THE LAST TIME IN THE REGULAR SEASON

PUNT RETURNED FOR A TD By Browns Donovan Peoples-Jones, 76 yards (12/4/22 at HOU)

By Opponent Kaelin Clay, 82 yards (11/30/15 vs. BAL)

KICKOFF RETURNED FOR A TD By Browns Joshua Cribbs, 100 yards & 103 yards (12/20/09 at KC)

By Opponent Isaiah Rodgers, 101 yards (10/11/20 vs. IND)

INTERCEPTION RETURNED FOR A TD

By Browns Tony Fields, 16 yards (12/4/22 at HOU)

By Opponent Minkah Fitzpatrick, 33 yards (10/18/20 at PIT)

TWO INTERCEPTIONS IN SAME GAME

By Browns Joe Schobert (11/24/19 vs. MIA)

By Opponent Rasul Douglas (12/25/21 at GB)

THREE INTERCEPTIONS IN SAME GAME

By Browns Anthony Henry (11/18/01 at BAL)

By Opponent Kevin Byard (10/22/17 vs. TEN)

FUMBLE RETURNED FOR A TD By Browns Denzel Ward (12/4/22 at HOU)

By Opponent Trayvon Henderson (1/9/22 vs. CIN)

PUNT BLOCK RETURNED FOR A TD

By Browns Andre King, 28 yards (11/30/03 at SEA)

By Opponent Anthony Chickillo, 16 yards (9/10/17 vs. PIT)

PUNT BLOCKED

By Browns Marlon Moore (11/5/15 at CIN)

By Opponent Davis Moore (10/13/19 vs. SEA)

SHUTOUT SCORED

By Browns at Cleveland 8, Buffalo 0 (12/16/07)

By Opponent vs. Cincinnati 30, Cleveland 0 (12/14/14)

PAT UNSUCCESSFUL By Browns Cade York (wide right) (9/22/22 vs. PIT)

By Opponent Evan McPherson (wide left) (12/11/22 at CIN)

TWO-POINT CONVERSION By Browns Nick Chubb run (10/31/22 vs. CIN)

By Opponent Justin Herbert-Donald Parham pass (10/10/21 at LAC)

FIELD GOAL BLOCKED By Browns

Jordan Elliott (12/17/22 vs. BAL)

By Opponent B.J. Hill (10/31/22 vs. CIN)

FIELD GOAL BLOCKED RETURNED FOR TD

By Browns Leigh Bodden, 59 yards (11/13/05 at PIT)

By Opponent Will Hill III, 62 yards (11/30/15 vs. BAL)

SAFETY SCORED

By Browns Carson Wentz sacked in the end zone by Oliver Vernon (11/22/20 vs. PHI)

By Opponent Nick Chubb tackled in the end zone by Roy Lopez (12/4/22 at HOU)

100 YARDS RUSHING By Browns Nick Chubb, 116 yards (11/27/22 vs. TB)

By Opponent Jeff Wilson, 119 yards (11/13/22 at MIA)

100 YARDS RUSHING IN A HALF By Browns Nick Chubb, 104 yards in second half (11/29/20 at JAX)

By Opponent Austin Ekeler, 106 yards in first half (10/9/22 vs. LAC)

THE LAST TIME IN THE REGULAR SEASON

200 YARDS RUSHING

By Browns Jerome Harrison, 286 yards (12/20/09 at KC)

By Opponent Ahmad Bradshaw, 200 yards (10/7/12 at NYG)

BACK-TO-BACK 100-YARD RUSHING GAMES

By Browns Nick Chubb, 113 yards (9/22/22 vs. PIT), Nick Chubb, 118 yards (10/2/22 at ATL), Nick Chubb, 134 yards (10/9/22 vs. LAC)

By Opponent Rhamondre Stevenson, 100 (11/14/21 at NE), D'Andre Swift, 136 (11/21/21 vs. DET)

TWO 100-YARD RUSHERS IN SAME GAME

By Browns Nick Chubb (126) & Kareem Hunt (104) (11/15/20 vs. HOU)

By Opponent Arian Foster (124) & Ben Tate (115) (11/6/11 at HOU)

TWO RUSHING TOUCHDOWNS By Browns Nick Chubb (10/31/22 vs. CIN)

By Opponent Gus Edwards (10/23/22 at BAL)

THREE RUSHING TOUCHDOWNS By Browns Nick Chubb (9/18/22 vs. NYJ)

By Opponent Kenyan Drake (4) (12/15/19 at ARI)

FOUR RUSHING TOUCHDOWNS By Browns

Jamal Lewis (11/4/07 vs. SEA)

By Opponent Kenyan Drake (12/15/19 at ARI)

SUCCESSFUL ONSIDE KICK By Browns October 16, 2016 (at TEN)

By Opponent <mark>September 18, 2022 (vs. NYJ)</mark>

OT GAME WON By Browns Cleveland 23 vs. Tampa Bay 17 (11/27/22 vs. TB)

By Opponent Tampa Bay 26 vs. Cleveland 23 (10/21/18)

300 YARDS PASSING

By Browns Jacoby Brissett, 324 yards (28-41, 3 TD, 0 INT) (11/20/22 at BUF)

By Opponent Baily Zappe, 309 yards (24-34, 2 TD, 0 INT) (10/16/22 vs. NE)

BACK-TO-BACK 300-YARD PASSING GAMES

By Browns Baker Mayfield, 334 yards (25-33, 4 TD) (12/6/21 at TEN), Baker Mayfield, 343 yards (28-47, 2 TD) (12/14/21 vs. BAL)

By Opponent Matt Ryan, 330 yards (38-52, 2 TD) (11/11/18 vs. ATL), Patrick Mahomes, 375 yards (23-32, 3 TD, INT) (11/4/18 vs. KC)

400 YARDS PASSING

By Browns Josh McCown, 457 yards (36-51, 2 TD) (10/11/15 at BAL)

By Opponent Joe Burrow, 406 yards (35-47, 3 TD, 1 INT) (10/25/20 at CIN)

200 YARDS PASSING IN A HALF

By Browns Baker Mayfield, 231 yards in first half (9/12/21 at KC)

By Opponent Joe Flacco, 208 yards in second half (9/18/22 vs. NYJ)

THREE TOUCHDOWN PASSES By Browns Jacoby Brissett (11/20/22 at BUF)

By Opponent Tua Tagovailoa (11/13/22 at MIA)

FOUR TOUCHDOWN PASSES By Browns Baker Mayfield (12/6/20 at TEN)

By Opponent Kyler Murray (10/17/21 vs. ARI)

FIVE TOUCHDOWN PASSES

By Browns Baker Mayfield (5) (10/25/20 at CIN)

By Opponent Matthew Stafford (11/22/09 at DET)

SIX TOUCHDOWN PASSES

By Browns None

By Opponent Carson Palmer (9/16/07 vs. CIN)

THE LAST TIME IN THE REGULAR SEASON

100 YARDS RECEIVING By Browns Donovan Peoples-Jones, 114 yards (12/11/22 at CIN)

By Opponent Ja'Marr Chase, 119 yards (12/11/22 at CIN)

100 YARDS RECEIVING IN A HALF By Browns Rashard Higgins, 100 yards (10/25/20 at CIN)

By Opponent Mark Andrews, 107 yards in second half (12/12/21 vs. BAL)

TWO 100-YARD RECEIVERS IN SAME GAME

By Browns Josh Gordon (151) & Jordan Cameron (121) (12/8/13 at NE)

By Opponent Mark Andrews (115) & Rashod Bateman (103) (12/12/21 vs. BAL)

BACK-TO-BACK 100-YARD RECEIVING GAMES

By Browns Amari Cooper, 101 yards (9/18/22 vs. NYJ), Amari Cooper, 101 yards (9/22/22 vs. PIT)

By Opponent Robbie Anderson, 102 yards (9/11/22 vs. Car), Garrett Wilson, 102 yards (9/18/22 vs. NYJ)

200 YARDS RECEIVING By Browns Josh Gordon, 261 yards (12/1/13 vs. JAX)

By Opponent Terrell Owens, 222 yards (10/3/10 vs. CIN)

TWO RECEIVING TOUCHDOWNS By Browns Amari Cooper, (11/20/22 at BUF)

By Opponent

Garrett Wilson (9/18/22 vs. NYJ)

THREE RECEIVING TOUCHDOWNS By Browns Jordan Cameron (9/22/13 at MIN)

By Opponent Martellus Bennett (10/9/16 vs. NE)

500 YARDS TOTAL OFFENSE By Browns 531 yards (10/10/21 at LAC)

By Opponent 503 yards (10/25/20 at CIN) TWO SACKS By Browns Myles Garrett (12/11/22 at CIN)

By Opponent Justin Houston, 2.0 (10/23/22 at BAL)

THREE SACKS

By Browns Myles Garrett, 4.5 (9/26/21 vs. CHI)

By Opponent T.J. Watt, 4.0 (1/3/22 at PIT)

FOUR SACKS

By Browns Myles Garrett, 4.5 (9/26/21 vs. CHI)

By Opponent T.J. Watt, 4.0 (1/3/22 at PIT)

FOUR FIELD GOALS

By Browns Cade York (9/11/22 at CAR)

By Opponent Tyler Bass (6) (11/20/22 at BUF)

FIVE FIELD GOALS

By Browns Phil Dawson (11/4/12 vs. BAL)

By Opponent Tyler Bass (6) (11/20/22 at BUF)

SIX FIELD GOALS By Browns Phil Dawson (11/5/06 at SD)

By Opponent Tyler Bass (11/20/22 at BUF)

2022 STATISTICS

Won 6, Lost 8									Rushing		No	,	Yds	Δνα	Long	TD
									N.Chubb		25		1252	5.0	41t	12
9/11/2022	W	26 - 2	24	;	at Carol	lina Pan	thers		K.Hunt		11	0	447	4.1	24t	3
9/18/2022	L	30 - 3		-	New Yo				J.Brissett		4	8	241	5.0	22	2
9/22/2022	Ŵ	29 - 1				gh Stee	lers		D.Watson		1	9	76	4.0	17	0
10/2/2022	L	20 - 2				ta Falco			A.Schwartz			4	57	14.3	31t	1
10/9/2022	L	28 - 3				geles Ch		s	D.Johnson			4	17	4.3	7	0
10/16/2022	L	15 - 3				gland P			H.Bryant			1	8	8.0	8	0
10/23/2022	L	20 - 2				nore Ra		,	J.Ford			3	3	1.0	4	0
10/31/2022	Ŵ	32 - 1				ati Beng			D.Peoples-Jones	3		1	2	2.0	2	0
11/13/2022	L	17 - 3				i Dolphi			D.Felton			1	-4	-4.0	-4	0
11/20/2022	L	23 - 3			at Buffa	•			M.Woods			1	-5	-5.0	-5	0
11/27/2022	w	23 - 1				Bay Buc	canee	ers	D.Njoku			2	-8	-4.0	-2	0
12/4/2022	Ŵ	27 - 1			•	ton Texa			Team		44	6	2086	4.7	41t	18
12/11/2022	L	10 - 2	23			nnati Be			Opponents		37	5	1863	5.0	71	17
12/17/2022	W	13 - 3				re Rave	0		Receiving		No		Yds	٨٧٥	Long	TD
						eland		onent	A.Cooper			J. 7	932	13.9	55	7
Total First Dow	ns				0101	301	Opp	275	D.Peoples-Jones			7	782	13.3	42	2
Rushing						122		104	D.Njoku	5		1	551	10.8	38	3
Passing						157		142	K.Hunt			8	182	6.5	24	1
Penalty						22		29				.o 7	200	0.5 7.4	24 30	1
3rd Down: Made	e/Att				7	2/192	6	2/169	H.Bryant D.Bell			3	200 196	7.4 8.5	30 20	0
3rd Down Pct.	.,,					37.5%		2/109 36.7%	D.Bell N.Chubb			3 0	196	8.5 8.6	20 26	0
4th Down: Made	Att					20/35	Ŭ	6/14	P.Brown			5	45		20 11	0
4th Down Pct.	.,,					57.1%	⊿	2.9%	A.Schwartz			ว 4	45 51	9.0 12.8	19	0
Possession Av	a					32:06		27:54	M.Woods			4 3	25	8.3	15	0
Total Net Yards	•					5077		4794	D.Johnson			3	23	2.3		0
Avg. Per Game						362.6		342.4	D.Baldwin			2	25	12.5	15	0
Total Plays						938		852	D.Felton			2	23	4.0	5	0
Avg. Per Play						5.4		5.6	M.Forristall			0	0	0.0	0	0
Net Yards Rush	nina					2086		1863	Team		29		3176	10.9	55	14
Avg. Per Game						149.0		133.1	Opponents		27		3117	11.2	75t	19
Total Rushes						446		375								
Net Yards Pass	sing					2991		2931	Interceptions		No		Yds	•	Long	TD
Avg. Per Game	•					213.6		209.4	D.Ward			2	0	0.0	0	0
Sacked/Yards Lo	ost				3	0/185	3	0/186	T.Fields			1	16	16.0	16t	1
Gross Yards						3176		3117	D.Jones			1	5	5.0	5	0
Attempts/Compl	etions				46	2/292	44	7/278	J.Johnson			1	0	0.0	0	0
Completion Pct.					6	63.2%	6	62.2%	A.Green			1	0	0.0	0	0
Had Intercepted						9		7	G.Delpit			1	-4	-4.0	-4	0
Punts/Average					48	3/49.3	53	8/46.4	Team			7	17	2.4	16t	1
Net Punting Av	g.					41.3		40.2	Opponents			9	93	10.3	29	0
Penalties/Yards	S				8	6/735	7	7/655	Punting	No	Yds A	vg	Net	TB In	n Lg	в
Fumbles/Ball L	ost					14/9		21/8	C.Bojorquez	48 2		9.3	41.3	5 18		0
Touchdowns						36		36	Team	48 2		9.3	41.3	5 18		0
Rushing						18		17	Opponents	53 2		6.4	40.2	3 15		0
Passing						14		19				-				
Returns						4		0	Punt Returns		Ret	FC	Yds	•	Long	TD
Score By Perio	ds		Q1	Q2	Q3	Q4	от	Pts	D.Peoples-Jones	6	16	9	208	13.0		1
Team			65	80		102	6	313	D.Felton		7	1	42	6.0	15	0
Opponents			39	107	70	110	0	326	C.Rogers		4	4	18	4.5	7	0
Scoring	TD	Ru	Ра	Rt	PAT	FG	2Pt	Pts	Team		27	14	268	9.9	76t	1
C.York	0	0	0	0	29/31	22/30	0	95	Opponents		21	8	284	13.5	46	0
N.Chubb	12	12	0	0	0/0	0/0	1	74	Kickoff Returns		No) .	Yds	Ava	Long	TD
A.Cooper	7	0	7	0	0/0	0/0	0	42	J.Ford			1	512	24.4	48	0
	4	3	1	0	0/0	0/0	0	24	C.Rogers			8	170	21.3	28	0
K.Hunt	3	0	3	0	0/0	0/0	0	18	D.Johnson			1	27	27.0	27	0
		0	2	1	0/0	0/0	0	18	D.Bell			1	12	12.0	12	0
K.Hunt D.Njoku D.Peoples-	3								D.Felton			1	11	11.0	11	0
D.Njoku D.Peoples-				2	0/0	0/0	0	12	Team			2	732	22.9	48	Ő
D.Njoku	3	0	0	~ ~			Ő	12	Opponents			4	531	22.1	50	0
D.Njoku D.Peoples- Jones D.Ward		0 2	0 0	2	0/0	0/0	0							-		-
D.Njoku D.Peoples- Jones	3 2					0/0 0/0	0	6						• ••	40	
D.Njoku D.Peoples- Jones D.Ward J.Brissett	3 2 2	2	0	0	0/0				Field Goals			0-29	30-3			
D.Njoku D.Peoples- Jones D.Ward J.Brissett H.Bryant	3 2 2 1	2 0	0 1	0 0	0/0 0/0	0/0	0	6	Field Goals C.York		0/ 0	0-29 5/ 5	30-3 7/ 1	0 6	8/8	4/7
D.Njoku D.Peoples- Jones D.Ward J.Brissett H.Bryant T.Fields	3 2 1 1	2 0 0	0 1 0	0 0 1	0/0 0/0 0/0	0/0 0/0	0 0	6 6	Field Goals C.York Team		0/ 0 0/ 0	0-29 5/5 5/5	30-3 7/ 1 7/ 1	0 6	5/8 5 /8	50+ 4/7 4/7
D.Njoku D.Peoples- Jones D.Ward J.Brissett H.Bryant T.Fields A.Schwartz	3 2 1 1 1	2 0 0 1	0 1 0 0	0 0 1 0	0/0 0/0 0/0 0/0	0/0 0/0 0/0 22/30	0 0 0	6 6 6	Field Goals C.York		0/ 0	0-29 5/ 5	30-3 7/ 1	0 6	8/8	4/7

Sacks: M.Garrett 13.5, T.Bryan 2.5, D.Jones 2.5, J.Clowney 2.0, J.Elliott 2.0, J.Phillips 2.0, I.Thomas 1.0, M.Emerson 1.0, S.Takitaki 1.0, T.Togiai 0.5, J.Johnson 0.5, R.Harrison 0.5, G.Newsome 0.5, P.Winfrey 0.5 **Team: 30.0, Opponents: 29.0**

Jones 1, A.Schwartz 1, C.Rogers 1 Total: 9 Opponent Fumble Recoveries: J.Johnson 2, D.Ward 2, T.Fields 1,

T.Togiai 1, I.Thomas 1, J.Clowney 1 Total: 8

Passing	Att	Cmp	Yds	Cmp%	Yds/Att	TD	TD%	Int	Int%	Long	Sack	Lost	Rating
J.Brissett	369	236	2608	64.0%	7.1	12	3.3%	6	1.6%	55	24/	160	88.9
D.Watson	92	56	568	60.9%	6.2	2	2.2%	2	2.2%	28	6/	25	76.7
A.Cooper	1	0	0	0.0%	0.0	0	0.0%	1	100.0%	0	0/	0	0.0
Team	462	292	3176	63.2%	6.9	14	3.0%	9	1.9%	55	30/	185	85.4
Opponents	447	278	3117	62.2%	7.0	19	4.3%	7	1.6%	75t	30/	186	90.6

2022 STATISTICS

DEFENSIVE STATISTICS

		TACKLES				IN	TERCEPTIO		FUMBLES							
PLAYER	TOTAL	SOLO	ASST	SK	YDS	NO	YDS	LG	TD	PD	FF	FR	YDS			
Grant Delpit	84	58	26	0	0	1	-4	-4	0	7	0	0	0			
John Johnson III	78	58	20	0.5	4	1	0	0	0	4	2	2	0			
Jeremiah Owusu-Koram	oah 70	44	26	0	0	0	0	0	0	4	2	0	0			
Sione Takitaki	69	34	35	1	5	0	0	0	0	0	1	0	0			
M.J. Emerson	54	44	10	1.0	7	0	0	0	0	11	0	0	0			
Denzel Ward	50	39	11	0	0	2	0	0	0	12	0	2	3			
Jacob Phillips	46	29	17	2.0	4	0	0	0	0	1	0	0	0			
Myles Garrett	42	28	14	13.5	76.5	0	0	0	0	4	2	0	0			
Greg Newsome II	37	28	9	0.5	3	0	0	0	0	3	0	0	0			
Deion Jones	32	17	15	2.5	16	1	5	5	0	З	0	0	0			
Jordan Elliott	27	14	13	2.0	14	0	0	0	0	0	0	0	0			
Alex Wright	23	13	10	0	0	0	0	0	0	5	0	0	0			
Jadeveon Clowney	23	11	12	2.0	17	0	0	0	0	3	1	1	0			
Ronnie Harrison	21	15	6	0.5	4	0	0	0	0	1	0	0	0			
Taven Bryan	19	8	11	2.5	21	0	0	0	0	0	0	0	0			
Tony Fields	19	14	5	0	0	1	16	16	1	1	1	0	0			
Perrion Winfrey	16	6	10	0.5	1	0	0	0	0	2	0	0	0			
Anthony Walker Jr.	13	7	6	0	0	0	0	0	0	2	0	0	0			
Isaac Rochell	12	11	1	0	0	0	0	0	0	0	0	0	0			
Jordan Kunaszyk	11	7	4	0	0	0	0	0	0	1	0	0	0			
Tommy Togiai	10	3	7	0.5	4.5	0	0	0	0	1	0	1	0			
Isaiah Thomas	8	4	4	1.0	9	0	0	0	0	2	0	1	0			
A.J. Green	8	6	2	0	0	1	0	0	0	1	0	0	0			
Greedy Williams	8	5	З	0	0	0	0	0	0	0	0	0	0			
Thomas Graham Jr.	6	5	1	0	0	0	0	0	0	0	0	0	0			
Chase Winovich	З	3	0	0	0	0	0	0	0	1	0	0	0			
Ben Stille	2	0	2	0	0	0	0	0	0	0	0	0	0			
Roderick Perry	ick Perry 1 1 O		0	0	0	0	0	0	0	0	0	0				
Jermaine Carter	1	0	1	0	0	0	0	0	0	0	0	0	0			
Totals	793	512	281	30	186	7	17	17	1	69	9	7	0			

Totals

SPECIAL TEAMS STATISTICS

	TACKLES					
PLAYER	TOTAL	SOLO	ASST	FF	FR	BLK
Jordan Kunaszyk	10	6	4	1	0	0
D'Anthony Bell	5	5	0	0	0	0
Grant Delpit	4	4	0	0	0	0
A.J. Green	4	3	1	0	0	0
D'Ernest Johnson	4	3	1	0	0	0
Tae Davis	3	2	1	0	0	0
John Johnson III	3	0	3	0	1	0
Jermaine Carter	2	2	0	0	0	0
Sione Takitaki	2	2	0	0	0	0
Dakota Allen	2	2	0	0	0	0
Cade York	2	1	1	0	0	0
Jerome Ford	2	1	1	0	0	0
Anthony Schwartz	2	1	1	0	0	0
Greedy Williams	2	1	1	0	0	0
Tony Fields	2	0	2	0	0	0
David Bell	2	1	1	0	0	0
Charley Hughlett	2	0	2	0	0	0
Mike Brown	1	1	0	0	0	0
Herb Miller	1	1	0	0	1	0
Ronnie Harrison	1	0	1	0	0	0
Chase Winovich	1	0	1	0	0	0
Jordan Elliott	0	0	0	0	0	1
Totals	57	36	21	1	2	1

MISCELLANEOUS STATISTICS

PLAYER	TKL	FF	FR
David Bell	2	0	0
Pharaoh Brown	2	0	0
Joel Bitonio	1	0	0
Jacoby Brissett	1	0	1
Jack Conklin	1	0	0
Amari Cooper	1	0	0
Demetric Felton	1	0	0
Donovan Peoples-Jones	1	0	0
Wyatt Teller	1	0	0
Jedrick Wills Jr.	1	0	0
Ethan Pocic	0	0	1
Totals	12	0	2

DEFENSIVE/SPECIAL TEAMS SCORING STATISTICS PLAYER INT KOR PR FUM Tony Fields 1 0 0 0 2 Denzel Ward 0 0 0 0 0 Donovan Peoples-Jones 0 1

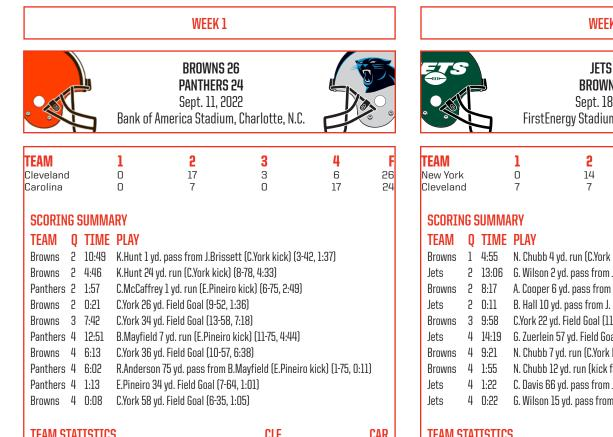
2

0

22 BROWNS GAME-BY-GAME OFFENSIVE STATISTICS NG PASS TIDS FG FIM PEN PINTS	Att.Avg. Net Skd-Yd&ross A C TD INT R P Ret M A No.LostNo.Yds.	39 5.6 138 1-9 147 34 18 1 0 1 1 0 4 4 1 0 9 71 4	37 5.0 221 1-8 229 27 22 1 1 3 1 0 1 1 0 1 1 5.0 31.14	38 4.5 205 2-15 220 31 21 2 0 1 2 1 1 1 0 0 5 25 5 40.6 36:09	0 1 2 0 0 2 2 1 1 7 51	2 0 0 6 65	3.9 258 4-8 266 45 21 1 2 0 1 0 3 3 3 2 7 63 3 44.3	24 4.7 223 5-35 258 27 22 0 0 2 0 0 2 3 3 2 6 45 3 57.7 25:56	3.9 268 2-10 278 23 17 1 1 3 1 0 1 2 1 1 6 56 2 33.5	24 4.7 185 3-27 212 35 22 1 0 1 1 0 52 1 41.0 26:46	26 3.1 316 1-8 324 41 28 3 0 0 3 0 1 2 1 1 6 42 3 42.3 31:22	34 5.6 178 4-32 210 37 23 1 1 2 1 0 1 2 0 0 5 42 6 54.8 39:04	38 4.6 130 1-1 131 22 12 0 1 0 3 2 2 1 1 6 5 6 51.8 32:16	25 2.8 2.3 2.76 4.3 2.6 1 0 1 0 0 9 8 4 55.0 31:52	33 4.3 140 3-21 161 28 18 1 0 0 1 0 2 4 0 0 3 32 3 51.7 33:08				446 4.7 2991 30-185 3176 462 292 14 9 18 14 4 22 30 14 9 86 765 48 49.3 32:06	22 BROWNS GAME-BY-GAME DEFENSIVE STATISTICS	.NG PASS TDS FGS FUM PEN PUNTS	Att.Avg. Net Skd-Yd&ross A C TD INT R P Ret M A No.LostNo.Yds.No. Avg.POSS.	19 2.8 207 4-28 235 27 16 1 2 1 1 5 0 8 96 5 50.0 21:34	20 4.7 309 2-15 324 45 27 4 0 0 4 0 1 1 2 1 8 57 4 47.3 27:46	22 4.7 204 1-3 207 32 20 0 0 2 0 0 1 2 2 1 5 25 5 42.4 23:51	35 5.8 131 1-8 139 19 7 0 1 2 0 0 3 3 1 0 1 15 3 51.0 24:16	34 7.0 227 <u>1-1</u> 228 34 22 1 0 2 1 0 3 3 0 0 4 17 1 37 29:58	29 3.4 301 2-8 309 34 24 2 0 3 2 0 1 2 1 1 12 92 4 41.0 35:05	44 4.0 94 3-26 120 16 9 0 2 0 3 3 1 1 3 53 3 60.3 34:04	10 3.6 193 5-39 232 35 25 2 1 0 2 0 0 1 1 2 6 4 36.8 23:15	33 5.9 296 1-6 302 33 26 3 0 2 3 0 2 2 1 0 5 43 0 0 33:14	33 5.2 186 2-11 197 27 18 1 0 1 1 0 6 6 0 0 8 89 2 49.5 28:38	20 4.8 229 3-17 246 43 29 2 0 0 2 0 1 1 0 0 9 70 9 47.2 30:37	22 3.7 201 0-0 201 39 20 1 2 0 1 0 2 2 3 2 5 31 7 50.6 27:44	26 5.3 227 2-12 239 33 18 2 1 1 2 0 1 1 0 0 4 36 5 41.0 28:08	28 7.1 126 3-12 138 30 17 0 1 0 0 1 3 4 1 3 5 1 41.0 26:52				
	LNI		1	0	0 1	1	12	0	1 1	0	0	1	0 1	1	0				14 9		ΤD	$_{\rm TNT}$	1 1	4 0	0	٦	0	2 0	0	1	0	0	0	7		0 1				
	Å	34	27	31	35	34	45	27	23	35	41	37	22	43	28				462			Å	27	45	32	19	34	34	16	35	33	27	43	39	33	30				
AME – BY – GAN	ц																			AME - BY - GAM	S																			
щ	. Avg.	5.6	5.0	4.5	5.1	6.9	3.9	4.7	3.9	4.7	3.1	5.6	4.6	2.8	4.3				4.7		PAS	. Avg.	2.8	4.7	4.7	5.8	7.0	3.4	4.0	3.6	5.9	5.2	4.8	3.7	5.3	7.1				
2022 : RUSHING	e t	7	184	171 38	177		70	113 24	172		80	189	174 38	71	143 33				2086	2022	RUSHING	et	54 19		104	202		86	160	36		171		82 22		198 28				
	Net Ydælays Ne	355 74	405 65	376 71	403 71	443 65		336 56	440 69	297 62	396 68	367 75	304 61	344 70	283 64				5077 938			Net Ydælays N	261 50	402 67	308 55	333 55	465 69	399 65	254 63	229 50	491 67	357 62	325 66	283 61	363 61	324 61				
CONV.	_		8/15 0-0	6/16 3/4	5/14 2/3	4/10 0/1		2/11 1/1	8/13 0/0	5/12 2/5	4/11 1/2	5/17 2/4	4/13 0/0	4/15 3/6	5/15 2/2				72/192 20/35		DOWN CONV.	3rd 4th	4/11 0-0	8/12 1/1	1/9 0/0	3/9 0/0	3/10 0/2	7/14 0/0	7/15 2/2	4/10 0/1	6/11 1/2	3/11 0/0	4/15 1/1	1/12 1/2	6/15 0/0	5/12 0/3				
Ē	PassPen.	7 5	15 2	12 0	0	15 1		8		10 3	19 3	10 2	6 1	12 0	10 1				157 22		Д	PassPen.	7 3	16 1	10 1	6	13 4	14 3	5 1	9 3	17 1	9 1	9	10 2	11 4	6 1				
1 ST DOWNS	E R		29 12	22 10	22 13	27 11	16 2	18 8		20 7	27 5	22 10	14 7	18 6	19 8				301 122		ST DOWNS	Т В	15 5	20 3	20 9	11 61	26 9	20 3	17 11	15 3	29 11	22 12	16 5	16 4	23 8	17 10				
0.	ОРР	at CAR (9/11)	VS. NYJ (9/18)	vs. PIT (9/22)	at ATL (10/2)	vs. LAC (10/9)	vs. NE (10/16)	at BAL (10/23)	vs. CIN (10/31)	at MIA (11/13)	at BUF (11/20)	vs. TB (11/27)	at HOU (12/4)	at CIN (12/11)	vs. BAL (12/18)	vs. NO (12/24)	at WAS (1/1)	at PIT (1/8)	TOTAL		10	ОРР	at CAR (9/11)	vs. NYJ (9/18)	vs. PIT (9/22)	at ATL (10/2)	vs. LAC (10/9)	vs. NE (10/16)	at BAL (10/23)	vs. CIN (10/31)	at MIA (11/13)	at BUF (11/20)	vs. TB (11/27)	at HOU (12/4)	at CIN (12/11)	vs. BAL (12/18)	vs. NO (12/24)	at WAS (1/1)	at PIT (1/8)	10/11/ 111 000

2022 STATISTICS

•



TEAM STATISTICS	CLE	CAR	
FIRST DOWNS:	23	15	
TIME OF POSSESSION:	38:26	21:34	
TOTAL NET YARDS: (RU/PA):	355 (217/138)	261 (54/207)	
SACKS/YARDS	4/28	1/9	
PUNTS/AVERAGE:	4/46.8	5/44.2	
PENALTIES/YARDS:	9/71	8/96	
FUMBLES/LOST:	1/0	5/0	

INDIVIDUAL STATISTICS

PASSING: CLE: J. Brissett 18-34-147 (TD); CAR: B. Mayfield 16-27-235 (TD, INT). RUSHING: CLE: N.Chubb 22-141, K.Hunt 11-46 (TD), A.Schwartz 2-20, J.Brissett 4-10; CAR: C.McCaffrey 10-33 (TD), D.Moore 1-7, B.Mayfield 5-6 (TD), D.Foreman 2-5, C. Hubbard 1-3. RECEIVING: CLE: D.Peoples-Jones 6-60, K.Hunt 4-24 (TD), A.Cooper 3-17, H.Bryant 2-18, A. Schwartz 1-19, D. Njoku 1-7, N. Chubb 1-2 CAR: R.Anderson 5-102 (TD), C. McCaffrey 4-24, D.Moore 3-43, I. Thomas 2-53, S.Smith 1-12, T.Tremble 1-1.



WEEK 2										
			FirstE	JETS 31 BROWNS 3 Sept. 18, 20 nergy Stadium, C	122		N .			
TEAM New York Cleveland			1 0 7	2 14 7	3 0 3	4 17 13	F 31 30			
SCORIN Team	IG S O	GUMMA TIME								
Browns		4:55		4 yd. run (C.York kick) (14-90 8·37)					
Jets		13:06		2 yd. pass from J. Fla		tick) (13-75. 6:49)				
Browns	2	8:17		6 yd. pass from J. Bi						
Jets	2	0:11	B. Hall 10	yd. pass from J. Flac	co (G. Zuerlein kid	ck) (8-54, 0:54)				
Browns	3	9:58	C.York 22 y	/d. Field Goal (11-76,	5:02)					
Jets	4	14:19	G. Zuerleir	G. Zuerlein 57 yd. Field Goal (9-51, 4:45)						
Browns	4	9:21		7 yd. run (C.York kick						
Browns		1:55		L2 yd. run (kick faile						
Jets		1:22		6 yd. pass from J. Fla						
Jets	4	0:22	G. Wilson	. Wilson 15 yd. pass from J. Flacco (G. Zuerlein kick) (9-53, 1:00)						

TEAM STATISTICS	NYJ	CLE
FIRST DOWNS:	20	29
TIME OF POSSESSION:	27:46	32:14
TOTAL NET YARDS: (RU/PA):	402 (93/309)	405 (184/221)
SACKS/YARDS	1/8	2/15
PUNTS/AVERAGE:	4/47.3	3/52.0
PENALTIES/YARDS:	8/57	5/38
FUMBLES/LOST:	2/1	0/0

INDIVIDUAL STATISTICS

PASSING: NYJ: J. Flacco 26-44-307 (4 TD), B. Mann 1-1-17; CLE: J. Brissett 22-27-229 (TD, INT). RUSHING: NYJ: Br. Hall 7-50, Mi. Carter 7-23, B. Berrios 2-22, J. Flacco 2-6, G. Wilson 1-(-2), E. Moore 1-(-6); CLE: N.Chubb 17-87 (3 TD), K.Hunt 13-58, J.Brissett 6-43, D. Felton 1-(-4). RECEIVING: NYJ: G. Wilson 8-102 (2 TD), T. Conklin 6-40, Mi. Carter 5-27, E. Moore 3-41, C. Davis 2-83 (TD), J. Smith 1-17, Br. Hall 1-10 (TD), T. Johnson 1-4; CLE: A. Cooper 9-101 (TD), H. Bryant 3-45, D. Njoku 3-32, N. Chubb 3-26, K. Hunt 2-16, Dav. Bell 1-6, D. Felton 1-3.



2022 Cleveland Browns Weekly Release • Week 16, Game 155 • 48

WEEK 2

	FirstE	STEELERS BROWNS 2 Sept. 22, 20 nergy Stadium, C	9 22						Merce
TEAM Pittsburgh Cleveland	1 0 7	2 14 6	3 0 3	4 3 13	F 17 29	TEAM Cleveland Atlanta	Ł		1 0 10
SCORING SUMN	IARY					SCORIN	IG S	UMMA	RY
	E PLAY					TEAM	Q	TIME	PLAY
Browns 1 2:54		11 yd. pass from J. B		:k) (7-60, 3:01)		Falcons	1	3:36	Y. Koo 30 y
Steelers 2 14:55		5 yd. run (C. Boswell				Falcons		1:20	C. Patters
Browns 2 8:58		7 yd. pass from J. Bris				Browns		7:35	J. Brissett
Steelers 2 3:50		ky 1 yd. run (C. Boswe		8)		Browns	-	0:07	C. York 29
Browns 3 2:31		yd. Field Goal (14-70,				Browns	-	3:06	C. York 45
Browns 4 9:29		1 yd. run (C. York kick				Falcons		12:51	C. Huntley
Steelers 4 1:48		1 34 yd. Field Goal (7-6				Browns		9:51	N. Chubb a
Browns 4 0:00	U. Ward f	umble recovery in en	d zone			Falcons		7:19	Y. Koo 21 y
TEANA OTATIOTT			DIT			Falcons	4	2:28	Y. Koo 45 y
TEAM STATISTI	5		PIT		CLE			TOTTO	_
FIRST DOWNS:			20		22	TEAM S			j .
TIME OF POSSESSIO		0	23:51 08 (104/204)		36:09 /2051	FIRST DOWNS: TIME OF POSSESSION:			
TOTAL NET YARDS: (F	356 (171	/200)	I TIME OF I	1055	ESSIUN:				

23:51	36:09	FIRST DOWNS:
308 (104/204)	356 (171/205)	TIME OF POSSESSION:
2/15	1/3	TOTAL NET YARDS: (RU/PA):
5/42.4	5/40.6	SACKS/YARDS
5/25	5/24	PUNTS/AVERAGE:
2/1	1/0	PENALTIES/YARDS:
		FUMBLES/LOST:

INDIVIDUAL STATISTICS

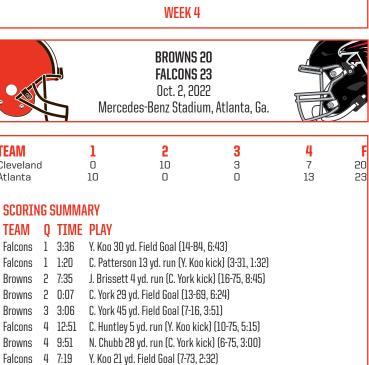
SACKS/YARDS PUNTS/AVERAGE: PENALTIES/YARDS: FUMBLES/LOST:

PASSING: PIT: M. Trubisky 20-32-207; CLE: J. Brissett 21-31-220 (2 TD).

RUSHING: PIT: N. Harris 15-56 (TD), J. Warren 4-30, C. Claypool 1-11, M. Trubisky 2-7 (TD); CLE: N.Chubb 23-113 (TD), K.Hunt 12-47, J.Brissett 3-11.

RECEIVING: PIT: D. Johnson 8-84, G. Pickens 3-39, C. Claypool 3-35, N. Harris 3-5, P. Freiermuth 2-41, J. Warren 1-3; CLE: D. Njoku 9-89 (TD), A. Cooper 7-101 (TD), K. Hunt 3-14, D. Peoples-Jones 1-10, Dav. Bell 1-6.





yd. Field Goal (6-64, 1:07)

TEAM STATISTICS	CLE	ATL
FIRST DOWNS:	22	19
TIME OF POSSESSION:	35:44	24:16
TOTAL NET YARDS: (RU/PA):	403 (177/226)	333 (202/139)
SACKS/YARDS	1/8	1/8
PUNTS/AVERAGE:	3/48.0	3/51.0
PENALTIES/YARDS:	7/51	1/15
FUMBLES/LOST:	1/1	1/0


INDIVIDUAL STATISTICS

PASSING: CLE: J. Brissett 21-35-234; ATL: M. Mariota 7-19-139.

RUSHING: CLE: N.Chubb 19-118 (TD), K.Hunt 10-49, J. Brissett 5-16 (TD), D.Njoku 1-(-6); ATL: T. Allgeier 10-84, C. Huntley 10-56 (TD), C.Patterson 9-38 (TD), A. Williams 1-21, M.Mariota 5-3. RECEIVING: CLE: D. Njoku 5-73, D.Peoples-Jones 5-71, H.Bryant 4-18, Dav.Bell 2-35, K.Hunt 2-19, N. Chubb 2-9, A. Cooper 1-9. ATL: O. Zaccheaus 2-55, D. London 2-17, K. Pitts 1-25, P. Hesse 1-22, T. Allgeier 1-20.



2022 Cleveland Browns Weekly Release • Week 16, Game 155 • 49



TEAIVI ƏTATIƏTIGƏ	LAC	ULC
FIRST DOWNS:	26	27
TIME OF POSSESSION:	29:58	30:02
TOTAL NET YARDS: (RU/PA):	465 (238/227)	443 (213/230)
SACKS/YARDS	0/0	1/1
PUNTS/AVERAGE:	1/37.0	2/59.5
PENALTIES/YARDS:	4/17	6/65
FUMBLES/LOST:	0/0	0/0

INDIVIDUAL STATISTICS

PASSING: LAC: J. Herbert 22-34-228 (TD); CLE: J. Brissett 21-34-230 (TD). RUSHING: LAC: A. Ekeler 16-173 (TD), J. Kelley 10-49 (TD), J. Herbert 5-13, Z. Horvath 2-3, S. Michel 1-0; CLE: N.Chubb 17-134 (2 TD), K.Hunt 11-47 (TD), J.Brissett 3-32. RECEIVING: LAC: M. Williams (10-134), A. Ekeler 4-26 (TD), J. Palmer 3-24, J. Kelley 2-33, D. Carter 2-9, G. Everett 1-2; **CLE:** A. Cooper 7-76 (TD), D. Njoku 6-88, D. Peoples-Jones 4-50, K. Hunt 3-10, Dav. Bell 1-6.



WEEK 6									
			FirstEr	PATRIOTS BROWNS Oct. 16, 20 nergy Stadium, 1	15 122				
TEAM12New England37Cleveland33						4 14 9	F 38 15		
SCORIN									
Patriots		TIME		yd. Field Goal (12-6	3 8.20)				
Browns	-			yd. Field Goal (9-54					
Patriots				•	ik kick) (9-87, 4:25)	ן			
Browns	2	0:26		yd. Field Goal (9-42		·			
Patriots	3	11:22		•	. Zappe (N. Folk kic	k) (7-75, 3:38)			
Patriots	3	5:32	H. Henry 3	1 yd. pass from B. Z	appe (N. Folk kick)	(3-40, 1:30)			
Browns	4	14:35	C. York 51	yd. Field Goal (9-48	, 2:39)				
Browns	4	6:17			Brissett (pass faile	ed) (8-65, 2:44)			
Patriots 4 4:28 T. Thornton 19 yd. run (N. Folk kick) (1-19, 0:04)									

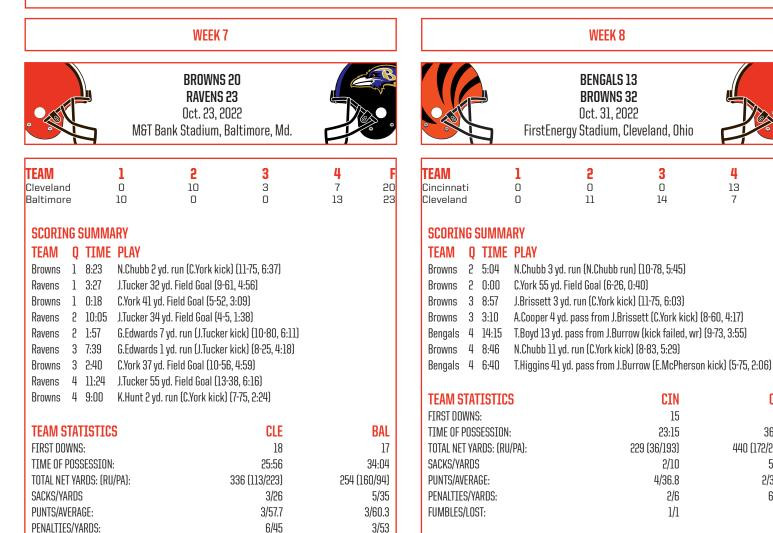
TEAM STATISTICS	NE	CLE
FIRST DOWNS:	20	16
TIME OF POSSESSION:	35:05	24:55
TOTAL NET YARDS: (RU/PA):	399 (98/301)	328 (70/258)
SACKS/YARDS	4/8	2/8
PUNTS/AVERAGE:	4/41.0	3/44.3
PENALTIES/YARDS:	12/92	7/63
FUMBLES/LOST:	1/1	3/2

INDIVIDUAL STATISTICS

PASSING: NE: B. Zappe 24-34-309 (2 TD); CLE: J. Brissett 21-45-266 (TD, 2 INT). RUSHING: NE: R. Stevenson 19-76 (2 TD), T. Thornton 3-16 (TD), K. Harris 3-5, P. Strong 1-5, B. Zappe 3-(-4); CLE: N.Chubb 12-56,, K.Hunt 4-12, D. Peoples-Jones 1-2, J. Brissett 1-0. RECEIVING: NE: D. Parker 4-64, H. Henry 4-61 (TD), J. Meyers 4-60, T. Thornton 4-37 (TD), R. Stevenson 4-15, J. Smith 2-61, K. Bourne 1-17, B. Zappe 1-(-6); CLE: D. Peoples-Jones 4-74, A. Cooper 4-44 (TD), D. Njoku 3-58, H. Bryant 3-18, P. Brown 2-21, D. Johnson 2-9, M. Woods 1-15, N. Chubb 1-14, Day. Bell 1-13.



2022 Cleveland Browns Weekly Release • Week 16, Game 155 • 50



1/1

INDIVIDUAL STATISTICS

PASSING: CIN: J. Burrow 25-35-232 (2 TD, INT); CLE: J. Brissett 17-22-278 (TD), A. Cooper O-1-O (INT).

4

13

13

32

CLE

36:45

5/39

2/33.5

6/56

1/1

440 (172/268)

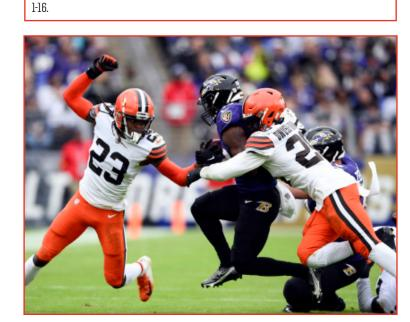
24

RUSHING: CIN: J. Mixon 8-27, S. Perine 1-7, J. Burrow 1-2; CLE: N. Chubb 23-101 (2 TD), K. Hunt (11-42), D. Johnson 4-17, J. Brissett 6-12 (TD).

RECEIVING: CIN: J. Mixon 7-32, H. Hurst 4-42, T. Higgins 3-49 (TD), T. Boyd 3-38, S. Perine 3-10, T. Irwin 2-27, C. Evans 1-26, T. Taylor 1-5, M. Wilcox 1-3; CLE: A. Cooper 5-131 (TD), D. Peoples-Jones 4-81, K. Hunt 4-30, Dav. Bell 2-27, M. Woods 1-6, N. Chubb 1-3,



2022 Cleveland Browns Weekly Release • Week 16, Game 155 • 51



RUSHING: CLE: N. Chubb 16-91 (TD), J. Brissett 3-18, K. Hunt 5-4 (TD); BAL: G. Edwards 16-66 (2

RECEIVING: CLE: D. Njoku 7-71, D. Peoples-Jones 6-71, A. Cooper 3-74, N. Chubb 2-16, H. Bryant

2-15, Dav. Bell 1-7, K. Hunt 1-4; BAL: R. Bateman 4-42, D. Duvernay 2-42, P. Ricard 2-20, I. Likely

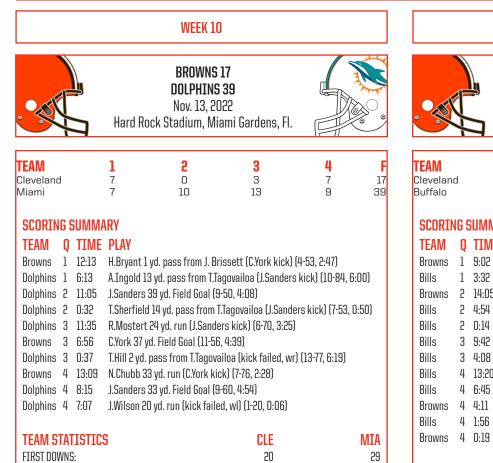
3/2

FUMBLES/LOST:

INDIVIDUAL STATISTICS

PASSING: CLE: J. Brissett 22-27-258: BAL: L. Jackson 9-16-120.

TD), L. Jackson 10-59, J. Hill 5-26, K. Drake 11-5, M. Andrews 1-4, P. Ricard 1-0.



20	29
26:46	33:14
297 (112/185)	491 (195/296)
1/6	3/27
1/41.0	0/0
6/52	5/43
1/1	1/0
	26:46 297 (112/185) 1/6 1/41.0 6/52

INDIVIDUAL STATISTICS

PASSING: CLE: J.Brissett 22-35-212 (TD); MIA: T.Tagovailoa 25-32-285 (3 TD), S.Thompson 1-1-17.
RUSHING: CLE: N.Chubb 11-63 (TD), J.Brissett 7-40, K. Hunt 6-9; MIA: J.Wilson 17-119 (TD),
R.Mostert 8-65 (TD), S.Ahmed 3-11, S.Thompson 3-0, D.Smythe 1-0, T.Tagovailoa 1-0.
RECEIVING: CLE: D.Peoples-Jones 5-99, A.Cooper 3-32, Dav.Bell 3-24, N.Chubb 3-18, H.Bryant
3-15 (TD), P.Brown 2-13, K.Hunt 1-10, A.Schwartz 1-3, D.Johnson 1-(-2); MIA: T.Hill 5-44 (TD),
J.Waddle 4-66, T.Sherfield 4-63 (TD), A.Ingold 4-45, R.Mostert 4-22, M.Gesicki 2-31, J.Wilson
2-24, C.Wilson 1-7.



WEEK 11										
<u>•</u>		23 L 122 roit, Mi.								
TEAM Cleveland Buffalo			1 7 3	2 3 10	3 0 9		F 23 31			
	SCORING SUMMARY									
TEAM		TIME								
Browns Bills	-	9:02 3:32		25 yd. pass from J.B yd. Field Goal (4-8, 1		() (9-75, 5:58)				
Browns	-	3.3C 14:05		/d. Field Goal (9-51,						
Bills	2		-	yd. Field Goal (11-34						
Bills	-	0:14		yd. pass from J.Alle		78, 1:40)				
Bills		9:42		yd. Field Goal (8-36		, -				
Bills	3	4:08	D.Singleta	ıry 5 yd. run (run fai	led) (4-73, 1:41)					
Bills	4	13:20	T.Bass 49	yd. Field Goal (7-45,	3:17)					
Bills	4	6:45	T.Bass 28	yd. Field Goal (9-54	, 5:08)					
Browns	4	4:11		7 yd. pass from J.Bri) (9-75, 2:34)				
Bills	4	1:56		yd. Field Goal (7-21,						
Browns	4	0:19	D.Peoples-Jones 2 yd. pass from J.Brissett (C.York kick) (8-75, 1:37)							

TEAM STATISTICS	CLE	BUF
FIRST DOWNS:	27	22
TIME OF POSSESSION:	26:46	33:14
TOTAL NET YARDS: (RU/PA):	396 (80/316)	357 (171/186)
SACKS/YARDS	2/11	1/8
PUNTS/AVERAGE:	3/42.3	2/49.5
PENALTIES/YARDS:	6/42	8/89
FUMBLES/LOST:	1/1	0/0

INDIVIDUAL STATISTICS

PASSING: CLE: J.Brissett 28-41-324 (3 TD); BUF: J.Allen 18-27-197 (TD).

RUSHING: CLE: K.Hunt 5-32, J.Brissett 7-29, N.Chubb 14-19; BUF: D.Singletary 18-86 (TD), J.Cook 11-86, J.Allen 3-7, N.Hines 1-(-8).

RECEIVING: CLE: A.Cooper 8-113 (2 TD), D.Peoples-Jones 5-61 (TD), H.Bryant 4-41, Dav.Bell 4-22, N.Chubb 3-48, K.Hunt 2-22, D.Njoku 2-17; **BUF:** D.Knox 7-70, G.Davis 5-68, S.Diggs 4-48 (TD), D.Singletary 2-11.



2022 Cleveland Browns Weekly Release • Week 16, Game 155 • 52

WEEK 11

				WEEK 12				
			B	UCCANEERS ROWNS 23 (O Nov. 27, 2022 Stadium, Cle	IT)		~	
TEAM Tampa Ba Cleveland		1 7 10	2 3 0	3 7 0	4 0 7	01 0 6	F 17 23	TEAM Cleveland Houston
SCORIN	IG S	SUMMA	NRY					SCORIN
TEAM	Q	TIME	PLAY					TEAM
Browns	1	10:45	A.Schwartz 31	yd. run (C.York	kick) (7-78, 4:15]		Texans
Bucs	1	5:11	C.Godwin 10 yd	. pass from T.E	Brady (R.Succop	kick) (9-75,	5:34)	Texans
Browns	1	2:22	C.York 51 yd. Fie	eld Goal (7-42,	2:49)			Browns
Bucs	2	0:39	R.Succop 42 yd	. Field Goal (10)-47, 3:14)			Browns Texans
Bucs	3	7:41	K.Kleft 5 yd. pa	ss from T.Brad	ly (R.Succop kic	k) (7-80, 3:4	8)	Browns
Browns	4	0:32	D.Njoku 5 yd. p	ass from J.Bris	ssett (C.York kic	k) (6-46, 1:3	8)	Browns
Browns	5	0:19	N.Chubb 3 yd. r	un (6-71, 2:26)				Browns
								Texans
TEAM S			5		TB		CLE	
FIRST DO	JWN	IS:			16		22	TEAM ST
TIME OF	POS	SESSIO	IN:		30:37		39:04	FIRST DOM

TIME OF POSSESSION:	30:37	39:04
TOTAL NET YARDS: (RU/PA):	325 (96/229)	367 (189/178)
SACKS/YARDS	4/32	3/17
PUNTS/AVERAGE:	9/47.2	6/54.8
PENALTIES/YARDS:	9/70	5/42
FUMBLES/LOST:	0/0	0/0

INDIVIDUAL STATISTICS

PASSING: TB: T.Brady 29-43-246 (2 TD); CLE: J. Brissett 23-37-210 (TD, INT). RUSHING: TB: R.White 14-64, K.Vaughn 4-15, J.Jones 1-15, T.Brady 1-2; CLE: N.Chubb 26-116 (TD), A.Schwartz 1-31 (TD), J.Brissett 2-27, K. Hunt (5-15). RECEIVING: TB: C.Godwin 12-110 (TD), R.White 9-45, J.Jones 3-40, M.Evans 2-31,

RECEIVING: IB: C.Bodwin 12-110 (TD), R.Wnite 9-45, J.Jones 3-40, M.Evans 2-31, C.Brate 2-15, K.Kieft 1-5 (TD); **CLE:** A.Cooper 7-94, D.Njoku 5-29 (TD), Dav.Bell 4-23, D.Peoples-Jones 2-16, H.Bryant 2-9, A.Schwartz 1-17, N.Chubb 1-16, K.Hunt 1-6.



	WEEK 13										
BROWNS 27 TEXANS 14 Dec. 4, 2022 NRG Stadium, Houston, Texas											
TEAM 1 2 3 4 F Cleveland 0 7 7 13 27 Houston 3 2 3 6 14 SCORING SUMMARY											
TEAM	ט . ח	TIME									
Texans	1	8:02		44 yd. Field Goal ([8-13, 3:51]						
Texans	2	11:53			by R.Lopez for a Sat	fety					
Browns	2	3:41			return (C.York kick)	-					
Browns	3	10:10	D.Ward 4 ye	d. fumble return ((C.York kick)						
Texans	3	5:08	K.Fairbarin	35 yd. Field Goal (7-59, 5:02)						
Browns	4	9:36	C.York 43 y	d. Field Goal (11-4a	2, 5:58)						
Browns	4	9:30			eturn (C.York kick)						
Browns		4:03	-	d. Field Goal (4-8, 1							
Texans	4	1:57	N.Collins 6	yd. pass from K.A	llen (pass failed) (7	/-75, 2:06)					

TEAM STATISTICS	CLE	HOU
FIRST DOWNS:	14	16
TIME OF POSSESSION:	32:16	27:44
TOTAL NET YARDS: (RU/PA):	304 (174/131)	283 (82/201)
SACKS/YARDS	0/0	1/1
PUNTS/AVERAGE:	6/51.8	7/50.6
PENALTIES/YARDS:	6/56	5/31
FUMBLES/LOST:	1/1	3/2

INDIVIDUAL STATISTICS

 PASSING: CLE: D.Watson 12-22-131 (INT); HOU: K.Allen 20-39-201 (TD, 2 INT).

 RUSHING: CLE: N.Chubb 17-80, K.Hunt 9-56, D.Watson 7-21, H.Bryant 1-8, A.Schwartz 1-6, J.Ford 3-3; HOU: D.Pierce 18-73, D.Ogunbowale 2-8, K.Allen 2-1.

RECEIVING: CLE: A.Cooper 4-40, D.Peoples-Jones 3-44, K.Hunt 2-18, A.Schwartz 1-12, P.Brown 1-11, H.Bryant 1-6; **HOU:** B.Jordan 4-46, C.Moore 3-46, N.Collins 3-35, D.Pierce 3-22, J.Akins 3-21, P.Dorsett 2-18, D.Ogunbowale 2-13.



2022 Cleveland Browns Weekly Release • Week 16, Game 155 • 53

10

23



SCORING SUMMARY

TEAM

Cleveland

Cincinnati

TEAM Q TIME PLAY	TEAM	Q	TIME	PLAY
------------------	------	---	------	------

1

0

0

Bengals	2	9:43	J.Chase 15 yd. pass from J.Burrow (E.McPherson kick) (9-85, 5:03)
Browns	2	2:59	C.York 26 yd. Field Goal (13-63, 6:44)
Bengals	2	0:24	S.Perine 6 yd. run (kick failed, wl) (9-75, 2:35)
Bengals	3	7:26	T.Irwin 45 yd. pass from J.Burrow (E.McPherson kick) (2-56, 0:44)
Browns	3	2:17	D.Njoku 13 yd. pass from D.Watson (C.York kick) (10-71, 5:09)
Bengals	4	14:57	E.McPherson 30 yd. Field Goal (6-63, 2:20)


TEAM STATISTICS	CLE	CIN
FIRST DOWNS:	18	23
TIME OF POSSESSION:	31:52	28:08
TOTAL NET YARDS: (RU/PA):	344 (71/273)	363 (136/227)
SACKS/YARDS	2/12	2/3
PUNTS/AVERAGE:	4/55.0	5/41.0
PENALTIES/YARDS:	9/98	4/36
FUMBLES/LOST:	0/0	0/0

INDIVIDUAL STATISTICS

PASSING: CLE: D.Watson 26-42-276 (TD, INT), J.Brissett O-1-O; **CIN:** J.Burrow 18-33-239 (2 TD, INT).

RUSHING: CLE: N.Chubb 14-34, D.Watson 6-33, K.Hunt 4-6, D.Njoku 1-(-2); **CIN:** J.Mixon 14-96, S.Perine 4-22 (TD), J.Burrow 6-10, J.Chase 1-6, T.Williams 1-2.

RECEIVING: CLE: D.Peoples Jones 8-114, D.Njoku 7-59 (TD), Dav. Bell 3-27, N.Chubb 3-20, A.Cooper 2-42, K.Hunt 2-6, H.Bryant 1-8; **CIN:** J.Chase 10-119 (TD), T.Irwin 2-58 (TD), J.Mixon 2-10, T.Taylor 1-34, M.Wilcox 1-10, T.Williams 1-6, S.Perine 1-2.



				WEEK 13						
RAVENS 3 BROWNS 13 Dec. 17, 2022 FirstEnergy Stadium, Cleveland, Ohio										
TEAM Baltimore Cleveland	_		1 0 0	2 3 6	3 0 7	4 0 0	F 3 13			
SCORIN	IG S	GUMMA	NRY							
TEAM	Q	TIME	PLAY							
Browns	2	14:10	C.York 47 y	d. Field Goal (14	-64, 7:42)					
Ravens	2	5:31	J.Tucker 53	l yd. Field Goal (!	9-27, 4:26)					
Browns	2	1:52	C.York 23 y	d. Field Goal (11 [.]	-71, 3:39)					
Browns	3	2:10	D.Peoples: 6:08)	Jones 3 yd. pass	s from D.Watson (C	:York kick) (12-	91,			
TEAM S	TAT	ISTIC	6		BAL		CLE			

TEAW JIAIIJIIGJ	DAL	ULC
FIRST DOWNS:	12	19
TIME OF POSSESSION:	26:52	33:08
TOTAL NET YARDS: (RU/PA):	324 (198/126)	283 (143/140)
SACKS/YARDS	3/21	3/12
PUNTS/AVERAGE:	1/41.0	3/51.7
PENALTIES/YARDS:	3/25	3/32
FUMBLES/LOST:	4/1	0/0

INDIVIDUAL STATISTICS

 PASSING: BAL: T.Huntley 17-30-138 (INT); CLE: D.Watson 18-28-161 (TD).

 RUSHING: BAL: J.Dobbins 13-125, G.Edwards 7-55, T.Huntley 6-15, J.Hill 1-3, P.Ricard

 1-0; CLE: N.Chubb 21-99, K.Hunt 4-24, D.Watson 6-22, J.Brissett 1-3, M.Woods 1-(-5).

 RECEIVING: BAL: D.Robinson 6-29, M.Andrews 3-31, D.Duvernay 2-29, I.Likely 2-18, J.Oliver 2-13, J.Hill 1-15, J.Dobbins 1-3; CLE: A.Cooper 4-58, D.Peoples-Jones 4-31 (TD), D.Njoku 3-28, D.Baldwin 2-25, H.Bryant 2-7, D.Felton 1-5, M.Woods 1-4, K.Hunt 1-3.



2022 Cleveland Browns Weekly Release • Week 16, Game 155 • 54

WEEK 15

2022 BROWNS W-L RECORD BREAKDOWN

	2022 SEASON				2021 SEASON			
	OVERALL	VS. AFCN	HOME	ROAD	OVERALL	VS. AFCN	HOME	ROAD
<u>Overall</u>	6-8	3-2	4-3	2-5	8-9	3-3	6-3	2-6
On grass	4-4	3-0	4-3	0-1	6-7	2-3	6-3	0-4
On artificial surfaces	2-4	0-2	0-0	2-4	2-2	1-0	0-0	2-2
When scoring first	5-5	3-1	4-2	1-3	6-5	3-1	5-1	1-4
When opponent scores first	1-3	0-1	0-1	1-2	2-4	0-2	1-2	1-2
In overtime	1-0	0-0	1-0	0-0	0-0	0-0	0-0	0-0
When leading after first quarter	4-4	2-1	3-2	1-2	3-2	2-1	3-1	0-1
When leading at halftime	4-1	2-0	2-1	2-0	7-2	3-0	5-0	2-2
<u>When leading after third quarter</u>	5-2	3-0	3-2	2-0	8-3	3-1	6-1	2-2
When trailing after first quarter	1-2	0-1	0-0	1-2	2-6	0-5	1-2	1-4
When trailing at halftime	1-5	1-2	1-1	0-4	0-6	0-5	0-5	0-4
When trailing after third quarter	1-5	0-2	1-1	0-4	0-6	0-2	0-2	0-4
When tied at halftime	1-2	0-0	1-1	0-1	1-1	0-1	1-1	0-0
On Sunday	3-8	0-5	1-3	2-5	7-6	3-2	5-2	2-4
On Monday	1-0	1-0	1-0	0-0	0-5	0-1	0-1	0-1
On Thursday	1-0	1-0	1-0	0-0	1-0	0-0	1-0	0-0
<u>On Saturday</u>	1-0	1-0	1-0	0-0	0-1	0-0	0-0	0-1
Day games (before 5 p.m.)	4-8	1-2	2-3	2-5	7-6	3-1	5-2	2-4
<u>Night games (after 5 p.m.)</u>	2-0	2-0	2-0	0-0	1-3	0-5	1-1	0-2
When CLE had 100-yard rusher	4-2	2-0	3-1	1-1	5-2	2-0	3-0	2-2
When CLE had 100-yard receiver	2-3	2-1	2-1	0-2	0-3	0-0	0-1	0-2
When CLE had 300-yard passer	0-1	0-0	0-0	0-1	0-2	0-0	0-0	0-2
When OPP had 100-yard rusher	1-2	1-0	1-1	0-1	1-2	0-1	1-0	0-2
When OPP had 100-yard receiver	2-3	0-1	1-2	1-1	1-3	1-0	1-0	0-3
When OPP had 300-yard passer	0-2	0-0	0-2	0-0	0-2	0-0	0-0	0-2

2022 REPLAYS AND CHALLENGES

(2022 BROWNS CHALLENGES)

BROWN	S CHALLE	NGES (1/3)		-
DATE	OPP.	TIME	INITIAL CALL	DECISIO
10/23	at BAL	14:16 (Q2)	Ravens QB L. Jackson scrambles left end to BLT 25 for 7 yards	Call stoo
11/27	vs. TB	14:32 (Q2)	Browns QB J. Brissett pass short left to D. Njoku pushed ob at CLV 41 for 5 vards	Call stoo
12/4	at HOU	14:54 (Q1)	K. Allen pass incomplete deep right to T. Quitoriano [D. Ward]	Call rever
OPPONE	ENT CHALI	LENGES (2/4)		
DATE	OPP.	TIME	INITIAL CALL	DECISIO
9/18	NYJ	13:46 (Q1)	Jets QB J. Flacco pass incomplete short right to T. Conklin	Call stoo
10/31	CIN	12:35 (Q2)	Browns QB J. Brissett pass deep middle to A. Cooper to CLV 45 for 17 yards	Call rever

Browns QB J. Brissett pass deep middle to A. Cooper to LLV 45 for 17 yard Bengals QB J.Burrow pass incomplete short right to J.Chase Browns QB D. Watson pass short right to A. Cooper ran ob at CIN 34 for 9:16 (Q1) 4:07 (Q3)

12/11

12/11

CIN

CIN

7 yards

ON

od for 7 yard gain od for 5 yard gain

ersed to interception by J. Johnson

ON

od for an incomplete pass ersed to an incomplete pass Call stood for an incomplete pass Call reversed to an incomplete pass

2022 STARTING LINEUPS AND INACTIVES

OFFENSIVE GAME-BY-GAME STARTERS

GAME	OPP.	WR	LT	LG	C	RG	RT	TE	TE	WR	QB	RB
9/11	at CAR	A. Cooper	J. Wills	J. Bitonio	E. Pocic	W. Teller	J. Hudson	D. Njoku	Dav. Bell (WR)	D. Peoples-Jones	J. Brissett	N. Chubb
9/18	NYJ	A. Cooper	J. Wills	J. Bitonio	E. Pocic	W. Teller	J. Hudson	D. Njoku	H. Bryant	D. Peoples-Jones	J. Brissett	N. Chubb
9/22	PIT	A. Cooper	J. Wills	J. Bitonio	E. Pocic	W. Teller	J. Conklin	D. Njoku	M. Dunn (OL)	D. Peoples-Jones	J. Brissett	N. Chubb
10/2	at ATL	A. Cooper	J. Wills	J. Bitonio	E. Pocic	W. Teller	J. Conklin	D. Njoku	H. Bryant	D. Peoples-Jones	J. Brissett	N. Chubb
10/9	LAC	A. Cooper	J. Wills	J. Bitonio	E. Pocic	W. Teller	J. Conklin	D. Njoku	H. Bryant	P. Brown (TE)	J. Brissett	N. Chubb
10/16	NE	A. Cooper	J. Wills	J. Bitonio	E. Pocic	W. Teller	J. Conklin	D. Njoku	H. Bryant	P. Brown (TE)	J. Brissett	N. Chubb
10/23	at BAL	A. Cooper	J. Wills	J. Bitonio	E. Pocic	H. Froholdt	J. Conklin	D. Njoku	H. Bryant	D. Peoples-Jones	J. Brissett	N. Chubb
10/31	CIN	A. Cooper	J. Wills	J. Bitonio	E. Pocic	H. Froholdt	J. Conklin	M. Dunn (OL)	Dav. Bell (WR)	D. Peoples-Jones	J. Brissett	N. Chubb
11/13	at MIA	A. Cooper	J. Wills	J. Bitonio	E. Pocic	W. Teller	J. Conklin	P. Brown	H. Bryant	D. Peoples-Jones	J. Brissett	N. Chubb
11/20	at BUF	A. Cooper	J. Wills	J. Bitonio	E. Pocic	W. Teller	J. Conklin	D. Njoku	A. Schwartz (WF	!) D. Peoples-Jones	J. Brissett	N. Chubb
11/27	TB	A. Cooper	J. Wills	J. Bitonio	H. Froholdt	W. Teller	J. Conklin	D. Njoku	C. Hubbard (OL)	D. Peoples-Jones	J. Brissett	N. Chubb
12/4	at HOU	A. Cooper	J. Wills	J. Bitonio	H. Froholdt	W. Teller	J. Conklin	P. Brown	Dav. Bell (WR)	D. Peoples-Jones	D. Watson	N. Chubb
12/11	at CIN	A. Cooper	J. Wills	J. Bitonio	H. Froholdt	W. Teller	J. Conklin	D. Njoku	D. Felton (WR)	D. Peoples-Jones	D. Watson	N. Chubb
12/17	BAL	A. Cooper	J. Wills	J. Bitonio	H. Froholdt	W. Teller	J. Conklin	D. Njoku	D. Felton (WR)	D. Peoples-Jones	D. Watson	N. Chubb
12/24	NO											

DEFENSIVE GAME-BY-GAME STARTERS

GAME	OPP.	DE	DT	DT	DE	WILL	MIKE	CB	CB	SS	FS S
9/11	at CAR	M. Garrett	J. Elliott	T. Bryan	J. Clowney	J. Owusu-Koramoah	A. Walker	D. Ward	G. Newsome	G. Delpit	J. Johnson R. Harrison
9/18	NYJ	M. Garrett	J. Elliott	T. Bryan	J. Clowney	J. Owusu-Koramoah	A. Walker	D. Ward	G. Newsome	G. Delpit	J. Johnson R. Harrison
9/22	PIT	M. Garrett	J. Elliott	T. Bryan	A. Wright	J. Owusu-Koramoah	A. Walker	D. Ward	G. Newsome	G. Delpit	J. Johnson S. Takitaki (SAM)
10/2	at ATL	A. Wright	J. Elliott	T. Togiai	I. Rochell	J. Owusu-Koramoah	J. Phillips	D. Ward	G. Newsome	G. Delpit	J. Johnson S. Takitaki (SAM)
10/9	LAC	M. Garrett	J. Elliott	T. Bryan	J. Clowney	J. Owusu-Koramoah	J. Phillips	D. Ward	G. Newsome	G. Delpit	J. Johnson R. Harrison
10/16	NE	M. Garrett	J. Elliott	T. Bryan	J. Clowney	J. Owusu-Koramoah	J. Phillips	M. Emerson	G. Newsome	G. Delpit	J. Johnson 🛛 T. Togiai (DT)
10/23	at BAL	M. Garrett	J. Elliott	T. Bryan	J. Clowney	J. Owusu-Koramoah	J. Phillips	M. Emerson	G. Newsome	G. Delpit	J. Johnson R. Harrison
10/31	CIN	M. Garrett	J. Elliott	T. Bryan	A. Wright	S. Takitaki (SAM)	D. Jones	M. Emerson	G. Newsome	G. Delpit	J. Johnson G. Williams (DB)
11/13	at MIA	M. Garrett	J. Elliott	T. Bryan	J. Clowney	S. Takitaki (SAM)	D. Jones	D. Ward	G. Newsome	D. Bell (S)	J. Johnson R. Harrison (S)
11/20	at BUF	M. Garrett	J. Elliott	T. Bryan	J. Clowney	J. Owusu-Koramoah S	6. Takitaki (SAM)	D. Ward	M. Emerson	G. Delpit (S)	J. Johnson A. Green (CB)
11/27	TB	M. Garrett	J. Elliott	T. Bryan	J. Clowney	J. Owusu-Koramoah	S. Takitaki	D. Ward	M. Emerson	G. Delpit (S)	J. Johnson (S) T. Fields (SAM)
12/4	at HOU	M. Garrett	J. Elliott	T. Bryan	J. Clowney	J. Owusu-Koramoah	S. Takitaki	D. Ward	G. Newsome	G. Delpit (S)	J. Johnson (S) T. Fields (SAM)
12/11	at CIN	M. Garrett	J. Elliott	T. Bryan	J. Clowney	J. Owusu-Koramoah	D. Jones	D. Ward	M. Emerson	G. Delpit	J. Johnson G. Newsome (DB)
12/17	BAL	M. Garrett	J. Elliott	B. Stille	T. Bryan	J. Kunaszyk	D. Jones	D. Ward	G. Newsome	G. Delpit	J. Johnson T. Fields (SAM)
12/24	NO				-	-					

12/24 NO 1/1 at WAS

1/1

1/8

at WAS

at PIT

1/8 at PIT

GAME-BY-GAME INACTIVES

GAME	OPP.
9/11	at CAR QB K. Mond, WR M. Woods, RB D. Johnson, S R. LeCounte, DE I. Thomas, T C. Hubbard, T J. Conklin
9/18	NYJ QB K. Mond, WR M. Woods, RB D. Johnson, S R. LeCounte, T C. Hubbard, T J. Conklin, DT P. Winfrey
9/22	PIT QB K. Mond, WR M. Woods, RB D. Felton, S R. LeCounte, T J. Haeg, T C. Hubbard, DE J. Clowney
10/2	at ATL QB K. Mond, WR M. Woods, T J. Haeg, T C. Hubbard, DE J. Clowney, DE M. Garrett, DT T. Bryan
10/9	LAC QB K. Mond, WR M. Woods, RB D. Felton, T J. Haeg, T D. Forbes, T C. Hubbard, TE M. Forristall
10/16	NE QB K. Mond, CB D. Ward, RB D. Felton, T J. Haeg, T D. Forbes, T C. Hubbard, DE J. Clowney
10/23	at BAL QB K. Mond, WR A. Schwartz, CB D. Ward, T J. Haeg, T C. Hubbard, G W. Teller, DE I. Rochell
10/31	CIN QB K. Mond, CB D. Ward, LB J. Owusu-Koramoah, T C. Hubbard, G W. Teller, TE D. Njoku, DT P. Winfrey
11/13	at MIA QB K. Mond, RB D. Felton, LB J. Owusu-Koramoah, CB T. Graham, G M. Dunn, TE D. Njoku, DT P. Winfrey
11/20	at BUF QB K. Mond, CB G. Newsome, RB D. Felton, S D. Bell, DE I. Thomas, G D. Forbes, DT P. Winfrey
11/27	TB QB K. Mond, WR M. Woods, CB G. Newsome, RB D. Felton, DE C. Winovich, DT T. Togiai
12/4	at HOU QB K. Mond, WR M. Woods, CB T. Graham, DE I. Thomas, TE D. Njoku, DT T. Togiai
12/11	at CIN QB K. Mond, WR J. Darden, LB R. Ragland, CB G. Williams, DE C. Winovich, T C. Hubbard, DT T. Togiai
12/17	BAL QB K. Mond, WR J. Darden, WR Dav. Bell, CB T. Graham, DE I. Thomas, T C. Hubbard, DT T. Togiai
12/24	NO
1/1	at WAS
1/8	at PIT

2022 DEFENSIVE GAME-BY-GAME STATS

INTERCEPTIONS

GAME	OPP.	NO.	YARDS	S LG	TD	PLAYERS	
9/11	at CAR	1	-4	-4	0	G. Delpit	
9/18	NYJ	0	0	-	0	None	
9/22	PIT	0	0	-	0	None	
10/2	at ATL	1	0	0	0	D. Ward	
10/9	LAC	0	0	-	0	None	
10/16	NE	0	0	-	0	None	
10/23	at BAL	0	0	-	0	None	
10/31	CIN	1	0	0	0	A. Green	
11/13	at MIA	0	0	-	0	None	
11/20	at BUF	0	0	-	0	None	
11/27	TB	0	0	-	0	None	
12/4	at HOU	2	16	16	1	J. Johnson, T. Fields	
12/11	at CIN	1	5	5	0	D. Jones	
12/17	BAL	1	0	0	0	D. Ward	
12/24	NO						
1/1	at WA						
1/8	at PIT						
TOTALS	14 GAMES	7	17	16	1		

FUMBLES

		FUMBLES FORC	ED		FUMBL	ES RECOVERED
GAME	OPP.	NO.	PLAYERS		NO.	PLAYERS
9/11	at CAR	1	M. Garrett		0	None
9/18	NYJ	2	J. Clowney, J.	. Owusu-Koramoah	1	J. Clowney
9/22	PIT	1	J. Johnson		1	D. Ward
10/2	at ATL	0	None		0	None
10/9	LAC	0	None		0	None
10/16	NE	1	M. Garrett		1	J. Johnson
10/23	at BAL	1	J. Owusu-Koi	ramoah	1	I. Thomas
10/31	CIN	1	S. Takitaki		1	T. Togiai
11/13	at MIA	0	None		0	None
11/20	at BUF	0	None		Ō	None
11/27	TB	0	None		Ō	None
12/4	at HOU	1	T. Fields		1	D. Ward
12/11	at CIN	Ō	None		Ō	None
12/17	BAL	1	J. Johnson		1	J. Johnson
12/24	NO	-	,,,,,,,,,,,,,,,,,,,,,,,,,,,,,,,,,,,,,,,		-	51561116611
1/1	at WAS					
1/8	at PIT					
TOTALS 1		9			7	
				QUARTERBACK SACKS		
GAME	OPP.	NO.	YARDS	PLAYERS		
9/11	at CAR	4	22	M. Garrett (2), J. Clowney (0.5), R. Harrison	(N 5) oŀ	neon (0.5). Τ. Τοσίαι (0.5)
9/18	NYJ	2	15	M. Garrett (1), J. Clowney (1)	(0.0), J. JOI	113011 (0.0), 1. Togiai (0.0)
9/22	PIT	1	3	J. Phillips (1)		
10/2	at ATL	1	8	J. Elliott (1)		
10/9	LAC	1	1	J. Phillips (1)		
10/16	NE	2	8	M. Garrett (2)		
10/23	at BAL	3	26	T. Bryan (1), M. Emerson (1), M. Garrett (1)		
10/23		5	39	M. Garrett (1.5), D. Jones (1), S. Takitaki (1),	I Thomae	(1) T Bryan (0 5)
11/13	at MIA	1	6	D. Jones (0.5), G. Newsome (0.5)	1. 111011103	(1), 1. Di yuli (0.0)
11/20	at BUF	2	11	M. Garrett (1), T. Bryan (1)		
11/27	TB	3	17	M. Garrett (1.5), J. Elliott (1), J. Clowney (0.5	3	
12/4	at HOU	0	0	None	1)	
12/11	at CIN	2	12	M. Garrett (2)		
12/11	BAL	с 3	12	M. Garrett (1.5), D. Jones (1), P. Winfrey (0.5	1	
12/24	NO	J	ĨĽ	w. טמודפני (ב.טן, ט. סטוופט (בן, ד. wiiii)פּץ (U.J	u -	
1/1	at WAS					
1/1 1/8	at WA5 at PIT					
TOTALS 1		30	180			
IUIALS I	4 UAIVIED	au	100			

2022 CLEVELAND BROWNS INDIVIDUAL BESTS

BROWNS

LONGEST RUN FROM SCRIMMAGE:	
LONGEST TOUCHDOWN RUN:	
LONGEST PASS COMPLETION:	
LONGEST TOUCHDOWN PASS:	
LONGEST PUNT RETURN:	
LONGEST KICKOFF RETURN:	
MOST INTERCEPTIONS:	
	(10/31); J. Johnson, at HOU (12/4); T. Fields, at HOU (12/4); D. Jones, at CIN (12/11)
LONGEST INTERCEPTION RETURN:	
LONGEST PUNT:	
LONGEST FIELD GOAL:	
MOST RUSHING ATTEMPTS:	
MOST RUSHING YARDS:	
MOST PASS ATTEMPTS:	
MOST PASS COMPLETIONS:	
MOST YARDS PASSING:	
MOST RECEPTIONS:	
MOST YARDS RECEIVING:	
MOST INTERCEPTIONS THROWN:	
MOST RUSHING TOUCHDOWNS:	
MOST TOUCHDOWN PASSES:	
MOST TOUCHDOWN RECEPTIONS:	
MOST QB SACKS:	

OPPONENTS

LONGEST TOUCHDOWN RUN: LONGEST PASS COMPLETION: LONGEST TOUCHDOWN PASS: LONGEST PIINT RETURN:	
LUNUEDI NIGNUFF NETURIN:	
	(10/16), K. Dugger, vs. NE (10/16); V. Bell, vs. CIN (10/31); M. Edwards, vs. TB (11/27); J. Pitre, at HOU (12/4); J. Bates, at CIN (12/11)
LONGEST INTERCEPTION RETURN:	
LONGEST PUNT:	
LONGEST FIELD GOAL:	
MOST RUSHING ATTEMPTS:	
MOST RUSHING YARDS:	
MOST PASS ATTEMPTS:	
MOST PASS COMPLETIONS:	
MOST YARDS PASSING:	
MOST YARDS RECEIVING:	
MOST INTERCEPTIONS THROWN:	
MOST RUSHING TOUCHDOWNS:	
MOST TOUCHDOWN PASSES:	
MOST TOUCHDOWN RECEPTIONS:	
MUSI QB SACKS:	

2022 BROWNS TEAM SCORING

				BROWNS				1			OPPONENTS		
GAME	OPP.	1ST	2ND	3RD	4TH	OT	TOTAL	1ST	2ND	3RD	4TH	OT	TOTAL
9/11	at CAR	0	17	3	6	0	26	0	7	0	17	0	24
9/18	vs. NYJ	7	7	3	13	0	30	0	14	0	17	0	31
9/22	vs. PIT	7	6	3	13	0	29	0	14	0	3	0	17
10/2	at ATL	0	10	3	7	0	20	10	0	0	13	0	23
10/9	vs. LAC	14	7	7	0	0	28	3	14	10	3	0	30
10/16	vs. NE	3	3	0	9	0	15	3	7	14	14	0	38
10/23	at BAL	10	0	3	7	0	20	3	10	7	3	0	23
10/31	vs. CIN	0	11	14	7	0	32	0	0	0	13	0	13
11/13	at MIA	7	0	3	7	0	17	7	10	13	9	0	39
11/20	at BUF	7	3	0	13	0	23	3	10	9	9	0	31
11/27	vs. TB	10	0	0	7	6	23	7	3	7	0	0	17
12/4	at HOU	0	7	7	13	0	27	3	2	3	6	0	14
12/11	at CIN	0	3	7	0	0	10	0	13	7	3	0	23
12/17	vs. BAL	0	6	7	0	0	13	0	3	0	0	0	3
TOTALS 14	4 GAMES	65	80	60	102	6	313	39	107	70	110	0	326
								1					

2022 TURNOVER TABLE

						1						
			TAKEAWAYS							GIVEAWAYS	3	
GAME	OPP.	FUMBLES	INTS	TOTAL	PTS OFF		FUMBLES	INT	TOTAL	PTS OFF	DIFFERENCE	RESULT
9/11	at CAR	0	1	1	7		0	0	0	0	+]	W, 26-24
9/18	vs. NYJ	1	0	1	0		0	1	1	0	0	L, 31-30
9/22	vs. PIT	1	0	1	6		0	0	0	0	+]	W, 29-17
10/2	at ATL	0	1	1	3		1	1	2	7	-1	L, 23-20
10/9	vs. LAC	0	0	0	0		0	1	1	0	-1	L. 30-28
10/16	vs. NE	1	0	1	0		2	2	4	24	-3	L, 38-15
10/23	at BAL	1	0	1	0		2	0	2	7	-1	L, 23-20
10/31	vs. CIN	1	1	2	0		1	1	2	0	0	W, 32-13
11/13	at MIA	0	0	0	0		1	0	1	3	-1	L, 39-17
11/20	at BUF	0	0	0	0		1	0	1	3	-1	L, 31-23
11/27	vs. TB	0	0	0	0		0	1	1	0	-1	W, 23-16 (OT)
12/4	at HOU	2	2	4	17		1	1	2	3	+2	W, 27-14
12/11	at CIN	0	1	1	0		0	1	1	0	0	L, 23-10
12/17	vs. BAL	1	1	2	7		0	0	0	0	+2	W, 13-3
TOTALS 14	GAMES	7	6	13	40		9	9	18	47	-3	

2022 BROWNS SCORING DRIVES

SEPT. 11 AT CAROLINA PANTHERS

TEAM	QTR.	TIME	SCORING PLAY	١	CLE	CAR
Browns	2	10:49	K.Hunt 1 yd. pass from J.Brissett (C.York kick) (3-42, 1:37)	-	7	0
Browns	2	4:46	K.Hunt 24 yd. run (C.York kick) (8-78, 4:33)		14	0
Panthers	2	1:57	C.McCaffrey 1 yd. run (E.Pineiro kick) (6-75, 2:49)		14	7
Browns	2	0:21	C.York 26 yd. Field Goal (9-52, 1:36)		17	7
Browns	3	7:42	C.York 34 yd. Field Goal (13-58, 7:18)	i	20	7
Panthers	4	12:51	B.Mayfield 7 yd. run (E.Pineiro kick) (11-75, 4:44)	i	20	14
Browns	4	6:13	C.York 36 yd. Field Goal (10-57, 6:38)	;	23	14
Panthers	4	6:02	R.Anderson 75 yd. pass from B.Mayfield (E.Pineiro kick) (1-75, 0:11)	;	23	21
Panthers	4	1:13	E.Pineiro 34 yd. Field Goal (7-64, 1:01)	i	23	24
Browns	4	0:08	C.York 58 yd. Field Goal (6-35, 1:05)	;	26	24

SEPT. 18 VS. NEW YORK JETS

TEAM	QTR.	TIME	SCORING PLAY	NY	J CLE
Browns	1	4:55	N.Chubb 4 yd. run (C.York kick) (14-90, 8:37)	0	7
Jets	2	13:06	G.Wilson 2 yd. pass from J. Flacco (G.Zuerlein kick) (13-75, 6:49)	7	7
Browns	2	8:17	A.Cooper 6 yd. pass from J. Brissett (C.York kick) (10-61, 4:49)	7	14
Jets	2	0:11	B.Hall 10 yd. pass from J. Flacco (G.Zuerlein kick) (8-54, 0:54)	14	14
Browns	3	9:58	C.York 22 yd. Field Goal (11-76, 5:02)	14	17
Jets	4	14:19	G.Zuerlein 57 yd. Field Goal (9-51, 4:45)	17	17
Browns	4	9:21	N.Chubb 7 yd. run (C.York kick) (9-75, 4:58)	17	24
Browns	4	1:55	N.Chubb 12 yd. run (kick failed) (6-42, 0:35)	17	30
Jets	4	1:22	C.Davis 66 yd. pass from J. Flacco (G.Zuerlein kick) (2-75, D:33)	24	30
Jets	4	0:22	G.Wilson 15 yd. pass from J. Flacco (G.Zuerlein kick) (9-53, 1:00)	31	30

SEPT. 22 VS. PITTSBURGH STEELERS

TEAM	QTR.	TIME	SCORING PLAY	Р	IT CLE
Browns	1	2:54	A.Cooper 11 yd. pass from J.Brissett (C.York kick) (7-60, 3:01)	0	7
Steelers	2	14:55	N.Harris 5 yd. run (C.Boswell kick) (7-75, 2:59)	7	7
Browns	2	8:58	D.Njoku 7 yd. pass from J.Brissett (kick failed, hru) (12-79, 5:57)	7	13
Steelers	2	3:50	M.Trubisky 1 yd. run (C.Boswell kick) (10-75, 5:08)	14	4 13
Browns	3	2:31	C.York 34 yd. Field Goal (14-70, 7:02)	1/	4 16
Browns	4	9:29	N.Chubb 1 yd. run (C.York kick) (11-80, 6:35)	14	4 23
Steelers	4	1:48	C.Boswell 34 yd. Field Goal (7-63, 1:25)	ľ	7 23
Browns	4	0:00	D.Ward fumble recovery in end zone	1	7 29

OCT. 2 AT ATLANTA FALCONS

TEAM	QTR.	TIME	SCORING PLAY	CLE	ATL
Falcons	1	3:36	Y.Koo 30 yd. Field Goal (14-84, 6:43)	0	3
Falcons	1	1:20	C.Patterson 13 yd. run (Y.Koo kick) (3-31, 1:32)	0	10
Browns	2	7:35	J.Brissett 4 yd. run (C.York kick) (16-75, 8:45)	7	10
Browns	2	0:07	C.York 29 yd. Field Goal (13-69, 6:24)	10	10
Browns	3	3:06	C.York 45 yd. Field Goal (7-16, 3:51)	13	10
Falcons	4	12:51	C.Huntley 5 yd. run (Y.Koo kick) (10-75, 5:15)	13	17
Browns	4	9:51	N.Chubb 28 yd. run (C.York kick) (6-75, 3:00)	20	17
Falcons	4	7:19	Y.Koo 21 yd. Field Goal (7-73, 2:32)	20	20
Falcons	4	2:28	Y.Koo 45 yd. Field Goal (6-64, 1:07)	20	23

OCT. 9 VS LOS ANGELES CHARGERS

TEAM Browns Browns Chargers Chargers Chargers Browns Chargers Chargers Browns	QTR. 1 1 2 2 3 3 3 3	TIME 12:01 4:01 2:26 13:39 5:51 2:55 10:21 5:47 0:55	SCORING PLAY N.Chubb 41 yd. run (C.York kick) (5-75, 2:59) A.Cooper 11 yd. pass from J.Brissett (C.York kick) (9-72, 4:51) T.Bertolet 28 yd. Field Goal (5-66, 1:35) J.Kelley 5 yd. run (T.Bertolet kick) (5-75, 2:02) A.Ekeler 12 yd. pass from J.Herbert (T.Bertolet kick) (12-99, 6:00) N.Chubb 2 yd. run (C.York kick) (6-75, 2:56) A.Ekeler 22 yd. run (T.Bertolet kick) (9-75, 4:39) T.Bertolet 25 yd. Field Goal (7-23, 3:04) K.Hunt 2 yd. run (C.York kick) (11-75, 4:52)	LAC CL 0 7 0 14 3 14 10 14 17 14 17 21 24 21 27 21 27 28
Chargers	4	9:29	T.Bertolet 27 yd. Field Goal (13-66, 6:26)	30 28
			OCT. 16 VS NEW ENGLAND PATRIOTS	
TEAM Patriots Browns Patriots Browns Patriots Patriots Browns Browns Patriots Patriots Patriots	QTR. 1 2 3 3 4 4 4 4 4	TIME 7:31 3:00 3:23 0:26 11:22 5:32 14:35 6:17 4:28 3:40	SCORING PLAY N.Folk 19 yd. Field Goal (12-63, 6:50) C.York 39 yd. Field Goal (9-54, 4:31) R.Stevenson 31 yd. run (N.Folk kick) (9-87, 4:25) C.York 48 yd. Field Goal (9-42, 2:57) T.Thornton 2 yd. pass from B.Zappe (N.Folk kick) (7-75, 3:38) H.Henry 31 yd. pass from B.Zappe (N.Folk kick) (3-40, 1:30) C.York 51 yd. Field Goal (9-48, 2:39) A.Cooper 15 yd. pass from J.Brissett (pass failed) (8-65, 2:44) T.Thornton 19 yd. run (N.Folk kick) (3-8, 0:16)	NE CL 3 0 3 3 10 3 10 6 17 6 24 6 24 9 24 15 31 15 38 15
			OCT. 23 AT BALTIMORE RAVENS	
TEAM Browns Ravens Browns Ravens Ravens Browns Ravens Browns Browns	QTR. 1 1 2 3 3 4 4	TIME 8:23 3:27 0:18 10:05 1:57 7:39 2:40 11:24 9:00	SCORING PLAY N.Chubb 2 yd. run (C.York kick) (11-75, 6:37) J.Tucker 32 yd. Field Goal (9-61, 4:56) C.York 41 yd. Field Goal (5-52, 3:09) J.Tucker 34 yd. Field Goal (4-5, 1:38) G.Edwards 7 yd. run (J.Tucker kick) (10-80, 6:11) G.Edwards 1 yd. run (J.Tucker kick) (8-25, 4:18) C.York 37 yd. Field Goal (10-56, 4:59) J.Tucker 55 yd. Field Goal (13-38, 6:16) K.Hunt 2 yd. run (C.York kick) (7-75, 2:24)	CLEBA707310310610131020132013232023
			OCT. 31 VS. CINCINNATI BENGALS	
TEAM Browns Browns Browns Bengals Browns Bengals	QTR. 2 3 3 4 4 4	TIME 5:04 0:00 8:57 3:10 14:15 8:46 6:40	SCORING PLAY N.Chubb 3 yd. run (N.Chubb run) (10-78, 5:04) C.York 55 yd. Field Goal (6-26, 0:40) J.Brissett 3 yd. run (C.York kick) (11-75, 6:03) A.Cooper 4 yd. pass from J.Brissett (C.York kick) (8-60, 4:17) T.Boyd 13 yd. pass from J.Burrow (kick failed, wr) (9-73, 3:55) N.Chubb 11 yd. run (C.York kick) (8-83, 5:29) T.Higgins 41 yd. pass from J.Burrow (E.McPherson kick) (5-75, 2:06)	CINCL080110180256256321332
			NOV. 13 AT MIAMI DOLPHINS	
TEAM Browns Dolphins Dolphins Dolphins Dolphins Browns Dolphins Browns Dolphins Dolphins	QTR. 1 2 3 3 3 4 4 4	TIME 12:13 6:13 11:05 0:32 11:35 6:56 0:37 13:09 8:15 7:07	SCORING PLAY H.Bryant 1 yd. pass from J. Brissett (C.York kick) (4-53, 2:47) A.Ingold 13 yd. pass from T.Tagovailoa (J.Sanders kick) (10-84, 6:00) J.Sanders 39 yd. Field Goal (9-50, 4:08) T.Sherfield 14 yd. pass from T.Tagovailoa (J.Sanders kick) (7-53, 0:50) R.Mostert 24 yd. run (J.Sanders kick) (6-70, 3:25) C.York 37 yd. Field Goal (11-56, 4:39) T.Hill 2 yd. pass from T.Tagovailoa (kick failed, wr) (13-77, 6:19) N.Chubb 33 yd. run (C.York kick) (7-76, 2:28) J.Sanders 33 yd. Field Goal (9-60, 4:54) J.Wilson 20 yd. run (kick failed, wl) (1-20, 0:06)	CLE MI 7 0 7 7 7 10 7 17 7 24 10 24 10 30 17 30 17 33 17 39

NOV. 20 AT BUFFALO BILLS

TEAM	QTR.	TIME	SCORING PLAY	CLE	BUF
Browns	1	9:02	A.Cooper 25 yd. pass from J.Brissett (C.York kick) (9-75, 5:58)	7	0
Bills	1	3:32	T.Bass 42 yd. Field Goal (4-8, 1:44)	7	3
Browns	2	14:05	C.York 32 yd. Field Goal (9-51, 4:27)	10	3
Bills	2	4:54	T.Bass 36 yd. Field Goal (11-34, 3:23)	10	6
Bills	2	0:14	S.Diggs 5 yd. pass from J.Allen (T.Bass kick) (11-78, 1:40)	10	13
Bills	3	9:42	T.Bass 56 yd. Field Goal (8-36, 5:18)	10	16
Bills	3	4:08	D.Singletary 5 yd. run (run failed) (4-73, 1:41)	10	22
Bills	4	13:20	T.Bass 49 yd. Field Goal (7-45, 3:17)	10	25
Bills	4	6:45	T.Bass 28 yd. Field Goal (9-54, 5:08)	10	28
Browns	4	4:11	A.Cooper 7 yd. pass from J.Brissett (pass failed) (9-75, 2:34)	16	28
Bills	4	1:56	T.Bass 39 yd. Field Goal (7-21, 2:15)	16	31
Browns	4	0:19	D.Peoples-Jones 2 yd. pass from J.Brissett (C.York kick) (8-75, 1:37)	23	31
DIUWII5	4	0:13		EJ	31
			NOV. 27 VS TAMPA BAY BUCCANEERS		
TEAM	QTR.	TIME	SCORING PLAY	TB	CLE
Browns	1	10:45	A.Schwartz 31 yd. run (C.York kick) (7-78, 4:15)	0	7
Buccaneers	1	5:11	C.Godwin 10 yd. pass from T.Brady (R.Succop kick) (9-75, 5:34)	7	7
Browns	1	2:22	C.York 51 yd. Field Goal (7-42, 2:49)	7	10
Buccaneers	2	0:39	R.Succop 42 yd. Field Goal (10-47, 3:14)	10	10
Buccaneers	3	7:41	K.Kleft 5 yd. pass from T.Brady (R.Succop kick) (7-80, 3:48)	17	10
Browns	4	0:32	D.Njoku 5 yd. pass from J.Brissett (C.York kick) (6-46, 1:38)	17	17
Browns	5	0:19	N.Chubb 3 yd. run (6-71, 2:26)	17	23
			DEC. 4 AT HOUSTON TEXANS		
TEAM	QTR.	TIME	SCORING PLAY	CLE	HOU
Texans	1	8:02	K.Fairbairn 44 yd. Field Goal (8-13, 3:51)	0	3
Texans	2	11:53	N.Chubb tackled in endzone by R.Lopez for a Safety	0	5
Browns	2	3:41	D.Peoples-Jones 76 yd. punt return (C.York kick)	7	5
Browns	3	10:10	D.Ward 4 yd. fumble return (C.York kick)	14	5
Texans	3	5:08	K.Fairbairn 35 yd. Field Goal (7-59, 5:02)	14	8
Browns	4	9:36	C.York 43 yd. Field Goal (11-42, 5:58)	17	8
Browns	4	9:30	T.Fields 16 yd. interception return (C.York kick)	24	8
Browns	4	4:03	C.York 42 yd. Field Goal (4-8, 1:26)	27	8
Texans	4	1:57	N.Collins 6 yd. pass from K.Allen (pass failed) (7-75, 2:06)	27	14
IEXAIIS	4	1.01		LI	14
			DEC. 11 AT CINCINNATI BENGALS		
TEAM	QTR.	TIME	SCORING PLAY	CLE	CIN
Bengals	2	9:43	J.Chase 15 yd. pass from J.Burrow (E.McPherson kick) (9-85, 5:03)	0	7
Browns	2	2:59	C.York 26 yd. Field Goal (13-63, 6:44)	3	7
Bengals	2	0:24	S.Perine 6 yd. run (kick failed, wl) (9-75, 2:35)	3	13
Bengals	3	7:26	T.Irwin 45 yd. pass from J.Burrow (E.McPherson kick) (2-56, 0:44)	3	20
Browns	3	2:17	D.Njoku 13 yd. pass from D.Watson (C.York kick) (10-71, 5:09)	10	20
Bengals	4	14:57	E.McPherson 30 yd. Field Goal (6-63, 2:20)	10	23
			DEC. 17 VS BALTIMORE RAVENS		
TEAM	QTR.	TIME	SCORING PLAY	BAL	CLE
Browns	2	14:10	C.York 47 yd. Field Goal (14-64, 7:42)	0	3
Ravens	2	5:31	J.Tucker 53 yd. Field Goal (9-27, 4:26)	3	3
Browns	2	1:52	C.York 23 yd. Field Goal (11-71, 3:39)	3	5 6
Browns	3	2:10	D.Peoples-Jones 3 yd. pass from D.Watson (C.York kick) (12-91, 6:08)	3	13
GIIWUJ	U	L.10	אי כסאיפי איזיט איז איזיגע איז איזיגע איז איזעראטער איזער איזער איזער איז גער איז גערער איז איז איז איזער איזער	U	IJ

2022 BALL POSSESSION AND DRIVE CHART

CLEVELAND BROWNS AT CAROLINA PANTHERS (9/11/22)

	BROWNS (38:26) Average Drive Start CLE 33					PANTHERS (21:34) Average Drive Start Car 22				
	PLAYS	YARDS	TIME	END		PLAYS	YARDS	TIME	END	
1.	8	29	4:12	Downs	1.	3	-1	1:31	Punt	
2.	8	24	4:52	Punt	2.	3	-4	2:32	Punt	
3.	3	2	0:58	Punt	3.	5	3	2:01	Punt	
4.	3	42	1:37	Touchdown	4.	5	12	1:28	Interception	
5.	8	78	4:33	Touchdown	5.	3	3	1:30	Punt	
6.	9	52	1:36	Field Goal	6.	6	75	2:49	Touchdown	
7.	13	58	7:18	Field Goal	7.	2	-1	0:21	End of Half	
8.	3	3	1:49	Punt	8.	4	3	3:18	Punt	
9.	10	57	6:38	Field Goal	9.	11	75	4:44	Touchdown	
10.	7	19	3:48	Punt	10.	1	75	0:11	Touchdown	
11.	6	35	1:05	Field Goal	11.	7	64	1:01	Field Goal	
					12.	1	-3	0:08	End of Game	

CLEVELAND BROWNS VS. NEW YORK JETS (9/18/22)

	BROWNS (32:14) Average drive start CLE 26					JETS (27:46) Average drive start Nyj 30				
	PLAYS	YARDS	TIME	END			PLAYS	YARDS	TIME	END
1.	14	90	8:37	Touchdown	1	1.	3	9	1:28	Punt
2.	10	61	4:49	Touchdown	í	2.	13	75	6:49	Touchdown
3.	3	-2	2:19	Punt		3.	8	49	4:53	Fumble
4.	1	-1	0:11	End of Half	1	4.	8	54	0:54	Touchdown
5.	11	76	5:02	Field Goal		5.	9	22	3:57	Punt
6.	4	22	1:57	Punt		6.	9	51	4:45	Field Goal
7.	9	75	4:58	Touchdown		7.	3	6	1:44	Punt
8.	6	19	3:30	Punt	{	8.	3	2	1:37	Punt
9.	6	42	0:35	Touchdown	(9.	2	75	0:33	Touchdown
10.	2	21	0:16	Interception	i	10.	9	53	1:00	Touchdown
				·		11.	1	-1	0:06	End of Game

CLEVELAND BROWNS VS. PITTSBURGH STEELERS (9/22/22)

	BROWNS (36:09) Average drive start cle 30					STEELERS (23:51) Average drive start pit 23				
	PLAYS	YARDS	TIME	END			PLAYS	YARDS	TIME	END
l.	5	14	2:00	Touchdown		1.	4	18	1:56	Punt
2.	3	0	2:27	Touchdown	i	2.	5	16	2:42	Missed FG
3.	7	60	3:01	Punt		3.	7	75	2:59	Touchdown
4.	12	79	5:57	End of Half		4.	10	75	5:08	Touchdown
5.	9	57	3:20	Field Goal		5.	4	25	0:30	End of Half
6.	14	70	7:02	Punt		6.	10	38	5:27	Punt
7.	11	80	6:35	Touchdown		7.	3	7	1:27	Punt
8.	5	9	3:03	Punt		8.	3	-5	0:57	Punt
9.	3	-7	1:05	Touchdown		9.	3	4	1:11	Punt
10.	3	9	1:39	Interception		10.	7	63	1:25	Field Goal
						11.	1	-2	0:09	Fumble

CLEVELAND BROWNS AT ATLANTA FALCONS (10/2/22)

	BROWNS (35:44) Average Drive Start CLE 27				FALCONS (24:16) Average Drive Start atl 25				
	PLAYS	YARDS	TIME	END		PLAYS	YARDS	TIME	END
1.	8	71	4:41	Downs	1.	14	84	6:43	Field Goal
2.	2	15	0:44	Fumble	2.	3	31	1:32	Touchdown
3.	16	75	8:45	Touchdown	3.	3	6	1:04	Punt
4.	13	69	6:24	Field Goal	4.	1	-1	0:07	End of Half
5.	3	3	1:58	Punt	5.	3	4	1:02	Punt
6.	3	2	1:04	Punt	6.	4	-16	1:24	Punt
7.	7	16	3:51	Field Goal	7.	5	18	2:35	Interception
8.	6	75	3:00	Touchdown	8.	10	75	5:15	Touchdown
9.	7	31	3:44	Punt	9.	7	73	2:32	Field Goal
10.	8	21	1:33	Interception	10.	6	64	1:07	Field Goal
				·	11.	2	-2	0:55	End of Game

CLEVELAND BROWNS VS. LOS ANGELES CHARGERS (10/9/22)

	BROWNS (30:02) Average drive start CLE 29							GERS (29:58) Rive Start Lac 28	}
	PLAYS	YARDS	TIME	END		PLAYS	YARDS	TIME	END
1.	5	75	2:59	Touchdown	l.	10	55	3:09	Downs
2.	9	72	4:51	Touchdown	2.	5	66	1:35	Field Goal
3.	3	4	1:45	Punt	3.	5	75	2:02	Touchdown
4.	3	6	1:48	Punt	4.	12	99	6:00	Touchdown
5.	6	75	2:56	Touchdown	5.	3	9	1:07	Punt
6.	8	45	1:37	Missed FG	6.	1	-1	0:11	End of Half
7.	4	5	1:30	Downs	7.	9	75	4:39	Touchdown
8.	11	75	4:52	Touchdown	8.	7	23	3:04	Field Goal
9.	12	73	6:45	Interception	9.	13	66	6:26	Field Goal
10.	6	10	0:59	Missed FG	10.	6	29	1:34	Downs
					11.	1	-1	0:11	End of Game

CLEVELAND BROWNS VS. NEW ENGLAND PATRIOTS (10/16/22)

	BROWNS (24:55) Average drive start CLE 27					PATRIOTS (35:05) Average drive start ne 40					
	PLAYS	YARDS	TIME	END			PLAYS	YARDS	TIME	END	
1.	2	6	0:39	Interception		1.	12	63	6:50	Field Goal	
2.	9	54	4:31	Field Goal		2.	3	10	2:13	Fumble	
3.	5	20	1:51	Downs		3.	5	24	2:21	Punt	
4.	7	38	3:47	Punt		4.	9	87	4:25	Touchdown	
5.	9	42	2:57	Field Goal		5.	1	5	0:26	End of Half	
6.	6	7	2:14	Punt		6.	7	75	3:38	Touchdown	
7.	1	0	0:11	Interception		7.	3	-2	1:55	Punt	
8.	3	-2	1:00	Punt		8.	3	40	1:30	Touchdown	
9.	9	48	2:39	Field Goal		9.	3	2	2:18	Punt	
10.	8	65	2:44	Touchdown		10.	11	50	5:34	Missed FG	
11.	2	5	0:32	Fumble		11.	3	-11	1:45	Punt	
12.	9	46	1:50	Downs		12.	1	19	0:04	Touchdown	
						13.	3	8	0:16	Touchdown	
						14.	3	-4	1:50	End of Game	

CLEVELAND BROWNS AT BALTIMORE RAVENS (10/23/22)

	BROWNS (25:56) Average Drive Start CLE 23				RAVENS (34:04) AVERAGE DRIVE START BAL 25				
	PLAYS	YARDS	TIME	END		PLAYS	YARDS	TIME	END
1.	11	75	6:37	Touchdown	1.	9	61	4:56	Field Goal
2.	5	52	3:09	Field Goal	2.	3	0	1:!2	Punt
3.	3	-4	2:23	Punt	3.	4	5	1:38	Field Goal
4.	3	-1	1:57	Punt	4.	10	80	6:11	Touchdown
5.	7	42	1:32	Punt	5.	1	-1	0:25	End of Half
6.	3	-15	1:26	Fumble	6.	3	-19	1:37	Punt
7.	10	56	4:59	Field Goal	7.	7	24	3:33	Touchdown
8.	7	75	2:23	Touchdown	8.	13	38	6:16	Field Goal
9.	7	42	1:13	Missed FG	9.	12	55	5:48	Fumble
10.	3	22	0:16	Fumble	10.	3	0	1:43	Punt

CLEVELAND BROWNS VS. CINCINNATI BENGALS (10/31/22)

	BROWNS (36:45) Average drive start cle 34							ALS (23:!5) Rive Start Cin 3	2
	PLAYS	YARDS	TIME	END		PLAYS	YARDS	TIME	END
1.	7	49	4:37	Missed FG	1.	9	59	4:13	Interception
2.	2	13	0:38	Interception	2.	6	3	4:02	Punt
3.	5	15	2:34	Punt	3.	3	6	1:36	Punt
4.	10	78	5:45	Touchdown	4.	3	8	1:31	Punt
5.	4	1	1:36	Fumble	5.	3	22	1:39	Fumble
6.	6	26	0:40	Field Goal	6.	6	23	1:09	Missed FG
7.	11	75	6:03	Touchdown	7.	3	-5	1:30	Punt
8.	8	60	4:17	Touchdown	8.	9	73	3:55	Touchdown
9.	8	83	5:29	Touchdown	9.	5	75	2:06	Touchdown
10.	3	5	1:03	Punt	10.	4	6	1:34	Downs
11.	7	25	4:03	End of Game					

CLEVELAND BROWNS AT MIAMI DOLPHINS (11/13/22)

	BROWNS (26:46) Average drive start cle 27					DOLPHINS (33:14) AVERAGE DRIVE START MIA 24				
	PLAYS	YARDS	TIME	END		PLAYS	YARDS	TIME	END	
l.	4	53	2:47	Touchdown	1.	10	84	6:00	Touchdown	
2.	12	44	6:00	Fumble	2.	9	50	4:08	Field Goal	
3.	9	33	5:30	Downs	3.	7	43	3:27	Downs	
4.	4	5	0:46	Punt	4.	7	53	0:50	Touchdown	
5.	1	-13	0:32	End of Half	5.	6	70	3:25	Touchdown	
6.	11	56	4:39	Field Goal	6.	13	77	6:19	Touchdown	
7.	7	76	2:28	Touchdown	7.	9	60	4:54	Field Goal	
8.	4	-5	1:02	Downs	8.	1	20	0:06	Touchdown	
9.	11	39	3:02	Downs	9.	7	28	4:05	End of Game	

CLEVELAND BROWNS AT BUFFALO BILLS (11/20/22)

	BROWNS (31:22) AVERAGE DRIVE START CLE 23					BILLS (28:38) Average drive start buf 38				
	PLAYS	YARDS	TIME	END		PLAYS	YARDS	TIME	END	
1.	9	75	5:58	Touchdown	1.	3	7	1:37	Punt	
2.	3	5	2:09	Punt	2.	4	8	1:44	Field Goal	
3.	9	51	4:27	Field Goal	3.	3	-3	2:16	Punt	
4.	8	42	3:32	Fumble	4.	11	34	3:23	Field Goal	
5.	6	25	3:00	Punt	5.	11	78	1:40	Touchdown	
6.	1	-1	0:14	End of Half	6.	8	36	5:18	Field Goal	
7.	8	48	3:53	Downs	7.	4	73	1:41	Touchdown	
8.	6	59	2:31	Missed FG	8.	7	45	3:17	Field Goal	
9.	3	-7	1:27	Punt	9.	9	54	5:08	Field Goal	
10.	9	75	2:34	Touchdown	10.	7	21	2:15	Field Goal	
11.	8	75	1:37	Touchdown	11.	1	-1	0:19	End of Game	

CLEVELAND BROWNS VS. TAMPA BAY BUCCANEERS (11/27/22)

	BROWNS (39:04) Average drive start cle 30					BUCCANEERS (30:37) Average Drive Start TB 25					
	PLAYS	YARDS	TIME	END			PLAYS	YARDS	TIME	END	
1.	7	78	4:15	Touchdown		l.	9	75	5:34	Touchdown	
2.	7	42	2:49	Field Goal		2.	3	8	1:14	Punt	
3.	7	16	4:07	Punt		3.	3	8	2:08	Punt	
4.	10	49	6:00	Missed FG		4.	10	47	3:14	Field Goal	
5.	4	4	0:39	Interception		5.	3	0	2:09	Punt	
6.	3	0	1:22	Punt		6.	7	80	3:48	Touchdown	
7.	5	23	2:38	Punt		7.	3	4	2:09	Punt	
8.	3	-7	2:41	Punt		8.	6	28	2:40	Punt	
9.	7	36	4:13	Downs		9.	3	7	1:28	Punt	
10.	9	18	4:17	Punt		10.	3	-10	0:25	Punt	
11.	6	46	1:38	Touchdown		11.	4	27	0:32	End of Half	
12.	3	-8	1:59	Punt		12.	8	18	2:34	Punt	
13.	6	71	2:26	Touchdown		13.	5	16	2:42	Punt	

CLEVELAND BROWNS AT HOUSTON TEXANS (12/4/22)

			VNS (32:16) Rive Start Cle 25	i		TEXANS (27:44) Average Drive Start Hou 26					
	PLAYS	YARDS	TIME	END			PLAYS	YARDS	TIME	END	
1.	3	7	0:50	Punt		1.	1	0	0:06	Interception	
2.	2	17	0:45	Fumble		2.	4	18	1:26	Punt	
3.	9	73	4:39	Interception		3.	8	13	3:51	Field Goal	
4.	2	-1	1:09	Safety		4.	12	73	5:21	Downs	
5.	7	35	4:15	Punt		5.	3	5	2:18	Punt	
6.	4	18	0:50	Punt		6.	3	8	1:39	Punt	
7.	2	17	0:11	End of Half		7.	4	18	2:19	Punt	
8.	8	41	4:22	Punt		8.	3	7	0:21	Punt	
9.	5	28	3:37	Punt		9.	2	1	0:28	Fumble	
10.	11	42	5:58	Field Goal		10.	7	59	5:02	Field Goal	
11.	3	4	2:17	Punt		11.	3	1	0:57	Punt	
12.	4	8	1:26	Field Goal		12.	1	0	0:06	Interception	
13.	3	-1	1:57	End of Game		13.	5	11	1:44	Punt	
					I	14.	7	75	2:06	Touchdown	

CLEVELAND BROWNS AT CINCINNATI BENGALS (12/11/22)

	BROWNS (31:52) AVERAGE DRIVE START CLE 27					BENGALS (28:08) Average Drive Start cin 25					
	PLAYS	YARDS	TIME	END				PLAYS	YARDS	TIME	END
1.	8	51	4:15	Downs			1.	3	3	0:55	Punt
2.	3	1	2:19	Punt			2.	6	19	2:48	Punt
3.	4	-3	2:21	Punt			3.	6	18	2:36	Punt
4.	13	63	6:44	Field Goal			4.	9	85	5:03	Touchdown
5.	4	25	0:24	End of Half			5.	9	75	2:35	Touchdown
6.	3	8	1:35	Punt			6.	6	29	3:23	Punt
7.	3	-1	1:52	Punt			7.	2	56	0:44	Touchdown
8.	10	71	5:09	Touchdown			8.	6	63	2:20	Field Goal
9.	4	18	1:18	Interception			9.	5	30	2:56	Interception
10.	15	65	5:18	Downs			10.	4	17	1:05	Punt
11.	4	6	0:37	Downs			11.	6	10	3:43	End of Game

CLEVELAND BROWNS VS. BALTIMORE RAVENS (12/17/22)

		BROW	NS (33:08)		1	RAVENS (26:52)						
		AVERAGE DR	IVE START CLE 33	}		AVERAGE DRIVE START BAL 25						
	PLAYS	YARDS	TIME	END		PLAYS	YARDS	TIME	END			
l.	3	4	1:43	Punt	1.	10	71	6:25	Downs			
2.	14	64	7:42	Field Goal	2.	7	28	3:03	Punt			
3.	3	2	1:10	Punt	3.	9	27	4:26	Field Goal			
4.	11	71	3:39	Field Goal	4.	10	49	1:52	Missed FG			
5.	12	91	6:08	Touchdown	5.	11	60	6:42	Interception			
6.	3	-7	1:21	Punt	6.	1	14	0:06	Fumble			
7.	7	28	3:13	Missed FG	7.	6	60	1:41	Blocked FG, Downs			
8.	10	19	5:06	Missed FG	8.	6	18	1:19	Downs			
9.	5	16	3:06	End of Game	9.	4	-3	1:18	Downs			

2022 RED ZONE EFFICIENCY

	BROWNS	OPPONENTS
NUMBER OF TRIPS INTO OPPONENT'S RED ZONE		
TOTAL SCORES		
Touchdowns		
Field goals/attempts		
TOUCHDOWN PERCENTAGE		
SCORING PERCENTAGE		
Turnovers	2	2
Downs	3	3
Missed field goals	3	1
Time expired	0	0
Ended without trying to score	2	O
SCORES FROM OUTSIDE THE RED ZONE		
Touchdowns	7	9
Field goals		9
Safeties	0	0

LONGEST DRIVES

GAME-BY-GAME - LONGEST DRIVES - PLAYS

			BROWNS		#DI 8//0	OPPONENTS	
GAME		#PLAYS	NET YARDS/TIME	DRIVE RESULT	#PLAYS	NET YARDS/TIME	DRIVE RESULT
9/12	at CAR	13	63/7:18	Field Goal	11	75/4:44	Touchdown
9/19	NYJ	14	90/8:37	Touchdown	13	75/6:49	Touchdown
9/22	PIT	14	70/7:02	Field Goal	10	75/5:08	Touchdown
					10	43/5:27	Punt
10/2	at ATL	16	75/8:45	Touchdown	14	84/6:43	Field Goal
10/9	LAC	12	73/6:45	Interception	13	66/6:26	Field Goal
10/16	NE	9	54/4:31	Field Goal	12	63/6:50	Field Goal
		9	42/2:57	Field Goal			
		9	48/2:39	Field Goal			
		9	46/1:50	Downs			
10/23	at BAL	11	75/6:37	Touchdown	13	38/6:16	Field Goal
10/31	CIN	11	75/6:03	Touchdown	9	59/4:13	Interception
					9	73/3:55	Touchdown
11/13	at MIA	12	44/6:00	Fumble	13	77/6:19	Touchdown
11/20	at BUF	9	75/5:58	Touchdown	11	34/3:23	Field Goal
		9	51/4:27	Field Goal	11	78/1:40	Touchdown
		9	75/2:34	Touchdown			
11/27	TB	10	49/6:00	Missed FG	10	47/3:14	Field Goal
12/4	at HOU	11	42/5:58	Field Goal	12	73/5:21	Downs
12/11	at CIN	15	65/5:18	Downs	9	85/5:03	Touchdown
					9	75/2:35	Touchdown
12/17	BAL	14	64/7:42	Field Goal	11	60/6:42	Interception
12/24	NO					,	
1/1	at WAG						

1/1 at WAS 1/8

2022 GAME-BY-GAME - LONGEST DRIVES - NET YARDS

			BROWNS			OPPONENTS	
GAME	4	#PLAYS	NET YARDS/TIME	DRIVE RESULT	#PLAYS	NET YARDS/TIME	DRIVE RESULT
9/12	at CAR	8	78/4:33	Touchdown	11	75/4:44	Touchdown
					6	75/2:49	Touchdown
					1	75/0:11	Touchdown
9/19	NYJ	14	90/8:37	Touchdown	13	75/6:49	Touchdown
					2	75/0:33	Touchdown
9/22	PIT	11	80/6:35	Touchdown	7	75/2:59	Touchdown
					10	75/5:08	Touchdown
10/2	at ATL	16	75/8:45	Touchdown	14	84/6:43	Field Goal
		6	75/3:00	Touchdown			
10/9	LAC	11	75/4:52	Touchdown	12	99/6:00	Touchdown
		6	75/2:56	Touchdown			
		5	75/2:59	Touchdown			
10/16	NE	8	65/2:44	Touchdown	9	87/4:25	Touchdown
10/23	at BAL	11	75/6:37	Touchdown	10	80/6:11	Touchdown
		7	75/2:24	Touchdown			
10/31	CIN	8	83/5:29	Touchdown	5	75/2:06	Touchdown
11/13	at MIA	7	76/2:28	Touchdown	10	84/6:00	Touchdown
11/20	at BUF	9	75/5:58	Touchdown	11	34/3:23	Field Goal
		9	75/2:34	Touchdown	11	78/1:40	Touchdown
		8	75/1:37	Touchdown			
11/27	TB	7	78/4:15	Touchdown	7	80/3:48	Touchdown
12/4	at HOU	9	73/4:39	Interception	7	75/2:06	Touchdown
12/11	at CIN	10	71/5:09	Touchdown	9	85/5:03	Touchdown
12/17	BAL	12	91/6:08	Touchdown	10	71/6:25	Downs
12/24	NO						

1/1

1/8

at WAS

at PIT

2022 LONGEST PLAYS

LONGEST PLAYS FROM SCRIMMAGE

		BROWNS			OPPONENTS
YARDS	OPPONENT	PLAY	YAR	DS OPPONENT	PLAY
55	10/23 at BAL	A. Cooper reception	75	9/11 at CAR	R. Anderson reception
53	10/31 vs. CIN	A. Cooper reception	71	10/9 vs. LAC	A. Ekeler rush '
45	11/27 vs. TB	A. Cooper reception	66	9/18 vs. NYJ	C. Davis reception
42	10/2 at ATL	D. Peoples-Jones reception	53	10/16 vs. NE	J. Smith reception
41	10/9 vs. LAC	N. Chubb rush	45	12/11 at CIN	T. Irwin reception
38	11/13 at MIA	D. Peoples-Jones reception	42	10/2 at ATL	O. Zaccheaus reception
38	10/9 vs. LAC	D. Njoku reception	42	10/2 at ATL	T. Allgeier rush
37	10/31 vs. CIN	D. Peoples-Jones reception	41	10/31 vs. CIN	T. Higgins reception
37	10/23 at BAL	D. Peoples-Jones reception	40	12/11 at CIN	J. Mixon rush
37 36	10/16 vs. NE 9/22 vs. PIT	D. Peoples-Jones reception	39 38	12/4 at HOU 10/9 vs. LAC	C. Moore reception
00 22	11/13 at MIA	N. Chubb rush N. Chubb rush	30 37	10/9 vs. LAC 12/17 vs. BAL	M. Williams reception J. Dobbins rush
33 33	10/16 vs. NE	D. Njoku reception	36	9/22 vs. PIT	G. Pickens reception
32	9/22 vs. PIT	A. Cooper reception	35	11/27 vs. TB	R. White rush
31	11/27 vs. TB	A. Schwartz rush	34	12/11 at CIN	T. Taylor reception
30	9/18 vs. NYJ	H. Bryant reception	32	11/20 at BUF	G. Davis reception
29	10/31 vs. CIN	A. Cooper reception	31	10/23 at BAL	D. Duvernay reception
29	10/2 vs. LAC	N. Chubb rush	31	10/16 vs. NE	H. Henry reception
28	12/17 vs. BAL	A. Cooper reception	31	10/16 vs. NE	R. Stevenson rush
28	12/11 at CIN	D. Peoples-Jones reception	31	9/18 vs. NYJ	G. Wilson reception
28	11/27 vs. TB	N. Chubb rush	29	11/20 at BUF	J. Cook rush
28	10/2 at ATL	N. Chubb rush	29 29	11/13 at MIA	J. Waddle reception
28	9/22 vs. PIT	A. Cooper reception	29	10/16 vs. NE	D. Parker reception
27	12/4 at HOU	D. Peoples-Jones reception	28	11/27 vs. TB	M. Evans reception
27	11/20 at BUF	D. Peoples-Jones reception	28 27	11/20 at BUF	G. Davis reception
27 26	10/31 vs. CIN 11/20 at BUF	A. Cooper reception N. Chubb reception	26	10/16 vs. NE 11/27 vs. TB	J. Meyers reception J. Jones reception
26	10/31 vs. CIN	D. Peoples-Jones reception	26	10/31 vs. CIN	C. Evans reception
25	11/27 vs. TB	J. Brissett rush	26	10/23 at BAL	R. Bateman reception
25	11/20 at BUF	A. Cooper reception	26	9/22 vs. PIT	P. Freiermuth reception
25	10/2 at ATL	D. Njoku reception	26	9/11 at CAR	D. Moore reception
25	9/11 at CAR	N. Chubb rush	25	12/17 vs. BAL	G. Edwards rush
24	12/11 at CIN	A. Cooper reception	25	12/17 vs. BAL	J. Dobbins rush
24	11/20 at BUF	A. Cooper reception	25 24	10/2 at ATL	K. Pitts reception
24	9/11 at CAR	K. Hunt reception	24	11/13 at MIA	R. Mostert rush
22	11/20 at BUF	J. Brissett rush	23	11/27 vs. TB	C. Godwin reception
22	11/13 at MIA	D. Peoples-Jones reception	23	11/20 at BUF	D. Knox reception
22 22	10/23 at BAL 10/23 at BAL	N. Chubb rush D. Njoku reception	23 22	9/18 vs. NYJ 11/27 vs. TB	B. Hall rush ' C. Godwin reception
22	10/16 vs. NE	D. Peoples-Jones reception	22	10/9 vs. LAC	A. Ekeler rush
22	9/18 vs. NYJ	N. Chubb rush	22	10/9 vs. LAC`	J. Kelley reception
21	12/11 at CIN	D. Peoples-Jones reception	22	10/2 at ATL	P. Hesse reception
21	12/4 at HOU	N. Chubb rush	21	11/20 at BUF	S. Diggs reception
21	11/20 at BUF	D. Njoku reception	21	10/31 vs. CIN	H. Hurst reception
21	10/31 vs. CIN	N. Chubb rush	21	10/16 vs. NE	T. Thornton reception
21	10/16 vs. NE	D. Njoku reception	21	10/9 vs. LAC	M. Williams reception
21	9/18 vs. NYJ	J. Brissett rush	21	10/2 at ATL	A. Williams rush
20	11/20 at BUF	D. Peoples-Jones reception	21	9/11 at CAR	C. McCaffrey reception
20	10/9 vs. LAC	J. Brissett rush	20	12/11 at CIN	J. Chase reception
20	10/9 vs. LAC	A. Cooper reception	20	12/4 at HOU	B. Jordan reception
20 20	10/2 at ATL 10/2 at ATL	Dav. Bell reception K. Hunt rush	20	11/13 at MIA 11/13 at MIA	T. Hill reception
20 20	9/22 at ATL	k. Hunt rush D. Njoku reception	20 20	11/13 at MIA 10/16 vs. NE	J. Wilson rush J. Meyers reception
20	9/18 vs. NYJ	A. Cooper reception	20	10/10 vs. NE 10/2 at ATL	T. Allgeier reception
20	9/11 at CAR	N. Chubb rush	20	9/22 vs. PIT	C. Claypool reception
EU	3/11 dt υΑΠ	พ. ธานมม 1น511	EU	J/LL V5. F11	ο. σιαγμουττεσεμτίστι

NO. OF 20-PLUS YARD PLAYS: 55 (18 RUSH, 37 PASS) NO. OF 40-PLUS YARD PLAYS: 5 (1 RUSH, 4 PASS)

NO. OF 20-PLUS YARD PLAYS: 55 (14 RUSH, 41 PASS) NO. OF 40-PLUS YARD PLAYS: 9 (3 RUSH, 6 PASS)

rmuth reception re reception rds rush ns rush reception ert rush in reception reception ush in reception r rush reception reception reception reception iton reception ams reception ams rush affrey reception reception n reception ception n rùsh rs reception

2022 LONGEST PLAYS

LONGEST KICK/PUNT RETURNS

NO. OF 40-PLUS YARD RETURNS: 2 (1 KICKOFF, 1 PUNT)

			BROWNS			(IPPONENTS
TYPE	YARDS	OPPONENT	RETURNER	ТҮРЕ	YARDS	OPPONENT	RETURNER
PR	76	12/4 at HOU	D. Peoples-Jones	KR	50	12/4 at HOU	D. King
KR	48	11/13 at MIA	J. Ford	PR	46	10/23 at BAL	D. Duvernay
KR	44	11/27 vs. TB	J. Ford	KR	32	11/20 at BUF	N. Hines
KR	44	9/18 vs. NYJ	J. Ford	PR	28	11/20 at BUF	N. Hines
KR	29	12/11 at CIN	J. Ford	KR	26	9/18 vs. NYJ	B. Berrios
PR	29	11/27 vs. TB	D. Peoples-Jones	KR	24	11/13 at MIA	R. Mostert
KR	29	9/11 at CAR	J. Ford	KR	23	11/20 at BUF	N. Hines
KR	28	11/20 at BUF	J. Ford	KR	23	11/13 at MIA	R. Mostert
KR	28	11/13 at MIA	J. Ford	KR	22	10/9 vs. LAC	D. Carter
KR	28	10/9 vs. LAC	C. Rogers	KR	22	9/18 vs. NYJ	B. Berrios
KR	27	10/23 at BAL	D. Johnson	KR	21	12/17 vs. BAL	D. Duvernay
KR	27	10/16 vs. NE	C. Rogers	KR	21	12/4 at HOU	T. Smith
KR	27	10/16 vs. NE	C. Rogers	KR	21	12/4 at HOU	D. Ogunbowale
KR	23	12/11 at CIN	J. Ford	KR	21	11/20 at BUF	N. Hines
KR	23	12/4 at HOU	J. Ford	KR	20	12/17 vs. BAL	D. Duvernay
KR	23	11/27 vs. TB	J. Ford	PR	20	12/11 at CIN	T. Taylor
KR	23	9/18 vs. NYJ	J. Ford	KR	20	10/31 vs. CIN	C. Evans
KR	22	10/16 vs. NE	C. Rogers	KR	20	10/16 vs. NE	Ma. Jones
KR	21	12/17 vs. BAL	J. Ford				
KR	21	11/20 at BUF	J. Ford	NO. OF 20)-PLUS YARD	RETURNS: 18 (15 KI	CKOFF, 3 PUNT)

NO. OF 20-PLUS YARD RETURNS: 20 (18 KICKOFF, 2 PUNT) No. of 40-Plus yard returns: 4 (3 Kickoff, 1 Punt)



HEIGHT 6-6 WEIGHT 258 SCHOOL Oregon BORN 5/4/1994 ACQUIRED FA - '22 EXPERIENCE 5

CAREER TRANSACTIONS

Signed with the Oakland Raiders as an undrafted free agent on May 5, 2017...Waived by the Raiders on Sept. 2, 2017...Signed to the Raiders' practice squad on Sept. 3, 2017...Elevated to the Raiders' active roster on Dec. 23, 2017...Waived by the Raiders on Sept. 1, 2018...Signed to the Cleveland Browns' practice squad on Sept. 24, 2018...Elevated to the Browns' active roster on Oct. 23, 2018...Waived by the Browns on Sept. 6, 2020...Signed to the Houston Texans' practice squad on Sept. 14, 2020...Elevated to the Texans active roster on Sept. 15, 2020...Contract terminated by the Texans on Oct. 4, 2022...Signed by the Cleveland Browns on Oct. 5, 2022.

KEY NOTES

- Tallied six starts in nine games for the Browns during the 2019 season.
- Has 46 catches for 433 yards and two touchdowns in 32 career starts.

PERSONAL

• Native of Lyndhurst, Ohio and attended Brush High School.

2022

• vs. LAC (10/9): Made his fourth start at TE in four games; including three starts in three games played with Houston.

BROWN'S CAREER STATISTICS

				RECEIVIN	j		RUSHING						
Year	Team	GP	GS	No	Yds	Avg	Lg	TD	Att	Yds	Avg	Lg	TD
2017	Oak	2	1	0	0	-	-	0	0	0	-	-	0
2019	Cle	9	6	2	27	13.5	18	0	0	0	-	-	0
2020	Hou	13	9	14	163	11.6	29	2	0	0	-	-	0
2021	Hou	15	12	23	171	7.4	29	0	0	0	-	-	0
2022	Hou	3	3	7	72	10.3	30	0	0	0	-	-	0
5055	Cle	1	1	0	0	-	-	0	0	0	-	-	0
NFL to	tals	43	32	46	433	9.4	30	2	0	0	-	-	0

ADDITIONAL STATISTICS: Multiple-TD games - None. Special teams tackles - None. Misc. tackles - None. FUMBLES - 1 (1 lost).

CAREER MILESTONES: RECEIVING: Receptions - 5, vs. Ten, 1/3/21. Yards - 67, vs. Jax, 9/12/21. TDs - 1, twice; vs. Ten, 1/3/21. at Cle, 11/15/20. Long - 30, at Ch., 9/25/22. NFL debut: at Phil, 12/25/17. First NFL starts at LAC, 12/31/17. First NFL reception: at Bal, 9/29/19 [18 yards, B. Mayfield], First NFL TD: at Cle, 11/15/20 [18 yards, D. Watson].

BROWN'S GAME-BY-GAME STATISTICS

2022, HOU	ISTON								
Date		Орр	GP	GS	No	Yds	Avg	Lg	TD
9/11		Ind-T	1	TE	1	17	17.0	17	0
9/18	at	Den-L	1	TE	3	24	8.0	18	0
9/25	at	Chi-L	1	TE	3	31	10.3	30	0
10/2		LAC-L		***ir	nactive - should	ler***			
2022, CLE/	VELAND								
Date		Орр	GP	GS	No	Yds	Avg	Lg	TD
10/9		LAC-L	1	TE	0	0	-	-	0
10/16		NE							
10/23	at	Bal							
10/31		Cin							
11/13	at	Mia							
11/20	at	Buf							
11/27		TB							
12/4	at	Hou							
12/11	at	Cin							
TBD		Bal							
12/24 1/1		NO Was							
	at								_
TBD	at	Pit			_				
2022 tot	als		4	4	(72	10.3	30	0
2021, HOU	STON								
Date		Opp	GP	GS	No	Yds	Avg	Lg	TD
9/12		Jax-W	1	TE	4	67	16.8	29	0
9/19	at	Cle-L	1	TE	0	0	-	-	0
9/23		Car-L	1	TE	0	0	-	-	0
10/3	at	Buf-L	1		1	6	6.0	6	0
10/10		NE-L	1	TE	2	22	11.0	15	0
10/17	at	Ind-L	1	TE	2	8	4.0	5	0
10/24	at	Ari-L	1	TE	3	11	3.7	5	0
10/31		LAR-L			*inactive - thig				
11/7	at	Mia-L			*inactive - thig				
11/21	at	Ten-W	1	TE	2	10	5.0	8	0
11/28		NYJ-L	1		0	0	-	-	0
12/5		Ind-L	1		4	23	5.8	12	0
12/12		Sea-L	1	TE	0	0	-	-	0
12/19	at	Jax-W	1	TE	2	5	2.5	3	0
12/26		LAC-W	1	TE	2	10	5.0	6	0
1/2	at	SF-L	1	TE	1	9	9.0	9	0
1/9	-1-	Ten-L	1	TE 12	0	0	-	-	0
2021 tota	als		15	12	23	171	7.4	29	1
2020, HOU	ISTON								
Date		Орр	GP	GS	No	Yds	Avg	Lg	TD
9/10	at	KC-L			OU Practice Sq				
9/20		Bal-L		***inac	tive - coach's d				
9/27	at	Pit-L	1		0	0	-	-	0
10/4		Min-L	1	TE	0	0	-	-	0
10/11		Jax-W	1		1	4	4.0	4	0
10/18	at	Ten-L	1	TE	2	28	14.0	22	0
10/25		GB-L	1	TE	0	0	-	-	0
11/8	at	Jax-W	1	TE	0	0	-	-	0
11/12	at	Cle-L	1	TE	2	21	10.5	16t	1
11/22		NE-W	1	TE	2	22	11.0	18	0
11/29	at	Det-W	1		0	0	-	-	0
12/6		Ind-L	1		0	0	-	-	0
12/13	at	Chi-L			active - concus				
12/20	at	Ind-L	1	TE	1	11	11.0	11	0
12/27		Cin-L	1	TE	1	29	29.0	29	0
1/3		Ten-L	1	TE	5	48	9.6	14	1

11.6

2019, CLEVELAND

Date		Opp	GP	GS	No	Yds	Avg	Lg	TD
9/8		Ten-L	1		0	0	-	-	0
9/16	at	NYJ-W	1		0	0	-	-	0
9/22		LAR-L	1		0	0	-	-	0
9/29	at	Bal-W	1		1	18	18.0	18	0
10/7	at	SF-L	1		0	0		-	0
10/13		Sea-L	1		1	9	9.0	9	0
10/27	at	NE-L	1		0	0	-	-	0
11/3	at	Den-L		***inact	ive- coach's de	cision***			
11/10		Buf-W	1		0	0	-	-	0
11/14		Pit-W	1		0	Ō	-	-	0
11/24		Mia-W		***inact	ive- coach's de	cision***			
12/1	at	Pit-L		***inact	ive- coach's de	cision***			
12/8		Cin-W		***inact	ive- coach's de	cision***			
12/15	at	Ari-L		***inact	ive- coach's de	cision***			
12/22		Bal-L		***inact	ive- coach's de	cision***			
12/29	at	Cin-L		***inact	ive- coach's de	cision***			
2019 tot	als		9	0	2	27	13.5	18	0
2018. CLE	EVELAND								
2010, 011									

Date		Opp	GP	GS	No	Yds	Avg	Lg	TD
9/9		Pit-T			***not on team*	**	-		
9/16	at	NO-L			***not on team*	**			
9/20		NYJ-W			***not on team*	**			
9/30	at	Oak-L		***C	LE Practice Squ	ad***			
10/7		Bal-W		***C	LE Practice Squ	ad***			
10/14		LAC-L		***C	LE Practice Squ				
10/21	at	TB-L		***C	LE Practice Squ				
10/28	at	Pit-L		***inac	tive- coach's de				
11/4		KC-L		***inac	tive- coach's de	cision***			
11/11		AtI-W		***inac	tive- coach's de	cision***			
11/25	at	Cin-W		***inac	tive- coach's de	cision***			
12/2	at	Hou-L		***inac	tive- coach's de	cision***			
12/9		Car-W		***inju	red reserve- sho	ulder***			
12/15	at	Den-W		***inju	red reserve- sho	ulder***			
12/23		Cin-W		***inju	red reserve- sho	ulder***			
12/30	at	Bal-L		***inju	red reserve- sho	ulder***			
2018 tota	als		0	0	0	0			0

017	0.1/1	AND	
uπ	. UANI	ANU	


	2017 04/1									
TD	2017, OAKL Date	ANU	Opp	GP	GS	No	Yds	Avg	Lg	TD
0	9/10	at	Ten-W		***Raid	ers' Practice S	quad***			
0	9/17		NYJ-W		***Raid	ers' Practice S	quad***			
0	9/24	at	Was-L		***Raid	ers' Practice S	quad***			
0	10/1	at	Den-L		***Raid	ers' Practice S	quad***			
0	10/8		Bal-L		***Raid	ers' Practice S	quad***			
0	10/15		LAC-L		***Raid	ers' Practice S	quad***			
0	10/19		KC-W		***Raid	ers' Practice S	quad***			
	10/29	at	Buf-L		***Raid	ers' Practice S	quad***			
0	11/5	at	Mia-W		***Raid	ers' Practice S	quad***			
0	11/19		NE-L		***Raid	ers' Practice S	quad***			
	11/26		Den-W		***Raid	ers' Practice S	quad***			
	12/3		NYG-W		***Raid	ers' Practice S	quad***			
	12/10	at	KC-L		***Raid	ers' Practice S	quad***			
	12/17		Dal-L		***Raid	ers' Practice S	quad***			
	12/25	at	Phi-L	1		0	0	-	-	0
	12/31	at	LAC-L	1	TE	0	0	-	-	0
0	2017 tota	als		2	1	0	0			0



HEIGHT 6-2 WEIGHT 222 SCHOOL Miami (Ohio) BORN 4/7/1999 ACQUIRED FA - '22 EXPERIENCE R

CAREER TRANSACTIONS

Signed by the Minnesota Vikings as an undrafted free agent on May 1, 2022...Waived by the Vikings on Aug. 30, 2022... Added to the Green Bay Packers' practice squad on Sept. 14, 2022...Waived by the Packers on Sept. 22, 2022...Added to the Vikings' practice squad on Oct. 5, 2022...Waived by the Vikings on Oct. 18, 2022...Added to the Cleveland Browns' practice squad on Oct. 25, 2022...Elevated to the Browns' active roster for Week 11 on Nov. 19, 2022 and reverted back to the practice squad on Nov. 21, 2022.



HEIGHT 6-0 WEIGHT 265 SCHOOL Maryland BORN 1/14/1995 ACQUIRED FA - '22 EXPERIENCE 5

CAREER TRANSACTIONS

Selected by the Carolina Panthers in the fifth round (161st overall) of the 2018 NFL Draft...Signed by the Kansas City Chiefs on March 25, 2022...Waived by the Chiefs on Aug. 30, 2022...Signed to the Cleveland Browns' practice squad on Sept. 27, 2022...Elevated to the Browns' active roster for Week 10 on Nov. 12, 2022 and reverted back to the practice squad on Nov. 14, 2022.

KEY NOTES

• Recorded a career high 84 total tackles in 2021 for the Panthers while starting all 17 games.

PERSONAL

.

• Native of Rockville, Md.

CARTER JR'S CAREER STATISTICS

			TACKLES	1			INT	ERCEPTI	IONS			I	FUMBLE	3	
Year Team	GP	GS	Tot	Solo	Asst	Sk	Yds	No	Yds	Lg	TD	PD	FF	FR	Yds
2018 Car	16	1	11	6	5	0.0	0.0	0	0	-	0	0	0	0	0
2019 Car	16	5	25	16	9	0.5	5.0	0	0	-	0	0	0	0	0
2020 Car	16	7	43	21	22	0.0	0.0	0	0	-	0	1	0	1	19
2021 Car	17	17	84	35	49	0.0	0.0	0	0	-	0	1	0	1	0
2022 Cle	1	0	0	0	0	0.0	0.0	0	0	-	0	0	0	0	0
NFL totals	66	30	163	78	85	0.5	5.0	0	0		0	2	0	2	19

ADDITIONAL STATISTICS: Career sacks - Jameis Winston (0.5). Interceptions - None. Special teams tackles: 12 (1 in 2018, 6 in 2019, 3 in 2021, and 2 in 2022).

SINGLE-GAME HIGHS & CAREER MILESTONES; TACKLES - 10, twice; vs. Min., 10/17/21, vs. N0, 12/29/19. Solo - 7, twice; vs. Min., 10/17/21, vs. N0, 12/29/19. INTERCEPTIONS: None, FUMBLES: Forced - None. Recovered - 1, twice; vs. Att., 12/12/21, at Was, 12/27/20. Passes defensed: 1, twice; vs. Phi., 10/10/21, vs. N0, 1/3/21. Sacks - 0.5, vs. T8, 9/12/19. NFL debut: vs. Dal., 9/9/18. First NFL start: vs. Att., 12/23/18. First NFL sack: vs. T8, 9/12/19. First NFL interception: None.

CARTER JR'S GAME-BY-GAME STATISTICS

CUCI,	LAKU	LINA														
				TACKLES				INT	ERCEPTI	ONS			I	FUMBLES	3	
Date		Opp	GP	GS	Tot	So	As	Sk	Yd	Int	Yd	Lg	TD	PD	FF	FR
9/12		NYJ-W	1	LB	4	1	3	0.0	0.0	0	0		0	0	0	0
9/19		NO-W	1	LB	1	0	1	0.0	0.0	0	0		0	0	0	0
9/23	at	Hou-W	1	LB	4	2	5	0.0	0.0	0	0	-	0	0	0	0
10/3	at	Dal-L	1	MLB	4	2	2	0.0	0.0	0	0		0	0	0	0
10/10		Phi-L	1	MLB	3	2	1	0.0	0.0	0	0		0	1	0	0
10/17		Min-L	1	MLB	10	7	3	0.0	0.0	0	0		0	0	0	0
10/24	at	NYG-L	1	MLB	5	1	4	0.0	0.0	0	0		0	0	0	0
10/31	at	AtI-L	1	LB	7	з	4	0.0	0.0	0	0		0	0	0	0
11/7		NE-L	1	MLB	6	2	4	0.0	0.0	0	0	-	0	0	0	0
11/14	at	Ari-W	1	MLB	4	2	2	0.0	0.0	0	0		0	0	0	0
11/21		Was-L	1	MLB	5	2	3	0.0	0.0	0	0		0	0	0	0
11/28	at	Mia-L	1	MLB	5	2	3	0.0	0.0	0	0		0	0	0	0
12/12		Atl-L	1	MLB	7	3	4	0.0	0.0	0	0		0	0	0	1
12/19	at	Buf-L	1	MLB	6	1	5	0.0	0.0	0	0		0	0	0	0
12/26		TB-L	1	MLB	2	1	1	0.0	0.0	0	0	-	0	0	0	0
1/2	at	NO-L	1	MLB	5	1	4	0.0	0.0	0	0		0	0	0	0
1/9	at	TB-L	1	LB	6	3	3	0.0	0.0	0	0	-	0	0	0	0
2021 (totals	1	17	17	84	35	49	0.0	0.0	0	0	-	0	1	0	1

2020, CAROLINA

				TACKLES				INT	ERCEPTI	ONS				FUMBLE	3	
Date		Opp	GP	GS	Tot	So	As	Sk	Yd	Int	Yd	Lg	TD	PD	FF	FR
9/13		LV-L	1		0	0	0	0.0	0.0	0	0	-	0	0	0	0
9/20	at	TB-L	1		0	0	0	0.0	0.0	0	0	-	0	0	0	0
9/27	at	LAC-W	1		0	0	0	0.0	0.0	0	0	-	0	0	0	0
10/4		Ari-W	1		2	1	1	0.0	0.0	0	0	-	0	0	0	0
10/11	at	Atl-W	1		0	0	0	0.0	0.0	0	0	-	0	0	0	0
10/18		Chi-L	1		0	0	0	0.0	0.0	0	0	-	0	0	0	0
10/25	at	NO-L	1		1	0	1	0.0	0.0	0	0	-	0	0	0	0
10/29		Atl-L	1		0	0	0	0.0	0.0	0	0	-	0	0	0	0
11/8	at	KC-L	1	MLB	3	2	1	0.0	0.0	0	0	-	0	0	0	0
11/15		TB-L	1		4	2	2	0.0	0.0	0	0	-	0	0	0	0
11/22		Det-W	1	MLB	4	1	3	0.0	0.0	0	0	-	0	0	0	0
11/29	at	Min-L	1	MLB	8	4	4	0.0	0.0	0	0	-	0	0	0	0
12/13		Den-L	1	MLB	5	4	1	0.0	0.0	0	0	-	0	0	0	0
12/19	at	GB-L	1	MLB	6	2	4	0.0	0.0	0	0	-	0	0	0	0
12/27	at	Was-W	1	LB	2	2	0	0.0	0.0	0	0	-	0	0	0	1
1/3		NO-L	1	LB	8	3	5	0.0	0.0	0	0	-	0	1	0	0
5050	total	S	16	7	43	21	55	0.0	0.0	0	0	-	0	1	0	1

					TACKLES				INT	ERCEPTI	INS			I	FUMBLES	:
Date		Opp	GP	GS	Tot	So	As	Sk	Yd	Int	Yd	Lg	TD	PD	FF	FF
9/8		LAR-L	1	DE	3	2	1	0.0	0.0	0	0	-	0	0	0	C
9/12		TB-L	1		1	0	1	0.5	5.0	0	0	-	0	0	0	C
9/22	at	Ari-W	1		0	0	0	0.0	0.0	0	0	-	0	0	0	0
9/29	at	Hou-W	1	LB	6	4	2	0.0	0.0	0	0	-	0	0	0	0
10/6		Jax-W	1		0	0	0	0.0	0.0	0	0	-	0	0	0	0
10/13	at	TB-W	1		0	0	0	0.0	0.0	0	0	-	0	0	0	0
10/27	at	SF-L	1	LB	0	0	0	0.0	0.0	0	0	-	0	0	0	0
11/3		Ten-W	1		0	0	0	0.0	0.0	0	0		0	0	0	0
11/10	at	GB-L	1		0	0	0	0.0	0.0	0	0	-	0	0	0	0
11/17		Atl-L	1		1	1	0	0.0	0.0	0	0	-	0	0	0	C
11/24	at	NO-L	1		0	0	0	0.0	0.0	0	0		0	0	0	0
12/1		Was-L	1		0	0	0	0.0	0.0	0	0	-	0	0	0	0
12/8	at	Atl-L	1		1	0	1	0.0	0.0	0	0	-	0	0	0	0
12/15		Sea-L	1		1	0	1	0.0	0.0	0	0	-	0	0	0	0
12/22	at	Ind-L	1	MLB	2	2	0	0.0	0.0	0	0	-	0	0	0	0
12/29		NO-L	1	MLB	10	7	3	0.0	0.0	0	0		0	0	0	0
			16	5	25	16	9	0.5	5.0	0	0	-	0	0	0	
2018,		LINA			TACKLES			0.5	5.0 Inti	ERCEPTI	INS				FUMBLES	;
2018, Date		LINA Opp	GP		TACKLES Tot	So	As	0.5 Sk	5.0 INTI Yd	ERCEPTI Int)NS Yd	Lg	TD	PD	FUMBLES FF	i Fl
2018, <u>Date</u> 9/9	CARO	LINA Opp Dal-W	GP		TACKLES Tot	So	As	0.5 Sk 0.0	5.0 INTI Yd 0.0	ERCEPTIO Int)NS Yd	<u>Lg</u>	TD	PD	FUMBLES FF	F C
2018, Date 3/9 3/16		LINA Opp Dal-W Atl-L	GP 1 1		TACKLES Tot	So 0	As 0	0.5 Sk 0.0 0.0	5.0 INTI Yd 0.0 0.0	ERCEPTIO)NS Yd	<u>Lg</u> 	TD 0	PD 0	FUMBLES FF	FI C
2018, Date 3/9 3/16 3/23	CARO	LINA Opp Dal-W Atl-L Cin-W	GP 1 1		TACKLES Tot	So 0 0	As 0 0	0.5 Sk 0.0 0.0 0.0	5.0 INTI Yd 0.0 0.0 0.0	ERCEPTIO)NS Yd 0	<u>Lg</u> 	TD 0 0	PD 0 0	FUMBLES FF 0 0	6 F1 C C
2018, Date 3/9 3/16 3/23 10/7	cARO at	LINA Opp Dal-W Atl-L Cin-W NYG-W	GP 1 1 1 1		TACKLES Tot 0 0 1	So 0 0 1	As 0 0 0	0.5 Sk 0.0 0.0 0.0 0.0	5.0 INTI Yd 0.0 0.0 0.0 0.0	ERCEPTIO)NS <u>Yd</u> 0 0	<u>Lg</u> 	TD 0 0 0	PD 0 0 0	FUMBLES FF 0 0 0	FI C C C
2018, <u>Date</u> 9/9 9/16 9/23 10/7 10/14	at at	LINA Opp Dal-W Atl-L Cin-W NYG-W Was-L	GP 1 1 1 1 1		TACKLES Tot 0 0 1	So 0 0 1 1	As 0 0 0 0	0.5 Sk 0.0 0.0 0.0 0.0 0.0	INTI Yd 0.0 0.0 0.0 0.0 0.0	ERCEPTIO)NS 0 0 0	<u>Lg</u> 	TD 0 0 0	PD 0 0 0	FUMBLES FF O O O O O	
2018, 9/9 9/16 9/23 10/7 10/14 10/21	cARO at	LINA Dal-W Atl-L Cin-W NYG-W Was-L Phi-W	GP 1 1 1 1 1 1		TACKLES Tot 0 0 1 0	So 0 0 1 0	As 0 0 0 0	0.5 Sk 0.0 0.0 0.0 0.0 0.0 0.0 0.0	5.0 INTI Yd 0.0 0.0 0.0 0.0 0.0 0.0 0.0	ERCEPTION Int O O O O O	Yd 0 0 0 0	Lg 	TD 0 0 0 0 0	PD 0 0 0 0	FUMBLES FF 0 0 0 0	
2018, Date 9/9 9/16 9/23 10/7 10/14 10/21 10/28	at at	LINA Dal-W Atl-L Cin-W NYG-W Was-L Phi-W Bal-W	GP 1 1 1 1 1 1 1 1		TACKLES <u>Tot</u> 0 1 0 1 1 1 1 1 1 1 1 1 1 1 1 1 1 1 1	So 0 0 1 0 0 1	As 0 0 0 0	0.5 Sk 0.0 0.0 0.0 0.0 0.0 0.0 0.0 0.0	5.0 INTI Yd 0.0 0.0 0.0 0.0 0.0 0.0 0.0 0.0	ERCEPTIO Int O O O O O O O O O O)NS 9 0 0 0 0	Lg 	TD 0 0 0 0 0	PD 0 0 0 0 0 0	FUMBLES FF O O O O O O O O O O O O O O O O O O	
2018, 9/9 9/16 9/23 10/7 10/14 10/21 10/28 11/4	at at at	LINA Dal-W Atl-L Cin-W NYG-W Was-L Phi-W Bal-W TB-W	GP 1 1 1 1 1 1 1 1		TACKLES 0 0 1 0 1 0 1 0 1 0 1 0 1 0 1 0 0	So 0 1 0 0 1 0	As 0 0 0 0 0 0 0 0 0 0 0 0 0 0 0 0 0 0 0	0.5 Sk 0.0 0.0 0.0 0.0 0.0 0.0 0.0 0.0 0.0	5.0 INTI Yd 0.0 0.0 0.0 0.0 0.0 0.0 0.0 0.0 0.0 0.	ERCEPTIO Int O O O O O O O O O O O O O O O O O O O	Yd 0 0 0 0 0 0 0 0 0 0 0 0 0 0 0 0 0 0 0	<u>Lg</u> 	TD 0 0 0 0 0 0 0	PD 0 0 0 0 0 0 0 0 0 0 0 0 0 0 0 0 0 0 0	FUMBLES FF 0 0 0 0 0 0 0 0 0 0 0 0 0	F C C C C C C C C C C C C C C C C C C C
2018, 9/9 9/16 9/23 10/7 10/14 10/21 10/28 11/4 11/8	at at at at	LINA Dal-W Atl-L Cin-W NYG-W Was-L Phi-W Bal-W TB-W Pit-L	GP 1 1 1 1 1 1 1 1 1 1 1		TACKLES 0 0 1 0 1 0 2 2	So 0 1 0 1 0 0 1 0	As 0 0 0 0 0 0 0 0 0 2	0.5 Sk 0.0 0.0 0.0 0.0 0.0 0.0 0.0 0.0 0.0 0.	5.0 INTI Yd 0.0 0.0 0.0 0.0 0.0 0.0 0.0 0.0 0.0 0.	ERCEPTIO 0 0 0 0 0 0 0 0 0 0)NS <u>Yd</u> 0 0 0 0 0 0 0 0 0 0 0 0 0	Lg 	TD 0 0 0 0 0 0 0 0 0 0 0 0 0 0 0 0 0 0 0	PD 0 0 0 0 0 0 0 0 0 0 0 0 0 0 0 0 0 0 0	FUMBLES FF 0 0 0 0 0 0 0 0 0 0 0 0 0	F C C C C C C C C C C C C C C C C C C C
2018, Date 9/9 9/16 9/23 10/7 10/14 10/21 10/28 11/4 11/8 11/18	at at at	LINA Dal-W Atl-L Cin-W NYG-W Was-L Phi-W Bal-W TB-W TB-W Pit-L Det-L	GP 1 1 1 1 1 1 1 1 1 1 1 1 1		TACKLES 0 0 1 0 1 0 2 0 2 0	So 0 1 0 1 0 1 0 0	As 0 0 0 0 0 0 0 0 0 0 0 0 0 0 0 0 0 0 0	0.5 Sk 0.0 0.0 0.0 0.0 0.0 0.0 0.0 0.0 0.0 0.	5.0 INTI Yd 0.0 0.0 0.0 0.0 0.0 0.0 0.0 0.0 0.0 0.	ERCEPTIO 0 0 0 0 0 0 0 0 0 0 0)NS <u>Yd</u> 0 0 0 0 0 0 0 0 0 0 0 0 0	Lg 	TD 0 0 0 0 0 0 0 0 0 0 0 0 0 0 0 0 0 0 0	PD 0 0 0 0 0 0 0 0 0 0 0 0 0 0 0 0 0 0 0	FUMBLES FF 0 0 0 0 0 0 0 0 0 0 0 0 0	FI C C C C C C C C C C C C C C C C C C C
2018, <u>Date</u> 3/9 3/16 3/23 10/7 10/14 10/28 11/4 11/8 11/18 11/18 11/25	at at at at	LINA Dal-W Atl-L Cin-W NYG-W Was-L Phi-W Bal-W TB-W Pit-L Det-L Sea-L	GP 1 1 1 1 1 1 1 1 1 1 1 1 1 1 1 1		TACKLES 0 0 1 0 1 0 2 0 0 0 0 0 0 0 0	So 0 1 0 1 0 0 1 0 0 0	As 0 0 0 0 0 0 0 0 0 0 0 0 0 0 0 0 0 0 0	0.5 Sk 0.0 0.0 0.0 0.0 0.0 0.0 0.0 0.0 0.0 0.	5.0 INTI Yd 0.0 0.0 0.0 0.0 0.0 0.0 0.0 0.0 0.0 0.	ERCEPTIO Int 0 0 0 0 0 0 0 0 0 0 0 0 0)NS C C C C C C C C C	Lg 	TD 0 0 0 0 0 0 0 0 0 0 0 0 0 0 0 0 0 0 0	PD 0 0 0 0 0 0 0 0 0 0 0 0 0 0 0 0 0 0 0	FUMBLES FF 0 0 0 0 0 0 0 0 0 0 0 0 0	
2018, Date 9/9 9/16 9/23 10/7 10/14 10/21 10/28 11/4 11/8 11/18 11/18 11/25 12/2	at at at at at at	LINA Dal-W Atl-L Cin-W NYG-W Was-L Phi-W Bal-W Phi-W Pit-L Det-L Sea-L TB-L	GP 1 1 1 1 1 1 1 1 1 1 1 1 1 1 1 1		TACKLES 0 0 1 0 1 0 2 0 0 0 0 0 0 0 0	So 0 1 0 1 0 0 0 0 0	As 0 0 0 0 0 0 0 0 0 0 0 0 0 0 0 0 0 0 0	0.5 Sk 0.0 0.0 0.0 0.0 0.0 0.0 0.0 0.0 0.0 0.	5.0 INTI Yd 0.0 0.0 0.0 0.0 0.0 0.0 0.0 0.0 0.0 0.	ERCEPTIO Int 0 0 0 0 0 0 0 0 0 0 0 0 0)NS C C C C C C C C C	Lg 	TD 0 0 0 0 0 0 0 0 0 0 0 0 0 0 0 0 0 0 0	PD 0 0 0 0 0 0 0 0 0 0 0 0	FUMBLES FF 0 0 0 0 0 0 0 0 0 0 0 0 0	F C C C C C C C C C C C C C C C C C C C
2018,)/9)/9)/16)/23 10/7 10/14 10/21 10/28 11/4 11/8 11/18 11/25 12/2 12/2 12/9	at at at at	LINA Dai-W Ati-L Cin-W NYG-W Was-L Phi-W Bai-W TB-W Phi-L Det-L Sea-L TB-L Cle-L	GP 1 1 1 1 1 1 1 1 1 1 1 1 1 1 1 1 1 1 1		TACKLES 0 0 1 0 1 0 2 0 0 0 0 0 0 0 0	So 0 1 0 0 1 0 0 0 0 0 0 0	As 0 0 0 0 0 0 0 0 0 0 0 0 0 0 0 0 0 0 0	0.5 Sk 0.0 0.0 0.0 0.0 0.0 0.0 0.0 0.0 0.0 0.	5.0 INTI Yd 0.0 0.0 0.0 0.0 0.0 0.0 0.0 0.0 0.0 0.	ERCEPTII Int 0 0 0 0 0 0 0 0 0 0 0 0 0	DNS Yd 0 0 0 0 0 0 0 0 0 0 0 0 0	Lg 	TD 0 0 0 0 0 0 0 0 0 0 0 0 0 0 0 0 0 0 0	PD 0 0 0 0 0 0 0 0 0 0 0 0 0 0 0 0 0 0 0	FUMBLES FF 0 0 0 0 0 0 0 0 0 0 0 0 0	
2018, Date 9/9 9/16 9/23 10/7 10/14 10/21 10/28 11/18 11/18 11/25 12/2 12/2 12/9 12/17	at at at at at at	LINA Dal-W Atl-L Cin-W NYG-W Was-L Phi-W Bal-W TB-W Phi-L Det-L Sea-L TB-L TB-L TB-L Cle-L NO-L	GP 1 1 1 1 1 1 1 1 1 1 1 1 1 1 1 1 1 1 1	65	TACKLES Tot 0 1 0 1 0 2 0 0 0 0 0 0 0 0	So 0 1 0 0 1 0 0 0 0 0 0 0 0 0 0 0	As 0 0 0 0 0 0 0 0 0 0 0 0 0 0 0 0 0 0 0	0.5 Sk 0.0 0.0 0.0 0.0 0.0 0.0 0.0 0.0 0.0 0.	5.0 INTI Yd 0.0 0.0 0.0 0.0 0.0 0.0 0.0 0.0 0.0 0.		DNS Yd 0 0 0 0 0 0 0 0 0 0 0 0 0	Lg 	TD 0 0 0 0 0 0 0 0 0 0 0 0 0 0 0 0 0 0 0	PD 0 0 0 0 0 0 0 0 0 0 0 0 0 0 0 0 0 0 0	FUMBLES FF 0 0 0 0 0 0 0 0 0 0 0 0 0	
2019 0 2018, 9/9 9/16 9/23 10/7 10/14 10/21 10/28 11/4 10/28 11/4 11/8 11/25 12/2 12/3 12/30	at at at at at at at at	LINA Dai-W Ati-L Cin-W NYG-W Was-L Phi-W Bai-W TB-W Phi-L Det-L Sea-L TB-L Cle-L	GP 1 1 1 1 1 1 1 1 1 1 1 1 1 1 1 1 1 1 1		TACKLES 0 0 1 0 1 0 2 0 0 0 0 0 0 0 0	So 0 1 0 0 1 0 0 0 0 0 0 0	As 0 0 0 0 0 0 0 0 0 0 0 0 0 0 0 0 0 0 0	0.5 Sk 0.0 0.0 0.0 0.0 0.0 0.0 0.0 0.0 0.0 0.	5.0 INTI Yd 0.0 0.0 0.0 0.0 0.0 0.0 0.0 0.0 0.0 0.	ERCEPTII Int 0 0 0 0 0 0 0 0 0 0 0 0 0	DNS Yd 0 0 0 0 0 0 0 0 0 0 0 0 0	Lg 	TD 0 0 0 0 0 0 0 0 0 0 0 0 0 0 0 0 0 0 0	PD 0 0 0 0 0 0 0 0 0 0 0 0 0 0 0 0 0 0 0	FUMBLES FF 0 0 0 0 0 0 0 0 0 0 0 0 0	



HEIGHT 5-8 **WEIGHT** 175 SCHOOL North Texas **BORN** 1/14/1999 ACQUIRED W. (T.B.) - '22 **EXPERIENCE** 2

CAREER TRANSACTIONS

Selected by the Tampa Bay Buccaneers in the fourth round (129th overall) of the 2021 NFL Draft...Waived by the Buccaneers on Dec. 6, 2022...Claimed off waivers by the Cleveland Browns on Dec. 7, 2022.

KEY NOTES


- Totaled 980 all-purpose yards on 54 touches in two seasons with the Buccaneers.
- Caught 230 passes for 2,782 yards and 38 touchdowns in 48 career games at North Texas.
- Won Conference USA Most Valuable Player and earned All-American status his senior year.

PERSONAL

• Native of Houston, Tx.

DARDEN'S CAREER STATISTICS

78



ADDITIONAL STATISTICS: Multiple-TD games - None. Special teams tackles - None. Misc. tackles - None. FUMBLES - 9 (2 lost).

CAREER MILESTONES: RECEIVING: Receptions - 3, at NO, 10/31/21, Yards - 29, at Was,, 11/14/21, TDs - None, NFL debut: at LAR, 9/26/21. First NFL start: None. First NFL reception: at LAR, 9/26/21 (1 yard, T. Brady).

DARDEN'S GAME-BY-GAME STATISTICS

2021, IAN	ipa bay								
Date		Opp	GP	GS	No	Yds	Avg	Lg	TD
9/9		Dal-W		***inact	tive - coach's de	ecision***			
9/19		Atl-W		***inact	tive - coach's de	ecision***			
9/26	at	LAR-L	1		1	1	1.0	1	0
10/3	at	NE-W		***inact	tive - coach's de	ecision***			
10/10		Mia-W		***inact	tive - coach's de	ecision***			
10/14	at	Phi-W		***inact	tive - coach's de	ecision***			
10/24		Chi-W	1		0	0	-	-	0
10/31	at	NO-L	1		3	11	3.7	8	0
11/14	at	Was-L	1		1	29	29.0	29	0
11/22		NYG-W	1		1	3	3.0	3	0
11/28	at	Ind-W	1		0	0	-	-	0
12/5	at	Atl-W		***ina	active - concuss	sion***			
12/12		Buf-W	1		0	0	-	-	0
12/19		NO-L	1		0	0	-	-	0
12/26	at	Car-W		***rese	rve/non-footbal	l injury (COVID-	19)***		
1/2	at	NYJ-W		***rese	rve/non-footbal	l injury (COVID-	19)***		
1/9		Car-W	1		0	0	-	-	0
2021 tot	als		8		6	43	7.2	29	0
1/16		Phi-W	1		0	0	-	-	0
1/23		LAR-L	1		0	0	-	-	0
1- NFC W	ild Card Rou	ind							
2- NFC Di	ivisional Rou	und							



HEIGHT 6-0 WEIGHT 222 SCHOOL Chattanooga BORN 8/14/1996 ACQUIRED FA - '22 EXPERIENCE 4

CAREER TRANSACTIONS

Signed by the New York Giants as an undrafted free agent on May 11, 2018...Waived by the Giants on Oct. 29, 2019... Claimed via waivers by the Cleveland Browns on Oct. 30, 2019...Signed by the Houston Texans on Mar. 23, 2021... Waived by the Texans on Aug. 21, 2022...Signed by Houston on Aug. 22, 2022...Signed by the Las Vegas Raiders on Aug. 22, 2022...Waived by the Raiders on Sept. 2, 2022...Signed to the Cleveland Browns' practice squad on Nov. 29, 2022... Elevated to the Browns' active roster for Week 15 on Dec. 10, 2022 and reverted back to practice squad on Dec. 12, 2022.

KEY NOTES

• Played 42 games with two different teams since 2018. He tallied 37 total tackles (28 solo), two sacks, and 17 total special teams tackles (12 solo).

PERSONAL

• Native of Oxford, Ala.

DAVIS' CAREER STATISTICS

			TACKLES	3			INTI	ERCEPTI	IONS			I	FUMBLES	6	
Year Team	GP	GS	Tot	Solo	Asst	Sk	Yds	No	Yds	Lg	TD	PD	FF	FR	Yds
2018 NYG	14	4	32	31	13	2.0	11.0	0	0	-	0	1	0	0	0
2019 NYG	4	1	5	3	2	0.0	0.0	0	0	-	0	0	0	0	0
2019 Cle	9	0	0	0	0	0.0	0.0	0	0	-	0	0	0	1	5
2020 Cle	13	0	0	0	0	0.0	0.0	0	0	-	0	1	1	0	0
NFL totals	40	5	37	28	9	2.0	11.0	0	0		0	2	0	0	0

ADDITIONAL STATISTICS: Career sacks - Carson Wentz (1.0), Andrew Luck (1.0). Interceptions - None. Special teams tackles: 15 (1 in 2018, 7 in 2020).

SINGLE-GAME HIGHS & CAREER MILESTONES: TACKLES – 8, at Ind., 12/23/18. Solo – 6, at Ind., 12/23/18. INTERCEPTIONS: None. Yards – None. Long – None. TOS – None. FUMBLES: Forced – None. Recovered – None. Passes defensed: 1, twice; at Ien., 12/6/20; vs. Was., 10/26/18. Sacks – 1.0, twice; at Ind., 12/23/18; at Phi., 11/25/2018. NFL debut: at Hou., 9/23/18. First NFL start: vs. TB, 11/18/18. First NFL sack: at Phi., 11/25/18. First NFL interception: None.

DAVIS' GAME-BY-GAME STATISTICS

				TACKLES	1			INT	ERCEPTI	IONS				FUMBLE	S	
Date		Opp	GP	GS	Tot	So	As	Sk	Yd	Int	Yd	Lg	TD	PD	FF	FR
9/12		Jax-W						***in	jured re	serve – f	oot***					
9/19	at	Cle-L						***in	jured re	serve – f	oot***					
9/23		Car-L						***in	jured re	serve fo	oot***					
10/3	at	Buf-L						***in	jured re	serve – f	oot***					
10/10		NE-L						***in	jured re	serve – f	oot***					
10/17	at	Ind-L						***in	jured re	serve – f	oot***					
10/24	at	Ari-L						***in	jured re	serve – f	oot***					
10/31		LAR-L						***in	jured re	serve – f	oot***					
11/7	at	Mia-L						***in	jured re	serve – f	oot***					
11/21	at	Ten-W						***in	jured re	serve – f	oot***					
11/28		NYJ-L						***in	jured re	serve – f	oot***					
12/5		Ind-L						***in	jured re	serve – f	oot***					
12/12		Sea-L						***in	jured re	serve – f	oot***					
12/19	at	Jax-W						***in	jured re	serve – f	oot***					
12/26		LAC-W						***in	jured re	serve – f	oot***					
1/2	at	SF-L						***in	jured re	serve – f	oot***					
1/9		Ten-L						***in	jured re	serve – f	oot***					
-				-	-	-	-			-			-	-	-	

2021 totals 0 0 0 0 0 0.0 0.0 0 - 0 0 0

2020, CLEVELAND

				TACKLES				INT	ERCEPTI	IONS				FUMBLE	S	
Date		Opp	GP	GS	Tot	So	As	Sk	Yd	Int	Yd	Lg	TD	PD	FF	F
9/13	at	Bal-L	1		0	0	0	0.0	0.0	0	0	-	0	0	0	0
9/17		Cin-W	1		0	0	0	0.0	0.0	0	0	-	0	0	0	0
3/27		Was-W	1		0	0	0	0.0	0.0	0	0	-	0	0	0	0
0/4	at	Dal-W						***in	active -	elbow***						
10/11		Ind-W						***in	active -	elbow***						
10/18	at	Pit-L	1		0	0	0	0.0	0.0	0	0	-	0	0	0	0
0/25	at	Cin-W	1		0	0	0	0.0	0.0	0	0		0	0	0	0
11/1		LV-L	1		0	0	0	0.0	0.0	0	0	-	0	0	0	C
1/15		Hou-W	1		0	0	0	0.0	0.0	0	0	-	0	0	0	C
1/22		Phi-W						***in	active -	coach's i	decision	***				
11/29	at	Jax-W	1		0	0	0	0.0	0.0	0	0	-	0	0	0	0
12/6	at	Ten-W	1		0	0	0	0.0	0.0	0	0	-	0	1	0	0
12/14		Bal-L	1		0	0	0	0.0	0.0	0	0		0	0	0	0
15/50	at	NYG-W	1		0	0	0	0.0	0.0	0	0		0	0	0	0
12/27	at	NYJ-L	1		0	0	0	0.0	0.0	0	0	-	0	0	0	0
L/3		Pit-W	1		0	0	0	0.0	0.0	0	0	-	0	0	0	0
2020	total	S	13	0	0	0	0	0.0	0.0	0	0	-	0	1	0	0
/10	at	Pit-W	1		0	0	0	0.0	0.0	0	0		0	0	0	0
L/17	at	KC-L	1		0	0	0	0.0	0.0	0	0	-	0	0	0	0
- AFC	Wild	Card Roun	d													
2- AFC	Divis	ional Rou	nd													

				TACKLES				INT	ERCEPTI	ONS			1	FUMBLES	5
Date	Opp	GP	GS	Tot	So	As	Sk	Yd	Int	Yd	Lg	TD	PD	FF	FR
9/8 at	Dal-L	1	SLB	3	2	1	0.0	0.0	0	0	-	0	0	0	0
9/15	Buf-L	1		0	0	0	0.0	0.0	0	0		0	0	0	0
3/22 at	TB-W	1		2	1	1	0.0	0.0	0	0	-	0	0	0	0
9/29	Was-W						***in	active	concuss	ion***					
LO/6	Min-L						***in	active	concuss	ion***					
10/10 at	NE-L						***in	active	coach's	decision	***				
10/20	Ari-L	1		0	0	0	0.0	0.0	0	0	-	0	0	0	0
10/27 at	Det-L						***in	active	coach's	decision	***				
2019. CLEVI															
CUIS, LLEVI	LAND														
2019, GLEVI	LAND			TACKLES				INT	ERCEPTI	ONS			1	FUMBLES	5
,	Opp	GP	GS	TACKLES Tot	So	As	Sk	INT Yd	ERCEPTI Int	DNS Yd	Lg	TD	I PD	FUMBLES FF	S FR
Date		GP				As	Sk				Lg 	TD			-
Date 11/3 at	Орр			Tot	So			Yd	Int	Yd			PD	FF	FR
Date 11/3 at 11/10	Opp Den-L	1		Tot O	So	0	0.0	Yd 0.0	Int 0	Yd	-	0	PD	FF	FR
Date 11/3 at 11/10 11/14	Opp Den-L Buf-W	1		Tot 0 0	So 0	0	0.0	Yd 0.0 0.0	Int 0 0	Yd O	-	0	PD 0	FF 0	- FR 0
Date 11/3 at 11/10 11/14 11/24	Opp Den-L Buf-W Pit-W	1 1 1 1		Tot 0 0	So 0 0	0 0 0	0.0 0.0 0.0	Yd 0.0 0.0 0.0	<u>Int</u> 0 0	Yd O O	-	0	PD 0 0	FF 0 0	FR 0 0
Date 11/3 at 11/10 11/14 11/24 12/1 at	Opp Den-L Buf-W Pit-W Mia-W	1 1 1 1		Tot 0 0 0	So 0 0 0	0 0 0	0.0 0.0 0.0 0.0	Yd 0.0 0.0 0.0 0.0	Int 0 0 0	Yd 0 0 0		0 0 0 0	PD 0 0 0 0 0 0 0	FF 0 0 0	FR 0 0 0
<u>Date</u> 11/3 at 11/10 11/14 11/24 12/1 at 12/8	Opp Den-L Buf-W Pit-W Mia-W Pit-L	1 1 1 1 1		Tot 0 0 0	So 0 0 0	0 0 0 0	0.0 0.0 0.0 0.0 0.0 0.0	Yd 0.0 0.0 0.0 0.0 0.0	<u>Int</u> 0 0 0	Yd 0 0 0 0			PD 0 0 0 0 0 0 0	FF 0 0 0 0	FR 0 0 0
<u>Date</u> 11/3 at 11/10 11/14 11/24 12/1 at 12/8 12/15 at	Opp Den-L Buf-W Pit-W Mia-W Pit-L Cin-W	1 1 1 1 1 1		Tot 0 0 0 0	So 0 0 0 0	0 0 0 0 0	0.0 0.0 0.0 0.0 0.0 0.0 0.0	Yd 0.0 0.0 0.0 0.0 0.0 0.0	Int 0 0 0 0 0	Yd 0 0 0 0	-		PD 0 0 0 0 0 0 0 0 0 0 0 0 0 0 0 0 0 0 0	FF 0 0 0 0 0	FR 0 0 0 0
Date 11/3 at 11/10 11/14 11/24 12/1 at 12/8	Opp Den-L Buf-W Pit-W Mia-W Pit-L Cin-W Ari-L	1 1 1 1 1 1 1		Tot 0 0 0 0 0 0 0 0 0 0 0 0 0 0 0 0 0 0 0	So 0 0 0 0 0 0		0.0 0.0 0.0 0.0 0.0 0.0 0.0 0.0	Yd 0.0 0.0 0.0 0.0 0.0 0.0 0.0 0.0	Int 0 0 0 0 0 0 0	Yd 0 0 0 0 0	-		PD 0 0 0 0 0 0 0	FF 0 0 0 0 0 0 0	FR 0 0 0 0 0

				1	TACKLES				INT	ERCEPTI	ONS			1	UMBLES	j –
Date		Opp	GP	GS	Tot	So	As	Sk	Yd	Int	Yd	Lg	TD	PD	FF	FR
9/9		Jax-L						***in	active	hamstri	ng***					
9/16	at	Dal-L						***in	active	hamstri	ng***					
9/23	at	Hou-W	1		0	4	4	0.0	0.0	0	0	-	0	0	0	0
9/30		NO-L	1		0	2	1	0.0	0.0	0	0		0	0	0	0
10/7	at	Car-L	1		0	1	1	0.0	0.0	0	0	-	0	0	0	0
10/11		Phi-L	1		0	4	3	0.0	0.0	0	0		0	0	0	0
10/22	at	AtI-L	1		2	2	1	0.0	0.0	0	0		0	0	0	0
10/28		Was-L	1		6	4	З	0.0	0.0	0	0		0	1	0	0
11/12	at	SF-W	1		0	4	2	0.0	0.0	0	0	-	0	0	0	0
11/18		TB-W	1	LB	5	5	2	0.0	0.0	0	0		0	0	0	0
11/25	at	Phi-L	1		3	0	0	1.0	7.0	0	0	-	0	0	0	0
12/2		Chi-W	1	MLB	2	2	З	0.0	0.0	0	0		0	0	0	0
12/9	at	Was-W	1		0	5	1	0.0	0.0	0	0	-	0	0	0	0
12/16		Ten-L	1		2	1	3	0.0	0.0	0	0	-	0	0	0	0
12/23	at	Ind-L	1	LB	8	4	6	1.0	4.0	0	0		0	0	0	0
12/30		Dal-L	1	LB	4	2	4	0.0	0.0	0	0		0	1	0	0
2018 1	totals	3	14	4	32	25	7	2.0	11.0	0	0		0	1	0	0



HEIGHT 6-5 WEIGHT 245 SCHOOL Alabama BORN 3/11/1998 ACQUIRED FA - '21 EXPERIENCE FIRST YEAR

CAREER TRANSACTIONS

Originally signed by the Tennessee Titans as an undrafted free agent on May 1, 2021...Waived by the Titans on Aug. 31, 2021...Signed to the Titans' practice squad on Sept. 1, 2021...Released by the Titans on Sept. 3, 2021...Signed to the Cleveland Browns' practice squad on Sept. 20, 2021...Elevated to the Browns' active roster on Nov. 7, 2021...Reverted back to the Browns' practice squad on Nov. 8, 2021...Signed to the Browns' active roster on Dec. 7, 2021...Waived by the Browns on Dec. 24, 2021...Re-signed to the Browns' practice squad on Nov. 8, 2021...Signed to the Browns on Jan. 10, 2022...Waived by the Browns on Aug. 30, 2022...Re-signed to the Browns' practice squad on Aug. 31, 2022...Elevated to the Browns' active roster on Sept. 22, 2022...Reverted back to the Browns' practice squad on Sept. 23, 2022.

KEY NOTES

- Appeared in two games with the Browns in 2021 and spent the majority of the 2021 season on the Browns' practice squad.
- Saw action in 54 games for Alabama from 2016-2020, posting 44 catches for 505 yards and five touchdowns. Caught 23 passes for 253 yards and one touchdown during his redshirt senior season as the Crimson Tide won the 2021 College Football Playoff National Championship.

PERSONAL

- Native of Carterville, Ga. and attended Cartersville High School. Played QB in high school until future NFL first overall pick QB Trevor Lawrence earned the starting role, moving him to TE.
- Met wife, Abby, while at Alabama. She was on the women's soccer team. The couple wed in 2022.
- Trained in martial arts as a kid as his father, Shawn Forristall, is a fourth-degree black belt.

FORRISTALL'S CAREER STATISTICS

				RECEIVING	3					RUSHING	;		
Year	Team	GP	GS	No	Yds	Avg	LG	TD	Att	Yds	Avg	Lg	TD
2021	Cle	2	0	0	0	-	-	0	0	0	-	-	0
2025	Cle	1	0	0	0	-	-	0	0	0	-	-	0
NFL to	tals	3	0	0	0	0.0	-	0	0	0	-	-	0

ADDITIONAL STATISTICS: Multiple-TD games - None. Special teams tackles - None. Misc. tackles - 1. FUMBLES - None

CAREER MILESTONES: RECEIVING: Receptions - None. Yards - None. TDs - None. Long - None. NFL debut: vs. Bal, 12/12/21. First NFL start: None. First NFL reception: None. First NFL TD: None.

FORRISTALL'S GAME-BY-GAME STATISTICS

2022, CLE	VELAND								
Date		Opp	GP	GS	No	Yds	Avg	Lg	TE
9/11	at	Car-W							
9/18		NYJ-L							
9/22		Pit-W	1		0	0	-	-	0
10/2	at	Atl							
10/9		LAC							
10/16		NE							
10/23	at	Bal							
10/31		Cin							
11/13	at	Mia							
11/20	at	Buf							
11/27		TB							
12/4	at	Hou							
12/11	at	Cin							
TBD		Bal							
12/24		NO							
1/1	at	Was							
TBD	at	Pit							
2022 tot	tals		1		п	п	-		Π

2021, CLE	VELAND								
Date		Орр	GP	GS	No	Yds	Avg	Lg	TO
9/12	at	KC-L		*1	*not on team**	*			
9/19		Hou-W		*1	*not on team**	*			
9/26		Chi-W		***CL	E Practice Squ	ad***			
10/3	at	Min-W		***CL	E Practice Squ	ad***			
10/10	at	LAC-L		***CL	E Practice Squ	ad***			
10/17		Ari-L		***CL	E Practice Squ	ad***			
10/21		Den-W		***CL	E Practice Squ	ad***			
10/31		Pit-L		***CL	E Practice Squ	ad***			
11/7	at	Cin-W		**	**did not play**	*			
11/14	at	NE-L		***CL	E Practice Squ	ad***			
11/21		Det-W		***CL	E Practice Squ	ad***			
11/28	at	Bal-L		***CL	E Practice Squ	ad***			
12/12		Bal-W	1		0	0	-	-	0
12/20		LV-L	1		0	0	-	-	0
12/25	at	GB-L		***CL	E Practice Squ	ad***			
1/3	at	Pit-L		***CL	E Practice Squ	ad***			
1/9		Cin-W		***CL	E Practice Squ	ad***			
2021 tot	als		2	0	0	0			0



HEIGHT 5-11 WEIGHT 197 SCHOOL Oregon BORN 6/26/1999 ACQUIRED FA - '22 EXPERIENCE 1ST

CAREER TRANSACTIONS

Selected by the Chicago Bears in the sixth round (228th overall) of the 2021 NFL Draft...Waived by the Bears on Aug. 31, 2021...Added to the Bears' practice squad on Sept. 1, 2021...Elevated to the Bears' active roster as a COVID-19 replacement on Dec. 20, 2021...Relegated to the Bears' practice squad on Dec. 21, 2021...Elevated to the Bears' active roster on Dec. 21, 2021...Waived by the Bears on Aug. 30, 2022...Added to the Bears' practice squad on Aug. 31, 2022...Signed by the Browns from the Bears' practice squad on Sept. 13, 2022.

KEY NOTES

- Has 11 tackles and four passes defensed in four career NFL appearances.
- Recorded 183 tackles, eight interceptions, 10.5 tackles for loss, and 32 pass breakups in 40 career games at Oregon.

PERSONAL

• Native of Rancho Cucamonga, Calif.

GRAHAM JR.'S CAREER STATISTICS

			TACKLES	3			INT	ERCEPTI	IONS			I	UMBLE	6	
Year Team	GP	GS	Tot	Solo	Asst	Sk	Yds	No	Yds	Lg	TD	PD	FF	FR	Yds
2021 Cle	4		11	5	6	0.0	0.0	0	0	-	0	4	0	0	0
NFL totals	4	0	11	5	6	0.0	0.0	0	0	-	0	4	0	0	0

ADDITIONAL STATISTICS: Special teams tackles - 1.

CAREER MILESTONES: NFL debut: vs. Min. 12/20/21.

GRAHAM JR.'S GAME-BY-GAME STATISTICS

CUCI,	PUIPH	00														
				TACKLES				INT	ERCEPTI	ONS			I	FUMBLES	6	
Date		Opp	GP	GS	Tot	So	As	Sk	Yd	Int	Yd	Lg	TD	PD	FF	FR
9/12	at	LAR-L					***C	HI Practi	ice Squa	j***						
9/19		Cin-W					***C	HI Practi	ice Squa	d***E						
9/26	at	Cle-L					***C	HI Practi	ice Squa	j***						
10/3		Det-W					***C	HI Practi	ice Squa	j***t						
10/10	at	LV-W					***C	HI Practi	ice Squa	j***						
10/17		GB-L					***C	HI Practi	ice Squa	j***						
10/24	at	TB-L					***C	HI Practi	ice Squa	j***						
10/31		SF-L					***C	HI Practi	ice Squad	4***						
11/8	at	Pit-L					***C	HI Practi	ice Squa	j***						
11/21		Bal-L					***C	HI Practi	ice Squa	j***						
11/25	at	Det-W					***C	HI Practi	ice Squa	j***						
12/5		Ari-L					***C	HI Practi	ice Squa	j***						
12/12	at	GB-L					***C	HI Practi	ice Squa	j***						
12/20		Min-L	1		7	2	5	0.0	0.0	0	0	-	0	З	0	0
12/26	at	Sea-W	1		3	3	0	0.0	0.0	0	0	-	0	1	0	0
1/2		NYG-W	1		0	0	0	0.0	0.0	0	0	-	0	0	0	0
1/9	at	Min-L	1		1	0	1	0.0	0.0	0	0	-	0	0	0	0
2021 1	totals		4	0	-11	5	6	0.0	0.0	0	0	-	0	4	0	0



HEIGHT 6-6 WEIGHT 304 SCHOOL North Dakota State BORN 3/11/1993 ACQUIRED FA - '22 EXPERIENCE 7

CAREER TRANSACTIONS

Selected by the Indianapolis Colts in the fifth round (155th overall) of the 2016 NFL Draft...Signed by the Tampa Buccaneers as a free agent on March 20, 2020...Signed by the Pittsburgh Steelers as a free agent on March 24, 2021... Waived by the Steelers on Aug. 30, 2022...Signed by the Cleveland Browns on Sept. 5, 2022.

KEY NOTES

- Has played in 79 games (40 starts) over his NFL career.
- Has played in seven career postseason games.
- Won a Super Bowl with the Tampa Bay Buccaneers (Super Bowl LV).

PERSONAL

• Native of Brainerd, Minn.

HAEG'S CAREER STATISTICS

Year	Team	GP	GS
2016	Ind	15	14
2017	Ind	16	15
2018	Ind	8	6
2019	Ind	16	0
2020	TB	12	3
2021	Pit	12	2
NFL totals		79	40
PLAYOFFS			
Year	Team	GP	65
2018	Ind	2	0
2020	TB	4	0
2021	Pit	1	0
NFL totals		7	0

CAREER MILESTONES: NFL debut: at Den. 9/18/16. First NFL start: vs. SD, 9/25/16.



HEIGHT 6-7 WEIGHT 247 SCHOOL Penn State BORN 6/4/1994 ACQUIRED FA - '22

EXPERIENCE 8

CAREER TRANSACTIONS

Selected by the Pittsburgh Steelers in the fifth round (160th overall) of the 2015 NFL Draft...Signed by the Detroit Lions as a free agent on March 14, 2019...Waived by the Lions on March 12, 2021...Signed by the Chicago Bears on July 27, 2021...Signed by the Cleveland Browns as a free agent on Sept. 5, 2022.

KEY NOTES

- Ranked top ten amongst Pittsburgh Steelers tight ends alltime in receptions (6th), touchdowns (7th), and receiving yards (8th).
- Was one of five tight ends in the NFL to average 14 yards per catch on 30 or more receptions during the 2018 season.
- His 11 touchdown receptions at Penn State are the most in school history.

PERSONAL

• Native of Glassport, Pa.

JAMES' CAREER STATISTICS

				RECEIVIN	G					RUSHING	1		
Year	Team	GP	GS	No	Yds	Avg	LG	TD	Att	Yds	Avg	Lg	TD
2015	Pit	8	2	8	56	7.0	20	1	0	0	-	-	0
2016	Pit	16	13	39	338	8.7	24	з	0	0	-	-	0
2017	Pit	16	14	43	372	8.7	32	3	0	0	-	-	0
2018	Pit	16	7	30	423	14.1	51	2	0	0	-	-	0
2019	Det	16	11	16	142	8.9	23	0	0	0	-	-	0
2020	Det	16	7	14	129	9.2	31	2	0	0	-	-	0
2021	Chi	14	9	7	62	8.9	19	1	0	0	-	-	0
NFL to	tals	102	63	157	1,522	9.7	51	12	0	0	-	-	0

PLAYOFFS

PLAYUP	15												
					RECEIVING	6			RUSHING				
Year	Team	GP	GS	No	Yds	Avg	LG	TD	Att	Yds	Avg	Lg	TD
2015	Pit	2	0	1	22	22.0	22	0	0	0	-	-	0
2016	Pit	3	3	11	137	12.5	26	0	0	0	-	-	0
2017	Pit	1	0	1	12	12.0	12	0	0	0	-	-	0
MEL to	tole	6		12	171	19.9	26	0	•	•	-	-	0

ADDITIONAL STATISTICS: Multiple-TD games - 1, at Cle., 9/10/17. Special teams tackles - None. Misc. tackles - 7 (2 in 2016, 3 in 2018, 1 in 2019, 1 in 2021). FUMBLES - None.

CAREER MILESTONES: RECEIVING: Receptions - 10, vs. Bal., 12/10/17. Yards - 138, vs. KC, 9/16/18. TDs - 2, at Cie., 9/10/17. Long - 51, at Bal., 11/4/18. NFL debut: vs. Oak., 11/8/15. First NFL start: vs. Cie., 11/15/15. First NFL reception: vs. Oak., 11/8/15 (9 yards, B. Roethlisberger). First NFL TD: vs. Oak., 11/8/15 (4 yards, B. Roethlisberger).

JAMES' GAME-BY-GAME STATISTICS

2021, CHI	CAGO								
Date		Opp	GP	GS	No	Yds	Avg	Lg	TD
9/12	at	LAR-L	1		0	0	-	-	0
9/19		Cin-W	1	TE	0	0	-	-	0
9/26	at	Cle-L	1		0	0	-	-	0
10/3		Det-W	1	TE	Ō	0	-	-	0
10/10	at	LV-W		***in	nactive - person	nal***			
10/17		GB-L	1	TE	D	0	-	-	0
10/24	at	TB-L	1		3	20	6.7	8	0
10/31		SF-L	1	TE	3	38	12.7	19	1
11/8	at	Pit-L	1	TE	0	0	-	-	0
11/21		Bal-L	1	TE	Ō	0	-	-	0
11/25	at	Det-W	1		0	0	-	-	0
12/5		Ari-L	1	TE	Ū	0	-	-	0
12/12	at	GB-L	1	TE	0	0	-	-	0
12/20		Min-L		***r	eserve/COVID-	19***			
12/26	at	Sea-W		***r	eserve/COVID-	19***			
1/2		NYG-W	1		1	4	4.0	4	0
1/9	at	Min-L	1	TE	0	0	-	-	0
2021 tot	als		14	9	7	62	8.9	19	1
2020, DET	ROIT								
Date		Opp	GP	GS	No	Yds	Avg	Lg	TD
9/13		Chi-L	1		0	0	-	-	0
9/20	at	GB-L	1	TE	0	0	-	-	0
9/27	at	Ari-W	1		3	28	9.3	15	1
10/4		NO-L	1	TE	1	31	31.0	31	0
10/18	at	Jax-W	1		1	3	3.0	3	0
10/25	at	AtI-W	1		0	0	-	-	0
11/1		Ind-W	1		1	23	23.0	23	1
11/8	at	Min-L	1	WR	1	0	0.0	0	0
11/15		Was-W	1	TE	2	9	4.5	5	0
11/22	at	Car-L	1	TE	1	3	3.0	3	0
11/26		Hou-L	1		1	10	10.0	10	0
12/6	at	Chi-W	1	TE	1	9	9.0	9	1
12/13		GB-L	1	TE	0	0	-	-	0
12/20	at	Ten-L	1		1	11	11.0	11	0
12/26		TB-L	1		0	0	-	-	0
1/3		Min-L	1		1	2	2.0	2	0
40		will L	1		1	-	2.0	L .	0

2019, DETR	ROIT								
Date		Opp	GP	GS	No	Yds	Avg	Lg	TD
9/8	at	Ari-T	1	TE	1	15	15.0	15	0
9/15		LAC-W	1		3	18	6.0	7	0
9/22	at	Phi-W	1	TE	1	13	13.0	13	0
9/29		KC-L	1		0	0	-	-	0
10/14	at	GB-L	1		1	8	8.0	8	0
10/20		Min-L	1	TE	1	7	7.0	7	0
10/27		NYG-W	1	TE	0	0	-	-	0
11/3	at	Oak-L	1	TE	1	3	3.0	3	0
11/10	at	Chi-L	1		0	0	-	-	0
11/17		Dal-L	1	TE	0	0	-	-	0
11/24	at	Was-L	1	TE	1	7	7.0	7	0
11/28		Chi-L	1		0	0	-	-	0
12/8	at	Min-L	1	TE	1	23	23.0	23	0
12/15		TB-L	1	TE	3	31	10.3	13	0
12/22	at	Den-L	1	TE	1	12	12.0	12	0
12/29		GB-L	1	TE	2	5	2.5	7	0
2019 tota	als		16	11	16	142	8.9	23	0
2018, PITT	SBURGH	0	00	00	М-	W.L.	A	1	TD
Date		Opp	GP	GS	No	Yds	Avg	Lg	TD
9/9	at	Cle-T	1	TE	3	60	20.0	37	0
9/16		KC-L	1	TE	5	138	27.6	46	1
9/24	at	TB-W	1		1	7	7.0	7	0
9/30		Bal-L	1		1	23	23.0	23	0
10/7		AtI-W	1	TE	2	20	10.0	14	0
10/14	at	Cin-W	1	TE	5	26	5.2	9	0
10/28		Cle-W	1		5	9	4.5	6	0
11/4	at	Bal-W	1		2	53	26.5	51	0
11/8		Car-W	1		1	8	8.0	8t	1
11/18	at	Jax-W	1		0	0	-	-	0
11/25	at	Den-L	1	TE	4	35	8.8	13	0
12/2		LAC-L	1	TE	1	7	7.0	7	0
12/9	at	Oak-L	1	TE	2	28	14.0	22	0
12/16		NE-W	1		1	9	9.0	9	0
12/23	at	NO-L	1		0	0	-	-	0
12/30		Cin-W	1		0	Ū	-	-	0
2018 tota	als		16	7	30	423	14.1	51	2
2017, PITT	SRURGH								
Date	obolion	Opp	GP	GS	No	Yds	Avg	Lg	TD
9/10	at	Cle-W	1	TE	6	41	6.8	19	2
9/17		Min-W	1	TE	4	27	6.8	12	0
9/24	at	Chi-L	1	TE	2	19	9.5	14	0
10/1	at	Bal-W	1		3	40	13.3	18	0
10/8		Jax-L	1	TE	3	24	8.0	15	0
10/15	at	KC-W	1	TE	0	0	-	-	0
10/22		Cin-W	1	TE	0	0	-	-	0
10/29	at	Det-W	1	TE	2	42	21.0	32	0
11/12	at	Ind-W	1	16	0	42	-	-	0
11/16	ut	Ten-W	1	TE	5	21	4.2	11	1
11/16		GB-W	1	TE	3	32	4.2	11	0
12/4	at	Cin-W	1	TE	1	13	13.0	17	0
12/10	uL	Bal-W	1	TE	10	97	9.7	18	0
12/10		NE-L	1	TE	10	97	9.7 3.5	18	0
	at	NE-L Hou-W	1	TE	2	0	3.5	Б -	
12/25	at	Cle-W	1	TE	2	9	- 4.5	- 7	0
12/25									U
12/31		CIE-W							
	als	Jax-L	16 1	14	43 1	372 12	8.7 12.0	32 12	3 0

		Opp	GP	GS	No	Yds	Avg	Lg	I
9/12	at	Was-W	1	TE	5	31	6.2	8	
9/18		Cin-W	1	TE	3	29	9.7	11	
9/25	at	Phi-L	1	TE	2	10	5.0	6	1
10/2		KC-W	1	TE	2	15	7.5	9t	
10/9		NYJ-W	1	TE	6	43	7.2	14	
10/16	at	Mia-L	1	TE	2	13	6.5	8	1
10/23		NE-L	1	TE	2	18	9.0	10	1
11/6	at	Bal-L	1	TE	2	13	6.5	7	1
11/13		Dal-L	1	TE	4	59	14.8	24	-
11/20	at	Cle-W	1	TE	1	5	5.0	5	
11/24	at	Ind-W	1	TE	0	0	-	-	1
12/4		NYG-W	1	TE	3	32	10.7	16	1
12/11	at	Buf-W	1	12	1	5	5.0	5	
12/18	at	Cin-W	1		Ū.	0	-	-	1
12/25	a.	Bal-W	1	TE	4	49	12.3	21	
1/1		Cle-W	1	12	2	16	8.0	14	
2016 tota	ale	CIC W	16	13	39	338	8.7	24	
1/8	ula	Mia-W	1	TE	1	6	6.0	6	
1/15	at	KC-W	1	TE	5	83	16.6	26	
1/22	at	NE-L	1	TE	5	48	9.6	18	
	visional Rou ampionship								
3-AFC Ch	ampionship								
3-AFC Ch 2015, PITT	ampionship	Round	CD	22	No	Vdc	Ava	la	
3-AFC Ch 2015, PITT Date	ampionship ISBURGH	Round Opp	GP	<u>GS</u>	No	Yds	Avg	Lg	1
<mark>3-AFC Ch</mark> 2015, PITT Date 9/10	ampionship	Round Opp NE-L	GP	*inact	ive- coach's de	cision*	Avg	Lg	1
3-AFC Ch 2015, PITT Date 9/10 9/20	ampionship ISBURGH at	Round Opp NE-L SF-W	GP	*inact *inact	ive- coach's de ive- coach's de	cision* cision*	Avg	Lg	1
3-AFC Ch 2015, PITT Date 9/10 9/20 9/27	ampionship ISBURGH	Dep Opp NE-L SF-W StI-W	GP	*inact *inact *inact	ive- coach's de ive- coach's de ive- coach's de	cision* cision* cision*	Avg	Lg	1
3-AFC Ch 2015, PITT Date 9/10 9/20 9/27 10/1	ampionship ISBURGH at at	D Round Opp NE-L SF-W StI-W Bal-L	GP	*inact *inact *inact *inact	ive- coach's de ive- coach's de ive- coach's de ive- coach's de	cision* cision* cision* cision*	Avg	Lg	1
3-AFC Ch 2015, PITT Date 9/10 9/20 9/27 10/1 10/12	ampionship ISBURGH at	D Round Opp NE-L SF-W StI-W Bal-L SD-W	GP	*inact *inact *inact *inact *inact	ive- coach's de ive- coach's de ive- coach's de ive- coach's de ive- coach's de	cision* cision* cision* cision* cision*	Avg	<u>Lg</u>	
3-AFC Ch 2015, PITT Date 9/10 9/20 9/27 10/1 10/12 10/18	ampionshi; ISBURGH at at at	D Round Opp NE-L SF-W StI-W Bal-L SD-W Ari-W	GP	*inact *inact *inact *inact *inact *inact	ive- coach's de ive- coach's de ive- coach's de ive- coach's de ive- coach's de ive- coach's de	cision* cision* cision* cision* cision* cision*	Avg	Lg	1
3-AFC Ch 2015, PITT Date 9/10 9/20 9/27 10/1 10/12 10/18 10/25	ampionship ISBURGH at at	Depund Dpp NE-L SF-W StI-W BaI-L SD-W Ari-W KC-L	GP	*inact *inact *inact *inact *inact *inact *inact *inact	ive- coach's de ive- coach's de ive- coach's de ive- coach's de ive- coach's de ive- coach's de ive- coach's de	cision* cision* cision* cision* cision* cision* cision*	Avg	Lg	
3-AFC Ch 2015, PITT Date 9/10 9/20 9/27 10/1 10/12 10/12 10/18 10/25 11/1	ampionshi; ISBURGH at at at	Depp NE-L SF-W StI-W Bal-L SD-W Ari-W KC-L Cin-L		*inact *inact *inact *inact *inact *inact *inact *inact	ive- coach's de ive- coach's de	cision* cision* cision* cision* cision* cision* cision* cision*			
3-AFC Ch 2015, PITT Date 9/10 9/20 9/27 10/1 10/12 10/12 10/18 10/25 11/1 11/8	ampionshi; ISBURGH at at at	Dpp NE-L SF-W StI-W BaI-L SD-W Ari-W KC-L Cin-L Oak-W	1	*inact *inact *inact *inact *inact *inact *inact *inact	ive- coach's de ive- coach's de 2	cision* cision* cision* cision* cision* cision* cision* 13	6.5	9	
3-AFC Ch 2015, PITT Date 9/10 9/20 9/27 10/1 10/12 10/18 10/25 11/1 11/8 11/15	ISBURGH at at at at at	Dpp NEL SF-W St-W Bal-L SD-W Ari-W KC-L Cin-L Oak-W Cie-W	1	*inact *inact *inact *inact *inact *inact *inact *inact	ive- coach's de ive- coach's de 2 1	cision* cision* cision* cision* cision* cision* cision* cision* 13 2	6.5 2.0	9 2	
3-AFC Ch 2015, PITT Date 9/10 9/20 9/27 10/1 10/12 10/18 10/25 11/1 11/8 11/15 11/29	ampionshi; ISBURGH at at at	Dpp NE-L SF-W St-W Bal-L SD-W Arl-W KC-L Cin-L Cin-L Cin-L Cin-W Sea-L	1 1 1 1	"inact "inact "inact "inact "inact "inact "inact "inact TE	ive-coach's de ive-coach's de ive-coach's de ive-coach's de ive-coach's de ive-coach's de ive-coach's de 2 1 1	cision* cision* cision* cision* cision* cision* cision* 13 2 8	6.5 2.0 8.0	9 2 8	
3-AFC Ch 2015, PITT Date 9/10 9/20 9/27 10/1 10/12 10/18 10/25 11/1 11/8 11/15 11/29 12/6	ampionship ISBURGH at at at at at	Opp NE-L SF-W SB-L Ba+L SD-W Ari-W KC-L Cin-L Oak-W Cie-W Sea-L Ind-W	1 1 1 1 1	*inact *inact *inact *inact *inact *inact *inact *inact	ive- coach's de ive- coach's de ive- coach's de ive- coach's de ive- coach's de ive- coach's de ive- coach's de 2 1 1 3	cision* cision* cision* cision* cision* cision* cision* 13 2 8 30	6.5 2.0 8.0 10.0	9 2 8 20	
3-AFC Ch 2015, PITT Date 9/10 9/20 9/27 10/1 10/12 10/18 10/25 11/1 11/15 11/29 12/6 12/13	ISBURGH at at at at at	Dpp NE-L SF-W StI-W Bal-L SD-W Ari-W KC-L Cin-L Oak-W Cie-W Sea-L Ind-W Cin-W	1 1 1 1 1 1 1	"inact "inact "inact "inact "inact "inact "inact "inact TE	ive-coach's de ive-coach's de ive-coach's de ive-coach's de ive-coach's de ive-coach's de ive-coach's de ive-coach's de 2 1 1 3 0	cision* cision* cision* cision* cision* cision* cision* cision* 13 2 8 30 0	6.5 2.0 8.0 10.0 -	9 2 8 20 -	
3-AFC Ch 2015, PITT Date 9/10 9/20 9/27 10/12 10/12 10/18 10/25 11/1 11/8 11/15 11/29 12/6 12/13 12/20	ampionship TSBURGH at at at at at at	Opp NE-L SF-W StH-W Bal-L SD-W Ari-W KC-L Cim-L Oak-W Cie-W Sea-L Ind-W Cin-W Den-W	1 1 1 1 1 1	"inact "inact "inact "inact "inact "inact "inact "inact TE	ive-coach's de ive-coach's de ive-coach's de ive-coach's de ive-coach's de ive-coach's de ive-coach's de 2 1 1 3 0 0	cision* cision* cision* cision* cision* cision* cision* 13 2 8 30 0 0	6.5 2.0 8.0 10.0 -	9 2 8 20 -	
3-AFC Ch 2015, PITT Date 9/10 9/20 9/27 10/1 10/12 10/18 10/25 11/1 11/8 11/15 11/29 12/6 12/13 12/20 12/27	ampionship ISBURGH at at at at at	Dpp NE-L SF-W StI-W Bal-L SD-W Ari-W KC-L Cin-L Oak-W Cie-W Sea-L Ind-W Cin-W	1 1 1 1 1 1 1	"inact "inact "inact "inact "inact "inact "inact "inact TE	ive-coach's de ive-coach's de ive-coach's de ive-coach's de ive-coach's de ive-coach's de ive-coach's de ive-coach's de 1 1 3 0 0 1	cision* cision* cision* cision* cision* cision* cision* cision* 13 2 8 30 0	6.5 2.0 8.0 10.0 -	9 2 8 20 -	
3-AFC Ch 2015, PITT Date 9/10 9/20 9/27 10/1 10/12 10/18 10/25 11/1 11/8 11/15 11/29 12/6 12/13	ampionship ISBURGH at at at at at at at at	Opp NE-L SF-W StH-W Bal-L SD-W Ari-W KC-L Cim-L Oak-W Cie-W Sea-L Ind-W Cin-W Den-W	1 1 1 1 1 1	"inact "inact "inact "inact "inact "inact "inact "inact TE	ive-coach's de ive-coach's de ive-coach's de ive-coach's de ive-coach's de ive-coach's de ive-coach's de 2 1 1 3 0 0	cision* cision* cision* cision* cision* cision* cision* 13 2 8 30 0 0	6.5 2.0 8.0 10.0 -	9 2 8 20 -	

0 22

0 1

-22.0

-


0

ound

1/14 1/17 1-AFC 2-AFC

1 1

Cin-W Den-L



HEIGHT 6-1 WEIGHT 227 SCHOOL Louisiana State BORN 11/4/1994 ACQUIRED Tr. (Atl) - '22 EXPERIENCE 7

CAREER TRANSACTIONS

Selected by the Atlanta Falcons in the second round (52nd overall) of the 2016 NFL Draft...Acquired via trade by the Cleveland Browns on Oct. 10, 2022.

KEY NOTES

 Started 83 of 85 games with the Atlanta Falcons since 2016. He tallied 650 total tackles (428 solo), 8.5 sacks, 40 tackles for loss, 20 quarterback hits, 11 interceptions (five touchdowns), four forced fumbles, two fumble recoveries, 44 passes defensed and two total special teams tackles.

PERSONAL

• Native of New Orleans, La.

JONES' CAREER STATISTICS

			TACKLES	1			INT	ERCEPT	IONS			I	UMBLE	6	
Year Team	GP	GS	Tot	Solo	Asst	Sk	Yds	No	Yds	Lg	TD	PD	FF	FR	Yds
2016 Atl	15	13	106	75	31	0.0	0.0	3	165	90t	2	11	1	0	0
2017 Atl	16	16	138	91	47	1.0	0.0	3	42	41	0	10	0	0	0
2018 Atl	6	6	53	34	19	1.0	4.0	2	61	41t	1	6	1	0	0
2019 Atl	16	16	110	68	42	0.0	0.0	1	27	27t	1	5	0	1	0
2020 Atl	16	16	106	73	33	4.5	38.5	5	84	67t	1	6	1	1	0
2021 Atl	16	16	137	87	50	2.0	17.0	0	0		0	6	1	0	0
2022 Cle	0	0	0	0	0	0.0	0.0	0	0	-	0	0	0	0	0
NFL totals	85	83	650	428	555	8.5	59.5	11	379	90t	5	44	4	2	0

ADDITIONAL STATISTICS: Career sacks - Tom Brady (2:0), Teddy Bridgewater (1:0), Taysom Hill (1:0), Lamar Jackson (1:0), Matthew Stafford (1:0), Tyrod Taylor (1:0), Tua Tagovalioa (1:0), Dak Prescott (0:5). Interceptions - 11; Drew Brees (3), Derek Carr (1), Kirk Kousine (1), Jay Cutler (1), Nick Koles (1), Jared Coff (1), Dhilp River S(1), Jash Rosen (1), Jameis Winston (1). Special teams tackles: 2 in 2016.

SINGLE-GAME HIGHS & CAREER MILESTONES: TACKLES - 15, twice; at Mia, 10/24/21, vs. Bal, 12/2/18. Solo - 13 vs. Bal, 12/2/18. INTERCEP-TIONS: J, eleven times; last: vs. U/, 11/28/20. Yards - 90, at N0, 9/26/16. Long - 90t, at N0, 9/26/16. Tos - 1, five times; last: vs. U/, 11/28/20. FUMBLES: Forced - 1, four times; last: vs. Car, 10/31/21. Recovered - 1, twice; vs. N0, 12/6/20, at TB, 12/29/19. Passes defensed: 4, at Min, 10/18/20. Sacks - L0, six times; last: at Mia, 10/24/21. VRL debut: vs. TB, 9/11/16. First NFL start: vs. TB, 9/11/16. First NFL sack: vs. Buf, 10/1/17. First NFL interception: at N0, 9/26/16. Last NFL interception: at U/, 11/29/20.

JONES' GAME-BY-GAME STATISTICS

2021,	ATLAN	ITA														
				TACKLES	1			INT	ERCEPTI	ONS				FUMBLES	3	
Date		Opp	GP	GS	Tot	So	As	Sk	Yd	Int	Yd	Lg	TD	PD	FF	FR
9/12		Phi-L	1	LB	11	4	7	0.0	0.0	0	0		0	1	0	0
9/19	at	TB-L	1	LB	4	2	2	1.0	7.0	0	0		0	0	0	0
9/26	at	NYG-W	1	LB	12	8	4	0.0	0.0	0	0	-	0	0	0	0
10/3		Was-L	1	LB	11	4	7	0.0	0.0	0	0		0	0	0	0
10/10		NYJ-W	1	LB	5	3	2	0.0	0.0	0	0		0	0	0	0
10/24	at	Mia-W	1	LB	15	11	4	1.0	10.0	0	0		0	0	0	0
10/31		Car-L	1	LB	14	10	4	0.0	0.0	0	0		0	0	1	0
11/7	at	NO-W	1	LB	10	6	4	0.0	0.0	0	0		0	2	0	0
11/14	at	Dal-L	1	LB	5	2	3	0.0	0.0	0	0	-	0	0	0	0
11/18		NE-L	1	LB	5	з	2	0.0	0.0	0	0		0	0	0	0
11/28	at	Jax-W					***ir	nactive -	shoulde	r***						
12/5		TB-L	1	LB	8	6	2	0.0	0.0	0	0	-	0	2	0	0
12/12	at	Car-W	1	LB	6	5	1	0.0	0.0	0	0	-	0	0	0	0
12/19	at	SF-L	1	LB	7	5	2	0.0	0.0	0	0		0	0	0	0
12/26		Det-W	1	LB	10	8	2	0.0	0.0	0	0		0	1	0	0
1/2	at	Buf-L	1	LLB	8	6	2	0.0	0.0	0	0		0	0	0	0
1/9		No-L	1	LB	5	4	2	0.0	0.0	0	0	-	0	0	0	0
2021 1	totals		16	16	137	87	50	2.0	17.0	0	0	-	0	6	1	0

2020. ATLANTA

				TACKLES	1			IN	FERCEPTI	ONS				FUMBLE	S	
Date		Opp	GP	GS	Tot	So	As	Sk	Yd	Int	Yd	Lg	TD	PD	FF	FR
9/13		Sea-L	1	LB	9	6	3	0.0	0.0	0	0	-	0	0	0	0
9/17	at	Dal-L	1	MLB	7	2	5	0.5	2.5	0	0	-	0	0	0	0
9/27		Chi-L	1	LB	6	2	4	0.0	0.0	0	0	-	0	0	0	0
10/4	at	GB-L	1	LB	8	6	2	0.0	0.0	0	0	-	0	0	0	0
10/11		Car-L	1	LB	7	5	2	0.0	0.0	0	0	-	0	0	0	0
10/18	at	Min-W	1	LB	4	3	1	0.0	0.0	1	17	17	0	4	0	0
10/25		Det-L	1	LB	4	3	1	1.0	9.0	0	0	-	0	0	0	0
11/1	at	Car-W	1	LB	6	5	1	1.0	8.0	0	0	-	0	0	0	0
11/15		Den-W	1	LB	6	5	1	0.0	0.0	0	0	-	0	1	0	0
11/22	at	NO-L	1	LB	6	5	1	1.0	11.0	0	0	-	0	0	0	0
11/29		LV-W	1	LB	5	3	2	0.0	0.0	1	67	67t	1	1	0	0
12/6		NO-L	1	LB	10	8	2	0.0	0.0	0	0	-	0	0	0	1
12/14	at	LAC-L	1	LB	6	4	2	0.0	0.0	0	0		0	0	1	0
12/20		TB-L	1	LB	10	5	5	1.0	8.0	0	0	-	0	0	0	0
12/27	at	KC-L	1	LB	8	8	0	0.0	0.0	0	0	-	0	0	0	0
1/3	at	TB-L	1	LB	4	з	1	0.0	0.0	0	0	-	0	0	0	0
2020	total	S	16	16	106	73	33	4.5	38.5	2	84	67t	1	6	1	1

2019, 1	ATLAN	TA														
					TACKLES				INT	ERCEPTI	ONS				FUMBLES	
Date		Opp	GP	GS	Tot	So	As	Sk	Yd	Int	Yd	Lg	TD	PD	FF	FR
9/8	at	Min-L	1	LB	4	4	0	0.0	0.0	0	0	-	0	0	0	0
9/15		Phi-W	1	LB	7	6	1	0.0	0.0	0	0	-	0	0	0	0
9/22	at	Ind-L	1	LB	9	7	2	0.0	0.0	0	0	-	0	1	0	0
9/29		Ten-L	1	LB	8	з	5	0.0	0.0	0	0	-	0	0	0	0
10/6	at	Hou-L	1	LB	11	6	5	0.0	0.0	0	0	-	0	0	0	0
10/13	at	Ari-L	1	LB	6	5	1	0.0	0.0	0	0		0	0	0	0
10/20		LAR-L	1	LB	11	8	3	0.0	0.0	0	0	-	0	0	0	0
10/27		Sea-L	1	LB	4	2	2	0.0	0.0	0	0		0	0	0	0
11/10	at	NO-W	1	LB	5	2	3	0.0	0.0	0	0	-	0	0	0	0
11/17	at	Car-W	1	LB	8	4	4	0.0	0.0	0	0	-	0	1	0	0
11/24		TB-L	1	LB	9	5	4	0.0	0.0	0	0	-	0	0	0	0
11/28		NO-L	1	LB	9	7	2	0.0	0.0	0	0	-	0	1	0	0
12/8		Car-W	1	LB	4	2	2	0.0	0.0	0	0	-	0	1	0	0
12/15	at	SF-W	1	LB	9	З	6	0.0	0.0	0	0		0	0	0	0
12/22		Jax-W	1	LB	3	3	1	0.0	0.0	0	0	-	0	1	0	0
12/29	at	TB-W	1	LB	3	2	1	0.0	0.0	1	27	27t	1	1	0	1
2019 t	otals		16	16	110	68	42	0.0	0.0	1	27	27t	1	5	0	1

2018, INDIANAPOLIS

2017, ATLANTA

					TACKLES				INT	ERCEPTI	ONS			F	UMBLES	3
Date		Opp	GP	GS	Tot	So	As	Sk	Yd	Int	Yd	Lg	TD	PD	FF	FR
9/6	at	Phi-L	1	LB	9	4	5	0.0	0.0	1	20	20	0	2	0	0
9/16		Car-W						***in	jured res	serve – f	oot***					
9/23		NO-L						***in	jured res	serve – fi	oot***					
9/30		Cin-L						***in	jured res	serve – f	oot***					
10/7	at	Pit-L														
10/14		TB-W														
10/22		NYG-W						***in	jured res	serve – fi	oot***					
11/4	at	Was-W						***in	jured res	serve – fi	oot***					
11/11	at	Cle-W						***in	jured res	serve – fi	oot***					
11/18		Dal-W						***in	jured res	serve – f	oot***					
11/22	at	NO-W						***in	jured res	serve – fi	oot***					
12/2		Bal-L	1	LB	15	13	2	1.0	4.0	0	0	0	0	0	0	0
12/9	at	GB-W	1	LB	7	3	4	0.0	0.0	0	0	0	0	2	0	0
12/16		Ari-W	1	LB	4	3	1	0.0	0.0	1	41	4lt	1	2	0	0
12/23	at	Car-W	1	LB	14	8	6	0.0	0.0	0	0	0	0	0	1	0
12/30	at	TB-W	1	LB	4	3	1	0.0	0.0	0	0	0	0	0	0	0
2018 1	totals		6	6	53	34	19	1.0	4.0	2	61	41t	1	6	1	0

					TACKLES				INT	ERCEPTI	ONS			1	UMBLES	3
Date		Opp	GP	GS	Tot	So	As	Sk	Yd	Int	Yd	Lg	TD	PD	FF	FR
9/10	at	Chi-W	1	LB	7	6	1	0.0	0.0	0	0	-	0	0	0	0
9/17		GB-W	1	LB	5	4	1	0.0	0.0	0	0	-	0	1	0	0
9/24	at	Det-W	1	LB	7	6	1	0.0	0.0	0	0	-	0	1	0	0
10/1		Buf-L	1	LB	8	6	2	1.0	0.0	0	0		0	0	0	0
10/15		Mia-L	1	LB	11	6	5	0.0	0.0	1	1	1	0	1	0	0
10/22	at	NE-L	1	LB	11	6	5	0.0	0.0	0	0		0	0	0	0
10/29	at	NYJ-W	1	LB	11	9	2	0.0	0.0	0	0		0	0	0	0
11/5	at	Car-L	1	LB	11	4	7	0.0	0.0	0	0		0	1	0	0
11/12		Dal-W	1	LB	4	4	0	0.0	0.0	0	0	-	0	1	0	0
11/20	at	Sea-W	1	LB	7	6	1	0.0	0.0	0	0	-	0	1	0	0
11/26		TB-W	1	LB	6	1	5	0.0	0.0	0	0	-	0	0	0	0
12/3		Min-L	1	LB	18	6	2	0.0	0.0	0	0	-	0	0	0	0
12/7		NO-W	1	LB	13	7	6	0.0	0.0	1	0	0	0	2	0	0
12/18	at	TB-W	1	LB	9	7	2	0.0	0.0	0	0	-	0	0	0	0
12/24	at	NO-L	1	LB	10	8	2	0.0	0.0	1	41	41	0	1	0	0
12/31		Car-W	1	LB	10	5	5	0.0	0.0	0	0	-	0	1	0	0
2017 t	otals		16	16	138	91	47	1.0	0.0	3	42	41	0	10	0	0
1/6	at	LAR-W	1	LB	10	7	3	0.0	0.0	0	0		0	1	0	0
1/13	at	Phi-W	1	1 B	3	2	1	0.0	0.0	0	0		0	0	0	0

2016, ATLANTA FUMBLES TACKLES INTERCEPTIONS Date Opp GP GS Tot So As Sk Yd Int Yd Lg TD PD FF FR 9/11 TB-L 1 LB 6 5 1 0.0 0.0 0 - 0 0 0 9/18 at 0ak-W 1 LB 10 7 3 0.0 0.0 0 0 - 0 0 0 0
 9/18
 at
 0ak-W
 1
 LB
 10
 7
 3

 9/26
 at
 NO-W
 1
 LB
 9
 8
 1
 0.0 0.0 1 90 90t 1 0 2 0 10/2 Car-W 1 LB 5 4 1 0.0 0.0 0 0 0 0 0 0 10/9 at Den-W ***inactive - ankle*** Sea-L 1 SD-L 1 10/16 at 4 1 3 0.0 0.0 Ω Ω Π Π Π Π 10/23 LB 7 5 2 0.0 0.0 1 42 42 0 0 0 10/30 GB-W 1 LB 4 3 1 0.0 0.0 0 0 0 1 0 0 ---11/3 at TB-W 1 11/13 at Phi-L 1 LB 6 6 0 0.0 0.0 0 0 - 0 0 Π 0 LB 0.0 11 5 0.0 0 0 0 0 0 9 1 5 3 2 11/27 Ari-W 1 0.0 0.0 0 - 0 0 0 12/4 KC-L 1 LB 7 4 3 12/11 at LAR-W 1 LB 5 4 1 0.0 0.0 0 0 0 0 0 0 33 33t 1 2 0 0.0 0.0 1 0 12/18 SF-W 1 LB 8 3 5 12/24 at Car-W 1 LB 13 8 5 0.0 0.0 0 0 0 0 0 0.0 0.0 0 0 - 0 1 0 0 1/1 2016 totals 6 108 0.0 NO-W LB 5 1 0.0 0 0 0 3 0 0 1 75 165 2 11 13 33 0.0 0 1/6 at LAR-W 1 1/13 at Phi-W 1 LB 5 6 3 5 2 1 0.0 0.0 0.0 0.0 1 0 28 0 0 1 0 0 0 LB 0 1 1/6 at LAR-W 1 1-NFC Divisional Round 0.0 0.0 LB 9 7 0 0 0 1 0 nal Ro -NFC Championship -Super Bowl LI



HEIGHT 6-4 WEIGHT 310 SCHOOL Toledo BORN 4/23/1992 ACQUIRED FA - '22 EXPERIENCE 7

CAREER TRANSACTIONS

Signed by the Houston Texans as an undrafted free agent on May 8, 2015...Waived by the Texans on Sept. 5, 2020... Added to the Texans' practice squad on Sept. 6, 2020... Elevated to the Texans' active roster for Week 9 on Nov. 7, 2020 and reverted back to the practice squad on Nov. 9, 2020...Elevated to the Texans' active roster for Week 10 on Nov. 14, 2020 and reverted back to the practice squad on Nov. 16, 2020...Elevated to the Texans' active roster for Week 11 on Nov. 21, 2020 and reverted back to the practice squad on Nov. 23, 2020...Elevated to the Texans' active roster for Week 17 on Jan. 2, 2021 and reverted back to the practice squad on Jan. 4, 2021...Waived by the Texans on Jan. 4, 2021... Added to the Baltimore Ravens' practice squad on Jan. 12, 2021...Waived by the Ravens on Jan. 18, 2021...Signed by the Ravens on Jan. 29, 2021... Acquired via trade by the Miami Dolphins on Aug. 28, 2021...Signed by the Buffalo Bills on March 21, 2022...Waived by the Bills on Aug. 30, 2022...Added to the Bills' practice squad on Aug. 31, 2022...Elevated to the Bills' active roster for Week 3 on Sept. 24, 2022 and reverted back to the practice squad on Sept. 26, 2022...Released from the Bills' practice squad on Nov. 17, 2022...Signed by the Cleveland Browns on Nov. 22, 2022.

KEY NOTES

- Has played in 64 games (32 starts) over his NFL career.
- Has played in five career postseason games.

PERSONAL

• Native of Cincinnati, Ohio.

MANCZ'S CAREER STATISTICS

Year	Team	GP	GS
2015	Hou	3	0
2016	Hou	16	16
2017	Hou	10	7
2018	Hou	16	4
2019	Hou	9	1
2020	Hou	4	0
2021	Mia	5	4
2022	Buf	1	0
NFL totals		64	32
PLAYOFFS			
Year	Team	GP	GS
2016	Hou	2	2
2018	Hou	1	0
2019	Hou	2	0
		=	2

CAREER MILESTONES: NFL debut: vs. KC 9/13/15. First NFL start: vs. Chi, 9/11/16.



HEIGHT 6-3 WEIGHT 217 SCHOOL Texas A6M BORN 6/22/1999 ACQUIRED W. (Min.) - '22 EXPERIENCE 2

CAREER TRANSACTIONS

Selected by the Minnesota Vikings in the third round (66th overall) of the 2021 NFL Draft...Placed on COVID 19/reserve list on Aug. 2, 2021...Activated from COVID-19/reserve list on Aug. 10, 2021...Waived by the Vikings on Aug. 30, 2022... Claimed via waivers by the Cleveland Browns on Aug. 31, 2021.

KEY NOTES

- Made his NFL debut on January 2, 2022 at Green Bay.
- Finished his Texas A&M career as the school's all-time leader in total offense (11,269), passing yards (9,661), passing TDs (71), completions (801) and passing attempts (1,358).
- Appeared in the most career plays in SEC history (1,796 snaps) while with the Aggies.
- Was one of three SEC players ever to throw for more than 9,000 yards and run for more than 1,500 yards (Dak Prescott and Tim Tebow).

PERSONAL

- Native of San Antonio, Texas.
- Attended Reagan High School in San Antonio before transferring to IMG Academy in Bradenton, Fla.
- Graduated with a degree in sports management from Texas A&M.

BEYOND FOOTBALL

- His father, Kevin, served eight years in the U.S. Army and has several other family members who have served in the U.S. military.
- Has volunteered on numerous occasions at The Salvation Army, the Boys & Girls Club of San Antonio and the San Antonio Food Bank.
- Works with the Family Service Association and the Children's Hunger Relief Fund by adopting families during the holidays and providing meals and toys for needy families in San Antonio.

MOND'S CAREER STATISTICS

			PASSING									
GP	GS	Att	Cmp	Pct	Yds	Yds/Att	TD	Int	Lg	Sk	Yds Lst	Rating
1	0	3	2	66.7	5	1.7	0	0	6	0	0	70.1
1	0	3	2	66.7	5	1.7	0	0	6	0	0	70.1
	1 1	1 0	1 0 3	1 0 3 2	1 0 3 2 66.7	1 0 3 2 66.7 5	1 0 3 2 66.7 5 1.7	1 0 3 2 66.7 5 1.7 0	1 0 3 2 66.7 5 1.7 0 0	1 0 3 2 66.7 5 1.7 0 0 6	1 0 3 2 66.7 5 1.7 0 0 6 0	1 0 3 2 66.7 5 1.7 0 0 6 0 0

				RUSHING			
Year Team	GP	GS	No	Yds	Avg	Lg	TD
2021 Min	1	0	0	0	0.0	0	0
NFL totals	1	0	0	0	0.0	0	0

SINGLE-GAME HIGHS & CAREER MILESTONES: PASSING: Attempts - 3, at GB, 1/2/22. Completions - 2, at GB, 1/2/22. Completion percentage - 66.7, at GB, 1/2/22. Yards - 5, at GB, 1/2/22. QB Rating - 70.1, at GB, 1/2/22. Interceptions - None. RUSHING: Attempts - None. Yards - None. Long - None. NFL debut: at GB, 1/2/22.

MOND'S GAME-BY-GAME STATISTICS

,					PASSING								RUSHING		
Date	Opp	GP	GS	Att	Cmp	Yds	Pct	TD	INT	LG	SK	Rtg	Att	Yds	TD
9/12 at	Buf-W					***	inactive	***							
9/19	LV-L					***	inactive	***							
9/26	Cin-L					***	inactive	***							
10/3 at	GB-L					***	inactive	***							
10/10	Den-W					***	inactive								
10/17	Sea-W					***	inactive								
10/31 at	Cle-W					***	inactive								
11/8	Chi-W					***	inactive	***							
11/14	Det-T					***	inactive	***							
11/21 at	LAC-L					***	inactive	***							
11/28 at	Cin-L					***	inactive	***							
12/5	Bal-W					***	inactive	***							
12/9 at	Min-L					***	inactive	***							
12/19	Ten-W					***	inactive	***							
12/26 at	KC-L					***0	lid not p	lay***							
1/3	Cle-W	1	***did not play*** 0 3 2 5 66.7 0 0 6 0 70.3											0	0
1/9 at	Bal-W					***0	lid not p	lay***							
2021 total	S	1	0	3	2	5	66.7	0	0	6	0	70.1	0	0	0



HEIGHT 6-2 WEIGHT 252 SCHOOL Alabama BORN 9/23/1993 ACQUIRED FA - '22 EXPERIENCE 7

CAREER TRANSACTIONS

Selected by the Buffalo Bills in the second round (41st overall) of the 2016 NFL Draft...Acquired via trade by the Kansas City Chiefs on Aug. 28, 2017...Signed by the Detroit Lions on March 27, 2020...Signed by the New York Giants on March 19, 2021...Added to the Las Vegas Raiders' practice squad on Nov. 10, 2022...Signed to the Cleveland Browns' active roster on Dec. 7, 2022.

KEY NOTES

- Started 47 of 75 games with three different teams since 2017. He tallied 276 total tackles (168 solo), 3.5 sacks, 16 tackles for loss, eight quarterback hits, one interception, one forced fumble, two fumble recoveries, 4 passes defensed and three total special teams tackles.
- Was a unanimous All-American and SEC Defensive Player of the Year in his senior season at Alabama. Totaled 222 careet tackles in 53 games with the Crimson Tide.

PERSONAL

• Native of Madison, Ala.

RAGLAND'S CAREER STATISTICS

			TACKLES	1			INT	ERCEPTI	lons			I	UMBLE	5	
Year Team	GP	GS	Tot	Solo	Asst	Sk	Yds	No	Yds	Lg	TD	PD	FF	FR	Yds
2017 KC	12	10	44	31	13	0.0	0.0	0	0	-	0	0	0	0	0
2018 KC	16	15	86	46	40	0.5	3.5	1	67	67	0	1	0	0	0
2019 KC	14	7	29	23	6	2.0	9.0	0	0	-	0	0	0	1	5
2020 Det	16	6	51	30	21	1.0	7.0	0	0		0	1	1	0	0
2021 NYG	17	9	66	38	28	0.0	0.0	0	0	-	0	2	0	1	0
NFL totals	75	47	276	168	108	3.5	19.5	1	67	67	0	4	1	5	5

ADDITIONAL STATISTICS: Career sacks - Joe Flacco (1.0), Matthew Stafford (1.0), Mitchell Trubisky (1.0), Tom Brady (0.5). Interceptions - 1; Derek Carr (1). Special teams tackles: 3 (1 in 2019, 1 in 2020, 1 in 2021).

SINGLE-GAME HIGHS & CAREER MILESTONES; TACKLES - 10, at Sea, 12/23/18. Solo - 8, twice; vs. Buf, 11/26/17, at NYG, 11/19/17. INTER-CEPTIONS: 1, vs. IV, 12/30/18. Vards - 67, vs. LV, 12/30/18. Long - 67, vs. LV, 12/30/18. TDs - None. FUMBLES: Forced - 1, at. Car, 11/22/20. Recovered - 1, twice; at Dal, 10/10/21, at Dan, 10/17/19. Passes defensed: 1, five times; last: vs. LAR, 10/17/19. Sacks - 10, three times; last: vs. No, 10/4/20. NFL debut: vs. Was, 10/2/17. First NFL start: vs. Was, 10/2/17. First NFL sack: at NE, 10/14/18. First NFL interception: vs. Oak, 12/30/18.

RAGLAND'S GAME-BY-GAME STATISTICS

				TACKLES				INT	ERCEPTI	ONS			FUMBLES					
Date		Opp	GP	GS	Tot	So	As	Sk	Yd	Int	Yd	Lg	TD	PD	FF	FR		
9/12		Chi-L	1		7	3	4	0.0	0.0	0	0	-	0	0	0	0		
9/16	at	GB-L	1		2	1	1	0.0	0.0	0	0		0	0	0	0		
9/26		Ari-L	1		4	3	1	0.0	0.0	0	0	-	0	0	0	0		
10/3	at	NO-W	1	LB	8	4	4	0.0	0.0	0	0		0	0	0	1		
10/10	at	Dal-L	1	LB	7	5	2	0.0	0.0	0	0	-	0	1	0	0		
10/17		LAR-L	1	LB	7	4	3	0.0	0.0	0	0	-	0	1	0	0		
10/24		Car-W	1	WLB	1	1	0	0.0	0.0	0	0		0	0	0	0		
11/1	at	KC-L	1	LB	5	З	2	0.0	0.0	0	0		0	0	0	0		
11/7		LV-W	1	WLB	4	1	3	0.0	0.0	0	0		0	0	0	0		
11/22	at	TB-L	1		з	2	1	0.0	0.0	0	0		0	0	0	0		
11/28		Phi-W	1	LB	5	3	2	0.0	0.0	0	0		0	0	0	0		
12/5	at	Mia-L	1		6	5	1	0.0	0.0	0	0		0	0	0	0		
12/12	at	LAC-L	1	WLB	5	2	3	0.0	0.0	0	0	-	0	0	0	0		
12/19		Dal-L	1		2	1	1	0.0	0.0	0	0	-	0	0	0	0		
12/26	at	Phi-L	1		0	0	0	0.0	0.0	0	0		0	0	0	0		
1/2	at	Chi-L	1	LB	0	0	0	0.0	0.0	0	0		0	0	0	0		
1/9		Was-L	1		0	0	0	0.0	0.0	0	0	-	0	0	0	0		
2021 t	otals		17	9	137	87	50	0.0	0.0	0	0	-	0	5	0	1		

2020. DETROIT


LOLO, D		011														
				TACKLES	6			INT	ERCEPTI	IONS				FUMBLES	3	
Date		Opp	GP	GS	Tot	So	As	Sk	Yd	Int	Yd	Lg	TD	PD	FF	FR
9/13		Chi-L	1		0	0	0	0.0	0.0	0	0	-	0	0	0	0
9/20	at	GB-L	1		1	0	1	0.0	0.0	0	0	-	0	0	0	0
9/27 ;	at	Ari-W	1		2	1	1	0.0	0.0	0	0	-	0	0	0	0
10/4		NO-L	1		6	4	2	1.0	7.0	0	0		0	0	0	0
10/18 ;	at	Jax-W	1		2	2	0	0.0	0.0	0	0	-	0	0	0	0
10/25 ;	at	Atl-W	1	LB	4	2	2	0.0	0.0	0	0	-	0	0	0	0
11/1		Ind-L	1	LB	2	1	1	0.0	0.0	0	0	-	0	0	0	0
11/8	at	Min-L	1	LB	5	3	2	0.0	0.0	0	0		0	0	0	0
11/15		Was-W	1	LB	6	4	2	0.0	0.0	0	0	-	0	0	0	0
11/22 ;	at	Car-L	1		з	з	0	0.0	0.0	0	0	-	0	0	1	0
11/26		Hou-L	1	LB	3	2	1	0.0	0.0	0	0	-	0	0	0	0
12/6 ;	at	Chi-W	1		4	2	2	0.0	0.0	0	0		0	0	0	0
12/13		GB-L	1		2	2	0	0.0	0.0	0	0	-	0	0	0	0
12/20 ;	at	Ten-L	1		5	2	з	0.0	0.0	0	0	-	0	0	0	0
12/26		TB-L	1		2	0	2	0.0	0.0	0	0	-	0	0	0	0
1/3		Min-L	1	LB	4	2	2	0.0	0.0	0	0		0	1	0	0
2020 t	otal	S	16	6	51	30	21	1.0	7.0	0	0	-	0	1	1	0

					TACKLES	1			INT	ERCEPTI	ONS			1	FUMBLES		
Date		Opp	GP	GS	Tot	So	As	Sk	Yd	Int	Yd	Lg	TD	PD	FF	FR	
9/8	at	Jax-W						***in	active	coach's	decision						
9/15		Oak-W						***in	active	coach's	decision	***					
9/22	at	Bal-W	1		0	0	0	0.0	0.0	0	0	-	0	0	0	0	
9/29		Det-W	1		1	1	0	0.0	0.0	0	0	-	0	0	0	0	
10/6	at	Ind-L	1		0	0	0	0.0	0.0	0	0	-	0	0	0	0	
10/13	at	Hou-L	1		1	1	0	0.0	0.0	0	0		0	0	0	0	
10/17		Den-W	1	LB	2	2	0	1.0	6.0	0	0	-	0	0	0	1	
10/27		GB-L	1	WLB	4	2	2	0.0	0.0	0	0		0	0	0	0	
11/3	at	Min-W	1	LB	6	4	5	0.0	0.0	0	0	-	0	0	0	0	
11/10	at	Ten-L	1	LB	1	1	0	0.0	0.0	0	0	-	0	0	0	0	
11/18		LAC-W	1	LB	3	2	1	0.0	0.0	0	0	-	0	0	0	0	
12/1		Oak-W	1		5	4	1	0.0	0.0	0	0	-	0	0	0	0	
12/8		NE-W	1	LB	2	2	0	0.0	0.0	0	0	-	0	0	0	0	
12/15	at	Den-W	1	LB	1	1	0	0.0	0.0	0	0		0	0	0	0	
12/22		Chi-W	1		1	1	0	1.0	3.0	0	0	-	0	0	0	0	
12/29	at	LAC-W	1		2	2	0	0.0	0.0	0	0	-	0	0	0	0	
2019 1	totals		14	7	29	23	6	2.0	9.0	0	0	-	0	0	0	1	
1/12		Hou-W	1		4	3	1	0.0	0.0	0	0	-	0	0	0	0	
1/19		Ten-W	1		2	2	0	0.0	0.0	0	0		0	0	0	0	
2/2		SF-W	1	LB	5	1	1	0.0	0.0	0	0	-	0	0	0	0	
1-AFC	Divisi	onal Rou	nd														
2-AFC	Charr	pionship															
3-Sup	er Boı	WI LIV															

2018,	KANS.	AS CITY														
				1	TACKLES				INT	ERCEPTI	ONS			F	UMBLES	í
Date		Opp	GP	GS	Tot	So	As	Sk	Yd	Int	Yd	Lg	TD	PD	FF	FR
9/9	at	LAC-W	1	RILB	7	2	5	0.0	0.0	0	0	-	0	0	0	0
9/16	at	Pit-W	1	RILB	5	4	1	0.0	0.0	0	0	-	0	0	0	0
9/23		SF-W	1	LILB	8	4	4	0.0	0.0	0	0	-	0	0	0	0
10/1	at	Den-W	1	RILB	з	2	1	0.0	0.0	0	0	-	0	0	0	0
10/7		Jax-W	1	RILB	2	1	1	0.0	0.0	0	0	-	0	0	0	0
10/14	at	NE-L	1	LILB	7	4	3	0.5	3.5	0	0	-	0	0	0	0
10/21		Cin-W	1	LILB	3	2	1	0.0	0.0	0	0	-	0	0	0	0
10/28		Den-W	1	RILB	7	4	3	0.0	0.0	0	0	-	0	0	0	0
11/4	at	Cle-W	1	RILB	6	4	2	0.0	0.0	0	0	-	0	0	0	0
11/11		Ari-W	1	LILB	7	5	2	0.0	0.0	0	0		0	0	0	0
11/19	at	LAR-L	1		0	0	0	0.0	0.0	0	0	-	0	0	0	0
12/2	at	Oak-W	1	RILB	5	2	З	1.0	4.0	0	0		0	0	0	0
12/9		Bal-W	1	RILB	6	5	1	0.0	0.0	0	0	-	0	0	0	0
12/13		LAC-L	1	RILB	4	1	З	0.0	0.0	0	0		0	0	0	0
12/23	at	Sea-L	1	RILB	10	4	6	0.0	0.0	0	0	-	0	0	0	0
12/30		Oak-W	1	RILB	6	2	4	0.0	0.0	1	67	67	0	1	0	0
2018 1	totals		16	15	86	46	40	0.5	3.5	1	67	67	0	1	0	0
1/12		Ind-W	1	LILB	2	2	0	0.0	0.0	0	0		0	0	0	0
1/20		NE-L	1	LILB	12	7	5	0.0	0.0	1	0		0	1	0	0
1-AFC	Divisi	ional Rou	nd													
2-AFC	Chan	npionship														

,-		S CITY		-	TACKLES				INTE	RCEPTI	ONS				FUMBLES	
Date		Opp	GP	GS	Tot	So	As	Sk	Yd	Int	Yd	La	TD	PD	FF	FI
9/7	at	NE-W						***in	active	knee***		-a				
9/17		Phi-W						***in	active	knee***						
9/24	at	LAC-W						***d	id not pla	iy***						
10/2		Was-W	1	RILB	1	0	1	0.0	0.0	0	0		0	0	0	0
10/8	at	Hou-W	1		0	0	0	0.0	0.0	0	0		0	0	0	0
10/15		Pit-L	1	ROLB	4	з	1	0.0	0.0	0	0		0	0	0	C
10/19	at	Oak-L	1		0	0	0	0.0	0.0	0	0		0	0	0	0
10/30		Den-W	1	LILB	4	2	2	0.0	0.0	0	0		0	0	0	C
11/5	at	Dal-L	1	RILB	2	2	0	0.0	0.0	0	0		0	0	0	0
11/19	at	NYG-L	1	RILB	9	8	1	0.0	0.0	0	0	-	0	0	0	C
11/26		Buf-L	1	LILB	9	8	1	0.0	0.0	0	0	-	0	0	0	C
12/3	at	NYJ-L	1	LILB	5	2	3	0.0	0.0	0	0	-	0	0	0	0
12/10		Oak-W	1	LILB	3	1	2	0.0	0.0	0	0		0	0	0	0
12/16		LAC-W	1	LILB	2	1	1	0.0	0.0	0	0		0	0	0	C
12/24		Mia-W	1	MLB	5	4	1	0.0	0.0	0	0		0	0	0	0
12/31	at	Den-W						***d	id not pla	iy***						
2017 t	otals		12	10	44	31	13	0.0	0.0	0	0	-	0	0	0	0
1/6		Ten-L	1	RILB	9	5	4	0.0	0.0	0	0		0	0	0	0

2016, 5	SUFFAI	LU														
					TACKLES				INT	ERCEPTI	ONS			1	UMBLES	
Date		Opp	GP	GS	Tot	So	As	Sk	Yd	Int	Yd	Lg	TD	PD	FF	FR
9/11	at	Bal-L						***in	jured re	serve – k	nee***					
9/18		NYJ-L						***in	jured re	serve – k	nee***					
9/25		Ari-W						***in	jured re	serve – k	nee***					
10/2	at	NE-W						***in	jured re	serve – k	nee***					
10/9	at	LAR-W						***in	jured re	serve – k	nee***					
10/16		SF-W						***in	jured re	serve – k	nee***					
10/23	at	Mia-L						***in	jured re	serve – k	nee***					
10/30		NE-L						***in	jured re	serve – k	nee***					
11/7	at	Sea-L						***in	jured re	serve – k	nee***					
11/20	at	Cin-W						***in	jured re	serve – k	nee***					
11/27		Jax-W						***in	jured re	serve – k	nee***					
12/4	at	Oak-L						***in	jured re	serve – k	nee***					
12/11		Pit-L						***in	jured re	serve – k	nee***					
12/18		Cle-W						***in	jured re	serve – k	nee***					
12/24		Mia-L						***in	jured re	serve – k	nee***					
1/1	at	NYJ-L						***in	jured re	serve – k	nee***					
2016 ti	otals		0	0	0	0	0	0.0	0.0	0	0	-	0	0	0	0



HEIGHT 6-4 WEIGHT 300 SCHOOL Nebraska BORN 11/12/1997 ACQUIRED FA - '22 EXPERIENCE R

CAREER TRANSACTIONS

Signed by the Miami Dolphins as an undrafted free agent on May 13, 2022...Waived by the Dolphins on Aug. 30, 2022... Added to the Dolphins' practice squad on Aug. 31, 2022... Elevated to the Dolphins' active roster for Week 7 on Oct. 22, 2022 and reverted back to the practice squad on Oct. 24, 2022...Signed by the Cleveland Browns' from Dolphins' practice squad on Nov. 16, 2022.