ZDZD MEDIA INFO



FALCONS
(3-6)



AT



NEW ORLEANS SAINTS

(7-2)

1 PM ET, SUNDAY, NOVEMBER 22, 2020

MERCEDES-BENZ SUPERDOME NEW ORLEANS, LA

TABLE OF CONTENTS

Weekly Release Intro	3-23	Individual GxG Stats: PASSING	54
DOCTEDS		Individual GxG Stats: RUSHING	56
ROSTERS		Individual GxG Stats: RECEIVING	58
Roster/Alphabetical	24	Individual GxG Stats: PUNT RETURNS	60
Roster/Numerical	25	Individual GxG Stats: KICKOFF RETURNS	61
Roster/Positional	26	Individual GxG Stats: FIELD GOALS	62
Roster/Depth Chart	27	Individual GxG Stats: NEED GOVES	63
Roster/Pronunciations	28		
Roster/How Built	29	Scoring Drives	65
Roster/Game-By-Game Starters	30	Opponents Scoring Drives	66
Roster/Game-By-Game Inactives	31	Scoring	67
		Turnover Chart	68
Player Participation - Final	32	Takeaway/Giveaway Chart	69
Game Summaries	34-42	3rd Down and	70
The Last Time	43-45	3rd Down Chart	71
STATS		Inside the 20	72
Team Stats	46	Goal to Go Situations	73
Defensive Stats	47	Big Gains	74
Opponent Stats	48	Big Plays of 20+ Yards	75
Team Game	49	300 Pass/100 Receiving & Rushing Games	76
Game by Game Defensive Stats	50	Week-By-Week NFL Rankings	77
Individual GxG Stats: DEFENSIVE	51-53	Updated Player Bios	78-247

2020 REGULAR SEASON

GAME

01



SUN. SEPT. 13 L. 38-25 GAME

02



SUN. SEPT. 20 L. 40-39 GAME

03



SUN. SEPT. 27 L, 30-26 GAME

04



MON. OCT. 5 L. 30-16

GAME

05



SUN. OCT. 11 L, 23-16 GAME

06



SUN. OCT. 18 W. 40-23 **GAME**

07



SUN, OCT. 25 L. 23-22 GAME

08



THU, OCT. 29 W. 25-17

GAME

09



SUN. NOV. 8 W, 34-27

GAME

SUN. DEC. 13

4:25 P.M.

SOFI STADIUM

FOX

GAME

10



SUN, NOV. 22 1:00 P.M.

MERCEDES-BENZ SUPERDOME

FOX

GAME

14



SUN, DEC. 20 1:00 P.M. MERCEDES-BENZ STADIUM

FOX

GAME

11



SUN, NOV. 29 1:00 P.M.

MERCEDES-BENZ STADIUM

GAME

15



SUN, DEC. 27 1:00 P.M. ARROWHEAD STADIUM

FOX

GAME

12



SUN, DEC. 6 1:00 P.M.

MERCEDES-BENZ STADIUM

-

GAME

16



SUN, JAN. 3 1:00 P.M.

RAYMOND JAMES STADIUM

FOX



// NBC FLEX SCHEDULE ELIGIBLE // *FLEX SCHEDULE ELIGIBLE // **NATIONALLY TELEVISED GAME // ALL TIMES ARE EASTERN



The Falcons enter Week 11 having won two consecutive games as they travel to New Orleans to take on the 7-2 Saints.

Prior to the Falcons' bye week, Atlanta defeated the Denver Broncos, 34-27, to move to 3-1 under Interim Head Coach Raheem Morris.

Atlanta holds the advantage in the all-time series, 52-49, and won the previous matchup in New Orleans, 26-9, in Week 10 of the 2019 season.

Dating back to Week 16 of the 2018 season, the Falcons have won six consecutive road games against the NFC South, which is the longest such streak in franchise history and the third-longest active streak of consecutive road wins against divisional opponents in the NFL. Only Kansas City (nine) and New Orleans (seven) currently hold longer such streaks.

Over his past four games, Matt Ryan has completed 107-of-147 passes (72.8 percent) for 1,274 yards (318.5 yards per game), eight touchdowns and two interceptions for a 111.3 passer rating.

Ryan enters Sunday's matchup having passed for at least 300 yards in three of his past four contests against the Saints and will look to record his fifthconsecutive game against New Orleans with multiple touchdown passes.

Todd Gurley has nine rushing touchdowns in his first nine games as an Atlanta Falcon. His nine rushing touchdowns are tied with Devonta Freeman (nine in 2015) for the second-most through the first nine games of a single season in franchise history. If Gurley has a rushing touchdown against New Orleans, he would become the seventh player in NFL history with at least 10 rushing touchdowns in five of his first six seasons in NFL history.

In four games under Morris, the Falcons defense has limited opponents to 86.5 rushing yards per game, the third-fewest in the NFL over that span, and has held opponents to 32.6 percent on third down, the fifth-lowest in the league since Week 6.

Falcons linebacker Foye Oluokun led Atlanta's defense with 10 total tackles (seven solo), 1.0 sack, one tackle for loss, one pass defensed and a career-high four quarterback hits against Denver in Week 9. The third-year linebacker earned his firstcareer NFC Defensive Player of the Week award for his performance.

BROADCAST INFO



TELEVISION

Play-by-Play: Kevin Burkhardt Color Analysis: Daryl Johnston Sideline: Pam Oliver



NATIONAL RADIO

Play-by-Play: Chris Carrino Color Analysis: Brian Baldinger



LOCAL RADIO

Play-by-Play: Wes Durham Color Analysis: Dave Archer

2020 REGULAR SEASON STANDINGS

ZOZO IIZO	DEAII DEAC	JOIL STAIL	311100		
NFC S	outh	Tie	Win%	Div	Conf
	7-2	0	.778%	3-0	6-1
	7-3	0	.700%	2-2	4-3
	3-6	0	.333%	1-1	2-6
	3-7	0	.300%	1-4	2-5
NFC Ea	ast	Tie	Win%	Div	Conf
and	3-5	1	.389%	2-2	3-3
	3-7	0	.300%	3-2	3-6
; W;	2-7	0	.222%	2-2	2-5
	2-7	0	.222%	1-2	2-5
// . \					
NFC N	_	Tie	Win%	Div	Conf
NFC N	_	Tie O	Win %	Div 2-1	Conf 5-2
NFC N	orth				
NFC N	orth 7-2	0	.778%	2-1	5-2
NFC N	orth 7-2 5-5	0	.778% .500%	2-1 1-1	5-2 5-3
	7-2 5-5 4-5	0 0 0	.778% .500% .444%	2-1 1-1 3-1	5-2 5-3 3-3
	7-2 5-5 4-5 4-5	0 0 0	.778% .500% .444% .444%	2-1 1-1 3-1 0-3	5-2 5-3 3-3 3-4
	7-2 5-5 4-5 4-5	0 0 0 0 Tie	.778% .500% .444% .444% Win%	2-1 1-1 3-1 0-3 Div	5-2 5-3 3-3 3-4 Conf
	7-2 5-5 4-5 4-5 lest 6-3	0 0 0 Tie	.778% .500% .444% .444% Win% .667%	2-1 1-1 3-1 0-3 Div 2-0	5-2 5-3 3-3 3-4 Conf 4-2

2020 SEASON LEADERS

Passing Cmp. Att. Yds TDS INT Rate 351 236 2,746 15 99.0 5 **MATT RYAN** Att. Yds TDs Avg. Long 159 3.7 584 35t 9 TODD GURLEY Att. Yds Avg. Long **TDs** 56 243 4.3 35t 1 **BRIAN HILL** Receiving Rec. Yds Avg. Long TDs 43 657 15.3 63 6 CALVIN RIDLEY TDs Rec. Yds Avg. Long 43 638 14.8 44 3 **JULIO JONES** Rec. Yds Avg. Long **TDs** 37 11.1 411 42t 3 **HAYDEN HURST** Rec. Yds Avg. TDs Long 35 379 10.8 27 1 RUSSELL GAGE

Passing	Cmp. 219 DREW I	Att. 298 BREES	Yds 2,196	TDS 18	INT 3	Rate 110.0
Rushing	Att. 104 ALVIN I	Yds 486 KAMARA	Avg. 4.7	Long 49	TDs 7	
	Att. 90 LATAVI	Yds 378 US MURR	Avg. 4.2 AY	Long 25	TDs 2	
Receiving	Rec. 67 ALVIN	Yds 648 KAMARA	Avg. 9.7	Long 52t	TDs 4	
	Rec. 31 EMMAN	Yds 347 NUEL SAN	Avg. 11.2 IDERS	Long 25	TDs 3	

ALL-TIME RESULTS

All-time regular season results: Falcons lead, 52-49

Current Regular Season Streak: Saints won four of past five

Last Regular Season Meeting: 2019: Saints 26-18 (Atlanta)

ALL-	TIME RESULTS - SIN	ICE '09
Year	Results	Location
09	Saints 35-27	NO
	Saints 26-23	ATL
'10	Falcons 27-24 O	
	Saints 17-14	ATL
'11	Saints 26-23 OT	ATL
	Saints 45-16	NO
'12	Saints 28-27	NO
	Falcons 23-13	ATL
'13	Saints 23-17	NO
	Saints 17-13	ATL
'14	Falcons 37-34 O	
	Falcons 30-14	NO
'15	Saints 31-21	NO
	Saints 20-17	ATL
'16	Falcons 45-32	NO
	Falcons 38-32	ATL
'17	Falcons 20-17	ATL
	Saints 23-13	NO
'18	Saints 43-37 OT	ATL
	Saints 31-17	NO
'19	Falcons 26-9	NO

NO vs. ATL SUPERLATIVES

ATL

Saints 26-18

Single Game Highs

Passing Yards:

Matt Ryan - 448 (9/7/14)

Touchdown Passes: 2 Players - 4 (M. Ryan 1/1/17)

Rushing Yards: Gerald Riggs - 202 (9/2/84)

Rushing Touchdowns:

7 Players - 2 (M. Vick 12/12/05)

Receptions: 4 Players - 11 (T. Gonzalez 11/11/12)

Receiving Yards:

Receiving Touchdowns: Alfred Jenkins - 3 (11/1/81)

Terance Mathis - 198 (12/13/98)

Longest Rush: Devonta Freeman - 75 (1/1/17)

Longest Reception:

Trevor Gaylor - 74t (11/17/02)

Longest Field Goal:

Morten Andersen - 55 (10/12/97)

LAPTAINS

















INTERIM HEAD COACH



RAHEEM MORRIS



COACHING BACKGROUND



(2020-Present) FALCONS INTERIM HEAD COACH



(2020) FALCONS
DEFENSIVE COORDINATOR



(2019) FALCONS ASST. HEAD COACH/WRs/SECONDARY



(2015-18) FALCONS ASST. HC/PASSING GAME COORD./WRs



(2012-14) WASHINGTON DEFENSIVE BACKS



(2009-11) BUCCANEERS HEAD COACH



(2007-08) BUCCANEERS DEFENSIVE BACKS



(2006) KANSAS STATE
DEFENSIVE COORDINATOR



(2004-05) BUCCANEERS
ASST. DEFENSIVE BACKS COACH



(2003) BUCCANEERS
DEFENSIVE ASSISTANT



(2002) BUCCANEERS
DEFENSIVE QUALITY CONTROL

COACHING CAPSULE

Coaching Years in NFL: 18th Year Falcons Head Coach: 1st Year Regular Season: 20-32 (.385) Postseason: 0-0 (.600)

Coach Morris vs. Saints

Regular Season: 3-3 (.500) Postseason: 0-0 (.000)

TALE OF THE TAPE

2020 Regular Season Statistics Rankings

Falcons		Saints
27.0 (13)	Pts/Game	30.1 (4t)
396.8 (5)	Tot Off.	373.1 (12)
120.8 (18)	Rush Yds/Game	106.8 (12)
290.0 (2)	Net Pass Yds/Game	252.3 (15)
31:49 (6)	Poss Avg	32:28 (3)
27.9 (25)	Opp Pts/Game	23.7 (13)
410.0 (30)	Opp Tot Off.	308.2 (4)
99.7 (6)	Opp Rush Yds/Game	76.8 (2)
310.3 (31)	Opp Pass Yds/Game	231.4 (15)
+2 (12t)	Turnover Differential	+4 (6t)



COACHING CAPSULE

Coaching Years in NFL: 22nd year Saints Head Coach: 14th year Regular Season: 138-79 (.636) Postseason: 8-7 (.533)

Coach Payton vs. Falcons

Regular Season: 19-9 (.679) Postseason: 0-0 (.000)

LAST TIME

The Last Time vs. Saints 100-Yard Rusher:

Devonta Freeman - 152 (9/26/16)

300-Yard Passer:

Matt Ryan - 312 (11/28/19)

100-Yard Receiver:

Julio Jones - 147 (11/22/18)

Last Regular Season Game vs. Saints

Game: Saints 26-18 (Atlanta)

Passing: M. Ryan 312 / D. Brees 184

Rushing: D. Freeman 51 yds / A. Kamara 61 yds Receiving Yds: C. Ridley 91 yds / J. Cook 85 yds Receptions: C. Ridley 8 rec. / M. Thomas 6 rec. Tackles: D. Jones 9 TT / Two players 9 TT

COACHING BACKGROUND

(2006-Present) SAINTS

Head Coach 2

3.

(2003-05) COWBOYS Asst. HC & Quarterbacks Coach



(2000-02) GIANTS Offensive Coordinator



(1999) GIANTS Quarterbacks Coach



(1997-98) EAGLES Quarterbacks Coach



(1996) UNIVERSITY OF ILLINOIS

Quarterbacks Coach



(1994-95) MIAMI (OH) Offensive Coordinator



(1992-93) SAN DIEGO STATE Running Backs Coach



(1990-91) INDIANA STATE



RB & WR Coach



(1988-89) SAN DIEGO STATE



FALCONS OFFENSIVE NOTES



RACKING UP YARDS

The Falcons offense is fifth in the NFL in total yards per game (396.8) and second in the NFL in passing yards per game (290.0). The 396.8 yards of offense per game is tied for the fourthmost by the Falcons offense through the first nine games of a season in franchise history.

Most Net Yards of Offense Per Game in 2020

TEAM	YARDS PER GAME
ARIZONA CARDINALS	425.4
KANSAS CITY CHIEFS	409.0
SEATTLE SEAHAWKS	405.9
LOS ANGELES CHARGERS	403.7
ATLANTA FALCONS	396.8
GREEN BAY PACKERS	395.8

10+ PLAY SCORING DRIVES

In Week 8 vs. Carolina, the Falcons offense recorded five scoring drives of at least 10 plays (12, 10, 10, 11) for the first time in a single game since Week 11 of the 2005 season vs. Tampa Bay.

MOVING THE CHAINS

Through the first 10 weeks this season, the Falcons offense has recorded 218 first downs (24.2 per game), the most first downs per game through Week 10 of a season in fanchise history. Atlanta's 24.2 first downs per game ranks third in the NFL this season.

Most First Downs Per Game in 2020

	407 DOLUMO DED 0444
<u>TEAM</u>	<u>ist downs per game</u>
ARIZONA CARDINALS	25.9
DALLAS COWBOYS	25.1
ATLANTA FALCONS	24.2
BUFFALO BILLS	23.8
SEATTLE SEAHAWKS	23.7
KANSAS CITY CHIEFS	23.7

Since the start of the 2019 season, the Falcons offense has completed 400 passes that have resulted in first downs, which is the most in the NFL by a wide margin over that span.

Falc	cons					400
Buc	caneers				385	
Cov	vboys				369	
Pan	thers			359		
Sair	ıts			353		
0	250	280	310	340	370	400

FORCING THEIR WILL

In four games under Interim Head Coach Raheem Morris, the Falcons offense has averaged 35:12 of time of possession per game, up from 29:07 through the first five games of the season. The Falcons' 35:12 time of possession per game is the highest average in the NFL since Week 6. Overall, Atlanta has improved from 21st through five games to 6th in the league averaging 31:49 per game.

Most Time of Possession Per Game Since Week 6

TEAM	AVG. POSS TIME
ATLANTA FALCONS	35:12
BALTIMORE RAVENS	34:28
NEW ORLEANS SAINTS	34:16
LOS ANGELES CHARGERS	33:45
CINCINNATI BENGALS	33:13

OFFENSE

2020 NFL RANKS

LOLO III L KARIKO	
5th	YDS/GAME
18th	RUSHING
2nd	PASSING
12th	3RD DOWN%
27th	RED ZONE
13th	PTS/GAME

EXPLOSIVE PASSING ATTACK

The Falcons offense has completed 64 explosive passes (16+ yards) this season, the most in the NFL and the second-most through the first nine games of a season in franchise history (65 in 2016).

Most Explosive Passes (16+ Yards) in 2020

TEAM	PASSES
ATLANTA FALCONS	64
SEATTLE SEAHAWKS	59
KANSAS CITY CHIEFS	57
DETROIT LIONS	56
BUFFALO BILLS	55

MAINTAINING POSSESSION

In the Falcons' Week 6 victory in Minnesota, Atlanta had possession of the ball for 40:07, which was the most time of possession by the Falcons in a single game since Week 4 of the 2011 season (40:10 vs. Seattle). The Falcons are averaging 31:37 of time of possession this season, the ninth-most in league.

FALCONS

OFFENSIVE NOTES



ACTIVE SEASON STREAKS



Matt Ryan: 4,000 Yd Seasons



Julio Jones: 1,000 Receiving Yds

THIRD-MOST THROUGH 80

In Week 7, Todd Gurley rushed for two touchdowns while appearing in his 80th career game. The sixth-year running back notched 77 touchdowns in those 80 games, the third-most in NFL history. Only Pro Football Hall of Famers Emmitt Smith (82) and LaDainian Tomlinson (81) had more.

MOST TDs IN FIRST 80 GAMES IN NFL HISTORY

PLAYER	TDs
EMMITT SMITH	82
LADAINIAN TOMLISON	81
TODD GURLEY	77
JERRY RICE	73
CHUCK FOREMAN	73

TWO FOR TODD

In Weeks 4 and 7 of this season, Todd Gurley rushed for two touchdowns. Since entering the NFL in 2015, Gurley has 18 career games with at least two rushing touchdowns — the most in the league over that span and tied with Adrian Peterson for the fifth-most through a player's first six seasons in NFL history.

SCORING TDS GURLEY & OFTEN

In his first season with the Falcons, Todd Gurley has nine rushing touchdowns, tied for the second-most through the first nine games of a season in franchise history. If Gurley rushes for a touchdown on Sunday, he would become the seventh player with at least 10 rushing touchdowns in five of his first six seasons in NFL history.

PLAYERS WITH 10+ RUSHING TDs IN FIVE OF FIRST SIX SEASONS			
PLAYER	<u>TEAM</u>	SEASONS W/ 10+	
ADRIAN PETERSON	MIN	6	
LADAINIAN TOMLINSON	SD	6	
SHAUN ALEXANDER	SEA	5	
EARL CAMPBELL	HOU	5	
ERIC DICKERSON	LAR/IND	5	
EMMITT SMITH	DAL	5	

HURSTING OPPOSING DEFENSES

Hayden Hurst has set single-season career highs in receptions (37), receiving yards (411) and receiving touchdowns (three) in his first year with Atlanta and had a career-high seven receptions against Denver in Week 9. Hurst is the only tight end with at least four catches and 50 receiving yards in four straight games this season and can become the first Falcons tight end to reach those marks in five consecutive games since Tony Gonzalez in 2011.

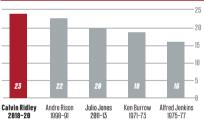
Hayden Hurst Among Tight Ends in 2020

CATEGORY	HURST	TE RANK
RECEPTIONS	37	T-4
RECEIVING YARDS	411	4
RECEIVING TDS	3	T-10
RECEIVING 1ST DOWNS	23	T-4

THREE SEASONS IN

Calvin Ridley leads the Falcons with six receiving touchdowns this season and has 23 since entering the NFL in 2018. In Week 7, Ridley surpassed Andre Rison (22) for the most receiving touchdowns through a player's first three seasons in franchise history.

Most Receiving TDs in First Three Seasons in Team History



EXTENDING DRIVES

Since Week 6, the Falcons offense has converted 47.2 percent of third down attempts, tied for the fourth-most in the NFL, and 80.0 percent of fourth down attempts, tied for the second-most.

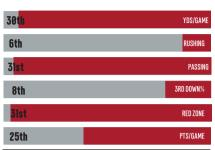
THE WIZARD OF OZ

Falcons WR Olamide Zaccheaus recorded four receptions for 103 yards for his first-career game with at least 100 receiving yards against Denver in Week 9, including a 51-yard touchdown reception, the second of his career. Zaccheaus' first-career receiving touchdown was a 93-yard touchdown against Carolina in 2019. With his touchdown in Week 9, Zaccheaus joined Julio Jones (50, 80) as the only players to have each of their first two career touchdown receptions be for more than 50 yards in franchise history.

DEFENSIVE RANKINGS

DEFENSE

2020 NFL RANKS



DEFENSIVE BULLET POINTS

- In Week 8, the defense limited the Panthers to 2-10 on third down and a season-low 157 net passing yards.
- In Week 9, Foye Oluokun won NFC Defensive Player of the Week for posting the team-high 10 tackles (seven solo), one for a loss, four QB hits, one pass defensed and his first career sack.
- In Week 8, Blidi Wreh-Wilson had four tackles, including one for a loss, and the game-clinching interception, his second of the season and third of his career.

COUSINS? NAH, WE'RE BEST FRIENDS

In Week 6, the Falcons recorded three interceptions in the first half, becoming the first team to do so in the NFL this season. The Falcons have accomplished the feat five times in team history.

3 INTS IN 1ST HALF IN TEAM HISTORY

DATE	OPP	INTs
10/18/20	MIN	3
11/17/19	CAR	3
9/17/12	DEN	4
12/20/03	T.B.	3
12/1/02	MIN	3

LAST NAME JONES, FIRST PLAY GREATEST

LB Deion Jones intercepted Vikings QB Kirk Cousins on the first play of the game, marking the third time Atlanta has recorded an interception on the first play of a game in franchise history and first since Week 10 of 2008. The Falcons won all three of those games.



FALCONS

DEFENSIVE NOTES

2020 DEFENSIVE LEADERS

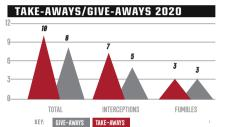
Total Tackles: Foye Oluokun (64) Sacks: Jarrett, Jones (2.5) Forced Fumbles: Foye Oluokun (3)

Fumble Recoveries: Three players (1)
Pass Deflections: Oliver, Jones (5)
Interceptions: Blidi Wreh-Wilson (2)

TFL: Deion Jones (7) **OB Hits:** Grady Jarrett (13)

SP Team Tkl: Jacob Tuioti-Mariner (7)

Def TDs: ---



FOURTH DOWN PLAYS

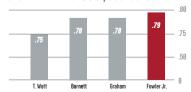
In Week 9, the Falcons stopped the Broncos twice on fourth down and have limited opponents to five fourth-down conversions on 15 attempts (33.3 percent) this season. Atlanta's 10 stops on fourth down are the most by Falcons in the first 10 weeks of a season since 2002 (11).

FOURTH DOWN STOPS IN 2020			
<u>TEAM</u>	4TH CONV	4TH ATT	4TH SUCCESS %
STEELERS	4	14	28.6
FALCONS	5	15	33.3
PATRIOTS	1	3	33.3
PACKERS	4	11	36.4
PAMS	5	13	38.5

BURST FACTOR

According to Next Gen Stats, Dante Fowler Jr. is averaging 0.79 seconds pass rush get-off when aligned as edge since 2019.

That is tied for the fourth-quckest in the NFL with a minimum of 300 pass rushes.





THAT'S SO KOO

Younghoe Koo connected on both field goal attempts, including a 50-yarder, and all four extra points against the Broncos in Week 9.

Dating back to Week 10 of 2019 season when he joined the Falcons, Koo has made 44 field goals and is third in the NFL in scoring with 165 points. Additionally, he has earned two NFC Special Teams Player of the Week awards.

2020 NFC SOUTH KICKING STATS

PLAYER	<u>PAT</u>	FGs	LONG	1	PTS
YOUNGHOE KOO	18-21	21-22	54		81
WIL LUTZ	31-31	18-19	53		68
JOEY SLYE	21-23	20-25	48		81
RYAN SUCCOP	30-32	20-22	46		90

ONSIDE KICK KINGS

Since K Younghoe Koo was picked up by the Falcons before Week 10 in 2019, Atlanta has recovered three-of-five onside kicks for the highest success rate (60.0) in the league, including in Week 1 against the Seahawks. LB Foye Oluokun has recovered two of the three.

HOF-PUN-TER

In Week 9, rookie Punter Sterling Hofrichter punted five times to average 36.6 yards, including two inside the 20 and his first touchback.

Among rookie punters in the last five seasons, he ranks 19th for net punting average (38.5).

2020 NFC SOUTH PUNTING STATS

PLAYER	PUNTS	NET AVG.	120
S. HOFRICHTER	30	38.5	9
B. PINION	35	40.8	11
J. CHARLTON	22	43.0	9
T. MORSTEAD	30	39.7	14

THROWBACK AT NEW ORLEANS

Last season at The Superdome, the Falcons defense held the Saints to 52 rushing yards and posted season-high six sacks - the most Brees has taken since 2013 (Week 16). Grady Jarrett led the team with 2.5 sacks and five of the team's 11 QB hits.

MATT RYAN VS. NEW ORLEANS

In 23 career games against the Saints, Matt Ryan averages 297.7 yards per game and has a 97.7 passer rating. In his last matchup on Nov. 28, 2019, the 12-year veteran went 35-for-50 for 312 yards, including two passing touchdowns and two interceptions, and a 83.1 passer rating.

BEST ACCOLADES VS. N.O.



11/11/12: Most yards thrown on the road in his career and most yards thrown in New Orleans in franchise history.

1/1/17: Highest completion rate against New Orleans.





9/23/18: Most passing touchdowns in a single game in his career.

DEION JONES TAKES ON SAINTS

LB Deion Jones has faced the Saints six times since entering the NFL in 2016. The Louisiana-native has three interceptions against New Orleans, the most by any player in the NFL in that span.

D. JONES STATS VS. N.O.				
<u>DATE</u>	П	<u>PDs</u>	<u>int</u>	INT TD
NOV. 28, 2019	9	1	0	0
NOV. 10, 2019	5	0	0	0
DEC. 24, 2017	10	1	- 1	0
DEC. 7, 2017	13	2	- 1	0
JAN. 1, 2017	6	3	0	0
SEPT. 26, 2016	9	2	-1	1

COMPLETIONS

In Week 3 of 2019, Matt Ryan completed 29 passes, surpassing HOF quarterback John Elway for the ninth most completions all-time.

ALL-TIME COMPLETIONS

RANK	PLAYER	<u>COMP</u>
1.	D. BREES	7.086
2.	T. BRADY	6,631
3.	B. FAVRE*	6,300
4.	P. MANNING	6,125
5.	P. RIVERS	5,123
6.	D. MARINO*	4,967
7.	E. MANNING	4,895
8.	B. ROETHLISBERGER	4,874
9.	M. RYAN	4,696
10.	J. ELWAY*	4,123

^{* =} Selected to Pro Football Hall of Fame

50K SPEED

In Week 14 of 2019, Matt Ryan threw for 313 yards and two touchdowns. In 186 career games, the 12year vet surpassed 50,000 passing yards, becoming the second-fastest player to accomplish the feat (Drew Brees, 183).

PASSING TOUCHDOWNS

Matt Ryan threw a 54-yard touchdown pass in the fourth quarter in Week 2 last season, marking his 300th passing touchdown, becoming just the 11th quarterback in NFL history to throw 300 touchdowns.

ALL-TIME PASSING TDs

RAN	<u>K</u> <u>Player</u>	<u>TDs</u>
10.	F. TARKENTON	342
11.	M. RYAN	336
12.	J. ELWAY	300
13.	C. PALMER	294
14.	W. MOON	291
15.	J. UNITAS	290

PASSING A HALL OF FAMER

Matt Ryan passed for 371 yards and four touchdowns in Week 6. It marked Ryan's 43rd career game with at least three touchdown passes, the 10th-most such games in NFL history.

	Most Games With 3+	Touchdown Pas	ses
RK	<u>PLAYERS</u>	<u>TEAM</u>	GAMES
9.	ELI MANNING	NYG	49
10.	MATT RYAN	ATL	43
11.	FRAN TARKENTON	MIN/NYG	41
12.	JOE MONTANA	SF/KC	40
13.	TONY ROMO	DAL	40



FALCONS

NFL HISTORY NOTES

PASSING YARDS

In Week 1, Matt Ryan surpassed John Elway for the ninth-most passing yards in NFL history.

ALL-TIME PASSING YARDS

RANK	<u>PLAYER</u>	YARDS
1.	D. BREES	79,612
2.	T. BRADY	77,310
3.	P. MANNING	71,940
4.	B. FAVRE	71,838
5.	D. MARINO	61,361
6.	P. RIVERS	61,666
7.	B. ROETHLISBERGER	58,812
8.	E. MANNING	57,023
9.	M. RYAN	53,932
10.	J. ELWAY	51,475

RECEIVING YARDS

In Week 16 of 2019, WR Julio Jones had over 120 yards by the third quarter that put him over 12,000 career receiving yards – becoming the fastest player in NFL history to reach 12,000 receiving yards, surpassing WR Jerry Rice's previous record of doing so in 142 games.

12 AAA RECEIVING YDS MARK

GAMES	PLAYER
125	J. JONES
142	J. RICE
146	T. HOLT
146	A. JOHNSON

JULI0000

In Week 4, Julio Jones (812) caught four receptions to surpass Roddy White (808) for most receptions by a player in franchise history.

SCORING TDs GURLEY & OFTEN

In his first six NFL seasons, Todd Gurley has tallied 79 total touchdowns (67 rushing, 12 receiving). His 79 touchdowns are fifth-most total touchdowns through a running back's first six seasons in NFL history.

MOST	TDs THROUGH SIX SEA	SONS
RANK	PLAYER	<u>TDs</u>
1.	L. TOMLINSON	111
2.	E. SMITH	100
3.	S. ALEXANDER	100
4.	A. PETERSON	80
5.	T. GURLEY	79
6.	E. DICKERSON	78
7.	M. JONES-DREW	74
8.	C. FOREMAN	73
9.	W. PAYTON	70





NFL PASSING YARDS CAREER LEADERS

Ryan is one of seven active quarterbacks on the top 10 all-time passing yards list. In Week 14 last season, he surpassed 50,000 passing yards in the first quarter.

ACTIVE PASSING LEADERS

PLAYER	YDS
D. BREES	79,612
T. BRADY	77,310
P. RIVERS	61,666
B. ROETHLISBERGER	58,812
M. RYAN	53,932
A. RODGERS	49,524
M. RYAN	53,932

RYAN'S 21 FRANCHISE RECORDS

53,932 - Most passing yards (career)

4,944 - Most passing yards (season, '16)

7,168 - Most passes attempted (career)

4,696 - Most passes completed (career)

651 - Most passes attempted (season, '13)

503 - Most passing yards (single game, '16)

439 - Most passes completed (season, '13)

336 - Most passing touchdowns (career)

213 - Consecutive passes w/o an INT - '18

155.9 - Highest passer rating (single game, '14)

117.1 - Highest passer rating (season, '16)

94.6 - Highest passer rating (career)

65.5 - Highest completion pct. (career)

87.5 - Highest completion pct. (single gm, '14)

69.9 - Highest completion pct. (season, '16)

67 - Most 300-yard games (career)

38 - Most touchdown passses (season, '16)


22 - Most consecutive completions ('12)

12 - Games w/100+ passer rating (season, '16)

11 - Most 300-yard games (season, '19)

5 - Most passing TDs tied w/W. Wilson (game)

NFL CAREER PASSING YARDS PER GAME LEADERS



SLINGING IT AROUND

Ryan always remains around the top of the passing yards lists each season, 2020 is no different. Ryan is averaging 305.1 passing yards per game, the second-most in the league.

PASSING YDS PER GAME

PLAYER	PASS/GI
RUSSELL WILSON	309.9
MATT RYAN	305.1
PATRICK MAHOMES	298.6
JUSTIN HERBERT	291.6
JOSH ALLEN	287.1
AARON RODGERS	286.4
DESHAUN WATSON	2821

COMPLETION RATES

Since 2012, Matt Ryan has had 10 games in which he has completed 80 percent of his passes. Only Drew Brees and Philip Rivers have more such games during that span.

GAMES W/80% CMP PCT

PLAYER		80% Cmp
DREW BR	FFS	14
PHILIP RI		- 11
MATTRY		10
KIRK COL		10
		7
RFW KNF11	HLISBERGER	- 1

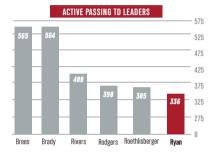
50,000-1,000-10

In Week 8, Matt Ryan became the fifth player in NFL history with 50,000-plus passing yards, 1,000-plus rushing yards and 10-plus rushing touchdowns, behind John Elway, Tom Brady, Brett Favre and Ben Roethlisberger.



TOUCHDOWN PASSES

Ryan has recorded 102 career multi-touchdown games, and has led the team to a 31-12 record when he throws three-or-more touchdowns.



4,000 Passing Yard Streak

In Week 16, Ryan reached 4,000-plus passing yards for the ninth-straight season. His current streak is the longest-active streak in the NFL.

PLAYER	Season:
D. BREES	12
M. RYAN	*9
P. MANNING	8
M. STAFFORD	7
P. MANNING	6
* - A ativa C	trool:

* = Active Streak

OB/WR CONNECTIONS

Ryan and Julio Jones have connected on 827 passes, which is the most among active quarterbacks and their teammates and second-most in NFL history.

ALL-TIME PASS CONNECTION IN NFL QUARTERBACK/WIDE RECEIVER PASS/CMP P. MANNING/M. HARRISON 953

M. RYAN/J. JONES 827 B. ROETHLISBERGER/A. BROWN 796

MATT RYAN

#2 | QUARTERBACK

YOU GET A TD! AND YOU GET A TD!

Ryan has thrown touchdown passes to two new receivers in 2020, and has now thrown touchdown passes to 47 different players.

Player	<u>TDs</u>
JULIO JONES	59
RODDY WHITE	52
TONY GONZALEZ	35
CALVIN RIDLEY	23
AUSTIN HOOPER	14
MOHAMED SANU	14

All-Time 200+ Passing Yard Streak

In 2017, Ryan broke an NFL record by throwing for 200+ yards in 64 straight games.

200+ Pass Yd Streak

PLAYER	GAMES	YDS
M. RYAN	64	18,502
D. BREES	55	17,533
D. FOUTS	45	13,882
D BRFFS	43	14.300

300-YARD SEASON

Ryan posted 11 games of 300-plus passing yards in 2019, a career-high, and tied for third-most by any NFL player in a single season.

MOST 300-YARDS GAMES IN SEASON

PLAYER	YEAR	GAMES
DREW BREES	2011	13
PEYTON MANNING	2013	12
MATT RYAN	2019	11
TOM BRADY	2011	11
JAMEIS WINSTON	2019	11
PATRICK MAHOMES	2018	10
DREW BREES	2016	10
DREW BREES	2015	10
ANDREW LUCK	2014	10
DREW BREES	2013	10
DREW BREES	2012	10
DREW BREES	2008	10
RICH GANNON	2002	10

ALL-TIME PASSING YARDS LEADER

RYAN qтн





JONES' 10 FRANCHISE RECORDS

12,763 - Most rec yds (career)

1,871 - Most rec yds (single season, '15)

959 - Most receiving yards (rookie)

840 - Most receptions (career)

300 - Most receiving yards in a game

182 - Most receiving yards (playoff game)

136 - Most receptions (single season, '15)

58 - Most 100-yd receiving games (career)

9 - Most 100-yd rec gms in a season ('15/'18)

3 - Most seasons with 100 catches (career)

100 FOR 11

In Week 5 of 2018, Jones played in his 100th career game, totaling 9,618 receiving yards, including 41 games of 100+ yards. Both statistics mark the most in each category through a player's first 100 games.

100 YARD GAMES - THRO	UGH 100 GAMES
PLAYER	100+ GAMES
JULIO JONES	41
*LANCE ALWORTH	40
*RANDY MOSS	39
CALVIN JOHNSON	36
TORRY HOLT	35
*JERRY RICE	34

I IOO UAME
YDS
9,618
9,019
8,740
8,680
8,598

^{* =} Selected to Pro Football Hall of Fame

Career Receiving Yds Per Game

J. J	ones				96.3	
M. T	homas		86.4			
C. J	ohnson		86.1			
A.Br	own		86.0			
0. B	eckham		84.3			
0	75	80	85	90	95	10

NFL SINGLE-GAME RECEIVING LEADER

Jones recorded 300 receiving yards against the Carolina Panthers in 2016, which was the fourth-most receiving yards in a single game in the Super Bowl era.

NFL Single Game Rec	Yds Leaders
PLAYER	YARDS
F. ANDERSON	336
C. JOHNSON	329
S PAIGF	309
J. JONES	300

FRANCHISE PLAYERS WITH 100-YARD GAMES

Most 100-Yd (lames
PLAYER	Games
J. JONES	58
R. WHITE	39
A. JENKINS	16
A. RISON	15
2IHTAM T	14

ACTIVE PLAYERS WITH 100-YARD GAMES

Most 100-Yd Ga	mes
PLAYER	Games
J. JONES	58
L. FITZGERALD	49
D. JACKSON	37
A. GREEN	33
D. THOMAS	33
T. HILTON	33

ALL-TIME NFL PLAYERS WITH 100-YARD GAMES

Most 100-Yd Gai	mes
PLAYER	Games
J. RICE	76
R. MOSS	64
M. HARRISON	59
J. JONES	58
THREE PLAYERS	51

OUT OF THIS WORLD

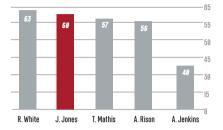
Julio Jones surpassed 12,000 yards in 125 games to become the fastest player to do so. Jerry Rice held the record before, doing so in 142 games.



JULIO JONES

#11 | WIDE RECEIVER

FRANCHISE RECEIVING TOUCHDOWNS



FALCONS ALL-TIME RECEIVING YARDS LEADERS

PLAYER	<u>Yards</u>
J. JONES	12,763
R. WHITE	10,863
T. MATHIS	7,349
A. JENKINS	6,267
A RISON	5 633

ACTIVE RECEIVING YARD LEADERS

PLAYER	<u>Yards</u>
L. FITZGERALD	17,357
J. WITTEN	13,033
J. JONES	12,763
A. BROWN	11,363
D. JACKSON	10,575
D. THOMAS	9,763

MOST CONSECUTIVE SEASONS WITH 1,000+ YDS

<u>Players</u>	<u>Seasons</u>	<u>Years</u>
J. RICE	11	1986-96
T. BROWN	9	1993-2001
C. CARTER	8	1993-2000
M. HARRISON	8	1999-2006
T. HOLT	8	2000-07
L. ALWORTH	7	1963-69
B. MARSHALL	7	2007-13
J. SMITH	7	1996-2002
R. WAYNE	7	2004-10
J. JONES*	6	2014-19
M. EVANS*	6	2014-19
A. BROWN	6	2013-18
D DRIVER	6	2004-09
C. JOHNSON	6	2010-15
C. JOHNSON	6	2002-07
R. WHITE	6	2007-12
R. SMITH	6	1997-2002
R. MOSS	6	1998-2003
	_	

^{* =} Active streaks

FALCONS ALL-TIME RECEPTION LEADERS

In Week 4, Jones surpassed Roddy White for most receptions in franchise history.

Falcons Reception Leaders PLAYER Catches J. JONES 840					
PLAYER	Catches				
J. JONES	840				
R. WHITE	808				
T. MATHIS	573				
A. RISON	423				
T GONZALEZ	409				

QUICK SLANT

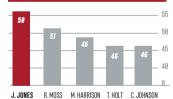
READY, SET, JET

Jones totaled 1,539 receiving yards on 100 receptions in 2018 season. He has become the fourth receiver in NFL history to have 100 receptions and 1,500 yards in three seasons.

GOAT STATUS

In Week 1, Jones posted nine receptions for 157 receiving yards marking his first 100-yard receiving game of 2020. Through 10 seasons, Jones has 58 career regular season games with 100 receiving yards, the most in NFL history by a player in his first 10 seasons.

100 RECEIVING YARD GAMES IN FIRST 10 SEASONS



QUICK SLANT

NEW LEADER

In Week 2 in 2019, Julio Jones posted five receptions for 106 yards and two touchdowns, including a 54-yard touchdown, which helped the Alabama alum surpass his good friend Roddy White (10,863) for the most receiving yards in franchise history.



DUTSTANDING DWNERSHIP



ARTHUR BLANK

Owner & Chairman

Atlanta Falcons

Man Behind the Curtain

Since acquiring the Falcons in 2002, Owner & Chairman Arthur M. Blank has raised the bar and level of expectations for the Falcons in constructing a talented and creative team to lead his club both on and off the field.

Since Blank purchased the team, Atlanta has posted a 156-140-1 record, which is tied for the fifth-best in the NFC over that span.

	Winning Pct. Since '08	
TEAM	RECORD	WIN PCT
PATRIOT	S 150-51	.746
STEELER	RS 132-68-1	.659
SAINTS	128-73	.637
PACKER	S 126-73-2	.632
RAVENS	124-77	.617
SEAHAW	KS 115-85-1	.575
COLTS	114-87	.567
FALCON	s 112-89	.557
EAGLES	110-89-2	.552

Under Blank, the Falcons have posted a .527 winning percentage, better than the .394 winning percentage that the franchise posted in the 35 years prior to Blank's purchase of the team.

Six of the franchise's 10+ win seasons and eight of its playoff apperances have come under of the ownership of Blank.

WINNIN	g PCt. Since 'UZ	
<u>TEAM</u>	RECORD	WIN PCT
2002-20	156-140-1	.527
1966-01	212-327-5	.394

Put A Perennially-Winning Product on the Field

Under Blank, the Falcons have earned eight postseason berths, including trips to the NFC Championship Game in 2004, 2012 and 2016, three NFC South Division crowns and a trip to Super Bowl Ll. In 2010 & 2012, the Falcons posted an NFC-best 13-3 record. In 2016, the Falcons made their second - first under Blank - Super Bowl appearance.

Arthur M. Blank Family Foundation

Formed in 1995, The Arthur M. Blank Family Foundation promotes innovative solutions to transform the lives of youth and their families, seeking results that move communities beyond what seems possible today.


The Foundation invests in education, parks and greenspace, youth development, community redevelopment, and the arts, and leads giving programs for each of the Blank Family of Businesses, including the Atlanta Falcons, Atlanta United, Mercedes-Benz Stadium, PGA TOUR Superstore, Mountain Sky Guest Ranch, West Creek Ranch and Paradise Valley Ranch.

Mr. Blank, chairman of the foundation, co-founded The Home Depot, the world's largest home improvement retailer, in 1978 and retired from the company as co-chairman in 2001.

Through the foundation and his family's personal giving, Mr. Blank has granted more than \$800 million to various charitable organizations.

2020 WINS IN THE COMMUNITY

One of the hallmarks of Blank's philosophy is giving back to the community. In 2020, the Foundation and Children's Healthcare of Atlanta announced the Arthur M. Blank Hospital, the newest hospital made possible through a generous \$200 million donation. The Foundation also awarded a \$20 million legacy grant to establish the Arthur M. Blank Center for Stuttering Education and Research at The University of Texas at Austin.



MERCEDES-BENZ STADIUM

2019 SPORTS FACILITY OF THE V



In May 2014, Blank and the Falcons broke ground on Mercedes-Benz Stadium, which opened in 2017 and named the Sports Business Journal Sports Facility of the Year in 2019. In addition to being the home for the Falcons, the stadium is also home to Atlanta United FC, the Major League Soccer team that was awarded to Blank in April 2014 and began play in 2017, winning the MLS Cup in only its second season and being named the 2019 Sports Business Journal Sports Team of the Year. The facility also hosts other premier sports and entertainment events throughout the year.

Mercedes-Benz Stadium and the city of Atlanta hosted Super Bowl LIII in February of 2019. This was the first time the city of Atlanta hosted a Super Bowl since 2000.

HOME DEPOT BACKYAR



A unique gathering spot for cultural inclusivity in the Heart of Atlanta. The destination playground will support a variety of ages, abilities and interests to enrich and uplift the local community. On game days, The Home Depot Backyard will transform into a tailgating location for avid fans to come together and create a fun and exciting experience.

FAN FRIENDLY PRICI



Mercedes-Benz Stadium (MBS) is raising the bar on food and beverage by lowering prices on some of the most popular food items for a second consecutive year. MBS's award-winning food and beverage experience, which has inspired a revolution in the industry with several professional and collegiate teams and venues across the country following suit, will reduce prices by 11 percent on five of the top items. To further enhance the fan experience, MBS will become the first NFL and MLS stadium to implement a complete stadium-wide cashless transaction.

ROSTER/ALPHABETICAL

МО	NAME	DOC	117) A /T	A C.F.	EVD	COLLECT	LIGATETOWAL	110)4/ 460
NO. 37	NAME Allen, Ricardo	POS.	5-9		28	6 6	COLLEGE Purdue	HOMETOWN Daytona Beach, Fla.	HOW ACQ. D5a '14
93	Bailey, Allen	DE	6-3		31	10	Miami (Fla.)	Sapelo Island, Ga.	FA '19
13	Blake, Christian	WR	6-1		24	2	Northern Illinois	Fort Lauderdale, Fla.	PS '18
77	Carpenter, James	G	6-5		31	10	Alabama	Augusta, Ga.	FA '19
50	Cominsky, John		6-5 6-3			2	Charleston (W. Va.)	Baberton, Ohio	D4b '19
90 96	Davidson, Marlon Davison, Tyeler	DT	6-3			R 6	Auburn Fresno State	Greenville, Ala. Scottsdale, Ariz.	D2 '20 FA '19
34	Dennard, Darqueze		5-11			7	Michigan State	Dry Branch, Ga.	D1-14
83	Gage, Russell		6-0		24	3	Louisiana State	Baton Rouge, La.	D6a '18
73	Gono, Matt	Т	6-4			3	Wesley	Cinnaminson, N.J.	CFA '18
87	Graham, Jaeden	TE	6-4			2	Yale	Aurora, Colo.	PS '18
21 44	Gurley II, Todd Hall, Tyler	RB CB	6-1 5-9			6 R	Georgia Wyoming	Tarboro, N.C. Hawthorne, Calif.	FA '20 CFA '20
92	Harris, Charles		6-3			4	Missouri	Kansas City, Mo.	TR '20 (MIA)
47	Harris, Josh	LS	6-1		31	8	Auburn	Carrollton, Ga.	CFA '12
32	Hawkins, Jaylinn	S	6-1			R	California	Buena Park, Calif.	D4b '20
61	Hennessy, Matt		6-4		23	R	Temple	Bardonia, N.Y.	D3 '20
23 4	Hill, Brian Hofrichter, Sterling	RB P	6-1 5-10		25 23	4 R	Wyoming	Belleville, III.	FA '18 D7 ' 20
81	Hurst, Hayden		6-4		27	3	Syracuse South Carolina	Valrico, Fla. Jacksonville, FL	TR '20 (Bal)
97	Jarrett, Grady	DT				6	Clemson	Conyers, Ga.	D5 '15
45	Jones, Deion	LB	6-1	222		5	Louisiana State	New Orleans, La.	D2 '16
11	Jones, Julio		6-3		31	10	Alabama	Foley, Ala.	D1 '11
7	Koo, Younghoe	K	5-10		26	3	Georgia Southern	Seoul, South Korea	FA '19
63 51	Lindstrom, Chris Mack, Alex	G C	6-4 6-4		23 34	2 12	Boston College California	Dudley, Mass. Santa Barbara, Calif.	D1a '19 FA '16
70	Matthews, Jake	T	6-5			7	Texas A&M	Missouri City, Texas	D1 '14
65	McCray, Justin	Ġ	6-3			4	Central Florida	Miami, Fla.	FA '20
76	McGary, Kaleb	T	6-6	306	25	2	Washington	Fife, Wash.	D1b '19
55	Means, Steven	DE	6-3			5	Buffalo	Buffalo, N.Y.	FA '18
22 41	Neal, Keanu Neasman, Sharrod	S S	6-0 6-0		25 29	5 5	Florida Florida Atlantic	Bushnell, Fla.	D1 '16
26	Oliver, Isaiah	CB	6-0		24	3	Colorado	Palmetto, Fla. Goodyear, Ariz.	FA '20 D2 '18
30	Ollison, Qadree	RB	6-1			2	Pittsburgh	Niagra Falls, N.Y.	D5a '19
54	Oluokun, Foyesade	LB	6-2		25	3	Yale	St. Louis, Mo.	D6b '18
15	Powell, Brandon		5-8			2	Florida	Deerfield Beach, Fla.	FA '19
59	Reynolds, LaRoy	LB	6-1			8	Virginia	Norfolk, Va.	FA '20
18 46	Ridley, Calvin Robinson, Edmond	LB	6-1 6-3			3 5	Alabama Newberry	Fort Lauderdale, Fla. Johns Island, S.C.	D1 '18 FA '20
2	Ryan, Matt		6-4		35	13	Boston College	Exton, Pa.	D1a '08
8	Schaub, Matt		6-6			17	Virginia	Pittsburgh, Pa.	FA '16
94	Senat, Deadrin	DT	6-1			3	South Florida	Immokalee, Fla.	D3 '18
20	Sheffield, Kendall		5-10			2	Ohio State	Missouri City, Texas	D4a '19
25 40	Smith, Ito Smith, Keith	RB FB	5-9 6-0		25 28	3 7	Southern Mississippi San Jose State	Mobile, Ala. Covina, Calif.	D4 '18 FA '19
88	Stocker, Luke	TE	6-5		32	9	Tennessee	Berea, Ky.	FA '19
24	Terrell, A.J.	CB	6-1		22	R	Clemson	Atlanta, Ga	D1 '20
91	Tuioti-Mariner, Jacob		6-2			2	UCLA	Corona, Calif.	PS '18
43	Walker, Mykal	LB	6-3			R	Fresno State	Sacramento, Calif.	D4a '20
75 33	Wetzel, John	T CB	6-7 6-1			5 7	Boston College	Pittsburgh, Pa.	FA '19 FA '20
33 17	Wreh-Wilson, Blidi Zaccheaus, Olamide				23	2	Connecticut Virginia	Malden, Mass. Plainfield, N.J.	CFA '19
_									
Pract 42	ice Squad (15) Abrams Jr., Delrick	(R	6-3	185	23	R	Colorado	Angie, La.	CFA '20
71	Beavers, Willie		6-5		27	1	Western Michigan	Southfield, Mich.	W-19 (Chi.)
6	Benkert, Kurt		6-4		25	2	Virginia	Cape Coral, Fla.	PS '18
##	Carlock, Jake		6-3			1	LIU Post		FA - '20
29	Carter, Shyheim		6-0		23	R	Alabama	Laureina MC I	FA '20
95 1	Edwards, Austin Fry, Elliott	DE K	6-5 6-0		23 25	R R	Ferris State South Carolina	Lansing, Mich. Frisco, Texas	CFA '20 FA '20
12	Green, Juwan		6-0		25	R	Albany	Martinsburg, W.Va.	CFA '20
39	Green, T.J.		6-3		25	3	Clemson	Sylacauga, Ala.	FA '20
64	Harlow, Sean	G	6-4	284	25	2	Oregon State	San Clemente, CA	PS '18
89	Pinkney, Jared		6-4			R	Vanderbilt	Norcross, Ga.	CFA '20
14 79	Rowland, Chris		5-8 6-4			R 1	Tennessee State	Nolensville, Tenn.	CFA '20
79 52	Slayton, Chris Taumoepenu, Pita	DT LB	6-4 6-1			3	Syracuse Utah	Provo, UT	FA '20 FA '20
66	Wright, Willie		6-3			1	Tulsa	Houston, Texas	FA - '20
	d Reserve (2)								
27	Kazee, Damontae	S				4	San Diego State	San Bernardino, Calif.	D5 '17
28	Miller, Jordan	CB	6-2	190	23	2	Washington	Oceanside, Calif.	D5 '19
	ve/COVID-19 (2)			255	26	,	Florida	Ct Determine El	EA 120
56 80	Fowler Jr., Dante Treadwell, Laquon		6-3 6-2		26	6 5	Florida Mississippi	St. Petersburg, Fla. Crete, III.	FA '20 FA '20
J-J	. readyren, Laquoil	* * 1	0.7	210	20	J	типоотоотруг	Grete, III.	171 20

ROSTER/NUMERICAL

NO.	NAME	POS	HT. WT.	AGE	EXP.	COLLEGE	HOMETOWN	HOW ACQ
2	Ryan, Matt		6-4 217	35	13	Boston College	Exton, Pa.	D1a '08
4	Hofrichter, Sterling	P	5-10 196	23	R	Syracuse	Valrico, Fla.	D7 ' 20
7	Koo, Younghoe	Κ	5-10 195	26	3	Georgia Southern	Seoul, South Korea	FA '19
8	Schaub, Matt		6-6 245		17	Virginia	Pittsburgh, Pa.	FA '16
11	Jones, Julio		6-3 220	31	10	Alabama	Foley, Ala.	D1 '11
13	Blake, Christian		6-1 181	24	2	Northern Illinois	Fort Lauderdale, Fla.	PS '18
15	Powell, Brandon		5-8 181	25	2	Florida	Deerfield Beach, Fla.	FA '19
17	Zaccheaus, Olamide			23	2	Virginia	Plainfield, N.J.	CFA '19
18	Ridley, Calvin		6-1 190	25	3	Alabama	Fort Lauderdale, Fla.	D1 '18
20 21	Sheffield, Kendall	RB	5-10 212 6-1 224	24 26	2 6	Ohio State	Missouri City, Texas	D4a '19
22	Gurley II, Todd Neal, Keanu	S	6-0 211	25	5	Georgia Florida	Tarboro, N.C. Bushnell, Fla.	FA '20 D1 '16
23	Hill, Brian		6-1 219	25	4	Wyoming	Belleville, III.	FA '18
24	Terrell, A.J.		6-1 195	22	R	Clemson	Atlanta, Ga	D1 '20
25	Smith, Ito		5-9 195	25	3	Southern Mississippi	Mobile, Ala.	D4 '18
26	Oliver, Isaiah		6-0 210	24	3	Colorado	Goodyear, Ariz.	D2 '18
30	Ollison, Qadree	RB	6-1 232	24	2	Pittsburgh	Niagra Falls, N.Y.	D5a '19
32	Hawkins, Jaylinn	S	6-1 208		R	California	Buena Park, Calif.	D4b '20
33	Wreh-Wilson, Blidi		6-1 190		7	Connecticut	Malden, Mass.	FA '20
34	Dennard, Darqueze		5-11 205		7	Michigan State	Dry Branch, Ga.	D1-14
37	Allen, Ricardo	S	5-9 186		6	Purdue	Daytona Beach, Fla.	D5a '14
40	Smith, Keith		6-0 240		7	San Jose State	Covina, Calif.	FA '19
41	Neasman, Sharrod	S	6-0 198		5	Florida Atlantic	Palmetto, Fla.	FA '20
13	Walker, Mykal	LB	6-3 230		R	Fresno State	Sacramento, Calif.	D4a '20
14 15	Hall, Tyler Jones, Deion	CB LB	5-9 190 6-1 222		R 5	Wyoming Louisiana State	Hawthorne, Calif. New Orleans, La.	CFA '20 D2 '16
+5 46	Robinson, Edmond		6-3 244		5	Newberry	Johns Island, S.C.	FA '20
+0 17	Harris, Josh	LS	6-1 240		8	Auburn	Carrollton, Ga.	CFA '12
50	Cominsky, John		6-5 285		2	Charleston (W. Va.)	Baberton, Ohio	D4b '19
51	Mack, Alex	C	6-4 311		12	California	Santa Barbara, Calif.	FA '16
4	Oluokun, Foyesade		6-2 215	25	3	Yale	St. Louis, Mo.	D6b '18
55	Means, Steven		6-3 263	30	5	Buffalo	Buffalo, N.Y.	FA '18
9	Reynolds, LaRoy	LB	6-1 243		8	Virginia	Norfolk, Va.	FA '20
51	Hennessy, Matt		6-4 295		R	Temple	Bardonia, N.Y.	D3 '20
53	Lindstrom, Chris	G	6-4 307		2	Boston College	Dudley, Mass.	D1a '19
55	McCray, Justin	G	6-3 310		4	Central Florida	Miami, Fla.	FA '20
70	Matthews, Jake	T	6-5 309		7	Texas A&M	Missouri City, Texas	D1 '14
73	Gono, Matt	T	6-4 305		3	Wesley	Cinnaminson, N.J.	CFA '18
75 76	Wetzel, John	T	6-7 328 6-6 306		5 2	Boston College	Pittsburgh, Pa. Fife, Wash.	FA '19 D1b '19
76 77	McGary, Kaleb Carpenter, James	Ġ	6-5 321		10	Washington Alabama	Augusta, Ga.	FA '19
7 7 81	Hurst, Hayden		6-4 260		3	South Carolina	Jacksonville, FL	TR '20 (Bal
33	Gage, Russell		6-0 184		3	Louisiana State	Baton Rouge, La.	D6a '18
37	Graham, Jaeden		6-4 250		2	Yale	Aurora, Colo.	PS '18
88	Stocker, Luke		6-5 253		9	Tennessee	Berea, Ky.	FA '19
90	Davidson, Marlon		6-3 278		R	Auburn	Greenville, Ala.	D2 '20
91	Tuioti-Mariner, Jacob	DT	6-2 285	24	2	UCLA	Corona, Calif.	PS '18
92	Harris, Charles	DE			4	Missouri	Kansas City, Mo.	TR '20 (MI
93	Bailey, Allen		6-3 288	31	10	Miami (Fla.)	Sapelo Island, Ga.	FA '19
94	Senat, Deadrin	DT	6-1 305		3	South Florida	Immokalee, Fla.	D3 '18
96	Davison, Tyeler		6-2 309		6	Fresno State	Scottsdale, Ariz.	FA '19
97	Jarrett, Grady	DT	6-0 305	27	6	Clemson	Conyers, Ga.	D5 '15
Practi	ce Squad (15)							
##	Carlock, Jake	LB	6-3 225	24	1	LIU Post		FA - '20
	Fry, Elliott	K	6-0 170	25	R	South Carolina	Frisco, Texas	FA '20
·	Benkert, Kurt		6-4 215	25	2	Virginia	Cape Coral, Fla.	PS '18
2	Green, Juwan		6-0 187	22	R	Albany	Martinsburg, W.Va.	CFA '20
4	Rowland, Chris			22	R	Tennessee State	Nolensville, Tenn.	CFA '20
9	Carter, Shyheim		6-0 191	23	R	Alabama		FA '20
9	Green, T.J.		6-3 215	25	3	Clemson	Sylacauga, Ala.	FA '20
12	Abrams Jr., Delrick		6-3 185	23	R	Colorado	Angie, La.	CFA '20
2	Taumoepenu, Pita		6-1 245		3	Utah	Provo, UT	FA '20
4	Harlow, Sean	G	6-4 284		2	Oregon State	San Clemente, CA	PS '18
66 71	Wright, Willie		6-3 300		1	Tulsa Wostorn Michigan	Houston, Texas	FA - '20
' I ' 9	Beavers, Willie	OL			1 1	Western Michigan	Southfield, Mich.	W-19 (Chi
39	Slayton, Chris Pinkney, Jared		6-4 309 6-4 260		R	Syracuse Vanderbilt	Norcross Ga	FA '20 CFA '20
95	Edwards, Austin		6-5 275		R	Ferris State	Norcross, Ga. Lansing, Mich.	CFA '20
	ID (C)							
27	d Reserve (2) Kazee, Damontae	S	5-11 174		4	San Diego State	San Bernardino, Calif.	D5 '17
28	Miller, Jordan	СВ	6-2 190	23	2	Washington	Oceanside, Calif.	D5 '19
Reserv	/e/COVID-19 (2)							
Reserv 56 80	re/COVID-19 (2) Fowler Jr., Dante Treadwell, Laquon		6-3 255 6-2 215		6 5	Florida Mississippi	St. Petersburg, Fla. Crete, III.	FA '20 FA '20

ROSTER/POSITIONAL

NIO							RBACKS (3)		
		POS	HT.	WT.	AGE		COLLEGE	HOMETOWN	HOW AC
2	Ryan, Matt Benkert, Kurt (PS)		6-4 6-4			2	Boston College Virginia	Exton, Pa. Cape Coral, Fla.	D1a ' PS
3	Schaub, Matt		6-6			17	Virginia	Pittsburgh, Pa.	FA
							G BACKS (5)		
	. NAME	POS	ΗŢ.	WT.	ĄĢE	EXP	COLLEGE Georgia	HOMETOWN	HOW AC
13	Gurley II, Todd Hill, Brian	RB RB	6-1	219	26	4	Georgia Wyoming	Tarboro, N.C. Belleville, III.	FA ' FA
5	Smith, Ito		5-9			3	Southern Mississippi		D4
0	Ollison, Qadree	RB	6-1	232	24	2	Pittsburgh	Niagra Falls, N.Y.	D5a
10	Smith, Keith	FB	6-0			7	San Jose State	Covina, Calif.	FA
							CEIVERS (9)		
	. NAME	POS	HT.	WT.	AGE	EXP	.COLLEGE	HOMETOWN	HOW AC
2	Jones, Julio Green, Juwan (PS)	WR	6-3	187	31 22	R	Alabama Albany	Foley, Ala. Martinsburg, W.Va.	D1 CFA '
3	Blake, Christian		6-1		24	2	Northern Illinois	Fort Lauderdale, Fla.	PS
4	Rowland, Chris (PS)		5-8		22	R	Tennessee State	Nolensville, Tenn.	CFA "
5 7	Powell, Brandon		5-8 5-8		25 23	2	Florida	Deerfield Beach, Fla.	FA
/ B	Zaccheaus, Olamide Ridley, Calvin		6-1		25	3	Virginia Alabama	Plainfield, N.J. Fort Lauderdale, Fla.	CFA D1
0	Treadwell, Laquon (R/C19)	WR	6-2	215	25	5	Mississippi	Crete, III.	FA '
3	Gage, Russell	WR	6-0	184	24	3	Louisiana State	Baton Rouge, La.	D6a
							ENDS (4)		
	. NAME	POS	HT.	WT.	AGE	EXP	COLLEGE	HOMETOWN	HOW AC
1 7	Hurst, Hayden	ΙĿ	6-4 6-4	260	27	2	South Carolina Yale	Jacksonville, FL	TR '20 (B PS
8	Graham, Jaeden Stocker, Luke		6-5			9	Yale Tennessee	Aurora, Colo. Berea, Ky.	FA FA
9	Pinkney, Jared (PS)	TE		260		R	Vanderbilt	Norcross, Ga.	CFA
į				(OFFE	NSI	VE LINE (12)		
	. NAME		HT.	WT.	AGE	EXP	.COLLEGE	HOMETOWN	HOW AC
1	Mack, Alex	C	6-4	311	34	12	California	Santa Barbara, Calif.	FA
1	Hennessy, Matt Lindstrom, Chris	G	6-4 6-4	307		R 2	Temple Boston College	Bardonia, N.Y. Dudley, Mass.	D3 D1a
4	Harlow, Sean (PS)	G		284		2	Oregon State	San Clemente, CA	PS PS
5	McCray, Justin	G	6-3	310	28	4	Central Florida	Miami, Fla.	FA
6	Wright, Willie (PS)	OL		300		1	Tulsa	Houston, Texas	FA - "
0	Matthews, Jake Beavers, Willie (PS)	T	6-5	309	28	7	Texas A&M Western Michigan	Missouri City, Texas Southfield, Mich.	D1 W-19 (CI
3	Gono, Matt	T		305		3	Wesley	Cinnaminson, N.J.	CFA
5	Wetzel, John	Т		328		5	Boston College	Pittsburgh, Pa.	FA
6	McGary, Kaleb	T		306		2	Washington	Fife, Wash.	D1b
7	Carpenter, James	G	6-5	321		10		Augusta, Ga.	FA
10	NAME						CKERS (7)	HOMETOWN	HOW AC
#	NAME Carlock, Jake (PS)	POS LB	6-3	225	AGE 24	EXP 1	COLLEGE LIU Post	HOMETOWN	FA - 1
3	Walker, Mykal	LB	6-3	230	23	R	Fresno State	Sacramento, Calif.	D4a
	Jones, Deion	LB		222	26	5	Louisiana State	New Orleans, La.	
				~					
15	Robinson, Edmond	LB	6-3	244	28	5	Newberry	Johns Island, S.C.	FA '
	Taumoepenu, Pita (PS)	LB LB	6-1	244 245 215	26		Newberry Utah	Johns Island, S.C. Provo, UT	FA '
6 2 4		LB	6-1 6-2	245	26 25	5 3	Newberry	Johns Island, S.C.	FA FA D6b
6 2 4 9	Taumoepenu, Pita (PS) Oluokun, Foyesade Reynolds, LaRoy	LB LB LB	6-1 6-2 6-1	245 215 243	26 25 30	5 3 3 8	Newberry Utah Yale Virginia E BACKS (15)	Johns Island, S.C. Provo, UT St. Louis, Mo. Norfolk, Va.	FA ' D6b FA '
6 2 4 9	Taumoepenu, Pita (PS) Oluokun, Foyesade Reynolds, LaRoy . NAME	LB LB LB	6-1 6-2 6-1	245 215 243 D	26 25 30 EFEN	5 3 8 8 ISIV	Newberry Utah Yale Virginia E BACKS (15)	Johns Island, S.C. Provo, UT St. Louis, Mo. Norfolk, Va.	FA ' FA ' D6b FA '
6 2 4 9	Taumoepenu, Pita (PS) Oluokun, Foyesade Reynolds, LaRoy NAME Sheffield, Kendall	LB LB LB	6-1 6-2 6-1 HT. 5-10	245 215 243 D WT.	26 25 30 EFEN AGE 24	5 3 8 8 ISIV EXP 2	Newberry Utah Yale Virginia E BACKS (15) COLLEGE Ohio State	Johns Island, S.C. Provo, UT St. Louis, Mo. Norfolk, Va. HOMETOWN Missouri City, Texas	FA ' FA ' D6b FA '
6 2 4 9 0 2	Taumoepenu, Pita (PS) Oluokun, Foyesade Reynolds, LaRoy . NAME	LB LB LB CB	6-1 6-2 6-1	245 215 243 D WT. 212 211	26 25 30 EFEN AGE 24 25	5 3 8 8 ISIV	Newberry Utah Yale Virginia E BACKS (15) COLLEGE Ohio State Florida	Johns Island, S.C. Provo, UT St. Louis, Mo. Norfolk, Va. HOMETOWN Missouri City, Texas Bushnell, Fla.	FA D6b FA D6b FA D0b FA
6 2 4 9 0 2 4 6	Taumoepenu, Pita (PS) Oluokun, Foyesade Reynolds, LaRoy NAME Sheffield, Kendall Neal, Keanu Terrell, A.J. Oliver, Isaiah	LB LB LB CB CB CB	6-1 6-2 6-1 5-10 6-0 6-1 6-0	245 215 243 D WT. 212 211 195 210	26 25 30 EFEN AGE 24 25 22 24	5 3 8 8 ISIV EXP 2 5 R 3	Newberry Utah Yale Virginia E BACKS (15) COLLEGE Ohio State Florida Clemson Colorado	Johns Island, S.C. Provo, UT St. Louis, Mo. Norfolk, Va. HOMETOWN Missouri City, Texas Bushnell, Fla. Atlanta, Ga Goodyear, Ariz.	FA FA D6b FA MOW AC D4a D1 D1 D2
6 2 4 9 0 2 4 6 7	Taumoepenu, Pita (PS) Oluokun, Foyesade Reynolds, LaRoy .NAME Sheffield, Kendall Neal, Keanu Terrell, A.J. Oliver, Isaiah Kazee, Damontae (IR)	LB LB LB CB CB CB CB	6-1 6-2 6-1 5-10 6-0 6-1 6-0 5-11	245 215 243 WT. 212 211 195 210 174	26 25 30 EFEN AGE 24 25 22 24 27	5 3 8 8 SIV EXP 2 5 R 3 4	Newberry Utah Yale Virginia E BACKS (15) COLLEGE Ohio State Florida Clemson Colorado San Diego State	Johns Island, S.C. Provo, UT St. Louis, Mo. Norfolk, Va. HOMETOWN Missouri City, Texas Bushnell, Fla. Atlanta, Ga Goodyear, Ariz. San Bernardino, Calif.	FA 1 FA 1 D6b FA 1 FA
6 2 4 9 0 2 4 6 7 8	Taumoepenu, Pita (PS) Oluokun, Foyesade Reynolds, LaRoy .NAME Sheffield, Kendall Neal, Keanu Terrell, A.J. Oliver, Isaiah Kazee, Damontae (IR) Miller, Jordan (IR)	LB LB LB CB CB CB CB CB	6-1 6-2 6-1 5-10 6-0 6-1 6-0 5-11 6-2	245 215 243 D WT. 212 211 195 210 174 190	26 25 30 EFEN AGE 24 25 22 24 27 23	5 3 8 8 ISIV EXP 2 5 R 3 4 2	Newberry Utah Yale Virginia EBACKS (15) COLLEGE Ohio State Florida Clemson Colorado Son Digo State Washington	Johns Island, S.C. Provo, UT St. Louis, Mo. Norfolk, Va. HOMETOWN Missouri City, Texas Bushnell, Fla. Atlanta, Ga Goodyear, Ariz.	FA FA D6b FA HOW AC D4a D1 D1 D2 D5 D5
6 2 4 9 0 2 4 6 7 8 9	Taumoepenu, Pita (PS) Oluokun, Foyesade Reynolds, LaRoy NAME Sheffield, Kendall Neal, Keanu Terrell, A.J. Oliver, Isaiah Kazee, Damontae (IR) Miller, Jordan (IR) Carter, Shyheim (PS)	LB LB LB CB CB CB CB CB	6-1 6-2 6-1 5-10 6-0 6-1 6-0 5-11 6-2 6-0	245 215 243 D WT. 212 211 195 210 174 190 191	26 25 30 EFEN AGE 24 25 22 24 27 23 23	5 3 8 8 SIV EXP 2 5 R 3 4	Newberry Utah Yale Virginia E BACKS (15) COLLEGE Ohio State Florida Clemson Colorado San Diego State	Johns Island, S.C. Provo, UT St. Louis, Mo. Norfolk, Va. HOMETOWN Missouri City, Texas Bushnell, Fla. Atlanta, Ga Goodyear, Ariz. San Bernardino, Calif. Oceanside, Calif.	HOW ACD D4a D1 D1 D2 D5 FA D4b
6249	Taumoepenu, Pita (PS) Oluokun, Foyesade Reynolds, LaRoy NAME Sheffield, Kendall Neal, Keanu Terrell, A.J. Oliver, Isaiah Kazee, Damontae (IR) Miller, Jordan (IR) Carter, Shyheim (PS) Hawkins, Jaylinn Wreh-Wilson, Bildi	LB LB LB CB CB CB CB CB CB CB	6-1 6-2 6-1 5-10 6-0 6-1 6-2 6-0 6-1 6-1	245 215 243 D WT. 212 211 195 210 174 190 191 208 190	26 25 30 EFEN 24 25 22 24 27 23 23 23 30	5 3 8 8 8 8 8 8 8 8 8 8 7 8 8 8 8 8 8 8 8	Newberry Utah Yale Virginia EBACKS (15) .COLLEGE Ohio State Florida Clemson Colorado San Diego State Washington Alabama California Connecticut	Johns Island, S.C. Provo, UT St. Louis, Mo. Norfolk, Va. HOMETOWN Missouri City, Texas Bushnell, Fla. Atlanta, Ga Goodyear, Ariz. San Bernardino, Calif.	FA FA D6b FA D4b D1 D1 D2 D5 FA D4b FA
6249 0246789234	Taumoepenu, Pita (PS) Oluokun, Foyesade Reynolds, LaRoy NAME Sheffield, Kendall Neal, Keanu Terrell, A.J. Oliver, Isaiah Kazee, Damontae (IR) Miller, Jordan (IR) Carter, Shyheim (PS) Hawkins, Jaylinn Wreh-Wilson, Blidi	LB LB CB CB S CB CB DB S CB CB	6-1 6-2 6-1 5-10 6-0 6-1 6-2 6-0 6-1 6-1 5-11	245 215 243 WT. 212 211 195 210 174 190 191 208 190 205	26 25 30 EFEN 24 25 22 24 27 23 23 23 23 29	5 3 8 8 8 8 1SIV 2 5 R 3 4 2 R R 7 7	Newberry Utah Yale Virginia EBACKS (15) COLLEGE Ohio State Florida Clemson Colorado San Diego State Washington Alabama California Connecticut Michigan State	Johns Island, S.C. Provo, UT St. Louis, Mo. Norfolk, Va. HOMETOWN Missouri City, Texas Bushnell, Fla. Atlanta, Ga Goodyear, Ariz. San Bernardino, Calif. Oceanside, Calif. Buena Park, Calif. Malden, Mass.	HOW ACD D4a D1 D1 D2 D5 FA D4b D1 D1 D1 D2 D5 D5 FA D4b D1 D1 D1 D1 D2 D5
6249	Taumoepenu, Pita (PS) Oluokun, Foyesade Reynolds, LaRoy NAME Sheffield, Kendall Neal, Keanu Terrell, A.I. Oliver, Isaiah Kazee, Damontae (IR) Miller, Jordan (IR) Hawkins, Jaylinn Wreh-Wilson, Bildi Dennard, Darqueze Allen, Ricardo	LB LB CB S CB CB CB CB CB CB CB	6-1 6-2 6-1 5-10 6-0 6-1 6-2 6-0 6-1 6-1 5-11 5-9	245 215 243 D WT. 212 211 195 210 174 190 191 208 190 205 186	26 25 30 EFEN AGE 24 25 22 24 27 23 23 30 29 28	5 3 8 8 8 1SIV 2 5 R 3 4 2 R R 7 7	Newberry Utah Yale Virginia EBACKS (15) COLLEGE Ohio State Florida Clemson Colorado Colorado San Diego State Washington Alabama California Connecticut Michigan State Purdue	Johns Island, S.C. Provo, UT St. Louis, Mo. Norfolk, Va. HOMETOWN Missouri City, Texas Bushnell, Fla. Atlanta, Ga Goodyear, Ariz. San Bernardino, Calif. Oceanside, Calif. Buena Park, Calif. Malden, Mass. Dry Branch, Ga. Daytona Beach, Fla.	FA FA D6bb FA HOW AC D4a D1 D1' D2 D5 FA D4b FA D1b3
6249	Taumoepenu, Pita (PS) Oluokun, Foyesade Reynolds, LaRoy NAME Sheffield, Kendall Neal, Keanu Terrell, A.J. Oliver, Isaiah Kazee, Damontae (IR) Miller, Jordan (IR) Carter, Shybeim (PS) Hawkins, Jaylinn Wreh-Wilson, Bildi Dennard, Darqueze Allen, Ricardo Green, T.J. (PS)	LB LB CB S CB CB CB CB CB CB CB	6-1 6-2 6-1 5-10 6-0 6-1 6-2 6-1 6-1 5-11 5-9 6-3	245 215 243 D WT. 212 211 195 210 174 190 191 208 190 205 186	26 25 30 EFEN 24 25 22 24 27 23 23 23 23 29	5 3 8 8 8 8 1SIV 2 5 R 3 4 2 R R 7 7	Newberry Utah Yale Virginia EBACKS (15) COLLEGE Ohio State Florida Clemson Colorado Colorado California Connecticut Michigan State Purdue Clemson	Johns Island, S.C. Provo, UT St. Louis, Mo. Norfolk, Va. HOMETOWN Missouri City, Texas Bushnell, Fla. Atlanta, Ga Goodyear, Ariz. San Bernardino, Calif. Oceanside, Calif. Buena Park, Calif. Malden, Mass. Daytona Beach, Fla. Daytona Beach, Fla. Sylacauga, Ala.	FA FA D6bb FA PA
6249	Taumoepenu, Pita (PS) Oluokun, Foyesade Reynolds, LaRoy NAME Sheffield, Kendall Neal, Keanu Terrell, A.J. Oliver, Isaiah Kazee, Damontae (IR) Miller, Jordan (IR) Carter, Shyheim (PS) Hawkins, Jaylinn Wreh-Wilson, Blidi Dennard, Darqueze Allen, Ricardo Green, T.J. (PS) Neasman, Sharrod Abrams Jr., Delrick (PS)	POS CB CB CB CB CB CB CB CB CB CB CB CB CB	6-1 6-2 6-1 5-10 6-0 6-1 6-2 6-0 6-1 5-11 5-9 6-3 6-0 6-3	245 215 243 D WT 212 211 195 210 174 190 205 186 215 198 185	26 25 30 EFEN 24 25 22 24 27 23 23 23 30 29 28 25 29 23	5 3 8 8 ISIV 2 5 R 3 4 2 R R 7 7 6 3 5 R	Newberry Utah Yale Virginia EBACKS (15) COLLEGE Ohio State Florida Clemson Colorado San Diego State Washington Alabama California Connecticut Michigan State Purdue Clemson Florida Atlantic Colorado	Johns Island, S.C. Provo, UT St. Louis, Mo. Norfolk, Va. HOMETOWN Missouri City, Texas Bushnell, Fla. Atlanta, Ga Goodyear, Ariz. San Bernardino, Calif. Oceanside, Calif. Buena Park, Calif. Malden, Mass. Daytona Beach, Fla. Daytona Beach, Fla. Palmetto, Fla. Angie, La.	FA FA D6bb FA TA
6249	Taumoepenu, Pita (PS) Oluokun, Foyesade Reynolds, LaRoy NAME Sheffield, Kendall Neal, Keanu Terrell, A.I. Oliver, Isaiah Kazee, Damontae (IR) Miller, Jordan (IR) Carter, Shyheim (PS) Hawkins, Jaylinn Wreh-Wilson, Bildi Dennard, Darqueze Allen, Ricardo Green, T.J. (PS) Neasman, Sharrod	POS CB CB CB CB CB CB CB CB CB CB CB CB CB	6-1 6-2 6-1 5-10 6-0 6-1 6-2 6-0 6-1 5-11 5-9 6-3 6-0	245 215 243 D 212 211 195 210 174 190 205 186 215 198 185 190	26 25 30 EFEN 24 25 22 24 27 23 23 23 30 29 28 25 29 28 25 29 22 23 23 25 29 28 25 29 29 20 20 20 20 20 20 20 20 20 20 20 20 20	5 3 8 8 8 8 2 5 R 3 4 2 R R 7 7 6 3 5 R R R R R	Newberry Utah Yale Virginia EBACKS (15) COLLEGE Ohio State Florida Clemson Colorado San Diego State Washington Alabama California Connecticut Michigan State Purdue Clemson Florida Atlantic Colorado Wyoming	Johns Island, S.C. Provo, UT St. Louis, Mo. Norfolk, Va. HOMETOWN Missouri City, Texas Bushnell, Fla. Atlanta, Ga Goodyear, Ariz. San Bernardino, Calif. Oceanside, Calif. Malden, Mass. Dry Branch, Ga. Daytona Beach, Fla. Sylacauga, Ala. Palmetto, Fla.	FA FA D6bb FA TA
6249	Taumoepenu, Pita (PS) Oluokun, Foyesade Reynolds, LaRoy NAME Sheffield, Kendall Neal, Keanu Terrell, A.J. Oliver, Isaiah Kazee, Damontae (IR) Miller, Jordan (IR) Carter, Shyheim (PS) Hawkins, Jaylinn Wreh-Wilson, Bildi Dennard, Darqueze Allen, Ricardo Green, T.J. (PS) Neasman, Sharrod Abrams Jr., Delrick (PS) Hall, Tyler	LB LB LB CB S CB CB S CB	6-1 6-2 6-1 5-10 6-0 6-1 6-2 6-0 6-1 6-1 5-11 5-9 6-3 6-3 5-9	245 215 243 D 212 211 195 210 174 190 205 186 215 198 189 190	26 25 30 EFEN 24 25 22 24 27 23 23 23 29 28 25 29 22 29 22 29 27 29 29 29 29 29 29 29 29 29 29 29 29 29	5 3 8 8 8 1 5 7 6 3 5 8 7 7 6 3 5 8 8 7 7 7 6 8 8 8 8 8 8 8 8 8 8 8 8 8 8	Newberry Utah Yale Virginia EBACKS (15) COLLEGE Ohio State Florida Clemson Colorado San Diego State Washington Alabama California Connecticut Michigan State Purdue Clemson Florida Atlantic Colorado Wyoming VELINE (12)	Johns Island, S.C. Provo, UT St. Louis, Mo. Norfolk, Va. HOMETOWN Missouri City, Texas Bushnell, Fla. Atlanta, Ga Goodyear, Ariz. San Bernardino, Calif. Oceanside, Calif. Malden, Mass. Dry Branch, Ga. Daytona Beach, Fla. Sylacauga, Ala. Palmetto, Fla. Angie, La. Hawthorne, Calif.	FA FA D6bb FA D6bb FA D6bb FA D1 D1 D1 D5b FA D1 D5a FA CFA CFA
6 2 4 9 0 0 2 4 6 7 8 9 1 1 2 4	Taumoepenu, Pita (PS) Oliuokun, Foyesade Reynolds, LaRoy NAME Sheffield, Kendall Neal, Keanu Terrell, A.J. Oliver, Isaiah Kazee, Damontae (IR) Miller, Jordan (IR) Carter, Shyheim (PS) Hawkins, Jaylinn Wreh-Wilson, Bildi Dennard, Darqueze Allen, Ricardo Green, T.J. (PS) Neasman, Sharrod Abrams Jr., Delrick (PS) Hall, Tyler	LB LB LB CB S CB CB S CB	6-1 6-2 6-1 5-10 6-0 6-1 6-0 6-1 6-1 5-11 5-9 6-3 6-0 6-3 5-9	245 215 243 D WT. 212 210 174 190 205 186 215 198 185 190 WT.	26 25 30 EFEN 24 27 23 23 23 29 28 25 29 23 22 29 23 25 29 28 25 29 29 20 20 20 20 20 20 20 20 20 20 20 20 20	5 3 8 8 8 1SIV 2 5 R 3 4 2 R 7 7 6 3 5 R R 7 7 6 8 8 8 8 8 8 8 8 8 8 8 8 8 8 8 8 8	Newberry Utah Yale Virginia EBACKS (15) COLLEGE Ohio State Florida Clemson Colorado San Diego State Washington Alabama California Connecticut Michigan State Purdue Clemson Florida Atlantic Colorado Wyoming VE LINE (12)	Johns Island, S.C. Provo, UT St. Louis, Mo. Norfolk, Va. HOMETOWN Missouri City, Texas Bushnell, Fla. Atlanta, Ga Goodyear, Ariz. San Bernardino, Calif. Oceanside, Calif. Buena Park, Calif. Malden, Mass. Daytona Beach, Fla. Daytona Beach, Fla. Palmetto, Fla. Angie, La. Hawthorne, Calif. HOMETOWN	FA FA D6bb FA D6bb FA D6bb FA D1 D1 D1 D2 D55 D5 FA D1 D5a FA CFA CFA CFA HOW AC
6249 024678923479124 00	Taumoepenu, Pita (PS) Oluokun, Foyesade Reynolds, LaRoy NAME Sheffield, Kendall Neal, Keanu Terrell, A.I. Oliver, Isaiah Kazeo, Damontae (IR) Miller, Jordan (IR) Carter, Shyheim (PS) Hawkins, Jaylinn Wreh-Wilson, Bildi Dennard, Darqueze Allen, Ricardo Green, T.J. (PS) Neasman, Sharrod Abrams Jr., Delrick (PS) Hall, Tyler NAME Cominsky, John	LB LB LB POS CB	6-1 6-2 6-1 5-10 6-0 6-1 6-2 6-0 6-1 6-1 5-11 5-9 6-3 6-3 5-9	245 215 243 D WT. 212 210 174 190 205 186 215 198 185 190 WT. 285	26 25 30 EFEN 24 25 22 24 27 23 23 29 28 25 29 23 22 29 23 25 29 24 25 27 28 27 28 29 29 29 29 29 29 29 29 29 29 29 29 29	5 3 8 8 8 1 5 7 6 3 5 8 7 7 6 3 5 8 8 7 7 7 6 8 8 8 8 8 8 8 8 8 8 8 8 8 8	Newberry Utah Yale Virginia EBACKS (15) .COLLEGE Ohio State Florida Clemson Colorado San Diego State Washington Alabama California Connecticut Michigan State Purdue Clemson Colorado Wyoming VE LINE (12) .COLLEGE Charleston (W. Va.)	Johns Island, S.C. Provo, UT St. Louis, Mo. Norfolk, Va. HOMETOWN Missouri City, Texas Bushnell, Fla. Atlanta, Ga Goodyear, Ariz. San Bernardino, Calif. Oceanside, Calif. Buena Park, Calif. Malden, Mass. Daytona Beach, Fla. Daytona Beach, Fla. Palmetto, Fla. Angie, La. Hawthorne, Calif. HOMETOWN	FA A FA A PA A PA A PA PA PA PA PA PA PA PA PA
6249	Taumoepenu, Pita (PS) Oliuokun, Foyesade Reynolds, LaRoy NAME Sheffield, Kendall Neal, Keanu Terrell, A.J. Oliver, Isaiah Kazee, Damontae (IR) Miller, Jordan (IR) Carter, Shyheim (PS) Hawkins, Jaylinn Wreh-Wilson, Blidi Dennard, Darqueze Allen, Ricardo Green, T.J. (PS) Neasman, Sharrod Abrams Ir., Delrick (PS) Hall, Tyler NAME Cominsky, John Means, Steven	LB LB LB LB CB S CB CB S CB	6-1 6-2 6-1 5-10 6-0 6-1 6-1 5-11 5-19 6-3 5-9 HT. 6-5 6-3 6-3 6-3	245 215 243 D WT 212 211 195 210 174 190 205 186 215 198 185 190 WT 285 263 255	26 25 30 EFEN AGE 24 25 22 24 27 23 23 23 30 29 28 25 29 23 22 24 25 26 27 27 28 29 29 20 20 20 20 20 20 20 20 20 20 20 20 20	5 3 8 8 SIV EXP 2 5 R R 7 7 6 3 5 R R R SIV EXP 2 5 6	Newberry Utah Yale Virginia EBACKS (15) .COLLEGE Ohio State Florida Clemson Colorado San Diego State Washington Alabama California Connecticut Michigan State Purdue Clemson Colorado Wyoming VELINE (12) .COLLEGE Charleston (W. Va.) Buffalo Florida	Johns Island, S.C. Provo, UT St. Louis, Mo. Norfolk, Va. HOMETOWN Missouri City, Texas Bushnell, Fla. Atlanta, Ga Goodyear, Ariz. San Bernardino, Calif. Caenside, Calif. Buena Park, Calif. Malden, Mass. Dry Branch, Ga. Daytona Beach, Fla. Sylacauga, Ala. Palmetto, Fla. Angie, La. Hawthorne, Calif. HoMETOWN Baberton, Ohio	FA F
6249 00246789234791224	Taumoepenu, Pita (PS) Oliuokun, Foyesade Reynolds, LaRoy NAME Sheffield, Kendall Neal, Keanu Terrell, A.J. Oliver, Isalah Kazee, Damontae (IR) Miller, Jordan (IR) Carter, Shyheim (PS) Hawkins, Jaylinn Wreh-Wilson, Bildi Dennard, Darqueze Allen, Ricardo Green, T.J. (PS) Neasman, Sharrod Abrams Jr., Delrick (PS) Hall, Tyler NAME Cominsky, John Means, Steven Fowler Jr., Dante (R/C19) Slayton, Chris (PS)	LB LB LB CB S CB CB S CB CB CB CB DE CB CB DE	6-1 6-2 6-1 5-10 6-0 6-1 6-1 6-1 5-11 5-9 6-3 6-3 6-3 6-3 6-3 6-4	245 215 243 D WT 212 211 195 210 174 191 208 190 205 186 215 198 199 205 215 199 205 215 215 219 219 219 219 219 219 219 219 219 219	26 25 30 EFEN 24 25 22 24 27 23 23 23 29 28 25 29 28 25 29 28 25 29 28 25 29 28 25 29 20 20 20 20 20 20 20 20 20 20 20 20 20	5 3 8 8 SIV EXP 2 5 R 3 4 2 R R 7 7 7 6 3 5 R R R 1 1 1 1 1 1 1 1 1 1 1 1 1 1 1 1	Newberry Utah Yale Virginia EBACKS (15) COLLEGE Ohio State Florida Clemson Colorado San Diego State Washington Alabama California Connecticut Michigan State Purdue Clemson Florida Atlantic Colorado Wyoming VELINE (12) .COLLEGE Charleston (W. Va.) Buffalo Florida Syracuse	Johns Island, S.C. Provo, UT St. Louis, Mo. Norfolk, Va. HOMETOWN Missourf City, Texas Bushnell, Fla. Atlanta, Ga Goodyear, Ariz. San Bernardino, Calif. Oceanside, Calif. Malden, Mass. Dry Branch, Ga. Buena Park, Calif. Malden, Mass. Dry Branch, Ga. Baylacauga, Ala. Palmetto, Fla. Angie, La. Hawthorne, Calif. HOMETOWN Baberton, Ohio Buffalo, N.Y. St. Petersburg, Fla.	FA F
6249 0024678923479124 0056990	Taumoepenu, Pita (PS) Oluokun, Foyesade Reynolds, LaRoy NAME Sheffield, Kendall Neal, Keanu Terrell, A.J. Oliver, Isaiah Kazee, Damontae (IR) Miller, Jordan (IR) Carter, Shyheim (PS) Hawkins, Jaylinn Wreh-Wilson, Bildi Dennard, Darqueze Allen, Ricardo Green, T.J. (PS) Neasman, Sharrod Abrams Jr., Delrick (PS) Hall, Tyler NAME Cominsky, John Means, Steven Fowler Jr., Dante (R/C19) Slayton, Chris (PS) Slayton, Chris (PS)	LB LB LB CB S CB CB S CB	6-1 6-2 6-1 5-10 6-0 6-1 6-1 6-1 5-11 5-9 6-3 5-9 HT. 6-5 6-3 6-3 6-3 6-4 6-3	245 215 243 D WT 212 211 195 210 174 190 205 186 215 190 WT 285 325 309 278	26 25 30 EFEN AGE 24 25 22 24 27 23 23 23 29 28 25 29 23 22 24 27 23 23 29 28 25 29 24 27 27 28 29 29 29 29 29 29 29 29 29 29 29 29 29	5 3 8 8 8 1SIV 2 5 R 8 7 7 6 3 5 R R R 7 7 6 3 5 1 8 1 8 1 8 1 8 1 8 1 8 1 8 1 8 1 8 1	Newberry Utah Yale Virginia EBACKS (15)OOLLEGE Ohio State Florida Clemson Colorado San Diego State Washington Alabama California Connecticut Michigan State Purdue Clemson Florida Atlantic Colorado Wyoming VELINE (12) COLLEGE Charleston (W. Va.) Buffalo Florida Syracuse Auburn	Johns Island, S.C. Provo, UT St. Louis, Mo. Norfolk, Va. HOMETOWN Missouri City, Texas Bushnell, Fla. Atlanta, Ga Goodyear, Ariz. San Bernardino, Calif. Buena Park, Calif. Malden, Mass. Daytona Beach, Fla. Daytona Beach, Fla. Sylacauga, Ala. Palmetto, Fla. Angie, La. Hometown Baberton, Ohio Buffalo, N.Y. St. Petersburg, Fla. Greenville, Ala.	FAA D6b FA D4a D4a D1 D2 D5 FA
6249 024678923479124 0056901	Taumoepenu, Pita (PS) Oluokun, Foyesade Reynolds, LaRoy **NAME Sheffield, Kendall Neal, Keanu Terrell, A.J. Oliver, Isaiah Kazee, Damontae (IR) Miller, Jordan (IR) Carter, Shyheim (PS) Hawkins, Jaylinn Wreh-Wilson, Bildi Dennard, Darqueze Allen, Ricardo Green, T.J. (PS) Neasman, Sharrod Abrams Jr., Delrick (PS) Hall, Tyler **NAME** Cominsky, John Means, Steven Fowler Jr., Dante (R/C19) Slayton, Chris (PS) Davidson, Marlon Tuioti-Mariner, Jacob	LB LB LB CB S CB CB S CB CB CB DE CB DE	6-1 6-2 6-1 5-10 6-0 6-1 6-0 6-1 6-1 5-11 6-2 6-3 6-3 6-3 6-3 6-3 6-3 6-3 6-3 6-3 6-3	245 215 243 D WT 212 211 195 210 174 190 191 208 190 205 198 185 190 WT 285 263 253 278 278 278 278 278 278 278 278 278 278	26 25 30 EFEN 24 25 22 24 27 23 23 23 23 29 29 23 22 29 24 27 28 29 29 29 20 20 20 20 20 20 20 20 20 20 20 20 20	5 3 8 8 SIV EXP 2 5 R 3 4 2 R R 7 7 7 6 3 5 R R R 1 1 1 1 1 1 1 1 1 1 1 1 1 1 1 1	Newberry Utah Yale Virginia EBACKS (15) COLLEGE Ohio State Florida Clemson Colorado San Diego State Washington Alabama California Connecticut Michigan State Purdue Clemson Florida Atlantic Colorado Wyoming VELINE (12) COLLEGE Charleston (W. Va.) Buffalo Syracuse Auburn UCLA	Johns Island, S.C. Provo, UT St. Louis, Mo. Norfolk, Va. HOMETOWN Missouri City, Texas Bushnell, Fla. Atlanta, Ga Goodyear, Ariz. San Bernardino, Calif. Oceanside, Calif. Malden, Mass. Dry Branch, Ga. Daytona Beach, Fla. Sylacauga, Ala. Palmetto, Fla. Angie, La. Hawthorne, Calif. HOMETOWN Baberton, Ohio Buffalo, N.Y. St. Petersburg, Fla. Greenville, Ala. Corona, Calif.	FA A D6b FA D4a D11 D1 D5a FA D4b FA D4b FA CFA CFA CFA D2 D5 FA CFA CFA CFA PA D5 FA CFA CFA CFA PA D5 FA FA PA
6249 024678923479124 00569012	Taumoepenu, Pita (PS) Oluokun, Foyesade Reynolds, LaRoy **NAME Sheffield, Kendall Neal, Keanu Terrell, A.J. Oliver, Isaiah Kazee, Damontae (IR) Miller, Jordan (IR) Carter, Shyheim (PS) Hawkins, Jaylinn Wreh-Wilson, Bildi Dennard, Darqueze Allen, Ricardo Green, T.J. (PS) Neasman, Sharrod Abrams Jr., Delrick (PS) Hall, Tyler **NAME** Cominsky, John Means, Steven Fowler Jr., Dante (R/C19) Slayton, Chris (PS) Davidson, Marlon Tuioti-Mariner, Jacob Harris, Charles Bailey, Allen	LB LB LB CB S CB S CB DB S CB DE	6-1 6-2 6-1 HT. 5-10 6-0 6-1 6-1 6-2 6-0 6-1 5-11 5-9 6-3 6-3 6-3 6-4 6-3 6-3 6-3 6-3 6-3 6-3 6-3	245 215 243 D WT 212 211 195 210 174 190 205 186 215 198 189 190 205 186 215 285 263 255 309 278 285 228 228 228 228 228 228 228 228 22	26 25 30 EFEN 24 25 22 24 27 23 23 23 23 29 28 25 29 23 22 23 23 23 23 23 23 23 23 23 23 23	5 3 3 8 4 2 R R 7 7 7 6 3 5 R R R SINSI EXP	Newberry Utah Yale Virginia EBACKS (15) COLLEGE Ohio State Florida Clemson Colorado San Diego State Washington Alabama California Connecticut Michigan State Purdue Clemson Florida Atlantic Colorado Wyoming VELINE (12) COLLEGE Charleston (W. Va.) Buffalo Florida Syracuse Auburn UCLA Missouri	Johns Island, S.C. Provo, UT St. Louis, Mo. Norfolk, Va. HOMETOWN Missouri City, Texas Bushnell, Fla. Atlanta, Ga Goodyear, Ariz. San Bernardino, Calif. Buena Park, Calif. Malden, Mass. Daytona Beach, Fla. Daytona Beach, Fla. Sylacauga, Ala. Palmetto, Fla. Angie, La. Hometown Baberton, Ohio Buffalo, N.Y. St. Petersburg, Fla. Greenville, Ala.	FA A D6b FA D4a D11 D1 D2 D5 FA A D1b FA A D1 D5 FA A D1 D5 FA A D1 D5a FA A CFA CFA CFA CFA CFA FA F
6249	Taumoepenu, Pita (PS) Oliuokun, Foyesade Reynolds, LaRoy NAME Sheffield, Kendall Neal, Keanu Terrell, A.J. Oliver, Isaiah Kazee, Damontae (IR) Miller, Jordan (IR) Carter, Shyheim (PS) Hawkins, Jaylinn Wreh-Wilson, Bildi Dennard, Darqueze Allen, Ricardo Green, T.J. (PS) Neasman, Sharrod Abrams Ir., Delrick (PS) Hall, Tyler NAME Cominsky, John Means, Steven Fowler Jr., Dante (R/C19) Slayton, Chris (PS) Davidson, Marlon Tuioti-Mariner, Jacob Harris, Charles Bailey, Allen Senat, Deadrin	LB LB LB LB CB S CB CB S CB CB DE	6-1 6-2 6-1 HT. 5-10 6-0 6-0 6-1 6-0 5-11 6-2 6-0 6-3 5-9 HT. 6-5 6-3 6-3 6-4 6-3 6-2 6-3 6-1	245 215 243 D WT 212 211 195 210 174 190 205 186 215 198 185 190 WT 285 225 309 278 285 225 309 225 309 225 309 225 309 225 309 309 309 309 309 309 309 309 309 309	26 25 30 EFEN AGE 24 27 23 23 23 30 29 28 25 29 23 22 24 27 27 28 29 29 29 29 29 29 29 29 29 29 29 29 29	5 3 3 8 ISIV EXP 2 5 R R R 7 7 6 3 5 R R R P 2 5 6 1 R 2 4 10 3	Newberry Utah Yale Virginia EBACKS (15) COLLEGE Ohio State Florida Clemson Colorado San Diego State Washington Alabama California Connecticut Michigan State Purdue Clemson Florida Atlantic Colorado Wyoming VE LINE (12) COLLEGE Charleston (W. Va.) Buffalo Florida Syracuse Auburn UCLA Missouri Mismi (Fla.) South Florida	Johns Island, S.C. Provo, UT St. Louis, Mo. Norfolk, Va. HOMETOWN Missouri City, Texas Bushnell, Fla. Atlanta, Ga Goodyear, Ariz. San Bernardino, Calif. Oceanside, Calif. Buena Park, Calif. Malden, Mass. Daytona Beach, Fla. Sylacauga, Ala. Palmetto, Fla. Angie, La. Hawthorne, Calif. HOMETOWN Baberton, Ohio Buffalo, NY, St. Petersburg, Fla. Greenville, Ala. Corona, Calif. Kansas City, Mo. Sapelo Island, Ga. Immokalee, Fla.	FAA D6b FA D10
6249	Taumoepenu, Pita (PS) Oluokun, Foyesade Reynolds, LaRoy **NAME Sheffield, Kendall Neal, Keanu Terrell, A.J. Oliver, Isaiah Kazee, Damontae (IR) Miller, Jordan (IR) Carter, Shyheim (PS) Hawkins, Jaylinn Wreh-Wilson, Bildi Dennard, Darqueze Allen, Ricardo Green, T.J. (PS) Neasman, Sharrod Abrams Jr., Delrick (PS) Hall, Tyler **NAME** Cominsky, John Means, Steven Fowler Jr., Dante (R/C19) Slayton, Chris (PS) Davidson, Marlon Tuioti-Mariner, Jacob Harris, Charles Bailey, Allen Senat, Deadrin Edwards, Austin (PS)	LB LB LB LB CB S CB CB S CB CB S CB	6-1 6-2 6-1 HT. 5-10 6-1 6-0 6-1 6-1 5-11 5-11 5-9 6-3 6-3 6-3 6-3 6-3 6-3 6-3 6-3	245 215 243 D WT. 212 1195 210 174 190 205 186 190 205 188 190 205 205 205 205 205 205 205 205 205 20	26 25 30 EFEN 24 25 22 24 27 23 23 23 23 29 28 25 29 23 22 24 30 26 26 27 27 28 29 29 20 20 20 20 20 20 20 20 20 20 20 20 20	5 3 3 8 ISIV EXP 2 5 R 3 4 2 R R 7 7 6 3 5 R R EXP 2 5 6 1 R 2 4 10 3 R	Newberry Utah Yale Virginia EBACKS (15) .COLLEGE Ohio State Florida Clemson Colorado San Diego State Washington Alabama California Connecticut Michigan State Purdue Clemson Florida Atlantic Colorado Wyoming VELINE (12) .COLLEGE Charleston (W. Va.) Buffalo Florida Syracuse Auburn UCLA Missouri Miami (Fla.) South Florida Ferris State	Johns Island, S.C. Provo, UT St. Louis, Mo. Norfolk, Va. HOMETOWN Missouri City, Texas Bushnell, Fla. Atlanta, Ga Goodyear, Ariz. San Bernardino, Calif. Oceanside, Calif. Buena Park, Calif. Malden, Mass. Dry Branch, Ga. Daytona Beach, Fla. Sylacauga, Ala. Palmetto, Fla. Angie, La. Hawthorne, Calif. HOMETOWN Baberton, Ohio Buffalo, N.Y. St. Petersburg, Fla. Greenville, Ala. Corona, Calif. Kansas City, Mo. Sapelo Island, Ga. Immokalee, Fla. Lansing, Mich.	FA F
6249	Taumoepenu, Pita (PS) Oliuokun, Foyesade Reynolds, LaRoy NAME Sheffield, Kendall Neal, Keanu Terrell, A.J. Oliver, Isaiah Kazee, Damontae (IR) Miller, Jordan (IR) Carter, Shyheim (PS) Hawkins, Jaylinn Wreh-Wilson, Blidi Dennard, Darqueze Allen, Ricardo Green, T.J. (PS) Neasman, Sharrod Abrams Ir., Delrick (PS) Hall, Tyler NAME Cominsky, John Means, Steven Fowler Jr., Dante (R/C19) Slayton, Chris (PS) Davidson, Marlon Tuioti-Mariner, Jacob Harris, Charles Bailey, Allen Senat, Deadrin Edwards, Austin (PS) Davison, Tyleler	LB LB LB LB CB S CB CB S CB CB S CB	6-1 6-2 6-1 5-10 6-1 6-0 6-1 6-1 5-11 5-1-1 6-3 6-3 6-3 6-3 6-3 6-3 6-3 6-3 6-3 6-3	245 215 243 D WT. 212 1195 210 174 190 205 186 190 205 188 190 205 205 205 205 205 205 205 205 205 20	26 25 30 EFEN 24 25 22 24 27 23 23 23 23 29 28 25 29 23 22 24 25 27 28 29 29 21 20 20 20 20 20 20 20 20 20 20 20 20 20	5 3 3 8 ISIV EXP 2 5 R R R 7 7 6 3 5 R R R P 2 5 6 1 R 2 4 10 3	Newberry Utah Yale Virginia EBACKS (15) COLLEGE Ohio State Florida Clemson Colorado San Diego State Washington Alabama California Connecticut Michigan State Purdue Clemson Florida Atlantic Colorado Wyoming VE LINE (12) COLLEGE Charleston (W. Va.) Buffalo Florida Syracuse Auburn UCLA Missouri Mismi (Fla.) South Florida	Johns Island, S.C. Provo, UT St. Louis, Mo. Norfolk, Va. HOMETOWN Missouri City, Texas Bushnell, Fla. Atlanta, Ga Goodyear, Ariz. San Bernardino, Calif. Oceanside, Calif. Buena Park, Calif. Malden, Mass. Daytona Beach, Fla. Sylacauga, Ala. Palmetto, Fla. Angie, La. Hawthorne, Calif. HOMETOWN Baberton, Ohio Buffalo, NY, St. Petersburg, Fla. Greenville, Ala. Corona, Calif. Kansas City, Mo. Sapelo Island, Ga. Immokalee, Fla. Lansing, Mich.	FA F
6249	Taumoepenu, Pita (PS) Oluokun, Foyesade Reynolds, LaRoy **NAME Sheffield, Kendall Neal, Keanu Terrell, A.J. Oliver, Isaiah Kazee, Damontae (IR) Miller, Jordan (IR) Carter, Shyheim (PS) Hawkins, Jaylinn Wreh-Wilson, Bildi Dennard, Darqueze Allen, Ricardo Green, T.J. (PS) Neasman, Sharrod Abrams Jr., Delrick (PS) Hall, Tyler **NAME** Cominsky, John Means, Steven Fowler Jr., Dante (R/C19) Slayton, Chris (PS) Davidson, Marlon Tuioti-Mariner, Jacob Harris, Charles Bailey, Allen Senat, Deadrin Edwards, Austin (PS)	LB LB LB LB S CB CB S CB CB S CB CB DE	6-1 6-2 6-1 5-10 6-1 6-0 6-1 6-1 5-11 5-1-1 6-3 6-3 6-3 6-3 6-3 6-3 6-3 6-3 6-3 6-3	245 215 243 D WT 2211 195 210 191 208 190 205 186 215 198 189 255 309 255 309 288 305 255 309 288 305 309 288 305 309 309 309 309 309 309 309 309 309 309	26 25 30 EFEN 24 27 23 23 23 23 23 29 28 25 29 23 22 24 25 27 26 26 27 27 28 29 29 20 20 20 20 20 20 20 20 20 20 20 20 20	5 3 3 8 SIV EXP 2 5 R 3 4 2 R R 7 7 7 6 3 5 R R NSI EXP 2 5 6 1 R 2 4 10 3 R 6 6	Newberry Utah Yale Virginia EBACKS (15)OOLLEGE Ohio State Florida Clemson Colorado San Diego State Washington Alabama California Connecticut Michigan State Purdue Victorida Atlantic Colorado Wyoming VELINE (12) Collede Charleston (W. Va.) Buffalo Florida Syracuse Auburn UCLA Missouri Misani (Fla.) South Florida Ferris State Fresno State Fresno State Clemson	Johns Island, S.C. Provo, UT St. Louis, Mo. Norfolk, Va. HOMETOWN Missouri City, Texas Bushnell, Fla. Atlanta, Ga Goodyear, Ariz. San Bernardino, Calif. Oceanside, Calif. Buena Park, Calif. Malden, Mass. Dry Branch, Ga. Daytona Beach, Fla. Sylacauga, Ala. Palmetto, Fla. Angie, La. Hawthorne, Calif. HOMETOWN Baberton, Ohio Buffalo, N.Y. St. Petersburg, Fla. Greenville, Ala. Corona, Calif. Kansas City, Mo. Sapelo Island, Ga. Immokalee, Fla. Lansing, Mich.	FAA D6b FA D10
6249	Taumoepenu, Pita (PS) Oliuokun, Foyesade Reynolds, LaRoy NAME Sheffield, Kendall Neal, Keanu Terrell, A.J. Oliver, Isaiah Kazee, Damontae (IR) Miller, Jordan (IR) Carter, Shyheim (PS) Hawkins, Jaylinn Wreh-Wilson, Blidi Dennard, Darqueze Allen, Ricardo Green, T.J. (PS) Neasman, Sharrod Abrams Ir., Delrick (PS) Hall, Tyler NAME Cominsky, John Means, Steven Fowler Jr., Dante (R/C19) Slayton, Chris (PS) Davidson, Marlon Tuioti-Mariner, Jacob Harris, Charles Bailey, Allen Senat, Deadrin Edwards, Austin (PS) Davison, Tyleler	LB LB LB CB CB S CB CB S CB CB S CB CB CB CB CB CB CB CB DE DE DE DT DT DT DE DT	6-1 6-2 6-1 HT. 5-10 6-0 6-1 6-0 6-1 5-11 5-9 6-3 6-3 6-4 6-3 6-2 6-0 6-1 6-5 6-2 6-1 6-5 6-2 6-2 6-2 6-2 6-2 6-2 6-2 6-2 6-2 6-2	245 215 243 D WT 211 195 210 191 208 190 205 186 215 190 WT 285 263 255 309 278 285 225 228 305 278 305 305 305	26 25 30 EFEN AGE 25 22 24 23 23 23 29 28 25 29 23 22 24 30 26 24 25 24 25 27 27 28 27 28 27 28 27 28 27 28 29 29 29 29 29 29 29 29 29 29 29 29 29	5 3 3 8 ISIV EXP 2 5 R 3 4 2 R R 7 7 7 6 3 5 R R NSI EXP 2 5 6 1 R 2 4 10 3 R 6 6	Newberry Utah Yale Vale Virginia EBACKS (15) COLLEGE Ohio State Florida Clemson Colorado San Diego State Washington Alabama California Connecticut Michigan State Purdue Clemson Florida Atlantic Colorado Wyoming VE LINE (12) COLLEGE Charleston (W. Va.) Buffalo Florida Syracuse Auburn UCLA Missouri Miami (Fla.) South Florida Ferris State Fresso State Clemson LISTS (4)	Johns Island, S.C. Provo, UT St. Louis, Mo. Norfolk, Va. HOMETOWN Missouri City, Texas Bushnell, Fla. Atlanta, Ga Goodyear, Ariz. San Bernardino, Calif. Oceanside, Calif. Buena Park, Calif. Malden, Mass. Daytona Beach, Fla. Sylacauga, Ala. Palmetto, Fla. Angie, La. Hawthorne, Calif. HOMETOWN Baberton, Ohio Buffalo, NY, St. Petersburg, Fla. Greenville, Ala. Corona, Calif. Kansas City, Mo. Sapelo Island, Ga. Immokalee, Fla. Lansing, Mich.	FA A D6b FA D4a D11 D1 D2 D5 FA A D6b FA D1 D1 D5 FA A D1 D5a FA A CFA A CFA A CFA CFA CFA FA F
6249	Taumoepenu, Pita (PS) Oluokun, Foyesade Reynolds, LaRoy NAME Sheffield, Kendall Neal, Keanu Terrell, A.J. Oliver, Isaiah Kazee, Damontae (IR) Miller, Jordan (IR) Miller, Jordan (IR) Hawkins, Jaylinn Wreh-Wilson, Bildi Dennard, Darqueze Allen, Ricardo Green, T.J. (PS) Neasman, Sharrod Abrams Ir., Delrick (PS) Hall, Tyler NAME Cominsky, John Means, Steven Fowler Ir., Dante (R/C19) Slayton, Chris (PS) Davidson, Marlon Tuioti-Mariner, Jacob Harris, Charles Bailey, Allen Senat, Deadrin Senat, Grady NAME Senat, Grady Name Senat, Grady Name Senat, Deadrin Senat, Grady	LB LB LB CS CCB CCB CCB CCB CCB CCB CCB CCB CCB	6-1 6-2 6-1 HT. 5-10 6-0 6-0 6-1 6-1 5-11 5-9 6-3 6-3 6-3 6-2 6-3 6-2 6-0 6-1 6-5 6-2 6-0 HT.	245 215 243 D WT 212 211 195 210 174 190 205 186 215 198 185 190 WT 285 263 255 263 255 252 285 252 275 309 305 305 305 305 305 305 305 305 305 305	26 25 30 EFEN 24 25 22 24 27 23 23 30 29 28 25 29 23 22 29 23 22 24 25 27 23 23 23 25 29 28 29 29 29 29 29 29 29 29 29 29 29 29 29	5 3 3 8 SIV EXP 2 5 R 3 4 2 R R 7 7 6 3 5 R R R SIV EXP 2 5 6 1 R 2 4 10 3 R 6 6 EXP R	Newberry Utah Yale Virginia EBACKS (15) .COLLEGE Ohio State Florida Clemson Colorado San Diego State Washington Alabama California Connecticut Michigan State Purdue Clemson Colorado Wyoming VELINE (12) .COLLEGE Charleston (W. Va.) Buffalo Florida Atlantic Colorado Wyoming VELINE (12) .COLLEGE Fersin State Fresno State Fresno State Fresno State Clemson MISTS (4) .COLLEGE South Carolina	Johns Island, S.C. Provo, UT St. Louis, Mo. Norfolk, Va. HOMETOWN Missouri City, Texas Bushnell, Fla. Atlanta, Ga Goodyear, Ariz. San Bernardino, Calif. Buena Park, Calif. Malden, Mass. Dry Branch, Ga. Daytona Beach, Fla. Sylacauga, Ala. Palmetto, Fla. Angie, La. Hawthorne, Calif. HOMETOWN Baberton, Ohio Buffalo, N.Y. St. Petersburg, Fla. Greenville, Ala. Corona, Calif. Kansas City, Mo. Sapelo Island, Ga. Immokalee, Fla. Lansing, Mich. Scottsdale, Ariz. Conyers, Ga.	FA FA FA D4 D5 TR 120 (MI FA D2 CFA FA D2 CFA FA D5 D5 TR 120 (MI FA FA FA FA D5 D5 TR 120 (MI FA
6249	Taumoepenu, Pita (PS) Oliuokun, Foyesade Reynolds, LaRoy NAME Sheffield, Kendall Neal, Keanu Terrell, A.J. Oliver, Isaiah Kazee, Damontae (IR) Miller, Jordan (IR) Carter, Shyheim (PS) Hawkins, Jaylinn Wreh-Wilson, Blidi Dennard, Darqueze Allen, Ricardo Green, T.J. (PS) Neasman, Sharrod Abrams Ir., Delrick (PS) Hall, Tyler NAME Cominsky, John Means, Steven Fowler Jr., Dante (R/C19) Slayton, Chris (PS) Davidson, Marlon Tuioti-Mariner, Jacob Harris, Charles Bailey, Allen Senat, Deadrin Edwards, Austin (PS) Davison, Tyeler Jarrett, Grady NAME	LB LB LB LB S CB S CB S CB S CB DE CB DE	6-1 6-2 6-1 HT. 5-10 6-0 6-1 6-0 6-1 5-11 5-9 6-3 6-3 6-4 6-3 6-2 6-0 6-1 6-5 6-2 6-1 6-5 6-2 6-2 6-2 6-2 6-2 6-2 6-2 6-2 6-2 6-2	245 215 243 D WT 212 211 195 210 174 190 205 186 215 188 190 218 285 263 275 309 278 83 305 275 309 305	26 25 30 EFEN 24 25 22 24 27 23 30 29 28 25 29 23 22 24 30 29 28 25 29 23 22 24 25 27 28 29 29 29 20 20 20 20 20 20 20 20 20 20 20 20 20	5 3 3 8 ISIV EXP 2 5 R 3 4 2 R R 7 7 7 6 3 5 R R NSI EXP 2 5 6 1 R 2 4 10 3 R 6 6	Newberry Utah Yale Vale Virginia EBACKS (15) COLLEGE Ohio State Florida Clemson Colorado San Diego State Washington Alabama California Connecticut Michigan State Purdue Clemson Florida Atlantic Colorado Wyoming VE LINE (12) COLLEGE Charleston (W. Va.) Buffalo Florida Syracuse Auburn UCLA Missouri Miami (Fla.) South Florida Ferris State Fresso State Clemson LISTS (4)	Johns Island, S.C. Provo, UT St. Louis, Mo. Norfolk, Va. HOMETOWN Missouri City, Texas Bushnell, Fla. Atlanta, Ga Goodyear, Ariz. San Bernardino, Calif. Malden, Mass. Daytona Beach, Fla. Daytona Beach, Fla. Sylacauga, Ala, Palmetto, Fla. Angie, La. Hawthorne, Calif. Maderno, Calif. Molectown Baberton, Ohio Buffalo, Ny. St. Petersburg, Fla. Greenville, Ala. Corona, Calif. Kansas City, Mo. Sapelo Island, Ga. Lamsing, Mich. Scottsdale, Ariz. Conyers, Ga.	D22 FAA FAA D6bb FA HOW AC D4a D11 D12 D55 D5 FA A D6b FAA D10 D5a FAA CFA CFA CFA CFA CFA CFA CFA CFA D4b FAA FAA FAA FAA FAA FAA FAA FAA D22 FA FAA FA

ROSTER/DEPTH CHART

		(As of November 17, 2020)	
WR	11 Julio Jones	OFFENSE 13 Christian Blake	
LT	70 Jake Matthews	73 Matt Gono	
LG	77 James Carpenter	61 Matt Hennessy	
С	51 Alex Mack	65 Justin McCray	
RG	63 Chris Lindstrom		
RT	76 Kaleb McGary	75 John Wetzel	
TE	81 Hayden Hurst	87 Jaeden Graham	88 Luke Stocker
WR	83 Russell Gage	15 Brandon Powell	
WR	18 Calvin Ridley	17 Olamide Zaccheaus	
QB	2 Matt Ryan	8 Matt Schaub	
HB	21 Todd Gurley II	23 Brian Hill	25 Ito Smith
		30 Qadree Ollison	40 Keith Smith
		DEFENSE	
	02 Allan Dallan	92 Charles Harris	
DE	93 Allen Bailey	92 Charles Harris	
DE DT	97 Grady Jarrett	92 Charles Harris 90 Marlon Davidson	94 Deadrin Senat
	,		94 Deadrin Senat
DT	97 Grady Jarrett	90 Marlon Davidson	94 Deadrin Senat
DT DT	97 Grady Jarrett 96 Tyeler Davison	90 <u>Marlon Davidson</u> 50 John Cominsky 91 Jacob Tuioti-Mariner	94 Deadrin Senat 46 Edmond Robinson
DT DT DE	97 Grady Jarrett 96 Tyeler Davison 55 Steven Means 45 Deion Jones	90 Marlon Davidson 50 John Cominsky 91 Jacob Tuioti-Mariner 59 LaRoy Reynolds	
DT DT DE LB LB	97 Grady Jarrett 96 Tyeler Davison 55 Steven Means	90 <u>Marlon Davidson</u> 50 John Cominsky 91 Jacob Tuioti-Mariner	
DT DT DE LB LB CB	97 Grady Jarrett 96 Tyeler Davison 55 Steven Means 45 Deion Jones 54 Foyesade Oluokun 20 Kendall Sheffield	90 Marlon Davidson 50 John Cominsky 91 Jacob Tuioti-Mariner 59 LaRoy Reynolds 43 Mykal Walker 33 Blidi Wreh-Wilson	
DT DT DE LB LB CB	97 Grady Jarrett 96 Tyeler Davison 55 Steven Means 45 Deion Jones 54 Foyesade Oluokun 20 Kendall Sheffield 24 A.J. Terrell	90 Marlon Davidson 50 John Cominsky 91 Jacob Tuioti-Mariner 59 LaRoy Reynolds 43 Mykal Walker 33 Blidi Wreh-Wilson 34 Darqueze Dennard	
DT DE LB LB CB CB	97 Grady Jarrett 96 Tyeler Davison 55 Steven Means 45 Deion Jones 54 Foyesade Oluokun 20 Kendall Sheffield 24 A.J. Terrell 26 Isaiah Oliver	90 Marlon Davidson 50 John Cominsky 91 Jacob Tuioti-Mariner 59 LaRoy Reynolds 43 Mykal Walker 33 Blidi Wreh-Wilson 34 Darqueze Dennard 44 Tyler Hall	
DT DE LB LB CB CB CB	97 Grady Jarrett 96 Tyeler Davison 55 Steven Means 45 Deion Jones 54 Foyesade Oluokun 20 Kendall Sheffield 24 A.J. Terrell 26 Isaiah Oliver 37 Ricardo Allen	90 Marlon Davidson 50 John Cominsky 91 Jacob Tuioti-Mariner 59 LaRoy Reynolds 43 Mykal Walker 33 Blidi Wreh-Wilson 34 Darqueze Dennard 44 Tyler Hall 41 Sharrod Neasman	
DT DE LB LB CB CB	97 Grady Jarrett 96 Tyeler Davison 55 Steven Means 45 Deion Jones 54 Foyesade Oluokun 20 Kendall Sheffield 24 A.J. Terrell 26 Isaiah Oliver	90 Marlon Davidson 50 John Cominsky 91 Jacob Tuioti-Mariner 59 LaRoy Reynolds 43 Mykal Walker 33 Blidi Wreh-Wilson 34 Darqueze Dennard 44 Tyler Hall	
DT DE LB LB CB CB CB	97 Grady Jarrett 96 Tyeler Davison 55 Steven Means 45 Deion Jones 54 Foyesade Oluokun 20 Kendall Sheffield 24 A.J. Terrell 26 Isaiah Oliver 37 Ricardo Allen	90 Marlon Davidson 50 John Cominsky 91 Jacob Tuioti-Mariner 59 LaRoy Reynolds 43 Mykal Walker 33 Blidi Wreh-Wilson 34 Darqueze Dennard 44 Tyler Hall 41 Sharrod Neasman	

Р	4 Sterling Hofrichter
LS	47 Josh Harris
KO	7 Younghoe Koo
KR	15 Brandon Powell
PR	15 Brandon Powell

	PRONUNCIA	ATION GUIDE	
Darqueze Dennard	dar-KWEZ deh-NARD	Deadrin Senat deed-RIN / SEN-N	10T
Matt Gono	Go-know	Ito Smith E-	-toe
Todd Gurley II	GUR-lee	A.J. Terrell teh-Ri	EHL
Younghoe Koo	young-way / Coo	Jacob Tuioti-Mariner two-ee-oh-	-tee
Sharrod Neasman	shu-ROD / niece-man	Blidi Wreh-Wilson BLEED-ee / ray-wil	son
Qadree Ollison	qua-DREE / all-eh-son	Olamide Zaccheaus Oh-llama-day / zah-KEY	′-us
Favorada Olyakun	EOV ob so doy / ob LOLL a son		

ROSTER/PRONUNCIATIONS

FALCONS PRONUNCIATIONS SAINTS PRONUNCIATIONS Darqueze Dennard dar-KWEZ deh-NARD Alex Anzalone anne-zuh-LOAN-ee Matt Gono Go-know Terron Armstead ter-RON Marquez Callaway mar-QWEZ Younghoe Kooyoung-way / Coo Deonte Harris dee-ON-tav Qadree Ollison qua-DREE / all-eh-son Alvin Kamara Kuh-MARE-Uh Foyesade Oluokun FOY-eh-sa-day / oh-LOU-a-con Andrus Peat an-druss pete Ryan Ramczyk Ram-check

A.J. Terrell teh-REHL

ROSTER/HOW BUILT

DRAFTEES (10)	FREE ACENTS (17)		TDADES (MANAULERS (O)	PRACTICE SQUAD (0)
	TREE AGENTS (17)	(0)	TRADES/ WAIVERS (U)	FRACTICE SQUAD (0)
VVIC Julio Jolies (1)	I S Josh Harris (CFA '12)			
T Jake Matthews (1) S Ricardo Allen (5)	25 30311 141115 (017) 127			
DT Grady Jarrett (5)				
S Keanu Neal (1) LB Deion Jones (2)	C Alex Mack (FA '16) QB Matt Schaub (FA '16) CB Blidi Wreh-Wilson (FA '20)			
S Damontae Kazee (5) *				
WR Calvin Ridley (1) CB Isaiah Oliver (2) DT Deadrin Senat (3) RB Ito Smith (4) WR Russell Gage (6) LB Foyesade Oluokun (6)	T Matt Gono (CFA '18) TE Jaeden Graham (PS '18) RB Brian Hill (FA '18)			
G Chris Lindstrom (1a) T Kaleb McGary (1b) CB Kendall Sheffield (4) CB Jordan Miller (5) * RB Qadree Ollison (5a)	DE Allen Bailey (FA '19) K Younghoe Koo (FA '19) T John Wetzel (FA '19) WR Olamide Zaccheaus (CFA '19)			
	DB T.J. Green (FA '20) ^ LB Pita Taumoepenu (FA '20) ^			
	S Ricardo Allen (5) DT Grady Jarrett (5) S Keanu Neal (1) LB Deion Jones (2) S Damontae Kazee (5) * WR Calvin Ridley (1) CB Isaiah Oliver (2) DT Deadrin Senat (3) RB Ito Smith (4) WR Russell Gage (6) LB Foyesade Oluokun (6) G Chris Lindstrom (1a) T Kaleb McGary (1b) CB Kendall Sheffield (4) CB Jordan Miller (5) *	QB Matt Ryan (1)	QB Matt Ryan (1)	DRAFTEES (19) FREE AGENTS (17) (0) TRADES/WAIVERS (0)

Key: *Injured Reserve, *Practice Squad

ROSTER/GAME-BY-GAME STARTERS

	2020 REGULAR SEASON										
					FFENSE						
DATE	OPPONENT	WR					QB	RB	FB		
9/13	Seattle	J. Jones/ R. Gage/ C. Ridley	J. Carpenter/ C. Lindstrom	A. Mack	H. Hurst	J. Matthews/ K. McGary	M. Ryan	T. Gurley II	K. Smith		
9/20	at Dallas	J. Jones/ R. Gage/ C. Ridley	J. Carpenter/ C. Lindstrom	A. Mack	H. Hurst	J. Matthews/ K. McGary	M. Ryan	T. Gurley II	K. Smith		
9/27	Chicago	C. Blake/ R. Gage/ C. Ridley	J. Carpenter/ C. Lindstrom	A. Mack	H. Hurst/ L. Stocker	M. Gono/ J. Matthews	M. Ryan	T. Gurley II	K. Smith		
10/5	at Green Bay	J. Jones/ C. Ridley	J. Carpenter/ C. Lindstrom	A. Mack	L. Stocker	J. Matthews/ K. McGary	M. Ryan	T. Gurley II	K. Smith		
10/11	Carolina	C. Ridley/ O. Zaccheaus	J. Carpenter/ C. Lindstrom	A. Mack	H. Hurst/ L. Stocker	J. Matthews/ K. McGary	M. Ryan	T. Gurley II			
10/18	at Minnesota	J. Jones/ C. Ridley	J. Carpenter/ C. Lindstrom	A. Mack	H. Hurst/ L. Stocker	J. Matthews/ K. McGary	M. Ryan	T. Gurley II			
10/25	Detroit	J. Jones/ C. Ridley	J. Carpenter/ C. Lindstrom	A. Mack	H. Hurst/ L. Stocker	J. Matthews/ K. McGary	M. Ryan	T. Gurley II			
10/29	at Carolina	J. Jones/ C. Ridley	J. Carpenter/ C. Lindstrom	A. Mack	H. Hurst/ L. Stocker	J. Matthews/ K. McGary	M. Ryan	T. Gurley II			
11/8	Denver	J. Jones/ O. Zaccheaus	J. Carpenter/ C. Lindstrom	A. Mack	H. Hurst/ L. Stocker	J. Matthews/ K. McGary	M. Ryan	T. Gurley II			
11/22	at New Orleans										
11/29	Las Vegas										
12/6	New Orleans										
12/13	at L.A. Chargers										
12/20	Tampa Bay										
12/27	at Kansas City										
1/3	at Tampa Bay										

			2020 REGUL	AD SEASON		
			DEFE			
DATE	OPPONENT	DE	DT	LB	СВ	S
9/13	Seattle	J. Cominsky/ D. Fowler Jr./ T. McKinley	T. Davison/ G. Jarrett	F. Oluokun/ D. Jones	I. Oliver	R. Allen/ D. Kazee/ K. Neal
9/20	at Dallas	J. Cominsky/ D. Fowler Jr./ T. McKinley	T. Davison/ G. Jarrett	F. Oluokun/ D. Jones	I. Oliver/ D. Dennard/ A. Terrell	R. Allen/ D. Kazee/ K. Neal
9/27	Chicago	A. Bailey/ D. Fowler Jr./ S. Means	T. Davison/ G. Jarrett	M. Walker/ D. Jones	I. Oliver/ B. Wreh-Wilson/ D. Dennard	J. Hawkins/ D. Kazee/ K. Neal
10/5	at Green Bay	S. Means	T. Davison/ G. Jarrett	F. Oluokun/ D. Jones	I. Oliver/ K. Sheffield	J. Hawkins/ D. Kazee
10/11	Carolina	D. Fowler Jr./ T. McKinley	T. Davison/ G. Jarrett	F. Oluokun/ D. Jones	I. Oliver/ K. Sheffield	R. Allen/ K. Neal
10/18	at Minnesota	D. Fowler Jr./ C. Harris	T. Davison/ G. Jarrett	F. Oluokun/ M. Walker/ D. Jones	K. Sheffield	R. Allen/ K. Neal
10/25	Detroit	D. Fowler Jr./ T. McKinley	T. Davison/ G. Jarrett	F. Oluokun/ D. Jones	I. Oliver/ K. Sheffield	R. Allen/ K. Neal
10/29	at Carolina	A. Bailey/ D. Fowler Jr./ S. Means	G. Jarrett	F. Oluokun/ D. Jones	I. Oliver/ K. Sheffield/ A. Terrell	R. Allen/ K. Neal
11/8	Denver	A. Bailey/ S. Means	T. Davison/ G. Jarrett	F. Oluokun/ D. Jones	I. Oliver/ K. Sheffield/ A. Terrell	R. Allen/ K. Neal
11/22	at New Orleans					
11/29	Las Vegas					
12/6	New Orleans					
12/13	at L.A. Chargers					
12/20	Tampa Bay					
12/27	at Kansas City					
1/3	at Tampa Bay					

Rookies underlined.

ROSTER/GAME-BY-GAME INACTIVES

			OFFENSE	
DATE	OPPONENT	WR		RB
9/13	Seattle		Parris	Ollison
9/20	at Dallas		Wetzel	Ollison
9/27	Chicago	Jones	McGary	
10/5	at Green Bay		Wetzel	Ollison
10/11	Carolina	Jones	Wetzel	Ollison
10/18	at Minnesota		Wetzel	Ollison
10/25	Detroit		Wetzel	Ollison
10/29	at Carolina		Wetzel	Smith
11/8	Denver	Ridley	Wetzel	Smith
11/22	at New Orleans			
11/29	Las Vegas			
12/6	New Orleans			
12/13	at L.A. Chargers			
12/20	Tampa Bay			
12/27	at Kansas City			
1/3	at Tampa Bay			

	DEFENSE												
DATE	OPPONENT	DE	DT	LB	СВ	S							
9/13	Seattle	Harris	Davidson		Sheffield								
9/20	at Dallas	Harris	Davidson		Sheffield								
9/27	Chicago	McKinley	Senat	Oluokun	Sheffield	Allen							
0/5	at Green Bay	McKinley	Senat			Allen/Neal							
0/11	Carolina		Senat		Miller	Hawkins							
0/18	at Minnesota	McKinley			Miller	Hawkins							
0/25	Detroit		Senat		Miller	Hawkins							
0/29	at Carolina	McKinley	Davidson		Miller								
1/8	Denver	Fowler Jr./McKinley	Senat/Davidson										
1/22	at New Orleans												
1/29	Las Vegas												
2/6	New Orleans												
2/13	at L.A. Chargers												
2/20	Tampa Bay												
2/27	at Kansas City												
/3	at Tampa Bay												

PLAYER PARTICIPATION - FINAL

			2	020 PE	GIII A	R SEASOI	ΙΔΤΙΔΙ	ΝΤΔ ΕΔΙ	CONS	DI AVE	р рарт	ICIPAT	TION							
	SEA	@ DAL	CHI	@ GB	CAR	@ MIN	DET	@ CAR			LV	NO	@ LAC	ТВ	@ KC	@ TB				
PLAYERS	9/13	9/20	9/27	10/5	10/11	10/18	10/25	10/29	11/8	11/22	11/29	12/6	12/13	12/20	12/27	1/3	GP	GS	DNP	IN
Abrams Jr., Delrick	PS	PS	Р	Р	PS	PS	PS	PS	PS	-	-	-	-	-	-	-	2	0	0	0
Allen, Ricardo	s	s	N	N	S	S	S	s	S	-	-	-	-	-	-	-	7	7	0	2
Bailey, Allen	Р	Р	DE	Р	Р	Р	Р	DE	DE	-	-	-	-	-	-	-	9	3	0	0
Beavers, Willie	^	-	PS	PS	PS	PS	PS	PS	PS	-	-	-	-	-	-	-	0	0	0	0
Benkert, Kurt	PS	PS	PS	PS	PS	PS	PS	PS	PS	-	-	-	-	-	-	-	0	0	0	0
Blake, Christian	P	Р	WR	Р	Р	Р	Р	Р	Р	-	-	-	-	-	-	-	9	1	0	0
Carpenter, James	LG	LG	LG	LG	LG	LG	LG	LG	LG	-	-	-	-	-	-	-	9	9	0	0
Carter, Shyheim	-	-	^	_	_	^	PS	PS	PS	-	-	-	-	-	-	-	0	0	0	0
Cominsky, John	DT	DT	Р	P	P	R/C19	R/C19	Active	P	-	-	-	-	-	-	-	6	2	0	0
Cooper, Chris	NOT	NOT	NOT	NOT	NOT	NOT	NOT	NOT	PS	-	-	-	-	-	-	-	0	0	0	0
Davidson, Marlon	N	N	Р	P	Р	R/C19	R/C19	N	N	-	-	-	-	-	-	-	3	0	0	4
Davison, Tyeler	DT	DT	DT	DT	DT	DT	DT	Р	DT	-	-	-	-	-	-	-	9	8	0	0
Dennard, Darqueze	P	СВ	СВ	IR	IR	IR	IR	IR	P	-	-	-	-	-	-	-	4	2	0	0
Edwards, Austin	PS	PS	NOT	PS	PS	PS	P	PS	PS	-	-	-	-	-	-	-	1	0	0	0
Fowler Jr., Dante	DE	DE	DE	DE	DE	DE	DE	DE	N	-	-	-	-	-	-	-	8	8	0	1
Fry, Elliott	,		^	P	PS	PS	PS	PS	PS	-	-	-	-	-	-	-	1	0	0	0
Gage, Russell	WR	WR	WR	Р	P	P	P	P	P	-	-	-	-	-	-	-	9	3	0	0
	P	P	LT	P	P	P	P	P	P	-	-	-	-	-	-	-	9	1	0	0
Gono, Matt	P	P	P	P	P	P	P	P	P	-	-	-	-	-	-	-	9	0	0	0
Graham, Jaeden		PS			PS	PS	PS		PS	-	-	-	-	-	-	-	_			-
Green, Juwan	PS	_	PS	PS	_	HB		PS		-	-	-	-	-	-	-	0	0	0	0
Gurley II, Todd	HB	HB PS	HB	HB	HB	Р	HB	HB P	HB P	-	-	-		-		-	9	9	0	_
Hall, Tyler	PS			PS	_							_	-		-		6	0	0	0
Harlow, Sean	PS	PS	PS	PS	PS	PS	PS	PS	PS	-	-	-	-	-	-	-	0	0	0	0
Harris, Charles	N	N	P	P	P	DE	P	P	P			_	-				7	1	0	2
Harris, Josh	P	P	P	P	P	P	P	P	P	-	-	-	-	-	-	-	9	0	0	0
Hawkins, Jaylinn	P	P	S	S	N	N	N	P	P	-	-	-	-	-	-	-	6	2	0	3
Hennessy, Matt	P	P	P	P	P	P	P	P	P	-	-	-	-	-	-	-	9	0	0	0
Hill, Brian	P	Р	P	Р	Р	P	Р	Р	Р	-	-	-	-	-	-	-	9	0	0	0
Hofrichter, Sterling	Р	P	P	Р	Р	P	P	P	P	-	-	-	-	-	-	-	9	0	0	0
Hurst, Hayden	TE	TE	TE	Р	TE	TE	TE	TE	TE	-	-	-	-	-	-	-	9	8	0	0
Jarrett, Grady	DT	DT	DT	DT	DT	DT	DT	DT	DT	-	-	-	-	-	-	-	9	9	0	0
Jones, Deion	LB	LB	LB	LB	LB	LB	LB	LB	LB	-	-	-	-	-	-	-	9	9	0	0
Jones, Julio	WR	WR	N	WR	N	WR	WR	WR	WR	-	-	-	-	-	-	-	7	7	0	2
Kazee, Damontae	S	S	S	S	IR	IR	IR	IR	IR	-	-	-	-	-	-	-	4	4	0	0
Koo, Younghoe	Р	Р	Р	N	P	Р	Р	P	Р	-	-	-	-	-	-	-	8	0	0	1
Lindstrom, Chris	RG	RG	RG	RG	RG	RG	RG	RG	RG	-	-	-	-	-	-	-	9	9	0	0
Mack, Alex	С	С	С	С	С	С	С	С	С	-	-	-	-	-	-	-	9	9	0	0
Matthews, Jake	LT	LT	LT	LT	LT	LT	LT	LT	LT	-	-	-	-	-	-	-	9	9	0	0
McCray, Justin	P	P	Р	X	X	X	Х	X	X	-	-	-	-	-	-	-	3	0	6	0
McGary, Kaleb	RT	RT	N	RT	RT	RT	RT	RT	RT	-	-	-	-	-	-	-	8	8	0	1
McKinley, Takk	DE	DE	N	N	DE	N	DE	N	N	-	-	-	-	-	-	-	4	4	0	5
Means, Steven	P	Р	DE	DE	Р	P	Р	DE	DE	-	-	-	-	-	-	-	9	4	0	0
Miller, Jordan	R/SUS	R/SUS	R/SUS	P	N	N	N	N	IR	-	-	-	-	-	-	-	1	0	0	4
Neal, Keanu	S	S	S	N	S	S	S	S	S	-	-	-	-	-	-	-	8	8	0	1
Neasman, Sharrod	P	P	Р	P	Р	P	Р	Р	Р	-	-	-	-	-	-	-	9	0	0	0
Oliver, Isaiah	СВ	СВ	СВ	СВ	СВ	P	СВ	СВ	СВ	-	-	-	-	-	-	-	9	8	0	0
Ollison, Qadree	N	N	Р	N	N	N	N	Р	Р	-	-	-	-	-	-	-	3	0	0	6
Oluokun, Foyesade	LB	LB	N	LB	LB	LB	LB	LB	LB	-	-	-	-	-	-	-	8	8	0	1
Pinkney, Jared	PS	PS	PS	PS	PS	PS	PS	PS	PS	-	-	-	-	-	-	-	0	0	0	0
Powell, Brandon	P	P	Р	Р	P	P	Р	P	Р	-	-	-	-	-	-	-	9	0	0	0
Reynolds, LaRoy	Р	P	Р	Р	Р	P	Р	Р	Р	-	-	-	-	-	-	-	9	0	0	0
Ridley, Calvin	WR	WR	WR	WR	WR	WR	WR	WR	N	-	-	-	-	-	-	-	8	8	0	1
Robinson, Edmond	PS	PS	Р	PS	Р	P	Р	Р	Р	-	-	-	-	-	-	-	6	0	0	0
Rowland, Chris	PS	PS	PS	PS	PS	PS	PS	PS	PS	-	-	-	-	-	-	-	0	0	0	0
Ryan, Matt	QB	QB	QB	QB	QB	QB	QB	QB	QB	-	-	-	-	-	-	-	9	9	0	0
Schaub, Matt	Х	Х	Х	Х	Х	Х	Х	Х	Х	-	-	-	-	-	-	-	0	0	9	0
Senat, Deadrin	Р	Р	N	N	N	Р	N	Р	N	-	-	-	-	-	-	-	4	0	0	5
Sheffield, Kendall	N	N	N	СВ	СВ	СВ	СВ	СВ	СВ	-	-	-	-	-	-	-	6	6	0	3
	Р	Р	Р	Р	Р	Р	Р	N	N	-	-	-	-	-	-	-	7	0	0	2
Smith, Ito																				
Smith, Ito Smith, Keith	НВ	НВ	НВ	НВ	Р	Р	Р	Р	Р	-	-	-	-	-	-	-	9	4	0	0

PLAYER PARTICIPATION - FINAL

Terrell, A.J.	DB	СВ	Active	_ ^	DB	DB	DB	СВ	СВ	-	-	-	-	-	-	-	7	7	0	0
Treadwell, Laquon	NOT	PS	PS	PS	PS	PS	PS	PS	PS	-	-	-	-	-	-	-	0	0	0	0
Tuioti-Mariner, J.	Р	Р	Р	Р	Р	Р	Р	Р	Р	-	-	-	-	-	-	-	9	0	0	0
Walker, Mykal	Р	Р	LB	LB	Р	LB	Р	Р	Р	-	-	-	-	-	-	-	9	3	0	0
Wetzel, John	PS	N	Р	N	N	N	N	N	N	-	-	-	-	-	-	-	1	0	0	7
Wreh-Wilson, Blidi	Р	Р	СВ	Р	Р	Р	Р	Р	Р	-	-	-	-	-	-	-	9	1	0	0
Wright, Willie	PS	PS	PS	PS	PS	PS	PS	PS	PS	-	-	-	-	-	-	-	0	0	0	0
Zaccheaus, Olamide	Р	Р	Р	Р	WR	Р	Р	Р	WR	-	-	-	-	-	-	-	9	2	0	0

EGISIO:

CAPS-STAVEH, Other Team

Supp. "E-With Other Team

Supp. "E-W

GAME SUMMARIES



WEEK 1

Seattle Seahawks 38, Atlanta Falcons 25 0 F Mercedes-Benz Stadium F Sep 13, 2020



			SCORING DRIVES		
TEAM	QTR		SCORING PLAY	SEA	ATL
Falcons	1	11:11	Y.Koo 49 yd. Field Goal (9-44, 3:54)	0	3
Seahawks	1	04:43	C.Carson 3 yd. pass from R.Wilson (J.Myers kick) (11-77, 6:23)	7	3
Seahawks	1	00:53	C.Carson 19 yd. pass from R.Wilson (J.Myers kick) (3-60, 1:17)	14	3
Falcons	2	11:25	T.Gurley 1 yd. run (kick failed, wr) (9-75, 4:28)	14	9
Falcons	2	00:00	Y.Koo 49 yd. Field Goal (11-60, 1:37)	14	12
Seahawks	3	09:42	D.Metcalf 38 yd. pass from R.Wilson (J.Myers kick) (10-75, 5:19)	21	12
Seahawks	3	05:05	G.Olsen 7 yd. pass from R.Wilson (J.Myers kick) (5-36, 2:48)	28	12
Seahawks	4	11:19	J.Myers 42 vd. Field Goal (8-57, 4:50)	31	12
Falcons	4	09:35		31	18
Seahawks	4	03:45	C.Hyde 1 yd. run (J.Myers kick) (7-65, 2:30)	38	18
Falcons	4	00:33		38	25

		77.111			
PASSING	ATT CP	YDS S	K/YD TD	LG INT	RTG
Russell Wilson	35 31	322	3/23 4	38 0	143.1
TOTAL	35 31	322	3/23 4	38 0	143.1
RUSHING	ATT	YD:	S AVG	LG	TD
Russell Wilson	3	29	9 9.7	28	0

SEATTLE SEAHAWKS

RUSHING	ATT	YDS	AVG	LG	TD
Russell Wilson	3	29	9.7	28	0
Carlos Hyde	7	23	3.3	9	1
Chris Carson	6	21	3.5	11	0
David Moore	1	12	12.0	12	0
Travis Homer	3	-1	-0.3	1	0
TOTAL	20	84	4.2	28	1

RECEIVING	NO	YDS	AVG	LG	TD
Tyler Lockett	8	92	11.5	20	0
Chris Carson	6	45	7.5	19t	2
DK Metcalf	4	95	23.8	38t	1
Greg Olsen	4	24	6.0	9	1
David Moore	3	28	9.3	18	0
Will Dissly	2	8	4.0	5	0
Travis Homer	2	4	2.0	3	0
Freddie Swain	1	17	17.0	17	0
Jacob Hollister	1	9	9.0	9	0
TOTAL	31	322	10.4	38T	4

TOP DEFENSE	тот	SOLO	AST	SCK	YDS	INT
Jamal Adams	12	8	4	1.0	7.0	0
Bobby Wagner	7	2	5	0.0	0.0	0
Marquise Blair	7	4	3	0.0	0.0	0

FIELD GOALS	FGM/FGA	PERCENT	RESULTS
Jason Myers	1-1	100.0	(42)
TOTAL	1-1	100.0	

ATLANTA FALCONS								
PASSING	ATT	CP	YDS	SK/YD	TD	LG	INT	RTG
Matt Ryan	54	37	450	2/16	2	44	1	98.5
TOTAL	54	37	450	2/16	2	44	1	98.5

RUSHING	ATT	YDS	AVG	LG	TD
Todd Gurley II	14	56	4.0	15	1
Brian Hill	3	12	4.0	10	0
Ito Smith	1	4	4.0	4	0
Sharrod Neasman	1	2	2.0	2	0
Calvin Ridley	1	-1	-1.0	-1	0
Matt Ryan	1	-1	-1.0	-1	0
TOTAL	21	72	3.4	15	1

RECEIVING	NO	YDS	AVG	LG	TD
Julio Jones	9	157	17.4	44	0
Calvin Ridley	9	130	14.4	22	2
Russell Gage	9	114	12.7	24	0
Hayden Hurst	3	38	12.7	27	0
Ito Smith	3	2	0.7	2	0
Brian Hill	2	8	4.0	4	0
Todd Gurley II	2	1	0.5	1	0
TOTAL	37	450	12.2	44	2

TOP DEFENSE	TOT	SOLO	AST	SCK	YDS	INT
Deion Jones	9	6	3	0.0	0.0	0
Isaiah Oliver	7	2	5	0.0	0.0	0
A.J. Terrell	6	5	1	0.0	0.0	0

FIELD GOALS	FGM/FGA	PERCENT	RESULTS
Younghoe Koo	2-2	100.0	(49, 49)
TOTAL	2-2	100.0	

TEAM STATISTICS	SEAHAWKS	FALCONS
First Downs	22	28
3rd Down Eff. (Made/Att/Pct)	3/9/33%	7/14/50%
4th Down Eff. (Made/Att/Pct)	1/1/100%	0/4/0%
Total Net Yards	383	506
Total Plays	58	77
Yards Per Play	6.6	6.6
Rushes/Net Yards	20/84	21/72
Net Passing	299	434
Pass Attempts/Completions	35/31	54/37
Had Intercepted	0	1
Sacked/Yards Lost	3/23	2/16
Punts/Average	4/47.8	2/50.0
Penalties/Yards	6/46	6/72
Fumbles/Lost	1/0	1/1
Possession Time	30:36	29:24

GAME SUMMARIES



WEEK 2 Atlanta Falcons 39, Dallas Cowboys 40 21,708 ↑ AT&T Stadium ↑ Sep 20, 2020



40

			SCORING DRIVES		
TEAM	QTR	TIME	SCORING PLAY	ATL	DAL
Falcons	1	10:58	C.Ridley 22 yd. pass from M.Ryan (Y.Koo kick) (1-22, 0:08)	7	0
Falcons	1	07:37	H.Hurst 42 yd. pass from M.Ryan (Y.Koo kick) (4-52, 1:49)	14	0
Falcons	1	04:26	Y.Koo 42 yd. Field Goal (4-5, 1:26)	17	0
Falcons	1	01:06	Y.Koo 27 yd. Field Goal (7-31, 3:04)	20	0
Cowboys	2	12:09	E.Elliott 1 yd. run (G.Zuerlein kick) (11-75, 3:57)	20	7
Falcons	2	05:58	C.Ridley 3 yd. pass from M.Ryan (pass failed) (12-75, 6:11)	26	7
Cowboys	2	01:46	G.Zuerlein 33 yd. Field Goal (11-60, 4:12)	26	10
Falcons	2	00:02	Y.Koo 41 yd. Field Goal (7-56, 1:44)	29	10
Cowboys	3	12:27	D.Prescott 2 yd. run (G.Zuerlein kick) (7-74, 2:37)	29	17
Cowboys	3	04:14	D.Prescott 1 yd. run (G.Zuerlein kick) (8-83, 2:47)	29	24
Falcons	4	14:23	R.Gage 8 yd. pass from M.Ryan (Y.Koo kick) (11-74, 4:51)	36	24
Falcons	4	07:57	Y.Koo 32 yd. Field Goal (10-30, 4:49)	39	24
Cowboys	4	04:57	D.Schultz 10 yd. pass from D.Prescott (run failed) (10-75, 3:00)	39	30
Cowboys	4	01:49	D.Prescott 1 yd. run (G.Zuerlein kick) (9-76, 1:08)	39	37
Cowboys	4	00:00	G.Zuerlein 46 yd. Field Goal (6-26, 1:49)	39	40

	ATLAN'	ГΑ	FAI	LCON!	5			
PASSING	ATT	CP	YDS	SK/YD	TD	LG	INT	RTG
Matt Ryan	36	24	273	1/6	4	42	0	126.3
Russell Gage	1	0	0	0/0	0	0	0	39.6
TOTAL	37	24	273	1/6	4	42	0	122.9

RUSHING	AII	YDS	AVG	LG	Ш
Todd Gurley II	21	61	2.9	8	0
Ito Smith	5	20	4.0	9	0
Matt Ryan	4	16	4.0	5	0
Brian Hill	3	14	4.7	10	0
Keith Smith	1	2	2.0	2	0
TOTAL	34	113	3.3	10	0
RECEIVING	NO	YDS	AVG	LG	TD
Calvin Ridley	7	109	15.6	25	2

RECEIVING	NO	YDS	AVG	LG	ПD
Calvin Ridley	7	109	15.6	25	2
Russell Gage	6	46	7.7	14	1
Hayden Hurst	5	72	14.4	42t	1
Julio Jones	2	24	12.0	19	0
Brian Hill	2	11	5.5	7	0
Olamide Zaccheaus	1	10	10.0	10	0
Keith Smith	1	1	1.0	1	0
TOTAL	24	273	11.4	42T	4

TOP DEFENSE	TOT	SOLO	AST	SCK	YDS	INT
Damontae Kazee	8	7	1	0.0	0.0	0
Darqueze Dennard	7	5	2	0.0	0.0	0
Deion Jones	7	2	5	0.5	2.5	0

FIELD GOALS	FGM/FGA P	ERCENT	RESULTS
Younghoe Koo	4-4	100.0	(42, 27, 41, 32)
TOTAL	4-4	100.0	

	DALLA	S (:OV	/BOY	5			
PASSING	ATT	CP	YDS	SK/YD	TD	LG	INT	RTG
Dak Prescott	47	34	450	1/5	1	58	0	109.4
Andy Dalton	1	0	0	0/0	0	0	0	39.6
Chris Jones	1	0	0	0/0	0	0	0	39.6
TOTAL	49	34	450	1/5	1	58	0	105.0

RUSHING	ATT	YDS	AVG	LG	TD
Ezekiel Elliott	22	89	4.0	11	1
Dak Prescott	5	18	3.6	11	3
CeeDee Lamb	1	9	9.0	9	0
Tony Pollard	2	6	3.0	3	0
Darian Thompson	1	3	3.0	3	0
TOTAL	31	125	4.0	11	4

RECEIVING	NO	YDS	AVG	LG	TD
Dalton Schultz	9	88	9.8	18	1
CeeDee Lamb	6	106	17.7	37	0
Amari Cooper	6	100	16.7	58	0
Ezekiel Elliott	6	33	5.5	11	0
Michael Gallup	2	58	29.0	38	0
Blake Bell	2	34	17.0	24	0
Noah Brown	2	28	14.0	20	0
Tony Pollard	1	3	3.0	3	0
TOTAL	34	450	13.2	58	1

TOP DEFENSE	TOT	SOLO	AST	SCK	YDS	INT
Joe Thomas	12	9	3	0.0	0.0	0
Jaylon Smith	10	8	2	0.0	0.0	0
Aldon Smith	7	4	3	0.0	0.0	0

FIELD GOALS	FGM/FGA	PERCENT	RESULTS
Greg Zuerlein	2-2	100.0	(33, 46)
TOTAL	2-2	100.0	

TEAM STATISTICS	FALCONS	COWBOYS
First Downs	22	33
3rd Down Eff. (Made/Att/Pct)	8/17/47%	7/13/54%
4th Down Eff. (Made/Att/Pct)	2/2/100%	0/2/0%
Total Net Yards	380	570
Total Plays	72	81
Yards Per Play	5.3	7.0
Rushes/Net Yards	34/113	31/125
Net Passing	267	445
Pass Attempts/Completions	37/24	49/34
Had Intercepted	0	0
Sacked/Yards Lost	1/6	1/5
Punts/Average	4/39.5	1/43.0
Penalties/Yards	8/51	7/75
Fumbles/Lost	0/0	4/3
Possession Time	33:48	26:12



WEEK 3

Chicago Bears 30, Atlanta Falcons 26 0 🎓 Mercedes-Benz Stadium 🚏 Sep 27, 2020



Chicago Bears3	3	7	0	20	_	30
Atlanta Falcons 6	5	10	10	0	_	26

			SCURING DRIVES		
TEAM	QTR	TIME	SCORING PLAY	CHI	ATL
Falcons	1	09:43	H.Hurst 1 yd. pass from M.Ryan (kick failed, wl) (3-64, 1:09)	0	6
Bears	1	02:43	C.Santos 35 yd. Field Goal (12-58, 7:00)	3	6
Falcons	2	08:31	Y.Koo 29 yd. Field Goal (12-53, 6:18)	3	9
Falcons	2	04:37	B.Hill 35 yd. run (Y.Koo kick) (5-62, 1:17)	3	16
Bears	2	01:50	J.Graham 2 yd. pass from M.Trubisky (C.Santos kick) (7-75, 2:47)	10	16
Falcons	3	12:34	T.Gurley 10 yd. run (Y.Koo kick) (7-75, 2:26)	10	23
Falcons	3	09:58	Y.Koo 36 yd. Field Goal (4-1, 0:55)	10	26
Bears	4	06:20	J.Graham 3 yd. pass from N.Foles (pass failed) (9-62, 2:50)	16	26
Bears	4	04:21	A.Robinson 37 yd. pass from N.Foles (C.Santos kick) (3-55, 0:59)	23	26
Bears	4	01:53	A.Miller 28 yd. pass from N.Foles (C.Santos kick) (5-44, 2:06)	30	26

CHICAGO BEARS								
PASSING	ATT	СР	YDS	SK/YD	TD	LG	INT	RTG
Nick Foles	29	16	188	0/0	3	37	1	95.2
Mitchell Trubisky	22	13	128	2/9	1	19	- 1	71.8
TOTAL	51	29	316	2/9	4	37	2	85.1

AII	YDS	AVG	LG	TD
14	45	3.2	11	0
1	45	45.0	45	0
2	21	10.5	17	0
4	13	3.3	6	0
1	9	9.0	9	0
3	-3	-1.0	-1	0
25	130	5.2	45	0
	1 2 4 1	1 45 2 21 4 13 1 9	1 45 45.0 2 21 10.5 4 13 3.3 1 9 9.0 3 -3 -1.0	1 45 45.0 45 2 21 10.5 17 4 13 3.3 6 1 9 9.0 9 3 -3 -1.0 -1

RECEIVING	NO	YDS	AVG	LG	TD
Allen Robinson II	10	123	12.3	37t	1
Jimmy Graham	6	60	10.0	29	2
Tarik Cohen	3	20	6.7	20	0
Demetrius Harris	3	15	5.0	8	0
Anthony Miller	2	41	20.5	28t	1
Darnell Mooney	2	19	9.5	12	0
David Montgomery	2	9	4.5	6	0
Ted Ginn Jr.	1	29	29.0	29	0
TOTAL	29	316	10.9	37T	4

TOP DEFENSE	тот	SOLO	AST	SCK	YDS	INT
Eddie Jackson	7	5	2	0.0	0.0	0
Buster Skrine	6	5	1	0.0	0.0	0
Roquan Smith	6	3	3	0.0	0.0	0

FIELD GOALS	FGM/FGA	PERCENT	RESULTS
Cairo Santos	1-2	50.0	46WL (35)
TOTAL	1-2	50.0	

	ATLAN1	ГА	FAL	.cons	;			
PASSING	ATT	CP	YDS	SK/YD	TD	LG	INT	RTG
Matt Ryan	38	19	238	2/11	1	63	1	67.7
TOTAL	38	19	238	2/11	1	63	1	67.7

RUSHING	ATT	YDS	AVG	LG	TD
Todd Gurley II	14	80	5.7	16	1
Brian Hill	9	58	6.4	35t	1
Calvin Ridley	1	7	7.0	7	0
Matt Ryan	1	-1	-1.0	-1	0
TOTAL	25	144	5.8	35T	2

RECEIVING	NO	YDS	AVG	LG	TD
Calvin Ridley	5	110	22.0	63	0
Olamide Zaccheaus	4	41	10.3	13	0
Brandon Powell	3	27	9.0	13	0
Russell Gage	2	26	13.0	14	0
Brian Hill	1	22	22.0	22	0
Luke Stocker	1	6	6.0	6	0
Keith Smith	1	3	3.0	3	0
Todd Gurley II	1	2	2.0	2	0
Hayden Hurst	1	1	1.0	1t	1
TOTAL	19	238	12 5	63	1

TOP DEFENSE	TOT	SOLO	AST	SCK	YDS	INT
Mykal Walker	8	6	2	0.0	0.0	0
Deion Jones	7	2	5	0.0	0.0	0
Isaiah Oliver	7	6	1	0.0	0.0	0

FIELD GOALS	FGM/FGA PER	CENT	RESULTS
Younghoe Koo	2-3	66.7	(29, 36) 48WL
TOTAL	2-3	667	

TEAM STATISTICS	BEARS	FALCONS
First Downs	24	22
3rd Down Eff. (Made/Att/Pct)	4/15/27%	4/13/31%
4th Down Eff. (Made/Att/Pct)	1/2/50%	0/0/0%
Total Net Yards	437	371
Total Plays	78	65
Yards Per Play	5.6	5.7
Rushes/Net Yards	25/130	25/144
Net Passing	307	227
Pass Attempts/Completions	51/29	38/19
Had Intercepted	2	1
Sacked/Yards Lost	2/9	2/11
Punts/Average	4/53.8	6/38.8
Penalties/Yards	10/80	7/75
Fumbles/Lost	2/0	0/0
Possession Time	34:50	25:10



WEEK 4 Atlanta Falcons 16, Green Bay Packers 30 0 F Lambeau Field F Oct 5, 2020



Atlanta Falcons C) 3	3 6	5 7	7	_	16
Green Bay Packers 7	7 13	3 7	7 3	3	_	30

			SCORING DRIVES		
TEAM	QTR	TIME	SCORING PLAY	ATL	GB
Packers	1	10:01	A.Jones 6 yd. pass from A.Rodgers (M.Crosby kick) (7-73, 3:32)	0	7
Falcons	2	07:38	E.Fry 23 yd. Field Goal (20-94,10:36)	3	7
Packers	2	02:28	R.Tonyan 19 yd. pass from A.Rodgers (kick failed, wl) (11-75, 5:10)	3	13
Packers	2	00:46	R.Tonyan 8 yd. pass from A.Rodgers (M.Crosby kick) (7-50, 0:51)	3	20
Falcons	3	07:20	T.Gurley 5 yd. run (kick failed, wr) (8-67, 4:22)	9	20
Packers	3	05:18	R.Tonyan 21 yd. pass from A.Rodgers (M.Crosby kick) (4-51, 2:02)	9	27
Falcons	4	12:52	T.Gurley 3 yd. run (E.Fry kick) (13-75, 7:26)	16	27
Packers	4	05:55	M.Crosby 48 yd. Field Goal (10-45, 6:57)	16	30

ATT CP			LG INT	RTG
39 28	285	4/36 0	21 0	
39 28	285	4/36 0	21 0	92.4
ATT	VDS	ΛVG	ıc	TD
				2
				0
			-	ő
2		1.5	3	0
1		-2.0	-2	Õ
25				2
NO	YDS	AVG	LG	TD
8	86	10.8	16	0
4	51	12.8	18	0
4	32	8.0	19	0
3	47	15.7	21	0
3	24	8.0	11	0
2	22	11.0	13	0
2	13	6.5	9	0
1	6	6.0	6	0
1	4	4.0	4	0
28	285	10.2	21	0
	39 28 39 28 ATT 16 4 2 2 2 1 25 NO 8 4 4 4 3 3 3 2 2 1 1	39 28 285 39 28 285 ATT YDS 16 57 4 10 2 10 2 3 1 -2 25 78 NO YDS 4 51 4 32 3 47 3 244 2 22 2 13 1 6 1 4	39 28 285 4/36 0 39 28 285 4/36 0 ATT YDS AVG 16 57 3.6 4 10 2.5 2 10 5.0 2 3 1.5 1 -2 -2.0 25 78 3.1 NO YDS AVG 8 86 10.8 4 51 12.8 4 32 8.0 3 47 15.7 3 24 8.0 2 22 11.0 2 13 6.5 1 6 6.0 1 4 4.0	39 28 285 4/36 0 21 0 39 28 285 4/36 0 21 0 ATT YDS AVG LG 16 57 3.6 13 4 10 2.5 6 2 10 5.0 6 2 3 1.5 3 1 -2 -2.0 -2 25 78 3.1 13 NO YDS AVG LG 8 86 10.8 16 4 51 12.8 18 4 32 8.0 19 3 47 15.7 21 3 24 8.0 11 2 2 22 11.0 13 2 13 6.5 9 1 6 6.0 6

ATLANTA FALCONS

TOF DEFENSE	101	JULU	A31	JUN	103	II N
Deion Jones	8	6	2	0.0	0.0	0
Foyesade Oluokun	8	5	3	0.0	0.0	0
Kendall Sheffield	6	6	0	0.0	0.0	0
FIELD GOALS	FGΛ	Λ/FGA	PER	CENT	RES	ULTS
Elliott Fry		1-1		100.0		(23)
TOTAL		11	-	000		

GRE	EN BAY	PAC	KERS		
PASSING	ATT CP	YDS SK		LG INT	
Aaron Rodgers	33 27	327	1/12 4	29 (147.5
TOTAL	33 27	327	1/12 4	29 (147.5
RUSHING	ATT	YDS	AVG	LG	TD
Aaron Jones	15	71	4.7	23	0
Jamaal Williams	8	10	1.3	5	0
Aaron Rodgers	1	5	5.0	5	0
AJ Dillon	1	3	3.0	3	0
Tim Boyle	1	-1	-1.0	-1	0
TOTAL	26	88	3.4	23	0
RECEIVING	NO	YDS	AVG	LG	TD
Jamaal Williams	8	95	11.9	29	0
Robert Tonyan	6	98	16.3	27	3
Aaron Jones	5	40	8.0	23	1
Marquez Valdes- Scantling	4	45	11.3	17	0
Darrius Shepherd	2	21	10.5	19	0
Malik Taylor	1	20	20.0	20	0
Tyler Ervin	1	8	8.0	8	0
TOTAL	27	327	12.1	29	4

Macon Crocky		1_1	1	$\cap \cap \cap$		(48)
FIELD GOALS	FGM/I	FGA	PERC	ENT	RESU	ILTS
Ty Summers	7	6	1	0.0	0.0	0
Raven Greene	7	4	3	1.0	11.0	0
Za Darius Smith	ŏ	ь		3.0	25.0	U

TOT SOLO AST SCK YDS INT

100.0

TEAM STATISTICS	FALCONS	PACKERS
First Downs	24	22
3rd Down Eff. (Made/Att/Pct)	3/12/25%	6/11/55%
4th Down Eff. (Made/Att/Pct)	2/4/50%	1/2/50%
Total Net Yards	327	403
Total Plays	68	60
Yards Per Play	4.8	6.7
Rushes/Net Yards	25/78	26/88
Net Passing	249	315
Pass Attempts/Completions	39/28	33/27
Had Intercepted	0	0
Sacked/Yards Lost	4/36	1/12
Punts/Average	3/40.7	2/40.5
Penalties/Yards	3/23	3/30
Fumbles/Lost	0/0	0/0
Possession Time	30:22	29:38

TOP DEFENSE

TOTAL



WEEK 5

Carolina Panthers 23, Atlanta Falcons 16 6,656 * Mercedes-Benz Stadium * Oct 11, 2020



Carolina Panthers	3	17	0	3	_	23
Atlanta Falcons	7	0	3	6	_	16

	SCORING DRIVES						
TEAM	QTR	TIME	SCORING PLAY	CAR	ATL		
Falcons	1	08:19	T.Gurley 35 yd. run (Y.Koo kick) (10-92, 4:36)	0	7		
Panthers	1	00:57	J.Slye 38 yd. Field Goal (14-64, 7:22)	3	7		
Panthers	2	09:06	J.Slye 39 yd. Field Goal (8-52, 4:53)	6	7		
Panthers	2	02:30	D.Moore 57 yd. pass from T.Bridgewater (J.Slye kick) (5-88, 2:23)	13	7		
Panthers	2	00:23	M.Davis 3 yd. pass from T.Bridgewater (J.Slye kick) (8-89, 1:11)	20	7		
Falcons	3	12:19	Y.Koo 46 yd. Field Goal (7-51, 2:41)	20	10		
Falcons	4	14:48	Y.Koo 31 yd. Field Goal (14-67, 5:29)	20	13		
Panthers	4	01:10	J.Slye 22 yd. Field Goal (14-76, 7:39)	23	13		
Falcons	4	00:04	Y.Koo 54 yd. Field Goal (8-39, 1:06)	23	16		

CAROLINA PANTHERS PASSING ATT CP YDS SK/YD TD LG INT RTG											
PASSING	ATT CP		/YD TD	LG INT	RTG						
Teddy Bridgewater	36 27	313	0/0 2	57 0	119.3						
TOTAL	36 27	313	0/0 2	57 0	119.3						
RUSHING	ATT	YDS	AVG	LG	TD						
Mike Davis	16	89	5.6	15	0						
Curtis Samuel	4	28	7.0	17	0						
Teddy Bridgewater	3	3	1.0	2	0						
Robby Anderson	1	3	3.0	3	0						
Alex Armah	1	2	2.0	2	0						
Trenton Cannon	2	-1	-0.5	2	0						
TOTAL	27	124	4.6	17	0						

RECEIVING	NO	YDS	AVG	LG	TD
Mike Davis	9	60	6.7	23	1
Robby Anderson	8	112	14.0	29	0
Curtis Samuel	5	36	7.2	17	0
DJ Moore	4	93	23.3	57t	1
Pharoh Cooper	1	12	12.0	12	0
TOTAL	27	313	11.6	57T	2
<u> </u>					

TOP DEFENSE	TOT	SOLO	AST	SCK	YDS	INT
Shaq Thompson	10	3	7	0.0	0.0	0
Jeremy Chinn	9	5	4	0.0	0.0	0
Rasul Douglas	8	6	2	0.0	0.0	0

FIELD GOALS	FGM/FGA	PERCENT	RESULTS
Joey Slye	3-3	100.0	(38, 39, 22)
TOTAL	3-3	100.0	

ATLANTA FALCONS								
PASSING	ATT	СР	YDS	SK/YD	TD	LG	INT	RTG
Matt Ryan	37	21	226	2/19	0	26	1	63.6
TOTAL	37	21	226	2/19	0	26	1	63.6

RUSHING	ATT	YDS	AVG	LG	TD
Todd Gurley II	14	121	8.6	35t	1
Brian Hill	6	39	6.5	11	0
Ito Smith	2	6	3.0	5	0
Keith Smith	1	1	1.0	1	0
Matt Ryan	1	-1	-1.0	-1	0
TOTAL	24	166	6.9	35T	1

RECEIVING	NO	YDS	AVG	LG	TD
Calvin Ridley	8	136	17.0	26	0
Todd Gurley II	4	29	7.3	11	0
Russell Gage	2	16	8.0	8	0
Brian Hill	2	15	7.5	9	0
Hayden Hurst	2	8	4.0	9	0
Olamide Zaccheaus	1	13	13.0	13	0
Jaeden Graham	1	7	7.0	7	0
Luke Stocker	1	2	2.0	2	0
TOTAL	24	227	10.0	24	_

TOP DEFENSE	TOT	SOLO	AST	SCK	YDS	INT
Foyesade Oluokun	14	12	2	0.0	0.0	0
Deion Jones	7	5	2	0.0	0.0	0
Inniah Oliver	7	6	- 1	0.0	0.0	0

FIELD GOALS	FGM/FGA	PERCENT	RESULTS
Younghoe Koo	3-3	100.0	(46, 31, 54)
TOTAL	3-3	100.0	

TEAM STATISTICS	PANTHERS	FALCONS
First Downs	24	21
3rd Down Eff. (Made/Att/Pct)	6/12/50%	6/13/46%
4th Down Eff. (Made/Att/Pct)	0/0/0%	1/1/100%
Total Net Yards	437	373
Total Plays	63	63
Yards Per Play	6.9	5.9
Rushes/Net Yards	27/124	24/166
Net Passing	313	207
Pass Attempts/Completions	36/27	37/21
Had Intercepted	0	1
Sacked/Yards Lost	0/0	2/19
Punts/Average	3/44.7	3/46.3
Penalties/Yards	4/25	3/40
Fumbles/Lost	0/0	1/0
Possession Time	33:05	26:55



WEEK 6 Atlanta Falcons 40, Minnesota Vikings 23 0 F U.S. Bank Stadium F Oct 18, 2020



Atlanta Falcons	. 10	10	10	10	_	40
Minnesota Vikings	0	0	7	16	_	23

			SCORING DRIVES		
TEAM	QTR	TIME	SCORING PLAY	ATL	MIN
Falcons	1		J.Jones 20 yd. pass from M.Ryan (Y.Koo kick) (5-29, 2:41)	7	0
Falcons	1	03:02	Y.Koo 50 yd. Field Goal (13-54, 6:51)	10	0
Falcons	2	01:54	C.Ridley 8 yd. pass from M.Ryan (Y.Koo kick) (7-40, 3:52)	17	0
Falcons	2	00:01	Y.Koo 21 yd. Field Goal (9-46, 1:05)	20	0
Falcons	3	10:45	Y.Koo 47 yd. Field Goal (10-56, 4:15)	23	0
Vikings	3	06:25	J.Jefferson 11 yd. pass from K.Cousins (D.Bailey kick) (9-75, 4:20)	23	7
Falcons	3	02:01	J.Jones 40 yd. pass from M.Ryan (Y.Koo kick) (8-69, 4:24)	30	7
Falcons	4	07:07	Y.Koo 43 yd. Field Goal (8-42, 3:33)	33	7
Vikings	4	03:58	A.Thielen 2 yd. pass from K.Cousins (K.Cousins-I.Smith pass) (8-75, 3:09)	33	15
Falcons	4	02:11	H.Hurst 35 yd. pass from M.Ryan (Y.Koo kick) (4-44, 1:47)	40	15
Vikings	4		J.Jefferson 49 yd. pass from K.Cousins (K.Cousins-J.Jefferson pass) (3-80, 0:45)	40	23

	AILANIA	FALGU	INP		
PASSING	ATT CP	YDS SK/	YD TD LO	INT	RTG
Matt Ryan	40 30	371	2/8 4 40		136.6
TOTAL	40 30	371	2/8 4 40	0	136.6
RUSHING	ATT	YDS	AVG	LG	TD
Todd Gurley II	20	47	2.4	9	0
Brian Hill	10	28	2.8	9	0
Matt Ryan	4	8	2.0	8	0
Ito Smith	2	8	4.0	4	0
Calvin Ridley	1	8	8.0	8	0
TOTAL	37	99	2.7	9	0
RECEIVING	NO	YDS	AVG	LG	TD
Julio Jones	8	137	17.1	40t	2
Calvin Ridley	6	61	10.2	18	1
Russell Gage	4	65	16.3	27	0
Hayden Hurst	4	57	14.3	35t	1
Todd Gurley II	3	20	6.7	14	0
Brian Hill	2	6	3.0	3	0
Ito Smith	1	17	17.0	17	0

RECEIVING	NO	YDS	AVG	LG	TD
Julio Jones	8	137	17.1	40t	2
Calvin Ridley	6	61	10.2	18	1
Russell Gage	4	65	16.3	27	0
Hayden Hurst	4	57	14.3	35t	1
Todd Gurley II	3	20	6.7	14	0
Brian Hill	2	6	3.0	3	0
Ito Smith	1	17	17.0	17	0
Christian Blake	1	5	5.0	5	0
Keith Smith	1	3	3.0	3	0
TOTAL	30	371	12.4	40T	4

TOP DEFENSE	101	SOLO	ASI	\mathcal{S}	נעז	II N
A.J. Terrell	7	6	1	0.0	0.0	1
Foyesade Oluokun	6	3	3	0.0	0.0	1
Keanu Neal	6	5	1	0.0	0.0	0

FIELD GOALS	FGM/FGA PI	ERCENT	RESULTS
Younghoe Koo	4-4	100.0	(50, 21, 47, 43)
TOTAL	4-4	100.0	

	MINITESSIA VIIINOS							
PASSING	ATT C	P	YDS	SK/YD	TD	LG	INT	RTG
Kirk Cousins	36 2	24	343	1/10	3	49	3	90.4
TOTAL	36 2	24	343	1/10	3	49	3	90.4
RUSHING	AT	Т	ΥI	DS A	٧G		LG	TD
Alexander Mattison	1	0		26	2.6		16	0
Ameer Abdullah		2		7	3.5		4	0
Mike Boone		1		-1	-1.0		-1	0
TOTAL	1	3		32	25		16	0

MINNESOTA VIKINGS

RECEIVING	NO	YDS	AVG	LG	TD
Justin Jefferson	9	166	18.4	49t	2
Irv Smith Jr.	4	55	13.8	36	0
Adam Thielen	3	51	17.0	35	1
Kyle Rudolph	3	47	15.7	19	0
Chad Beebe	2	13	6.5	9	0
Mike Boone	1	6	6.0	6	0
Alexander Mattison	1	4	4.0	4	0
Ameer Abdullah	1	1	1.0	1	0
TOTAL	24	343	14.3	49T	3

TOP DEFENSE	TOT	SOLO	AST	SCK	YDS	INT
Eric Kendricks	14	12	2	0.0	0.0	0
Cameron Dantzler	11	9	2	0.0	0.0	0
Anthony Harris	8	5	3	0.0	0.0	0

FIELD GOALS	FGM/FGA	PERCENT	RESULTS
	No Field Goals		

TEAM STATISTICS	FALCONS	VIKINGS
First Downs	24	19
3rd Down Eff. (Made/Att/Pct)	9/17/53%	3/10/30%
4th Down Eff. (Made/Att/Pct)	3/3/100%	1/2/50%
Total Net Yards	462	365
Total Plays	79	50
Yards Per Play	5.8	7.3
Rushes/Net Yards	37/99	13/32
Net Passing	363	333
Pass Attempts/Completions	40/30	36/24
Had Intercepted	0	3
Sacked/Yards Lost	2/8	1/10
Punts/Average	2/34.0	4/49.5
Penalties/Yards	5/25	3/30
Fumbles/Lost	2/1	0/0
Possession Time	40:07	19:53



WEEK 7

Detroit Lions 23, Atlanta Falcons 22 7,796 * Mercedes-Benz Stadium * Oct 25, 2020



Detroit Lions 7	3	3	10	_	23
Atlanta Falcons 0	14	0	8	_	22

	SCORING DRIVES						
TEAM	QTR	TIME	SCORING PLAY	DET	ATL		
Lions	1	04:16	D.Swift 3 yd. run (M.Prater kick) (9-71, 4:39)	7	0		
Falcons	2	10:55	T.Gurley 1 yd. run (Y.Koo kick) (13-89, 5:48)	7	7		
Falcons	2	00:29	C.Ridley 4 yd. pass from M.Ryan (Y.Koo kick) (14-98, 5:48)	7	14		
Lions	2	00:00	M.Prater 50 yd. Field Goal (5-43, 0:29)	10	14		
Lions	3	07:34	M.Prater 51 yd. Field Goal (11-53, 7:26)	13	14		
Lions	4	03:16	M.Prater 49 yd. Field Goal (4-1, 2:13)	16	14		
Falcons	4	01:04	T.Gurley 10 yd. run (M.Ryan-C.Ridley pass) (9-76, 2:12)	16	22		
Lions	4	00:00	T.Hockenson 11 yd. pass from M.Stafford (M.Prater kick) (8-75, 1:04)	23	22		

	DETROI	T LIOI	NS		
PASSING	ATT CP	YDS SK	/YD TD	LG INT	RTG
Matthew Stafford	36 25	340	2/18 1	36 0	108.6
TOTAL	36 25	340	2/18 1	36 0	108.6
RUSHING	ATT	YDS	AVG	LG	TD
Adrian Peterson	11	29	2.6	7	0
D'Andre Swift	9	27	3.0	13	1
Matthew Stafford	1	8	8.0	8	0
TOTAL	21	64	3.0	13	1
RECEIVING	NO	YDS	AVG	LG	TD
Kenny Golladay	6	114	19.0	29	0
Marvin Jones Jr.	5	80	16.0	23	0
T.J. Hockenson	5	59	11.8	16	1
D'Andre Swift	4	21	5.3	14	0
Danny Amendola	3	62	20.7	36	0
Isaac Nauta	1	3	3.0	3	0
Adrian Peterson	1	1	1.0	1	0
TOTAL	25	340	13.6	36	1
TOP DEFENSE	TOT	SOLO	AST SC	K YDS	INT
Darryl Roberts	6	6	0 0.		
Jamie Collins Sr.	6	2	4 0.		
Danny Shelton	5	1	4 0.	0.0	0

FIELD GOALS	FGM/FGA PERCENT	RESULTS
Matt Prater	3-4 75.0	(50, 51) 46WR (49)
TOTAL	3-4 75.0	

VI.FTatel KICK) (8-73, 1.0	J 4)			23	22
AT	LANTA	FALC	DNS		
PASSING	ATT CP		/YD TD	LG INT	RTG
Matt Ryan	42 31			28 0	105.1
TOTAL	42 31	338 2	2/16 1	28 0	105.1
RUSHING	ATT	YDS	AVG	LG	TD
Todd Gurley II	23	63	2.7	13	2
Brian Hill	2	3	1.5	2	0
Olamide Zaccheaus	1	0	0.0	0	0
TOTAL	26	66	2.5	13	2
RECEIVING	NO	YDS	AVG	LG	TD
Julio Jones	8	97	12.1	28	0
Hayden Hurst	6	68	11.3	17	0
Russell Gage	6	54	9.0	16	0
Calvin Ridley	5	69	13.8	27	1
Brian Hill	3	27	9.0	11	0
Todd Gurley II	2	19	9.5	11	0
Brandon Powell	1	4	4.0	4	0
TOTAL	31	338	10.9	28	1
TOP DEFENSE	тот	SOLO A	ST SCK	YDS	INT
Keanu Neal	11	10	1 1.0		0
Foyesade Oluokun	9	4	5 0.0		0
Kendall Sheffield	6	3	3 0.0	0.0	0

FGM/FGA PERCENT RESULTS
No Field Goals

TEAM STATISTICS	LIONS	FALCONS
First Downs	21	26
3rd Down Eff. (Made/Att/Pct)	3/10/30%	7/14/50%
4th Down Eff. (Made/Att/Pct)	0/1/0%	1/2/50%
Total Net Yards	386	388
Total Plays	59	70
Yards Per Play	6.5	5.5
Rushes/Net Yards	21/64	26/66
Net Passing	322	322
Pass Attempts/Completions	36/25	42/31
Had Intercepted	0	0
Sacked/Yards Lost	2/18	2/16
Punts/Average	3/59.0	4/45.0
Penalties/Yards	5/50	8/53
Fumbles/Lost	0/0	2/1
Possession Time	29:15	30:45

FIELD GOALS



RUSHING

WEEK 8

Atlanta Falcons 25, Carolina Panthers 17 5,240 🎓 Bank of America Stadium 🞓 Oct 29, 2020



17

Atlanta Falcons	6	10	3	6	_	25
Carolina Panthers	7	7	3	0	_	17

	SCORING DRIVES							
TEAM	QTR	TIME	SCORING PLAY	ATL	CAR			
Falcons	1	11:14	Y.Koo 20 yd. Field Goal (7-72, 3:46)	3	0			
Panthers	1	08:14	C.Samuel 12 yd. run (J.Slye kick) (6-75, 3:00)	3	7			
Falcons	1	02:36	Y.Koo 37 yd. Field Goal (12-57, 5:38)	6	7			
Panthers	2	12:40	C.Samuel 29 yd. pass from T.Bridgewater (J.Slye kick) (4-40, 2:07)	6	14			
Falcons	2	08:02	M.Ryan 13 yd. run (Y.Koo kick) (10-75, 4:38)	13	14			
Falcons	2	00:00	Y.Koo 36 yd. Field Goal (10-47, 3:55)	16	14			
Falcons	3	06:22	Y.Koo 29 yd. Field Goal (10-46, 5:10)	19	14			
Panthers	3	02:59	J.Slye 39 yd. Field Goal (11-48, 3:23)	19	17			
Falcons	4	11:01	T.Gurley 3 yd. run (kick failed, wr) (11-75, 6:58)	25	17			

ATLANTA FALCONS								
PASSING	ATT	CP	YDS	SK/YD	TD	LG	INT	RTG
Matt Ryan	30	21	281	2/11	0	28	1	85.6
TOTAL	30	21	281	2/11	0	28	1	85.6

Brian Hill	11	55	5.0	14	0
Todd Gurley II	18	46	2.6	11	1
Matt Ryan	6	27	4.5	13t	1
Qadree Ollison	1	3	3.0	3	0
TOTAL	36	131	3.6	14	2
RECEIVING	NO	YDS	AVG	LG	TD
Julio Jones	7	137	19.6	28	0
Hayden Hurst	5	54	10.8	18	0
Calvin Ridley	3	42	14.0	19	0
Russell Gage	2	25	12.5	19	0
Christian Blake	2	14	7.0	7	0
Brian Hill	2	9	4.5	9	0
TOTAL	21	281	13.4	28	0

TOTAL			•			
TOP DEFENSE	тот	SOLO	AST	SCK	YDS	INT
Keanu Neal	7	6	1	0.0	0.0	0
Deion Jones	6	5	1	1.0	8.0	0
A.J. Terrell	5	4	1	0.0	0.0	0

FIELD GOALS	FGM/FGA PE	RCENT	RESULTS
Younghoe Koo	4-4	100.0	(20, 37, 36, 29)
TOTAL	4-4	100.0	

CAROLINA PANTHERS									
PASSING	ATT	CP	YDS	SK/YD	TD	LG	INT	RTG	
Teddy Bridgewater	23	15	176	3/22	1	42	1	84.7	
PJ Walker	4	1	3	0/0	0	3	0	39.6	
TOTAL	27	16	179	3/22	1	42	1	76.0	

RUSHING	ATT	YDS	AVG	LG	TD
Mike Davis	13	66	5.1	17	0
Teddy Bridgewater	5	30	6.0	14	0
Jeremy Chinn	1	28	28.0	28	0
Curtis Samuel	3	23	7.7	12t	1
TOTAL	22	147	6.7	28	1

RECEIVING	NO	YDS	AVG	LG	TD
Robby Anderson	5	48	9.6	27	0
Curtis Samuel	4	31	7.8	29t	1
Ian Thomas	3	28	9.3	21	0
DJ Moore	2	55	27.5	42	0
Mike Davis	1	11	11.0	11	0
Chris Manhertz	1	6	6.0	6	0
TOTAL	16	170	11 2	42	-

TOP DEFENSE	TOT	SOLO	AST	SCK	YDS	INT
Jeremy Chinn	10	6	4	0.0	0.0	0
Tre Boston	8	6	2	0.0	0.0	0
Shaq Thompson	6	3	3	0.0	0.0	0

FIELD GOALS	FGM/FGA	PERCENT	RESULTS
Joey Slye	1-1	100.0	(39)
TOTAL	1-1	100.0	

TEAM STATISTICS	FALCONS	PANTHERS
First Downs	28	18
3rd Down Eff. (Made/Att/Pct)	3/9/33%	2/10/20%
4th Down Eff. (Made/Att/Pct)	0/0/0%	1/3/33%
Total Net Yards	401	304
Total Plays	68	52
Yards Per Play	5.9	5.8
Rushes/Net Yards	36/131	22/147
Net Passing	270	157
Pass Attempts/Completions	30/21	27/16
Had Intercepted	1	1
Sacked/Yards Lost	2/11	3/22
Punts/Average	1/39.0	2/39.0
Penalties/Yards	6/63	6/30
Fumbles/Lost	0/0	0/0
Possession Time	36:30	23:30



WEEK 9

Denver Broncos 27, Atlanta Falcons 34 7,665 🎓 Mercedes-Benz Stadium 🎓 Nov 8, 2020



			SCORING DRIVES		
TEAM	QTR	TIME	SCORING PLAY	DEN	ATL
Falcons	1	09:51	Y.Koo 52 yd. Field Goal (10-41, 5:09)	0	3
Falcons	1	01:24	O.Zaccheaus 51 yd. pass from M.Ryan (Y.Koo kick) (11-85, 5:36)	0	10
Broncos	2	13:27	B.McManus 43 yd. Field Goal (9-52, 2:57)	3	10
Falcons	2	09:18	B.Powell 9 yd. pass from M.Ryan (Y.Koo kick) (9-75, 4:09)	3	17
Falcons	2	01:44		3	20
Broncos	3	11:02	B.McManus 41 yd. Field Goal (9-54, 3:58)	6	20
Falcons	3	06:20	J.Jones 21 yd. pass from M.Ryan (Y.Koo kick) (6-80, 3:08)	6	27
Broncos	4	13:15	J.Jeudy 20 yd. pass from D.Lock (B.McManus kick) (10-70, 4:03)	13	27
Falcons	4	09:05		13	34
Broncos	4	03:53	T.Patrick 9 yd. pass from D.Lock (B.McManus kick) (7-69, 1:45)	20	34
Broncos	4	01:52		27	34

PASSING	ATT CP	YDS S	SK/YD	TD	LG I	NT	RTG
Drew Lock	48 25	313	1/11	2	41	1	77.9
TOTAL	48 25	313	1/11	2	41	1	77.9
RUSHING	ATT	YD	S A	VG	L	G	TD
Drew Lock	7	4	7	6.7	1	6	1
Phillip Lindsay	8	2	3	2.9		6	0
Melvin Gordon III	6	1	8	3.0		9	0
KJ Hamler	1	1	5 1	5.0	1	5	0
TOTAL	22	10	3	4.7	1	6	1

DENVER BRONCOS

RECEIVING	NO	YDS	AVG	LG	TD
Jerry Jeudy	7	125	17.9	41	1
KJ Hamler	6	75	12.5	36	0
Tim Patrick	4	29	7.3	9t	1
Noah Fant	3	45	15.0	32	0
DaeSean Hamilton	2	12	6.0	9	0
Nick Vannett	1	11	11.0	11	0
Melvin Gordon III	1	9	9.0	9	0
Albert Okwuegbunam	1	7	7.0	7	0
TOTAL	25	313	12.5	41	2

TOP DEFENSE	TOT	SOLO	AST	SCK	YDS	INT
Josey Jewell	10	9	1	0.0	0.0	0
Alexander Johnson	8	5	3	0.0	0.0	0
Kareem Jackson	6	6	0	0.0	0.0	0

FIELD GOALS	FGM/FGA	PERCENT	RESULTS
Brandon McManus	2-2	100.0	(43, 41)
TOTAL	2-2	100.0	

СР	YDS	CK /VD				_
		3K/ I D	Iυ	ΙG	INT	RTG
25	284	2/13	3	51	1	112.1
25	284	2/13	3	51	1	112.1
	25 25	25 284 25 284	25 284 2/13 25 284 2/13	25 284 2/13 3 25 284 2/13 3	25 284 2/13 3 51 25 284 2/13 3 51	CP YDS SK/YD TD LG INT 25 284 2/13 3 51 1 25 284 2/13 3 51 1

RUSHING	ATT	YDS	AVG	LG	TD
Todd Gurley II	19	53	2.8	13	1
Brian Hill	8	24	3.0	8	0
Matt Ryan	3	10	3.3	12	0
Brandon Powell	1	4	4.0	4	0
Keith Smith	1	1	1.0	1	0
TOTAL	32	92	2.9	13	1

RECEIVING	NO	YDS	AVG	LG	TD
Hayden Hurst	7	62	8.9	24	0
Julio Jones	5	54	10.8	21t	1
Olamide Zaccheaus	4	103	25.8	51t	1
Christian Blake	3	31	10.3	21	0
Russell Gage	2	11	5.5	8	0
Todd Gurley II	2	2	1.0	6	0
Luke Stocker	1	12	12.0	12	0
Brandon Powell	1	9	9.0	9t	1
TOTAL	25	28/	11 /	511	3

TOP DEFENSE	TOT	SOLO	AST	SCK	YDS	INT
Foyesade Oluokun	10	7	3	1.0	11.0	0
Deion Jones	6	5	1	0.0	0.0	0
A I Terrell	5	2	3	0.0	0.0	Ο

FIELD GOALS	FGM/FGA	PERCENT	RESULTS
Younghoe Koo	2-2	100.0	(52, 35)
TOTAL	2-2	100.0	

TEAM STATISTICS	BRONCOS	FALCONS
First Downs	23	23
3rd Down Eff. (Made/Att/Pct)	7/16/44%	6/13/46%
4th Down Eff. (Made/Att/Pct)	0/2/0%	0/0/0%
Total Net Yards	405	363
Total Plays	71	69
Yards Per Play	5.7	5.3
Rushes/Net Yards	22/103	32/92
Net Passing	302	271
Pass Attempts/Completions	48/25	35/25
Had Intercepted	1	1
Sacked/Yards Lost	1/11	2/13
Punts/Average	5/45.0	5/36.6
Penalties/Yards	5/65	5/61
Fumbles/Lost	2/0	0/0
Possession Time	26:33	33:27

THE LAST TIME

BY FALCONS		BY OPPONENT
208 yards, Michael Turner vs. St. Louis, 12/28/08	RUSHING 200 YARDS RUSHING	208 yards, Marshall Faulk @ St. Louis, 10/15/00
121 yards, Todd Gurley II vs. Carolina, 10/11/20	100 YARDS RUSHING	106 yards, Ronald Jones II @ Tampa Bay, 12/29/19
106 yards/101 yards, Jerious Norwood/Michael Vick vs. Arizona, 10/01/06	TWO 100-YARD RUSHERS	* Never Has Happened *
4 tds, Michael Turner: (1, 4, 1, 16) vs. Carolina, 11/23/08	FOUR TOUCHDOWNS RUSHING	4 tds/4 tds, Priest Holmes: (15, 2, 2, 1)/Derrick Blaylock: (7, 1, 3, 2) @ Kansas City, 10/24/04
3 tds, Devonta Freeman: (5, 9, 34) vs. San Francisco, 12/18/16	THREE TOUCHDOWNS RUSHING	3 tds, Dak Prescott: (2, 1, 1) @ Dallas, 09/20/20
2 tds, Todd Gurley II: (1, 10) vs. Detroit, 10/25/20	TWO TOUCHDOWNS RUSHING	2 tds, Dalvin Cook: (19, 7) @ Minnesota, 09/08/19
53 yards, Todd Gurley II vs. Denver, 11/08/20	50-74 YARD RUSHING	66 yards, Mike Davis @ Carolina, 10/29/20
121 yards, Todd Gurley II vs. Carolina, 10/11/20	75+ YARD RUSHING	89 yards, Mike Davis vs. Carolina, 10/11/20
215 yards vs. Arizona, 12/16/18	200-299 YARDS RUSHING (TEAM)	207 yards vs. Baltimore, 12/02/18
215 yards vs. Arizona, 12/16/18	200+ YARDS RUSHING (TEAM)	207 yards vs. Baltimore, 12/02/18
318 yards vs. Detroit, 09/07/08	300+ YARDS RUSHING (TEAM)	* Never Has Happened *
	RECEIVING	
157 yards/130/114 yards, Julio Jones/Calvin Ridley/Russell Gage vs. Seattle, 09/13/20	TWO 100-YARD RECEIVERS	106 yards/100 yards, CeeDee Lamb/Amari Cooper @ Dallas, 09/20/20
253 yards, Julio Jones vs. Tampa Bay, 11/26/17	200 YARDS RECEIVING	217 yards, Will Fuller V @ Houston, 10/06/19
103 yards, Olamide Zaccheaus vs. Denver, 11/08/20	100 YARDS RECEIVING	125 yards, Jerry Jeudy vs. Denver, 11/08/20
3 tds, Calvin Ridley: (18, 75, 9) vs. New Orleans, 09/23/18	THREE TOUCHDOWN RECEPTIONS	3 tds, Robert Tonyan: (19, 8, 21) @ Green Bay, 10/05/20
2 tds, Julio Jones: (20, 40) @ Minnesota, 10/18/20	TWO TOUCHDOWN RECEPTIONS	2 tds, Justin Jefferson: (11, 49) @ Minnesota, 10/18/20
* Never Has Happened *	TWO PLAYERS WITH TWO TD RECEPTIONS	Mike Evans: (19, 10)/Chris Godwin: (30, 19) @ Tampa Bay, 12/30/18
	PASSING	
503 yards, Matt Ryan vs. Carolina, 10/02/16	500 YARDS PASSING	* Never Has Happened *
42 att., Matt Ryan vs. Detroit, 10/25/20	40+ PASS ATTEMPTS	48 att., Drew Lock vs. Denver, 11/08/20
54 att., Matt Ryan vs. Seattle, 09/13/20	50+ PASS ATTEMPTS	50 att., Kyle Allen @ Carolina, 11/17/19
450 yards, Matt Ryan vs. Seattle, 09/13/20	400 YARDS PASSING	450 yards, Dak Prescott @ Dallas, 09/20/20
338 yards, Matt Ryan vs. Detroit, 10/25/20	300 YARDS PASSING	313 yards, Drew Lock vs. Denver, 11/08/20
5 tds, Matt Ryan: (18, 75, 9, 5, 5) vs. New Orleans, 09/23/18	FIVE TOUCHDOWN PASSES	5 tds, Deshaun Watson: (6, 33, 8, 12, 44) @ Houston, 10/06/19
4 tds, Matt Ryan: (20, 8, 40, 35) @ Minnesota, 10/18/20	FOUR TOUCHDOWN PASSES	4 tds, Aaron Rodgers: (6, 19, 8, 21) @ Green Bay, 10/05/20
3 tds, Matt Ryan: (51, 9, 21) vs. Denver, 11/08/20	THREE TOUCHDOWN PASSES	3 tds, Kirk Cousins: (11, 49, 2) @ Minnesota, 10/18/20
2 int, Damontae Kazee vs. Carolina, 12/08/19	TWO INTERCEPTION GAME	2 int, Anthony Harris @ Minnesota, 09/08/19
4 ints, Matt Ryan @ Arizona, 10/27/13	FOUR INTERCEPTIONS THROWN	4 ints, Kyle Allen @ Carolina, 11/17/19
3 ints, Matt Ryan vs. Philadelphia, 09/15/19	THREE INTERCEPTIONS THROWN	3 ints, Kirk Cousins @ Minnesota, 10/18/20

THE LAST TIME

2 ints, Matt Ryan vs. Jacksonville, 12/22/19	TIMO INTER CERTIONS TUROWAY	2 ints, Jameis Winston @ Tampa Bay,
	TWO INTERCEPTIONS THROWN	12/29/19
	COMBINED YARDS	
101 yards/361 yards, Steven Jackson/Matt Ryan vs. Arizona, 11/30/14	100-YARD RUSHER AND 300-YARD PASSER	103 yards/350 yards, Mark Ingram II/Drew Brees vs. New Orleans, 01/01/17
137 yards/371 yards, Julio Jones/Matt Ryan @ Minnesota, 10/18/20	100-YARD RECEIVER AND 300-YARD PASSER	125 yards/313 yards, Jerry Jeudy/Drew Lock vs. Denver, 11/08/20
121 yards/136 yards, Todd Gurley II/Calvin Ridley vs. Carolina, 10/11/20	100-YARD RUSHER AND 100-YARD RECEIVER	106 yards/134 yards, Ronald Jones II/Breshad Perriman @ Tampa Bay, 12/29/19
101 yards/361 yards/116 yards, Steven Jackson/Matt Ryan	100-YARD RUSHER, 300-YARD PASSER, 100-	103 yards/350 yards/156 yards, Mark Ingram II/Drew Brees
Harry Douglas vs. Arizona, 11/30/14	YARD RECEIVER	Michael Thomas vs. New Orleans, 01/01/17
	DEFENSE	
27 yards, Deion Jones @ Tampa Bay, 12/29/19	INTERCEPTED PASS RETURNED FOR A TOUCHDOWN	79 yards, Tashaun Gipson Sr. @ Houston, 10/06/19
0 yards, Olamide Zaccheaus @ San Francisco, 12/15/19	FUMBLE RETURNED FOR A TOUCHDOWN	91 yards, Devin White @ Tampa Bay, 12/29/19
@ San Diego, 11/30/08	SAFETY SCORED	Terrell Suggs @ Baltimore, 10/19/14
vs. N.Y. Giants, 12/16/12	SHUTOUT	@ Carolina, 12/13/15
* Never Has Happened *	FOUR SACK GAME	4.0 sk, Cameron Jordan vs. New Orleans, 11/28/19
3.0 sk, Vic Beasley Jr. @ L.A. Rams, 12/11/16	THREE SACK GAME	3.0 sk, Za'Darius Smith @ Green Bay, 10/05/20
2.0 sk/2.0 sk, Vic Beasley Jr./Takk McKinley vs. Carolina, 12/08/19	TWO SACK GAME	2.0 sk, Romeo Okwara vs. Detroit, 10/25/20
92 yards vs. Denver, 11/08/20	LESS THAN 100 RUSHING YARDS	64 yards vs. Detroit, 10/25/20
97 yards @ Minnesota, 09/08/19	LESS THAN 150 NET PASSING YARDS	97 yards vs. Baltimore, 12/02/18
178 yards vs. Arizona, 11/18/12	LESS THAN 200 YARDS NET OFFENSE	131 yards vs. Baltimore, 12/02/18
288 yards vs. Jacksonville, 12/22/19	LESS THAN 300 YARDS NET OFFENSE	290 yards @ San Francisco, 12/15/19
1 to vs. Denver, 11/08/20	AT LEAST ONE TURNOVER	1 to vs. Denver, 11/08/20
3 to @ Minnesota, 10/18/20	FORCED THREE+ TURNOVERS	3 to vs. New Orleans, 11/28/19
	SPECIAL TEAMS	
102 yards, Eric Weems @ Tampa Bay, 12/05/10	KICKOFF RETURNED FOR A TOUCHDOWN	89 yards, Micheal Spurlock vs. Tampa Bay, 11/07/10
78 yards, Kenjon Barner @ Carolina, 11/17/19	PUNT RETURNED FOR A TOUCHDOWN	73 yards, Patrick Crayton @ Dallas, 10/25/09
Michael Boley @ New Orleans, 10/16/05	BLOCKED FIELD GOAL RETURNED FOR A TOUCHDOWN	Josh Bullocks @ New Orleans, 09/25/06
* Never Has Happened *	BLOCKED PUNT RETURNED FOR A TOUCHDOWN	Michael Mauti @ New Orleans, 10/15/15
52 yards, Younghoe Koo vs. Denver, 11/08/20	MADE FIELD COAL OF FO VARDS OR	51 yards, Matt Prater vs. Detroit, 10/25/20
33 yards, Matt Bryant @ Tampa Bay, 12/18/17	BLOCKED FIELD GOAL	63 yards, Graham Gano @ Carolina, 11/16/14
Matt Bosher @ Minnesota, 09/08/19	BLOCKED PUNT	Kevin Huber vs. Cincinnati, 09/30/18
Younghoe Koo @ Carolina, 10/29/20	MISSED POINT AFTER TOUCHDOWN ATTEMPT	Mason Crosby @ Green Bay, 10/05/20
Matt Gay vs. Tampa Bay, 11/24/19	POINT AFTER TOUCHDOWN ATTEMPT BLOCKED	Jay Feely @ N.Y. Giants, 11/09/03
Foyesade Oluokun vs. Seattle, 09/13/20	SUCCESSFUL ONSIDE KICK	C.J. Goodwin @ Dallas, 09/20/20
5 fg, Younghoe Koo: (27, 33, 45, 43, 33) @ Tampa Bay, 12/29/19	FIVE FIELD GOALS	* Never Has Happened *

THE LAST TIME

4 fg, Younghoe Koo: (20, 37, 36, 29) @ Carolina, 10/29/20	FOUR FIELD GOALS	4 fg, Wil Lutz: (22, 47, 42, 45) vs. New Orleans, 11/28/19
3 fg, Younghoe Koo: (46, 31, 54) vs. Carolina, 10/11/20	THREE FIELD GOALS	3 fg, Matt Prater: (50, 51, 49) vs. Detroit, 10/25/20
	TEAM/MISCELLANEOUS	
506 yards vs. Seattle, 09/13/20	500 TOTAL YARDS OF OFFENSE	570 yards @ Dallas, 09/20/20
401 yards @ Carolina, 10/29/20	400 TOTAL YARDS OF OFFENSE	405 yards vs. Denver, 11/08/20
vs. Tampa Bay, 09/18/14	TOUCHDOWN ON OFFENSE, DEFENSE AND SPECIAL TEAMS	vs. Kansas City, 12/04/16
Matt Ryan vs. Detroit, 10/25/20	MADE TWO-POINT CONVERSION	Kirk Cousins/Kirk Cousins @ Minnesota, 10/18/20
Matt Ryan @ Dallas, 09/20/20	FAILED TWO-POINT CONVERSION	Nick Foles vs. Chicago, 09/27/20
vs. Tampa Bay, 09/18/14	50 POINTS	@ Houston, 10/06/19
@ Minnesota, 10/18/20	40 POINTS	@ Dallas, 09/20/20
@ Tampa Bay, 12/29/19	OVERTIME WIN	vs. New Orleans, 09/23/18
vs. New Orleans, 09/23/18	OVERTIME LOSS	@ Tampa Bay, 12/29/19
0 to @ Green Bay, 10/05/20	NO TURNOVERS	0 to vs. Detroit, 10/25/20

TEAM STATS

ATLANTA FALCONS / REGULAR SEASON WEEK 9 / THROUGH SUNDAY, NOVEMBER 8, 2020

WON 3, LOST 6							IN WINSTON	1 MORRIS (4 I (9 GAMES)
09/13	L	25-3	8	S	eattle			
09/20	L	39-4	0	at	Dallas			21,708
09/27	L	26-3	0	С	hicago			
10/05	L	16-30			Green Bay			
10/11	L	16-23			arolina			6,656
10/18	W	40-2			Minnesota			
10/25	L	22-2			etroit			7,796
10/29	W	25-17			Carolina			5,240
11/08	VV	34-2			enver			7,665
			2020	TEAMS	TATISTICS	;	ATL	OPP.
FIRST DOWNS							218	206
	shing						58	47
	sing						142	139
	nalty						18	20
	rd Dowr						53/122	41/106
	rd Dowr						43.4%	38.7%
	irth Dow						9/16	5/15
	irth Dow	n Effici	ency				56.3%	33.3%
TOTAL NET YARD							3,571	3,690
	g. Per Ga al Plays	ıme					396.8 631	410.0 572
	ai Fiays z. Per Pla						5.7	6.5
NET YARDS RUSH		a y					961	897
	z. Per Ga	me					106.8	99.7
	al Rushe						260	207
	z. Per Ru						3.7	4.3
NET YARDS PASSI							2,610	2,793
	z. Per Ga	ıme					290.0	310.3
Sac	ked/Ya	rds Lost					19/136	14/110
	ss Yard						2,746	2,903
	empts/(tions				352/236	351/238
	. of Com						67.0%	67.8%
	d Interce	pted					5	7
PUNTS/AVERAGE							30/40.7	28/47.9
	Punting	Avera	ge				38.5	42.5
PUNT RETURN/AV KICKOFF RETURN							9/10.2 15/19.9	8/5.8 28/23.6
INTERCEPTION RE		AVC					7/10.9	5/0.2
PENALTIES/YARD		AVG.					51/463	49/431
FUMBLES/BALL LO							6/3	9/3
TOUCHDOWNS	,,,,						26	30
	shing						11	8
	sing						15	22
	urns						0	0
EXTRA POINTS/A		TS					19/23	25/26
TWO POINT CON							1/3	2/4
	TEMPTS						22/23	14/16
AVG. TIME OF PO		N					31:50	28:10
* SCORE BY PERIO	SSESSIC	N	Q1	Q2	Q3	Q	4 01	PTS
AVG. TIME OF POS * SCORE BY PERIO TEAM	SSESSIC	N	62	75	39	6	4 0 1	PTS 243
AVG. TIME OF POS * SCORE BY PERIO TEAM OPPONENTS	SSESSIC	iN			39 51	6	4 0 1	PTS) 243) 25
AVG. TIME OF PO: * SCORE BY PERIO TEAM OPPONENTS SCORING	DS TD	RU	62 41 PA	75 60 RT	39 51 K-PAT	6 9 FG	4 O1 7 C 9 C	PTS 0 243 0 25
AVG. TIME OF PO: * SCORE BY PERIO TEAM OPPONENTS SCORING Y. Koo	DS TD	RU O	62 41 PA 0	75 60 RT 0	39 51 K-PAT 18/21	6 9 FG 21/22	4 OI 7 0 9 0 2PT S 0 0	PTS 0 243 0 25 PTS 8
AVG. TIME OF PO: * SCORE BY PERIO TEAM OPPONENTS SCORING Y. Koo T. Gurley II	DS TD 0 9	RU O 9	62 41 PA 0 0	75 60 RT 0	39 51 K-PAT 18/21 0/0	6 9 FG 21/22 0/0	4 OI 7 0 9 0 2PT S 0 0 0 0	PT 243) 243) 25 PT 8
AVG. TIME OF PO: *SCORE BY PERIO TEAM OPPONENTS SCORING Y. Koo T. Gurley II C. Ridley	TD 0 9 6	RU 0 9	62 41 PA 0 0 6	75 60 RT 0 0	39 51 K-PAT 18/21 0/0 0/0	6 9 FG 21/22 0/0 0/0	4 OI 7 0 9 0 2PT S 0 0 0 0 1 0	PT 243 0 243 0 25 PT 8 54 38
AVG. TIME OF PO: SCORE BY PERIO TEAM OPPONENTS SCORING Y. Koo T. Gurley II C. Ridley H. Hurst	TD 0 9 6 3	RU 0 9 0	62 41 PA 0 0 6 3	75 60 RT 0 0 0	39 51 K-PAT 18/21 0/0 0/0 0/0	6 9 FG 21/22 0/0 0/0 0/0	4 OI 7 C 9 C 2PT S 0 0 0 0 1 0 0 0	PTS 0 243 0 25 PTS 8 54 38
SCORE BY PERIO TEAM OPPONENTS SCORING Y. Koo T. Gurley II C. Ridley H. Hurst J. Jones	TD 0 9 6 3 3	RU 0 9 0 0	62 41 PA 0 0 6 3 3	75 60 RT 0 0 0 0	39 51 K-PAT 18/21 0/0 0/0 0/0 0/0	6 9 FG 21/22 0/0 0/0 0/0 0/0	4 OT 0 0 0 0 0 0 0 0 0 0 0 0 0 0 0 0 0 0	PTS 243 25 PTS 8 8 54 38
AVG. TIME OF PO: *SCORE BY PERIO TEAM OPPONENTS SCORING Y. Koo T. Gurley II C. Ridley H. Hurst J. Jones R. Gage	TD 0 9 6 3 3 1	RU 0 9 0 0	62 41 PA 0 0 6 3 3	75 60 RI 0 0 0 0 0	39 51 K-PAT 18/21 0/0 0/0 0/0 0/0 0/0	FG 21/22 0/0 0/0 0/0 0/0 0/0 0/0	4 OT 0 0 0 0 0 0 0 0 0 0 0 0 0 0 0 0 0 0	PTS 243 25 PTS 8 54 38 18 18 18 18 18 18 18 18 18 18 18 18 18
AVG. TIME OF PO: SCORE BY PERIO TEAM OPPONENTS SCORING Y. Koo T. Gurley II C. Ridley H. Hurst J. Jones R. Gage B. Hill	TD 0 9 6 3 3 1 1	RU 0 9 0 0 0	62 41 PA 0 0 6 3 3 1	75 60 RI 0 0 0 0 0 0	39 51 K-PAT 18/21 0/0 0/0 0/0 0/0 0/0 0/0	66 9 21/22 0/0 0/0 0/0 0/0 0/0 0/0	2PT S 0 0 0 0 0 0 0 0 0 0 0 0 0 0 0 0 0 0	PTS 243 25 PTS 8 54 38 18
AVG. TIME OF PO: SCORE BY PERIO TO THE STANDARD OPPONENTS SCORING Y. Koo T. Gurley II C. Ridley H. Hurst J. Jones R. Gage B. Hill B. Powell	TD 0 9 6 3 3 1	RU 0 9 0 0	62 41 PA 0 0 6 3 3	75 60 RI 0 0 0 0 0	39 51 K-PAT 18/21 0/0 0/0 0/0 0/0 0/0 0/0 0/0	FG 21/22 0/0 0/0 0/0 0/0 0/0 0/0 0/0 0/0 0/0	4 OT 0 0 0 0 0 0 0 0 0 0 0 0 0 0 0 0 0 0	PTS 243 25 PTS 8 8 18 18 18 6 6 6
AVG. TIME OF PO: SCORE BY PERIO TEAM OPPONENTS SCORING Y. Koo T. Gurley II C. Ridley H. Hurst J. Jones R. Gage B. Hill B. Powell M. Ryan	TD 0 9 6 3 3 1 1 1 1 1 1	RU 0 9 0 0 0 0 1	PA 0 0 6 3 3 1 0 1 0	75 60 RT 0 0 0 0 0 0 0	39 51 K-PAT 18/21 0/0 0/0 0/0 0/0 0/0 0/0 0/0 0/0	66 99 FG 21/22 0/0 0/0 0/0 0/0 0/0 0/0 0/0 0/0	4 OT 7 0 0 9 0 0 0 0 0 0 0 0 0 0 0 0 0 0 0 0	PTS 243 257 PTS 8 54 38 18 18 6 6
AVG. TIME OF PO: *SCORE BY PERIO TEAM OPPONENTS **SCORING** Y. Koo T. Gurley II C. Ridley H. Hurst J. Jones R. Gage B. Hill B. Powell M. Ryan O. Zaccheaus	TD 0 9 6 3 3 1 1 1 1	RU 0 9 0 0 0 0	PA 0 0 6 3 3 1 0	75 60 RT 0 0 0 0 0 0	39 51 K-PAT 18/21 0/0 0/0 0/0 0/0 0/0 0/0 0/0	FG 21/22 0/0 0/0 0/0 0/0 0/0 0/0 0/0 0/0 0/0	4 OT 7 0 0 0 0 0 0 0 0 0 0 0 0 0 0 0 0 0 0	PTS 243 257 PTS 8
AVG. TIME OF PO: *SCORE BY PERIO TEAM OPPONENTS SCORING Y. Koo T. Gurley II C. Ridley H. Hurst J. Jones R. Gage B. Hill B. Powell M. Ryan	TD 0 9 6 3 3 1 1 1 1 1 1 1 1	RU 0 9 0 0 0 0 1 0	PA 0 0 6 3 3 1 0 1 0 1	75 60 RI 0 0 0 0 0 0 0 0 0	39 51 K-PAT 18/21 0/0 0/0 0/0 0/0 0/0 0/0 0/0 0/0	66 99 FG 21/22 0/0 0/0 0/0 0/0 0/0 0/0 0/0 0/0 0/0	4 OT 7 9 0 0 0 0 0 0 0 0 0 0 0 0 0 0 0 0 0 0	PTS 243 257 PTS 81 83 54 38 18 16 66 66 64

* RUSHING	NO.	YDS	Α\	/G	LONG		TD
T. Gurley II	159	584	3		35t		9
B. Hill	56	243		.3	35t		1
M. Ryan	22	68		.1	13t		1
I. Smith	12	41		.4	9		0
C. Ridley	3	14	4		8		0
K. Smith	3	4		3	2		0
B. Powell	1	4	4		4		0
Q. Ollison	1	2	3.		2		0
S. Neasman	1	0		.0	0		0
O. Zaccheaus R. Gage	1	-2		0	-2		0
TEAM	260	961		.0	35t		11
OPPONENTS	207	897		.3	45		8
* RECEIVING	TAR 68	NO. 43	YDS 657	AVG 15.3	LONG 63	<u> </u>	TD
C. Ridley J. Jones	56	43	638	14.8	44		6
H. Hurst	54	37	411	11.1	42t		3
R. Gage	52	35	379	10.8	27		1
O. Zaccheaus	28	18	253	14.1	51t		i
B. Hill	20	16	111	6.9	22		0
C. Blake	12	9	97	10.8	21		0
T. Gurley II	22	15	79	5.3	14		0
I. Smith	10	7	43	6.1	17		0
B. Powell	8	5	40	8.0	13		1
L. Stocker	5	3	20	6.7	12		0
K. Smith	6	4	11	2.8	4		0
J. Graham	1	1	7	7.0	7		0
TEAM	342	236	2,746	11.6	63		15
OPPONENTS	336	238	2,903	12.2	58		22
'INTERCEPTIONS	NO.	YDS	A۱	/G	LONG		TD
B. Wreh-Wilson	2	26	13	.0	23		0
R. Allen	1	19	19		19		0
D. Jones	1	17	17		17		0
F. Oluokun	1	14	14		14		0
A. Terrell	1	0	0		0		0
D. Dennard	1	0	0		0		0
TEAM	7	76		.9	23		0
OPPONENTS	5	1	0	.2	1		0
* FUMBLES	FUM	LST		FF	REC		TD
S. Neasman	1	1		0	0		0
B. Hill	1	1		0	0		0
M. Ryan	2	1		0	0		0
J. Tuioti-Mariner	0	0		0	1		0
K. Smith	0	0		0	1		0
T. Gurley II	1	0		0	1		0
B. Powell	1	0		0	0		0
TEAM	6 9	3		0	3		0
OPPONENTS	9	3		U	3		0
* PUNTING	NO.	YDS A	/G NI	ET TB	IN	LG	В
S. Hofrichter	30	1,222 40).7 38	1.5 1	9	55	0
TEAM	30	1,222 40).7 38	1.5 1	9	55	0
OPPONENTS	28	1,342 47	7.9 42	2.5 3	13	67	0
* PUNT RETURNS	DET	50	VDC	A)/C	LONG		TD
B. Powell	RET	FC 12	YDS 92	AVG 10.2	LONG 24		0
TEAM	9	12	92	10.2	24		0
OPPONENTS		15	46	5.8	15		
* KICKOFF RETURNS	NO.	YDS		/G	LONG		TD
B. Powell	14	286	20		29		0
J. Graham	1	13	13		13		0
TEAM	15	299	19		29		0
OPPONENTS	28	662	23	0.6	40		0
* FIELD GOALS	1-19	20-29	30	-39	40-49		50+
Y. Koo	0/0	5/5	6	/6	7/8		3/3
E. Fry	0/0	1/1	0	/0	0/0		0/0
TEAM	0/0	6/6		/6	7/8		3/3
OPPONENTS	0/0	1/1	E	/5	6/8		2/2

2-Pt Conv: C. Ridley 1, TM 1-3, OPP 2-4

SACKS: D. Jones 2.5, G. Jarrett 2.5, D. Fowler Jr. 2.0, C. Harris 2.0, T. McKinley 1.0, K. Neal 1.0, L. Oliver 1.0, A. Bailey 1.0, F. Oluokun 1.0, TM 14.0, OPP 19.0 FUM/LOST: M. Ryan 2/1, S. Neasman 1/1, B. Hill 1/1, T. Gurley II 1/0, B. Powell 1/0, TM 6/3, OPP 9/3

* PASSING	ATT	CMP	YDS	CMP%	YDS/ATT	TD	TD%	INT	INT%	LONG	SACK/	LOST	RATING
M. Ryan	351	236	2,746	67.2	7.8	15	4.3	5	1.4	63	19/	136	99.0
R. Gage	1	0	0	0.0	0.0	0	0.0	0	0.0	0	0/	0	39.6
TEAM	352	236	2,746	67.0	7.8	15	4.3	5	1.4	63	19/	136	98.7
ODDONENTS	351	220	2 902	67.0	9.2	22	6.2	7	2.0	50	14/	110	105.6

DEFENSIVE STATS

	2020 REGULAR SEASON ATLANTA FALCONS DEFENSIVE STATS (THROUGH WEEK 9)											
POS.	PLAYER	TKL	AST.	TOTAL	TFL	SACKS/YDS.	QBH	FR	FF	INT./YDS.	PD	
LB	F. Oluokun	44	20	64	3	1.0/11.0	4	0	3	1/14	3	
LB	D. Jones	35	22	57	6	2.5/19.5	6	0	0	1/17	4	
S	K. Neal	41	15	56	6	1.0/9.0	3	0	0	0/0	1	
СВ	I. Oliver	32	13	45	3	1.0/12.0	1	0	0	0/0	5	
DB	A. Terrell	25	10	35	1	0.0/0.0	1	0	0	1/0	2	
DT	G. Jarrett	15	17	32	6	2.5/17.0	13	1	0	0/0	0	
СВ	K. Sheffield	20	8	28	0	0.0/0.0	0	0	1	0/0	2	
LB	M. Walker	15	10	25	1	0.0/0.0	2	0	1	0/0	0	
S	D. Kazee	16	4	20	0	0.0/0.0	0	0	1	0/0	0	
DE	S. Means	10	10	20	1	0.0/0.0	3	0	0	0/0	0	
СВ	D. Dennard	12	7	19	1	0.0/0.0	0	0	0	1/0	4	
DE	D. Fowler Jr.	8	8	16	3	2.0/7.5	6	0	1	0/0	0	
DE	J. Cominsky	8	5	13	2	0.0/0.0	1	1	0	0/0	0	
S	R. Allen	8	3	11	1	0.0/0.0	0	0	0	1/19	3	
DT	J. Tuioti-Mariner	8	1	9	0	0.0/0.0	3	0	0	0/0	1	
DE	A. Bailey	5	4	9	2	1.0/10.0	2	0	0	0/0	0	
DE	C. Harris	4	5	9	2	2.0/15.0	3	0	0	0/0	1	
DT	T. Davison	3	6	9	0	0.0/0.0	0	0	0	0/0	0	
DE	T. McKinley	5	3	8	1	1.0/9.0	7	0	0	0/0	1	
S	J. Hawkins	3	3	6	0	0.0/0.0	0	0	0	0/0	0	
S	S. Neasman	5	0	5	1	0.0/0.0	0	0	0	0/0	0	
S	J. Carter	4	1	5	0	0.0/0.0	0	0	0	0/0	0	
СВ	B. Wreh-Wilson	3	2	5	1	0.0/0.0	0	0	0	2/26	3	
DT	M. Davidson	2	2	4	0	0.0/0.0	0	0	0	0/0	1	
LB	L. Reynolds	2	1	3	0	0.0/0.0	0	0	0	0/0	1	
DT	D. Senat	2	1	3	0	0.0/0.0	0	1	0	0/0	0	
LB	P. Taumoepenu	2	0	2	0	0.0/0.0	0	0	0	0/0	0	
WR	B. Powell	1	0	1	0	0.0/0.0	0	0	0	0/0	0	
LB	E. Robinson	0	1	1	0	0.0/0.0	1	0	0	0/0	0	
	FALCONS TOTALS	338	182	520	41	14.0/110.0	56	3	7	7/76	32	
	OPP. TOTALS	375	205	580	41	19.0/136.0	55	2	5	5/1	38	

 $Ast. = Assist, TFL = Tackle \ for \ a \ Loss, QBH = Quarterback \ Hits, INT. = Interception, FR = Fumble \ Recovery, FF = Forced \ Fumble, PD = Pass \ Defense$

POS.	.PLAYER		AST.	СОМЕ	3.FFFRBI
DT	Tuioti-Mariner, Jacob	7	1	8	0 1 0
LB	Robinson, Edmond	2	4	6	0 0 0
S	Hawkins, Jaylinn	4	1	5	0 0 0
FB	Smith, Keith	1	4	5	0 0 0
LB	Reynolds, LaRoy	3	1	4	0 0 0
WR	Blake, Christian	2	0	2	0 0 0
S	Neal, Keanu	2	0	2	0 0 0
LB	Walker, Mykal	2	0	2	0 0 0
WR	Zaccheaus, Olamide	2	0	2	0 0 0
TE	Graham, Jaeden	0	2	2	0 0 0
СВ	Hall, Tyler	0	2	2	0 0 0
СВ	Miller, Jordan	1	0	1	0 0 0
S	Neasman, Sharrod	1	0	1	0 0 0
TE	Stocker, Luke	1	0	1	0 0 0
K	Koo, Younghoe	0	1	1	0 0 0

			DE	FENSIVE STATS B	Y RAI	NK			
SACKS		INTERCEPTION	۱S	TACKLES FOR L	.OSS	PASSES DEFENS	ED	QUARTERBACK I	HITS
PLAYER									
G. Jarrett	2.5	B. Wreh-Wilson	2	G. Jarrett	6	I. Oliver	5	G. Jarrett	13
D. Jones	2.5	R. Allen	- 1	D. Jones	6	D. Dennard	4	T. McKinley	7
D. Fowler Jr.	2.0	D. Dennard	1	K. Neal	6	D. Jones	4	D. Fowler Jr.	6
C. Harris	2.0	D. Jones	- 1	D. Fowler Jr.	3	R. Allen	3	D. Jones	6
A. Bailey	1.0	F. Oluokun	- 1	I. Oliver	3	F. Oluokun	3	F. Oluokun	4
T. McKinley	1.0	A. Terrell	1	F. Oluokun	3	B. Wreh-Wilson	3	C. Harris	3
K. Neal	1.0			A. Bailey	2	K. Sheffield	2	S. Means	3
I. Oliver	1.0			J. Cominsky	2	A. Terrell	2	K. Neal	3
F. Oluokun	1.0			C. Harris	2	M. Davidson	1	J. Tuioti-Mariner	3
				R. Allen	1	C. Harris	1	A. Bailey	2
				D. Dennard	1	T. McKinley	1	M. Walker	2
				T. McKinley	1	K. Neal	1	J. Cominsky	1
				S. Means	1	L. Reynolds	1	I. Oliver	- 1
				S. Neasman	1	J. Tuioti-Mariner	1	E. Robinson	1
				A. Terrell	1			A. Terrell	1
				M. Walker	1				
				B. Wreh-Wilson	1				

OPPONENT STATS

NEW ORLEANS SAINTS / REGULAR SEASON WEEK 10 / THROUGH SUNDAY, NOVEMBER 15, 2020

WON 7, LOST 2

09/13	W	34-23		_	Tampa Bay			
09/13		24-34			at Las Vegas			
09/27	L :	30-37			Green Bay			
10/04		35-29			at Detroit			
10/12	W	30-27 (0	T)	- 1	A. Charger	s		
10/25		27-24			Carolina			3,000
11/01		26-23 (C	T)		at Chicago			
11/08		38-3			at Tampa Ba			15,740
11/15	w :	27-13			San Francisc	0		5,979
			2020	TEAM S	TATISTICS			
							NO	OPP.
FIRST DOWN							210 74	182 38
	Rushing Passing						123	113
	Penalty						13	31
	Third Dov	n-Made	/Att				57/119	54/121
	Third Dov						47.9%	44.6%
	Fourth Do						5/8	9/16
	Fourth Do	wn Effici	ency				62.5%	56.3%
TOTAL NET Y							3,358	2,774
	Avg. Per C						373.1	308.2
	Total Play						593	549
NET YARDS R	Avg. Per P	lay					5.7	5.1
NET YARDS H							1,087 120.8	691 76.8
	Avg. Per G Total Rush						266	208
	Avg. Per R						4.1	3.3
NET YARDS P	ASSING	usii					2.271	2,083
	Avg. Per C	ame					252.3	231.4
	Sacked/Y	ards Los	t				13/86	24/175
	Gross Yar	ds					2,357	2,258
	Attempts,	/Comple	tions				314/230	317/206
	Pct. of Co						73.2%	65.0%
	Had Interd	epted					3	9
PUNTS/AVER							30/41.5	33/47.3
PUNT RETUR	Net Puntir	ng Avera	ge				39.7	38.4
KICKOFF RET							23/11.9 20/26.0	9/3.6 20/17.0
INTERCEPTIO		/AVG					9/7.3	3/17.0
PENALTIES/Y		, , , , , , , , , , , , , , , , , , , ,					52/642	39/333
FUMBLES/BA							18/6	7/4
TOUCHDOW							31	25
	Rushing						12	5
	Passing						18	20
	Returns						1	0
EXTRA POINT							31/31	22/23
TWO POINT OF							0/0 18/19	1/2 13/16
AVG. TIME O							31:40	28:20
		0.11						
* SCORE BY P TEAM	ERIODS		Q1 51	Q2 117	Q3 36	Q4 61		FTS 6 271
OPPONENTS			43	68	45	57		213
SCORING	20	011			K-PAT	FG		
W. Lutz	TD 0	RU	PA 0	RT O	31/31	18/19	2PT 9	
A. Kamara	11	7	4	0	0/0	0/0	1 (
J. Cook	4	0	4	ō	0/0	0/0	0 0	
E. Sanders	3	0	3	0	0/0	0/0	0 0	18
T. Smith	3	0	3	0	0/0	0/0	0 0	
D. Brees	2	2	0	0	0/0	0/0	0 0	
T. Hill	2	1	1	0	0/0	0/0	0 0	
L. Murray	2	2	0	0	0/0	0/0	0 0	
D. Harris	1	0	1	0	0/0	0/0	0 0	
J. Hill	1	0	1	0	0/0	0/0	0 0	
J. Jenkins	1	0	0	1	0/0	0/0	0 0	
A. Trautman		U		U	0/0	0/0	0 () 6

* RUSHING							
	NO.	YDS	Α'	VG	LONG	T	D
A. Kamara	104 90	486 378	4	1.7	49 25		7
L. Murray T. Hill	34	3/8 186		i.2	25		2
D. Harris	5	28		.6	11		0
D. Washington	5	9		.8	5		0
M. Burton	5 15	8		.6).1	4		0
D. Brees T. Montgomery II	1	-4		1.0	-4		0
J. Winston	7	-5		0.7	3		0
TEAM	266	1,087		lil .	49		12
OPPONENTS	208	691	3	.3	38		5
* RECEIVING	TAR	NO.	YDS	AVG	LONG	T	D
A. Kamara E. Sanders	80 42	67 31	648 347	9.7 11.2	52t 25		3
T. Smith	35	26	305	11.7	29		3
J. Cook	34	21	279	13.3	46		4
D. Harris	24	19	184	9.7	40		1
M. Callaway M. Thomas	19 18	15 10	136	9.1	16 20		0
L. Murray	14	12	94	7.8	19		0
T. Hill	9	6	74	12.3	21		1
A. Trautman	7	6	73	12.2	29		1
J. Hill	9	7 2	45 25	6.4 12.5	16 17		1
T. Montgomery II A. Carr	2	2	16	8.0	10		0
M. Burton	2	2	15	7.5	12		0
B. Fowler	6	2	11	5.5	7		0
J. Johnson	3	1	5 5	5.0 5.0	5 5		0
T. Lewis TEAM	308	230	2,357	10.2	52t		8
OPPONENTS	304	206	2,258	11.0	74 t		0
* INTERCEPTIONS	NO.	YDS		/G	LONG		D
M. Williams	2	17	8.	.5	17		0
M. Jenkins	2	10	5.		9		0
P. Robinson	2	0 36	0.		0 36t		0
J. Jenkins D. Onyemata	1	36	3.		361		0
M. Lattimore	i	0	0.		0		0
TEAM	9	66		.3	36 t		1
OPPONENTS	3	51	17	.0	39		0
* FUMBLES	FUM	LS"		FF	REC		D
D. Brees	5 4	2		0	2		0
T. Hill D. Harris	3	1		0	0		0
J. Cook	1	1		0	0		0
E. Sanders	1	0		0	0		0
J. Gray	0			0	2		0
A. Peat	0	0		0	1		0
A. Peat J. Hill	0 1 1	0		0 0 0	1 0 0		0
A. Peat J. Hill E. McCoy T. Smith	0 1 1	0 0 0		0 0 0 0	1 0 0 2		0 0 0
A. Peat J. Hill E. McCoy T. Smith A. Kamara	0 1 1 1	0 0 0 0		0 0 0 0	1 0 0 2 2		0 0 0 0
A. Peat J. Hill E. McCoy T. Smith A. Kamara TEAM	0 1 1	0 0 0		0 0 0 0	1 0 0 2		0 0 0 0 0
A. Peat J. Hill E. McCoy T. Smith A. Kamara TEAM OPPONENTS	0 1 1 1 1 1 1 18	0 0 0 0 0 0 6		0 0 0 0 0 0 1	1 0 0 2 2 2		0 0 0 0 0
A. Peat J. Hill E. McCoy T. Smith A. Kamara TEAM OPPONENTS * PUNTING	0 1 1 1 1 1 18 7	0 0 0 0 0 0 6 4	VG NE	0 0 0 0 0 0 0	1 0 0 2 2	LG	0 0 0 0 0
A. Peat J. Hill E. McCoy T. Smith A. Kamara TEAM OPPONENTS * PUNTING T. Morstead	0 1 1 1 1 18 7 NO.	0 0 0 0 0 0 6 4 YDS A	1.5 39	0 0 0 0 0 0 0	1 0 0 2 2 2 11 2	LG 51	0 0 0 0 0
A. Peat J. Hill E. McCoy T. Smith A. Kamara TEAM OPPONENTS	0 1 1 1 1 1 18 7	0 0 0 0 0 0 6 4 YDS A 1,244 4	VG NB 1.5 39 1.5 39 7.3 38	0 0 0 0 0 0 0 1 ET TB	1 0 0 2 2 2 11 2 IN 14	LG 51 51	0 0 0 0 0
A. Peat J. Hill E. McCoy T. Smith A. Kamara TEAM OPPONENTS * PUNTING T. Morstead TEAM OPPONENTS	0 1 1 1 1 18 7 NO. 30 30 33	0 0 0 0 0 0 0 0 0 0 0 0 0 0 0 0 0 0 0	1.5 39 1.5 39 7.3 38	0 0 0 0 0 0 0 1 TB.7 1 1.7 1	1 0 0 2 2 11 2 IN 14 14	LG 51 51 59	0 0 0 0 0
A. Peat J. Hill E. McCoy T. Smith A. Kamara TEAM OPPONENTS * PUNTING T. Morstead TEAM OPPONENTS * PUNT RETURNS D. Harris	0 1 1 1 1 18 7 NO. 30 30 33 RET 16	0 0 0 0 0 0 0 0 0 0 0 0 0 0 0 0 0 0 0	1.5 39 1.5 39 7.3 38 YDS 205	0 0 0 0 0 0 0 0 1 TB 0.7 1 1 1.4 1 1 AVG 12.8	1 0 0 2 2 11 2 IN 14 14 4 LONG	LG 51 51 59	0 0 0 0 0 0 B 0 0 0 D 0
A. Peat J. Hill E. McCoy T. Smith A. Kamara TEAM OPPONENTS "PUNTING T. Morstead TEAM OPPONENTS "PUNT RETURNS D. Harris M. Callaway	0 1 1 1 1 1 18 7 NO. 30 30 30 33 RET 16 6	0 0 0 0 0 0 0 0 0 0 0 0 0 0 0 0 0 0 0	1.5 39 1.5 39 7.3 38 YDS 205 69	0 0 0 0 0 0 0 1 ET TB 7 1 2.7 1 1.4 1 AVG 12.8 11.5	1 0 0 0 2 2 2 11 2 IN 14 4 4 LONG 42 19	LG 51 51 59	0 0 0 0 0 0 0 0 0 0 0 0 0 0 0 0 0 0 0
A. Peat J. Hill E. McCoy T. Smith A. Kamara TEAM OPPONENTS PUNTING T. Morstead TEAM OPPONENTS PUNT RETURN D. Harris M. Callaway A. Kamara	0 1 1 1 1 18 7 NO. 30 30 30 33 RET 16 6	0 0 0 0 0 0 0 0 0 0 0 0 0 0 0 0 0 0 0	1.5 39 1.5 39 7.3 38 YDS 205 69 0	0 0 0 0 0 0 0 1 ET TB 2.7 1 1.2.7 1 1.4 1 AVG 12.8 11.5 0.0	1 0 0 2 2 2 111 2 IN 144 14 4 LONG 42 19 0 0	LG 51 51 59	0 0 0 0 0 0 0 0 0 0 0 0 0 0 0 0 0 0 0
A. Peat J. Hill E. McCoy T. Smith A. Kamara TEAM OPPONENTS *PUNTING T. Morstead TEAM OPPONENTS *PUNT RETURNS D. Harris M. Callaway A. Kamara TEAM	0 1 1 1 1 18 7 NO. 30 30 30 33 RET 16 6 6 1 23	O O O O O O O O O O O O O O O O O O O	11.5 39 11.5 39 7.3 38 YDS 205 69 0 274	0 0 0 0 0 0 0 0 0 0 0 1 1 1 1 1 1 1 1 1	1 0 0 2 2 2 111 2 1N 14 4 LONG 42 19 0 42	LG 51 51 59	000000 B 000 D 0000
A. Peat J. Hill E. McCoy T. Smith A. Kamara TEAM OPPONENTS PUNENTS PUNENTS PUNENTS PUNENT RETURNS D. Harris M. Callaway A. Kamara TEAM OPPONENTS	0 1 1 1 1 18 7 NO. 30 30 30 33 RET 16 6 1 23 9	O 0 0 0 0 0 0 0 0 0 0 0 0 0 0 0 0 0 0 0	1.5 39 1.5 39 7.3 38 YDS 205 69 0 274 32	0 0 0 0 0 0 0 0 0 0 1 1 1 2.7 1 1 2.7 1 1 1.4 1 1 1 1 1 1 1 1 1 1 1 1 1 1 1 1	1 0 0 0 2 2 2 11 2 2 IN 14 14 4 LONG 42 19 0 42 12	LG 51 51 59	000000 B 000 D 00000
A. Peat J. Hill E. McCoy T. Smith A. Kamara TEAM OPPONENTS PUNTING PUNTING OPPONENTS PUNTING DHORNETS PUNT RETURNS D. Harris M. Callavay A. Kamara TEAM OFFONENTS *KICKOFF RETURNS ** *KICKOFF RETURNS	0 1 1 1 1 18 7 NO. 30 30 30 33 RET 16 6 6 1 23	0 0 0 0 0 0 0 0 0 0 0 0 0 0 0 0 0 0 0	1.5 39 1.5 39 7.3 38 YDS 205 69 0 274 32	0 0 0 0 0 0 0 0 0 1 1 ET TB 2.7 1 1.4 1 1 AVG 11.5 0.0 11.9 3.6	1 0 0 2 2 2 111 2 IN 144 14 4 LONG 42 19 0 42 12 LONG	LG 51 51 59 T	000000 B 000 D 0000 D
A. Peat J. Hill E. McCoy T. Smith A. Kamara TEAM OPPONENTS *PUNTING T. Morstead TEAM OPPONENTS *PUNT RETURNS D. Harris M. Callaway A. Kamara TEAM OPPONENTS **ICHOFF RETURNS D. Harris **KICKOFF RETURNS D. Harris **KICKOFF RETURNS D. Harris	0 1 1 1 1 1 1 8 7 NO. 30 30 30 33 RET 16 6 1 23 9	O 0 0 0 0 0 0 0 0 0 0 0 0 0 0 0 0 0 0 0	1.5 39 1.5 39 7.3 38 YDS 205 69 0 274 32	0 0 0 0 0 0 0 0 1 1 ET TB 1.7 1 1.4.4 1 1 AVG 12.8 11.5 0.0 11.9 3.6	1 0 0 0 2 2 2 11 2 2 IN 14 14 4 LONG 42 19 0 42 12	LG 51 51 59 T	000000 B000 D0000 D0
A. Peat J. Hill E. McCoy T. Smith A. Kamara TEAM OPPONENTS PUNTING T. Morstead TEAM OPPONENTS PUNT RETURNS D. Harris M. Callaway A. Kamara TEAM OPPONENTS **KICKOFF RETURNS D. Harris M. Callaway A. Kamara TEAM M. Callaway A. Kamara	0 1 1 1 1 1 1 18 7 NO. 30 30 33 RET 16 6 1 2 9 NO. 14 2 2	0 0 0 0 0 0 0 0 0 0 0 0 0 0 0 0 0 0 0	1.5 39 1.5 39 7.3 38 YDS 205 69 0 274 32 AN 28 22	0 0 0 0 0 0 0 0 0 0 0 0 0 0 0 0 0 0 0	1 0 0 2 2 2 11 2 2 11 4 4 4 LONG 42 19 0 42 12 LONG 75 29 31	LG 51 51 59 T	000000 B 000 D0000 D000
A. Peat J. Hill E. McCoy T. Smith A. Kamara TEAM OPPONENTS * PUNTING OPPONENTS * PUNTING DHARTS M. Callaway A. Kamara TEAM M. Callaway A. Kamara TEAM PUNTING M. Callaway A. Kamara D. Harris M. Callaway A. Kamara D. Harris D. Washington	0 1 1 1 1 1 1 1 1 1 1 1 1 1 1 1 30 30 30 33 33 8ET 16 6 1 1 2 3 9 9 9 9 9 9 9 9 9 9 9 9 1 0 1 1 1 1 1 1	0 0 0 0 0 0 0 0 0 0 0 0 0 0 0 0 0 0 0	1.5 39 1.5 39 7.3 38 YDS 205 69 0 274 32 AN 28 22 14	0 0 0 0 0 0 0 0 0 0 0 0 0 0 0 0 0 0 0	1 0 0 2 2 2 111 2 2 IN 14 4 4 4 LONG 42 19 0 42 12 LONG 75 29 31 14	LG 51 51 59 T	000000 B 000 D 000 D 0000
A. Peat J. Hill E. McCoy T. Smith A. Kamara TEAM OPPONENTS PUNENTS PUNENTRETURNS D. Harris M. Callaway A. Kamara TEAM OPPONENTS "FUNT RETURNS D. Harris M. Callaway A. Kamara TEAM M. Callaway A. Kamara D. Washington M. Burton M. Burton	0 1 1 1 1 1 1 18 7 NO. 30 33 33 RET 16 6 1 1 23 9 NO. 14 2 2 2 1	0 0 0 0 0 0 0 0 0 0 0 0 0 0 0 0 0 0 0	1.1.5 399 1.1.5 399 7.3 38 YDS 205 69 0 274 32 AV 28 28 22 144	0 0 0 0 0 0 0 0 0 0 0 0 0 0 0 0 0 0 0	1 0 0 2 2 2 111 2 2 III 4 4 4 4 4 4 4 4 4 4 4 4 4 4 4 4	LG 51 51 59 T	000000 B 000 D 000 D 00000
A. Peat J. Hill E. McCoy T. Smith A. Kamara TEAM OPPONENTS PUNTING T. Morstead TEAM OPPONENTS PUNTING D. Harris M. Callaway A. Kamara TEAM OPFONENTS *KICKOFF RETURNS D. Harris M. Callaway A. Kamara D. Washington M. Burton TEAM	0 1 1 1 1 1 1 1 1 1 1 1 1 1 1 1 30 30 30 33 33 8ET 16 6 1 1 2 3 9 9 9 9 9 9 9 9 9 9 9 9 1 0 1 1 1 1 1 1	0 0 0 0 0 0 0 0 0 0 0 0 0 0 0 0 0 0 0	1.1.5 399 1.1.5 399 7.3 38 YDS 205 69 0 274 32 AV 28 28 22 144	0 0 0 0 0 0 0 0 0 0 0 0 0 0 0 0 0 0 0	1 0 0 2 2 2 111 2 2 IN 14 4 4 4 LONG 42 19 0 42 12 LONG 75 29 31 14	LG 51 51 59 T	000000 B000 D0000 D00000
A. Peat J. Hill E. McCoy T. Smith A. Kamara TEAM OPPONENTS PUNTING T. Morstead TEAM OPPONENTS PUNTING T. Morstead TEAM OPPONENTS PUNT RETURNS D. Harris M. Callaway A. Kamara TEAM M. Callaway A. Kamara D. Washington M. Burton TEAM B. W. Burton TEAM B. W. Burton TEAM B. Burton TEAM B. Burton TEAM D. POPPONENTS	0 1 1 1 1 1 18 7 NO. 30 30 33 RET 16 6 1 23 9 NO. 14 2 2 1 1 1 1	0 0 0 0 0 6 6 4 YDS A 1,244 4 1,560 4 EC 5 1 0 6 15 YDS 395 577 44 14 10 520 340	1.1.5 399.1.1.5 397.3 38 YDS 205 69 0 274 32 28 22 21 14 100 26 17	0 0 0 0 0 0 0 0 0 0 1 1 1 1 1 1 1 1 1 1	1 0 0 2 2 111 2 IN 14 14 14 4 LONG 42 19 0 42 12 LONG 75 29 31 14 10 75 32	LG 51 51 59 T	000000 B 000 D 0000 D 0000000
A. Peat J. Hill E. McCoy T. Smith A. Kamara TEAM OPPONENTS PUNTING T. Morstead TEAM OPPONENTS PUNT RETURNS D. Harris M. Callaway A. Kamara TEAM OPPONENTS * KICKOFF RETURNS D. Harris M. Callaway A. Kamara TEAM OPPONENTS * KICKOFF RETURNS D. Harris L. Callaway A. Kamara TEAM OPPONENTS * KICKOFF RETURNS D. Washington TEAM TEAM OPPONENTS * FIELD GOALS	0 1 1 1 1 1 1 18 7 NO. 30 30 33 38 RET 16 6 1 23 9 NO. 14 2 2 2 1 1	0 0 0 0 0 0 0 0 0 0 0 0 0 0 0 0 0 0 0	1.1.5 399 1.1.5 399 7.3 38 YDS 205 205 69 0 274 32 AV 28 28 22 14 10 26 17	0 0 0 0 0 0 0 0 0 0 0 0 0 0 0 0 0 0 0	1 0 0 2 2 111 2 IN 14 14 14 4 LONG 42 19 0 42 12 LONG 75 29 31 14 10 75	LG 51 51 51 51 51 51 51 51 51 51 51 51 51	000000 B000 D00000 D000000 H
A. Peat J. Hill E. McCoy T. Smith A. Kamara TEAM OPPONENTS PUNTING T. Morstead TEAM OPPONENTS PUNTING T. Morstead TEAM OPPONENTS PUNT RETURNS D. Harris M. Callaway A. Kamara TEAM M. Callaway A. Kamara D. Washington M. Burton TEAM B. W. Burton TEAM B. W. Burton TEAM B. Burton TEAM B. Burton TEAM D. POPPONENTS	0 1 1 1 1 18 7 NO. 30 30 30 33 RET 16 6 1 1 23 9 NO. 14 2 2 1 1 1 20 20 1-19	0 0 0 0 0 6 6 4 YDS A 1,244 4 1,560 4 EC 5 1 0 6 15 YDS 395 577 44 14 10 520 340	1.1.5 399.7.7.3 38 YDS 205 69 0 274 32 A4 28 28 22 14 100 26 17 30 8, 8,	0 0 0 0 0 0 0 0 0 1 1 TB	1 0 0 2 2 2 111 2 2 114 14 4 4 LONG 42 19 19 0 42 12 LONG 75 29 31 14 10 75 32 40-49	LG 51 51 51 51 51 51 51 51 51 51 51 51 51	

W. Lutz. (29G, 21G) (31G) (45G, 35G, 34G) (-) (48G, 53G, 36G) (41G, 43G) (38G, 27RU, 27G, 39G, 35G) (36G) (49G, 23G) (36G, 54G) (52G, 33G, 49G) (50RU) (43G, 65SH) (44G, 29G, 51G) (48G) (32G, 40G)

2-Pt Conv: A. Kamara 1, TM 1-1, OPP 1-2

SACKS: T. Hendrickson 7.5, D. Onyemata 3.0, D. Davis 3.0, C. Jordan 2.5, M. Jenkins 2.0, M. Davenport 1.5, S. Rankins 1.5, M. Brown 1.0, C. Granderson 1.0, C. Gardner-Johnson 1.0, TM 24.0, OPP 13.0 FUM/LOST: D. Brees 5/2, T. Hill 4/2, D. Harris 3/1, J. Cook 1/1, J. Hill 1/0, E. Sanders 1/0, T. Smith 1/0, E. McCoy 1/0, A. Kamara 1/0, TM 18/6, OPP 7/4

* PASSING	ATT	CMP	YDS	CMP%	YDS/ATT	TD	TD%	INT	INT%	LONG	SACK/	LOST	RATING
D. Brees	298	219	2,196	73.5	7.4	18	6.0	3	1.0	52t	10/	70	110.0
J. Winston	11	7	75	63.6	6.8	0	0.0	0	0.0	19	2/	11	83.5
T. Hill	5	4	86	80.0	17.2	0	0.0	0	0.0	38	1/	5	118.8
TEAM	314	230	2,357	73.2	7.5	18	5.7	3	1.0	52 t	13/	86	109.5
OPPONENTS	317	206	2,258	65.0	7.1	20	6.3	9	2.8	74 t	24/	175	95.1

TEAM GAME

FALC	ONS			((AS	OF I	VOV	17, 20)20,	4:13	3 A	M PS	T)						20	20	: REC	SULA	R SE	ASON
FALCO	NS																							
		FIRS	T DC	NWC		OFF	ENSE		NET	PAS	SIN	G				NET	RUSH	IING		PEN		FUME	BLES	
	OPPONENT	Т	R	Р	PN	АТ	YDS	AVG	Α	С	1	YDS	TD	SK	YDS	АТ	YDS	AVG	TD	NO	YD	NO		TOP
9/13	Seattle	28	4	23	1	77	506	6.60	54	37	1	434	2	2	16	21	72	3.40	1	6	72	1	1	29:24
9/20	at Dallas	22	5	15	2	72	380	5.30	37	24	0	267	4	1	6	34	113	3.30	0	8	51	0	0	33:48
9/27	Chicago	22	6	13	3	65	371	5.70	38	19	1	227	1	2	11	25	144	5.80	2	7	75	0	0	25:10
10/5	at Green Bay	24	8	15	1	68	327	4.80	39	28	0	249	0	4	36	25	78	3.10	2	3	23	0	0	30:22
10/11	Carolina	21	10	11	0	63	373	5.90	37	21	1	207	0	2	19	24	166	6.90	1	3	40	1	0	26:55
10/18	at Minnesota	24	5	17	2	79	462	5.80	40	30	0	363	4	2	8	37	99	2.70	0	5	25	2	1	40:07
10/25	Detroit	26	5	19	2	70	388	5.50	42	31	0	322	1	2	16	26	66	2.50	2	8	53	2	1	30:45
10/29	at Carolina	28	10	14	4	68	401	5.90	30	21	1	270	0	2	11	36	131	3.60	2	6	63	0	0	36:30
11/8	Denver	23	5	15	3	69	363	5.30	35	25	1	271	3	2	13	32	92	2.90	1	5	61	0	0	33:27
11/22	at New Orleans																							
11/29	Las Vegas																							
12/6	New Orleans																							
12/13	at L.A. Chargers																							
12/20	Tampa Bay																							
12/27	at Kansas City																							
1/3	at Tampa Bay																							
	2020 TOTALS	218	58	142	18	631	3.571	5.64	352	236	5	2,610	15	19	136	260	961	3.80	11	51	463	6	3	

GAME BY GAME DEFENSIVE STATS

			(AS	OF NO	V 17, 202	20, 4:13 AM	PST)				202	0 : RE	GULAR	SEA	SON
DATE	OPPONENT	TT	SOLO	ASST	SACKS	SACK YDS	INTS	INT YDS	PD	DTD	DS	TFL	QBH	FF	FR
9/13	Seattle	61	34	27	3	23.0	0	0.0	1	0	0	4	10	0	0
9/20	at Dallas	75	49	26	1	5.0	0	0.0	4	0	0	2	4	4	3
9/27	Chicago	62	38	24	2	9.0	2	23.0	7	0	0	7	8	2	0
10/5	at Green Bay	59	44	15	1	12.0	0	0.0	1	0	0	6	1	0	0
10/11	Carolina	64	41	23	0	0.0	0	0.0	2	0	0	4	4	0	0
10/18	at Minnesota	44	26	18	1	10.0	3	31.0	7	0	0	5	8	0	0
10/25	Detroit	59	35	24	2	18.0	0	0.0	1	0	0	6	6	0	0
10/29	at Carolina	44	33	11	3	22.0	1	3.0	3	0	0	4	6	0	0
11/8	Denver	52	38	14	1	11.0	1	19.0	6	0	0	3	9	1	0
11/22	at New Orleans														
11/29	Las Vegas														
12/6	New Orleans														
12/13	at L.A. Chargers														
12/20	Tampa Bay														
12/27	at Kansas City														
1/3	at Tampa Bay														
	2020 TOTALS	520	338	182	14	110.0	7	76.0	32	0	0	41	56	7	3

INDIVIDUAL GXG STATS: DEFENSIVE

								202	O RE	GUL	AR SI	EASO	N IN	IDIV	IDUA	L DE	EFEN	SIVE	GAME-B	Y-GA	ME S	ΤΑΙ	S											
					E	OYES	SADI	OLU	оки	N								<u>K</u>	EANU NE	<u>AL</u>									DI	ION JOI	NES			
DATE	OPP.	s	А	TK	TFL	TFLY	SK	SKY	INT	FR	FF	PR	PD	S	А	TK	TFL	TFLY	SK SKY	(INT	FR	FF	PR	PD	S	А	TK	TFL	TFLY	SK SK	/ IN	Γ FR	FF	PR PD
09/13	Seattle	4	2	6	0	0	0.0	0.0	0	0	0	0	0	2	4	6	0	0	0.0 0.0	0	0	0	0	0	6	3	9	1	2	0.0 0.0	0	0	0	0 0
09/20	at Dallas	5	1	6	0	0	0.0	0.0	0	0	3	0	0	5	2	7	0	0	0.0 0.0	0	0	0	0	0	2	5	7	0	0	0.5 2.5	0	0	0	1 0
09/27	Chicago					01	N INA	TIVE U	ST					4	3	7	1	8	0.0 0.0	0	0	0	0	0	2	5	7	0	0	0.0 0.0	0	0	0	0 0
10/05	at Green Bay	5	3	8	0	0	0.0	0.0	0	0	0	0	0					0	N INACTIVE I	JST					6	2	8	1	5	0.0 0.0	0	0	0	0 0
10/11	Carolina	12	2	14	1	3	0.0	0.0	0	0	0	0	0	5	2	7	0	0	0.0 0.0	0	0	0	0	0	5	2	7	0	0	0.0 0.0	0	0	0	0 0
10/18	at Minnesota	3	3	6	1	1	0.0	0.0	1	0	0	0	1	5	1	6	2	4	0.0 0.0	0	0	0	0	0	1	2	3	0	0	0.0 0.0	1	0	0	1 3
10/25	Detroit	4	5	9	0	0	0.0	0.0	0	0	0	0	1	10	1	11	2	9	1.0 9.0	0	0	0	1	0	3	1	4	2	9	1.0 9.0	0	0	0	1 0
10/29	at Carolina	4	1	5	0	0	0.0	0.0	0	0	0	0	0	6	1	7	0	0	0.0 0.0	0	0	0	1	1	5	1	6	2	8	1.0 8.0	0	0	0	3 0
11/08	Denver	7	3	10	1	11	1.0	11.0	0	0	0	4	1	4	1	5	1	1	0.0 0.0	0	0	0	1	0	5	1	6	0	0	0.0 0.0	0	0	0	0 1
11/22	at New Orleans																																	
11/29	Las Vegas																																	
12/06	New Orleans																																	
12/13	at L.A. Chargers																																	
12/20	Tampa Bay																																	
12/27	at Kansas City																																	
01/03	at Tampa Bay																																	
TOTALS		44	20	61	2	16	10	11.0	1	^	2	4	,	41	15	56	6	22	1.0 9.0	0	٥	0	2	1	26	22	57	6	24	25 10 5		0	0	6 1

							ISA	IAH	OLIV	ER									A	J. TER	REL	L							Ŀ	END	ALL SHEE	FIEL	.D		
					Т		TFL												TFL					П						TFL					
		S			< T		Υ						PR		S			TFL		SK S	ΚY			PR		S			TFL		SK SKY	INT			PR PE
09/13	Seattle	2	5	7		0	0	0.0	0.0	0	0	0	0	0	5	1	6	0	0	0.0	0.0	0	0 0	0	0					O	N INACTIVE L	IST			
09/20	at Dallas	4	1	5		0	0	0.0	0.0	0	0	0	0	2	4	1	5	0	0	0.0	0.0	0	0 0	1	0					O	N INACTIVE L	IST			
09/27	Chicago	6	1	7		1	3	0.0	0.0	0	0	0	0	2						ND NOT	LAY									O	N INACTIVE L	IST			
10/05	at Green Bay	3	1	4		0	0	0.0	0.0	0	0	0	0	0												6	0	6	0	0	0.0 0.0	0	0	0	0 1
10/11	Carolina	6	1	7		1	1	0.0	0.0	0	0	0	0	0	3	0	3	0	0	0.0	0.0	0	0 0	0	0	3	3	6	0	0	0.0 0.0	0	0	0	0 1
10/18	at Minnesota	2	2	4		0	0	0.0	0.0	0	0	0	0	1	6	1	7	1	2	0.0	0.0	1	0 0	0	1	4	2	6	0	0	0.0 0.0	0	0	0	0 0
10/25	Detroit	2	2	4		0	0	0.0	0.0	0	0	0	0	0	1	3	4	0	0	0.0	0.0	0	0 0	0	0	3	3	6	0	0	0.0 0.0	0	0	0	0 0
10/29	at Carolina	3	0	3		1	12	1.0	12.0	0	0	0	1	0	4	1	5	0	0	0.0	0.0	0	0 0	0	0	1	0	1	0	0	0.0 0.0	0	0	0	0 0
11/08	Denver	4	0	4		0	0	0.0	0.0	0	0	0	0	0	2	3	5	0	0	0.0	0.0	0	0 0	0	1	3	0	3	0	0	0.0 0.0	0	0	1	0 0
11/22	at New Orleans																																		
11/29	Las Vegas																																		
12/06	New Orleans																																		
12/13	at L.A. Chargers	Γ																																	
12/20	Tampa Bay	Γ																																	
12/27	at Kansas City																																		
01/03	at Tampa Bay																																		
TOTALS		32	13	45	3	1	6	1.0	12.0	0	0	0	1	5	25	10	35	1	2	0.0	.0	1 0	0	1	2	20	8	28	0	0	0.0 0.0	0	0	1	0

		_																																		_
						DAI	MOI	NTAE K	AZE	E								GR.	ADY.	IARR	ETT									MY	KAL WAI	KER				
		s			TF		Y 2	SK SKY				PR		S			TFL		SK		INT			PR					TFL		SK SKY	INT			PR	
09/13	Seattle	4	0	4	0	0	C	0.0 0.0	0	0	0	0	0	2	3	5	1	8	1.5	11.0	0	0	0	3	0	1	2	3	0	0	0.0 0.0	0	0	0	0	0
09/20	at Dallas	7	1	8	0	0	С	0.0 0.0	0	0	0	0	0	2	3	5	1	0	0.0	0.0	0	1	0	0	0	3	3	6	0	0	0.0 0.0	0	0	0	0	0
09/27	Chicago	2	1	3	0	0	C	0.0 0.0	0	0	1	0	0	3	1	4	2	11	1.0	6.0	0	0	0	2	0	6	2	8	1	0	0.0 0.0	0	0	1	1	0
10/05	at Green Bay	3	2	5	0	0	С	0.0 0.0	0	0	0	0	0	3	1	4	1	3	0.0	0.0	0	0	0	0	0	2	0	2	0	0	0.0 0.0	0	0	0	0	0
10/11	Carolina						NJU	RED RESER	VE					0	3	3	0	0	0.0	0.0	0	0	0	1	0	0	1	1	0	0	0.0 0.0	0	0	0	0	0
10/18	at Minnesota						NJU	RED RESER	VE					1	0	1	0	0	0.0	0.0	0	0	0	2	0	0	1	1	0	0	0.0 0.0	0	0	0	1	0
10/25	Detroit					-	NJU	RED RESER	VE					1	1	2	0	0	0.0	0.0	0	0	0	4	0	2	1	3	0	0	0.0 0.0	0	0	0	0	0
10/29	at Carolina						NJU	RED RESER	VE					1	4	5	0	0	0.0	0.0	0	0	0	0	0	0	0	0	0	0	0.0 0.0	0	0	0	0	0
11/08	Denver						NJU	RED RESER	VE					2	1	3	1	5	0.0	0.0	0	0	0	1	0	1	0	1	0	0	0.0 0.0	0	0	0	0	0
11/22	at New Orleans													Г																		_				Т
11/29	Las Vegas																																			
12/06	New Orleans																																			
12/13	at L.A. Chargers																																			П
12/20	Tampa Bay																																			
12/27	at Kansas City																																			Т
01/03	at Tampa Bay																																			Ī
TOTALS		16	4	20	0	0	0	.0 0.0	0	0	1	0	0	15	17	32	6	27	2.5	17.0	0	1	0	13	0	15	10	25	1	0	0.0 0.0	0	0	1	2	0

INDIVIDUAL GXG STATS: DEFENSIVE

					į	DARC	QUEZ	E DE	INAF	<u>₹D</u>								STE	VEN ME	ANS									RIC	ARDO AL	LEN				
DATE		s			TFI		Y SI		INT			PR	PD				TFL		SK SKY	INT			PR	PD	s			TFL		SK SKY	INT			PR	PD
09/13	Seattle	2	1	3	0	0	0.	0.0	0	0	0	0	0	0	0	0	0	0	0.0 0.0	0	0	0	0	0	0	0	0	0	0	0.0 0.0	0	0	0	0	0
09/20	at Dallas	5	2	7	1	3	0.	0.0	0	0	0	0	1	2	1	3	0	0	0.0 0.0	0	0	0	1	0	1	0	1	0	0	0.0 0.0	0	0	0	0	1
09/27	Chicago	3	3	6	0	0	0.	0.0	1	0	0	0	2	1	1	2	0	0	0.0 0.0	0	0	0	1	0					01	N INACTIVE L	IST				П
10/05	at Green Bay					h	NJURE	D RESER	VE					3	1	4	0	0	0.0 0.0	0	0	0	0	0					01	N INACTIVE L	IST				
10/11	Carolina					ħ	NJURE	D RESER	VE					1	3	4	0	0	0.0 0.0	0	0	0	0	0	2	2	4	1	1	0.0 0.0	0	0	0	0	0
10/18	at Minnesota					ħ	NJURE	D RESER	VE					0	1	1	0	0	0.0 0.0	0	0	0	1	0	1	1	2	0	0	0.0 0.0	0	0	0	0	0
10/25	Detroit					ħ	NJURE	D RESER	VE					2	3	5	1	2	0.0 0.0	0	0	0	0	0	2	0	2	0	0	0.0 0.0	0	0	0	0	0
10/29	at Carolina					ħ	NJURE	D RESER	VE					1	0	1	0	0	0.0 0.0	0	0	0	0	0	1	0	1	0	0	0.0 0.0	0	0	0	0	0
11/08	Denver	2	1	3	0	0	0.	0.0	0	0	0	0	1	0	0	0	0	0	0.0 0.0	0	0	0	0	0	1	0	1	0	0	0.0 0.0	1	0	0	0	2
11/22	at New Orleans								-								•													•					
11/29	Las Vegas																																		
12/06	New Orleans																																		П
12/13	at L.A. Chargers																																		П
12/20	Tampa Bay																																		П
12/27	at Kansas City																																		Т
01/03	at Tampa Bay																																		Т
TOTALS		12	7	19	1	3	0.0	0.0	1	0	0	0 4	4	10	10	20	1	2	0.0 0.0	0	0	0	3	0	8	3	11	1	1	0.0 0.0	1	0	0	0 :	

					<u>JA</u>	COB	TUIOT	п-М	ARIN	IER								HOL	N COMIN	ISKY									DAN	TE FOWL	ER JE	₹.		
DATE	OPP.	S	A	TK	TFI	. TFLY	SK S	SKY	INT	FR	FF	PR	PD	S	А	TK	TFL	TFL Y	SK SKY	INT	FR	FF	PR	PD	s	А	TK	TFL	TFLY	SK SKY	INT	FR	FF	PR PL
09/13	Seattle	0	0	0	0	0	0.0	0.0	0	0	0	0	0	2	0	2	0	0	0.0 0.0	0	0	0	0	0	1	3	4	1	3	0.5 3.0	0	0	0	1 0
09/20	at Dallas	2	0	2	0	0	0.0	0.0	0	0	0	0	0	1	2	3	0	0	0.0 0.0	0	1	0	0	0	1	1	2	0	0	0.5 2.5	0	0	1	0 0
09/27	Chicago	2	0	2	0	0	0.0	0.0	0	0	0	1	0	1	1	2	0	0	0.0 0.0	0	0	0	1	0	0	0	0	0	0	0.0 0.0	0	0	0	1 0
10/05	at Green Bay	0	0	0	0	0	0.0	0.0	0	0	0	0	0	1	0	1	1	0	0.0 0.0	0	0	0	0	0	1	1	2	1	4	0.0 0.0	0	0	0	0 0
10/11	Carolina	1	0	1	0	0	0.0	0.0	0	0	0	0	0	1	0	1	1	0	0.0 0.0	0	0	0	0	0	1	1	2	0	0	0.0 0.0	0	0	0	3 0
10/18	at Minnesota	0	0	0	0	0	0.0	0.0	0	0	0	0	1					RES	ERVE/COVIL)-19					1	0	1	0	0	0.0 0.0	0	0	0	0 0
10/25	Detroit	0	0	0	0	0	0.0	0.0	0	0	0	0	0					RES	ERVE/COVIL)-19					2	1	3	1	5	0.0 0.0	0	0	0	0 0
10/29	at Carolina	2	0	2	0	0	0.0	0.0	0	0	0	0	0					-	NOT PLA	Y					1	1	2	0	0	1.0 2.0	0	0	0	1 0
11/08	Denver	1	1	2	0	0	0.0	0.0	0	0	0	2	0	2	2	4	0	0	0.0 0.0	0	0	0	0	0					O	I INACTIVE L	IST			
11/22	at New Orleans																		•															
11/29	Las Vegas																																	
12/06	New Orleans																																	
12/13	at L.A. Chargers																																	
12/20	Tampa Bay																																	
12/27	at Kansas City																																	
01/03	at Tampa Bay																																	
TOTALS		8	1	9	0	0	0.0	0.0	0	0	0	3	1	8	5	12	2	0	0.0 0.0	0	1	0	1	0	8	8	16	2	12	2.0 7.5	0	0	1	6 0

						SHA	RRC	DD NEA:	SMA	N								TAF	к мскі	NI	.EY								Al	LEN	BAIL	<u>EY</u>				
DATE	OPP.	s	Α	TK	TF	L TFL	y.	SK SKY	INT	FR	FF	PR	PD	s	Α	ΤK	TFL	. TFLY	SK SK	Υ	INT FR	FF	PR	PD	s	Α	TK	TFL	TFLY	SK.	SKY	INT	FR	FF	PR	PD
09/13	Seattle	0	0	0	0	0	0	0.0 0.0	0	0	0	0	0	2	2	4	1	9	1.0 9.0	о	0 0	0	6	1	0	0	0	0	0	0.0	0.0	0	0	0	0	0
09/20	at Dallas	0	0	0	0	0	(0.0 0.0	0	0	0	0	0	2	1	3	0	0	0.0 0.0	О	0 0	0	1	0	1	1	2	0	0	0.0	0.0	0	0	0	0	0
09/27	Chicago	0	0	0	0	0	0	0.0 0.0	0	0	0	0	0				_	O	INACTIVE	LIS	т				2	0	2	1	0	0.0	0.0	0	0	0	0	0
10/05	at Green Bay	2	0	2	1	0	(0.0 0.0	0	0	0	0	0					О	INACTIVE	LIS	т				0	1	1	0	0	0.0	0.0	0	0	0	0	0
10/11	Carolina	0	0	0	0	0	0	0.0 0.0	0	0	0	0	0	0	0	0	0	0	0.0 0.0	О	0 0	0	0	0	0	0	0	0	0	0.0	0.0	0	0	0	0	0
10/18	at Minnesota	0	0	0	0	0	0	0.0 0.0	0	0	0	0	0				_	O	INACTIVE	LIS	т				2	1	3	1	10	1.0	10.0	0	0	0	2	0
10/25	Detroit	2	0	2	0	0	(0.0 0.0	0	0	0	0	0	1	0	1	0	0	0.0 0.0	О	0 0	0	0	0	0	0	0	0	0	0.0	0.0	0	0	0	0	0
10/29	at Carolina	0	0	0	0	0	0	0.0 0.0	0	0	0	0	0						INACTIVE						0	1	1	0	0	0.0	0.0	0	0	0	0	0
11/08	Denver	1	0	1	0	0	(0.0 0.0	0	0	0	0	0					О	INACTIVE	LIS	т				0	0	0	0	0	0.0	0.0	0	0	0	0	0
11/22	at New Orleans																																			
11/29	Las Vegas																								Г											
12/06	New Orleans																																			П
12/13	at L.A. Chargers																																			
12/20	Tampa Bay																								Г											Т
12/27	at Kansas City																			Ī																
01/03	at Tampa Bay																																			
TOTALS							0	0.0 0.0		0					3				1.0 9.0										10		10.0					

INDIVIDUAL GXG STATS: DEFENSIVE

						CH/	ARLES	HAF	RIS							В	LIDI	WRE	H-W	ILSO	N								TYE	LER DAV	1021				
											П																								
DATE		S			TFL		SK	SKY	INT		FF		2			TFL		SK		INT			PR		S			TFL		SK SK	INT			PR	PD
09/13	Seattle					OI	V INAC	TIVE LI:	ST				C	0	0	0	0	0.0	0.0	0	0	0	0	0	0	0	0	0	0	0.0 0.0	0	0	0	0	0
09/20	at Dallas					OI	V INAC	TIVE LI:	ST				C	0	0	0	0	0.0	0.0	0	0	0	0	0	0	1	1	0	0	0.0 0.0	0	0	0	0	0
09/27	Chicago	1	1	2	1	3	1.0	3.0	0	0	0	1 0	0	0	0	0	0	0.0	0.0	1	0	0	0	2	1	1	2	0	0	0.0 0.0	0	0	0	0	0
10/05	at Green Bay	2	0	2	1	12	1.0	12.0	0	0	0	1 0	0	0	0	0	0	0.0	0.0	0	0	0	0	0	1	0	1	0	0	0.0 0.0	0	0	0	0	0
10/11	Carolina	1	2	3	0	0	0.0	0.0	0	0	0	0 0	0	0	0	0	0	0.0	0.0	0	0	0	0	0	0	1	1	0	0	0.0 0.0	0	0	0	0	0
10/18	at Minnesota	0	1	1	0	0	0.0	0.0	0	0	0	0 0	0	0	0	0	0	0.0	0.0	0	0	0	0	0	0	1	1	0	0	0.0 0.0	0	0	0	0	0
10/25	Detroit	0	1	1	0	0	0.0	0.0	0	0	0	0 0	0	0	0	0	0	0.0	0.0	0	0	0	0	0	0	2	2	0	0	0.0 0.0	0	0	0	0	0
10/29	at Carolina	0	0	0	0	0	0.0	0.0	0	0	0	0 1	3	3 1	4	1	1	0.0	0.0	1	0	0	0	1	0	0	0	0	0	0.0 0.0	0	0	0	0	0
11/08	Denver	0	0	0	0	0	0.0	0.0	0	0	0	1 0	0) 1	1	0	0	0.0	0.0	0	0	0	0	0	1	0	1	0	0	0.0 0.0	0	0	0	0	0
11/22	at New Orleans						_						ı			_				_			_					_							П
11/29	Las Vegas												ı																						
12/06	New Orleans												Т																						
12/13	at L.A. Chargers												ı																						
12/20	Tampa Bay																																		
12/27	at Kansas City																																		
01/03	at Tampa Bay																																		
TOTALS		4	5	q	2	15	20	15.0	0	0 0	. :	3 1	2	2	5	1	1	0.0	0.0	2	0	0	0	3	3	6	9	0	0	0.0 0.0	0	0	0	0	

						Į	AYL	INI.	N HAW	KIN:									LAR	DY REY	NO	LDS									DE	ADRI	N SEN	IAT				
								Π													I			I														
		S			ΤK	TFL		SH	K SKY				PR		S			TFL		SK Sk	ΥĮ					PD				TFL		SK	SKY	INT				
09/13	Seattle	0	()	0	0	0	0.	0.0	0	0	0	0	0	0	0	0	0	0	0.0 0	0	0	0 0		0	0	1	1	2	0	0	0.0	0.0	0	0	0	0	0
09/20	at Dallas	0	()	0	0	0	0.	0.0	0	0	0	0	0	1	0	1	0	0	0.0 0	0	0	0 0	Т	0	0	1	0	1	0	0	0.0	0.0	0	1	0	0	0
09/27	Chicago	1	1	1	2	0	0	0.	0.0	0	0	0	0	0	1	1	2	0	0	0.0 0	0	0	0 0	,	0	1					0	N INA	CTIVE LI	ST				
10/05	at Green Bay	2	2	2	4	0	0	0.	0.0	0	0	0	0	0	0	0	0	0	0	0.0 0	0	0	0 0	1	0	0					0	N INA	TIVE LI	ST				
10/11	Carolina							IN	ACTIVE						0	0	0	0	0	0.0 0.	0	0	0 0	,	0	0						INA	CTIVE					
10/18	at Minnesota						0	N IN	ACTIVELI	ST					0	0	0	0	0	0.0 0.	0	0	0 0)	0	0	0	0	0	0	0	0.0	0.0	0	0	0	0	0
10/25	Detroit						0	N IN	ACTIVELI	ST					0	0	0	0	0	0.0 0.	0	0	0 0)	0	0					0	N INA	CTIVE LIS	ST				
10/29	at Carolina	0	()	0	0	0	0.	0.0	0	0	0	0	0	0	0	0	0	0	0.0 0.	0	0	0 0	,	0	0	0	0	0	0	0	0.0	0.0	0	0	0	0	0
11/08	Denver	0	()	0	0	0	0.	0.0	0	0	0	0	0	0	0	0	0	0	0.0 0.	0	0	0 0	,	0	0					0	N INA	CTIVE LIS	ST				
11/22	at New Orleans							_																														
11/29	Las Vegas																																				_	_
12/06	New Orleans																																				_	_
12/13	at L.A. Chargers																																				_	Т
12/20	Tampa Bay																																					Т
12/27	at Kansas City																																					Т
01/03	at Tampa Bay																																				_	
TOTALS		3	3	6	;	0	0	0.0	0.0	0	0	0	0	0	2	1	3	0	0	0.0 0.	0 0	0 0	0	0	, .	1	2	1	3	0	0	0.0	0.0	0	1	0	0	0

					M	IARL	ON DAVI	DSC	N								BRAN	IDON PO	WELI				
		S			TFL		SK SKY	INT			PR		s			TFL		SK SKY	INT			PR	
09/13	Seattle					01	INACTIVE L	IST					0	0	0	0	0	0.0 0.0	0	0	0	0	-
09/20	at Dallas					01	I INACTIVE L	ST					0	0	0	0	0	0.0 0.0	0	0	0	0	-
09/27	Chicago	2	2	4	0	0	0.0 0.0	0	0	0	0	0	0	0	0	0	0	0.0 0.0	0	0	0	0	
10/05	at Green Bay	0	0	0	0	0	0.0 0.0	0	0	0	0	0	0	0	0	0	0	0.0 0.0	0	0	0	0	-
10/11	Carolina	0	0	0	0	0	0.0 0.0	0	0	0	0	1	0	0	0	0	0	0.0 0.0	0	0	0	0	-
10/18	at Minnesota					RES	ERVE/COVID	1-19					0	0	0	0	0	0.0 0.0	0	0	0	0	
10/25	Detroit					RES	ERVE/COVID	1-19					0	0	0	0	0	0.0 0.0	0	0	0	0	-
10/29	at Carolina						INACTIVE						1	0	1	0	0	0.0 0.0	0	0	0	0	-
11/08	Denver					01	I INACTIVE L	ST					0	0	0	0	0	0.0 0.0	0	0	0	0	-
11/22	at New Orleans												Г			_							_
11/29	Las Vegas																						
12/06	New Orleans												Г										_
12/13	at L.A. Chargers												Г										_
12/20	Tampa Bay																						
12/27	at Kansas City												Г										Π
01/03	at Tampa Bay												П										_

INDIVIDUAL GXG STATS: PASSING

				202	0 REGULAR S	EASON INDI	VIDUAL GAN	ME-BY-GAM	E STATS					
PASSIN	<u>G:</u>							MATT RYA	N					
		ATT												
09/13	Seattle	54	37	450	68.5%	8.3	12.2	2	3.7%	1	1.9%	44	2/16	98.5
09/20	at Dallas	36	24	273	66.7%	7.6	11.4	4	11.1%	0	0.0%	42t	1/6	126.3
09/27	Chicago	38	19	238	50.0%	6.3	12.5	1	2.6%	1	2.6%	63	2/11	67.7
10/05	at Green Bay	39	28	285	71.8%	7.3	10.2	0	0.0%	0	0.0%	21	4/36	92.4
10/11	Carolina	37	21	226	56.8%	6.1	10.8	0	0.0%	1	2.7%	26	2/19	63.6
10/18	at Minnesota	40	30	371	75.0%	9.3	12.4	4	10.0%	0	0.0%	40t	2/8	136.6
10/25	Detroit	42	31	338	73.8%	8.0	10.9	1	2.4%	0	0.0%	28	2/16	105.1
10/29	at Carolina	30	21	281	70.0%	9.4	13.4	0	0.0%	1	3.3%	28	2/11	85.6
11/08	Denver	35	25	284	71.4%	8.1	11.4	3	8.6%	1	2.9%	51t	2/13	112.1
11/22	at New Orleans													
11/29	Las Vegas													
12/06	New Orleans													
12/13	at L.A. Chargers													
12/20	Tampa Bay													
12/27	at Kansas City													
01/03	at Tampa Bay													
	TOTALS		236	2,746	67.2%		11.6		4.3%		1.4%		19/136	99.0

PASSIN	<u>G:</u>						<u>R</u>	USSELL GA	<u>SE</u>				
		ATT											
09/13	Seattle	0	0	0	0.0%	0.0	0.0	0	0.0%	0	0.0%	 0/0	0.0
09/20	at Dallas	1	0	0	0.0%	0.0	0.0	0	0.0%	0	0.0%	 0/0	39.6
09/27	Chicago	0	0	0	0.0%	0.0	0.0	0	0.0%	0	0.0%	 0/0	0.0
10/05	at Green Bay	0	0	0	0.0%	0.0	0.0	0	0.0%	0	0.0%	 0/0	0.0
10/11	Carolina	0	0	0	0.0%	0.0	0.0	0	0.0%	0	0.0%	 0/0	0.0
10/18	at Minnesota	0	0	0	0.0%	0.0	0.0	0	0.0%	0	0.0%	 0/0	0.0
10/25	Detroit	0	0	0	0.0%	0.0	0.0	0	0.0%	0	0.0%	 0/0	0.0
10/29	at Carolina	0	0	0	0.0%	0.0	0.0	0	0.0%	0	0.0%	 0/0	0.0
11/08	Denver	0	0	0	0.0%	0.0	0.0	0	0.0%	0	0.0%	 0/0	0.0
11/22	at New Orleans												
11/29	Las Vegas												
12/06	New Orleans												
12/13	at L.A. Chargers												
12/20	Tampa Bay												
12/27	at Kansas City												
01/03	at Tampa Bay												

PASSING							!	MATT SCHAL	JB				
		ATT											
09/13	Seattle						DID I	IOT PLAY (NON-II	VJURY)				
09/20	at Dallas						DID I	IOT PLAY (NON-II	VJURY)				
09/27	Chicago						DID	IOT PLAY (NON-II	VJURY)				
10/05	at Green Bay						DID I	IOT PLAY (NON-II	VJURY)				
10/11	Carolina						DID I	IOT PLAY (NON-II	VJURY)				
10/18	at Minnesota						DID I	IOT PLAY (NON-II	VJURY)				
10/25	Detroit						DID I	IOT PLAY (NON-II	VJURY)				
10/29	at Carolina						DID I	IOT PLAY (NON-II	VJURY)				
11/08	Denver						DID I	IOT PLAY (NON-II	VJURY)				
11/22	at New Orleans												
11/29	Las Vegas												
12/06	New Orleans												
12/13	at L.A. Chargers												
12/20	Tampa Bay												
12/27	at Kansas City												
01/03	at Tampa Bay												
	TOTALS	0	0	0	0.0%	0.0	0.0	0	0.0%	0	0.0%	 0/0	0.0

INDIVIDUAL GXG STATS: PASSING

PASSING	<u>i</u>							KURT BENKER	<u> </u>				
		ATT											
09/13	Seattle							PRACTICE SQUAD					
09/20	at Dallas							PRACTICE SQUAD					
09/27	Chicago							PRACTICE SQUAD					
10/05	at Green Bay							PRACTICE SQUAD					
10/11	Carolina							PRACTICE SQUAD					
10/18	at Minnesota							PRACTICE SQUAD					
10/25	Detroit							PRACTICE SQUAD					
10/29	at Carolina							PRACTICE SQUAD					
11/08	Denver							PRACTICE SQUAD					
11/22	at New Orleans												
11/29	Las Vegas												
12/06	New Orleans												
12/13	at L.A. Chargers												
12/20	Tampa Bay												
12/27	at Kansas City												
01/03	at Tampa Bay												
	TOTALS	0	0	0	0.0%	0.0	0.0	0	0.0%	0	0.0%	0/0	0.0

PASSIN	ie:							KYLE LAULETT						
DATE	OPP.		CHI	VDC	CNIDW	V				INT.	INITAL	10	CK OVD	RATE
09/13	Seattle	ATT	CMP	YDS	CMP%	Y/A	Y/C	PRACTICE SQUAD	TD%	INT	INT%	LG	SK/YD	RATE
_	at Dallas							PRACTICE SQUAL						
09/20														
09/27	Chicago							NOT ON ROSTER						
10/05	at Green Bay							NOT ON ROSTER						
10/11	Carolina							NOT ON ROSTER						
10/18	at Minnesota							NOT ON ROSTER						
10/25	Detroit							NOT ON ROSTER						
10/29	at Carolina							NOT ON ROSTER						
11/08	Denver							NOT ON ROSTER						
11/22	at New Orleans													
11/29	Las Vegas													
12/06	New Orleans													
12/13	at L.A. Chargers													
12/20	Tampa Bay													
12/27	at Kansas City					·								
01/03	at Tampa Bay					·								
	TOTALS	0	0	0	0.0%	0.0	0.0	0	0.0%	0	0.0%		0/0	0.0

INDIVIDUAL GXG STATS: RUSHING

					2020 REG	ULAR SEAS	ON INDIVI	DUAL GAN	IE-BY-GAM	E STATS						
RUSHIN	<u>G:</u>		<u>10</u>	DD GURLE	<u>Y II</u>				BRIAN HILL				!	MATT RYAI	N	
		NO.					NO.					NO.				TD
09/13	Seattle	14	56	4.0	15	1	3	12	4.0	10	0	1	-1	-1.0	-1	0
09/20	at Dallas	21	61	2.9	8	0	3	14	4.7	10	0	4	16	4.0	5	0
09/27	Chicago	14	80	5.7	16	1	9	58	6.4	35t	1	1	-1	-1.0	-1	0
10/05	at Green Bay	16	57	3.6	13	2	4	10	2.5	6	0	2	10	5.0	6	0
10/11	Carolina	14	121	8.6	35t	1	6	39	6.5	11	0	1	-1	-1.0	-1	0
10/18	at Minnesota	20	47	2.4	9	0	10	28	2.8	9	0	4	8	2.0	8	0
10/25	Detroit	23	63	2.7	13	2	2	3	1.5	2	0	0	0	0.0		0
10/29	at Carolina	18	46	2.6	11	1	11	55	5.0	14	0	6	27	4.5	13t	1
11/08	Denver	19	53	2.8	13	1	8	24	3.0	8	0	3	10	3.3	12	0
11/22	at New Orleans															
11/29	Las Vegas															
12/06	New Orleans															
12/13	at L.A. Chargers															
12/20	Tampa Bay															
12/27	at Kansas City															
01/03	at Tampa Bay															
TOTALS		159	584	3.7	35t		56	243	4.3	35t		22	68		13t	1

RUSHIN	<u>G:</u>			ITO SMITH				<u>c</u>	ALVIN RIDLI	<u>EY</u>				KEITH SMIT	<u>H</u>	
		NO.					NO.					NO.				
09/13	Seattle	1	4	4.0	4	0	1	-1	-1.0	-1	0	0	0	0.0		0
09/20	at Dallas	5	20	4.0	9	0	0	0	0.0		0	1	2	2.0	2	0
09/27	Chicago	0	0	0.0		0	1	7	7.0	7	0	0	0	0.0		0
10/05	at Green Bay	2	3	1.5	3	0	0	0	0.0		0	0	0	0.0		0
10/11	Carolina	2	6	3.0	5	0	0	0	0.0		0	1	1	1.0	1	0
10/18	at Minnesota	2	8	4.0	4	0	1	8	8.0	8	0	0	0	0.0		0
10/25	Detroit	0	0	0.0		0	0	0	0.0		0	0	0	0.0		0
10/29	at Carolina			INACTIVE			0	0	0.0		0	0	0	0.0		0
11/08	Denver		(ON INACTIVE LIS	īT			(ON INACTIVE LIS	т		1	1	1.0	1	0
11/22	at New Orleans															
11/29	Las Vegas															
12/06	New Orleans															
12/13	at L.A. Chargers															
12/20	Tampa Bay															
12/27	at Kansas City															
01/03	at Tampa Bay															
TOTALS		12	41	3.4	9	0	3	14	4.7	8	0	3	4	1.3	2	0

RUSHIN	<u>G:</u>		BRA	NDON POV	<u>VELL</u>			<u>Q</u>	ADREE OLLIS	<u>on</u>			SHAF	ROD NEAS	MAN	
		NO.					NO.					NO.				
09/13	Seattle	0	0	0.0		0			ON INACTIVE LIS	T		1	2	2.0	2	0
09/20	at Dallas	0	0	0.0		0			ON INACTIVE LIS	т		0	0	0.0		0
09/27	Chicago	0	0	0.0		0	0	0	0.0		0	0	0	0.0		0
10/05	at Green Bay	0	0	0.0		0			ON INACTIVE LIS	т		0	0	0.0		0
10/11	Carolina	0	0	0.0		0			INACTIVE			0	0	0.0		0
10/18	at Minnesota	0	0	0.0		0			ON INACTIVE LIS	T		0	0	0.0		0
10/25	Detroit	0	0	0.0		0			ON INACTIVE LIS	T		0	0	0.0		0
10/29	at Carolina	0	0	0.0		0	1	3	3.0	3	0	0	0	0.0		0
11/08	Denver	1	4	4.0	4	0	0	0	0.0		0	0	0	0.0		0
11/22	at New Orleans															
11/29	Las Vegas															
12/06	New Orleans															
12/13	at L.A. Chargers															
12/20	Tampa Bay															
12/27	at Kansas City															
01/03	at Tampa Bay															
TOTALS		1	4	4.0	4	0	1	3	3.0	3	0	1	2	2.0	2	0

INDIVIDUAL GXG STATS: RUSHING

RUSHIN	<u>G:</u>		OLAN	IIDE ZACCH	IEAUS			RI	USSELL GAC	iΕ	
		NO.					NO.				
09/13	Seattle	0	0	0.0		0	0	0	0.0		0
09/20	at Dallas	0	0	0.0		0	0	0	0.0		0
09/27	Chicago	0	0	0.0		0	0	0	0.0		0
10/05	at Green Bay	0	0	0.0		0	1	-2	-2.0	-2	0
10/11	Carolina	0	0	0.0		0	0	0	0.0		0
10/18	at Minnesota	0	0	0.0		0	0	0	0.0		0
10/25	Detroit	1	0	0.0		0	0	0	0.0		0
10/29	at Carolina	0	0	0.0		0	0	0	0.0		0
11/08	Denver	0	0	0.0		0	0	0	0.0		0
11/22	at New Orleans										
11/29	Las Vegas										
12/06	New Orleans										
12/13	at L.A. Chargers										
12/20	Tampa Bay										
12/27	at Kansas City										
01/03	at Tampa Bay										
TOTALS		1	0	0.0	0	0	1	-2	-2.0	-2	0

INDIVIDUAL GXG STATS: RECEIVING

					2020 REG	ULAR SEAS	ON INDIVI	DUAL GAN	ME-BY-GAM	E STATS						
RECEIV	NG:		<u>c</u>	ALVIN RIDL	EY				JULIO JONE	<u>s</u>			<u>H</u> /	YDEN HUF	<u>est</u>	
		NO.					NO.				TD					
09/13	Seattle	9	130	14.4	22	2	9	157	17.4	44	0	3	38	12.7	27	0
09/20	at Dallas	7	109	15.6	25	2	2	24	12.0	19	0	5	72	14.4	42t	1
09/27	Chicago	5	110	22.0	63	0			ON INACTIVE LIS	т		1	1	1.0	1t	1
10/05	at Green Bay	0	0	0.0		0	4	32	8.0	19	0	4	51	12.8	18	0
10/11	Carolina	8	136	17.0	26	0			INACTIVE			2	8	4.0	9	0
10/18	at Minnesota	6	61	10.2	18	1	8	137	17.1	40t	2	4	57	14.3	35t	1
10/25	Detroit	5	69	13.8	27	1	8	97	12.1	28	0	6	68	11.3	17	0
10/29	at Carolina	3	42	14.0	19	0	7	137	19.6	28	0	5	54	10.8	18	0
11/08	Denver		(ON INACTIVE LIS	Т		5	54	10.8	21t	1	7	62	8.9	24	0
11/22	at New Orleans															
11/29	Las Vegas															
12/06	New Orleans															
12/13	at L.A. Chargers															
12/20	Tampa Bay															
12/27	at Kansas City															
01/03	at Tampa Bay															
TOTALS		43	657	15.3	63		43	638	14.8	44		37	411	11.1	42t	

RECEIVI	NG:		RI	USSELL GA	<u>GE</u>			OLAN	IIDE ZACCI	HEAUS				BRIAN HILI		
		NO.					NO.					NO.				
09/13	Seattle	9	114	12.7	24	0	0	0	0.0		0	2	8	4.0	4	0
09/20	at Dallas	6	46	7.7	14	1	1	10	10.0	10	0	2	11	5.5	7	0
09/27	Chicago	2	26	13.0	14	0	4	41	10.3	13	0	1	22	22.0	22	0
10/05	at Green Bay	2	22	11.0	13	0	8	86	10.8	16	0	2	13	6.5	9	0
10/11	Carolina	2	16	8.0	8	0	1	13	13.0	13	0	2	15	7.5	9	0
10/18	at Minnesota	4	65	16.3	27	0	0	0	0.0		0	2	6	3.0	3	0
10/25	Detroit	6	54	9.0	16	0	0	0	0.0		0	3	27	9.0	11	0
10/29	at Carolina	2	25	12.5	19	0	0	0	0.0		0	2	9	4.5	9	0
11/08	Denver	2	11	5.5	8	0	4	103	25.8	51t	1	0	0	0.0		0
11/22	at New Orleans															
11/29	Las Vegas															
12/06	New Orleans															
12/13	at L.A. Chargers															
12/20	Tampa Bay															
12/27	at Kansas City															
01/03	at Tampa Bay															
TOTALS		35	379	10.8	27	1	18	253	14.1	51t	1	16	111	6.9	22	0

RECEIV	NG:		<u>CHI</u>	RISTIAN BL	AKE			<u>TC</u>	DD GURLE	ΥII				ITO SMITH		
		NO.					NO.					NO.				
09/13	Seattle	0	0	0.0		0	2	1	0.5	1	0	3	2	0.7	2	0
09/20	at Dallas	0	0	0.0		0	0	0	0.0		0	0	0	0.0		0
09/27	Chicago	0	0	0.0		0	1	2	2.0	2	0	0	0	0.0		0
10/05	at Green Bay	3	47	15.7	21	0	1	6	6.0	6	0	3	24	8.0	11	0
10/11	Carolina	0	0	0.0		0	4	29	7.3	11	0	0	0	0.0		0
10/18	at Minnesota	1	5	5.0	5	0	3	20	6.7	14	0	1	17	17.0	17	0
10/25	Detroit	0	0	0.0		0	2	19	9.5	11	0	0	0	0.0		0
10/29	at Carolina	2	14	7.0	7	0	0	0	0.0		0	INACTIVE				
11/08	Denver	3	31	10.3	21	0	2	2	1.0	6	0		-	ON INACTIVE LIS	Т	
11/22	at New Orleans															
11/29	Las Vegas															
12/06	New Orleans															
12/13	at L.A. Chargers															
12/20	Tampa Bay															
12/27	at Kansas City															
01/03	at Tampa Bay															
TOTALS				10.8												

INDIVIDUAL GXG STATS: RECEIVING

RECEIVI	NG:		BRA	NDON POV	VELL			Щ	JKE STOCKI	ER			Ŀ	EITH SMITE		
DATE							NO.					NO.				
09/13	Seattle	0	0	0.0		0	0	0	0.0		0	0	0	0.0		0
09/20	at Dallas	0	0	0.0		0	0	0	0.0		0	1	1	1.0	1	0
09/27	Chicago	3	27	9.0	13	0	1	6	6.0	6	0	1	3	3.0	3	0
10/05	at Green Bay	0	0	0.0		0	0	0	0.0		0	1	4	4.0	4	0
10/11	Carolina	0	0	0.0		0	1	2	2.0	2	0	0	0	0.0		0
10/18	at Minnesota	0	0	0.0		0	0	0	0.0		0	1	3	3.0	3	0
10/25	Detroit	1	4	4.0	4	0	0	0	0.0		0	0	0	0.0		0
10/29	at Carolina	0	0	0.0		0	0	0	0.0		0	0	0	0.0		0
11/08	Denver	1	9	9.0	9t	1	1	12	12.0	12	0	0	0	0.0		0
11/22	at New Orleans															
11/29	Las Vegas															
12/06	New Orleans															
12/13	at L.A. Chargers															
12/20	Tampa Bay															
12/27	at Kansas City															
01/03	at Tampa Bay															
TOTALS		5	40	8.0	13	1	3	20	6.7	12	0	4	11	2.8	4	0

RECEIVI	NG:		JAE	DEN GRAH	<u>AM</u>	
		NO.				
09/13	Seattle	0	0	0.0		0
09/20	at Dallas	0	0	0.0		0
09/27	Chicago	0	0	0.0		0
10/05	at Green Bay	0	0	0.0		0
10/11	Carolina	1	7	7.0	7	0
10/18	at Minnesota	0	0	0.0		0
10/25	Detroit	0	0	0.0		0
10/29	at Carolina	0	0	0.0		0
11/08	Denver	0	0	0.0		0
11/22	at New Orleans					
11/29	Las Vegas					
12/06	New Orleans					
12/13	at L.A. Chargers					
12/20	Tampa Bay					
12/27	at Kansas City					
01/03	at Tampa Bay					

INDIVIDUAL GXG STATS: PUNT RETURNS

		2020 REGULAR SEAS	ON INDIVIDUAL GAME-BY	-GAME STATS		
PUNT RETURNS:			BRANDO	N POWELL		
DATE OPP.	NO.					
09/13 Seattle	1	8	8.0	8	2	0
09/20 at Dallas	0	0	0.0		1	0
09/27 Chicago	3	32	10.7	14	1	0
10/05 at Green Bay	0	0	0.0		0	0
10/11 Carolina	1	3	3.0	3	1	0
10/18 at Minnesota	3	36	12.0	24	1	0
10/25 Detroit	0	0	0.0		1	0
10/29 at Carolina	0	0	0.0		1	0
11/08 Denver	1	13	13.0	13	4	0
11/22 at New Orleans						
11/29 Las Vegas						
12/06 New Orleans						
12/13 at L.A. Chargers						
12/20 Tampa Bay						
12/27 at Kansas City						
01/03 at Tampa Bay						
TOTALS	9	92	10.2	24	12	0

INDIVIDUAL GXG STATS: KICKOFF RETURNS

				2020 R	EGULAR SEAS	ON INDIVIDU	AL GAME-BY	GAME STATS	;				
KICKOF	F RETURNS:			BRANDO	POWELL					JAEDEN (<u>GRAHAM</u>		
DATE		NO.						NO.					
09/13	Seattle	0	0	0.0		0	0	0	0	0.0		0	0
09/20	at Dallas	3	62	20.7	25	0	0	0	0	0.0		0	0
09/27	Chicago	2	26	13.0	14	0	0	0	0	0.0		0	0
10/05	at Green Bay	1	26	26.0	26	0	0	1	13	13.0	13	0	0
10/11	Carolina	2	47	23.5	24	0	0	0	0	0.0		0	0
10/18	at Minnesota	2	47	23.5	29	0	0	0	0	0.0		0	0
10/25	Detroit	4	78	19.5	23	0	0	0	0	0.0		0	0
10/29	at Carolina	0	0	0.0		0	0	0	0	0.0		0	0
11/08	Denver	0	0	0.0		0	0	0	0	0.0		0	0
11/22	at New Orleans												
11/29	Las Vegas												
12/06	New Orleans												
12/13	at L.A. Chargers												
12/20	Tampa Bay												
12/27	at Kansas City												
01/03	at Tampa Bay												
TOTALS		14	286	20.4	29					13.0			

INDIVIDUAL GXG STATS: FIELD GOALS

				2020 REGULAR	SEASON INDIVID	DUAL GAME-BY	-GAME STATS				
FIELD G	DALS:					YOUNG	HOE KOO				
		0-19									
09/13	Seattle	0/0	0/0	0/0	2/2	0/0	2/2	2	2	100.0%	49
09/20	at Dallas	0/0	1/1	1/1	2/2	0/0	4/4	4	4	100.0%	42
09/27	Chicago	0/0	1/1	1/1	0/1	0/0	2/3	2	3	66.7%	36
10/05	at Green Bay					ON INA	CTIVELIST				
10/11	Carolina	0/0	0/0	1/1	1/1	1/1	3/3	3	3	100.0%	54
10/18	at Minnesota	0/0	1/1	0/0	2/2	1/1	4/4	4	4	100.0%	50
10/25	Detroit	0/0	0/0	0/0	0/0	0/0	0/0	0	0	0.0%	0
10/29	at Carolina	0/0	2/2	2/2	0/0	0/0	4/4	4	4	100.0%	37
11/08	Denver	0/0	0/0	1/1	0/0	1/1	2/2	2	2	100.0%	52
11/22	at New Orleans										
11/29	Las Vegas										
12/06	New Orleans										
12/13	at L.A. Chargers										
12/20	Tampa Bay										
12/27	at Kansas City										
01/03	at Tampa Bay										
TOTALS		0/0	5/5	6/6	7/8	3/3	21/22			95.5%	54

INDIVIDUAL GXG STATS: SPECIAL TEAMS

			20	20 REGULAR	SEASON INC	DIVIDUAL SPECI	AL TEAMS G	AME-BY-GAN	ME STATS				
		JACO	B TUIOTI-MA	RINER	ED	MOND ROBINS	<u>on</u>		KEITH SMITH	!	<u>JA</u>	YLINN HAWK	<u>NS</u>
		TKL			TKL			TKL			TKL		
09/13	Seattle	0	0	0		PRACTICE SQUAD		1	0	1	1	0	1
09/20	at Dallas	2	0	2		PRACTICE SQUAD		0	0	0	0	0	0
09/27	Chicago	1	0	1	0	0	0	0	0	0	1	0	1
10/05	at Green Bay	0	0	0		PRACTICE SQUAD		0	0	0	1	0	1
10/11	Carolina	0	0	0	0	0	0	0	3	3		INACTIVE	
10/18	at Minnesota	0	0	0		PRACTICE SQUAD		0	1	1		ON INACTIVE LIST	
10/25	Detroit	2	0	2		PRACTICE SQUAD		0	0	0		ON INACTIVE LIST	
10/29	at Carolina	0	0	0	0	1	1	0	0	0	1	1	2
11/08	Denver	2	1	3		PRACTICE SQUAD		0	0	0	0	0	0
11/22	at New Orleans												
11/29	Las Vegas												
12/06	New Orleans												
12/13	at L.A. Chargers												
12/20	Tampa Bay												
12/27	at Kansas City												
01/03	at Tampa Bay												
TOTALS		7	1	8	0	1	1	1	4	5	4	1	5

		<u>LA</u>	ROY REYNOL	<u>DS</u>		KEANU NEAI			HRISTIAN BLA	<u>IKE</u>	<u>J#</u>	AEDEN GRAH	<u>AM</u>
		TKL			TKL			TKL			TKL		
09/13	Seattle	0	0	0	0	0	0	0	0	0	0	0	0
09/20	at Dallas	1	0	1	1	0	1	0	0	0	0	0	0
09/27	Chicago	0	0	0	1	0	1	0	0	0	0	0	0
10/05	at Green Bay	0	0	0		ON INACTIVE LIST		1	0	1	0	0	0
10/11	Carolina	0	1	1	0	0	0	1	0	1	0	1	1
10/18	at Minnesota	1	0	1	0	0	0	0	0	0	0	0	0
10/25	Detroit	1	0	1	0	0	0	0	0	0	0	0	0
10/29	at Carolina	0	0	0	0	0	0	0	0	0	0	0	0
11/08	Denver	0	0	0	0	0	0	0	0	0	0	1	1
1/22	at New Orleans												
1/29	Las Vegas												
12/06	New Orleans												
12/13	at L.A. Chargers												
12/20	Tampa Bay												
12/27	at Kansas City												
01/03	at Tampa Bay												

								TYLER HALL					
		OLA	MIDE ZACCHE	_	V	IYKAL WALK	<u>ER</u>				<u>SH</u>	ARROD NEAS	_
DATE	OPP.	TKL	AST	TOT	TKL	AST	тот	TKL	AST	тот	TKL	AST	TOT
09/13	Seattle	1	0	1	0	0	0		PRACTICE SQUAD		0	0	0
09/20	at Dallas	1	0	1	0	0	0		PRACTICE SQUAD		0	0	0
09/27	Chicago	0	0	0	0	0	0	0	0	0	1	0	1
10/05	at Green Bay	0	0	0	0	0	0		PRACTICE SQUAD		0	0	0
10/11	Carolina	0	0	0	0	0	0	0	1	1	0	0	0
10/18	at Minnesota	0	0	0	0	0	0	0	0	0	0	0	0
10/25	Detroit	0	0	0	0	0	0	0	0	0	0	0	0
10/29	at Carolina	0	0	0	0	0	0	0	0	0	0	0	0
11/08	Denver	0	0	0	2	0	2	0	1	1	0	0	0
11/22	at New Orleans												
11/29	Las Vegas												
12/06	New Orleans												
12/13	at L.A. Chargers												
12/20	Tampa Bay												
12/27	at Kansas City												
01/03	at Tampa Bay												
TOTALS		2	0	2	2	0	2	0	2	2	1	0	1

INDIVIDUAL GXG STATS: SPECIAL TEAMS

			LUKE STOCKE	<u>R</u>		JORDAN MILLER		<u>Y</u>	OUNGHOE KO	10
DATE		TKL			TKL					
09/13	Seattle	0	0	0		RESERVE/LEAGUE SUSF		0	0	0
09/20	at Dallas	1	0	1		RESERVE/LEAGUE SUSF	2.	0	0	0
09/27	Chicago	0	0	0		RESERVE/LEAGUE SUSF	2.	0	0	0
10/05	at Green Bay	0	0	0	1	0	1		ON INACTIVE LIST	
10/11	Carolina	0	0	0		INACTIVE		0	0	0
10/18	at Minnesota	0	0	0		ON INACTIVE LIST		0	0	0
10/25	Detroit	0	0	0		ON INACTIVE LIST		0	0	0
10/29	at Carolina	0	0	0		INACTIVE		0	0	0
11/08	Denver	0	0	0		INJURED RESERVE		0	1	1
11/22	at New Orleans									
11/29	Las Vegas									
12/06	New Orleans									
12/13	at L.A. Chargers									
12/20	Tampa Bay									
12/27	at Kansas City									
01/03	at Tampa Bay									
TOTALS		1	0	1	1	0	1	0	1	1

SCORING DRIVES

	F	ALCONS	<u> 202</u>	O RE	GUL	AR SE	<u>ASON</u>	SCORING DRIVES		
DATE	OPPONENT	A COLUBED	DRIVE	DLAVO	· VABD	CITIME	FIRST	SCORING PLAY	A T.	000
	Seattle	Kickoff	ATL 25		44	Q1 3:54		Y. Koo: 49-yard FG	3 3	<u>OPP</u> 0
09/13	Jeattle	Kickoff	ATL 25	9	75	Q1 3:34 Q1 4:28	2 5	Q2: T. Gurley II: 1-yard run	9	14
		Punt	ATL 9	11	60	Q2 1:37	5	Y. Koo: 49-yard FG	12	14
		Kickoff	ATL 25 ATL 25	5 12	75 75	Q4 1:44 O4 3:12	4 5	C. Ridley: 18-yard pass from M. Ryan	18 25	31 38
00 /20	at Dallas	Kickoff Fumble	DAL 22		22	Q4[3:12 O1[0:08	1	C. Ridley: 7-yard pass from M. Ryan C. Ridley: 22-yard pass from M. Ryan	7	0
09/20	at Dallas	Fumble	ATL 48		52	0111:49	2	H. Hurst: 42-yard pass from M. Ryan	14	ŏ
		Downs	DAL 29	4	5	Q1 1:26	0	Y. Koo: 42-yard FG	17	Ó
		Fumble	DAL 40		31	Q1 3:04	2	Y. Koo: 27-yard FG	20	0
		Kickoff Kickoff	ATL 25 ATL 21	12 7	75 56	Q2 6:11 Q2 1:44	5 3	C. Ridley: 3-yard pass from M. Ryan Y. Koo: 41-yard FG	26 29	7 10
		Kickoff	ATL 26		74	03 4:51	4	Q4: R. Gage: 8-yard pass from M. Ryan	36	24
		Downs	DAL 43		30	Q4 4:49	2	Y. Koo: 32-yard FG	39	24
09/27	Chicago	Missed FG	ATL 36		64	Q1 1:09	2	H. Hurst: 1-yard pass from M. Ryan	6	0
		Punt Punt	ATL 36 ATL 38		53 62	Q2 6:18 Q2 1:17	4 2	Y. Koo: 29-yard FG B. Hill: 35-yard run	9 16	3
		Kickoff	ATL 25	7	75	Q3 2:26		T. Gurley II: 10-yard run	23	10
		Interception		4	1	Q3 0:55		Y. Koo: 36-yard FG	26	10
10/05	at Green Bay	Downs	ATL1	20	94	Q1 10:36	6	Q2: E. Fry: 23-yard FG	3	7
		Punt Kickoff	ATL 33 ATL 25	8 13	67 75	Q3 4:22 Q3 7:26	5 6	T. Gurley II: 5-yard run	9 16	20 27
10/11	Carolina	Punt	ATL 25	10	92	Q3 7:26 O1 4:36	4	Q4: T. Gurley II: 3-yard run T. Gurley II: 35-yard run	7	0
10/11	Caronna	Kickoff	ATL 21	7	51	Q3 2:41	3	Y. Koo: 46-yard FG	10	20
		Punt	ATL 20	14	67	Q3 5:29	4	Q4: Y. Koo: 31-yard FG	13	20
		Kickoff	ATL 25		39	Q4]1:06	2	Y. Koo: 54-yard FG	16	23
10/18	at Minnesota	Interception			29	Q1 2:41	2	J. Jones: 20-yard pass from M. Ryan	7	0
		Punt Interception	ATL 14 MIN 40		54 40	Q1 6:51 Q2 3:52	3	Y. Koo: 50-yard FG C. Ridley: 8-yard pass from M. Ryan	17	ŏl
		Interception			46	Q2 1:05	2	Y. Koo: 21-yard FG	20	0
		Kickoff [*]	ATL 16	10	56	Q3 4:15	3	Y. Koo: 47-yard FG	23	9
		Kickoff Punt	ATL 31 ATL 33	8 8	69 42	Q3 4:24 Q4 3:33		J. Jones: 40-yard pass from M. Ryan Y. Koo: 43-yard FG	30 33	7 7
		Kickoff	MIN 44		44	Q4 3.33 Q4 1:47	1	H. Hurst: 35-yard pass from M. Ryan	40	15
10/25	Detroit	Punt	ATL 11	13	89	Q1 5:48	7	Q2: T. Gurley II: 1-yard run	7	7
		Downs	ATL 2	14	98	Q2 5:48		C. Ridley: 4-yard pass from M. Ryan	14	7
10 (00		Kickoff	ATL 24		76	Q4 2:12	_5	T. Gurley II: 10-yard run	22	16
10/29	at Carolina	Kickoff Kickoff	ATL 25 ATL 25	7 12	72 57	Q1 3:46 Q1 5:38	3 4	Y. Koo: 20-yard FG Y. Koo: 37-yard FG	3	7
		Kickoff	ATL 25		75	Q2 4:38		M. Ryan: 13-yard run	13	14
		Downs	ATL 35	10	47	Q2 3:55	3	Y. Koo: 36-yard FG	16	14
		Downs	ATL 43		46 75	Q3 5:10	3	Y. Koo: 29-yard FG	19 25	14 17
11/08	Denver	Kickoff Kickoff	ATL 25 ATL 25		41	Q3 6:58 O1 5:09	3	Q4: T. Gurley II: 3-yard run Y. Koo: 52-vard FG	3	- 0
11/00	Deliver	Punt	ATL 15	11	85	Q1 5:36	4	O. Zaccheaus: 51-yard pass from M. Ryar		Ó.
		Kickoff	ATL 25	9	75 67	Q2 4:09	4	B. Powell: 9-yard pass from M. Ryan	17	3
		Punt	ATL 16			Q2 5:28	5	Y. Koo: 35-yard FG	20	3
		Punt Interception	ATL 20		80 12	Q3 3:08 Q4 0:31	4 1	J. Jones: 21-yard pass from M. Ryan T. Gurley II: 4-yard run	27 34	13
11/22	at New Orleans									
11/29										
12/06										
12/13	at L.A. Chargers									
12/20										
12/27	at Kansas City									
01/03	at Tampa Bay									
	AVG			8.8	58.1	3:49.58				
	TOTALS			423	2,789	183:40	165			

OPPONENTS SCORING DRIVES

	FALCO	NS OPP	ONENT	S 20	20 F	REGU	JL/	AR SE	ASON SCORING DRIVES		
			DRIVE				F	FIRST			
	OPPONENT	ACQUIRED		PLAYS		S Q TIM			SCORING PLAY		.OPF
09/13	Seattle	Kickoff Downs Kickoff Fumble Downs Downs	SEA 23 SEA 40 SEA 25 ATL 36 SEA 20 SEA 35	11 3 10 5 8 7	77 60 75 36 57 65	Q1 6:2 Q1 1:17 Q3 5:1 Q3 2:4 Q3 4:5 Q4 2:1	7 3 19 4 48 3 50 3	3 4 3 3	C. Carson: 3-yard pass from R. Wilson C. Carson: 19-yard pass from R. Wilson D. Metcalf: 38-yard pass from R. Wilson G. Olsen: 7-yard pass from R. Wilson Q4: J. Myers: 42-yard FG C. Hyde: 1-yard run	3 12 12 12 12 18	7 14 21 28 31 38
09/20	at Dallas	Kickoff Kickoff Kickoff Punt Kickoff Punt Onside Kick	DAL 25 DAL 25 DAL 26 DAL 17 DAL 25 DAL 24 DAL 46	11 11 7 8 10 9 6	75 60 74 83 75 76 26	Q1 3:5 Q2 4: Q3 2:3 Q3 2:4 Q4 3:0 Q4 1:0 Q4 1:4	12 4 37 4 47 4 00 4 08 5	4 4 4 4 5	Q2: E. Elliott. 1-yard run G. Zuerlein: 33-yard FG D. Prescott: 2-yard run D. Prescott: 1-yard run D. Schultz: 10-yard pass from D. Prescott D. Prescott: 1-yard run G. Zuerlein: 46-yard FG	20 26 29 29 39 39	7 10 17 24 30 37 40
	Chicago	Kickoff Kickoff Punt Punt Punt	CHI 25 CHI 25 CHI 38 CHI 45 ATL 44	12 7 9 3 5	58 75 62 55 44	Q1 7:0 Q2 2:4 Q4 2:5 Q4 0: Q4 2:0	47 4 50 4 59 2	4	C. Santos: 35-yard FG J. Graham: 2-yard pass from M. Trubisky J. Graham: 3-yard pass from N. Foles A. Robinson II: 37-yard pass from N. Foles A. Miller: 28-yard pass from N. Foles	6 16 26 26 26	3 10 16 23 30
10/05	at Green Bay	Punt Kickoff Punt Kickoff Kickoff	GB 27 GB 25 50 yard line GB 49 GB 25	4 10	73 75 50 51 45	Q1 3:3 Q2 5:1 Q2 0: Q3 2:0 Q4 6:	10 5 51 3 02 2 57 4	3	A. Jones: 6-yard pass from A. Rodgers R. Tonyan: 19-yard pass from A. Rodgers R. Tonyan: 8-yard pass from A. Rodgers R. Tonyan: 21-yard pass from A. Rodgers M. Crosby: 48-yard FG	0 3 3 9 16	7 13 20 27 30
10/11	Carolina	Kickoff Punt Punt Punt Interception	CAR 16 CAR 27 CAR 12 CAR 11 CAR 20	14 8 5 8 14	64 52 88 89 76	Q1 7:2 Q2 4:1 Q2 2:2 Q2 1:1 Q4 7:3	53 2 23 3 1 6 39 5	5	J. Slye: 38-yard FG J. Slye: 39-yard FG D. Moore: 57-yard pass from T. Bridgewater M. Davis: 3-yard pass from T. Bridgewater J. Slye: 22-yard FG	7 7 7 7 13	3 6 13 20 23
10/18	at Minnesota	Kickoff Kickoff Kickoff	MIN 25 MIN 25 MIN 20	9 8 3	75 75 80	Q3 4:2 Q4 3:0 Q4 0:	09 5	3	J. Jefferson: 11-yard pass from K. Cousins A. Thielen: 2-yard pass from K. Cousins J. Jefferson: 49-yard pass from K. Cousins	23 33 40	
10/25	Detroit	Punt Kickoff Kickoff Fumble Kickoff	DET 29 DET 25 DET 14 ATL 32 DET 25	9 5 11 4 8	71 43 53 1 75	Q1 4:3 Q2 0:2 Q3 7:2 Q4 2:1 Q4 1:0	29 3 26 3 13 0	3	D. Swift: 3-yard run M. Prater: 50-yard FG M. Prater: 51-yard FG M. Prater: 49-yard FG T. Hockenson: 11-yard pass from M. Stafford	0 14 14 14 14 22	7 10 13 16 23
10/29	at Carolina	Kickoff Interception Kickoff	CAR 25 ATL 40 CAR 31	6 4 11	75 40 48	Q1 3:0 Q2 2:0 Q3 3:2	00 5	2	C. Samuel: 12-yard run C. Samuel: 29-yard pass from T. Bridgewater J. Slye: 39-yard FG	19	7 14 17
11/08	Denver	Kickoff Kickoff Punt Punt Punt	DEN 23 DEN 23 DEN 30 DEN 31 DEN 18	9 9 10 7 5	52 54 70 69 82	Q1 2:5 Q3 3:5 Q3 4:0 Q4 1:4 Q4 1:3	58 3 03 4 45 5	4	Q2: B. McManus: 43-yard FG B. McManus: 41-yard FG Q4: J. Jeudy: 20-yard pass from D. Lock T. Patrick: 9-yard pass from D. Lock D. Lock: 10-yard run	10 20 27 34 34	3 6 13 20 27
11/22	at New Orleans							-			
11/29	Las Vegas							-			
12/06	New Orleans										
12/13	at L.A. Chargers										
12/20	Tampa Bay										
12/27	at Kansas City										
01/03	at Tampa Bay										
	AVG			7.9	62.7	3:20.€					
	TOTALS			348	2750	147.0	7 10	59			

SCORING

			(AS	OF N	OV 17	7, 202	0, 4:1	3 AM P	ST)					2020 : R	EGULA	R SEASON
					FAL	CONS					OPPO	DNENT	S		POINT	OVERALL
DATE	OPPONENT	W/L/T	1ST	2ND	3RD	4TH	ОТ	TOTAL	1ST	2ND	3RD	4TH	ОТ	TOTAL	DIFF	RECORD
9/13	Seattle	L	3	9	0	13		25	14	0	14	10		38	-13	0-1
9/20	at Dallas	L	20	9	0	10		39	0	10	14	16		40	-1	0-2
9/27	Chicago	L	6	10	10	0		26	3	7	0	20		30	-4	0-3
10/5	at Green Bay	L	0	3	6	7		16	7	13	7	3		30	-14	0-4
10/11	Carolina	L	7	0	3	6		16	3	17	0	3		23	-7	0-5
10/18	at Minnesota	W	10	10	10	10		40	0	0	7	16		23	17	1-5
10/25	Detroit	L	0	14	0	8		22	7	3	3	10		23	-1	1-6
10/29	at Carolina	W	6	10	3	6		25	7	7	3	0		17	8	2-6
11/8	Denver	W	10	10	7	7		34	0	3	3	21		27	7	3-6
11/22	at New Orleans															
11/29	Las Vegas															
12/6	New Orleans															
12/13	at L.A. Chargers															
12/20	Tampa Bay															
12/27	at Kansas City															
1/3	at Tampa Bay															
	2020 TOTALS	3-6	62	75	39	67		243	41	60	51	99		251	-8	3-6
	AVG/GAME		6.9	8.3	4.3	7.4		27.0	4.6	6.7	5.7	11.0		27.9	-0.9	

TURNOVER CHART

		2020 REGULAR SEASON - DEFENSIVE TAKEAWAYS				
DATE	OPPONENT	TAKEAWAY	QTR	SCORE	YD-LINE	RESULT
09/13	Seattle	None				
09/20	at Dallas	J. Cominsky FR (D. Fowler Jr. FF)	1	0-0	DAL-22	TD
		G. Jarrett FR (F. Oluokun FF)	1	7-0	ATL-45	TD
		D. Senat FR (F. Oluokun FF)	1	17-0	DAL-40	FG
09/27	Chicago	B. Wreh-Wilson INT (M. Trubisky)	3	23-10	CHI-42	FG
		D. Dennard INT (N. Foles: touchback)	3	26-10	ATL-(-6)	Punt
10/05	at Green Bay	None				
10/11	Carolina	None				
10/18	at Minnesota	D. Jones INT (K. Cousins)	1	0-0	MIN-46	TD
		A. Terrell INT (K. Cousins)	2	10-0	MIN-40	TD
		F. Oluokun INT (K. Cousins)	2	17-0	ATL-38	FG
10/25	Detroit	None				
10/29	at Carolina	B. Wreh-Wilson INT (T. Bridgewater)	4	25-17	ATL-9	EOG
11/08	Denver	R. Allen INT (D. Lock)	4	27-13	DEN-31	TD
11/22	at New Orleans					
11/29	Las Vegas					
12/06	New Orleans					
12/13	at L.A. Chargers					
12/20	Tampa Bay					
12/27	at Kansas City					
01/03	at Tampa Bay					

	2020 REGULAR SEASON - OFFENSIVE GIVEAWAYS											
DATE	OPPONENT	GIVEAWAY	QTR.	SCORE	YD-LINE	RESULT						
9/13	Seattle	M. Ryan INT (Q. Diggs: touchback)	4	25-38	SEA-(-9)	EOG						
9/20	at Dallas	None										
9/27	Chicago	M. Ryan INT (T. Gipson Sr.)	4	26-30	CHI-24	EOG						
10/5	at Green Bay	None										
10/11	Carolina	M. Ryan INT (J. Burris: touchback)	4	13-20	CAR-(-9)	FG						
10/18	at Minnesota	B. Hill fumble (J. Gladney FF; E. Wilson FR)	1	10-0	MIN-21	Downs						
10/25	Detroit	M. Ryan fumble (R. Okwara FF; T. Flowers FR)	4	14-13	ATL-36	FG						
10/29	at Carolina	M. Ryan INT (D. Jackson)	2	6-7	ATL-40	TD						
11/8	Denver	M. Ryan INT (J. Simmons)	3	20-6	DEN-25	Punt						
11/22	at New Orleans											
11/29	Las Vegas											
12/06	New Orleans											
12/13	at L.A. Chargers											
12/20	Tampa Bay											
12/27	at Kansas City											
01/03	at Tampa Bay											

2020 REGULAR SEASON - SPECIAL TEAMS/MISC GIVEAWAYS										
DATE OPPONENT	GIVEAWAY	QTR.	SCORE	YD-LINE	RESULT					
09/13 Seattle	S. Neasman fumble (M. Blair FF; F. Swain FR)	3	12-21	ATL-36	TD					

2020 REGULAR SEASON - TURNOVERS										
Offense:	7 Giveaways 13 Points (1 TD, 2 FG)	Ratio								
Defense:	10 Takeaways 44 Points (5 TD, 3 FG)	+2 (10 takes, 8 gives)								
Special Teams:	1 Giveaway 7 Points (1 TD, 0 FG)	Points Off Turnovers Ratio								
	0 Takeaways 0 Points (0 TD, 0 FG)	+24 (44 scored, 20 allowed)								

TAKEAWAY/GIVEAWAY CHART

		ATL		POINTS			
DATE	OPPONENT	+/- RATIO	ATL TAKES	OFF TAKES	ATL GIVES	POINTS OFF GIVES	POINTS OFF TO RATIO
09/13	Seattle	-2	0 (0 FUM, 0 INT)	0	2 (1 FUM, 1 INT)	7	-7
09/20	at Dallas	+3	3 (3 FUM, 0 INT)	17	0 (0 FUM, 0 INT)	0	+17
09/27	Chicago	+1	2 (0 FUM, 2 INT)	3	1 (0 FUM, 1 INT)	0	+3
10/05	at Green Bay	0	0 (0 FUM, 0 INT)	0	0 (0 FUM, 0 INT)	0	0
10/11	Carolina	-1	0 (0 FUM, 0 INT)	0	1 (0 FUM, 1 INT)	3	-3
10/18	at Minnesota	+2	3 (0 FUM, 3 INT)	17	1 (1 FUM, 0 INT)	0	+17
10/25	Detroit	-1	0 (0 FUM, 0 INT)	0	1 (1 FUM, 0 INT)	3	-3
10/29	at Carolina	0	1 (0 FUM, 1 INT)	0	1 (0 FUM, 1 INT)	7	-7
11/08	Denver	0	1 (0 FUM, 1 INT)	7	1 (0 FUM, 1 INT)	0	+7
11/22	at New Orleans						
11/29	Las Vegas						
12/06	New Orleans						
12/13	at L.A. Chargers						
12/20	Tampa Bay						
12/27	at Kansas City						
01/03	at Tampa Bay						
	TOTALS	+2	10 (3 FUM. 7 INT)	44	8 (3 FUM, 5 INT)	20	+24

3RD DOWN AND...

FALC	ONS	(AS OF NOV 17, 2020, 4:13 AM PST)								2020 : REGULAR SEASON			
DATE	OPPONENT	1	2	3	4	5	6	7	8	9	10	10+	TOTAL
9/13	Seattle	1-2	0-1	0-1	0-0	0-0	2-4	2-2	0-0	0-0	1-1	1-3	7-14
9/20	at Dallas	0-0	1-4	1-1	0-1	2-3	2-3	1-1	1-2	0-1	0-0	0-1	8-17
9/27	Chicago	0-0	1-1	2-2	0-1	1-5	0-0	0-1	0-0	0-2	0-0	0-1	4-13
10/5	at Green Bay	0-0	0-0	0-0	0-2	3-4	0-3	0-0	0-0	0-0	0-1	0-2	3-12
10/11	Carolina	1-1	1-1	1-1	1-2	0-0	1-1	0-0	0-1	0-1	0-2	1-3	6-13
10/18	at Minnesota	0-2	1-2	5-5	1-1	0-2	0-1	1-2	0-0	0-0	0-0	1-2	9-17
10/25	Detroit	2-3	1-1	1-1	1-1	0-2	0-0	0-0	1-2	1-1	0-2	0-1	7-14
10/29	at Carolina	0-0	1-2	0-1	0-0	0-0	0-0	1-1	0-0	0-1	0-1	1-3	3-9
11/8	Denver	1-1	0-0	1-1	1-2	1-1	1-2	0-3	0-0	0-0	0-0	1-3	6-13
11/22	at New Orleans												
11/29	Las Vegas												
12/6	New Orleans												
12/13	at L.A. Chargers												
12/20	Tampa Bay												
12/27	at Kansas City												
1/3	at Tampa Bay			-		-							
	2020 TOTALS	5-9	6-12	11-13	4-10	7-17	6-14	5-10	2-5	1-6	1-7	5-19	53-122
	PERCENTAGE	55.6%	50.0%	84.6%	40.0%	41.2%	42.9%	50.0%	40.0%	16.7%	14.3%	26.3%	43.4%

3RD DOWN CHART

FALCONS				(AS OF NOV 17, 2020, 4:13 AM PST)							2020 : REGULAR SEASON		
	1	2	3	4	5	6	7	8	9	10	10+	TOTAL	
1st Quarter	1-2	1-3	2-2	2-2	2-6	0-2	0-2	0-2	1-2	0-2	4-5	13-30	
2nd Quarter	2-3	2-3	6-7	1-4	2-4	2-3	1-2	1-1		1-2	0-6	18-35	
3rd Quarter		2-5	3-3	0-2	3-5	3-5	1-1		0-3	0-1	1-1	13-26	
4th Quarter	2-4	1-1	0-1	1-2	0-2	1-4	3-5	1-2	0-1	0-2	0-7	9-31	
Overtime													
2020 TOTALS	5-9	6-12	11-13	4-10	7-17	6-14	5-10	2-5	1-6	1-7	5-19	53-122	
PERCENTAGE	55.6%	50.0%	84.6%	40.0%	41.2%	42.9%	50.0%	40.0%	16.7%	14.3%	26.3%	43.4%	

INSIDE THE 20

DATE	OPPONENT	OFFENSE	DEFENSE
09/13	Seattle	TD - Run Downs TD - Pass TD - Pass	TD - Pass TD - Pass TD - Pass TD - Run
09/20	at Dallas	FG - 27 yards TD - Pass TD - Pass FG - 32 yards	TD - Run FG - 33 yards TD - Run TD - Run TD - Pass TD - Run
09/27	Chicago	TD - Pass FG - 29 yards TD - Run FG - 36 yards	FG - 35 yards TD - Pass Downs TD - Pass
10/05	at Green Bay	FG - 23 yards TD - Run TD - Run	TD - Pass Downs TD - Pass TD - Pass
10/11	Carolina	FG - 31 yards Interception	TD - Pass FG - 22 yards
10/18	at Minnesota	TD - Pass TD - Pass FG - 21 yards	Downs TD - Pass TD - Pass
10/25	Detroit	TD - Run TD - Pass Downs TD - Run	TD - Run Downs TD - Pass
10/29	at Carolina	FG - 20 yards FG - 37 yards TD - Run FG - 36 yards FG - 29 yards TD - Run	TD - Run
11/08	Denver	TD - Pass FG - 35 yards TD - Run End of Game	TD - Pass TD - Run
11/22	at New Orleans		
11/29	Las Vegas		
12/06	New Orleans		
12/13	at L.A. Chargers		
12/20	Tampa Bay		
12/27	at Kansas City		
01/03	at Tampa Bay		

	OFFENSE	DEFENSE
Inside the 20	34	29
Scores	30	25
Touchdowns	18	22
Field Goals	12	3
Total Points in 20	157	161
Fumbles	0	0
Interceptions	1	0
Missed Field Goals	0	0
Lost on Downs	2	4
End of Half/Game	1	0
TDs Outside	8	8
Red Zone Percentage	50	100

GOAL TO GO SITUATIONS

DATE	OPPONENT	OFFENSE	DEFENSE
09/13	Seattle	TD - Run	TD - Pass
		TD - Pass	TD - Pass
			TD - Run
09/20	at Dallas	TD - Pass	TD - Run
		TD - Pass	TD - Run TD - Run
			TD - Run
09/27	Chicago	TD - Pass	TD - Pass
,		Field Goal - 29 yards	Lost on Downs
		TD - Run´	TD - Pass
10/05	at Green Bay	Field Goal - 23 yards	TD - Pass
		TD - Run	Lost on Downs
		TD - Run	TD - Pass
10/11	Carolina	NONE	TD - Pass
			Field Goal - 22 yards
10/18	at Minnesota	Field Goal - 21 yards	Lost on Downs
40 /05	D		TD - Pass
10/25	Detroit	TD - Run TD - Pass	TD - Run
		TD - Pass	
10/29	at Carolina	TD - Run	NONE
11/08	Denver	NONE	NONE
11/22	at New Orleans		
11/29	Las Vegas		
12/06	New Orleans		
12/13	at L.A. Chargers		==
12/20	Tampa Bay		
12/27	at Kansas City		
01/03	at Tampa Bay		

	OFFENSE	DEFENSE
Goal-To-Go Situations	15	18
Scores	15	15
Touchdowns	12	14
Field Goals	3	1
Total Points	89	99
Fumbles	0	0
Interceptions	0	0
Missed Field Goals	0	0
Lost on Downs	0	3
End of Half/Game	0	0
Goal to Go Percentage	0	0

BIG GAINS

FALCONS	S : PASSING (16+)	(AS OF N	IOV 17, 20	20, 4:13 AM PST)	2020 : REGULAR SEASOI
		FALCONS PAS	SING PLAY	S (16 YARDS OR MORE)	
DATE	OPPONENT	YARDS	TD?	FROM	ТО
9/27	Chicago	63	NO	Ryan, Matt	Ridley, Calvin
11/8	Denver	51	YES NO	Ryan, Matt	Zaccheaus, Olamide
9/13	Seattle	42	NO NO	Ryan, Matt Ryan, Matt	Jones, Julio
11/8 9/20	Denver at Dallas	42	YES	Ryan, Matt	Zaccheaus, Olamide Hurst, Hayden
10/18	at Minnesota	40	YES	Ryan, Matt	Jones, Julio
10/18	at Minnesota	35	YES	Ryan, Matt	Hurst, Hayden
10/18	at Minnesota	31	NO	Ryan, Matt	Jones, Julio
9/13	Seattle	28	NO	Ryan, Matt	Jones, Julio
10/29	at Carolina	28	NO	Ryan, Matt	Jones, Julio
10/25	Detroit	28	NO	Ryan, Matt	Jones, Julio
10/18	at Minnesota	27	NO	Ryan, Matt	Gage, Russell
9/13	Seattle	27	NO	Ryan, Matt	Hurst, Hayden
10/25	Detroit	27	NO	Ryan, Matt	Ridley, Calvin
10/11	Carolina	26	NO	Ryan, Matt	Ridley, Calvin
10/11	Carolina	26	NO	Ryan, Matt	Ridley, Calvin
9/20	at Dallas	25	NO	Ryan, Matt	Ridley, Calvin
11/8	Denver	24	NO NO	Ryan, Matt	Hurst, Hayden
10/29	at Carolina	24	NO NO	Ryan, Matt	Jones, Julio
9/13	Seattle at Dallas	24	NO	Ryan, Matt	Gage, Russell Ridley, Calvin
9/20 9/27	at Dallas Chicago	24	NO	Ryan, Matt Ryan, Matt	Ridley, Calvin Ridley, Calvin
10/29	at Carolina	23	NO	Ryan, Matt	Jones, Julio
10/18	at Minnesota	23	NO	Ryan, Matt	Jones, Julio
10/11	Carolina	22	NO	Ryan, Matt	Ridley, Calvin
9/27	Chicago	22	NO	Ryan, Matt	Hill, Brian
9/13	Seattle	22	NO	Ryan, Matt	Ridley, Calvin
9/20	at Dallas	22	YES	Ryan, Matt	Ridley, Calvin
9/20	at Dallas	22	NO	Ryan, Matt	Hurst, Hayden
11/8	Denver	21	NO	Ryan, Matt	Blake, Christian
10/5	at Green Bay	21	NO	Ryan, Matt	Blake, Christian
11/8	Denver	21	YES	Ryan, Matt	Jones, Julio
10/29	at Carolina	20	NO	Ryan, Matt	Jones, Julio
10/29	at Carolina	20	NO	Ryan, Matt	Jones, Julio
10/18	at Minnesota	20	YES	Ryan, Matt	Jones, Julio
10/11	Carolina	20	NO	Ryan, Matt	Ridley, Calvin
10/29	at Carolina	19	NO	Ryan, Matt	Ridley, Calvin
9/13	Seattle	19	NO	Ryan, Matt	Ridley, Calvin
9/20	at Dallas	19	NO NO	Ryan, Matt	Jones, Julio
10/5 9/13	at Green Bay Seattle	19	NO	Ryan, Matt Ryan, Matt	Jones, Julio Jones, Julio
10/29	at Carolina	19	NO	Ryan, Matt	Gage, Russell
10/25	Detroit	19	NO	Ryan, Matt	Ridley, Calvin
10/5	at Green Bay	19	NO	Ryan, Matt	Blake, Christian
9/13	Seattle	18	NO	Ryan, Matt	Jones, Julio
10/18	at Minnesota	18	NO	Ryan, Matt	Ridley, Calvin
10/29	at Carolina	18	NO	Ryan, Matt	Hurst, Hayden
9/13	Seattle	18	YES	Ryan, Matt	Ridley, Calvin
10/5	at Green Bay	18	NO	Ryan, Matt	Hurst, Hayden
10/11	Carolina	17	NO	Ryan, Matt	Ridley, Calvin
10/25	Detroit	17	NO	Ryan, Matt	Jones, Julio
10/18	at Minnesota	17	NO	Ryan, Matt	Gage, Russell
10/25	Detroit	17	NO	Ryan, Matt	Hurst, Hayden
10/18	at Minnesota	17	NO	Ryan, Matt	Smith, Ito
10/18	at Minnesota	17	NO	Ryan, Matt	Gage, Russell
10/29	at Carolina	16	NO	Ryan, Matt	Ridley, Calvin
10/25	Detroit	16	NO	Ryan, Matt	Hurst, Hayden
10/5	at Green Bay	16	NO	Ryan, Matt	Zaccheaus, Olamide
10/25	Detroit	16	NO	Ryan, Matt	Gage, Russell
9/27	Chicago	16 16	NO NO	Ryan, Matt	Ridley, Calvin
9/13	Seattle	16	NO NO	Ryan, Matt	Gage, Russell
10/5	at Green Bay	16	NO	Ryan, Matt	Zaccheaus, Olamide Gage, Russell
10/25 9/13	Detroit Seattle	16	NO NO	Ryan, Matt Ryan, Matt	
11/8	Denver	21	NO	Ryan, Matt	Gage, Russell Gurley II, Todd
	at Dallas	20	NO	Ryan, Matt	Jones, Julio
9/20					
9/20 10/18	at Minnesota	18	NO	Ryan, Matt	Gurley II, Todd

BIG PLAYS OF 20+ YARDS

			G PLAYS OF 20+ YARDS					_					
DATE	OPPONENT	QTR	FALCONS PLAYER	RUN	I PASS	DOWN	RESULT	QTF	OPP. PLAYER	RUI	I PASS	DOWN	RESUL
09/13	Seattle	1	Matt Ryan -> Julio Jones		28	1-10-ATL 25		1	Russell Wilson run	28		1-10-ATL 47	TD
		1	Matt Ryan -> Hayden Hurst		27	1-10-ATL 35	TD	3	Russell Wilson -> DK Metcalf		38T	4-5-ATL 38	TD
		2	Matt Ryan -> Calvin Ridley		22	2-10-ATL 19	FG	3	Russell Wilson -> Tyler Lockett		20	1-10-SEA 36	FG
		3	Matt Ryan -> Julio Jones		44	1-10-ATL 25		4	Russell Wilson -> DK Metcalf		37	2-9-SEA 36	TD
		4	Matt Ryan -> Russell Gage		24	3-6-ATL 29	TD		,				
09/20	at Dallas	1	Matt Ryan -> Calvin Ridley		22T	1-10-DAL 22	TD	2	Dak Prescott -> Michael Gallup		20	1-10-ATL 37	FG
		1	Matt Ryan -> Hayden Hurst		42T	1-10-DAL 42	TD	3	Dak Prescott -> CeeDee Lamb		37	3-6-DAL 40	TD
		2	Matt Ryan -> Calvin Ridley		25	1-10-ATL 25	TD	3	Dak Prescott -> Amari Cooper		58	2-2-DAL 25	TD
		2	Matt Ryan -> Calvin Ridley		24	1-5-DAL 47	FG	4	Dak Prescott -> Blake Bell		24	3-4-DAL 31	TD
		3	Matt Ryan -> Hayden Hurst		22	3-6-ATL 30	TD	4	Dak Prescott -> Noah Brown		20	3-7-DAL 38	TD
								4	Dak Prescott -> Michael Gallup		38	1-10-ATL 43	TD
								4	Dak Prescott -> CeeDee Lamb		24	2-10-DAL 46	
09/27	Chicago	1	Matt Ryan -> Calvin Ridley		63	1-10-ATL 36	TD	2	Mitchell Trubisky run	45		1-10- 50	TD
		2	Brian Hill run	35T		3-5-CHI 35	TD	3	Nick Foles -> Tarik Cohen		20	2-10-ATL 45	
		3	Matt Ryan -> Calvin Ridley		24	1-10-CHI 34	TD	4	Nick Foles -> Jimmy Graham		29	3-8-ATL 38	Downs
		3	Matt Ryan -> Brian Hill		22	1-10-ATL 33	Punt	4	Nick Foles -> Ted Ginn Jr.		29	4-6-CHI 42	TD
								4	Nick Foles -> Allen Robinson II		37T	2-6-ATL 37	TD
								4	Nick Foles -> Anthony Miller		28T	3-8-ATL 28	TD
10/05	at Green Bay	4	Matt Ryan -> Christian Blake		21	1-10-ATL 34	Downs	1	Aaron Rodgers -> Robert Tonyan		27	2-10-GB 27	TD
								1	Aaron Jones run	23		1-10-ATL 29	TD
								1	Aaron Rodgers -> Jamaal Williams		29	2-1-GB 43	Downs
								2	Aaron Rodgers -> Malik Taylor		20	4-2-ATL 28	TD
								3	Aaron Rodgers -> Aaron Jones		23	1-10-GB 49	TD
								3	Aaron Rodgers -> Robert Tonyan		21T 20	3-3-ATL 21	TD Punt
								<u> </u>	Aaron Rodgers -> Robert Tonyan			3-1-GB 35	
10/11	Carolina	1	Todd Gurley II run	35T		3-3-CAR 35	TD	2	Teddy Bridgewater -> Robby Anderson		29	2-11-CAR 26	FG
		2	Matt Ryan -> Calvin Ridley		20	1-20-ATL 13	Punt	2	Teddy Bridgewater -> DJ Moore		57T	3-4-CAR 43	TD
		3	Todd Gurley II run	24		1-10-ATL 33	FG	2	Teddy Bridgewater -> Mike Davis		23	1-10-CAR 48	
		3	Matt Ryan -> Calvin Ridley		26	3-16-ATL 42	FG	2	Teddy Bridgewater -> Robby Anderson		22	2-10-ATL 29	TD
		4	Matt Ryan -> Calvin Ridley		26	1-10-ATL 24	INT						
		4	Matt Ryan -> Calvin Ridley		22	4-10-ATL 42	FG	⊢					
10/18	at Minnesota	1	Matt Ryan -> Julio Jones		20T	3-11-MIN 20	TD	1	Kirk Cousins -> Irv Smith Jr.		36	1-10-MIN 24	
		1	Matt Ryan -> Julio Jones		23	2-9-ATL 15	FG	3	Kirk Cousins -> Justin Jefferson		35	1-10-MIN 25	TD
		3	Matt Ryan -> Russell Gage		27	3-3-ATL 23	FG	4	Kirk Cousins -> Adam Thielen		35	3-7-50	TD
		3	Matt Ryan -> Julio Jones		40T	4-3-MIN 40	TD	4	Kirk Cousins -> Justin Jefferson		491	1-10-ATL 49	TD
		4	Matt Ryan -> Julio Jones		31	1-10-ATL 33	FG TD						
		_	Matt Ryan -> Hayden Hurst		35T	4-1-MIN 35		<u> </u>					
10/25	Detroit	2	Matt Ryan -> Calvin Ridley		27	3-8-ATL 4	TD	1	Matthew Stafford -> Marvin Jones Jr.		23	3-9-DET 46	TD
		4	Matt Ryan -> Julio Jones		28	1-20-DET 46	Downs	2	Matthew Stafford -> Danny Amendola		36	3-3-DET 41	Downs
								2	Matthew Stafford -> Marvin Jones Jr.		20	1-15-DET 48	FG
								3	Matthew Stafford -> Kenny Golladay		29	3-11-DET 31	FG
								4	Matthew Stafford -> Danny Amendola		22	2-10-DET 38	
								4	Matthew Stafford -> Kenny Golladay		29	2-10-ATL 40	
10/29	at Carolina	1	Matt Ryan -> Julio Jones		24	1-10-ATL 25	FG	1	Teddy Bridgewater -> Robby Anderson		27	1-10-CAR 34	
		1	Matt Ryan -> Julio Jones		28	1-10-ATL 49	FG	2	Teddy Bridgewater -> Curtis Samuel		29T	1-10-ATL 29	TD
		1	Matt Ryan -> Julio Jones		20	2-8-ATL 44	FG	2	Teddy Bridgewater -> Ian Thomas		21	1-10-CAR 25	
		3	Matt Ryan -> Julio Jones		23	2-14-ATL 39	FG	3	Jeremy Chinn run	28		4-9-CAR 32	FG
		4	Matt Ryan -> Julio Jones		20	1-10-ATL 35	Punt	4	Teddy Bridgewater -> DJ Moore		42	3-18-CAR 24	
11/08	Denver	1	Matt Ryan -> Olamide Zaccheaus		51T	3-11-ATL 49	TD	1	Drew Lock -> Noah Fant		32	2-7-DEN 23	Punt
		2	Matt Ryan -> Olamide Zaccheaus		42	2-13-ATL 45	TD	3	Drew Lock -> Jerry Jeudy		24	1-10-DEN 41	TD
		2	Matt Ryan -> Christian Blake		21	2-12-DEN 34	FG	4	Drew Lock -> Jerry Jeudy		20T	3-5-ATL 20	TD
		3	Matt Ryan -> Julio Jones		21T	2-7-DEN 21	TD	4	Drew Lock -> KJ Hamler		36	1-10-DEN 25	
		4	Matt Ryan -> Hayden Hurst		24	2-8-ATL 37	Punt	4	Drew Lock -> Jerry Jeudy		41	1-10-DEN 45	_
11/22	at New Orleans												
11/29													
	Las Vegas				_			_					_
12/06	New Orleans												
	at L.A.												
12/13								-					
12/13	Chargers Tampa Bay												
12/20	Tampa Bay							_			-		
			**										


300 PASS/100 RECEIVING & RUSHING GAMES

		2020 PECHI AR CEA CON RIC	VARRACE	MEC			
		2020 REGULAR SEASON BIG 100-YARD PASS RE		MES			
DATE	OPPONENT	PLAYER	REC.	YDS.	AVG.	LG	TD
9/13	vs. Seahawks	Russell Gage	9	114	12.7	24	0
9/13	vs. Seahawks	Julio Jones	9	157	17.4	44	0
9/13	vs. Seahawks	Calvin Ridley	9	130	14.4	22	2
9/20	at Cowboys	Calvin Ridley	7	109	15.6	25	2
9/27	vs. Bears	Calvin Ridley	5	110	22.0	63	0
10/11	vs. Panthers	Calvin Ridley	8	136	17.0	26	0
10/18	at Vikings	Julio Jones	8	137	17.1	40T	2
10/10	at Panthers	Julio Jones	7	137	19.6	28	0
11/8	vs. Broncos	Olamide Zaccheaus	4	103	25.8	51T	1
11/0	V3. DI OTICOS	100-YARD RUS		105	25.0	511	•
DATE	OPPONENT	PLAYER	ATT.	YDS.	AVG.	LG	TD
10/11	vs. Panthers	Todd Gurley II	14	121	8.6	35T	1
		300-YARD PAS	SERS				
DATE	OPPONENT	PLAYER	ATT.	YDS.	COMP.		
9/13	vs. Seahawks	Matt Ryan	54	450	37	44	2
10/18	at Vikings	Matt Ryan	40	371	30	40T	4
10/25	vs. Lions	Matt Ryan	42	338	31	28	1
		2020 OPPONENTS BIG YA		S			
		100-YARD PASS RE					
DATE	OPPONENT	PLAYER	REC.	YDS.	AVG.	LG	TD
9/20	at Cowboys	Amari Cooper	6	100	16.7	58	0
9/20	at Cowboys	CeeDee Lamb	6	106	17.7	37	0
9/27	vs. Bears	Allen Robinson II	10	123	12.3	37T	1
10/11	vs. Panthers	Robby Anderson	8	112	14.0	29	0
10/18	at Vikings	Justin Jefferson	9	166	18.4	49T	2
10/25	vs. Lions	Kenny Golladay	6	114	19.0	29	0
11/8	vs. Broncos	Jerry Jeudy	7	125	17.9	41	1
		300-YARD PAS					
DATE	OPPONENT	PLAYER	ATT.	YDS.	COMP.	LG	TD
9/13	vs. Seahawks	Russell Wilson	35	322	31	38T	4
9/20	at Cowboys	Dak Prescott	47	450	34	58	1
10/5	at Packers	Aaron Rodgers	33	327	27	29	4
10/11	vs. Panthers	Teddy Bridgewater	36	313	27	57T	2
10/18	at Vikings	Kirk Cousins	36	343	24	49T	3
10/25	vs. Lions	Matthew Stafford	36	340	25	36	1
11/8	vs. Broncos	Drew Lock	48	313	25	41	2

WEEK-BY-WEEK NFL RANKINGS

	2020 REGULAR SEASON														
DATE OPPONENT TOTAL RUSH PASS SCORED TOTAL RUSH PASS TOTAL TOTAL PASS TOTAL TOTAL PASS TOTAL TOTAL PASS TOTAL PASS TOTAL TOTAL PASS TOTA															
DATE	OPPONENT	TOTAL	RUSH	PASS		TOTAL	RUSH	PASS	*POINTS SCORED						
09/13	Seattle	2	29	1	14	24	7	28	T-30						
09/20	at Dallas	4	28	2	5	31	9	31	32						
09/27	Chicago	7	18	3	6	31	13	31	32						
10/05	at Green Bay	T-8	T-23	5	T-14	31	11	31	31						
10/11	Carolina	11	17	8	T-20	31	14	31	T-30						
10/18	at Minnesota	4	19	2	13	31	5	31	28						
10/25	Detroit	6	T-20	3	13	31	6	31	26						
10/29	at Carolina	6	19	2	14	28	6	31	22						
11/08	Denver	5	20	3	13	28	7	31	23						
[bye]		5	18	2	13	30	6	31	25						

^{*}Points per game



RICARDO

Safety

BIRTHDATE 12/18/91 HEIGHT 5'9"

WEIGHT 186 LBS

NFL EXP 6 YRS

ACQUIRED D5a '14

HOMETOWN

DAYTONA BEACH, FLA.

PURDUE

FALCONS (2020)

- Started at safety and contributed on defense and special teams vs. Seattle in Week 1.
- Recorded one tackle and one pass defense before leaving the game due to injury vs. Dallas in Week 2.
- Inactive Weeks 3-4.
- Recorded four total tackles (two solo) and one tackle for loss vs. Carolina in Week 5.
- Notched two total tackles (one solo) vs. Minnesota in Week 6.
- Registered two solo tackles vs. Detroit in Week 7.
- Posted one tackle at Carolina in Week 8.
- Recorded one solo tackle, one interception and two passes defensed vs. Denver in Week 9.

CARFER

- » In six seasons, has played in 72 games with 71 starts while totaling 324 tackles (231 solo), one sack, 10 interceptions and 24 passes defensed.
- Started in all 16 games, totaling 84 tackles (53 solo), four tackles for loss and two interceptions in 2019.
- In 2017, posted 54 tackles (38 solo) with one interception, one tackle for loss, and one pass defense while starting 15 games at safety.
- » Notched five tackles and one forced fumble in two postseason games.
- Started all 16 games at safety, totaling 90 tackles (61 solo) with two interceptions and three passes defensed in 2017. Notched 14 tackles (six solo) with two interceptions during the postseason in Atlanta's run to Super Bowl LI.
- Made the switch from cornerback to safety during the 2015 offseason. Played in 15 games with 14 starts in his first year on the active roster.
- Played in 15 games with 14 starts in 2015. Totaled 68 tackles (59 solo) with three interceptions, one sack, one fumble recovery, and five passes defensed.

- Made his first NFL start vs. Philadelphia (9/14/15). Recorded seven tackles (five solo) and grabbed his first career interception, picking off QB Sam Bradford with 1:17 remaining in the game to secure a 26-24 Falcons win.
- » Spent the 2014 season as a member of the Falcons practice squad.

COLLEGE

- Earned All-Big 10 honors all four years at Purdue and finished his career as the Boilermakers' record holder with four interception returns for touchdowns, 13 interceptions and 263 total tackles.
- Led the Boilermakers with six interceptions during his senior season in 2013 while adding 53 tackles (42 solo), with four tackles for loss, and 12 passes defensed.
- Started 11 games as a junior in 2012, earning All-Big 10 honors after posting 46 tackles, (43 solo), four tackles for loss, one sack, one interception, four passes broken up, and one forced fumble.
- Tallied 81 total tackles (62 solo), three tackles for loss, and a team-high three interceptions as a sophomore in 2011.
- Started 12 games as a true freshman, earning second-team Freshman All-America honors from Scout.com and was named a second-team All-Big 10 selection. Tied for third on the team with 83 total tackles (56 solo), 3.5 tackles for loss, one sack, and a team-high three interceptions during his first season at Purdue in 2010.
- Returned a pair of interceptions for touchdowns as a Michigan State (35 yards), while leading the Big 10 Conference with 129 total interception return yards.

PERSONAL

- » Attended Mainland (Daytona Beach, Fla.) High School where he was a first-team Daytona Beach News Journal All-Area selection as senior after posting 64 tackles and two interceptions. Also played soccer and participated in track and field.
- » Majored in general health sciences at Purdue. Is a student of football as he enjoys training, studying film, and lifting weights.

IN THE COMMUNITY

Giving Back

- As a founding member of the Falcons' Social Justice Committee, Allen has been a driving force behind the committee, which is dedicated to addressing social justice issues within the Atlanta community.
- In 2019, Allen was among the Falcons players who traveled to West Point Military Academy to participate in military-based leadership training.
- » In the past year, Allen visited the Atlanta Youth Detention Center and engaged in small-group conversations regarding respect,

- perseverance and translating teamwork attributes on the field into society with 15 teens/young adults currently serving time in the detention center.
- » Allen also visited the Metro Reentry Facility in Atlanta, spending time with 30 current inmates serving time and also with alumni of the program who have been released from prison and are currently employed.
- » Last year, Allen participated in a panel on social justice issues at the Bryan Stevenson Film Series presented by the Arthur M. Blank Family Foundation in Atlanta and participated in two private Just Mercy Film Screenings where he participated in a panel discussion on social justice and reform with both groups.

Honors

» In 2019, Allen was named the Atlanta Falcons nominee for the Walter Payton NFL Man of the Year Award, which recognizes an NFL player for outstanding community service activities off the field, as well as excellence on the field

TRANSACTIONS

- » Selected as a fifth-round (147th overall) draft choice by Atlanta in 2014.
- » Agreed to terms on a three-year contract extension on August 6, 2018
- » Placed on Injured Reserve on September 25, 2018.

REGU	LAR !	SEASC	IN CO	MPARI	SON: I	DEFENS	SIVE -	NEW	ORL	EANS	SAIN	TS		
			T	ACKLES								٨	ЛISC	
DATE OPP	W/L	GP/GS	TOT	SOLO	ASST	SACK	YDS.	INT	TFL	PD	QBH	TD	FF	FR
10/15/15 ATL @ NO	L	Р	5	5	0	0.0	0	0	0	1	0	0	0	0
1/3/16 ATL vs. NO	L	S	2	1	1	0.0	0	0	0	0	0	0	0	0
9/26/16 ATL@NO	W	S	6	5	1	0.0	0	0	0	0	0	0	0	0
1/1/17 ATL vs. NO	W	S	6	4	2	0.0	0	0	0	1	0	0	0	0
12/7/17 ATL vs. NO	W	S	4	3	1	0.0	0	0	0	0	0	0	0	0
12/24/17 ATL @ NO	L	S	1	1	0	0.0	0	0	0	0	0	0	0	0
9/23/18 ATL vs. NO	L	S	7	5	2	0.0	0	0	0	0	0	0	0	0
11/10/19 ATL@NO	W	S	5	3	2	0.0	0	0	0	0	0	0	0	0
11/28/19 ATL vs. NO	L	S	5	3	2	0.0	0	0	0	0	0	0	0	0
TOTALS	4/5	9/8	41	30	11	0.0	0	0	0	2	0	0	0	0

		RICARDO	ALL	EN'	5 N	FL	RE	GUL	.AR	SE	ASC	IN I	DEF	EN	SIV	/E	ST	Αī	IST	IC!	5					
							TA	CKLES				IN	ITERC	EPT	ION:	S	FL	JMB	LES			ST			MIS	SC
DATE	TEAM	GP	GS	TK	S	Α	TFL	YDS	SK	YDS	QBH	NO	YDS	LG	TD	PD	FF	FR	YDS	ΤK	S	Α	FF	FR	S	Α
2020	Falcons	7	7	11	8	3	- 1	1	0.0	0.0	0	1	19	19	0	3	0	0	0	0	0	0	0	0	0	0
2019	Falcons	16	16	84	53	31	4	7	0.0	0.0	0	2	29	27	0	8	0	0	0	1	1	0	0	0	0	0
2018	Falcons	3	3	17	14	3	0	0	0.0	0.0	0	1	28	28	0	3	0	0	0	0	0	0	0	0	0	0
2017	Falcons	15	15	54	38	16	1	2	0.0	0.0	0	1	4	4	0	2	0	0	0	0	0	0	0	0	0	0
2016	Falcons	16	16	90	61	29	0	0	0.0	0.0	0	2	3	3	0	3	0	0	0	0	0	0	0	0	0	0
2015	Falcons	15	14	68	59	9	0	0	1.0	0.0	1	3	13	13	0	5	0	1	0	1	1	0	0	0	0	0
2014	Falcons	0	0	0	0	0	0	0	0.0	0.0	0	0	0	0	0	0	0	0	0	0	0	0	0	0	0	0
NFL TO	TALS	72	71	324	233	91	6	10	1.0	0.0	1	10	96	28	0	24	0	1	0	2	2	0	0	0	0	0

		RICAF	RDO A	LL	ΕN	l'S	NE	L P	0S'	TSE/	ASO	N D	EFE	NS	IVI	E S	ΤA	TI	STIC	25						
							Т	ACKL	ES			١N	ITERC	EPT	ION:	S	FL	JMB	LES			ST			MI	ISC
DATE	TEAM	GP	GS	TK	S	Α	TFL	YDS	SK	YDS	QBH	NO	YDS	LG	TD	PD	FF	FR	YDS	TK	S	Α	FF	FR	S	Α
2017	Falcons	2	2	5	5	0	0	0	0.0	0.0	0	0	0	0	0	0	1	0	0	0	0	0	0	0	0	0
2016	Falcons	3	3	14	6	8	0	0	0.0	0.0	0	2	45	45	0	2	0	0	0	0	0	0	0	0	0	0
NFL TO	NFL TOTALS 5 5 19 11 8 0 0 0.0 0.0 0 2 45 45 0 2 1 0 0 0 0 0 0 0											0	0													

RICARDO ALLEN'S SINGLE-GAME HIGHS: DEFENSIVE

10 vs. Minnesota Vikings, Dec 03, 2017 **Total Tackles** 9 vs. Tampa Bay Buccaneers, Nov 24, 2019

8 at Houston Texans, Oct 06, 2019 ...3 more at 8.

Sacks 1.0 vs. Tampa Bay Buccaneers, Nov 01, 2015 Passes Defensed 3 at Carolina Panthers, Nov 17, 2019

> 2 vs. Denver Broncos, Nov 08, 2020 2 at Tampa Bay Buccaneers, Dec 29, 2019 ...1 more at 2.

Fumble Recoveries 1 at Tampa Bay Buccaneers, Dec 06, 2015

Tackles For Loss 1 vs. Carolina Panthers, Oct 11, 2020 1 vs. Carolina Panthers, Dec 08, 2019

4 more at 1

Interceptions 1 vs. Denver Broncos, Nov 08, 2020 1 at Tampa Bay Buccaneers, Dec 29,

2019

...8 more at 1. Interception Return Yards 28 vs. Carolina Panthers, Sep 16, 2018

27 at Tampa Bay Buccaneers, Dec 29, 2019

19 vs. Denver Broncos, Nov 08, 2020

Special Teams Tackles 1 at Minnesota Vikings, Sep 08, 2019 1 at New Orleans Saints, Oct 15, 2015

RICARDO ALLEN'S SINGLE-GAME HIGHS - POSTSEASON: DEFENSIVE

Interceptions

Total Tackles 7 vs. New England Patriots, Feb 05, 2017

5 vs. Green Bay Packers, Jan 22, 2017

11 8 3 0.0 0.0

4 at Philadelphia Eagles, Jan 13, 2018 Passes Defensed 1 vs. Green Bay Packers, Jan 22, 2017 1 vs. Seattle Seahawks, Jan 14, 2017

Forced Fumbles 1 at Philadelphia Eagles, Jan 13, 2018

1 vs. Green Bay Packers, Jan 22, 2017 1 vs. Seattle Seahawks, Jan 14, 2017

0 000000003-6

Interception Return Yards 45 vs. Seattle Seahawks, Jan 14, 2017

	RICAR	DO AL	LEN'S	20	20	GX	G R	EGL	JLA	\R S	EA	150	IN	5	ΓAΊ	ris	TIC	5 ((F	AL	CO	IN	S)	
				T.	ACKL	ES			IN	TERCI	EPTI	ON:	5	FU	MBLI	ES		ST			MIS	C		
DATE	OPPONENT	P/S	TK S A	SK	YDS	TFL \	/DS (QBH	NO	YDS	LG	TD	PD	FF	FR Y	'DS	TK S	Α	FF	FR	S	Α	W/L	SCORE
09/13	Seahawks	S	000	0.0	0.0	0	0	0	0	0	0	0	0	0	0	0	0 0	0	0	0	0	0	L	25-38
09/20	at Cowboys	S	1 1 0	0.0	0.0	0	0	0	0	0	0	0	1	0	0	0	0 0	0	0	0	0	0	L	39-40
09/27	Bears								ON	INAC	TIV	E LIS	ST										L	26-30
10/05	at Packers								ON	INAC	TIV	E LIS	ST										L	16-30
10/11	Panthers	S	4 2 2	0.0	0.0	1	1	0	0	0	0	0	0	0	0	0	0 0	0	0	0	0	0	L	16-23
10/18	at Vikings	S	2 1 1	0.0	0.0	0	0	0	0	0	0	0	0	0	0	0	0 0	0	0	0	0	0	W	40-23
10/25	Lions	S	2 2 0	0.0	0.0	0	0	0	0	0	0	0	0	0	0	0	0 0	0	0	0	0	0	L	22-23
10/29	at Panthers	S	110	0.0	0.0	0	0	0	0	0	0	0	0	0	0	0	0 0	0	0	0	0	0	W	25-17
11/08	Broncos	S	1 1 0	0.0	0.0	0	0	0	- 1	19	19	0	2	0	0	0	0 0	0	0	0	0	0	W	34-27

19 19

3 0 0

	RICARI	DO AI	LE	N'	S 20	19 0	XG	REG	UL	AR	SI	EA!	50	N	ST	AT	IS	ric:	5 ([F/	٩L	CO	N:	5)	
					TA	ACKLE	S			INT	ERCE	PTI	ON:	S	FU	MBLE	S		ST			MIS	C		
DATE	OPPONENT	P/S	TK	S	A SK	YDS	TFL `	YDS QE	1 H	10 Y	′DS	LG	TD	PD	FF	FR Y	DS	TK S	Α	FF	FR	S	Α	W/L	SCORE
09/08	at Vikings	S	3	3	0.0	0.0	0	0	0	0	0	0	0	0	0	0	0	1 1	0	0	0	0	0	L	12-28
09/15	Eagles	S	4	4	0.0	0.0	0	0	0	0	0	0	0	1	0	0	0	0 0	0	0	0	0	0	W	24-20
09/22	at Colts	S	7	5	2 0.0	0.0	0	0	0	0	0	0	0	0	0	0	0	0 0	0	0	0	0	0	L	24-27
09/29	Titans	S	7	2	5 0.0	0.0	1	3	0	0	0	0	0	0	0	0	0	0 0	0	0	0	0	0	L	10-24
10/06	at Texans	S	8	5	3 0.0	0.0	0	0	0	0	0	0	0	0	0	0	0	0 0	0	0	0	0	0	L	32-53
10/13	at Cardinals	S	5	2	3 0.0	0.0	0	0	0	0	0	0	0	0	0	0	0	0 0	0	0	0	0	0	L	33-34
10/20	Rams	S	4	4	0.0	0.0	0	0	0	0	0	0	0	1	0	0	0	0 0	0	0	0	0	0	L	10-37
10/27	Seahawks	S	5	4	1 0.0	0.0	1	1	0	0	0	0	0	0	0	0	0	0 0	0	0	0	0	0	L	20-27
11/10	at Saints	S	5	3	2 0.0	0.0	0	0	0	0	0	0	0	0	0	0	0	0 0	0	0	0	0	0	W	26-9
11/17	at Panthers	S	6	4	2 0.0	0.0	0	0	0	1	2	2	0	3	0	0	0	0 0	0	0	0	0	0	W	29-3
11/24	Buccaneers	S	9	3	6 0.0	0.0	1	2	0	0	0	0	0	1	0	0	0	0 0	0	0	0	0	0	L	22-35
11/28	Saints	S	5	3	2 0.0	0.0	0	0	0	0	0	0	0	0	0	0	0	0 0	0	0	0	0	0	L	18-26
12/08	Panthers	S	6	5	1 0.0	0.0	1	1	0	0	0	0	0	0	0	0	0	0 0	0	0	0	0	0	W	40-20
12/15	at 49ers	S	2	1	1 0.0	0.0	0	0	0	0	0	0	0	0	0	0	0	0 0	0	0	0	0	0	W	29-22
12/22	Jaguars	S	5	2	3 0.0	0.0	0	0	0	0	0	0	0	0	0	0	0	0 0	0	0	0	0	0	W	24-12
12/29	at Buccaneers	S	3	3	0.0	0.0	0	0	0	1	27	27	0	2	0	0	0	0 0	0	0	0	0	0	W	28-22+
2019 T	OTALS	16-16	84	53	31 0.0	0.0	4	7	0	2	29	27	0	8	0	0	0	1 1	0	0	0	0	0	7-9	

^{+ -} Overtime

2020 TOTALS


RICARDO ALLEN'S 2018 GXG REGULAR SEASON STATISTICS (FALCONS)

					T	4CKLI	ES			INT	ERC	PTI	ONS	5	FU	MBL	.ES		S7	-		MIS	SC.		
DATE	OPPONENT	P/S	TK	S	A SK	YDS	TFL `	YDS Ç	(BH	NO '	YDS	LG 1	TD I	PD	FF	FR \	/DS	ΤK	S A	FF	FR	S	Α	W/L	SCORE
09/06	at Eagles	S	5	4	1 0.0	0.0	0	0	0	0	0	0	0	1	0	0	0	0	0 0	0	0	0	0	L	12-18
09/16	Panthers	S	5	5	0.0	0.0	0	0	0	1	28	28	0	2	0	0	0	0	0 0	0	0	0	0	W	31-24
09/23	Saints	S	7	5	2 0.0	0.0	0	0	0	0	0	0	0	0	0	0	0	0	0 0	0	0	0	0	L	37-43+
09/30	Bengals									INJU	IRED	RES	ERV	Έ										L	36-37
10/07	at Steelers									INJU	IRED	RES	ERV	Έ										L	17-41
10/14	Buccaneers									INJU	IRED	RES	ERV	Έ										W	34-29
10/22	Giants									INJU	IRED	RES	ERV	Έ										W	23-20
11/04	at Washington									INJU	IRED	RES	ERV	Έ										W	38-14
11/11	at Browns									INJU	IRED	RES	ERV	Έ										L	16-28
11/18	Cowboys									INJU	IRED	RES	ERV	Έ										L	19-22
11/22	at Saints									INJU	IRED	RES	ERV	Έ										L	17-31
12/02	Ravens									INJU	IRED	RES	ERV	Έ										L	16-26
12/09	at Packers									INJU	IRED	RES	ERV	Έ										L	20-34
12/16	Cardinals									INJU	IRED	RES	ERV	Έ										W	40-14
12/23	at Panthers									INJU	IRED	RES	ERV	Έ										W	24-10
12/30	at Buccaneers									INJU	IRED	RES	ERV	Έ										W	34-32
2010 T	OTALC.	2.2	17	1.4	2 0 0	0.0	^	^	_	- 1	20	20	^	٦	_	^		_		_	_	_	a l	7.0	

^{+ -} Overtime

	RICARI	JO AI	LLE	N'	S 20	17 G	XG	RE	GU	LAR	SE	A	50	N	ST	ATI	51	ics	(F <i>I</i>	٩L	CO	N:	5)	
					TA	ACKLE	S			INTI	ERCE	PTI	ON:	S	FU	MBLE	S	ST			MIS	C		
DATE	OPPONENT	P/S	TK	S	A SK	YDS	TFL '	YDS (QBH	NO Y	′DS I	LG	TD	PD	FF	FR YE	S.	TK S A	FF	FR	S	Α	W/L	SCORE
09/10	at Bears	S	3	3	0.0	0.0	0	0	0	0	0	0	0	0	0	0	0	0 0 0	0	0	0	0	W	23-17
09/17	Packers	S	6	4	2 0.0	0.0	0	0	0	0	0	0	0	0	0	0	0	000	0	0	0	0	W	34-23
09/24	at Lions	S	3	2	1 0.0	0.0	0	0	0	0	0	0	0	0	0	0	0	000	0	0	0	0	W	30-26
10/01	Bills									11	VAC.	TIVI	E										L	17-23
10/15	Dolphins	S	7	7	0.0	0.0	0	0	0	0	0	0	0	0	0	0	0	000	0	0	0	0	L	17-20
10/22	at Patriots	S	6	3	3 0.0	0.0	0	0	0	0	0	0	0	0	0	0	0	000	0	0	0	0	L	7-23
10/29	at Jets	S	2	2	0.0	0.0	0	0	0	0	0	0	0	0	0	0	0	0 0 0	0	0	0	0	W	25-20
11/05	at Panthers	S	1	0	1 0.0	0.0	0	0	0	0	0	0	0	0	0	0	0	000	0	0	0	0	L	17-20
11/12	Cowboys	S	2	2	0.0	0.0	0	0	0	0	0	0	0	0	0	0	0	0 0 0	0	0	0	0	W	27-7
11/20	at Seahawks	S	0	0	0.0	0.0	0	0	0	0	0	0	0	0	0	0	0	000	0	0	0	0	W	34-31
11/26	Buccaneers	S	6	3	3 0.0	0.0	0	0	0	0	0	0	0	1	0	0	0	0 0 0	0	0	0	0	W	34-20
12/03	Vikings	S	10	8	2 0.0	0.0	1	2	0	0	0	0	0	0	0	0	0	0 0 0	0	0	0	0	L	9-14
12/07	Saints	S	4	3	1 0.0	0.0	0	0	0	0	0	0	0	0	0	0	0	000	0	0	0	0	W	20-17
12/18	at Buccaneers	S	1	0	1 0.0	0.0	0	0	0	0	0	0	0	0	0	0	0	000	0	0	0	0	W	24-21
12/24	at Saints	S	1	1	0.0	0.0	0	0	0	0	0	0	0	0	0	0	0	000	0	0	0	0	L	13-23
12/31	Panthers	S	2	0	2 0.0	0.0	0	0	0	1	4	4	0	1	0	0	0	0 0 0	0	0	0	0	W	22-10

	RICA	RDO	ALI	LEN	1'5	20	17	GXC	; PC	IST	SE <i>F</i>	151	אנ	51	ΓA	Ш	Ш	CS	(F	AL	CC	IN	5)		
					Т	ACKI	_ES			IN	TERC	EPT	ION	S	FU	MB	LES		ST	Ī		MIS	SC.		
DATE	OPPONENT	P/S	TK	S A	SK	YDS	TFL	YDS	QBH	NO	YDS	LG	TD	PD	FF	FR	YDS	ΤK	S A	FF	FR	S	Α	W/L	SCORE
01/06	at Rams	S	1	1 0	0.0	0.0	0	0	0	0	0	0	0	0	0	0	0	0	0 0	0	0	0	0	W	26-13
01/13	at Eagles	S	4 -	4 0	0.0	0.0	0	0	0	0	0	0	0	0	1	0	0	0	0 0	0	0	0	0	L	10-15
2017 T	OTALS	2-2	5	5 0	0.0	0.0	0	0	0	0	0	0	0	0	1	0	0	0	0 0	0	0	0	0	1-1	



ALLEN BAILEY

Defensive End



BIRTHDATE **03/25/89**

неібнт **6'3"** 288 LBS

NFL EXP.

10 YRS

ACQUIRED FA '19

HOMETOWN

SAPELO ISLAND, GA.

MIAMI (FLA.)

FALCONS (2020)

- Contributed on defense and special teams vs. Seattle in Week 1.
- » Notched two total tackles (one solo) vs. Dallas in Week 2.
- Started at defensive end and tallied two solo tackles and one tackle for loss vs. Chicago in Week 3.
- Started at defensive end and registered one total tackle vs. Green Bay in Week 4.
- Contributed on defense and sepcial teams vs. Carolina in Week 5.
- Tallied three total tackles (two solo), 1.0 sack, one tackle for loss and two quarterback hits vs. Minnesota in Week 6.
- Contributed on defense and special teams vs. Detroit in Week 7.
- » Notched one tackle at Carolina in Week 8.
- Started at defensive end and contributed on defense vs. Denver in Week 9.

CAREER

- Has seen action in 126 games with 70 starts, 242 tackles (161 solo), 40 tackles for loss and 21.5 sacks.
- Saw action in 15 games with five starts, posting 26 tackles (14 solo), four tackles for loss and two quarterback hits in 2019.
- Dogged first forced fumble of the season, sixth of his career in week 13 at Oakland (12/1/18).
- Has a career-high 6.5 sacks in 2018 and 20.0 sacks (-113.0) yards for his career.
- Has appeared in four postseason games, seeing action on defense and special teams, recording five tackles (three solo), 2.0 sacks (both in the 2015 game against Houston), two forced fumbles and one pass defended.
- Joined Kansas City as the second of two third-round picks in the 2011 NFL Draft.
- Made his initial NFL start at right defensive end vs.

COLLEGE

Played in 50 games with 27 starts for Miami (19 at left defensive end, five at left defensive tackle and three at right defensive end).

Baltimore (10/7/12), filling in for an injured DE Glenn

- » Recorded 103 tackles (55 solo) with 19.0 sacks (-146.0 yards) and 31.0 tackles for loss (-183.0 yards).
- » Also had two forced fumbles, three passes defensed and 18 quarterback pressures ... Two-time All-Atlantic Coast Conference selection.
- » An All-ACC second-team selection after leading Miami with 7.0 sacks (-34.0 yards) and forced three quarterback pressures as a senior.
- » Elected defensive captain for the Hurricanes.
- Earned the team's Strength Training Athlete of the Year award his final two seasons.
- » Recorded a career-high 3.5 sacks vs. North Carolina to earn ACC Defensive Lineman of the Week honors.

PERSONAL

- » Played linebacker and fullback at McIntosh County Academy in Darien, Ga.
- Grew up in the historic Hog Hammock community on Sapelo Island, Ga., a state-protected village off of the Georgia coast that can only be reached by airplane or boat, with a ferry covering the seven-mile, 20-minute trip. The island covers 434 acres and has a population of 70 citizens. Bailey rode the ferry daily to the mainland on his way to school.
- Was honored with "Allen Bailey Day" in Hog Hammock on April 7, 2012 on Sapelo Island.
- » Ranked in the Tampa Tribune "Best of the South" and the Atlanta Journal-Constitution "Super Southern 100.
- » Member of Allen Wallace's PrepStar 100 team.
- » Majored in communications.

IN THE COMMUNITY

Giving Back

- » In December of 2019, Bailey hosted a surprise holiday shopping spree for children in need in Brunswick, Ga.
- » Bailey also participated in Falcons Feast where the Falcons offensive and defensive lines personally funded turkeys to be distributed to more than 800 families in need in the City of Atlanta at Thanksgiving.
- » As part of Hometown Huddle, Bailed visited Children's Healthcare of Atlanta Egleston, where players went on room-to-room visits interaction with patients and their families.

TRANSACTIONS

- » Originally entered the NFL as the second of two third-round picks (86th overall) in the 2011 NFL Draft.
- » Signed with the Atlanta Falcons on July 23, 2019.

		ALLEN E	BAILE	Y'S	N	FL	RE	GUL	AR	SEA	102	N D	EFE	NS	IVE	S	TA	TI	STI	CS						
							TA	ACKLE	S			IN	TERC	EPTI	IONS	;	FU	ІМВ	LES			ST			MIS	SC
DATE	TEAM	GP	GS	TK	S	Α	TFL	YDS	SK	YDS	QBH	NO	YDS	LG	TD	PD	FF	FR	YDS	ΤK	S	Α	FF	FR	S	Α
2020	Falcons	9	3	9	5	4	2	10	1.0	10.0	2	0	0	0	0	0	0	0	0	0	0	0	0	0	0	0
2019	Falcons	15	5	26	14	12	4	25	1.0	11.0	2	0	0	0	0	0	0	0	0	0	0	0	0	0	0	0
2018	Chiefs	16	13	38	27	11	5	28	6.0	32.0	10	0	0	0	0	0	2	4	2	0	0	0	0	0	0	0
2017	Chiefs	14	13	38	21	17	6	18	2.0	8.0	2	0	0	0	0	0	0	0	0	0	0	0	0	0	0	0
2016	Chiefs	5	5	7	5	2	1	2	0.0	0.0	0	0	0	0	0	0	0	0	0	0	0	0	0	0	0	0
2015	Chiefs	12	12	38	26	12	7	21	4.5	22.0	8	0	0	0	0	0	2	1	0	0	0	0	0	0	0	0
2014	Chiefs	14	14	41	27	14	10	38	5.0	32.0	8	0	0	0	0	2	0	0	0	0	0	0	0	0	0	0
2013	Chiefs	15	3	30	25	5	1	8	1.0	8.0	2	0	0	0	0	2	0	0	0	0	0	0	0	0	0	0
2012	Chiefs	10	1	5	3	2	0	0	0.0	0.0	0	0	0	0	0	0	0	1	1	0	0	0	0	0	0	0
2011	Chiefs	16	0	10	8	2	4	0	1.0	9.0	3	0	0	0	0	2	0	1	0	0	0	0	0	0	0	0
NFL TC	TALS	126	69	242	161	81	40	150	21.5	132.0	37	0	0	0	0	6	4	7	3	0	0	0	0	0	0	0

		ALLE	N BA	ILE	Y'	5	NFI	L PO	ST	SEA	.SON	DI	EFEN	ISI	VE	ST	A1	ris	TIC	S						
							Т	ACKL	ES			١N	ITERC	EPT	ION:	5	FL	ΙМΒ	LES			ST			MI:	SC
DATE	TEAM	GP	GS	TK	S	Α	TFL	YDS	SK	YDS	QBH	NO	YDS	LG	TD	PD	FF	FR	YDS	TK	S	Α	FF	FR	S	Α
2018	Chiefs	2	2	5	1	4	0	0	0.0	0.0	0	0	0	0	0	0	0	0	0	0	0	0	0	0	0	0
2017	Chiefs	1	1	1	0	1	0	0	0.0	0.0	0	0	0	0	0	0	0	0	0	0	0	0	0	0	0	0
2016	Chiefs	0	0	0	0	0	0	0	0.0	0.0	0	0	0	0	0	0	0	0	0	0	0	0	0	0	0	0
2015	Chiefs	2	2	4	3	1	0	0	2.0	17.0	0	0	0	0	0	0	2	0	0	0	0	0	0	0	0	0
2013	Chiefs	1	0	0	0	0	0	0	0.0	0.0	0	0	0	0	0	1	0	0	0	0	0	0	0	0	0	0
NFL TO	TALS	6	5	10	4	6	0	0	2.0	17.0	0	0	0	0	0	1	2	0	0	0	0	0	0	0	0	0

ALLEN BAILEY'S SINGLE-GAME HIGHS: DEFENSIVE

Total Tackles	9 at San Diego Chargers, Dec 29, 2013	Forced Fumbles	1 vs. Oakland Raiders, Dec 30, 2018
	8 at Minnesota Vikings, Oct 18, 2015		1 at Oakland Raiders, Dec 02, 2018
	8 at Buffalo Bills, Nov 09, 2014		2 more at 1.
Sacks	2.0 at Houston Texans, Sep 13, 2015	Fumble Recoverie	s 2 at Los Angeles Rams, Nov 19, 2018
	1.5 vs. Chicago Bears, Oct 11, 2015		1 vs. Oakland Raiders, Dec 30, 2018
	1.5 vs. St. Louis Rams, Oct 26, 2014		1 at New England Patriots, Oct 14, 2018
	1 more at 1.5.		3 more at 1.
Passes Defense	d 1 at Pittsburgh Steelers, Dec 21, 2014	Tackles For Loss	3 at Minnesota Vikings, Oct 18, 2015
	1 at Miami Dolphins, Sep 21, 2014		3 at Buffalo Bills, Nov 09, 2014
	4 more at 1.		2 vs. San Francisco 49ers, Sep 23, 2018
			1 more at 2

ALLEN BAILEY'S SINGLE-GAME HIGHS - POSTSEASON: DEFENSIVE

Total Tackles	6 vs. New England Patriots, Jan 20, 2019 4 at Houston Texans, Jan 09, 2016	1 at Indianapolis Colts, Jan 04, 2014 2 at Houston Texans, Jan 09, 2016
Sacks	1 vs. Tennessee Titans, Jan 06, 2018 2.0 at Houston Texans, Jan 09, 2016	

ALLEN BAILEY'S 2020 GXG REGULAR SEASON STATISTICS (FALCONS)

				Т	ACKL	.ES			IN	TERCI	PTI	ON:	S	FU	MBI	.ES		ST			MIS	С		
DATE	OPPONENT	P/S	TK S	A SK	YDS	TFL	YDS	QBH	NO	YDS	LG	TD	PD	FF	FR '	YDS	TK :	S A	FF	FR	S	Α	W/L	SCORE
09/13	Seahawks	Р	0 0	0.0	0.0	0	0	0	0	0	0	0	0	0	0	0	0 (0 0	0	0	0	0	L	25-38
09/20	at Cowboys	Р	2 1	1 0.0	0.0	0	0	0	0	0	0	0	0	0	0	0	0 (0 0	0	0	0	0	L	39-40
09/27	Bears	S	2 2	0.0	0.0	1	0	0	0	0	0	0	0	0	0	0	0 (0 0	0	0	0	0	L	26-30
10/05	at Packers	Р	10	1 0.0	0.0	0	0	0	0	0	0	0	0	0	0	0	0 (0 0	0	0	0	0	L	16-30
10/11	Panthers	Р	0 0	0.0	0.0	0	0	0	0	0	0	0	0	0	0	0	0 (0 0	0	0	0	0	L	16-23
10/18	at Vikings	Р	3 2	1 1.0	10.0	1	10	2	0	0	0	0	0	0	0	0	0 (0 0	0	0	0	0	W	40-23
10/25	Lions	Р	0 0	0.0	0.0	0	0	0	0	0	0	0	0	0	0	0	0 (0 0	0	0	0	0	L	22-23
10/29	at Panthers	S	1 0	1 0.0	0.0	0	0	0	0	0	0	0	0	0	0	0	0 (0 0	0	0	0	0	W	25-17
11/08	Broncos	S	0 0	0.0	0.0	0	0	0	0	0	0	0	0	0	0	0	0 (0 0	0	0	0	0	W	34-27
2020 T	OTALS	9-3	9 5	4 1.0	10.0	2	10	2	0	0	0	0	0	0	0	0	0 (0 0	0	0	0	0	3-6	

ALLEN BAILEY'S 2019 GXG REGULAR SEASON STATISTICS (FALCONS)

					TA	ACKLE	S			INT	ERCE	PTI	ON:	S	FU	MBLE	S		ST			MIS	C		
DATE	OPPONENT	P/S	TK	S	A SK	YDS	TFL '	YDS Ç	įΒH	NO)	YDS	LG	TD	PD	FF	FR YE	os	TK S	Α	FF	FR	S	Α	W/L	SCORE
09/08	at Vikings	S	5	4	1 0.0	0.0	1	1	0	0	0	0	0	0	0	0	0	0 0	0	0	0	0	0	L	12-28
09/15	Eagles	P	1	1	0.0	0.0	0	0	0	0	0	0	0	0	0	0	0	0 0	0	0	0	0	0	W	24-20
09/22	at Colts	P	2	1	1 0.0	0.0	0	0	1	0	0	0	0	0	0	0	0	0 0	0	0	0	0	0	L	24-27
09/29	Titans	S	2	1	1 0.0	0.0	1	1	0	0	0	0	0	0	0	0	0	0 0	0	0	0	0	0	L	10-24
10/06	at Texans	P	4	1	3 0.0	0.0	0	0	0	0	0	0	0	0	0	0	0	0 0	0	0	0	0	0	L	32-53
10/13	at Cardinals	P	1	1	0.0	0.0	0	0	0	0	0	0	0	0	0	0	0	0 0	0	0	0	0	0	L	33-34
10/20	Rams	S	1	1	0.0	0.0	0	0	0	0	0	0	0	0	0	0	0	0 0	0	0	0	0	0	L	10-37
10/27	Seahawks	S	2	0	2 0.0	0.0	0	0	0	0	0	0	0	0	0	0	0	0 0	0	0	0	0	0	L	20-27
11/10	at Saints	Р	0	0	0.0	0.0	0	0	0	0	0	0	0	0	0	0	0	0 0	0	0	0	0	0	W	26-9
11/17	at Panthers	P	2	1	1 1.0	11.0	1	11	1	0	0	0	0	0	0	0	0	0 0	0	0	0	0	0	W	29-3
11/24	Buccaneers	S	3	1	2 0.0	0.0	0	0	0	0	0	0	0	0	0	0	0	0 0	0	0	0	0	0	L	22-35
11/28	Saints	P	0	0	0.0	0.0	0	0	0	0	0	0	0	0	0	0	0	0 0	0	0	0	0	0	L	18-26
12/08	Panthers	P	1	1	0.0	0.0	1	12	0	0	0	0	0	0	0	0	0	0 0	0	0	0	0	0	W	40-20
12/15	at 49ers									- 1	NAC	TIVI	E											W	29-22
12/22	Jaguars	P	1	1	0.0	0.0	0	0	0	0	0	0	0	0	0	0	0	0 0	0	0	0	0	0	W	24-12
12/29	at Buccaneers	Р	1	0	1 0.0	0.0	0	0	0	0	0	0	0	0	0	0	0	0 0	0	0	0	0	0	W	28-22+
2019 T	OTALS	15-5	26	14	12 1.0	11.0	4	25	2	0	0	0	0	0	0	0	0	0 0	0	0	0	0	0	7-9	

+ - Overtime

	ALLE	N BA	ILE	Y'S	s 20	118 (GXC	RE	GU	LAF	1 5	EΑ	50	N	Sī	ΑT	S 1	ric	S	(CI	Ш	EF:	5)		
					T.	ACKL	ES			INT	ERCE	PTI	ON:	S	FU	MBLE	S		ST			MIS	C		
DATE	OPPONENT	P/S	TK	S.	A SK	YDS	TFL `	YDS (QBH	NO Y	YDS	LG	TD	PD	FF	FR YE	S.	TK S	Α	FF	FR	S	Α	W/L	SCORE
09/09	at Chargers	S	0	0	0.0	0.0	0	0	1	0	0	0	0	0	0	0	0	0 0	0	0	0	0	0	W	38-28
09/16	at Steelers	Р	2	2	0 1.0	10.0	1	10	1	0	0	0	0	0	0	0	0	0 0	0 (0	0	0	0	W	42-37
09/23	49ers	S	4	3	1 1.0	8.0	2	9	1	0	0	0	0	0	0	0	0	0 0	0 (0	0	0	0	W	38-27
10/01	at Broncos	S	1	1	0 1.0	0.0	0	0	1	0	0	0	0	0	0	0	0	0 0	0 (0	0	0	0	W	27-23
10/07	Jaguars	S	2	2	0 1.0	5.0	0	0	2	0	0	0	0	0	0	0	0	0 0	0 (0	0	0	0	W	30-14
10/14	at Patriots	S	3	2	1 0.0	0.0	0	0	0	0	0	0	0	0	0	1	0	0 0	0	0	0	0	0	L	40-43
10/21	Bengals	Р	2	1	1 0.0	0.0	0	0	0	0	0	0	0	0	0	0	0	0 0	0 (0	0	0	0	W	45-10
10/28	Broncos	S	0	0	0.0	0.0	0	0	0	0	0	0	0	0	0	0	0	0 0	0 (0	0	0	0	W	30-23
11/04	at Browns	S	4	2	2 0.0	0.0	0	0	0	0	0	0	0	0	0	0	0	0 0	0	0	0	0	0	W	37-21
11/11	Cardinals	S	2	2	0 1.0	8.0	1	8	2	0	0	0	0	0	0	0	0	0 0	0 (0	0	0	0	W	26-14
11/19	at Rams	S	1	1	0 1.0	1.0	0	0	1	0	0	0	0	0	0	2	2	0 0	0	0	0	0	0	L	51-54
12/02	at Raiders	Р	6	4	2 0.0	0.0	1	1	0	0	0	0	0	0	1	0	0	0 0	0 (0	0	0	0	W	40-33
12/09	Ravens	S	4	3	1 0.0	0.0	0	0	0	0	0	0	0	0	0	0	0	0 0	0 (0	0	0	0	W	27-24+
12/13	Chargers	S	3	2	1 0.0	0.0	0	0	0	0	0	0	0	0	0	0	0	0 0	0 (0	0	0	0	L	28-29
12/23	at Seahawks	S	1	0	1 0.0	0.0	0	0	0	0	0	0	0	0	0	0	0	0 0	0	0	0	0	0	L	31-38
12/30	Raiders	S	3	2	1 0.0	0.0	0	0	1	0	0	0	0	0	1	1	0	0 0	0 (0	0	0	0	W	35-3
2018 T	OTALS	16-13	38	27	11 6.0	32.0	5	28	10	0	0	0	0	0	2	4	2	0 0	0	0	0	0	0	12-4	

ALLEN BAILEY'S 2017 GXG REGULAR SEASON STATISTICS (CHIEFS)

					TA	ACKLI	ES			INT	ERCE	PTI	ON:	S	FU	MBLES	5	ST			MI:	SC		
DATE	OPPONENT	P/S	TK	S	A SK	YDS	TFL	YDS (QBH	NO Y	/DS	LG	TD	PD	FF	FR YC	S	TK S A	FF	FR	S	Α	W/L	SCORE
09/07	at Patriots	S	6	5	1 1.0	8.0	1	8	1	0	0	0	0	0	0	0	0	000	0	0	0	0	W	42-27
09/17	Eagles	S	2	1	1 0.0	0.0	1	2	0	0	0	0	0	0	0	0	0	000	0	0	0	0	W	27-20
09/24	at Chargers	S	4	2	2 1.0	0.0	0	0	0	0	0	0	0	0	0	0	0	000	0	0	0	0	W	24-10
10/02	Washington	S	1	1	0.0	0.0	0	0	0	0	0	0	0	0	0	0	0	000	0	0	0	0	W	29-20
10/08	at Texans	S	3	2	1 0.0	0.0	0	0	0	0	0	0	0	0	0	0	0	000	0	0	0	0	W	42-34
10/15	Steelers	S	6	2	4 0.0	0.0	1	2	0	0	0	0	0	0	0	0	0	000	0	0	0	0	L	13-19
10/19	at Raiders	S	3	1	2 0.0	0.0	0	0	0	0	0	0	0	0	0	0	0	000	0	0	0	0	L	30-31
10/30	Broncos	S	3	2	1 0.0	0.0	1	1	0	0	0	0	0	0	0	0	0	000	0	0	0	0	W	29-19
11/05	at Cowboys	S	1	1	0.0	0.0	0	0	0	0	0	0	0	0	0	0	0	000	0	0	0	0	L	17-28
11/19	at Giants									- 1	NAC	TIV	E										L	9-12+
11/26	Bills	Р	1	0	1 0.0	0.0	0	0	0	0	0	0	0	0	0	0	0	000	0	0	0	0	L	10-16
12/03	at Jets	S	3	1	2 0.0	0.0	1	3	0	0	0	0	0	0	0	0	0	000	0	0	0	0	L	31-38
12/10	Raiders	S	0	0	0.0	0.0	0	0	0	0	0	0	0	0	0	0	0	0 0 0	0	0	0	0	W	26-15
12/16	Chargers	S	2	1	1 0.0	0.0	1	2	1	0	0	0	0	0	0	0	0	000	0	0	0	0	W	30-13
12/24	Dolphins	S	3	2	1 0.0	0.0	0	0	0	0	0	0	0	0	0	0	0	000	0	0	0	0	W	29-13
12/31	at Broncos							D	ID N	OT P	LAY	(NC	N-I	NJL	JRY.)							W	27-24
2017 TO	OTALS	14-13	38	21	17 2.0	8.0	6	18	2	0	0	0	0	0	0	0	0	000	0	0	0	0	10-6	

^{+ -} Overtime

	ı	ALLEN E	BAI	LE	Y'S	20	18	GXC	3 PC	IST	SEA	\5	JN	5	TA	TIS	STI	CS	(0	Н	EF	5)			
					Т	ACKI	.ES			IN	TERCI	EPTI	ON	S	FU	MBL	_ES		S	Γ		MI	SC		
DATE	OPPONENT	P/S	TK	S A	SK	YDS	TFL	YDS	QBH	NO	YDS	LG	TD	PD	FF	FR `	YDS	ΤK	S A	FF	FR	S	Α	W/L	SCORE
01/12	Colts	S	0	0 0	0.0	0.0	0	0	0	0	0	0	0	0	0	0	0	0	0 0	0	0	0	0	W	31-13
01/20	Patriots	S	5	1 4	0.0	0.0	0	0	0	0	0	0	0	0	0	0	0	0	0 0	0	0	0	0	L	31-37+
2018 T	OTALS	2-2	5	1 4	0.0	0.0	0	0	0	0	0	0	0	0	0	0	0	0	0 0	0	0	0	0	1-1	

	0			

ALLEN BAILEY'S 2017 GXG POSTSEASON STATISTICS (CHIFFS)	
ALLEN DAILET 3 ZUIT DAD PUSISEASUN SIATISTIUS		

		1771	7.1										•	•	•••				Ų			رت			
					Т	ACKI	_ES			IN	TERC	EPT	ION	S	FU	MB	LES		ST			MIS	SC.		
DATE	OPPONENT	P/S	TK S	5 A	SK	YDS	TFL	YDS	QBH	NO	YDS	LG	TD	PD	FF	FR	YDS	ΤK	S A	FF	FR	S	Α	W/L	SCORE
01/06	Titans	S	1 0) 1	0.0	0.0	0	0	0	0	0	0	0	0	0	0	0	0	0 0	0	0	0	0	L	21-22
2017 T	OTALS	1-1	1 0) 1	0.0	0.0	0	0	0	0	0	0	0	0	0	0	0	0	0 0	0	0	0	0	0-1	



CHRISTIAN

Wide Receiver



BIRTHDATE 06/08/96 HEIGHT 6'1"

WEIGHT 181 LBS

NFL EXP 2 YRS

ACQUIRED PS '18

HOMETOWN

FORT LAUDERDALE, FLA.

NORTHERN ILLINOIS

FALCONS (2020)

- Contributed on offense and special teams vs. Seattle in Week 1
- Contributed on special teams vs. Dallas in Week 2.
- Appeared on offense and special teams vs. Chicago in Week 3.
- Recorded three receptions for 47 yards (15.7 avg.) and had one special teams tackle vs. Green Bay in Week 4.
- Contributed on offense and special teams vs. Carolina in Week 5.
- Registered one reception for five yards vs. Minnesota in
- Contributed on special teams vs. Detroit in Week 7.
- Registered two reception for 14yards vs. Carolina in Week 8.
- Tallied three receptions for 31 yards (10.3 avg.) vs. Denver in Week 9.

- » Has seen action in 18 career games (three starts) with 20 receptions for 188 yards. Spent the 2018 season on the Falcons practice squad:
- promoted to active roster in October of 2019.

COLLEGE

- » Played in 47 career games at Northern Illinois University posting 83 catches for 972 yards and six touchdowns.
- » His senior year finished third on the team in catches (41) and second in receiving touchdowns (four), both were career bests. Also returned nine kickoffs for 174 yards (19.3 avg.) his senior year.

PERSONAL

- Attended Cardinal Gibbons High School (Ft. Lauderdale, Fla.) where he posted 22 receptions for 326 yards and seven touchdowns his senior year.
- Was a member of Cardinal Gibbons' track & field team.
- Son of Anthony and Karen Blake.
- » Majored in psychology.

CAREER

IN THE COMMUNITY

Giving Back

- » Last year, Blake visited the Metro Reentry Facility in Atlanta, spending time with 30 current inmates serving time and also with alumni of the program who have been released from prison and are currently employed.
- » Prior to a Week 7 matchup against the Cardinals in 2019, Blake was one of several Falcons players to visit Luke Air Force Base in Arizona where players participated in military simulations on base and took part in a meet and greet with service members.
- As part of the Falcons Huddle for 100 community initiative in 2019, Blake participated in a teacher appreciation visit at the Barack & Michelle Obama Academy where players went room to room visiting with teachers and students.

TRANSACTIONS

- Signed by the Atlanta Falcons as a college free agent following the 2018 NFL Draft.
- Waived by the Falcons on September 1, 2018.
- Signed to the Falcons practice squad on September 10, 2018. Released on September 25, 2018, later re-signed to the practice squad on December 18, 2018.
- Signed by the Falcons to reserve/futures contract on December 31, 2018.
- Promoted to the Falcons active roster on October 23, 2019.

	REGULAR	SEASON	COMPAR	RISON: RE	CEIVING -	NEW OR	LEANS !	SAINTS	
DATE OPP	W/L	GP/GS	REC	YDS.	AVG.	TD	LG	TGTS	YAC
11/10/19 ATL	@ NO W	Р	2	15	7.5	0	11	2	0
11/28/19 ATL	vs. NO L	S	6	57	9.5	0	13	9	12
TOTALS	1/1	2/1	8	72	9.0	0	13	11	12

	CHRIST	IAN BLA	KE'S	NFL R	EGULAI	R SEAS	ON RL	JSHIN	IG/REC	EIVING	STATIS	STICS	
					RE	CEIVING				RU	JSHING		
DATE	TEAM	GP	GS	NO.	YDS.	AVG.	LG	TD	NO.	YDS.	AVG.	LG	TD
2020	Falcons	9	1	9	97	10.8	21	0	0	0	0.0	0	0
2019	Falcons	9	3	11	91	8.3	13	0	0	0	0.0	0	0
2018	Falcons	0	0	0	0	0.0	0	0	0	0	0.0	0	0
NEL TO	TAIS	18	4	20	188	9.4	21	0	0	0	0.0	0	0

CHRISTIAN BLAKE'S SINGLE-GAME HIGHS: RUSHING/RECEIVING

Receptions 6 vs. New Orleans Saints, Nov 28, 2019 3 vs. Denver Broncos, Nov 08, 2020

3 at Green Bay Packers, Oct 05, 2020 57 vs. New Orleans Saints, Nov 28, 2019

Receiving Yards 57 vs. New Orleans Saints, Nov 28, 2019 47 at Green Bay Packers, Oct 05, 2020 31 vs. Denver Broncos, Nov 08, 2020

Longest Receptions 21 vs. Denver Broncos, Nov 08, 2020 21 at Green Bay Packers, Oct 05, 2020 19 at Green Bay Packers, Oct 05, 2020 **All-purpose yards** 57 vs. New Orleans Saints, Nov 28, 2019

47 at Green Bay Packers, Oct 05, 2020 31 vs. Denver Broncos, Nov 08, 2020

Special Teams Tackles 1 vs. Carolina Panthers, Oct 11, 2020 1 at Green Bay Packers, Oct 05, 2020

...1 more at 1.

	OUDIO:	TIAN D	LAWEIG	0000	ove s	FOUL	AD 6	E 8 0 0 1		HOTIO	. (= -		101	
	CHRIS	TIAN B	LAKE'S	2020	GXG H	EGUL	AH S	EASUN	STAT	ISTICS	A I J	LUUI	NSJ	
				REC	EIVING				RUS	HING				
DATE	OPPONENT	P/S	NO.	YDS.	AVG.	LG	TD	NO.	YDS.	AVG.	LG	TD	W/L	SCORE
09/13	Seahawks	Р	0	0	0.0	0	0	0	0	0.0	0	0	L	25-38
09/20	at Cowboys	P	0	0	0.0	0	0	0	0	0.0	0	0	L	39-40
09/27	Bears	S	0	0	0.0	0	0	0	0	0.0	0	0	L	26-30
10/05	at Packers	Р	3	47	15.7	21	0	0	0	0.0	0	0	L	16-30
10/11	Panthers	Р	0	0	0.0	0	0	0	0	0.0	0	0	L	16-23
10/18	at Vikings	Р	1	5	5.0	5	0	0	0	0.0	0	0	W	40-23
10/25	Lions	Р	0	0	0.0	0	0	0	0	0.0	0	0	L	22-23
10/29	at Panthers	P	2	14	7.0	7	0	0	0	0.0	0	0	W	25-17
11/08	Broncos	Р	3	31	10.3	21	0	0	0	0.0	0	0	W	34-27
2020 T	OTAIS	0_1	a	97	10.8	21	Λ	0	0	0.0	Λ	Λ	3-6	

						111				ISTICS				
				RECI	EIVING				RUS	HING				
DATE	OPPONENT	P/S	NO.	YDS.	AVG.	LG	TD	NO.	YDS.	AVG.	LG	TD	W/L	SCORE
09/08	at Vikings					PRA	CTICE S	QUAD					L	12-28
09/15	Eagles					PRA	CTICE S	QUAD					W	24-20
09/22	at Colts					PRA	CTICE S	QUAD					L	24-27
09/29	Titans					PRA	CTICE S	QUAD					L	10-24
10/06	at Texans					PRA	CTICE S	QUAD					L	32-53
10/13	at Cardinals					PRA	CTICE S	QUAD					L	33-34
10/20	Rams					PRA	CTICE S	QUAD					L	10-37
10/27	Seahawks	P	0	0	0.0	0	0	0	0	0.0	0	0	L	20-27
11/10	at Saints	P	2	15	7.5	11	0	0	0	0.0	0	0	W	26-9
11/17	at Panthers	Р	1	3	3.0	3	0	0	0	0.0	0	0	W	29-3
11/24	Buccaneers	P	2	16	8.0	9	0	0	0	0.0	0	0	L	22-35
11/28	Saints	S	6	57	9.5	13	0	0	0	0.0	0	0	L	18-26
12/08	Panthers	P	0	0	0.0	0	0	0	0	0.0	0	0	W	40-20
12/15	at 49ers	S	0	0	0.0	0	0	0	0	0.0	0	0	W	29-22
12/22	Jaguars	Р	0	0	0.0	0	0	0	0	0.0	0	0	W	24-12
12/29	at Buccaneers	S	0	0	0.0	0	0	0	0	0.0	0	0	W	28-22+
2019 T	OTALS	9-3	11	91	8.3	13	0	0	0	0.0	0	0	7-9	

+ - Overtime

CHRISTIAN BLAKE'S 2018 GXG REGULAR SEASON STATISTICS (FALCONS)

			REC	EIVING				RU:	SHING				
DATE OPPONENT	P/S	NO.	YDS.	AVG.	LG	TD	NO.	YDS.	AVG.	LG	TD	W/L	SCORE
09/16 Panthers					PRA	ACTICE	SQUAD					W	31-24
09/23 Saints					PRA	ACTICE	SQUAD					L	37-43+
12/23 at Panthers					PRA	ACTICE	SQUAD					W	24-10
12/30 at Buccane	ers				PRA	ACTICE	SQUAD					W	34-32
2018 TOTALS	0-0	0	0	0.0	0	0	0	0	0.0	0	0	3-1	

^{+ -} Overtime



JAMES CARPENTER



Guard

BIRTHDATE 03/22/89 HEIGHT

WEIGHT 321 LBS

NFL EXP. 10 YRS ACQUIRED FA '19

HOMETOWN

AUGUSTA, GA.

ALABAMA

FALCONS (2020)

- Started at left guard vs. Seattle in Week 1 and helped the Falcons offense gain 506 total net yards, the most by Atlanta in a season opener since 2014.
- Started at left guard and was part of an offensive line that allowed one sack in 37 dropbacks against Dallas in Week
- Started at left guard and contributed on offense and special teams vs. Chicago in Week 3.
- » Started at left guard vs. Green Bay in Week 4.
- Started at left guard vs. Carolina and helped the Faclons rush for a season-high 166 yards in Week 5.
- Started at left guard and played all 80 snaps of offense vs. Minnesota in Week 6.
- » Started at left guard vs. Detroit in Week 7.
- » Started at left guard vs. Carolina in Week 8.
- Started at left guard and contributed on all 71 offensive snaps vs. Denver in Week 9.

CAREER

- The 10-year offensive lineman has seen action in 123 regular-season games (117 starts) appearing at left guard, right guard and right tackle, also started in all five postseason games in which he appeared, including the Super Bowl XLVIII victory.
- Saw action in 11 games with 11 starts in 2019 before spending the remainder of the season on injured reserve.
- Started all 16 games at left guard in 2017 with the N.Y. Jets, protecting a passing offense that ranked 10th in the NFL in completion percentage (63.3), while QB Josh McCown set career-highs in completions, completion percentage, yards, passing touchdowns, and rushing touchdowns. Blocked for a rushing offense that amassed 190+ yards on the ground three times, one of only five teams to accomplish the feat in 2017.

- Was the only offensive lineman to start all 16 games for the N.Y. Jets in 2016, starting at left guard on an offensive line that blocked for the 12th-ranked rushing offense.
- » In 2015, started all 16 games with the N.Y. Jets at left guard on an offensive line that established a new franchise mark for total yards (5,896) and net passing yards (4,057), while ranking 11th in points per game (24.2), the most by a Jets team since 2008.
- Started all 13 games in which he appeared in 2014 for the Seattle Seahawks, missing Weeks 9 through 11 with an injury. Helped block for an offensive line that allowed Seattle to lead the league with 172.6 yards per game on the ground.
- » Appeared in all 16 games for the first time in his career in 2013 for the Seattle Seahawks, with 10 starts. Help block for an offensive line that did not allow a single sack in Super Bowl XL VIII.
- Started seven games at left guard in 2012 after spending his rookie season primarily at right tackle.
- » During rookie campaign, started the first nine games before being placed on injured reserve due to a knee injury.

COLLEGE

- Started all 27 games at left tackle during two-year career at Alabama, blocking for 16 100-yard rushers and helping the Crimson Tide win the National Championship in 2010.
- Searned first-team All-SEC honors by league coaches and was a second-team selection by The Associated Press as a senjor.

PERSONAL

- » Attended Hephzibah High School in Hephzibah, Ga., where he played offensive guard for the Hephzibah Rebels high school football team.
- » Received only one offer by lowa State out of high school, attended Coffeyville Community College prior to attending Alahama

IN THE COMMUNITY

Giving Back

- Last year, Carpenter served BBQ to men in Atlanta who are experiencing homelessness. Carpenter and a group of teammates helped prepare and serve lunch, as well as spent time with men at the sanctuary.
- » He also participated in Falcons Feast where the Falcons offensive and defensive lines personally funded turkeys to be distributed to more than 800 families in need in the City of Atlanta during Thanksgiving.

TRANSACTIONS

- » Selected by the Seattle Seahawks in the first round (25th overall) of the 2011 NFL Draft.
- » Signed as a free agent by the New York Jets on March 11, 2015.
- » Signed as a free agent by the Atlanta Falcons on March 13, 2019.

		JAME	S CA	RPENTER'S NFL REGULAR SEASON STATISTICS
DATE	TEAM	GP	GS	
2020	Falcons	9	9	
2019	Falcons	11	11	
2018	Jets	10	10	
2017	Jets	16	16	
2016	Jets	16	16	
2015	Jets	16	16	
2014	Seahawks	13	13	
2013	Seahawks	16	10	
2012	Seahawks	7	7	
2011	Seahawks	9	9	
NFL TO	TALS	123	117	

		JAN	NES C	CARPENTER'S NFL POSTSEASON STATISTICS
DATE	TEAM	GP	GS	
2014	Seahawks	3	3	
2013	Seahawks	2	2	
NFL TC	IFL TOTALS		5	

	JAMES	CARPE	NTER'S 2020 GXG REGULAR SEASON STATISTICS (FALC	ONS)	
DATE	OPPONENT	P/S		W/L	SCORE
09/13	Seahawks	S		L	25-38
09/20	at Cowboys	S		L	39-40
09/27	Bears	S		L	26-30
10/05	at Packers	S		L	16-30
10/11	Panthers	S		L	16-23
10/18	at Vikings	S		W	40-23
10/25	Lions	S		L	22-23
10/29	at Panthers	S		W	25-17
11/08	Broncos	S		W	34-27
2020 T	OTALS	9-9		3-6	

	JAMES	CARPI	ENTER'S 2019 GXG REGULAR SEASON STATISTICS (FALCO	INS)	
DATE	OPPONENT	P/S		W/L	SCORE
09/08	at Vikings	S		L	12-28
09/15	Eagles	S		W	24-20
09/22	at Colts	S		L	24-27
09/29	Titans	S		L	10-24
10/06	at Texans	S		L	32-53
10/13	at Cardinals	S		L	33-34
10/20	Rams	S		L	10-37
10/27	Seahawks		INACTIVE	L	20-27
11/10	at Saints	S		W	26-9
11/17	at Panthers	S		W	29-3
11/24	Buccaneers	S		L	22-35
11/28	Saints	S		L	18-26
12/08	Panthers		INACTIVE	W	40-20
12/15	at 49ers		INACTIVE	W	29-22
12/22	Jaguars		INJURED RESERVE	W	24-12
12/29	at Buccaneers	3	INJURED RESERVE	W	28-22+
2019 T	OTALS	11-11		7-9	
+ - Overt	ime				

JAMES CARPENTER'S 2018 GXG REGULAR SEASON STATISTICS (JETS)

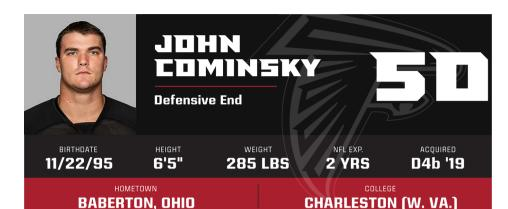
DATE	OPPONENT	P/S		W/L	SCORE
09/10	at Lions	S		W	48-17
09/16	Dolphins	S		L	12-20
09/20	at Browns	S		L	17-21
09/30	at Jaguars	S		L	12-31
10/07	Broncos	S		W	34-16
10/14	Colts	S		W	42-34
10/21	Vikings	S		L	17-37
10/28	at Bears	S		L	10-24
11/04	at Dolphins	S		L	6-13
11/11	Bills	S		L	10-41
11/25	Patriots		INACTIVE	L	13-27
12/02	at Titans		DID NOT PLAY	L	22-26
12/09	at Bills		INJURED RESERVE	W	27-23
12/15	Texans		INJURED RESERVE	L	22-29
12/23	Packers		INJURED RESERVE	L	38-44+
12/30	at Patriots		INJURED RESERVE	L	3-38
2018 T	OTALS	10-10		4-12	

+ - Overtime

JAMES CARPENTER'S 2017 GXG REGULAR SEASON STATISTICS (JETS)

DATE	OPPONENT	P/S	W/L	SCORE
09/10	at Bills	S	L	12-21
09/17	at Raiders	S	L	20-45
09/24	Dolphins	S	W	20-6
10/01	Jaguars	S	W	23-20+
10/08	at Browns	S	W	17-14
10/15	Patriots	S	L	17-24
10/22	at Dolphins	S	L	28-31
10/29	Falcons	S	L	20-25
11/02	Bills	S	W	34-21
11/12	at Buccaneers	S	L	10-15
11/26	Panthers	S	L	27-35
12/03	Chiefs	S	W	38-31
12/10	at Broncos	S	L	0-23
12/17	at Saints	S	L	19-31
12/24	Chargers	S	L	7-14
12/31	at Patriots	S	L	6-26
2017 T	OTALS	16-16	5-11	

+ - Overtime



FALCONS (2020)

Started at defensive end and recorded two solo tackles vs.
Seattle in Week 1

» Recorded three total tackles (one solo) and his first-career fumble recovery vs. Dallas in Week 2.

- Tallied two total tackles (one solo) and one quarterback hit vs. Chicago in Week 3.
- » Registered one total tackle and one tackle for loss vs. Green Bay in Week 4.
- » Notched one solo tackle and one tackle for loss vs. Carolina in Week 5.
- » Recorded four total tackles (two solo) vs. Denver in Week q

CAREER

2019

NEL TOTALS

» Appeared in 10 games with 10 tackles (three solo), two quarterback hits, two passes defensed and 0.5 sacks as a rookie in 2019.

COLLEGE

- Named the Mountain East Defensive Player of the Year in 2018 after posting 67 tackles, 16.5 for loss, three sacks, and two forced fumbles.
- » During his junior campaign, became a first-team all-league pick with 23 tackles for loss (6.5 sacks and 73 total stops).
- Earned second-team All-Mountain East honors as a sophomore (41 tackles, 4 tackles for loss, and 2.5 sacks).

PERSONAL

- » Attended Barberton High School in Akron, Ohio.
- Started off playing wide receiver but was turned into a quarterback and defensive back.
- » Received second-team All-District honors as a defensive back during his senior year.

IN THE COMMUNITY

Giving Back

- In 2019, Cominsky painted and helped with landscaping at a Habitat for Humanity Build on the Westside alongside members of the Atlanta Police Department.
- » He served dinner to pediatric cancer patients and their families at the Ronald McDonald House in Atlanta.
- » During Halloween, Cominsky dressed up in a Halloween costume and surprised patients with room-to-room visits at Children's Healthcare of Atlanta - Egleston.
- » Following an OTA practice in 2019, Cominsky and a group of teammates joined members of a local organization, Forever Family, for lunch and had discussions regarding upbringing, perseverance and other social justice issues.
- » Cominsky also participated in a community event at the Boys & Girls Club of Gainesville, where Falcons players teamed up with kids to compete in a dodgeball tournament.

TRANSACTIONS

0 0.5

» Selected by the Atlanta Falcons in the fourth round (135th overall) of the 2019 NFL Draft.

JOHN COMINSKY'S NFL REGULAR SEASON DEFENSIVE STATISTICS Falcons 6 13 0.0 0.0 0 0 0 0 0 0 0 Falcons 10 11 3 0 0 0.5 10 0 0 0 0 2 0 0 0 0 0 0 0

16

JOHN COMINSKY'S SINGLE-GAME HIGHS: DEFENSIVE

Total Tackles 4 vs. Denver Broncos, Nov 08, 2020

4 at Tampa Bay Buccaneers, Dec 29, 2019 3 at Dallas Cowboys, Sep 20, 2020

...1 more at 3.

Sacks Passes Defensed 1 at Tampa Bay Buccaneers, Dec 29, 2019 1 vs. Los Angeles Rams, Oct 20, 2019

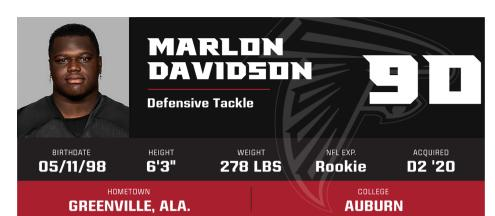
0.5 vs. Jacksonville Jaguars, Dec 22, 2019

Fumble Recoveries 1 at Dallas Cowbovs, Sep 20, 2020 Tackles For Loss 1 vs. Carolina Panthers, Oct 11, 2020 1 at Green Bay Packers, Oct 05, 2020

	JOHN C	OMIN	SK	Y	' S	20	120	G)	(G	REG	UL	AR :	SE	AS	01	1 5	TF	\TI!	STI	CS	(F	A	LC	10	15)	
						T	ACKL	ES			IN	TERC	EPT	ON:	S	FU	MBI	LES		ST			MIS	SC		
DATE	OPPONENT	P/S	ΤK	S	A :	SK	YDS	TFL	YDS	QBH	NO	YDS	LG	TD	PD	FF	FR	YDS	ΤK	S A	FF	FR	S	Α	W/L	SCORE
09/13	Seahawks	S	2	2	0 0	0.0	0.0	0	0	0	0	0	0	0	0	0	0	0	0	0 0	0	0	0	0	L	25-38
09/20	at Cowboys	S	3	1	2 0	0.0	0.0	0	0	0	0	0	0	0	0	0	1	0	0	0 0	0	0	0	0	L	39-40
09/27	Bears	Р	2	1	1 0	0.0	0.0	0	0	1	0	0	0	0	0	0	0	0	0	0 0	0	0	0	0	L	26-30
10/05	at Packers	P	1	1	0 0	0.0	0.0	1	0	0	0	0	0	0	0	0	0	0	0	0 0	0	0	0	0	L	16-30
10/11	Panthers	Р	1	1	0 0	0.0	0.0	1	0	0	0	0	0	0	0	0	0	0	0	0 0	0	0	0	0	L	16-23
10/18	at Vikings										RES	ERVE,	/CO	VID	-19										W	40-23
10/25	Lions										RES	ERVE,	/CO	VID	-19										L	22-23
10/29	at Panthers										D	ID N	OT P	LAY	′										W	25-17
11/08	Broncos	Р	4	2	2 0	0.0	0.0	0	0	0	0	0	0	0	0	0	0	0	0	0 0	0	0	0	0	W	34-27
2020 T	OTALS	6-2	13	8	5 C	0.0	0.0	2	0	1	0	0	0	0	0	0	1	0	0	0 0	0	0	0	0	3-6	

JOHN COMINSKY'S 2019 GXG REGULAR SEASON STATISTICS (FALCONS) TACKLES INTERCEPTIONS FUMBLES TK S A SK YDS TFL YDS QBH NO YDS LG TD PD FF FR YDS TK S A FF FR S A W/L SCORE DATE OPPONENT 0 09/08 at Vikings 0.0 0.0 0.0 0 0 0 Ω Ω 0 0000 0 12-28 D Λ 0 0 09/15 Eagles 1 1 0 0.0 0.0 Λ 0 Λ 0 0 0 Λ 00000 Ω 0 \// 24-20 0 0 0 0 09/22 at Colts 1 1 0 0.0 0.0 0 0 0 0 0 0 0 000000 L 24-27 09/29 Titans Р 3 0 3 0.0 0.0 0 0 0 0 0000 0 0 10-24 0 0 0 0.0 0.0 0 0 0 0 0 000000 32-53 10/06 at Texans 10/13 at Cardinals 0.0 0.0 0.0 Ω 0 Ω 0 0 Ω 0 Ω Ω 00000 Ω 33-34 ı 10/20 Rams 1 0 1 0.0 0.0 0 0 0 0 1 0 0 0 0000000 10-37 0 0 0 ı 10/27 Seahawks 0.0 0.0 0.0 0 0 0 0 0 Ω 0 0 0 0 0 000000 1 20-27 11/10 26-9 at Saints INACTIVE W INACTIVE W 29-3 11/17 at Panthers 11/24 Buccaneers INACTIVE L 22-35 11/28 Saints INACTIVE ı 18-26 12/08 Panthers INACTIVE W 40-20 29-22 12/15 at 49ers INACTIVE W 12/22 Jaguars 1 0 1 0.5 1.0 0 0 1 0 0 0 0 0 0 0 0 0000000 W 24-12 12/29 at Buccaneers Р 4 1 3 0.0 0.0 0 0 0 0 0 0 0 1 0 0 0 0000000 W 28-22+ 2019 TOTALS 10-0 11 3 8 0.5 1.0 0 0 0 2 0 0 0 00000007-9 2

^{+ -} Overtime



FALCONS (2020)

- » Inactive Weeks 1-2.
- Tallied four total tackles (two solo) in his NFL debut vs. Chicago in Week 3.
- Contributed on defense and special teams vs. Green Bay in Week 4.
- » Recorded one pass defensed vs. Carolina in Week 5.
- » Inactive Week 9 vs. Denver.

COLLEGE

- Played in 51 games with 175 tackles (90 solo), 29.5 tackles for loss, 17 sacks, nine passes defended, four forced fumbles, three blocks and four fumble recoveries.
- » In 2019, he posted season-highs 48 tackles, 7.5 sacks and two forced fumbles.
- » Second-team All-America and first-team All-SEC (2019).
- » SEC all-freshman team (2016).

PERSONAL

- » Attended Greenville High School in Greenville, Alabama.
- » His brother played football at Auburn University.

TRANSACTIONS

» Selected by the Atlanta Falcons in the second round (47th overall) of the 2020 NFL Draft.

MARLON DAVIDSON'S NFL REGULAR SEASON DEFENSIVE STATISTICS

						Т	ACKL	ES			- IN	ITERC	EPT	IONS	5	FL	JMB	LES			ST			MI:	SC
DATE TEAM	GP	GS	ΤK	S	Α	TFL	YDS	SK	YDS	QBH	NO	YDS	LG	TD	PD	FF	FR	YDS	ΤK	S	Α	FF	FR	S	Α
2020 Falcons	3	0	4	2	2	0	0	0.0	0.0	0	0	0	0	0	1	0	0	0	0	0	0	0	0	0	0
NFL TOTALS	3	0	4	2	2	0	0	0.0	0.0	0	0	0	0	0	1	0	0	0	0	0	0	0	0	0	0

MARLON DAVIDSON'S SINGLE-GAME HIGHS: DEFENSIVE

Total Tackles 4 vs. Chicago Bears, Sep 27, 2020 Passes Defensed 1 vs. Carolina Panthers, Oct 11, 2020

MARLON DAVIDSON'S 2020 GXG REGULAR SEASON STATISTICS (FALCONS)

				- 1	ACKL	E2			IIN I	ERCI	PH	ON:	5	FU	MRFF	.5		51			IVIIS	sC.		
DATE	OPPONENT	P/S	TK S	A SK	YDS	TFL	YDS (QBH	NO ,	YDS	LG	TD	PD	FF	FR YI	DS	ΤK	S A	FF	FR	S	Α	W/L	SCORE
09/13	Seahawks								ON I	NAC	TIV	E LIS	ST										L	25-38
09/20	at Cowboys								ON I	NAC	TIV	E LIS	ST										L	39-40
09/27	Bears	P	4 2	2 0.0	0.0	0	0	0	0	0	0	0	0	0	0	0	0	0 0	0	0	0	0	L	26-30
10/05	at Packers	P	0 0	0.0	0.0	0	0	0	0	0	0	0	0	0	0	0	0	0 0	0	0	0	0	L	16-30
10/11	Panthers	P	0 0	0.0	0.0	0	0	0	0	0	0	0	1	0	0	0	0	0 0	0	0	0	0	L	16-23
10/18	at Vikings								RESE	RVE/	CO	VID	-19										W	40-23
10/25	Lions								RESE	RVE/	CO	VID	-19										L	22-23
10/29	at Panthers									INAC	TIV	Æ											W	25-17
11/08	Broncos								ONI	NAC	TIV	E LIS	ST										W	34-27
2020 T	OTALS	3-0	4 2	2 0.0	0.0	0	0	0	0	0	0	0	1	0	0	0	0	0 0	0	0	0	0	3-6	



TYELER DAVISON

Defensive Tackle

BIRTHDATE **09/03/92**

HEIGHT **6'2"** WEIGHT 309 LBS NFL EXP. **6 YRS**

and two passes defensed.

ACQUIRED FA '19

HOMETOWN

SCOTTSDALE, ARIZ.

COLLEGE

FRESNO STATE

In 2017, started all 16 games posting a career-high 31 tackles (21 solo), one pass defensed and two forced

» Started all 15 games he appeared in throughout the 2016

» Appeared in all 16 games with five starts during his rookie

campaign and had 26 tackles (15 solo) and 1.5 sacks.

season and finished the season with 29 tackles (14 solo),

FALCONS (2020)

- Started at defensive tackle vs. Seattle in Week 1.
- » Notched two total tackles vs. Dallas in Week 2.
- Started at defensive tackle and recorded two total tackles (one solo) vs. Chicago in Week 3.
- Started at defensive tackle and registered one total tackle vs. Green Bay in Week 4.
- » Tallied one total tackle vs. Carolina in Week 5.
- Started at defensive tackle and notched one total tackle vs. Minnesota in Week 6.
- » Registered two total tackles vs. Detroit in Week 7.
- Contributed to the defense and special teams against the Panthers in Week 8
- Started at defensive tackle and notched one solo tackle vs. Denver in Week 9

COLLEGE

- » Played in 53 games along the line at Fresno State, producing 161 tackles, 28.5 tackles for loss and 14.5 sacks during his career.
- » Named first-team All-Mountain West as a senior after tallying single-season career-highs in tackles (61)m tackles for loss (13.0), sacks (8.5) and forced fumbles (two).

CAREER

- Has seen action in 85 games making 67 starts, recording 158 tackles (76 solo), 13 tackles for loss, 4.5 sacks, and 13 quarterback hits.
- Saw action in 16 games with 12 starts in 2019. Recorded a career-high 55 tackles (26 solo), 1.0 sack, four tackles for loss, two quarterback hits and one fumble recovery.

PERSONAL

- Team captain at Desert Mountain (Scottsdale, Ariz.) High School and was named first-team All-Region as both an offensive and defensive lineman, posting 109 tackles and 13 sacks.
- » Also wrestled during his junior year, went 15-4 and won two tournaments competing in the heavyweight division and won Arizona State championship as a senior.

IN THE COMMUNITY

Giving Back

- » In his first season with the Falcons, Davison spent a day with rising seniors from South Atlanta High School and North Gwinnett High School football teams, participating in team meetings, offensive and defensive meetings and helping out at practice.
- » As part of the Falcons' Hometown Huddle in 2019, Davison and a group of teammates served BBQ to men in Atlanta who are experiencing homelessness. Players helped prepare and serve lunch, as well as spent time with men at the sanctuary.
- » Prior to a Week 7 game against the Cardinals in 2019, Davison and teammates visited Luke Air Force Base in Arizona where players participated in military simulations on base and took part in a meet and greet with service members.

TRANSACTIONS

- » Selected by the New Orleans Saints in the fifth round (154th overall) of the 2015 NFL Draft.
- » Signed by the Atlanta Falcons on April 13, 2019.

REGULAR SEASON COMPARISON: DEFENSIVE - NEW ORLEANS SAINTS TACKLES MISC OPP W/L GP/GS SOLO ASST SACK YDS. TFL QBH 11/10/19 ATL @ NO W S 0 0.0 0 0 0 1 0 0 0 0 0 Τ S 11/28/19 ATL vs. NO 0 0.0 0 0 0 0 0 0 0 0

		TYELER I	DAVIS	ON	'S	NF	LR	EGI	JLA	R S	EAS	ON	DE	FEI	ISI	VE	5	TA	TIS'	TIC	5					
							TΑ	CKLE	S			IN	ITERC	EPT	ION:	S	FL	JМВ	LES			ST			MI:	SC
DATE	TEAM	GP	GS	TK	S	Α	TFL	YDS	SK	YDS	QBH	NO	YDS	LG	TD	PD	FF	FR	YDS	ΤK	S	Α	FF	FR	S	Α
2020	Falcons	9	8	9	3	6	0	0	0.0	0.0	0	0	0	0	0	0	0	0	0	0	0	0	0	0	0	0
2019	Falcons	16	12	55	26	29	4	7	1.0	2.0	2	0	0	0	0	0	0	1	0	0	0	0	0	0	0	0
2018	Saints	14	12	23	8	15	2	8	2.0	10.0	3	0	0	0	0	- 1	1	0	0	0	0	0	0	0	0	0
2017	Saints	16	16	31	22	9	3	12	0.0	0.0	2	0	0	0	0	- 1	2	0	0	0	0	0	0	0	0	0
2016	Saints	15	15	23	9	14	0	0	0.0	0.0	1	0	0	0	0	2	0	0	0	0	0	0	0	0	0	0
2015	Saints	16	5	18	10	8	4	13	1.5	8.0	5	0	0	0	0	0	0	0	0	0	0	0	0	0	0	0
NFL TC	TALS	86	68	159	78	81	13	40	4.5	20.0	13	0	0	0	0	4	3	1	0	0	0	0	0	0	0	0

		TYELEF	ł DAV	/15	01	N'	5 N	FL P	·05	TSE	ASC	IN I	DEFL	EN	SIV	E S	1/	ΑH	STI	cs						
							Т	ACKL	ES			١N	ITERC	EPT	ION:	S	FL	JMB	BLES			ST			MI:	SC
DATE	TEAM	GP	GS	TK	S	Α	TFL	YDS	SK	YDS	QBH	NO	YDS	LG	TD	PD	FF	FR	YDS	TK	S	Α	FF	FR	S	Α
2018	Saints	2	2	6	3	3	0	0	0.0	0.0	0	0	0	0	0	0	0	0	0	0	0	0	0	0	0	0
2017	Saints	2	2	9	1	8	1	10	1.0	10.0	1	0	0	0	0	0	0	0	0	0	0	0	0	0	0	0
NFL TO	OTALS	4	4	15	4	11	1	10	1.0	10.0	1	0	0	0	0	0	0	0	0	0	0	0	0	0	0	0

TYELER DAVISON'S SINGLE-GAME HIGHS: DEFENSIVE

Total Tackles	7 vs. Tennessee Titans, Sep 29, 2019 6 at Houston Texans, Oct 06, 2019 6 at Minnesota Vikings, Sep 08, 2019	Forced Fumbles	1 at New York Giants, Sep 30, 2018 1 vs. Atlanta Falcons, Dec 24, 2017 1 more at 1.
Sacks	1.0 vs. Seattle Seahawks, Oct 27, 2019 1.0 vs. Pittsburgh Steelers, Dec 23, 2018 2 more at 1.0.		1 vs. Carolina Panthers, Dec 08, 2019 1 at Carolina Panthers, Nov 17, 2019 1 vs. Seattle Seahawks. Oct 27, 2019
Passes Defense	d 1 vs. Atlanta Falcons, Nov 22, 2018 1 vs. Detroit Lions, Oct 15, 2017		11 more at 1.

TYELER DAVISON'S SINGLE-GAME HIGHS - POSTSEASON: DEFENSIVE

Total Tackles 6 vs. Carolina Panthers, Jan 07, 2018	Tackles For Loss	1 vs. Carolina Panthers, Jan 07, 2018
4 vs. Los Angeles Rams, Jan 20, 2019		
3 at Minnesota Vikings, Jan 14, 2018		

	TVELED	DAM		ulo o		- 63	/ 0				3 E /					-	100					103	
	TYELER	UAV	SUR	5 2	11241	57	Œ.	HEG	UL	AIR :	513	45	ш	1 5	HATI	51	1165	U	-A	46	ш	15)	
				T	ACKL	ES.			IN	TERCI	EPTI	ONS	5	FUI	MBLES		ST			MIS	SC		
DATE	OPPONENT	P/S	TK S	A SK	YDS	TFL	YDS	QBH	NO	YDS	LG	TD	PD	FF	R YDS	Tk	< S A	FF	FR	S	Α	W/L	SCORE
09/13	Seahawks	S	0 0	0.0	0.0	0	0	0	0	0	0	0	0	0	0 0) (0 0	0	0	0	0	L	25-38
09/20	at Cowboys	S	1 0	1 0.0	0.0	0	0	0	0	0	0	0	0	0	0 0) (0 0	0	0	0	0	L	39-40
09/27	Bears	S	2 1	1 0.0	0.0	0	0	0	0	0	0	0	0	0	0 0) (0 0 0	0	0	0	0	L	26-30
10/05	at Packers	S	1 1	0.0	0.0	0	0	0	0	0	0	0	0	0	0 0) (0 0	0	0	0	0	L	16-30
10/11	Panthers	S	1 0	1 0.0	0.0	0	0	0	0	0	0	0	0	0	0 0) (0 0 0	0	0	0	0	L	16-23
10/18	at Vikings	S	1 0	1 0.0	0.0	0	0	0	0	0	0	0	0	0	0 0) (0 0	0	0	0	0	W	40-23
10/25	Lions	S	2 0	2 0.0	0.0	0	0	0	0	0	0	0	0	0	0 0) (0 0 0	0	0	0	0	L	22-23
10/29	at Panthers	Р	0 0	0.0	0.0	0	0	0	0	0	0	0	0	0	0 0) (0 0	0	0	0	0	W	25-17
11/08	Broncos	S	1 1	0.0	0.0	0	0	0	0	0	0	0	0	0	0 0) (0 0 0	0	0	0	0	W	34-27
2020 T	OTALS	9-8	9 3	6 0.0	0.0	0	0	0	0	0	0	0	0	0	0 0		0 0	0	0	0	0	3-6	

...2 more at 1.

1.0 vs. Carolina Panthers, Jan 07, 2018

Sacks

TYELER DAVISON'S 2019 GXG REGULAR SEASON STATISTICS (FALCONS)

					TA	CKLE	S			INT	ERCE	PTI	ON:	S	FU	MBLE	S	ST			MIS	С		
DATE	OPPONENT	P/S	TK	S	A SK	YDS	TFL `	YDS C)BH	NO Y	′DS	LG	TD	PD	FF	FR YI	OS	TK S A	FF	FR	S	Α	W/L	SCORE
09/08	at Vikings	S	6	3	3 0.0	0.0	1	2	0	0	0	0	0	0	0	0	0	0 0 0	0	0	0	0	L	12-28
09/15	Eagles	Р	3	2	1 0.0	0.0	0	0	0	0	0	0	0	0	0	0	0	000	0	0	0	0	W	24-20
09/22	at Colts	Р	2	2	0.0	0.0	0	0	0	0	0	0	0	0	0	0	0	0 0 0	0	0	0	0	L	24-27
09/29	Titans	S	7	2	5 0.0	0.0	0	0	0	0	0	0	0	0	0	0	0	000	0	0	0	0	L	10-24
10/06	at Texans	Р	6	2	4 0.0	0.0	0	0	0	0	0	0	0	0	0	0	0	0 0 0	0	0	0	0	L	32-53
10/13	at Cardinals	P	2	2	0.0	0.0	0	0	0	0	0	0	0	0	0	0	0	000	0	0	0	0	L	33-34
10/20	Rams	S	5	2	3 0.0	0.0	1	3	0	0	0	0	0	0	0	0	0	0 0 0	0	0	0	0	L	10-37
10/27	Seahawks	S	4	3	1 1.0	2.0	1	2	1	0	0	0	0	0	0	0	0	000	0	0	0	0	L	20-27
11/10	at Saints	S	1	1	0.0	0.0	0	0	0	0	0	0	0	0	0	0	0	000	0	0	0	0	W	26-9
11/17	at Panthers	S	4	1	3 0.0	0.0	1	0	0	0	0	0	0	0	0	0	0	0 0 0	0	0	0	0	W	29-3
11/24	Buccaneers	S	3	0	3 0.0	0.0	0	0	0	0	0	0	0	0	0	0	0	000	0	0	0	0	L	22-35
11/28	Saints	S	1	0	1 0.0	0.0	0	0	0	0	0	0	0	0	0	0	0	000	0	0	0	0	L	18-26
12/08	Panthers	S	1	1	0.0	0.0	0	0	1	0	0	0	0	0	0	1	0	0 0 0	0	0	0	0	W	40-20
12/15	at 49ers	S	3	2	1 0.0	0.0	0	0	0	0	0	0	0	0	0	0	0	000	0	0	0	0	W	29-22
12/22	Jaguars	S	5	2	3 0.0	0.0	0	0	0	0	0	0	0	0	0	0	0	0 0 0	0	0	0	0	W	24-12
12/29	at Buccaneers	S	2	1	1 0.0	0.0	0	0	0	0	0	0	0	0	0	0	0	0 0 0	0	0	0	0	W	28-22+
2019 T	OTALS	16-12	55	26	29 10	2.0	Δ	7	2	0	0	0	0	O	0	1	٥	0 0 0	0	Ω	0	٥	7-9	

^{+ -} Overtime

	TYELE	R DAV	/ISO	N'S 2	2018	G	XG	REG	UL	AR	SE	AS	0	N S	5T/	ATI:	STI	CS	3 (SA	ΔIN	T!	5)	
				Т	ACKLI	ES			IN	ΓERCE	PTI	ON:	S	FU	MBL	.ES		ST			MIS	C		
DATE	OPPONENT	P/S	TK S	A SK	YDS	TFL	YDS	QBH	NO	YDS	LG	TD	PD	FF	FR \	/DS	TK	S A	FF	FR	S	Α	W/L	SCORE
09/09	Buccaneers	S	4 1	3 0.0	0.0	1	2	1	0	0	0	0	0	0	0	0	0 (0 0	0	0	0	0	L	40-48
09/16	Browns									INAC	TIV	Έ											W	21-18
09/23	at Falcons									INAC	TIV	Έ											W	43-37+
09/30	at Giants	P	3 1	2 1.0	4.0	0	0	1	0	0	0	0	0	1	0	0	0 (0 0	0	0	0	0	W	33-18
10/08	Washington	Р	10	1 0.0	0.0	0	0	0	0	0	0	0	0	0	0	0	0 (0 0	0	0	0	0	W	43-19
10/21	at Ravens	S	0 0	0.0	0.0	0	0	0	0	0	0	0	0	0	0	0	0 (0 0	0	0	0	0	W	24-23
10/28	at Vikings	S	2 0	2 0.0	0.0	0	0	0	0	0	0	0	0	0	0	0	0 (0 0	0	0	0	0	W	30-20
11/04	Rams	S	1 0	1 0.0	0.0	0	0	0	0	0	0	0	0	0	0	0	0 (0 0	0	0	0	0	W	45-35
11/11	at Bengals	S	10	1 0.0	0.0	0	0	0	0	0	0	0	0	0	0	0	0 (0 0	0	0	0	0	W	51-14
11/18	Eagles	S	3 2	1 0.0	0.0	0	0	0	0	0	0	0	0	0	0	0	0 (0 0	0	0	0	0	W	48-7
11/22	Falcons	S	0 0	0.0	0.0	0	0	0	0	0	0	0	1	0	0	0	0 (0 0	0	0	0	0	W	31-17
11/29	at Cowboys	S	3 0	3 0.0	0.0	0	0	0	0	0	0	0	0	0	0	0	0 (0 0	0	0	0	0	L	10-13
12/09	at Buccaneers	S	2 2	0.0	0.0	0	0	0	0	0	0	0	0	0	0	0	0 (0 0	0	0	0	0	W	28-14
12/17	at Panthers	S	1 0	1 0.0	0.0	0	0	0	0	0	0	0	0	0	0	0	0 (0 0	0	0	0	0	W	12-9
12/23	Steelers	S	2 2	0 1.0	6.0	1	6	1	0	0	0	0	0	0	0	0	0 (0 0	0	0	0	0	W	31-28
12/30	Panthers	S	0 0	0.0	0.0	0	0	0	0	0	0	0	0	0	0	0	0 (0 0	0	0	0	0	L	14-33
2018 T	OTALS	14-12	23.8	15 2.0	10.0	2	8	3	0	0	0	0	1	1	0	0	0 (0.0	0	O	0	o	13-3	

^{+ -} Overtime

TYELER DAVISON'S 2017 GXG REGULAR SEASON STATISTICS (SAINTS)

				Т	ACKL	ES			INT	ERCE	PTI	ON:	S	FU	MBLES		ST			MIS	SC.		
DATE	OPPONENT	P/S	TK	S A SK	YDS	TFL	YDS C	(BH	NO Y	/DS	LG	TD	PD	FF	FR YDS	TK	SA	FF	FR	S	Α	W/L	SCORE
09/11	at Vikings	S	2	1 1 0.0	0.0	0	0	0	0	0	0	0	0	0	0 0	0	0 0	0	0	0	0	L	19-29
09/17	Patriots	S	4	3 1 0.0	0.0	0	0	0	0	0	0	0	0	0	0 0	0	0 0	0	0	0	0	L	20-36
09/24	at Panthers	S	1	1 0 0.0	0.0	0	0	0	0	0	0	0	0	0	0 0	0	0 0	0	0	0	0	W	34-13
10/01	at Dolphins	S	1	1 0 0.0	0.0	1	10	0	0	0	0	0	0	0	0 0	0	0 0	0	0	0	0	W	20-0
10/15	Lions	S	3	2 1 0.0	0.0	0	0	1	0	0	0	0	1	0	0 0	0	0 0	0	0	0	0	W	52-38
10/22	at Packers	S	1	0 1 0.0	0.0	0	0	0	0	0	0	0	0	0	0 0	0	0 0	0	0	0	0	W	26-17
10/29	Bears	S	2	1 1 0.0	0.0	1	1	1	0	0	0	0	0	0	0 0	0	0 0	0	0	0	0	W	20-12
11/05	Buccaneers	S	2	1 1 0.0	0.0	0	0	0	0	0	0	0	0	0	0 0	0	0 0	0	0	0	0	W	30-10
11/12	at Bills	S	1	1 0 0.0	0.0	0	0	0	0	0	0	0	0	1	0 0	0	0 0	0	0	0	0	W	47-10
11/19	Washington	S	2	2 0 0.0	0.0	0	0	0	0	0	0	0	0	0	0 0	0	0 0	0	0	0	0	W	34-31+
11/26	at Rams	S	2	2 0 0.0	0.0	0	0	0	0	0	0	0	0	0	0 0	0	0 0	0	0	0	0	L	20-26
12/03	Panthers	S	4	3 1 0.0	0.0	0	0	0	0	0	0	0	0	0	0 0	0	0 0	0	0	0	0	W	31-21
12/07	at Falcons	S	0	0 0 0.0	0.0	0	0	0	0	0	0	0	0	0	0 0	0	0 0	0	0	0	0	L	17-20
12/17	Jets	S	1	0 1 0.0	0.0	0	0	0	0	0	0	0	0	0	0 0	0	0 0	0	0	0	0	W	31-19
12/24	Falcons	S	3	3 0 0.0	0.0	1	1	0	0	0	0	0	0	1	0 0	0	0 0	0	0	0	0	W	23-13
12/31	at Buccaneers	S	2	1 1 0.0	0.0	0	0	0	0	0	0	0	0	0	0 0	0	0 0	0	0	0	0	L	24-31
2017 T	OTALS	16-16	21	22 9 0 0	0.0	2	12	2	Λ	Λ	Λ	Λ	1	2	0 0		0.0	0	Λ	Λ	Λ	11_5	

^{+ -} Overtime

TYELER DAVISON'S 2018 GXG	POSTSEASON	STATISTI	CS (SA	lints)	
TACKLES	INTERCEPTIONS	FUMBLES	ST	MISC	

					17	TCK	LLJ			IIN	ILKC	Lr i	IOIV.	3	10	IVID	LLJ		3			IVII	, C		
DATE	OPPONENT	P/S	TK S	Α :	SK `	YDS	TFL	YDS	QBH	NO	YDS	LG	TD	PD	FF	FR	YDS	ΤK	S A	FF	FR	S	Α	W/L	SCORE
01/13	Eagles	S	2 1	1 0	.0	0.0	0	0	0	0	0	0	0	0	0	0	0	0	0 0	0	0	0	0	W	20-14
01/20	Rams	S	4 2	2 0	.0	0.0	0	0	0	0	0	0	0	0	0	0	0	0	0 0	0	0	0	0	L	23-26+
2010 T	OTALS.	2.2	6.3	2.0	Λ.	00	0	0	0	0	Λ	Λ	0	Λ	Λ	0	0		Λ (Λ Λ	0	Λ	Λ	1 1	

+ - Overtime

TYELER DAVISON'S 2017 GXG POSTSEASON STATISTICS (SAINTS)

						-	911		٠. ت							-		•	י נ	٠.			.,		
					Т	ACK	LES			IN	TERC	EPTI	ON	S	FU	MBL	.ES		ST			MIS	SC		
DATE	OPPONENT	P/S	TK	S A	SK	YDS	TFL	YDS	QBH	NO	YDS	LG	TD	PD	FF	FR `	YDS	ΤK	S A	FF	FR	S	Α	W/L	SCORE
01/07	Panthers	S	6	1 5	1.0	10.0	1	10	1	0	0	0	0	0	0	0	0	0	0 0	0	0	0	0	W	31-26
01/14	at Vikings	S	3 (0 3	0.0	0.0	0	0	0	0	0	0	0	0	0	0	0	0	0 0	0	0	0	0	L	24-29
2017 T	OTALS	2-2	9	1 8	1.0	10.0	1	10	1	0	0	0	0	0	0	0	0	0	0 0	0	0	0	0	1-1	



DARQUEZE DENNARD

Cornerback



BIRTHDATE 10/10/91 HEIGHT

WEIGHT 205 LBS NFL EXP.
7 YRS

ACQUIRED **N1-14**

HOMETOWN

DRY BRANCH, GA.

COLLEGE

MICHIGAN STATE

FALCONS (2020)

- » Recorded three tackles (two solo) in Falcons debut vs. Seattle in Week 1.
- Tallied seven total tackles (five solo), one tackle for loss and one pass defensed vs. Dallas in Week 2.
- » Notched six total tackles (three solo), two passes defensed and his first interception as an Atlanta Falcon vs. Chicago in Week 3.

Registered three total tackles (two solo) and one pass defensed vs. Denver in Week 9.

CAREER

- » Recorded 270 total tackles (195 solo), four interceptions, two forced fumbles and 26 passes defensed in 81 games (26 starts) over seven NFL seasons.
- Totaled 37 tackles (25 solo) and had five passes defensed in nine games with five starts for Cincinnati in 2019.
- Has appeared in one postseason game and tallied two solo tackles and a forced fumble in the AFC Wild Card Round following the 2014 season.

- Recorded 167 total tackles (105 solo), 30 passes defensed, 10 interceptions, 10 tackles for loss, three forced fumbles and one fumble recovery in 44 career games (40 starts) over four seasons at Michigan State.
- » Became the first player in program history to win the Jim Thorpe Award, given annually to the nation's best defensive back.
- » Named first-team All-Big Ten as both a junior and senior in 2012 and 2013.
- » Became the first Spartan cornerback to be named a unanimous first-team All-American as a senior in 2013.
- Set career highs in total tackles (62), passes defensed (14), interceptions (four) and forced fumbles (two) as a senior in 2013.
- Helped Michigan State lead the nation in fewest yards allowed per game and the lowest third-down conversion percentage as a senior in 2013.

PERSONAL

- » Native of Dry Branch, Ga.
- Lettered in football, basketball and track at Twiggs County High School in Jeffersonville, Ga.
- Majored in communications at Michigan State and earned an MBA from the University of Miami (Fla.)

COLLEGE

TRANSACTIONS

- » Originally selected by the Cincinnati Bengals in the first round (24th overall) of the 2014 NFL Draft.
- » Re-signed with Cincinnati on March 25, 2019.
- Signed with the Atlanta Falcons as an unrestricted free agent on August 3, 2020.

DARQUEZE DENNARD'S NFL REGULAR SEASON DEFENSIVE STATISTICS INTERCEPTIONS DATE TEAM GP ΤK Α TFL YDS SK YDS OBH NO YDS LG TD PD FF FR YDS TK S A FF FR 2020 Falcons 4 19 12 3 0.0 0.0 0 4 0 0 0 0 0 0 2019 9 5 37 25 12 2 0.0 0.0 2 0 0 0 5 0 0 0 0 0 Bengals 2018 Bengals 13 9 67 53 0.0 0.0 0 0 0 0 2 1 0 2017 Bengals 16 6 83 59 24 2 9 2.0 6.0 2 109 89t 6 0 0 0 2 2 0 2016 15 3 41 28 13 0 0.0 0.0 0 0 0 1 0 0 0 6 4 2 0 0 0 Bengals 0 2015 10 0 0.0 0.0 0 10 0 0 0 0 4 2 2 Bengals 16 12 10 3 O 2 2014 Bengals 14 0 6 3 10 3.0 0 n 0 0 0 Ω 10 8 Ω

DARQUEZE DENNARD'S NFL POSTSEASON DEFENSIVE STATISTICS

							Т	ACKL	ES.			IN	ITERC	EPT	ION:	5	FL	JMB	LES			ST			MI:	SC
DATE	TEAM	GF	GS	TK	S	Α	TFL	YDS	SK	YDS	QBH	NO	YDS	LG	TD	PD	FF	FR	YDS	TK	S	Α	FF	FR	S	Α
2014	Bengals	1	0	2	2	0	0	0	0.0	0.0	0	0	0	0	0	0	1	0	0	0	0	0	0	0	0	0
NFL TO	OTALS	1	0	2	2	0	0	0	0.0	0.0	0	0	0	0	0	0	1	0	0	0	0	0	0	0	0	0

DARQUEZE DENNARD'S SINGLE-GAME HIGHS: DEFENSIVE

Total Tackles Sacks	10 vs. Indianapolis Colts, Oct 29, 2017 10 at Green Bay Packers, Sep 24, 2017 9 at Oakland Raiders, Nov 17, 2019 1.0 at Cleveland Browns. Oct 01, 2017	Tackles For Loss	1 at Dallas Cowboys, Sep 20, 2020 1 vs. Baltimore Ravens, Nov 10, 2019 4 more at 1.
	1.0 at Green Bay Packers, Sep 24, 20171 more at 1.0.	Interceptions	1 vs. Chicago Bears, Sep 27, 2020 1 at Baltimore Ravens, Dec 31, 2017 2 more at 1.
Passes Defensed	2 vs. Chicago Bears, Sep 27, 2020 2 vs. Jacksonville Jaguars, Oct 20, 2019 1 more at 2.	Interception Return Yards	89 at Baltimore Ravens, Dec 31, 2017
Forced Fumbles	1 at Pittsburgh Steelers, Dec 30, 2018 1 vs. Oakland Raiders, Dec 16, 2018		20 at Tennessee Titans, Nov 12, 2017 10 at Buffalo Bills, Oct 18, 2015
Fumble Recoveries	s 1 vs. Oakland Raiders, Dec 16, 2018	Special Teams Tackles	2 at Dallas Cowboys, Oct 09, 2016 2 at Oakland Raiders, Sep 13, 2015 2 more at 2.

DARQUEZE DENNARD'S SINGLE-GAME HIGHS - POSTSEASON: DEFENSIVE

Total Tackles 2 at Indianapolis Colts, Jan 04, 2015 Forced Fumbles 1 at Indianapolis Colts, Jan 04, 2015

DARQUEZE DENNARD	'S 2020 GXG	REGULAR SEAS	ON STAT	ISTICS	(FALCO	NS)
	TACKLES	INITEDCEDITIONS	ELIMADLEC	CT	MICC	

					T.	ACKL	.ES			IN.	TERC	EPTI	ION:	S	FU	MB	LES		ST			MIS	SC		
DATE	OPPONENT	P/S	TK	S A	SK	YDS	TFL	YDS	QBH	NO	YDS	LG	TD	PD	FF	FR	YDS	ΤK	S A	FF	FR	S	Α	W/L	SCORE
09/13	Seahawks	Р	3	2 1	0.0	0.0	0	0	0	0	0	0	0	0	0	0	0	0	0 0	0	0	0	0	L	25-38
09/20	at Cowboys	S	7	5 2	0.0	0.0	1	3	0	0	0	0	0	1	0	0	0	0	0 0	0	0	0	0	L	39-40
09/27	Bears	S	6	3 3	0.0	0.0	0	0	0	1	0	0	0	2	0	0	0	0	0 0	0	0	0	0	L	26-30
10/05	at Packers									INJU	URED	RES	ERΝ	Æ										L	16-30
10/11	Panthers									INJU	URED	RES	ER\	ľΕ										L	16-23
10/18	at Vikings									INJU	URED	RES	ERΝ	Έ										W	40-23
10/25	Lions									INJU	URED	RES	ER\	ľΕ										L	22-23
10/29	at Panthers									INJU	URED	RES	ERΝ	ľΕ										W	25-17
11/08	Broncos	Р	3	2 1	0.0	0.0	0	0	0	0	0	0	0	1	0	0	0	0	0 0	0	0	0	0	W	34-27
2020 T	OTALS	4-2	19	12 7	0.0	0.0	1	3	0	1	0	0	0	4	0	0	0	0	0 0	0	0	0	o	3-6	

DARQUEZE DENNARD'S 2019 GXG REGULAR SEASON STATISTICS (BENGALS)

					TA	CKLE	S			INTE	ERCE	PTI	ONS	5	FU	MBLE	S	ST			MIS	SC		
DATE	OPPONENT	P/S	TK	S	A SK	YDS ⁻	TFL Y	'DS Q	ВН	NO Y	ΏS	LG :	TD I	PD	FF	FR YE	S	TK S A	FF	FR	S	Α	W/L	SCORE
09/08	at Seahawks									DID	NO	T PL	ΑY										L	20-21
09/15	49ers									RESE	RVE	D/F	PUP										L	17-41
09/22	at Bills									RESE	RVE	D/F	PUP										L	17-21
09/30	at Steelers									RESE	RVE	D/F	PUP										L	3-27
10/06	Cardinals									RESE	RVE	D/F	PUP										L	23-26
10/13	at Ravens									RESE	RVE	D/F	PUP										L	17-23
10/20	Jaguars	S	5	5	0.0	0.0	0	0	0	0	0	0	0	2	0	0	0	0 0 0	0	0	0	0	L	17-27
10/27	at Rams									I١	VAC.	TIVE	Ξ										L	10-24
11/10	Ravens	Р	2	1	1 0.0	0.0	1	2	0	0	0	0	0	0	0	0	0	0 0 0	0	0	0	0	L	13-49
11/17	at Raiders	S	9	4	5 0.0	0.0	0	0	0	0	0	0	0	0	0	0	0	000	0	0	0	0	L	10-17
11/24	Steelers	S	5	3	2 0.0	0.0	0	0	1	0	0	0	0	1	0	0	0	0 0 0	0	0	0	0	L	10-16
12/01	Jets	Р	2	2	0.0	0.0	0	0	0	0	0	0	0	1	0	0	0	0 0 0	0	0	0	0	W	22-6
12/08	at Browns	S	2	1	1 0.0	0.0	0	0	0	0	0	0	0	1	0	0	0	0 0 0	0	0	0	0	L	19-27
12/15	Patriots	S	4	3	1 0.0	0.0	0	0	0	0	0	0	0	0	0	0	0	0 0 0	0	0	0	0	L	13-34
12/22	at Dolphins	Р	8	6	2 0.0	0.0	0	0	1	0	0	0	0	0	0	0	0	0 0 0	0	0	0	0	L	35-38+
12/29	Browns									RESE	RVE	D/I	PUP										W	33-23
2019 T		8-5	37 :	25	12 0.0	0.0	1	2	2	0	0	0	0	5	0	0	0	000	0	0	0	0	2-14	

^{+ -} Overtime

DARQUEZE DENNARD'S 2018 GXG REGULAR SEASON STATISTICS (BENGALS)

					TA	ACKLE	ES			INTE	RCE	PTI	ONS	5	FU	MBLE	S	S.	Τ		MI	SC		
DATE	OPPONENT	P/S	TK	S	A SK	YDS	TFL Y	/DS Q	ВН	NO Y	DS	LG	TD I	PD	FF	FR Y	os	TK S A	\ FF	FR	S	Α	W/L	SCORE
09/09	at Colts	Р	3	2	1 0.0	0.0	0	0	0	0	0	0	0	1	0	0	0	000	0	0	0	0	W	34-23
09/13	Ravens	S	8	6	2 0.0	0.0	0	0	0	0	0	0	0	0	0	0	0	110	0 (0	0	0	W	34-23
09/23	at Panthers	S	5	3	2 0.0	0.0	0	0	0	0	0	0	0	0	0	0	0	000	0 (0	0	0	L	21-31
09/30	at Falcons	Р	5	5	0.0	0.0	0	0	0	0	0	0	0	1	0	0	0	000	0 (0	0	0	W	37-36
10/07	Dolphins	S	3	2	1 0.0	0.0	0	0	0	0	0	0	0	0	0	0	0	000	0 (0	0	0	W	27-17
10/14	Steelers	Р	4	4	0.0	0.0	1	1	0	0	0	0	0	0	0	0	0	000	0 (0	0	0	L	21-28
10/21	at Chiefs									IN	IAC	TIVE	Ξ										L	10-45
10/28	Buccaneers									IN	IAC	TIVE	Ξ										W	37-34
11/11	Saints									IN	IAC	TIVE	Ξ										L	14-51
11/18	at Ravens	S	6	6	0.0	0.0	0	0	0	0	0	0	0	0	0	0	0	000	0	0	0	0	L	21-24
11/25	Browns	S	5	2	3 0.0	0.0	0	0	0	0	0	0	0	0	0	0	0	000	0 (0	0	0	L	20-35
12/02	Broncos	S	3	2	1 0.0	0.0	0	0	0	0	0	0	0	0	0	0	0	000	0 (0	0	0	L	10-24
12/09	at Chargers	S	3	3	0.0	0.0	0	0	0	0	0	0	0	1	0	0	0	000	0 (0	0	0	L	21-26
12/16	Raiders	S	8	7	1 0.0	0.0	0	0	0	0	0	0	0	1	1	1	0	000	0 (0	0	0	W	30-16
12/23	at Browns	Р	7	6	1 0.0	0.0	0	0	0	0	0	0	0	0	0	0	0	000	0 (0	0	0	L	18-26
12/30	at Steelers	S	7	5	2 0.0	0.0	0	0	0	0	0	0	0	2	1	0	0	000	0 (0	0	0	L	13-16
2018 T	OTALS	13-9	67	53	14 0.0	0.0	1	1	0	0	0	0	0	6	2	1	0	110	0	0	0	0	6-10	

DARQUEZE DENNARD'S 2017 GXG REGULAR SEASON STATISTICS (BENGALS)

					TA	CKLE	S			INT	ΓERC	EPTI	ONS	5	FU	MBLE	S	S	Т		M	SC		
DATE	OPPONENT	P/S	TK	S	A SK	YDS ⁻	TFL '	YDS (QBH	NO .	YDS	LG	TD	PD	FF	FR YI	os	TK S A	\ F	FF	S	Α	W/L	SCORE
09/10	Ravens	S	4	2	2 0.0	0.0	0	0	0	0	0	0	0	1	0	0	0	000) () (0	0	L	0-20
09/14	Texans	Р	3	3	0.0	0.0	0	0	0	0	0	0	0	1	0	0	0	000) () (0	0	L	9-13
09/24	at Packers	Р	10	7	3 1.0	0.0	0	0	0	0	0	0	0	0	0	0	0	000) () (0	0	L	24-27+
10/01	at Browns	S	4	3	1 1.0	6.0	1	6	1	0	0	0	0	0	0	0	0	000) () (0	0	W	31-7
10/08	Bills	S	3	2	1 0.0	0.0	0	0	0	0	0	0	0	0	0	0	0	000) () (0	0	W	20-16
10/22	at Steelers	Р	7	5	2 0.0	0.0	0	0	0	0	0	0	0	0	0	0	0	000) () (0	0	L	14-29
10/29	Colts	Р	10	7	3 0.0	0.0	0	0	0	0	0	0	0	1	0	0	0	000) () (0	0	W	24-23
11/05	at Jaguars	Р	5	4	1 0.0	0.0	0	0	0	0	0	0	0	0	0	0	0	000) () (0	0	L	7-23
11/12	at Titans	Р	3	3	0.0	0.0	0	0	0	1	20	20	0	1	0	0	0	1 1 () () (0	0	L	20-24
11/19	at Broncos	S	8	8	0.0	0.0	0	0	0	0	0	0	0	1	0	0	0	000) () (0	0	W	20-17
11/26	Browns	Р	2	1	1 0.0	0.0	0	0	0	0	0	0	0	0	0	0	0	000) () (0	0	W	30-16
12/04	Steelers	Р	7	1	6 0.0	0.0	0	0	0	0	0	0	0	0	0	0	0	000) () (0	0	L	20-23
12/10	Bears	S	4	4	0.0	0.0	0	0	0	0	0	0	0	0	0	0	0	000) () (0	0	L	7-33
12/17	at Vikings	S	5	3	2 0.0	0.0	0	0	0	0	0	0	0	0	0	0	0	000) () (0	0	L	7-34
12/24	Lions	Р	7	5	2 0.0	0.0	1	3	0	0	0	0	0	0	0	0	0	000) () (0	0	W	26-17
12/31	at Ravens	Р	1	1	0.0	0.0	0	0	0	1	89	89	1	1	0	0	0	11() () (0	0	W	31-27
2017 To	ΩΤΔΙς	16-6	83	50	24 2 0	6.0	2	a	1	2	109	9Q+	1	6	0	0	n	220) (٦ (n	Ω	7-9	

^{+ -} Overtime



FALCONS (2020)

- » Recorded career highs in receptions (nine) and receiving yards (114) vs. Seattle in Week 1. Along with Julio Jones (9/157) and Calvin Ridley (9/130), became the first trio of teammates with at least nine receptions and 100 receiving yards in the same game in NFL history.
- Tallied six receptions for 46 yards (7.7 avg.) and a touchdown vs. Dallas in Week 2.
- Registered two receptions for 26 yards (13.0 avg.) vs. Chicago in Week 3 before leaving the game due to injury.
- Had two receptions for 22 yards (11.0 avg.) vs. Green Bay in Week 4.
- Recorded two receptions for 16 yards (8.0 avg.) vs. Carolina in Week 5
- Totaled four receptions for 65 yards (16.3 avg.) vs. Minnesota in Week 6.
- Tallied six receptions for 54 yards (9.0 avg.) vs. Detroit in
- Posted two catches for 25 yards (12.5 avg.) against the Panthers in Week 8.
- Notched two receptions for 11 yards (5.5 avg.) vs. Denver

CAREER

- » Has seen action in 40 games (seven starts) with 90 receptions for 888 yards and two touchdowns.
- » Appeared in all 16 games with four starts and registered career highs in receptions (49), receiving yards (446) and receiving touchdowns (one) in 2019.

» In his 2018 rookie season with the Falcons, played in 15 games recording six catches for 63 yards (10.5 average yards per catch).

COLLEGE

- » During his four-year stay in Baton Rouge, Gage played in 27 games with six starts for the Tigers.
- Recorded 232 rushing yards and one touchdown, along with 347 receiving yards on 26 catches and four receiving touchdowns; also added 19 special teams tackles during
- » Named a permanent team captain for the 2017 LSU football team. Flourished as a versatile offensive threat and was a steady contributor on special teams.
- Played in all 13 games with two starts as a senior in 2017. As a wide receiver, finished third on the team in rushing with 232 yards and one touchdown on 28 carries while averaging a team-best 8.3 yards per carry. Also finished third on the squad in receiving yards with 285 on 21 receptions and was named LSU's Special Teams Player of the Year along with WR D.J. Chark.
- » Played in 11 games with four starts as a junior, making the switch from defensive back to wide receiver. Notched six special teams tackles on the season.

PERSONAL

- » A solid athlete who played significantly on offense, defense, and special teams for Redemptorist High School in Baton Rouge
- » Majored in interdisciplinary studies.

IN THE COMMUNITY

Giving Back

» As part of the Falcons' Hometown Huddle in 2019, Gage participated in a teacher appreciation visit at the Barack & Michelle Obama Academy where players went room to room visiting with teachers and students.

TRANSACTIONS

- Selected by the Atlanta Falcons as the first of two sixth-round picks (194th overall) of the 2018 NFL Draft.
- The Falcons traded the 244th and 256th overall picks to the Los Angeles Rams for the 194th overall pick to select Gage.

REG	ULAR SEASC	ON COMP	ARISON:	RECEIVING	G - NEW	ORLEAN	S SAINTS	
DATE OPP	W/L GP/GS	REC	YDS.	AVG.	TD	LG	TGTS	YAC
11/10/19 ATL @ NO	W P	4	23	5.8	0	9	5	14
11/28/19 ATL vs. NO	L P	5	52	10.4	1	14	9	26
TOTALS	1/1 2/0	9	75	8.3	1	14	14	40

	RUSSI	ELL GAG	E'S N	FL REG	ULAR 9	SEASON	RUS	HING/	RECEIV	/ING S1	TATISTI	CS	
	RECEIVING RUSHING												
DATE	TEAM	GP	GS	NO.	YDS.	AVG.	LG	TD	NO.	YDS.	AVG.	LG	TD
2020	Falcons	9	3	35	379	10.8	27	1	1	-2	-2.0	-2	0
2019	Falcons	16	4	49	446	9.1	19	1	4	12	3.0	6	0
2018	Falcons	15	0	6	63	10.5	22	0	0	0	0.0	0	0
NFL TC	TALS	40	7	90	888	9.9	27	2	5	10	2.0	6	0

		RUSSELL	. GAGE'S	NFL R	EGULA	R SE	ISON R	ETURN	I STATI	STICS		
			KICKOF	F RETURN:	5	PUNT RETURNS						
DATE	TEAM	RET.	YDS.	AVG.	LG	TD	NO.	FC	YDS.	AVG.	LG	TD
2020	Falcons	0	0	0.0	0	0	0	0	0	0.0	0	0
2019	Falcons	0	0	0.0	0	0	1	0	-6	-6.0	0	0
2018	Falcons	0	0	0.0	0	0	0	0	0	0.0	0	0
NFL TC	TALS	0	0	0.0	0	0		0	-6	-6.0	0	0

RUSSELL GAGE'S SINGLE-GAME HIGHS: RUSHING/RECEIVING

Rush Attempts	2 vs. Jacksonville Jaguars, Dec 22, 2019	Receiving TDs	1 at Dallas Cowboys, Sep 20, 2020
	1 at Green Bay Packers, Oct 05, 2020		1 vs. New Orleans Saints, Nov 28, 2019
	1 at San Francisco 49ers, Dec 15, 2019	All-purpose yards	114 vs. Seattle Seahawks, Sep 13, 2020
	1 more at 1.		76 vs. Tampa Bay Buccaneers, Nov 24, 2019
Rushing Yards	7 vs. Jacksonville Jaguars, Dec 22, 2019		68 at Tampa Bay Buccaneers, Dec 29, 2019
	6 at San Francisco 49ers, Dec 15, 2019	Punt Returns	1 vs. Los Angeles Rams, Oct 20, 2019
Longest Runs	6 at San Francisco 49ers, Dec 15, 2019	Special Teams Tackles	s 1 vs. Los Angeles Rams, Oct 20, 2019
	4 vs. Jacksonville Jaguars, Dec 22, 2019		1 at Arizona Cardinals, Oct 13, 2019
	3 vs. Jacksonville Jaguars, Dec 22, 2019		7 more at 1.
Receptions	9 vs. Seattle Seahawks, Sep 13, 2020	Most TDs	1 at Dallas Cowboys, Sep 20, 2020
	8 vs. Tampa Bay Buccaneers, Nov 24, 2019		1 vs. New Orleans Saints, Nov 28, 2019
	7 at Tampa Bay Buccaneers, Dec 29, 2019		
	1 more at 7.		
Receiving Yards	114 vs. Seattle Seahawks, Sep 13, 2020		
	76 vs. Tampa Bay Buccaneers, Nov 24, 2019		
	68 at Tampa Bay Buccaneers, Dec 29, 2019		
Longest Reception	s 27 at Minnesota Vikings, Oct 18, 2020		
	24 vs. Seattle Seahawks, Sep 13, 2020		
	22 vs. Arizona Cardinals, Dec 16, 2018		

	RUSSELL (GAGE'S 100-YARD	RECEIVING GA	MES (1): REGU	LAR SEASON	
DATE	TEAM	NO.	YDS.	AVG.	LG	TD
09/13/2	20 SEAHAWKS	9	114	12.7	24	0

	RUSS	ELL G/	AGE'S 2	020 G	XG RE	GULA	R SE/	ASON :	STATIS	STICS	(FALC	CONS)	
				REC	EIVING				RUS	HING			
DATE	OPPONENT	P/S	NO.	YDS.	AVG.	LG	TD	NO.	YDS.	AVG.	LG	TD W/I	. SCORE
09/13	Seahawks	S	9	114	12.7	24	0	0	0	0.0	0	0 L	25-38
09/20	at Cowboys	S	6	46	7.7	14	1	0	0	0.0	0	0 L	39-40
09/27	Bears	S	2	26	13.0	14	0	0	0	0.0	0	0 L	26-30
10/05	at Packers	P	2	22	11.0	13	0	1	-2	-2.0	-2	0 L	16-30
10/11	Panthers	P	2	16	8.0	8	0	0	0	0.0	0	0 L	16-23
10/18	at Vikings	P	4	65	16.3	27	0	0	0	0.0	0	0 W	40-23
10/25	Lions	P	6	54	9.0	16	0	0	0	0.0	0	0 L	22-23
10/29	at Panthers	Р	2	25	12.5	19	0	0	0	0.0	0	0 W	25-17
11/08	Broncos	P	2	11	5.5	8	0	0	0	0.0	0	0 W	34-27
2020 T	OTALS	9-3	35	379	10.8	27	1	1	-2	-2.0	-2	0 3-6	

RUSSELL GAGE'S 2019 GXG REGULAR SEASON STATISTICS (FALCONS)

				RECI	EIVING				RUS	HING			
DATE	OPPONENT	P/S	NO.	YDS.	AVG.	LG	TD	NO.	YDS.	AVG.	LG	TD W/L	SCORE
09/08	at Vikings	Р	1	13	13.0	13	0	1	-1	-1.0	-1	0 L	12-28
09/15	Eagles	P	0	0	0.0	0	0	0	0	0.0	0	0 W	24-20
09/22	at Colts	Р	0	0	0.0	0	0	0	0	0.0	0	0 L	24-27
09/29	Titans	P	0	0	0.0	0	0	0	0	0.0	0	0 L	10-24
10/06	at Texans	Р	1	12	12.0	12	0	0	0	0.0	0	0 L	32-53
10/13	at Cardinals	P	1	6	6.0	6	0	0	0	0.0	0	0 L	33-34
10/20	Rams	P	1	13	13.0	13	0	0	0	0.0	0	0 L	10-37
10/27	Seahawks	Р	7	58	8.3	17	0	0	0	0.0	0	0 L	20-27
11/10	at Saints	P	4	23	5.8	9	0	0	0	0.0	0	0 W	26-9
11/17	at Panthers	Р	2	32	16.0	18	0	0	0	0.0	0	0 W	29-3
11/24	Buccaneers	S	8	76	9.5	19	0	0	0	0.0	0	0 L	22-35
11/28	Saints	Р	5	52	10.4	14	1	0	0	0.0	0	0 L	18-26
12/08	Panthers	S	2	17	8.5	14	0	0	0	0.0	0	0 W	40-20
12/15	at 49ers	P	5	27	5.4	11	0	1	6	6.0	6	0 W	29-22
12/22	Jaguars	S	5	49	9.8	17	0	2	7	3.5	4	0 W	24-12
12/29	at Buccaneers	S	7	68	9.7	13	0	0	0	0.0	0	0 W	28-22+
2019 T	OTALS	16-4	49	446	9.1	19	1	4	12	3.0	6	0 7-9	

+ - Overtime

RUSSELL GAGE'S 2018 GXG REGULAR SEASON STATISTICS (FALCONS)

DESCRIPTION OF THE PROPERTY OF														
				REC	EIVING				RUS	HING				
DATE	OPPONENT	P/S	NO.	YDS.	AVG.	LG	TD	NO.	YDS.	AVG.	LG	TD	W/L	SCORE
09/06	at Eagles	Р	0	0	0.0	0	0	0	0	0.0	0	0	L	12-18
09/16	Panthers						INACT	IVE					W	31-24
09/23	Saints	Р	0	0	0.0	0	0	0	0	0.0	0	0	L	37-43+
09/30	Bengals	Р	0	0	0.0	0	0	0	0	0.0	0	0	L	36-37
10/07	at Steelers	Р	0	0	0.0	0	0	0	0	0.0	0	0	L	17-41
10/14	Buccaneers	P	1	9	9.0	9	0	0	0	0.0	0	0	W	34-29
10/22	Giants	Р	0	0	0.0	0	0	0	0	0.0	0	0	W	23-20
11/04	at Washington	P	0	0	0.0	0	0	0	0	0.0	0	0	W	38-14
11/11	at Browns	Р	0	0	0.0	0	0	0	0	0.0	0	0	L	16-28
11/18	Cowboys	P	0	0	0.0	0	0	0	0	0.0	0	0	L	19-22
11/22	at Saints	Р	0	0	0.0	0	0	0	0	0.0	0	0	L	17-31
12/02	Ravens	P	1	7	7.0	7	0	0	0	0.0	0	0	L	16-26
12/09	at Packers	Р	0	0	0.0	0	0	0	0	0.0	0	0	L	20-34
12/16	Cardinals	P	2	33	16.5	22	0	0	0	0.0	0	0	W	40-14
12/23	at Panthers	Р	0	0	0.0	0	0	0	0	0.0	0	0	W	24-10
12/30	at Buccaneers	Р	2	14	7.0	7	0	0	0	0.0	0	0	W	34-32
2018 T	OTALS	15-0	6	63	10.5	22	0	0	0	0.0	0	0	7-9	

^{+ -} Overtime



FALCONS (2020)

- Contributed on offense and special teams vs. Seattle in Week 1.
- Played 57 of 75 snaps at right tackle and was part of an offensive line that only surrendered one sack in 37 dropbacks vs. Dallas in Week 2.
- » Made first career start at right tackle and played all 68 snaps on offense vs. Chicago in Week 3.
- » Contributed on offense and special teams in Weeks 4-9.

CAREER

- » Appeared in five games in 2019.
- Was inactive 15 games with the Falcons during the 2018 season and did not play in the final game of the season.

- » Played four seasons (2014-17) at Wesley College, focusing mainly at offensive tackle.
- » Was a Gagliardi Trophy semifinalist and named First-Team All-American by the American Football Coaches Association and the Associated Press his senior year, which he did not allow a sack and helped lead the Wolverines to the best offense in the NJAC.
- » Attended the 2018 NFLPA Collegiate Bowl.

PERSONAL

- » Attended Cinnaminson High School (Cinnaminson, N.J.) where he was first introduced to football his freshman year after being recruited by head coach Mario Patrizi.
- » Was born in Liberia.

COLLEGE

IN THE COMMUNITY

Giving Back

- » As part of the Falcons' Hometown Huddle in 2019, Gono visited Children's Healthcare of Atlanta Egleston, where players went on room-to-room visits interaction with patients and their families.
- » During Thanksgiving, Gono also participated in Falcons Feast where the Falcons offensive and defensive lines personally funded turkeys to be distributed to more than 800 families in need in the City of Atlanta.

TRANSACTIONS

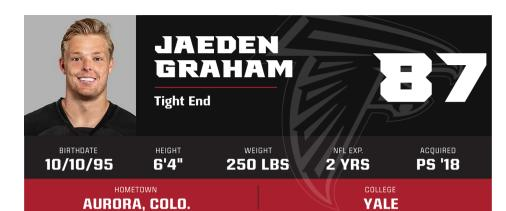
» Signed by the Atlanta Falcons as a college free agent following the 2018 NFL Draft.

		M	ATT 6	GONO'S NFL REGULAR SEASON STATISTICS
DATE	TEAM	GP	GS	
2020	Falcons	9	1	
2019	Falcons	5	0	
2018	Falcons	0	0	
NEL TO	TAIS	14	1	

MATT GONO'S 2020 GXG REGULAR SEASON STATISTICS (FALCONS) DATE OPPONENT P/S W/L SCORE 09/13 Seahawks L 25-38 09/20 at Cowboys Р 39-40 L 09/27 Bears 26-30 S L 10/05 at Packers Р 16-30 L Р 10/11 Panthers L 16-23 10/18 at Vikings Р W 40-23 Р 22-23 10/25 Lions L 10/29 at Panthers Ρ W 25-17 11/08 Broncos Ρ W 34-27 2020 TOTALS 3-6

	MAT	r GON	IO'S 2019 GXG REGULAR SEASON STATISTICS (FALCONS)		
DATE	OPPONENT	P/S		W/L	SCORE
09/08	at Vikings		ON INACTIVE LIST	L	12-28
09/15	Eagles		INACTIVE	W	24-20
09/22	at Colts		INACTIVE	L	24-27
09/29	Titans		INACTIVE	L	10-24
10/06	at Texans		DID NOT PLAY (NON-INJURY)	L	32-53
10/13	at Cardinals		INACTIVE	L	33-34
10/20	Rams		INACTIVE	L	10-37
10/27	Seahawks	Р		L	20-27
11/10	at Saints		INACTIVE	W	26-9
11/17	at Panthers		INACTIVE	W	29-3
11/24	Buccaneers		INACTIVE	L	22-35
11/28	Saints		INACTIVE	L	18-26
12/08	Panthers	Р		W	40-20
12/15	at 49ers	Р		W	29-22
12/22	Jaguars	Р		W	24-12
12/29	at Buccaneers	Р		W	28-22+
2019 T	OTALS	5-0		7-9	
+ - Overt	ime				

	MATT	GON	IO'S 2018 GXG REGULAR SEASON STATISTICS (FALCONS)		
DATE	OPPONENT I	P/S		W/L	SCORE
09/06	at Eagles		INACTIVE	L	12-18
09/16	Panthers		INACTIVE	W	31-24
09/23	Saints		INACTIVE	L	37-43+
09/30	Bengals		INACTIVE	L	36-37
10/07	at Steelers		INACTIVE	L	17-41
10/14	Buccaneers		INACTIVE	W	34-29
10/22	Giants		INACTIVE	W	23-20
11/04	at Washington		INACTIVE	W	38-14
11/11	at Browns		INACTIVE	L	16-28
11/18	Cowboys		INACTIVE	L	19-22
11/22	at Saints		INACTIVE	L	17-31
12/02	Ravens		INACTIVE	L	16-26
12/09	at Packers		INACTIVE	L	20-34
12/16	Cardinals		INACTIVE	W	40-14
12/23	at Panthers		INACTIVE	W	24-10
12/30	at Buccaneers		DID NOT PLAY (NON-INJURY)	W	34-32
2018 T	OTALS (0-0		7-9	
+ - Overt	ime				



FALCONS (2020)

- » Contributed on offense and special teams in Weeks 1-3.
- Contributed on offense and special teams and had one kickoff return for 13 yards vs. Green Bay in Week 4.
- » Recorded one reception for seven yards on offense and had one special teams tackle vs. Carolina in Week 5.
- » Contributed on offense and special teams in Weeks 6-8.
- » Notched one special teams tackle vs. Denver in Week 9.

CAREER

- Saw action in 16 games with nine receptions for 149 yards and one touchdown and six special teams tackles in 2019.
- » Spent the 2018 season on the Falcons practice squad.

COLLEGE

» Played 22 career games at Yale University, totaling 26

- receptions for 380 yards and four touchdowns all of which came during his senior year.
- » Named First Team All-Ivy League and First Team All-ECAC in 2017.
- Served as a backup tight end in 2015 and 2016, while spending most of his time on special teams during the 2014 season.

PERSONAL

- Attended Cherry Creek High School (Aurora, Colo.) where he was a six-time letter winner between football (three), baseball (one) and track (two).
- » Received First-Team All-State honors as a safety and was named a football team captain in 2013.
- Earned First-Team All-State honors in baseball and was also the captain of the track team.
- Was a state qualifier for the triple-jump, long jump, 300 hurdles and 110 hurdles.
- » Son of Jerry and Debbie Graham.

IN THE COMMUNITY

Giving Back

- » In 2019, Graham participated in a police ride-along it Atlanta where players were paired with a police officer to get a look at the life of an officer on duty.
- » He also served food during Celebrity Server Night at Mellow Mushroom in Gainesville to raise proceeds to stop child abuse.
- » Graham competed against teammate QB Kurt Benkert at Fox Theater in Are You Smarter Than A KIPPster? to raise money for the KIPP schools.
- » Last fall, he participated in Battle of the Bases where players served as coaches and play-callers for military base flag football teams.
- » Graham also Spoke to youth and young teens on his experience of growing up with a sibling with diabetes at the Juvenile Diabetes Research Foundation's Annual Summit in Atlanta.

TRANSACTIONS

- » Signed by the Atlanta Falcons as a free agent on June 2, 2018.
- » Signed to the Falcons practice squad on September 2, 2018.
- Signed by the Falcons to reserve/futures contract on December 31, 2018.

REG	JULAR SEASO	N COMPA	RISON: RE	CEIVING -	NEW OF	RLEANS S	SAINTS	
DATE OPP	W/L GP/GS	REC	YDS.	AVG.	TD	LG	TGTS	YAC
11/28/19 ATL vs. NO) L P	4	41	10.3	1	23	4	7
TOTALS	0/1 1/0	4	41	10.3		23	4	7

JAEDEN GRAHAM'S NFL REGULAR SEASON RUSHING/RECEIVING STATISTICS

					RE	CEIVING				R	USHING		
DATE	TEAM	GP	GS	NO.	YDS.	AVG.	LG	TD	NO.	YDS.	AVG.	LG	TD
2020	Falcons	9	0	1	7	7.0	7	0	0	0	0.0	0	0
2019	Falcons	16	0	9	149	16.6	53	1	0	0	0.0	0	0
2018	Falcons	0	0	0	0	0.0	0	0	0	0	0.0	0	0
NFL TO	TALS	25	0	10	156	15.6	53	1	0	0	0.0	0	0

JAEDEN GRAHAM'S SINGLE-GAME HIGHS: RUSHING/RECEIVING

4 vs. New Orleans Saints, Nov 28, 2019 Receptions

2 at Carolina Panthers, Nov 17, 2019 1 vs. Carolina Panthers, Oct 11, 2020

Receiving Yards 53 vs. Tampa Bay Buccaneers, Nov 24, 2019 41 vs. New Orleans Saints, Nov 28, 2019

23 at Carolina Panthers, Nov 17, 2019

Longest Receptions 53 vs. Tampa Bay Buccaneers, Nov 24, 2019

23 vs. New Orleans Saints, Nov 28, 2019 21 at Arizona Cardinals, Oct 13, 2019

Receiving TDs 1 vs. New Orleans Saints, Nov 28, 2019 All-purpose yards 53 vs. Tampa Bay Buccaneers, Nov 24, 2019

41 vs. New Orleans Saints, Nov 28, 2019 23 at Carolina Panthers, Nov 17, 2019

Kickoff Returns

1 at Green Bay Packers, Oct 05, 2020 Kickoff Return Yards 13 at Green Bay Packers, Oct 05, 2020 Longest Kickoff Return 13 at Green Bay Packers, Oct 05, 2020 Special Teams Tackles 2 vs. Los Angeles Rams, Oct 20, 2019

> 1 vs. Denver Broncos, Nov 08, 2020 1 vs. Carolina Panthers, Oct 11, 2020

...4 more at 1.

Most TDs 1 vs. New Orleans Saints, Nov 28, 2019

	JAEDEN	GRA	HAM'S	2020	GXG R	EGUL	AR S	EASON	STAT	ISTICS	(FAI	LCON	15)	
				REC	EIVING				RU:	SHING				
DATE	OPPONENT	P/S	NO.	YDS.	AVG.	LG	TD	NO.	YDS.	AVG.	LG	TD	W/L	SCORE
09/13	Seahawks	Р	0	0	0.0	0	0	0	0	0.0	0	0	L	25-38
09/20	at Cowboys	P	0	0	0.0	0	0	0	0	0.0	0	0	L	39-40
09/27	Bears	Р	0	0	0.0	0	0	0	0	0.0	0	0	L	26-30
10/05	at Packers	P	0	0	0.0	0	0	0	0	0.0	0	0	L	16-30
10/11	Panthers	Р	1	7	7.0	7	0	0	0	0.0	0	0	L	16-23
10/18	at Vikings	Р	0	0	0.0	0	0	0	0	0.0	0	0	W	40-23
10/25	Lions	Р	0	0	0.0	0	0	0	0	0.0	0	0	L	22-23
10/29	at Panthers	Р	0	0	0.0	0	0	0	0	0.0	0	0	W	25-17
11/08	Broncos	Р	0	0	0.0	0	0	0	0	0.0	0	0	W	34-27
2020 T	OTALS	9-0	1	7	7.0	7	0	0	0	0.0	0	0	3-6	

	JAEDEN	GRA	HAM'S	2019 (GXG RI	GUL	AR SE	ASON	STAT	ISTICS	(FAL	.cons	
				REC	EIVING				RUS	HING			
DATE	OPPONENT	P/S	NO.	YDS.	AVG.	LG	TD	NO.	YDS.	AVG.	LG	TD W,	L SCORE
09/08	at Vikings	Р	0	0	0.0	0	0	0	0	0.0	0	0 L	12-28
09/15	Eagles	Р	0	0	0.0	0	0	0	0	0.0	0	0 W	24-20
09/22	at Colts	Р	0	0	0.0	0	0	0	0	0.0	0	0 L	24-27
09/29	Titans	Р	0	0	0.0	0	0	0	0	0.0	0	0 L	10-24
10/06	at Texans	Р	0	0	0.0	0	0	0	0	0.0	0	0 L	32-53
10/13	at Cardinals	Р	1	21	21.0	21	0	0	0	0.0	0	0 L	33-34
10/20	Rams	Р	0	0	0.0	0	0	0	0	0.0	0	0 L	10-37
10/27	Seahawks	Р	1	11	11.0	11	0	0	0	0.0	0	0 L	20-27
11/10	at Saints	Р	0	0	0.0	0	0	0	0	0.0	0	0 W	26-9
11/17	at Panthers	Р	2	23	11.5	12	0	0	0	0.0	0	0 W	29-3
11/24	Buccaneers	Р	1	53	53.0	53	0	0	0	0.0	0	0 L	22-35
11/28	Saints	Р	4	41	10.3	23	1	0	0	0.0	0	0 L	18-26
12/08	Panthers	Р	0	0	0.0	0	0	0	0	0.0	0	0 W	40-20
12/15	at 49ers	Р	0	0	0.0	0	0	0	0	0.0	0	0 W	29-22
12/22	Jaguars	Р	0	0	0.0	0	0	0	0	0.0	0	0 W	24-12
12/29	at Buccaneers	Р	0	0	0.0	0	0	0	0	0.0	0	0 W	28-22+
2019 T	OTALS	16-0	9	149	16.6	53	1	0	0	0.0	0	0 7-	9

+ - Overtime

JAEDEN GRAHAM'S 2018 GXG REGULAR SEASON STATISTICS (FALCONS)

				RECI	EIVING			RU:	SHING			
DATE	OPPONENT	P/S	NO.	YDS.	AVG.	LG TI	NO.	YDS.	AVG.	LG	TD W/L	SCORE
09/06	at Eagles					PRACTI	CE SQUAD				L	12-18
09/16	Panthers					PRACTI	CE SQUAD				W	31-24
09/23	Saints					PRACTI	CE SQUAD				L	37-43+
09/30	Bengals					PRACTI	CE SQUAD				L	36-37
10/07	at Steelers					PRACTI	CE SQUAD				L	17-41
10/14	Buccaneers					PRACTI	CE SQUAD				W	34-29
10/22	Giants					PRACTI	CE SQUAD				W	23-20
11/04	at Washington					PRACTI	CE SQUAD				W	38-14
11/11	at Browns					PRACTI	CE SQUAD				L	16-28
11/18	Cowboys					PRACTI	CE SQUAD				L	19-22
11/22	at Saints					PRACTI	CE SQUAD				L	17-31
12/02	Ravens					PRACTI	CE SQUAD				L	16-26
12/09	at Packers					PRACTI	CE SQUAD				L	20-34
12/16	Cardinals					PRACTI	CE SQUAD				W	40-14
12/23	at Panthers					PRACTI	CE SQUAD				W	24-10
12/30	at Buccaneers					PRACTI	CE SQUAD				W	34-32
2018 T	OTALS	0-0	0	0	0.0	0	0 0	0	0.0	0	0 7-9	

^{+ -} Overtime



EY



BIRTHDATE 08/03/94 HEIGHT 6'1"

Running Back

WEIGHT 224 LBS

NFL EXP 6 YRS

ACQUIRED FA '20

HOMETOWN

TARBORO, N.C.

GEORGIA

FALCONS (2020)

- Recorded 56 rushing yards and one touchdown on 14 carries (4.0 avg.) in his Falcons debut vs. Seattle in Week
- Joined Pro Football Hall of Famers LaDainian Tomlinson, Jim Brown, Lenny Moore, Emmitt Smith, as well as Chuck Foreman as the only players with at least 7,500 yards from scrimmage and 70 total touchdowns in their first 75 career games in NFL history.
- Rushed for 61 yards on 21 attempts (2.9 avg.) vs. Dallas in
- Totaled 80 rushing yards on 13 carries (5.7 avg.) and a touchdown vs. Chicago in Week 3.
- Rushed for 57 yards and two touchdowns on 16 carries vs. Green Bay in Week 4. It marked Gurley's 17th career game with multiple rushing touchdowns since entering the league in 2015. No other player has 10 such games over that span.
- Had a season-high 150 yards from scrimmage (121 rushing, 29 receiving) vs. Carolina in Week 5. It marked his 15th career game with at least 150 scrimmage yards, surpassing Ezekiel Elliott (14) and Christian McCaffrey (14) for the most such games since 2015.
- » Recorded 47 rushing yards on 20 carries (2.4 avg.) and recorded three receptions for 20 yards (6.7 avg.) vs. Minnesota in Week 6.
- Rushed for 63 yards on 23 attempts (2.7 avg.) and two touchdowns vs. Detroit in Week 7.
- Rushed for 46 yards on 18 carries (2.6 avg.) and one touchdown against the Panthers in Week 8
- Recorded 53 rushing yards and one touchdown on 19 carries (2.8 avg.). His nine rushing touchdowns are the second-most through the first nine games of a season in franchise history.

CAREER

- » Played in 81 games with 80 starts producing 5,935 rushing yards and 66 touchdowns on 1,405 carries. He has also totaled 231 receptions for 2,167 yards and 12 receiving
- Reached 75 touchdowns in 78 career games, becoming the fourth-fastest player to reach that mark in NFL history.
 Only Pro Football Hall of Famers LaDainian Tomlinson (72 games), Jim Brown (72) and Emmitt Smith (77) reached that mark in fewer games.
- » Tied Pro Football Hall of Famer Jerry Rice (70) touchdowns) for the fourth-most total touchdowns through a player's first five seasons in NFL history. Only Pro Football Hall of Famers LaDainian Tomlinson (80) and Emmitt Smith (75), as well as Shaun Alexander (72) have had more.
- » Became the first player with at least 12 rushing touchdowns in three consecutive seasons (2017-19) since

- Adrian Peterson (four seasons; 2009-12). With at least 12 rushing touchdowns in 2020, could become the fourth player in NFL history to reach that mark in four consecutive seasons, joining Tomlinson (six seasons; 2002-07), Alexander (five seasons; 2001-05) and Peterson.
- » Recorded 1,064 scrimmage yards (857 rushing, 207 receiving) and 14 total touchdowns (12 rushing, two receiving) in 15 games for the Los Angeles Rams in 2019. Last season marked his fifth consecutive year with at least 1.000 scrimmage vards.
- Led the NFL in rushing touchdowns (17) and total touchdowns (21) in 2018.
- Has appeared in four postseason games, including Super Bowl LII and rushed for 261 yards on 44 attempts with two rushing touchdowns.
- Became the fourth player in Los Angeles Rams franchise history to earn Offensive Rookie of the Year honors (2015)

HONORS

- » Pro Bowl Selection (3x 2015, 2017-18)
- » AP First-Team All-Pro (2x 2017-18)
- AP Offensive Player of the Year (2017)
- AP Offensive Rookie of the Year (2015)
- NFC Offensive Player of the Month (3x September 2017; December 2017: October 2018)
- NFC Offensive Player of the Week (5x Week 4, 2017; Week 15, 2017; Week 16, 2017; Week 6, 2018; Week 13,

COLLEGE

- Played in 40 games with 3,285 rushing yards and 36 touchdowns on 510 attempts. He also recorded 65 receptions for 615 yards and six receiving touchdowns
- Scored 44 career touchdowns (36 rushing, six receiving, two kickoffs), which ranks second in school records behind Herschel Walker (52).
- » Recorded 18 career 100-yard games at Georgia, the second-most in school history.
- One of only four Bulldogs to have 3,000-plus yards rushing in his career.
- » Voted team's offensive MVP for 2014 season.

PERSONAL

- » Attended Tarboro High School in Tarboro, NC
- » Earned North Carolina Associated Press Player of the Year honors for 2011

TRANSACTIONS

- » Selected by the St. Louis Rams in the first round (10th overall) of the 2015 NFL Draft.
- » Signed by the Atlanta Falcons on April 6, 2020.

P	OSTSEASON (COMPARI	SON: RECI	EIVING - N	EW ORLI	EANS SA	INTS	
DATE OPP	W/L GP/GS	REC	YDS.	AVG.	TD	LG	TGTS	YAC
1/20/19 LA @ NO	W S	1	3	3.0	0	3	3	4
TOTALS	1/0 1/1	1	3	3.0	0	3	3	4

	POSTSEASON C	OMPARISON:	RUSHING - NI	W ORLEANS S	SAINTS	
DATE OPP	W/L GP/GS	CAR	YDS.	AVG.	TD	LG
1/20/19 LA @ NO	W S	4	10	2.5	1	6t
TOTALS	1/0 1/1		40	0.5		7-

KEGULAK	SEAS	INK G	JIVIPA	KISU	M: KEG	EIVII	AR\H	шэпп	40 - K	EW U	HLEA	MS 5	AINIS	
				RU	SHING					REC	EIVING			
DATE OPP	W/L	GP/GS	NO.	YDS.	AVG.	LG	TD	NO.	YDS.	AVG.	LG	TD	TGTS	YAC
11/27/16 LA @ NO	L	S	13	50	3.8	13	0	4	39	9.8	31	0	4	40
11/26/17 LA vs. NO	W	S	17	74	4.4	14	0	4	54	13.5	31	0	7	56
11/4/18 LA @ NO	L	S	13	68	5.2	24	1	6	11	1.8	8	0	7	23
9/15/19 LA vs. NO	W	S	16	63	3.9	20	1	3	4	1.3	9	0	4	13
TOTALS	2/2	4/4	59	255	17.3	24	2	17	108	6.4	31	0	22	132

POSTS	EASO	N COI	ЛРАR	ISON:	RECEI	VING	/RU	SHING	- NEI	N ORL	EANS	S SAI	INTS	
RUSHING RECEIVING														
DATE OPP	W/L	GP/GS	NO.	YDS.	AVG.	LG	TD	NO.	YDS.	AVG.	LG	TD	TGTS	YAC
1/20/19 LA @ NO	W	S	4	10	2.5	6t	1	1	3	3.0	3	0	3	4
TOTALS	1/0	1/1	4	10	2.5	6T	1	1	3	3.0	3	0	3	4

	TODD (SURLEY	II'S N	NFL REG	ULAR S	EASON	RUSI	ling/	RECEI	VING S	TATIST	ICS	
					RUS	HING				REC	EIVING		
DATE	TEAM	GP	GS	NO.	YDS.	AVG.	LG	TD	NO.	YDS.	AVG.	LG	TD
2020	Falcons	9	9	159	584	3.7	35t	9	15	79	5.3	14	0
2019	Rams	15	15	223	857	3.8	25	12	31	207	6.7	23	2
2018	Rams	14	14	256	1,251	4.9	36	17	59	580	9.8	56	4
2017	Rams	15	15	279	1,305	4.7	57t	13	64	788	12.3	80t	6
2016	Rams	16	16	278	885	3.2	24t	6	43	327	7.6	33	0
2015	Rams	13	12	229	1,106	4.8	71t	10	21	188	9.0	31	0
NFL TO	TALS	82	81	1,424	5,988	4.2	71t	67	233	2,169	9.3	80t	12

	TO	OD GURLI	EY II'	S NFL I	POSTSI	EASON	RUSHI	ING/F	RECEIVI	NG STA	TISTIC	5			
	RUSHING RECEIVING														
DATE	TEAM	GP	GS	NO.	YDS.	AVG.	LG	TD	NO.	YDS.	AVG.	LG	TD		
2018	Rams	3	3	30	160	5.3	35t	2	4	5	1.3	7	0		
2017	Rams	1	1	14	101	7.2	33	0	4	10	2.5	4	0		
NFL TO	TALS	4	4	44	261	5.9	35t	2	8	15	1.9	7	0		

TODD GURLEY II'S NFL REGULAR SEASON RETURN STATISTICS

			KICKO	FF RETURN	S				PUNT RE	TURNS		
DATE	TEAM	RET.	YDS.	AVG.	LG	TD	NO.	FC	YDS.	AVG.	LG	TD
2020	Falcons	0	0	0.0	0	0	0	0	0	0.0	0	0
2019	Rams	0	0	0.0	0	0	0	0	0	0.0	0	0
2018	Rams	0	0	0.0	0	0	0	0	0	0.0	0	0
2017	Rams	0	0	0.0	0	0	0	0	0	0.0	0	0
2016	Rams	0	0	0.0	0	0	0	0	0	0.0	0	0
2015	Rams	0	0	0.0	0	0	0	0	0	0.0	0	0
NFL TO	TALS	0	0	0.0	0	0	0	0	0	0.0	0	0

TODD GURLEY II'S NFL POSTSEASON RETURN STATISTICS

			KICKO	F RETURNS	5				PUNT RET	TURNS		
DATE	TEAM	RET.	YDS.	AVG.	LG	TD	NO.	FC	YDS.	AVG.	LG	TD
2018	Rams	0	0	0.0	0	0	0	0	0	0.0	0	0
2017	Rams	0	0	0.0	0	0	0	0	0	0.0	0	0
NFL TO	OTALS	0	0	0.0	0	0	0	0	0	0.0	0	0

TODD GURLEY II'S SINGLE-GAME HIGHS: RUSHING/RECEIVING

Rush Attempts 30 at Green Bay Packers, Oct 11, 2015 Longest Receptions 80t at Tennessee Titans, Dec 24, 2017

28 at Denver Broncos, Oct 14, 2018
28 at San Francisco 49ers, Sep 21, 2017

Rushing Yards
208 at Denver Broncos, Oct 14, 2018
Receiving TDs
35 tat Dallas Cowboys, Oct 01, 2017
2 at Tennessee Titans, Dec 24, 2017

159 at Green Bay Packers, Oct 14, 2015
159 at Green Bay Packers, Oct 11, 2015
152 at Seattle Seahawks, Dec 17, 2017
1at Dallas Cowboys, Dec 15, 2019
1at Atlanta Falcons, Oct 20, 2019
1bongest Runs
71t vs. San Francisco 49ers, Nov 01, 2015
1congest Runs
1

57t at Seattle Seahawks, Dec 17, 2017 All-purpose yards 276 at Tennessee Titans, Dec 24, 2017 55 at Green Bay Packers, Oct 11, 2015 225 at Denyer Broncos, Oct 14, 2018

Rushing TDs 3 at Seattle Seahawks, Oct 07, 2018 215 at Dallas Cowboys, Oct 01, 2017 3 vs. Arizona Cardinals, Sep 16, 2018 Miscellaneous Tackles 1 at Cleveland Browns, Sep 22, 2019

...1 more at 3. 1 at Seattle Seahawks, Oct 07, 2018

Receptions 10 vs. Philadelphia Eagles, Dec 16, 2018 ...2 more at 1.

10 at Tennessee Titans, Dec 24, 2017 Most TDs 4 at Seattle Seahawks, Dec 17, 2017 7 vs. Tampa Bay Buccaneers, Sep 29, 2019 3 at San Francisco 49ers, Oct 21, 2018 3 at Seattle Seahawks, Oct 07, 2018

Receiving Yards

Receiving Yards 158 at Tennessee Titans, Dec 24, 2017 ...2 more at 3.

94 at Dallas Cowbovs, Oct 01, 2017

TODD GURLEY II'S SINGLE-GAME HIGHS - POSTSEASON: RUSHING/RECEIVING

14 vs. Atlanta Falcons, Jan 06, 2018 3 at New Orleans Saints, Jan 20, 2019 10 vs. New England Patriots, Feb 03, 2019 3 vs. Dallas Cowbovs, Jan 12, 2019 Rushing Yards 115 vs. Dallas Cowboys, Jan 12, 2019 **Longest Receptions** 7 vs. Dallas Cowboys, Jan 12, 2019 101 vs. Atlanta Falcons, Jan 06, 2018 4 vs. Atlanta Falcons, Jan 06, 2018 35 vs. New England Patriots, Feb 03, 2019 3 at New Orleans Saints, Jan 20, 2019 Longest Runs 35t vs. Dallas Cowboys, Jan 12, 2019 ...2 more at 3. 118 vs. Dallas Cowboys, Jan 12, 2019 33 vs. Atlanta Falcons, Jan 06, 2018 All-purpose yards

26 vs. Atlanta Falcons, Jan 06, 2018 His-purpose yards 111 vs. Atlanta Falcons, Jan 06, 2018 111 vs. Atlanta Falcons, Jan 06, 2018 112 vs. New England Patriots, Feb 03, 2018 115 vs. New England Pat

Tvs. Dallas Cowboys, Jan 12, 2019

1 vs. Dallas Cowboys, Jan 12, 2019

A vs. Atlanta Falcons, Jan 06, 2018

Miscellaneous Tackles 1 at New Orleans Saints, Jan 20, 2019

4 vs. Atlanta Falcons, Jan 06, 2018
2 vs. Dallas Cowboys, Jan 12, 2019
1 vs. New England Patriots, Feb 03, 2019
1 vs. New England Patriots, Feb 03, 2019

...1 more at 1.

Receptions

Rush Attempts 16 vs. Dallas Cowboys, Jan 12, 2019

84 at Arizona Cardinals, Dec 03, 2017

	TODD 6	URLEY II'S 100-	YARD RECEIVI	NG GAMES (1):	REGULAR SEA	SON
DATE	TEAM	NO.	YDS.	AVG.	LG	TD
12/24/1	7 at Titans	10	158	15.8	80t	2

10 vs. Atlanta Falcons, Jan 06, 2018

	TODD GURLEY	II'S 100-YARD	RUSHING GAN	1ES (18): REGUI	LAR SEASON	
DATE	TEAM	ATT.	YDS.	AVG.	LG	TD
10/04/15	at Cardinals	19	146	7.7	52	0
10/11/15	at Packers	30	159	5.3	55	0
10/25/15	BROWNS	19	128	6.7	48	2
11/01/15	49ERS	20	133	6.7	71t	1
12/13/15	LIONS	16	140	8.8	49	2
09/21/17	at 49ers	28	113	4.0	29	2
10/01/17	at Cowboys	23	121	5.3	17	0
10/15/17	at Jaguars	23	116	5.0	14	0
10/22/17	CARDINALS	22	106	4.8	18t	1
12/17/17	at Seahawks	21	152	7.2	57t	3
12/24/17	at Titans	22	118	5.4	34	0
09/10/18	at Raiders	20	108	5.4	23	0
09/23/18	CHARGERS	23	105	4.6	14	1
10/14/18	at Broncos	28	208	7.4	29	2
10/28/18	PACKERS	25	114	4.6	23	0
11/11/18	SEAHAWKS	16	120	7.5	17t	1
12/02/18	at Lions	23	132	5.7	36	2
10/11/20	PANTHERS	14	121	8.6	35t	1

	TODE	GURLEY II'S 10	O-YARD RUSH	ING GAMES (2)	: POSTSEASO	N
DATE	TEAM	ATT.	YDS.	AVG.	LG	TD
01/06/18	FALCONS	14	101	7.2	33	0
01/12/19	COWBOYS	16	115	7.2	35t	1

	TODD	GURLEY	/ II'S :	2020 (GXG RE	GULA	R SE	ASON	STATI	STICS	(FAL	CONS)	
				RU	ISHING				REC	EIVING			
DATE	OPPONENT	P/S	NO.	YDS.	AVG.	LG	TD	NO.	YDS.	AVG.	LG	TD W/L	SCORE
09/13	Seahawks	S	14	56	4.0	15	1	2	1	0.5	1	0 L	25-38
09/20	at Cowboys	S	21	61	2.9	8	0	0	0	0.0	0	0 L	39-40
09/27	Bears	S	14	80	5.7	16	1	1	2	2.0	2	0 L	26-30
10/05	at Packers	S	16	57	3.6	13	2	1	6	6.0	6	0 L	16-30
10/11	Panthers	S	14	121	8.6	35t	1	4	29	7.3	11	0 L	16-23
10/18	at Vikings	S	20	47	2.4	9	0	3	20	6.7	14	0 W	40-23
10/25	Lions	S	23	63	2.7	13	2	2	19	9.5	11	0 L	22-23
10/29	at Panthers	S	18	46	2.6	11	1	0	0	0.0	0	0 W	25-17
11/08	Broncos	S	19	53	2.8	13	1	2	2	1.0	6	0 W	34-27
2020 T	OTALS	9-9	159	584	3.7	35t	9	15	79	5.3	14	0 3-6	

	TODE) GUR	LEY II'S	2019	GXG	REGU	LAR	SEASOI	ATS N	TISTIC	S (RA	MS)		
				RU:	SHING				REC	EIVING				
DATE	OPPONENT	P/S	NO.	YDS.	AVG.	LG	TD	NO.	YDS.	AVG.	LG	TD	W/L	SCORE
09/08	at Panthers	S	14	97	6.9	25	0	1	4	4.0	4	0	W	30-27
09/15	Saints	S	16	63	3.9	20	1	3	4	1.3	9	0	W	27-9
09/22	at Browns	S	14	43	3.1	9	0	0	0	0.0	0	0	W	20-13
09/29	Buccaneers	S	5	16	3.2	13t	2	7	54	7.7	12	0	L	40-55
10/03	at Seahawks	S	15	51	3.4	12	2	3	6	2.0	3	0	L	29-30
10/13	49ers						INAC	TIVE					L	7-20
10/20	at Falcons	S	18	41	2.3	10	0	1	13	13.0	13t	1	W	37-10
10/27	Bengals	S	10	44	4.4	20	1	0	0	0.0	0	0	W	24-10
11/10	at Steelers	S	12	73	6.1	22	0	0	0	0.0	0	0	L	12-17
11/17	Bears	S	25	97	3.9	13	1	3	36	12.0	23	0	W	17-7
11/25	Ravens	S	6	22	3.7	15	0	3	-3	-1.0	4	0	L	6-45
12/01	at Cardinals	S	19	95	5.0	11	1	1	20	20.0	20	0	W	34-7
12/08	Seahawks	S	23	79	3.4	23	1	4	34	8.5	20	0	W	28-12
12/15	at Cowboys	S	11	20	1.8	8	1	3	18	6.0	9	1	L	21-44
12/21	at 49ers	S	15	48	3.2	8	2	0	0	0.0	0	0	L	31-34
12/29	Cardinals	S	20	68	3.4	14	0	2	21	10.5	14	0	W	31-24
2019 T	OTALS	15-15	223	857	3.8	25	12	31	207	6.7	23	2	9-7	

			. EV IIIc	0010	ove s	EOIII		F	V OTA		o (p.			
	ועטד	U GUK	LEY II'S	2018	GXG H	IEGUL	LAH S	EASU	N STA	ristic	5 (НА	IMS)		
				RU:	SHING				REC	EIVING				
DATE	OPPONENT	P/S	NO.	YDS.	AVG.	LG	TD	NO.	YDS.	AVG.	LG	TD	W/L	SCORE
09/10	at Raiders	S	20	108	5.4	23	0	3	39	13.0	19t	1	W	33-13
09/16	Cardinals	S	19	42	2.2	11t	3	3	31	10.3	15	0	W	34-0
09/23	Chargers	S	23	105	4.6	14	1	5	51	10.2	25	0	W	35-23
09/27	Vikings	S	17	83	4.9	10	0	4	73	18.3	56	1	W	38-31
10/07	at Seahawks	S	22	77	3.5	16	3	4	36	9.0	19	0	W	33-31
10/14	at Broncos	S	28	208	7.4	29	2	2	17	8.5	13	0	W	23-20
10/21	at 49ers	S	15	63	4.2	18	2	4	23	5.8	12t	1	W	39-10
10/28	Packers	S	25	114	4.6	23	0	6	81	13.5	32	1	W	29-27
11/04	at Saints	S	13	68	5.2	24	1	6	11	1.8	8	0	L	35-45
11/11	Seahawks	S	16	120	7.5	17t	1	3	40	13.3	20	0	W	36-31
11/19	Chiefs	S	12	55	4.6	24	0	3	39	13.0	19	0	W	54-51
12/02	at Lions	S	23	132	5.7	36	2	3	33	11.0	19	0	W	30-16
12/09	at Bears	S	11	28	2.5	12	0	3	30	10.0	11	0	L	6-15
12/16	Eagles	S	12	48	4.0	21	2	10	76	7.6	11	0	L	23-30
12/23	at Cardinals						INACT	IVE					W	31-9
12/30	49ers					ON	INACTI	VE LIST					W	48-32

	TOD	D GUR	LEY II'S	2017	GXG R	EGUL	AR S	EASOI	N STA	TISTIC	S (RA	MS)		
				RU:	SHING				REC	EIVING				
DATE	OPPONENT	P/S	NO.	YDS.	AVG.	LG	TD	NO.	YDS.	AVG.	LG	TD	W/L	SCORE
09/10	Colts	S	19	40	2.1	12	1	5	56	11.2	23	0	W	46-9
09/17	Washington	S	16	88	5.5	18	1	3	48	16.0	28	1	L	20-27
09/21	at 49ers	S	28	113	4.0	29	2	5	36	7.2	27	1	W	41-39
10/01	at Cowboys	S	23	121	5.3	17	0	7	94	13.4	53t	1	W	35-30
10/08	Seahawks	S	14	43	3.1	11	0	2	7	3.5	6	0	L	10-16
10/15	at Jaguars	S	23	116	5.0	14	0	1	4	4.0	4	0	W	27-17
10/22	Cardinals	S	22	106	4.8	18t	1	4	48	12.0	35	0	W	33-0
11/05	at Giants	S	16	59	3.7	36	2	2	45	22.5	44	0	W	51-17
11/12	Texans	S	11	68	6.2	34	0	6	68	11.3	43	0	W	33-7
11/19	at Vikings	S	15	37	2.5	8	1	3	19	6.3	11	0	L	7-24
11/26	Saints	S	17	74	4.4	14	0	4	54	13.5	31	0	W	26-20
12/03	at Cardinals	S	19	74	3.9	14	0	6	84	14.0	33	0	W	32-16
12/10	Eagles	S	13	96	7.4	30	2	3	39	13.0	20	0	L	35-43
12/17	at Seahawks	S	21	152	7.2	57t	3	3	28	9.3	14t	1	W	42-7
12/24	at Titans	S	22	118	5.4	34	0	10	158	15.8	80t	2	W	27-23
12/31	49ers						INACTI	IVE					L	13-34
2017 T	OTALS	15-15	279	1,305	4.7	57t	13	64	788	12.3	80t	6	11-5	

	T	ODD GL	JRLEY I	I'S 20	18 GXC	POS	TSE/	ASON S	STATIS	TICS (RAM	S)		
				RU	SHING				REC	EIVING				
DATE	OPPONENT	P/S	NO.	YDS.	AVG.	LG	TD	NO.	YDS.	AVG.	LG	TD	W/L	SCORE
01/12	Cowboys	S	16	115	7.2	35t	1	2	3	1.5	7	0	W	30-22
01/20	at Saints	S	4	10	2.5	6t	1	1	3	3.0	3	0	W	26-23+
02/03	Patriots	S	10	35	3.5	16	0	1	-1	-1.0	-1	0	L	3-13
2018 T	OTALS	3-3	30	160	5.3	35t	2	4	5	1.3	7	0	2-1	
+ - Overt	ime													

TO	IDD GI	URLEY I	I'S 20	17 GX6	POS	TSE	ASON S	STATIS	TICS (RAM	S)	
			RU:	SHING				REC	EIVING			
DATE OPPONENT	P/S	NO.	YDS.	AVG.	LG	TD	NO.	YDS.	AVG.	LG	TD W/I	SCORE
01/06 Falcons	S	14	101	7.2	33	0	4	10	2.5	4	0 L	13-26
2017 TOTALS	1-1	14	101	7.2	33	0	4	10	2.5	4	0 0-1	

2018 TOTALS



FALCONS (2020)

- » Inactive Weeks 1-2.
- Notched two total tackles (one solo) and 1.0 sack in his Falcons debut vs. Chicago in Week 3.
- » Recorded two solo tackles and 1.0 sack vs. Green Bay in Week 4.
- » Registered three total tackles (one solo) vs. Carolina in Week 5.
- Tallied one total tackle vs. Minnesota in Week 6 and helped limit the Vikings offense to 32 net rushing yards, the fewest allowed in a game by the Falcons since Week 4 of the 2006 season.
- » Notched one total tackle vs. Detroit in Week 7.
- » Posted one pass defensed agains the Panthers in Week 8.
- » Recorded one quarterback hit vs. Denver in Week 9.

- Drafted in the first round (22nd overall) of the 2017 NFL Draft by the Miami Dolphins.
- Played in 41 games with eight starts and tallied 61 tackles (34 solo), 10 tackles for loss, 3.5 sacks and 23 quarterback hits in three seasons in Miami.

COLLEGE

- A two-time second-team All-SEC selection at the University of Missouri.
- » Posted 30.5 tackles for loss and 16 sacks in his two seasons as a starter.
- » Led the Tigers in sacks (9.0) and tackles for loss (12) as a redshirt junior in 2016.
- » Recorded an SEC-best 18.5 tackles for loss in his first season as a starter in 2015.

PERSONAL

» Born in Kansas City, Missouri.

CAREER

TRANSACTIONS

- » Drafted by the Miami Dolphins in the first round (22nd overall) of the 2017 NFL Draft.
- » Traded to the Atlanta Falcons on May 1, 2020 for a seventh-round draft pick.

REGULAR SEASON COMPARISON: DEFENSIVE - NEW ORLEANS SAINTS TACKLES MISC ASST SACK DATE OPP W/L GP/GS TOT SOLO INT PD QBH TD FF FR 10/1/17 MIA vs. NO 0.0 0 0 0

	C	HARLES	HAF	RRI	S'	NF	L R	EGL	JLA	R S	EAS	ON	DE	FEN	ISI	VE	S	ΓA	TIS	ric	S					
							TΑ	CKLE	S			IN	ITERC	EPT	ON:	5	FL	JMB	LES			ST			MI:	SC
DATE	TEAM	GP	GS	ΤK	S	Α	TFL	YDS	SK	YDS	QBH	NO	YDS	LG	TD	PD	FF	FR	YDS	ΤK	S	Α	FF	FR	S	Α
2020	Falcons	7	1	9	4	5	2	15	2.0	15.0	3	0	0	0	0	1	0	0	0	0	0	0	0	0	0	0
2019	Dolphins	14	5	23	11	12	3	7	0.5	3.5	6	0	0	0	0	0	0	0	0	0	0	0	0	0	0	0
2018	Dolphins	11	1	19	8	11	2	6	1.0	2.0	5	0	0	0	0	0	0	0	0	0	0	0	0	0	0	0
2017	Dolphins	16	2	19	15	4	5	12	2.0	11.0	12	0	0	0	0	2	0	1	0	0	0	0	0	0	0	О
NFL TO	TALS	48	9	70	38	32	12	40	5.5	31.5	26	0	0	0	0	3	0	1	0	0	0	0	0	0	0	0

CHARLES HARRIS' SINGLE-GAME HIGHS: DEFENSIVE

Total Tackles 4 at Indianapolis Colts, Nov 10, 2019

4 at New England Patriots, Sep 30, 2018 3 vs. Carolina Panthers, Oct 11, 2020

...7 more at 3.

Sacks 1.0 at Green Bay Packers, Oct 05, 2020

1.0 vs. Chicago Bears, Sep 27, 2020

...3 more at 1.0.

Passes Defensed 1 at Carolina Panthers, Oct 29, 2020

1 at Carolina Panthers, Nov 13, 2017

...1 more at 1.

Fumble Recoveries 1 vs. Oakland Raiders, Nov 05, 2017 Tackles For Loss 2 at Kansas City Chiefs, Dec 24, 2017 2 at Buffalo Bills, Dec 17, 2017

1 at Green Bay Packers, Oct 05, 2020 .7 more at 1.

	CHARL	.ES HA	\RRI	S' 20	120	GX	G R	EGI	JLA	R S	ΕA	\5(IN	S 1	TATI:	STIC	5	(F	AL	CC	IN	S)	
				T	ACKL	ES			INT	ERCE	PTI	ONS	5	FUI	MBLES		ST			MIS	С		
DATE	OPPONENT	P/S	TK S	A SK	YDS	TFL	YDS (QBH	NO Y	/DS	LG	TD	PD	FF	R YDS	TK S	Α	FF	FR	S	Α	W/L	SCORE
09/13	Seahawks								ONI	NAC	TIV	E LIS	ST									L	25-38
09/20	at Cowboys								ONI	NAC	TIV	E LIS	ST									L	39-40
09/27	Bears	Р	2 1	1 1.0	3.0	1	3	1	0	0	0	0	0	0	0 0	0.0	0	0	0	0	0	L	26-30
10/05	at Packers	Р	2 2	0 1.0	12.0	1	12	1	0	0	0	0	0	0	0 0	0.0	0	0	0	0	0	L	16-30
10/11	Panthers	Р	3 1	2 0.0	0.0	0	0	0	0	0	0	0	0	0	0 0	0.0	0	0	0	0	0	L	16-23
10/18	at Vikings	S	10	1 0.0	0.0	0	0	0	0	0	0	0	0	0	0 0	0.0	0	0	0	0	0	W	40-23
10/25	Lions	Р	10	1 0.0	0.0	0	0	0	0	0	0	0	0	0	0 0	0.0	0	0	0	0	0	L	22-23
10/29	at Panthers	Р	0 0	0.0	0.0	0	0	0	0	0	0	0	1	0	0 0	0.0	0	0	0	0	0	W	25-17
11/08	Broncos	Р	0 0	0.0	0.0	0	0	1	0	0	0	0	0	0	0 0	0.0	0	0	0	0	0	W	34-27
2020 T	OTALS	7-1	9 4	5 2.0	15.0	2	15	3	0	0	0	0	1	0	0 0	0 0	0	0	0	0	0	3-6	

	CHARL	ES HA	RRI	S' :	201	19 (XC	R	EGU	LAF	ł SI	A	50	N	SI	Αī	1151	IIC	S (DL	PH	IIN	IS)	
					TA	ACKL	ES			INT	ERCI	PTI	ON:	S	FU	MBI	LES		ST			MIS	C		
DATE	OPPONENT	P/S	TK S	A	SK	YDS	TFL	YDS	QBH	NO	YDS	LG	TD	PD	FF	FR	YDS	TK :	S A	FF	FR	S	Α	W/L	SCORE
09/08	Ravens	S	2 '	1 1	0.0	0.0	0	0	0	0	0	0	0	0	0	0	0	0 (0 0	0	0	0	0	L	10-59
09/15	Patriots	S	3 .	1 2	0.0	0.0	0	0	0	0	0	0	0	0	0	0	0	0 (0 0	0	0	0	0	L	0-43
09/22	at Cowboys	S	1 0) 1	0.0	0.0	0	0	2	0	0	0	0	0	0	0	0	0 (0 0	0	0	0	0	L	6-31
09/29	Chargers	P	2 '	1 1	0.0	0.0	1	1	0	0	0	0	0	0	0	0	0	0 (0 0	0	0	0	0	L	10-30
10/13	Washington	Р	0 0	0 (0.0	0.0	0	0	0	0	0	0	0	0	0	0	0	0 (0 0	0	0	0	0	L	16-17
10/20	at Bills	S	2 2	2 0	0.0	0.0	0	0	0	0	0	0	0	0	0	0	0	0 (0 0	0	0	0	0	L	21-31
10/28	at Steelers	P	0 0	0 (0.0	0.0	0	0	0	0	0	0	0	0	0	0	0	0 (0 0	0	0	0	0	L	14-27
11/03	Jets	P	3 .	1 2	0.0	0.0	1	3	1	0	0	0	0	0	0	0	0	0 (0 0	0	0	0	0	W	26-18
11/10	at Colts	P	4 3	3 1	0.0	0.0	1	3	0	0	0	0	0	0	0	0	0	0 (0 0	0	0	0	0	W	16-12
11/17	Bills	P	0 0	0 (0.0	0.0	0	0	0	0	0	0	0	0	0	0	0	0 (0 0	0	0	0	0	L	20-37
11/24	at Browns	Р	3 .	1 2	0.5	3.5	0	0	1	0	0	0	0	0	0	0	0	0 (0 0	0	0	0	0	L	24-41
12/01	Eagles	P	2 '	1 1	0.0	0.0	0	0	1	0	0	0	0	0	0	0	0	0 (0 0	0	0	0	0	W	37-31
12/08	at Jets	S	1 0) 1	0.0	0.0	0	0	1	0	0	0	0	0	0	0	0	0 (0 0	0	0	0	0	L	21-22
12/15	at Giants										INAC	TIV	Ε											L	20-36
12/22	Bengals										INAC	TIV	Ε											W	38-35+
12/29	at Patriots	Р	0 0	0 (0.0	0.0	0	0	0	0	0	0	0	0	0	0	0	0 (0 0	0	0	0	0	W	27-24
2019 T	OTALS	14-5	23 1	1 12	0.5	3.5	3	7	6	0	0	0	0	0	0	0	0	0 (0 0	0	0	0	0	5-11	

^{+ -} Overtime

CHARLES HARRIS' 2018 GXG REGULAR SEASON STATISTICS (DOLPHINS)

				T.	ACKLI	ES			INT	ERCE	PTI	ON:	5	FU	MBL	ES		ST			MIS	C		
DATE	OPPONENT	P/S	TK S	A SK	YDS [*]	TFL `	YDS C	QBH	NO '	YDS	LG	TD	PD	FF	FR Y	'DS	TK S	Α	FF	FR	S	Α	W/L	SCORE
09/09	Titans	Р	1 0	1 0.0	0.0	0	0	1	0	0	0	0	0	0	0	0	0 0	0	0	0	0	0	W	27-20
09/16	at Jets	P	0 0	0.0	0.0	0	0	0	0	0	0	0	0	0	0	0	0 0	0	0	0	0	0	W	20-12
09/23	Raiders	Р	3 0	3 0.0	0.0	0	0	0	0	0	0	0	0	0	0	0	0 0	0	0	0	0	0	W	28-20
09/30	at Patriots	P	4 1	3 0.0	0.0	1	4	0	0	0	0	0	0	0	0	0	0 0	0	0	0	0	0	L	7-38
10/07	at Bengals	S	3 2	1 0.0	0.0	0	0	1	0	0	0	0	0	0	0	0	0 0	0	0	0	0	0	L	17-27
10/14	Bears									INAC	CTIV	Έ											W	31-28+
10/21	Lions									INAC	CTIV	Έ											L	21-32
10/25	at Texans									INAC	CTIV	Έ											L	23-42
11/04	Jets									INAC	CTIV	Έ											W	13-6
11/11	at Packers									INAC	CTIV	Έ											L	12-31
11/25	at Colts	P	0 0	0.0	0.0	0	0	0	0	0	0	0	0	0	0	0	0 0	0	0	0	0	0	L	24-27
12/02	Bills	P	1 1	0.0	0.0	0	0	1	0	0	0	0	0	0	0	0	0 0	0	0	0	0	0	W	21-17
12/09	Patriots	Р	2 0	2 0.0	0.0	0	0	0	0	0	0	0	0	0	0	0	0 0	0	0	0	0	0	W	34-33
12/16	at Vikings	P	2 2	0.0	0.0	0	0	0	0	0	0	0	0	0	0	0	0 0	0	0	0	0	0	L	17-41
12/23	Jaguars	Р	1 1	0 1.0	2.0	1	2	2	0	0	0	0	0	0	0	0	0 0	0	0	0	0	0	L	7-17
12/30	at Bills	P	2 1	1 0.0	0.0	0	0	0	0	0	0	0	0	0	0	0	0 0	0	0	0	0	0	L	17-42
2018 T	OTAIS	11-1	10 0	11 1 0	2.0	2	6	5	0	0	0	٥	Λ	Λ	٥	٥	0.0	Λ.	0	Λ	0	Λ	7-9	

+ - Overtime

CHARLES HARRIS' 2017 GXG REGULAR SEASON STATISTICS	

				Т	ACKL	-ς			INT	ERCE	PTI	ON		FLII	MBLES		ST			MIS			
DATE	ODDONENT	D. (C					VDC C	SBI I								71/						1477	CCORE
DATE	OPPONENT	P/S	TK	S A SK	YDS	IFL	YDS C	∫RH	NO Y	צטי	LG	יטו	עץ	FF	R YDS	IK	. 5 A	FF.	FK	S	Α	W/L	SCORE
11/19	Buccaneers	P	1	0 1 0.0	0.0	0	0	1	0	0	0	0	0	0	0 0	0	0 0	0	0	0	0	L	20-30
09/17	at Chargers	Р	1	1 0 0.0	0.0	0	0	1	0	0	0	0	0	0	0 0	0	0 0	0	0	0	0	W	19-17
09/24	at Jets	Р	1	0 1 0.0	0.0	0	0	0	0	0	0	0	0	0	0 0	0	0 0	0	0	0	0	L	6-20
10/01	Saints	Р	1	1 0 0.0	0.0	0	0	1	0	0	0	0	0	0	0 0	0	0 0	0	0	0	0	L	0-20
10/08	Titans	P	1	1 0 1.0	8.0	1	8	2	0	0	0	0	1	0	0 0	0	0 0	0	0	0	0	W	16-10
10/15	at Falcons	Р	0	0 0 0.0	0.0	0	0	1	0	0	0	0	0	0	0 0	0	0 0	0	0	0	0	W	20-17
10/22	Jets	P	3	3 0 0.0	0.0	0	0	0	0	0	0	0	0	0	0 0	0	0 0	0	0	0	0	W	31-28
10/26	at Ravens	S	1	1 0 0.0	0.0	0	0	1	0	0	0	0	0	0	0 0	0	0 0	0	0	0	0	L	0-40
11/05	Raiders	Р	1	1 0 0.0	0.0	0	0	0	0	0	0	0	0	0	1 0	0	0 0	0	0	0	0	L	24-27
11/13	at Panthers	P	0	0 0 0.0	0.0	0	0	0	0	0	0	0	1	0	0 0	0	0 0	0	0	0	0	L	21-45
11/26	at Patriots	Р	1	0 1 0.0	0.0	0	0	1	0	0	0	0	0	0	0 0	0	0 0	0	0	0	0	L	17-35
12/03	Broncos	P	2	2 0 0.0	0.0	0	0	0	0	0	0	0	0	0	0 0	0	0 0	0	0	0	0	W	35-9
12/11	Patriots	P	1	0 1 0.0	0.0	0	0	0	0	0	0	0	0	0	0 0	0	0 0	0	0	0	0	W	27-20
12/17	at Bills	S	3	3 0 0.0	0.0	2	0	2	0	0	0	0	0	0	0 0	0	0 0	0	0	0	0	L	16-24
12/24	at Chiefs	P	2	2 0 1.0	3.0	2	4	2	0	0	0	0	0	0	0 0	0	0 0	0	0	0	0	L	13-29
12/31	Bills	Р	0	0 0 0.0	0.0	0	0	0	0	0	0	0	0	0	0 0	0	0 0	0	0	0	0	L	16-22
2017 T	OTALS	16-2	19	15 4 2.0	11.0	5	12	12	0	0	0	0	2	0	1 0	0	0 0	0	0	0	0	6-10	



FALCONS (2020)

- » Snapped for two field successful field goals and two punts vs. Seattle in Week 1.
- Snapped for four successful field goals and three extra points vs. Dallas in Week 2.
- Contributed on special teams, snapping for three field goals and six punts vs. Chicago in Week 3.
- » Snapped for one successful field goal, one extra point and three punts vs. Green Bay in Week 4.
- Contributed on special teams and snapped for three field goals and three punts vs. Carolina in Week 5.
- » Snapped for four successful field goals and four successful extra points vs. Minnesota in Week 6.
- » Snapped for two extra point attempts and four punts vs. Detroit in Week 7.
- » Snapped for four successful field goals and one successful extra point against the Panthers in Week 8.
- Contributed on special teams and snapped for two successful field goals and four successful extra points vs. Denver in Week 9.

CAREER

- » Has played in 132 games, serving as the Falcons long snapper on placekicks and punts.
- Saw action in all 16 games as the long snapper on placekicks and punts in 2019. The Falcons converted 34of-38 field goal attempts and 29 PATs. The Falcons punted 52 times with a 42.5 average, three touchbacks and 22 punts downed inside the 20 in 16 games.
- In 2018, snapped for K Matt Bryant and P Matt Bosher on placekicks and punts. Bryant converted on a perfect 13 of his 13 field goal attempts while adding 20 PATs when Harris was snapping: Was placed on the Injured Reserve after suffering an injury during Week 12 against the Baltimore Ravens, missing the rest of season.
- » In 2017, snapped for K Matt Bryant and P Matt Bosher on placekicks and punts. Bryant has converted 34 of his 39 field goal attempts while adding 35 PATs. Bosher has punted 53 times for 2,379 yards with a 44.9-yard average (40.58 net) this season.
- » Snapped for K Matt Bryant as he became the fourth player in NFL history to hit two 50+ yard field goals in a

postseason game.

- » Snapped for K Matt Bryant and P Matt Bosher on placekicks and punts in 2016. Bryant converted 34-of-37 field goal attempts, including a 59-yard long, while adding 56 PATs and leading the league with 158 total points. Bosher punted 44 times for 2,060 yards with a 46.8 average (41.6 net) one touchback and 21 kicks downed inside the 20 in 15 games.
- Snapped for K Matt Bryant, K Shayne Graham, and P Matt Bosher on all placekicks and punts in 2015. Bryant and Graham combined to hit 25-of-31 field goals and 34-of-34 PATs. Bosher averaged 47.2 yards per punt with 24 kicks downed inside the 20.
- » Served as the Falcons long snapper on field goals, PATs, and punts in all 16 games in 2014. Snapped for K Matt Bryant who connected on 29 of 32 field goal attempts, including an NFL best seven kicks from 50-yards-orlonger.
- » Played in all 16 games in 2013. Snapped for P Matt Bosher who boasted a 46.6-yard punting average while breaking his own franchise record and ranking sixth in the NFL with a 41.1-yard net punting average. Snapped for K Matt Bryant who connected on 24 of 27 field goal attempts. Bryant's 88.9 field goal percentage was the third highest of his career and his best mark since making a career-high 93.1 percent of his kicks in 2013.
- » Played in all 16 games during his rookie season, serving as the Falcons long snapper on place kicks and punts. Snapped for K Matt Bryant who connected 33 of 38 field goal attempts (86.8 percent) in 2012, including all four of his attempts of 50 yards or longer. Also connected on all 44 of his extra point attempts and scored 143 points.

COLLEGE

- Served as Auburn's long snapper on field goals, punts and PATs for the last three seasons, including 2010 when the Tigers won the BCS National Championship.
- The Carrollton, GA native was an SEC Academic Honor Roll selection in 2008 and 2009.

PERSONAL

- A native of Carrollton, GA. Began his career at Auburn as a walk-on before earning a scholarship. Named the National Sigma Nu Athlete of the Year in 2011.
- » Majored in Political Science.

IN THE COMMUNITY

Giving Back

» The eight-year veteran has been heavily involved within the community throughout his career with the Falcons. Whether it's serving food at homeless shelters, visiting hospitals and schools or volunteering at local organizations, the Carrollton, Ga. native

is one of the most active players throughout Atlanta.

- » In 2019, Harris visited patients with neuromuscular conditions such as spinal cord and brain injuries at the Shepherd Center.
- » Prior to a Week 7 game against the Cardinals, Harris and a group of teammates visited Luke Air Force Base in Arizona where players participated in military simulations on base and took part in a meet and greet with service members.
- » Last year, Harris and a small group of teammates hosted a Thanksgiving Dinner for homeless women at the Atlanta Mission.
- » Harris also participated in First Down for Fighters, an event to honor cancer survivors and fighters for their battle and all they do to give back to their community.

TRANSACTIONS

- » Signed by the Falcons as a college free agent on April 30, 2012.
- » Signed a three-year contract extension on November 2, 2018.
- » Placed on the Injured Reserve on December 4, 2018.

		JOSH I	HARRIS' NFL REGULAR SEASON STATISTICS
DATE	TEAM	GP	
2020	Falcons	9	
2019	Falcons	16	
2018	Falcons	11	
2017	Falcons	16	
2016	Falcons	16	
2015	Falcons	16	
2014	Falcons	16	
2013	Falcons	16	
2012	Falcons	16	
NFL TC	TALS	132	

			JOSH HARRIS' NFL POSTSEASON STATISTICS
DATE	TEAM	GP	
2017	Falcons	2	
2016	Falcons	3	
2012	Falcons	2	
NFL TO	TALS	7	

		JOSH I	HARR	IS'	N	F	L RI	EGU	LAF	ł SE	ASC	IN I	DEFI	EN!	SIV	E 5	ST/	AT	ISTI	CS						
							Т	ACKL	ES			IN	ITERC	EPTI	ONS	5	FL	ΙМВ	LES			ST			MIS	5C
DATE	TEAM	GP	GS	ΤK	S	Α	TFL	YDS	SK	YDS	QBH	NO	YDS	LG	TD	PD	FF	FR	YDS	ΤK	S	Α	FF	FR	S	Α
2020	Falcons	9	0	0	0	0	0	0	0.0	0.0	0	0	0	0	0	0	0	0	0	0	0	0	0	0	0	0
2019	Falcons	16	0	0	0	0	0	0	0.0	0.0	0	0	0	0	0	0	0	0	0	2	1	1	0	0	0	0
2018	Falcons	11	0	0	0	0	0	0	0.0	0.0	0	0	0	0	0	0	0	0	0	0	0	0	0	0	0	0
2017	Falcons	16	0	0	0	0	0	0	0.0	0.0	0	0	0	0	0	0	0	0	0	2	1	1	0	0	0	0
2016	Falcons	16	0	0	0	0	0	0	0.0	0.0	0	0	0	0	0	0	0	0	0	3	3	0	0	0	0	0
2015	Falcons	16	0	0	0	0	0	0	0.0	0.0	0	0	0	0	0	0	0	0	0	3	3	0	0	0	0	0
2014	Falcons	16	0	0	0	0	0	0	0.0	0.0	0	0	0	0	0	0	0	0	0	5	3	2	0	0	0	0
2013	Falcons	16	0	0	0	0	0	0	0.0	0.0	0	0	0	0	0	0	0	0	0	2	0	2	0	0	0	0
2012	Falcons	16	0	0	0	0	0	0	0.0	0.0	0	0	0	0	0	0	0	0	0	3	3	0	0	0	0	0
NFL TC	TALS	132	0	0	0	0	0	0	0.0	0.0	0	0	0	0	0	0	0	0	0	20	14	6	0	0	0	0

		Jos	н на	RR	IS	' 1	NFL	PO!	STS	EAS	ON	DE	FEN	SI\	IE S	ST <i>I</i>	١TI	S	rics							
							Т	ACKL	ES			IN	ITERC	EPT	ION:	5	FL	JMB	LES			ST			MI	SC
DATE	TEAM	GP	GS	TK	S	Α	TFL	YDS	SK	YDS	QBH	NO	YDS	LG	TD	PD	FF	FR	YDS	ΤK	S	Α	FF	FR	S	Α
2017	Falcons	2	0	0	0	0	0	0	0.0	0.0	0	0	0	0	0	0	0	0	0	0	0	0	0	0	0	0
2016	Falcons	3	0	0	0	0	0	0	0.0	0.0	0	0	0	0	0	0	0	0	0	0	0	0	0	0	0	0
2012	Falcons	2	0	0	0	0	0	0	0.0	0.0	0	0	0	0	0	0	0	0	0	0	0	0	0	0	0	0
NFL TC	TALS	7	0	0	0	0	0	0	0.0	0.0	0	0	0	0	0	0	0	0	0	0	0	0	0	0	0	0

JOSH HARRIS' 2020 GXG REGULAR SEASON STATISTICS (FALCONS) DATE OPPONENT W/L SCORE 09/13 Seahawks L 25-38 09/20 at Cowboys Р 39-40 L 09/27 Bears Р 26-30 L 10/05 at Packers Р 16-30 L Р 10/11 Panthers L 16-23 10/18 at Vikings Р W 40-23 Р 22-23 10/25 Lions L 10/29 at Panthers Ρ W 25-17 11/08 Broncos Ρ W 34-27 2020 TOTALS 3-6

	JOSH	HAR	RIS' 2019 GXG REGULAR SEASON STATISTICS (FALCONS)	
DATE	OPPONENT			W/L	SCO
09/08	at Vikings	Р		L	12-2
09/15	Eagles	Р		W	24-2
09/22	at Colts	Р		L	24-2
09/29	Titans	Р		L	10-24
10/06	at Texans	Р		L	32-53
10/13	at Cardinals	Р		L	33-34
10/20	Rams	Р		L	10-37
10/27	Seahawks	Р		L	20-27
11/10	at Saints	Р		W	26-9
11/17	at Panthers	Р		W	29-3
11/24	Buccaneers	Р		L	22-35
11/28	Saints	Р		L	18-26
12/08	Panthers	Р		W	40-20
12/15	at 49ers	Р		W	29-22
12/22	Jaguars	Р		W	24-12
12/29	at Buccaneers	Р		W	28-22
2019 TO	OTALS	16		7-9	
+ - Overt	ime				

	JOSH	HAR	RIS' 2018 GXG REGULAR SEASON STATISTICS (FALCONS)		
DATE	OPPONENT			W/L	SCORE
09/06	at Eagles		INACTIVE	L	12-18
09/16	Panthers	Р		W	31-24
09/23	Saints	Р		L	37-43+
09/30	Bengals	P		L	36-37
10/07	at Steelers	Р		L	17-41
10/14	Buccaneers	Р		W	34-29
10/22	Giants	P		W	23-20
11/04	at Washington	Р		W	38-14
11/11	at Browns	P		L	16-28
11/18	Cowboys	Р		L	19-22
11/22	at Saints	P		L	17-31
12/02	Ravens	P		L	16-26
12/09	at Packers		INJURED RESERVE	L	20-34
12/16	Cardinals		INJURED RESERVE	W	40-14
12/23	at Panthers		INJURED RESERVE	W	24-10
12/30	at Buccaneers		INJURED RESERVE	W	34-32
2018 T	OTALS	11		7-9	
+ - Overf	time				

JOSH HARRIS' 2017 GXG REGULAR SEASON STATISTICS (FALCONS) DATE OPPONENT W/L SCORE 09/10 at Bears 23-17 09/17 Packers Р W 34-23 Р 09/24 at Lions W 30-26 10/01 Bills Р 17-23 L Р 10/15 Dolphins L 17-20 10/22 at Patriots Р L 7-23 Р 25-20 10/29 at Jets W 17-20 11/05 at Panthers Ρ L 11/12 Cowboys Р W 27-7 11/20 at Seahawks Р W 34-31 11/26 Buccaneers Р w 34-20 Р 9-14 12/03 Vikings L 12/07 Saints Р W 20-17 12/18 at Buccaneers Р W 24-21 Р 12/24 at Saints L 13-23 Р 12/31 Panthers W 22-10

	JOSH	HAR	RIS' 2016	GXG	REGULAF	SEASON	STAT	ISTICS (F	ALCONS		
DATE	OPPONENT									W/L	SCORE
09/11	Buccaneers	Р								L	24-31
09/18	at Raiders	Р								W	35-28
09/26	at Saints	Р								W	45-32
10/02	Panthers	Р								W	48-33
10/09	at Broncos	Р								W	23-16
10/16	at Seahawks	Р								L	24-26
10/23	Chargers	Р								L	30-33+
10/30	Packers	Р								W	33-32
11/03	at Buccaneers	Р								W	43-28
11/13	at Eagles	Р								L	15-24
11/27	Cardinals	Р								W	38-19
12/04	Chiefs	Р								L	28-29
12/11	at Rams	Р								W	42-14
12/18	49ers	Р								W	41-13
12/24	at Panthers	Р								W	33-16
01/01	Saints	Р								W	38-32
2016 T	OTALS	16								11-5	

^{+ -} Overtime

2017 TOTALS

16

	JOSH	HAR	RIS' 2015 GXG REGULAR SEASON STATISTICS (FALCONS)		
DATE	OPPONENT			W/L	SCORE
09/14	Eagles	Р		W	26-24
09/20	at Giants	Р		W	24-20
09/27	at Cowboys	Р		W	39-28
10/04	Texans	Р		W	48-21
10/11	Washington	P		W	25-19+
10/15	at Saints	Р		L	21-31
10/25	at Titans	P		W	10-7
11/01	Buccaneers	Р		L	20-23+
11/08	at 49ers	P		L	16-17
11/22	Colts	Р		L	21-24
11/29	Vikings	Р		L	10-20
12/06	at Buccaneers	Р		L	19-23
12/13	at Panthers	Р		L	0-38
12/20	at Jaguars	Р		W	23-17
12/27	Panthers	Р		W	20-13
01/03	Saints	Р		L	17-20
2015 T	OTALS	16		8-8	

^{+ -} Overtime

10-6

JOSH HARRIS' 2014 GXG REGULAR SEASON STATISTICS (FALCONS) DATE OPPONENT W/L SCORE 09/07 Saints 37-34+ 09/14 at Bengals Р 10-24 L 09/18 Buccaneers Р W 56-14 09/28 at Vikings Р L 28-41 10/05 at Giants Р L 20-30 10/12 Bears Р 13-27 L 10/19 at Ravens Р 7-29 L 21-22 10/26 Lions Ρ L 11/09 at Buccaneers Ρ W 27-17 11/16 at Panthers Р W 19-17 11/23 Browns Р ī 24-26 Р 11/30 Cardinals W 29-18 37-43 12/08 at Packers Р L 12/14 Steelers Р L 20-27 Р 12/21 at Saints W 30-14 Р L 3-34 12/28 Panthers

2014 TOT	ALS
+ - Overtime	à

16

	JOSH	HAR	RIS' 2013 GXG REGULAR SEASON STATISTICS (FALCONS		
DATE	OPPONENT			W/L	SCORE
09/08	at Saints	Р		L	17-23
09/15	Rams	Р		W	31-24
09/22	at Dolphins	Р		L	23-27
09/29	Patriots	Р		L	23-30
10/07	Jets	Р		L	28-30
10/20	Buccaneers	Р		W	31-23
10/27	at Cardinals	Р		L	13-27
11/03	at Panthers	Р		L	10-34
11/10	Seahawks	Р		L	10-33
11/17	at Buccaneers	Р		L	28-41
11/21	Saints	P		L	13-17
12/01	at Bills	Р		W	34-31+
12/08	at Packers	Р		L	21-22
12/15	Washington	Р		W	27-26
12/23	at 49ers	Р		L	24-34
12/29	Panthers	Р		L	20-21
2013 T	OTALS	16		4-12	

^{+ -} Overtime

	JOSH	HAR	RIS' 2012 GXG REGULAR SEASON STATISTICS (FALCONS		
DATE	OPPONENT			W/L	SCORE
09/09	at Chiefs	Р		W	40-24
09/17	Broncos	Р		W	27-21
09/23	at Chargers	Р		W	27-3
09/30	Panthers	Р		W	30-28
10/07	at Washington	Р		W	24-17
10/14	Raiders	Р		W	23-20
10/28	at Eagles	Р		W	30-17
11/04	Cowboys	Р		W	19-13
11/11	at Saints	Р		L	27-31
11/18	Cardinals	Р		W	23-19
11/25	at Buccaneers	Р		W	24-23
11/29	Saints	Р		W	23-13
12/09	at Panthers	Р		L	20-30
12/16	Giants	Р		W	34-0
12/22	at Lions	Р		W	31-18
12/30	Buccaneers	Р		L	17-22
2012 T	OTALS	16		13-3	

6-10

	JOSH HARRIS' 2017 GXG POSTSEASON STATISTICS (FALCONS)												
DATE	OPPONENT			W/L	SCORE								
01/06	at Rams	Р		W	26-13								
01/13	at Eagles	Р		L	10-15								
2017 T	OTALS	2		1-1									

JOSH HARRIS' 2016 GXG POSTSEASON STATISTICS (FALCONS)												
DATE	OPPONENT			W/L	SCORE							
01/14	Seahawks	Р		W	36-20							
01/22	Packers	Р		W	44-21							
02/05	Patriots	Р		L	28-34+							
2016 T		3		2-1								

	O١		

	JOSH HARRIS' 2012 GXG POSTSEASON STATISTICS (FALCONS)													
DATE	OPPONENT			W/L	SCORE									
01/13	Seahawks	P		W	30-28									
01/20	49ers	Р		L	24-28									
2012 T	OTALS	2		1-1										



JAYLINN HAWKINS

Safety

BIRTHDATE **08/25/97**

неібнт **6'1"** WEIGHT 208 LBS NFL EXP. **Rookie**

219 all-purpose yards.

ACQUIRED **D4b '20**

HOMETOWN

BUENA PARK, CALIF.

COLLEGE

CALIFORNIA » In three seasons, he recorded 158 tackles, 9.5 tackles for

loss, 2.0 sacks, 10 interceptions that he returned for 90

yards, seven pass breakups, 17 passes defended, three

» Registered career highs of 56 tackles, 4.5 tackles for loss, 2.0 sacks (-6 yards), two forced fumbles and 47 kick

forced fumbles and nine kick returns for 129 yards to total

return yards in a career-high-tying 13 games and a career-

FALCONS (2020)

- » Recorded one special teams tackle in his NFL debut vs. Seattle in Week 1.
- Contributed on defense and special teams vs. Dallas in Week 2.
- Made first-career start at safety and notched two total tackles (one solo) and one special teams tackle vs. Chicago in Week 3.
- Tallied four total tackles (two solo) and one special teams tackle vs. Green Bay in Week 4.
- » Inactive Weeks 5-7.
- Contributed on special teams in Weeks 8-9.

high 13 starts as a senior. **PERSONAL**

- » His uncle, Jeremiah Hawkins, is a senior wide receiver at Cal in 2020 and was his prep football teammate at Buena Park High School.
- » He graduated from Cal in December of 2019 with a bachelor's degree in American studies.

COLLEGE

TRANSACTIONS

Selected by the Atlanta Falcons in the fourth round (134th overall) of the 2020 NFL Draft.

JAYLINN HAWKINS' NFL REGULAR SEASON DEFENSIVE STATISTICS

TACKLES									INTERCEPTIONS				FL	JME	LES	ST					MIS	C				
DATE	TEAM	GP	GS	TK	S	Α	TFL	YDS	SK	YDS	QBH	NO	YDS	LG	TD	PD	FF	FR	YDS	TK	S	Α	FF	FR	S	Α
2020	Falcons	6	2	6	3	3	0	0	0.0	0.0	0	0	0	0	0	0	0	0	0	5	4	1	0	0	0	0
NFL TO	OTALS	6	2	6	3	3	0	0	0.0	0.0	0	0	0	0	0	0	0	0	0	5	4	1	0	0	0	0

JAYLINN HAWKINS' SINGLE-GAME HIGHS: DEFENSIVE

Total Tackles 4 at Green Bay Packers, Oct 05, 2020

2 vs. Chicago Bears, Sep 27, 2020

Special Teams Tackles 2 at Carolina Panthers, Oct 29, 2020 1 at Green Bay Packers, Oct 05, 2020 1 vs. Chicago Bears, Sep 27, 2020

...1 more at 1.

JAYLINN HAWKINS' 2020 GXG REGULAR SEASON STATISTICS (FALCONS)

				7	ACK	_ES			IN.	TERCI	EPTI	ON	S	FU	MBI	LES		S٦	-		MIS	SC		
DATE	OPPONENT	P/S	TK S	A SK	YDS	TFL	YDS	QBH	NO	YDS	LG	TD	PD	FF	FR '	YDS	ΤK	S A	FF	FR	S	Α	W/L	SCORE
09/13	Seahawks	Р	0 0	0.0	0.0	0	0	0	0	0	0	0	0	0	0	0	- 1	1 0	0	0	0	0	L	25-38
09/20	at Cowboys	Р	0 0	0.0	0.0	0	0	0	0	0	0	0	0	0	0	0	0	0 0	0	0	0	0	L	39-40
09/27	Bears	S	2 1	1 0.0	0.0	0	0	0	0	0	0	0	0	0	0	0	1	1 0	0	0	0	0	L	26-30
10/05	at Packers	S	4 2	2 0.0	0.0	0	0	0	0	0	0	0	0	0	0	0	1	1 0	0	0	0	0	L	16-30
10/11	Panthers									INA	CTIV	/E											L	16-23
10/18	at Vikings								ON	INAC	TIV	E LI	ST										W	40-23
10/25	Lions								ON	INAC	TIV	E LI	ST										L	22-23
10/29	at Panthers	Р	0 0	0.0	0.0	0	0	0	0	0	0	0	0	0	0	0	2	1 1	0	0	0	0	W	25-17
11/08	Broncos	Р	0 0	0.0	0.0	0	0	0	0	0	0	0	0	0	0	0	0	0 0	0	0	0	0	W	34-27
2020 T	OTALS	6-2	6 3	3 0.0	0.0	0	0	0	0	0	0	0	0	0	0	0	5	4 1	0	0	0	0	3-6	



FALCONS (2020)

- Contributed on offense in NFL debut vs. Seattle in Week 1 and helped the Falcons gain 506 total net yards of offense, the most by Atlanta in a season opener since 2014.
- Contributed on offense vs. Dallas in Week 2.
- » Appeared on offense vs. Chicago in Week 3.
- » Contributed on offense and special teams in Weeks 4-5.
- » Contributed on special teams vs. Minnesota in Week 6.
- Contributed on offense and special teams vs. Detroit in Week 7.
- » Contributed on special teams in Weeks 8-9.

COLLEGE

» Became a consistent starter for the team as a redshirt

- freshman in 2017 and remained a starter through the next two seasons, playing in 38 total games for the Owls.
- 2019 Midseason First Team All-Amercian (PFF), Midseason Second Team All-American.
- 2018 American Athletic Conference Scholar-Athlete of the Year, Parliament Spirit Award for Football by Temple Athletics, Temple Owl Club Academic Award, First Team All-ECAC, American Athletic Conference All-Academic Team, Athletic Director's Honor Roll.
- » 2017 ECAC First Team All-East, President's Honor Roll .
- 2016 American Athletic Conference All-Academic Team, Athletic Director's Honor Roll.

PERSONAL

- His older brother, Thomas Hennessy, plays for the New York Jets.
- » Born in Bardonia, New York.

TRANSACTIONS

Selected by the Atlanta Falcons in the third round (78th overall) of the 2020 NFL Draft.

		MAT	r HEI	NNESSY'S NFL REGULAR SEASON STATISTICS
DATE	TEAM	GP	GS	
2020	Falcons	9	0	
NFL TO	OTALS	9	0	

	MATT	HENNE	SSY'S 2020 GXG REGULAR SEASON STATISTICS (FALCO	NS)	
DATE	OPPONENT	P/S		W/L	SC
09/13	Seahawks	Р		L	25
09/20	at Cowboys	Р		L	39
09/27	Bears	Р		L	26
10/05	at Packers	Р		L	16
10/11	Panthers	Р		L	16
10/18	at Vikings	Р		W	40
10/25	Lions	Р		L	22
10/29	at Panthers	Р		W	25
11/08	Broncos	Р		W	34
2020 T	OTALS	9-0		3-6	



BRIAN

Running Back

BIRTHDATE 11/09/95 HEIGHT **6'1**"

WEIGHT 219 LBS

NFL EXP 4 YRS

one receiving touchdown.

ACQUIRED FA '18

HOMETOWN

BELLEVILLE, ILL.

» Recorded 323 rushing yards on 78 carries (4.1 avg.) and two rushing touchdowns in 12 games with two starts in 2019. Also, had 10 receptions for 69 yards (6.9 avg.) and

Saw action in 10 games in 2018 with the Falcons

WYDMING

recording 20 carries for 157 yards, while also adding one catch for nine yards; recorded first career 100-yard rushing game during Week 16 against the Carolina

» Spent time on Cincinnati's active roster in 2017, seeing action in six games for the Bengals, tallying 11 carries for 37 yards, and adding two catches for 36 yards.

» Selected by the Falcons in the fifth round (156th overall) in

FALCONS (2020)

- Recorded 12 rushing yards on three carries (4.0 avg.) and had two receptions for eight yards vs. Seattle in Week 1.
- Had three carries for 14 yards (4.7 avg.) and two receptions for 11 yards (5.5 avg.) vs. Dallas in Week 2.
- Rushed for 58 yards on nine carries (6.4 avg.), including a 35-yard touchdown run, the longest touchdown run of his career and the longest by a Falcon since Tevin Coleman had a 43-yard touchdown in Week 15 of 2018.
- Recorded 10 rushing yards on four attempts (2.5 avg.) and had two receptions for 13 yards (6.5 avg.) vs. Green Bay in
- Tallied 39 rushing yards on six carries (6.5 avg.) and notched two receptions for 15 yards (7.5 avg.) vs. Carolina in Week 5
- Totaled 28 rushing yards on 10 carries (2.8 avg.) and had two receptions for six yards vs. Minnesota in Week 6.
- Notched three receptions for 27 yards (9.0 avg.) vs. Detroit in Week 7.

Posted 11 carries for 55 yards and two receptions for nine yards against the Panthers in Week 8.

Rushed for 24 yards on eight carries (3.0 avg.) vs. Denver in Week 9

COLLEGE

Panthers

- » Ran for 4,287 yards on 775 carries (5.5 yards per carry) with 35 touchdowns during his three seasons at Wyoming. He added 41 receptions for 403 yards and totaled at least 1,000 scrimmage yards for three years.
- Was named a finalist for the Doak Walker Award after becoming Wyoming's first 1,000-yard rusher since 2008.

CAREER

» Has seen action in a total of 38 games, making two career starts. Has recorded 165 carries for 760 yards and three touchdowns, while adding 29 receptions for 225 yards and one touchdown

PERSONAL

- A versatile athlete in high school playing on both sides of the football for Belleville West High
- His senior season, he was named an All-City running back, rushing for 778 yards on 88 carries for 15 touchdowns. Caught 10 passes for 332 yards and six receiving touchdowns
- » Majored in communications at Wyoming.

IN THE COMMUNITY

Giving Back

- Following an OTA practice in 2019, Hill and a group of teammates joined members of a local organization, Forever Family, for lunch and had discussions regarding upbringing, perseverance and other social justice issues.
- As part of the Falcons' Hometown Huddle last year, Hill visited Children's Healthcare of Atlanta Scottish Rite, where players interacted with patients and their families.

TRANSACTIONS

- Originally selected by the Atlanta Falcons in the fifth round (156th overall) in the 2017 NFL Draft.
- Waived by the Falcons on October 14, 2017, and was re-signed to the practice squad.
- Signed to the Cincinnati Bengals practice squad on November 14, 2017.
- Signed to the Atlanta Falcons practice squad on September 3, 2018. Promoted to the Falcons active roster on September 11, 2018.

RE	GULAR	SEAS	ON COMPARIS	SON: RUSHIN	G - NEW ORL	EANS SAINT!	5
DATE OPP	W/L	GP/GS	CAR	YDS.	AVG.	TD	LG
11/10/19 ATL @ NO	W	Р	20	61	3.1	0	15
11/28/19 ATL vs. NO) L	Р	4	13	3.3	0	8
TOTALS	1/1	2/0	24	74	3.1	0	15

REGULAR !	SEAS	ON C	DMPA	RISOI	N: REC	EIVII	NG/A	USHI	NG - N	IEW O	RLEA	NS S	AINTS	
						REC	EIVING							
DATE OPP	W/L	GP/GS	NO.	YDS.	AVG.	LG	TD	NO.	YDS.	AVG.	LG	TD	TGTS	YAC
11/10/19 ATL @ NO	W	Р	20	61	3.1	15	0	1	10	10.0	10t	1	2	8
11/28/19 ATL vs. NO	L	Р	4	13	3.3	8	0	3	24	8.0	12	0	3	20
TOTALS	1/1	2/0	24	74	6.4	15	0	4	34	8.5	12	1	5	28

	BRI	AN HILL'	S NFL	. REGU	LAR SE	ASON F	RUSHII	NG/RI	ECEIVII	NG STA	TISTIC	5	
					RU:	SHING				REC	EIVING		
DATE	TEAM	GP	GS	NO.	YDS.	AVG.	LG	TD	NO.	YDS.	AVG.	LG	TD
2020	Falcons	9	0	56	243	4.3	35t	1	16	111	6.9	22	0
2019	Falcons	12	2	78	323	4.1	27	2	10	69	6.9	12	1
2018	Falcons	10	0	20	157	7.9	60	0	1	9	9.0	9	0
2017	Bengals	6	0	11	37	3.4	11	0	2	36	18.0	34	0
					Went from	m Atlanta t	Cincinn	ati.					
2017	Falcons	1	0	0	0	0.0	0	0	0	0	0.0	0	0
2017	TOTAL	7	0	11	37	3.4	11	0	2	36	18.0	34	0
NFL TO	TALS	38	2	165	760	4.6	60	3	29	225	7.8	34	1

		BRIAN I	IILL'S N	FL REGI	JLAR 9	SEASO	N RETL	JRN S1	TATISTI	cs		
			KICKOF	RETURNS				PUNT RETU	JRNS			
DATE	TEAM	RET.	YDS.	AVG.	LG	TD	NO.	FC	YDS.	AVG.	LG	TD
2020	Falcons	0	0	0.0	0	0	0	0	0	0.0	0	0
2019	Falcons	0	0	0.0	0	0	0	0	0	0.0	0	0
2018	Falcons	1	16	16.0	16	0	0	0	0	0.0	0	0
2017	Bengals	0	0	0.0	0	0	0	0	0	0.0	0	0
				Went f	rom Atlar	nta to Cin	cinnati.					
2017	Falcons	0	0	0.0	0	0	0	0	0	0.0	0	0
2017	TOTAL	0	0	0.0	0	0	0	0	0	0.0	0	0
NFL TO	TALS	1	16	16.0	16	0	0	0	0	0.0	0	0

RRIAN HILL'S SINGLE-GAME HIGHS: RUSHING/RECEIVING

Rush Attempts 20 at New Orleans Saints, Nov 10, 2019 15 at Carolina Panthers, Nov 17, 2019 11 at Carolina Panthers, Oct 29, 2020 **Rushing Yards** 115 at Carolina Panthers, Dec 23, 2018 66 vs. Jacksonville Jaguars, Dec 22, 2019 62 vs. Carolina Panthers, Dec 08, 2019 **Longest Runs** 60 at Carolina Panthers, Dec 23, 2018 35t vs. Chicago Bears, Sep 27, 2020 27 vs. Carolina Panthers, Dec 08, 2019 1 vs. Chicago Bears, Sep 27, 2020 **Rushing TDs**

1 vs. Carolina Panthers, Dec 08, 2019 ...1 more at 1.

3 vs. Detroit Lions, Oct 25, 2020 Receptions 3 vs. New Orleans Saints, Nov 28, 2019

...1 more at 3.

Receiving Yards 34 vs. Detroit Lions, Dec 24, 2017 27 vs. Detroit Lions, Oct 25, 2020 24 vs. New Orleans Saints, Nov 28, 2019

Longest Receptions 34 vs. Detroit Lions, Dec 24, 2017 22 vs. Chicago Bears, Sep 27, 2020 12 vs. New Orleans Saints, Nov 28, 2019

...1 more at 12.

Receiving TDs 1 at New Orleans Saints, Nov 10, 2019

115 at Carolina Panthers, Dec 23, 2018 All-purpose vards

71 at New Orleans Saints, Nov 10, 2019 Kickoff Returns 1 at Cleveland Browns, Nov 11, 2018 Kickoff Return Yards 16 at Cleveland Browns, Nov 11, 2018 Longest Kickoff Return 16 at Cleveland Browns, Nov 11, 2018 Special Teams Tackles 2 at Baltimore Ravens, Dec 31, 2017

1 vs. New Orleans Saints, Nov 28, 2019 1 vs. Detroit Lions, Dec 24, 2017

80 vs. Chicago Bears, Sep 27, 2020

Miscellaneous Tackles 1 vs. New Orleans Saints, Nov 28, 2019 Most TDs 1 vs. Chicago Bears, Sep 27, 2020

1 vs. Carolina Panthers, Dec 08, 2019

...2 more at 1.

	BRIAN	N HILL'S 100-YAF	RD RUSHING O	AMES (1): REG	ULAR SEASOI	N
DATE	TEAM	ATT.	YDS.	AVG.	LG	TD
12/23/18	8 at Panthers	8	115	14.4	60	0

	BRI	AN HIL	.L'S 20:	20 GX	G REGL	JLAR	SEAS	ON S1	TATIST	ICS (F	ALCO	INS)		
				RU:	SHING				REC	EIVING				
DATE	OPPONENT	P/S	NO.	YDS.	AVG.	LG	TD	NO.	YDS.	AVG.	LG	TD	W/L	SCORE
09/13	Seahawks	Р	3	12	4.0	10	0	2	8	4.0	4	0	L	25-38
09/20	at Cowboys	Р	3	14	4.7	10	0	2	11	5.5	7	0	L	39-40
09/27	Bears	Р	9	58	6.4	35t	1	1	22	22.0	22	0	L	26-30
10/05	at Packers	Р	4	10	2.5	6	0	2	13	6.5	9	0	L	16-30
10/11	Panthers	Р	6	39	6.5	11	0	2	15	7.5	9	0	L	16-23
10/18	at Vikings	Р	10	28	2.8	9	0	2	6	3.0	3	0	W	40-23
10/25	Lions	Р	2	3	1.5	2	0	3	27	9.0	11	0	L	22-23
10/29	at Panthers	P	11	55	5.0	14	0	2	9	4.5	9	0	W	25-17
11/08	Broncos	Р	8	24	3.0	8	0	0	0	0.0	0	0	W	34-27
2020 T	OTALS	9-0	56	243	4.3	35t	1	16	111	6.9	22	0	3-6	

	BRIA	N HII	LL'S 20	19 GXC	REGU	ILAR	SEASI	JN ST	ATIST	ICS (F	ALCO	NS)		
				RU:	SHING				REC	EIVING				
DATE	OPPONENT	P/S	NO.	YDS.	AVG.	LG	TD	NO.	YDS.	AVG.	LG	TD	W/L	SCORE
09/08	at Vikings						INACTI	/E					L	12-28
09/15	Eagles						INACTI\	/E					W	24-20
09/22	at Colts						INACTI\	/E					L	24-27
09/29	Titans	Р	0	0	0.0	0	0	0	0	0.0	0	0	L	10-24
10/06	at Texans	Р	0	0	0.0	0	0	0	0	0.0	0	0	L	32-53
10/13	at Cardinals						INACTI\	/E					L	33-34
10/20	Rams	Р	5	11	2.2	5	0	2	14	7.0	12	0	L	10-37
10/27	Seahawks	Р	3	29	9.7	23t	1	0	0	0.0	0	0	L	20-27
11/10	at Saints	Р	20	61	3.1	15	0	1	10	10.0	10t	1	W	26-9
11/17	at Panthers	S	15	30	2.0	11	0	1	8	8.0	8	0	W	29-3
11/24	Buccaneers	S	9	14	1.6	5	0	3	13	4.3	7	0	L	22-35
11/28	Saints	Р	4	13	3.3	8	0	3	24	8.0	12	0	L	18-26
12/08	Panthers	Р	9	62	6.9	27	1	0	0	0.0	0	0	W	40-20
12/15	at 49ers	Р	1	16	16.0	16	0	0	0	0.0	0	0	W	29-22
12/22	Jaguars	Р	7	66	9.4	18	0	0	0	0.0	0	0	W	24-12
12/29	at Buccaneers	Р	5	21	4.2	9	0	0	0	0.0	0	0	W	28-22+
2019 T	OTALS	12-2	78	323	4.1	27	2	10	69	6.9	12	1	7-9	
+ - Over	time													

BRIAN HILL'S 2018 GXG REGULAR SEASON STATISTICS (FALCONS)

				RUSHING					RECE	EIVING				
DATE	OPPONENT	P/S	NO.	YDS.	AVG.	LG	TD	NO.	YDS.	AVG.	LG	TD	W/L	SCORE
09/06	at Eagles					PR	ACTICE S	SQUAD					L	12-18
09/16	Panthers	P	0	0	0.0	0	0	0	0	0.0	0	0	W	31-24
09/23	Saints	Р	0	0	0.0	0	0	0	0	0.0	0	0	L	37-43+
09/30	Bengals	P	0	0	0.0	0	0	0	0	0.0	0	0	L	36-37
10/07	at Steelers						INACTI	VE					L	17-41
10/14	Buccaneers						INACTI	VE					W	34-29
10/22	Giants						INACTI	VE					W	23-20
11/04	at Washington						INACTI	VE					W	38-14
11/11	at Browns	P	0	0	0.0	0	0	0	0	0.0	0	0	L	16-28
11/18	Cowboys	P	0	0	0.0	0	0	0	0	0.0	0	0	L	19-22
11/22	at Saints	P	0	0	0.0	0	0	0	0	0.0	0	0	L	17-31
12/02	Ravens						INACTI	VE					L	16-26
12/09	at Packers	P	1	5	5.0	5	0	0	0	0.0	0	0	L	20-34
12/16	Cardinals	P	3	7	2.3	5	0	0	0	0.0	0	0	W	40-14
12/23	at Panthers	P	8	115	14.4	60	0	0	0	0.0	0	0	W	24-10
12/30	at Buccaneers	P	8	30	3.8	12	0	1	9	9.0	9	0	W	34-32
2018 T	OTALS	10-0	20	157	7.9	60	0	1	9	9.0	9	0	7-9	

+ - Overtime

BRIAN HILL'S 2017 GXG REGULAR SEASON STATISTICS (FALCONS/BENGALS)

				RUS	HING				RECE	IVING					
DATE	OPPONENT	P/S	NO.	YDS.	AVG.	LG	TD	NO.	YDS.	AVG.	LG	TD	W/L	SCORE	
09/10	at Bears						INACTI	VE					W	23-17	
09/17	Packers						INACTI	VE					W	34-23	
09/24	at Lions				D	ID NOT	PLAY (N	ON-INJU	IRY)				W	30-26	
10/01	Bills	P	0	0	0.0	0	0	0	0	0.0	0	0	L	17-23	
10/15	Dolphins					D	ID NOT F	PLAY					L	17-20	
					V	Vent fro	m Falcon	s to Beng	als.						
10/29	Colts					D	ID NOT F	PLAY					W	24-23	
				Went from Bengals to Falcons .											
11/05	at Panthers			DID NOT PLAY L 17-20											
11/12	Cowboys					D	ID NOT F	PLAY					W	27-7	
					V	Vent fro	m Falcon	s to Beng	als.						
11/19	at Broncos	Р	0	0	0.0	0	0	0	0	0.0	0	0	W	20-17	
11/26	Browns						INACTI	VE					W	30-16	
12/04	Steelers	P	0	0	0.0	0	0	0	0	0.0	0	0	L	20-23	
12/10	Bears	P	2	8	4.0	4	0	1	2	2.0	2	0	L	7-33	
12/17	at Vikings	Р	5	12	2.4	8	0	0	0	0.0	0	0	L	7-34	
12/24	Lions	Р	4	17	4.3	11	0	1	34	34.0	34	0	W	26-17	
12/31	at Ravens	Р	0	0	0.0	0	0	0	0	0.0	0	0	W	31-27	
2017 T	OTALS	7-0	11	37	3.4	11	0	2	36	18.0	34	0	9-6		



FALCONS (2020)

- » Had two punts for 100 yards (50.0 avg.), including a 42.5 net average and a 55-yard punt in his NFL debut vs. Seattle in Week 1.
- Punted four times for 158 yards (39.5 avg.), including one punt inside the 20-yard line vs. Dallas in Week 2.
- Had six punts for 233 yards (38.8 avg.) including a careerhigh two punts inside the 20-yard line vs. Chicago in Week 3.
- Punted three times for 122 yards (40.7 avg.) with a 37.0 net average and a long of 44 yards vs. Green Bay in Week 4.
- » Recorded a career-high 47.3 net average on three punts, including two inside the 20-yard line and a long of 52 yards vs. Carolina in Week 5.
- Punted twice for 68 yards (34.0 avg.) with a 34.0 net average, including one inside the 20-yard line vs. Minnesota in Week 6.
- » Registered four punts for 180 yards (45.0 avg.) with a 43.5 net average and a long of 47 yards vs. Detroit in Week 7.
- » Had one puint for 39 yards that landed on Carolina's 5yard line in the fourth quarter in Week 8.

Punted five times for 183 yards (36.6 avg.), including two inside the 20-yard line vs. Denver in Week 9.

COLLEGE

- Held the role as Syracuse's starting punter for all 49 games from 2016-19.
- » Ended his career No. 1 all-time at Syracuse in punting yardage (11,651), second in gross average (43.27) and second in number of punts (270). His 11,651 punting yards and 270 punts were No. 5 and No. 8, respectively, in ACC history at the conclusion of 2019.
- » Voted to seven different All-America teams in 2019 to become the second Syracuse punter to earn All-America recognition.
- » Served as Syracuse's special teams captain for three straight seasons (2017-19).
- » Three-time All-ACC performer (2016, 2018, 2019).

PERSONAL

- » Two of his siblings are collegiate swimmers.
- » Holds a bachelors degree from Syracuse University in Health and Exercise Science.

TRANSACTIONS

Selected by the Atlanta Falcons in the seventh round (228th overall) by the Atlanta Falcons.

STERLING HOFRICHTER'S NFL REGULAR SEASON PUNTING STATISTICS OPP TEAM NO YDS AVG YDS YDS AVG. ТВ IN20 LG RK 2020 Falcons 9 30 1222 40.7 8 46 1.156 38 5 9 55 Ω

STERLING HOFRICHTER'S SINGLE-GAME HIGHS: PUNTER

Punts 6 vs. Chicago Bears, Sep 27, 2020

5 vs. Denver Broncos, Nov 08, 2020 4 vs. Detroit Lions, Oct 25, 2020

...1 more at 4.

Gross Punting Yards 233 vs. Chicago Bears, Sep 27, 2020 183 vs. Denver Broncos, Nov 08, 2020

...1 more at 155.

180 vs. Detroit Lions, Oct 25, 2020 46.3 vs. Carolina Panthers, Oct 11, 2020

Net Punting Yards

Gross Punting Avg

45.0 vs. Detroit Lions, Oct 25, 2020 40.7 at Green Bay Packers, Oct 05, 2020 227 vs. Chicago Bears, Sep 27, 2020 174 vs. Detroit Lions, Oct 25, 2020 155 vs. Denver Broncos, Nov 08, 2020 Net Punting Avg 47.3 vs. Carolina Panthers, Oct 11, 2020

Inside the 20

43.5 vs. Detroit Lions, Oct 25, 2020 38.8 at Dallas Cowboys, Sep 20, 2020


Longest Punts 55 vs. Seattle Seahawks, Sep 13, 2020 52 vs. Carolina Panthers, Oct 11, 2020

47 vs. Detroit Lions, Oct 25, 2020 2 vs. Denver Broncos, Nov 08, 2020 2 vs. Carolina Panthers, Oct 11, 2020

...1 more at 2.

STERLING HOFRICHTER'S 2020 GXG REGULAR SEASON STATISTICS (FALCONS

						OPP.		NET						W/L/	
DATE	OPPONENT		NO.	YDS.	AVG.	RET.	YDS.	YDS.	AVG	TB	IN20	LG	BK	T	SCORE
09/13	Seahawks	P	2	100	50.0	1	15	85	42.5	0	0	55	0	L	25-38
09/20	at Cowboys	P	4	158	39.5	1	3	155	38.8	0	1	44	0	L	39-40
09/27	Bears	P	6	233	38.8	1	6	227	37.8	0	2	45	0	L	26-30
10/05	at Packers	P	3	122	40.7	1	11	111	37.0	0	0	44	0	L	16-30
10/11	Panthers	P	3	139	46.3	1	-3	142	47.3	0	2	52	0	L	16-23
10/18	at Vikings	Р	2	68	34.0	0	0	68	34.0	0	1	43	0	W	40-23
10/25	Lions	P	4	180	45.0	2	6	174	43.5	0	0	47	0	L	22-23
10/29	at Panthers	P	1	39	39.0	0	0	39	39.0	0	1	39	0	W	25-17
11/08	Broncos	P	5	183	36.6	1	8	155	31.0	1	2	46	0	W	34-27
2020 T	OTALS	9	30	1,222	40.7	8	46	1,156	38.5	1	9	55	0	3-6	



HAYDEN HURST

Tight End

}

BIRTHDATE **08/24/93**

HEIGHT **6'4**" WEIGHT 260 LBS NFL EXP.

3 YRS

ACQUIRED TR '20 (Bal)

HOMETOWN

JACKSONVILLE, FL

COLLEGE

SOUTH CAROLINA

FALCONS (2020)

- Totaled three receptions for 38 yards (12.7 avg.) in his Falcons debut vs. Seattle in Week 1.
- » Recorded five receptions for 72 yards (14.4 avg.) and a touchdown vs. Dallas in Week 2. His 42-yard touchdown reception is the second-longest by a tight end in the NFL this season. Additionally, he's the only tight end with multiple touchdowns of at least 40 yards since the start of the 2019 season (Week 14, 2019).
- Notched one reception for one yard and one touchdown vs. Chicago in Week 3.
- Tallied four receptions for 51 yards (12.8 avg.) vs. Green Bay in Week 4.
- » Registered two receptions for eight yards (4.0 avg.) vs. Carolina in Week 5.
- Recorded four receptions for 57 yards and a 35-yard touchdown vs. Minnesota in Week 6. Tied with Saints TE Jared Cook (three) for the most touchdown receptions of 35+ yards by a tight end since 2019.
- » Totaled six receptions for 68 yards (11.3 avg.) vs. Detroit in Week 7.
- » Posted five catches for 54 yards (10.8 avg.) against the Panthers in Week 8.
- » Recorded a career-high seven receptions for 62 yards (8.9 avg.) vs. Denver in Week 9. He became the first tight end to record at least four receptions for 50 yards in four consecutive games in 2020.

CAREER

- Has seen action in 37 games and registered a total of 80 receptions for 923 yards and six touchdowns in his career.
- » Recorded 30 receptions for 349 yards and two touchdowns in 16 games with Baltimore in 2019.

COLLEGE

- » Recorded 100 career receptions for 1282 yards and three touchdowns.
- » 2017: Team Captain, First-Team All-SEC (AP and Coaches), Mackey Award Semifinalist, Burlsworth Trophy Semifinalist, Strength & Conditioning Award, Unselfish Teammate Award, Tenacity Award, SEC Fall Academic Honor Roll, Outstanding Student-Athlete Representative.
- 3 2016: Team Captain, Co-Strength & Conditioning Award, Co-Tenacity Award - Offense, SEC Fall Academic Honor Roll.

PERSONAL

- » Majored in sport and entertainment management at the University of South Carolina.
- » A major advocate for mental health awareness; started The Hayden Hurst Family Foundation to educate and provide resources to young athletes in an effort to end the stigma surrounding mental health.
- Selected by the Pittsburgh Pirates in the 17th round of the 2012 MLB Draft. Played two seasons in the Pittsburgh Pirates organization in the rookie Gulf Coast League.

TRANSACTIONS

- » Selected by the Baltimore Ravens in the first round (25th overall) of the 2018 NFL Draft.
- Acquired in a trade on March 18, 2020 along with the Ravens' fourth-round pick in the 2020 draft in exchange for one of the Falcons second-round picks and their fifth-round pick.

REGU	ILAR SEASOI	N COMPAI	RISON: RE	CEIVING -	NEW OF	ILEANS !	SAINTS	
DATE OPP	W/L GP/GS	REC	YDS.	AVG.	TD	LG	TGTS	YAC
10/21/18 BLT vs. NO	L P	0	0	0	0	0	2	0
TOTALS	0/1 1/0	0	0	0	0	0	2	0

HAYDEN HURST'S NFL REGULAR SEASON RUSHING/RECEIVING STATISTICS

					RE	CEIVING				RL	ISHING		
DATE	TEAM	GP	GS	NO.	YDS.	AVG.	LG	TD	NO.	YDS.	AVG.	LG	TD
2020	Falcons	9	8	37	411	11.1	42t	3	0	0	0.0	0	0
2019	Ravens	16	4	30	349	11.6	61t	2	0	0	0.0	0	0
2018	Ravens	12	0	13	163	12.5	32	1	1	0	0.0	0	0
NFL TO	OTALS	37	12	80	923	11.5	61t	6	1	0	0.0	0	0

HAYDEN HURST'S NFL POSTSEASON RUSHING/RECEIVING STATISTICS

					RE	CEIVING				RU	JSHING		
DATE	TEAM	GP	GS	NO.	YDS.	AVG.	LG	TD	NO.	YDS.	AVG.	LG	TD
2019	Ravens	1	1	4	53	13.3	18	1	0	0	0.0	0	0
2018	Ravens	1	0	0	0	0.0	0	0	0	0	0.0	0	0
NFL TO	DTALS	2	1	4	53	13.3	18	1	0	0	0.0	0	0

HAYDEN HURST'S NFL REGULAR SEASON RETURN STATISTICS

			KICKO	FF RETURN:	S				PUNT RE	TURNS		
DATE	TEAM	RET.	YDS.	AVG.	LG	TD	NO.	FC	YDS.	AVG.	LG	TD
2020	Falcons	0	0	0.0	0	0	0	0	0	0.0	0	0
2019	Ravens	0	0	0.0	0	0	0	0	0	0.0	0	0
2018	Ravens	0	0	0.0	0	0	0	0	0	0.0	0	0
NFL TO	OTALS	0	0	0.0	0	0	0	0	0	0.0	0	0

HAYDEN HURST'S NFL POSTSEASON RETURN STATISTICS

			KICKO	FF RETURN:	S				PUNT RE	TURNS		
DATE	TEAM	RET.	YDS.	AVG.	LG	TD	NO.	FC	YDS.	AVG.	LG	TD
2019	Ravens	0	0	0.0	0	0	0	0	0	0.0	0	0
2018	Ravens	0	0	0.0	0	0	0	0	0	0.0	0	0
NFL TO	DTALS	0	0	0.0	0	0	0	0	0	0.0	0	0

HAYDEN HURST'S SINGLE-GAME HIGHS: RUSHING/RECEIVING

Rush Attempts Receptions

1 at Tennessee Titans, Oct 14, 2018 7 vs. Denver Broncos, Nov 08, 2020 6 vs. Detroit Lions, Oct 25, 2020

5 at Carolina Panthers, Oct 29, 2020

...1 more at 5.

Receiving Yards 73 at Buffalo Bills, Dec 08, 2019 72 at Dallas Cowboys, Sep 20, 2020

68 vs. Detroit Lions, Oct 25, 2020

Longest Receptions 61t at Buffalo Bills, Dec 08, 2019 42t at Dallas Cowboys, Sep 20, 2020

35t at Minnesota Vikings, Oct 18, 2020

Receiving TDs

Most TDs

1 at Minnesota Vikings, Oct 18, 2020

1 vs. Chicago Bears, Sep 27, 2020

...4 more at 1.

All-purpose yards 73 at Buffalo Bills, Dec 08, 2019

72 at Dallas Cowboys, Sep 20, 2020 68 vs. Detroit Lions, Oct 25, 2020

1 at Minnesota Vikings, Oct 18, 2020 1 vs. Chicago Bears, Sep 27, 2020

...4 more at 1.

HAYDEN HURST'S SINGLE-GAME HIGHS - POSTSEASON: RUSHING/RECEIVING

Receptions Receiving Yards

4 vs. Tennessee Titans, Jan 11, 2020 53 vs. Tennessee Titans, Jan 11, 2020 Longest Receptions 18 vs. Tennessee Titans, Jan 11, 2020 15t vs. Tennessee Titans, Jan 11, 2020

12 vs. Tennessee Titans, Jan 11, 2020

Receiving TDs Most TDs

1 vs. Tennessee Titans, Jan 11, 2020 All-purpose yards 53 vs. Tennessee Titans, Jan 11, 2020 1 vs. Tennessee Titans, Jan 11, 2020

HAYDEN HURST'S 2020 GXG REGULAR SEASON STATISTICS (FALCONS)

				REC	EIVING				RUS	SHING			
DATE	OPPONENT	P/S	NO.	YDS.	AVG.	LG	TD	NO.	YDS.	AVG.	LG	TD W/L	SCORE
09/13	Seahawks	S	3	38	12.7	27	0	0	0	0.0	0	0 L	25-38
09/20	at Cowboys	S	5	72	14.4	42t	1	0	0	0.0	0	0 L	39-40
09/27	Bears	S	1	1	1.0	1t	1	0	0	0.0	0	0 L	26-30
10/05	at Packers	P	4	51	12.8	18	0	0	0	0.0	0	0 L	16-30
10/11	Panthers	S	2	8	4.0	9	0	0	0	0.0	0	0 L	16-23
10/18	at Vikings	S	4	57	14.3	35t	1	0	0	0.0	0	0 W	40-23
10/25	Lions	S	6	68	11.3	17	0	0	0	0.0	0	0 L	22-23
10/29	at Panthers	S	5	54	10.8	18	0	0	0	0.0	0	0 W	25-17
11/08	Broncos	S	7	62	8.9	24	0	0	0	0.0	0	0 W	34-27
2020 T	OTALS	9-8	37	411	11.1	42t	3	0	0	0.0	0	0 3-6	

HAYDEN HURST'S 2019 GXG REGULAR SEASON STATISTICS (RAVENS)		

				REC	EIVING				RUS	HING				
DATE	OPPONENT	P/S	NO.	YDS.	AVG.	LG	TD	NO.	YDS.	AVG.	LG	TD	W/L	SCORE
09/08	at Dolphins	Р	3	41	13.7	23	0	0	0	0.0	0	0	W	59-10
09/15	Cardinals	Р	1	1	1.0	1t	1	0	0	0.0	0	0	W	23-17
09/22	at Chiefs	S	2	14	7.0	11	0	0	0	0.0	0	0	L	28-33
09/29	Browns	Р	2	39	19.5	29	0	0	0	0.0	0	0	L	25-40
10/06	at Steelers	Р	4	32	8.0	13	0	0	0	0.0	0	0	W	26-23+
10/13	Bengals	Р	1	4	4.0	4	0	0	0	0.0	0	0	W	23-17
10/20	at Seahawks	S	1	10	10.0	10	0	0	0	0.0	0	0	W	30-16
11/03	Patriots	Р	2	15	7.5	8	0	0	0	0.0	0	0	W	37-20
11/10	at Bengals	S	2	20	10.0	14	0	0	0	0.0	0	0	W	49-13
11/17	Texans	Р	2	16	8.0	12	0	0	0	0.0	0	0	W	41-7
11/25	at Rams	Р	0	0	0.0	0	0	0	0	0.0	0	0	W	45-6
12/01	49ers	Р	3	21	7.0	10	0	0	0	0.0	0	0	W	20-17
12/08	at Bills	Р	3	73	24.3	61t	1	0	0	0.0	0	0	W	24-17
12/12	Jets	S	1	19	19.0	19	0	0	0	0.0	0	0	W	42-21
12/22	at Browns	Р	1	9	9.0	9	0	0	0	0.0	0	0	W	31-15
12/29	Steelers	Р	2	35	17.5	20	0	0	0	0.0	0	0	W	28-10
2019 T	OTALS	16-4	30	349	11.6	61t	2	0	0	0.0	0	0	14-2	

^{+ -} Overtime

HAYDEN HURST'S 2018 GXG REGULAR SEASON STATISTICS (RAV	ENS)
--	------

				REC	EIVING				RUS	HING				
DATE	OPPONENT	P/S	NO.	YDS.	AVG.	LG	TD	NO.	YDS.	AVG.	LG	TD	W/L	SCORE
09/09	Bills						INACTI'	VE					W	47-3
09/13	at Bengals						INACTI'	VE					L	23-34
09/23	Broncos						INACTI'	VE					W	27-14
09/30	at Steelers						INACTI'	VE					W	26-14
10/07	at Browns	Р	1	7	7.0	7	0	0	0	0.0	0	0	L	9-12+
10/14	at Titans	P	0	0	0.0	0	0	1	0	0.0	0	0	W	21-0
10/21	Saints	Р	0	0	0.0	0	0	0	0	0.0	0	0	L	23-24
10/28	at Panthers	P	2	29	14.5	26t	1	0	0	0.0	0	0	L	21-36
11/04	Steelers	Р	1	21	21.0	21	0	0	0	0.0	0	0	L	16-23
11/18	Bengals	Р	0	0	0.0	0	0	0	0	0.0	0	0	W	24-21
11/25	Raiders	Р	3	25	8.3	11	0	0	0	0.0	0	0	W	34-17
12/02	at Falcons	Р	0	0	0.0	0	0	0	0	0.0	0	0	W	26-16
12/09	at Chiefs	Р	0	0	0.0	0	0	0	0	0.0	0	0	L	24-27+
12/16	Buccaneers	Р	3	20	6.7	8	0	0	0	0.0	0	0	W	20-12
12/22	at Chargers	Р	1	18	18.0	18	0	0	0	0.0	0	0	W	22-10
12/30	Browns	Р	2	43	21.5	32	0	0	0	0.0	0	0	W	26-24
2018 T	OTALS	12-0	13	163	12.5	32	1		0	0.0	0	0	10-6	

^{+ -} Overtime

HAYDEN HURST'S 2019 GXG POSTSEASON STATISTICS (RAVENS)

				REC	EIVING				RU:	SHING				
DATE	OPPONENT	P/S	NO.	YDS.	AVG.	LG	TD	NO.	YDS.	AVG.	LG	TD	W/L	SCORE
01/11	Titans	S	4	53	13.3	18	1	0	0	0.0	0	0	L	12-28
2019 T	OTALS	1-1	4	53	13.3	18	1	0	0	0.0	0	0	0-1	

HAYDEN HURST'S 2018 GXG POSTSEASON STATISTICS (RAVENS)

				RECI	EIVING				RU:	SHING			
DATE C	OPPONENT	P/S	NO.	YDS.	AVG.	LG	TD	NO.	YDS.	AVG.	LG	TD W/L	SCORE
01/06	Chargers	P	0	0	0.0	0	0	0	0	0.0	0	0 L	17-23
2018 TO	TALS	1-0	0	0	0.0	0	0	0	0	0.0	0	0 0-1	



HOMETOWN

CONYERS, GA.

» Played in 15 games, making two starts, and totaled 24 tackles (13 solo) with one sack, four tackles for loss and two quarterback hits as a rookie in 2015. Had his best game as a rookie at Tampa Bay (12/6), logging four

CLEMSON

tackles, one tackle for loss, and his first career sack. Made

his first career start at Carolina (12/13). Posted a career-

FALCONS (2020)

- » Notched four total tackles (two solo), 1.5 sacks, one tackle for loss and three quarterback hits vs. Seattle in Week 1.
- » Recorded five total tackles (one solo) and a fumble recovery vs. Dallas in Week 2.
- » Registered four total tackles (two solo), 1.0 sack, two tackles for loss and two quarterback hits vs. Chicago in Week 3.
- Tallied four total tackles (three solo) and one tackle for loss vs. Green Bay in Week 4.
- Had three total tackles and one quarterback hit vs. Carolina in Week 5.
- >> Finished with one solo tackle and two quarterback hits vs. Minnesota in Week 6. Helped limit the Vikings to 32 net rushing yards, the fewest rushing yards the Falcons have allowed in a game since Week 4 of the 2006 season.
- » Recorded two total tackles (one solo) and a season-high four quarterback hits vs. Detroit in Week 7.
- » Had fice tackles against the Panthers in Week 8.
- » Notched three total tackles (two solo), one tackle for loss and one quarterback hit vs. Denver in Week 9.

CAREER

- Has seen action in 86 games with 71 starts while totaling 280 tackles (148 solo) with 24.0 sacks, 49 tackles for loss, five forced fumbles, two fumble recoveries and 69 quarterback hits.
- Started all 16 games in 2019. Recorded 69 tackles (38 solo), 12 tackles for loss, career-high 7.5 sacks, 16 quarterback hits and two forced fumbles.
- » Selected to his first career Pro Bowl in 2019.
- Started all 16 games in 2017, tallying 56 tackles (35 solo), 15 tackles for loss, four sacks, and 13 quarterback hits. Logged two tackles and two quarterback hits in two postseason games. Finished the regular season tied with Rams DT Aaron Donalds for the league lead in tackles for loss by a defensive tackle.
- » Played in 16 games with 14 starts and totaled 47 tackles (20 solo) while adding three sacks, four tackles for loss, and one fumble recovery in 2016.
- >> Tied an NFL record with three sacks in Super Bowl LI against New England. Since sacks became an official statistic in 1982, three other players have posted three in the Super Bowl - Darnell Dockett, Kony Ealy, and Reggie White.

HONORS

» Pro Bowl Selection (2019)

hest six tackles

- » NFC Defensive Player of the Week (Week 15, 2018)
- » Atlanta Falcons Walter Payton NFL Man of the Year Nominee (2018)

COLLEGE

- Finished his career starting 37 of the 48 games he played in and tallied 207 total tackles, 29.5 tackles for loss, 5.5 sacks, two forced fumbles and four fumble recoveries.
- In 2014, he was named a permanent co-captain and was named a third-team All-American by Athlon. He was also selected first-team All-ACC. He started all 13 games during his senior year in 2014 and recorded 73 total tackles, 10 tackles for loss, 1.5 sacks, two forced fumbles and one fumble recovery.
- » In 2013 he posted 83 tackles, 11 tackles for loss, two sacks and two fumble recoveries. He earned All-ACC honors from the media and coaches as well.
- » In 2012, he was selected as an honorable mention sophomore All-American, an honorable mention All-ACC pick and was named the co-defensive player of the year by Clemson's coaching staff.

PERSONAL

- » He attended Rockdale County High School in Conyers, GA and recorded 101 tackles, 31.5 tackles for loss and nine sacks as a senior.
- » He graduated from Clemson with a degree in Management in December 2014.

IN THE COMMUNITY

- The Conyers, Georgia native has served the Atlanta community since his rookie season in 2015. Whether it's visiting local schools and hospitals or volunteering at homeless shelters. Jarrett is heavily involved within the community.
- » In April of 2020, Jarrett began a first responders' delivery program in the City of Atlanta and Rockdale County, providing nearly 5,000 meals to first responders fighting on the front lines of the COVID-19 pandemic.
- » In part of the NFL's recent expansion to its social justice platform, Jarrett helped implement a Social Justice Committee within the Falcons. The committee, which includes other players from the Falcons, focuses on developing initiatives and strategies with the goal of getting the team more involved within the city of Atlanta.

Big Men Don't Bully

» During his rookie season in 2015, Jarret started 'Big Men Don't Bully' - an anti-bullying campaign that educates youth about the harmful effects of bullying, In 2016, Jarrett received the opportunity to speak to elected leaders at the State House of Representatives at the Georgia State Capital to advocate the campaign's anti-bullying efforts.

Honors

» Jarrett was nominated as the Falcons 2018 Walter Payton NFL Man of the Year.

TRANSACTIONS

- Selected by the Falcons in the fifth round (137th overall) of the 2015 NFL Draft.
- » Placed under franchise tag on March 4, 2019.

REGU	LAR	SEASC	ON CO	MPARI	SON:	DEFENS	SIVE -	NEW	ORLI	EANS	SAIN	TS		
			T	ACKLES								٨	ИISC	
DATE OPP	W/L	GP/GS	TOT	SOLO	ASST	SACK	YDS.	INT	TFL	PD	QBH	TD	FF	FR
10/15/15 ATL @ NO	L	Р	1	0	1	0.0	0	0	0	0	0	0	0	0
9/26/16 ATL@NO	W	S	2	2	0	0.0	0	0	0	0	0	0	0	0
1/1/17 ATL vs. NO	W	S	3	1	2	1.0	8	0	1	0	1	0	0	0
12/7/17 ATL vs. NO	W	S	2	1	1	0.0	0	0	0	0	0	0	0	0
12/24/17 ATL @ NO	L	S	5	3	2	0.0	0	0	1	0	0	0	0	0
9/23/18 ATL vs. NO	L	S	3	2	1	0.0	0	0	0	0	0	0	0	0
11/22/18 ATL @ NO	L	S	1	0	1	0.0	0	0	0	0	1	0	0	0
11/10/19 ATL@NO	W	S	3	2	1	2.5	17	0	2	0	5	0	0	0
11/28/19 ATL vs. NO	L	S	6	5	1	0.0	0	0	0	0	0	0	0	0
TOTALS	4/5	9/8	26	16	10	3.5	25	0	4	0	7	0	0	0

		GRADY	JARE	ŧΕΊ	IT'	S N	IFL	RE	GU	LAR	SEA	\S0I	N D	EFE	NS	IV	E S	T/	AT	IST	C!	5					
								TΑ	CKLE	S			IN	TERC	EPT	ION	S	FU	IMB	LES			ST			MI:	SC
DATE	TEAM	(iP G	S	ΤK	S	Α	TFL	YDS	SK	YDS	QBH	NO	YDS	LG	TD	PD	FF	FR	YDS	ΤK	S	Α	FF	FR	S	Α
2020	Falcons		9	9	32	15	17	6	27	2.5	17.0	13	0	0	0	0	0	0	1	3	0	0	0	0	0	0	0
2019	Falcons		16 1	6	69	38	31	12	62	7.5	49.0	16	0	0	0	0	0	2	0	0	0	0	0	0	0	0	0
2018	Falcons		14 1	4	52	27	25	8	38	6.0	36.0	16	0	0	0	0	0	3	0	0	0	0	0	0	0	0	О
2017	Falcons		16 1	6	55	34	21	15	64	4.0	33.0	13	0	0	0	0	0	0	0	0	0	0	0	0	0	0	О
2016	Falcons		16 1	4	48	21	27	4	21	3.0	18.0	9	0	0	0	0	0	0	1	0	0	0	0	0	0	0	0
2015	Falcons		15	2	24	13	11	4	14	1.0	5.0	2	0	0	0	0	0	0	0	0	0	0	0	0	0	0	О
NFL TC	TALS	{	6 .	1 2	280	148	132	49	226	24.0	158.0	69	0	0	0	0	0	5	2	3	0	0	0	0	0	0	0

		GRAD	Y JAF	RE	T	T'5	S NI	FL P	05	TSE	ASO	IN I	DEFI	NS	SIV	E S	TA	١TI	STI	CS						
							Т	ACKL	ES			IN	ITERC	EPT	ION:	S	FL	JMB	LES			ST			MI:	SC
DATE	TEAM	GP	GS	TK	S	Α	TFL	YDS	SK	YDS	QBH	NO	YDS	LG	TD	PD	FF	FR	YDS	ΤK	S	Α	FF	FR	S	Α
2017	Falcons	2	. 2	2	2	0	0	0	0.0	0.0	2	0	0	0	0	0	0	0	0	0	0	0	0	0	0	0
2016	Falcons	3	3	10	7	3	3	11	3.0	11.0	5	0	0	0	0	0	0	0	0	0	0	0	0	0	0	0
NFL TC	TALS	5	5	12	9	3	3	11	3.0	11.0	7	0	0	0	0	0	0	0	0	0	0	0	0	0	0	0

GRADY JARRETT'S SINGLE-GAME HIGHS: DEFENSIVE

Tackles For Loss

Total Tackles 8 vs. Seattle Seahawks, Oct 27, 2019

7 at Houston Texans, Oct 06, 2019 7 vs. Tennessee Titans, Sep 29, 2019

...5 more at 7.

Sacks 2.5 at New Orleans Saints, Nov 10, 2019

2.0 vs. Arizona Cardinals, Dec 16, 2018 2.0 vs. New York Giants, Oct 22, 2018

Forced Fumbles 2 vs. Baltimore Ravens, Dec 02, 2018

1 at Houston Texans, Oct 06, 2019 1 at Minnesota Vikings, Sep 08, 2019

GRADY JARRETT'S SINGLE-GAME HIGHS - POSTSEASON: DEFENSIVE

Total Tackles 5 vs. New England Patriots, Feb 05, 2017

4 vs. Seattle Seahawks, Jan 14, 2017 2 at Philadelphia Eagles, Jan 13, 2018

3.0 vs. New England Patriots, Feb 05, 2017 Sacks

Tackles For Loss 3 vs. New England Patriots, Feb 05, 2017

Fumble Recoveries 1 at Dallas Cowboys, Sep 20, 2020

...8 more at 2.

1 vs. Kansas City Chiefs, Dec 04, 2016

3 vs. Carolina Panthers, Dec 31, 2017

3 at New York Jets, Oct 29, 2017

2 vs. Chicago Bears, Sep 27, 2020

	GRADY	JARF	RET	T	S 20	20	GX	G R	EGU	ILA	R S	ΕA	\S0	IN	51	ATIS	iΤ	CS	(F	ΑI	.CI	ON	IS)	
					T	٩CKL	ES			INT	TERCI	PTI	ONS	5	FUN	1BLES		ST			MIS	SC		
DATE	OPPONENT	P/S	ΤK	S	A SK	YDS	TFL	YDS	QBH	NO	YDS	LG	TD F	PD	FF F	R YDS	ΤK	S A	FF	FR	S	Α	W/L	SCORE
09/13	Seahawks	S	5	2	3 1.5	11.0	1	8	3	0	0	0	0	0	0	0 0	0	0 0	0	0	0	0	L	25-38
09/20	at Cowboys	S	5	2	3 0.0	0.0	1	0	0	0	0	0	0	0	0	1 3	0	0 0	0	0	0	0	L	39-40
09/27	Bears	S	4	3	1 1.0	6.0	2	11	2	0	0	0	0	0	0	0 0	0	0 0	0	0	0	0	L	26-30
10/05	at Packers	S	4	3	1 0.0	0.0	1	3	0	0	0	0	0	0	0	0 0	0	0 0	0	0	0	0	L	16-30
10/11	Panthers	S	3	0	3 0.0	0.0	0	0	1	0	0	0	0	0	0	0 0	0	0 0	0	0	0	0	L	16-23
10/18	at Vikings	S	1	1	0.0	0.0	0	0	2	0	0	0	0	0	0	0 0	0	0 0	0	0	0	0	W	40-23
10/25	Lions	S	2	1	1 0.0	0.0	0	0	4	0	0	0	0	0	0	0 0	0	0 0	0	0	0	0	L	22-23
10/29	at Panthers	S	5	1	4 0.0	0.0	0	0	0	0	0	0	0	0	0	0 0	0	0 0	0	0	0	0	W	25-17
11/08	Broncos	S	3	2	1 0.0	0.0	1	5	1	0	0	0	0	0	0	0 0	0	0 0	0	0	0	0	W	34-27
2020 T	OTALS	9-9	32	15	17 2.5	17.0	6	27	13	0	0	0	0	0	0	1 3	0	0 0	0	0	0	0	3-6	

	GRADY	JARI	REI	U	S 20	119	GXC	RE	GU	LAI	R S	EΑ	50	N	51	ΙAΊ	ris'	TIC	5	(F	ΑL	CC	JN	S)	
					T.	ACKLI	S			INT	TERCE	PTI	ON:	S	FU	MBL	.ES		ST			MIS	SC		
DATE	OPPONENT	P/S	TK	S	A SK	YDS	TFL	YDS (QBH	NO	YDS	LG	TD	PD	FF	FR \	/DS	TK S	Α	FF	FR	S	Α	W/L	SCORE
09/08	at Vikings	S	5	3	2 1.0	1.0	1	4	1	0	0	0	0	0	1	0	0	0 0	0	0	0	0	0	L	12-28
09/15	Eagles	S	5	3	2 1.0	8.0	1	8	2	0	0	0	0	0	0	0	0	0 0	0	0	0	0	0	W	24-20
09/22	at Colts	S	2	2	0.0	0.0	2	5	0	0	0	0	0	0	0	0	0	0 0	0	0	0	0	0	L	24-27
09/29	Titans	S	7	1	6 0.0	0.0	0	0	1	0	0	0	0	0	0	0	0	0 0	0	0	0	0	0	L	10-24
10/06	at Texans	S	7	5	2 0.0	0.0	1	1	0	0	0	0	0	0	1	0	0	0 0	0	0	0	0	0	L	32-53
10/13	at Cardinals	S	6	2	4 0.0	0.0	0	0	0	0	0	0	0	0	0	0	0	0 0	0	0	0	0	0	L	33-34
10/20	Rams	S	4	3	1 0.0	0.0	0	0	1	0	0	0	0	0	0	0	0	0 0	0	0	0	0	0	L	10-37
10/27	Seahawks	S	8	3	5 1.0	9.0	1	9	2	0	0	0	0	0	0	0	0	0 0	0	0	0	0	0	L	20-27
11/10	at Saints	S	3	2	1 2.5	17.0	2	14	5	0	0	0	0	0	0	0	0	0 0	0	0	0	0	0	W	26-9
11/17	at Panthers	S	0	0	0.0	0.0	0	0	1	0	0	0	0	0	0	0	0	0 0	0	0	0	0	0	W	29-3
11/24	Buccaneers	S	2	0	2 0.0	0.0	0	0	0	0	0	0	0	0	0	0	0	0 0	0	0	0	0	0	L	22-35
11/28	Saints	S	6	5	1 0.0	0.0	0	0	0	0	0	0	0	0	0	0	0	0 0	0	0	0	0	0	L	18-26
12/08	Panthers	S	4	4	0.0	0.0	1	1	0	0	0	0	0	0	0	0	0	0 0	0	0	0	0	0	W	40-20
12/15	at 49ers	S	6	2	4 0.0	0.0	1	6	0	0	0	0	0	0	0	0	0	0 0	0	0	0	0	0	W	29-22
12/22	Jaguars	S	3	2	1 1.0	6.0	1	6	2	0	0	0	0	0	0	0	0	0 0	0	0	0	0	0	W	24-12
12/29	at Buccaneers	S	1	1	0 1.0	8.0	1	8	1	0	0	0	0	0	0	0	0	0 0	0	0	0	0	0	W	28-22+
2019 T	OTALS	16-16	69	38	31 7.5	49.0	12	62	16	0	0	0	0	0	2	0	0	0 0	0	0	0	0	0	7-9	
+ - Over	ina a																								

+ - Overtime

GRADY JARRETT'S 2018 GXG REGULAR SEASON STATISTICS (FALCONS)

					TA	CKLE	S			INT	ERCE	PTI	ON:	S	FU	MBL	ES	5	Т			MIS	C		
DATE	OPPONENT	P/S	TK	S	A SK	YDS	TFL	YDS (QBH	NO Y	/DS	LG	TD	PD	FF	FR Y	DS	TK S	ΑF	FF	R	S	Α	W/L	SCORE
09/06	at Eagles	S	5	3	2 0.0	0.0	0	0	1	0	0	0	0	0	0	0	0	0 0	0	0	0	0	0	L	12-18
09/16	Panthers	S	5	2	3 0.0	0.0	0	0	3	0	0	0	0	0	0	0	0	0 0	0	0	0	0	0	W	31-24
09/23	Saints	S	3	2	1 0.0	0.0	0	0	0	0	0	0	0	0	0	0	0	0 0	0	0	0	0	0	L	37-43+
09/30	Bengals	S	3	2	1 0.0	0.0	1	2	0	0	0	0	0	0	0	0	0	0 0	0	0	0	0	0	L	36-37
10/07	at Steelers									11	NAC ⁻	TIVE	Ξ											L	17-41
10/14	Buccaneers									11	VAC.	ΓIVE	Ξ											W	34-29
10/22	Giants	S	5	2	3 2.0	11.0	2	11	2	0	0	0	0	0	0	0	0	0 0	0	0	0	0	0	W	23-20
11/04	at Washington	S	3	1	2 1.0	9.0	1	9	1	0	0	0	0	0	0	0	0	0 0	0	0	0	0	0	W	38-14
11/11	at Browns	S	3	1	2 0.0	0.0	0	0	0	0	0	0	0	0	0	0	0	0 0	0	0	0	0	0	L	16-28
11/18	Cowboys	S	3	2	1 0.0	0.0	0	0	2	0	0	0	0	0	0	0	0	0 0	0	0	0	0	0	L	19-22
11/22	at Saints	S	1	0	1 0.0	0.0	0	0	1	0	0	0	0	0	0	0	0	0 0	0	0	0	0	0	L	17-31
12/02	Ravens	S	7	4	3 1.0	4.0	0	0	1	0	0	0	0	0	2	0	0	0 0	0	0	0	0	0	L	16-26
12/09	at Packers	S	2	2	0.0	0.0	1	2	0	0	0	0	0	0	0	0	0	0 0	0	0	0	0	0	L	20-34
12/16	Cardinals	S	7	4	3 2.0	12.0	2	12	2	0	0	0	0	0	1	0	0	0 0	0	0	0	0	0	W	40-14
12/23	at Panthers	S	3	1	2 0.0	0.0	0	0	2	0	0	0	0	0	0	0	0	0 0	0	0	0	0	0	W	24-10
12/30	at Buccaneers	S	2	1	1 0.0	0.0	1	2	1	0	0	0	0	0	0	0	0	0 0	0	0	0	0	0	W	34-32
2∩18 T	OTALS	1/1-1/	E2	27	25.60	26 N	Q	38	16	Λ	Λ	Λ	Λ	م	3	Λ	Λ	0.0	n			Λ	Λ	7_0	

^{+ -} Overtime

	GRADY	JAR	RET	T'	S 20	17 G	XC	RE	GU	LAR	S	EΑ	S 0	N	S 1	ΑT	15	TIC	S	(F	AL	CC	IN	5)	
					TA	ACKLE	S			INT	ERCE	PTI	ON:	S	FU	MBL	ES		ST			MIS	SC.		
DATE	OPPONENT	P/S	TK	S	A SK	YDS ⁻	ΓFL	YDS C	QBH	NO Y	′DS	LG	TD	PD	FF	FR Y	'DS	TK :	5 A	FF	FR	S	Α	W/L	SCORE
09/10	at Bears	S	0	0	0.0	0.0	0	0	0	0	0	0	0	0	0	0	0	0 (0	0	0	0	0	W	23-17
09/17	Packers	S	0	0	0.0	0.0	0	0	0	0	0	0	0	0	0	0	0	0 (0 (0	0	0	0	W	34-23
09/24	at Lions	S	4	4	0.0	0.0	2	2	2	0	0	0	0	0	0	0	0	0 (0 (0	0	0	0	W	30-26
10/01	Bills	S	7	4	3 0.0	0.0	2	6	0	0	0	0	0	0	0	0	0	0 (0 (0	0	0	0	L	17-23
10/15	Dolphins	S	4	1	3 0.0	0.0	0	0	0	0	0	0	0	0	0	0	0	0 (0 (0	0	0	0	L	17-20
10/22	at Patriots	S	5	4	1 0.0	0.0	0	0	0	0	0	0	0	0	0	0	0	0 (0 (0	0	0	0	L	7-23
10/29	at Jets	S	7	4	3 0.5	3.5	3	11	1	0	0	0	0	0	0	0	0	0 (0 (0	0	0	0	W	25-20
11/05	at Panthers	S	6	4	2 0.0	0.0	1	4	1	0	0	0	0	0	0	0	0	0 (0 (0	0	0	0	L	17-20
11/12	Cowboys	S	1	0	1 0.0	0.0	0	0	0	0	0	0	0	0	0	0	0	0 (0 (0	0	0	0	W	27-7
11/20	at Seahawks	S	3	2	1 1.0	8.0	2	12	3	0	0	0	0	0	0	0	0	0 (0 (0	0	0	0	W	34-31
11/26	Buccaneers	S	2	1	1 0.0	0.0	0	0	1	0	0	0	0	0	0	0	0	0 (0 (0	0	0	0	W	34-20
12/03	Vikings	S	5	3	2 1.0	9.0	1	9	1	0	0	0	0	0	0	0	0	0 (0 (0	0	0	0	L	9-14
12/07	Saints	S	2	1	1 0.0	0.0	0	0	0	0	0	0	0	0	0	0	0	0 (0 (0	0	0	0	W	20-17
12/18	at Buccaneers	S	1	0	1 0.5	1.5	0	0	2	0	0	0	0	0	0	0	0	0 (0 (0	0	0	0	W	24-21
12/24	at Saints	S	5	3	2 0.0	0.0	1	3	0	0	0	0	0	0	0	0	0	0 (0 0	0	0	0	0	L	13-23
12/31	Panthers	S	3	3	0 1.0	11.0	3	17	2	0	0	0	0	0	0	0	0	0 (0 (0	0	0	0	W	22-10
2017 T	OTALS	16-16	55	34	21 4.0	33.0	15	64	13	0	0	0	0	0	0	0	0	0 (0 (0	0	0	0	10-6	

	GRAD	JY JA	Aili	ET	T'5	20	17	GX	5 PU	151	SE	45	DΝ	5	TΑ	ш	5111	C5	Ш	ΑL	.Cl	ואנו	5)		
					Т	ACKI	_ES			IN	TERC	EPT	ION	S	FU	MBI	LES		S	Т		MIS	C		
DATE	OPPONENT	P/S	TK	S A	SK	YDS	TFL	YDS	QBH	NO	YDS	LG	TD	PD	FF	FR '	YDS	ΤK	S	\ FF	FR	S	Α	W/L	SCORE
01/06	at Rams	S	0	0 0	0.0	0.0	0	0	1	0	0	0	0	0	0	0	0	0	0 (0 0	0	0	0	W	26-13
01/13	at Eagles	S	2	2 0	0.0	0.0	0	0	1	0	0	0	0	0	0	0	0	0	0 (0 0	0	0	0	L	10-15
2017 T	OTALS	2-2	2	2 0	0.0	0.0	0	0	2	0	0	0	0	0	0	0	0	0	0 (0 0	0	0	0	1-1	



FALCONS (2020)

- » Recorded nine total tackles (six solo) and one tackle for loss vs. Seattle in Week 1.
- Notched six total tackles (one solo), 0.5 sack and one quarterback hit vs. Dallas in Week 2.
- » Registered seven total tackles (two solo) vs. Chicago in Week 3
- Had a team-high eight total tackles (six solo) and one tackle for loss vs. Green Bay in Week 4.
- Tallied eight total tackles (five solo) vs. Carolina in Week 5.
- » Recorded three total tackles (one solo), one interception, one quarterback hit and tied his career high with three passes defensed vs. Minnesota in Week 6. Recorded his 10th interception, the most among all linebackers since Jones entered the NFL in 2016.
- » Intercepted Vikings QB Kirk Cousins on the first play of the game in Week 6, marking the third time Atlanta had recorded an interception on the first play of a game in franchise history and the first since Week 10 of 2018.
- » Notched four total tackles (three solo), 1.0 sack and two tackles for loss vs. Detroit in Week 7.
- » Recorded six total tackles (five solo), 1.0 sack, three QB hits and two tackles for loss agaisnt the Panthers in Week 8.
- » Tallied six total tackles (five solo) and one pass defensed vs. Denver in Week 9.

CAREER

- Has seen action in 62 games with 60 starts while totaling 465 tackles (303 solo) with 4.5 sacks, 10 interceptions (four touchdowns), two forced fumbles and 36 passes defensed.
- » Notched 110 total tackles (68 solo), eight tackles for loss, four quarterback hits, one interception return for a touchdown, one fumble recovery and five passes defensed in 2019
- In Week 17 against Tampa Bay in 2019, Jones intercepted Jameis Winston and ran 27 yards to the end zone for a game-winning touchdown in overtime. It marked his fourth career pick-six, becoming the only player in the NFL with at least four interceptions returned for touchdowns since 2016. He also became the seventh player with a game-winning interception return for a touchdown in overtime since 2002 and the first since 2015.
- » In 2018, was placed on Injured Reserve after Week 1 contest at the Philadelphia Eagles, missing 10 games. Played and started the remaining five games of the season, tallying 53 tackles (34 solo), two interceptions (one touchdown), one sack, six passes defensed, one forced fumble and one tackle for loss.
- » Recorded a career-high 15 tackles (13 solo) during Week

- 13 against the Baltimore Ravens, his first game back after injury in 2018.
- Intercepted QB Josh Rosen during Week 15 against the Arizona Cardinals for his third pick-six since 2016, tied for the most in the NFL during that span with Eddie Jackson and Alec Ogletr (2018).
- In 2017 playing in 16 games, tallied a career-best 138 tackles (91 solo), three interceptions, one sack, six tackles for loss, and nine passes defensed. Named to his first Pro Bowl, replacing an injured Luke Kuechly.
- Made a playoff-high 10 stops (seven solo) with one tackle for loss and one pass defense in Atlanta's Wild-Card win over the Los Angeles Rams.
- » Played in 15 games with 13 starts. Tied for the team lead with 106 total tackles (75 solo). Has also added three interceptions, two touchdowns, two quarterback hits, four tackles for loss, two forced fumbles and 11 passes defensed.
- Started at linebacker in his NFL debut against Tampa Bay (9/11/16).
- » Posted six tackles (five solo) with one quarterback hit. Totaled nine tackles, one interception and two passes defensed at New Orleans (9/26/16). Lifted the Falcons to victory with a 90-yard pick six in the third quarter. His interception return is tied for the third longest in franchise history with Ken Reaves and trails only Tom Pridemore (101), Chevis Jackson (95).
- Earned NFC Defensive Rookie of the Month in September. Recorded 25 total tackles, which led all rookies in that category during the month.
- >> Grabbed his third interception of the season and second touchdown in Atlanta's 42-14 win over Los Angeles (12/11/16). The rookie from LSU intercepted Jared Goff and returned the pick 33 yards for a score. With the INT, Jones became just the fourth Falcon - first Falcons rookie to return two interceptions for touchdowns in a single season.
- » Sealed Atlanta's Divisional Round playoff win when he intercepted a Russell Wilson pass with just over two minutes remaining in the game. Added five tackles and one tackle for loss.

HONORS

- » Pro Bowl Selection (2018)
- » NFC Defensive Player of the Week (Week 14, 2017)

COLLEGE

Played in 51 games with 12 starts, with 11 of those starts coming last season during his senior year for the Tigers. Jones made the most of his senior season by leading LSU in tackles with 100. He recorded a total of 165 tackles, 21.0 tackles for loss, and 5.0 sacks during his career in Baton Rouge. Earned recognition as a permanent team captain for the 2015 season in a post-season vote by the team.

- Was also named LSU's defensive MVP for 2015, along with defensive back Jamal Adams. Played in all 12 games with 11 starts as a senior in 2015. Named one of five finalists for the Butkus Award, which is given annually to the top linebacker in college football. Led Tigers with 100 tackles and 13.5 tackles for loss. Also added 5.0 sacks, six QB hurries and a pair of interceptions. Posted double-digit tackles in six of LSU's 12 games, including a career-best 14 stops against Ole Miss.
- » Saw action in all 13 games and started at Will linebacker in place of Kwon Alexander versus Louisiana Monroe during his junior season in 2014. Tallied 27 total tackles and 3.5 tackles for a loss. His eight special teams tackles ranked third on the team.
- » Played in all 13 games as a sophomore in 2013. Continued to make his mark as a hard-hitting player on kickoff coverage. Tallied 15 total tackles.
- Saw action in 13 games as a true freshman. Made an impact on kickoff coverage and finished the year with 23

tackles, most of which came on special teams. Also added three tackles for loss and recovered a fumble.

PERSONAL

- Led Jesuit High School to one of the best seasons in school history as a senior, finishing 12-1 and reaching the quarterfinals of the SA playoffs. Named LSWA Class SA Outstanding Defensive Player and first-team All-State in 2011 after posting 179 tackles, eight sacks, five forced fumbles, three interceptions and three fumble recoveries. Named the New Orleans SA Catholic League Defensive Player of the Year in 2011. Also named to the New Orleans Times-Picayune 2012 Blue Chip list and was listed on the 2011 Jackson Clarion Herald Elite Football Team in addition to earning the New Orleans Times-Picayune Metro Defensive Player of the Year award.
- » Parents are Cal and Tahonas Jones. Nicknamed "Debo". Has a sister. Cassidy.
- » Majored in sports administration.

TRANSACTIONS

- » Selected by the Falcons in the second round (52nd overall) of the 2016 NFL Draft.
- » Placed on Injured Reserve on September 11, 2018.

RI	EGULAR	SEAS	DN CO	MPAR	ISON:	DEFEN:	SIVE -	NEW	ORL	EANS	SAIN	ITS		
			1	TACKLES									MISC	
DATE OPP	W/L	GP/GS	TOT	SOLO	ASST	SACK	YDS.	INT	TFL	PD	QBH	TD	FF	FR
9/26/16 ATL@	NO W	S	9	8	1	0.0	0	1	0	2	0	0	0	0
1/1/17 ATL vs.	NO W	S	6	5	1	0.0	0	0	0	3	0	0	0	0
12/7/17 ATL vs.	NO W	S	13	7	6	0.0	0	1	3	2	0	0	0	0
12/24/17 ATL @	NO L	S	10	8	2	0.0	0	1	2	1	0	0	0	0
11/10/19 ATL@	NO W	S	5	2	3	0.0	0	0	0	0	0	0	0	0
11/28/19 ATL vs.	. NO L	S	9	7	2	0.0	0	0	0	1	1	0	0	0
TOTALS	4/2	6/6	52	37	15	0.0	0	3	5	9	1	0	0	0

		DEION	JONI	ES'	NFL	R	EGL	JLAI	R S	EAS	SON	DE	FEN	ISI\	/E	ST.	ΑT	15	TIC	5						
							TAC	CKLES				١N	NTERC	CEPTI	ON:	5	FU	JMB	LES			ST			MIS	SC
DATE	TEAM	GP	GS	TK	S	Α	TFL	YDS	SK	YDS	QBH	NO	YDS	LG	TD	PD	FF	FR	YDS	ΤK	S	Α	FF	FR	S	Α
2020	Falcons	9	9	57	35	22	6	24	2.5	19.5	6	1	17	17	0	4	0	0	0	0	0	0	0	0	0	0
2019	Falcons	16	16	110	68	42	8	19	0.0	0.0	4	1	27	27t	1	5	0	1	5	0	0	0	0	0	0	0
2018	Falcons	6	6	53	34	19	1	4	1.0	4.0	0	2	61	41t	1	6	1	0	0	0	0	0	0	0	0	0
2017	Falcons	16	16	138	91	47	10	19	1.0	0.0	0	3	42	41	0	10	0	0	0	0	0	0	0	0	0	0
2016	Falcons	15	13	106	75	31	4	3	0.0	0.0	2	3	165	90t	2	11	1	0	0	2	0	2	0	0	0	0
NFL TO	TALS	62	60	464	303	161	29	69	4.5	23.5	12	10	312	90t	4	36	2	1	5	2	0	2	0	0	0	0

		DEIC	IN JO	INE	S'	N	FLI	POS	TS	EAS	ON I	DEF	ENS	SIV	E S	ΤA	TI	ST	ics							
							T	4CKLI	ES			I۱	ITERC	EPT	ION:	S	FU	MB	SLES			ST			MI:	SC
DATE	TEAM	GP	GS	ΤK	S	Α	TFL	YDS	SK	YDS	QBH	NO	YDS	LG	TD	PD	FF	FR	YDS	TK	S	Α	FF	FR	S	Α
2017	Falcons	2	2	13	9	4	1	5	0.0	0.0	0	0	0	0	0	1	0	0	0	0	0	0	0	0	0	0
2016	Falcons	3	3	20	15	5	2	3	0.0	0.0	1	1	28	28	0	3	1	0	0	0	0	0	0	0	0	0
NFL TO	TALS	5	5	33	24	9	3	8	0.0	0.0	1	1	28	28	0	4	1	0	0	0	0	0	0	0	0	0

DEION JONES' SINGLE-GAME HIGHS: DEFENSIVE

Interceptions

15 vs. Baltimore Ravens, Dec 02, 2018 **Total Tackles Tackles For Loss** 14 at Carolina Panthers, Dec 23, 2018

13 vs. New Orleans Saints, Dec 07, 2017 ...1 more at 13.

1.0 at Carolina Panthers, Oct 29, 2020 Sacks 1.0 vs. Detroit Lions, Oct 25, 2020

...2 more at 1.0.

Passes Defensed 3 at Minnesota Vikings, Oct 18, 2020 3 vs. New Orleans Saints, Jan 01, 2017

...5 more at 2.

Forced Fumbles 1 at Carolina Panthers, Dec 23, 2018 1 vs. San Francisco 49ers, Dec 18, 2016

Fumble Recoveries 1 at Tampa Bay Buccaneers, Dec 29, 2019

3 vs. Los Angeles Rams, Oct 20, 2019

3 vs. New Orleans Saints, Dec 07, 2017

2 at Carolina Panthers, Oct 29, 2020 ...5 more at 2.

1 at Minnesota Vikings, Oct 18, 2020 1 at Tampa Bay Buccaneers, Dec 29,

...8 more at 1.

2019 Interception Return Yards 90 at New Orleans Saints, Sep 26,

2016

42 vs. San Diego Chargers, Oct 23, 2016

41 vs. Arizona Cardinals, Dec 16, 2018 1 more at 41

Special Teams Tackles 2 at Seattle Seahawks, Oct 16, 2016

DEION JONES' SINGLE-GAME HIGHS - POSTSEASON: DEFENSIVE

Total Tackles 10 at Los Angeles Rams, Jan 06, 2018 9 vs. New England Patriots, Feb 05, 2017

6 vs. Green Bay Packers, Jan 22, 2017 Passes Defensed 1 at Los Angeles Rams, Jan 06, 2018

2 vs. Arizona Cardinals, Dec 16, 2018

1 vs. New England Patriots, Feb 05, 2017

...2 more at 1. Forced Fumbles 1 vs. New England Patriots, Feb 05, 2017 **Tackles For Loss** 1 at Los Angeles Rams, Jan 06, 2018

1 vs. New England Patriots, Feb 05, 2017 ...1 more at 1.

1 vs. Seattle Seahawks, Jan 14, 2017 Interceptions

Interception Return Yards 28 vs. Seattle Seahawks, Jan 14, 2017

	DEIO		150	11.0			7 0													-	201	.,		
	DEIOI	A JUI	VES	1	2021	J 67	Œ L	1EG	ULF	AH :	SE/A	151	IN	5	IΑ	1151	US	ı (F	AL	ч	ПKF	9)		
					T.	ACKL	ES			INT	ERC	EPTI	ON:	S	FU	MBLES		ST			MIS	С		
DATE	OPPONENT	P/S	TK	S	A SK	YDS	TFL	YDS	QBH	NO	YDS	LG	TD	PD	FF	FR YDS	TK	SA	FF	FR	S	Α	W/L	SCORE
09/13	Seahawks	S	9	6	3 0.0	0.0	1	2	0	0	0	0	0	0	0	0 0	0	0 0	0	0	0	0	L	25-38
09/20	at Cowboys	S	7	2	5 0.5	2.5	0	0	1	0	0	0	0	0	0	0 0	0	0 0	0	0	0	0	L	39-40
09/27	Bears	S	7	2	5 0.0	0.0	0	0	0	0	0	0	0	0	0	0 0	0	0 0	0	0	0	0	L	26-30
10/05	at Packers	S	8	6	2 0.0	0.0	1	5	0	0	0	0	0	0	0	0 0	0	0 0	0	0	0	0	L	16-30
10/11	Panthers	S	7	5	2 0.0	0.0	0	0	0	0	0	0	0	0	0	0 (0	0 0	0	0	0	0	L	16-23
10/18	at Vikings	S	3	1	2 0.0	0.0	0	0	1	1	17	17	0	3	0	0 0	0	0 0	0	0	0	0	W	40-23
10/25	Lions	S	4	3	1 1.0	9.0	2	9	1	0	0	0	0	0	0	0 0	0	0 0	0	0	0	0	L	22-23
10/29	at Panthers	S	6	5	1 1.0	8.0	2	8	3	0	0	0	0	0	0	0 0	0	0 0	0	0	0	0	W	25-17
11/08	Broncos	S	6	5	1 0.0	0.0	0	0	0	0	0	0	0	1	0	0 0	0	0 0	0	0	0	0	W	34-27
2020 T	OTALC	0.0	E7	25	22 2 5	10 E	-	24	6	1	17	17	$\overline{}$	4	$\overline{}$	Λ (_ ^	$\overline{}$	$\overline{}$	ΔТ	2.6	

	DEIO	N JOI	VES	Y	2019	GXC	R	EGU	LA	R S	EA	50	N :	ST	Αī	ΓIS	TIC	:5	(F	AL	CC	IN	5)		
					TA	CKLE:	S			INT	ERCI	EPTI	ONS	5	FU	MBL	.ES		ST			MIS	SC.		
DATE	OPPONENT	P/S	TK	S	A SK	YDS T	ΓFL '	YDS Q	ВН	NO '	YDS	LG	TD	PD	FF	FR Y	/DS	ΤK	S A	FF	FR	S	Α	W/L	SCORE
09/08	at Vikings	S	4	4	0.0	0.0	0	0	0	0	0	0	0	0	0	0	0	0	0 0	0	0	0	0	L	12-28
09/15	Eagles	S	7	6	1 0.0	0.0	1	2	1	0	0	0	0	0	0	0	0	0	0 0	0	0	0	0	W	24-20
09/22	at Colts	S	9	7	2 0.0	0.0	2	8	0	0	0	0	0	1	0	0	0	0	0 0	0	0	0	0	L	24-27
09/29	Titans	S	8	3	5 0.0	0.0	0	0	0	0	0	0	0	0	0	0	0	0	0 0	0	0	0	0	L	10-24
10/06	at Texans	S	11	6	5 0.0	0.0	0	0	0	0	0	0	0	0	0	0	0	0	0 0	0	0	0	0	L	32-53
10/13	at Cardinals	S	6	5	1 0.0	0.0	1	2	0	0	0	0	0	0	0	0	0	0	0 0	0	0	0	0	L	33-34
10/20	Rams	S	11	8	3 0.0	0.0	3	4	0	0	0	0	0	0	0	0	0	0	0 0	0	0	0	0	L	10-37
10/27	Seahawks	S	4	2	2 0.0	0.0	0	0	0	0	0	0	0	0	0	0	0	0	0 0	0	0	0	0	L	20-27
11/10	at Saints	S	5	2	3 0.0	0.0	0	0	0	0	0	0	0	0	0	0	0	0	0 0	0	0	0	0	W	26-9
11/17	at Panthers	S	8	4	4 0.0	0.0	0	0	0	0	0	0	0	0	0	0	0	0	0 0	0	0	0	0	W	29-3
11/24	Buccaneers	S	9	5	4 0.0	0.0	1	3	1	0	0	0	0	0	0	0	0	0	0 0	0	0	0	0	L	22-35
11/28	Saints	S	9	7	2 0.0	0.0	0	0	1	0	0	0	0	1	0	0	0	0	0 0	0	0	0	0	L	18-26
12/08	Panthers	S	4	2	2 0.0	0.0	0	0	0	0	0	0	0	1	0	0	0	0	0 0	0	0	0	0	W	40-20
12/15	at 49ers	S	9	3	6 0.0	0.0	0	0	1	0	0	0	0	0	0	0	0	0	0 0	0	0	0	0	W	29-22
12/22	Jaguars	S	3	2	1 0.0	0.0	0	0	0	0	0	0	0	1	0	0	0	0	0 0	0	0	0	0	W	24-12
12/29	at Buccaneers	S	3	2	1 0.0	0.0	0	0	0	1	27	27	1	1	0	1	5	0	0 0	0	0	0	0	W	28-22+
2019 T	OTALS	16-16	110	68	42 0.0	0.0	8	19	4	1	27	27t	1	5	0	1	5	0	0 0	0	0	0	0	7-9	
+ - Overt	ime																								

^{+ -} Overtime

	DEIOI	OL V	NES	; ' :	20	018	GX	G	REG	ULA	۱R	SE/	150	IN :	S 1	ſΑΊ	ris	TI	cs	(F	A	LC	JN	S)		
						T	4CKL	ES			IN	TERC	EPT	ONS	5	FUI	MBL	ES.		S	Т		MI	SC		
DATE	OPPONENT	P/S	TK	S	Α	SK	YDS	TFL	YDS	QBH	NO	YDS	LG	TD F	PD	FF I	FR Y	′DS	ΤK	S A	\ FF	FR	S	Α	W/L	SCORE
09/06	at Eagles	S	9	4	5	0.0	0.0	0	0	0	1	20	20	0	2	0	0	0	0	0 () (0	0	0	L	12-18
09/16	Panthers										INJU	JRED	RES	ERVE	Ξ										W	31-24
09/23	Saints										INJU	JRED	RES	ERVE	Ξ										L	37-43+
09/30	Bengals										INJU	JRED	RES	ERVE	Ε										L	36-37
10/07	at Steelers										INJU	JRED	RES	ERVE	Ξ										L	17-41
10/14	Buccaneers										INJU	JRED	RES	ERVE	Ξ										W	34-29

.0,	Baccancers													_									• • •	0.2/
10/22	Giants									IULNI	RED	RESE	RV	Ε									W	23-20
11/04	at Washington									IUJUI	RED	RESE	RV	Ε									W	38-14
11/11	at Browns									IUJUI	RED	RESE	RV	E									L	16-28
11/18	Cowboys			INACTIVE																L	19-22			
11/22	at Saints			INACTIVE																L	17-31			
12/02	Ravens	S	15	13	2 1.0	4.0	1	4	0	0	0	0	0	0	0	0	0	000	0	0	0	0	L	16-26
12/09	at Packers	S	7	3	4 0.0	0.0	0	0	0	0	0	0	0	2	0	0	0	000	0	0	0	0	L	20-34
12/16	Cardinals	S	4	3	1 0.0	0.0	0	0	0	1	41	41	1	2	0	0	0	000	0	0	0	0	W	40-14
12/23	at Panthers	S	14	8	6 0.0	0.0	0	0	0	0	0	0	0	0	1	0	0	000	0	0	0	0	W	24-10
12/30	at Buccaneers	S	4	3	1 0.0	0.0	0	0	0	0	0	0	0	0	0	0	0	0 0 0	0	0	0	0	W	34-32
2018 T	OTALS	6-6	53	34	19 1.0	4.0	1	4	0	2	61	41t	1	6	1	0	0	000	0	0	0	0	7-9	

^{+ -} Overtime

	DEIO	N JO	NES	1 2	2017	GX	G R	EGI	JLA	R S	EA	S 0	N	ST	Αī	ris	TIC	S (F	AL	CC	IN!	5)		
					TA	CKLE	S			INT	ERCI	EPTI	ON	S	FU	MBL	.ES	S			MIS	C		
DATE	OPPONENT	P/S	TK	S	A SK	YDS	TFL \	YDS	QBH	NO '	YDS	LG	TD	PD	FF	FR Y	′DS	TK S A	FF	FR	S	Α	W/L	SCORE
09/10	at Bears	S	7	6	1 0.0	0.0	1	3	0	0	0	0	0	0	0	0	0	0 0 0	0	0	0	0	W	23-17
09/17	Packers	S	5	4	1 0.0	0.0	0	0	0	0	0	0	0	1	0	0	0	0 0 0	0	0	0	0	W	34-23
09/24	at Lions	S	7	6	1 0.0	0.0	0	0	0	0	0	0	0	1	0	0	0	000	0	0	0	0	W	30-26
10/01	Bills	S	8	6	2 1.0	0.0	0	0	0	0	0	0	0	0	0	0	0	0 0 0	0	0	0	0	L	17-23
10/15	Dolphins	S	11	6	5 0.0	0.0	0	0	0	1	1	1	0	1	0	0	0	000	0	0	0	0	L	17-20
10/22	at Patriots	S	11	6	5 0.0	0.0	0	0	0	0	0	0	0	0	0	0	0	000	0	0	0	0	L	7-23
10/29	at Jets	S	11	9	2 0.0	0.0	1	1	0	0	0	0	0	0	0	0	0	0 0 0	0	0	0	0	W	25-20
11/05	at Panthers	S	11	4	7 0.0	0.0	0	0	0	0	0	0	0	1	0	0	0	000	0	0	0	0	L	17-20
11/12	Cowboys	S	4	4	0.0	0.0	2	4	0	0	0	0	0	1	0	0	0	0 0 0	0	0	0	0	W	27-7
11/20	at Seahawks	S	7	6	1 0.0	0.0	0	0	0	0	0	0	0	1	0	0	0	000	0	0	0	0	W	34-31
11/26	Buccaneers	S	6	1	5 0.0	0.0	0	0	0	0	0	0	0	0	0	0	0	000	0	0	0	0	W	34-20
12/03	Vikings	S	8	6	2 0.0	0.0	0	0	0	0	0	0	0	0	0	0	0	0 0 0	0	0	0	0	L	9-14
12/07	Saints	S	13	7	6 0.0	0.0	3	5	0	1	0	0	0	2	0	0	0	000	0	0	0	0	W	20-17
12/18	at Buccaneers	S	9	7	2 0.0	0.0	0	0	0	0	0	0	0	0	0	0	0	0 0 0	0	0	0	0	W	24-21
12/24	at Saints	S	10	8	2 0.0	0.0	2	3	0	1	41	41	0	1	0	0	0	000	0	0	0	0	L	13-23
12/31	Panthers	S	10	5	5 0.0	0.0	1	3	0	0	0	0	0	1	0	0	0	000	0	0	0	0	W	22-10
2017 T	OTALS	16-16	138	91	47 1.0	0.0	10	19	0	3	42	41	0	10	0	0	0	000	0	0	0	0	10-6	

	DEION JONES' 2017 GXG POSTSEASON STATISTICS (FALCONS)																								
				TACKLES						INTERCEPTIONS				S	FUMBLES			ST				MIS	SC.		
DATE	OPPONENT	P/S	TK S	Α	SK	YDS	TFL	YDS	QBH	NO	YDS	LG	TD	PD	FF	FR	YDS	ΤK	S A	FF	FR	S	Α	W/L	SCORE
01/06	at Rams	S	10 7	3 (0.0	0.0	1	5	0	0	0	0	0	1	0	0	0	0	0 0	0	0	0	0	W	26-13
01/13	at Eagles	S	3 2	1 (0.0	0.0	0	0	0	0	0	0	0	0	0	0	0	0	0 0	0	0	0	0	L	10-15
2017 T	OTALS	2-2	13 9	4	0.0	0.0	1	5	0	0	0	0	0	1	0	0	0	0	0 0	0	0	0	0	1-1	



HOMETOWN

FOLEY, ALA.

ALABAMA

FALCONS (2020)

- » Recorded nine receptions for 157 yards (17.4 avg.) vs. Seattle in Week 1. Surpassed Pro Football Hall of Famer Don Maynard (15) and Calvin Johnson (15) for the fourthmost games with at least 150 receiving yards in NFL history. Only Hall of Famers Jerry Rice (30), Lance Alworth (17) and Terrell Owens (17) have more.
- » Reached 800 career receptions in 127 career games, surpassing Pro Football Hall of Famer Marvin Harrison (131 games) as the second-fastest player to reach 800 career receptions in NFL history.
- » Notched two receptions for 24 yards (12.0 avg.) vs. Dallas in Week 2. Tied the franchise record for career receptions, held by Roddy White (808).
- » Inactive Week 3 vs. Chicago.
- » Recorded four receptions for 32 yards (8.0 avg.) vs. Green Bay in Week 4. Jones broke the franchise record for career receptions, which was previously held by Roddy White (808).
- » Inactive Week 5 vs. Carolina.
- » Totaled eight receptions for 137 yards (17.1 avg.) and two touchdowns vs. Minnesota in Week 6.
- Had a team-high eight receptions for 97 yards (12.1 avg.) vs. Detroit in Week 7.
- » Registered seven catches for 137 yards, his 58th career game with at least 100 receiving yards, vs. Carolina in Week 8
- » Recorded five receptions for 54 yards (10.8 avg.) and one touchdown vs. Denver in Week 9.

CAREER

- In 10 seasons, Jones has emerged as one of the premier receivers in NFL history with 840 receptions for 12,763 yards (15.2 avg.) and 60 touchdowns, while playing in 133 games with 132 starts.
- Eclipsed 12,000 receiving yards in 125 career games, surpassing Pro Football Hall of Famer Jerry Rice (142 games) as the fastest player to reach 12,000 receiving yards in NFL history.
- » Among players who have appeared in at least 100 career games, Jones is the NFL's all-time leader with an average of 96.2 receiving yards per game.
- Stablished himself as one of the most explosive receivers in the NFL over the last nine seasons as his 193 receptions of 20+ yards lead the NFL. Antonio Brown ranks second over that time span with 161.
- Has scored seven touchdowns of 60+ yards and 12 touchdowns of 40-or-more yards in his career.
- Has posted 57 100-yard games and 19 games with 10-ormore catches in his career.

- Surpassed Roddy White (10,863) for the most receiving yards and most career receptions (808) in franchise history.
- » Recorded 99 receptions for 1,394 yards and six touchdowns in 2019, marking his sixth-consecutive season with at least 1,250 receiving yards. He joins Torry Holt (2000-05) and Antonio Brown (2013-18) as the only players to reach that mark in six consecutive seasons. If he eclipses 1,250 receiving yards in 2020, Jones would be the first player to accomplish the feat in seven consecutive seasons in NFL history.
- » Named to his fourth consecutive Pro Bowl selection after finishing second in the NFL with 1,444 receiving yards in 2017. Caught 88 passes with three touchdowns.
- In 2017, named to the Pro Football Writers of America All-NFC team
- » Jones and Marvin Harrison are the only players in NFL history to record four straight seasons with 80 catches and 1,400 yards.
- » Reached 500 career receptions in his 80th game to tie WR Anquan Boldin as the fastest player in NFL history to accomplish that feat. Pulled in four catches for 66 yards in Atlanta's season-opening win at Chicago.
- » Became the fastest player to reach 8,000 receiving yards since the 1970 NFL-AFL merger, accomplishing the feat in 85 games - Lance Alworth - 82 games.
- Caught 12 passes for 253 yards and two touchdowns in a Week 12 win over Tampa Bay making him the first player in NFL history to post three games with at least 250 receiving yards.
- Set an NFL record for most receptions (563) and receiving yards (8,649) in a player's first 90 games.
- » Earned his third consecutive Pro Bowl selection after finishing second in the NFL and leading the NFC with 1,409 receiving yards in 2016. Caught 83 passes with six touchdowns, including a 75-yard score. Was the only receiver in the NFL to average 100 yards per game.
- » Named a first-team All-Pro by the Associated Press for the second straight season in 2016.
- Set a franchise record with 300 receiving yards on 12 receptions, including a 75-yard TD, in Atlanta's 48-33 win over the Carolina Panthers (10/2/16). He became just the fourth player in the Super Bowl era to record 300 receiving yards in a single game.
- Shattered his own club record of 259 yards set in Green Bay in 2014 and became the only player in the Super Bowl era to post two games with 250+ yards. Earned NFC Offensive Player of the Week for his efforts.
- Tied Alfred Jenkins for fourth on the club's all-time receiving touchdown list with 40 career TDs. Became the first player in NFL history to have two postseason games with at least 180 receiving yards and two touchdowns after catching nine passes for 180 yards with two scores in the NFC Championship game against Green Bay.

- Earned his second straight Pro Bowl selection after leading the NFL with 1,871 yards and tying for the League lead with 136 receptions. Named an All-Pro selection by the Associated Press, Pro Football Focus, Yahoo!, and Sporting News.
- » Posted one of the best seasons by a receiver in NFL history as he now ranks second in receiving yards and tied for second in receptions. Joined Pittsburgh's Antonio Brown as one of two players in NFL history with at least 136 catches and 1,800 yards in a single season.
- Earned his first NFC Player of the Week award for his performance in Week 1.
- » Became the first player in NFL history to post 135+ receiving yards in each of a team's first three games in a season
- » Also set an NFL record for the most catches in the first three games of a season (34).
- Was named NFC Player of the Month after his performance in September. Led the NFL with 34 receptions and 440 yards while adding four touchdowns in the first month of the season. Was the only player in the NFC to post multiple games with 10-or-more receptions and his four receiving touchdowns ranked second in the conference.
- » Became the second player in franchise history to post two 100-catch seasons.
- » Broke WR Roddy White's single-season receptions record (115) at Jacksonville (12/20) running his season total to 118 catches.
- He became the second player in NFL history with at least 125 catches and 1,700 receiving yards in a season, joining WR Marvin Harrison (2002).
- » Passed Pro Football Hall of Famer Jerry Rice for second on the NFL's single-season receiving list (1,871) and tied Antonio Brown for second in single-season receptions (136) after catching nine passes for 149 yards against New Orleans (1/3).
- Had another impressive season in 2014. During his 15 starts, he recorded 104 catches, which was good enough for third best in the NFL. He also recorded 1.593 receiving yards, which was also third best in the NFL, along with six touchdowns. His impressive numbers earned him his second trip to the Pro Bowl.
- » Enjoyed the best game of his career at Green Bay (12/8/14) setting a franchise record with 259 yards on 11 catches while adding one touchdown. His 259 receiving yards was the best performance by any receiver that season. Jones also broke Roddy White's franchise record for single-season receiving yards (1,389) in the game.
- Caught 41 passes for 580 yards (14.1 avg.) with two touchdowns, including an 81-yard score in five games before being placed on Injured Reserve in 2013. Led the NFL in receptions and yards prior to his injury.
- » Built on the success of his impressive rookie campaign to earn his first career Pro Bowl selection in 2012. Set careerhighs with 79 receptions for 1,198 yards and 10 touchdowns.
- » Posted four 100-yard games and two multi-touchdown games in 2012.
- In 2012, teamed up with WR Roddy White to form one of the NFL's top receiving tandems posting an NFL-best 2,549 yards on 171 catches with 17 touchdowns.
- Had the best game of his career, catching 11 passes for 182 yards with two touchdowns in the NFC Championship Game against San Francisco (1/20/13).
- » Set a Falcons franchise-record for the most receiving yards in a playoff game vs. San Francisco (1/20/13), topping Alfred Jenkins who posted 155 yards against the Cowboys in the NFC Divisional Playoff round in 1981. Tied White's club postseason record of 11 catches In the NFC Championship game against San Francisco (1/20/13).
- White caught 11 passes in Atlanta's Wild Card game at Arizona following the 2008 season.
- » Posted the first 100-yard playoff game by a Falcons receiver since WR Tony Martin posted 129 yards on five catches at Minnesota (1/17/99) in the NFC Championship

- game. Became the sixth Falcon receiver to post 100-plus receiving yards in a postseason game.
- » Joined Roddy White to become the first Falcons teammates to post 1,000 receiving yards in the same season since WR Tony Martin (1,181) and Terance Mathis (1,136) each accomplished that feat in 1998.
- » Posted the best season by a Falcons rookie receiver in 2011 after notching 54 receptions for 959 yards and eight touchdowns. Recorded more yards and touchdowns than any Falcons rookie before him and only Shawn Collins caught more passes in his first season when he pulled down 58 halls in 1989.
- » Earned NFL Rookie of the Month honors for December/January after catching 24 passes for 461 yards and six touchdowns in the final five games of the regular season in 2011.
- » Posted back-to-back 100-yard games at Tampa Bay in Week 3 and at Seattle in Week 4. Became the first Falcons rookie since Alfred Jenkins in 1975 to accomplish that feat and the first NFL rookie to do so since DeSean Jackson in 2008.
- » Recorded five receptions for 71 yards in his NFL debut against Chicago (9/11/11), including a team-long 32-yard reception.
- Set career-highs in receptions (11) and receiving yards (127) and recorded his second-consecutive 100-yard receiving game at Seattle (10/2/11).
- » Became the first Falcons rookie to record 11 receptions in a game when he posted 11 catches for 127 yards at Seattle in Week 4. Became the first rookie to post 11-or-more catches in a game since Denver's Eddie Royal in 2008.
- » Hauled in three passes for 131 yards, including his first two career touchdowns, and added two carries for 33 yards at Indianapolis (11/6/11).
- » Registered 104 yards and two touchdowns on three catches, including a long reception of 75 yards, at Carolina (12/11/11).
- » Logged eight catches for 128 yards, including his third consecutive game with a touchdown, at New Orleans (12/26/11).
- » Notched his third multi-touchdown game of the season after recording four catches for 76 yards and two scores vs. Tampa Bay (1/1/11).

HONORS

- » Pro Bowl Selection (7x 2012, 2014-19)
- » First-Team All-Pro (2x 2015-16)
- » NFC Offensive Player of the Month (September 2015)
- » NFC Offensive Player of the Week (4x Week 1, 2015; Week 16, 2015; Week 4, 2016; Week 12, 2017)

COLLEGE

- Established himself as one of the premier wide receivers in college football at the University of Alabama. In 40 games he caught 179 passes for 2,653 yards with 15 touchdowns and accumulated 3,084 all-purpose yards.
- » His 179 receptions rank second all-time at Alabama, while his 2,653 receiving yards rank second in school history and his 15 touchdowns are tied for fourth in Crimson Tide annals.
- » In 2010, garnered second-team All-American honors and was a first-team All-Southeastern Conference selection.
- Was a member of the watch lists for the Maxwell Award, given to the nation's top player, and the Biletnikoff Award, given to the nation's top receiver in both his sophomore and junior seasons.
- Started all 13 games and led the Tide with 78 receptions for 1,133 yards (14.53 avg.) and seven touchdowns as a junior in 2010. Also added 135 yards with two scores on eight carries on the ground.
- Set a single-season school record with 78 receptions, breaking D.J. Hall's previous mark of 67 set in 2007.

As a junior, set a new school record with 1,133 receiving yards, breaking Hall's mark of 1,056 yards set in 2006. Earned Freshman All-American first-team honors from the Football Writers Association of America and Sporting News

PERSONAL

- Attended Foley High School (AL), playing football for head coach Todd Watson where he was regarded as the nation's top receiver by Rivals.com, Scout.com, and SuperPrep. He was also named the top high school player in the country by Sports Illustrated and Takkle.com.
- Concluded his prep career with 194 catches for 3,287 yards (16,94 ay.) with 43 touchdowns while adding three rushing touchdowns, two kickoff-return touchdowns, two punt-return touchdowns and two fumble returns for scores.
- » Was named a two-time All-America choice by Rivals.com

- and a two-time All-State selection by the Birmingham News & Alabama Sportswriters Association.
- As a senior, caught 68 passes for 1,181 yards (17.37 avg.) with 16 touchdowns while leading the Lions to a 12-1 overall record, a Region 2 title and an appearance in the state quarterfinals.
- Was named "Mr. Football" and Gatorade Player of the Year for the state of Alabama. An all-American choice by Parade Magazine, USA Today, EA Sports and Scout.com in 2007
- » Is a two-time recipient of Alabama's Commitment to Academic Excellence Award (2009-10).
- >> Led community service projects in high school which included Santa America Foundation and local Optimist International Club.
- » Credits his mother, Queen Mavin, as the largest influence in his life as she never let him quit at anything.
- » His given name is Quintorris Jones.

IN THE COMMUNITY

Giving Back

- >> Throughout his decorated nine-year career with the Falcons. Jones is just as active off-the-field as he is on it.
- Since joining the club in 2011, he has worked and volunteered with numerous organizations such as the Wounded Warrior Project, Locks for Love, Huddle Up for Miracles, including numerous league-wide initiatives such as My Cause My Cleats and Salute to Service.

- Selected as a first round (6th pick overall) draft choice by Atlanta in 2011.
- » Agreed to a five-year contract extension on Aug. 29, 2015.
- » Agreed to a three-year contract extension on Sept. 7, 2019.

REG	ULAR	SEASO	N COMPAF	IISON: RE	CEIVING -	NEW OF	RLEANS S	SAINTS	
DATE OPP	W/l	GP/GS	REC	YDS.	AVG.	TD	LG	TGTS	YAC
11/13/11 ATL vs. NC) L	S	2	9	4.5	0	6	5	1
12/26/11 ATL @ NO	L	S	8	128	16.0	1	40	14	43
11/11/12 ATL@NO	L	S	4	75	18.8	0	52	5	24
11/29/12 ATL vs. NC	W	S	5	48	9.6	0	18	9	23
9/8/13 ATL@NO	L	S	7	76	10.9	1	22	9	31
9/7/14 ATL vs. NC	W	S	7	116	16.6	0	27	9	55
12/21/14 ATL @ NO	W	S	7	107	15.3	0	24	8	32
10/15/15 ATL @ NO	L	S	6	93	15.5	0	30	10	23
1/3/16 ATL vs. NC) L	S	9	149	16.6	0	29	11	47
9/26/16 ATL@NO	W	S	1	16	16.0	0	16	7	0
1/1/17 ATL vs. NC	W	S	7	96	13.7	1	23	9	34
12/7/17 ATL vs. NC	W	S	5	98	19.6	0	38	11	46
12/24/17 ATL @ NO	L	S	7	149	21.3	0	44	11	60
9/23/18 ATL vs. NC) L	S	5	96	19.2	0	58	6	21
11/22/18 ATL @ NO	L	S	11	147	13.4	0	21	14	27
11/10/19 ATL@NO	W	S	3	79	26.3	0	54	9	37
TOTALS	7/9	16/16	94	1,482	0.0	3	58	147	504

JULIO JONES' NFL REGULAR SEASON RUSHING/RECEIVING STATISTICS

					REC	CEIVING		RUSHING					
DATE	TEAM	GP	GS	NO.	YDS.	AVG.	LG	TD	NO.	YDS.	AVG.	LG	TD
2020	Falcons	7	7	43	638	14.8	44	3	0	0	0.0	0	0
2019	Falcons	15	15	99	1,394	14.1	54t	6	2	-3	-1.5	1	0
2018	Falcons	16	16	113	1,677	14.8	58	8	2	12	6.0	11	0
2017	Falcons	16	16	88	1,444	16.4	53	3	1	15	15.0	15	0
2016	Falcons	14	14	83	1,409	17.0	75t	6	0	0	0.0	0	0
2015	Falcons	16	16	136	1,871	13.8	70t	8	0	0	0.0	0	0
2014	Falcons	15	15	104	1,593	15.3	79	6	1	1	1.0	1	0
2013	Falcons	5	5	41	580	14.1	81t	2	1	7	7.0	7	0
2012	Falcons	16	15	79	1,198	15.2	80t	10	6	30	5.0	18	0
2011	Falcons	13	13	54	959	17.8	80t	8	6	56	9.3	19	0
NFL TO	OTALS	133	132	840	12,763	15.2	81t	60	19	118	6.2	19	0

JULIO JONES' NFL POSTSEASON RUSHING/RECEIVING STATISTICS

					RE	CEIVING	NG RUSHING									
DATE	TEAM	GP	GS	NO.	YDS.	AVG.	LG	TD	NO.	YDS.	AVG.	LG	TD			
2017	Falcons	2	2	18	195	10.8	27	1	1	13	13.0	13	0			
2016	Falcons	3	3	19	334	17.6	73t	3	0	0	0.0	0	0			
2012	Falcons	2	2	17	241	14.2	46t	2	1	-1	-1.0	-1	0			
2011	Falcons	1	1	7	64	9.1	20	0	0 1 13 13.0 13							
NFL TO	TALS	8	8	61	834	13.7	73t	6	3	25	8.3	13	0			

JULIO JONES' SINGLE-GAME HIGHS: RUSHING/RECEIVING

Rush Attempts	2 at Indianapolis Colts, Nov 06, 2011	Longest Receptions	81t vs. St. Louis R
	1 at Carolina Panthers, Nov 17, 2019		80t at Tampa Ba
	1 vs. Tennessee Titans, Sep 29, 2019		80t at Indianapo
	15 more at 1.	Receiving TDs	2 at Minnesota V

Rushing Yards 33 at Indianapolis Colts, Nov 06, 2011 18 vs. New York Giants, Dec 16, 2012 17 vs. Green Bay Packers, Oct 09, 2011 Longest Runs 19 at Indianapolis Colts, Nov 06, 2011

18 vs. New York Giants, Dec 16, 2012 17 vs. Green Bay Packers, Oct 09, 2011 13 at San Francisco 49ers, Dec 15, 2019 Receptions

13 at New York Giants, Sep 20, 2015 12 vs. Tampa Bay Buccaneers, Nov 26, 2017 ..3 more at 12.

Receiving Yards 300 vs. Carolina Panthers, Oct 02, 2016 259 at Green Bay Packers, Dec 08, 2014 253 vs. Tampa Bay Buccaneers, Nov 26, 2017 Rams, Sep 15, 2013

av Buccaneers, Nov 25, 2012 olis Colts, Nov 06, 2011 2 at Minnesota Vikings, Oct 18, 2020

2 at San Francisco 49ers, Dec 15, 2019 ...11 more at 2. 300 vs. Carolina Panthers, Oct 02, 2016 All-purpose yards

268 vs. Tampa Bay Buccaneers, Nov 26, 2017 259 at Green Bay Packers, Dec 08, 2014

Miscellaneous Tackles 2 at New Orleans Saints, Nov 22, 2018 1 vs. Jacksonville Jaguars, Dec 22, 2019

1 vs. Philadelphia Eagles, Sep 15, 2019 ...13 more at 1.

Most TDs 2 at Minnesota Vikings, Oct 18, 2020 2 at San Francisco 49ers, Dec 15, 2019

...11 more at 2.

JULIO JONES' SINGLE-GAME HIGHS - POSTSEASON: RUSHING/RECEIVING

Rush Attempts 1 at Los Angeles Rams, Jan 06, 2018 1 vs. Seattle Seahawks, Jan 13, 2013 1 more at 1

Rushing Yards 13 at Los Angeles Rams, Jan 06, 2018 13 at New York Giants, Jan 08, 2012

Longest Runs 13 at Los Angeles Rams, Jan 06, 2018 13 at New York Giants, Jan 08, 2012 11 vs. San Francisco 49ers, Jan 20, 2013 Receptions 9 at Philadelphia Eagles, Jan 13, 2018 9 at Los Angeles Rams, Jan 06, 2018

...1 more at 9.

Receiving Yards 182 vs. San Francisco 49ers, Jan 20, 2013 180 vs. Green Bay Packers, Jan 22, 2017 101 at Philadelphia Eagles, Jan 13, 2018

Longest Receptions 73t vs. Green Bay Packers, Jan 22, 2017 46t vs. San Francisco 49ers, Jan 20, 2013

27 at Los Angeles Rams, Jan 06, 2018 .2 more at 27.

Receiving TDs 2 vs. Green Bay Packers, Jan 22, 2017 2 vs. San Francisco 49ers, Jan 20, 2013 1 at Los Angeles Rams, Jan 06, 2018 1 more at 1

All-purpose yards 182 vs. San Francisco 49ers, Jan 20, 2013

180 vs. Green Bay Packers, Jan 22, 2017 107 at Los Angeles Rams, Jan 06, 2018 Most TDs

2 vs. Green Bay Packers, Jan 22, 2017 2 vs. San Francisco 49ers, Jan 20, 2013 1 at Los Angeles Rams, Jan 06, 2018

...1 more at 1.

	JULIO	JONES' 100-	YARD	RECEIVING	GAMES (58): R	EGULAR SEAS	ON
DATE	TEAM	۸	Ю.	YDS.	AVG.	LG	TD
	at Buccaneers		6	115	19.2	49	0
10/02/11	at Seahawks		11	127	11.5	45	0
11/06/11	at Colts		3	131	43.7	80t	2
12/11/11	at Panthers		3	104	34.7	75t	2
12/26/11	at Saints		8	128	16.0	40	1
09/09/12	at Chiefs		6	108	18.0	31	2
10/28/12			5	123	24.6	63t	1
11/04/12	COWBOYS		5	129	25.8	48	0
11/25/12	at Buccaneers		6	147	24.5	80t	1
09/15/13	RAMS		11	182	16.5	81t	1
09/22/13	at Dolphins		9	115	12.8	28	0
	PATRIOTS		6	108	18.0	49	0
09/07/14			7	116	16.6	27	0
09/18/14	BUCCANEERS		9	161	17.9	40t	2
10/05/14			11	105	9.5	22	0
	at Buccaneers		8	119	14.9	39	0
	CARDINALS		10	189	18.9	41	1
	at Packers		11	259	23.5	79	1
12/21/14			7	107	15.3	24	0
09/14/15			9	141	15.7	44	2
09/20/15			13	135	10.4	37	0
	at Cowboys		12	164	13.7	45t	2
	BUCCANEERS		12	162	13.5	35	1
11/08/15			10	137	13.7	54	0
11/22/15			9	160	17.8	36	0
	at Jaguars		9	118	13.1	23	1
	PANTHERS		9	178	19.8	70t	1
01/03/16			9	149	16.6	29	0
	at Raiders		5	106	21.2	48	1
	PANTHERS		12	300	25.0	75t	1
	at Seahawks		7	139	19.9	36t	1
	CHARGERS		9	174	19.3	50	0
	at Buccaneers		8	111	13.9	21	1
11/13/16	_		10	135	13.5	29	0
12/04/16			7	113	16.1	21	0
	PACKERS		5	108	21.6	34	0
	at Panthers		6	118	19.7	34	0
	BUCCANEERS		12	253	21.1	51t	2
12/24/17			7	149	21.3	44	0
09/06/18	_		10	169	16.9	36	0
	BENGALS		9	173	19.2	49	0
	BUCCANEERS		10	144	14.4	32	0
10/22/18			9	104	11.6	19	0
	at Washington		7	121	17.3	35t	1
11/11/18	at Browns		7	107	15.3	30	1
	COWBOYS		6	118	19.7	34t	1
11/22/18			11	147	13.4	21	0
	at Packers		8	106	13.3	28	2
	at Buccaneers		9	138	15.3	37	1
09/15/19			5	106	21.2	54t	2
09/22/19			8	128	16.0	34	1
	at Cardinals		8	108	13.5	22	0
	SEAHAWKS		10	152	15.2	25	0
12/15/19			13	134	10.3	28	2
	JAGUARS		10	166	16.6	32	0
	SEAHAWKS		9	157	17.4	44	0
	at Vikings		8	137	17.1	40t	2
10/29/20	at Panthers		7	137	19.6	28	0

JULIO JONES' 100-YARD RECEIVING GAMES (3): POSTSEASON										
DATE	TEAM	NO.	YDS.	AVG.	LG	TD				
01/20/13	49ERS	11	182	16.5	46t	2				
01/22/17	PACKERS	9	180	20.0	73t	2				
01/13/18	at Eagles	9	101	11.2	21	0				

	JULI	10 JON	IES' 20:	20 GX	G REGI	JLAR	SEAS	ON ST	ATIST	ICS (F	ALCO	INS)		
	RECEIVING							RUSHING						
DATE	OPPONENT	P/S	NO.	YDS.	AVG.	LG	TD	NO.	YDS.	AVG.	LG	TD W,	L SCORE	
09/13	Seahawks	S	9	157	17.4	44	0	0	0	0.0	0	0 L	25-38	
09/20	at Cowboys	S	2	24	12.0	19	0	0	0	0.0	0	0 L	39-40	
09/27	Bears			ON INACTIVE LIST L									26-30	
10/05	at Packers	S	4	32	8.0	19	0	0	0	0.0	0	0 L	16-30	
10/11	Panthers						INACTI	VE				L	16-23	
10/18	at Vikings	S	8	137	17.1	40t	2	0	0	0.0	0	0 V	40-23	
10/25	Lions	S	8	97	12.1	28	0	0	0	0.0	0	0 L	22-23	
10/29	at Panthers	S	7	137	19.6	28	0	0	0	0.0	0	0 V	25-17	
11/08	Broncos	S	5	54	10.8	21t	1	0	0	0.0	0	0 V	34-27	
2020 T	OTALS	7-7	43	638	14.8	44	3	0	0	0.0	0	0 3-	6	

	JULI	0 JOI	NES' 20	19 GXI	G REGU	ILAR	SEAS	ON ST	ATIST	ICS (F	ALCO	NS)		
				REC	EIVING				RUS	HING				
DATE	OPPONENT	P/S	NO.	YDS.	AVG.	LG	TD	NO.	YDS.	AVG.	LG	TD	W/L	SCORE
09/08	at Vikings	S	6	31	5.2	10	1	0	0	0.0	0	0	L	12-28
09/15	Eagles	S	5	106	21.2	54t	2	0	0	0.0	0	0	W	24-20
09/22	at Colts	S	8	128	16.0	34	1	0	0	0.0	0	0	L	24-27
09/29	Titans	S	4	52	13.0	20	0	1	1	1.0	1	0	L	10-24
10/06	at Texans	S	3	42	14.0	20	0	0	0	0.0	0	0	L	32-53
10/13	at Cardinals	S	8	108	13.5	22	0	0	0	0.0	0	0	L	33-34
10/20	Rams	S	6	93	15.5	39	0	0	0	0.0	0	0	L	10-37
10/27	Seahawks	S	10	152	15.2	25	0	0	0	0.0	0	0	L	20-27
11/10	at Saints	S	3	79	26.3	54	0	0	0	0.0	0	0	W	26-9
11/17	at Panthers	S	6	91	15.2	48	0	1	-4	-4.0	-4	0	W	29-3
11/24	Buccaneers	S	5	68	13.6	31	0	0	0	0.0	0	0	L	22-35
11/28	Saints						INACTI	VE					L	18-26
12/08	Panthers	S	5	66	13.2	38	0	0	0	0.0	0	0	W	40-20
12/15	at 49ers	S	13	134	10.3	28	2	0	0	0.0	0	0	W	29-22
12/22	Jaguars	S	10	166	16.6	32	0	0	0	0.0	0	0	W	24-12
12/29	at Buccaneers	S	7	78	11.1	29	0	0	0	0.0	0	0	W	28-22+
2019 T		15-15	99	1,394	14.1	54t	6	2	-3	-1.5	1	0	7-9	

+	- C	ve	rti	me
---	-----	----	-----	----

	JULI	0 JOI	NES' 20	18 GXI	3 REGU	LAR :	SEAS	ON ST	ATIST	ICS (F	ALCO	NS)		
				REC	EIVING				RUS	HING				
DATE	OPPONENT	P/S	NO.	YDS.	AVG.	LG	TD	NO.	YDS.	AVG.	LG	TD '	W/L	SCORE
09/06	at Eagles	S	10	169	16.9	36	0	1	11	11.0	11	0	L	12-18
09/16	Panthers	S	5	64	12.8	30	0	0	0	0.0	0	0	W	31-24
09/23	Saints	S	5	96	19.2	58	0	0	0	0.0	0	0	L	37-43+
09/30	Bengals	S	9	173	19.2	49	0	0	0	0.0	0	0	L	36-37
10/07	at Steelers	S	5	62	12.4	18	0	0	0	0.0	0	0	L	17-41
10/14	Buccaneers	S	10	144	14.4	32	0	0	0	0.0	0	0	W	34-29
10/22	Giants	S	9	104	11.6	19	0	0	0	0.0	0	0	W	23-20
11/04	at Washington	S	7	121	17.3	35t	1	0	0	0.0	0	0	W	38-14
11/11	at Browns	S	7	107	15.3	30	1	0	0	0.0	0	0	L	16-28
11/18	Cowboys	S	6	118	19.7	34t	1	0	0	0.0	0	0	L	19-22
11/22	at Saints	S	11	147	13.4	21	0	1	1	1.0	1	0	L	17-31
12/02	Ravens	S	2	18	9.0	9	0	0	0	0.0	0	0	L	16-26
12/09	at Packers	S	8	106	13.3	28	2	0	0	0.0	0	0	L	20-34
12/16	Cardinals	S	6	82	13.7	22	1	0	0	0.0	0	0	W	40-14
12/23	at Panthers	S	4	28	7.0	11	1	0	0	0.0	0	0	W	24-10
12/30	at Buccaneers	S	9	138	15.3	37	1	0	0	0.0	0	0	W	34-32
2018 TO		16-16	113	1,677	14.8	58	8	2	12	6.0	11	0	7-9	

JULIO JONES' 2017 GXG REGULAR SEASON STATISTICS (FALCONS)

				RECI	EIVING			RUSHING						
DATE	OPPONENT	P/S	NO.	YDS.	AVG.	LG	TD	NO.	YDS.	AVG.	LG	TD	W/L	SCORE
09/10	at Bears	S	4	66	16.5	25	0	0	0	0.0	0	0	W	23-17
09/17	Packers	S	5	108	21.6	34	0	0	0	0.0	0	0	W	34-23
09/24	at Lions	S	7	91	13.0	18	0	0	0	0.0	0	0	W	30-26
10/01	Bills	S	3	30	10.0	16	0	0	0	0.0	0	0	L	17-23
10/15	Dolphins	S	6	72	12.0	18	0	0	0	0.0	0	0	L	17-20
10/22	at Patriots	S	9	99	11.0	16	1	0	0	0.0	0	0	L	7-23
10/29	at Jets	S	3	74	24.7	53	0	0	0	0.0	0	0	W	25-20
11/05	at Panthers	S	6	118	19.7	34	0	0	0	0.0	0	0	L	17-20
11/12	Cowboys	S	6	57	9.5	24	0	0	0	0.0	0	0	W	27-7
11/20	at Seahawks	S	5	71	14.2	29	0	0	0	0.0	0	0	W	34-31
11/26	Buccaneers	S	12	253	21.1	51t	2	1	15	15.0	15	0	W	34-20
12/03	Vikings	S	2	24	12.0	13	0	0	0	0.0	0	0	L	9-14
12/07	Saints	S	5	98	19.6	38	0	0	0	0.0	0	0	W	20-17
12/18	at Buccaneers	S	3	54	18.0	29	0	0	0	0.0	0	0	W	24-21
12/24	at Saints	S	7	149	21.3	44	0	0	0	0.0	0	0	L	13-23
12/31	Panthers	S	5	80	16.0	27	0	0	0	0.0	0	0	W	22-10
2017 TO	OTALS	16-16	88	1,444	16.4	53	3	1	15	15.0	15	0	10-6	

JULIO JONES' 2017 GXG POSTSEASON STATISTICS	(FALCONS)
ODLIG GOMES FOR GAG FOSISEASON STATISTICS	

			RUSHING										
DATE OPPONEN	IT P/S	NO.	YDS.	AVG.	LG	TD	NO.	YDS.	AVG.	LG	TD	W/L	SCORE
01/06 at Rams	S	9	94	10.4	27	1	1	13	13.0	13	0	W	26-13
01/13 at Eagles	S	9	101	11.2	21	0	0	0	0.0	0	0	L	10-15
2017 TOTALS	2-2	18	195	10.8	27	1	1	13	13.0	13	0	1-1	



YDUNGHDE

Kicker

BIRTHDATE 08/03/94

HEIGHT 5'1N"

WEIGHT 195 LBS

NFL EXP 3 YRS

ACQUIRED FA '19

HOMETOWN

SEOUL, SOUTH KOREA

GEORGIA SOUTHERN

FALCONS (2020)

- Connected on two 49-yard field goals and converted a successful onside kick vs. Seattle in Week 1
- Successfully made all four of his field goal attempts (42, 27, 41, 32) and made three extra point attempts vs. Dallas in Week 2.
- Made two-of-three field goal attempts and two-of-three extra point attempts vs. Chicago in Week 3.
- Inactive Week 4 vs. Green Bay.
- Connected on three-of-three field goal attempts, including a career-long 54-yard field goal vs. Carolina in Week 5.
- Tied his career high with 16 points scored on four-of-four field goals (50, 21, 47 & 43) and four extra points vs. Minnesota in Week 6. Koo leads the NFL with five games with at least four made field goals since the start of the 2019 season.
- Made two-of-two extra point attempts vs. Detroit in Week
- Connected on all four of his field goals (20, 37, 36, 29) and made one extra point against the Panthers in Week 8.
- Made two-of-two field goals (52, 35) and four-of-four extra points vs. Denver in Week 9.

CAREER

- 47-for-54 on field goals in his career, including a careerlong 54-yard kick.
- Played in eight games for the Falcons in 2019, converting 23-of-26 field goal attempts, 15 PATs and totaling 84 points. Koo led the NFL with most points from Week
- » Went four-for-four (37, 36, 48, 30) on field goals in his debut with the Falcons against the New Orleans Saints in Week 10 of 2019. Named NFC Special Teams Player of the Week for his performance.

- Made all four field goal attempts, including a 37-yarder, 35-yarder, 29-yarder, and a season-long 50-yarder during Week 14 against the Carolina Panthers in 2019. The Georgia Southern alum also recovered Damontae Kazee's fumble at the Carolina 16-yard line, which set up his 29-yard field goal. Named NFC Special Teams Player of the Week for his performance.
- » Spent time with the New England Patriots practice squad during October of 2019.
- Signed with the Atlanta Legends of the AAF in January of 2019 where he was 14-for-14 on field goals in eight
- Signed by the Los Angeles Chargers as a free agent following the 2017 NFL Draft: converted three of six fieldgoal attempts and all nine of his extra-point attempts.

HONORS

» NFC Special Teams Player of the Week (2x - Week 10, 2019; Week 14, 2019)

COLLEGE

- Became the first kicker in Georgia Southern history to be named a finalist for the Lou Groza Award.
- In 2016, he became the program's first FBS All-American (Third-Team).
- During his senior season (2016), he led the team in scoring with 85 points and also ranked second in the country for field goal percentage hitting 19 of 20 tries.
- At the end of his collegiate career, he set a new school record for career field goal percentage, hitting 31 of 35
- » Received All-Sun Belt honors.

PERSONAL

» One of four NFL players born in South Korea.

IN THE COMMUNITY

Giving Back

In 2019, his first season with the Falcons, Koo and a small group of teammates hosted a Thanksgiving Dinner for homeless women at the Atlanta Mission.

- Signed with the Los Angeles Chargers as an undrafted free agent following the 2017 NFL Draft.
- Signed with the Atlanta Legends of the AAF on January 14, 2019.

- » Signed to the New England Patriots practice squad on October 4, 2019.
- » Signed by the Atlanta Falcons on October 29, 2019.

	REGULA	R SEA	SON	CON	IPARI!	50N: I	KICK	ING	- NE	w o	RLEA	NS S/	AINTS			
DATE OPF	W/L	GP/GS	FGA	FGM	PCT	LONG	XPA	XPM	PTS	1-19	20-29	30-39	40-49	50+	KO	ТВ
11/10/19 ATL	@ NO W	Р	4	4	100%	48	2	2	14	0-0	0-0	1-1	0-0	0-0	7	3
11/28/19 ATL	vs. NO L	Р	2	3	66.7%	45	1	0	6	0-0	0-0	0-0	1-1	0-0	5	0
TOTALS	1/1	2/0	6	7	116.7%	48	3	2	20	0-0	0-0	1-1	1-1	0-0	12	3

		YOUNG	HOE KOO'	S NFL I	REGULAF	R SEAS	SON KI	CKING S	TATISTIC	25	
DATE	TEAM	GP	FGM	FGA	PCT.	LG	XP	XPA	PCT.	BLK	PTS
2020	Falcons	8	21	22	95.5	54	18	21	85.7	0	81
2019	Falcons	8	23	26	88.5	50	15	16	93.8	0	84
				Went	from L.A. Ch	argers to	Atlanta.				
2019	Chargers	0	0	0	0.0	0	0	0	0.0	0	0
2019	TOTAL	8	23	26	88.5	50	15	16	93.8	0	84
2018	Chargers	0	0	0	0.0	0	0	0	0.0	0	0
2017	Chargers	4	3	6	50.0	41	9	9	100.0	1	18
NFL TO	TALS	20	47	54	87.0	54	42	46	91.3	1	183
YOUR	NGHOE K	(00'S NF	L REGULA	R SEAS	ON FIELD	-GOAL	ACCUF	RACY ST	ATISTICS		

DATE	TEAM	1-19	PCT.	20-29	PCT.	30-39	PCT.	40-49	PCT.	50+	PCT.
2020	Falcons	0-0	0.0	5-5	100.0	6-6	100.0	7-8	87.5	3-3	100.0
2019	Falcons	0-0	0.0	6-6	100.0	9-10	90.0	7-9	77.8	1-1	100.0
				Went fr	om L.A. Cha	rgers to Atla	anta.				
2019	Chargers	0-0	0.0	0-0	0.0	0-0	0.0	0-0	0.0	0-0	0.0
2019	TOTAL	0-0	0.0	6-6	100.0	9-10	90.0	7-9	77.8	1-1	100.0
2018	Chargers	0-0	0.0	0-0	0.0	0-0	0.0	0-0	0.0	0-0	0.0
2017	Chargers	0-0	0.0	2-2	100.0	0-0	0.0	1-4	25.0	0-0	0.0
NFL TC	TALS	0-0	0.0	13-13	100.0	15-16	93.8	15-21	71.4	4-4	100.0

YOUNGHOE KOO'S SINGLE-GAME HIGHS: KICKER

Field Goals Made
5 at Tampa Bay Buccaneers, Dec 29, 2019
4 at Carolina Panthers, Oct 29, 2020
4 at Minnesota Vikings, Oct 18, 2020
4 at Minnesota Vikings, Oct 18, 2020
3 more at 4.
Points
4 vs. Denver Broncos, Nov 08, 2020
4 at Minnesota Vikings, Oct 18, 2020
3 more at 4.
Points
4 vs. Denver Broncos, Nov 08, 2020
4 at Minnesota Vikings, Oct 18, 2020
5 more at 4.
16 at Minnesota Vikings, Oct 18, 2020

Field Goal Attempts 5 at Tampa Bay Buccaneers, Dec 29, 2019 16 at Tampa Bay Buccaneers, Dec 29, 2019 at Carolina Panthers, Oct 29, 2020 ...1 more at 16.

4 at Minnesota Vikings, Oct 18, 2020 Special Teams Tackles 1 vs. Denver Broncos, Nov 08, 2020 ...4 more at 4.

Longest Field Goals Made 54 vs. Carolina Panthers, Oct 11, 2020
52 vs. Denver Broncos, Nov 08, 2020

PATs Made 4 vs. Denver Broncos, Nov 08, 2020 4 at Minnesota Vikings, Oct 18, 2020

50 at Minnesota Vikings, Oct 18, 2020

...1 more at 4.

1 more at 50

YOUNGHOE KOO'S 2020 GXG REGULAR SEASON STATISTICS (FALCONS) FIELD GOALS **EXTRA POINTS** PTS W/L SCORE DATE OPPONENT FGM FGA ΧP XPA BLK 09/13 Seahawks Ρ 2 2 100.0 49 1 2 50.0 0 L 25-38 4 4 100.0 100.0 15 39-40 09/20 at Cowboys 42 3 3 0 L Р 2 3 2 0 8 09/27 Bears 66.7 36 3 66.7 L 26-30 10/05 at Packers ON INACTIVE LIST 16-30 Р 3 3 100.0 54 1 100.0 0 10 16-23 10/11 Panthers 1 T 0 10/18 at Vikings Р 4 4 100.0 50 4 4 100.0 16 W 40-23 Р 0 2 2 2 10/25 Lions 0 0.0 0 100.0 0 L 22-23 10/29 at Panthers Р 4 4 100.0 37 1 2 50.0 0 13 W 25-17 P 2 2 11/08 Broncos 100.0 52 4 4 100.0 0 10 W 34-27 54 18 2020 TOTALS 95.5 81

YOUNGHOE KOO'S 2019 GXG REGULAR SEASON STATISTICS (CHARGERS/FALCONS)

				FIELD GO	ALS			EXI	RA POINTS				
DATE	OPPONENT		FGM	FGA	PCT	LG	XP	XPA	PCT	BLK	PTS	W/L	SCORE
09/08	Colts					NOT C	ON ROSTER					W	30-24+
09/15	at Lions					NOT C	ON ROSTER					L	10-13
09/22	Texans					NOT C	ON ROSTER					L	20-27
09/29	at Dolphins					NOT C	ON ROSTER					W	30-10
10/06	Broncos					NOT C	ON ROSTER					L	13-20
10/13	Steelers					NOT C	ON ROSTER					L	17-24
10/20	at Titans					NOT C	ON ROSTER					L	20-23
10/27	at Bears					NOT C	ON ROSTER					W	17-16
					Went	from Ch	nargers to F	alcons.					
11/10	at Saints	Р	4	4	100.0	48	2	2	100.0	0	14	W	26-9
11/17	at Panthers	Р	3	4	75.0	38	2	2	100.0	0	11	W	29-3
11/24	Buccaneers	Р	3	3	100.0	40	1	1	100.0	0	10	L	22-35
11/28	Saints	Р	2	3	66.7	45	0	1	0.0	0	6	L	18-26
12/08	Panthers	Р	4	4	100.0	50	4	4	100.0	0	16	W	40-20
12/15	at 49ers	Р	1	1	100.0	43	2	2	100.0	0	5	W	29-22
12/22	Jaguars	Р	1	2	50.0	23	3	3	100.0	0	6	W	24-12
12/29	at Buccaneers	Р	5	5	100.0	45	1	1	100.0	0	16	W	28-22+
2019 T	OTALS	8	23	26	88.5	50	15	16	93.8	0	84	9-7	

YOUNGHOE KOO'S 2018 GXG REGULAR SEASON STATISTICS (CHARGERS)

			FIELD GOA	LS			EXTRA	POINTS				
DATE	OPPONENT	FGM	FGA	PCT	LG	XP	XPA	PCT	BLK	PTS	W/L	SCORE
09/09	Chiefs				NOT ON	ROSTER					L	28-38
09/16	at Bills				NOT ON	ROSTER					W	31-20
09/23	at Rams				NOT ON	ROSTER					L	23-35
09/30	49ers				NOT ON	ROSTER					W	29-27
10/07	Raiders				NOT ON	ROSTER					W	26-10
10/14	at Browns				NOT ON	ROSTER					W	38-14
10/21	Titans				NOT ON	ROSTER					W	20-19
11/04	at Seahawks				NOT ON	ROSTER					W	25-17
11/11	at Raiders				NOT ON	ROSTER					W	20-6
11/18	Broncos				NOT ON	ROSTER					L	22-23
11/25	Cardinals				NOT ON	ROSTER					W	45-10
12/02	at Steelers				NOT ON	ROSTER					W	33-30
12/09	Bengals				NOT ON	ROSTER					W	26-21
12/13	at Chiefs				NOT ON	ROSTER					W	29-28
12/22	Ravens				DID NO	T PLAY					L	10-22
12/30	at Broncos				NOT ON	ROSTER					W	23-9
2018 T	OTALS 0	0	0	0.0	0	0	0	0.0	0	0	12-4	

YOUNGHOE KOO'S 2017 GXG REGULAR SEASON STATISTICS (CHARGERS)

				FIELD GO.	ALS			EXT	RA POINTS				
DATE	OPPONENT		FGM	FGA	PCT	LG	XP	XPA	PCT	BLK	PTS	W/L	SCORE
09/11	at Broncos	Р	0	1	0.0	0	3	3	100.0	0	3	L	21-24
09/17	Dolphins	P	1	3	33.3	41	2	2	100.0	0	5	L	17-19
09/24	Chiefs	Р	1	1	100.0	29	1	1	100.0	0	4	L	10-24
10/01	Eagles	P	1	1	100.0	28	3	3	100.0	0	6	L	24-26
10/08	at Giants					DID 1	NOT PLAY					W	27-22
10/15	at Raiders					DID 1	NOT PLAY					W	17-16
10/29	at Patriots					DID 1	NOT PLAY					L	13-21
11/12	at Jaguars					DID 1	NOT PLAY					L	17-20+
11/19	Bills					DID 1	NOT PLAY					W	54-24
11/23	at Cowboys					DID 1	NOT PLAY					W	28-6
12/03	Browns					DID 1	NOT PLAY					W	19-10
12/10	Washington					DID 1	NOT PLAY					W	30-13
12/24	at Jets					DID 1	NOT PLAY					W	14-7
12/31	Raiders					DID 1	NOT PLAY					W	30-10
2017 T	OTALS	4	3	6	50.0	41	9	9	100.0	0	18	8-6	

+ - Overtime

YOUNGHOE KOO'S 2018 GXG POSTSEASON STATISTICS (CHARGERS)

			FIELD GOA	\LS			EXTR	A POINTS	5			
DATE OPPON	IENT	FGM	FGA	PCT	LG	XP	XPA	PCT	BLK	PTS	W/L	SCORE
01/06 at Rave	ns				NOT C	N ROSTE	R				W	23-17
01/13 at Patri	ots				NOT C	N ROSTE	R				L	28-41
2018 TOTALS	0	0	0	0.0	0	0	0	0.0	0	0	1-1	



EHRIS INDSTRUM

BIRTHDATE 02/28/97 HEIGHT **6'4**"

WEIGHT 307 LBS

NFL EXP 2 YRS

ACQUIRED D1a '19

HOMETOWN

DUDLEY, MASS.

BOSTON COLLEGE

FALCONS (2020)

- Started at right guard in Week 1 against Seattle and helped the Falcons offense gain 506 total net yards, the most in a season opener by Atlanta since 2014.
- » Started at right guard and was part of an offensive line that surrendered only one sack in 37 pass attempts vs. Dallas in Week 2.
- Started at right guard and played on all 68 offensive snaps vs. Chicago in Week 3.
- Started at right guard vs. Green Bay in Week 4.
- Started at right guard and helped the Falcons offense rush for a season-high 166 yards vs. Carolina in Week 5.
- Started at right guard and contributed on all 80 offensive snaps vs. Minnesota in Week 6.
- Started at right guard vs. Detroit in Week 7.
- Started at right guard against the Panthers in Week 8.
- Started at right guard and contributed on all 71 offensive snaps vs. Denver in Week 9.

CAREER

Saw action in five games, making five starts during the 2019 season.

COLLEGE

- During his four-year career at Boston College saw action in 50 games, earning All-ACC honors twice and was named an All-American by the AFCA (second team), The Athletic (second team) and the Associated Press (third team)
- » In 2018, saw action in 12 games, not allowing a single sack and only three hurries, earning All-ACC first-team honors.
- Named All-ACC second-team honors after junior campaign, leading his team in career starts (36) and career games played (38). Helped lead a productive offensive line unit that ranked second in the ACC and tied for 13th nationally with just 13 sacks allowed.

PERSONAL

- » Member of the Shepherd Hill High School's offensive line that allowed the Rams to run for over 3,000 yards in junior and senior campaigns.
- » Named to the 2014 Massachusetts Football Coaches All-State team, a two-time ESPN Boston All-State selection, earned ESPN Boston's Lineman of the Year award as a senior
- Parents are Chris and Dawn Lindstrom, the second oldest of six children.
- His father, Chris, was a hall of fame lineman at Boston University and spent three seasons in the NFL, and his uncle, Eric, played defensive end at The Heights (1984-88)

IN THE COMMUNITY

Giving Back

- Last fall, Lindstrom and a small group of teammates packed food for families in need at the Atlanta Community Food Bank.
- During Halloween, the rookie offensive lineman dressed up in a Halloween costume and surprised patients with room-to-room visits at Children's Healthcare of Atlanta - Egleston.
- Also in 2019, Lindstrom participated in a ping pong tournament with military and local high school football players in a Pros vs. Joes event in Flowery Branch, Ga.
- » At Thanksgiving, Lindstrom participated in Falcons Feast where the Falcons offensive and defensive lines personally funded turkeys to be distributed to more than 800 families in need in the City of Atlanta.

TRANSACTIONS

Selected by the Atlanta Falcons in the first round (14th overall) of the 2019 NFL Draft.

CHRIS LINDSTROM'S NFL REGULAR SEASON STATISTICS

DATE	TEAM	GP	GS
2020	Falcons	9	9
2019	Falcons	5	5
NFL TO	OTALS	14	14

CHRIS LINDSTROM'S 2020 GXG REGULAR SEASON STATISTICS (I	FALCONS1	ì

DATE	OPPONENT	P/S	W/L	SCORE
09/13	Seahawks	S	L	25-38
09/20	at Cowboys	S	L	39-40
09/27	Bears	S	L	26-30
10/05	at Packers	S	L	16-30
10/11	Panthers	S	L	16-23
10/18	at Vikings	S	W	40-23
10/25	Lions	S	L	22-23
10/29	at Panthers	S	W	25-17
11/08	Broncos	S	W	34-27
2020 T	OTALS	9-9	3-6	

CHRIS LINDSTROM'S 2019 GXG REGULAR SEASON STATISTICS (FALCONS)

DATE	OPPONENT	P/S		W/L	SCORE
09/08	at Vikings	S		L	12-28
09/15	Eagles		INJURED RESERVE	W	24-20
09/22	at Colts		INJURED RESERVE	L	24-27
09/29	Titans		INJURED RESERVE	L	10-24
10/06	at Texans		INJURED RESERVE	L	32-53
10/13	at Cardinals		INJURED RESERVE	L	33-34
10/20	Rams		INJURED RESERVE	L	10-37
10/27	Seahawks		INJURED RESERVE	L	20-27
11/10	at Saints		INJURED RESERVE	W	26-9
11/17	at Panthers		INJURED RESERVE	W	29-3
11/24	Buccaneers		INJURED RESERVE	L	22-35
11/28	Saints		INJURED RESERVE	L	18-26
12/08	Panthers	S		W	40-20
12/15	at 49ers	S		W	29-22
12/22	Jaguars	S		W	24-12
12/29	at Buccaneers	S		W	28-22+
2019 T	OTALS	5-5		7-9	



ALEX MACK

Center

 $Q\ Q\ Q\ Q\ Q\ Q$

BIRTHDATE 11/19/85 неібнт **6'4**" WEIGHT 311 LBS NFL EXP.

12 YRS

ACQUIRED

FA '16

HOMETOWN

SANTA BARBARA, CALIF.

CALIFORNIA

FALCONS (2020)

- Started at center against Seattle and helped the offense gain 506 total net yards of offense, the most by Atlanta in a season opener since 2014.
- Started at center and was part of an offensive line that surrendered only one sack in 37 dropbacks vs. Dallas in Week 2.
- Started at center and contributed on all 68 offensive snaps vs. Chicago in Week 3.
- » Started at center vs. Green Bay in Week 4.
- Started at center and helped the Falcons offense record a season-high 166 rushing yards vs. Carolina in Week 5.
- Started at center and contributed on all 80 offensive snaps vs. Minnesota in Week 6.
- » Started at center vs. Detroit in Week 7.
- Started at center and played all 70 offensive snaps vs. Carolina in Week 8.
- Contributed on all 71 offensive snaps, while starting at center vs. Denver in Week 9.

CAREER

- A six-time Pro Bowler (2018, 2017, 2016, 2015, 2013, 2010), has started all 174 games in which he has played.
- One of three centers in Browns history to earn multiple Pro Bowl honors.
- » Started all 16 games at center in 2019.
- Started all 16 games at center in 2018, blocking for an offense that averaged 389.1 yards and 6.16 yards per play, the sixth-best mark in the NFL.
- » Named to the Pro Bowl (2018) for the fourth-straight season - third time as a Falcon.
- » In 2017, blocked for an offense that averaged 364.8 yards and 5.93 yards per play, the third-best mark in the NFL.
- Started at center and blocked for an offense that totaled 322 yards, including 124 on the ground, in a 26-13 Wild-Card win over the Los Angeles Ram. Named to the Pro Bowl for the third-straight season - second time as a Falcon.
- >> Started all 16 games at center, blocking for an offense that set a franchise record with 540 points and averaged 415.8 yards per game in 2016. Earned his fourth career Pro Bowl selection in his first season with the Falcons after anchoring the offensive line for the NFL's top scoring unit.
- Started at center and blocked for an offense that set a franchise record with 571 total yards against Carolina (10/2/16). Protected QB Matt Ryan as he became the 19th player in NFL history to throw for 500+ yards in a single game.
- » In 2015, Mack returned from injury to play in all 16 games

- and was selected to his third career Pro Bowl. Played every offensive snap (4,998 consecutive) through his first 80 career games, and was one of only four NFL offensive linemen to play every offensive snap for his team since at least 2009.
- » Played and started in five games during the 2014 season in Cleveland before going down with an injury. During those five games, the offense averaged 26.8 points per game, 383.2 total yards per game, 146.4 rushing yards per game, and 4.4 yards per carry.
- In 2013, earned his second career Pro Bowl selection and was named a second-team AP All-Pro. Started all 16 games at center, playing all 1,106 offensive snaps.
- Was voted a first-alternate to the AFC Pro Bowl squad after starting all 16 games at center in 2012. Part of an offensive line that helped Trent Richardson set Browns rookie records in rushing yards (950), rushing TDs (11) and total scrimmage yards (1,317).
- Started all 16 games at center in 2011, and did not miss an offensive snap, despite undergoing an appendectomy in October. In 2010, Mack anchored an offensive line that helped Peyton Hillis rush for 1,177 yards and 11 touchdowns. Earned his first career Pro Bowl selection and was named to Sports Illustrated's All-Pro team.
- » During his rookie season in 2009, Mack became the fifth rookie to start all 16 games at center and helped his teamrecord four consecutive games with more than 160 rushing yards.
- Was named to the Pro Football Weekly/Professional Football Writers of America All-Rookie team and selected to USA Today's All-Joe team. One of four rookie offensive linemen to start all 16 games in 2009, along with Buffalo's Andy Levitre (LG), Seattle's Max Unger (13 at RG, 3 at C) and Baltimore's Michael Oher (12 at RT, 4 at LT). Became just the fifth NFL rookie to start all 16 games at C since 1998, joining Damien Woody (New England, 1999), Alex Stepanovich (Arizona, 2004), Nick Mangold (Jets, 2006) and Samson Satele (Miami, 2007).

COLLEGE

- Was a two-time Rimington Trophy finalist, a two-time All-American and a four-time league academic honor roll honoree at California. Awarded the Draddy Trophy as a senior, given to college football's top scholar-athlete.
- Named the PAC-10 Conference's 2008 Scholar-Athlete of the Year and was a member of ESPN's All-Bowl Team in 2006 and 2008.
- Was a finalist for the Lowe's Senior CLASS Award, given for academic and athletic accomplishment.
- The 2008 winner of the Schlessinger Coaches Award, which recognizes outstanding athletic ability, academic success and community service at Cal.
- Did not allow any quarterback sacks or pressures on 397 pass plays in 2008. Was penalized just twice on a total of 832 snaps as a senior. Became the third player in PAC-10 Conference annals to receive the Morris Trophy in back-

to-back seasons.

- Led a line that allowed just 11 sacks in 2007, the thirdlowest figure in the country that year.
- » Redshirted as a freshman.
- Earned a degree in legal studies, spent his senior season as a graduate student and is working towards his master's degree.

PERSONAL

- » Participated in the NFL's second annual "NFL Pro Hollywood Boot Camp" during the 2013 offseason, which offered a comprehensive overview of creative disciplines in the film industry including screenwriting, directing, producing and film financing.
- Attended San Marcos High School (Santa Barbara, Calif.). Played on both the offensive and defensive lines.
- » Named the Channel League's co-Most Valuable Player on defense and a first team all-league selection. Was a two-

- time All-CIF choice and a three-time all-county and all-league member. Named to Prep Star's All-West team as a senior, helping his team rush for 2,031 yards in 2003.
- Added four letters in wrestling, advancing to the state wrestling tournament as a CIF heavyweight champion and compiled a 28-2 record on the mat as a senior, when he ranked second in the state.
- Embarked on his second weeklong visit to U.S. troops at military bases in Iraq this offseason. In 2011, Mack went on his first weeklong visit to U.S. troops at military bases throughout Afghanistan and Kyrgyzstan during the offseason as part of the NFL USO program; his father and cousin both served in the military.
- » Enjoys helping children, including through school visits and reading to kids.
- An avid traveler who has visited Australia, Brazil, England, France, Greece, Indonesia, Italy, Japan, Morocco, Portugal, Spain, Taiwan, Thailand and Turkey.
- » An avid reader with diverse tastes, including historicalfiction, science-fiction and fantasy books.

IN THE COMMUNITY

Giving Back

» During Thanksgiving of 2019, Mack participated in Falcons Feast where the Falcons offensive and defensive lines personally funded turkeys to be distributed to more than 800 families in need in the City of Atlanta.

- » Originally selected by Cleveland Browns in the first round (21st overall) of 2009 NFL Draft.
- » Signed to offer sheet by Jacksonville Jaguars on April 11, 2014. Re-signed by Browns after the team exercised first-refusal rights on April 14, 2014.
- » Signed by the Atlanta Falcons as an unrestricted free agent on March 9, 2016.

		A	LEX M	ACK'S NFL REGULAR SEASON STATISTICS
DATE	TEAM	GP	GS	
2020	Falcons	9	9	
2019	Falcons	16	16	
2018	Falcons	16	16	
2017	Falcons	16	16	
2016	Falcons	16	16	
2015	Browns	16	16	
2014	Browns	5	5	
2013	Browns	16	16	
2012	Browns	16	16	
2011	Browns	16	16	
2010	Browns	16	16	
2009	Browns	16	16	
NFL TO	TALS	174	174	

			ALEX	MACK'S NFL POSTSEASON STATISTICS
DATE	TEAM	GP	GS	
2017	Falcons	2	2	
2016	Falcons	3	3	
NFL TO	TALS	5	5	

ALEX MACK'S 2020 GXG REGULAR SEASON STATISTICS (FALCONS) DATE OPPONENT P/S W/L SCORE 09/13 Seahawks S L 25-38 09/20 at Cowboys S 39-40 L 09/27 Bears 26-30 S L 10/05 at Packers S 16-30 L 10/11 Panthers S L 16-23 10/18 at Vikings S W 40-23 S 22-23 10/25 Lions L 10/29 at Panthers S W 25-17 11/08 Broncos S W 34-27 2020 TOTALS 3-6

	ALEX	MAC	CK'S 2019 GXG REGULAR SEASON STATISTICS (FALCONS)		ĺ
DATE (OPPONENT	P/S		W/L	
09/08 a	at Vikings	S		L	
09/15 E	Eagles	S		W	
09/22 a	at Colts	S		L	
09/29 1	Titans	S		L	
0/06 a	at Texans	S		L	
0/13 a	at Cardinals	S		L	
0/20 F	Rams	S		L	
0/27 9	Seahawks	S		L	
1/10 a	at Saints	S		W	
1/17 a	at Panthers	S		W	
1/24 E	Buccaneers	S		L	
1/28	Saints	S		L	
2/08 F	Panthers	S		W	
2/15 a	at 49ers	S		W	
2/22 J	Jaguars	S		W	
2/29 a	at Buccaneers	S		W	
019 TO	TALS	16-16		7-9	

+	Overtime

	ALEX	MAC	K'S 2018 GXG REGULAR SEASON STATISTICS (FALCONS)		
DATE	OPPONENT	P/S		W/L	SCORE
09/06	at Eagles	S		L	12-18
09/16	Panthers	S		W	31-24
09/23	Saints	S		L	37-43+
09/30	Bengals	S		L	36-37
10/07	at Steelers	S		L	17-41
10/14	Buccaneers	S		W	34-29
10/22	Giants	S		W	23-20
11/04	at Washington	S		W	38-14
11/11	at Browns	S		L	16-28
11/18	Cowboys	S		L	19-22
11/22	at Saints	S		L	17-31
12/02	Ravens	S		L	16-26
12/09	at Packers	S		L	20-34
12/16	Cardinals	S		W	40-14
12/23	at Panthers	S		W	24-10
12/30	at Buccaneers	S		W	34-32
2018 T	OTALS	16-16		7-9	
+ - Overt	ime				



JAKE MATTHEWS

Tackle

BIRTHDATE **02/11/92**

HEIGHT

WEIGHT 309 LBS NFL EXP.
7 YRS

ACQUIRED

D1 '14

HOMETOWN

MISSOURI CITY, TEXAS

TEXAS A&M

FALCONS (2020)

- Started at left tackle against Seattle and helped the Falcons offense gain 506 total net yards, the most by Atlanta in a season opener since 2014.
- Started at left tackle and was part of an offensive line that surrendered only one sack on 37 dropbacks vs. Dallas in Week 2.
- Started at left tackle and contributed on all 68 offensive snaps vs. Chicago in Week 3.
- » Started at left tackle vs. Green Bay in Week 4.
- Started at left tackle and helped the Falcons rush for a season-high 166 yards vs. Carolina in Week 5.
- Started at left tackle and contributed on all 80 offensive snaps vs. Minnesota in Week 6.
- » Started at left tackle vs. Detroit in Week 7.
- Started at left tackle and played all 70 offensive snaps vs. Carolina in Week 8.
- Started at left tackle and contributed on all 71 offensive snaps vs. Denver in Week 9.

CAREER

- In seven seasons, has started all 104 games that he has played in.
- » Started all 16 games at left tackle in 2019.
- Started at left tackle all 16 games in 2018, blocking for an offense that averaged 389.1 yards and 6.16 yards per play, the sixth-best mark in the NFL.
- » Named to his first Pro Bowl (2018) as a replacement for Redskins offensive tackle Trent Williams.
- In 2017, blocked for an offense that has averaged 364.8 yards and 5.93 yards per play, the third-best mark in the NFL.
- Started at left tackle and blocked for an offense that totaled 322 yards, including 124 on the ground, in a 26-13 Wild-Card win over the Los Angeles Rams.
- Started all 16 games at left tackle, blocking for an offense that set a franchise record with 540 points and averaged 415.8 yards per game in 2016.
- Started at left tackle and blocked for an offense that set a franchise record with 571 total yards against Carolina (10/2/16).
- » Protected QB Matt Ryan as he became the 19th player in NFL history to throw for 500+ yards in a single game.
- » Started all 16 games at left tackle and blocked for an offense that ranked seventh in the NFL averaging 374.1 yards per game in 2015. Protected Matt Ryan's blindside as the quarterback became one of four passers to throw for 4,000 yards in each of the last five seasons.

- Started 15 games at left tackle during his rookie season in 2014, and blocked for an offense that broke several franchise records
- Started at left tackle and helped block for an offense that generated a franchise record 548 yards of total offense vs. New Orleans (9/7/14).
- Started at left tackle and helped block for an offense that scored 56 points (2nd most in franchise history) and recorded 488 total yards vs Tampa Bay (9/18/14).

COLLEGE

- » Appeared in 52 games for Texas A&M, starting his final 46 contests, the first 33 at right tackle and the final 13 on the left side.
- » As a senior, was a consensus All-American and a unanimous All-Southeastern Conference first-team selection. He was recipient of the Bobby Bowden Award, presented for high performance on the field, in class and in the community.
- » In 2012, earned first-team All-American honors from The NFL Draft Report and the Football Writers of America Association, adding second-team accolades from the Walter Camp Football Foundation and third-team recognition from the Associated Press.
- As a sophomore, quickly developed into the cornerstone of the Aggies' offensive front that allowed just nine sacks in 13 games and set then-school records for total offense (seventh in the nation at 490.2 ygg), passing (291.1 ygg) and scoring (11th nationally at 39.08 pgg) offense. The sophomore delivered 13 touchdown-resulting blocks and 96 key blocks/knockdowns while helping the Aggies rush for 199.2 yard per game.
- In 2011, was named to ESPN.com's All-Big 12 Conference Freshman team and was an honorable mention All-Big 12 pick. He was one of 10 freshman to letter for the Aggies, starting the final seven games of the season.

PERSONAL

- Matthews is the next to carry on the family NFL tradition. He is the fourth family member to be selected in the first round of the draft and the seventh to reach the National Football League.
- » Matthews' NFL linage began with Clay Matthews Sr., who played four seasons for the San Francisco 49ers in the 1950's. His father, Bruce Matthews, was a 14-time Pro Bowl selection and Green Bay Packers LB Clay Matthews Ill is his crusin
- » Attended Elkins High School in Missouri City, Texas. Was named first-team all-district and all-greater Houston honoree. Matthews also had offers from Oklahoma, Alabama, Arkansas, Oregon, Texas, Texas Tech, USC and Stanford.
- » Was a consensus All-American selection in high school. Earned a five-star rating from Scout.com, as that recruiting

- service regarded him as the best offensive guard in the nation.
- » Rated as the seventh-best offensive tackle in the prep ranks, placed 48th on the Rivals100 team while also being named the eighth-best overall prospect in the state of
- Texas by Rivals.com.
- » A university studies major in the Mays Business School at Texas A&M.
- » Son of Carrie and Bruce Matthews.

IN THE COMMUNITY

Giving Back

- » In 2019, Matthews and a small group of teammates spent a day with rising seniors from Carver High School and Mill Creek High School football teams, participating in team meetings and at practice.
- » As part of the Falcons Hometown Huddle last year, Matthews served food from a food truck and visited with the Atlanta Fire Rescue Station 1.

TRANSACTIONS

» Selected as a first-round (6th overall) draft choice by the Atlanta Falcons in 2014.

		JAI	KE MA	TTHEWS' NFL REGULAR SEASON STATISTICS
DATE	TEAM	GP	GS	
2020	Falcons	9	9	
2019	Falcons	16	16	
2018	Falcons	16	16	
2017	Falcons	16	16	
2016	Falcons	16	16	
2015	Falcons	16	16	
2014	Falcons	15	15	
NFL TC	TALS	104	104	

JAKE MATTHEWS' NFL POSTSEASON STATISTICS							
DATE	TEAM	GP	GS				
2017	Falcons	2	2				
2016	Falcons	3	3				
NFL TOTALS 5		5					

	JAKE MATTHEWS' 2020 GXG REGULAR SEASON STATISTICS (FALCONS)								
DATE	OPPONENT	P/S		W/L	SCORE				
09/13	Seahawks	S		L	25-38				
09/20	at Cowboys	S		L	39-40				
09/27	Bears	S		L	26-30				
10/05	at Packers	S		L	16-30				
10/11	Panthers	S		L	16-23				
10/18	at Vikings	S		W	40-23				
10/25	Lions	S		L	22-23				
10/29	at Panthers	S		W	25-17				
11/08	Broncos	S		W	34-27				
2020 T	OTALS	9-9		3-6					

JAKE MATTHEWS' 2019 GXG REGULAR SEASON STATISTICS (FALCONS) DATE OPPONENT P/S W/L SCORE 09/08 at Vikings S L 12-28 09/15 Eagles S W 24-20 24-27 09/22 at Colts S ı 09/29 Titans S 10-24 L 10/06 at Texans S L 32-53 10/13 at Cardinals S 33-34 L 10-37 10/20 Rams S L 10/27 Seahawks S L 20-27 11/10 at Saints S W 26-9 11/17 at Panthers S W 29-3 11/24 Buccaneers S ī 22-35 11/28 Saints S L 18-26 12/08 Panthers S W 40-20 12/15 at 49ers S W 29-22 12/22 Jaguars S W 24-12

2019 TOTALS + - Overtime

12/29 at Buccaneers

S

16-16

	JAKE N	IATTI	HEWS' 2018 GXG REGULAR SEASON STATISTICS (FALCON	IS)	
DATE	OPPONENT	P/S		W/L	SCORE
09/06	at Eagles	S		L	12-18
09/16	Panthers	S		W	31-24
09/23	Saints	S		L	37-43+
09/30	Bengals	S		L	36-37
10/07	at Steelers	S		L	17-41
10/14	Buccaneers	S		W	34-29
10/22	Giants	S		W	23-20
11/04	at Washington	S		W	38-14
11/11	at Browns	S		L	16-28
11/18	Cowboys	S		L	19-22
11/22	at Saints	S		L	17-31
12/02	Ravens	S		L	16-26
12/09	at Packers	S		L	20-34
12/16	Cardinals	S		W	40-14
12/23	at Panthers	S		W	24-10
12/30	at Buccaneers	S		W	34-32
2018 T	OTALS	16-16		7-9	

28-22+

W

7-9



FALCONS (2020)

- » Contributed on special teams in Weeks 1-3.
- » Active, but did not play in Weeks 4-9.

CAREER

- » He has seen action in 43 career games with 17 starts.
- » Played in 15 games with four starts at guard for Cleveland in 2019 and blocked for an offense that helped Pro Bowler Nick Chubb rush for a career-high 1,494 yards on 298 carries and eight touchdowns.
- » Originally signed with the Tennesee Titans as an undrafted free agent in 2014.
- » Has spent time with the Arena Football League, Green Bay Packers and Cleveland Browns.

COLLEGE

- » Played in 31 games with 16 starts.
- » All-American Athletic Conference First Team; Team Captain; Iron Man Award Winner. (2013)
- » Conference USA All-Freshman Team (2010)

PERSONAL

- Born and raised in Miami, Florida.
- » Has a twin brother, Jordan McCray.

- » Signed with the Tennessee Titans as an undrafted free agent on May 12, 2014; waived on August 30, 2015.
- » Joined the AAF's Orlando Predators; Assigned to the Tampa Bay Storm on October 14, 2016.
- » Signed with the Green Bay Packers on March 29, 2017; Re-signed on March 12, 2018.
- » Traded to the Cleveland Browns on August 31, 2019.
- » Signed with the Atlanta Falcons on March 27, 2020.

	JUSTIN MCCRAY'S NFL REGULAR SEASON STATISTICS								
DATE	TEAM	GP	GS						
2020	Falcons	3	0						
2019	Browns	15	4						
				Went from Green Bay to Cleveland.					
2019	Packers	0	0						
2019	TOTAL	15	4						
2018	Packers	12	5						
2017	Packers	13	8						
NFL TO	TALS	43	17						

JUSTIN MCCRAY'S 2020 GXG REGULAR SEASON STATISTICS (FALCONS) DATE OPPONENT P/S W/L SCORE 09/13 Seahawks 25-38 09/20 at Cowboys Р 39-40 L 09/27 Bears Р 26-30 ī 10/05 at Packers DID NOT PLAY (NON-INJURY) 16-30 L 10/11 Panthers DID NOT PLAY (NON-INJURY) ī 16-23 10/18 at Vikings DID NOT PLAY (NON-INJURY) W 40-23 10/25 Lions DID NOT PLAY (NON-INJURY) L 22-23 10/29 at Panthers DID NOT PLAY (NON-INJURY) W 25-17 11/08 Broncos DID NOT PLAY (NON-INJURY) W 34-27 2020 TOTALS 3-0 3-6

JL	JSTIN MC	CRAY'	S 2019 GXG REGULAR SEASON STATISTICS (PACKERS/BI	ROW	NS)
DATE	OPPONENT	P/S		W/L	SCORE
09/05	at Bears		DID NOT PLAY	W	10-3
			Went from Packers to Browns.		
09/16	at Jets		DID NOT PLAY (NON-INJURY)	W	23-3
09/22	Rams	S		L	13-20
09/29	at Ravens	Р		W	40-25
10/07	at 49ers	Р		L	3-31
10/13	Seahawks	Р		L	28-32
10/27	at Patriots	S		L	13-27
11/03	at Broncos	Р		L	19-24
11/10	Bills	Р		W	19-16
11/14	Steelers	Р		W	21-7
11/24	Dolphins	Р		W	41-24
12/01	at Steelers	S		L	13-20
12/08	Bengals	Р		W	27-19
12/15	at Cardinals	Р		L	24-38
12/22	Ravens	Р		L	15-31
12/29	at Bengals	S		L	23-33
2019 T	OTALS	14-4		7-9	

	JUSTIN MCCRAY'S 2018 GXG REGULAR SEASON STATISTICS (PACKERS)								
DATE	OPPONENT	P/S		W/L/ T	SCORE				
09/09	Bears	S		W	24-23				
09/16	Vikings	S		Т	29-29				
09/23	at Washington	S		L	17-31				
09/30	Bills		INACTIVE	W	22-0				
10/07	at Lions		DID NOT PLAY (NON-INJURY)	L	23-31				
10/15	49ers	Р		W	33-30				
10/28	at Rams		INACTIVE	L	27-29				
11/04	at Patriots		INACTIVE	L	17-31				
11/11	Dolphins	Р		W	31-12				
11/15	at Seahawks	Р		L	24-27				
11/25	at Vikings	Р		L	17-24				
12/02	Cardinals	Р		L	17-20				
12/09	Falcons	S		W	34-20				
12/16	at Bears	Р		L	17-24				
12/23	at Jets	Р		W	44-38+				
12/30	Lions	S		L	0-31				
2018 TO		12-5		6-9-1					

+ - Overtime

	JUSTIN	MCC	RAY'S 2017 GXG REGULAR SEASON STATISTICS (PACKER	(S)	
DATE	OPPONENT	P/S		W/L	SCORE
09/10	Seahawks	Р		W	17-9
09/17	at Falcons	S		L	23-34
09/24	Bengals	Р		W	27-24+
09/28	Bears	S		W	35-14
10/08	at Cowboys	S		W	35-31
10/15	at Vikings	Р		L	10-23
10/22	Saints	S		L	17-26
11/06	Lions	Р		L	17-30
11/12	at Bears	S		W	23-16
11/19	Ravens	S		L	0-23
11/26	at Steelers		DID NOT PLAY (NON-INJURY)	L	28-31
12/03	Buccaneers		DID NOT PLAY (NON-INJURY)	W	26-20+
12/10	at Browns	Р		W	27-21+
12/17	at Panthers		DID NOT PLAY (NON-INJURY)	L	24-31
12/23	Vikings	S		L	0-16
12/31	at Lions	S		L	11-35
2017 T	OTALS	13-8		7-9	
+ - Overt	ime				



FALCONS (2020)

- Started at right tackle against Seattle and helped the offense gain 506 total net yards, the most by Atlanta in a season opener since 2014.
- Started at right tackle vs. Dallas in Week 2, but had to leave the game due to injury.
- » Inactive vs. Chicago in Week 3.
- » Started at right tackle vs. Green Bay in Week 4.
- Started at right tackle and helped the Falcons rush for a season-high 166 yards vs. Carolina in Week 5.
- Started at right tackle and contributed on all 80 offensive snaps vs. Minnesota in Week 6.
- » Started at right tackle vs. Detroit in Week 7.
- » Played all 70 offensive snaps at right tackle vs. Carolina in Week 8.
- Started at right tackle and contributed on all 71 offensive snaps vs. Denver in Week 9.

COLLEGE

» Played in 53 games with 47 starts for the Huskies at right tackle in four seasons.

» Started all 16 games as a rookie in 2019.

- In 2018, was named to the All-Pac-12 first team and won the Morris Trophy as the top offensive lineman in the Pac-12
- » In four years, McGary played 3,216 snaps and only allowed six sacks.

PERSONAL

- As a senior at Fife, was named the South Puget Sound League's 2A Defensive Lineman of the Year also first-team All-SPSL at tight end and defensive line.
- » Recorded 76 tackles during senior season, and 51 tackles as a junior, earning first-team All-SPSL at both tight end and defensive line.
- Was a standout basketball player for the Trojans.
- » Played football for Coach Kent Nevin.

CAREER

IN THE COMMUNITY

Giving Back

- » As a rookie in 2019, McGary served dinner to pediatric cancer patients and their families at the Ronald McDonald House in Atlanta.
- » Last year, McGary participated in a ping pong tournament with military and local high school football players in a Pros vs. Joes event in Flowery Branch, Ga.
- » During Thanksgiving of 2019, McGary participated in Falcons Feast where the Falcons offensive and defensive lines personally funded turkeys to be distributed to more than 800 families in need in the City of Atlanta.

TRANSACTIONS

» Selected by the Atlanta Falcons in the first round (31st overall) of the 2019 NFL Draft.

		KAL	EB M	CGARY'S NFL REGULAR SEASON STATISTICS
DATE	TEAM	GP	GS	
2020	Falcons	8	8	
2019	Falcons	16	16	
NFL TO	OTALS	24	24	

19/13 Seahawks S		VALEE	MOC	ADVIC 2020 CVC DECIII AD CEACON CTATICTICS (FALCON	ie)	
19/13 Seahawks S	DATE			AKT 3 2020 OAB REBULAK SEASUN SIMIISIICS (FALCUN		SCORI
19/20 at Cowboys S						25-38
ON INACTIVE LIST	, .		S			39-40
Dotation Panthers S Dotation S Dotation				ON INACTIVE LIST	L	26-30
Marcon M	10/05	at Packers	S		L	16-30
Document Document	10/11	Panthers	S		L	16-23
No. No.	0/18	at Vikings	S		W	40-23
V	0/25	Lions	S		L	22-23
Section	0/29	at Panthers	S		W	25-17
KALEB MCGARY'S 2019 GXG REGULAR SEASON STATISTICS (FALCONS) ATE OPPONENT	1/08	Broncos	S		W	34-27
NATE OPPONENT P/S	2020 T	OTALS	8-8		3-6	
1		KALE	3 MCG	ARY'S 2019 GXG REGULAR SEASON STATISTICS (FALCON	IS)	
1 1 1 1 1 1 1 1 1 1	DATE	OPPONENT	P/S		W/L	SCORE
109/22 at Colts S L 24 109/29 Titans S L 10 10/06 at Texans S L 33 10/13 at Cardinals S L 33 10/20 Rams S L 10 10/27 Seahawks S L 20 10/10 at Saints S W 20 10/17 at Panthers S W 20 10/24 Buccaneers S L 22 10/28 Saints S L 18 10/20 Panthers S W 40 10/20 Panthers Pant	09/08	at Vikings	S		L	12-28
109/22 at Colts S L 24 109/29 Titans S L 10 10/06 at Texans S L 33 10/13 at Cardinals S L 33 10/20 Rams S L 10 10/27 Seahawks S L 20 10/10 at Saints S W 20 10/17 at Panthers S W 20 10/24 Buccaneers S L 22 10/28 Saints S L 18 10/20 Panthers S W 40 10/20 Panthers Pant	09/15	Eagles	S		W	24-20
0/06 at Texans S 0/13 at Cardinals S 0/20 Rams S 0/27 Seahawks S 1/10 at Saints S 1/17 at Panthers W 2/24 Buccaneers S 1/28 Saints S 1/28 Saints S 1/28 Panthers W 4/28 Panthers W 4/28 Panthers W 4/29 Panthers W 4/20 Panthers W <td></td> <td></td> <td>S</td> <td></td> <td>L</td> <td>24-27</td>			S		L	24-27
0/13 at Cardinals S 0/20 Rams S 0/27 Seahawks S 1/10 at Saints S 1/17 at Panthers S 1/24 Buccaneers S 1/28 Saints S 1/28 Panthers S W 40 W 40	09/29	Titans	S		L	10-24
0/20 Rams S 0/27 Seahawks S 1/10 at Saints S 1/17 at Panthers S 1/24 Buccaneers S 1/28 Saints S 1/28 Saints S 1/29 Panthers L 18 V 40 18 V 40 19 V 40 10 V <td>0/06</td> <td>at Texans</td> <td>S</td> <td></td> <td>L</td> <td>32-53</td>	0/06	at Texans	S		L	32-53
0/27 Seahawks S 1/10 at Saints S 1/17 at Panthers S 1/24 Buccaneers S 1/28 Saints S 1/28 Saints S 1/20 Panthers S 1/28 W 40	0/13	at Cardinals	S		L	33-34
1/10 at Saints S 1/17 at Panthers S 1/24 Buccaneers S 1/28 Saints S 1/28 Panthers L 1/28 1/28 1/28 1/28 1/28 1/28 1/29 1/29 1/29 1/20 1	0/20	Rams	S		L	10-37
1/17 at Panthers S 1/24 Buccaneers S 1/28 Saints S 1/28 Panthers L 1/28 V 40	0/27	Seahawks	S		L	20-27
1/24 Buccaneers S 1/28 Saints S 1/20 Panthers W 40 W 40	1/10	at Saints	S		W	26-9
7/28 Saints S L 18 2/08 Panthers S W 40	1/17	at Panthers	S		W	29-3
2/08 Panthers S W 40	1/24	Buccaneers	S		L	22-35
7 - 7 - 1 - 1 - 1 - 1 - 1 - 1 - 1 - 1 -	1/28	Saints	S		L	18-26
2/15 at 49ers S W 29	2/08	Panthers	S		W	40-20
	2/15	at 49ers	S		W	29-22

2019 TOTALS + - Overtime

12/22 Jaguars

12/29 at Buccaneers

S

S

16-16

W

7-9

24-12

W 28-22+



STEVEN MEANS

Defensive End

BIRTHDATE **09/16/90**

HEIGHT **6'3"** 263 LBS

NFL EXP.

5 YRS

ACQUIRED FA '18

HOMETOWN

BUFFALO, N.Y.

BUFFALO

during his 2018 season with the Falcons.

Saw action in eight games making four starts, recording 14 tackles (seven solo), three tackles for loss and one sack

Played in 10 games for the Tampa Bay Buccaneers during

Spent time with the Baltimore Rayens, Houston Texans.

» Played in six games for the Eagles in 2017, recording one

FALCONS (2020)

- Contributed on defense and special teams vs. Seattle in Week 1.
- » Recorded three total tackles (two solo) and one quarterback hit vs. Dallas in Week 2.
- Started at defensive end and notched two total tackles (one solo) and one quarterback hit vs. Chicago in Week 3.
- Started at defensive end and recorded four total tackles (three solo) vs. Green Bay in Week 4.
- » Registered four total tackles (one solo) vs. Carolina in Week 5.
- » Notched one total tackle and one quarterback hit vs. Minnesota in Week 6. Helped limit the Vikings to 32 net rushing yards, the fewest rushing yards allowed by the Falcons since Week 4 of 2006.
- Tallied five total tackles (two solo) and one tackle for loss vs. Detroit in Week 7.
- » Recorded one solo tackle vs. Carolina in Week 8.
- » Started at defensive end vs. Denver in Week 9.

sack and three tackles.

his rookie season

and Philadelphia Eagles.

- » Played four seasons at the University of Buffalo.
- » Registered 186 total tackles, 30.5 tackles for loss, 19.5 sacks, three forced fumbles, two interceptions and five blocked kicks.

PERSONAL

- » Attended Grover Cleveland High School in Buffalo where he participated in basketball, track and field, swimming and football.
- Father, Steven Means, Sr., played football at Buffalo State College.

CAREER

IN THE COMMUNITY

Giving Back

- » Since joining the Falcons in 2018, Means has been a member of the Falcons Social Justice Committee, which is dedicated to addressing social justice issues within the Atlanta community.
- » Last year, Means visited the Thomasville Heights Boys & Girls Club in Atlanta and facilitated coversations with 15 teenage males about the stigma of mental health and the stability in black culture.
- » Means also participated in a police ride-along in Atlanta where he was paired with a police officer to get a look at the life of an officer on duty.

- » Signed by the Tampa Bay Buccaneers in the fifth round (147th overall) of the 2013 NFL Draft.
- » Signed to the Baltimore Ravens practice squad on October 7, 2014. Added to the Ravens active roster on December 23, 2014.
- » Signed to the Houston Texans practice squad on October 21, 2015.
- » Signed on to the Philadelphia Eagles active roster on December 8, 2015. Waived by the Eagles on September 1, 2018.
- » Signed by the Atlanta Falcons on September 10, 2018.
- » Signed a one-year contract extension on February 13, 2019.

REGULAR SEASON COMPARISON: DEFENSIVE - NEW ORLEANS SAINTS MISC TACKLES OPP W/L GP/GS SOLO ASST SACK YDS. INT TFL QBH TD 12/29/13 TB @ NO Р 0 0 L 0 0 0 0 0 0 TOTALS 1/0 0/1 0 0.0 0 0 0 0 0 0

		STEVEN	MEA	NS	5' N	IFL	. RI	EGU	LAF	ł SE	ASC	JN I	DEF	EN!	SIV	E !	5T.	AT	ISTI	ICS	•					
							TA	ACKLE	S			IN	ITERC	EPTI	ONS	5	FL	ΙМВ	LES			ST			MIS	5C
DATE	TEAM	GP	GS	TK	S	Α	TFL	YDS	SK	YDS	QBH	NO	YDS	LG	TD	PD	FF	FR	YDS	ΤK	S	Α	FF	FR	S	Α
2020	Falcons	9	4	20	10	10	1	2	0.0	0.0	3	0	0	0	0	0	0	0	0	0	0	0	0	0	0	0
2019	Falcons	0	0	0	0	0	0	0	0.0	0.0	0	0	0	0	0	0	0	0	0	0	0	0	0	0	0	0
2018	Falcons	8	4	14	7	7	3	11	1.0	7.0	1	0	0	0	0	0	0	0	0	0	0	0	0	0	0	0
2017	Eagles	6	0	3	3	0	2	8	1.0	7.0	2	0	0	0	0	0	0	0	0	0	0	0	0	0	0	0
2016	Eagles	8	0	3	2	1	0	0	1.0	5.0	0	0	0	0	0	0	1	0	0	0	0	0	0	0	0	0
2015	Eagles	0	0	0	0	0	0	0	0.0	0.0	0	0	0	0	0	0	0	0	0	0	0	0	0	0	0	0
2014	Ravens	0	0	0	0	0	0	0	0.0	0.0	0	0	0	0	0	0	0	0	0	0	0	0	0	0	0	0
							Wer	nt fron	1 Tar	npa B	ay to E	Baltin	nore.													
2014	Buccaneer	s 1	0	1	0	1	0	0	0.0	0.0	0	0	0	0	0	0	0	0	0	0	0	0	0	0	0	0
2014	TOTAL	1	0	- 1	0	- 1	0	0	0.0	0.0	0	0	0	0	0	0	0	0	0	0	0	0	0	0	0	0
2013	Buccaneer	s 10	0	5	3	2	0	0	0.0	0.0	2	0	0	0	0	0	0	0	0	0	0	0	0	0	0	0
NFL TO	TALS	42	8	46	25	21	6	21	3.0	19.0	8	0	0	0	0	0	1	0	0	0	0	0	0	0	0	0

		STE	EN M	EA	N	5'	NF	L PO	IST	SEA	S01	l Di	EFEN	ISI	VE	S 1	Αī	ΠS	TIC	S						
							Т	ACKL	ES			١N	NTERC	EPT	ION:	5	FL	JMB	LES			ST			MI	SC
DATE	TEAM	GF	GS	TK	S	Α	TFL	YDS	SK	YDS	QBH	NO	YDS	LG	TD	PD	FF	FR	YDS	ΤK	S	Α	FF	FR	S	Α
2017	Eagles	C	0	0	0	0	0	0	0.0	0.0	0	0	0	0	0	0	0	0	0	0	0	0	0	0	0	0
2014	Ravens	C	0	0	0	0	0	0	0.0	0.0	0	0	0	0	0	0	0	0	0	0	0	0	0	0	0	0
NFL TO	TALS	C	0	0	0	0	0	0	0.0	0.0	0	0	0	0	0	0	0	0	0	0	0	0	0	0	0	0

STEVEN MEANS' SINGLE-GAME HIGHS: DEFENSIVE

Total Tackles 5 vs. Detroit Lions, Oct 25, 2020 4 vs. Carolina Panthers, Oct 11, 2020 4 at Green Bay Packers, Oct 05, 2020 ...1 more at 4. Sacks

1.0 vs. Arizona Cardinals, Dec 16, 2018 1.0 vs. Dallas Cowboys, Dec 31, 2017 ...1 more at 1.0.

Forced Fumbles 1 vs. Minnesota Vikings, Oct 23, 2016 Tackles For Loss 2 at Green Bay Packers, Dec 09, 2018 2 vs. Dallas Cowboys, Dec 31, 2017

1 vs. Detroit Lions, Oct 25, 2020 ...1 more at 1.

	STEVE	N ME	AN	5'	20	20 C	EXG	RE	GUI	LAR	SE	A5	0	N !	ST/	ΑT	IST	IC	s (FA	Ц	CO	NS	i)	
					7	ACKI	.ES			IN	TERC	EPT	ION	S	FUI	MBL	_ES		ST			MIS	SC.		
DATE	OPPONENT	P/S	TK	S	A SI	(YDS	TFL	YDS	QBH	NO	YDS	LG	TD	PD	FF	FR \	YDS	ΤK	S A	FF	FR	S	Α	W/L	SCORE
09/13	Seahawks	Р	0	0	0.0	0.0	0	0	0	0	0	0	0	0	0	0	0	0	0 0	0	0	0	0	L	25-38
09/20	at Cowboys	P	3	2	1 0.0	0.0	0	0	1	0	0	0	0	0	0	0	0	0	0 0	0	0	0	0	L	39-40
09/27	Bears	S	2	1	1 0.0	0.0	0	0	1	0	0	0	0	0	0	0	0	0	0 0	0	0	0	0	L	26-30
10/05	at Packers	S	4	3	1 0.0	0.0	0	0	0	0	0	0	0	0	0	0	0	0	0 0	0	0	0	0	L	16-30
10/11	Panthers	P	4	1	3 0.0	0.0	0	0	0	0	0	0	0	0	0	0	0	0	0 0	0	0	0	0	L	16-23
10/18	at Vikings	P	1	0	1 0.0	0.0	0	0	1	0	0	0	0	0	0	0	0	0	0 0	0	0	0	0	W	40-23
10/25	Lions	P	5	2	3 0.0	0.0	1	2	0	0	0	0	0	0	0	0	0	0	0 0	0	0	0	0	L	22-23
10/29	at Panthers	S	1	1	0.0	0.0	0	0	0	0	0	0	0	0	0	0	0	0	0 0	0	0	0	0	W	25-17
11/08	Broncos	S	0	0	0.0	0.0	0	0	0	0	0	0	0	0	0	0	0	0	0 0	0	0	0	0	W	34-27
2020 T	OTALS	9-4	20	10	10 0.0	0.0	1	2	3	0	0	0	0	0	0	0	0	0	0 0	0	0	0	0	3-6	

STEVEN MEANS' 2019 GXG REGULAR SEASON STATISTICS (FALCONS)

		TACKLES	INTERCEPTION	NS FUMBLES	ST	MISC	
DATE	OPPONENT P/S	TK S A SK YDS TFL	YDS QBH NO YDS LG TE	PD FF FR YDS	TK S A FF FR	S A W/L	SCORE
09/08	at Vikings		DID NOT PLA	·Υ		L	12-28
09/15	Eagles		INJURED RESER	RVE		W	24-20
09/22	at Colts		INJURED RESER	RVE		L	24-27
09/29	Titans		INJURED RESER	RVE		L	10-24
10/06	at Texans		INJURED RESER	RVE		L	32-53
10/13	at Cardinals		INJURED RESER	RVE		L	33-34
10/20	Rams		INJURED RESER	RVE		L	10-37
10/27	Seahawks		INJURED RESER	RVE		L	20-27
11/10	at Saints		INJURED RESER	RVE		W	26-9
11/17	at Panthers		INJURED RESER	RVE		W	29-3
11/24	Buccaneers		INJURED RESER	RVE		L	22-35
11/28	Saints		INJURED RESER	RVE		L	18-26
12/08	Panthers		INJURED RESER	RVE		W	40-20
12/15	at 49ers		INJURED RESER	RVE		W	29-22
12/22	Jaguars		INJURED RESER	RVE		W	24-12
12/29	at Buccaneers		INJURED RESER	RVE		W	28-22+
2019 T	OTALS	0 0 0 0.0 0.0 0	0 0 0 0 0	0 0 0 0	00000	0 0 7-9	

^{+ -} Overtime

	STEVE	N ME	ANS	' 20'	18 G	XE	RE	GUI	.AF	l SE	A5	0	N :	ST/	ATIST	ric:	s (FA	LC	0	NS)	
				Т	ACKL	ES			INT	ΓERCE	PTI	ONS	5	FUI	MBLES		ST			MIS	C		
DATE	OPPONENT	P/S	TK S	A SK	YDS :	ΓFL	YDS	QBH	NO	YDS	LG	TD	PD	FF	FR YDS	TK	S A	FF	FR	S	Α	W/L	SCORE
09/16	Panthers									INAC	TIV	Έ										W	31-24
09/23	Saints	P	0 0	0.0	0.0	0	0	0	0	0	0	0	0	0	0 0	0	0 0	0	0	0	0	L	37-43+
09/30	Bengals	P	10	1 0.0	0.0	0	0	0	0	0	0	0	0	0	0 0	0	0 0	0	0	0	0	L	36-37
10/07	at Steelers	S	1 1	0.0	0.0	0	0	0	0	0	0	0	0	0	0 0	0	0 0	0	0	0	0	L	17-41
10/14	Buccaneers	Р	0 0	0.0	0.0	0	0	0	0	0	0	0	0	0	0 0	0	0 0	0	0	0	0	W	34-29
10/22	Giants									INAC	TIV	Έ										W	23-20
11/04	at Washington									INAC	TIV	Έ										W	38-14
11/11	at Browns									INAC	TIV	Έ										L	16-28
11/18	Cowboys									INAC	TIV	Έ										L	19-22
11/22	at Saints									INAC	TIV	Έ										L	17-31
12/02	Ravens									INAC	TIV	Έ										L	16-26
12/09	at Packers	P	3 2	1 0.0	0.0	2	4	0	0	0	0	0	0	0	0 0	0	0 0	0	0	0	0	L	20-34
12/16	Cardinals	S	3 1	2 1.0	7.0	1	7	1	0	0	0	0	0	0	0 0	0	0 0	0	0	0	0	W	40-14
12/23	at Panthers	S	4 3	1 0.0	0.0	0	0	0	0	0	0	0	0	0	0 0	0	0 0	0	0	0	0	W	24-10
12/30	at Buccaneers	S	2 0	2 0.0	0.0	0	0	0	0	0	0	0	0	0	0 0	0	0 0	0	0	0	0	W	34-32
2018 T	OTALS	8-4	14 7	7 1.0	7.0	3	11	1	0	0	0	0	0	0	0 0	0	0 0	0	0	0	0	7-8	

2	710	-	1
	_		

	STEV	EN M	EANS'	20	117 6	X	3 RI	EGU	LA	R S	EΑ	50	N	51	ATI	S	TIC	S	(E/	١G	LE	S)		
				T	ACKLE	S			INT	ERCE	PTI	ONS	5	FU	MBLES			ST			MIS	SC.		
DATE	OPPONENT	P/S	TK S A	SK	YDS T	FL `	YDS	QBH	NO '	YDS	LG	TD I	PD	FF	FR YD	S	TK S	S A	FF	FR	S	Α	W/L	SCORE
09/10	at Washington									INAC	CTIV	Έ											W	30-17
09/17	at Chiefs								ON	INAC	TIV	E LIS	ST										L	20-27
09/24	Giants									INAC	CTIV	Έ											W	27-24
10/01	at Chargers	Р	000	0.0	0.0	0	0	0	0	0	0	0	0	0	0	0	0 0	0	0	0	0	0	W	26-24
10/08	Cardinals	Р	0 0 0	0.0	0.0	0	0	0	0	0	0	0	0	0	0	0	0 0	0 (0	0	0	0	W	34-7
10/12	at Panthers	P	000	0.0	0.0	0	0	0	0	0	0	0	0	0	0	0	0 0	0 (0	0	0	0	W	28-23
10/23	Washington									INAC	TIV	Έ											W	34-24
10/29	49ers									INAC	TIV	Έ											W	33-10
11/05	Broncos									INAC	CTIV	Έ											W	51-23
11/19	at Cowboys									INAC	TIV	Έ											W	37-9
11/26	Bears	Р	000	0.0	0.0	0	0	0	0	0	0	0	0	0	0	0	0 0	0 (0	0	0	0	W	31-3
12/03	at Seahawks									INAC	CTIV	Έ											L	10-24
12/10	at Rams	Р	000	0.0	0.0	0	0	0	0	0	0	0	0	0	0	0	0 0	0 (0	0	0	0	W	43-35
12/17	at Giants									INAC	TIV	Έ											W	34-29
12/25	Raiders									INAC	CTIV	Έ											W	19-10
12/31	Cowboys	Р	3 3 0	1.0	7.0	2	8	2	0	0	0	0	0	0	0	0	0 0	0 (0	0	0	0	L	0-6
2017 T	OTALS	6-0	3 3 0	1.0	7.0	2	8	2	0	0	0	0	0	0	0	0	0 0	0	0	0	0	0	13-3	

STEVEN MEANS' 2017 GXG POSTSEASON STATISTICS (EAGLES) TACKLES INTERCEPTIONS FUMBLES ST MISC DATE OPPONENT P/S TK S.A. SK. YDS TFL. YDS OBH NO. YDS LG. TD. PD. FF. FR. YDS TK. S.A. FF. FR. S. A. W/L. SCORE 01/13 Falcons INACTIVE W 15-10 01/21 Vikings INACTIVE W 38-7 02/04 at Patriots INACTIVE W 41-33 2017 TOTALS 0 0 0 0.0 0.0 0 0 0 0 0 0 0 0 0 0 0 0 0 0 0 3-0



FALCONS (2020)

- » Notched six total tackles (two solo) in Week 1 vs. Seattle.
- » Recorded six total tackles (five solo) and had one special teams tackle vs. Dallas in Week 2.
- Tallied seven total tackles (four solo), one tackle for loss and one special teams tackle vs. Chicago in Week 3.
- » Inactive Week 4 vs. Green Bay.
- » Registered seven total tackles (five solo) vs. Carolina in Week 5
- Finished with six total tackles (five solo) and tied his career high with two tackles for loss vs. Minnesota in Week 6.
- Tied his career high with a team-high 11 total tackles (10 solo), two tackles for loss and his first-career sack vs. Detroit in Week 7.
- » Totaled a team-high seven total tackles (six solo), one quarterback hit and one pass defensed vs. Carolina in Week 8.

Notched five total tackles (four solo), one tackle for loss and one quarterback hit vs. Denver in Week 9.

CAREER

- » Has totaled 290 tackles (206 solo) with one interception, eight forced fumbles, three fumble recoveries, 1.0 sack and 16 passes defensed in 42 career games.
- » Recorded 14 tackles (11 solo) in three games in 2019 before spending the remainder of the season on injured reserve.
- » Missed the 2018 season after tearing his ACL during opening game at Philadelphia E
- » In 2017, recorded 113 tackles (81 solo) with three forced fumbles, four tackles for loss, two fumble recoveries, one interception and five passes defensed.
- » Named to his first Pro Bowl in 2017, replacing Malcolm Jenkins. Collared 13 tackles (11 solo) with one pass defense, one fumble recovery, and one tackle for loss in two postseason games.
- » Recorded his first career interception in a Week 17 win over the Carolina Panthers, picking off QB Cam Newton.

- Started all 14 games in which he played. His 105 total tackles (72 solo) ranked second to fellow rookie Deion Jones for the team lead. Ranked second to Jones in tackles among all rookies. Also added two tackles for loss, five forced fumbles, one fumble recovery and seven passes defensed.
- His five forced fumbles were the most by a defensive back since Dwight Lowery had five in 2008.
- » Made his playoff debut with a team-high nine tackles (eight solo) in Atlanta's Divisional Round win over Seattle.

COLLEGE

- Started 19 of the 34 games he played in during his three years as a Gator. During his first year as a starter in 2014, he racked up 45 total tackles and three interceptions, which was the second-highest total on the team. Two of those interceptions that season came against the University of Kentucky, which became a new career-high for most interceptions in a game.
- » Played in 12 games and started 11 times at safety as a senior in 2015. Finished third on the team with 96 total tackles, including a team-high 51 solo tackles. Had 3.5 tackles-for-loss and 2.0 sacks on the year.Posted a careerhigh 14 tackles against Tennessee and at LSU. Led the team in tackles five times on the season.
- Played in 10 games, starting eight times at safety in 2014. Totaled 45 tackles on the season and ranked second with three interceptions. Earned Honorable Mention CFPA Defensive Back of the Week honors after his performance at Alabama, leading the team with 10 tackles while forcing a fumble and returning a fumble 49 yards for a touchdown. Also led the team in tackles against Missouri (10 tackles) and East Carolina (8). Named to the SEC Academic Honor Roll.
- » Played in all 12 games as a true freshman in 2013. Was a key member on special teams who tied for the team lead with five special teams tackles. Also saw time as a backup at safety.
- » Joined Florida teammate Vernon Hargreaves III to become the second set of SEC defensive backs from the same school to be selected during the first round of the NFL Draft.

PERSONAL

» Attended South Sumter High School in Bushnell, Florida.

- » Selected by the Falcons in the first round (17th overall) of the 2016 NFL Draft.
- » Placed on Injured Reserve on September 10, 2018.

REGULAR SEASON COMPARISON: DEFENSIVE - NEW ORLEANS SAINTS TACKLES MISC DATE OPP W/I GP/GS SOLO ASST SACK YDS. TFL QBH TD FE FR 9/26/16 ATL@NO W S 4 3 0.0 0 0 0 0 Ω Ω Ω S W 5 5 Λ Λ 2 O 1/1/17 ATI vs NO Λ $\cap \cap$ Λ Λ Λ 1 12/7/17 ATL vs. NO S W 2 2 0 0 0 4 0.00 0 0 0 0 12/24/17 ATL @ NO ī S 10 Q 2 0.0 Λ Λ 2 Λ Λ Λ 1

												-			-			STIC	-					
						TAC	CKLES				IN	TERC	EPT	ON:	5	FL	IMB	LES		9	ST			MI:
EAM	GP	GS	TK	S	Α	TFL	YDS	SK	YDS	QBH	NO	YDS	LG	TD	PD	FF	FR	YDS	ΤK	S	Α	FF	FR	S
alcons	8	8	56	41	15	6	22	1.0	9.0	3	0	0	0	0	1	0	0	0	2	2	0	0	0	0
alcons	3	3	14	11	3	0	0	0.0	0.0	1	0	0	0	0	0	0	0	0	0	0	0	0	0	0
alcons	1	1	2	1	1	0	0	0.0	0.0	0	0	0	0	0	0	0	0	0	0	0	0	0	0	0
alcons	16	16	113	81	32	4	7	0.0	0.0	0	1	19	19	0	6	3	2	0	3	2	1	0	0	0
alcons	14	14	105	72	33	2	2	0.0	0.0	0	0	0	0	0	9	5	1	0	1	0	1	0	0	0
ALS	42	42	290	206	84	12	31	1.0	9.0	4	1	19	19	0	16	8	3	0	6	4	2	0	0	0
	alcons alcons alcons alcons alcons	alcons 8 alcons 3 alcons 1 alcons 16 alcons 14	alcons 8 8 alcons 3 3 alcons 1 1 alcons 16 16 alcons 14 14	alcons 8 8 56 alcons 3 3 14 alcons 1 1 2 alcons 16 16 113 alcons 14 14 105	alcons 8 8 56 41 alcons 3 3 14 11 alcons 1 1 2 1 alcons 16 16 113 81 alcons 14 14 105 72	alcons 8 8 56 41 15 alcons 3 3 14 11 3 alcons 1 1 2 1 1 alcons 16 16 113 81 32 alcons 14 14 105 72 33	alcons 8 8 56 41 15 6 alcons 3 3 14 11 3 0 alcons 1 1 2 1 1 0 alcons 16 16 113 81 32 4 alcons 14 14 105 72 33 2	alcons 8 8 56 41 15 6 22 alcons 3 3 14 11 3 0 0 alcons 1 1 2 1 1 0 0 alcons 16 16 113 81 32 4 7 alcons 14 14 105 72 33 2 2	alcons 8 8 56 41 15 6 22 1.0 alcons 3 3 14 11 3 0 0 0.0 alcons 1 1 2 1 1 0 0 0.0 alcons 16 16 113 81 32 4 7 0.0 alcons 14 14 105 72 33 2 2 0.0	alcons 8 8 56 41 15 6 22 1.0 9.0 alcons 3 3 14 11 3 0 0 0.0 0.0 alcons 1 1 2 1 1 0 0 0.0 0.0 alcons 16 16 113 81 32 4 7 0.0 0.0 alcons 14 14 105 72 33 2 2 0.0 0.0	alcons 8 8 56 41 15 6 22 1.0 9.0 3 alcons 3 3 14 11 3 0 0 0.0 0.0 1 alcons 1 1 2 1 1 0 0 0.0 0.0 0 alcons 16 16 113 81 32 4 7 0.0 0.0 0 alcons 14 14 105 72 33 2 2 0.0 0.0 0	alcons 8 8 8 56 41 15 6 22 1.0 9.0 3 0 alcons 3 3 14 11 3 0 0 0.0 0.0 1 0 alcons 1 1 2 1 1 0 0 0.0 0.0 0.0 0 0 alcons 16 16 113 81 32 4 7 0.0 0.0 0 1 alcons 14 14 105 72 33 2 2 0.0 0.0 0 0	alcons 8 8 56 41 15 6 22 1.0 9.0 3 0 0 alcons 3 3 14 11 3 0 0 0.0 0.0 1 0 0 alcons 1 1 2 1 1 0 0 0.0 0.0 0 0 0 alcons 16 16 113 81 32 4 7 0.0 0.0 0 1 19 alcons 14 14 105 72 33 2 2 0.0 0.0 0 0	alcons 8 8 56 41 15 6 22 1.0 9.0 3 0 0 0 alcons 3 3 14 11 3 0 0 0.0 0.0 1 0 0 0 alcons 1 1 2 1 1 0 0 0.0 0.0 0 0 0 0 alcons 16 16 113 81 32 4 7 0.0 0.0 0 0 0 0 alcons 14 14 105 72 33 2 2 0.0 0.0 0 0 0 0	alcons 8 8 56 41 15 6 22 1.0 9.0 3 0	alcons 8 8 56 41 15 6 22 1.0 9.0 3 0	alcons 8 8 56 41 15 6 22 1.0 9.0 3 0 0 0 0 1 0 alcons 3 3 14 11 3 0 0 0.0 0.0 1 0	alcons 8 8 8 56 41 15 6 22 1.0 9.0 3 0 0 0 0 1 0 0 0 1 0 0 0 0 0 0 0 0 0	alcons 8 8 56 41 15 6 22 1.0 9.0 3 0	alcons 8 8 56 41 15 6 22 1.0 9.0 3 0	alcons 8 8 56 41 15 6 22 1.0 9.0 3 0 0 0 0 1 0 0 0 2 2 alcons 3 3 14 11 3 0 0 0.0 0.0 1 0 0 0 0 0 0 0 0 0 0 0 0 alcons 1 1 2 1 1 0 0 0.0 0.0 0.0 0 0 0 0 0 0 0 0 0 0	alcons 8 8 8 56 41 15 6 22 1.0 9.0 3 0 0 0 0 1 1 0 0 0 2 2 0 alcons 3 3 14 11 3 0 0 0.0 0.0 1 0 0 0 0 0 0 0 0 0 0 0 0 0	alcons 8 8 8 56 41 15 6 22 1.0 9.0 3 0 0 0 0 1 0 0 1 0 0 0 2 2 0 0 0 1 0 0 0 0	alcons 8 8 56 41 15 6 22 1.0 9.0 3 0 0 0 0 1 0 0 0 2 2 0 0 0 0 0 0 0 0 0 0

		KEA	MU MI	-/:1		К		PUS	шэ	EAS	шм	U -	1-17-	.,,,,,	Ŀ	, I	ш	ы	115-							
							T	ACKLI	ES			IN	ITERC	EPT	ION:	S	FL	JME	LES			ST			MI:	SC
DATE	TEAM	GP	GS	TK	S	Α	TFL	YDS	SK	YDS	QBH	NO	YDS	LG	TD	PD	FF	FR	YDS	TK	S	Α	FF	FR	S	Α
2017	Falcons	2	2	13	11	2	1	1	0.0	0.0	0	0	0	0	0	1	0	- 1	0	1	0	1	0	0	0	0
2016	Falcons	3	3	28	22	6	0	0	0.0	0.0	1	0	0	0	0	0	0	0	0	2	2	0	0	0	0	0
NFL TO	OTALS	5	5	41	33	8	1	1	0.0	0.0	1	0	0	0	0	1	0	1	0	3	2	1	0	0	0	0

KEANU NEAL'S SINGLE-GAME HIGHS: DEFENSIVE

Total Tackles	11	vs. D	etro	it Li	ons,	Oc	t 2	5, 20	20	
				_			_			

11 at Seattle Seahawks, Oct 16, 2016 10 at New Orleans Saints, Dec 24, 2017 ...2 more at 10.

1.0 vs. Detroit Lions, Oct 25, 2020

Sacks **Passes Defensed**

2 vs. Tampa Bay Buccaneers, Nov 26, 2017 2 vs. New Orleans Saints, Jan 01, 2017

...1 more at 2.

Forced Fumbles

2 at Carolina Panthers, Nov 05, 2017 1 at Tampa Bay Buccaneers, Dec 18, 2017 1 vs. New Orleans Saints, Jan 01, 2017 4 more at 1

Fumble Recoveries 1 at Tampa Bay Buccaneers, Dec 18, 2017 1 at Carolina Panthers, Nov 05, 2017

1 more at 1

Tackles For Loss

Interceptions Interception Return Yards 19 vs. Carolina Panthers, Dec 31,

Special Teams Tackles

2017 1 vs. Chicago Bears, Sep 27, 2020 1 at Dallas Cowboys, Sep 20, 2020

1 vs. Carolina Panthers, Dec 31, 2017

2 vs. Detroit Lions, Oct 25, 2020 2 at Minnesota Vikings, Oct 18, 2020

...4 more at 1.

...1 more at 2.

KEANU NEAL'S SINGLE-GAME HIGHS - POSTSEASON: DEFENSIVE

Total Tackles

13 vs. New England Patriots, Feb 05, 2017 9 vs. Seattle Seahawks, Jan 14, 2017 7 at Los Angeles Rams, Jan 06, 2018

Passes Defensed 1 at Los Angeles Rams, Jan 06, 2018 Fumble Recoveries 1 at Philadelphia Eagles, Jan 13, 2018 **Tackles For Loss** 1 at Philadelphia Eagles, Jan 13, 2018 Special Teams Tackles 2 vs. Seattle Seahawks, Jan 14, 2017

1 at Los Angeles Rams, Jan 06, 2018

KEANU NEAL'S 2020 GXG REGULAR SEASON STATISTICS (FALCONS)

					TA	ACKLE	S			INT	ERCE	PTI	ON	S	FU	MBLE	S		ST			MIS	C		
DATE	OPPONENT	P/S	TK	S	A SK	YDS	TFL	YDS	QBH	NO	YDS	LG	TD	PD	FF	FR Y	DS	TK S	Α	FF	FR	S	Α	W/L	SCORE
09/13	Seahawks	S	6	2	4 0.0	0.0	0	0	0	0	0	0	0	0	0	0	0	0 0	0	0	0	0	0	L	25-38
09/20	at Cowboys	S	7	5	2 0.0	0.0	0	0	0	0	0	0	0	0	0	0	0	1 1	0	0	0	0	0	L	39-40
09/27	Bears	S	7	4	3 0.0	0.0	1	8	0	0	0	0	0	0	0	0	0	1 1	0	0	0	0	0	L	26-30
10/05	at Packers									ON I	NAC	TIVE	ELIS	Т										L	16-30
10/11	Panthers	S	7	5	2 0.0	0.0	0	0	0	0	0	0	0	0	0	0	0	0 0	0	0	0	0	0	L	16-23
10/18	at Vikings	S	6	5	1 0.0	0.0	2	4	0	0	0	0	0	0	0	0	0	0 0	0	0	0	0	0	W	40-23
10/25	Lions	S	11	10	1 1.0	9.0	2	9	1	0	0	0	0	0	0	0	0	0 0	0	0	0	0	0	L	22-23
10/29	at Panthers	S	7	6	1 0.0	0.0	0	0	1	0	0	0	0	1	0	0	0	0 0	0	0	0	0	0	W	25-17
11/08	Broncos	S	5	4	1 0.0	0.0	1	1	1	0	0	0	0	0	0	0	0	0 0	0	0	0	0	0	W	34-27
2020 T	OTALS	8-8	56	41	15 1.0	9.0	6	22	3	0	0	0	0	1	0	0	0	2 2	0	0	0	0	0	3-6	

KEANU NEAL'S 2019 GXG REGULAR SEASON STATISTICS (FALCONS)

					T	ACKL	ES			INT	ERCE	PTI	ONS	5	FU	MBI	_ES		S	Т		MI	SC		
DATE	OPPONENT	P/S	ΤK	S	A SK	YDS	TFL \	/DS (QBH	NO \	YDS	LG	TD I	PD	FF	FR `	YDS	ΤK	S	A FF	FR	S	Α	W/L	SCORE
09/08	at Vikings	S	1	1	0.0	0.0	0	0	1	0	0	0	0	0	0	0	0	0	0	0	0	0	0	L	12-28
09/15	Eagles	S	9	8	1 0.0	0.0	0	0	0	0	0	0	0	0	0	0	0	0	0	0 0	0	0	0	W	24-20
09/22	at Colts	S	4	2	2 0.0	0.0	0	0	0	0	0	0	0	0	0	0	0	0	0	0	0	0	0	L	24-27
09/29	Titans									INJU	JRED	RES	ERV	Ε										L	10-24
10/06	at Texans									INJU	JRED	RES	ERV	Έ										L	32-53
10/13	at Cardinals									INJU	JRED	RES	ERV	Έ										L	33-34
10/20	Rams									INJU	JRED	RES	ERV	Έ										L	10-37
10/27	Seahawks									INJU	JRED	RES	ERV	Έ										L	20-27
11/10	at Saints									INJU	JRED	RES	ERV	Έ										W	26-9
11/17	at Panthers									INJU	JRED	RES	ERV	Έ										W	29-3
11/24	Buccaneers									INJU	JRED	RES	ERV	Έ										L	22-35
11/28	Saints									INJU	JRED	RES	ERV	Έ										L	18-26
12/08	Panthers									INJU	JRED	RES	ERV	Έ										W	40-20
12/15	at 49ers									INJU	JRED	RES	ERV	Έ										W	29-22
12/22	Jaguars									INJU	JRED	RES	ERV	Έ										W	24-12
12/29	at Buccaneers									INJU	JRED	RES	ERV	Έ										W	28-22+
2019 T	OTALS	3-3	14	11	3 0.0	0.0	0	0	1	0	0	0	0	0	0	0	0	0	0) (0	0	0	7-9	

+ - Overtime

	KEAN	U NE	AL'	5 2	201	8 G	XG	RE	GUI	LAR	SE	ASO	N S	TA	Ш	STI	CS	(F	AL	C	DN	5)		
	·				Т	ACKL	ES			IN	TERCI	OITG	٧S	FUI	MBL	ES		ST			MIS	С		
DATE	OPPONENT	P/S	TK S	S A	SK	YDS	TFL	YDS	QBH	NO	YDS	LG TE	PD	FF I	FR Y	'DS	TK S	Α	FF I	FR	S	Α	W/L	SCORE
09/06	at Eagles	S	2	1 1	0.0	0.0	0	0	C	0	0	0 0	0	0	0	0	0 0	0 (0	0	0	0	L	12-18
09/16	Panthers									INJ	URED	RESER	RVE										W	31-24
09/23	Saints									INJ	URED	RESER	RVE										L	37-43+
09/30	Bengals									INJ	URED	RESER	RVE										L	36-37
10/07	at Steelers									INJ	URED	RESER	RVE										L	17-41
10/14	Buccaneers									INJ	URED	RESER	RVE										W	34-29
10/22	Giants									INJ	URED	RESER	RVE										W	23-20
11/04	at Washington									INJ	URED	RESER	RVE										W	38-14
11/11	at Browns									INJ	URED	RESER	RVE										L	16-28
11/18	Cowboys									INJ	URED	RESER	RVE										L	19-22
11/22	at Saints									INJ	URED	RESER	RVE										L	17-31
12/02	Ravens									INJ	URED	RESER	RVE										L	16-26
12/09	at Packers									INJ	URED	RESER	RVE										L	20-34
12/16	Cardinals									INJ	URED	RESER	RVE										W	40-14
12/23	at Panthers									INJ	URED	RESER	RVE										W	24-10
12/30	at Buccaneers									INJ	URED	RESER	RVE										W	34-32
2018 T	OTALS	1-1	2	1 1	0.0	0.0	0	0	C	0	0	0 0	0	0	0	0	0 0	0	0	0	0	0	7-9	

^{+ -} Overtim

KEANU NEAL'S 2017 GXG REGULAR SEASON STATISTICS ((FALCONS)
REMITO HEAL O BOTT ONG HELDELMII CEMOCH CIMITOTICS	

					TA	CKLE	S			INT	ERCE	PTI	ON:	S	FUI	MBLES		ST			MIS	C		
DATE	OPPONENT	P/S	TK	S	A SK	YDS	TFL	YDS (QBH	NO ,	YDS	LG	TD	PD	FF	FR YDS	Tk	SA	FF	FR	S	Α	W/L	SCORE
09/10	at Bears	S	5	4	1 0.0	0.0	0	0	0	0	0	0	0	0	0	0 0	C	0 0	0	0	0	0	W	23-17
09/17	Packers	S	7	5	2 0.0	0.0	1	2	0	0	0	0	0	0	0	0 0	C	0 0	0	0	0	0	W	34-23
09/24	at Lions	S	5	4	1 0.0	0.0	0	0	0	0	0	0	0	0	0	0 0	C	0 0	0	0	0	0	W	30-26
10/01	Bills	S	7	4	3 0.0	0.0	0	0	0	0	0	0	0	1	0	0 0	C	0 0	0	0	0	0	L	17-23
10/15	Dolphins	S	8	7	1 0.0	0.0	0	0	0	0	0	0	0	0	0	0 0	C	0 0	0	0	0	0	L	17-20
10/22	at Patriots	S	10	6	4 0.0	0.0	0	0	0	0	0	0	0	1	0	0 0	C	0 0	0	0	0	0	L	7-23
10/29	at Jets	S	9	8	1 0.0	0.0	0	0	0	0	0	0	0	0	0	0 0	C	0 0	0	0	0	0	W	25-20
11/05	at Panthers	S	8	6	2 0.0	0.0	0	0	0	0	0	0	0	0	2	1 0	C	0 0	0	0	0	0	L	17-20
11/12	Cowboys	S	6	5	1 0.0	0.0	0	0	0	0	0	0	0	0	0	0 0	C	0 0	0	0	0	0	W	27-7
11/20	at Seahawks	S	9	5	4 0.0	0.0	0	0	0	0	0	0	0	0	0	0 0	C	0 0	0	0	0	0	W	34-31
11/26	Buccaneers	S	8	6	2 0.0	0.0	0	0	0	0	0	0	0	2	0	0 0	C	0 0	0	0	0	0	W	34-20
12/03	Vikings	S	9	5	4 0.0	0.0	0	0	0	0	0	0	0	0	0	0 0	1	101	0	0	0	0	L	9-14
12/07	Saints	S	4	2	2 0.0	0.0	0	0	0	0	0	0	0	0	0	0 0	C	0 0	0	0	0	0	W	20-17
12/18	at Buccaneers	S	4	3	1 0.0	0.0	0	0	0	0	0	0	0	0	1	1 0	1	110	0	0	0	0	W	24-21
12/24	at Saints	S	10	8	2 0.0	0.0	2	3	0	0	0	0	0	1	0	0 0	C	0 0	0	0	0	0	L	13-23
12/31	Panthers	S	4	3	1 0.0	0.0	1	2	0	1	19	19	0	1	0	0 0	1	110	0	0	0	0	W	22-10
2017 T	OTALS	16-16	113	81	32 0.0	0.0	4	7	0		19	19	0	6	3	2 0	3	3 2 1	0	0	0	0	10-6	

	К	EANU I	NE <i>P</i>	L'S	5 2	017	G)	(G I	os	TSI	EAS	01	1 S	ΤA	П	ST	ICS	i (I	A	LC	ON	(S)			
					T.	ACKI	ES			IN.	TERC	EPT	ION:	S	FU	MB	LES		S	Г		MIS	SC		
DATE	OPPONENT	P/S	ΤK	S A	SK	YDS	TFL	YDS	QBH	NO	YDS	LG	TD	PD	FF	FR	YDS	ΤK	S A	FF	FR	S	Α	W/L	SCORE
01/06	at Rams	S	7	6 1	0.0	0.0	0	0	0	0	0	0	0	1	0	0	0	1	0	1 0	0	0	0	W	26-13
01/13	at Eagles	S	6	5 1	0.0	0.0	1	1	0	0	0	0	0	0	0	1	0	0	0 0	0	0	0	0	L	10-15
2017 T	OTALC	2.2	10.	1 2	^ ^	^ ^	- 1	- 1		_	_	_	_	- 1	_	-1	_	- 1	^	_ ^	_	^	\sim	4.4	



HOMETOWN

PALMETTO, FLA.

COLLEGE

FLORIDA ATLANTIC

FALCONS (2020)

- » Contributed on special teams in Weeks 1-2.
- Contributed on special teams and notched one special teams tackle vs. Chicago in Week 3.
- » Recorded two solo tackles and one tackle for loss vs. Green Bay in Week 4.
- » Notched one special teams tackle vs. Carolina in Week 5.
- Contributed on defense and special teams vs. Minnesota in Week 6.
- » Tallied two solo tackles vs. Detroit in Week 7.
- Contributed on defense and special teams vs. Carolina in Week 8.
- » Registered one solo tackle and contributed on special teams vs. Denver in Week 9.

CAREER

Has seen action in 50 games, recording 50 tackles (37 solo), four passes defensed, three tackles for loss and 10 special teams tackles.

- » Registered four special teams tackles in 15 games in 2019.
- Played in 12 games in 2018. Posted 41 tackles (29 solo), four passes defensed and two tackles for loss, while adding three special teams tackles.
- » Was active for the Falcons in Super Bowl LI.

COLLEGE

- » Played in 42 games for the Owls, recording 150 tackles (87 solo), five interceptions, 12 passes defensed and two forced fumbles.
- Tallied a team-high 10 tackles his senior year against Tulsa. Named the team's 2015 Student-Athlete of the Year.

PERSONAL

- » Played for Ed Volz at Braden River High School.
- » Majored in mechanical engineering.
- » Son of Latanya Neasman and was born in Sarasota, Fl.

IN THE COMMUNITY

Giving Back

- » Last year, Neasman served as a celebrity chef at a March of Dimes fundraiser at the College Football Hall of Fame and participated in First Down for Fighters, an event to honor cancer survivors and fighters for their battle and all they do to give back to their community.
- » As part of the Falcons' Hometown Huddle in 2019, Neasman visited Children's Healthcare of Atlanta at Egleston. Players made room to room visits to pediatric cancer patients and their families.
- » Prior to a Week 7 game against the Cardinals in 2019, Neasman and a group of teammates visited Luke Air Force Base in Arizona where players participated in military simulations on base and took part in a meet and greet with service members.

- » Signed by the Atlanta Falcons as an undrafted free agent on May 5, 2016.
- » Signed by the New Orleans Saints on May 31, 2018. Later was waived on September 1, 2018.
- » Signed by the Falcons on September 25, 2018.
- » Re-signed by the Falcons on March 3, 2020.

REGULAR SEASON COMPARISON: DEFENSIVE - NEW ORLEANS SAINTS TACKLES MISC DATE W/L GP/GS TOT SOLO ASST SACK YDS. INT TFL QBH TD FR W Р 1/1/17 ATL vs. NO 0 0.0 0 0 0 0 0 0 0 0 1 T Р 11/22/18 ATL @ NO 2 2 0.0 0 0 0 Λ 1 Λ Λ Λ n 0.0

	SH	ARROD I	NEAS	M	AN	5	NFI	L RE	GU	LAR	SE	ASI	ON E	DEF	EN	SI	VE	51	TAT	IST	10	S				
							T/	ACKLE	ES			IN	ITERC	EPT	ION:	S	FU	IMB	LES			ST			MI:	SC
DATE	TEAM	GP	GS	ΤK	S	Α	TFL	YDS	SK	YDS	QBH	NO	YDS	LG	TD	PD	FF	FR	YDS	ΤK	S	Α	FF	FR	S	Α
2020	Falcons	9	0	5	5	0	1	0	0.0	0.0	0	0	0	0	0	0	0	0	0	1	1	0	0	0	0	0
2019	Falcons	15	0	0	0	0	0	0	0.0	0.0	0	0	0	0	0	0	0	0	0	4	2	2	0	1	0	0
2018	Falcons	12	0	41	29	12	2	2	0.0	0.0	0	0	0	0	0	4	0	0	0	3	2	1	0	0	0	0
							Wei	nt fror	n Ne	w Orl	eans to	Atla	anta.													
2018	Saints	0	0	0	0	0	0	0	0.0	0.0	0	0	0	0	0	0	0	0	0	0	0	0	0	0	0	0
2018	TOTAL	12	0	41	29	12	2	2	0.0	0.0	0	0	0	0	0	4	0	0	0	3	2	1	0	0	0	0
2017	Falcons	11	0	1	1	0	0	0	0.0	0.0	0	0	0	0	0	0	0	0	0	1	1	0	0	0	0	0
2016	Falcons	3	0	3	2	1	0	0	0.0	0.0	0	0	0	0	0	0	0	0	0	0	0	0	0	0	0	0
NFL TO	TALS	50	0	50	37	13	3	2	0.0	0.0	0	0	0	0	0	4	0	0	0	9	6	3	0	1	0	0

		SHARK	UU NE	A5	W	Αl	и.2	NFL	. PL	1911:	DEA:	יושכ	1 DE	FE	ИЭ	WE	5	IA	115	ш	9					
							Т	ACKL	ES			١N	ITERC	EPT	ION:	5	FL	ІМВ	LES			ST			MI:	SC
DATE	TEAM	G	P GS	TK	S	Α	TFL	YDS	SK	YDS	QBH	NO	YDS	LG	TD	PD	FF	FR	YDS	ΤK	S	Α	FF	FR	S	Α
2017	Falcons		2 0	0	0	0	0	0	0.0	0.0	0	0	0	0	0	0	0	0	0	0	0	0	0	0	0	0
2016	Falcons		3 0	0	0	0	0	0	0.0	0.0	0	0	0	0	0	0	0	0	0	1	1	0	0	0	0	0
NFL TO	TALS		5 0	0	О	О	0	0	0.0	0.0	0	0	0	0	0	0	0	0	0	1	1	0	O	0	0	0

SHARROD NEASMAN'S SINGLE-GAME HIGHS: DEFENSIVE

Total Tackles

11 at Carolina Panthers, Dec 23, 2018 6 vs. Arizona Cardinals, Dec 16, 2018 6 vs. Baltimore Ravens, Dec 02, 2018

Passes Defensed 2 at Washington, Nov 04, 2018

1 at Tampa Bay Buccaneers, Dec 30, 2018 Special Teams Fumble Recoveries 1 vs. Philadelphia Eagles, Sep 15, 2019 1 at New Orleans Saints, Nov 22, 2018

Tackles For Loss 1 at Green Bay Packers, Oct 05, 2020 1 vs. Arizona Cardinals, Dec 16, 2018 ...1 more at 1.

Special Teams Tackles

2 at Carolina Panthers, Nov 17, 2019 1 vs. Chicago Bears, Sep 27, 2020 1 at Arizona Cardinals, Oct 13, 2019 ...5 more at 1.

SHARROD NEASMAN'S SINGLE-GAME HIGHS - POSTSEASON: DEFENSIVE

Special Teams Tackles

1 vs. New England Patriots, Feb 05, 2017

	SHARROD	NEA	SMA	N'S	202	0	GXG	RE	GU	LAF	1 5	EA	S	DN	ST	A1	ISTI	CS	(F	Αl	.CI	DNS)	
				Т	ACKL	ES			IN	ΓERC	PTI	ON:	S	FU	MBLE	S	5	Т		MI:	SC		
DATE	OPPONENT	P/S	TK S /	A SK	YDS :	ΓFL	YDS	QBH	NO	YDS	LG	TD	PD	FF	FR Y	DS	TK S	A FF	FR	S	Α	W/L	SCORE
09/13	Seahawks	Р	000	0.0	0.0	0	0	0	0	0	0	0	0	0	0	0	0 0	0 0	0	0	0	L	25-38
09/20	at Cowboys	Р	000	0.0	0.0	0	0	0	0	0	0	0	0	0	0	0	0 0	0 0	0	0	0	L	39-40
09/27	Bears	Р	000	0.0	0.0	0	0	0	0	0	0	0	0	0	0	0	1 1	0 0	0	0	0	L	26-30
10/05	at Packers	Р	2 2 (0.0	0.0	1	0	0	0	0	0	0	0	0	0	0	0 0	0 0	0	0	0	L	16-30
10/11	Panthers	Р	000	0.0	0.0	0	0	0	0	0	0	0	0	0	0	0	0 0	0 0	0	0	0	L	16-23
10/18	at Vikings	Р	000	0.0	0.0	0	0	0	0	0	0	0	0	0	0	0	0 0	0 0	0	0	0	W	40-23
10/25	Lions	Р	2 2 (0.0	0.0	0	0	0	0	0	0	0	0	0	0	0	0 0	0 0	0	0	0	L	22-23
10/29	at Panthers	Р	000	0.0	0.0	0	0	0	0	0	0	0	0	0	0	0	0 0	0 0	0	0	0	W	25-17
11/08	Broncos	Р	110	0.0	0.0	0	0	0	0	0	0	0	0	0	0	0	0 0	0 0	0	0	0	W	34-27
2020 T	OTALS	9-0	5 5 (0.0	0.0	1	0	0	0	0	0	0	0	0	0	0	1 1	0 0	0	0	0	3-6	

SHARROD NEASMAN'S 2019 GXG REGULAR SEASON STATISTICS (FALCONS)

				T.	ACKL	ES			INT	ERCE	PTI	ON:	5	FU	MBL	ES		ST			MIS	SC		
DATE	OPPONENT	P/S	TK S	A SK	YDS ⁻	TFL Y	/DS C	QBH	NO '	YDS	LG	TD	PD	FF	FR Y	'DS	ΤK	S A	FF	FR	S	Α	W/L	SCORE
09/08	at Vikings	Р	0 0	0.0	0.0	0	0	0	0	0	0	0	0	0	0	0	1	1 0	0	0	0	0	L	12-28
09/15	Eagles	Р	0 0	0.0	0.0	0	0	0	0	0	0	0	0	0	0	0	0	0 0	0	1	0	0	W	24-20
09/22	at Colts	Р	0 0	0.0	0.0	0	0	0	0	0	0	0	0	0	0	0	0	0 C	0	0	0	0	L	24-27
09/29	Titans	P	0 0	0.0	0.0	0	0	0	0	0	0	0	0	0	0	0	0	0 0	0	0	0	0	L	10-24
10/06	at Texans	Р	0 0	0.0	0.0	0	0	0	0	0	0	0	0	0	0	0	0	0 0	0	0	0	0	L	32-53
10/13	at Cardinals	P	0 0	0.0	0.0	0	0	0	0	0	0	0	0	0	0	0	1	1 0	0	0	0	0	L	33-34
10/20	Rams	Р	0 0	0.0	0.0	0	0	0	0	0	0	0	0	0	0	0	0	0 0	0	0	0	0	L	10-37
10/27	Seahawks	P	0 0	0.0	0.0	0	0	0	0	0	0	0	0	0	0	0	0	0 C	0	0	0	0	L	20-27
11/10	at Saints	Р	0 0	0.0	0.0	0	0	0	0	0	0	0	0	0	0	0	0	0 0	0	0	0	0	W	26-9
11/17	at Panthers	Р	0 0	0.0	0.0	0	0	0	0	0	0	0	0	0	0	0	2	2 C	0	0	0	0	W	29-3
11/24	Buccaneers	Р	0 0	0.0	0.0	0	0	0	0	0	0	0	0	0	0	0	0	0 0	0	0	0	0	L	22-35
11/28	Saints	Р	0 0	0.0	0.0	0	0	0	0	0	0	0	0	0	0	0	0	0 0	0	0	0	0	L	18-26
12/08	Panthers									INAC	CTIV	Έ											W	40-20
12/15	at 49ers	P	0 0	0.0	0.0	0	0	0	0	0	0	0	0	0	0	0	0	0 0	0	0	0	0	W	29-22
12/22	Jaguars	Р	0 0	0.0	0.0	0	0	0	0	0	0	0	0	0	0	0	0	0 0	0	0	0	0	W	24-12
12/29	at Buccaneers	Р	0 0	0.0	0.0	0	0	0	0	0	0	0	0	0	0	0	0	0 0	0	0	0	0	W	28-22+
2019 T	OTALS	15-0	0 0	0.0	0.0	0	0	0	0	0	0	0	0	0	0	0	4	2 2	0	1	0	0	7-9	

+ - Overtime

SH	ARROD NE	ASM <i>i</i>	AN'	5	20	18	GX	G F	REG	ULA	R :	SEA	SC	IN	S 1	A	ris'	TIC	S (!	iΑ	IN	rs	/F	ALC	DNS)
						ΤA	ACKLE	S			IN	TERC	EPT	ON:	S	FU	MBLI	ES	9	Т		Μ	SC		
DATE	OPPONENT	P/S	TK	S	Α	SK	YDS :	TFL	YDS	QBH	NO	YDS	LG	TD	PD	FF	FR Y	DS	TK S	ΑF	F FF	S	Α	W/L	SCORE
09/23	at Falcons										DI	D NO	T PL	ΑY										W	43-37+
										Went	t froi	m Sai i	nts t	o Fa	lco	ns.									
09/30	Bengals											INAC	TIV	Ε										L	36-37
10/07	at Steelers	P	0	0	0 (0.0	0.0	0	0	0	0	0	0	0	0	0	0	0	0 0	0 () (0	0	L	17-41
10/14	Buccaneers	Р	0	0	0 (0.0	0.0	0	0	0	0	0	0	0	0	0	0	0	0 0	0 () (0	0	W	34-29
10/22	Giants	Р	3	3	0 (0.0	0.0	0	0	0	0	0	0	0	0	0	0	0	1.1	0 () (0	0	W	23-20
11/04	at Washington	P	4	3	1 (0.0	0.0	0	0	0	0	0	0	0	2	0	0	0	0 0	0 (0 0	0	0	W	38-14
11/11	at Browns	Р	1	1	0 (0.0	0.0	0	0	0	0	0	0	0	0	0	0	0	1.1	0 () (0	0	L	16-28
11/18	Cowboys	Р	3	1	2 (0.0	0.0	0	0	0	0	0	0	0	0	0	0	0	0 0	0 (0 0	0	0	L	19-22
11/22	at Saints	Р	2	2	0 (0.0	0.0	0	0	0	0	0	0	0	1	0	0	0	0 0	0 (0 0	0	0	L	17-31
12/02	Ravens	Р	6	5	1 (0.0	0.0	0	0	0	0	0	0	0	0	0	0	0	0 0	0 () (0	0	L	16-26

0 0

1 1 0 0 0 0 0 0 0

0 0 0 0 0 0 0 0 0

0 0 0 0

0 0 0 0 0

0 0 0 1 0 0

0 0 0 4 0 0

0 0000000

0 0000000

0 0000000

0

1010000 W

0 3 2 1 0 0 0 0 7-7

2018 TOTALS + - Overtime

12/09 at Packers

12/16 Cardinals

12/23 at Panthers

12/30 at Buccaneers

Р

Р

Р

Р

3 2 1 0.0 0.0

6 5 1 0.0 0.0

11 5 6 0.0 0.0

2 2 0 0.0 0.0

41 29 12 0.0 0.0

SHARROD NEASMAN'S 2017 GXG REGULAR SEASON STATISTICS (FALCONS)

0 0

09/10 at Bears 09/17 Packers 09/24 at Lions P 10/01 Bills P 10/15 Dolphins P 10/22 at Patriots 10/29 at Jets P 11/05 at Panthers P 11/12 Cowboys	0 0 0 0.0 1 1 0 0.0 0 0 0 0.0	0.0	0			INAC	TIV	Ε	D F	F FR	YDS	TK S A	FF	FR	S	Α	W/L W	23-17
09/17 Packers 09/24 at Lions P 10/01 Bills P 10/15 Dolphins P 10/22 at Patriots 10/29 at Jets P 11/05 at Panthers P 11/12 Cowboys	1 1 0 0.0	0.0	-	0														23-17
09/24 at Lions P 10/01 Bills P 10/15 Dolphins P 10/22 at Patriots 10/29 at Jets P 11/05 at Panthers P 11/12 Cowboys	1 1 0 0.0	0.0	-	0		INAC	TIV	F										
10/01 Bills P 10/15 Dolphins P 10/22 at Patriots 10/29 at Jets P 11/05 at Panthers P 11/12 Cowboys	1 1 0 0.0	0.0	-	0				_									W	34-23
10/15 Dolphins P 10/22 at Patriots 10/29 at Jets P 11/05 at Panthers P 11/12 Cowboys			^		0 0	0	0	0	0	0 0	0	1 1 0	0	0	0	0	W	30-26
10/22 at Patriots 10/29 at Jets P 11/05 at Panthers P 11/12 Cowboys	0 0 0 0.0	0.0	0	0	0 0	0 (0	0	0	0 0	0	000	0	0	0	0	L	17-23
10/29 at Jets P 11/05 at Panthers P 11/12 Cowboys		0.0	0	0	0 0	0	0	0	0	0 0	0	000	0	0	0	0	L	17-20
11/05 at Panthers P 11/12 Cowboys					10	N INAC	TIVE	LIS	Г								L	7-23
11/12 Cowboys	0 0 0 0.0	0.0	0	0	0 0	0	0	0	0	0 0	0	0 0 0	0	0	0	0	W	25-20
	0 0 0 0.0	0.0	0	0	0 0	0	0	0	0	0 0	0	000	0	0	0	0	L	17-20
	INACTIVE										W	27-7						
11/20 at Seahawks						INAC	TIV	Ε									W	34-31
11/26 Buccaneers P	0 0 0 0.0	0.0	0	0	0 0	0	0	0	0	0 0	0	000	0	0	0	0	W	34-20
12/03 Vikings P	0 0 0 0.0	0.0	0	0	0 0	0	0	0	0	0 0	0	000	0	0	0	0	L	9-14
12/07 Saints P	0 0 0 0.0	0.0	0	0	0 0	0	0	0	0	0 0	0	000	0	0	0	0	W	20-17
12/18 at Buccaneers P	0 0 0 0.0	0.0	0	0	0 0	0	0	0	0	0 0	0	000	0	0	0	0	W	24-21
12/24 at Saints P		0.0	0	0	0 0	0	0	0	0	0 0	0	000	0	0	0	0	L	13-23
12/31 Panthers P	0 0 0 0.0		0	0	0 0	0	^	^	_				_	_	_	_		22.10
2017 TOTALS 11-0	0 0 0 0.0	0.0		-	0 0	, 0	0	0	0	0 0	U	0 0 0	0	0	0	0	W	22-10

20-34

40-14

24-10

34-32

W

W

SHARROD NEASMAN'S 2017 GXG POSTSEASON STATISTICS (FALCONS)

				TACKLES					INTERCEPTIONS						FUMBLES			ST			MISC					
DATE	OPPONENT	P/S	TK	S	Α	SK	YDS	TFL	YDS	QBH	NO	YDS	LG	TD	PD	FF	FR	YDS	ΤK	S	\ FI	F FR	S	Α	W/L	SCORE
01/06	at Rams	Р	0	0	0	0.0	0.0	0	0	0	0	0	0	0	0	0	0	0	0	0) (0 (0	0	W	26-13
01/13	at Eagles	Р	0	0	0	0.0	0.0	0	0	0	0	0	0	0	0	0	0	0	0	0) (0 (0	0	L	10-15
2017 T	OTALS	2-0	0	0	0	0.0	0.0	0	0	0	0	0	0	0	0	0	0	0	0	0) (0 0	0	0	1-1	



I - A I A H

Cornerback

BIRTHDATE 09/30/96

HEIGHT **6'0**"

WEIGHT 210 LBS

NFL EXP. 3 YRS

ACQUIRED **חク '18**

HOMETOWN

GOODYEAR, ARIZ.

COLORADO

FALCONS (2020)

- Recorded seven total tackles (two solo) vs. Seattle in Week 1
- Notched five total tackles (four solo) and two passes defensed vs. Dallas in Week 2.
- Tallied seven total tackles (six solo), one tackle for loss and two passes defensed vs. Chicago in Week 3.
- Registered four total tackles (three solo) vs. Green Bay in
- Recorded six solo tackles and one tackle for loss vs. Carolina in Week 5.
- Finished with four total tackles (two solo) and one pass defensed vs. Minnesota in Week 6.
- Tallied four total tackles (two solo) vs. Detroit in Week 7.
- Notched three solo tackles and his first-career sack vs. Carolina in Week 8.

Totaled four solo tackles vs. Denver in Week 9.

CAREER

- Has seen action in 39 games with 26 starts. Has recorded 125 tackles (97 solo), one interception, one forced fumble, 1.0 sack, three tackles for loss and 23 passes defensed.
- Recorded career highs in tackles (61), passes defensed (11) and interceptions (one) in 16 games in 2019.
- Registered 19 tackles (16 solo) and seven passes defensed in 14 games as a rookie in 2018.

COLLEGE

- The ninth player in the University of Colorado's history to declare for the NFL draft after his junior season, Oliver recorded 82 total tackles, 32 passes defensed – 10th most in school history - and three interceptions.
- » In 2017, earned first-team All-Pac-12 honors after playing and starting in 10 games and recording 26 total tackles, two interceptions, and 13 passes defensed.

- » Played in all 13 games as a sophomore -starting two, at Oregon and versus Utah - in addition to starting in the Alamo Bowl. Was a mainstay in the secondary playing 440 snaps at cornerback. Named the team's Bill McCartney Award recipient, honoring a player for special teams' achievement. Recorded 25 tackles on the year, broke up 13 passes to tie for third on the team, and recorded eight third-down stops.
- Saw action in all 13 games during his freshman season in Boulder, including three starts. Recorded 19 tackles (16 solo), with six passes defensed, and five third-down stops.

- PERSONAL

 » Competed for two seasons in the decathlon on CU's outdoor track team, and was a two-time All-Pac-12 performer in the event. As a sophomore (2017), he finished fourth at the Pac-12 Championships with 7,394 points (just 136 out of the lead), and he won the 100meter (10.82) and 400-meter (48.15) dashes as well as the long jump (24-1) while placing second in the 110hurdles (14.36) and the shot put (42-2) and third in the discus (121-7).
 - » As a sophomore in the California Invitational, he had posted the highest score by a CU decathlete in 43 years in rolling up 7,331 points - finishing third - until topping it at the Pac-12 multis with 7.394.
 - His father, Muhammad, played cornerback at the University of Oregon and was a world-class decathlete and an NCAA track All-American. He was selected in the ninth round of the 1992 NFL Draft by the Denver Broncos and played five seasons in the league with five teams (Denver, Green Bay, Kansas City, Miami, and Washington).
 - » His uncle, Damon Mays, was a wide receiver at Missouri played in the NFL with Houston and Washington.
 - Earned first-team All-State and All-Section honors as a senior at Brophy Prep, when he also garnered All-Arizona Super Top 25 honors and was ranked as the No. 19 overall prospect in the state of Arizona (Scout.com; No. 24 by the Arizona Republic). Blocked an incredible nine kicks (field goals or extra points) during his high school career.
 - Majoring in Strategic Communication with a minor in Business at Colorado.

IN THE COMMUNITY

Giving Back

- In 2018, Oliver spent his first year with the club part of the Atlanta Falcons rookie club where they visited schools and hospitals to visit individuals within the community on 'Giving Tuesdays.
- Last year, Oliver participated in Fashion Play with Big Brothers Big Sisters of Metro Atlanta where Falcons players walked in a fashion show with BBBS pairs to help raise money for the local chapter.
- In 2019, Oliver also participated in a police ride-along in Atlanta where players were paired with a police officer to get a look at the life of an officer on duty.

TRANSACTIONS

» Selected by the Atlanta Falcons in the second round (58th overall) of the 2018 NFL Draft.

REGU	LAR	SEAS	ON CO	MPAR	ISON: I	DEFEN!	SIVE -	NEW	ORL	EANS	SAIN	TS		
			Ī	ACKLES								1	MISC	
DATE OPP	W/L	GP/GS	TOT	SOLO	ASST	SACK	YDS.	INT	TFL	PD	QBH	TD	FF	FR
9/23/18 ATL vs. NO	L	Р	2	2	0	0.0	0	0	0	0	0	0	0	0
11/22/18 ATL @ NO	L	P	1	1	0	0.0	0	0	0	0	0	0	0	0
11/10/19 ATL @ NO	W	S	6	6	0	0.0	0	0	0	0	1	0	0	0
11/28/19 ATL vs. NO	L	S	1	1	0	0.0	0	0	0	0	0	0	0	0
TOTALS	1/3	4/2	10	10	0	0.0	0	0	0	0	1	0	0	0

		ISAIAH	OLIVI	ER'	5 N	IFL	. RE	GUI	LAF	l SE	ASC	ו אנ	DEF	EN	SIV	E S	ST.	ΑT	IST	IC!	5					
							TΑ	CKLE	S			IN	TERC	EPT	ION:	5	FU	IMB	LES			ST			MI	SC
DATE	TEAM	GP	GS	TK	S	Α	TFL	YDS	SK	YDS	QBH	NO	YDS	LG	TD	PD	FF	FR	YDS	ΤK	S	Α	FF	FR	S	Α
2020	Falcons	9	8	45	32	13	3	16	1.0	12.0	1	0	0	0	0	5	0	0	0	0	0	0	0	0	0	0
2019	Falcons	16	16	61	49	12	0	0	0.0	0.0	1	0	0	0	0	11	1	0	0	1	1	0	0	0	0	0
2018	Falcons	14	2	19	16	3	0	0	0.0	0.0	0	1	0	0	0	7	0	0	0	4	4	0	0	0	0	0
NFL TO	TALS	39	26	125	97	28	3	16	1.0	12.0	2	1	0	0	0	23	1	0	0	5	5	0	0	0	0	0

ISAIAH OLIVER'S SINGLE-GAME HIGHS: DEFENSIVE

Total Tackles 9 at San Francisco 49ers, Dec 15, 2019 Tackles For Loss 1 at Carolina Panthers, Oct 29, 2020
7 vs. Carolina Panthers, Oct 11, 2020 1 vs. Carolina Panthers, Oct 11, 2020

7 vs. Chicago Bears, Sep 27, 2020 ...1 more at 1.

...2 more at 7. Interceptions 1 at Carolina Panthers, Dec 23, 2018

Sacks 1.0 at Carolina Panthers, Oct 29, 2020 Special Teams Tackles 2 vs. New Orleans Saints, Sep 23, 2018
Passes Defensed 2 vs. Chicago Bears, Sep 27, 2020 1 vs. Philadelphia Eagles, Sep 15, 2019

2 at Dallas Cowboys, Sep 20, 2020 1 at Carolina Panthers, Dec 23, 2018 ...6 more at 2. ...1 more at 1.

Forced Fumbles 1 at Houston Texans, Oct 06, 2019

	ISAIAH	OLIV	/ER	'S	2	02	0 0	XC	RE	GU	LAI	R SE	A	5OI	N	ST	ΑT	151	ric	S ((F/A	Ц	CO	N:	5)	
						TA	\CKL	ES			IN.	TERCI	PTI	ON:	S	FU	MBL	ES.		ST			MIS	SC		
DATE	OPPONENT	P/S	TK	S	Α	SK	YDS	TFL	YDS	QBH	NO	YDS	LG	TD I	PD	FF	FR \	/DS	ΤK	S A	FF	FR	S	Α	W/L	SCORE
09/13	Seahawks	S	7	2	5	0.0	0.0	0	0	0	0	0	0	0	0	0	0	0	0	0 0	0	0	0	0	L	25-38
09/20	at Cowboys	S	5	4	1	0.0	0.0	0	0	0	0	0	0	0	2	0	0	0	0	0 0	0	0	0	0	L	39-40
09/27	Bears	S	7	6	1	0.0	0.0	1	3	0	0	0	0	0	2	0	0	0	0	0 0	0	0	0	0	L	26-30
10/05	at Packers	S	4	3	1	0.0	0.0	0	0	0	0	0	0	0	0	0	0	0	0	0 0	0	0	0	0	L	16-30
10/11	Panthers	S	7	6	1	0.0	0.0	1	1	0	0	0	0	0	0	0	0	0	0	0 0	0	0	0	0	L	16-23
10/18	at Vikings	Р	4	2	2	0.0	0.0	0	0	0	0	0	0	0	1	0	0	0	0	0 0	0	0	0	0	W	40-23
10/25	Lions	S	4	2	2	0.0	0.0	0	0	0	0	0	0	0	0	0	0	0	0	0 0	0	0	0	0	L	22-23
10/29	at Panthers	S	3	3	0	1.0	12.0	1	12	1	0	0	0	0	0	0	0	0	0	0 0	0	0	0	0	W	25-17
11/08	Broncos	S	4	4	0	0.0	0.0	0	0	0	0	0	0	0	0	0	0	0	0	0 0	0	0	0	0	W	34-27

9-8 45 32 13 1.0 12.0 3 16 1 0 0 0 0 5 0 0 0 0 0 0 0 0 3-6

2020 TOTALS

ISAIAH OLIVER'S 2019 GXG REGULAR SEASON STATISTICS (FALCONS)

09/08 at Vikings S 1 1 0						TA	ACKLI	ES			INT	ERCE	PTI	ON:	S	FU	MBLES		ST			MIS	С		
09/15 Eagles S 5 3 2 0.0 0 <t< td=""><td>DATE</td><td>OPPONENT</td><td>P/S</td><td>TK</td><td>S</td><td>A SK</td><td>YDS</td><td>TFL '</td><td>YDS (</td><td>QBH</td><td>NO Y</td><td>'DS</td><td>LG</td><td>TD</td><td>PD</td><td>FF</td><td>FR YDS</td><td>Tk</td><td>(SA</td><td>FF</td><td>FR</td><td>S</td><td>Α</td><td>W/L</td><td>SCORE</td></t<>	DATE	OPPONENT	P/S	TK	S	A SK	YDS	TFL '	YDS (QBH	NO Y	'DS	LG	TD	PD	FF	FR YDS	Tk	(SA	FF	FR	S	Α	W/L	SCORE
09/22 at Colts	09/08	at Vikings	S	1	1	0.0	0.0	0	0	0	0	0	0	0	0	0	0 0	(0 0	0	0	0	0	L	12-28
09/29 Titans	09/15	Eagles	S	5	3	2 0.0	0.0	0	0	0	0	0	0	0	2	0	0 0		1 1 0	0	0	0	0	W	24-20
10/06 at Texans	09/22	at Colts	S	7	6	1 0.0	0.0	0	0	0	0	0	0	0	2	0	0 0	(0 0	0	0	0	0	L	24-27
10/13 at Cardinals S 6 6 6 0 0.0 0.0 0 0 0 0 0 0 0 0 0 0 0 0	09/29	Titans	S	2	2	0.0	0.0	0	0	0	0	0	0	0	0	0	0 0	(0 0	0	0	0	0	L	10-24
10/20 Rams S 4 2 2 0.0 0	10/06	at Texans	S	6	4	2 0.0	0.0	0	0	0	0	0	0	0	0	1	0 0	(0 0	0	0	0	0	L	32-53
10/27 Seahawks S 1 1 0 0.0 0.0 0 0 0 0 0 0 0 2 0 0 0 0 0 0 0	10/13	at Cardinals	S	6	6	0.0	0.0	0	0	0	0	0	0	0	0	0	0 0	(0 0	0	0	0	0	L	33-34
11/10 at Saints S 6 6 0 0.0 0.0 0 0 1 0 0 0 0 0 0 0 0 0 0 0 0	10/20	Rams	S	4	2	2 0.0	0.0	0	0	0	0	0	0	0	0	0	0 0	(0 0	0	0	0	0	L	10-37
11/17 at Panthers S 3 2 1 0.0 0.0 0 0 0 0 0 0 0 2 0 0 0 0 0 0 0 0	10/27	Seahawks	S	1	1	0.0	0.0	0	0	0	0	0	0	0	2	0	0 0	(0 0	0	0	0	0	L	20-27
11/24 Buccaneers S 2 1 1 0.0 0.0 0 0 0 0 0 0 0 0 0 0 0 0 0 0	11/10	at Saints	S	6	6	0.0	0.0	0	0	1	0	0	0	0	0	0	0 0	(0 0	0	0	0	0	W	26-9
11/28 Saints S 1 1 0 0.0 0.0 0 0 0 0 0 0 0 0 0 0 0 0 0	11/17	at Panthers	S	3	2	1 0.0	0.0	0	0	0	0	0	0	0	2	0	0 0	(0 0	0	0	0	0	W	29-3
12/08 Panthers S 3 3 0 0.0 0.0 0 0 0 0 0 0 0 0 0 0 0 0 0	11/24	Buccaneers	S	2	1	1 0.0	0.0	0	0	0	0	0	0	0	0	0	0 0	(0 0	0	0	0	0	L	22-35
12/15 at 49ers S 9 7 2 0.0 0.0 0 0 0 0 0 0 0 0 0 0 0 0 0 0 0	11/28	Saints	S	1	1	0.0	0.0	0	0	0	0	0	0	0	0	0	0 0	(0 0	0	0	0	0	L	18-26
12/22 Jaguars S 3 2 1 0.0 0.0 0 0 0 0 0 0 0 2 0 0 0 0 0 0 0 0	12/08	Panthers	S	3	3	0.0	0.0	0	0	0	0	0	0	0	0	0	0 0	(0 0	0	0	0	0	W	40-20
17 - 1 - 1 - 1 - 1 - 1 - 1 - 1 - 1 - 1 -	12/15	at 49ers	S	9	7	2 0.0	0.0	0	0	0	0	0	0	0	0	0	0 0	(0 0	0	0	0	0	W	29-22
12/29 at Buccaneers S 2 2 0 0.0 0.0 0 0 0 0 0 0 1 0 0 0 0 0 0 0 0	12/22	Jaguars	S	3	2	1 0.0	0.0	0	0	0	0	0	0	0	2	0	0 0	(0 0	0	0	0	0	W	24-12
	12/29	at Buccaneers	S	2	2	0.0	0.0	0	0	0	0	0	0	0	1	0	0 0	(0 0	0	0	0	0	W	28-22+

+ - Overtime

ISAIAH OLIVER'S 2018 GXG REGULAR SEASON STATISTICS (FALCONS)

					ΤA	ACKLE	S			INT	ERCE	PTI	ONS	5	FUI	ИBLES		ST			MIS	C		
DATE	OPPONENT	P/S	ΤK	S A S	κ ՝	YDS	TFL `	YDS C	QBH	NO Y	′DS	LG	TD	PD	FF I	R YDS	ΤK	S A	FF	FR	S	Α	W/L	SCORE
09/06	at Eagles									- 1	NAC	TIV	E										L	12-18
09/16	Panthers									- 1	NAC	TIV	E										W	31-24
09/23	Saints	Р	2	2 0 0	.0	0.0	0	0	0	0	0	0	0	0	0	0 0	2	2 0	0	0	0	0	L	37-43+
09/30	Bengals	S	4	4 0 0	.0	0.0	0	0	0	0	0	0	0	1	0	0 0	0	0 0	0	0	0	0	L	36-37
10/07	at Steelers	Р	1	100	.0	0.0	0	0	0	0	0	0	0	1	0	0 0	0	0 0	0	0	0	0	L	17-41
10/14	Buccaneers	Р	0	0 0 0	.0	0.0	0	0	0	0	0	0	0	0	0	0 0	0	0 0	0	0	0	0	W	34-29
10/22	Giants	Р	0	0 0 0	.0	0.0	0	0	0	0	0	0	0	0	0	0 0	1	1 0	0	0	0	0	W	23-20
11/04	at Washington	S	4	3 1 0	.0	0.0	0	0	0	0	0	0	0	2	0	0 0	0	0 0	0	0	0	0	W	38-14
11/11	at Browns	Р	0	0 0 0	.0	0.0	0	0	0	0	0	0	0	0	0	0 0	0	0 0	0	0	0	0	L	16-28
11/18	Cowboys	Р	0	0 0 0	.0	0.0	0	0	0	0	0	0	0	1	0	0 0	0	0 0	0	0	0	0	L	19-22
11/22	at Saints	Р	1	100	.0	0.0	0	0	0	0	0	0	0	0	0	0 0	0	0 0	0	0	0	0	L	17-31
12/02	Ravens	P	0	0 0 0	.0	0.0	0	0	0	0	0	0	0	0	0	0 0	0	0 0	0	0	0	0	L	16-26
12/09	at Packers	P	4	3 1 0	.0	0.0	0	0	0	0	0	0	0	1	0	0 0	0	0 0	0	0	0	0	L	20-34
12/16	Cardinals	Р	0	0 0 0	.0	0.0	0	0	0	0	0	0	0	0	0	0 0	0	0 0	0	0	0	0	W	40-14
12/23	at Panthers	P	2	1 1 0	.0	0.0	0	0	0	1	0	0	0	1	0	0 0	1	1 0	0	0	0	0	W	24-10
12/30	at Buccaneers	P	1	100	.0	0.0	0	0	0	0	0	0	0	0	0	0 0	0	0 0	0	0	0	0	W	34-32
2018 T	OTALS	14-2	19	16 3 0	.0	0.0	0	0	o	1	0	0	0	7	0	0 0	4	4 0	0	o	0	0	7-9	

^{+ -} Overtime



HOMETOWN

NIAGRA FALLS, N.Y.

» Made starts in all 14 games in 2018 and recorded 1,213

PITTSBURGH

ACQUIRED

D5a '19

FALCONS (2020)

- Inactive Weeks 1-2
- Contributed on special teams vs. Chicago in Week 3.
- Inactive Weeks 4-7
- Rushed for three yards on one attempt and contributed on special teams vs. Carolina in Week 8.
- Contributed on offense and special teams vs. Denver in

CAREER

- » Rushed for 50 yards and four touchdowns on 22 carries as a rookie in 2019. His four touchdowns were tied for the third-most rushing touchdowns by a rookie in franchise
- » Recorded a two-yard touchdown on his first career rushing attempt during Week 11 in 2019 against the Carolina Panthers.

COLLEGE

» Named All-ACC Second Team (2018).

- yards and 11 touchdowns on 194 carries.
- » Ranked second in the ACC in total rushing yards, third in rushing yards per game (86.6 avg.) and yards per carry; Became the sixth player in Pitt history to achieve multiple 1,000-yard rushing seasons (2018).
- » Played in all 12 games with eight starts; rushed for 398 yards and five touchdowns on 90 carries and recorded 23 receptions for 194 yards (2017).
- » As a redshirt sophomore, played in all 13 games with two starts; rushed for 127 yards on 33 carries and two touchdowns, while catching two passes for 38 yards.

PERSONAL

- » Attended Canisius in Niagra Falls, N.Y.
- The top running back prospect in the state of New York in 2014 according to Rivals and 247Sports; two-time New York State Sportswriters Association (NYSSWA) Class AA All-State selection.
- » Finished as the all-time career rushing leader at Canisius with 4,147 yards, a total that ranked third in Monsignor Martin Association (MMA) history.

IN THE COMMUNITY

Giving Back

- » As part of the Falcons' Hometown Huddle in 2019, Ollison painted and helped with landscaping at a Habitat for Humanity Build on the Westside alongside members of the Atlanta Police Department.
- » Last year, Ollison served dinner to pediatric cancer patients and their families at the Ronald McDonald House in Atlanta and Packed food for families in need at the Atlanta Community Food Bank.
- At Halloween in 2019, Ollison dressed up in a Halloween costume and surprised patients with room-to-room visits at Children's Healthcare of Atlanta - Egleston.

TRANSACTIONS

» Selected by the Atlanta Falcons in the fifth round (152nd overall) of the 2019 NFL Draft.

OADREE OLLISON'S NFL REGULAR SEASON RUSHING/RECEIVING STATISTICS DUIGUING

					NO.	טאווו וכ				KLC	LIVING		
DATE	TEAM	GP	GS	NO.	YDS.	AVG.	LG	TD	NO.	YDS.	AVG.	LG	TD
2020	Falcons	3	0	1	3	3.0	3	0	0	0	0.0	0	0
2019	Falcons	8	0	22	50	2.3	6	4	1	7	7.0	7	0
NFL TC	TALS	11	0	23	53	2.3	6	4	1	7	7.0	7	0

QADREE OLLISON'S NFL REGULAR SEASON RETURN STATISTICS

			KICKO	FF RETURN:	5				PUNT RE	TURNS		
DATE	TEAM	RET.	YDS.	AVG.	LG	TD	NO.	FC	YDS.	AVG.	LG	TD
2020	Falcons	0	0	0.0	0	0	0	0	0	0.0	0	0
2019	Falcons	0	0	0.0	0	0	0	0	0	0.0	0	0
NFL TO	TALS	0	0	0.0	0	0	0	0	0	0.0	0	0

OADREE OLLISON'S SINGLE-GAME HIGHS: RUSHING/RECEIVING

Rush Attempts 8 vs. Tampa Bay Buccaneers, Nov 24, 2019 4 at Tampa Bay Buccaneers, Dec 29, 2019

4 vs. Carolina Panthers, Dec 08, 2019 ...1 more at 4.

Rushing Yards 20 vs. Tampa Bay Buccaneers, Nov 24, 2019 11 at Carolina Panthers, Nov 17, 2019 9 at Tampa Bay Buccaneers, Dec 29, 2019

Longest Runs 6 vs. Tampa Bay Buccaneers, Nov 24, 2019 6 vs. Tampa Bay Buccaneers, Nov 24, 2019 5 at Tampa Bay Buccaneers, Dec 29, 2019

...1 more at 5.

Rushing TDs 1 vs. Jacksonville Jaguars, Dec 22, 2019

1 at San Francisco 49ers, Dec 15, 2019

...2 more at 1.

Receptions 1 vs. Tampa Bay Buccaneers, Nov 24, 2019 Receiving Yards Longest Receptions All-purpose yards

Most TDs

7 vs. Tampa Bay Buccaneers, Nov 24, 2019 7 vs. Tampa Bay Buccaneers, Nov 24, 2019 27 vs. Tampa Bay Buccaneers, Nov 24, 2019 11 at Carolina Panthers, Nov 17, 2019

9 at Tampa Bay Buccaneers, Dec 29, 2019 Special Teams Tackles 2 vs. Carolina Panthers, Dec 08, 2019

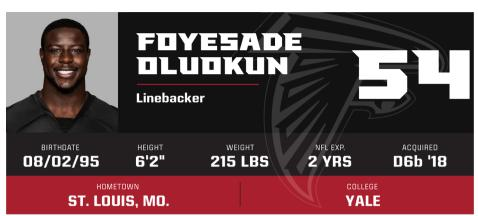
2 vs. Tampa Bay Buccaneers, Nov 24, 2019 1 vs. Jacksonville Jaguars, Dec 22, 2019 1 at San Francisco 49ers, Dec 15, 2019

...2 more at 1.

	QADRE	E OLLI	SON'S	2020 (GXG RE	GUL	AR SI	EASON	STAT	ISTICS	(FAI	LCON	S)	
				RUS	HING				REC	EIVING				
DATE	OPPONENT	P/S	NO.	YDS.	AVG.	LG	TD	NO.	YDS.	AVG.	LG	TD '	W/L	SCORE
09/13	Seahawks					ON	INACTI	IVE LIST					L	25-38
09/20	at Cowboys					ON	INACTI	IVE LIST					L	39-40
09/27	Bears	Р	0	0	0.0	0	0	0	0	0.0	0	0	L	26-30
10/05	at Packers					ON	INACTI	IVE LIST					L	16-30
10/11	Panthers						INACT	IVE					L	16-23
10/18	at Vikings					ON	INACTI	IVE LIST					W	40-23
10/25	Lions					ON	INACTI	IVE LIST					L	22-23
10/29	at Panthers	Р	1	3	3.0	3	0	0	0	0.0	0	0	W	25-17
11/08	Broncos	Р	0	0	0.0	0	0	0	0	0.0	0	0	W	34-27
2020 T	OTALS	3-0	1	3	3.0	3	0	0	0	0.0	0	О	3-6	

NARDEE OLLIGON'S 2010 CYC DECILLAD SEASON STATISTICS (FALCONS)

	UADHEE	OLL	ב אחפו	ZUIS I	JAU HE	GUL	ar Si	MUCA	STAIL	51165	(PAL	CUN	9)	
				RUS	HING				RECE	IVING				
DATE OP	PONENT	P/S	NO.	YDS.	AVG.	LG	TD	NO.	YDS.	AVG.	LG	TD	W/L	SCORE
09/08 at \	Vikings					ON	INACTI	IVE LIST					L	12-28
09/15 Eag	gles						INACT	IVE					W	24-20
09/22 at 0	Colts						INACT	IVE					L	24-27
09/29 Tita	ans						INACT	IVE					L	10-24
10/06 at	Texans						INACT	IVE					L	32-53
10/13 at 0	Cardinals						INACT	IVE					L	33-34
10/20 Rai	ms						INACT	IVE					L	10-37
10/27 Sea	ahawks						INACT	IVE					L	20-27
11/10 at 9	Saints	Р	0	0	0.0	0	0	0	0	0.0	0	0	W	26-9
11/17 at F	Panthers	Р	4	11	2.8	3	1	0	0	0.0	0	0	W	29-3
11/24 Bud	ccaneers	Р	8	20	2.5	6	1	1	7	7.0	7	0	L	22-35
11/28 Sai	ints	Р	0	0	0.0	0	0	0	0	0.0	0	0	L	18-26
12/08 Par	nthers	Р	4	6	1.5	3	0	0	0	0.0	0	0	W	40-20
12/15 at 4	49ers	Р	1	1	1.0	1t	1	0	0	0.0	0	0	W	29-22
12/22 Jag	guars	Р	1	3	3.0	3t	1	0	0	0.0	0	0	W	24-12
12/29 at E	Buccaneers	Р	4	9	2.3	5	0	0	0	0.0	0	0	W	28-22+
2019 TOTA	ALS	8-0	22	50	2.3	6	4	1	7	7.0	7	0	7-9	
+ - Overtime														



FALCONS (2020)

- » Notched six total tackles (four solo) vs. Seattle in Week 1.
- » Recorded six total tackles (five solo) and a career-high three forced fumbles, all in the first quarter, vs. Dallas in Week 2. He became the first player to force at least three fumbles in a single quarter since Packers DE Vonnie Holliday in Week 16 of 2002.
- » Inactive in Week 3 vs. Chicago.
- » Tallied eight total tackles (five solo) vs. Green Bay in Week 4
- » Recorded a career-high 14 total tackles (12 solo) and one tackle for loss vs. Carolina in Week 5.
- » Registered six total tackles (three solo), one tackle for loss, one pass defensed and his first-career interception vs. Minnesota in Week 6.
- » Notched nine total tackles (four solo) and one pass defensed vs. Detroit in Week 7.
- » Recorded five total tackles (four solo), including two fourth-down stops vs. Carolina in Week 8.
- Tallied 10 total tackles (seven solo), 1.0 sack, one tackle for loss, one pass defensed and a career-high four quarterback hits vs. Denver in Week 9. Earned his firstcareer NFC Defensive Player of the Week award for his performance.

CAREER

- Has seen action in 40 games with 18 starts. Recorded 209 tackles (131 solo), six quarterback hits, seven tackles for loss, five forced fumbles, four passes defensed, 1.0 sack and one interception.
- » Recorded a career-high 56 tackles (32 solo), two tackles for loss and six special teams tackles in 16 games in 2019.
- » During rookie campaign (2018), played in 16 games with seven starts, tallying 89 tackles (50 solo), two tackles for loss, two QB hits, one pass defensed and one special teams tackle.
- » Started his first game at linebacker against the Pittsburgh

- Steelers, recording five tackles (two solo).
- Posted a career-high 10 tackles in three consecutive games in 2018 (Weeks 10-12).
- Became the first Falcons rookie since Keanu Neal (2016) to record 89 tackles in a single season - marking the fourth-most tackles by a rookie in Falcons history.

HONORS

» NFC Defensive Player of the Week (Week 9, 2020)

COLLEGE

- » Played in 42 total games for the Bulldogs and tallied 271 total tackles, 13.5 tackles for loss, and four interceptions.
- » Last season, he was selected to the All-Ivy League secondteam and won the Robert Gardner Anderson Award after recording 50 total tackles, which was the second highest on the team. Oluokun also recorded three sacks, two forced fumbles, and one interception.
- » Made 75 total stops in 2016, earning Ivy League Honor Roll in games against Cornell and Princeton.
- Played in just three games before suffering an injury in 2015. Blocked two FG attempts with eight tackles and two pass breakups.
- Earned second-team All-Ivy League honors after playing in all 10 games and tallying a team-high 79 total tackles (36 solo) with two interceptions, one blocked kick, two pass breakups, and 1.5 tackles for a loss in 2014.
- » Named a second-team All-lvy League performer after starting all 10 games during his freshman season. Received Yale's Charles Loftus Award for the most valuable freshman, posting 59 tackles, one tackle for loss, and four pass breakuss.

PERSONAL

» Named all-league, all-district, and first-team all-state during his senior year at Johns Burroughs High School. Earned eight varsity letters between football and basketball and was a team captain, all-league, and alldistrict in basketball.

IN THE COMMUNITY

Giving Back

- >> Last year, Oluokun visited the DeKalb County Jail, taking a tour of the prison and participating in a Know Your Rights Panel led by city leaders.
- In 2019, he served as a celebrity chef at a March of Dimes fundraiser at the College Football Hall of Fame and participated in the 12th Annual Fishing with Falcons - a deep-sea fishing trip with wounded veterans.
- » Oluokun also participated in Fashion Play with Big Brothers Big Sisters of Metro Atlanta where players walked in a fashion show with BBBS pairs to help raise money for the local chapter.

» The third-year linebacker also spent time reading to students at several local schools, including Oakwood Elementary, M. Agnes Jones Elementary School and Myers Elementary School.

TRANSACTIONS

» Selected by the Atlanta Falcons as the second of two sixth-round picks (200th overall) of the 2018 NFL Draft.

REGU	LAR	SEAS	DN CO	MPAR	ISON: I	DEFEN:	SIVE -	NEW	ORL	EANS	SAIN	TS		
			Ī	ACKLES									MISC	
DATE OPP	W/L	GP/GS	TOT	SOLO	ASST	SACK	YDS.	INT	TFL	PD	QBH	TD	FF	FR
9/23/18 ATL vs. NO	L	Р	4	4	0	0.0	0	0	0	0	0	0	0	0
11/22/18 ATL @ NO	L	S	10	5	5	0.0	0	0	0	0	0	0	0	0
11/10/19 ATL @ NO	W	S	8	7	1	0.0	0	0	0	0	0	0	0	0
11/28/19 ATL vs. NO	L	P	3	3	0	0.0	0	0	0	0	0	0	0	0
TOTALS	1/3	4/2	25	19	6	0.0	0	0	0	0	0	0	0	0

	FO	YESADE	OLUC	JKU	N'S	5 N	IFL	REC	UL	.AR	SEA	\50	N D	EF	EN	SIV	Æ	ST	ATI	ST	IC	S				
							TA	CKLE:	5			IN	ITERC	EPT	ION	S	FL	IME	BLES			ST			MI	SC
DATE	TEAM	GP	GS	TK	S	Α	TFL	YDS	SK	YDS	QBH	NO	YDS	LG	TD	PD	FF	FR	YDS	TK	S	Α	FF	FR	S	Α
2020	Falcons	8	8	64	44	20	3	15	1.0	11.0	4	1	14	14	0	3	3	0	0	0	0	0	0	0	0	0
2019	Falcons	16	3	56	32	24	2	3	0.0	0.0	0	0	0	0	0	0	1	0	0	6	4	2	0	0	0	0
2018	Falcons	16	7	89	55	34	2	4	0.0	0.0	2	0	0	0	0	1	1	0	0	2	1	1	0	0	0	0
NFL TC	TALS	40	18	209	131	78	7	22	1.0	11.0	6	1	14	14	0	4	5	0	0	8	5	3	0	0	0	0

FOYESADE OLUOKUN'S SINGLE-GAME HIGHS: DEFENSIVE

Total Tackles 14 vs. Carolina Panthers, Oct 11, 2020 10 vs. Denver Broncos, Nov 08, 2020

10 vs. Carolina Panthers, Dec 08, 2019

...3 more at 10.

Sacks 1.0 vs. Denver Broncos, Nov 08, 2020
Passes Defensed 1 vs. Denver Broncos, Nov 08, 2020

1 vs. Detroit Lions, Oct 25, 2020

...2 more at 1.

2020 TOTALS

Forced Fumbles 3 at Dallas Cowboys, Sep 20, 2020 1 at Tampa Bay Buccaneers, Dec 29, 2019

1 vs. Baltimore Ravens, Dec 02, 2018

Tackles For Loss

1 vs. Denver Broncos, Nov 08, 2020 1 at Minnesota Vikings, Oct 18, 2020

...5 more at 1.

Interceptions 1 at Minnesota Vikings, Oct 18, 2020 Interception Return Yards 14 at Minnesota Vikings, Oct 18, 2020

Special Teams Tackles 2 vs. Los Angeles Rams, Oct 20, 2019

1 vs. Carolina Panthers, Dec 08, 2019 1 vs. New Orleans Saints, Nov 28, 2019

00000003-6

...4 more at 1.

	FOYESAD	E OLL	lOK	(UI	N'S 2	020	D G	XG	REC	iui	LAR	SI	EAS	60	N	ST	ΑT	'IS	TIC	:5	(F	ΑL	.C	ONS	
					TA	CKLE	ES			IN.	TERCI	EPT	IONS	5	FU	MBI	LES		S	Γ		MI	SC		
DATE	OPPONENT	P/S	ΤK	S	A SK	YDS	TFL	YDS	QBH	NO	YDS	LG	TD F	PD	FF	FR `	YDS	TK	S A	\ FF	FR	S	Α	W/L	SCORE
09/13	Seahawks	S	6	4	2 0.0	0.0	0	0	0	0	0	0	0	0	0	0	0	0	0 () (0	0	0	L	25-38
09/20	at Cowboys	S	6	5	1 0.0	0.0	0	0	0	0	0	0	0	0	3	0	0	0	0 () (0	0	0	L	39-40
09/27	Bears								(I NC	NACT	IVE	LIST	Γ										L	26-30
10/05	at Packers	S	8	5	3 0.0	0.0	0	0	0	0	0	0	0	0	0	0	0	0	0 () (0	0	0	L	16-30
10/11	Panthers	S	14	12	2 0.0	0.0	1	3	0	0	0	0	0	0	0	0	0	0	0 () (0	0	0	L	16-23
10/18	at Vikings	S	6	3	3 0.0	0.0	1	1	0	1	14	14	0	1	0	0	0	0	0 () (0	0	0	W	40-23
10/25	Lions	S	9	4	5 0.0	0.0	0	0	0	0	0	0	0	1	0	0	0	0	0 () (0	0	0	L	22-23
10/29	at Panthers	S	5	4	1 0.0	0.0	0	0	0	0	0	0	0	0	0	0	0	0	0 () (0	0	0	W	25-17
11/08	Broncos	S	10	7	3 1.0	11.0	1	11	4	0	0	0	0	1	0	0	0	0	0 () (0	0	0	W	34-27

FOYESADE OLUOKUN'S 2019 GXG REGULAR SEASON STATISTICS (FALCONS)

					TA	CKLE	ES			INT	ERCE	PTI	ON	S	FU	MBLES	,	ST			MIS	SC		
DATE	OPPONENT	P/S	TK	S	A SK	YDS	TFL	YDS C	QBH	NO)	/DS	LG	TD	PD	FF	FR YD	S	TK S A	FF	FR	S	Α	W/L	SCORE
09/08	at Vikings	Р	4	3	1 0.0	0.0	0	0	0	0	0	0	0	0	0	0	0	0 0 0	0	0	0	0	L	12-28
09/15	Eagles	Р	2	2	0.0	0.0	1	2	0	0	0	0	0	0	0	0	0	1 1 0	0	0	0	0	W	24-20
09/22	at Colts	Р	1	0	1 0.0	0.0	0	0	0	0	0	0	0	0	0	0	0	0 0 0	0	0	0	0	L	24-27
09/29	Titans	Р	0	0	0.0	0.0	0	0	0	0	0	0	0	0	0	0	0	000	0	0	0	0	L	10-24
10/06	at Texans	Р	0	0	0.0	0.0	0	0	0	0	0	0	0	0	0	0	0	000	0	0	0	0	L	32-53
10/13	at Cardinals	Р	2	1	1 0.0	0.0	0	0	0	0	0	0	0	0	0	0	0	000	0	0	0	0	L	33-34
10/20	Rams	Р	1	0	1 0.0	0.0	0	0	0	0	0	0	0	0	0	0	0	2 1 1	0	0	0	0	L	10-37
10/27	Seahawks	Р	1	1	0.0	0.0	0	0	0	0	0	0	0	0	0	0	0	1 1 0	0	0	0	0	L	20-27
11/10	at Saints	S	8	7	1 0.0	0.0	0	0	0	0	0	0	0	0	0	0	0	000	0	0	0	0	W	26-9
11/17	at Panthers	Р	7	1	6 0.0	0.0	0	0	0	0	0	0	0	0	0	0	0	000	0	0	0	0	W	29-3
11/24	Buccaneers	Р	5	1	4 0.0	0.0	0	0	0	0	0	0	0	0	0	0	0	000	0	0	0	0	L	22-35
11/28	Saints	Р	3	3	0.0	0.0	0	0	0	0	0	0	0	0	0	0	0	1 1 0	0	0	0	0	L	18-26
12/08	Panthers	Р	10	6	4 0.0	0.0	0	0	0	0	0	0	0	0	0	0	0	101	0	0	0	0	W	40-20
12/15	at 49ers	S	3	1	2 0.0	0.0	0	0	0	0	0	0	0	0	0	0	0	000	0	0	0	0	W	29-22
12/22	Jaguars	S	6	3	3 0.0	0.0	0	0	0	0	0	0	0	0	0	0	0	000	0	0	0	0	W	24-12
12/29	at Buccaneers	P	3	3	0.0	0.0	1	1	0	0	0	0	0	0	1	0	0	000	0	0	0	0	W	28-22+
2019 To	TAIS	16-3	56	32	24 0 0	0.0	2	3	Ω	0	Λ	0	٥	Ω	1	0	nΠ	642	Λ	Λ	0	Λ	7-9	

+ - Overtime

FOYESADE OLUOKUN'S 2018 GXG REGULAR SEASON STATISTICS (FALCONS)

					TA	CKLE	S			INT	ERCE	PTI	ON:	S	FU	MBL	ES		ST			MIS	SC.		
DATE	OPPONENT	P/S	ΤK	S	A SK	YDS	TFL `	YDS (QBH	NO Y	′DS	LG	TD	PD	FF	FR Y	DS	TK S	Α	FF I	₹R	S	Α	W/L	SCORE
09/06	at Eagles	Р	0	0	0.0	0.0	0	0	0	0	0	0	0	0	0	0	0	1 1	0	0	0	0	0	L	12-18
09/16	Panthers	Р	4	2	2 0.0	0.0	0	0	0	0	0	0	0	0	0	0	0	0 0	0	0	0	0	0	W	31-24
09/23	Saints	Р	4	4	0.0	0.0	0	0	0	0	0	0	0	0	0	0	0	0 0	0	0	0	0	0	L	37-43+
09/30	Bengals	Р	3	2	1 0.0	0.0	0	0	0	0	0	0	0	0	0	0	0	0 0	0	0	0	0	0	L	36-37
10/07	at Steelers	S	5	2	3 0.0	0.0	0	0	0	0	0	0	0	0	0	0	0	0 0	0	0	0	0	0	L	17-41
10/14	Buccaneers	Р	9	7	2 0.0	0.0	0	0	0	0	0	0	0	0	0	0	0	10	1	0	0	0	0	W	34-29
10/22	Giants	Р	6	3	3 0.0	0.0	0	0	1	0	0	0	0	0	0	0	0	0 0	0	0	0	0	0	W	23-20
11/04	at Washington	P	6	5	1 0.0	0.0	1	1	1	0	0	0	0	0	0	0	0	0 0	0	0	0	0	0	W	38-14
11/11	at Browns	S	3	2	1 0.0	0.0	0	0	0	0	0	0	0	0	0	0	0	0 0	0	0	0	0	0	L	16-28
11/18	Cowboys	S	10	6	4 0.0	0.0	0	0	0	0	0	0	0	0	0	0	0	0 0	0	0	0	0	0	L	19-22
11/22	at Saints	S	10	5	5 0.0	0.0	0	0	0	0	0	0	0	0	0	0	0	0 0	0	0	0	0	0	L	17-31
12/02	Ravens	Р	10	5	5 0.0	0.0	0	0	0	0	0	0	0	0	1	0	0	0 0	0	0	0	0	0	L	16-26
12/09	at Packers	Р	2	2	0.0	0.0	0	0	0	0	0	0	0	1	0	0	0	0 0	0	0	0	0	0	L	20-34
12/16	Cardinals	S	5	4	1 0.0	0.0	0	0	0	0	0	0	0	0	0	0	0	0 0	0	0	0	0	0	W	40-14
12/23	at Panthers	S	5	2	3 0.0	0.0	1	3	0	0	0	0	0	0	0	0	0	0 0	0	0	0	0	0	W	24-10
12/30	at Buccaneers	S	7	4	3 0.0	0.0	0	0	0	0	0	0	0	0	0	0	0	0 0	0	0	0	0	0	W	34-32
2018 T	OTALS	16-7	89	55	34 0.0	0.0	2	4	2	0	0	0	0	1	1	0	0	2 1	1	0	0	0	0	7-9	

^{+ -} Overtime



BIRTHDATE 09/12/95 HEIGHT

WEIGHT 181 LBS

NFL EXP 2 YRS

ACQUIRED FA '19

HOMETOWN

DEERFIELD BEACH, FLA.

FLORIDA

FALCONS (2020)

- Contributed on offense and special teams and had one punt return for eight yards vs. Seattle in Week 1.
- Had three kickoff returns for 62 yards (20.7 avg.) vs. Dallas in Week 2.
- Returned three punts for 32 yards (10.7 avg.) and two kickoffs for 26 yards (13.0 avg.) vs. Chicago in Week 3. On offense, recorded three receptions for 27 yards (9.0 avg.).
- Recorded one kickoff return for 26 yards vs. Green Bay in Week 4
- Returned two kickoffs for 47 yards (23.5 avg.) and one punt for three yards vs. Carolina in Week 5.
- Had two kickoff returns for 47 yards (23.5 avg.) and three punt returns for 36 yards (12.0 avg.) vs. Minnesota in Week 6. Recorded a career-long 29-vard kickoff return and a career-long 24-yard punt return in the win.
- » Returned four kickoffs for 78 yards (19.5 avg.) and had one reception for four yards on offense vs. Detroit in Week 7.
- Contributed on offense and special teams and tallied one special teams tackle vs. Carolina in Week 8.
- Recorded a nine-vard touchdown reception, the first receiving touchdown of his career vs. Denver in Week 9. Also returned one punt for 13 yards.

CAREER

- Spent time on the Falcons practice squad and active roster in 2019, but did not appear in a game.
- Signed with the Detroit Lions as an undrafted free agent on May 11, 2018.
- » Played six games with one start as a rookie in 2018.
- Caught 11 passes for 129 yards during the 2018 season.

COLLEGE

- » Played in 49 games with 131 receptions for 1,330 yards and nine receiving touchdowns.
- Totaled 41 carries for 122 yards and two rushing touchdowns.
- » Had 49 returns during his career (33 kickoffs, 16 punts).
- » His 131 career receptions are the most by a UF player since Percy Harvin snared 133 passes from 2006-08 and the 11th-most in Florida history.
- » Completed his career riding a streak of 25 consecutive games with a reception.

PERSONAL

Attended Deerfield Beach High School in Deerfield Beach, Florida.

IN THE COMMUNITY

Giving Back

- In his first season with the Falcons, Powell and a group of teammates served BBQ to men in Atlanta who are experiencing homelessness. Players helped prepare and serve lunch, as well as spent time with men at the sanctuary.
- Prior to a Week 7 game against the Cardinals in 2019, Powell and teammates visited Luke Air Force Base in Arizona where players participated in military simulations on base and took part in a meet and greet with service members.

TRANSACTIONS

- Signed with the Detroit Lions as an undrafted free agent on May 11, 2018; waived on August 31, 2019.
- Signed to the Atlanta Falcons practice squad on September 2, 2019.
- Promoted to the Falcons' active roster on November 5, 2019.

BRANDON POWELL'S NFL REGULAR SEASON RUSHING/RECEIVING STATISTICS

					RE	CEIVING				RI	USHING		
DATE	TEAM	GP	GS	NO.	YDS.	AVG.	LG	TD	NO.	YDS.	AVG.	LG	TD
2020	Falcons	9	0	5	40	8.0	13	1	1	4	4.0	4	0
2019	Falcons	0	0	0	0	0.0	0	0	0	0	0.0	0	0
2018	Lions	6	1	11	129	11.7	41	0	1	4	4.0	4	0
NFL TO	DTALS	15	1	16	169	10.6	41	1	2	8	4.0	4	0

RDANDON DOWELL'S	R NEI DECIII AD GEAGN	N RETURN STATISTICS
DRANDUN FUWELLS	J NEL REDULAR JEAJU	N NEIUNN SIAIISIIUS

			KICKC	FF RETURN	S				PUNT RE	TURNS		
DATE	TEAM	RET.	YDS.	AVG.	LG	TD	NO.	FC	YDS.	AVG.	LG	TD
2020	Falcons	14	286	20.4	29	0	9	12	92	10.2	24	0
2019	Falcons	0	0	0.0	0	0	0	0	0	0.0	0	0
2018	Lions	2	43	21.5	27	0	2	3	8	4.0	5	0
NFL TO	TALS	16	329	20.6	29	0	11	15	100	9.1	24	0

BRANDON POWELL'S SINGLE-GAME HIGHS: RUSHING/RECEIVING

Rush Attempts 1 vs. Denver Broncos, Nov 08, 2020 Kickoff Returns 4 vs. Detroit Lions, Oct 25, 2020 1 at Buffalo Bills, Dec 16, 2018 3 at Dallas Cowbovs, Sep 20, 2020 Rushing Yards 4 vs. Denver Broncos, Nov 08, 2020 2 at Minnesota Vikings, Oct 18, 2020 4 at Buffalo Bills, Dec 16, 2018 ...3 more at 2. Longest Runs 4 vs. Denver Broncos, Nov 08, 2020 Kickoff Return Yards 78 vs. Detroit Lions, Oct 25, 2020 4 at Buffalo Bills, Dec 16, 2018 62 at Dallas Cowboys, Sep 20, 2020 Receptions 6 at Green Bay Packers, Dec 30, 2018 47 at Minnesota Vikings, Oct 18, 2020 3 vs. Chicago Bears, Sep 27, 2020 ...1 more at 47. 3 at Buffalo Bills, Dec 16, 2018 Longest Kickoff Return 29 at Minnesota Vikings, Oct 18, 2020 Receiving Yards 103 at Green Bay Packers, Dec 30, 2018 27 at Minnesota Vikings, Nov 04, 2018 27 vs. Chicago Bears, Sep 27, 2020 26 at Green Bay Packers, Oct 05, 2020 11 at Buffalo Bills, Dec 16, 2018 Fair Catches 4 vs. Denver Broncos, Nov 08, 2020 Longest Receptions 41 at Green Bay Packers, Dec 30, 2018 2 vs. Seattle Seahawks, Sep 13, 2020 18 at Green Bay Packers, Dec 30, 2018 2 at Minnesota Vikings, Nov 04, 2018 15 at Green Bay Packers, Dec 30, 2018 **Punt Return Yards** 36 at Minnesota Vikings, Oct 18, 2020 Receiving TDs 1 vs. Denver Broncos, Nov 08, 2020 32 vs. Chicago Bears, Sep 27, 2020 All-purpose yards 103 at Green Bay Packers, Dec 30, 2018 13 vs. Denver Broncos, Nov 08, 2020 85 vs. Chicago Bears, Sep 27, 2020 **Longest Punt Return** 24 at Minnesota Vikings, Oct 18, 2020 83 at Minnesota Vikings, Oct 18, 2020 14 vs. Chicago Bears, Sep 27, 2020 13 vs. Denver Broncos, Nov 08, 2020 **Punt Returns** 3 at Minnesota Vikings, Oct 18, 2020 3 vs. Chicago Bears, Sep 27, 2020

	BRANDON	POWELL'S 100	-YARD RECEIV	ING GAMES (1)	REGULAR SE	ASON
DATE	TEAM	NO.	YDS.	AVG.	LG	TD
12/30/18	at Packers	6	103	17.2	41	0

Most TDs

	BRANDON	l PO	WELL'S	2020	GXG	REGU	LAR :	SEASO	N STA	ristic:	S (FA	LCONS	
				REC	EIVING				RU:	SHING			
DATE	OPPONENT	P/S	NO.	YDS.	AVG.	LG	TD	NO.	YDS.	AVG.	LG	TD W/	. SCORE
09/13	Seahawks	Р	0	0	0.0	0	0	0	0	0.0	0	0 L	25-38
09/20	at Cowboys	Р	0	0	0.0	0	0	0	0	0.0	0	0 L	39-40
09/27	Bears	Р	3	27	9.0	13	0	0	0	0.0	0	0 L	26-30
10/05	at Packers	Р	0	0	0.0	0	0	0	0	0.0	0	0 L	16-30
10/11	Panthers	Р	0	0	0.0	0	0	0	0	0.0	0	0 L	16-23
10/18	at Vikings	Р	0	0	0.0	0	0	0	0	0.0	0	0 W	40-23
10/25	Lions	Р	1	4	4.0	4	0	0	0	0.0	0	0 L	22-23
10/29	at Panthers	Р	0	0	0.0	0	0	0	0	0.0	0	0 W	25-17
11/08	Broncos	Р	1	9	9.0	9t	1	1	4	4.0	4	0 W	34-27
2020 T	OTALS	9-0	5	40	8.0	13	1	1	4	4.0	4	0 3-6	

2 vs. Seattle Seahawks, Oct 28, 2018

1 vs. Denver Broncos, Nov 08, 2020

BRANDON POWELL'S 2019 GXG REGULAR SEASON STATISTICS (FALCONS)

				RECEIVING RUSHING NO. YDS. AVG. LG TD DID NOT PLAY PRACTICE SQUAD INACTIVE INACTIVE											
DATE	OPPONENT	P/S	NO.	YDS.	AVG.	LG	TD	NO.	YDS.	AVG.	LG	TD	W/L	SCORE	
09/08	at Vikings					D	ID NOT	PLAY					L	12-28	
09/15	Eagles					PR.A	CTICE S	QUAD					W	24-20	
09/22	at Colts					PRA	CTICE S	QUAD					L	24-27	
09/29	Titans					PRA	CTICE S	QUAD					L	10-24	
10/06	at Texans					PRA	CTICE S	QUAD					L	32-53	
10/13	at Cardinals														
10/20	Rams			PRACTICE SQUAD											
10/27	Seahawks			PRACTICE SQUAD											
11/10	at Saints						INACTI	VE					W	26-9	
11/17	at Panthers						INACTI	VE					W	29-3	
11/24	Buccaneers						INACTI	VE					L	22-35	
11/28	Saints						INACTI	VE					L	18-26	
12/08	Panthers						INACTI	VE					W	40-20	
12/15	at 49ers						INACTI	VE					W	29-22	
12/22	Jaguars						INACTI	VE					W	24-12	
12/29	at Buccaneers					ON	INACTI	VE LIST					W	28-22+	
2019 T	OTALS	0-0	0	0	0.0	0	0	0	0	0.0	0	0	7-9		

+ - Overtime

BRANDON POWELL'S 2018 GXG REGULAR SEASON STATISTICS (LIONS)

				25.00					51.10					
				RECI	EIVING					HING				
DATE	OPPONENT	P/S	NO.	YDS.	AVG.	LG	TD	NO.	YDS.	AVG.	LG	TD	W/L	SCORE
09/10	Jets						INACT	IVE					L	17-48
09/16	at 49ers						INACT	IVE					L	27-30
09/23	Patriots						INACT	IVE					W	26-10
09/30	at Cowboys						INACT	IVE					L	24-26
10/07	Packers						INACT	IVE					W	31-23
10/21	at Dolphins						INACT	IVE					W	32-21
10/28	Seahawks	Р	0	0	0.0	0	0	0	0	0.0	0	0	L	14-28
11/04	at Vikings	Р	0	0	0.0	0	0	0	0	0.0	0	0	L	9-24
11/11	at Bears	Р	1	6	6.0	6	0	0	0	0.0	0	0	L	22-34
11/18	Panthers						INACT	IVE					W	20-19
11/22	Bears						INACT	IVE					L	16-23
12/02	Rams						INACT	IVE					L	16-30
12/09	at Cardinals						INACT	IVE					W	17-3
12/16	at Bills	Р	3	11	3.7	5	0	1	4	4.0	4	0	L	13-14
12/23	Vikings	Р	1	9	9.0	9	0	0	0	0.0	0	0	L	9-27
12/30	at Packers	S	6	103	17.2	41	0	0	0	0.0	0	0	W	31-0
2018 T	OTALS	6-1	11	129	11.7	41	0	1	4	4.0	4	0	6-10	



HOMETOWN

NORFOLK, VA.

VIRGINIA

FALCONS (2020)

- Contributed on special teams vs. Seattle in Week 1.
- Tallied one solo tackle and one special teams tackle vs. Dallas in Week 2.
- » Notched two total tackles (one solo) and one pass defensed vs. Chicago in Week 3.
- » Contributed on special teams vs. Green Bay in Week 4.
- » Recorded one special teams tackle vs. Carolina in Week 5.
- Contributed on defense and special teams and notched one special teams tackle vs. Minnesota in Week 6.
- » Notched one special teams tackle vs. Detroit in Week 7.
- » Contributed on special teams Weeks 8-9.

CAREER

- He has seen action in 108 career games with 65 tackles (45 solo), 39 special teams tackles, three tackles for loss, three quarterback hits and three passes defensed.
- » The eight-year pro previously spent two seasons with the

- Falcons (2016-17), totaling 37 tackles, including 14 solo, and 12 special teams tackles in 25 games. Reynolds has also spent time with the Chicago, Philadelphia and Cincinnati.
- » Appeared in 15 games with six tackles, one pass defensed and three special teams tackles for Cincinnati in 2019.

COLLEGE

- 2012 Started 10 games; finished No.2 on the team and No. 8 in the ACC with 90 tackles; All-ACC honorable mention; Team Captain; Coaches All-ACC honorable mention.
- » 2011 Started all 13 games; Finished second on the team with 81 tackles.
- 2010 Moved from safety to linebacker; Appeared in all 12 games with 11 starts; Led the team with 66 tackles.
- 2009 Appeared in all 10 games on special teams; Registered six total tackles.

PERSONAL

» Attended Maury High School in Norfolk, Virginia.

IN THE COMMUNITY

Giving Back

» In April of 2020, Reynolds surprised several front-line workers at Emory Hospital through Zoom during the battle to fight the COVID-19 pandemic.

TRANSACTIONS

- » Signed by the Jacksonville Jaguars on August 30, 2013.
- » Signed with the Chicago Bears on September 29, 2015.
- » Signed with the Atlanta Falcons on March 16, 2016
- » Signed a one-year contract extension with the Falcons on March 9, 2017
- » Signed with the Philadelphia Eagles on May 15, 2018.
- » Signed with the San Francisco 49ers on May 6, 2019.
- » Signed with the Cincinnati Bengals on September 10, 2019.
- » Signed with the Atlanta Falcons on March 24, 2020.

REG	BULA	R SEA	SON C	OMPA	RISON:	DEFE	ISIVE	- NEW	V ORL	EAN!	S SAIN	ITS		
			٦	ACKLES								I	MISC	
DATE OPP	W/L	GP/GS	TOT	SOLO	ASST	SACK	YDS.	INT	TFL	PD	QBH	TD	FF	FR
1/1/17 ATL vs. NO	W	Р	1	1	0	0.0	0	0	0	0	0	0	0	0
TOTALS	1/0	1/0	1	1	0	0.0	0	0	0	0	0	0	0	0

P	DSTS	EASOI	A CON	IPARIS	ON: DI	EFENSI	VE - N	EW 0	RLEA	NS S	AINT	3		
			1	ACKLES								1	MISC	
DATE OPP	W/L	GP/GS	TOT	SOLO	ASST	SACK	YDS.	INT	TFL	PD	QBH	TD	FF	FR
1/13/19 PHI @ NO	L	Р	1	0	1	0.0	0	0	0	0	0	0	0	0
TOTALS	0/1	1/0	1	0	1	0.0	0	0	0	0	0	0	0	0

		LAROY R	EYNO	LO	s'	NF	L R	EGI	ULA	R S	EAS	ON	DE	FEI	NSI	VE	S	TA	TIS	TIC	:5					
							TΑ	CKLE	S			IN	TERC	EPTI	ONS	5	FU	МВ	LES		9	ST			MIS	SC
DATE	TEAM	GP	GS	ΤK	S	Α	TFL	YDS	SK	YDS	QBH	NO	YDS	LG	TD	PD	FF	FR	YDS	TK	S	Α	FF	FR	S	Α
2020	Falcons	9	0	3	2	1	0	0	0.0	0.0	0	0	0	0	0	1	0	0	0	4	3	1	0	0	1	0
2019	Bengals	15	0	3	2	1	0	0	0.0	0.0	1	0	0	0	0	1	0	0	0	3	3	0	0	0	0	0
						٧	√ent	from	San F	ranci	sco to	Cinc	innati													
2019	49ers	0	0	0	0	0	0	0	0.0	0.0	0	0	0	0	0	0	0	0	0	0	0	0	0	0	0	0
2019	TOTAL	15	0	3	2	- 1	0	0	0.0	0.0	1	0	0	0	0	- 1	0	0	0	3	3	0	0	0	0	0
2018	Eagles	16	0	0	0	0	0	0	0.0	0.0	0	0	0	0	0	0	0	0	0	6	5	1	0	0	0	0
2017	Falcons	9	0	2	1	1	0	0	0.0	0.0	0	0	0	0	0	0	0	0	0	5	4	1	0	0	0	0
2016	Falcons	16	3	23	13	10	0	0	0.0	0.0	1	0	0	0	0	0	0	0	0	7	5	2	0	1	0	0
2015	Bears	13	1	12	11	1	2	10	0.0	0.0	0	0	0	0	0	0	0	0	0	4	4	0	0	0	0	0
							Wer	nt fror	n Jac	ksonv	ille to	Chic	ago.													
2015	Jaguars	2	0	0	0	0	0	0	0.0	0.0	0	0	0	0	0	0	0	0	0	2	2	0	0	0	0	0
2015	TOTAL	15	1	12	11	- 1	2	10	0.0	0.0	0	0	0	0	0	0	0	0	0	6	6	0	0	0	0	0
2014	Jaguars	16	3	13	9	4	1	1	0.0	0.0	1	0	0	0	0	0	0	0	0	10	6	4	0	1	0	0
2013	Jaguars	12	0	9	7	2	0	0	0.0	0.0	0	0	0	0	0	1	0	0	0	6	6	0	0	0	0	0
NFL TO	TALS	108	7	65	45	20	3	11	0.0	0.0	3	0	0	0	0	3	0	0	0	47	38	9	0	2	1	0

		LARDY	REY	NU	ш	5	. NI	i L	05	TSE	ASU	N L	JEFE	N5	iW	E	ΤA	ш	STII	65						
								ACKL					ITERC						LES			ST			MI:	SC
DATE	TEAM	GP	GS	TK	S	Α	TFL	YDS	SK	YDS	QBH	NO	YDS	LG	TD	PD	FF	FR	YDS	TK	S	Α	FF	FR	S	Α
2018	Eagles	2	0	1	0	1	0	0	0.0	0.0	0	0	0	0	0	0	0	0	0	1	0	1	0	0	0	0
2017	Falcons	2	0	0	0	0	0	0	0.0	0.0	0	0	0	0	0	0	0	0	0	3	0	3	0	2	0	0
2016	Falcons	3	0	0	0	0	0	0	0.0	0.0	0	0	0	0	0	0	0	0	0	0	0	0	0	0	0	0
NFL TO	OTALS	7	0	1	0	1	0	0	0.0	0.0	0	0	0	0	0	0	0	0	0	4	0	4	0	2	0	0

LAROY REYNOLDS' SINGLE-GAME HIGHS: DEFENSIVE

Total Tackles 6 at Seattle Seahawks, Oct 16, 2016 6 at Philadelphia Eagles, Sep 07, 2014

...1 more at 6.

Passes Defensed 1 vs. Chicago Bears, Sep 27, 2020 1 at Baltimore Ravens, Oct 13, 2019

...1 more at 1.

Tackles For Loss 1 at Detroit Lions, Oct 18, 2015 1 at Kansas City Chiefs, Oct 11, 2015

...1 more at 1.

Special Teams Tackles

3 at Washington, Sep 14, 2014 2 at Washington, Dec 30, 2018 2 vs. Houston Texans, Dec 23, 2018

...5 more at 2.

Special Teams Fumble Recoveries 1 at New Orleans Saints, Sep 26, 2016 1 vs. Cleveland Browns, Oct 19, 2014

LAROY REYNOLDS' SINGLE-GAME HIGHS - POSTSEASON: DEFENSIVE

Total Tackles Special Teams Tackles 2 at Los Angeles Rams, Jan 06, 2018

1 at New Orleans Saints, Jan 13, 2019 Special Teams Fumble Recoveries 1 at Philadelphia Eagles, Jan 13, 2018 1 at Los Angeles Rams, Jan 06, 2018

1 at New Orleans Saints, Jan 13, 2019 1 at Philadelphia Eagles, Jan 13, 2018

LAROY REYNOLDS' 2020 GXG REGULAR SEASON STATISTICS (FALCONS)

				Т	ACKI	.ES			IN	TERCI	PTI	ON:	S	FU	MBI	LES		ST			MIS	SC		
DATE	OPPONENT	P/S	TK S A	SK	YDS	TFL	YDS	QBH	NO	YDS	LG	TD	PD	FF	FR '	YDS	ΤK	S A	FF	FR	S	Α	W/L	SCORE
09/13	Seahawks	P	0 0 0	0.0	0.0	0	0	0	0	0	0	0	0	0	0	0	0	0 0	0	0	1	0	L	25-38
09/20	at Cowboys	P	1 1 0	0.0	0.0	0	0	0	0	0	0	0	0	0	0	0	1	1 0	0	0	0	0	L	39-40
09/27	Bears	Р	2 1 1	0.0	0.0	0	0	0	0	0	0	0	1	0	0	0	0	0 0	0	0	0	0	L	26-30
10/05	at Packers	P	000	0.0	0.0	0	0	0	0	0	0	0	0	0	0	0	0	0 0	0	0	0	0	L	16-30
10/11	Panthers	Р	000	0.0	0.0	0	0	0	0	0	0	0	0	0	0	0	1	0 1	0	0	0	0	L	16-23
10/18	at Vikings	P	0 0 0	0.0	0.0	0	0	0	0	0	0	0	0	0	0	0	1	1 0	0	0	0	0	W	40-23
10/25	Lions	P	000	0.0	0.0	0	0	0	0	0	0	0	0	0	0	0	1	1 0	0	0	0	0	L	22-23
10/29	at Panthers	Р	000	0.0	0.0	0	0	0	0	0	0	0	0	0	0	0	0	0 0	0	0	0	0	W	25-17
11/08	Broncos	P	000	0.0	0.0	0	0	0	0	0	0	0	0	0	0	0	0	0 0	0	0	0	0	W	34-27
2020 T	OTALS	9-0	3 2 1	0.0	0.0	0	0	0	0	0	0	0	1	0	0	0	4	3 1	0	0	1	0	3-6	

LAROY REYNOLDS' 2019 GXG REGULAR SEASON STATISTICS (49ERS/BENGALS)

			7	ACKL	ES			INTI	ERCE	PTI	ON:	5	FU	MBLE	ES	ST			MIS	C		
DATE	OPPONENT	P/S	TK S A SK	YDS	TFL \	/DS C	(BH	NO Y	'DS	LG	TD	PD	FF	FR Y	DS	TK S A	FF	FR	S	Α	W/L	SCORE
09/08	at Buccaneers							DIE) NC	T P	LAY										W	31-17
							Wer	nt fron	n 49	ers 1	to B	eng	als.									
09/15	49ers	Р	0 0 0 0.0	0.0	0	0	0	0	0	0	0	0	0	0	0	0 0 0	0	0	0	0	L	17-41
09/22	at Bills	Р	1 1 0 0.0	0.0	0	0	1	0	0	0	0	0	0	0	0	000	0	0	0	0	L	17-21
09/30	at Steelers	P	2 1 1 0.0	0.0	0	0	0	0	0	0	0	0	0	0	0	000	0	0	0	0	L	3-27
10/06	Cardinals	P	0 0 0 0.0	0.0	0	0	0	0	0	0	0	0	0	0	0	0 0 0	0	0	0	0	L	23-26
10/13	at Ravens	P	0 0 0 0.0	0.0	0	0	0	0	0	0	0	1	0	0	0	0 0 0	0	0	0	0	L	17-23
10/20	Jaguars	Р	0 0 0 0.0	0.0	0	0	0	0	0	0	0	0	0	0	0	0 0 0	0	0	0	0	L	17-27
10/27	at Rams	P	0 0 0 0.0	0.0	0	0	0	0	0	0	0	0	0	0	0	1 1 0	0	0	0	0	L	10-24
11/10	Ravens	Р	0 0 0 0.0	0.0	0	0	0	0	0	0	0	0	0	0	0	0 0 0	0	0	0	0	L	13-49
11/17	at Raiders	Р	0 0 0 0.0	0.0	0	0	0	0	0	0	0	0	0	0	0	0 0 0	0	0	0	0	L	10-17
11/24	Steelers	Р	0 0 0 0.0	0.0	0	0	0	0	0	0	0	0	0	0	0	1 1 0	0	0	0	0	L	10-16
12/01	Jets	Р	0 0 0 0.0	0.0	0	0	0	0	0	0	0	0	0	0	0	0 0 0	0	0	0	0	W	22-6
12/08	at Browns	Р	0 0 0 0.0	0.0	0	0	0	0	0	0	0	0	0	0	0	1 1 0	0	0	0	0	L	19-27
12/15	Patriots	Р	0 0 0 0.0	0.0	0	0	0	0	0	0	0	0	0	0	0	000	0	0	0	0	L	13-34
12/22	at Dolphins	Р	0 0 0 0.0	0.0	0	0	0	0	0	0	0	0	0	0	0	0 0 0	0	0	0	0	L	35-38+
12/29	Browns	Р	0 0 0 0.0	0.0	0	0	0	0	0	0	0	0	0	0	0	0 0 0	0	0	0	0	W	33-23
2019 T	OTALS	15-0	3 2 1 0.0	0.0	0	0	1	0	0	0	0	1	0	0	0	3 3 0	0	0	0	0	3-13	

2019 TOTALS + - Overtime

	LAROY	REY	NOLDS	' 2	018	G	XG	REG	UL	AR	SE	AS	0	N S	ST/A	\TI!	STI	CS	(ΕA	GL	ES	i)	
				TA	ACKLE	ES			INT	ERCE	PTI	ON:	S	FU	MBL	ES		ST			MIS	SC.		
DATE (OPPONENT	P/S	TK S A	SK `	YDS 1	ΓFL	YDS	QBH	NO	YDS	LG	TD	PD	FF	FR Y	′DS	TK S	S A	FF	FR	S	Α	W/L	SCORE
09/06 F	Falcons	Р	0000	0.0	0.0	0	0	0	0	0	0	0	0	0	0	0	1	1 0	0	0	0	0	W	18-12
09/16 a	at Buccaneers	Р	0000	0.0	0.0	0	0	0	0	0	0	0	0	0	0	0	0 0	0 (0	0	0	0	L	21-27
09/23 (Colts	Р	0000	0.0	0.0	0	0	0	0	0	0	0	0	0	0	0	0 0	0	0	0	0	0	W	20-16
09/30 a	at Titans	Р	0000	0.0	0.0	0	0	0	0	0	0	0	0	0	0	0	1	1 0	0	0	0	0	L	23-26+
10/07 \	Vikings	Р	0000	0.0	0.0	0	0	0	0	0	0	0	0	0	0	0	0 0	0	0	0	0	0	L	21-23
10/11 a	at Giants	P	0000	0.0	0.0	0	0	0	0	0	0	0	0	0	0	0	0 (0	0	0	0	0	W	34-13
10/21 F	Panthers	Р	0000	0.0	0.0	0	0	0	0	0	0	0	0	0	0	0	0 0	0 (0	0	0	0	L	17-21
10/28 a	at Jaguars	P	0000	0.0	0.0	0	0	0	0	0	0	0	0	0	0	0	0 (0	0	0	0	0	W	24-18
11/11	Cowboys	Р	0000	0.0	0.0	0	0	0	0	0	0	0	0	0	0	0	0 0	0	0	0	0	0	L	20-27
11/18 a	at Saints	P	0000	0.0	0.0	0	0	0	0	0	0	0	0	0	0	0	0 0	0	0	0	0	0	L	7-48
11/25	Giants	Р	0000	0.0	0.0	0	0	0	0	0	0	0	0	0	0	0	0 0	0	0	0	0	0	W	25-22
12/03 \	Washington	Р	0000	0.0	0.0	0	0	0	0	0	0	0	0	0	0	0	0 0	0	0	0	0	0	W	28-13
12/09 a	at Cowboys	Р	0000	0.0	0.0	0	0	0	0	0	0	0	0	0	0	0	0 (0 (0	0	0	0	L	23-29+
12/16 a	at Rams	Р	0000	0.0	0.0	0	0	0	0	0	0	0	0	0	0	0	0 (0 (0	0	0	0	W	30-23
12/23	Texans	Р	0000	0.0	0.0	0	0	0	0	0	0	0	0	0	0	0	2 2	2 0	0	0	0	0	W	32-30
12/30 a	at Washington	Р	0000	0.0	0.0	0	0	0	0	0	0	0	0	0	0	0	2	1 1	0	0	0	0	W	24-0
2018 TO	TALS	16-0	0000	0.0	0.0	0	0	0	0	0	0	0	0	0	0	0	6.5	5 1	0	0	0	0	9-7	

^{+ -} Overtime

LARAV REVNALAS	2017 GYG REGIII AR	SEASON STATISTICS	(EALCONS)

				T	ACKLI	ES			INT	ERCE	PTI	ONS	5	FU	MBL	ES		ST			MIS	C		
DATE	OPPONENT	P/S	TK S A	SK	YDS ⁻	TFL Y	′DS C	(BH	NO Y	′DS	LG	TD	PD	FF	FR Y	DS	TK S	Α	FF	FR	S	Α	W/L	SCORE
09/10	at Bears					INJU	JRED	RESE	RVE -	- DE	SIGN	NAT	ED	FO	RET	URI	1						W	23-17
09/17	Packers					INJU	JRED	RESE	RVE -	- DE	SIGN	NAT	ED	FOF	RET	URI	1						W	34-23
09/24	at Lions					INJU	JRED	RESE	RVE -	- DE	SIGN	NAT	ED	FOF	RET	URI	1						W	30-26
10/01	Bills					INJU	JRED	RESE	RVE -	- DE	SIGN	NAT	ED	FOF	RET	URI	1						L	17-23
10/15	Dolphins					INJU	JRED	RESE	RVE -	- DE	SIGN	NAT	ED	FOF	RET	URI	1						L	17-20
10/22	at Patriots					INJU	JRED	RESE	RVE -	- DE	SIGN	NAT	ED	FOF	RET	URI	1						L	7-23
10/29	at Jets					INJU	JRED	RESE	RVE -	- DE	SIGN	NAT	ED	FOF	RET	URI	1						W	25-20
11/05	at Panthers	P	0000	0.0	0.0	0	0	0	0	0	0	0	0	0	0	0	1	0	0	0	0	0	L	17-20
11/12	Cowboys	Р	0000	0.0	0.0	0	0	0	0	0	0	0	0	0	0	0	1 (1	0	0	0	0	W	27-7
11/20	at Seahawks	Р	0000	0.0	0.0	0	0	0	0	0	0	0	0	0	0	0	0 0	0	0	0	0	0	W	34-31
11/26	Buccaneers	Р	0000	0.0	0.0	0	0	0	0	0	0	0	0	0	0	0	1	0	0	0	0	0	W	34-20
12/03	Vikings	Р	2 1 1 (0.0	0.0	0	0	0	0	0	0	0	0	0	0	0	1	0	0	0	0	0	L	9-14
12/07	Saints	Р	0000	0.0	0.0	0	0	0	0	0	0	0	0	0	0	0	0 0	0	0	0	0	0	W	20-17
12/18	at Buccaneers	Р	0000	0.0	0.0	0	0	0	0	0	0	0	0	0	0	0	0 0	0	0	0	0	0	W	24-21
12/24	at Saints	Р	0000	0.0	0.0	0	0	0	0	0	0	0	0	0	0	0	1	0	0	0	0	0	L	13-23
12/31	Panthers	Р	0000	0.0	0.0	0	0	0	0	0	0	0	0	0	0	0	0 0	0	0	0	0	0	W	22-10
2017 T	OTALS	9-0	2 1 1 (0.0	0.0	0	0	0	0	0	0	0	0	0	0	0	5 4		0	0	0	0	10-6	

LAROY REYNOLDS' 2018 GXG POSTSEASON STATISTICS (EAGLES)

					TACK	LES			IN	TERC	EPT	ION	S	FU	MB	LES		S٦	-		MI	SC		
DATE	OPPONENT	P/S	TK S	A S	k yds	TFL	YDS	QBH	NO	YDS	LG	TD	PD	FF	FR	YDS	ΤK	S A	FF	FR	S	Α	W/L	SCORE
01/06	at Bears	Р	0 0	0 0.	0.0	0	0	0	0	0	0	0	0	0	0	0	0	0 0	0	0	0	0	W	16-15
01/13	at Saints	Р	1 0	1 0.	0.0	0	0	0	0	0	0	0	0	0	0	0	1	0 1	0	0	0	0	L	14-20
2018 T	OTALS	2-0	1 0	1 0.	0.0	0	0	0	0	0	0	0	0	0	0	0	1	0 1	0	0	0	0	1-1	

LAROY REYNOLDS' 2017 GXG POSTSEASON STATISTICS (FALCONS)

					T.	ACKI	_ES			IN	TERC	EPT	ION	S	FU	MB	LES		S7	-		MI	SC		
DATE	OPPONENT	P/S	TK S	Α	SK	YDS	TFL	YDS	QBH	NO	YDS	LG	TD	PD	FF	FR	YDS	ΤK	S A	FF	FR	S	Α	W/L	SCORE
01/06	at Rams	Р	0.0	0 (0.0	0.0	0	0	0	0	0	0	0	0	0	0	0	2	0 2	0	1	0	0	W	26-13
01/13	at Eagles	P	0.0	0 (0.0	0.0	0	0	0	0	0	0	0	0	0	0	0	1	0 1	0	1	0	0	L	10-15
2017	TOTALS	2-0	0 0	0 (0.0	0.0	0	0	0	0	0	0	0	0	0	0	0	3	0 3	0	2	0	0	1-1	



HOMETOWN

FORT LAUDERDALE, FLA.

CARFER

- Has seen action in 37 games making 23 starts, while totaling 170 receptions for 2,344 yards and 23 touchdowns.
- Saw action in 13 games with 10 starts in 2019, totaling 63 receptions for career-high 866 yards and seven touchdowns before spending the remainder of the season on injured reserve.

ALABAMA

- » In his first two seasons, he totaled 17 touchdown catches, the most by a player in his first two seasons since Odell Beckham (2014-15; 25).
- » In 2018, he recorded eight receptions for 105 yards, marking his second 100-plus receiving yard game during Week 2 against the Philadelphia Eagles.

COLLEGE

- » Had 224 receptions for 2,781 yards and 19 touchdowns over his three seasons at Alabama.
- » Finished second in Alabama history for receptions (224) and receiving touchdowns (19), while ranking third in receiving yards with 2,781 yards. Also added eight 100-yard receiving games in his career to tie for third in school annals.
- One of the nation's most explosive wide receivers, he caught 63 passes for 967 yards and five touchdowns, while averaging 15.3 yards per catch in his final season with the Crimson Tide.
- » Totaled 32 yards on four catches, including a game-tying seven-yard touchdown reception in the College Football Playoff National Championship game at Mercedes-Benz Stadium.

PERSONAL

The Fort Lauderdale native was the nation's top-ranked wide receiver coming out of high school by ESPN, 247Sports, and Rivals. Was only able to play three games during his senior season due to age restrictions but hauled in 18 passes for 420 yards and four touchdowns in those three games. Caught 41 passes for 1,131 yards and 12 touchdowns as a junior in 2013.

FALCONS (2020)

- » Recorded a career-high nine receptions for 130 yards (14.4 avg.) and two touchdowns in Week 1 vs. Seattle. Appearing in his 30th career game, tied Julio Jones (19) for the most receiving touchdowns through a player's first 30 career games in franchise history.
- » Along with Julio Jones (9/157) and Russell Gage (9/114), became the first trio of teammates to each total at least nine receptions and 100 receiving yards in the same game in NFL history.
- » Notched seven receptions for 109 yards (15.6 avg.) and two touchdowns vs. Dallas in Week 2. Became the first player with at least 100 receiving yards and two touchdowns in each of his team's first two games of a season since Pro Football Hall of Famer Marvin Harrison in 1999.
- » Reached 20 receiving touchdowns in 31 career games, tying Julio Jones (31) as the fastest player to reach 20 receiving touchdowns in franchise history.
- » Registered five receptions for 110 yards (22.0 avg.), including a 63-yard reception on the Falcons' first offensive snap, vs. Chicago in Week 3.
- » Joined Julio Jones (2015) as the only players with at least 100 receiving yards in each of the team's first three games of a season in franchise history.
- » Contributed on offense vs. Green Bay in Week 4.
- » Recorded eight receptions for 136 yards (17.0 avg.) vs. Carolina in Week 5, becoming the first player in franchise history with at least 100 receiving yards in four of the first five games of a season.
- Notched six receptions for 61 yards (10.2 avg.) and a touchdown vs. Minnesota in Week 6.
- Tallied five receptions for 69 yards (13.8 avg.) and a touchdown vs. Detroit in Week 7, surpassing Andre Rison (22) for the most receiving touchdowns through a player's first three seasons in franchise history.
- » Registered three receptions for 42 yards (14.0 avg.) vs. Carolina in Week 8.
- » Inactive Week 9 vs. Denver.

IN THE COMMUNITY

Giving Back

- The rookie receiver not only put up impressive numbers on the field but he showed active support within the community throughout 2018. Whether it was volunteering or attending Community Relations events on 'Giving Tuesdays', Ridley was active within the Atlanta community.
- » Ridley participated in the NFL's league-wide initiative, My Cause My Cleats, in 2018, where he showed support to the SOS Children's Village of Coconut Creek, where he spent his childhood.
- » As part of the Falcons' Hometown Huddle in 2019, Ridley participated in a teacher appreciation visit at the Barack & Michelle

TRANSACTIONS

» Selected by the Atlanta Falcons in the first round (26th overall) of the 2018 NFL Draft.

REG	ULAR	SEASO	N COMPA	RISON: R	ECEIVING	- NEW	ORLEANS	SAINTS	
DATE OPP	W/L	GP/GS	REC	YDS.	AVG.	TD	LG	TGTS	YAC
9/23/18 ATL vs. NC) L	Р	7	146	20.9	3	75t	8	44
11/22/18 ATL @ NO	L	Р	8	93	11.6	1	50	13	46
11/10/19 ATL @ NO	W	S	3	28	9.3	0	15	5	9
11/28/19 ATL vs. NC) L	S	8	91	11.4	0	18	10	4
TOTALS	1/3	4/2	26	358	13.8	4	75T	36	103

	GALVI	N KIULE	Y'5 I	ALT HE	SULAH :	SEASUR	I KUSI	HING,	/KEGEI	VING 5	IAIISII	165	
					REC	CEIVING				RU	SHING		
DATE	TEAM	GP	GS	NO.	YDS.	AVG.	LG	TD	NO.	YDS.	AVG.	LG	TD
2020	Falcons	8	8	43	657	15.3	63	6	3	14	4.7	8	0
2019	Falcons	13	10	63	866	13.7	36	7	2	34	17.0	19	0
2018	Falcons	16	5	64	821	12.8	75t	10	6	27	4.5	9	0
NFL TO	TALS	37	23	170	2,344	13.8	75t	23	11	75	6.8	19	0

		CALVIN	RIDLEY'S	NFL RI	EGULAI	R SEA	SON RE	TURN	STATIS	TICS		
			KICKOF	F RETURNS					PUNT RETU	JRNS		
DATE	TEAM	RET.	YDS.	AVG.	LG	TD	NO.	FC	YDS.	AVG.	LG	TD
2020	Falcons	0	0	0.0	0	0	0	0	0	0.0	0	0
2019	Falcons	0	0	0.0	0	0	0	0	0	0.0	0	0
2018	Falcons	2	50	25.0	32	0	0	0	0	0.0	0	0
NFL TC	TALS	2	50	25.0	32	0	0	0	0	0.0	0	0

CALVIN RIDLEY'S SINGLE-GAME HIGHS: RUSHING/RECEIVING

Kickoff Returns

Most TDs

reasil Accompts	Tut Willingsold Vikings, Oct 10, 2020
	1 vs. Chicago Bears, Sep 27, 2020
	9 more at 1.
Rushing Yards	19 at New Orleans Saints, Nov 10, 2019
	15 vs. Tampa Bay Buccaneers, Nov 24, 2019
	9 vs. New Orleans Saints, Sep 23, 2018
Longest Runs	19 at New Orleans Saints, Nov 10, 2019
_	15 vs. Tampa Bay Buccaneers, Nov 24, 2019
	9 vs. New Orleans Saints, Sep 23, 2018
Receptions	9 vs. Seattle Seahawks, Sep 13, 2020
	8 vs. Carolina Panthers, Oct 11, 2020
	8 vs. New Orleans Saints, Nov 28, 2019
	3 more at 8.
Receiving Yards	146 vs. New Orleans Saints, Sep 23, 2018
	143 at Carolina Panthers, Nov 17, 2019
	136 vs. Carolina Panthers, Oct 11, 2020
Longest Receptions	75t at Carolina Panthers, Dec 23, 2018
	75t vs. New Orleans Saints, Sep 23, 2018
	63 vs. Chicago Bears, Sep 27, 2020
Receiving TDs	3 vs. New Orleans Saints, Sep 23, 2018
	2 at Dallas Cowboys, Sep 20, 2020
	2 vs. Seattle Seahawks, Sep 13, 2020
	1 more at 2.

1 at Minnesota Vikings, Oct 18, 2020

Rush Attempts

155 vs. New Orleans Saints, Sep 23, 2018 All-purpose yards 143 at Carolina Panthers, Nov 17, 2019 136 vs. Carolina Panthers, Oct 11, 2020 2 vs. Carolina Panthers, Sep 16, 2018 Kickoff Return Yards 50 vs. Carolina Panthers, Sep 16, 2018 Longest Kickoff Return 32 vs. Carolina Panthers, Sep 16, 2018 18 vs. Carolina Panthers, Sep 16, 2018 19 Miscellaneous Tackles 1 vs. Tampa Bay Buccaneers, Nov 24, 2019 3 vs. New Orleans Saints, Sep 23, 2018 2 at Dallas Cowboys, Sep 20, 2020 2 vs. Seattle Seahawks, Sep 13, 2020 ...1 more at 2.

	CALVIN	RIDLEY'S 100-YAF	RD RECEIVING	GAMES (7): R	EGULAR SEAS	SON
DATE	TEAM	NO.	YDS.	AVG.	LG	TD
09/23/18	SAINTS	7	146	20.9	75t	3
09/15/19	EAGLES	8	105	13.1	34t	1
11/17/19	at Panthers	8	143	17.9	36	1
09/13/20	SEAHAWKS	9	130	14.4	22	2
09/20/2 0	at Cowboys	7	109	15.6	25	2
09/27/20	BEARS	5	110	22.0	63	0
10/11/20	PANTHERS	8	136	17.0	26	0

	CALV	N RID	LEY'S 2	020 6	XG RE	GULA	R SE	ASON	STATI	STICS	(FALC	CONS)	
				REC	EIVING				RUS	HING			
DATE	OPPONENT	P/S	NO.	YDS.	AVG.	LG	TD	NO.	YDS.	AVG.	LG	TD W/I	SCORE
09/13	Seahawks	S	9	130	14.4	22	2	1	-1	-1.0	-1	0 L	25-38
09/20	at Cowboys	S	7	109	15.6	25	2	0	0	0.0	0	0 L	39-40
09/27	Bears	S	5	110	22.0	63	0	1	7	7.0	7	0 L	26-30
10/05	at Packers	S	0	0	0.0	0	0	0	0	0.0	0	0 L	16-30
10/11	Panthers	S	8	136	17.0	26	0	0	0	0.0	0	0 L	16-23
10/18	at Vikings	S	6	61	10.2	18	1	1	8	8.0	8	0 W	40-23
10/25	Lions	S	5	69	13.8	27	1	0	0	0.0	0	0 L	22-23
10/29	at Panthers	S	3	42	14.0	19	0	0	0	0.0	0	0 W	25-17
11/08	Broncos					ON	INACTI	VE LIST				W	34-27
2020 T	OTALS	8-8	43	657	15.3	63	6	3	14	4.7	8	0 3-6	

	CALVII	N RID	LEY'S 2	2019 G	XG REC	GULAI	R SEA	SON!	STATIS	STICS	[FALC	ONS	5)	
				REC	EIVING				RUS	SHING				
DATE	OPPONENT	P/S	NO.	YDS.	AVG.	LG	TD	NO.	YDS.	AVG.	LG	TD	W/L	SCORE
09/08	at Vikings	S	4	64	16.0	20t	1	0	0	0.0	0	0	L	12-28
09/15	Eagles	S	8	105	13.1	34t	1	0	0	0.0	0	0	W	24-20
09/22	at Colts	Р	1	6	6.0	6	0	0	0	0.0	0	0	L	24-27
09/29	Titans	S	3	32	10.7	21	0	0	0	0.0	0	0	L	10-24
10/06	at Texans	S	5	88	17.6	29t	1	0	0	0.0	0	0	L	32-53
10/13	at Cardinals	S	4	48	12.0	23	1	0	0	0.0	0	0	L	33-34
10/20	Rams	Р	4	30	7.5	14	0	0	0	0.0	0	0	L	10-37
10/27	Seahawks	Р	4	70	17.5	30	0	0	0	0.0	0	0	L	20-27
11/10	at Saints	S	3	28	9.3	15	0	1	19	19.0	19	0	W	26-9
11/17	at Panthers	S	8	143	17.9	36	1	0	0	0.0	0	0	W	29-3
11/24	Buccaneers	S	6	85	14.2	21t	1	1	15	15.0	15	0	L	22-35
11/28	Saints	S	8	91	11.4	18	0	0	0	0.0	0	0	L	18-26
12/08	Panthers	S	5	76	15.2	18	1	0	0	0.0	0	0	W	40-20
12/15	at 49ers					INJ	JRED RE	SERVE					W	29-22
12/22	Jaguars					INJ	JRED RE	SERVE					W	24-12
12/29	at Buccaneers					INJU	JRED RE	SERVE					W	28-22+
2019 T	OTALS	13-10	63	866	13.7	36	7	2	34	17.0	19	0	7-9	

^{+ -} Overtime

CALVIN RIDLEY'S 2018 GXG REGULAR SEASON STATISTICS (FALCONS)

				REC	EIVING				RUS	HING				
DATE	OPPONENT	P/S	NO.	YDS.	AVG.	LG	TD	NO.	YDS.	AVG.	LG	TD	W/L	SCORE
09/06	at Eagles	Р	0	0	0.0	0	0	0	0	0.0	0	0	L	12-18
09/16	Panthers	Р	4	64	16.0	22	1	1	3	3.0	3	0	W	31-24
09/23	Saints	Р	7	146	20.9	75t	3	1	9	9.0	9	0	L	37-43+
09/30	Bengals	Р	4	54	13.5	30t	2	1	1	1.0	1	0	L	36-37
10/07	at Steelers	Р	4	38	9.5	21	0	0	0	0.0	0	0	L	17-41
10/14	Buccaneers	Р	3	47	15.7	22	0	0	0	0.0	0	0	W	34-29
10/22	Giants	Р	5	43	8.6	19	0	0	0	0.0	0	0	W	23-20
11/04	at Washington	P	6	71	11.8	40t	1	1	6	6.0	6	0	W	38-14
11/11	at Browns	S	3	37	12.3	31	0	1	3	3.0	3	0	L	16-28
11/18	Cowboys	P	3	32	10.7	14	0	1	5	5.0	5	0	L	19-22
11/22	at Saints	Р	8	93	11.6	50	1	0	0	0.0	0	0	L	17-31
12/02	Ravens	S	3	22	7.3	10	0	0	0	0.0	0	0	L	16-26
12/09	at Packers	S	1	10	10.0	10	0	0	0	0.0	0	0	L	20-34
12/16	Cardinals	S	5	42	8.4	14	0	0	0	0.0	0	0	W	40-14
12/23	at Panthers	Р	3	90	30.0	75t	1	0	0	0.0	0	0	W	24-10
12/30	at Buccaneers	S	5	32	6.4	12	1	0	0	0.0	0	0	W	34-32
2018 T	OTALS	16-5	64	821	12.8	75t	10	6	27	4.5	9	0	7-9	

^{+ -} Overtime



FALCONS (2020)

- Sontributed on defense and special teams vs. Chicago in Week 3
- Contributed on special teams as a standard practice squad elevation vs. Carolina in Week 5.
- » Totaled one total tackle, one quarterback hit and two special teams tackles as a Covid replacement vs. Minnesota in Week 6.
- » Notched one special teams tackle as a Covid replacement vs. Detroit in Week 7.
- Tallied one special teams tackle as a Covid replacement vs. Carolina in Week 8.
- » Recorded two special teams tackles vs. Denver in Week 9.

CAREER

- » Played in 28 games (two starts) and produced seven total tackles (four solo) and one pass defensed on defense and 13 special teams tackles.
- Originally selected by the Minnesota Vikings in the

- seventh round of the 2015 NFL Draft, he has also spend time with the New York Jets, Arizona Cardinals and Arizona Hotshots.
- Notched 22 tackles (14 solo) 2.0 sacks, three quarterback hits, one forced fumble and one fumble recovery in five games for the Houston Roughnecks of the XFL in 2020.

COLLEGE

- Played in 41 games with 29 starts. Totaled 200 tackles (137 solo), 2.5 sacks and two forced fumbles.
- » Named All-South Atlantic Conference First-Team at linebacker in 2013.

PERSONAL

» Born and raised in Wadmalaw Island, South Carolina.

TRANSACTIONS

- » Selected by the Minnesota Vikings in the seventh round (232nd overall) of the 2015 NFL Draft; Released on September 3, 2017.
- » Claimed off waivers by the New York Jets on September 3, 2017; Released on December 19, 2017.
- » Signed to the Arizona Cardinals practice squad on December 22, 2017; Promoted to the active roster on December 26, 2017; Waived on September 1, 2018.
- » Signed with the Arizona Hotshots of the Alliance of American Football for the 2019 season.
- » Picked by the Houston Roughnecks in October 2019 for the 2020 XFL Draft.
- » Signed by the Atlanta Falcons on March 28, 2020.
- » Released by the Falcons on Sept. 5, 2020.
- » Signed to the Falcons practice squad on Sept. 6, 2020.

	EDN	IOND RO		SO	IN	' S	NF	L RI	GU	ILAF	R SE	AS	DN I	DEI	EN	SI	VE	S1	TAT	ST	10	5				
							Т	ACKL	ES			IN	ITERC	EPT	IONS	5	FL	JMB	LES			ST			MIS	5C
DATE	TEAM	GP	GS	ΤK	S	Α	TFL	YDS	SK	YDS	QBH	NO	YDS	LG	TD	PD	FF	FR	YDS	ΤK	S	Α	FF	FR	S	Α
2020	Falcons	6	0	1	0	1	0	0	0.0	0.0	1	0	0	0	0	0	0	0	0	6	2	4	0	0	0	О
2017	Cardinals	0	0	0	0	0	0	0	0.0	0.0	0	0	0	0	0	0	0	0	0	0	0	0	0	0	0	С
2017	2017 Cardinals 0 0 0 0 0 0 0 0 0 0 0 0 0 0 0 0 0 0 0																									
2017	TOTAL	1	0	0	0	0	0	0	0.0	0.0	0	0	0	0	0	0	0	0	0	- 1	1	0	0	0	0	C
2016	Vikings	12	0	0	0	0	0	0	0.0	0.0	0	0	0	0	0	0	0	0	0	2	1	1	0	0	0	О
2015	Vikings	9	2	6	4	2	0	0	0.0	0.0	0	0	0	0	0	1	0	0	0	4	3	1	0	0	0	О
NFL TO	TALS	28	2	7	4	3	0	0	0.0	0.0	1	0	0	0	0	1	0	0	0	13	7	6	0	0	0	0

EDMOND ROBINSON'S NFL POSTSEASON DEFENSIVE STATISTICS

							Т	ACKL	ES.			- IN	ITERC	EPT	ION:	5	FL	JMB	LES			ST			MI:	SC
DATE	TEAM	GP	GS	TK	S	Α	TFL	YDS	SK	YDS	QBH	NO	YDS	LG	TD	PD	FF	FR	YDS	ΤK	S	Α	FF	FR	S	Α
2015	Vikings	1	0	0	0	0	0	0	0.0	0.0	0	0	0	0	0	0	0	0	0	1	1	0	0	0	0	0
NFL TO	DTALS	1	0	0	0	0	0	0	0.0	0.0	0	0	0	0	0	0	0	0	0	1	1	0	0	0	0	0

EDMOND ROBINSON'S SINGLE-GAME HIGHS: DEFENSIVE

Total Tackles 4 vs. New York Giants, Dec 27, 2015

1 at Minnesota Vikings, Oct 18, 2020

1 vs. Chicago Bears, Dec 20, 2015

2 at Minnesota Vikings, Oct 18, 2020

Special Teams Tackles 2 vs. Denver Broncos, Nov 08, 2020 ...1 more at 2.

...1 more at 1.

Passes Defensed 1 vs. Chicago Bears, Dec 20, 2015

EDMOND ROBINSON'S SINGLE-GAME HIGHS - POSTSEASON: DEFENSIVE

1 vs. Seattle Seahawks, Jan 10, 2016 **Special Teams Tackles**

	EDMONE) ROBI	NSO	N'S	202	0	GXG	RE	GUL	.AR	S	EΑ	SO	IN S	TAT	15	TIC	5	(F	AL	CC	INS)	
				7	ACKL	ES.			INT	ERCE	PTI	ON:	5	FUM	BLES		ST	-		MIS	SC.		
DATE	OPPONENT	P/S	TK S	A SK	YDS	TFL	YDS (QBH	NO)	/DS	LG	TD	PD	FF F	R YDS	TK	S A	FF	FR	S	Α	W/L	SCORE
09/13	Seahawks								PRA	CTIC	E SC	QUA	D									L	25-38
09/20	at Cowboys								PRA	CTIC	E SC	QUA	D									L	39-40
09/27	Bears	Р	0 0	0.0	0.0	0	0	0	0	0	0	0	0	0 (0 (0	0 0	0	0	0	0	L	26-30
10/05	at Packers								PRA	CTIC	E SC	QUA	D									L	16-30
10/11	Panthers	Р	0 0	0.0	0.0	0	0	0	0	0	0	0	0	0 (0 (0	0 0	0	0	0	0	L	16-23
10/18	at Vikings								PRA	CTIC	E SC	QUA	νD									W	40-23
10/25	Lions								PRA	CTIC	E SC	QUA	D									L	22-23
10/29	at Panthers	Р	0 0	0.0	0.0	0	0	0	0	0	0	0	0	0 (0 (1	0 1	0	0	0	0	W	25-17
11/08	Broncos								PRA	CTIC	E SC	QUA	D									W	34-27
2020 T	OTALS	3-0	0 0	0.0	0.0	0	0	0	0	0	0	0	0	0 (0	1	0 1	0	0	0	0	3-6	
ED	MOND RO	BINSO	N'S	201	7 G)	G	REGI	ULA	\R S	ŝΕΑ	SC	IN	S 1	AT	ISTI	CS	L)	ET:	5/	C A	۱R	DINA	LS)
				-	TACKI	.ES			INT	ERCI	PTI	ON	S	FUN	1BLES		S	Γ		MI:	SC		
DATE	ODDONENT	D/C	TV C	Λ CV	VDC	TEI	VDC (ЛВЦ	NO.	VDC	I.G.	TD	DΠ	EE E	D VD	Tν	C V	EE	ED	c	Λ	14/71	SCOPE

DATE OPPONENT P/S | TK S A SK YDS TFL YDS QBH NO YDS LG TD PD | FF FR YDS | TK S A FF FR | S A | W/L | SCORE 09/10 at Bills 0 0 0 0.0 0.0 0 0 0 0 0 0 0 0 0 110 0 0 0 L 12-21 09/17 at Raiders DID NOT PLAY ı 20-45 09/24 Dolphins DID NOT PLAY W 20-6 10/01 Jaguars DID NOT PLAY W 23-20+ 17-24 10/15 Patriots DID NOT PLAY L 10/22 at Dolphins DID NOT PLAY L 28-31 10/29 Falcons DID NOT PLAY L 20-25 INJURED RESERVE 11/02 Bills \٨/ 34-21 11/12 at Buccaneers INJURED RESERVE 10-15 ı 11/26 Panthers INJURED RESERVE ı 27-35 12/03 Chiefs INJURED RESERVE W 38-31 12/10 at Broncos INJURED RESERVE L 0-23 INJURED RESERVE 19-31 12/17 at Saints L 12/24 Chargers INJURED RESERVE 7-14 Went from Jets to Cardinals. 12/31 at Seahawks 26-24 INACTIVE \٨/ 2017 TOTALS 0 0 0 0

⁻ Overtime



FALCONS (2020)

- Completed 37-of-54 attempts (68.5 percent) for 450 yards, two touchdowns and one interception for a 98.5 passer rating against Seattle in Week 1.
- Surpassed Pro Football Hall of Famer John Elway (51,475) for the ninth-most career passing yards in NFL history.
- Surpassed Pro Football Hall of Famer Kurt Warner (six), as well as Jay Cutler, Tony Romo and Matthew Stafford for the second-most season openers with at least 300 passing yards in NFL history. Only Drew Brees (10) has
- Completed 24-of-36 attempts (66.7 percent) for 273 yards, four touchdowns and zero interceptions for a 126.3 nasser rating
- Surpassed Pro Football Hall of Famer Fran Tarkenton (41) games) for the 10th-most games with at least three touchdown passes in NFL history.
- Completed 19-of-38 attempts (50.0 percent) for 238 yards, one touchdown and one interception for a 67.7 passer rating vs. Chicago in Week 3.
- Threw for 285 yards on 28-of-39 passing (71.8 percent) for a 92.4 passer rating vs. Green Bay in Week 4. Completed his 797th career pass to WR Julio Jones, surpassing Steelers QB Ben Roethlisberger and WR Antonio Brown (796) for the second-most completions between a quarterback/wide receiver duo in NFL history. Only Peyton Manning and Marvin Harrison (953) had
- Completed 21-of-37 attempts for 226 yards and one interception for a 63.6 passer rating vs. Carolina in Week
- Passed for 371 yards, four touchdowns and zero Passed for 371 yards, four touchdowns and zero interceptions, completing 30-of-40 attempts (75.0 percent) for a 136.6 passer rating vs. Minnesota in Week 6. Became the fourth player to pass for at least 350 yards, four touchdowns and zero interceptions while completing at least 75 percent of his passes in multiple games in NFL history, joining Drew Brees, Tom Brady and Aaron Rodgers. Earned NFC Offensive Player of the Week
- » Completed 31-of-42 attempts (73.8 percent) for 338 yards, one touchdown and zero interceptions for a 105.1 passer rating vs. Detroit in Week 7.
- » Passed for 281 yards on 21-of-30 passing (70.0 percent) and one interception for a 85.6 passer rating and rushed for 27 yards and a touchdown on six carries (4.5 avg.) vs. Carolina in Week 8. His 13-yard rushing touchdown was the longest rushing touchdown in the regular season of his
- Completed 25-of-35 passes (71.4 percent) for 284 yards, three touchdowns and one interception for a 112.1 passer rating vs. Denver in Week 9. Surpassed Peyton Manning (4,682) for the most completions through a player's first 13 seasons in NFL history.

CAREER

- » In 13 seasons, has completed 4,696-of-7,168 pass attempts for 53,932 yards and 336 touchdowns.
- » Owns franchise records for career passing yards (53,932), career pass attempts (7,168), career completions (4,696), career touchdowns (336), career passer rating (94.8), career completion percentage (65.5), and career 300yard games (67).
- » Named NFL MVP and Offensive Player of the Year by the Associated Press after completing 69.9 percent of his passes for 4,944 yards with 38 touchdowns and a 117.1 passer rating in 2016. Posted a passer rating above 100 in 12 of 16 games, tying Tom Brady and Steve Young for the second-most such games in a single season.
- Earned his fourth career Pro Bowl nod and his first AP All-Pro selection in 2016.
- Has set single-season franchise marks for passing yards (4,944), pass attempts (651), completions (439), completion percentage (69.9), touchdown passes (38), and 300-yard games (7). Also owns the club records for consecutive passes without an interception (272) and consecutive completions (22).
- Surpassed Peyton Manning (50,128 yards) for the most passing yards through a player's first 12 seasons in NFL history.
- Eclisped 50,000 passing yards in 186 career games, becoming the 10th quarterback in NFL history to reach 50,000 passing yards and the second-fastest quarterback to reach the mark behind only Drew Brees (183 games).
- Became the 11th quarterback in NFL history with at least 300 career touchdown passes.
- Completed 408-of-616 pass attempts (66.2%) for 4,466 yards and 26 touchdowns in 2019, marking his ninth-consecutive season with at least 4,000 passing yards, the second-longest such streak in league history and the longest active streak in the NFL.
- » Became the fastest player in NFL history to reach 40,000 passing yards in 2017, accomplishing the feat in 151 games (Drew Brees 152).
- Set franchise records for passing yards (4,944), touchdowns (38), passer rating (117.1), completion percentage (69.9), and 25+ yard passes (42) in 2016.
- Ryan's 117.1 passer rating in 2016 was the sixth-highest in a single season in NFL history.
- Set an NFL record by completing touchdown passes to 13 different receivers in 2016.
- Completed 17-of-23 passes for 284 yards and threw a pair of touchdowns in Super Bowl LI against New England. His 144.1 passer rating was the fourth-highest in Super Bowl history.
- Led the Falcons to their second NFC title after throwing for 392 yards and four touchdowns in the conference championship game in 2016. Ryan completed 71.1 percent

- of his passes and finished the game with a 139.4 passer rating. He also scrambled for a 14-yard touchdown, his first TD run since 2012.
- Completed 407-of-614 pass attempts (66.3 percent) for 4,591 yards with 21 touchdowns, 16 interceptions, and an 89.0 quarterback rating in 2015. Became one of four passers to throw for 4,000 yards in each of the last five seasons. Also eclipsed 200 career touchdown passes.
- » Became the fifth-fastest QB to pass for 30,000 yards, accomplishing the feat in his 117th game Kurt Warner (114 games), Dan Marino (114 games), Peyton Manning (115 games), and Aaron Rodgers (116 games).
- In 2014, set single-game records for passer rating (155.9), completion percentage (87.5), and passing yards (448).
- Completed 415 of 628 passes (66.1 percent) for 4,694 yards and 28 touchdowns, while posting 93.9 passer rating in 2014. Posted his fifth straight season throwing for 4,000 yards only QB in franchise history to do so.
- » Broke former Falcons QB Steve Bartkowski's franchise record for career passing touchdowns (181) in 2014.
- » Completed 439 of 651 pass attempts (67.4 percent) for 4,515 yards with 26 touchdowns, 17 interceptions, and an 89.6 quarterback rating. Became the first quarterback in club history to throw for 4,000 yards in three straight seasons in 2013.
- Continued to rewrite the Falcons record books in his sixth NFL season (2013), topping his own franchise records for attempts (651) and completions (439) while breaking QB Steve Bartkowski's record for career passing yards with 23.472.
- » Broke QB Steve Bartkowski's franchise record for career completions with his 1,872nd career completion on a 32yard pass to WR Harry Douglas at Carolina (11/3/13). Bartkowski completed 1,871 passes in 11 seasons with the Falcons while Ryan completed 2,093 passes in his first six NFL seasons.
- Earned his second career Pro Bowl nod in 2012 after completing 422 of 615 pass attempts with an NFL-best 68.6 completion percentage for 4,719 yards with 32 touchdowns and a 99.1 passer rating.
- » Ryan earned his 50th career win in his 69th career start, with a 30-17 victory over the Eagles in Week 8 (10/28/12). He tied QB Ben Roethlisberger as the second-fastest active quarterback to reach the 50 win milestone. QB Tom Brady is the only active quarterback to reach 50 wins in fewer games (65).
- » Led the Falcons to a 13-3 regular season record and a trip to the NFC Championship Game in 2012. Picked up his first career playoff win, topping Seattle in the NFC Divisional round.
- His 68.6 completion percentage led the NFL in 2012 and was the 13th best single-season performance by any NFL quarterback attempting at least 300 passes.
- » Joined NFC South rival QB Drew Brees as the only quarterbacks in NFL history to attempt 600+ passes and complete 68+ percent of those passes in a single season in 2012.
- » Broke QB Steve Bartkowski's franchise record of 197 consecutive pass attempts without an interception by tossing 272 attempts without an INT before being picked off at San Diego (9/23/12).
- Set a franchise record by completing 22 consecutive pass attempts, including his first 12 at Detroit (12/22/12), which was tied for the third-longest in NFL history.
- Completed 30 of 42 pass attempts for a Falcons' playoff record 396 yards with three touchdowns and a 114.8 passer rating in the NFC Championship Game vs. San Francisco (1/20).
- » Broke QB Steve Bartkowski franchise record of 23,470 career passing yards in 2013.
- » His 56 wins in his first five seasons were the most by any starting quarterback in his first five seasons in NFL history.
- » Completed 347 of 566 pass attempts (61.3 percent) for 4,177 yards with 29 touchdown passes, 12 interceptions and a 92.2 passer rating in 2011.
- » Joined QB Dan Marino and QB Joe Flacco as one of three

- quarterbacks since 1950 to post 40-or-more wins in their first four seasons after leading the Falcons to an 11-5 record in 2011.
- Earned his first Pro Bowl selection in 2010. In 16 starts, set franchise records with 357 completions on 571 pass attempts. Threw for career-highs with 3,705 yards and 28 touchdowns with a career-low nine interceptions and a 91.0 passer rating.
- With a 31-10 win over the Carolina Panthers in the season finale in 2010, Ryan tied Hall of Fame QB Dan Marino for the most wins by a quarterback in his first three seasons since the 1970 AFL-NFL merger with 33. In three seasons, Ryan posted a 33-13 record.
- » Earned NFC Offensive Player of the Month honors in November (2010) after completing 106 of 153 pass attempts (69.3 percent) for 1,001 yards, seven touchdowns and zero interceptions in leading the Falcons to a 4-0 record in the month.
- » Named Associated Press NFL Offensive Rookie of the Year and Sporting News Rookie of the Year after completing 265 of 434 passes for 3,440 yards, 16 touchdowns and 11 interceptions for an 87.7 passer rating in his first season.
- His 3,440 passing yards in 2008 ranked sixth in a single season in team history as he became one of two rookie quarterbacks in NFL history to amass over 3,000 passing yards in his first season (Peyton Manning).
- » Became the first rookie quarterback in club history to win 11 games and, along with Baltimore Ravens quarterback Joe Flacco, was the first rookie quarterback to start all 16 games and lead their teams to the playoffs.
- Tied with Flacco by posting the best regular season record (since the 1970 merger) by a rookie quarterback who started all 16 games (11-5).
- Became the first player in franchise history to earn NFC Rookie of the Month accolades (October of 2008) while earning conference offensive player of the week honors (9) and Diet Pepsi Rookie of the Week twice (Weeks 6 and 15).

HONORS

- » AP NFL Most Valuable Player (2016)
- » AP First-Team All-Pro (2016)
- » Pro Bowl Selection (4x 2010, 2012, 2014, 2016)
- » AP Offensive Player of the Year (2016)
- » NFC Offensive Player of the Month (3x November 2010; September 2012; September 2016)
- » NFC Offensive Player of the Week (9x Week 9, 2008; Week 14, 2011; Week 16, 2012; Week 7, 2013; Week 1, 2014; Week 3, 2014; Week 9, 2016; Week 17, 2016; Week 6, 2020)
- Atlanta Falcons Walter Payton NFL Man of the Year Award Nominee (2016)

COLLEGE

- » Following a stellar career at Boston College, emerged as a Heisman Trophy candidate while earning ACC Player of the Year honors as a senior.
- » Ranked eighth in the nation in total offense and established school records for 400-yard passing performances in both a career and a season while tallying 4,507 yards in 2007. His five 400-yard performances in a career broke the school record set by Doug Flutie and his four games with over 400 yards in 2007 also set a Boston College season record.
- » Completed 807 of 1,347 passes for 9,313 yards and 56 touchdowns in his Eagle career.
- » His 807 completions and 1,347 attempts established school career-records while his completion percentage of 59.9 ranked third in school annals.
- » His 9,313 passing yards placed him third on the Boston College all-time record list behind Doug Flutie and Glenn Folev.

- With his 388 pass completions in 2007, Ryan joined Philip Rivers of North Carolina State and Ben Bennett of Duke as the only quarterbacks in ACC history to complete 300 passes in a season.
- » Ryan's 31 touchdown passes in 2007 broke the old school season-record of 27 by Doug Flutie in 1984.
- » His career-high 435 yards against Georgia Tech in 2007 rank sixth on the school's game-record passing list.
- With five touchdown passes against Wake Forest in 2007, Ryan finished one shy of tying the school record of six, held by Flutie.
- » Of the Division I-A quarterbacks in the draft who started 24 or more games, Ryan won 76.5 percent of his 34 starts.

PERSONAL

- » Attended William Penn Charter School in Philadelphia, Pa. and earned All-East honors from Tom Lemming's Prep Football Report.
- Captured All-Southeastern Pennsylvania accolades as a senior quarterback in addition to receiving All-City firstteam honors in 2002 and second-team recognition in

2001

- Threw for more than 1,300 yards with 15 touchdowns and just two interceptions as a senior.
- Captained the school's basketball and baseball teams.
- 2004 recipient of Boston College's Mall Scholar-Athlete Award
- » Son of Michael and Bernice Ryan and has three siblings.
- » Holds the annual Matt Ryan Celebrity Am Classic to benefit Children's Healthcare of Atlanta at TPC Sugarloaf.
- » Hosts the annual Matt Ryan Football camp at Centennial High School, providing area youth the opportunity to learn football fundamentals from some of Ryan's teammates as well as area youth coaches.
- » Participated as a celebrity waiter for the 4th annual Huddle Up for Miracles hosted by Head Coach Mike Smith at 103 West in Atlanta to benefit Children's Miracle Network.
- Participated in the Extra Yard partnership program the past (3) seasons and has purchased (40) season tickets and t-shirts for the Metro Atlanta Boys & Girls Club.

IN THE COMMUNITY

Giving Back

- » Ryan has partnered annually with the Make-A-Wish Foundation, granting "Meet Matt Ryan" wishes throughout the year. During the 2018 season, Ryan welcomed fifteen-year-old Alex, who was battling a life-threatening liver disease, to become a real member of the Brotherhood.
- » Each season, Ryan regularly takes part in the NFL's My Cause My Cleats campaign, which features players wearing customized cleats promoting charitable causes during games.
- » Donated \$500,000 and raised nearly \$1.3 million toward a GoFundMe fundraiser he established aimed at advancing lives in the black community of Atlanta in June of 2020.

Matt Ryan Foundation

- Since being drafted in 2008, Ryan has developed a strong and special bond with the Children's Healthcare of Atlanta. In 2010, he began annually hosting the "Matt Ryan Celebrity-Am Golf Tournament" with proceeds benefitting the Aflac Cancer and Blood Disorders Center of Children's Healthcare of Atlanta.
- In addition to his golf tournament, Ryan also raises funds for the Aflac Cancer and Blood Disorders Center of CHOA through his annual "Dinner for Two with No. 2".

Honors

In 2016, Ryan was nominated by the Falcons as the 2016 Walter Payton NFL Man of the Year, which recognizes an NFL player for outstanding community service activities off the field, as well as excellence on the field.

TRANSACTIONS

- » Selected as a first round (3rd pick overall) draft choice by Atlanta in 2008.
- » Signed a five-year contract extension on July 25, 2013.
- » Signed a five-year contract extension on May 4, 2018.

	REGU	LAR	SEASO	ON CO	MPARI	SON: P	ASSING	- NEV	V ORL	.EANS	SAIN	TS	
DATE C	OPP	W/L	GP/GS	С	ATT	YDS.	AVG.	TD	LG	INT	SK	SKYD	RTG
11/9/08 A	ATL vs. NO	W	S	16	23	248	10.8	2	67	0	0	0	134.0
12/7/08 A	ATL @ NO	L	S	24	33	315	9.5	1	59	1	0	0	99.9
11/2/09 A	ATL @ NO	L	S	19	42	289	6.9	1	68	3	3	8	46.6
9/26/10 A	ATL @ NO	W	S	19	30	228	7.6	2	34	0	2	13	108.8
12/27/10 A	ATL vs. NO	L	S	15	29	148	5.1	1	19	0	1	8	77.9
11/13/11 A	ATL vs. NO	L	S	29	52	351	6.8	2	46	1	1	8	81.5
12/26/11 A	ATL @ NO	L	S	34	52	373	7.2	1	40	0	0	0	92.9
11/11/12 A	ATL @ NO	L	S	34	52	411	7.9	3	52	1	1	3	100.7
11/29/12 A	ATL vs. NO	W	S	18	33	165	5.0	1	20	0	1	6	78.5
9/8/13 A	ATL @ NO	L	S	25	38	304	8.0	2	50	1	3	25	96.8
11/21/13 A	ATL vs. NO	L	S	30	39	292	7.5	0	22	0	5	28	97.4
9/7/14	ATL vs. NO	W	S	31	43	448	10.4	3	54	0	1	3	128.8
12/21/14 A	ATL @ NO	W	S	30	40	322	8.1	1	36	0	0	0	106.5
10/15/15 A	ATL @ NO	L	S	30	44	295	6.7	2	30	0	5	32	102.0
1/3/16 A	ATL vs. NO	L	S	24	36	334	9.3	2	42	1	1	7	103.2
9/26/16 A	ATL @ NO	W	S	20	30	240	8.0	2	34	0	2	15	113.2
1/1/17 A	ATL vs. NO	W	S	27	36	331	9.2	4	35	0	1	8	139.9
12/7/17 A	ATL vs. NO	W	S	15	27	221	8.2	1	38	3	1	10	55.2
12/24/17 A	ATL @ NO	L	S	22	36	288	8.0	1	44	1	5	24	84.0
9/23/18 A	ATL vs. NO	L	S	26	35	374	10.7	5	75	0	3	15	148.1
11/22/18 A	ATL @ NO	L	S	35	47	377	8.0	2	50	1	6	37	102.9
11/10/19 A	ATL @ NO	W	S	20	35	182	5.2	2	54	1	1	8	78.5
11/28/19 A	ATL vs. NO	L	S	35	50	312	6.2	2	23	2	9	53	83.1
TOTALS		9/14	23/23	578	882	6,848	7.8	43	75	16	52	311	

		MATT	RYAN	I'S NFI	L REGI	JLAR :	SEASON	N PAS	SING	STAT	ISTI	CS		
DATE	TEAM	GP	GS	ATT.	CMP.	PCT.	YDS	AVG.	TD	INT.	LG	SK	LST	RATE
2020	Falcons	9	9	351	236	67.2	2,746	7.8	15	5	63	19	136	99.0
2019	Falcons	15	15	616	408	66.2	4,466	7.3	26	14	93t	48	316	92.1
2018	Falcons	16	16	608	422	69.4	4,924	8.1	35	7	75t	42	296	108.1
2017	Falcons	16	16	529	342	64.7	4,095	7.7	20	12	88t	24	156	91.4
2016	Falcons	16	16	534	373	69.9	4,944	9.3	38	7	76t	37	235	117.1
2015	Falcons	16	16	614	407	66.3	4,591	7.5	21	16	70t	30	206	89.0
2014	Falcons	16	16	628	415	66.1	4,694	7.5	28	14	79	31	205	93.9
2013	Falcons	16	16	651	439	67.4	4,515	6.9	26	17	81t	44	298	89.6
2012	Falcons	16	16	615	422	68.6	4,719	7.7	32	14	80t	28	210	99.1
2011	Falcons	16	16	566	347	61.3	4,177	7.4	29	12	80t	26	173	92.2
2010	Falcons	16	16	571	357	62.5	3,705	6.5	28	9	46	23	158	91.0
2009	Falcons	14	14	451	263	58.3	2,916	6.5	22	14	90t	19	92	80.9
2008	Falcons	16	16	434	265	61.1	3,440	7.9	16	11	70t	17	104	87.7
TOTAL	.S	198	198	7,168	4,696	65.5	53,932	7.5	336	152	93t	388	2,585	94.8

		MA'	TT RY	AN'S N	IFL PO	STSE#	SON P	ASSIN	G ST	ATIST	ics			
DATE	TEAM	GP	GS	ATT.	CMP.	PCT.	YDS	AVG.	TD	INT.	LG	SK	LST	RATE
2017	Falcons	2	2	66	43	65.2	428	6.5	2	0	52	6	35	93.5
2016	Falcons	3	3	98	70	71.4	1,014	10.3	9	0	73t	8	59	135.3
2012	Falcons	2	2	77	54	70.1	646	8.4	6	3	47t	1	0	105.2
2011	Falcons	1	1	41	24	58.5	199	4.9	0	0	21	2	16	71.1
2010	Falcons	1	1	29	20	69.0	186	6.4	1	2	22	5	37	69.0
2008	Falcons	1	1	40	26	65.0	199	5.0	2	2	28	3	9	72.8
TOTAL	.S	10	10	351	237	67.5	2,672	7.6	20	7	73t	25	156	100.8

		MATT	RYAN'	S NFL REGULAR SEASON RUSH	IING STATISTICS	
DATE	TEAM	NO.	YDS.	AVG.	LG	TD
2020	Falcons	22	68	3.1	13t	1
2019	Falcons	34	147	4.3	12	1
2018	Falcons	33	125	3.8	15	3
2017	Falcons	32	143	4.5	16	0
2016	Falcons	35	117	3.3	18	0
2015	Falcons	36	63	1.8	18	0
2014	Falcons	29	145	5.0	15	0
2013	Falcons	17	55	3.2	17	0
2012	Falcons	34	141	4.1	16	1
2011	Falcons	37	84	2.3	12	2
2010	Falcons	46	122	2.7	20	0
2009	Falcons	30	49	1.6	7	1
2008	Falcons	55	104	1.9	17	1
TOTAL	S	440	1.363	3.1	20	10

		MA	IT RY	AN'S NFL POSTSEASO	N RUSHING STATIST	ICS
DATE	TEAM	NO.	YDS.	AVG.	LG	TD
2017	Falcons	6	5	0.8	4	0
2016	Falcons	6	20	3.3	14t	1
2012	Falcons	3	9	3.0	6	0
2011	Falcons	3	3	1.0	3	0
2010	Falcons	1	0	0.0	0	0
2008	Falcons	4	6	1.5	2	0
TOTAL	S	23	43	1.9	14t	1

MATT RYAN'S SINGLE-GAME HIGHS: QUARTERBACK

	MATT RYAN'S SINGLE-GAME	HIGHS: QUA	RTERBACK
Pass Attempts	61 at Arizona Cardinals, Oct 27, 2013 54 vs. Seattle Seahawks, Sep 13, 2020 54 vs. New England Patriots, Sep 29, 2013	Passer Rating	155.9 vs. Tampa Bay Buccaneers, Sep 18, 2014 148.4 vs. Tampa Bay Buccaneers, Oct 20, 2013 148.1 vs. New Orleans Saints, Sep 23, 2018
Pass Completions	38 at Cleveland Browns, Nov 11, 2018 37 vs. Seattle Seahawks, Sep 13, 2020 37 vs. Tampa Bay Buccaneers, Nov 01, 2015 1 more at 37.		6 6 at Carolina Panthers, Oct 29, 2020 6 at New York Jets, Oct 29, 2017 8 more at 6. 37 at New England Patriots, Oct 22, 2017
Yards Passing	503 vs. Carolina Panthers, Oct 02, 2016 450 vs. Seattle Seahawks, Sep 13, 2020 448 vs. New Orleans Saints, Sep 07, 2014	Longest Runs	29 at Tampa Bay Buccaneers, Dec 18, 2017 28 at Cincinnati Bengals, Sep 14, 2014 20 vs. New Orleans Saints, Dec 27, 2010
TD Passes	5 vs. New Orleans Saints, Sep 23, 2018 4 at Minnesota Vikings, Oct 18, 2020 4 at Dallas Cowboys, Sep 20, 2020 9 more at 4.	Rushing TDs	18 at New Orleans Saints, Sep 26, 2016 18 at Dallas Cowboys, Sep 27, 2015 2 vs. Carolina Panthers, Sep 16, 2018 1 at Carolina Panthers, Oct 29, 2020
Long Passes	93t vs. Carolina Panthers, Dec 08, 2019 90t at San Francisco 49ers, Oct 11, 2009 88t at Chicago Bears, Sep 10, 2017		1 at Houston Texans, Oct 06, 2019 6 more at 1.
Completion Percentage	e 87.5 vs. Tampa Bay Buccaneers, Sep 18, 2014 85.7 vs. Green Bay Packers, Nov 28, 2010 85.3 at Indianapolis Colts, Sep 22, 2019		

MATT RYAN'S SINGLE-GAME HIGHS - POSTSEASON: QUARTERBACK

42 vs. San Francisco 49ers, Jan 20, 2013 Passer Rating 144.1 vs. New England Patriots, Feb 05, 2017 Pass Attempts 41 at New York Giants, Jan 08, 2012 139.4 vs. Green Bay Packers, Jan 22, 2017 40 at Arizona Cardinals, Jan 03, 2009 125.7 vs. Seattle Seahawks, Jan 14, 2017 30 vs. San Francisco 49ers, Jan 20, 2013 Rush Attempts 6 at Los Angeles Rams, Jan 06, 2018 **Pass Completions** 27 vs. Green Bay Packers, Jan 22, 2017 4 at Arizona Cardinals, Jan 03, 2009 26 vs. Seattle Seahawks, Jan 14, 2017 3 vs. Green Bay Packers, Jan 22, 2017 ...1 more at 26. 2 more at 3 Rushing Yards 23 vs. Green Bay Packers, Jan 22, 2017 Yards Passing 396 vs. San Francisco 49ers, Jan 20, 2013 6 vs. Seattle Seahawks, Jan 13, 2013 392 vs. Green Bay Packers, Jan 22, 2017 6 at Arizona Cardinals, Jan 03, 2009 338 vs. Seattle Seahawks, Jan 14, 2017 Longest Runs 14t vs. Green Bay Packers, Jan 22, 2017 **TD Passes** 4 vs. Green Bay Packers, Jan 22, 2017 9 vs. Green Bay Packers, Jan 22, 2017 3 vs. Seattle Seahawks, Jan 14, 2017 6 vs. Seattle Seahawks, Jan 13, 2013 3 vs. San Francisco 49ers, Jan 20, 2013 Rushing TDs 1 vs. Green Bay Packers, Jan 22, 2017 ...1 more at 3. 73t vs. Green Bay Packers, Jan 22, 2017 Long Passes 53 vs. Seattle Seahawks, Jan 14, 2017 52 at Los Angeles Rams, Jan 06, 2018

Completion Percentage 73.9 vs. New England Patriots, Feb 05, 2017

2013

71.4 vs. San Francisco 49ers, Jan 20,

71.1 vs. Green Bay Packers, Jan 22, 2017

	MATT RYAN'	S 300-YARD P	ASSING GAME	ES (67): REGUL <i>i</i>	AR SEASON	
DATE	TEAM	NO.	YDS.	AVG.	LG	TD
10/12/08	BEARS	22	301	13.7	47	1
12/07/08	at Saints	24	315	13.1	59	1
10/11/09	at 49ers	22	329	15.0	90t	2
11/11/10	RAVENS	32	316	9.9	33t	3
09/11/11	at Bears	31	319	10.3	32	0
09/25/11	at Buccaneers	26	330	12.7	49	1
11/13/11	SAINTS	29	351	12.1	46	2
11/20/11	TITANS	22	316	14.4	43	1
12/11/11	at Panthers	22	320	14.5	75t	4
12/26/11	at Saints	34	373	11.0	40	1
09/30/12	PANTHERS	25	369	14.8	60t	3
10/07/12	at Washington	34	345	10.1	29	2
11/04/12	COWBOYS	24	342	14.3	48	0
11/11/12	at Saints	34	411	12.1	52	3
11/18/12	CARDINALS	28	301	10.8	37	0
11/25/12	at Buccaneers	26	353	13.6	80t	1
12/09/12	at Panthers	34	342	10.1	21	2
09/08/13	at Saints	25	304	12.2	50	2
09/15/13	RAMS	33	374	11.3	81t	2
09/29/13	PATRIOTS	34	421	12.4	49	2
10/07/13	JETS	36	319	8.9	46	2
10/27/13	at Cardinals	34	301	8.9	25	1
12/01/13	at Bills	28	311	11.1	29	1
12/23/13	at 49ers	37	348	9.4	59	2
09/07/14	SAINTS	31	448	14.5	54t	3
10/05/14	at Giants	29	316	10.9	74t	1
11/30/14	CARDINALS	30	361	12.0	41	2
12/08/14	at Packers	24	375	15.6	79	4
12/14/14	STEELERS	26	310	11.9	46	2
12/21/14	at Saints	30	322	10.7	36	1
09/20/15	at Giants	30	363	12.1	41	1
11/01/15	BUCCANEERS	37	397	10.7	35	2
11/08/15	at 49ers	30	303	10.1	54	1
12/27/15	PANTHERS	23	306	13.3	70t	1
01/03/16	SAINTS	24	334	13.9	42t	2
09/11/16	BUCCANEERS	27	334	12.4	59	2
09/18/16	at Raiders	26	396	15.2	48	3
10/02/16	PANTHERS	28	503	18.0	75t	4
10/16/16	at Seahawks	27	335	12.4	46t	3
11/03/16	at Buccaneers	25	344	13.8	32t	4
01/01/17	SAINTS	27	331	12.3	35	4
09/10/17	at Bears	21	321	15.3	88t	1
11/05/17	at Panthers	24	313	13.0	40	2
11/26/17	BUCCANEERS	26	317	12.2	44	1
12/31/17	PANTHERS	28	317	11.3	27	1
09/23/18		26	374	14.4	75t	5
09/30/18	BENGALS	29	419	14.4	49	3
10/14/18	BUCCANEERS	31	355	11.5	35t	3
10/14/18	GIANTS	31	379	12.2	47t	1
11/04/18	at Washington	26	350	13.5	40t	4
			330	8.7		
11/11/18	at Browns	38			31	2
11/22/18	at Saints	35	377	10.8	50	2

12/30/18	at Buccaneers	31	378	12.2	37	2
09/08/19	at Vikings	33	304	9.2	23	2
09/15/19	EAGLES	27	320	11.9	54t	3
09/22/19	at Colts	29	304	10.5	34	3
09/29/19	TITANS	35	397	11.3	28	0
10/06/19	at Texans	32	330	10.3	29t	3
10/13/19	at Cardinals	30	356	11.9	30	4
11/17/19	at Panthers	21	311	14.8	48	1
11/28/19	SAINTS	35	312	8.9	23	2
12/08/19	PANTHERS	20	313	15.7	93t	2
12/22/19	JAGUARS	32	384	12.0	32	1
12/29/19	at Buccaneers	30	313	10.4	35t	1
09/13/20	SEAHAWKS	37	450	12.2	44	2
10/18/20	at Vikings	30	371	12.4	40t	4
10/25/20	LIONS	31	338	10.9	28	1

	MATT F	RYAN'S 300-YAR	ID PASSING GA	MES (3): POST	SEASON	
DATE	TEAM	NO.	YDS.	AVG.	LG	TD
01/20/13	49ERS	30	396	13.2	46t	3
01/14/17	SEAHAWKS	26	338	13.0	53	3
01/22/17	PACKERS	27	392	14.5	73t	4

	MATT	RYA	N'S	202	O GX	G R	EGU	LAR	SE	AS	ON	STAT	ISTIC	CS (I	FAL	COI	15)		
							PA	SSING	ì					R	USHII	NG			
DATE	OPPONENT	P/S	ATT	CMP	YDS	PCT	Y/A	Y/C	TD	INT	LG	SK/YD	RATE	ATT	YDS	LG	TD	W/L	SCORE
09/13	Seahawks	S	54	37	450	68.5	8.3	12.2	2	1	44	2/16	98.5	1	-1	-1	0	L	25-38
09/20	at Cowboys	S	36	24	273	66.7	7.6	11.4	4	0	42t	1/6	126.3	4	16	5	0	L	39-40
09/27	Bears	S	38	19	238	50.0	6.3	12.5	1	1	63	2/11	67.7	1	-1	-1	0	L	26-30
10/05	at Packers	S	39	28	285	71.8	7.3	10.2	0	0	21	4/36	92.4	2	10	6	0	L	16-30
10/11	Panthers	S	37	21	226	56.8	6.1	10.8	0	1	26	2/19	63.6	1	-1	-1	0	L	16-23
10/18	at Vikings	S	40	30	371	75.0	9.3	12.4	4	0	40t	2/8	136.6	4	8	8	0	W	40-23
10/25	Lions	S	42	31	338	73.8	8.0	10.9	1	0	28	2/16	105.1	0	0	0	0	L	22-23
10/29	at Panthers	S	30	21	281	70.0	9.4	13.4	0	1	28	2/11	85.6	6	27	13t	1	W	25-17
11/08	Broncos	S	35	25	284	71.4	8.1	11.4	3	1	51t	2/13	112.1	3	10	12	0	W	34-27
2020 T	OTALS	9-9	351	236	2,746	67.2	7.8	11.6	15	5	63	19/136	99.0	22	68	13t	1	3-6	

	MAT	r RYA	N'S	201	9 GX	G RI	EGUI	LAR	SE	ASI	DN	STATI	STIC	S (F	ALC	:01	15)		
							PA	SSING	i					R	USHII	NG			
DATE	OPPONENT	P/S	ATT	CMP	YDS	PCT	Y/A	Y/C	TD	INT	LG	SK/YD	RATE	ATT	YDS	LG	TD	W/L	SCORE
09/08	at Vikings	S	46	33	304	71.7	6.6	9.2	2	2	23	4/32	85.8	2	24	12	0	L	12-28
09/15	Eagles	S	43	27	320	62.8	7.4	11.9	3	3	54t	1/10	79.6	2	3	4	0	W	24-20
09/22	at Colts	S	34	29	304	85.3	8.9	10.5	3	1	34	0/0	121.1	2	3	4	0	L	24-27
09/29	Titans	S	53	35	397	66.0	7.5	11.3	0	0	28	5/33	88.3	2	18	12	0	L	10-24
10/06	at Texans	S	46	32	330	69.6	7.2	10.3	3	1	29t	2/14	102.6	3	7	7	1	L	32-53
10/13	at Cardinals	S	36	30	356	83.3	9.9	11.9	4	0	30	2/15	144.9	2	7	6	0	L	33-34
10/20	Rams	S	27	16	159	59.3	5.9	9.9	0	1	39	5/38	60.6	1	2	2	0	L	10-37
10/27	Seahawks								INA	CTIV	Æ							L	20-27
11/10	at Saints	S	35	20	182	57.1	5.2	9.1	2	1	54	1/8	78.5	2	13	8	0	W	26-9
11/17	at Panthers	S	31	21	311	67.7	10.0	14.8	1	0	48	3/19	111.1	2	0	1	0	W	29-3
11/24	Buccaneers	S	46	23	271	50.0	5.9	11.8	0	1	53	6/46	59.2	1	8	8	0	L	22-35
11/28	Saints	S	50	35	312	70.0	6.2	8.9	2	2	23	9/53	83.1	3	21	9	0	L	18-26
12/08	Panthers	S	34	20	313	58.8	9.2	15.7	2	0	93t	1/11	109.1	1	8	8	0	W	40-20
12/15	at 49ers	S	39	25	210	64.1	5.4	8.4	2	0	28	2/9	95.0	5	27	9	0	W	29-22
12/22	Jaguars	S	45	32	384	71.1	8.5	12.0	1	2	32	1/1	85.8	4	6	9	0	W	24-12
12/29	at Buccaneers	S	51	30	313	58.8	6.1	10.4	1	0	35t	6/27	83.2	2	0	1	0	W	28-22+
2019 TO		15-15	616	408	4,466	66.2	7.3	10.9	26	14	93t	48/316	92.1	34	147	12	1	7-9	

MATT RYAN'S 2018 GXG REGULAR SEASON STATISTICS (FALCONS)

							PA	SSINC	ŝ					R	USHII	NG			
DATE	OPPONENT	P/S	ATT	CMP	YDS	PCT	Y/A	Y/C	TD	INT	LG	SK/YD	RATE	ATT	YDS	LG	TD	W/L	SCORE
09/06	at Eagles	S	43	21	251	48.8	5.8	12.0	0	1	36	4/26	57.4	2	8	6	0	L	12-18
09/16	Panthers	S	28	23	272	82.1	9.7	11.8	2	1	30	0/0	116.1	4	18	8t	2	W	31-24
09/23	Saints	S	35	26	374	74.3	10.7	14.4	5	0	75t	3/15	148.1	4	12	7	0	L	37-43+
09/30	Bengals	S	39	29	419	74.4	10.7	14.4	3	0	49	3/16	134.5	2	5	4	0	L	36-37
10/07	at Steelers	S	38	26	285	68.4	7.5	11.0	1	0	43t	6/43	99.1	1	10	10	0	L	17-41
10/14	Buccaneers	S	41	31	355	75.6	8.7	11.5	3	0	35t	1/8	125.6	1	13	13	0	W	34-29
10/22	Giants	S	39	31	379	79.5	9.7	12.2	1	0	47t	3/23	115.7	2	1	2	0	W	23-20
11/04	at Washington	S	38	26	350	68.4	9.2	13.5	4	1	40t	2/13	121.6	0	0	0	0	W	38-14
11/11	at Browns	S	52	38	330	73.1	6.3	8.7	2	0	31	2/19	102.2	3	13	8	0	L	16-28
11/18	Cowboys	S	34	24	291	70.6	8.6	12.1	1	1	34t	3/17	94.1	1	1	1	0	L	19-22
11/22	at Saints	S	47	35	377	74.5	8.0	10.8	2	- 1	50	6/37	102.9	2	16	9	0	L	17-31
12/02	Ravens	S	26	16	131	61.5	5.0	8.2	1	0	17	3/34	87.2	2	4	5	0	L	16-26
12/09	at Packers	S	42	28	262	66.7	6.2	9.4	3	1	28	2/25	97.5	1	0	0	0	L	20-34
12/16	Cardinals	S	36	22	231	61.1	6.4	10.5	2	0	22	2/11	98.3	3	18	15	1	W	40-14
12/23	at Panthers	S	26	15	239	57.7	9.2	15.9	3	0	75t	1/6	126.9	1	-1	-1	0	W	24-10
12/30	at Buccaneers	S	44	31	378	70.5	8.6	12.2	2	1	37	1/3	102.3	4	7	10	0	W	34-32
2018 T	OTALS	16-16	608	422	4,924	69.4	8.1	11.7	35	7	75t	42/296	108.1	33	125	15	3	7-9	

^{+ -} Overtime

	MAT	T RY	N'S	201	7 GX	G RE	GUI	LAR	SE	AS	DN :	STATI	STIC	S (F	ALC	ON:	IS)		
							PA	SSING	;					R	USHII	NG			
DATE	OPPONENT	P/S	ATT	СМР	YDS	PCT	Y/A	Y/C	TD	INT	LG	SK/YD	RATE	ATT	YDS	LG	TD	W/L	SCORE
09/10	at Bears	S	30	21	321	70.0	10.7	15.3	1	0	88t	2/13	116.1	3	11	13	0	W	23-17
09/17	Packers	S	28	19	252	67.9	9.0	13.3	1	0	34	3/29	108.0	1	8	8	0	W	34-23
09/24	at Lions	S	35	24	294	68.6	8.4	12.3	2	3	40t	2/17	77.6	1	-1	-1	0	W	30-26
10/01	Bills	S	42	24	242	57.1	5.8	10.1	1	2	39	1/0	61.8	1	8	8	0	L	17-23
10/15	Dolphins	S	35	24	248	68.6	7.1	10.3	1	1	40t	2/9	86.4	0	0	0	0	L	17-20
10/22	at Patriots	S	33	23	233	69.7	7.1	10.1	1	0	22	1/10	99.7	3	37	16	0	L	7-23
10/29	at Jets	S	29	18	254	62.1	8.8	14.1	2	0	53	1/8	113.3	6	17	14	0	W	25-20
11/05	at Panthers	S	38	24	313	63.2	8.2	13.0	2	1	40	2/11	95.6	1	-1	-1	0	L	17-20
11/12	Cowboys	S	29	22	215	75.9	7.4	9.8	2	1	34	1/11	104.8	0	0	0	0	W	27-7
11/20	at Seahawks	S	27	19	195	70.4	7.2	10.3	2	0	29	1/5	115.5	3	12	14	0	W	34-31
11/26	Buccaneers	S	35	26	317	74.3	9.1	12.2	1	0	44	0/0	111.2	1	1	1	0	W	34-20
12/03	Vikings	S	29	16	173	55.2	6.0	10.8	0	0	20	0/0	72.9	1	1	1	0	L	9-14
12/07	Saints	S	27	15	221	55.6	8.2	14.7	1	3	38	1/10	55.2	3	0	2	0	W	20-17
12/18	at Buccaneers	S	31	17	212	54.8	6.8	12.5	1	0	29	1/3	87.0	3	29	12	0	W	24-21
12/24	at Saints	S	36	22	288	61.1	8.0	13.1	1	1	44	5/24	84.0	2	7	8	0	L	13-23
12/31	Panthers	S	45	28	317	62.2	7.0	11.3	1	0	27	1/6	90.7	3	14	13	0	W	22-10
2017 T	OTALS	16-16	529	342	4,095	64.7	7.7	12.0	20	12	88t	24/156	91.4	32	143	16	0	10-6	

	M	ATT R	YAN	'S 2	017	GXG	PO	STS	EA!	SON	S 1	ATIS	rics	(FAI	LCO	NS])		
							P.A	SSINC	ŝ					R	IIH2U.	٧G			
DATE	OPPONENT	P/S	ATT	CMP	YDS	PCT	Y/A	Y/C	TD	INT	LG	SK/YD	RATE	ATT	YDS	LG	TD	W/L	SCORE
01/06	at Rams	S	30	21	218	70.0	7.3	10.4	1	0	52	3/20	101.8	6	5	4	0	W	26-13
01/13	at Eagles	S	36	22	210	61.1	5.8	9.5	1	0	24	3/15	86.6	0	0	0	0	L	10-15
2017 T	OTALS	2-2	66	43	428	65.2	6.5	10.0	2	0	52	6/35	93.5	6	5	4	0	1-1	



FALCONS (2020)

» Active, but did not play in Weeks 1-9.

CAREER

- In 14 seasons, has played in 154 games with 93 starts. Schaub has thrown for 25,467 yards with 136 touchdowns against 91 interceptions and has a career passer rating of 89.5.
- Schaub is a two-time Pro Bowler (2009 and 2012) and was the Pro Bowl MVP in 2009.
- Completed 50-of-67 pass attempts (74.6%) for 580 yards and three touchdowns in six games with one start in 2019.
- » Passed for 460 yards on 39-of-52 passing (75.0%) and one touchdown against Seattle in Week 8 of 2019. His 39 completions set a single-game franchise record and his 460 passing yards ranked second in a single game in franchise history.
- He was named AFC Offensive Player of the Week (Week 11, 2012; Week 6, 2010; Week 2, 2009 and Week 14, 2008), FedEx Air NFL Player of the Week (Week 11, 2012; Week 2, 2010) and won the Texans Ed Block Courage Award winner in 2012.
- Threw for the second-most yards in a single game in NFL history (tied with Warren Moon), producing a Texans' franchise-record 527 yards and 5 TDs (a then-franchise record) on 43-of-55 passing (78.2%) vs. Jax. (11/18/12).
- Has thrown for 4,000 yards three times (4,770 in 2009, 4,370 in 2010 and 4,008 in 2012).
- » Is the Texans' franchise leader in every major passing category and owns three of the top five single-game QB ratings in team history.
- Saw action in four games, completing one of three passes while serving as Matt Ryan's backup in 2016.
- » Played in two games, starting both, and completed 52of-80 passes (65 percent) for 540 yards with thre touchdowns, four interceptions, and a 76.0 passer rating as a member of the Ravens in 2015.
- Saw action in 11 games with the Raiders in 2014, throwing 10 passes (five completions) for 57 yards in a backup role for the Raiders after being acquired in a trade with the
- In 2013, he completed 219 of 358 passes (61.2 percent) for 2,310 yards and 10 TDs despite not playing in six games in his final season with the Texans.
- » Named to his second Pro Bowl after completing 350 of 544 passes (64.3 percent) for 4,008 yards (his thirdcareer 4,000-yard season) and 22 TDs for a 90.7 QB rating in 2012. Led the Texans to a franchise-best 12-4 record and their second-consecutive AFC South title.
- Threw for 2,479 yards and 15 TDs, completing 178 of 292 passes (61.0 percent) in 2011. Also rushed for nine yards

- and a career-high-tying two TDs, despite missing the final six games of the season after being placed on Injured Reserve (foot) on 11/23.
- Started every game for the second-consecutive season and completed 63.6 percent of his passes (365 of 574) for 4,370 yards (fourth in the NFL), 24 TDs and 12 INTs with a 92.0 QB rating in 2010.
- » Named to his first-career Pro Bowl after establishing Texans' franchise records and career highs in passing yards (4,770 - led the NFL), passing attempts (583), completions (396), TDs (29) and QB rating (98.6) in 2009.
- » Produced 10 games with a QB rating of at least 90 and topped 300 yards passing in nine different games, tying for the second-most in a single season in NFL history.
- Completed 251-of-380 passes (66.1 percent) for 3,043 yards and 15 TDs despite missing five games in 2008. Ranked second in the NFL in yards per pass attempt (8.01), fourth in passing yards per game (276.6) and completion percentage (66.1%) and eighth in QB rating (92.7).
- Finished the 2007 season completing 192-of-289 (66.4 percent) passes for 2,241 yards and 9 TDs for an 87.2 QB rating in his first full season as a starter.
- Was the primary backup to QB Michael Vick in 2006 and threw for 208 yards, 1 TD and 2 INTs on 18-of-27 passing on the season.
- Played in 16 games with one start in 2005. Completed 33 of 64 passes for 495 yards, four TDs and 0 INTs for a 98.1 QB rating.
- Saw action in six games with one start. Completed 33 of 70 passes for 330 yards, one TD and four INTs, serving as the primary backup to QB Michael Vick as a rookie in 2004

COLLEGE

- Saw action in 40 games over four seasons at Virginia and left as the Cavaliers' all-time leader in passing yards (7,502), passing attempts (1,069), completions (716), total offensive yards (7,560), TD passes (56), 300-yard passing games (eight) and 200-yard passing games (20).
- » Completed 66.9% of his passes during his career, the second-best mark at the time in NCAA Division I-A history (Tim Couch - Kentucky - 67.2 percent, 1996-98).
- Earned first-team All-Atlantic Coast Conference honors after completing 281-of-403 passes for 2,952 yards, 18 TDs, and 10 INTs as a senior in 2003.
- » Named the ACC Player of the Year as a junior in 2002 after leading the conference and finishing sixth in the country in passing (2,976 yards) Also led the ACC in TD passes (28), completion percentage (68.9), completions (288), and attempts (418). Ranked second in the country in completion percentage, tied for sixth in TD passes and eighth in completions.

- » Completed at least 70 percent of his passes eight times, including topping 80 percent twice and posted three of the ACC's top-seven passing performances.
- Saw action in 12 games and completed 140 of 240 passes for 1,524 yards and 10 TDs as a sophomore in 2001.
- Played in eight games and threw 8 passes (7 completions) for 50 yards as a true freshman.

PERSONAL

Prepped at East (West Chester, PA) HS, where he lettered in football, baseball, and basketball. Completed 277of-544 passes for 3,990 yards and 35 TDs during his

- career, setting school records for pass attempts, completions, yards per game and total yards for the Vikings.
- Matt and his wife, Laurie have three daughters, Madison (5) and twins, Makalya and Mackenzie (4) and one son, Matthew (1).
- » Established the GR8 Foundation in 2011 to provide resources and support to promote lasting improvements and bring healing to children with medical needs, hope for our future generations, and happiness to the children and their families enduring medical challenges.
- » Participated in the Atlanta Falcons Coaches Academy in addition to various charity golf tournaments and community outreach programs in 2004.

IN THE COMMUNITY

Giving Back

» As part of the Falcons' Hometown Huddle in 2019, Schaub visited patients with neuromuscular conditions such as spinal cord and brain injuries at the Shepherd Center.

TRANSACTIONS

- » Originally selected by the Falcons in the third round (90th overall) of the 2004 NFL Draft.
- » Traded to the Houston Texans on March 21, 2007.
- » Placed on Injured Reserve (foot) on November 23, 2011.
- » Signed a four-year contract extension with the Texans on September 9, 2012.
- » Traded to the Oakland Raiders on March 21, 2014.
- Signed with the Baltimore Ravens on March 31, 2015.
- Signed with the Atlanta Falcons on March 9, 2016.

	REGUL#	AR :	SEASON	CO	MPARI	ISON: F	PASSING	- NE	w or	LEANS	SAIN	ITS	
DATE OP	P V	V/L	GP/GS	С	ATT	YDS.	AVG.	TD	LG	INT	SK	SKYD	RTG
12/26/04 ATI	L@NO	L	S	17	41	188	4.6	0	59	2	3	14	35.4
12/12/05 ATI	L vs. NO	W	P	1	2	48	24.0	0	48	0	0	0	95.8
11/18/07 HS	T vs. NO	W	S	21	33	293	8.9	2	73	0	1	6	112.3
9/25/11 HS	T @ NO	L	S	22	39	373	9.6	3	62	1	2	9	103.9
TOTALS	2	/2	4/3	61	115	902	7.8	5	73	3	6	29	

		MATT	SCHAI	JB'S N	FL REG	ULAR	SEASO	IN PAS	SSINC	S STA	TIST	ICS		
DATE	TEAM	GP	GS	ATT.	CMP.	PCT.	YDS	AVG.	TD	INT.	LG	SK	LST	RATE
2020	Falcons	0	0	0	0	0.0	0	0.0	0	0	0	0	0	0.0
2019	Falcons	6	1	67	50	74.6	580	8.7	3	1	35	2	19	109.0
2018	Falcons	3	0	7	5	71.4	20	2.9	0	0	9	0	0	74.1
2017	Falcons	0	0	0	0	0.0	0	0.0	0	0	0	0	0	0.0
2016	Falcons	4	0	3	1	33.3	16	5.3	0	0	16	0	0	52.1
2015	Ravens	2	2	80	52	65.0	540	6.8	3	4	48	3	27	76.0
2014	Raiders	11	0	10	5	50.0	57	5.7	0	2	16	3	24	27.9
2013	Texans	10	8	358	219	61.2	2,310	6.5	10	14	46	21	162	73.0
2012	Texans	16	16	544	350	64.3	4,008	7.4	22	12	60t	27	216	90.7
2011	Texans	10	10	292	178	61.0	2,479	8.5	15	6	80t	16	98	96.8
2010	Texans	16	16	574	365	63.6	4,370	7.6	24	12	60	32	226	92.0
2009	Texans	16	16	583	396	67.9	4,770	8.2	29	15	72t	25	149	98.6
2008	Texans	11	11	380	251	66.1	3,043	8.0	15	10	65	23	149	92.7
2007	Texans	11	11	289	192	66.4	2,241	7.8	9	9	77t	16	126	87.2
2006	Falcons	16	0	27	18	66.7	208	7.7	1	2	47	2	8	71.2
2005	Falcons	16	1	64	33	51.6	495	7.7	4	0	53	6	27	98.1
2004	Falcons	6	1	70	33	47.1	330	4.7	1	4	59	4	14	42.0
TOTAL	S	154	93	3,348	2,148	64.2	25,467	7.6	136	91	80t	180	1,245	89.5

		MAT	T SCH	AUB'S	NFL P	OSTSI	EASON	PASS	ING S	STATI	STICS	6		
DATE	TEAM	GP	GS	ATT.	CMP.	PCT.	YDS	AVG.	TD	INT.	LG	SK	LST	RATE
2017	Falcons	0	0	0	0	0.0	0	0.0	0	0	0	0	0	0.0
2016	Falcons	0	0	0	0	0.0	0	0.0	0	0	0	0	0	0.0
2012	Texans	2	2	89	63	70.8	605	6.8	2	2	28	1	9	87.5
2004	Falcons	0	0	0	0	0.0	0	0.0	0	0	0	0	0	0.0
TOTAL	.S	2	2	89	63	70.8	605	6.8	2	2	28	1	9	87.5

		MATT 9	CHAU	B'S NFL REGULAR SEASOI	N RUSHING STATIS	TICS
DATE	TEAM	NO.	YDS.	AVG.	LG	TD
2020	Falcons	0	0	0.0	0	0
2019	Falcons	3	-3	-1.0	0	0
2018	Falcons	1	0	0.0	0	0
2017	Falcons	0	0	0.0	0	0
2016	Falcons	2	-2	-1.0	0	0
2015	Ravens	4	10	2.5	7	0
2014	Raiders	0	0	0.0	0	0
2013	Texans	5	24	4.8	7	0
2012	Texans	21	-9	-0.4	8	0
2011	Texans	15	9	0.6	3	2
2010	Texans	22	28	1.3	8	0
2009	Texans	48	57	1.2	19	0
2008	Texans	31	68	2.2	10	2
2007	Texans	17	52	3.1	12	0
2006	Falcons	7	21	3.0	19	0
2005	Falcons	9	76	8.4	23	0
2004	Falcons	8	26	3.3	11	0
TOTAL	S	193	357	1.8	23	4

		MAT	T SCH <i>i</i>	AUB'S NFL POSTSEAS	ON RUSHING STATIS	STICS
DATE	TEAM	NO.	YDS.	AVG.	LG	TD
2017	Falcons	0	0	0.0	0	0
2016	Falcons	0	0	0.0	0	0
2012	Texans	5	2	0.4	2	0
2004	Falcons	0	0	0.0	0	0
TOTAL	.S	5	2	0.4	2	0

	MATT SCHAUB'S SINGLE-GAM	IE HIGHS: QU	ARTERBACK
Pass Attempts	62 vs. Baltimore Ravens, Dec 13, 2010 55 vs. Jacksonville Jaguars, Nov 18, 2012 54 at Tennessee Titans, Dec 19, 2010	Passer Rating	154.9 at Tampa Bay Buccaneers, Nov 13, 2011 147.7 at Tennessee Titans, Oct 23, 2011 144 vs. Cincinnati Bengals, Oct 26, 2008
Pass Completions	43 vs. Jacksonville Jaguars, Nov 18, 2012 39 vs. Seattle Seahawks, Oct 27, 2019 38 at Washington Redskins, Sep 19, 2010	Rush Attempt	s 8 at Buffalo Bills, Nov 01, 2009 5 at St. Louis Rams, Dec 20, 2009 5 vs. San Francisco 49ers, Oct 25, 2009
Yards Passing	527 vs. Jacksonville Jaguars, Nov 18, 2012 497 at Washington Redskins, Sep 19, 2010 460 vs. Seattle Seahawks, Oct 27, 2019	Rushing Yards	3 more at 5. 56 vs. Minnesota Vikings, Oct 02, 2005 24 at Jacksonville Jaguars, Sep 28, 2008
TD Passes	5 vs. Jacksonville Jaguars, Nov 18, 2012 4 at Denver Broncos, Sep 23, 2012 4 at Cincinnati Bengals, Oct 18, 2009 1 more at 4.	Longest Runs	21 at Indianapolis Colts, Nov 08, 2009 2 more at 21. 23 vs. Minnesota Vikings, Oct 02, 2005 21 vs. Minnesota Vikings, Oct 02, 2005
Long Passes	80t at Tampa Bay Buccaneers, Nov 13, 2011 78t at Tampa Bay Buccaneers, Nov 13, 2011		19 at Indianapolis Colts, Nov 08, 20091 more at 19.
Completion Percenta	78t at Tennessee Titans, Oct 23, 2011 ge 85.7 vs. Cincinnati Bengals, Oct 26, 2008 83.9 vs. Detroit Lions, Oct 19, 2008 81.8 vs. Jacksonville Jaguars, Jan 02, 2011	Rushing TDs	1 vs. Cleveland Browns, Nov 06, 2011 1 vs. Jacksonville Jaguars, Oct 30, 2011 2 more at 1.

...1 more at 81.8.

MATT SCHAUB'S SINGLE-GAME HIGHS - POSTSEASON: QUARTERBACK

Pass Attempts 51 at New England Patriots, Jan 13, 2013 38 vs. Cincinnati Bengals, Jan 05, 2013

Long Passes

Pass Completions 34 at New England Patriots, Jan 13, 2013 29 vs. Cincinnati Bengals, Jan 05, 2013 Yards Passing 343 at New England Patriots, Jan 13, 2013 262 vs. Cincinnati Bengals, Jan 05, 2013 TD Passes 2 at New England Patriots, Jan 13, 2013

28 at New England Patriots, Jan 13, 2013 25 at New England Patriots, Jan 13, 2013 25t at New England Patriots, Jan 13, 2013

Completion Percentage 76.3 vs. Cincinnati Bengals, Jan 05, 2013

Passer Rating
Rush Attempts

Rushing Yards

Longest Runs

70.5 VS. Cirichinatio Bergals, Jain O.S, 2013 90.6 at New England Patriots, Jan 13, 2013 90.6 at New England Patriots, Jan 13, 2013 83.4 vs. Cincinnati Bengals, Jan 05, 2013 4 vs. Cincinnati Bengals, Jan 05, 2013 1 at New England Patriots, Jan 13, 2013 1 vs. Cincinnati Bengals, Jan 05, 2013 2 vs. Cincinnati Bengals, Jan 05, 2013 1 at New England Patriots, Jan 13, 2013 1 vs. Cincinnati Bengals, Jan 05, 2013

	MATT SCHA	UB'S 300-YARD	PASSING GAI	MES (29): REGU	LAR SEASON	
DATE	TEAM	NO.	YDS.	AVG.	LG	TD
09/30/07	at Falcons	28	317	11.3	45	
09/28/08	at Jaguars	29	307	10.6	34	3
10/12/08	DOLPHINS	22	379	17.2	61	
12/07/08	at Packers	28	414	14.8	58t	2
12/28/08	BEARS	27	328	12.1	43t	2
09/20/09	at Titans	25	357	14.3	72t	4
09/27/09	JAGUARS	26	300	11.5	25	3
10/11/09	at Cardinals	35	371	10.6	27	2
10/18/09	at Bengals	28	392	14.0	59	4
11/08/09	at Colts	32	311	9.7	45	
11/23/09	TITANS	25	305	12.2	49	2
12/13/09	SEAHAWKS	29	365	12.6	64t	2
12/20/09	at Rams	28	367	13.1	49	
01/03/10	PATRIOTS	24	303	12.6	26	2
09/19/10	at Washington	38	497	13.1	50	3
10/17/10	CHIEFS	25	305	12.2	44	2
11/14/10	at Jaguars	22	314	14.3	60	2
12/02/10	at Eagles	22	337	15.3	42	2
12/13/10	RAVENS	31	393	12.7	46t	3
12/19/10	at Titans	35	325	9.3	23	2
12/26/10	at Broncos	23	310	13.5	47	
09/25/11	at Saints	22	373	17.0	62	3
10/09/11	RAIDERS	24	416	17.3	60	2
11/18/12	JAGUARS	43	527	12.3	48t	5
11/22/12	at Lions	29	315	10.9	43	
09/09/13	at Chargers	34	346	10.2	30	3
09/29/13	SEAHAWKS	31	355	11.5	31t	2
12/06/15	at Dolphins	32	308	9.6	41t	
10/27/19	SEAHAWKS	39	460	11.8	35	1

	MATT	SCHA	UB'S	20	20 C	GXG	REG	ULA	R S	EA!	SON	ST#	\TIS1	ics	(FA	LC	DN!	5)	
							PA	SSING						F	RUSHI	NG			
DATE	OPPONENT	P/S	ATT	CMP	YDS	PCT	Y/A	Y/C	TD I	NT	LG S	K/YD	RATE	ATT	YDS	LG	TD	W/L	SCORE
09/13	Seahawks						DIE	TON	PLAY	′ (NC	N-IN	JURY)						L	25-38
09/20	at Cowboys						DIE	TON	PLAY	(NC	N-IN	JURY)						L	39-40
09/27	Bears						DIE	TON	PLAY	(NC	N-IN	JURY)						L	26-30
10/05	at Packers						DIE	TON	PLAY	(NC	N-IN	JURY)						L	16-30
10/11	Panthers						DIE	TON	PLAY	(NC	N-IN	JURY)						L	16-23
10/18	at Vikings						DIE	TON	PLAY	(NC	N-IN	JURY)						W	40-23
10/25	Lions						DIE	TON	PLAY	(NC	N-IN	JURY)						L	22-23
10/29	at Panthers						DIE	TON	PLAY	(NC	N-IN	JURY)						W	25-17
11/08	Broncos						DIE	TON	PLAY	(NC	N-IN	JURY)						W	34-27
2020 T	OTALS	0-0	0	0	0	0.0	0.0	0.0	0	0	0	0/0	0.0	0	0	0	0	3-6	

MATT SCHAUB'S 2019 GXG REGULAR SEASON STATISTICS (FALCONS)

							PA	SSING						RI	11HZL	٧G			
DATE	OPPONENT	P/S	ATT	CMP	YDS	PCT	Y/A	Y/C	TD	INT	LG	SK/YD	RATE	ATT	YDS	LG	TD	W/L	SCORE
09/08	at Vikings						DID	NOT	PLAY	(NC	N-IN	JURY)						L	12-28
09/15	Eagles						DID	NOT	PLAY	(NC	N-IN	JURY)						W	24-20
09/22	at Colts						DID	NOT	PLAY	(NC	N-IN	JURY)						L	24-27
09/29	Titans						DID	NOT	PLAY	(NC	N-IN	JURY)						L	10-24
10/06	at Texans						DID	NOT	PLAY	(NC	N-IN	JURY)						L	32-53
10/13	at Cardinals	P	0	0	0	0.0	0.0	0.0	0	0	0	0/0	0.0	0	0	0	0	L	33-34
10/20	Rams	Р	6	6	65	100.0	10.8	10.8	1	0	19	0/0	151.4	1	-1	-1	0	L	10-37
10/27	Seahawks	S	52	39	460	75.0	8.8	11.8	1	1	35	2/19	99.8	0	0	0	0	L	20-27
11/10	at Saints						DID	NOT	PLAY	(NC	N-IN	JURY)						W	26-9
11/17	at Panthers	Р	0	0	0	0.0	0.0	0.0	0	0	0	0/0	0.0	1	-1	-1	0	W	29-3
11/24	Buccaneers	P	9	5	55	55.6	6.1	11.0	1	0	21t	0/0	110.9	0	0	0	0	L	22-35
11/28	Saints						DID	NOT	PLAY	(NC	N-IN	JURY)						L	18-26
12/08	Panthers	Р	0	0	0	0.0	0.0	0.0	0	0	0	0/0	0.0	1	-1	-1	0	W	40-20
12/15	at 49ers						DID	NOT	PLAY	(NC	N-IN	JURY)						W	29-22
12/22	Jaguars						DID	NOT	PLAY	(NC	N-IN	JURY)						W	24-12
12/29	at Buccaneers						DID	NOT	PLAY	(NC	N-IN	JURY)						W	28-22+
2019 T	OTALS	6-1	67	50	580	74.6	8.7	11.6	3	1	35	2/19	109.0	3	-3	-1	0	7-9	

^{+ -} Overtime

	MATT	SCH <i>i</i>	AUB'	S 20	18 0	XG	REG	ULA	R S	EAS	0	N STA	TIST	ics	(FA	LCI	ONS	i)	
							P.A	SSING	j					R	IIHZU:	٧G			
DATE	OPPONENT	P/S	ATT	CMP	YDS	PCT	Y/A	Y/C	TD I	NT	LG	SK/YD	RATE	ATT	YDS	LG	TD	W/L	SCORE
09/06	at Eagles						DI	D NOT	PLAY	(NC	N-I	NJURY)						L	12-18
09/16	Panthers	P	0	0	0	0.0	0.0	0.0	0	0	0	0/0	0.0	1	0	0	0	W	31-24
09/23	Saints						DI	D NOT	PLA	(NC	N-I	NJURY)						L	37-43+
09/30	Bengals						DI	D NOT	PLA	(NC	N-I	NJURY)						L	36-37
10/07	at Steelers	P	7	5	20	71.4	2.9	4.0	0	0	9	0/0	74.1	0	0	0	0	L	17-41
10/14	Buccaneers						DI	D NOT	PLAY	(NC	N-I	NJURY)						W	34-29
10/22	Giants						DI	D NOT	PLAY	(NC	N-I	NJURY)						W	23-20
11/04	at Washington						DI	D NOT	PLAY	(NC	N-I	NJURY)						W	38-14
11/11	at Browns						DI	D NOT	PLA	(NC	N-I	NJURY)						L	16-28
11/18	Cowboys						DI	D NOT	PLAY	(NC	N-I	NJURY)						L	19-22
11/22	at Saints						DI	D NOT	PLA	(NC	N-I	NJURY)						L	17-31
12/02	Ravens						DI	D NOT	PLAY	(NC	N-I	NJURY)						L	16-26
12/09	at Packers						DI	D NOT	PLAY	(NC	N-I	NJURY)						L	20-34
12/16	Cardinals	P	0	0	0	0.0	0.0	0.0	0	0	0	0/0	0.0	0	0	0	0	W	40-14
12/23	at Panthers						DI	D NOT	PLAY	(NC	N-I	NJURY)						W	24-10
12/30	at Buccaneers						DI	D NOT	PLAY	(NC	N-I	NJURY)						W	34-32
2018 T	OTALS	3-0	7	5	20	71.4	2.9	4.0	0	0	9	0/0	74.1	1	0	0	0	7-9	

^{+ -} Overtime

	MATT S	CHA	\UB'	5 2O'	17 G	XG I	REGL	JLAF	ł SE	ASO	IN S	TAT	rist	ICS	(FAI	LCO	NS	i)	
							PAS	SING						R	IIHZU	٧G			
DATE	OPPONENT	P/S	ATT	CMP	YDS	PCT	Y/A `	Y/C	TD IN	NT LG	SK/	YD I	RATE	ATT	YDS	LG	TD	W/L	SCORE
09/10	at Bears						DID	NOT	PLAY	(NON	-INJU	RY)						W	23-17
09/17	Packers						DID	NOT	PLAY	(NON	-INJU	RY)						W	34-23
09/24	at Lions						DID	NOT	PLAY	(NON	-INJU	RY)						W	30-26
10/01	Bills						DID	NOT	PLAY	(NON	-INJU	RY)						L	17-23
10/15	Dolphins						DID	NOT	PLAY	(NON	-INJU	RY)						L	17-20
10/22	at Patriots						DID	NOT	PLAY	(NON	-INJU	RY)						L	7-23
10/29	at Jets						DID	NOT	PLAY	(NON	-INJU	RY)						W	25-20
11/05	at Panthers						DID	NOT	PLAY	(NON	-INJU	RY)						L	17-20
11/12	Cowboys						DID	NOT	PLAY	(NON	-INJU	RY)						W	27-7
11/20	at Seahawks						DID	NOT	PLAY	(NON	-INJU	RY)						W	34-31
11/26	Buccaneers						DID	NOT	PLAY	(NON	-INJU	RY)						W	34-20
12/03	Vikings						DID	NOT	PLAY	(NON	-INJU	RY)						L	9-14
12/07	Saints						DID	NOT	PLAY	(NON	-INJU	RY)						W	20-17
12/18	at Buccaneers						DID	NOT	PLAY	(NON	-INJU	RY)						W	24-21
12/24	at Saints						DID	NOT	PLAY	(NON	-INJU	RY)						L	13-23
12/31	Panthers						DID	NOT	PLAY	(NON	-INJU	RY)						W	22-10
2017 T	OTALS	0-0	0	0	0	0.0	0.0	0.0	0	0 0	(0/0	0.0	0	0	0	0	10-6	

MATT SCHAUB'S 2017 GXG POSTSEASON STATISTICS (FALCONS)

						P.F	122IN	J				۲	KUSHII	NG				
DATE OPPONENT	P/S	ATT (СМР	YDS	PCT	Y/A	Y/C	TD	INT	LG	SK/YD	RATE	ATT	YDS	LG	TD	W/L	SCORE
01/06 at Rams						DI	D NO	T PLA	AY (N	ON-	NJURY)						W	26-13
01/13 at Eagles						DI	D NO	T PLA	Y (N	ON-	NJURY)						L	10-15
2017 TOTALS	0-0	0	0	0	0.0	0.0	0.0	0	0	0	0/0	0.0	0	0	0	0	1-1	



IMMOKALEE, FLA.

Notched two total tackles (one solo) vs. Seattle in Week 1.

Tallied one solo tackle and a fumble recovery vs. Dallas in

Contributed on defense and special teams vs. Minnesota

Contributed on defense and special teams vs. Carolina in

Rulle

Was an all-conference first-team selection in the American Athletic Conference in 2017 after posting 66 total tackles, including 10.5 tackles for loss, and six sacks. His 66 tackles ranked second on the team, and he recorded 59 tackles in his final eight games - 7.4 tackles per game. Selected to play in the East-West Shrine Game.

SOUTH FLORIDA

- » In 2016, was a second-team all-conference selection and earned USF's Defensive MVP award after playing in all 13 games, 12 starts. Led the Bulls defensive linemen with 49 tackles, 34 solo tackles, 7.0 tackles for loss, and one sack.
- » Appeared in 12 of 13 games in 2015, including 10 starts at defensive tackle. Notched 46 tackles which led the defensive linemen and ranked fifth-most on the team. Also added 5.5 tackles for loss, one fumble recovery, and one forced fumble
- In his first season on the field in 2014, started two games and saw action in all 12. Posted 18 tackles and 0.5 tackles for loss on the year.

» Inactive Week 9 vs. Denver. CAREER

FALCONS (2020)

Inactive Weeks 3-5.

Inactive Week 7 vs. Detroit.

Week 2

in Week 6

Week 8

- Saw action in two games during the 2019 season, recording one quarterback hit.
- During his rookie campaign in 2018, he saw action in 15 games making two starts, recording 30 tackles (15 solo). two tackles for loss and three quarterback hits.

COLLEGE

Recorded 178 total tackles, 23.5 tackles for loss, seven sacks, and two forced fumbles over his four years with the

PERSONAL

- Was a two-way standout that started on both sides of the ball at Immokalee High School, Tallied 156 tackles, four sacks, 12.5 TFL, 11 pressures, two forced fumbles, and three fumble recoveries over his final two prep seasons.
- Majoring in interdisciplinary social sciences at South

IN THE COMMUNITY

Giving Back

- As part of the Falcons' Hometown Huddle in 2019, Senat and a group of teammates served BBQ to men in Atlanta who are experiencing homelessness. Players helped prepare and serve lunch, as well as spent time with men at the sanctuary.
- At Thanksgiving in 2019, Senat participated in Falcons Feast where the Falcons offensive and defensive lines personally funded turkeys to be distributed to more than 800 families in need in the City of Atlanta.

TRANSACTIONS

Selected by the Atlanta Falcons in the third round (90th overall) of the 2018 NFL Draft.

REGULAR SEASON COMPARISON: DEFENSIVE - NEW ORLEANS SAINTS

			ı	ACKLES								ľ	VIISC	
DATE OPP	W/L (GP/GS	TOT	SOLO	ASST	SACK	YDS.	INT	TFL	PD	QBH	TD	FF	FR
9/23/18 ATL vs. NO	L	Р	2	2	0	0.0	0	0	1	0	0	0	0	0
TOTALS	0/1	1/0	2	2	0	0.0	0	0		0	0	0	0	0

DEADRIN SENAT'S NFL REGULAR SEASON DEFENSIVE STATISTICS

				_																				-	_	_
							T.	ACKLE	ES			- IN	ITERC	EPT	ION:	5	FL	JMB	LES			ST			MI:	SC
DATE	TEAM	GP	GS	TK	S	Α	TFL	YDS	SK	YDS	QBH	NO	YDS	LG	TD	PD	FF	FR	YDS	TK	S	Α	FF	FR	S	Α
2020	Falcons	4	0	3	2	1	0	0	0.0	0.0	0	0	0	0	0	0	0	1	0	0	0	0	0	0	0	0
2019	Falcons	2	0	0	0	0	0	0	0.0	0.0	1	0	0	0	0	0	0	0	0	0	0	0	0	0	0	0
2018	Falcons	15	2	30	15	15	2	2	0.0	0.0	3	0	0	0	0	0	0	0	0	0	0	0	0	0	0	0
NFL TO	DTALS	21	2	33	17	16	2	2	0.0	0.0	4	0	0	0	0	0	0	1	0	0	0	0	0	0	0	0

DEADRIN SENAT'S SINGLE-GAME HIGHS: DEFENSIVE

Total Tackles

5 at Pittsburgh Steelers, Oct 07, 2018 4 vs. Baltimore Ravens, Dec 02, 2018

4 vs. New York Giants, Oct 22, 2018 Fumble Recoveries 1 at Dallas Cowboys, Sep 20, 2020 **Tackles For Loss** 1 vs. Cincinnati Bengals, Sep 30, 2018 1 vs. New Orleans Saints, Sep 23, 2018

DEADRIN SENAT'S 2020 GXG REGULAR SEASON STATISTICS (FALCONS)

					T	ACKL	ES.			IN.	TERCI	EPTI	ON	S	FU	МВ	LES		ST	Г		MIS	SC.		
DATE	OPPONENT	P/S	TK :	S A	SK	YDS	TFL	YDS	QBH	NO	YDS	LG	TD	PD	FF	FR	YDS	ΤK	S A	FF	FR	S	Α	W/L	SCORE
09/13	Seahawks	Р	2	1 1	0.0	0.0	0	0	0	0	0	0	0	0	0	0	0	0	0 0	0	0	0	0	L	25-38
09/20	at Cowboys	Р	1	1 0	0.0	0.0	0	0	0	0	0	0	0	0	0	1	0	0	0 0	0	0	0	0	L	39-40
09/27	Bears									ON	INAC	TIV	ΈLI	ST										L	26-30
10/05	at Packers									ON	INAC	TIV	ΈLI	ST										L	16-30
10/11	Panthers										INA	CTIV	/E											L	16-23
10/18	at Vikings	Р	0 (0 0	0.0	0.0	0	0	0	0	0	0	0	0	0	0	0	0	0 0	0	0	0	0	W	40-23
10/25	Lions									ON	INAC	TIV	E LI	ST										L	22-23
10/29	at Panthers	Р	0 (0 0	0.0	0.0	0	0	0	0	0	0	0	0	0	0	0	0	0 0	0	0	0	0	W	25-17
11/08	Broncos									ON	INAC	TIV	E LI	ST										W	34-27
2020 T	OTALS	4-0	3 :	2 1	0.0	0.0	0	0	0	0	0	0	0	0	0	1	0	0	0 0	0	0	0	0	3-6	

DEADRIN SENAT'S 2019 GXG REGULAR SEASON STATISTICS (FALCONS)

				TA	ACKLE	S			INT	ERCE	PTIC	NS		FU۱	ABLES	,		ST			MIS	C		
DATE	OPPONENT	P/S	TK S A	SK `	YDS T	FL Y	DS QI	1 НЕ	۱O /	YDS	LG T	DΡ	D	FF F	R YD	ST	ΚS	A	FF	FR	S	Α	W/L	SCORE
09/08	at Vikings								ON I	INAC	TIVE	LIS	Т										L	12-28
09/15	Eagles									INAC	TIVE												W	24-20
09/22	at Colts									INAC	TIVE												L	24-27
09/29	Titans									INAC	TIVE												L	10-24
10/06	at Texans									INAC	TIVE												L	32-53
10/13	at Cardinals									INAC	TIVE												L	33-34
10/20	Rams									INAC	TIVE												L	10-37
10/27	Seahawks									INAC	TIVE												L	20-27
11/10	at Saints									INAC	TIVE												W	26-9
11/17	at Panthers									INAC	TIVE												W	29-3
11/24	Buccaneers									INAC	TIVE												L	22-35
11/28	Saints									INAC	TIVE												L	18-26
12/08	Panthers									INAC	TIVE												W	40-20
12/15	at 49ers	Р	000	0.0	0.0	0	0	1	0	0	0	0	0	0	0	0	0 0	0	0	0	0	0	W	29-22
12/22	Jaguars									INAC	TIVE												W	24-12
12/29	at Buccaneers	Р	000	0.0	0.0	0	0	0	0	0	0	0	0	0	0	0	0 0	0 (0	0	0	0	W	28-22+
2019 T	OTALS	2-0	000	0.0	0.0	0	0	1	0	0	0	0	0	0	0	0	0 0	0	0	0	0	0	7-9	

^{+ -} Overtime

DEADRIN SENAT'S 2018 GXG REGULAR SEASON STATISTICS (FALCONS)

					TA	ACKL	ES			INT	ERCE	PTI	ON	S	FU	MBLE	S		ST			MIS	SC.		
DATE	OPPONENT	P/S	TK	S	A SK	YDS	TFL '	YDS (QBH	NO Y	/DS	LG	TD	PD	FF	FR Y	DS	TK S	Α	FF	FR	S	Α	W/L	SCORE
09/06	at Eagles	Р	3	2	1 0.0	0.0	0	0	0	0	0	0	0	0	0	0	0	0 0	0	0	0	0	0	L	12-18
09/16	Panthers	P	1	1	0.0	0.0	0	0	0	0	0	0	0	0	0	0	0	0 0	0	0	0	0	0	W	31-24
09/23	Saints	P	2	2	0.0	0.0	1	1	0	0	0	0	0	0	0	0	0	0 0	0	0	0	0	0	L	37-43+
09/30	Bengals	P	1	1	0.0	0.0	1	1	1	0	0	0	0	0	0	0	0	0 0	0	0	0	0	0	L	36-37
10/07	at Steelers	S	5	1	4 0.0	0.0	0	0	1	0	0	0	0	0	0	0	0	0 0	0	0	0	0	0	L	17-41
10/14	Buccaneers	Р	2	1	1 0.0	0.0	0	0	1	0	0	0	0	0	0	0	0	0 0	0	0	0	0	0	W	34-29
10/22	Giants	P	4	2	2 0.0	0.0	0	0	0	0	0	0	0	0	0	0	0	0 0	0	0	0	0	0	W	23-20
11/04	at Washington	P	1	1	0.0	0.0	0	0	0	0	0	0	0	0	0	0	0	0 0	0	0	0	0	0	W	38-14
11/11	at Browns	S	1	0	1 0.0	0.0	0	0	0	0	0	0	0	0	0	0	0	0 0	0	0	0	0	0	L	16-28
11/18	Cowboys	P	0	0	0.0	0.0	0	0	0	0	0	0	0	0	0	0	0	0 0	0	0	0	0	0	L	19-22
11/22	at Saints									П	NAC	TIV	Ε											L	17-31
12/02	Ravens	P	4	2	2 0.0	0.0	0	0	0	0	0	0	0	0	0	0	0	0 0	0	0	0	0	0	L	16-26
12/09	at Packers	Р	3	1	2 0.0	0.0	0	0	0	0	0	0	0	0	0	0	0	0 0	0	0	0	0	0	L	20-34
12/16	Cardinals	P	2	1	1 0.0	0.0	0	0	0	0	0	0	0	0	0	0	0	0 0	0	0	0	0	0	W	40-14
12/23	at Panthers	P	0	0	0.0	0.0	0	0	0	0	0	0	0	0	0	0	0	0 0	0	0	0	0	0	W	24-10
12/30	at Buccaneers	Р	1	0	1 0.0	0.0	0	0	0	0	0	0	0	0	0	0	0	0 0	0	0	0	0	0	W	34-32
2018 T	OTALS	15-2	30	15	15 0.0	0.0	2	2	3	0	0	0	0	0	0	0	0	0 0	0	0	0	0	0	7-9	

^{+ -} Overtime



KENDALL SHEFFIELD

Cornerback

BIRTHDATE **05/30/96**

HEIGHT 5'10" WEIGHT 212 LBS NFL EXP.

2 YRS

ACQUIRED

D4a '19

HOMETOWN

MISSOURI CITY, TEXAS

COLLEGE

OHIO STATE Two-season career with the Buckeyes after transferring

from Blinn College, in Brenham, Texas, in the spring of

» Was a starting cornerback for all of the 2018 season and

pass defensed with 10 and tallied one interception his

was an honorable mention All-Big Ten Conference

Made 14 starts as a fourth-year junior in 2018 and recorded team highs in both pass break-ups with eight and

FALCONS (2020)

- Inactive Weeks 1-3.
- » Notched a career-high six solo tackles and one pass defensed in season debut vs. Green Bay in Week 4.
- » Recorded five total tackles (three solo) and one pass defensed vs. Carolina in Week 5.
- » Finished with six total tackles (four solo) vs. Minnesota in Week 6.
- » Tallied six total tackles (three solo) vs. Detroit in Week 7.
- » Recorded one solo tackle vs. Carolina in Week 8.
- Registered three solo tackles and one forced fumble vs. Denver in Week 9.

CAREER

- » Appeared in 16 games with 11 starts, including 43 tackles (30 solo), three passes defensed and six kickoff returns for 106 yards as a rookie in 2019.
- » Blocked a PAT in the third quarter against Tampa Bay in Week 12 of 2019. This was the Falcons' first blocked point after a touchdown since Dec. 4, 2016, against Kansas City.

PERSONAL

senior campaign.

- Was rated as the No. 1 cornerback coming out of junior college by ESPN, Rivals, and 247Sports, and was the No. 4 junior college prospect overall by ESPN.
- Was a consensus 5-star prospect in the 2015 recruiting class out of Thurgood Marshall High School in Missouri City, Texas, signing with Alabama and then redshirted the 2015 season before transferring to Blinn.
- Also participated in track and field at Thurgood Marshall, winning the 2014 Texas state 5A 110-meter and 300meter hurdles championships and repeated as 110-meter champion in 2015.
- » The son of Sheila and Cecil Sheffield.

COLLEGE

IN THE COMMUNITY

Giving Back

- As a rookie in 2019, Sheffield served dinner to pediatric cancer patients and their families at the Ronald McDonald House in Atlanta and packed food for families in need at the Atlanta Community Food Bank.
- » As part of the Falcons' Hometown Huddle in 2019, Sheffied painted and helped with landscaping at a Habitat for Humanity Build on the Westside alongside members of the Atlanta Police Department.
- » During Halloween, Sheffield and a group of teammates dressed up in Halloween costumes and surprised patients with room-to-room visits at Children's Healthcare of Atlanta Egleston.

TRANSACTIONS

Selected by the Atlanta Falcons in the fourth round (111th overall) of the 2019 NFL Draft.

REGULAR SEASON COMPARISON: DEFENSIVE - NEW ORLEANS SAINTS TACKIES

				,										
DATE OPP	W/L	GP/GS	TOT	SOLO	ASST	SACK	YDS.	INT	TFL	PD	QBH	TD	FF	FR
11/10/19 ATL @ NO	W	S	5	4	1	0.0	0	0	0	1	0	0	0	0
11/28/19 ATL vs. NO	L	S	3	1	2	0.0	0	0	0	1	0	0	0	0
TOTALS	1/1	2/2	8	5	3	0.0	0	0	0	2	0	0	0	0

KENDALL SHEFFIELD'S NFL REGULAR SEASON DEFENSIVE STATISTICS

							TA	ACKLE	S			IN	ITERC	EPT	ION:	5	FU	IMB	LES			ST			MI	SC
DATE	TEAM	GP	GS	ΤK	S	Α	TFL	YDS	SK	YDS	QBH	NO	YDS	LG	TD	PD	FF	FR	YDS	ΤK	S	Α	FF	FR	S	Α
2020	Falcons	6	6	28	20	8	0	0	0.0	0.0	0	0	0	0	0	2	1	0	0	0	0	0	0	0	0	0
2019	Falcons	16	11	43	30	13	0	0	0.0	0.0	0	0	0	0	0	3	0	0	0	3	3	0	1	0	0	0
NFL TO	TALS	22	17	71	50	21	0	0	0.0	0.0	0	0	0	0	0	5	1	0	0	3	3	0	1	0	0	0

KENDALL SHEFFIELD'S SINGLE-GAME HIGHS: DEFENSIVE

Total Tackles 6 vs. Detroit Lions, Oct 25, 2020 Special

6 at Minnesota Vikings, Oct 18, 2020

...2 more at 6.

Passes Defensed 1 vs. Carolina Panthers, Oct 11, 2020 1 at Green Bay Packers, Oct 05, 2020

...3 more at 1.

Forced Fumbles 1 vs. Denver Broncos, Nov 08, 2020

Special Teams Tackles 1 at Houston Texans, Oct 06,

2019

1 at Indianapolis Colts, Sep 22, 2019

...1 more at 1.

Special Teams Forced Fumbles 1 vs. Philadelphia Eagles, Sep 15,

2019

KENDALL SHEFFIELD'S 2020 GXG REGULAR SEASON STATISTICS (FALCONS)

				Т	ACKLE	S			INT	ERCE	PTI	ONS	5	FU	MBLE	S	9	Т		MI	SC		
DATE	OPPONENT	P/S	ΤK	S A SK	YDS	TFL `	YDS Ç	(BH	NO Y	′DS	LG	TD I	PD	FF	FR YE)S	TK S	A FI	FF	S	Α	W/L	SCORE
09/13	Seahawks								ON IN	IAC	ΓIVE	LIS	T									L	25-38
09/20	at Cowboys								ON IN	IAC	TIVE	LIS	Т									L	39-40
09/27	Bears								ON IN	IAC	TIVE	LIS	T									L	26-30
10/05	at Packers	S	6	6 0 0.0	0.0	0	0	0	0	0	0	0	1	0	0	0	0 0) C) (0	0	L	16-30
10/11	Panthers	S	6	3 3 0.0	0.0	0	0	0	0	0	0	0	1	0	0	0	0 0) C) (0	0	L	16-23
10/18	at Vikings	S	6	4 2 0.0	0.0	0	0	0	0	0	0	0	0	0	0	0	0 0) C) (0	0	W	40-23
10/25	Lions	S	6	3 3 0.0	0.0	0	0	0	0	0	0	0	0	0	0	0	0 0) C) (0	0	L	22-23
10/29	at Panthers	S	1	1 0 0.0	0.0	0	0	0	0	0	0	0	0	0	0	0	0 0) C) (0	0	W	25-17
11/08	Broncos	S	3	3 0 0.0	0.0	0	0	0	0	0	0	0	0	1	0	0	0 0) C) (0	0	W	34-27
2020 T	OTALC		20	20 0 0 0	0.0	_	^	\sim		_	Λ	$\overline{}$		1	Λ	Δ	Λ Λ	2			_	2.7	

KENDALL SHEFFIELD'S 2019 GXG REGULAR SEASON STATISTICS (FALCONS)

					TA	ACKLE	ES			INT	ERCE	PTI	ON:	S	FU	MBL	ES		ST			MIS	SC		
DATE	OPPONENT	P/S	TK	S	A SK	YDS	TFL \	/DS Q	ВН	NO Y	ΏS	LG	TD	PD	FF	FR Y	DS	TK	S A	FF	FR	S	Α	W/L	SCORE
09/08	at Vikings	Р	0	0	0.0	0.0	0	0	0	0	0	0	0	0	0	0	0	0	0 0	0	0	0	0	L	12-28
09/15	Eagles	P	1	1	0.0	0.0	0	0	0	0	0	0	0	0	0	0	0	1	1 0	1	0	0	0	W	24-20
09/22	at Colts	Р	0	0	0.0	0.0	0	0	0	0	0	0	0	0	0	0	0	1	1 0	0	0	0	0	L	24-27
09/29	Titans	P	1	1	0.0	0.0	0	0	0	0	0	0	0	0	0	0	0	0	0 0	0	0	0	0	L	10-24
10/06	at Texans	Р	4	4	0.0	0.0	0	0	0	0	0	0	0	0	0	0	0	1	1 0	0	0	0	0	L	32-53
10/13	at Cardinals	S	4	2	2 0.0	0.0	0	0	0	0	0	0	0	0	0	0	0	0	0 0	0	0	0	0	L	33-34
10/20	Rams	S	4	2	2 0.0	0.0	0	0	0	0	0	0	0	0	0	0	0	0	0 0	0	0	0	0	L	10-37
10/27	Seahawks	S	5	5	0.0	0.0	0	0	0	0	0	0	0	0	0	0	0	0	0 0	0	0	0	0	L	20-27
11/10	at Saints	S	5	4	1 0.0	0.0	0	0	0	0	0	0	0	1	0	0	0	0	0 0	0	0	0	0	W	26-9
11/17	at Panthers	S	4	0	4 0.0	0.0	0	0	0	0	0	0	0	0	0	0	0	0	0 0	0	0	0	0	W	29-3
11/24	Buccaneers	S	4	3	1 0.0	0.0	0	0	0	0	0	0	0	0	0	0	0	0	0 0	0	0	0	0	L	22-35
11/28	Saints	S	3	1	2 0.0	0.0	0	0	0	0	0	0	0	1	0	0	0	0	0 0	0	0	0	0	L	18-26
12/08	Panthers	S	5	4	1 0.0	0.0	0	0	0	0	0	0	0	1	0	0	0	0	0 0	0	0	0	0	W	40-20
12/15	at 49ers	S	1	1	0.0	0.0	0	0	0	0	0	0	0	0	0	0	0	0	0 0	0	0	0	0	W	29-22
12/22	Jaguars	S	1	1	0.0	0.0	0	0	0	0	0	0	0	0	0	0	0	0	0 0	0	0	0	0	W	24-12
12/29	at Buccaneers	S	1	1	0.0	0.0	0	0	0	0	0	0	0	0	0	0	0	0	0 0	0	0	0	0	W	28-22+
2019 T	OTALS	16-11	43	30	13 0.0	0.0	0	0	0	0	0	0	0	3	0	0	0	3	3 0		0	0	0	7-9	

^{+ -} Overtime



ITO SMITH

Running Back

35

BIRTHDATE 09/11/95 HEIGHT **5'9"** WEIGHT 195 LBS NFL EXP.

3 YRS

ACQUIRED **D4 '18**

HOMETOWN

MOBILE, ALA.

COLLEGE

SOUTHERN MISSISSIPPI

FALCONS (2020)

- Had four rushing yards on one attempt and notched three receptions for two yards vs. Seattle in Week 1.
- » Rushed for 20 yards on five carries (4.0 avg.) vs. Dallas in Week 2.
- Contributed on offense and special teams vs. Chicago in Week 3.
- » Recorded three receptions for 24 yards (8.0 avg.) vs. Green Bay in Week 4.
- » Rushed for six yards on three carries vs. Carolina in Week 5.
- Had two carries for eight yards and one reception for 17 yards vs. Minnesota in Week 6.
- Contributed on offense and special teams vs. Detroit in Week 7.
- » Inactive Weeks 8-9.

CAREER

- Has seen action in 28 games with 462 yards on 125 carries, 282 yards on 45 receptions and five touchdowns.
- » Rushed for 106 yards on 22 attempts (4.82 avg.) and one touchdown, and recorded 11 receptions for 87 yards (7.9 avg.) in seven games in 2019, before being placed on injured reserve
- During his 2018 rookie campaign, rushed for 315 yards on 90 carries and four touchdowns while adding 27 catches for 152 yards in 2018, despite missing the final two games of the season due to injury.
- Tallied his first career rushing touchdown during Week 4 against the Cincinnati Bengals.
- » Became the first Falcons rookie running back to have rushing touchdowns in three consecutive games (Weeks 4-6).
- » Became the first Falcons rookie since T.J. Duckett in 2002 to record four-rushing touchdowns in a season.

- » Finished his career at Southern Miss as the school's alltime leader in all-purpose yards with 6,534, averaging 125.7 yards per game over his 52-game career.
- >> Led the Golden Eagles in rushing in each of his four years at the university - only one of three players to accomplish that feat.
- Was one of only 10 players in FBS history to record at least 4,000-yards rushing (4,538) and 1,000-yards receiving (1,446) during his career.
- As a senior in 2017, was a Conference USA first-team selection after he led his team with 1,415 rushing yards and averaged 5.7 yards per carry.
- Started all 13 games and was one of Conference USA's best runners during his junior season in 2016. Ranked fourth in the league averaging 112.2 rushing yards per game, fifth with 19 touchdowns (17 rushing, two receiving), and sixth with 147.5 all-purpose yards per game.
- » Appeared in all 14 games, starting seven, as a sophomore. Was one of two Golden Eagles to rush for more than 1,000 yards, netting a team-high 1,128 yards on 171 carries 6.6 yards a carry. Scored 10 touchdowns and ran for 100 yards or more six times.
- » Played in all 12 games as a true freshman, making six starts. Tallied 835 all-purpose yards as a rookie, notching 536 rushing yards with 76 receiving yards and 223 kickoff return yards.

PERSONAL

- » As a senior at McGill-Toolen Catholic High School, tallied 255 carries for 1,803 and 24 rushing touchdowns. Also had 27 receptions for 383 yards (14.19 average) and five receiving touchdowns.
- » Majoring in liberal studies at Southern Miss.

COLLEGE

IN THE COMMUNITY

Giving Back

- In 2018, the rookie out of Southern Mississippi was part of the Atlanta Falcons rookie club where on 'Giving Tuesday's' the group would visit schools, hospitals or volunteer at local organizations to give back to the community.
- » As part of the Falcons' Hometown Huddle initiative in 2019, Smith and a group of teammates visited Children's Healthcare of Atlanta - Egleston, where Falcons players went on room-to-room visits interaction with patients and their families.

TRANSACTIONS

- » Selected by the Atlanta Falcons in the fourth round (126th overall) of the 2018 NFL Draft.
- » Placed on the Injured Reserve on December 17, 2018.

REGULAR SEASON COMPARISON: RECEIVING/I	RUSHING - NEW ORLEANS SAINTS
BUSHING.	DECENTAL C

				RU	SHING					REC	EIVING			
DATE OPP	W/L	GP/GS	NO.	YDS.	AVG.	LG	TD	NO.	YDS.	AVG.	LG	TD	TGTS	YAC
9/23/18 ATL vs. NO	L	Р	2	-6	-3.0	-2	0	3	41	13.7	18	0	4	35
11/22/18 ATL @ NO	L	Р	4	0	0.0	3	0	2	7	3.5	4	0	2	12
TOTALS	0/2	2/0	6	-6	-3	3	0	5	48	9.6	18	0	6	47

ITO SMITH'S NEL I	REGULAR SEASON RUSHII	NG/RECEIVING STATISTICS

						REC	EIVING						
DATE	TEAM	GP	GS	NO.	YDS.	AVG.	LG	TD	NO.	YDS.	AVG.	LG	TD
2020	Falcons	7	0	12	41	3.4	9	0	7	43	6.1	17	0
2019	Falcons	7	0	22	106	4.8	28	1	11	87	7.9	11	0
2018	Falcons	14	0	90	315	3.5	18	4	27	152	5.6	20	0
NFL TO	TALS	28	0	124	462	3.7	28	5	45	282	6.3	20	0

ITO CANITUI	· NEI DECIIIAD CE	ASON RETURN STA	
	I NEL REGULAR SE	AJUN KETUKN JIA	

			KICKO	FF RETURN:				PUNT RE	TURNS			
DATE	TEAM	RET.	YDS.	AVG.	LG	TD	NO.	FC	YDS.	AVG.	LG	TD
2020	Falcons	0	0	0.0	0	0	0	0	0	0.0	0	0
2019	Falcons	2	59	29.5	33	0	0	0	0	0.0	0	0
2018	Falcons	0	0	0.0	0	0	0	0	0	0.0	0	0
NFL TO	TALS	2	59	29.5	33	0	0	0	0	0.0	0	0

ITO SMITH'S SINGLE-GAME HIGHS: RUSHING/RECEIVING

	Rush Attempts	11 at Green Bay Packers, Dec 0)9. 2018
--	---------------	--------------------------------	----------

11 vs. Tampa Bay Buccaneers, Oct 14, 2018 10 at Washington, Nov 04, 2018 60 at Green Bay Packers, Dec 09, 2018

60 at Washington, Nov 04, 2018 46 vs. Carolina Panthers, Sep 16, 2018 **Longest Runs** 28 vs. Philadelphia Eagles, Sep 15, 2019

Rushing Yards

18 vs. Carolina Panthers, Sep 16, 2018 17 at Green Bay Packers, Dec 09, 2018 **Rushing TDs** 1 vs. Tennessee Titans, Sep 29, 2019

1 at Washington, Nov 04, 2018

...3 more at 1.

Receptions 6 at Houston Texans, Oct 06, 2019 4 at Cleveland Browns, Nov 11, 2018 3 at Green Bay Packers, Oct 05, 2020

...4 more at 3.

Receiving Yards 45 at Houston Texans, Oct 06, 2019 41 vs. New Orleans Saints, Sep 23, 2018

29 vs. New York Giants, Oct 22, 2018

Longest Receptions 20 vs. New York Giants, Oct 22, 2018 18 vs. New Orleans Saints, Sep 23, 2018

17 at Minnesota Vikings, Oct 18, 2020

All-purpose yards

Most TDs

74 at Green Bay Packers, Dec 09, 2018 65 at Arizona Cardinals, Oct 13, 2019 64 at Houston Texans, Oct 06, 2019

...1 more at 64.

Kickoff Returns 2 at Arizona Cardinals, Oct 13, 2019

Kickoff Return Yards 59 at Arizona Cardinals, Oct 13, 2019 Longest Kickoff Return 33 at Arizona Cardinals, Oct 13, 2019 26 at Arizona Cardinals, Oct 13, 2019

Miscellaneous Tackles 1 vs. Dallas Cowboys, Nov 18, 2018 1 vs. Tennessee Titans, Sep 29, 2019 1 at Washington, Nov 04, 2018


...3 more at 1.

ITO SMITH'S 2020 GXG REGULAR SEASON STATISTICS (FALCONS) RUSHING RECEIVING DATE OPPONENT P/S YDS. AVG. TD YDS. AVG. TD W/L SCORE 09/13 Seahawks 4.0 0 0 25-38 Р 4 4 3 2 0.7 2 L Р 5 9 Ω 09/20 at Cowboys 20 4.0 0 Ω 0 0.0 0 L 39-40 09/27 Bears Р 0 0 0.0 0 0 0 0 0.0 0 0 26-30 L 10/05 at Packers Р 2 3 1.5 3 0 3 24 8.0 11 0 L 16-30 10/11 Panthers Р 2 6 3.0 5 0 0 0 0 0 16-23 0.0 L 0 0 10/18 at Vikings Ρ 2 8 4.0 4 17 17.0 17 W 40-23 10/25 Lions Ρ 0 0 0.0 0 0 0 0 0.0 0 0 L 22-23 10/29 at Panthers INACTIVE W 25-17 11/08 Broncos ON INACTIVE LIST W 34-27 7-0 2020 TOTALS 0 3-6

	ITO	SMIT	H'S 201	9 GXG	REGU	LAR !	SEAS	ON ST	ATIST	ICS (F/	ALCO	NS)			
				RUS	SHING				REC	EIVING					
DATE	OPPONENT	P/S	NO.	YDS.	AVG.	LG	TD	NO.	YDS.	AVG.	LG	TD	W/L	SCORE	
09/08	at Vikings	Р	6	31	5.2	16	0	1	9	9.0	9	0	L	12-28	
09/15	Eagles	Р	4	32	8.0	28	0	2	13	6.5	8	0	W	24-20	
09/22	at Colts	Р	1	0	0.0	0	0	0	0	0.0	0	0	L	24-27	
09/29	Titans	Р	2	11	5.5	10	1	2	20	10.0	11	0	L	10-24	
10/06	at Texans	Р	5	19	3.8	11	0	6	45	7.5	10	0	L	32-53	
10/13	at Cardinals	Р	3	6	2.0	3	0	0	0	0.0	0	0	L	33-34	
10/20	Rams	Р	1	7	7.0	7	0	0	0	0.0	0	0	L	10-37	
10/27	Seahawks						INACT	IVE					L	20-27	
11/10	at Saints			INJURED RESERVE W 26-9											
11/17	at Panthers					INJ	URED RI	ESERVE					W	29-3	
11/24	Buccaneers					INJ	URED RI	ESERVE					L	22-35	
11/28	Saints					INJ	URED RI	ESERVE					L	18-26	
12/08	Panthers					INJ	URED RI	ESERVE					W	40-20	
12/15	at 49ers					INJ	URED RI	ESERVE					W	29-22	
12/22	Jaguars					INJ	URED RI	ESERVE					W	24-12	
12/29	at Buccaneers					INJ	URED RI	ESERVE					W	28-22+	
2019 T	OTALS	7-0	22	106	4.8	28	1	11	87	7.9	11	0	7-9		
+ - Overt	ime		·	-											

	ITO :	SMIT	H'S 201	8 GXG	REGU	LAR :	SEAS	ON ST	ATIST	ics (F/	ALCO	NS)		
				RU:	SHING				REC	EIVING				
DATE	OPPONENT	P/S	NO.	YDS.	AVG.	LG	TD	NO.	YDS.	AVG.	LG	TD	W/L	SCORE
09/06	at Eagles	Р	0	0	0.0	0	0	0	0	0.0	0	0	L	12-18
09/16	Panthers	Р	9	46	5.1	18	0	1	8	8.0	8	0	W	31-24
09/23	Saints	Р	2	-6	-3.0	-2	0	3	41	13.7	18	0	L	37-43+
09/30	Bengals	Р	7	35	5.0	13	1	3	13	4.3	5	0	L	36-37
10/07	at Steelers	Р	3	5	1.7	4	1	1	5	5.0	5	0	L	17-41
10/14	Buccaneers	Р	11	22	2.0	14t	1	2	-1	-0.5	4	0	W	34-29
10/22	Giants	Р	7	16	2.3	6	0	2	29	14.5	20	0	W	23-20
11/04	at Washington	Р	10	60	6.0	13	1	1	4	4.0	4	0	W	38-14
11/11	at Browns	Р	4	11	2.8	4	0	4	15	3.8	8	0	L	16-28
11/18	Cowboys	Р	6	10	1.7	5	0	2	12	6.0	9	0	L	19-22
11/22	at Saints	Р	4	0	0.0	3	0	2	7	3.5	4	0	L	17-31
12/02	Ravens	Р	7	22	3.1	11	0	1	0	0.0	0	0	L	16-26
12/09	at Packers	Р	11	60	5.5	17	0	3	14	4.7	11	0	L	20-34
12/16	Cardinals	Р	9	34	3.8	16	0	2	5	2.5	8	0	W	40-14
12/23	at Panthers					IN.	URED RI	ESERVE					W	24-10
12/30	at Buccaneers					IN.	URED RI	ESERVE					W	34-32
2018 T	OTALS	14-0	90	315	3.5	18	4	27	152	5.6	20	0	7-9	
+ - Overt	ime													

^{+ -} Overtime



KEITH SMITH

Fullback

BIRTHDATE **04/08/92**

HEIGHT

WEIGHT 240 LBS NFL EXP.
7 YRS

ACQUIRED FA '19

HOMETOWN

COVINA, CALIF.

COLLEGE

SAN JOSE STATE

FALCONS (2020)

- Started at fullback and contributed on offense and special teams vs. Seattle in Week 1.
- Had one carry for one yard and one reception for one yard vs. Dallas in Week 2.
- » Recorded one reception for three yards vs. Chicago in Week 3.
- Tallied one reception for four yards vs. Green Bay in Week 4.
- » Notched one fumble recovery and three special teams tackles vs. Carolina in Week 5.
- Had one reception for three yards and one special teams tackle vs. Minnesota in Week 6.
- Contributed on offense and special teams in Weeks 7-9.

CARFER

- » Has seen action in 88 games (18 starts) with 33 special teams tackles. Has 11 carries for 17 yards.
- » Appeared in all 16 games in 2019 and led the team with eight special teams tackles and two special teams forced fumbles.
- » Signed with the Dallas Cowboys as an undrafted free agent on May 11, 2014, and spent time on both the practice squad and active roster during the 2014 - 2015 seasons.
- During the 2016 season, he contributed to rookie running back Ezekiel Elliott winning the NFL rushing title, while

- finishing his first season as a fullback with two carries for five yards and three receptions for 20 receiving yards.
- After four seasons with the Cowboys, Smith signed with the Oakland Raiders on March 15, 2018.
- » Played in all 16 games and made three starts for the Raiders in 2018.

COLLEGE

- » Four-year starter at linebacker.
- » Appeared in 49 games with 45 starts.
- » Four-time All-Conference linebacker; Western Athletic Conference (WAC) Freshman of the Year; 2010 Academic All-WEC honoree; 2011 San Jose State University Scholar-Athlete.
- » Finished his career ninth in NCAA Division I Football Bowl Subdivision (FBS) history and second on the San Jose State list with 476 tackles.
- First Spartan in five years with back-to-back seasons (2010 and 2011) with 100 or more tackles; 23 games with 10 or more tackles; set the San Jose State career record for forced fumbles (8).
- » Played in the 2014 Medal of Honor All-Star Game in Charleson, SC.

PERSONAL

- » Communication Studies Major at San Jose State.
- » Attended Charter Oak High School in Covina, California.

IN THE COMMUNITY

Giving Back

- In his first season with the Falcons in 2019, Smith participated in First Down for Fighters, an event to honor cancer survivors and fighters for their battle and all they do to give back to their community.
- » Last year, Smith also visited the Davis Middle School football team in Flowery Branch, Ga. and spoke with the team about the importance of character and teamwork.
- » As part of the Falcons' Hometown Huddle in 2019, Smith visited Children's Healthcare of Atlanta Scottish Rite, where players interacted with patients and their families.

TRANSACTIONS

- » Signed with the Dallas Cowboys as an undrafted free agent on May 11, 2014.
- » Entered the 2018 offseason as a restricted free agent.
- Signed with the Oakland Raiders on March 15, 2018; released on August 31, 2019.
- » Signed with the Atlanta Falcons on September 2, 2019.

REGULAR SEASON COMPARISON: RECEIVING/RUSHING - NEW ORLEANS SAINTS

				RU	SHING					REC	EIVING			
DATE OPP	W/L	GP/GS	NO.	YDS.	AVG.	LG	TD	NO.	YDS.	AVG.	LG	TD	TGTS	YAC
11/28/19 ATL vs. NO	L	S	2	4	2.0	3	0	0	0	0	0	0	1	0
TOTALS	0/1	1/1	2	4	2	3	0	0	0	0	0	0	1	0

	KEITH	I SMITH	'S NF	L REGL	JLAR S	EASON	RUSH	ING/I	RECEIV	ING ST	ATISTIC	:5	
								REC	EIVING				
DATE	TEAM	GP	GS	NO.	YDS.	AVG.	LG	TD	NO.	YDS.	AVG.	LG	TD
2020	Falcons	9	4	3	4	1.3	2	0	4	11	2.8	4	0
2019	Falcons	16	5	5	8	1.6	3	0	1	13	13.0	13	0
2018	Raiders	16	3	1	0	0.0	0	0	5	23	4.6	8	0
2017	Cowboys	16	3	0	0	0.0	0	0	5	26	5.2	12	0
2016	Cowboys	16	1	2	5	2.5	3	0	3	20	6.7	14	0
2015	Cowhovs	5	0	0	0	0.0	0	0	0	0	0.0	0	0

0.0

1.5

0.0

5.2

	KEIT	TH SMI	TH'S	NFL PO	STSEA	SON RL	ISHIN	G/REC	CEIVING	G STAT	ISTICS				
	RUSHING RECEIVING														
DATE	TEAM	GP	GS	NO.	YDS.	AVG.	LG	TD	NO.	YDS.	AVG.	LG	TD		
2016	Cowboys	1	0	0	0	0.0	0	0	0	0	0.0	0	0		
2014	Cowboys	0	0	0	0	0.0	0	0	0	0	0.0	0	0		
NFL TO	TALS	1	0	0	0	0.0	0	0	0	0	0.0	0	0		

		KEITH S	MITH'S	NFL REG	ULAR	SEAS	ON RET	URN S	TATIST	ics		
			KICKOFI	F RETURNS					PUNT RETU	JRNS		
DATE	TEAM	RET.	YDS.	AVG.	LG	TD	NO.	FC	YDS.	AVG.	LG	TD
2020	Falcons	0	0	0.0	0	0	0	0	0	0.0	0	0
2019	Falcons	0	0	0.0	0	0	0	0	0	0.0	0	0
2018	Raiders	0	0	0.0	0	0	0	0	0	0.0	0	0
2017	Cowboys	0	0	0.0	0	0	0	0	0	0.0	0	0
2016	Cowboys	0	0	0.0	0	0	0	0	0	0.0	0	0
2015	Cowboys	0	0	0.0	0	0	0	0	0	0.0	0	0
2014	Cowboys	0	0	0.0	0	0	0	0	0	0.0	0	0
NFL TC	TALS	0	0	0.0	0	0	0	0	0	0.0	0	0

		KEITH	SMITH'	S NFL P	OSTSI	EASOI	N RETUF	IN ST	ATISTIC	S		
			KICKOFI	F RETURNS				PUNT RETU	JRNS			
DATE	TEAM	RET.	YDS.	AVG.	LG	TD	NO.	FC	YDS.	AVG.	LG	TD
2016	Cowboys	0	0	0.0	0	0	0	0	0	0.0	0	0
2014	Cowboys	0	0	0.0	0	0	0	0	0	0.0	0	0
NFL TO	NFL TOTALS 0 0 0.0 0						0	0	0	0.0	0	0

NFL TOTALS

Cowboys

KEITH SMITH'S SINGLE-GAME HIGHS: RUSHING/RECEIVING

Rush Attempts 2 vs. New Orleans Saints, Nov 28, 2019 1 vs. Denver Broncos. Nov 08, 2020

1 vs. Carolina Panthers, Oct 11, 2020

...7 more at 1.

Rushing Yards 4 vs. New Orleans Saints, Nov 28, 2019 3 at Carolina Panthers, Nov 17, 2019 3 vs. New York Giants, Sep 11, 2016

Longest Runs 3 vs. New Orleans Saints, Nov 28, 2019
3 at Carolina Panthers, Nov 17, 2019

...1 more at 3.

Receptions 2 at Denver Broncos, Sep 16, 2018 2 vs. Green Bay Packers, Oct 08, 2017 1 at Minnesota Vikings, Oct 18, 2020 ...13 more at 1. Receiving Yards

14 at San Francisco 49ers, Oct 02, 2016 13 vs. Jacksonville Jaguars, Dec 22, 2019 12 at Denver Broncos, Sep 16, 2018

...1 more at 12.

Longest Receptions 14 at San Francisco 49ers, Oct 02, 2016 13 vs. Jacksonville Jaguars, Dec 22, 2019 12 at Oakland Raiders, Dec 17, 2017

All-purpose yards 16 at San Francisco 49ers, Oct 02, 2016

13 vs. Jacksonville Jaguars, Dec 22, 2019 12 at Denver Broncos, Sep 16, 2018

...1 more at 12.

Special Teams Tackles 3 vs. Carolina Panthers, Oct 11, 2020 3 at Carolina Panthers, Nov 17, 2019 2 vs. Denver Broncos, Dec 24, 2018

...4 more at 2.

	KEIT	H SMI	TH'S 20	20 GX	G REG	ULAR	SEA	SON S	TATIS	TICS (I	FALC	ONS)	
				RUS	SHING				REC	EIVING			
DATE	OPPONENT	P/S	NO.	YDS.	AVG.	LG	TD	NO.	YDS.	AVG.	LG	TD W/I	. SCORE
09/13	Seahawks	S	0	0	0.0	0	0	0	0	0.0	0	0 L	25-38
09/20	at Cowboys	S	1	2	2.0	2	0	1	1	1.0	1	0 L	39-40
09/27	Bears	S	0	0	0.0	0	0	1	3	3.0	3	0 L	26-30
10/05	at Packers	S	0	0	0.0	0	0	1	4	4.0	4	0 L	16-30
10/11	Panthers	P	1	1	1.0	1	0	0	0	0.0	0	0 L	16-23
10/18	at Vikings	P	0	0	0.0	0	0	1	3	3.0	3	0 W	40-23
10/25	Lions	P	0	0	0.0	0	0	0	0	0.0	0	0 L	22-23
10/29	at Panthers	P	0	0	0.0	0	0	0	0	0.0	0	0 W	25-17
11/08	Broncos	P	1	1	1.0	1	0	0	0	0.0	0	0 W	34-27
2020 T	OTALS	9-4	3	4	1.3	2	0	4	11	2.8	4	0 3-6	

	KEITH	I SMI	TH'S 20	19 GX	G REG	ULAR	SEA	SON S	TATIS	TICS (I	FALC	DNS)		
				RU9	SHING				REC	EIVING				
DATE	OPPONENT	P/S	NO.	YDS.	AVG.	LG	TD	NO.	YDS.	AVG.	LG	TD	W/L	SCORE
09/08	at Vikings	Р	0	0	0.0	0	0	0	0	0.0	0	0	L	12-28
09/15	Eagles	Р	0	0	0.0	0	0	0	0	0.0	0	0	W	24-20
09/22	at Colts	Р	0	0	0.0	0	0	0	0	0.0	0	0	L	24-27
09/29	Titans	Р	0	0	0.0	0	0	0	0	0.0	0	0	L	10-24
10/06	at Texans	Р	0	0	0.0	0	0	0	0	0.0	0	0	L	32-53
10/13	at Cardinals	Р	1	2	2.0	2	0	0	0	0.0	0	0	L	33-34
10/20	Rams	S	0	0	0.0	0	0	0	0	0.0	0	0	L	10-37
10/27	Seahawks	S	0	0	0.0	0	0	0	0	0.0	0	0	L	20-27
11/10	at Saints	Р	0	0	0.0	0	0	0	0	0.0	0	0	W	26-9
11/17	at Panthers	S	1	3	3.0	3	0	0	0	0.0	0	0	W	29-3
11/24	Buccaneers	Р	0	0	0.0	0	0	0	0	0.0	0	0	L	22-35
11/28	Saints	S	2	4	2.0	3	0	0	0	0.0	0	0	L	18-26
12/08	Panthers	Р	0	0	0.0	0	0	0	0	0.0	0	0	W	40-20
12/15	at 49ers	S	0	0	0.0	0	0	0	0	0.0	0	0	W	29-22
12/22	Jaguars	Р	0	0	0.0	0	0	1	13	13.0	13	0	W	24-12
12/29	at Buccaneers	Р	1	-1	-1.0	-1	0	0	0	0.0	0	0	W	28-22+
2019 T	OTALS	16-5	5	8	1.6	3	0	1	13	13.0	13	0	7-9	

^{+ -} Overtime


KEITH SMITH'S 2018 GXG REGULAR SEASON STATISTICS (RAIDERS)

				RUS	HING				RECI	EIVING				
DATE	OPPONENT	P/S	NO.	YDS.	AVG.	LG	TD	NO.	YDS.	AVG.	LG	TD	W/L	SCORE
09/10	Rams	P	0	0	0.0	0	0	0	0	0.0	0	0	L	13-33
09/16	at Broncos	P	0	0	0.0	0	0	2	12	6.0	7	0	L	19-20
09/23	at Dolphins	Р	1	0	0.0	0	0	1	2	2.0	2	0	L	20-28
09/30	Browns	P	0	0	0.0	0	0	0	0	0.0	0	0	W	45-42+
10/07	at Chargers	S	0	0	0.0	0	0	0	0	0.0	0	0	L	10-26
10/14	Seahawks	P	0	0	0.0	0	0	0	0	0.0	0	0	L	3-27
10/28	Colts	S	0	0	0.0	0	0	1	8	8.0	8	0	L	28-42
11/01	at 49ers	P	0	0	0.0	0	0	0	0	0.0	0	0	L	3-34
11/11	Chargers	P	0	0	0.0	0	0	0	0	0.0	0	0	L	6-20
11/18	at Cardinals	S	0	0	0.0	0	0	0	0	0.0	0	0	W	23-21
11/25	at Ravens	P	0	0	0.0	0	0	0	0	0.0	0	0	L	17-34
12/02	Chiefs	P	0	0	0.0	0	0	0	0	0.0	0	0	L	33-40
12/09	Steelers	P	0	0	0.0	0	0	0	0	0.0	0	0	W	24-21
12/16	at Bengals	P	0	0	0.0	0	0	0	0	0.0	0	0	L	16-30
12/24	Broncos	P	0	0	0.0	0	0	1	1	1.0	1	0	W	27-14
12/30	at Chiefs	P	0	0	0.0	0	0	0	0	0.0	0	0	L	3-35
2018 T	OTALS	16-3		0	0.0	0	0	5	23	4.6	8	0	4-12	

+ - Overtime

GXG REGULAR SEASON STATISTICS	

													_	
				RUS	SHING				REC	EIVING				
DATE	OPPONENT	P/S	NO.	YDS.	AVG.	LG	TD	NO.	YDS.	AVG.	LG	TD	W/L	SCORE
09/10	Giants	Р	0	0	0.0	0	0	0	0	0.0	0	0	W	19-3
09/17	at Broncos	P	0	0	0.0	0	0	0	0	0.0	0	0	L	17-42
09/25	at Cardinals	P	0	0	0.0	0	0	0	0	0.0	0	0	W	28-17
10/01	Rams	P	0	0	0.0	0	0	0	0	0.0	0	0	L	30-35
10/08	Packers	S	0	0	0.0	0	0	2	10	5.0	6	0	L	31-35
10/22	at 49ers	P	0	0	0.0	0	0	0	0	0.0	0	0	W	40-10
10/29	at Washington	P	0	0	0.0	0	0	0	0	0.0	0	0	W	33-19
11/05	Chiefs	P	0	0	0.0	0	0	0	0	0.0	0	0	W	28-17
11/12	at Falcons	Р	0	0	0.0	0	0	1	1	1.0	1	0	L	7-27
11/19	Eagles	P	0	0	0.0	0	0	0	0	0.0	0	0	L	9-37
11/23	Chargers	S	0	0	0.0	0	0	0	0	0.0	0	0	L	6-28
11/30	Washington	P	0	0	0.0	0	0	0	0	0.0	0	0	W	38-14
12/10	at Giants	S	0	0	0.0	0	0	1	3	3.0	3	0	W	30-10
12/17	at Raiders	P	0	0	0.0	0	0	1	12	12.0	12	0	W	20-17
12/24	Seahawks	P	0	0	0.0	0	0	0	0	0.0	0	0	L	12-21
12/31	at Eagles	Р	0	0	0.0	0	0	0	0	0.0	0	0	W	6-0
2017 TC	DTALS	16-3	0	0	0.0	0	0	5	26	5.2	12	0	9-7	



LUKE STOCKER

} = } = [

Tight End

BIRTHDATE **07/17/88**

HEIGHT

WEIGHT 253 LBS NFL EXP.

9 YRS

ACQUIRED FA '19

HOMETOWN BEREA, KY.

TENNESSEE

FALCONS (2020)

- Contributed on offense and special teams in Weeks 1-2.
- » Recorded one reception for six yards vs. Chicago in Week 3.
- Contributed on offense and special teams vs. Green Bay in Week 4.
- » Had one reception for two yards vs. Carolina in Week 5.
- » Contributed on offense and special teams in Weeks 6-8.
- Started at tight end and recorded one reception for 12 yards vs. Denver in Week 9.

CAREER

- » Appeared in 15 games with eight starts in his first season with Atlanta and totaled eight receptions for 53 yards in 2019.
- » In 2018, saw action in all 16 games, making 11 starts, recording 15 catches for 165 yards and a season-high two touchdowns.
- In 2017, played in nine games with four starts with the Tampa Bay Buccanneers, recording three catches for 18 vards.
- Released by Tampa Bay on Nov. 28, 2017, later signed to the Tennessee Titans, going on to see action in three games with two starts at tight end, totaling one catch for 12 yards.
- » Played in 12 games with 10 starts in 2016 for Tampa Bay, tallying five receptions for 23 yards.
- In 2015, saw action in 14 games with 13 starts and recorded nine receptions for 61 yards and a touchdown.

- » Appeared in 13 games with seven starts in 2014, marking three receptions for 22 yards.
- Saw action in the first two games of the season before being placed on injured reserve in 2013.
- For the first time in his career, played in all 16 games, making 11 starts, posting career highs with 16 receptions for 165 yards and one touchdown.
- » During rookie campaign, played in 14 games with nine starts, recording 12 receptions for 92 yards.

COLLEGE

- Started in 38 of 52 games at Tennessee, including his last 38 games, recording 85 receptions for 956 yards and eight touchdowns.
- » Named team captain as a senior and finished the season by marking 39 receptions for 417 yards and two touchdowns.
- Named 2010 Mackey Award Semifinalist, All-SEC secondteam by Phil Steele and was selected for the 2011 Senior Bowl

PERSONAL

- » Attended Madison Southern High School (Berea, Ky.), where he was an honor student and three-year starter for head coach Dough Carter.
- » As a senior, caught 36 passes for 560 yards and five touchdowns on offense, while tallying 48 tackles on the defensive line, including 21 tackles for loss and 14 sacks.
- » Also a standout basketball player, averaging 17 points as a junior forward, making All-District and All-Region.

TRANSACTIONS

- » Selected by the Tampa Bay Buccaneers in the fourth round (104th overall) of the 2011 NFL Draft.
- » Cut by Tampa Bay on November 28, 2017.
- Signed by the Tennessee Titans on December 4, 2019.
- » Signed by the Atlanta Falcons as a free agent on March 14, 2019.

REG	ULAR :	SEASC	IN COMP.	ARISON: I	RECEIVIN	3 - NEW	ORLEAN	S SAINTS	
DATE OPP	W/L	GP/GS	REC	YDS.	AVG.	TD	LG	TGTS	YAC
10/21/12 TB vs. NO	L	Р	1	33	33.0	0	33	1	18
12/16/12 TB @ NO	L	S	3	23	7.7	0	15	3	14
12/24/16 TB @ NO	L	S	0	0	0	0	0	1	0
11/5/17 TB @ NO	L	S	2	13	6.5	1	8t	2	13
TOTALS	0/4	4/3	6	69	11.5	1	8T	7	45

LUKE STOCKER'S NFL REGULAR SEASON RUSHING/RECEIVING STATISTICS

					RECI	EIVING			RUSHING						
DATE	TEAM	GP	GS	NO.	YDS.	AVG.	LG	TD	NO.	YDS.	AVG.	LG	TD		
2020	Falcons	9	7	3	20	6.7	12	0	0	0	0.0	0	0		
2019	Falcons	15	8	8	53	6.6	18	0	0	0	0.0	0	0		
2018	Titans	16	11	15	165	11.0	31	2	1	0	0.0	0	0		
2017	Titans	3	2	1	12	12.0	12	0	0	0	0.0	0	0		
				\	Vent from	Tampa Bay	to Tenne	essee.							
2017	Buccaneers	9	4	3	18	6.0	8t	1	0	0	0.0	0	0		
2017	TOTAL	12	6	4	30	7.5	12	1	0	0	0.0	0	0		
2016	Buccaneers	12	10	5	23	4.6	11	0	0	0	0.0	0	0		
2015	Buccaneers	14	13	9	61	6.8	14	1	0	0	0.0	0	0		
2014	Buccaneers	13	7	7	41	5.9	11	0	0	0	0.0	0	0		
2013	Buccaneers	2	2	0	0	0.0	0	0	0	0	0.0	0	0		
2012	Buccaneers	16	11	16	165	10.3	33	1	0	0	0.0	0	0		
2011	Buccaneers	14	9	12	92	7.7	24	0	0	0	0.0	0	0		
NFL TO	TALS	123	84	79	650	8.2	33	5	1	0	0.0	0	0		

LUKE STOCKER'S NFL POSTSEASON RUSHING/RECEIVING STATISTICS

					RE	CEIVING				R	USHING		
DATE	TEAM	GP	GS	NO.	YDS.	AVG.	LG	TD	NO.	YDS.	AVG.	LG	TD
2017	Titans	2	0	0	0	0.0	0	0	0	0	0.0	0	0
NFL TO	OTALS	2	0	0	0	0.0	0	0	0	0	0.0	0	0

LUKE STOCKER'S NFL REGULAR SEASON RETURN STATISTICS

			KICKOFF	RETURNS		PUNT RETURNS							
DATE	TEAM	RET.	YDS.	AVG.	LG	TD	NO.	FC	YDS.	AVG.	LG	TD	
2020	Falcons	0	0	0.0	0	0	0	0	0	0.0	0	0	
2019	Falcons	0	0	0.0	0	0	0	0	0	0.0	0	0	
2018	Titans	0	0	0.0	0	0	0	0	0	0.0	0	0	
2017	Titans	0	0	0.0	0	0	0	0	0	0.0	0	0	
				Went from	n Tampa	Bay to Te	nnessee.						
2017	Buccaneers	0	0	0.0	0	0	0	0	0	0.0	0	0	
2017	TOTAL	0	0	0.0	0	0	0	0	0	0.0	0	0	
2016	Buccaneers	0	0	0.0	0	0	0	0	0	0.0	0	0	
2015	Buccaneers	0	0	0.0	0	0	0	0	0	0.0	0	0	
2014	Buccaneers	0	0	0.0	0	0	0	0	0	0.0	0	0	
2013	Buccaneers	0	0	0.0	0	0	0	0	0	0.0	0	0	
2012	Buccaneers	0	0	0.0	0	0	0	0	0	0.0	0	0	
2011	Buccaneers	0	0	0.0	0	0	0	0	0	0.0	0	0	
NFL TC	TALS	0	0	0.0	0	0	0	0	0	0.0	0	0	

LUKE STOCKER'S NFL POSTSEASON RETURN STATISTICS

		KICKOF	F RETURNS					PUNT RETU	JRNS		
DATE TEAM	RET.	YDS.	AVG.	LG	TD	NO.	FC	YDS.	AVG.	LG	TD
2017 Titans	0	0	0.0	0	0	0	0	0	0.0	0	0
NELTOTALS 0 0 00 0						0	0	0	0.0	0	0

LUKE STOCKER'S SINGLE-GAME HIGHS: RUSHING/RECEIVING

Rush Attempts 1 at Houston Texans, Nov 26, 2018
Receptions 3 at Indianapolis Colts, Sep 22, 2019

3 at St. Louis Rams, Dec 17, 2015

...4 more at 3.

Receiving Yards 50 at Atlanta Falcons, Dec 30, 2012 37 at Miami Dolphins, Sep 09, 2018

33 vs. New Orleans Saints, Oct 21, 2012 ...1 more at 33.

Longest Receptions 33 vs. New Orleans Saints, Oct 21, 2012 31 at Miami Dolphins. Sep 09, 2018

Receiving TDs

26 at Atlanta Falcons, Dec 30, 2012 1 vs. Indianapolis Colts, Dec 30, 2018 1 at Los Angeles Chargers, Oct 21, 2018 ...3 more at 1. All-purpose vards

50 at Atlanta Falcons, Dec 30, 2012 37 at Miami Dolphins, Sep 09, 2018 33 vs. New Orleans Saints, Oct 21, 2012

...1 more at 33.

Special Teams Tackles 1 at Dallas Cowboys, Sep 20, 2020

1 at Houston Texans, Oct 06, 2019

...5 more at 1.

Miscellaneous Tackles 2 at Detroit Lions, Dec 07, 2014

1 vs. Jacksonville Jaguars, Dec 22, 2019 1 at Indianapolis Colts, Sep 22, 2019

...6 more at 1.

Most TDs 1 vs. Indianapolis Colts, Dec 30, 2018 1 at Los Angeles Chargers, Oct 21, 2018

...3 more at 1.

LUKE STOCKER'S 2020 GXG REGULAR SEASON STATISTICS (FALCONS)

RECEIVING RUSHING RUSHING		SCORE
09/13 Seahawks P 0 0 0.0 0		SCORE
09/20 at Cowboys P 0 0 0.0 0	- 1	
09/27 Bears S 1 6 6.0 6 0 0 0 0.0 0 0 10/05 at Packers S 0 0 0.0 0 </td <td>L</td> <td>25-38</td>	L	25-38
$\begin{array}{cccccccccccccccccccccccccccccccccccc$	L	39-40
10/11 Panthers S 1 2 2.0 2 0 0 0 0.0 0 0	L	26-30
•	L	16-30
10/18 at Vikings S 0 0 0.0 0 0 0 0.0 0	L	16-23
	W	40-23
10/25 Lions S 0 0 0.0 0 0 0 0 0.0 0 0	L	22-23
10/29 at Panthers S 0 0 0.0 0 0 0 0 0.0 0 0	W	25-17
11/08 Broncos S 1 12 12.0 12 0 0 0 0.0 0	W	34-27
2020 TOTALS 9-7 3 20 6.7 12 0 0 0 0.0 0 0	3-6	

LUKE STOCKER'S 2019 GXG REGULAR SEASON STATISTICS (FALCONS)

				RECI	EIVING			RUSHING						
DATE	OPPONENT	P/S	NO.	YDS.	AVG.	LG	TD	NO.	YDS.	AVG.	LG	TD	W/L	SCORE
09/08	at Vikings	S	0	0	0.0	0	0	0	0	0.0	0	0	L	12-28
09/15	Eagles	S	1	4	4.0	4	0	0	0	0.0	0	0	W	24-20
09/22	at Colts	S	3	12	4.0	5	0	0	0	0.0	0	0	L	24-27
09/29	Titans	Р	0	0	0.0	0	0	0	0	0.0	0	0	L	10-24
10/06	at Texans	Р	0	0	0.0	0	0	0	0	0.0	0	0	L	32-53
10/13	at Cardinals	Р	1	0	0.0	0	0	0	0	0.0	0	0	L	33-34
10/20	Rams	Р	0	0	0.0	0	0	0	0	0.0	0	0	L	10-37
10/27	Seahawks	Р	1	18	18.0	18	0	0	0	0.0	0	0	L	20-27
11/10	at Saints	S	0	0	0.0	0	0	0	0	0.0	0	0	W	26-9
11/17	at Panthers	S	0	0	0.0	0	0	0	0	0.0	0	0	W	29-3
11/24	Buccaneers	Р	0	0	0.0	0	0	0	0	0.0	0	0	L	22-35
11/28	Saints						INACT	IVE					L	18-26
12/08	Panthers	S	0	0	0.0	0	0	0	0	0.0	0	0	W	40-20
12/15	at 49ers	S	1	9	9.0	9	0	0	0	0.0	0	0	W	29-22
12/22	Jaguars	S	0	0	0.0	0	0	0	0	0.0	0	0	W	24-12
12/29	at Buccaneers	Р	1	10	10.0	10	0	0	0	0.0	0	0	W	28-22+
2019 To		15-8	8	53	6.6	18	0	0	0	0.0	0	0	7-9	

^{+ -} Overtime

LUKE STOCKER'S 2018 GXG REGULAR SEASON STATISTICS (TITANS)

				RECI	EIVING				RUS	HING				
DATE	OPPONENT	P/S	NO.	YDS.	AVG.	LG	TD	NO.	YDS.	AVG.	LG	TD	W/L	SCORE
09/09	at Dolphins	Р	2	37	18.5	31	0	0	0	0.0	0	0	L	20-27
09/16	Texans	S	2	15	7.5	11	0	0	0	0.0	0	0	W	20-17
09/23	at Jaguars	S	1	11	11.0	11	0	0	0	0.0	0	0	W	9-6
09/30	Eagles	S	0	0	0.0	0	0	0	0	0.0	0	0	W	26-23+
10/07	at Bills	S	0	0	0.0	0	0	0	0	0.0	0	0	L	12-13
10/14	Ravens	S	0	0	0.0	0	0	0	0	0.0	0	0	L	0-21
10/21	at Chargers	S	2	11	5.5	10	1	0	0	0.0	0	0	L	19-20
11/05	at Cowboys	Р	1	5	5.0	5	0	0	0	0.0	0	0	W	28-14
11/11	Patriots	Р	0	0	0.0	0	0	0	0	0.0	0	0	W	34-10
11/18	at Colts	Р	2	16	8.0	11	0	0	0	0.0	0	0	L	10-38
11/26	at Texans	S	1	14	14.0	14	0	1	0	0.0	0	0	L	17-34
12/02	Jets	S	0	0	0.0	0	0	0	0	0.0	0	0	W	26-22
12/06	Jaguars	Р	1	7	7.0	7	0	0	0	0.0	0	0	W	30-9
12/16	at Giants	S	2	27	13.5	15	0	0	0	0.0	0	0	W	17-0
12/22	Washington	S	0	0	0.0	0	0	0	0	0.0	0	0	W	25-16
12/30	Colts	S	1	22	22.0	22t	1	0	0	0.0	0	0	L	17-33
2018 T	OTALS	16-11	15	165	11.0	31	2	1	0	0.0	0	0	9-7	

+ - Overtime

LU	KE STOCK	(ER'S	2017 G	XG RE	GULAR	SEAS	ON S	STATIS	TICS ((BUCC	ANEE	RS/1	ПТА	NS)
				REC	EIVING				RUS	HING				
DATE	OPPONENT	P/S	NO.	YDS.	AVG.	LG	TD	NO.	YDS.	AVG.	LG	TD	W/L	SCORE
11/19	at Dolphins					ON	INACTI	VE LIST					W	30-20
09/17	Bears	S	0	0	0.0	0	0	0	0	0.0	0	0	W	29-7
09/24	at Vikings	Р	0	0	0.0	0	0	0	0	0.0	0	0	L	17-34
10/01	Giants	S	0	0	0.0	0	0	0	0	0.0	0	0	W	25-23
10/05	Patriots	Р	0	0	0.0	0	0	0	0	0.0	0	0	L	14-19
10/15	at Cardinals	P	1	5	5.0	5	0	0	0	0.0	0	0	L	33-38
10/22	at Bills	Р	0	0	0.0	0	0	0	0	0.0	0	0	L	27-30
10/29	Panthers	P	0	0	0.0	0	0	0	0	0.0	0	0	L	3-17
11/05	at Saints	S	2	13	6.5	8t	1	0	0	0.0	0	0	L	10-30
11/12	Jets	S	0	0	0.0	0	0	0	0	0.0	0	0	W	15-10
11/26	at Falcons						INACT	IVE					L	20-34
12/03	at Packers					D	ID NOT	PLAY					L	20-26+
					W	ent from	Buccan	eers to Ti	tans.					
12/10	at Cardinals						INACT	IVE					L	7-12
12/17	at 49ers	Р	0	0	0.0	0	0	0	0	0.0	0	0	L	23-25
12/24	Rams	S	0	0	0.0	0	0	0	0	0.0	0	0	L	23-27

2017 TOTALS + - Overtime

12/31 Jaguars

S

1 12

	LU	KE ST	OCKER	S 201	7 GXG	POS1	SEA	SON S	TATIS	rics (1	ITAN	S)		
				REC	EIVING				RU	SHING				
DATE	OPPONENT	P/S	NO.	YDS.	AVG.	LG	TD	NO.	YDS.	AVG.	LG	TD	W/L	SCORE
01/06	at Chiefs	Р	0	0	0.0	0	0	0	0	0.0	0	0	W	22-21
01/13	at Patriots	Р	0	0	0.0	0	0	0	0	0.0	0	0	L	14-35
2017 TC	DTALS	2-0	0	0	0.0	0	0	0	0	0.0	0	0	1-1	

12

12.0

0

0 0

0.0

0.0

0

0 W 15-10

0 5-11



FALCONS (2020)

- » Recorded six total tackles (five solo) in NFL debut vs. Seattle in Week 1.
- Tallied five total tackles (four solo) and one quarterback hit vs. Dallas in Week 2.
- » Registered three solo tackles vs. Carolina in Week 5.
- » Finished with a career-high seven total tackles (six solo), one tackle for loss and his first-career interception vs. Minnesota in Week 6.
- » Notched four total tackles (one solo) vs. Detroit in Week 7.
- » Recorded five total tackles (four solo) vs. Carolina in Week 8.
- » Registered five total tackles (two solo) and one pass

COLLEGE

» Played in 44 games with 30 starts.

defensed vs. Denver in Week 9.

- » Recorded 107 career tackles (3.5 for loss), 29 pass breakups, six interceptions (returned for a total of 160 yards including a 44-yard touchdown) and two forced fumbles in his three-year career.
- » First-team All-ACC selection (2019), Third-team All-ACC (2018).

PERSONAL

- » Attended Westlake High School in Atlanta, Georgia.
- » Studied Sociology.

TRANSACTIONS

» Selected by the Atlanta Falcons in the first round (16th overall) of the 2020 NFL Draft on April 23, 2020.



FALCONS (2020)

- Contributed on defense and special teams vs. Seattle in Week 1.
- Notched three solo tackles and two special teams tackles vs. Dallas in Week 2
- » Had two total tackles (one solo), one quarterback hit and one special teams tackle vs. Chicago in Week 3.
- » Contributed on defense and special teams vs. Green Bay in Week 4.
- » Recorded one solo tackle vs. Carolina in Week 5.
- Finished with one pass defensed and one fumble recovery vs. Minnesota in Week 6. Tipped a pass at the line of scrimmage that resulted in the team's third interception of the first half.
- » Matched his career high with two special teams tackles vs. Detroit in Week 7.
- » Notched two solo tackles vs. Carolina in Week 8.
- » Recorded two total tackles (one solo) and two quarterback hits on defense and tallied two special teams tackles vs. Denver in Week 9.

CAREER

» Played in eight games with one start and recorded 14

tackles (eight solo) and one quarterback hit in 2019.

» Spent the 2018 season on the Falcons practice squad.

COLLEGE

- Played 48 career games and started his final 22 games on the defensive line for UCLA. Totals include 137 tackles (93 solo), 18 tackles for loss, 12.5 sacks and four fumble recoveries.
- » His senior year, started all 13 games posting career-bests in tackles, tackles for loss and sacks. Named honorable mention All-Pac 12 selection.

PERSONAL

- Was the 11n best prospect in the state of California after totaling 108 tackles, 12 sacks, two forced fumbles and three fumble recoveries as a senior at St. John Bosco High School (Corona, Calif.). Led the team to an undefeated season and the Open Division Bowl Game title.
- » Also played volleyball and won two league titles.
- Son of Max and Josie Tuioti-Mariner. Full name is Jacob Siaosiselaginato Tuioti-Mariner.
- » His cousin, Pisa Tinoisamaoa, has played in the NFL.
- » Majored in Political Science. Pronunciation: two-ee-oh-tee

IN THE COMMUNITY

Giving Back

- >> Last year, Tuioti-Mariner participated in a police ride-along in Atlanta where players were paired with a police officer to get a look at the life of an officer on duty.
- » Tuioti-Mariner also visited the Atlanta Youth Detention Center and engaged in small-group conversations regarding respect, perseverance and translating teamwork attributes on the field into society with 15 teens/young adults currently serving time.
- » As part of the Falcons' Hometown Huddle, Tuioti-Mariner visited patients with neuromuscular conditions such as spinal cord and brain injuries at the Shepherd Center.
- » Prior to a Week 7 game against the Cardinals in 2019, Tuioti-Mariner and a group of teammates visited Luke Air Force Base in Arizona where players participated in military simulations on base and took part in a meet and greet with service members.

TRANSACTIONS

- » Signed by the Atlanta Falcons as a college free agent following the 2018 NFL Draft.
- Signed to the Falcons practice squad on September 2, 2018. Waived on September 11, 2018.
- » Signed back to the Falcons practice squad on September 19, 2018.
- » Signed by the Falcons to reserve/futures contract on December 31, 2018.

JACOB TUIOTI-MARINER'S NFL REGULAR SEASON DEFENSIVE STATISTICS

							T.	ACKLI	ES			IN	ITERC	EPT	ION:	5	FL	JMB	LES			ST			MI:	SC
DATE	TEAM	GP	GS	ΤK	S	Α	TFL	YDS	SK	YDS	QBH	NO	YDS	LG	TD	PD	FF	FR	YDS	ΤK	S	Α	FF	FR	S	Α
2020	Falcons	9	0	9	8	1	0	0	0.0	0.0	3	0	0	0	0	1	0	0	0	8	7	1	0	1	0	0
2019	Falcons	8	1	14	8	6	1	1	0.0	0.0	1	0	0	0	0	0	1	0	0	0	0	0	0	0	0	0
2018	Falcons	0	0	0	0	0	0	0	0.0	0.0	0	0	0	0	0	0	0	0	0	0	0	0	0	0	0	0
NFL TO	OTALS	17	1	23	16	7	1	1	0.0	0.0	4	0	0	0	0	1	1	0	0	8	7	1	0	1	0	0

JACOB TUIOTI-MARINER'S SINGLE-GAME HIGHS: DEFENSIVE

Total Tackles 4 at San Francisco 49ers, Dec 15, 2019

Passes Defensed 1 at Minnesota Vikings, Oct 18, 2020

Forced Fumbles 1 at Tampa Bay Buccaneers, Dec 29, 2019

3 vs. Jacksonville Jaguars, Dec 22, 2019

3 at Tampa Bay Buccaneers, Dec 29, 2019 Special Teams Tackles ...1 more at 3.

Tackles For Loss

1 at Tampa Bay Buccaneers, Dec 29, 2019 3 vs. Denver Broncos, Nov 08, 2020 2 vs. Detroit Lions, Oct 25, 2020

2 at Dallas Cowboys, Sep 20, 2020

Special Teams Fumble Recoveries 1 at Minnesota Vikings, Oct 18, 2020

JACOB TUIOTI-MARINER'S 2020 GXG REGULAR SEASON STATISTICS (FALCONS)

					ΤA	ACKL	ES			INT	TERCI	PTI	ONS	5	FU	MB	LES		ST			MIS	SC		
DATE	OPPONENT	P/S	TK S	Α :	SK `	YDS	TFL	YDS	QBH	NO	YDS	LG	TD	PD	FF	FR	YDS	ΤK	S A	FF	FR	S	Α	W/L	SCORE
09/13	Seahawks	Р	0 0	0 0	0.0	0.0	0	0	0	0	0	0	0	0	0	0	0	0	0 0	0	0	0	0	L	25-38
09/20	at Cowboys	Р	2 2	0 0	0.0	0.0	0	0	0	0	0	0	0	0	0	0	0	2	2 0	0	0	0	0	L	39-40
09/27	Bears	Р	2 2	0 0	0.0	0.0	0	0	1	0	0	0	0	0	0	0	0	- 1	1 0	0	0	0	0	L	26-30
10/05	at Packers	Р	0 0	0 0	0.0	0.0	0	0	0	0	0	0	0	0	0	0	0	0	0 0	0	0	0	0	L	16-30
10/11	Panthers	Р	1 1	0 0	0.0	0.0	0	0	0	0	0	0	0	0	0	0	0	0	0 0	0	0	0	0	L	16-23
10/18	at Vikings	Р	0 0	0 0	0.0	0.0	0	0	0	0	0	0	0	1	0	0	0	0	0 0	0	1	0	0	W	40-23
10/25	Lions	Р	0 0	0 0	0.0	0.0	0	0	0	0	0	0	0	0	0	0	0	2	2 0	0	0	0	0	L	22-23
10/29	at Panthers	Р	2 2	0 0	0.0	0.0	0	0	0	0	0	0	0	0	0	0	0	0	0 0	0	0	0	0	W	25-17
11/08	Broncos	Р	2 1	1 0	0.0	0.0	0	0	2	0	0	0	0	0	0	0	0	3	2 1	0	0	0	0	W	34-27
2020 T	OTALS	9-0	9 8	1 0	0.0	0.0	0	0	3	0	0	0	0	1	0	0	0	8	7 1	0	1	0	0	3-6	

JACOB TUIOTI-MARINER'S 2019 GXG REGULAR SEASON STATISTICS (FALCONS)

TACKLES INTERCEPTIONS FUMBLES ST MISC


					CILL							0145		. 0	IVIDEL	_	-	4			14113	_		
DATE	OPPONENT	P/S	TK S A	SK	YDS 1	FL \	/DS Q	ВН	NO Y	DS	LG	TD I	PD	FF	FR Y	OS	TK S	A F	FF	₹R	S	Α	W/L	SCORE
09/08	at Vikings								DID	NC	T P	LAY											L	12-28
09/15	Eagles								PRAC	CTIC	E SC	QUA	D										W	24-20
09/22	at Colts								PRAC	TIC	E SC	QUA	D										L	24-27
09/29	Titans								PRAC	CTIC	E SC	QUA	D										L	10-24
10/06	at Texans								PRAC	CTIC	E SC	QUA	D										L	32-53
10/13	at Cardinals								PRAC	CTIC	E SC	QUA	D										L	33-34
10/20	Rams								PRAC	CTIC	E SC	QUA	D										L	10-37
10/27	Seahawks								PRAC	TIC	E SC	QUA	D										L	20-27
11/10	at Saints	P	000	0.0	0.0	0	0	0	0	0	0	0	0	0	0	0	0 0	0	0	0	0	0	W	26-9
11/17	at Panthers	P	1 1 0	0.0	0.0	0	0	1	0	0	0	0	0	0	0	0	0 0	0	0	0	0	0	W	29-3
11/24	Buccaneers	Р	3 2 1	0.0	0.0	0	0	0	0	0	0	0	0	0	0	0	0 0	0	0	0	0	0	L	22-35
11/28	Saints	P	000	0.0	0.0	0	0	0	0	0	0	0	0	0	0	0	0 0	0	0	0	0	0	L	18-26
12/08	Panthers	P	000	0.0	0.0	0	0	0	0	0	0	0	0	0	0	0	0 0	0	0	0	0	0	W	40-20
12/15	at 49ers	P	4 1 3	0.0	0.0	0	0	0	0	0	0	0	0	0	0	0	0 0	0	0	0	0	0	W	29-22
12/22	Jaguars	P	3 1 2	0.0	0.0	0	0	0	0	0	0	0	0	0	0	0	0 0	0	0	0	0	0	W	24-12
12/29	at Buccaneers	S	3 3 0	0.0	0.0	1	1	0	0	0	0	0	0	1	0	0	0 0	0	0	0	0	0	W	28-22+
2019 T	OTALS	8-1	14 8 6	0.0	0.0	1	1	1	0	0	0	0	0	1	0	0	0 0	0	0	0	0	0	7-9	

^{+ -} Overtime

JACOB TUIOTI-MARINER'S 2018 GXG REGULAR SEASON STATISTICS (FALCONS) TACKLES INTERCEPTIONS FLIMBLES ST MISC

				IACKLI	ED		INTERCE	r HONS	FUIVIBLE	.3	31	IVIISC		
DATE	OPPONENT	P/S	TK S A	SK YDS	TFL Y	DS QBH	NO YDS I	.G TD PD	FF FR Y	DS TK	S A FF FR	S A	W/L	SCORE
09/06	at Eagles						PRACTIC	SQUAD					L	12-18
09/23	Saints						PRACTIC	SQUAD					L	37-43+
09/30	Bengals						PRACTIC	SQUAD					L	36-37
10/07	at Steelers						PRACTIC	SQUAD					L	17-41
10/14	Buccaneers						PRACTIC	SQUAD					W	34-29
10/22	Giants						PRACTIC	SQUAD					W	23-20
11/04	at Washington						PRACTIC	SQUAD					W	38-14
11/11	at Browns						PRACTIC	SQUAD					L	16-28
11/18	Cowboys						PRACTIC	SQUAD					L	19-22
11/22	at Saints						PRACTIC	SQUAD					L	17-31
12/02	Ravens						PRACTIC	SQUAD					L	16-26
12/09	at Packers						PRACTIC	SQUAD					L	20-34
12/16	Cardinals						PRACTIC	SQUAD					W	40-14
12/23	at Panthers						PRACTIC	SQUAD					W	24-10
12/30	at Buccaneers						PRACTIC	SQUAD					W	34-32
2018 T	OTALS		000	0.0 0.0	0	0 0	0 0	0 0 0	0 0	0 0	0 0 0 C	0 0	6-9	

+ - Overtime



FALCONS (2020)

- Contributed on defense and special teams and notched three total tackles (one solo) in his NFL debut vs. Seattle in Week 1.
- Tallied seven total tackles (four solo) on defense vs. Dallas in Week 2.
- Made first-career start and notched a team-high eight total tackles (six solo), one tackle for loss, one quarterback hit and one forced fumble vs. Chicago in Week 3.
- » Recorded two solo tackles vs. Green Bay in Week 4.
- » Notched one total tackle vs. Carolina in Week 5.
- » Totaled one tackle and one quarterback hit vs. Minnesota in Week 6.
- » Tallied three total tackles (two solo) vs. Detroit in Week 7.
- Contributed on defense and special teams vs. Carolina in

Week 8.

» Notched one solo tackle on defense and two special teams tackles vs. Denver in Week 9.

COLLEGE

- » Played in 26 games and recorded 183 tackles (94 solo), 23 tackles for loss, 7.0 sacks, three forced fumbles, three fumble recoveries, eight quarterback hits, one interception and two blocked kicks.
- First team All-Mountain West linebacker (2019), All-Mountain West First-Team selection (2018).

PERSONAL

- Attended Vacaville High School in Vacaville, CA where he was a three-sport athlete (football, basketball, track & field).
- » Has a twin brother, Malyk Walker.

TRANSACTIONS

» Selected by the Atlanta Falcons in the fourth round (119th overall) of the 2020 NFL Draft.

MYKAL WALKER'S NFL REGULAR SEASON DEFENSIVE STATISTICS TACKLES INTERCEPTIONS FUMBLES ST

							1.0	MCKLI				111	A I FILC	LFI	IOIV.	3	10	שועונ	LLJ			21			IVII	20
DATE	TEAM	GP	GS	ΤK	S	Α	TFL	YDS	SK	YDS	QBH	NO	YDS	LG	TD	PD	FF	FR	YDS	TK	S	Α	FF	FR	S	Α
2020	Falcons	9	3	25	15	10	1	0	0.0	0.0	2	0	0	0	0	0	1	0	0	2	2	0	0	0	0	0
NFL TO	TALS	9	3	25	15	10		0	0.0	0.0	2	0	0	0	0	0	1	0	0	2	2	0	0	0	0	0

MYKAL WALKER'S SINGLE-GAME HIGHS: DEFENSIVE

Total Tackles 8 vs. Chicago Bears, Sep 27, 2020 6 at Dallas Cowboys, Sep 20, 2020

3 vs. Detroit Lions, Oct 25, 2020

Forced Fumbles 1 vs. Chicago Bears, Sep 27, 2020

Tackles For Loss 1 vs. Chicago Bears, Sep 27, 2020 Special Teams Tackles 2 vs. Denver Broncos, Nov 08, 2020

MYKAL WALKER'S 2020 GXG REGULAR SEASON STATISTICS (FALCONS) INTERCEPTIONS FUMBLES TACKLES MISC ST DATE OPPONENT P/S TK S A SK YDS TFL YDS QBH NO YDS LG TD PD FF FR YDS TK S A FF FR S A W/L SCORE P 3 1 2 0.0 0.0 0 0 0 0 0 0 0 0 0 0 0 0 0 0 L 09/13 Seahawks 0 0 25-38 09/20 at Cowboys 6 3 3 0.0 0.0 0 0 0 0 0 0000000 Ω Ω Ω 0 0 0 - 1 39-40 8 6 2 0.0 0.0 1 09/27 Bears S 0 0 1 0 0 000000 26-30 0 1 0 0 0 L 10/05 at Packers S 2 2 0 0.0 0.0 Λ Λ 0 Ω 0 0 0 0 0 0 Λ 0000000 16-30 1 10/11 Panthers Р 1 0 1 0.0 0.0 0 0 0 0000000 0 0 0 0 0 0 0 0 16-23 L 10/18 at Vikings S 1 0 1 0.0 0.0 Ω 0 1 Ο 0 0 0 0 0 0 0 0000000 W 40-23 10/25 Lions Р 3 2 1 0.0 0.0 0 0 0 0 0 0 0 0 0 0 0 0000000 L 22-23 10/29 at Panthers Р 0 0 0 0.0 0.0 0 0 0 0 0 0 0 0 0 0 0 0000000 25-17 11/08 Broncos Р 1 1 0 0.0 0.0 0 0 0 0 0 0 0 0 0 0 0 2200000 W 34-27 2020 TOTALS 9-3 25 15 10 0.0 0.0 0 0 0 0 1 0 0 22000003-6



FALCONS (2020)

- » Inactive Week 2 vs. Dallas
- Contributed on offense and special teams vs. Chicago in Week 3.
- » Inactive Weeks 4-9.

CAREER

- Through four seasons, has seen action in 43 games with 24 starts at both right and left tackle, and right guard.
- » Appeared in two games for the Falcons in 2019.
- In 2017, played in all 16 games for the second consecutive season with 11 starts at left tackle (four) and right tackled (seven).
- » Played all 16 games in 2016 with eight starts seeing action at three different positions, left and right tackle and right guard.

COLLEGE

- » Played in 28 games (24 starts) in four seasons at Boston College.
- Started all 12 games at right tackle as a senior, helping the Eagles average 269.3 passing yards per game.
- » Started every game at left tackle during his junior season.

PERSONAL

- » Attended Brashear (Pittsburgh, PA) High School where he played offensive tackle and defensive end.
- A two-time all-city selection and part of a team that won consecutive city league titles.
- » Had 70 tackles and seven sacks as a senior.
- » Also played basketball, volleyball and track and field.

TRANSACTIONS

- » Signed by the Oakland Raiders as an undrafted free agent on April 29, 2013.
- Signed to the Dallas Cowboys practice squad on November 13, 2013.
- » Signed to the Indianapolis Colts practice squad on November 24, 2015.
- » Signed by the Arizona Cardinals on December 1, 2015. Re-signed with the Cardinals on April 3, 2018.
- » Signed by the Atlanta Falcons on April 16, 2019; released on August 31, 2019.
- » Signed by the Atlanta Falcons on September 9, 2019; released on October 12, 2019; signed on October 15, 2019.
- » Signed by the Atlanta Falcons on December 2, 2019.
- » Re-signed by the Atlanta Falcons on March 4, 2020.
- » Released by the Falcons on Sept. 6, 2020.
- » Signed to the Falcons practice squad on Sept. 7.
- » Signed to the Falcons active roster on Sept. 15.

		JOI	IN W	ETZEL'S NFL REGULAR SEASON STATISTICS
DATE	TEAM	GP	GS	
2020	Falcons	1	0	
2019	Falcons	2	0	
2018	Cardinals	8	5	
2017	Cardinals	16	11	
2016	Cardinals	16	8	
NEL TO	TAIS	43	24	

	JOHN	WETZ	ZEL'S 2020 GXG REGULAR SEASON STATISTICS (FALCON	5)	
DATE	OPPONENT	P/S		W/L	SCORE
09/13	Seahawks		PRACTICE SQUAD	L	25-38
09/20	at Cowboys		ON INACTIVE LIST	L	39-40
09/27	Bears	Р		L	26-30
10/05	at Packers		ON INACTIVE LIST	L	16-30
10/11	Panthers		INACTIVE	L	16-23
10/18	at Vikings		ON INACTIVE LIST	W	40-23
10/25	Lions		ON INACTIVE LIST	L	22-23
10/29	at Panthers		INACTIVE	W	25-17
11/08	Broncos		ON INACTIVE LIST	W	34-27
2020 T	OTALS	1-0		3-6	

	JOHN	WETZ	ZEL'S 2019 GXG REGULAR SEASON STATISTICS (FALCONS	i)	
DATE	OPPONENT	P/S		W/L	SCORE
09/08	at Vikings		DID NOT PLAY	L	12-28
09/15	Eagles		INACTIVE	W	24-20
09/22	at Colts		DID NOT PLAY	L	24-27
09/29	Titans		INACTIVE	L	10-24
10/06	at Texans		DID NOT PLAY	L	32-53
10/13	at Cardinals		DID NOT PLAY	L	33-34
10/20	Rams		INACTIVE	L	10-37
10/27	Seahawks		DID NOT PLAY	L	20-27
12/08	Panthers	P		W	40-20
12/15	at 49ers	Р		W	29-22
12/22	Jaguars		INACTIVE	W	24-12
12/29	at Buccaneers		ON INACTIVE LIST	W	28-22+
2019 T	OTALS	2-0		5-7	

+ - Overtime

	JOHN	WETZI	EL'S 2018 GXG REGULAR SEASON STATISTICS (CARDINAI	.S)	
DATE	OPPONENT	P/S		W/L	SCORE
09/09	Washington	Р		L	6-24
09/16	at Rams	S		L	0-34
09/23	Bears	S		L	14-16
09/30	Seahawks	S		L	17-20
10/07	at 49ers	Р		W	28-18
10/14	at Vikings	Р		L	17-27
10/18	Broncos	S		L	10-45
10/28	49ers	S		W	18-15
11/11	at Chiefs		DID NOT PLAY	L	14-26
2018 T	OTALS	8-5		2-7	

	JOHN	WETZI	EL'S 2017	GXG	REGU	LAR :	SEASC	DN S	TATIS	TICS	(CARD	INAL	S)	
DATE C	OPPONENT	P/S											W/L	SCORE
09/10 a	at Lions	Р											L	23-35
09/17 a	at Colts	S											W	16-13+
09/25	Cowboys	S											L	17-28
10/01 4	19ers	S											W	18-15+
10/08 a	at Eagles	S											L	7-34
10/15 B	Buccaneers	P											W	38-33
10/22 a	at Rams	Р											L	0-33
11/05 a	at 49ers	Р											W	20-10
11/09 S	Seahawks	Р											L	16-22
11/19 a	at Texans	S											L	21-31
11/26 J	aguars	S											W	27-24
12/03 R	Rams	S											L	16-32
12/10 T	Γitans	S											W	12-7
12/17 a	at Washington	n S											L	15-20
12/24	Giants	S											W	23-0
12/31 a	at Seahawks	S											W	26-24
2017 TOT	TALS	16-11											8-8	
+ - Overtim	ne		·											

+ - Overtime



BLIDI WREH-WILSON

Cornerback

BIRTHDATE 12/05/89 HEIGHT

WEIGHT 190 LBS NFL EXP.
7 YRS

ACQUIRED FA'20

HOMETOWN

MALDEN, MASS.

CONNECTICUT

FALCONS (2020)

- Contributed on defense and special teams in Week 1 vs. Seattle
- » Contributed on special teams in Week 2 vs. Dallas.
- » Notched his first interception as an Atlanta Falcon and had two passes defensed vs. Chicago in Week 3.
- » Contributed on defense vs. Green Bay in Week 4.
- Tallied one total tackle vs. Carolina in Week 5.
- » Contributed on special teams in Weeks 6-7.
- » Recorded four total tackles (three solo) and an interception on the final drive of the game vs. Carolina in Week 8.
- » Registered one total tackle vs. Denver in Week 9.

CAREER

- Has seen action in 69 games with 17 starts, recording 117 tackles (98 solo) while adding two tackles for loss, three interceptions, one forced fumble, 27 passes defensed and 11 special teams tackles.
- » Recorded 24 tackles (20 solo) and seven passes defensed in 14 games with one start in 2019.
- Saw action in three games in 2018, recording two solo tackles and adding two tackles on special teams.

- Made his first start as a Falcons in Week 13 against the Vikings in 2017, logging two tackles and one pass defense. Recorded three tackles (two solo) in eight games, making one start.
- » Played in one game with the Falcons in 2016,
- » In 2014, Wreh-Wilson started 11 games at cornerback and ranked second on the team with 10 passes defensed. He notched 57 tackles, an interception, and a quarterback pressure.
- As a rookie in 2013, Wreh-Wilson played in 13 games in a reserve role and contributed nine tackles, one tackle for loss, one pass defensed and one forced fumble. On special teams, he added five tackles and one forced fumble.

COLLEGE

- In four seasons at the University of Connecticut, Wreh-Wilson played in 46 games with 39 starts. He posted 181 total tackles, a half sack, three tackles for loss, eight interceptions, 27 passes defensed and a fumble recovery. He returned two of his interceptions for touchdowns.
- » Graduated in 2012 with a double major in economics and agricultural resource economics.

PERSONAL

» Attended General McClane (Edinboro, Pa.) High School, where he was an honorable mention All-State pick as a senior - his only season playing high school football. Also named All-District and All-Region in 2007. Named to the Meadville Tribune's Dream Team.

IN THE COMMUNITY

Giving Back

» Last year, Wreh-Wilson visited the Metro Reentry Facility in Atlanta, spending time with 30 current inmates serving time and also with alumni of the program who have been released from prison and are currently employed.

TRANSACTIONS

- » Selected by the Tennessee Titans in the third round (70th overall) of the 2013 NFL Draft.
- Signed by the Atlanta Falcons on November 29, 2016.
- Signed a one-year contract extension on February 22, 2019.
- » Re-signed by the Falcons on March 22, 2020.

REGULAR SEASON COMPARISON: DEFENSIVE - NEW ORLEANS SAINTS

			Т	ACKLES								N	MISC	
DATE OPP	W/L 0	SP/GS	TOT	SOLO	ASST	SACK	YDS.	INT	TFL	PD	QBH	TD	FF	FR
11/10/19 ATL @ NO	W	Р	4	3	1	0.0	0	0	0	0	0	0	0	0
TOTALS	1/0	1/0	4	3	1	0.0	0	0	0	0	0	0	0	0

2020	Falcons		9	1 5	3	2	1	1	0.0	0.0	0	2	26	23	0	3	0	0	0	0	0	0	0	0	0	0
2019	Falcons	1	4	1 24	20	4	0	0	0.0	0.0	0	0	0	0	0	7	0	0	0	1	1	0	0	0	0	0
2018	Falcons		3 (2	2	0	0	0	0.0	0.0	0	0	0	0	0	2	0	0	0	2	1	1	0	0	0	0
2017	Falcons		8	1 4	3	1	0	0	0.0	0.0	0	0	0	0	0	1	0	0	0	0	0	0	0	0	0	0
2016	Falcons		1 (0 0	0	0	0	0	0.0	0.0	0	0	0	0	0	0	0	0	0	0	0	0	0	0	0	0
2015	Titans	1	0 :	3 17	16	1	0	0	0.0	0.0	0	0	0	0	0	3	0	0	0	3	3	0	0	0	0	0
2014	Titans		11 1	1 57	48	9	0	0	0.0	0.0	0	1	34	34	0	10	0	0	0	0	0	0	0	0	0	0
2013	Titans	1	3 (8 (6	2	1	1	0.0	0.0	0	0	0	0	0	1	1	0	0	5	3	2	0	0	0	0
NFL TO	TALS	6	9 1	7 117	98	19	2	2	0.0	0.0	0	3	60	34	0	27	1	0	0	11	8	3	0	0	0	0

		BLIDI V	/REH-	WI	LS	0	N'S	NFL	. PC	IST!	SEA!	SOI	N DE	FE	NS	IVE	S	TA	TIS	TIC	:5					
	-		-				Т	ACKL	ES			11	NTERC	EPT	ION:	S	FL	JMB	LES			ST			MI:	SC
DATE	TEAM	G	P GS	TK	S	Α	TFL	YDS	SK	YDS	QBH	NO	YDS	LG	TD	PD	FF	FR	YDS	ΤK	S	Α	FF	FR	S	Α
2017	Falcons		2 0	1	1	0	0	0	0.0	0.0	0	0	0	0	0	0	0	0	0	0	0	0	0	0	0	0
2016	Falcons	(0 0	0	0	0	0	0	0.0	0.0	0	0	0	0	0	0	0	0	0	0	0	0	0	0	0	0
NIEL TO	TAIC			1	1		_	$\overline{}$	0.0	ΛΛ	$\overline{}$	_	_		_	$\overline{}$	$\overline{}$	_	$\overline{}$	$\overline{}$		$\overline{}$	$\overline{}$			$\overline{}$

BLIDI WREH-WILSON'S SINGLE-GAME HIGHS: DEFENSIVE

Total Tackles	11 vs. Jacksonville Jaguars, Oct 12, 2014	Interceptions	1 at Carolina Panthers, Oct 29, 2020
	8 vs. Los Angeles Rams, Oct 20, 2019		1 vs. Chicago Bears, Sep 27, 2020

7 vs. Houston Texans, Oct 26, 2014 ...1 more at 1.

...1 more at 7. Interception Return Yards 34 vs. Jacksonville Jaguars, Oct 12, 2014

Passes Defensed 4 at San Francisco 49ers. Dec 15, 2019 23 vs. Chicago Bears, Sep 27, 2020

2 vs. Chicago Bears, Sep 27, 2020
2 vs. Jacksonville Jaguars, Dec 22, 2019
Special Teams Tackles
3 at Carolina Panthers, Oct 29, 2020
2 vs. Cincinnati Bengals, Sep 30, 2018

...3 more at 2. 2 at Denver Broncos, Dec 08, 2013

Forced Fumbles 1 at Oakland Raiders, Nov 24, 2013 1 at San Francisco 49ers, Dec 15, 2019

Tackles For Loss 1 at Carolina Panthers. Oct 29, 2020 ...6 more at 1.

1 vs. Arizona Cardinals, Dec 15, 2013

BLIDI WREH-WILSON'S SINGLE-GAME HIGHS - POSTSEASON: DEFENSIVE

Total Tackles 1 at Los Angeles Rams, Jan 06, 2018

т

	BLIDI WE	REH-W	ILSON	' S	202	20	GXC	RE	GU	LAI	R S	EA	\5	DN	5	ΓAΊ	ris	TIC	S	(F	AL	C	DNS	
				T.	ACKL	ES			IN	ΓERC	EPTI	ON:	S	FU	MBI	.ES		ST			MIS	SC.		
DATE	OPPONENT	P/S	TK S A	SK	YDS :	TFL	YDS	QBH	NO	YDS	LG	TD	PD	FF	FR `	YDS	ΤK	S A	FF	FR	S	Α	W/L	SCORE
09/13	Seahawks	Р	0000	0.0	0.0	0	0	0	0	0	0	0	0	0	0	0	0	0 0	0	0	0	0	L	25-38
09/20	at Cowboys	Р	0000	0.0	0.0	0	0	0	0	0	0	0	0	0	0	0	0	0 0	0	0	0	0	L	39-40
09/27	Bears	S	0000	0.0	0.0	0	0	0	1	23	23	0	2	0	0	0	0	0 0	0	0	0	0	L	26-30
10/05	at Packers	Р	0000	0.0	0.0	0	0	0	0	0	0	0	0	0	0	0	0	0 0	0	0	0	0	L	16-30
10/11	Panthers	Р	0000	0.0	0.0	0	0	0	0	0	0	0	0	0	0	0	0	0 0	0	0	0	0	L	16-23
10/18	at Vikings	Р	0000	0.0	0.0	0	0	0	0	0	0	0	0	0	0	0	0	0 0	0	0	0	0	W	40-23
10/25	Lions	Р	0000	0.0	0.0	0	0	0	0	0	0	0	0	0	0	0	0	0 0	0	0	0	0	L	22-23
10/29	at Panthers	Р	4 3 1 0	0.0	0.0	1	1	0	1	3	3	0	1	0	0	0	0	0 0	0	0	0	0	W	25-17
11/08	Broncos	Р	1010	0.0	0.0	0	0	0	0	0	0	0	0	0	0	0	0	0 0	0	0	0	0	W	34-27
2020 T	OTALS	9-1	5 3 2 0	0.0	0.0			0	2	26	23	0	3	0	0	0	0	0 0	0	0	0	0	3-6	

BLIDI WREH-WILSON'S 2019 GXG REGULAR SEASON STATISTICS (FALCONS)

				TA	ACKL	ES			INTE	RCE	PTI	ON:	S	FU	MBL	ES.		ST			MIS	SC		
DATE	OPPONENT	P/S	TK	S A SK	YDS	TFL \	/DS QE	н	NO Y	ΏS	LG	TD	PD	FF	FR Y	/DS	TK S	5 A	FF	FR	S	Α	W/L	SCORE
09/08	at Vikings	Р	0	0.0 0.0	0.0	0	0	0	0	0	0	0	0	0	0	0	0 0	0 (0	0	0	0	L	12-28
09/15	Eagles	Р	1	1 0 0.0	0.0	0	0	0	0	0	0	0	0	0	0	0	0 0	0 (0	0	0	0	W	24-20
09/22	at Colts	Р	0	0 0 0.0	0.0	0	0	0	0	0	0	0	0	0	0	0	0 0	0 (0	0	0	0	L	24-27
09/29	Titans	Р	0	0.0 0.0	0.0	0	0	0	0	0	0	0	0	0	0	0	0 0	0 (0	0	0	0	L	10-24
10/06	at Texans								11	NAC	TIVI	Ε											L	32-53
10/13	at Cardinals								11	NAC	TIVI	E											L	33-34
10/20	Rams	Р	8	8 0 0.0	0.0	0	0	0	0	0	0	0	0	0	0	0	0 0	0 (0	0	0	0	L	10-37
10/27	Seahawks	Р	2	1 1 0.0	0.0	0	0	0	0	0	0	0	0	0	0	0	0 (0 (0	0	0	0	L	20-27
11/10	at Saints	Р	4	3 1 0.0	0.0	0	0	0	0	0	0	0	0	0	0	0	0 0	0 (0	0	0	0	W	26-9
11/17	at Panthers	P	0	0 0 0.0	0.0	0	0	0	0	0	0	0	0	0	0	0	0 0	0 (0	0	0	0	W	29-3
11/24	Buccaneers	Р	0	0 0 0.0	0.0	0	0	0	0	0	0	0	0	0	0	0	0 0	0 (0	0	0	0	L	22-35
11/28	Saints	Р	0	0.0 0.0	0.0	0	0	0	0	0	0	0	0	0	0	0	0 0	0 (0	0	0	0	L	18-26
12/08	Panthers	Р	2	1 1 0.0	0.0	0	0	0	0	0	0	0	0	0	0	0	0 0	0 (0	0	0	0	W	40-20
12/15	at 49ers	P	2	2 0 0.0	0.0	0	0	0	0	0	0	0	4	0	0	0	1	1 0	0	0	0	0	W	29-22
12/22	Jaguars	Р	3	2 1 0.0	0.0	0	0	0	0	0	0	0	2	0	0	0	0 0	0 (0	0	0	0	W	24-12
12/29	at Buccaneers	S	2	2 0 0.0	0.0	0	0	0	0	0	0	0	1	0	0	0	0 0	0 0	0	0	0	0	W	28-22+
2019 T	OTALS	14-1	24	20 4 0.0	0.0	0	0	0	0	0	0	0	7	0	0	0	1	1 0	0	0	0	0	7-9	

^{+ -} Overtime

	BLIDI WR	EH-W	/ILSO	N'S	201	8 (GXG	RE	GU	LAR	SE	ASI	DN	STA	TIS	TIC	:5	(F	AL	Cl	JNS)	
				Т	ACKL	ES			INT	ERCE	PTION	۱S	FUI	ИBLES		S	Γ		MIS	SC		
DATE	OPPONENT	P/S	TK S A	\ SK	YDS	TFL	YDS	QBH	NO	YDS	LG TD	PD	FF I	R YDS	TK	S A	\ FF	FR	S	Α	W/L	SCORE
09/06	at Eagles									INAC	TIVE										L	12-18
09/16	Panthers	P	000	0.0	0.0	0	0	0	0	0	0 0	1	0	0 () C	0 0	0	0	0	0	W	31-24
09/23	Saints									INAC	TIVE										L	37-43+
09/30	Bengals	Р	2 2 0	0.0	0.0	0	0	0	0	0	0 0	0	0	0 () 2	2 1 1	1 0	0	0	0	L	36-37
10/07	at Steelers									INAC	TIVE										L	17-41
10/14	Buccaneers									INAC	TIVE										W	34-29
10/22	Giants									INAC	TIVE										W	23-20
11/04	at Washington	P	000	0.0	0.0	0	0	0	0	0	0 0	1	0	0 0) C	0 0	0	0	0	0	W	38-14
11/11	at Browns									INAC	TIVE										L	16-28
11/18	Cowboys									INAC	TIVE										L	19-22
11/22	at Saints									INAC	TIVE										L	17-31
12/02	Ravens									INAC	TIVE										L	16-26
12/09	at Packers									INAC	TIVE										L	20-34
12/16	Cardinals									INAC	TIVE										W	40-14
12/23	at Panthers									INAC	TIVE										W	24-10
12/30	at Buccaneers								ON	INAC	TIVEL	IST									W	34-32
2018 T	OTALS	3-0	2 2 0	0.0	0.0	0	0	0	0	0	0 0	2	0	0 () 2	2 1	1 0	0	0	0	7-9	

^{+ -} Overtime

BLIDI WREH-WILSON'S 2017 GXG REGULAR SEASON STATISTICS (FALCONS)
--

				TACKL	ES			INT	ERCE	PTI	ONS	5	FUI	MBLES		ST			MIS	C		
DATE	OPPONENT	P/S	TK S A SK	YDS	TFL '	YDS Q	ВН	NO Y	/DS	LG :	TD I	PD	FF I	R YDS	TK	< S A	FF	FR	S	Α	W/L	SCORE
09/10	at Bears								INAC	TIV	Έ										W	23-17
09/17	Packers								INAC	TIV	Έ										W	34-23
09/24	at Lions	Р	0.0 0 0.0	0.0	0	0	0	0	0	0	0	0	0	0 0) (0 0 0	0	0	0	0	W	30-26
10/01	Bills	Р	0 0 0 0.0	0.0	0	0	0	0	0	0	0	0	0	0 0) (0 0 0	0	0	0	0	L	17-23
10/15	Dolphins								INAC	TIV	Έ										L	17-20
10/22	at Patriots	Р	1 1 0 0.0	0.0	0	0	0	0	0	0	0	0	0	0 0) (0 0 0	0	0	0	0	L	7-23
10/29	at Jets								INAC	TIV	Έ										W	25-20
11/05	at Panthers								INAC	TIV	Έ										L	17-20
11/12	Cowboys								INAC	TIV	Έ										W	27-7
11/20	at Seahawks								INAC	TIV	Έ										W	34-31
11/26	Buccaneers								INAC	TIV	Έ										W	34-20
12/03	Vikings	S	3 2 1 0.0	0.0	0	0	0	0	0	0	0	1	0	0 0) (0 0 0	0	0	0	0	L	9-14
12/07	Saints	Р	0.0 0 0.0	0.0	0	0	0	0	0	0	0	0	0	0 0) (0 0 0	0	0	0	0	W	20-17
12/18	at Buccaneers	Р	0 0 0 0.0	0.0	0	0	0	0	0	0	0	0	0	0 0) (0 0 0	0	0	0	0	W	24-21
12/24	at Saints	Р	0 0 0 0.0	0.0	0	0	0	0	0	0	0	0	0	0 0) (0 0 0	0	0	0	0	L	13-23
12/31	Panthers	Р	0 0 0 0.0	0.0	0	0	0	0	0	0	0	0	0	0 0) (0 0 0	0	0	0	0	W	22-10
2017 T	OTALS	8-1	4 3 1 0.0	0.0	0	0	0	0	0	0	0	1	0	0 0		0 0 0	0	0	0	0	10-6	

BLIDI WREH-WILSON'S 2017 GXG POSTSEASON STATISTICS (FALCONS)

						Т	ACKI	.ES			IN	TERC	EPT	ION	S	FU	MB	LES		S	Т		M	SC		
DATE	OPPONENT	P/S	ΤK	S	Α	SK	YDS	TFL	YDS	QBH	NO	YDS	LG	TD	PD	FF	FR	YDS	ΤK	S	A F	F FF	S	Α	W/L	SCORE
01/06	at Rams	Р	1	1	0	0.0	0.0	0	0	0	0	0	0	0	0	0	0	0	0	0) (0 0	0	0	W	26-13
01/13	at Eagles	Р	0	0	0	0.0	0.0	0	0	0	0	0	0	0	0	0	0	0	0	0) (0 0	0	0	L	10-15
2017 T	OTALS	2-0	1	1	0	0.0	0.0	0	0	0	0	0	0	0	0	0	0	0	0	0) (0 0	0	0	1-1	



DLAMIDE ZACCHEAUS

Wide Receiver

BIRTHDATE **07/23/97**

HEIGHT

WEIGHT 193 LBS NFL EXP.

2 YRS

ACQUIRED

CFA '19

HOMETOWN

PLAINFIELD, N.J.

VIRGINIA

reception in NFL history. It is the third-longest reception in Falcons' history behind a 98-yard reception by Michael Haynes (1993) and a 94-yard catch by Jamal Anderson

In Week 16 with two seconds left in the game, the Falcons

kicked off and the 49ers fumbled on a lateral pass that led to Olamide Zaccheaus recovering the ball in the end zone

touchdown on a kickoff in franchise history occurred on

for a touchdown. The last fumble recovery for a

FALCONS (2020)

- » Recorded one special teams tackle vs. Seattle in Week 1.
- Contributed on offense and special teams and recorded one special teams tackle vs. Dallas in Week 2.
- » Registered a career-high four receptions for 41 yards (10.3 avg.) vs. Chicago in Week 3.
- Tallied a career-high eight receptions for 86 yards (11.1 avg.) vs. Green Bay in Week 4.
- Started at wide receiver and notched one reception for 13 yards vs. Carolina in Week 5.
- » Contributed on offense and special teams in Weeks 6-8.
- » Recorded four receptions for 103 yards (25.75 avg.) and one touchdown vs. Denver in Week 9. This marked his first career game with at least 100 receiving yards and his second career touchdown.

COLLEGE

(2001)

Nov. 13, 1994 (Eric Jack).

- Played in 50 games throughout four seasons at Virginia, recording 250 receptions for 2,753 yards and 22 touchdowns with a career-long 86-yard reception.
- Saw career-highs during senior campaign, marking 93 receptions for 1,058 receiving yards and nine touchdowns.

CAREER

- » Appeared in 10 games with three catches for 115 yards, including one receiving touchdown, and recovered a fumble in the end zone for a touchdown as a rookie in 2019.
- » Recorded his first NFL catch during Week 14 against the Carolina Panthers. According to the Elias Sports Bureau, his 93-yard touchdown catch is the longest first-career

PERSONAL

- Played running back and defensive back at St. Joseph's Prep for head coach Gabe Infante and was rated a threestar recruit by ESPN.com, Scout.com, Rivals.com, and 247Sports.com.
- » Part of USA Football's 2015 International Bowl roster.
- » Ran track in the AAU Junior Olympics and made it to nationals from 2007 to 2010.

IN THE COMMUNITY

Giving Back

- » As part of the Falcons' Hometown Huddle in 2019, Zaccheaus painted and helped with landscaping at a Habitat for Humanity Build on the Westside alongside members of the Atlanta Police Department.
- In his rookie season in 2019, Zaccheaus served dinner to pediatric cancer patients and their families at the Ronald McDonald House in Atlanta and packed food for families in need at the Atlanta Community Food Bank.
- » During Halloween last year, Zaccheaus and a group of teammates dressed up in Halloween costumes and surprised patients with room-to-room visits at Children's Healthcare of Atlanta - Egleston.

TRANSACTIONS

» Signed by the Atlanta Falcons as a college free agent on April 29, 2019.

REGU	ILAR	SEASO	IN COMP.	ARISON:	RECEIVIN	G - NEW	ORLEAN	S SAINTS	
DATE OPP	W/L	GP/GS	REC	YDS.	AVG.	TD	LG	TGTS	YAC
11/28/19 ATL vs. NO	L	Р	0	0	0	0	0	1	0
TOTALS	0/1	1/0	0	0	0	0	0		0

OLAMIDE ZACCHEAUS' NFL REGULAR SEASON RUSHING/RECEIVING STATISTICS

					RE	CEIVING				RU	SHING		
DATE	TEAM	GP	GS	NO.	YDS.	AVG.	LG	TD	NO.	YDS.	AVG.	LG	TD
2020	Falcons	9	2	18	253	14.1	51t	1	1	0	0.0	0	0
2019	Falcons	10	0	3	115	38.3	93t	1	0	0	0.0	0	0
NFL TO	OTALS	19	2	21	368	17.5	93t	2	1	0	0.0	0	0

			KICKOF	F RETURNS	PUNT RETURNS										
DATE	TEAM	RET.	YDS.	AVG.	LG	TD	NO.	FC	YDS.	AVG.	LG	TD			
2020	Falcons	0	0	0.0	0	0	0	0	0	0.0	0	0			
2019	Falcons	0	0	0.0	0	0	0	0	0	0.0	0	0			
NFL TO	TALS	0	0	0.0	0	0	0	0	0	0.0	0	0			

OLAMIDE ZACCHEAUS' SINGLE-GAME HIGHS: RUSHING/RECEIVING

Rush Attempts 1 vs. Detroit Lions, Oct 25, 2020 Receptions 8 at Green Bay Packers, Oct 05, 2020 4 vs. Denver Broncos, Nov 08, 2020 4 vs. Chicago Bears, Sep 27, 2020 103 vs. Denver Broncos, Nov 08, 2020 **Receiving Yards**

93 vs. Carolina Panthers, Dec 08, 2019 86 at Green Bay Packers, Oct 05, 2020

Longest Receptions 93t vs. Carolina Panthers, Dec 08, 2019 51t vs. Denver Broncos, Nov 08, 2020 42 vs. Denver Broncos, Nov 08, 2020

Receiving TDs 1 vs. Denver Broncos, Nov 08, 2020 1 vs. Carolina Panthers, Dec 08, 2019 All-purpose vards

103 vs. Denver Broncos, Nov 08, 2020 93 vs. Carolina Panthers, Dec 08, 2019 86 at Green Bay Packers, Oct 05, 2020

Special Teams Tackles 1 at Dallas Cowboys, Sep 20, 2020 1 vs. Seattle Seahawks, Sep 13, 2020 ...2 more at 1.

Miscellaneous Tackles 1 vs. Denver Broncos, Nov 08, 2020 Most TDs

1 vs. Denver Broncos, Nov 08, 2020 1 at San Francisco 49ers, Dec 15, 2019 ...1 more at 1.

OLAMIDE ZACCHEAUS' 100-YARD RECEIVING GAMES (1): REGULAR SEASON

			• •		
DATE TEAM	NO.	YDS.	AVG.	LG	TD
11/08/20 BRONCOS	4	103	25.8	51t	1

	OLAMIDE	ZAC	CHEAUS'	2020	GXG	REGU	LAR	SEASO	IN STA	TISTIC	:S (F/	ALCON:	5)
				RECI	EIVING				RUS	SHING			
DATE	OPPONENT	P/S	NO.	YDS.	AVG.	LG	TD	NO.	YDS.	AVG.	LG	TD W/	L SCORE
09/13	Seahawks	Р	0	0	0.0	0	0	0	0	0.0	0	0 L	25-38
09/20	at Cowboys	Р	1	10	10.0	10	0	0	0	0.0	0	0 L	39-40
09/27	Bears	Р	4	41	10.3	13	0	0	0	0.0	0	0 L	26-30
10/05	at Packers	Р	8	86	10.8	16	0	0	0	0.0	0	0 L	16-30
10/11	Panthers	S	1	13	13.0	13	0	0	0	0.0	0	0 L	16-23
10/18	at Vikings	Р	0	0	0.0	0	0	0	0	0.0	0	0 W	40-23
10/25	Lions	Р	0	0	0.0	0	0	1	0	0.0	0	0 L	22-23
10/29	at Panthers	Р	0	0	0.0	0	0	0	0	0.0	0	0 W	25-17
11/08	Broncos	S	4	103	25.8	51t	1	0	0	0.0	0	0 W	34-27
2020 T	OTALS	9-2	18	253	14.1	51t	1	1	0	0.0	0	0 3-ε	

OLAMIDE ZACCHEAUS' 2019 GXG REGULAR SEASON STATISTICS (FALCONS)

				REC	EIVING				KU3	HING				
DATE	OPPONENT	P/S	NO.	YDS.	AVG.	LG	TD	NO.	YDS.	AVG.	LG	TD	W/L	SCORE
09/08	at Vikings					ON	INACTI	/E LIST					L	12-28
09/15	Eagles						INACTI'	VE					W	24-20
09/22	at Colts						INACTI'	VE					L	24-27
09/29	Titans						INACTI'	VE					L	10-24
10/06	at Texans						INACTI'	VE					L	32-53
10/13	at Cardinals	Р	0	0	0.0	0	0	0	0	0.0	0	0	L	33-34
10/20	Rams						INACTI'	VE					L	10-37
10/27	Seahawks	P	0	0	0.0	0	0	0	0	0.0	0	0	L	20-27
11/10	at Saints	Р	0	0	0.0	0	0	0	0	0.0	0	0	W	26-9
11/17	at Panthers	P	0	0	0.0	0	0	0	0	0.0	0	0	W	29-3
11/24	Buccaneers	Р	0	0	0.0	0	0	0	0	0.0	0	0	L	22-35
11/28	Saints	Р	0	0	0.0	0	0	0	0	0.0	0	0	L	18-26
12/08	Panthers	Р	1	93	93.0	93t	1	0	0	0.0	0	0	W	40-20
12/15	at 49ers	Р	0	0	0.0	0	0	0	0	0.0	0	0	W	29-22
12/22	Jaguars	Р	0	0	0.0	0	0	0	0	0.0	0	0	W	24-12
12/29	at Buccaneers	Р	2	22	11.0	11	0	0	0	0.0	0	0	W	28-22+
2019 T	OTALS	10-0	3	115	38.3	93t	1	0	0	0.0	0	0	7-9	



FALCONS (2020)

- » Made NFL debut and contributed on special teams vs. Chicago in Week 3.
- » Notched two special teams tackles vs. Carolina in Week 5 as a standard practice squad elevation.
- » Contributed on special teams in Weeks 6-8.
- » Recorded one special teams tackle vs. Denver in Week 9.

COLLEGE

- Played in 31 games with 70 tackles, 2.5 tackles for loss, three forced fumbles, one fumble recovery, two pass breakups and three interceptions.
- Searned Honorable Mention All-Mountain West in 2017 and Honorable Mention All-Conference in 2018.

PERSONAL

- » Played cornerback and receiver in high school.
- » Majored in social science at the University of Wyoming.

TRANSACTIONS

- » Signed with the Atlanta Falcons as an undrafted college free agent on April 26, 2020.
- » Released by the Falcons on Sept. 5, 2020.
- » Signed to the Falcons practice squad on Sept. 6, 2020.
- » Released by the Falcons on Sept. 21, 2020.
- » Signed to the Falcons practice squad on Sept. 25, 2020.

TYLER HALL'S NFL REGULAR SEASON DEFENSIVE STATISTICS

																					٠.	٠.,	٠.	٠.	٠.	
					TACKLES								INTERCEPTIONS					JMB	LES	ST					MISC	
DATE	TEAM	GP	GS	TK	S	Α	TFL	YDS	SK	YDS	QBH	NO	YDS	LG	TD	PD	FF	FR	YDS	ΤK	S	Α	FF	FR	S	Α
2020	Falcons	6	0	0	0	0	0	0	0.0	0.0	0	0	0	0	0	0	0	0	0	2	0	2	0	0	0	0
NFL TO	OTALS	6	0	0	0	0	0	0	0.0	0.0	0	0	0	0	0	0	0	0	0	2	0	2	0	0	0	0

TYLER HALL'S SINGLE-GAME HIGHS: DEFENSIVE

Special Teams Tackles

1 vs. Denver Broncos, Nov 08, 2020 1 vs. Carolina Panthers, Oct 11, 2020

	TYL	R HAI	LL'S 2	02	0 G)	(G	RE	GUL	AR	SE	15	DN	5	TA	TIS	iTi	CS	(F	AL	C	DN	51		
				Т	ACKL	ES			INT	ERCE	PTI	ONS	5	FUI	ИBL	ES		ST			MIS	C		
DATE	OPPONENT	P/S	TK S A	SK	YDS :	TFL	YDS	QBH	NO	YDS	LG	TD I	PD	FF I	RY	'DS	TK S	Α	FF	FR	S	Α	W/L	SCORE
09/13	Seahawks								PRA	CTIC	E SC	QUA	D										L	25-38
09/20	at Cowboys								PRA	CTIC	E SC	QUA	D										L	39-40
09/27	Bears	Р	000	0.0	0.0	0	0	0	0	0	0	0	0	0	0	0	0 0	0	0	0	0	0	L	26-30
10/05	at Packers								PRA	CTIC	E SC	QUA	D										L	16-30
10/11	Panthers	Р	0 0 0	0.0	0.0	0	0	0	0	0	0	0	0	0	0	0	1 0	1	0	0	0	0	L	16-23
10/18	at Vikings	Р	000	0.0	0.0	0	0	0	0	0	0	0	0	0	0	0	0 0	0	0	0	0	0	W	40-23
10/25	Lions	Р	000	0.0	0.0	0	0	0	0	0	0	0	0	0	0	0	0 0	0	0	0	0	0	L	22-23
10/29	at Panthers	Р	0 0 0	0.0	0.0	0	0	0	0	0	0	0	0	0	0	0	0 0	0	0	0	0	0	W	25-17
11/08	Broncos	Р	000	0.0	0.0	0	0	0	0	0	0	0	0	0	0	0	1 0	1	0	0	0	0	W	34-27
2020 T	OTALS	6-0	000	0.0	0.0	0	0	0	0	0	0	0	0	0	0	0	2 0	2	0	o	0	o	3-6	