







SUNDAY | IANUARY 10, 2021 | 3:40PM

WILD CARD PLAYOFF | MERCEDES-BENZ SUPERDOME

THE BROADCASTS

TV: CBS

lim Nantz (plav-bv-plav) Tony Romo (analyst) lay Feely (sideline analyst) Tracy Wolfson (sideline)



TV: Prime Video Hannah Storm (play-by-play) Andrea Kremer (analyst)



TV: Nickelodeon Noah Eagle (play-by-play) Nate Burleson (analyst)



RADIO: WBBM 780AM, 105.9 FM Jeff Joniak (play-by-play) Tom Thaver (analyst) Mark Grote (sideline)



NATIONAL RADIO: Westwood One Kevin Kugler (play-by-play) James Lofton (analyst) Scott Graham (pre-game & halftime)



SPANISH: 1200 AM & 93.5 FM Hector Lozano (play-by-play) Omar Ramos (analyst)

TEAM COMPARISO





Record8-8 (2nd NFCN)
Pts/Gm23.3
Pts/Gm allowed23.1
Rush Yds/Gm102.9
Pass Yds/Gm228.4
Total Off/Gm331.4
Total Def/Gm344.9

_
Record 12-4 (1st NFCS)
Pts/Gm30.1
Pts/Gm allowed21.1
Rush Yds/Gm 141.6
Pass Yds/Gm 234.9
Total Off/Gm376.4
Total Def/Gm310.9

INDIVIDUAL LEADERS

PASSING

#10 Mitchell Trubisky 199-297; 67.0; 2,055 vds 16 TD. 8 INT. 93.5 OBR

RUSHING

#32 David Montgomery 247-1,070 vds, 8 TD, 4.3 vpc

RECEIVING

#12 Allen Robinson II 102-1,250 yds, 6 TD, 12.3 ypc

DEFENSE

#58 Roquan Smith

PASSING

#9 Drew Brees 275-390, 70.5; 2,942 vds 24 TD. 6 INT. 106.4 OBR

RUSHING

#41 Alvin Kamara 187-932 vds, 16 TD, 5.0 vpc

RECEIVING

#41 Alvin Kamara 83-765 vds, 5 TD, 9.1 vpc

DEFENSE

#91 Trey Hendrickson 139 tkls, 4 sks, 18 TFL, 2 INT | 25 tkls, 13.5 sks, 12 TFL, 1 FF

FIRST AND 10

- The Bears will meet the New Orleans Saints for the second time this season after meeting in Week 8 at Soldier Field where New Orleans won 26-23 in OT.
- This is the third meeting between the Bears and the Saints in the postseason. Chicago is 2-0 all-time vs. New Orleans in the postseason, most recently winning the NFC Championship in 2006. The Bears also won the 1990 meeting in Chicago. The Bears last victory vs. New Orleans came in the 2008 regular season.
- The Bears are the third team since the 1970 merger to earn a playoff berth despite a six-game losing streak. They joined the 1970 Bengals and 2014 Panthers.
- The Bears all-time postseason record is 17-19, with the most recent victory coming in the Divisional Round vs. Seattle, 35-24 at Soldier Field on 1/16/11.
- OB MITCHELL TRUBISKY set Bears franchise records for most. passing yards and completions in his first playoff start after the 2018 season vs. the Eagles on Jan. 6, 2019. Trubisky threw for 303 yards and completed 26 passes in that game.
- Trubisky finished the 2020 season completing 67.0% of passes, which was tied for the best single-season mark in franchise history with Brian Hoyer, 2016.
- RB DAVID MONTGOMERY finished this season with 1.508 vards from scrimmage and was one of five players in the NFL with over 1,500+ yards from scrimmage. Montgomery was the only NFL RB with over 1,000 rushing yards and over 400 receiving yards.
- · WR ALLEN ROBINSON II broke the Bears franchise record for most receiving yards and receptions in a playoff game, recording 143 receiving yards on 10 catches vs. Philadelphia on Ian. 6, 2019.
- K CAIRO SANTOS finished the season on a streak of 27 consecutive field goals made dating to Week 3, breaking the Bears single-season record for consecutive makes which was held by Robbie Gould (24, 2006) and the overall record, which was also held by Gould (26) overlapping the 2005-06 seasons.
- LB ROOUAN SMITH led the Bears with 139 combined tackles. which was fourth most in a single-season franchise history. He finished the season as the only NFL defender to record over 100 tackles, 10 tackles for loss and have at least two sacks and interceptions. These totals have only been accomplished three times now since 2015.

BEARS MEDIA SCHEDULE

*Media Schedule subject to change; check NFLOMG.com for updates

WEDNESDAY (1/6):

10:45 am: QB Mitchell Trubisky/additional players available 12:20 pm: Practice (walk-through only, closed to media) 2:00 pm: Head coach Matt Nagy available post-practice

THURSDAY (1/7):

10:45 am: Plavers available 10:45 am: Coordinators available

1:10 pm: Practice: stretch and individual periods open for photo

and video

3:30 pm: Head coach Matt Nagy available post-practice

FRIDAY (1/8):

11:35 pm: Practice; brief stretch period open for photo and video 1:15 pm: Head coach Matt Nagy available; no players available

SATURDAY (1/9): No availabilty

SUNDAY (1/10): 3:40 pm: Bears at Saints (CBS)



NFL PLAYOFF SCHEDULE



SUPER WILD CARD WEEKEND SCHEDULE ANNOUNCED

FOR FIRST TIME EVER, WILD CARD PLAYOFFS FEATURE TWO DAYS OF TRIPLEHEADER NFL ACTION

The NFL has announced the schedule of sites, dates, and times for Super Wild Card Weekend on January 9-10

The addition of a third Wild Card team in each conference and the subsequent expansion of the playoffs has resulted in a Super Wild Card Weekend of NFL action. For the first time ever, there will be three games on Saturday, January 9, and three games on Sunday, January 10, to be played at 1:05 p.m., 4:40 p.m., and 8:15 p.m. ET on each day.

SUPER WILD CARD WEEKEND

Saturday, January 9

AFC: 1:05 PM (ET) Indianapolis at Buffalo (CBS, CBS All Access)

NFC: 4:40 PM (ET) Los Angeles Rams at Seattle (FOX, FOX Deportes)

NFC: 8:15 PM (ET) Tampa Bay at Washington (NBC, Universo)

Sunday, January 10

AFC: 1:05 PM (ET) Baltimore at Tennessee (ESPN/ABC, ESPN2, ESPN+, ESPN Deportes, Freeform)

NFC: 4:40 PM (ET) Chicago at New Orleans (CBS, Nickelodeon, Amazon Prime, CBS All Access)

AFC: 8:15 PM (ET) Cleveland at Pittsburgh (NBC, Telemundo, Peacock)

The Divisional Playoffs schedule will be announced once all Wild Card games have been played

The 2020 NFL Playoff field:

	American Football Conference		National Football Conference
1.	Kansas City Chiefs (14-2), AFC West champion	1.	Green Bay Packers (13-3), NFC North champion
2.	Buffalo Bills (13-3), AFC East champion	2.	New Orleans Saints (12-4) NFC South champion
3.	Pittsburgh Steelers (12-4), AFC North champion	3.	Seattle Seahawks (12-4), NFC West champion
4.	Tennessee Titans (11-5), AFC South champion	4.	Washington (7-9), NFC East champion
5.	Baltimore Ravens (11-5)	5.	Tampa Bay Buccaneers (11-5)
6.	Cleveland Browns (11-5)	6.	Los Angeles Rams (10-6)
7.	Indianapolis Colts (11-5)	7.	Chicago Bears (8-8)

BEARS 2

MEEK П WEEK 2 **ШЕЕК** В MEEK 4 WEEK 5 WEEK 6 MEEK MEEK 8 WEEK

2020 SCHEDULE/RESULTS (8-8) AT DETROIT Sunday, Sept. 13

Noon CT | FOX | W, 27-23

GIANTS

Sunday, Sept. 20 Noon CT | CBS | W, 17-13

AT ATLANTA

Sunday, Sept. 27 Noon CT | FOX | W, 30-26

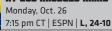
Sunday, Oct. 4

Noon CT | CBS | L, 19-11 BUCCANEERS

Thursday, Oct. 8 7:20 pm CT | FOX | W, 20-19

AT CAROLINA Sunday, Oct. 18

Noon CT | FOX* | W, 23-16 AT LOS ANGELES RAMS





SAINTS

Sunday, Nov. 1 3:25 pm CT | FOX* | L, 26-23 ot



AT TENNESSEE Sunday, Nov. 8

Noon CT | FOX | L, 24-17

MEEK 10



VIKINGS

Monday, Nov. 16 7:15 pm CT | ESPN | L, 19-13

WEEK 11

BYE WEEK

WEEK 12



AT GREEN BAY

Sunday, Nov. 29

WEEK 13



7:20 pm CT | NBC* | L, 41-25



WEEK 14



TEXANS

Sunday, Dec. 13 Noon CT | CBS* | W, 36-7

MEEK 15



AT MINNESOTA Sunday, Dec. 20

Noon CT | FOX* | W, 33-27

MEEK 16



AT JACKSONVILLE

Sunday, Dec. 27 Noon CT | CBS* | W, 41-17

WEEK 17



PACKERS Sunday, Jan. 3

3:25 pm CT | FOX* L, 35-16

THE CORCHES





Matt Nagy	Coach	Sean Payton
Delaware	Alma Mater	Eastern Illinois
28-20 (3rd)R	lecord with Team	ı (14th) 143-81
28-20 (3rd)	.Career Record	(14th) 143-81
0-2 Caree i	r Record vs. Oppo	onent6-2
0-2 Care	er Record vs. Co	ach 2-0
0-1 Car	eer Playoff Reco	ord8-7

FOOTBALL STAFF

Head Coach: Matt Nagy (named 1/8/2018) Record at Chicago: 28-20 (3rd Season) Career Record: 28-20 (3rd Season)

Record vs. NFC North: 11-7	
Defensive Coordinator Chu	ick Pagano
Offensive Coordinator	Bill Lazor
Special Teams Coordinator	Chris Tabor
Pass Game Coordinator Da	ve Ragone
QuarterbacksJohr	ı DeFilippo
Running BacksCharl	es London
Offensive LineJu	an Castillo
Wide Receivers N	1ike Furrey
Tight EndsClan	
Assistant Offensive LineDono	
Offensive Quality Control/Tight Ends M	ike Snyder
Assistant WR's/ Quality ControlCh	ris Jackson
Inside Linebackers Mar	
Defensive Line	
Defensive Quality ControlRone	ll Williams
Safeties	
SecondaryDeshea	
OLB/Sr. Defensive AssistantTed I	
Pass rush Anlyst/Asst. Linebackers	
Defensive Quality ControlS	
Assistant Special Teams	
Bill Walsh Coaching FellowH	
Coaching AssistantKyl	
Strength and Conditioning Jaso	
Asst. Strength and Conditioning	
Asst. Strength and Conditioning Cas	sey Kramer

MEDIA RELATIONS STAFF

VP of Communications: Brandon Faber Director of Media Relations: Adam Widman Media Relations Coordinator: Aaron Clark Media Relations Assistant: Ben Schmitz Public Relations Specialist: Meghan Bower Media Relations Seasonal: Eric Szczepinski SVP Marketing & Communications: Scott Hagel Email: First Name.Last Name@Bears.NFL.Net

^{*} Game time subject to flexible scheduling

^{**}NFL & Amazon simulcast subject to change



TEAM COMPARISON

	EAM COMPARISON	•
SAINT	BEARS	
12	8-8	Record
		Division Standing
+9 (T-3rd	4 (T-23rd)	Turnover Margin
		Total Games
		Total Drives
		Total Drives per Game
		First downs
		Rushing 1st downs
		Passing 1st downs
		st downs from penalties
		rd down eff. (Made-Att-Pct)
		Ith down eff. (Made-Att-Pct)
	-,	otal Net Yards
		.vg. Yards per Game
		Total Plays
5.	5.1	/ards per play
226	1647	let Yards Rushing
		Rush Attempts
4.5	4.19	Yards per rush
375	3655	Net Yards Passing
		Sacks-Yards lost
		iross Yards
		Comp-Att-Pct
		/ards per pass
		nterceptions thrown
		Punts (Num-Yds)
		Punts blocked
		Net Punting Avg Yds
		Gross Punting Avg Yds
		Total Return Yds (no Kickoffs)
		Punt Returns (Num-Yds)
		Cickoff Returns (Num-Yds)
		nt. Returns (Num-Yds)
		Penalties-Yards
		Turnovers
		Fumbles lost
		Interceptions thrown
6.02	E 202	Total Net Yards
		Fouchdowns
		Rushing
		Passing
		nterceptions
		Kickoff Returns
		umble Returns
		Punt Returns
		Defensive/Special Teams TDs
		extra Points (Made-Att)
		Cicking (Made-Att)
		Pt Conversions (Made-Att)
		SafetiesSafeties
		Kickoffs (Num-EZ-TB)
ጛɔ-&ጏ-/		,
22.2		
	30-32	
0-1	0-1	FGs Blocked - PATs Blocked



CHICAGO BEARS ALL-TIME POSTSEASON RESULTS • 17-19 RECORD

Date	Game	Winner	Loser	Chi-Opp	Site
12-17-33	NFL Championship	BEARS	NY Giants	23-21	Wrigley Field
12-9-34	NFL Championship	NY Giants	BEARS	13-30	Polo Grounds
12-12-37	NFL Championship	Washington	BEARS	21-28	Wrigley Field
12-8-40	NFL Championship	BEARS	Washington	73- 0	Griffith Stadium
12-14-41	Conference Championship	BEARS	Green Bay	33-14	Wrigley Field
12-21-41	NFL Championship	BEARS	NY Giants	37- 9	Wrigley Field
12-13-42	NFL Championship	Washington	BEARS	6-14	Griffith Stadium
12-26-43	NFL Championship	BEARS	Washington	41-21	Wrigley Field
12-15-46	NFL Championship	BEARS	NY Giants	24-14	Polo Grounds
12-17-50	Conference Championship	LA Rams	BEARS	14-24	LA Coliseum
12-30-56	NFL Championship	NY Giants	BEARS	7-47	Yankee Stadium
12-29-63	NFL Championship	BEARS	NY Giants	14-10	Wrigley Field
12-26-77	NFC Divisional	Dallas	BEARS	7-37	Texas Stadium
12-23-79	NFC Wild Card	Philadelphia	BEARS	17-27	Veterans Stadium
12-30-84	NFC Divisional	BEARS	Washington	23-19	RFK Memorial
1-6-85	Conference Championship	San Francisco	BEARS	0-23	Candlestick Park
1-5-86	NFC Divisional	BEARS	NY Giants	21- 0	Soldier Field
1-12-86	Conference Championship	BEARS	LA Rams	24- 0	Soldier Field
1-26-86	Super Bowl XX	BEARS	New England	46-10	Louisiana Superdome
1-3-87	NFC Divisional	Washington	BEARS	13-27	Soldier Field
1-10-88	NFC Divisional	Washington	BEARS	17-21	Soldier Field
12-31-88	NFC Divisional	BEARS	Philadelphia	20-12	Soldier Field
1-8-89	Conference Championship	San Francisco	BEARS	3-28	Soldier Field
1-6-91	NFC Wild Card	BEARS	New Orleans	16- 6	Soldier Field
1-13-91	NFC Divisional	NY Giants	BEARS	3-31	Giants Stadium
12-29-91	NFC Wild Card	Dallas	BEARS	13-17	Soldier Field
1-1-95	NFC Wild Card	BEARS	Minnesota	35-18	HHH Metrodome
1-7-95	NFC Divisional	San Francisco	BEARS	15-44	Candlestick Park
I-19-02	NFC Divisional	Philadelphia	BEARS	19-33	Soldier Field
I-15-06	NFC Divisional	Carolina	BEARS	21-29	Soldier Field
I-14-07	NFC Divisional	BEARS	Seattle	27-24 (ot)	Soldier Field
1-21-07	Conference Championship	BEARS	New Orleans	39-14	Soldier Field
2-4-07	Super Bowl XLI	Indianapolis	BEARS	17-29	Dolphin Stadium
1-16-11	NFC Divisional	BEARS	Seattle	35-24	Soldier Field
1-23-11	Conference Championship	Green Bay	BEARS	14-21	Soldier Field
I-6-19	NFC Wild Card	Philadelphia	BEARS	16-15	Soldier Field

CHICAGO BEARS ALL-TIME POSTSERSON RECORDS

Rus 123 119 112	hing Yards, game Thomas Jones George McAfee Thomas Jones	vs. NO vs. GB vs. IND	1/21/07 12/14/41 2/4/07	Receptions, career 22 Walter Payton 1975-87 20 Dennis McKinnon 1983-85, 87-88 19 Bernard Berrian 2004-07				
Com 26 22 21	pletions, game Mitchell Trubisky Jim Harbaugh Rex Grossman	vs. PHI vs. DAL vs. SEA	1/6/19 12/29/91 1/14/07	Rece 10 10	eptions, game Allen Robinson II Matt Forté Tom Waddle	vs. PHI vs. GB vs. DAL	1/6/19 1/23/11 12/29/91	
Passing Yards, game 303 Mitchell Trubisky vs. PHI 1/6/19 286 Sid Luckman vs. WAS 12/26/43 282 Rex Grossman vs. SEA 1/14/07				Rece 143 129 122	eiving Yards, game Allen Robinson II Willie Gault Dante Magnani	vs. PHI vs. NE vs. WAS	1/6/19 1/26/86 12/26/43	

^{**} Full team and player postseason records can be found on NFLomg.com**

BEARS 5



SERIES HISTORY • SAINTS LEAD 17-15

Year Result	Location
1968 - Bears, 23-17	Tulane Stadium
1970 - Bears, 24-3	Tulane Stadium
1971 - Bears, 35-14	Soldier Field
1973 - Saints, 21-16	Tulane Stadium
1974 - Bears, 24-10	Soldier Field
1975 - Bears, 42-17	Superdome
1977 - Saints, 42-24	
1980 - Bears, 22-3	
1982 - Saints, 10-0	Soldier Field
1983 - Saints, 34-31 +	Superdome
1984 - Bears, 20-7	Soldier Field
1987 - Saints, 19-17	
1990 - Bears, 16-6 NFC Wild card	
1991 - Bears, 20-17	
1992 - Saints, 28-6	
1994 - Bears, 17-7	
1996 - Saints, 27-24	
1997 - Saints, 20-17 (SNF)	
1999 – Bears, 14-10	
2000 - Saints, 31-10	
2002 - Saints, 29-23	
2003 - Saints, 20-13	
2005 - Bears, 20-17	
2006 - Bears, 39-14 NFC CHAMP	
2007 - Bears, 33-25	
2008 – Bears, 27-24 (TNF) +	
2011 - Saints, 30-13	
2013 - Saints, 26-18	
2014 – Saints, 31-15 (MNF)	
2017 - Saints, 20-12	
2019 - Saints, 36-25	
2020 - Saints, 26-23 (OT)	Soldier Field

2006 NFC CHAMPIONSHIP

In a falling mixture of snow and sleet, the swarming Bears defense and a balanced offense helped Chicago to its first Super Bowl in 21 years with a 39-14 win over New Orleans in the 2006 NFC Championship Game. Turnovers were key to the game, with the Chicago defense and special teams forcing four throughout the contest that led to 13 points.

Following three Robbie Gould field goals, RB Thomas Jones took control, carrying the ball on all eight plays of a drive and gaining 69 yards with the final two going for a two-yard TD. The drive featured runs of 14, 33 and 7 yards, giving Chicago a 16-0 lead in the second quarter. Before half, the Saints answered with a 12-yard TD pass from Drew Brees to Marques Colston.

The Saints kept the momentum coming out of the locker room, scoring on their second offensive play of the half as Reggie Bush took a swing-pass and went 88 yards for a touchdown and the longest play in NFC Championship Game history to cut Chicago's lead to two points, 16-14.

The Bears held the Saints scoreless in the second half, outscoring them 23-0 over the final two quarters. The Bears added a safety on Brees followed by a 33-yard TD pass from Rex Grossman to Bernard Berrian. In the fourth quarter, the Bears sealed their trip to the Super Bowl with a 12-yard TD run and a 15-yard TD run by Cedric Benson and Thomas Jones.

It was Chicago's largest post-season victory since Super Bowl XX (46-10).

LAST MEETING WEEK 8 . 2020

The Bears erased a 23-13 deficit in the final 3:32 of the fourth quarter Sunday at Soldier Field but lost to the Saints 26-23 in overtime on Wil Lutz's 35-yard field goal with 1:36 remaining in the extra session.

The Bears led 13-3 in the second quarter before the Saints scored 20 unanswered points to take a 23-13 lead. But Nick Foles threw a 3-yard touchdown pass to Darnell Mooney to make it 23-20 with 3:32 to play and Cairo Santos followed with a 51-yard field goal into the wind with just :13 remaining in regulation to tie the score 23-23.

The Saints won the overtime coin toss but were forced to punt on their first possession. The Bears took over at their own 19 and picked up a first down on Foles' 17-yard pass to a diving Allen Robinson II on third-and-15. But the Bears had to punt after Anthony Miller and Jimmy Graham dropped passes and Foles was sacked.

Drew Brees then engineered the Saints' game-winning seven-play, 52-yard drive that was highlighted by Alvin Kamara's 20-yard run to the Bears' 11.

In losing back-to-back contests for the first time this season, the Bears fell to 5-3, a half-game behind the first-place Packers (5-2) in the NFC North. Green Bay lost to the Vikings 28-22 earlier Sunday at Lambeau Field.

The Bears took a 13-3 second-quarter lead, thanks to their longest pass and longest rush by a running back this season.

Foles rainbowed a 50-yard completion to Mooney, setting up Foles' 24-yard touchdown pass to a diving Robinson in the left corner of the end zone two plays later. Robinson's third TD of the season gave the Bears a 10-3 lead with 8:10 left in the second quarter.

Two possessions later, David Montgomery dashed up the middle 38 yards to the Saints' 14, leading to Santos' 29-yard field goal, which increased the Bears' lead to 13-3 with 1:39 remaining in the half.

Prior to Sunday, the Bears' longest pass was Foles' 42-yard completion to Robinson in last Monday night's loss to the Rams, and their longest rush by a running back was Montgomery's 23-yard gain in a Week 2 win over the Giants. The team's longest rush of the season was quarterback Mitchell Trubisky's 45-yard scamper in a Week 3 win in Atlanta.

The Saints answered, however, climbing to within 13-10 on Brees' 16-yard touchdown pass to Jared Cook with just: 03 left in the half. It appeared there was a mix-up in the Bears secondary on the play, leaving the veteran tight end wide open.

The Saints had taken a 3-0 lead on Lutz's 38-yard field goal on the game's opening possession, capping a 12-play, 55-yard drive.

The Bears responded on their first possession, tying the score 3-3 on Santos' 44-yard field goal late in the first quarter. The kick capped a 14-play, 49-yard drive that was highlighted by Montgomery's 9-yard run on third-and-seven that resulted in a first down at the Saints' 23.

Foles followed by throwing a pass off his back foot that was intercepted by cornerback Marshon Lattimore at the Bears' 39. The Saints converted the turnover into Lutz's 39-yard field, taking a 16-13 lead.

Late in the third quarter, Roquan Smith and Khalil Mack teamed up to drop Kamara for a two-yard loss on fourth-and-1 from the Chicago 41.

But the Bears offense failed to take advantage of the opportunity, turning the ball over on downs. The Saints followed by extending their lead to 23-13 on Brees' 20-yard touchdown pass to Taysom Hill with 9:57 left.

The Bears closed to within 23-20 on Foles' 3-yard TD pass to Mooney on third-and-goal with 3:32 remaining. Foles completed 6-of-6 passes for 55 yards on the 11-play, 75-yard drive.

The Bears defense forced a three-and-out as Danny Trevathan dropped Kamara for a three-vard loss on a swing pass.

After a punt, the Bears took over at their own 35 with 1:51 to go. They proceeded to march to the Saints' 33—converting two fourth-down plays in the process. Their final play was a 15-yard completion from Foles to Miller on third-and-18.

Santos then drilled a 51-yard field goal into the wind, tying the score 23-23 with :13 remaining and sending the game into overtime. -- ChicagoBears.com Senior Writer, Larry Mayer



LAST MEETING: WEEK 8 . 2020



WEEK 8 New Orleans Saints 26, Chicago Bears 23 (OT) 0 Soldier Field Nov 1, 2020



SCORING DRIVES						
TEAM	QTR	TIME	SCORING PLAY	NO	CHI	
Saints	1	08:13	W.Lutz 38 yd. Field Goal (12-55, 6:47)	3	0	
Bears	1	01:13	C.Santos 44 yd. Field Goal (14-49, 7:00)	3	3	
Bears	2	08:10	A.Robinson 24 yd. pass from N.Foles (C.Santos kick) (4-80, 2:28)	3	10	
Bears	2	01:39	C.Santos 29 yd. Field Goal (7-50, 2:13)	3	13	
Saints	2	00:03	J.Cook 16 yd. pass from D.Brees (W.Lutz kick) (9-68, 1:36)	10	13	
Saints	3	09:19	W.Lutz 27 yd. Field Goal (4-7, 1:32)	13	13	
Saints	3	05:04	W.Lutz 39 yd. Field Goal (8-19, 3:30)	16	13	
Saints	4	09:57	T.Hill 20 yd. pass from D.Brees (W.Lutz kick) (7-64, 4:14)	23	13	
Bears	4	03:32	D.Mooney 3 yd. pass from N.Foles (C.Santos kick) (11-75, 6:25)	23	20	
Bears	4	00:13	C.Santos 51 yd. Field Goal (12-35, 1:38)	23	23	
Saints	OT	01:36	W.Lutz 35 yd. Field Goal (7-52, 2:12)	26	23	

CHICAGO BEARS

ATT CP	YDS SK/YD	TDLGI	NT RTG
41 31	280 1/8	2 47	0 109.8
41 31	280 1/8	2 47	0 109.8
	41 31	41 31 280 1/8	

PΑ	SSING	ATT	CP	YDS	SK/YD	TD	LG	INT	RT
Ni	ck Foles				5/39				
TO	TAL	41	28	272	5/39	2	50	1	92.
	ISHING	А	ш	Υ	DS A	VG			П
Da	vid Montgomery		21		89	4.2		38	

RUSHING	ATT	YDS	AVG	LG	TD
Alvin Kamara	12	67	5.6	20	0
Taysom Hill	5	35	7.0	12	0
Latavius Murray	8	17	2.1	4	0
Drew Brees	3	4	1.3	3	0
Michael Burton	1	1	1.0	1	0
Deonte Harris	1	-2	-2.0	-2	0
TOTAL	30	122	4.1	20	0

RUSHING	ATT	YDS	AVG	LG	Tυ
David Montgomery	21	89	4.2	38	0
Cordarrelle Patterson	1	4	4.0	4	0
Mitchell Trubisky	1	3	3.0	3	0
TOTAL	23	96	4.2	38	0

RECEIVING	NO	YDS	AVG	LG	Ш
Alvin Kamara	9	96	10.7	47	0
Jared Cook	5	51	10.2	16t	1
Tre'Quan Smith	5	43	8.6	14	C
Deonte Harris	3	19	6.3	8	C
Latavius Murray	3	14	4.7	9	C
Taysom Hill	2	30	15.0	20t	1
Austin Carr	1	10	10.0	10	C
Josh Hill	1	7	7.0	7	C
Juwan Johnson	1	5	5.0	5	C
Tommylee Lewis	1	5	5.0	5	C
TOTAL	31	280	9.0	47	2

RECEIVING	NO	YD5	AVG	LG	TI.
Anthony Miller	8	73	9.1	16	0
Allen Robinson II	6	87	14.5	28	1
Darnell Mooney	5	69	13.8	50	1
David Montgomery	2	16	8.0	9	0
Jimmy Graham	2	13	6.5	11	0
Cordarrelle Patterson	2	1	0.5	5	0
Javon Wims	1	9	9.0	9	0
Cole Kmet	1	2	2.0	2	0
Ryan Nall	1	2	2.0	2	0
TOTAL	28	272	9.7	50	2

TOP DEFENSE	TOT	SOLO	AST	SCK	YDS	INT
C.J. Gardner-Johnson	8	7	1	0.0	0.0	0
Malcolm Jenkins	8	5	3	1.0	9.0	0
Marshon Lattimore	8	7	1	0.0	0.0	1

TOP DEFENSE	TOT	SOLO	AST	SCK	YDS	INT
Roguan Smith	11	9	2	0.0	0.0	0
Danny Trevathan	9	6	3	0.0	0.0	0
Eddie Jackson	8	6	2	0.0	0.0	0

FIELD GOALS	FGM/FGA PER	CENT	RESULTS
Wil Lutz	4-5	80.0	(38) 27RU (27, 39, 35)
TOTAL	4 E	00.0	

FIELD GOALS	FGM/FGA	PERCENT	RESULTS
Cairo Santos	3-3	100.0	(44, 29, 51)
TOTAL	3-3	100.0	

TEAM STATISTICS	SAINTS	BEARS
First Downs	23	18
3rd Down Eff. (Made/Att/Pct)	2/13/15%	5/15/33%
4th Down Eff. (Made/Att/Pct)	2/3/67%	2/3/67%
Total Net Yards	394	329
Total Plays	72	69
Yards Per Play	5.5	4.8
Rushes/Net Yards	30/122	23/96
Net Passing	272	233
Pass Attempts/Completions	41/31	41/28
Had Intercepted	0	1
Sacked/Yards Lost	1/8	5/39
Punts/Average	4/38.3	4/50.0
Penalties/Yards	5/45	7/53
Fumbles/Lost	3/0	0/0
Possession Time	35:15	33:09

BEARS 7



BERRS LAST PLAYOFF GAME: WILDCARD . 2018



2018 • Wild Card Eagles 16, Bears 15 Soldier Field (62,462) Sunday, Jan. 6, 2019

TEAM	1	2	3	4	F
EAGLES	3	0	7	6	16
BEARS	0	6	0	9	15

FIRST OUARTER

Eagles 9:32 J. Elliott 43 yd. Field Goal

SECOND OUARTER

Bears 9:38 C. Parkey 36 yd. Field Goal Bears 0:00 C. Parkey 29 yd. Field Goal

THIRD QUARTER

Eagles 5:20 D. Goedert 10 yd. pass from N. Foles

FOURTH OUARTER

Bears 14:13 C. Parkey 34 yd. Field Goal
Bears 9:04 A. Robinson II 22 yd. pass from M. Trubisky
Eagles 0:56 G. Tate 2 yd. pass from N.Foles

	EAGLES	BEARS
FIRST DOWNS	21	17
3RD DOWN	6-13	5-16
TOTAL NET YARDS	300	356
OFF PLAYS	64	63
AVG GAIN	4.7	5.7
RUSHING NET	42	65
PASSING NET	258	291
PENALTIES (YDS)	3 (25)	3 (52)
TURNOVERS	2	0
PUNTS (AVG)	5 (45.2)	6 (40.5)
TDS	2	1
FGS	1-1	3-4
TO REMAIN	0	0
TIME OF POSS	30:48	29:12

PASSING LEADERS

EAGLES – N. Foles: 25/40, 266 yds, 2 TDs, 2 INT. **BEARS –** M. Trubisky: 26/43, 303 yds, 1 TD.

RUSHING LEADERS

EAGLES - D. Sproles: 13-21 yds. **BEARS -** J. Howard: 10-35 yds.

RECEIVING LEADERS

EAGLES - A. Jeffery: 6-82 yds. **BEARS -** A. Robinson: 10-143 yds.

The Bears reached the playoffs for the first time in eight years and generated hope for the future. But their magical and resurgent season came to a heartbreaking end Sunday.

Cody Parkey's 43-yard field goal attempt hit the left upright and then the crossbar before tumbling back onto the field play with :05 remaining, enabling the Eagles to escape with a 16-15 victory in an NFC wild-card playoff game at Soldier Field. It appeared that the kick deflected off the fingertip of Eagles defensive tackle Trevvon Hester.

It was an ending that no one would believe if it were written in a movie script, given that it was the sixth time this season that Parkey missed a kick by hitting an upright.

It was a crushing way to finish a memorable season, one in which the Bears won their first NFC North title since 2010 with a 12-4 record—and brought fun back to football in Chicago with a stifling defense, exciting new offense and a slew of trick plays.

Parkey's missed kick came after the Eagles had taken a 16-15 lead on Nick Foles' 2-yard touchdown pass to Golden Tate on fourth-and-goal with :56 left in the game. The Bears defense had stopped the Eagles on three plays from the 2 before the go-ahead TD.

After Tarik Cohen returned the ensuing kickoff 35 yards to his own 42, Mitchell Trubisky completed passes of 25 and eight yards to Allen Robinson II to put the Bears in position to win the game from the Eagles' 25 with :10 to play.

As Parkey lined up for the 43-yard attempt, the Eagles called a timeout to ice him. The ball was still snapped so he could get what amounted to a practice kick and Parkey split the uprights. Unfortunately for the Bears. he missed the one that counted.

In a seesaw game that featured three lead changes, the Bears trailed 3-0 after the first quarter, led 6-3 at halftime and were down 10-6 after three periods.

The Chicago offense mustered only three field goals on its first eight possessions extending into the fourth quarter, settling for Parkey kicks of 36, 29 and 34 yards on three red-zone drives.

The Bears finally produced their first and only touchdown of the game on Trubisky's 22-yard pass to Robinson down the right sideline with 9:04 left in the fourth quarter. Taylor Gabriel was stopped short of the goal line on the subsequent two-point conversion attempt. but the Bears led 15-10.

The six-play, 80-yard drive was highlighted by Trubisky passes of 34 yards to Joshua Bellamy and 19 yards to Gabriel on third-and-11 from the Chicago 19.

The Bears defense had played well up until that point, permitting 10 points but also intercepting two Foles passes and forcing three three-and-outs.

Foles, however, followed by engineering the game-winning 12-play, 60-yard drive by completing 6 of 10 passes for 59 yards to five different receivers.

-- Larry Mayer, Chicago Bears Senior Writer



BEARS TOP PERFORMERS ALL-TIME VS. SAINTS

Top Team Performances vs. Saints

* - Records since 1950

	Necolus since 1550
Offense:	
Total Net Yards:	493 (9/18/83)
Net Passing Yards:	340 (10/6/13)
Net Rushing yards:	246 (10/7/84)
Rushing TDs:	. 2 (Five times, 12/11/08)
Receiving TDs:	3 (Six times, 12/30/07)
Points Scored (1920):	42 (12/21/75)
Largest Margin of Victory (1920):	25 (12/21/75)
First Downs:	21 (9/22/02)
3rd Down Conversions:	8/19 (10/3/99)
4th Down Conversions:	3/3 (10/3/99)
Rushing Attempts:	
Fewest Rushing Attempts:	25 (10/6/13)
Passing Attempts:	51 (12/20/70)
Fewest Passing Attempts:	22 (10/27/91)
Completions:	26 (12/20/70)
Fewest Offensive Penalties:	2 (9/14/80)
Time of Possession (1981):	38:37 (9/18/83)

Defense:

Fewest Net Yards Allowed:	219 (9/14/80)
Fewest Pass Yds Allowed:	129 (12/21/75)
Fewest Rush Yds Allowed:	68 (12/21/75)
Fewest Pts Allowed:	7 (10/7/84)
Sacks:	6 (9/14/80)
Passes Defensed (1991):	10 (12/30/07)
Interceptions:	4 (Two times, 12/20/70)
Turnovers:	6 (9/18/83)
Opp. Penalties:	11-98 (9/14/80)

Special Teams:

Punt Returns:	6 (12/20/70)
Punt Return Yards:	64 (12/30/84)
Kick Returns:	6 (10/2/77)
Kick Return Yards:	192 (12/11/08)
PR Touchdowns:	1 (12/30/07)
KR Touchdowns:	1 (2x Last: 10/20/19)
Field Goals Made:	3 (Three times, 9/22/02)
Field Goal Long:	50 (12/1/68)
Punts:	12 (10/5/97)
Punts In20:	4 (12/30/07)



Did you know: On Oct. 20, 2019. Cordarrelle Patterson returned a kickoff 102 yards for a TD. It was Patterson's seventh career KOR for a TD. His next one would tie the NFL record in the Super Bowl era, with Josh Cribbs (8) & Leon Washington (8).

Top Individual Performances vs. Saints

* - Records since 1960

Offense:	
Net Passing Yds:	358 (J. Cutler, 10/6/13)
Pass Attempts:	54 (M. Trubisky, 10/20/19)
Completion Pct:	72.7 (J.Cutler, 10/6/13)
QBR:	131.1 (D. Krieg, 10/13/96)
Receiving Yards:	218 (A. Jeffery, 10/6/13)
	Allen Robinson II 10/20/19)
Receptions by a RB:	10 (M. Forte, 9/18/11)
Receiving Yards by a RB:	117 (M. Forte, 9/18/11)
Rush Yards:	183 (W. Payton, 9/14/80)
Rush Attempts:	32 (W. Payton, 10/7/84)
Rush TDs:	2 (W. Payton, 10/2/77)
Receiving TDs:	3 (Two times, 9/18/83)
Offensive Touches:	34, (W. Payton, 10/7/84)
1st Down Rec (1994):	
1st Down Rush (1994):	6 (C. Enis, 10/3/99)
Overall TDs:	6 (A. Thomas, 10/5/03)
Points Scored:	18 (Three tied, 9/18/83)

Defense:

Tackles:	14 (L. Briggs, 10/6/13)
Tackles For Loss:	3 (L. Briggs, 10/6/13)
Sacks:	3 (M. Hartenstine, 9/18/83)
Sack Yards:	19 (W.Holdman, 10/3/99)
Interceptions:	2 (T. Schmidt, 9/18/83)
Interception Ret. Yds	40 (V. Livers, 12/21/75)
Interception Long	40 (V. Livers, 12/21/75)
Fumbles Forced:	1 (20 times, 10/29/17)
Passes Defensed:	3 (A. Brown, 12/30/07)

Special Teams:

Tackles:	3 (Four times, 10/29/17)
Punt Return Yards:	64 (D.Hester, 12/30/07)
PR Touchdowns:	D. Hester (12/30/07)
Kick Return Yards:	179 (D. Manning, 12/11/08)
KR Touchdowns:	1 (2x Last: C. Patterson, 10/20/19)
Field Goals:	3 (Three times, 9/22/02)
Field Goal Long:	50 (M. Percival, 12/1/68)
Punts:	12 (T. Sauerbrun, 10/5/97)
Punt Long:	61 (P. O'Donnell, 10/29/17)
Punts In20:	4 (B. Maynard, 12/30/07)



Did you know: The Bears defeated the Saints 39-14 in the NFC Championship game at Soldier Field on January, 21, 2007 to advance to their first Super Bowl since 1985. RB Thomas Jones paved the way with 123 rushing yards and two TDs.



CONNECTIONS

Coaching connections:

- Bears defensive coordinator Chuck Pagano coached the University of Miami's secondary and special teams (1995-00) where he overlapped with Saints senior offensive assistant Curtis Johnson who was on staff for one season in 1995.
- Bears special teams coach Chris Tabor coached with Saints secondary coach Aaron Glenn for the Cleveland Browns (2014-15) holding the same positions.
- Bears offensive coordinator Bill Lazor held the same position with the Miami Dolphins (2014-15) where he coached with Saints special teams coach Darren Rizzi (2009-18).
- Bears assistant offensive line coach Donovan Raiola played for the Omaha Nighthawks of the United Football League where he was teammates with Saints defensive assistant Michael Wilhoite in 2011.

Former Saints:

- Bears GM Ryan Pace spent 13 years in the New Orleans personnel department (2002-14). He started as a scouting assistant and worked up the ranks to director of player personnel (2013-14).
- Bears director of player personnel Josh Lucas spent 10 seasons (2005-14) in the Saints personnel department primarily as an area and regional scout.
- Bears director of football administration Joey Laine spent 10 years with the Saints with a majority of his time as the teams salary cap analyst/pro personnel.
- Bears defensive lineman Akiem Hicks was drafted in the 3rd round by the Saints in 2012. Hicks played three seasons (2012-14) for New Orleans logging 6.5 sacks.
- Jimmy Graham played for New Orleans for five seasons (2010-2014), holding the career record among tight ends for receptions, receiving yards and receiving TDs (386 catches for 4,752 yards and 51 TDs)

Former Bears:

- Saints head coach Sean Payton had a brief stint with the Bears as a player in 1987. The former quarterback appeared in three games completing 8 of 23 passes for 79 yards.
- Saints senior offensive assistant Curtis Johnson coached the Bears wide receivers for one season (2016).
- Saints assistant offensive line and run game coach Brendan Nugent served as the Bears offensive quality control coach from 2013-14.
- Saints FB Michael Burton played for the Bears in 2017-18. He played in 24 games over the two seasons.

College connections:

- Bears kicker Eddy Pineiro kicked at the University of Florida from 2016-17 where he overlapped with Saints linebacker Alex Anzalone (2013-16) for one season in 2016.
- Bears defensive lineman Mario Edwards Jr was teammates with Saints quarterback Jameis Winston, defensive back PJ. Williams at Florida State where they helped win the BCS National Championship in 2013

Professional connections:

- Bears LB Danny Trevathan and Saints WR Emmanuel Sanders were key contributors for the Super Bowl 50 winning Denver Broncos in 2015. They spent two seasons together (2014-15).
- Bears defensive lineman Akiem Hicks played 13 games for the New England Patriots in 2015 where he played alongside Saints defensive lineman Malcom Brown.
- Brown was also teammates with Bears wide receiver Cordarrelle Patterson in 2018 with the Patriots during their Super Bowl campaign.
- Patterson and defensive lineman Mario Edwards Jr. were also teammates with Saints tight end Jared Cook for one season (2017) with the Oakland Raiders.
- Bears defensive back Buster Skrine played four seasons for the New York Jets (2015-18) where he played with Saints linebacker Demario Davis for two seasons in 2015 and 2018.
- Bears defensive back Buster Skrine (2011-14) played for the Cleveland Browns overlapping with Saints linebacker Craig Robertson who played five seasons with the Cleveland Browns (2011-15) and Johnson Badesmosi (2012-15).
- Bears QB Nick Foles was a member of the 2017 Super Bowl winning Philadelphia Eagles teaming up with Saints defensive back Patrick Robinson for one year.

Hometown Ties:

- Saints head coach Sean Payton played quarterback at Eastern Illinois (1982-86). Payton then spent one season coaching the quarterbacks at Illinois in 1996.
- Saints linebackers coach Michael Hodges coached at Eastern Illinois from 2014-16.
- Saints offensive lineman Terron Armstead attended Cahokia High School and was the Belleville News-Democrat Class 1A-2A Track and Field Athlete of the Year.
- Saints defensive back Justin Hardee played wide receiver at Illinois (2012-16).



2020 HONORS AND AWARDS







2021 PRO BOWL SELECTIONS

LB KHALIL MACK

Mack and Patterson represent the 16th and 17th Bears selected to the Pro Bowl since the start of the 2016 season under general manager Ryan Pace. They're also Chicago's 13th and 14th selections since the beginning of the 2018 season under Matt Nagy.

Mack is headed to his sixth consecutive Pro Bowl after being selected three times as a member of the Oakland Raiders from 2015-17 in addition to three straight selections as a member of the Bears (2018-20). The 2016 NFL Defensive Player of the Year led the Bears with 9.0 sacks in 2020 and also has one interception for 33 yards. A constant presence in the backfield, Mack has 56.5 quarterback hurries, which was third-best in NFL, behind Shaquil Barrett (TB) 60.0 and Aaron Donald's (LAR) 69.0.

Mack, now earning his third Pro Bowl selection in Chicago, becomes the eighth Chicago linebacker to gather at least three Pro Bowl honors, joining George Connor (4), Joe Fortunato (5), Lance Briggs (7), Brian Urlacher (8), Bill George (8), Dick Butkus (8) and Mike Singletary (10).





KR CORDARRELLE PATTERSON

Patterson was standout performer all year as a return specialist and is headed to his second straight Pro Bowl and fourth overall after being selected twice as a member of the Minnesota Vikings in 2013 and 2016. Patterson, who led all NFC kick returners in 2019, once again held the top spot in the NFL in kick return yards (1,017). He also remains one of four players in the NFL and the only player in the NFC to have returned a kickoff for a touchdown.

In addition to his single-season accolades in 2020, Patterson also made NFL history in Week 10 versus Minnesota after opening the second half by recording a franchise-record breaking 104-yard kickoff return, eclipsing Gale Sayers' 103-yard touchdown against the Steelers in 1967. It was Patterson's eighth career kickoff return for a touchdown, which tied the NFL record in the Super Bowl era with Josh Cribbs and Leon Washington.

BEARS IN THE PRO BOWL UNDER GM RYAN PACE

2016: Kyle Long, T (3)

2017: Jordan Howard, RB (1) Josh Sitton, G (1, 4)

2018: None

2019: Tarik Cohen, RB (1) Kyle Fuller, CB (1) Akiem Hicks, DL (1) Eddie Jackson, S (1) Charles Leno Jr., OL (1) Khalil Mack, LB (1,4) Mitchell Trubisky, QB (1) Cody Whitehair, OL (1) 2020: Kyle Fuller, CB (2) Eddie Jackson, S (2) Khalil Mack, LB (2,5) Cordarrelle Patterson. ST (1,3)

2021: Khalil Mack, LB (3,6) Cordarrelle Patterson, KR (2,4)

NOTE: () Number in parentheses indicates Pro Bowl appearances. If multiple numbers are listed, Bears total listed first followed by total appearances



LB . KHALIL MACK NOTES



- LB KHALIL MACK finished with a team-high 9.0 sacks. In three full seasons with Chicago, he has logged 30.0 sacks and 14 forced fumbles.
- Mack has appeared in two career playoff games, one with the Raiders in 2016 and one with the Bears in 2018.

Year	TM	Result	Sk	Tkls	TFLs (BHits
1/7/2017	OAK	L 14-27	0	11	2	0
1/6/2019	CHI	L 15-16	0	6	1	2

CONSISTENT FORCE

 Since joining Chicago in 2018, Mack ranks among the leagues best in sack totals over the last three seasons (2018-20).

Player	Sk
1. Aaron Donald	46.5
2. T.J. Watt	42.5
3. Myles Garrett	35.5
4. Cameron Jordan	35
5. Za'Darius Smith	34.5
6. Chandler Jones	33
7. Chris Jones	32
8. Shaquil Barrett	30.5
9. Jason Pierre-Paul	30.5
10. Khalil Mack	30

- Mack recorded at least one sack in four consecutive games (Weeks 5-8). His streak of four consecutive games recording a sack tied his longest sack streak with Chicago, his first four games as a Bear to begin 2018.
- Mack has recorded at least 1.0 sack in 23 of 46 games for the Bears in his first two plus seasons, with the Bears going 16-7 in those games: 7-2 in 2018, 5-2 in 2019, and 4-3 in 2020.
- Mack's 66.5 sacks since the start of 2015 are third most in the NFL behind the Rams' Aaron Donald (76.5) and Arizona's Chandler Jones (73.5).

PRIMETIME MACK

 In 13 primetime games with the Bears, Mack has recorded 11.0 sacks for minus-94 yards, eight forced fumbles, two fumble recoveries, and two INTs, one that was returned for a touchdown.

iivis, one that was returned for a touchdown.							
Year	Орр	Result	Sk	FF	FR	TFL	s QBHs
9/9/2018	GB*	L 23-24	1	1	1	0	0
9/17/2018	SEA	W 24-17	1	1	0	1	0
11/18/2018	MIN	W 25-20	1	1	1	1	2
12/9/2018	LAR	W 15-6	1	1	0	2	3
9/5/2019	GB	L 10-3	0	1	0	1	0
9/23/2019	WAS	W 31-15	2	2	0	0	2
11/17/2019	LAR	L 17-16	0	0	0	0	0
12/5/2019	DAL	W 31-24	1	0	0	1	3
12/23/19	KC	L 26-3	1	0	0	1	1
10/8/2020	TB	W 20-19	2	0	0	2	3
10/26/2020	LAR	L 24-10	1	1	0	1	1
11/16/2020	MIN**	L 19-13	0	0	0	0	0
11/29/2020	GB	L 41-25	0	0	0	0	0
Totals:			11	8	2	10	15

*Had a 27-vard INT for a TD: **Had a 33-vard INT return

2ND HALF GAME WRECKER

- Mack has 21.0 3rd-quarter sacks since the start of 2015, the most in the NFL, ahead the Rams' Aaron Donald (20.5). He also has 41 sacks in the second half/overtime during that span, which is second best in the NFL behind Donald (48).
- Since entering the league in 2014, Mack has recorded 69.5 sacks and 23 forced fumbles. Since then, only Mack and Chandler Jones have totaled 60+sacks and 20+ forced fumbles. Among active players only 7 defenders are in the 60 sack/20 FF club, including teammate Robert Quinn

C	ciub, including teammate Robert Quinn.				
_	Player	G	Sk	FF	
1.	Von Miller	135	106	26	
2.	J.J. Watt	128	101	25	
3.	Chandler Jones	124	97	27	
4.	Ryan Kerrigan	156	97.0	26	
5.	Carlos Dunlap	163	87.5	20	
6.	Robert Quinn	140	82.5	28	
7.	Khalil Mack	110	70.5	23	



MACK NOTES CONTINUED

	2020 NFL QB Knockdowns & Hurries Leaders					
	Player	Knockdowns	Hurries	<u>Total</u>		
1.	Aaron Donald	24.5	69.0	93.5		
2.	T.J. Watt	39.5	43.0	82.5		
3.	Shaquil Barret	tt 16.0	60.0	76.0		
4.	Myles Garrett	18.0	53.5	71.5		
5.	Chris Jones	27.5	41.5	69.0		
6.	J.J. Watt	17.0	50.5	67.5		
7.	Khalil Mack	10.0	56.5	66.5		

UNDER PRESSURE

USING THE FORCE

- Mack's 22 forced fumbles since the start of 2015 are most in the NFL during that span ahead of Arizona's Chandler Jones (21).
- Since 2018 when he joined Chicago, he ranks second in forced fumbles, only behind T.J. Watt.

Player	FF
1. T.J. Watt	16
2. Khalil Mack	14

 Mack has recorded three seasons ('16,'18,'19) of at least five Forced Fumbles which is the most among active players for defenders with 5+ forced fumbles in a season.

Chicago Bears Career Leaders: Forced Fumbles

cilicago bears car	cci Ecauci.	o. I OICCU I UIIID
Player	Games	FF
1. Charles Tillman	156	42
2. Richard Dent	170	34
3. Lance Briggs	173	16
4. Alex Brown	127	16
5t. Khalil Mack	46	14
5t. Steve McMichael	191	12
7t. Shaun Gayle	144	11
7t. Brian Urlacher	182	11

Chicago Bears Career Leaders: QB Hits (Since 2006)

Player	Games	QB Hits
1. Akiem Hicks	67	77
2. Alex Brown	127	59
3. Adewale Ogunleye	87	57
4. Julius Peppers	64	52
5. Israel Idonije	134	50
6. Tommie Harris	104	47
7. Khalil Mack	46	45

Most multi-sack games in NFL (since 2015)

Player	Coun
•	
1. Aaron Donald	16
2. Chandler Jones	15
3. Cameron Jordan	14
4. Khalil Mack	13
5. Ryan Kerrigan	12
6. J.J. Watt	11

52's Multi-Sack games (14)			
Date	Opponent	S-Yds.	
12/7/14	vs. San Francisco	2-14	
9/27/15	at Cleveland*	2-11	
11/29/15	at Tennessee*	2-13	
12/6/15	vs. Kansas City	2-10	
12/13/15	at Denver*	5-32	
10/30/16	at Tampa Bay*	2-12	
11/6/16	vs. Denver*	2-17	
10/1/17	at Denver	2-10	
12/17/17	vs. Dallas	2-8	
9/23/18	at Arizona*	2-7	
11/11/18	vs. Detroit*	2-11	
12/16/18	vs. Green Bay	2.5-15	
9/23/19	at Washington*	2-23	
10/8/20	vs. Tampa Bay*	2-14	
(*Denotes win; note: joined Bears in 2018)			

Macks career sacks by Quarterback (70.5)

Macks career sacks by	/ Qua
Brock Osweiler	6
Aaron Rodgers	5.5
Alex Smith	5.5
	5
Kirk Cousins	4.0
Tom Brady	3
Josh McCown	3
Dak Prescott	3
,	2
, ,	2
	2
	2 2
	2
	2
,	2
•	2 2 2
	2
	2
	2
•	2
,	1
1.1	1
	1
	1
	1
	1
, ,	1
	1
	1
	1
	1
Matt Ryan	0.5
	Aaron Rodgers Alex Smith Trevor Siemian Kirk Cousins Tom Brady Josh McCown Dak Prescott Jared Goff Teddy Bridgewater Phillip Rivers Collin Kapernick Geno Smith Marcus Mariota Joe Flacco Jameis Winston Sam Bradford Matthew Stafford Case Keenum Daniel Jones Kyle Orton Jay Cutler Blake Bortles Cam Newton Tyrod Taylor Russell Wilson Ryan Fitzpatrick Eli Manning Patrick Mahomes Drew Brees



WR · ALLEN ROBINSON II NOTES



 WR ALLEN ROBINSON II was the Bears leading receiver for the second straight season with 102 receptions, 1,213 receiving yards and was tied with six receiving TDs. His 102 receptions were sxith in the NFL.

Reception Leaders (2020)

6. Allen Robinson, (CHI)	102
5. Travis Kelce, (KC)	105
4. Darren Waller, (LV)	107
3. Davante Adams, (GB)	115
2. DeAndre Hopkins, (ARZ)	115
1. Stefon Diggs, (BUF)	127

100 CATCH SEASON

- With his 10 receptions in Week 16, he eclipsed 100 receptions on the season for the first time in his career. It marked the first 100-catch season by a Bears player since Matt Forte in 2014 (102) and the first by a WR since Brandon Marshall in 2013 (100).
- Robinson joined Brandon Marshall as the only Bears player to have caught 100+ passes and recorded 1,200+ yards in a season. Marshall completed this feat twice, in 2012-13.

Most receptions in a single-season in franchise history

1. Brandon Marshall, 2012	118
2t. Allen Robinson, 2020	102
2t. Matt Forte, 2014	102

BACK-TO-BACK 1,000-YARDS

 With a 35-yard reception in the third quarter in Week 14 vs. HOU, he eclipsed 1,000 yards for the season. He became the fifth Bears player ever to post back-to-back 1,000-yard campaigns.

Player	Years	Receiving Yards
Allen Robinson II	(2019-20)	1,147 & 1,250
Alshon Jeffery	(2013-14)	1,421 & 1,133
Brandon Marshall	(2012-13)	1,508 & 1,295
Marty Booker	(2001-02	1,071 & 1,1189
Curtis Conway	(1995-96)	1,037 & 1,049

250/3,000 CLUB

 Robinson has totals over 250 receptions and 3,000 receiving yards since joining the Bears in 2018. He is one of nine Bears to have those totals in a Bears uniform.

Player/Years	Gms	Rec.	Yards
1. Johnny Morris 1958-67	121	356	5,059
2. Alshon Jeffery 2012-16	63	304	4,549
3. Walter Payton 1975-87	190	492	4,538
4. Mike Ditka 1961-66	84	316	4,503
5.Curtis Conway 1993-99	92	329	4,498
6 Matt Forte 2008-15	120	487	4,116
7. Marty Booker 1999-03;08	82	329	3,895
8. Brandon Marshall 2012-1	4 45	279	3,524
9. Allen Robinson 2018-pre	s. 45	255	3,151

MILESTONES HIT

- Robinson has had a 20+ yard catch in 14 straight games, the longest streak in franchise history.
- In Week 15, he eclipsed 3,000 receiving yards since joining the Bears in 2018. Only 18 Bears have passed the 3,000 receiving yard mark in their careers.
- Robinson, who played in his 80th career game in Week 8 vs. NO, also recorded his 400th career reception. He became the 17th NFL player to hit career totals of at least 400 receptions, 5,000 receiving yards and 35 TDs by their 80th career game.
- Robinson eclipsed 5,000 career receiving yards with a 27-yard grab in the second quarter vs the Colts in Week
 He is the ninth WR from the 2014 draft class to hit 5,000 career receiving yards and is one of 300 players in NFL history and 40 active players to hit the 5,000-yard milestone.
- Tied a season-high 123 receiving yards in Week 14 vs. HOU
- He has 16 career 100-yard performances, eight coming with Chicago.



ROBINSON II CONTIUNED

5 FOR 75

 Robinson has been a consistent go to target since his arrival in 2018. He is tied for fourth in Bears history in total games of recording at least 5 receptions and over 75 yards.

Player/Rank	Times
1. Alshon Jeffery	23
2. Brandon Marshall	23
3. Mike Ditka	21
4t. Allen Robinson	20
4t. Johnny Morris	20
6. Curtis Conway	17
7. Harlon Hill	16
8. Marcus Robinson	15

- Additionally, Robinson's 20 games of 5+ catches and 75 yards, is eighth among all NFL pass catchers since 2018.
- Since joining the Bears in 2018, Robinson has totaled 255 receptions for 3,151 yards and 17 TDs and is starting to work his way up the franchises all-time lists.

All-time Chicago Bears receptions leaders (5-13): Player/Rank Receptions

Player/Rank	Recepti
5. Curtis Conway	329
6. Mike Ditka	316
7. Alshon Jeffery	304
8. Neal Anderson	302
9. Brandon Marshall	279
10. Matt Suhey	260
11. Allen Robinson	255
12. Bobby Engram	246
13. Desmond Clark	242

*Robinson needs 6 more catches to break into the top ten in franchise history.

THREE OF A KIND

- Robinson's streak of recording 3+ catches in consecutive games came to an end in Week 17. Robinson had a streak of 23 games catching 3+ passes which started on 11/24/19.
- Robinson has caught at least one pass in all 88 career regular season games in which he has played

Most Consecutive Games with 1+ Reception to Start Their Career. Active Streaks

reak	<u>Dates</u>
126	9/09/2013 - present
88	9/07/2014 - present
86	10/04/2015 - present
84	9/13/2015 - present
	126 88 86

10 CATCH DAYS

 This season, Robinson has logged three games of 10 receptions (Week 3 at ATL, Week 5 vs. TB & Week 16 at JAX). He is tied with Alshon Jeffery and Brandon Marshall for the most 10+ reception games in Bears history.

10+ reception games, Bears history

1t. Allen Robinson 5

1t. Alshon Jeffery 5

1t. Brandon Marshall 5

3t. Matt Forte

3t. Johnny Morris 4

 His three 10+ reception games this season is tied for third most, only behind Davante Adams and Stefon Diggs (5).

REST OF THE REST

Since joining the Bears in free agency in 2018, Robinson ranks among the top WRs in the NFL.

NFL WR Reception leaders (2018-present)

Player/Rank	Receptions
1. DeAndre Hopkins	334
2. Michael Thomas	314
3. Davante Adams	309
4. Keenan Allen	301
5. Stefon Diggs	292
6. Robert Woods	266
7. Julio Jones	263
8. Allen Robinson	255

2014 LOADED WR CLASS

The 2014 WR draft class has produced five Pro Bowlers as well as 10 players that have recorded over 300 career receptions. Robinson ranks third in yards per game among the stacked draft class.

Player	Y/G	Rec.	Yards	TDs
1. Odell Beckham J	r. 83.3	487	6,830	51
2. Mike Evans	78.3	529	8,220	61
3. Allen Robinson	70.8	455	5,962	39
4. Brandin Cooks 6	55.8	472	6,714	38
5. Jarvis Landry	53.4	631	6,977	35

DEEP THREAT

 Robinson ranked fourth in the NFL in receptions over 20+ yards this season.

Player	20+
Calvin Ridley (ATL)	23
Travis Kelce (KC)	23
Justin Jefferson (MIN)	23
Allen Robinson (CHI)	22

Most 20+ yd receptions by a Bears player in a season (since 1991)
1t. Allen Robinson 22 (2020)

1t. Marcus Robinson 22 (1999)

3. Jeff Graham 21 (1995)



ROBINSON II CONTIUNED

TOUCHDOWNS X2

 Caught two TDs on eight receptions for 74 yards at Green Bay in Week 12. It was Robinson eighth career multi-TD game and his fourth as a Bear. Robinson is only four off from Harlon Hill's eight multi-TD games, which is the most in Bears history.

Player	Count
1. Harlon Hill	8
2. Dick Gordon	7
3t. Curtis Conway	6
3t. Mike Ditka	6
5t. Willie Gault	5
5t. Brandon Marshall	5
5t. Bill McColl	5
5t. Johnny Morris	5
9t. Allen Robinson	4
9t. James Scott	4

• Robinson's mark also ranks among the league's best since his rookie season in 2014:

Player	Count
1. Antonio Brown	15
2t. Odell Beckham Jr.	12
2t. Davante Adams	13
4. Mike Evans	11
5t. Tyreek Hill	10
5t. DeAndre Hopkins	10
7t. Allen Robinson	8
7t. Julio Jones	8
7. T.Y. Hilton	8
7t. Jordan Reed	8

MOVE THE STICKS

 Out of his 100 receptions. 68 of them have resulted in first down conversions, sixth most in the NFL this season.

Player	1st down receptions
1. Travis Kelce, KC	79
2. DeAndre Hopkins,	ARI 75
3t. Stefon Diggs, BUF	73
3t. Davante Adams, (GB 73
5. Darren Waller, LV	69
6. Allen Robinson II	68



LB · ROOUAN SMITH NOTES



- LB ROQUAN SMITH finished the season as the only NFL defender to record over 100 tackles, 10 tackles for loss and have at least two sacks and interceptions.
 These totals have only been accomplished three times now since 2015.
- Has logged three straight seasons with 100+ tackles.
 He is one of 15 different defenders to have three consecutive seasons of 100+ tackles in 2018, '19 and '20.

LEADING THE WAY

- Became the first Chicago defender to have three straight seasons of 100-plus tackles, since Lance Briggs did so for six seasons (2004-2009).
- Smith was second in the NFL in TFL (18), only behind T.J. Watt (23).
- His 18 TFLs were the most by a Bears defender since Brian Urlacher had 19 in 2002.
- Smith lead the Bears defense with 139 tackles, which was sixth in the NFL. Additionally, he was tied for second in the NFL in solo tackles (97).

NFL combined tackle leaders (2020)

NFL combined tackle leade	rs (ZU
1. Zach Cunningham HOU.	163
2. Jaylon Smith DAL.	154
3. Blake Martinez NYG.	151
4. Joe Schobert, JAX.	141
5. Devin White TB.	140
6. Roquan Smith CHI.	139

NFL solo tackle leaders (2020)

1. Zach Cunningham HOU.	105
2. Roquan Smith CHI.	98
3. Devin White TB.	97

10+ tackles and 2+ TFL in a game, 2020

PLAYER/TM	Times
1. Roquan Smith	5
2 Devin White (TR)	3

10+ tackles and 2+ TFL in a game (2018-pres)

PLAYER/TM	Times
1. Roquan Smith	6
2. Luke Kuechly (CAR)	5

CHASING GREAT

Most 10+ tackle games in Bears history (since 1987)

PLAYER/TM	Times
1. Brian Urlacher	44
2.Lance Briggs	34
3t. Roquan Smith	17
3t. Danny Trevathan	17
5. Charles Tillman	12

 His 139 tackles ranked fourth most ever in a season by a Bears player, since 1993.

a bears player, silice 1995.					
<u>Player</u>	Season	Total tackles			
1. Dante Jones	1993	189			
2. Brian Urlacher	2002	152			
3. Brian Urlacher	2006	142			
4. Roquan Smith	2020	139			
5. Lance Briggs	2006	134			

 Smith and Brian Urlacher are the only Bears defenders in the last 20 seasons to have recorded at least 120 tackles, 15+ TFL and 4+ sacks.

Player	Year	Tkls	Sk	TFL
1. Brian Urlacher	2002	153	4.5	19
2. Roquan Smith	2020	139	4	17
3. Brian Urlacher	2000	124	8	16
4. Brian Urlacher	2005	122	6	17


PICKED OFF

 Smith intercepted two passes in Week 16 becoming the first Chicago linebacker to have a multi-interception game since Lance Briggs in 2008. Additionally, he is one of 15 defenders and the only LB to have a multi-interception game in 2020.

BEARS 17



OB · MITCHELL TRUBISKY NOTES



 QB MITCHELL TRUBISKY is 29-21 in his career as a starter, including a 25-13 mark since the start of 2018.

PRECISION PRSSER

 Trubisky finished the season completing 199for-297 passing (67.0%). His 67.0% finished tied with Brian Hoyer for best completion % in a Bears single-season (min. of 100 passes).

Player	Comp %
1t. Mitchell Trubisky, 2020	67.0%
2. Brian Hoyer, 2016	67.0%
3t. Mitchell Trubisky, 2018	66.59%

- Trubisky, has 10 career 3+ TD pass games, which is third place in franchise history only behind Jay Cutler (16) and Billy Wade (14).
- In his career the Bears are 13-3 in the 16 games he has posted a QB rating of 100 or higher. His 16 career games posting a QB rating over 100 is tied for third in franchise history.

Player	Games of 100+ QB rating
1. Jay Cutler	29
2. Ed Brown	20
3t. Mitchell Trubisky	r* 16

^{*} Harbaugh, Bukich, McMahon also tied with 16

BEARS

MOVING UP THE LEADERBOARD

 In Week 17, Trubisky hit 1,000 career completions, becoming just the third Bears QB to hit that mark along with Jay Cutler and Jim Harbaugh

Player	Career completions
1. Jay Cutler (2009-2016)	2020
2. Jim Harbaugh (1987-1993)	1023
3. Mitchell Trubisky (2017-pre	s.) 1010

PLAYOFF MITCH

- In his first ever playoff game on 1/6/19 vs.
 Philadelphia, Trubisky broke the Bears record for
 most passing yards in a single-game with 303. It
 was also the only 300-yard game in Bears playoff
 history. In the same game, he set the record for
 most completions in a playoff game (26).
- With 295 passing yards this postseason, he could move to third in career playoff passing yards by a Bears OB.

DCars QD.	
Player	Career playoff passing yards
1. Jim McMahon	967
2. Rex Grossman	783
3. Mike Tomczak	598
4. Jay Cutler	354
5. Mitchell Trubisky	/ 303

MITCH'S MILESTONE WATCH:

- **5** More TD passes to move into third all-time in franchise history, only behind Jay Cutler (154) and Sid Luckman (137). Trubisky is currently fifth with 64 TD passes.
- **959** Passing yards needed to move into third all-time in franchise history, only behind Cutler (23,443) and Luckman (14,686). Trubisky is currently fifth with 10,609 yards.
- Pass completions to move into second place in Bears history only behind Jay Cutler (2,020).
- **64.0** Completion % currently ranks **first** in Bears history among passers with a minimum of 1,500 att.
- 87.2 Passer rating currently ranks first in Bears history among passers with a minimum of 1,500 att.





A DECEMBER TO REMEMBER

 Trubisky had a passer rating of at least 97.0 in all four December games, completing 72.4 percent of his passes with seven touchdowns and two interceptions. Trubisky's 108.5 passer rating in December is the second highest by a Bears QB in a calendar month (minimum 80 attempts) since 1990 – topped by Jay Cutler's 109.7 in September 2010.

Highest Passer Rating by Bears QB in December Player QB Rating 1. Mitchell Trubisky (Dec, 2020) 108.5 2. Jay Cutler (Dec, 2015) 93.5 3. Jim McMahon (Dec. 1982) 91.8

Highest Passer Rating by Bears QB in any month (since 1980)

Player	QB Rating	
1. Jim McMahon (Sept, 1985)	117.3	
2. Jim McMahon (Oct, 1984)	116.3	
3. Jay Cutler (Sept, 2010)	109.7	
4. Mitchell Trubisky (Dec, 2020) 108.5		

300-YARD PERFOMANCES

 His seven career 300+ passing yard games is tied for third most in franchise history.

Player	300-yd gms.	Total gms.
1. Jay Cutler	16	102
2. Billy Wade	9	49
3t. Erik Kramer	7	46
3t. Mitchell Trubisky	7	42

CATCHING FIRE IN THE FOURTH

• Trubisky was one of four passers to have three TD pases in the fourth quarter of a game this season.

3 Passing TDs in 4th Quarter (2020)

1. Nick Foles	3 TDs	9/27/20	
1. Mitchell Trubisky	3 TDs	9/13/20	
1. Baker Mayfield	3 TDs	10/25/20	
1. Drew Lock	3 TDs	11/1/2020	

- The Bears are the first NFL team ever to have two different QBs throw 3+ TD passes in the 4th quarter of a game in the same season. *Credit Elias Sports Bureau*
- The last team with two such QBs to do that in any quarter in the same season was Minnesota in 1999 (Randall Cunningham & Jeff George).

10K, 60 TDS, 63% COMP

 Trubisky, who has made 50 career starts, is only the 15th passer to join this list of QBs who have thrown for 10,000 yards, 60+ TDs and have completed over 62% of passes in their first 50 NFL starts.

(Sorted by newest to oldest)

Player	Cmp %	Yards	TDs
1. Mitchell Trubisky	64.0	10,609	64
2. Patrick Mahomes	66.67	13,620	109
3. Deshaun Watson	67.56	13,375	95
4. Carson Wentz	63.26	12,426	86
5. Dak Prescott	66.75	11,550	74
6. Kirk Cousins	66.22	14,093	82
7. Russell Wilson	63.87	10,407	75
8. Aaron Rodgers	65.08	13,311	94
9. Matt Schaub	65.4	13,114	69
10. Carson Palmer	63.64	12,259	90
11. Ben Roethlisberge	er 63.1	10,558	73
12. Marc Bulger	64.6	13,551	81
13. Chad Pennington	65.73	10,575	67
14. Kurt Warner	66.83	14,372	102
15. Joe Montana	63.46	11,608	73

QUICKEST TO 10K

 With a 16-yard completion to David Montgomery in the third quarter in Week 15, he became the quickest Bears QB (49 games) to hit 10,000 passing yards for his career for a player who began his career in Chicago .He also surpassed 1,000 career rushing yards, becoming the sixth Chicago QB with over 1.000 rushing yards.

Player	Games to 10,000 yards
1. Mitchell Trubisky	49
2. Jim McMahon	58

3. Jim Harbaugh 77 4 .Sid Luckman* 76-80

 Note that Jay Cutler (45 games) and Erik Kramer (47 games) reached 10,000 career passing yards as members of the Bears, but began their careers elsewhere

IOK/IK CLUB

 Trubisky joins Jay Cutler, Jim Harbaugh and Jim McMahon as the only Bears QBs with over 10,000 career passing yards and over 1,000 rushing yards in their Bears careers.

^{*(}Can't get exact game; was 5-9 games into 1946 season)



RR . DAVID MONTGOMERY NOTES



- RB DAVID MONTGOMERY rushed for 1,070 yards on 247 carries (4.3 avg) with eight rushing TDs this season.
- Montgomery's 1,070 rushing yards ranked fifth in the NFL, third in the NFC.
- Montgomery found the endzone for the sixth consecutive week, in Week 17. He is the first Bears player to have scored in six straight weeks since Alshon Jeffery in 2014 and is the first Bears rusher to rush for a TD in five striaght games since Neal Anderson in 1990.

1,000-YARD BACK

- Montgomery rushed for 95 yards on 23 carries in Week 16 with one TD to hit 1,000 rushing yards this season for the first time in his career. He is the Bears first 1,000-yard back since Jordan Howard in 2017.
- It also marks the first time since 2014 that Chicago has produced both a 1,000-yard rusher and receiver in the same season (Alshon Jeffery, 1,133 and Matt Forte, 1,038).

1.000/400 CLUB

- Montgomery finished this season as the only NFL RB to tally over 1,000 rushing yards and over 400 receiving yards.
- He is the first Bear to accomplish this feat since Matt Forte in 2014 and is one of five Bears to ever accomplish this feat (Montgomery, Forte 4x, Anderson 2x, Payton 3x, Sayers.

"SWEET" COMPANY

 In Week 15 at Minnesota, David Montgomery set career-highs with 146 rushing yards on 32 carries with two TDs. He joined Walter Payton as only the second player in Bears history with 30+ carries, 140+ rushing yards, and at least two rushing TDs in single game. Payton completed this feat four times in his career.

Player	Date	Att.	Yds.	TDs	
1. David Montgom	ery 12/20/2020	32	146	2	
2. Walter Payton	12/16/1979	33	157	3	
3. Walter Payton	12/11/1977	32	163	2	
4. Walter Payton	11/13/1977	33	192	3	

BREAKING THE LONG ONE

 In Week 14 vs. Houston, he broke a career-long 80-yard TD run on the Bears first play from scrimmage. It tied the longest TD run by the Bears in the SB era, with Neil Anderson's 80-yard TD run vs. Green Bay on Nov. 27, 1988.

Bears Longest Rushing TDs (Super Bowl Era)

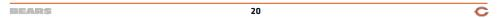
Player	Year	long rush
David Montgomery	2020	80
Neal Anderson	1988	80
Thomas Sanders	1986	75
Walter Payton	1984	72
Walter Payton	1980	69

- His 80-yard run is tied for the fourth longest run in the NFL this season.
- 1. Ronald Jones, TB, 98 (TD)
- 2. Derrick Henry, TEN, 94 (TD)
- 3. Miles Sanders, PHI, 82 (TD)

4t. David Montgomery*, 80 (TD)

*Daniel Jones and Raheem Mostert also tied

 Montgomery also broke a 57-yard run in Week 12.
 He is one of four Bears RBs to have two runs of 57+ yards in the same season, along with Jordan Howard (2016), Matt Forte (2010), and Raymont Harris (1997), since 1994.





MONTGOMERY NOTES CONTINUED

Bears rushing leaders through first two seasons: ayer Gms. Att. Yds. Y/A

Player u		uiiis.	ALL.	tus.	T/A
1.	Jordan Howard	31	528	2,435	4.61
2.	Matt Forte	32	574	2,167	3.78
3.	Gale Sayers	28	395	2,098	5.31
4.	Walter Payton	27	507	2,069	4.08
5.	David Montgomer	v 31	489	1.959	4.01

Bears Yds from Scrimmage (first two seasons):

Player G		Gms.	Yds Scrm.
1.	Matt Forte	32	3,115
2.	Gale Sayers	28	3,052
3.	Jordan Howard	31	2,858
4.	David Montgomery	/ 31	2,582
5.	Walter Payton	27	2,431

YARDS FROM SCRIMMAGE

 Montgomery finished the season fifth in total yards from scrimmage with 1,508. These are the only five players with over 1,500 yards from scrimmage.

Player Scrimmage Yds

5. David Montgomery	1,508
4. Stefon Diggs	1,536
3. Alvin Kamara	1,688
2. Dalvin Cook	1,918
1. Derrick Henry	2,141

DO IT ALL RBS

 Montgomery's 54 receptions were fifth for RBs and his 438 receiving yards were fourth. Last season, he had 25 receptions for 185 yards total for the season.

Most receptions by Bears RBs, first two seasons

1. Tarik Cohen (2017-18)	124
2. Matt Forte (2008-09)	120
3. David Montgomery (2019-20) 79
4. Gale Sayers (1965-66)	63
5. Roland Harper (1975-76)	56

HITTING STRIDE

 Over the last six weeks of the season (12-17), he rushed for 598 yards on 116 carries (5.16 Y/A) with seven rushing TDs and one receiving TD.

Rushing TDs (Weeks 12-15)

* also tied with two others

3t. David Montgomery*	7
1t. Derrick Henry, TEN	8
1t. Alvin Kamara, NO	8

Rushing vardage leaders (Weeks 12-15)

Player	Att	Yds	Y/A	TD
1. Derrick Henry, TEN	149	948	6.36	8
2. Aaron Jones, GB	97	651	6.71	7
3. David Montgomery	v 116	598	5.16	6

TOUGH YARDS

 Montgomery is currently third among broken tackles by RBs and his 590 yards after contact ranks fifth.

Player B	roken tackles
1. Derrick Henry (TEN)	34
2. Dalvin Cook (MIN)	33
3. David Montgomery	(CHI) 29
4. Mike Davis (CAR)	21

Player Yards after contact

5. David Montgomery (CHI)	590
4. Aaron Jones (GB)	592
3. James Robinson (JAX)	615
2. Dalvin Cook (MIN)	756
1. Derrick Henry (TEN)	1,073

100-YARDS ON II OR FEWER

 Montgomery has rushed for over 100 yards on exactly 11 carries twice this season (Week 12 & 14). He is the first Bears player to rush for over 100 yards on 11 or less carries since Bobby Douglass in 1972. There have been five performances like this is Bears history, Montgomery with two of them.

Player	Date	Att.	Yds	Y/A
1. David Montgomery	12/13/2	0 11	113	10.27
2. David Montgomery	11/29/2	0 11	103	9.36
3.Bobby Douglass	10/15/7	2 11	117	10.64
4. Gale Sayers	12/12/6	5 9	113	12.56
5. Iohnny Morris	10/16/6	0 7	114	16.29

- Montgomery rushed for 106 yards in the first half in Week 14, the first time a Bears rusher had over 100 yards in the first half since Matt Forte on 9/13/2015. Montgomery finished with a season-high 113 yards on 11 carries.
- Montgomery has three career multi-TD games (11/3/19 at Philadelphia, 12/6/2020 vs. Detroit and 12/20/20 at Minnesota).
- In Week 15, he also became the first Bears rusher since Jordan Howard in 2016 to rush for 100+ yards in back to back games. He has now eclipsed 100 yards in three of the past four games.



DARNELL MOONEY



 Rookie WR DARNELL MOONEY finished second on the team with 631 receiving yards on 61 receptions with four TDs.

RECORD BREAKING ROOKIE

- His 631 receiving yards was most in a season by a Bears rookie since Willie Gault who had 836 vards in 1983.
- Mooney had a season-best 11 receptions for 93 yards in Week 17.
- His 11 receptions were most ever in a game by a Bears rookie player.

Most receptions by a Bears rookie in a single-game 1. Darnell Mooney, 1/3/21

2. Ken Margerum, 10/4/81 10

• In Week 15, Mooney broke Harlon Hill's record of 45 receptions set in 1954 of most receptions in a season hy a Rears rookie WR

by a bears rookie wit.				
Player	Rookie yr.	Rec		
1. Darnell Mooney	2020	61		
2. Harlon Hill	1954	45		
3. Willie Gault	1983	40		
4. Ken Margerum	1981	39		
5. Charlie Wade	1974	39		
6. David Terrell	2001	34		

Bears Rookie recention leaders, season (All Positions)

Player	Rookie yr.	Rec
1. Matt Forte	2008	63
2. Darnell Mooney	2020	61
3. Mike Ditka	1961	56

2020 NFL Rookie receptions leaders (WRs)

1. Justin Jefferson (MIN)	88
2. CeeDee Lamb (DAL)	74
3. Tee Higgins (CIN)	67
4. Chase Claypool (PIT)	62
5. Darnell Mooney (CHI)	61

DIAMOND IN THE ROUGH

•Mooney, who was drafted in the 5th round, 173rd overall in the 2020 draft out of Tulane, had one of the best seasons ever for a rookie drafted in the fifth round or later. His 61 receptions were most by a rookie drafted in the fifth round or later since Tyreek Hill had 61 catches in 2016.

Most receptions by a rookie in season, drafted 5+ later

Player	Year	Draft	Rec
1. Herschel Walker	1986	5-114	76
2. Marques Colston	2006	7-252	70
3. Jack Clancy	1967	5-73	67
4. Darnell Mooney	2020	5-173	61
5. Tyreek Hill	2016	5-165	61

- Caught TDs in back-to-back weeks (14-15). Hauled in a 12-yard TD in Week 14 vs. HOU and caught an 8-yarder in Week 15 at MIN.
- Caught his first NFL TD. a 15-varder in Week 2 vs. NYG. Mooney became the first Bears receiver who was drafted in the third round or later to score a TD as a rookie since Johnny Knox in 2009.

REARS 22



TE · JIMMY GRAHAM NOTES



 TE JIMMY GRAHAM is made his presence felt in his first season with Chicago. The veteran TE logged 50 receptions for 456 yards and eight TDs on the season.

NFL Tight End TD leaders (2020):

1t. Travis Kelce (KC)	11
1t. Robert Tonyan (GB)	11
3. Darren Waller (LV)	9
4t. Jimmy Graham (CHI)*	8
4t. Jonnu Smith (TEN)	8

- Graham has appeared in eight playoff games through his career logging 29 receptions for 377 yards and four TDs.
- Graham's eight receiving TDs this season, were his most since 2017 (10).
- In Week 3, Graham recorded six catches for 60 yards and two TDs. It was his first multi-TD game since 11/9/2017 as a member of the Seattle Seahawks.
- Graham recorded his second multi-TD game of the season, catching two TDs in Week 16 at Jacksonville.
- He has 17 career multi-TD games, which is tied for third all-time:

Most multi-TD games by TE's in NFL history:

Antonio Gates	21
2. Tony Gonzalez	18
3. Jimmy Graham	17
4. Rob Gronkowski	16

REDZONE MACHINE

- Seven of Graham's TD's this season have come within the redzone.
- This season, Graham ranks among the league's best in the redzone:
- **T-5th --** in targets (19)
- T-6th -- in receptions (13).

T-7th -- in TDs (7).

 His TD totals from the redzone have been among the best since he entered the league in 2010.

Most Redzone TDs, 2010-present, (all pass catchers)

1. Jimmy Graham	67
2. Rob Gronkowski	61
3. Antonio Gates	48
4t. Davante Adams/Dez I	Bryant 46

Most Redzone TDs, 2017-present, (TE's only)

1. Travis Kelce	25
2t. Jimmy Graham	22
2+ Zach Ertz	21

ELITE COMPANY

 With four more TDs, Graham would move into third place all-time in career TDs by tight ends.

Most career TDs. by TE's

1. Antonio Gates	116
2. Tony Gonzalez	111
3. Rob Gronkowski	84
4t. Jimmy Graham	82
At Harold Carmichael	79

 Graham finished this season one reception shy of 700 career receptions. He would join the company of Hall of Fame tight ends Tony Gonzalez and Antonio Gates as the only three TE's to eclipse over 700 career receptions, 8,000 yards and score 75 TD's.

Most career receptions, by TE's

Most career receptions, by	/ IE'S
1. Tony Gonzalez	1,325
2. Jason Witten	1,228
3. Antonio Gates	955
4. Shannon Sharpe	815
5. Greg Olsen	742
6. limmy Graham	699





DB · EDDIE JACKSON NOTES



DB EDDIE JACKSON is in his fourth season with Chicago, he has started 62 of a possible 64 games in the secondary. Jackson has logged 10 career INTs, seven forced fumbles and has six defensive TDs.

TOUCHDOWN MACHINE

- In Week 7 at the Los Angeles Rams, LB Robert Quinn forced a fumble on Rams WR Robert Woods in the fourth quarter, which was recovered and returned eight yards for a TD by Eddie Jackson.
- Since entering the NFL in 2017, Jackson's six defensive TDs (three interception returns and three fumble returns) are the most in the NFL. Here are all six of Jackson's TDs.

Date	Орр	Туре	Dist
10/22/2017	CAR	Fumble Rec.Return	75
10/22/2017	CAR	INT Return	76
11/4/2018	BUF	Fumble Rec.Return	65
11/18/2018	MIN	INT Return	27
11/22/2018	DET	INT Return	41
10/26/2020	LAR	Fumble Rec. Return	8

• His three fumble returns for TDs are tied for the most in the NFL since '17 with Jadeveon Clowney.

Most Defensive TDs in NFL since 2017

	=	
TDs	INT TDs	Fmb TDs
6	3	3
5	4	1
4	1	3
4	3	1

• His six defensive scores are tied for third all-time in franchise history.

Player	TDs	INT TDs	Fmb TDs
1. Charles Tilman	9	8	1
2. Mike Brown	7	4	3
3t. Eddie Jackson	6	3	3
3t. Lance Briggs	6	5	1

- His 10 INTs since 2017 is tied for eighth among NFL safeties with teammate Tashaun Gipson.
- Jackson earned back-to-back Pro Bowl honors in 2018 and 2019. He is one of nine Chicago DBs to earn multiple Pro Bowl honors in their Bears careers.

Player (Pro Bowl Years)	Pro Bowls
1. Dave Duerson (1985-88)	4
2. Richie Petitbon (1962-67)	4
3. Mark Carrier (1990-93)	3
4. Gary Fencik (1980-81)	2
5. Eddie Jackson (2018-19)	2
6. Kyle Fuller (2018-19)	2
7. Tim Jennings (2012-13)	2
8. Rosey Taylor (1963-68)	2
9. Charles Tillman (2011-12)	2



KR · CORDARRELLE PATTERSON NOTES



- KR CORDARRELLE PATTERSON led the NFL in KOR yards (1,017) ahead of Buffalo returner Andre Roberts (961) and is second in kick return average (29.1).
- Patterson led the league in KOR yards for the second consecutive season (2019-20).
- He scored his first offensive TD since joining the Bears in 2019. Patterson ran for a 5-yard TD in Week 13 vs. the Lions. It was his first rushing TD since 2018 while a member of the New England Patriots, and he now has eight career rushing TDs.
- He is the first player in NFL history to have scored at least eight rushing TDs, eight receiving TDs, and eight kick return TDs their career.

INTO THE RECORD BOOKS

 Patterson opened the third quarter vs. Minnesota in Week 10 by returning a kickoff 104 yards for a TD. It was his eighth career kickoff return for a TD, which tied the NFL record in the Super Bowl era with Josh Cribbs and Leon Washington.

Player	TD	Rt	Yds	Y/Rt
1t. Cordarrelle Patterso	n 8	239	7,118	29.8
1t. Josh Cribbs	8	426	11,113	26.0
1t. Leon Washington	8	292	7,553	25.9

 His 104-yard return is the longest in the NFL this season and also in Bears history, eclipsing Gale Sayers' 103-yard TD versus Steelers on Sept. 17, 1967.

Player	Lg
1. Cordarrelle Patterson	1041
2. Gale Sayers	103t
3t. Cordarrelle Patterson (2019)	1021
3t. Johnny Knox	102t

- Patterson has the second-highest KO return average in NFL history (min of 50 returns):
- 1. Gale Sayers 30.6 avg. Chicago (1965-1971) 2. Cordarrelle Patterson - 29.8 avg. - (2013-Pres.)

 The return is also tied for the second longest return since in the NFL since 2016, only behind Alvin Kamara (106-varder, 2017).

Player	Season	Lg
1. Alvin Kamara	2017 NO	106t
2t. Cordarrelle Patterson	2020 Chi	104t
2t. Cordarrelle Patterson	2016 Min	104t
2t. Mecole Hardman	2019 KC	104t

All-Time Kickoff return yardage leaders

Player	KR	Yds	Avg	
1. Brian Mitchell	607	14,014	23.1	
2. Allen Rossum	514	11,947	23.2	
3. Josh Cribbs	426	11,113	26.1	
4. Mel Gray	421	10,250	24.3	
5. Dante Hall	426	10,136	23.8	
6. Glyn Milburn	407	9,788	24	
7. Michael Bates	373	9,110	24.4	
8.Darren Sproles	332	8,352	25.2	
9.Desmond Howard	359	7,959	22.2	
10. Leon Washington	292	7,553	25.9	
11. Devin Hester	295	7,333	24.9	
12.Kevin Williams	322	7,309	22.7	
13. Cordarrelle Patterson	239	7,118	29.8	

All-Time Kickoff return yardage leaders (Bears history)

All Time Rickott fetalli ye	ii uage ie	aucis
Player	Yds	Rt
1. Devin Hester	5,504	222
2. Glyn Milburn	4,596	192
3. Dennis Gentry	4,353	192
4. Jerry Azumah	2,885	119
5. Gale Sayers	2,781	91
6. Danieal Manning	2,711	101
7. Cecil Turner	2,616	108
8. Ron Smith	2,263	85
9. Brian Baschnagel	2,102	89
10. Cordarrelle Patterson	1,842	63
11. Nate Lewis	1,778	77



DB · JAYLON JOHNSON NOTES



- Rookie DB JAYLON JOHNSON started at cornerback in Week 1 making him the first Bears rookie to start at CB on opening day since Walt Harris in 1996. Additionally, Johnson is the first non-first round draft pick to start at CB for the Bears in the opener since Mike Richardson in 1983.
- Finished his rookie campagin with 15 PDs which were tied for sixth in the NFL. Miami's Xavien Howard led the league with 20.
- Johnson's 15 PDs were the most by a Bears rookie defender (since 1999).

deteriaci (since 1555).			
ayer	PDs		
Jaylon Johnson	15		
Charles Tillman	12		
Kyle Fuller	10		
Cre'von LeBlanc	10		
Nathan Vasher	9		
	Jaylon Johnson Charles Tillman Kyle Fuller Cre'von LeBlanc	ayer PDs Jaylon Johnson 15 Charles Tillman 12 Kyle Fuller 10 Cre'von LeBlanc 10	

• Additionally, his 15 PDs were tied for eighth most ever by a Bears defender in a season (since 1999).

Player		PDs
1. Kyle Fuller	2017	22
2t. Kyle Fuller	2018	21
2t. Tim Jennings	2012	21
4. Charles Tillman	2008	17
5t. Charles Tillman	2005	16
5t. Charles Tillman	2012	16
5t. Nathan Vasher	2005	16
8t. Jaylon Johnson	2020	15
8t. Eddie Jackson	2018	15
8t. R.W. McQuarter	s 2001	15

 Johnson recorded two PDs in his rookie debut. The only other Bear since 1999 to record two PDs in his first game was Danieal Manning in 2006. Johnson also joins only three other CBs since the start of 2018 to have 2+ PDs in their rookie debut (Denzel Ward, Mike Hughes, C.J. Henderson).

DR • KYLE FULLER NOTES



 DB KYLE FULLER is first in the NFL with 63 Passes Defended since 2017 ahead of Darius Slay (62). He is currently ranked 4th all-time in PDs in franchise history.

Pl	ayer	G	PDs	INTs
1.	Charles Tillman	156	133	36
2.	Brian Urlacher*	182	90	22
3	Lance Briggs	173	84	16
4	Kyle Fuller	96	82	18

- In Week 5, forced a fumble and it was recovered at the Tampa 27-yard line. It was Fuller's first forced fumble, since forcing three during his rookie season in 2014.
- Fuler recorded his first INT of 2020, intercepting Matthew Stafford late in the fourth quarter of Week 1 as the Bears rallied.



DL · AKIEM HICKS NOTES



- DT AKIEM HICKS logged 3.5 sacks, 7 TFL, and 21 QB hits this season.
- Hicks has three seasons of at least seven sacks and 10 tackles for loss since joining the Bears in 2016. Since tackles for loss became a stat in 1999, Hicks is tied with former Bear Julius Peppers in seasons of recording 10+ TFL and 7+ sacks with three.

Most Tackles for Loss among NFL Defensive Tackles, since 2016

Player	TFLs
1. Aaron Donald (LAR)	89
2. Cameron Heyward (PIT)	48
3. Grady Jarrett (ATL)	47
4. Akiem Hicks (CHI)	46

Most Sacks among NFL Defensive Tackles, since 2016

MOST SACKS ATTIONS INCL	Delelisive la
Player	Sacks
1. Aaron Donald (LAR)	65.5
2. Chris Jones (KC)	40.5
3t. DeForest Buckner (I	ND)36.0
3t.Cameron Heyward (F	PIT)36.0
5. Geno Atkins (CIN)	32.5
6. Fletcher Cox (PHI)	32.5
7. Akiem Hicks (CHI)	27.5

Chicago Bears Career Leaders: QB Hits (Since 2006)

emicago bears career zeaacrs qb rines (since 2000)			
Player	Games	QB Hits	
1. Akiem Hicks	68	79	
2. Alex Brown	127	59	
3. Adewale Ogunleye	87	57	
4. Julius Peppers	64	52	
5. Israel Idonije	134	50	
6. Tommie Harris	104	47	
7. Khalil Mack	46	45	



TE · COLE KMET NOTES



- Rookie **TE COLE KMET** finished his rookie season with 28 receptions for 243 yards and two TDs.
- Emerged over Weeks 13-14, catching 9 passes for 78 yards and one TD in that span.
- Caught his first career TD, a 9-yard pass from Foles at Carolina in Week 6.
- Hauled in his second career TD in Week 13 vs. Detroit.
 Finished with a season-high five receptions with 37 yards.
- Logged a 39-yard reception in Week 7 at Los Angeles.
 It was the longest of his young career and was the Bears second longest pass play of the season.
- He is second among rookie TEs in receptions (21) and receiving yards (202).

2020 Rookie TE reception leaders

- 1. Cole Kmet. 28
- 2. Harrison Bryant, CLE, 24
- 3. Adam Trautman, NO. 15

2020 Rookie TE receiving yards leaders

- 1. Cole Kmet, 243
- 2. Harrison Bryant, CLE, 238
- 3. Adam Trautman, NO, 171

Bears Rookie TE reception leaders, season

1. Mike Ditka	1961	56
2. Greg Olsen	2007	39
3. Cole Kmet	2020	28
4. Tim Wrightman	1985	24

Bears Rookie TE receiving yards leaders, season

Rears Kookie i F Le	ceiving ya	ıras ieaa
1. Mike Ditka	1961	1076
2. Tim Wrightman	1985	407
3. Greg Olsen	2007	391
4. Cole Kmet	2020	243





4TH DOWN ARMY



 K CAIRO SANTOS finished 30-of-32 on field goals this season, breaking the Bears all-time record for best field goal percentage in a single-season with a 93.8 percent, beating Gould's mark of 89.7 percent in 2013.

Player	Year	Makes	Att.	FG %
1. Cairo Santos	2020	27	29	93.1
2t. Robbie Gould	2013	26	29	89.7
2t. Robbie Gould	2008	26	29	89.7

- He also extended his streak to 27 consecutive makes dating back to Week 3, breaking the Bears single-season record for consecutive makes which was held by Robbie Gould (24, 2006) and the overall record for consecutive makes which was held by Gould (26) overlapping the 2005-06 seasons.
- Made a season-best 4-for-4 FGs in Week 15 at MIN.
- Drilled a career-long 55-yard field goal right before halftime to give Chicago a 13-6 halftime lead in Week 6 at Carolina. It was the longest FG by a Chicago kicker since Mike Nugent's 55-yarder on 12/31/2017 at Minnesota.
- In Week 8 vs. New Orleans, drilled a 51-yard field goal with 13 seconds left in regulation to tie the game at 23-23 and send the Bears to their first overtime game of 2020.



- P PAT O'DONNELL's 2,924 total punt yards ranked 10th in the NFL.
- His 28 punts inside the 20 was tied for third the NFL. His 28 inside the 20 tied a career-best that he set in 2015 and 2018.
- His 181 career punts inside the 20 is second in franchise history and ranks 12th among active NFL punters.
- O'Donnell is currently the Bears franchise record holder, for best punting average (45.0), ahead of Todd Sauerbrun (42.2) - minimum 250 punts.

2020 HONORS AND AWARDS

CAIRO SANTOS | K · 2



NFC SPECIAL TERMS PLRYER OF THE WEEK: WEEK 6



Cairo Santos was named the NFC Special Teams Player of the Week in Week 6 in recognition of his performance in the win at the Carolina Panthers on Oct. 18. Santos connected on all three of his field goal attempts and both extra points as the Bears improved their record to 5-1 with the 23-16 victory.

Santos first connected on a 31-yarder in the second quarter to give the Bears a 10-3 lead before connecting on a career-long 55-yarder just before the half, which tied for the third longest in Bears history. He later added another 31-yarder in the fourth quarter to put the Bears up by 10, 23-13, with 9:19 remaining.

It marked the first weekly honor of his career and he becomes the first Bear to win the weekly award since Eddy Pineiro after Week 2 last season. In 2016 Santos was named AFC Special Teams Player of the Month for November when he was a member of the Kansas City Chiefs.



ADDITIONAL NOTES

OFFENSIVE RESURGENCE

- Since Mitchell Trubisky regained the starting position in Week 12, the Bears offense has been one of the top offenses in the NFL over the last five weeks.
- 6th in points per game (30.1)
- T- 10th in touchdowns (20)
- 6th in rushing yards (865)
- 8th in yards per rush attempt (4.91)
- 6th in rushing TDs (10)
- 12th in total yards (2,293)
- 13th in total vards per play (5.75)
- In Week 16, the Bears scored 30+ points for the fourth consecutive week (13-16) for the first time since 1965.
- The Bears offense scored 20+ points in the first half for the third consecutive week (Week 15) for the first time since 1967. It was also the seventh time overall scoring 20+ in the first half under Nagy.
- Under Nagy, the Bears have scored 30+ points 11 times.
- The Bears had three different players rush for a TD in a game (Week 16) for the first time since 10/4/09 vs.
 Detroit when Jay Cutler, Matt Forte and Garrett Wolfe all rushed for a TD in a Bears win.

BEARS DEFENSIVE RANKINGS in 2020:

- 5th in NFL redzone defense at 54.7%.
- 8th in NFL lowest opponents 3rd down conversion (38.1%).
- 7th in points allowed per game in the NFC (23.1).
- · T-4th with forced 13 fumbles in NFC.
- Chicago's defense forced seven sacks in their Week 14 win vs. Houston. That is the most sacks forced since 2005.
- The Bears rushed for three TDs in Week 13 for the first time in a game since 12/30/18 at Minnesota.
- The Bears led 17-0 at halftime in Week 2, the fifth first-half shutout under Coach Nagy, the first since 9/29/19 vs. Minnesota.
- The Bears defense held Vikings RB Dalvin Cook to a season low 3.2 yards per attempt in Week 10. Cook finished with 96 yards on 30 carries.

- Head coach MATT NAGY is 11-7 against the NFC North in his head coaching career, including 5-1 against the Lions and Vikings.
- With the win over the Lions in Week 1, Nagy improved to 5-0 vs. Lions. Since George Halas retired in 1967, the only other Bears HC to win his first five games against an opponent is Mike Ditka, with six victories over the Eagles from 1983-89.
- He needs one win to tie former coach Lovie Smith (29) for the most wins by a Bears head coach through three seasons.
- Nagy has a 16-6 record when the Bears offense scores more than 24+ points since 2018.
- Nagy has a 21-9 record when the Bears offense scores more than 20+ points since 2018.
- Nagy improved to 9-2 in September games this season, the only losses were Week 1 in 2018 and 2019.
- It was also the Bears first undefeated month of September since 2010.
- Following a loss, Nagy's record with the Bears is 9-9.
- In night games, Nagy's record is now 6-7.
- The Bears are 5-1 on short weeks under Matt Nagy (coming off Monday night or playing on Thursday night).

Gone streakin'

 Only 48 games into his Bears' coaching tenure, Matt Nagy has strung together six win streaks of three or more games, ranking fourth all-time among Chicago coaches.

Coach	Games	3+ win streaks
1. George Halas	497	46
2. Mike Ditka	168	16
3. Lovie Smith	144	10
4. Matt Nagy	48	7
5. Dave Wanns	tedt 96	5

- DB TASHAUN GIPSON had a team-high two INTs on the season.
- He sealed the Week 3 win at Atlanta with an interception of Matt Rvan late in the fourth quarter.
- Intercepted a pass on the opening drive of the game at Carolina in Week 6.



ADDITIONAL NOTES

- Gipson is one of seven players to have recorded at least 400 total tackles and 20 interceptions since entering the NFL in 2012, joining only Janoris Jenkins, Reggie Nelson, Earl Thomas III, Glover Quin, Harrison Smith and Richard Sherman.
- DL BILAL NICHOLS recorded his first career interception, picking off a Matthew Stafford screen pass in Week 13. The last DT to record an INT for the Bears was Tommie Harris in 2009
- DB DEANDRE HOUSTON-CARSON tallied his first career INT in Week 6 at Carolina to seal a Bears victory late in the fourth quarter.
- RB ARTAVIS PIERCE logged his first NFL carries in Week 10, rushing three times for nine yards.
- Pierce scored his first NFL TD, a 3-yard run in Week 16. He had two carries for 26 yards and a TD.
- DL ROY ROBERTSON-HARRIS blocked a Rams FG attempt in the fourth quarter, Chicago's first blocked FG since Sherrick McManis blocked one on 9/24/17 vs. Pittsburgh.
- **DB BUSTER SKRINE** logged a career-high 13 total tackles in Week 12 at Green Bay. It was his second career game logging 10+ tackles.

10+ PLAY SCORING DRIVES

 Chicago ranked atop of the NFL in scoring efficiency on drives of 10+ plays. The Bears had 33, 10+ play drives, with 18 resulting in TDs and 29 in scores.

Team	10+drives	TDs	Scores	Efficiency%
1. GB	28	15	26	92.9
2. Bal	25	11	23	92.0
3. LV	37	14	34	91.9
4. Buf	40	20	36	90.0
5. TB	26	13	23	88.5
6. Chi	33	18	29	87.9

IRONMEN

- CHARLES LENO JR. has started 93 consecutive games since 2015.
- ALLEN ROBINSON II has started 31 consecutive games, which is the second longest in the NFL behind Tyler Lockett (31).
- TE JIMMY GRAHAM has played in 80 consecutive games which ranks second among active TEs and LB BARKEVIOUS MINGO has played in 110 consecutive games, second amongst active LBs.

2-MINUTE DRILL

Most TDs scored, Last two minutes of each half

1t. New Orleans Saints 13
1t. Las Vegas Raiders 13
2. Chicago Bears 11

Total points scored, Last two minutes of each half

1. New Orleans Saints 111
2. Las Vegas Raiders 110
3. Chicago Bears 102

THE SACK ATTACK

- The Bears defense has logged 35 sacks this season lead by Khalil Mack's (9.0).
- 10 defenders have had at least one sack this season:
- Chicago's defense forced seven sacks in their Week 14 win vs. Houston. That is the most sacks forced since 2005.

DL BILAL NICHOLS (5)

- \bullet Recorded a sack in three consecutive Weeks (13-15).
- Five sacks is a career-high.

LB ROQUAN SMITH: (4)

- Sacked Titans QB Ryan Tannehill in Week 9.
- Sacked Vikings Kirk Cousins in Week 10.
- Tied a career-tie 2.0 sacks in Week 14.

DL MARIO EDWARDS IR: (4)

- Logged his first sack as a Bear at Carolina, in Week 6.
- Sacked Titans QB Ryan Tannehill in Week 9.
- Logged a career-high 2.0 sacks in Week 14.

DL Akiem Hicks: (3.5)

 Record a full sack in three straight weeks to begin the season.

LB BARKEVIOUS MINGO: (2.5)

- Logged a sack vs. NYG in Week 2 and 0.5 sack in Week 6 at Carolina.
- Sacked Matthew Stafford in Week 13.

DL BRENT URBAN: (2.5)

• Sacked Colts QB Philip Rivers in Week 4.

LB ROBERT QUINN: (2)

 Made his Bears debut and made his impact felt immediately in Week 2 forcing a strip sack of Giants QB Daniel Jones.

LB IAMES VAUGHTERS: (1.5)

- Sacked Bucs' QB Tom Brady to record his first career sack in Week 5.
- Also credited with half a sack in Week 6 at Carolina.



MONSTERS OF THE FOURTH QUARTER



- The Bears are the first team in NFL history to win two games in a single season where they were trailing by at least 16 points entering the 4th quarter. They've done it twice in their first three games (W1 vs Lions & W3 at Atlanta). Credit: Elias Sports Bureau
- Chicago is tied for the third in fourth quarter TDs this season.

WEEK I AT DETROIT

- Chicago trailed 23-6 entering the fourth quarter. The comeback was sparked by QB Mitchell Trubisky who threw three TD passes and posted a 143.3 passer rating in the fourth quarter to propel the Bears to the 27-23 victory. The Bears defense also did their part when DB Kyle Fuller intercepted Lions' Matthew Stafford with 2:35 left in the game to set the Bears offense up with great field position. Trubisky and offense put the Bears up for good when Trubisky hit WR Anthony Miller on a 27-yard TD down the right sideline with 1:54 to play in the game.
- Since the merger in 1970, 2,760 teams have led a game by 17+ points entering the 4th Quarter. The Bears are only the 29th team to go on to comeback and win in Week 1 at Detroit, (0.01%) per @pfref.
- Chicago's Week 1 win tied the fourth-largest comeback in team history. These are the largest comebacks in Bears history:
- 20 Oct. 16, 2006, Bears beat Cardinals, 24-23
- 20 Oct. 25, 1987, Bears beat Buccaneers, 27-26
- 19 Oct. 28, 2001, Bears beat 49ers, 37-31

17 - Sept. 13, 2020, Bears beat Lions, 27-23

- 17 Sept. 14, 2014, Bears beat 49ers, 28-20
- 17 Oct. 4, 1998, Bears beat Lions, 31-27
- 17 Nov. 13, 1977, Bears beat Chiefs, 28-27

WEEK 3 AT ATLANTA

- The Bears completed their second comeback of 16+ points this season, scoring 20 unanswered in the fourth to secure the 3-0 start.
- QB Nick Foles entered midway through the third quarter for starter Mitchell Trubisky with the Bears trailing 26-10. Foles rallied the Bears in the fourth quarter, throwing three TDs to Jimmy Graham, Allen Robinson II and Anthony Miller to seal yet another improbable comeback.
- The pivotal play of the game was when Foles found Miller on the 28-yard TD pass to give the Bears their first lead of the game, 30-26, with 1:53 left to play. It was Miller's 11th career TD and second of the season. The Bears defense would shut the door when DB Tashaun Gipson intercepted Falcons' Matt Ryan to end any chance of an Atlanta score.
- In the fourth quarter alone, Foles completed 13 passes for 154 yards and three TDs with a 116.7 passer rating.
- According to ESPN's Win Probability chart, Atlanta had a 99.6% chance to win during the fourth quarter, prior to the Bears first TD to Jimmy Graham with 6:20 left to play to cut the Atlanta lead to 26-16.

WEEK 5 VS TAMPA BAY

- The Bears trailed Tampa Bay 13-0 late in the first half, before scoring two TDs to take a 14-13 lead going into halftime.
- Chicago later trailed 19-17 with 2:30 remaining in the fourth quarter. The Bears offense marched 32 yards in nine plays to set up a Cairo Santos 38-yard FG with 1:08 left to seal the Bears victory.
- The Bears earned their 3rd win of the season after trailing by double digits. That's tied for the most such wins in a team's first 5 games in NFL history with 7 other teams. The 2014 Eagles were the last team to accomplish the feat prior to the Bears (@EliasSports).



LATEST TRANSACTIONS

		LATEST T
PLAYER	DATE	TRANSACTION
Xavier Crawford	1/4/2021	pract. squad add
Xavier Crawford		active/prac. squad
Badara Traore	12/30/2020.	pract. squad del
		COVID-19
Sojourn Shelton		pract. squad add
Xavier Crawford		pract. squad add
Xavier Crawford		active/prac. squad
Teez Tabor Reggie Davis		pract. squad add pract. squad del
DeAndre Carter	12/22/2020	reinstated
Thomas Ives		pract. squad add
Spencer Ware		pract. squad add
Xavier Crawford		pract. squad add
Tyler Clark		pract. squad del
Xavier Crawford	12/19/2020.	active/prac. squad
		COVID-19 Replacement
Manti Te'o		pract. squad add
LaCale London		pract. squad add
DeAndre Carter	12/10/2020.	reserve/non football injury
		COVID-19
Anthony Rush		cut
Eddie Jackson	11/23/2020	reserve/non football injury
Do Andro Cartor	11 /10 /2020	COVID-19
DeAndre Carter Cody Whitehair		acquired from waiver
Anthony Rush		signed
Kyle Sloter		practice sqaud add
Cody Whitehair		reserve/non football injury
,	, -,	COVID-19
Ted Ginn Jr.	11/4/2020	cut
Javon Wims	11/2/2020	suspended
	2 ga	ames (Unsportsmanlike Conduct)
Dwayne Harris	10/31/2020.	active/prac. squad
Dwayne Harris		pract. squad add
Michael Joseph	10/24/2020	reserve/non football injury
		COVID-19
Marqui Christian		pract. squad add
Badara Traore Manti Te'o		pract. squad add
Daniel McCullers		pract. sqaud add
Daniel McCullers		Release
John Jenkins		actived from IR
Sam Mustpher		active/prac. squad
James Daniels		Placed on IR
, Kai Forbath		pract. squad add
Lamar Miller	10/3/2020	pract. squad add
Tyler Bray	10/3/2020	active/prac. squad
Artavis Pierce	9/29/2020	active/prac. squad
Terry Beckner		pract. squad add
Sharif Finch		pract. squad add
Daniel McCullers		active/prac. squad
Marqui Christian		cut
Devante Bond		pract. squad add
Tarik Cohen		re-signed
Devante Bond		nree-year contract (through 2023)active/prac. squad
Dieter Eiselen		pract. squad add
Devante Bond		pract. squad add
Cairo Santos		pract. squad add
Eric Saubert		cut
		pract. squad del
Ledarius Mack		pract. squad add
Cairo Santos		active/prac. squad
Mario Edwards Jr.		signed

PLAYER	DATE	TRANSACTION
Artavis Pierce	9/6/2020	pract. squad add
Cairo Santos	9/6/2020	pract. squad add
Xavier Crawford	9/6/2020	pract. squad add
Rashad Smith	9/6/2020	pract. squad add
LaCale London	9/6/2020	pract. squad add
Abdullah Andersor	19/6/2020	pract. squad add
Badara Traore	9/6/2020	pract. squad add
Lachavious Simmo	ns 9/6/2020	pract. squad add
Jamon Brown	9/6/2020	pract. squad add
Sam Mustipher	9/6/2020	pract. squad add
Jesper Horsted	9/6/2020	pract. squad add
Rodney Adams	9/6/2020	pract. squad add
Thomas Ives	9/6/2020	pract. squad add
Stephen Denmark	9/6/2020	pract. squad add
Reggie Davis	9/6/2020	pract. squad add
Tyler Bray	9/6/2020	pract. squad add
Badara Traore	9/5/2020	cut
LaCale London	9/5/2020	cut
Artavis Pierce	9/5/2020	cut
Lachavious Simmo	ns 9/5/2020	cut
Stephen Denmark	9/5/2020	cut
Isaiah Irving	9/5/2020	cut/injured
Kevin Toliver II	9/5/2020	cut
Jesper Horsted	9/5/2020	cut
Abdullah Andersor	1 9/5/2020	cut
Tyler Bray	9/5/2020	released
Sam Mustipher	9/5/2020	cut
Reggie Davis	9/5/2020	cut
Thomas Ives	9/5/2020	
Rodney Adams	9/5/2020	cut
Cairo Santos	9/5/2020	released
Xavier Crawford	9/5/2020	cut
Ledarius Mack	9/5/2020	
Rashad Smith	9/5/2020	cut
Trevon McSwain	9/5/2020	
Dieter Eiselen	9/5/2020	
Ahmad Wagner	9/3/2020	cut
Alex Wesley	9/3/2020	
Napoleon Maxwell	9/3/2020	cut
Corey Levin	9/3/2020	
Keandre Jones	9/3/2020	
Lee Autry	9/3/2020	
•	8/31/2020	-
Trevor Davis	8/25/2020	
Alex Wesley	8/25/2020	_
Cairo Santos	8/25/2020	signed





Ryan Pace, the 2018 Sporting News NFL Executive of the Year, is in his sixth season as general manager of the Chicago Bears in 2020. He is the sixth general manager in franchise history after being hired on January 8, 2015. On January 1, 2018, the Bears announced a three-year contract extension for Pace, keeping him with the club through 2021.

Following the 2017 season, Pace took the organization in a different direction and sought to find the next head coach to lead the Bears into the future. On January 8, 2018, Pace hired Matt Nagy as Chicago's 16th head coach. Since his hiring, Chicago has compiled a record of 20-12, including 9-3 against the division, and captured the 2018 NFC North championship. A total of 12 players have been selected to the Pro Bowl over the past two seasons, the most over a two-year span since the 2006-07 seasons.

With Nagy in place, Pace used all avenues available to start bolstering a young and promising roster. He made a splash on the first day of free agency in March 2018 with the signing of wide receiver Allen Robinson II and awarding players such as defensive back Kyle Fuller and defensive lineman Eddie Goldman with multi-year extensions in 2018.

Pace and his staff kept the momentum going during 2018 NFL Draft, selecting three ESPN.com All-Rookie Team honorees in linebacker Roquan Smith (Round 1, 8th overall), offensive lineman James Daniels (Round 2, 39th overall) and defensive lineman Bilal Nichols (Round 5, 145th overall). He also traded up in the second round to draft wide receiver Anthony Miller (Round 2, 51st overall), who finished second among all rookie wide receivers with seven touchdown receptions in 2018. Smith, meanwhile, would go on to record the second-most tackles (122) by a Bears rookie. Nichols made an immediate impact, recording 3.0 sacks, while Daniels started the final 10 games at left guard.

But Pace saved his boldest move for last. With the 2018 season opener looming – 8 days away to be exact – Pace acquired All–Pro linebacker Khalil Mack in a trade with the Oakland Raiders, making him the highest paid defensive player in NFL history, and a move that turned Chicago's already top-10 defense into the league's most dominant unit that season. Mack did not disappoint, leading the Bears with 12.5 sacks and six forced fumbles as Chicago's defense led the NFL in takeaways (36), interceptions (27), fewest first downs (17.3 pg), fewest rushing yards allowed (80.0 pg) and fewest points allowed (17.7 ppg) and finished third in turnover margin (+12), points off takeaways (107) and yards per game allowed (299.7).

The Bears finished 12-4 during the regular season, going on win streaks of three, four and five games, and captured the club's first NFC North title since 2010. Nagy would go on to earn Associated Press and PFWA Coach of the Year honors while setting a record for the most wins by a first-year head coach in franchise history.

Eight players, including Mack, were named to the 2019 Pro Bowl following the season. Joining Mack were defensive backs Eddie Jackson and Fuller, defensive tackle Akiem Hicks, punt returner Tarik Cohen, quarterback Mitchell Trubisky and offensive linemen Cody Whitehair and Charles Leno Jr. Mack, Fuller, Jackson and Cohen also were named Associated Press All-Pros.

In recognition for his efforts throughout the 2018 season, Pace became the third Bears executive to win Executive of the Year honors and the first since Michael McCaskey in 1985.

In 2019, Pace signed Whitehair and Jackson to multi-year extensions, making Jackson the NFL's highest paid safety, while 2019 free agent acquisition Cordarrelle Patterson joined Jackson, Fuller and Mack as 2020 Pro Bowl selections. Patterson also was named an Associated Press All-Pro for the fourth time after leading the league in kick returns. Meanwhile, rookie running back David Montgomery finished the season with 889 rushing and 185 receiving yards to become the ninth Bears rookie to top 1,000 yards from scrimmage in their rookie season and tied for the team lead with seven total touchdowns. His 889 yards and six touchdowns on the ground were both second in the NFL behind Oakland's Josh Jacobs (1,150 yds, 7 TDs) among rookie RBs.

Pace and his staff were active once again during the 2020 offseason, first with the re-signing of linebacker Danny Trevathan, before making several key free agent acquisitions with the signing of veteran Pro Bowl tight end Jimmy Graham, linebacker Robert Quinn while trading a compensatory fourth-round pick to the Jaguars for veteran quarterback Nick Foles.

ALL-TIME BEARS GENERAL MANAGERS

Ryan Pace was named Bears general manager on Jan. 8, 2015. He is just the sixth person to hold the GM position since the franchise was founded in 1920. The following is a list of all-time Bears general managers:

George S. Halas, Jr. Jim Finks 1963-74 1974-83 Jerry Vainisi Jerry Angelo 1983-87 2001-12 Phil Emery Ryan Pace 2012-14 2015-Present



Other notable acquisitions included tight end Demetrius Harris, offensive linemen Germain Ifedi and Jason Spriggs, wide receiver Ted Ginn Jr., and defensive back Tashaun Gipson Sr.

With two second round picks in April's draft, Pace selected two players who should make an immediate impact in Notre Dame tight end Cole Kmet and Utah cornerback Jaylon Johnson. Chicago did not pick again until Saturday's fifth round, where they selected three players in linebacker Trevis Gipson out of Tulsa. defensive back Kindle Vildor out of Georgia Southern and wide receiver Darnell Mooney out of Tulane. The Bears closed out the draft with two seventh-round selections, both offensive lineman, in Arlington Hambright (Colorado) and Lachavious Simmons (Tennessee State).

In 2017. Pace continued his track record of on the team. Trubisky (No. 2 overall) set Bears rookie records for passing yards (2,193) and com-



drafting rookies who make an immediate impact Pace and the Bears acquired All-Pro linebacker Khalil Mack in a trade with the Oakland Raiders on Sept. 1, 2018.

pletions (196). Cohen became the first NFL rookie since Gale Sayers (1965) to score touchdowns via rushing, receiving, passing and punt return in a single season. He also tallied the third most receptions (53) by a Bears rookie in club history. Jackson finished the season with two interceptions and became the first player in NFL history to return both a fumble recovery and an interception for 75+ yard touchdowns in a single game in a win over the Panthers.

After a stellar rookie season in 2016, running back Jordan Howard, a fifth-round pick by Pace in 2016, continued to have success on the ground, becoming the first player in franchise history to rush for over 1,000 yards in each of his first two NFL seasons (1,313 in 2016 & 1,122 in 2017) and also became the fastest player in Bears history to rush for 2,000 yards (24 games), besting Walter Payton's previous mark of 26. Defensive lineman Akiem Hicks, a key 2016 free agent acquisition, earned a four-year contract extension in September 2017.

In Pace's first two seasons as Bears GM, five Bears were selected to the PFWA's All-Rookie team (Adrian Amos, Leonard Floyd, Goldman, Whitehair and Howard), tied for the most in the NFL in that time.

In his first season overseeing Chicago's roster, Pace was tasked with turning over a roster that ranked as one of the oldest in the NFL (average 27 years, 39 days old). He trimmed that average to just over 25-years old in two seasons. The Bears fielded a competitive team, improving by one game over their previous year's record, despite the youth movement. The 2015 Bears were involved in 11 games decided by one score (5-6 record in those games) despite leading the NFL with nine rookie starters (three on offense, six on defense). The Bears defense improved from 30th in 2014 (377.1 yards per game) to 14th in 2015 (345.1 ypg) despite starting a league-most six rookie starters who combined for 41 starts, second most to the Saints 44 defensive rookie starts.

Pace joined the Bears after spending 14 seasons (2001-14) as a member of the Saints organization, including 13 in the player personnel department. He spent his final two seasons (2013-14) with the Saints as director of player personnel. In that role, Pace helped manage the team's college and pro scouting operations including all facets of scouting and evaluation of college and pro prospects along with New Orleans' roster.

Pace spent six seasons as the club's director of pro scouting (2007-12), which included overseeing the club's pro scouting staff. His duties involved recommending player acquisitions by evaluating the Saints roster and potential free agents, monitoring all transactions, researching possible trade opportunities, assessing player talent from other professional leagues and directing the advance scouting of future opponents. He also helped the Saints prepare for the draft following the regular season by assisting in the evaluation of top college prospects.

The Flower Mound, Texas native got his start in New Orleans' player personnel department as a scouting assistant in 2002, a role he held for two years before working as a pro scout from 2004-06. During that time he evaluated free agents and collegiate players entering the NFL Draft as well as scouted upcoming opponents. He joined the Saints in 2001 supporting the coordination of all game day, training camp and stadium operations.

Over Pace's 13 seasons in the New Orleans personnel department (2002-14), the Saints compiled a 115-93 (.553) record. Since 2006, the Saints reached the playoffs five times, won three division titles, played in two NFC Championship games (2006 and 2009) and won the franchise's first Super Bowl title (Super Bowl XLIV). The Saints pro scouting department helped build a Super Bowl championship club by using all avenues at their disposal: signing free agents QB Drew Brees, FB Heath Evans, LB Scott Fujita, CB Randall Gay, C Jonathan Goodwin, CB Jabari Greer, WR Lance Moore and DE Anthony Hargrove and trading for TE Jeremy Shockey, LB Jonathan Vilma, LB Scott Shanle and TE David Thomas, Pace has also worked to acquire players such as NT Brodrick Bunkley, G Ben Grubbs, LBs Curtis Lofton, RB Darren Sproles. Over his last two seasons with the Saints their draft classes included regular starters LT Terron Armstead, WR Brandin Cooks, S Kenny Vaccaro and WR Kenny Stills.

In 2008, he was selected by the club to attend the NFL's Stanford Business School's Executive Education Program for Managers. He was a part of the franchise in 2005 while the club dealt with immense adversity having to guide itself through several moves in base operations in the wake of Hurricane Katrina.

Pace played collegiately as a defensive end at Eastern Illinois (1995-99), serving as team captain as a senior, graduating with a bachelor's degree in marketing.

Pace and his wife, Stephanie, have a daughter, Cardyn.







School: Delaware Hometown: Manheim, Pa. Birthday: April 24, 1978

MFH_ασο

Matt Nagy is in his third season with the Chicago Bears in 2020 after being named the 16th head coach in franchise history on January 8th, 2018.

Nagy, the 2018 Associated Press and PFWA Coach of the Year, has recorded 20 wins (20-12) in his first two seasons as the head coach in Chicago, surpassing George "Papa Bear" Halas (19, 1920-21) for the most wins by a Bears head coach in his first two seasons. Nagy also has enjoyed success within the division, going 9-3 against the NFC North, including 4-0 marks against the Vikings and Lions. The four wins in a row over the Vikings are the most since winning six in a row from 2009-12 while the four wins in a row over the Lions are the most since winning six in a row from 2008-10.

The Bears finished the 2019 season 8-8 in a year that saw WR Allen Robinson II become the first 1,000-yard receiver for the Bears since 2014. He finished the season with a career-high 98 receptions for 1,147 yards, becoming one of only three Bears in franchise history to haul in 95+ receptions and record over 1,100 yards in a season. He also led the team with seven TD receptions, the second most in his career.

QB Mitchell Trubisky finished the season with 3,138 passing yards, marking back-to-back 3,000-yard seasons, a feat accomplished just twice before in franchise history.

The Bears also were a force on the defensive side of the ball once again under Nagy and first-year defensive coordinator Chuck Pagano, allowing 18.6 points per game, the fewest in the NFC and No. 4 overall in the NFL.

Four players were named to the Pro Bowl following the season in LB Khalil Mack, DB Eddie Jackson, special teamer Cordarrelle Patterson and DB Kyle Fuller, bringing the total to 12 selections in his first two years as head coach.

Nagy orchestrated a remarkable turnaround for the Bears in his first year in 2018, taking a 5-11 team in 2017 and transforming them into NFC North champions, capturing AP and PFWA Coach of the Year honors for his efforts. The Bears, who won nine of their last 10 that season, finished the regular season 12-4, the most wins since the 2006 NFC Championship season (13-3), and the most by a Bears head coach in their inaugural season in franchise history. In doing so, Chicago secured the NFC's No. 3 seed and hosted a playoff game for the first time since the 2010 NFC Championship game.

The Bears finished 5-1 vs. the NFC North in 2018, their best mark in division play since 2010, sweeping both the Lions and the Vikings, and finished the regular season 7-1 at home, their best home record since 2005. The Bears averaged 26.3 points per game, fourth-best in the NFC. They scored 24 or more points 11 times, the most since 1995 and were the only team to hold a second-half lead in every regular-season game in 2018.

On the defensive side of the ball, the Bears ranked No. 1 in the NFL in takeaways (36), interceptions (27), INT returns for touchdowns (5), three-and-out percentage (.268), fewest first downs allowed (278/17.3 pg), fewest rushing yards allowed (80.0 pg) and fewest points allowed (17.7 ppg).

Eight players (LB Khalil Mack, DB Eddie Jackson, DB Kyle Fuller, DT Akiem Hicks, RS Tarik Cohen, QB Mitchell Trubisky and OL Cody Whitehair and Charles Leno Jr.) were named to the 2019 Pro Bowl following the season while four (Mack, Jackson, Fuller, Cohen) earned All-Pro honors.

In 2017, Nagy completed his fifth and final season in Kansas City and his first as offensive coordinator. He was promoted to OC following the 2016 season after serving as co-offensive coordinator with Brad Childress. Prior to that, Nagy spent three seasons as the Chiefs OBs coach.

In his first season as offensive coordinator in 2017, Nagy guided a Chiefs offense that ranked No. 5 in the NFL in total offense with 375.4 yards per game en route to a 10-6 record and an AFC West Division title. The Chiefs also finished sixth in the NFL in points per game (25.9), seventh in passing (256.5), ninth in rushing (118.9) and led the NFL with the fewest giveaways (8). The Chiefs also were one of the most explosive offenses in 2017, tying for fifth in the NFL with 69 plays from scrimmage of 20+ yards.

Quarterback Alex Smith finished the 2017 regular season fourth in the AFC in passing with 4,042 yards to go along with 26 touchdowns – both career highs – and only five interceptions. Also under Nagy's tutelage, rookie running back Kareem Hunt led the NFL in rushing with 1,327 yards and eight touchdowns and tied for first in the NFL with 12 rushes of 20 or more yards, earning Pro Bowl honors in the process. Travis Kelce also earned Pro Bowl honors, leading all NFL tight ends with 83 receptions and finishing second among tight ends with 1,038 yards and eight touchdowns. Nine of his 83 grabs went for at least 25 yards, second most in the league behind only New England's Rob Gronkowski (11). Additionally, wide receiver Tyreek Hill ranked seventh in the NFL with 1,183 yards to go along with seven touchdowns and tied for third with 15 receptions of 25 or more yards – trailing only Pittsburgh's Antonio Brown (16) and Houston's DeAndre Hopkins (17).

In his five seasons with the Chiefs, Nagy worked closely with Smith, who owned a 65.1 completion percentage in the five seasons working with Nagy, ranking first among all Chiefs QBs with at least 700 passing attempts.

In 2016, Nagy helped the Chiefs to a 12-4 regular-season record, the club's first AFC West title since 2010, the No. 2 overall seed in the AFC and a first-round bye. Overall, Nagy helped the Chiefs to the postseason four times in his five seasons with the club

C



In his first year with the Chiefs, Nagy worked with Smith in a season that brought him five 100.0-plus quarterback ratings. one of which was a perfect rating of 158.3 at Oakland. Focusing on ball protection, he coached Smith to an AFC-low seven interceptions with a minimum of 300 attempts and a 1.4 interception percentage, also the lowest in the AFC. Smith also earned his first Pro Bowl selection following his first season with the Chiefs in 2013.

Before joining the Chiefs coaching staff, Nagy spent three years on the offensive staff of the Philadelphia Eagles, serving two seasons as the franchise's offensive quality control coach (2011-12). He was promoted to that role after he served as a coaching assistant during the 2010 campaign. His initial experience with the Eagles came in 2008 and 2009 when he served as a coaching intern during Eagles training camp.

A former quarterback for the Arena Football League, Nagy played six seasons for the New York Dragons (2002), Carolina Cobras (2004), Georgia Force (2005-06) and Columbus Destroyers (2007-08). During his career, Nagy completed 65.5 percent of his passes for 18,866 yards, 374 touchdowns and a quarterback rating of 115.1.

Nagy played collegiately at Delaware, setting more than 20 career passing records at the time, including career marks for passing yards (8.214) and touchdowns (58). He ranks second for most career attempts (895) and most career completions (502) behind former Delaware star loe Flacco. Nagy earned All-America honors as a senior for the Blue Hens after setting single-season records in attempts (379), yards (3,436) and touchdowns (29).

After graduating from Delaware with a degree in health and physical education, Nagy gained coaching experience at several local high schools, as he served as an assistant coach at Manheim Central (2001), the quarterbacks coach at Cedar Crest (2002-03) and the offensive coordinator at Palmyra Area High School (2008-09).

He and his wife, Stacey, have four sons: Brayden, Tate, Jaxon and Jett.

MATT NAGY'S CAREER RECORD							
Year	Team	Position	Regular Season	Postseason			
2018	Chicago	Head Coach	12-4	0-1			
2019	Chicago	Head Coach	8-8				
2020	Chicago	Head Coach	8-8				
TOTALS	_		28-20	0-1			

MATT NAGY VS. NFL OPPONENTS								
NFC Opponents	Reg. 23-13	Post. 0-1	Overall 23-13	AFC Opponents	Reg. 5-7	Post. 0-0	Overall 5-7	
NFC North	11-7	0-0	11-7	AFC North	0-0	0-0	0-0	
Chicago	0-0	0-0	0-0	Baltimore	0-0	0-0	0-0	
Detroit	5-1	0-0	5-1	Cincinnati	0-0	0-0	0-0	
Green Bay	1-5	0-0	1-5	Cleveland	0-0	0-0	0-0	
Minnesota NFC South	5-1 4-2	0-0 0-0	5-1 4-2	Pittsburgh AFC South	0-0 2-2	0-0 0-0	0-0 2-2	
Atlanta	1-0	0-0	1-0	Houston	1-0	0-0	1-0	
Carolina	1-0	0-0	1-0	Indianapolis	0-1	0-0	0-1	
New Orleans	0-2	0-0	0-2	Jacksonville	1-0	0-0	1-0	
Tampa Bay	2-0	0-0	2-0	Tennessee	0-1	0-0	0-1	
NFC East Dallas	4-2 1-0	0-1 0-0	4-3 1-0	AFC East Buffalo	2-2 1-0	0-0 0-0	2-2 1-0	
New York Giants	2-1	0-0	2-1	Miami	0-1	0-0	0-1	
Philadelphia	0-1	0-1	0-2	New England	0-1	0-0	0-1	
Washington	1-0	0-0	1-0	New York Jets	1-0	0-0	1-0	
NFC West	4-2	0-0	4-2	AFC West	1-3	0-0	1-3	
Arizona	1-0	0-0	1-0	Denver	1-0	0-0	1-0	
San Francisco	1-0	0-0	1-0	Kansas City	0-1	0-0	0-1	
Seattle	1-0	0-0	1-0	Oakland	0-1	0-0	0-1	
Los Angeles Rams	1-2	0-0	1-2	Los Angeles	0-1	0-0	0-1	



MATT NAGY CAREER SUPERLATIVES (REGULAR SEASON)

TEAM GAME HIGHS

Points	48, Tampa Bay (9/30/18)
	29, New England (10/21/18)
-	199, at Minnesota (12/20/20)
	7.63, at Green Bay (11/29/20)
	.3, 3x last, at Jacksonville (12/27/20)
'	54, New Orleans (10/20/19)
'	36, at Tennessee (11/8/20)
Yards Passing	355, Detroit (11/11/18)
Yards Per Pass	13.62, Tampa Bay (9/30/18)
TD Passes	6, Tampa Bay (9/30/18)
Total Plays 77, 2X	Last: at New York Giants (12/02/18)
Total Offense	483, Tampa Bay (9/30/18)
Yards Per Play	8.32, Tampa Bay (9/30/18)
Times Sacked	
Penalties	14, at Buffalo (11/04/18)
Penalty Yards	129, at Buffalo (11/04/18)
Turnovers	3, x2 Last: Green Bay (12/15/19)
	4, L.A. Rams (12/9/18)
Forced Turnovers	5, at Washington (9/23/19)
	. 3 (2x) last, at Los Angeles (11/17/18)
	38:00, LAC (10/27/19)
	14, vs. Tampa Bay (9/30/18)
	21 (3x) last, at Jacksonville (12/27/20)
	21, at Detroit (9/13/20)
	. , , , , ,
Points, Second Half	28, at Miami (10/14/18)

INDIVIDUAL GAME HIGHS

Rushes 32, D. Montgomery, at Minnesota (12/20/20) Yards Rushing146, D Montgomery, at Minnesota (12/20/20) TD Rushes 2, 5x last: D. Montgomery, at Minnesota (12/20/20) Pass Attempts54, M. Trubisky, New Orleans (10/20/19) Pass Completions.......36, N. Foles, at Tennessee (11/8/20) Yards Passing355. M. Trubisky. Detriot (11/11/18) TD Passes6, M. Trubisky, Tampa Bay (9/30/18) Longest Pass.......70/TD M. Truibsky to T. Cohen, NYJ (10/28/18) Longest TD Pass.... 70/TD M. Truibsky to T. Cohen, NYJ (10/28/18) Receptions12, T. Cohen at New York Giants (12/02/18) Yards Receiving156, T. Cohen at New York Giants (12/02/18) Field Goals......4, 2x last: C. Santos, at Minnesota (12/20/20) Long Field Goal......55. C. Santos at Carolina (10/18/20) Punts.......9, P. O'Donnell, Detroit (11/10/19) Punting Average......57.4, P. O'Donnell, Green Bay (9/15/19) Long Punt Return......71, T. Cohen, at Oakland (10/6/19) Long Kickoff Return., 104/TD, C. Patterson, Minnesota (11/16/20) Tackles......16, R. Smith at Detroit (11/28/19) INTs2, 3x Last: R. Smith at Jacksonville (12/27/20)

2020 INDIVDUAL BEST PERFORANCES

RUSHING YARDS

146 – David Montgomery, Dec. 20 at Minnesota 113 - David Montgomery, Dec. 13 vs. Houston

103 - David Montgomery, Nov. 29 at Green Bay

RUSHING ATTEMPTS

32 - David Montgomery, Dec. 20 at Minnesota

23 - David Montgomery, Dec. 27 at Jacksonville

22 - David Montgomery, Jan. 3 vs. Green Bay

LONGEST RUSHES

80-TD - David Montgomery, Dec. 13 vs. Houston

57 - David Montgomery, Nov. 29 at Green Bay 45 -Mitchell Trubisky, Sept. 27 at Atlanta

11 - Darnell Mooney, Jan 3 vs. Green Bay

10 - Allen Robinson II, (three times this season)

RECEIVING YARDS

123 - Allen Robinson II, Dec. 13 vs. Houston 123 - Allen Robinson II, Sept. 27 at Atlanta

103 - Allen Robinson II, Dec. 27 at Jacksonville

PASSING YARDS

335 - Nick Foles, Nov. 8 at Tennessee

272 - Nick Foles, Nov. 1 vs. New Orleans

263 - Mitchell Trubisky, Dec. 13 vs. Houston

PASS ATTEMPTS

52 - Nick Foles, Nov. 8 at Tennessee

46 - Mitchell Trubisky, Nov. 29 at Green Bay

42 - Three times (Foles 2x and Trubisky)

PASS COMPLETIONS

36 - Nick Foles, Nov. 8 at Tennessee*

33 - Mitchell Trubisky, Jan. 3 vs. Green Bay

30 - Nick Foles, Oct. 8 vs. Tampa Bay

LONGEST PASSES

53 - Trubisky to Mooney, Jan. 3 vs. Green Bay

50 - Foles to Mooney, Nov. 1 vs. New Orleans

42 - Foles to Robinson II, Oct. 26 at Los Angeles Rams

YARDS FROM SCRIMMAGE

162 - David Montgomery, Dec. 20 at Minnesota

155 - David Montgomery, Dec. 13 vs. Houston

143 - David Montgomery, Nov 29 at Green Bay

LONGEST KICKOFF RETURNS

104 (TD) - Cordarrelle Patterson, Nov. 16 vs. Minnesota

47 - Cordarrelle Patterson, Oct. 8 vs. Tampa Bay

45 - Cordarrelle Patterson, Sept. 13 at Detroit Cordarrelle Patterson, Dec. 6 vs. Detroit

LONGEST PUNT RETURNS

32 - Anthony Miller, Nov. 16 vs. Minnesota

19 - Dwayne Harris, Nov. 8 at Tennessee

TOTAL TACKLES

14 - Roquan Smith, Nov. 16 vs. Minnesota

13 - Roquan Smith, Oct. 4 vs. Indianapolis

13 - Buster Skrine, Nov. 29 at Green Bay

*Tied a Bears franchise record



CHICAGO BEARS CORCHING STAFF





Bill Lazor Offensive Coordinator



Chuck Pagano Defensive Coordinator



Chris Tabor Special Teams Coordinator





Juan Castillo Offensive Line



John DeFilippo Quarterbacks



Mark DeLeone Inside Linebackers



Sean Desai Safeties



Mike Furrey Wide Receivers



Brian Ginn Assistant Special Teams



Chris Jackson Assistant Wide Receivers/Offensive Quality Control



Charles London Running Backs



Ted Monachino Senior Defensive Assistant/Outside Linebackers



Dave Ragone Pass Game Coordinator



Donovan Raiola Assistant Offensive Line



Jay Rodgers Defensive Line



Bill Shuey Pass Rush Analyst/Assistant Linebackers



Mike Snyder Offensive Quality Control/Tight Ends



Shane Toub Defensive Quality Control



Deshea Townsend Secondary



Ronell Williams Defensive Quality Control



Jason Loscalzo Head Strength and Conditioning Coach



Casey Kramer Assistant Strength and Conditioning



Pierre Ngo Assistant Strength and Conditioning

ROSTER/NUMERICAL

NO.	NAME	POS.		as of Ja WT.			COLLEGE	HOW ACO
	NAME Santos, Cairo	PO5. K	HT. 5-8	WT. 160	AGE 29	EXP. 7	Tulane	HOW ACQ. FA-20
Đ	Foles, Nick	QB	6-6	253	31	8	Arizona	TR-20 (JAX)
0	Trubisky, Mitchell	ÕΒ	6-2	220	26	3	North Carolina	D1-17
1	Mooney, Darnell	ŴR	5-11	177	23	Ř	Tulane	D5c-20
2	Robinson II, Allen	WR	6-2	216	27	6	Penn State	UFA-18 (JAX)
6	O'Donnell, Pat	Р	6-4	212	29	6	Miami (FL)	D6b-14
7	Miller, Anthony	WR	5-11	198	26	2	Memphis	D2b-18
19	Carter, DeAndre	WR	5-8	190	27	3	Sacramento State	W-'20 (HOU)
20	Shelley, Duke	DB	5-9	178	24	1	Kansas State	D6-19
22	Vildor, Kindle	DB	5-11	183	23	R	Georgia Southern	D5b-20
23	Fuller, Kyle	DB	5-11	193	28	5	Virginia Tech	D1-14
24	Skrine, Buster	DB	5-9	192	31	9	Chattanooga	UFA-19 (NYJ)
26	Bush, Deon	DB	6-0	196	27	4	Miami (FL)	D4b-16
27	McManis, Sherrick	DB	5-11	202	33	10	Northwestern	TR-12 (HOU)
32	Montgomery, David	RB DB	5-11	220 196	23 21	1 R	lowa State Utah	D3-19 D2h-20
35 35	Johnson, Jaylon Nall, Ryan	RB	6-0 6-2	240	25	2	Oregon State	UDFA-18
36	Houston-Carson, DeAndre	DB	6-0	205	27	4	William & Mary	D6-16
38	Gipson Sr., Tashaun	DB	6-1	209	30	8	Wyoming	UFA-20 (HOU)
39	Jackson, Eddie	DB	6-0	199	27	3	Alabama	D4a-17
45	lyiegbuniwe, Joel	LB	6-1	232	25	2	Western Kentucky	D4-18
16	Pierce, Artavis	RB	5-11	210	24	Ř	Oregon State	UDFA-20
18	Scales, Patrick	LS	6-3	226	32	6	Utah State	WFA-15 (BAL)
50	Mingo, Barkevious	LB	6-5	238	30	7	LSU	UFA-20 (HOÚ)
52	Mack, Khalil	LB	6-3	260	29	6	Buffalo	TR-18 (OAK)
55	Woods, Josh	LB	6-1	227	24	2	Maryland	UDFA-18
58	Smith, Roquan	LB	6-1	234	23	2	Georgia	D1-18
59	Trevathan, Danny	LB	6-0	238	30	8	Kentucky	UFA-16 (DEN)
54	Bars, Alex	OL	6-5	316	25	1	Notre Dame	UDFA-19
55	Whitehair, Cody	OL	6-3	313	28	4	Kansas State	D2-16
57	Mustipher, Sam	OL	6-2	314	24	1	Notre Dame	UDFA-19
59	Coward, Rashaad	OL	6-5	319	26	2	Old Dominion	UDFA-17
71	Hambright, Arlington	OL	6-5	315	24	R	Colorado	D7a-20
72	Leno Jr., Charles	OL	6-3	316	29	6	Boise State	D7-14
73	Simmons, Lachavious	OL	6-5	325	24	R	Tennessee State	D7b-20
74	Ifedi, Germain	OL	6-5	340	26	4	Texas A&M	UFA-20 (SEA)
75	McCullers, Daniel	DT	6-7	352	28	6	Tennessee	PS-20 (PIT)
78	Spriggs, Jason	OL	6-6	308	26	4	Indiana	UFA-20 (GB)
30	Graham, Jimmy	TE	6-7	260	34	10	Miami (FL)	UFA-20 (GB)
31	Holtz, J.P.	TE	6-3	259	27	4	Pittsburgh	WFA-19 (WAS)
33	Wims, Javon	WR	6-4	219	26	2	Georgia	D7-18
34 35	Patterson, Cordarrelle	WR	6-2	227	29	8 R	Tennessee	UFA-19 (NE)
35 36	Kmet, Cole	TE TE	6-6 6-7	258 258	21 29	6	Notre Dame	D2a-20 UFA-20 (CLE)
88	Harris, Demetrius	WR	6-7	192	29		UW-Milwaukee	
90	Ridley, Riley Jenkins, John	DT	6-3	333	31	7	Georgia Georgia	D4-19 UFA-20 (MIA)
92			6-7	305		5	Virginia	
93	Urban, Brent Vaughters, James	DE LB	6-2	255	29 27	3	Stanford	WFA-19 (TEN) FA-19
94	Quinn, Robert	LB	6-4	250	30	9	North Carolina	UFA-20 (DAL)
96	Hicks, Akiem	DT	6-4	347	31	8	Regina	UFA-16 (NE)
97	Edwards Jr., Mario	DE	6-3	280	26	5	Florida State	UFA-20 (NO)
98	Nichols, Bilal	DT	6-4	299	24	2	Delaware	D5-18
	Gipson, Trevis	LB	6-4	255	23	Ř	Tulsa	D5a-20
	•							
99	·							
99 Practice	e Squad (16)		<i>c</i>	710	26	,	Northern Colorado	EA 20
Practice	e Squad (16) Sloter, Kyle	QB	6-5	218	26	3	Northern Colorado	FA-20
Practice	e Squad (16) Sloter, Kyle Bray, Tyler	QB QB	6-6	206	29	6	Tennessee	UFA-18 (KC)
Practice	e Squad (16) Sloter, Kyle Bray, Tyler Adams, Rodney	QB QB WR	6-6 6-1	206 189	29 26	6 2	Tennessee South Florida	UFA-18 (KC) FA-20
Practice 4 8 13	e Squad (16) Sloter, Kyle Bray, Tyler Adams, Rodney Ives, Thomas	QB QB WR WR	6-6 6-1 6-4	206 189 218	29 26 23	6 2 1	Tennessee South Florida Colgate	UFA-18 (KC) FA-20 UDFA-19
Practice 4 8 13 14 25	e Squad (16) Sloter, Kyle Bray, Tyler Adams, Rodney Ives, Thomas Ware, Spencer	QB QB WR WR RB	6-6 6-1 6-4 5-10	206 189 218 229	29 26 23 29	6 2 1 6	Tennessee South Florida Colgate LSU	UFA-18 (KC) FA-20 UDFA-19 FA-20
Practice 4 8 13 14 25	e Squad (16) Sloter, Kyle Bray, Tyler Adams, Rodney Ives, Thomas Ware, Spencer Shelton, Sojourn	QB QB WR WR RB	6-6 6-1 6-4 5-10	206 189 218 229 177	29 26 23 29 26	6 2 1 6	Tennessee South Florida Colgate LSU Wisconsin	UFA-18 (KC) FA-20 UDFA-19 FA-20 FA-20
Practice 4 3 13 14 25 30	2 Squad (16) Sloter, Kyle Bray, Tyler Adams, Rodney Ives, Thomas Ware, Spencer Shelton, Sojourn Tabor, Teez	QB QB WR WR RB DB	6-6 6-1 6-4 5-10 5-9 6-0	206 189 218 229 177 191	29 26 23 29 26 25	6 2 1 6	Tennessee South Florida Colgate LSU Wisconsin Florida	UFA-18 (KC) FA-20 UDFA-19 FA-20 FA-20 FA-20
Practice 4 3 13 14 25 30 37	e Squad (16) Sloter, Kyle Bray, Tyler Adams, Rodney Ives, Thomas Ware, Spencer Shelton, Sojourn Tabor, Teez Christian, Marqui	QB QB WR WR RB DB DB	6-6 6-1 6-4 5-10 5-9 6-0 5-11	206 189 218 229 177 191 207	29 26 23 29 26 25 26	6 2 1 6 1 3 5	Tennessee South Florida Colgate LSU Wisconsin Florida Midwestern State	UFA-18 (KC) FA-20 UDFA-19 FA-20 FA-20 FA-20 FA-20 FA-20
Practice 4 3 13 14 25 30 37 43	2 Squad (16) Sloter, Kyle Bray, Tyler Adams, Rodney Ives, Thomas Ware, Spencer Shelton, Sojourn Tabor, Teez	QB QB WR WR RB DB	6-6 6-1 6-4 5-10 5-9 6-0	206 189 218 229 177 191	29 26 23 29 26 25	6 2 1 6	Tennessee South Florida Colgate LSU Wisconsin Florida Midwestern State Oklahoma	UFA-18 (KC) FA-20 UDFA-19 FA-20 FA-20 FA-20
Practice 4 3 3 13 14 25 30 37 43 44	e Squad (16) Sloter, Kyle Bray, Tyler Adams, Rodney Ives, Thomas Ware, Spencer Shelton, Sojourn Tabor, Teez Christian, Marqui Bond, Devante	QB QB WR WR RB DB DB	6-6 6-1 6-4 5-10 5-9 6-0 5-11 6-1	206 189 218 229 177 191 207 236	29 26 23 29 26 25 26 27	6 2 1 6 1 3 5	Tennessee South Florida Colgate LSU Wisconsin Florida Midwestern State	UFA-18 (KC) FA-20 UDFA-19 FA-20 FA-20 FA-20 FA-20 WFA-19 (TB)
Practice 4 4 3 8 8 8 8 8 8 8 8 8 8 8 8 8 8 8 8 8	e Squad (16) Sloter, Kyle Bray, Tyler Adams, Rodney Ives, Thomas Ware, Spencer Shelton, Sojourn Tabor, Teez Christian, Marqui Bond, Devante Crawford, Xavier	QB QB WR WR RB DB DB LB LB	6-6 6-1 6-4 5-10 5-9 6-0 5-11 6-1 5-11	206 189 218 229 177 191 207 236 184 237 241	29 26 23 29 26 25 26 27 25 24 29	6 2 1 6 1 3 5 3	Tennessee South Florida Colgate LSU Wisconsin Florida Midwestern State Oklahoma Central Michigan	UFA-18 (KC) FA-20 UDFA-19 FA-20 FA-20 FA-20 FA-20 WFA-19 (TB) WFA-19 (MIA)
Practice 4 13 13 14 225 30 37 43 44 47 55 57	e Squad (16) Sloter, Kyle Bray, Tyler Adams, Rodney Ives, Thomas Ware, Spencer Shelton, Sojourn Tabor, Teez Christian, Marqui Bond, Devante Crawford, Xavier Mack, Ledarius	QB QB WR WR RB DB DB DB LB DB	6-6 6-1 6-4 5-10 5-9 6-0 5-11 6-1 5-11	206 189 218 229 177 191 207 236 184 237	29 26 23 29 26 25 26 27 25 24	6 2 1 6 1 3 5 3 1	Tennessee South Florida Colgate LSU Wisconsin Florida Midwestern State Oklahoma Central Michigan Buffalo Notre Dame Yale	UFA-18 (KC) FA-20 UDFA-19 FA-20 FA-20 FA-20 FA-20 WFA-19 (TB) WFA-19 (MIA) UDFA-20
Practice 4 3 13 14 25 30 37 43 44 47 53 57	Squad (16) Sloter, Kyle Bray, Tyler Adams, Rodney Ives, Thomas Ware, Spencer Shelton, Sojourn Tabor, Teez Christlan, Marqui Bond, Devante Crawford, Xavier Mack, Ledarius Te'o, Manti	QB QB WR WR RB DB DB LB LB LB	6-6 6-1 6-4 5-10 5-9 6-0 5-11 6-1 5-11 6-1 6-4 6-4	206 189 218 229 177 191 207 236 184 237 241 322 317	29 26 23 29 26 25 26 27 25 24 29	6 2 1 6 1 3 5 3 1 R	Tennessee South Florida Colgate LSU Wisconsin Florida Midwestern State Oklahoma Central Michigan Buffalo Notre Dame Yale California (PA)	UFA-18 (KC) FA-20 UDFA-19 FA-20 FA-20 FA-20 FA-20 WFA-19 (TB) WFA-19 (MIA) UDFA-20 UDFA-20 UDFA-20 FA-20 UDFA-20 FA-20
Practice 4 8 8 13 14 225 30 37 44 47 53 57 60 60 60	e Squad (16) Sloter, Kyle Bray, Tyler Adams, Rodney Ives, Thomas Ware, Spencer Shelton, Sojourn Tabor, Teez Christian, Marqui Bond, Devante Crawford, Xavier Mack, Ledarius Te'o, Manti Eiselen, Dieter Kush, Eric London, LaCale	QB QB WR WR RB DB DB LB LB CL OL	6-6 6-1 6-4 5-10 5-9 6-0 5-11 6-1 5-11 6-1 6-4 6-4 6-5	206 189 218 229 177 191 207 236 184 237 241 322 317 316	29 26 23 29 26 25 26 27 25 24 29 24 31 23	6 2 1 6 1 3 5 3 1 R 6 R 6 R	Tennessee South Florida Colgate LSÜ Wisconsin Florida Midwestern State Oklahoma Central Michigan Buffalo Notre Dame Yale California (PA) Western Illinois	UFA-18 (KC) FA-20 UDFA-19 FA-20 FA-20 FA-20 WFA-19 (TB) WFA-19 (MB) UDFA-20
Practice 4 8 8 13 14 225 30 37 44 47 53 57 60 60 60	2 Squad (16) Sloter, Kyle Bray, Tyler Adams, Rodney Ives, Thomas Ware, Spencer Shelton, Sojourn Tabor, Teez Christian, Marqui Bond, Devante Crawford, Xavier Mack, Ledarius Te'o, Manti Eiselen, Dieter Kush, Eric	QB QB WR WR RB DB DB LB LB LB	6-6 6-1 6-4 5-10 5-9 6-0 5-11 6-1 5-11 6-1 6-4 6-4	206 189 218 229 177 191 207 236 184 237 241 322 317	29 26 23 29 26 25 26 27 25 24 29 24 31	6 2 1 6 3 5 3 1 R 6 R 6	Tennessee South Florida Colgate LSU Wisconsin Florida Midwestern State Oklahoma Central Michigan Buffalo Notre Dame Yale California (PA)	UFA-18 (KC) FA-20 UDFA-19 FA-20 FA-20 FA-20 FA-20 WFA-19 (TB) WFA-19 (MIA) UDFA-20 UDFA-20 UDFA-20 FA-20 UDFA-20 FA-20
Practice 4 8 8 13 14 225 30 37 44 47 53 57 60 60 60	e Squad (16) Sloter, Kyle Bray, Tyler Adams, Rodney Ives, Thomas Ware, Spencer Shelton, Sojourn Tabor, Teez Christian, Marqui Bond, Devante Crawford, Xavier Mack, Ledarius Te'o, Manti Eiselen, Dieter Kush, Eric London, LaCale	QB QB WR WR RB DB DB LB LB CL OL	6-6 6-1 6-4 5-10 5-9 6-0 5-11 6-1 5-11 6-1 6-4 6-4 6-5	206 189 218 229 177 191 207 236 184 237 241 322 317 316	29 26 23 29 26 25 26 27 25 24 29 24 31 23	6 2 1 6 1 3 5 3 1 R 6 R 6 R	Tennessee South Florida Colgate LSÜ Wisconsin Florida Midwestern State Oklahoma Central Michigan Buffalo Notre Dame Yale California (PA) Western Illinois	UFA-18 (KC) FA-20 UDFA-19 FA-20 FA-20 FA-20 WFA-19 (TB) WFA-19 (MB) UDFA-20
Practice 4 8 8 8 8 13 14 225 330 337 43 444 447 53 557 660 660 662 663 87	2 Squad (16) Sloter, Kyle Bray, Tyler Adams, Rodney Ives, Thomas Ware, Spencer Shelton, Sojourn Tabor, Teez Christian, Marqui Bond, Devante Crawford, Xavier Mack, Ledarius Te'o, Manti Eiselen, Dieter Kush, Eric London, LaCale Horsted, Jesper	QB QB WR WR RB DB DB LB LB CL OL	6-6 6-1 6-4 5-10 5-9 6-0 5-11 6-1 5-11 6-1 6-4 6-4 6-5	206 189 218 229 177 191 207 236 184 237 241 322 317 316	29 26 23 29 26 25 26 27 25 24 29 24 31 23	6 2 1 6 1 3 5 3 1 R 6 R 6 R	Tennessee South Florida Colgate LSÜ Wisconsin Florida Midwestern State Oklahoma Central Michigan Buffalo Notre Dame Yale California (PA) Western Illinois	UFA-18 (KC) FA-20 UDFA-19 FA-20 FA-20 FA-20 WFA-19 (TB) WFA-19 (MB) UDFA-20
99 Practice 4 8 8 13 14 25 37 43 44 47 53 57 660 660 662 663	e Squad (16) Sloter, Kyle Bray, Tyler Adams, Rodney Ives, Thomas Ware, Spencer Shelton, Sojourn Tabor, Teez Christian, Marqui Bond, Devante Crawford, Xavier Mack, Ledarius Te'o, Manti Eiselen, Dieter Kush, Eric London, LaCale	QB QB WR WR RB DB DB LB LB CL OL	6-6 6-1 6-4 5-10 5-9 6-0 5-11 6-1 5-11 6-1 6-4 6-4 6-5	206 189 218 229 177 191 207 236 184 237 241 322 317 316	29 26 23 29 26 25 26 27 25 24 29 24 31 23	6 2 1 6 1 3 5 3 1 R 6 R 6 R	Tennessee South Florida Colgate LSÜ Wisconsin Florida Midwestern State Oklahoma Central Michigan Buffalo Notre Dame Yale California (PA) Western Illinois	UFA-18 (KC) FA-20 UDFA-19 FA-20 FA-20 FA-20 WFA-19 (TB) WFA-19 (MB) UDFA-20
Practice 4 8 8 13 14 25 30 37 44 47 53 56 60 62 63 87 Reserve	e Squad (16) Sloter, Kyle Bray, Tyler Adams, Rodney Ives, Thomas Ware, Spencer Shelton, Sojourn Tabor, Teez Christlan, Marqui Bond, Devante Crawford, Xavier Mack, Ledarius Te'o, Manti Eiselen, Dieter Kush, Eric London, LaCale Horsted, Jesper	QB QB WR RB DB DB LB LB LB LB CL OL OL	6-6 6-1 6-4 5-10 5-9 6-0 5-11 6-1 5-11 6-1 6-4 6-4 6-5	206 189 218 229 177 191 207 236 184 237 241 322 317 316 235	29 26 23 29 26 25 26 27 25 24 29 24 31 23	6 2 1 6 1 3 5 3 1 R 6 R 6 R	Tennessee South Florida Colgate LSU Wisconsin Florida Midwestern State Oklahoma Central Michigan Buffalo Notre Dame Yale California (PA) Western Illinois Princeton	UFA-18 (KC) FA-20 UDFA-19 FA-20 FA-20 FA-20 WFA-19 (TB) WFA-19 (MA) UDFA-20
Practice 8 8 8 8 8 8 8 8 8 8 8 8 8 8 8 8 8 8 8	e Squad (16) Sloter, Kyle Bray, Tyler Adams, Rodney Ives, Thomas Ware, Spencer Shelton, Sojourn Tabor, Teez Christian, Marqui Bond, Devante Crawford, Xavier Mack, Ledarius Te'o, Manti Eiselen, Dieter Kush, Eric London, LaCale Horsted, Jesper	OB O	6-6 6-1 6-4 5-10 5-9 6-0 5-11 5-11 6-1 6-4 6-4 6-5 6-4	206 189 218 229 177 191 207 236 184 237 241 322 317 316 235	29 26 23 29 26 25 26 27 25 24 29 24 31 23 23	6 2 1 6 1 3 5 3 1 R 6 R 6 R	Tennessee South Florida Colgate LSU Wisconsin Florida Midwestern State Oklahoma Central Michigan Buffalo Notre Dame Yale California (PA) Western Illinois Princeton	UFA-18 (KC) FA-20 UDFA-19 FA-20 FA-20 FA-20 WFA-19 (TB) WFA-19 (MA) UDFA-20 UDFA-20 UDFA-20 UDFA-20 UDFA-20 FA-20 UDFA-19 FA-20 UDFA-20 UDFA-20 UDFA-20 UDFA-20 UDFA-20
Practice 4 8 8 13 14 225 30 37 43 44 47 53 560 62 63 887 Reserve 31	e Squad (16) Sloter, Kyle Bray, Tyler Adams, Rodney Ives, Thomas Ware, Spencer Shelton, Sojourn Tabor, Teez Christlan, Marqui Bond, Devante Crawford, Xavier Mack, Ledarius Te'o, Manti Eiselen, Dieter Kush, Eric London, LaCale Horsted, Jesper e/NFIN (1) Roberson, Tre Reserve (9) Pineiro, Eddy	OB OB OB WR WR WR RB B B B B B B B B B B B B B	6-6 6-1 6-4 5-10 5-9 6-0 5-11 6-1 6-1 6-4 6-4 6-5 6-4	206 189 218 229 177 191 207 236 184 237 241 322 317 316 235	29 26 23 29 26 25 26 27 25 24 29 24 31 23 23	6 2 1 6 1 3 5 3 1 R 6 R 6 R	Tennessee South Florida Colgate LSU Wisconsin Florida Midwestern State Oklahoma Central Michigan Buffalo Notre Dame Yale California (PA) Western Illinois Princeton Illinois State	UFA-18 (KC) FA-20 UDFA-19 FA-20 FA-20 FA-20 FA-20 WFA-19 (TB) WFA-19 (MIA) UDFA-20 UDFA-20 UDFA-20 UDFA-20 UDFA-20 TR-19 FA-20
99 Practice 8 B 13 14 14 25 30 43 44 47 55 60 60 60 60 60 60 60 60 60	e Squad (16) Sloter, Kyle Bray, Tyler Adams, Rodney Ives, Thomas Ware, Spencer Shelton, Sojourn Tabor, Teez Christian, Marqui Bond, Devante Crawford, Xavier Mack, Ledarius Te'o, Manti Eiselen, Dieter Kush, Eric London, LaCale Horsted, Jesper	OB O	6-6 6-1 6-4 5-10 5-9 6-0 5-11 5-11 6-1 6-4 6-4 6-5 6-4	206 189 218 229 177 191 207 236 184 237 241 322 317 316 235	29 26 23 29 26 25 26 27 25 24 29 24 31 23 23	6 2 1 6 1 3 5 3 1 R 6 R 6 R 1	Tennessee South Florida Colgate LSU Wisconsin Florida Midwestern State Oklahoma Central Michigan Buffalo Notre Dame Yale California (PA) Western Illinois Princeton Illinois State	UFA-18 (KC) FA-20 UDFA-19 FA-20 FA-20 FA-20 WFA-19 (TB) WFA-19 (MIA) UDFA-20 UDFA-20 UDFA-20 UDFA-20 UDFA-20 TA-20 UDFA-19 FA-20 UDFA-19
99 44 43 31 31 31 31 44 47 53 53 55 55 56 53 77 78 79 79 79 79 79 79 79 79 79 79 79 79 79	2 Squad (16) Sloter, Kyle Bray, Tyler Adams, Rodney Ives, Thomas Ware, Spencer Shelton, Sojoum Tabor, Teez Christian, Marqui Bond, Devante Crawford, Xavier Mack, Ledarius Te'o, Manti Eiselen, Dieter Kush, Eric London, LaCale Horsted, Jesper	QB QB WR WR RB DB DB DB LB LB LB LB CL OL OL OL CR CR CR CR CR CR CR CR CR CR CR CR CR	6-6 6-1 5-10 5-9 6-0 5-11 5-11 6-1 6-4 6-4 6-5 6-4	206 189 218 229 177 191 207 236 184 237 241 322 317 316 235	29 26 23 29 26 25 26 27 25 24 29 24 31 23 23	6 2 1 6 1 3 5 3 1 R 6 R 6 R 7	Tennessee South Florida Colgate LSU Wisconsin Florida Midwestern State Oklahoma Central Michigan Buffalo Notre Dame Yale California (PA) Western Illinois Princeton Illinois State Florida North Carolina A&T Dubuque	UFA-18 (KC) FA-20 UDFA-19 FA-20 FA-20 FA-20 FA-20 WFA-19 (TB) WFA-19 (MIA) UDFA-20 UDFA-20 UDFA-20 UDFA-20 UDFA-20 UDFA-19 FA-20 UDFA-19 TR-19 (OAK) D4b-17 UDFA-18
999 Practice 4 4 8 8 18 19 12 15 15 16 17 17 18 18 18 18 18 18 18 18 18 18 18 18 18	e Squad (16) Sloter, Kyle Bray, Tyler Adams, Rodney Ives, Thomas Ware, Spencer Shelton, Sojourn Tabor, Teez Christian, Marqui Bond, Devante Crawford, Xavier Mack, Ledarius Te'o, Manti Eiselen, Dieter Kush, Eric London, LaCale Horsted, Jesper e/NFIN (1) Roberson, Tre Reserve (9) Pineiro, Eddy Cohen, Tarik Joseph, Michael Burns, Artie	OB O	6-6 6-1 5-10 5-9 6-0 5-11 6-1 6-1 6-4 6-5 6-4 6-5 6-0	206 189 218 229 177 191 207 236 184 237 241 322 317 316 235 205	29 26 23 29 26 25 26 27 27 25 24 31 23 23 23 28	6 2 1 6 1 3 5 3 1 R 6 R 6 R 1	Tennessee South Florida Colgate LSU Wisconsin Florida Midwestern State Oklahoma Central Michigan Buffalo Notre Dame Yale California (PA) Western Illinois Princeton Florida North Carolina A&T Dubuque Miami (FL)	UFA-18 (KC) FA-20 UDFA-19 FA-20 FA-20 FA-20 WFA-19 (TB) WFA-19 (MB) UDFA-20 UDFA-20 UDFA-20 UDFA-19 TA-20 UDFA-19 TA-20 UDFA-19 UDFA-20
99 Practice 4 4 8 8 8 134 144 25 37 43 44 44 7 53 56 60 60 60 60 60 60 60 60 60 60 60 60 60	2 Squad (16) Sloter, Kyle Bray, Tyler Adams, Rodney Ives, Thomas Ware, Spencer Shelton, Sojoum Tabor, Teez Christian, Marqui Bond, Devante Crawford, Xavier Mack, Ledarius Te'o, Manti Eiselen, Dieter Kush, Eric London, LaCale Horsted, Jesper	OB OB OB WR WR RB DB DB LB LB LB LB CL OL DE TE	6-6 6-1 6-4 5-10 5-9 6-0 5-11 6-1 6-1 6-4 6-5 6-4 6-0 5-11 5-6 6-1 6-7	206 189 218 229 177 191 207 236 184 237 241 322 317 316 235 205	29 26 23 29 26 25 26 27 25 24 31 23 23 28	6 2 1 6 1 3 5 3 1 R 6 R 6 R 6 R 1	Tennessee South Florida Colgate LSÜ Wisconsin Florida Midwestern State Oklahoma Central Michigan Buffalo Notre Dame Yale California (PA) Western Illinois Princeton Illinois State Florida North Carolina A&T Dubuque Miami (FL) Southern California	UFA-18 (KC) FA-20 UDFA-19 FA-20 FA-20 FA-20 FA-20 WFA-19 (TB) WFA-19 (MIA) UDFA-20 UDFA-20 UDFA-20 UDFA-19 TR-19 (DAK) D4b-17 UDFA-19 UDFA-20 (PIT) FA-20 (PIT) FA-20
99 Practice 4 3 3 13 14 15 15 16 17 17 17 17 17 17 17 17 17 17 17 17 17	e Squad (16) Sloter, Kyle Bray, Tyler Adams, Rodney Ives, Thomas Ware, Spencer Shelton, Sojourn Tabor, Teez Christlan, Marqui Bond, Devante Crawford, Xavier Mack, Ledarius Te'o, Manti Eiselen, Dieter Kush, Eric London, LaCale Horsted, Jesper e/NFIN (1) Roberson, Tre Reserve (9) Pineiro, Eddy Cohen, Tarik Joseph, Michael Burns, Artie Clark, Darion Daniels, James	OB OB OB WR WR RB DB	6-6 6-1 5-9 6-0 5-11 5-11 6-1 5-11 6-1 6-4 6-5 6-0	206 189 218 229 177 191 207 236 184 237 241 312 235 205 186 194 197 193 235 310	29 26 23 29 26 27 25 24 29 24 29 24 29 24 29 24 29 22 23 23 23 23 23 23 23 23 23 23 24 25 25 25 26 27 27 28 29 29 29 29 29 29 29 29 29 29 29 29 29	6 2 1 6 1 3 5 3 1 R 6 R 6 R 7	Tennessee South Florida Colgate LSU Wisconsin Florida Midwestern State Oklahoma Central Michigan Buffalo Notre Dame Yale California (PA) Western Illinois Princeton Florida North Carolina A&T Dubuque Miami (FL) Southern California	UFA-18 (KC) FA-20 UDFA-19 FA-20 FA-20 FA-20 FA-20 FA-20 WFA-19 (TB) WFA-19 (MIA) UDFA-20 UDFA-20 UDFA-20 UDFA-20 TA-20 UDFA-19 FA-20 UDFA-19 TA-20 UDFA-19 FA-20 UDFA-19 TA-20 UDFA-19 TA-20 DA-17 UDFA-18 UFA-20 (PIT) FA-20 D2a-18
999 Practice 4 4 8 8 13 14 14 15 15 15 15 15 15 15 15 15 15 15 15 15	s Squad (16) Sloter, Kyle Bray, Tyler Adams, Rodney Ives, Thomas Ware, Spencer Shelton, Sojourn Tabor, Teez Christian, Marqui Bond, Devante Crawford, Xavier Mack, Ledarius Te'o, Marti Eiselen, Dieter Kush, Eric London, LaCale Horsted, Jesper 2/NFIN (1) Roberson, Tre Reserve (9) Pineiro, Eddy Cohen, Tarik Joseph, Michael Burns, Artie Clark, Darion Daniels, James Massie, Bobby	OB OB OB WR RB DB	6-6 6-1 5-9 5-9 5-11 6-1 6-1 6-4 6-5 6-4 5-11 5-6-1 5-6-1 6-6 6-7 6-6	205 189 278 229 177 236 184 237 241 316 235 205 205	29 26 23 29 26 25 26 27 25 24 29 24 29 24 29 24 29 24 29 25 25 25 25 25 25 26 27 25 26 27 25 26 27 25 26 26 27 27 28 28 28 28 28 28 28 28 28 28 28 28 28	6 2 1 6 1 3 5 3 1 R 6 R 6 R 1	Tennessee South Florida Colgate LSU Wisconsin Florida Midwestern State Oklahoma Central Michigan Buffalo Notre Dame Yale California (PA) Western Illinois Princeton Illinois State Florida North Carolina A&T Dubuque Miami (FL) Southern California lowa Mississippi	UFA-18 (KC) FA-20 UDFA-19 FA-20 FA-20 FA-20 FA-20 FA-20 WFA-19 (TB) WFA-19 (MIA) UDFA-20 UDFA-20 UDFA-19 TR-19 (OAK) D4b-17 UDFA-18 UFA-20 (PIT) FA-20 D2a-18 UFA-20 D2a-18 UFA-16 (ARZ)
Practice 4 4 8 8 13 14 14 25 5 16 17 17 17 17 17 17 17 17 17 17 17 17 17	eSquad (16) Sloter, Kyle Bray, Tyler Adams, Rodney Ives, Thomas Ware, Spencer Shelton, Sojourn Tabor, Teez Christlan, Marqui Bond, Devante Crawford, Xavier Mack, Ledarius Te'o, Manti Eiselen, Dieter Kush, Eric London, LaCale Horsted, Jesper E/NFIN (1) Roberson, Tre Reserve (9) Pineiro, Eddy Cohen, Tarik Joseph, Michael Burns, Artie Clark, Darion Daniels, James Massie, Bobby Harris, Dwayne	OB OB OB WR WR WR RB DB DB LB DB LB DB CL DE TE DB DB CL DC DE TE DB DB CL DC DC DB CR RB DB DB CL DC DB DB DB DB TE OL OL WR	6-6 6-1 5-10 5-9 5-11 6-1 6-1 6-1 6-1 6-4 6-5 6-0 5-11 6-1 6-0 6-0	206 189 218 229 177 191 207 236 184 237 241 322 317 316 235 205	29 26 23 29 26 27 25 26 27 25 24 29 24 31 23 23 23 28 25 25 26 27 25 25 26 27 25 25 26 27 25 25 26 27 25 26 27 27 27 28 28 29 29 29 20 20 20 20 20 20 20 20 20 20 20 20 20	6 2 1 6 1 3 5 3 1 R 6 R 6 R 7	Tennessee South Florida Colgate LSU Wisconsin Florida Midwestern State Oklahoma Central Michigan Buffalo Notre Dame Yale California (PA) Western Illinois Princeton Illinois State Florida North Carolina A&T Dubuque Miami (FL) Southern California lowa Mississippi East Carolina	UFA-18 (KC) FA-20 UDFA-19 FA-20 FA-20 FA-20 FA-20 FA-20 WFA-19 (TB) WFA-19 (MIA) UDFA-20 UDFA-20 UDFA-20 UDFA-20 TR-19 FA-20 UDFA-19 TR-19 (OAK) D4b-17 UDFA-18 UFA-20 (PIT) FA-20 D2a-18 UFA-16 (ARZ) FA-20 FA-20
Practice 4 4 8 8 13 14 14 25 5 16 17 17 17 17 17 17 17 17 17 17 17 17 17	s Squad (16) Sloter, Kyle Bray, Tyler Adams, Rodney Ives, Thomas Ware, Spencer Shelton, Sojourn Tabor, Teez Christian, Marqui Bond, Devante Crawford, Xavier Mack, Ledarius Te'o, Marti Eiselen, Dieter Kush, Eric London, LaCale Horsted, Jesper 2/NFIN (1) Roberson, Tre Reserve (9) Pineiro, Eddy Cohen, Tarik Joseph, Michael Burns, Artie Clark, Darion Daniels, James Massie, Bobby	OB OB OB WR RB DB	6-6 6-1 5-9 5-9 5-11 6-1 6-1 6-4 6-5 6-4 5-11 5-6-1 5-6-1 6-6 6-7 6-6	205 189 278 229 177 236 184 237 241 316 235 205 205	29 26 23 29 26 25 26 27 25 24 29 24 29 24 29 24 29 24 29 25 25 25 25 25 25 26 27 25 26 27 25 26 27 25 26 26 27 27 28 28 28 28 28 28 28 28 28 28 28 28 28	6 2 1 6 1 3 5 3 1 R 6 R 6 R 1	Tennessee South Florida Colgate LSU Wisconsin Florida Midwestern State Oklahoma Central Michigan Buffalo Notre Dame Yale California (PA) Western Illinois Princeton Illinois State Florida North Carolina A&T Dubuque Miami (FL) Southern California lowa Mississippi	UFA-18 (KC) FA-20 UDFA-19 FA-20 FA-20 FA-20 FA-20 WFA-19 (TB) WFA-19 (MIA) UDFA-20 UDFA-20 UDFA-20 UDFA-19 TR-19 (OAK) D4b-17 UDFA-18 UFA-20 (PIT) FA-20 D2a-18 UFA-20 D2a-18 UFA-16 (ARZ)
Practice 4 4 8 8 13 14 14 14 15 15 15 16 16 16 16 16 16 16 16 16 16 16 16 16	e Squad (16) Sloter, Kyle Bray, Tyler Adams, Rodney Ives, Thomas Ware, Spencer Shelton, Sojourn Tabor, Teez Christlan, Marqui Bond, Devante Crawford, Xavier Mack, Ledarius Te'o, Manti Eiselen, Dieter Kush, Eric London, LaCale Horsted, Jesper 2/NFIN (1) Roberson, Tre Reserve (9) Plineiro, Eddy Cohen, Tarik Joseph, Michael Burns, Artie Clark, Darion Daniels, James Massie, Bobby Harris, Dwayne Robertson-Harris, Roy	OB OB OB WR WR RB DB	6-6 6-1 6-4 5-10 5-9 6-0 5-11 6-1 5-11 6-1 6-4 6-5 6-4 6-0 5-11 6-7 6-7 6-7 6-7 6-6-8	206 189 218 229 177 191 207 236 184 322 237 241 312 235 205 205 205 205 205 205 205 205 205 20	29 26 23 29 25 26 27 25 24 31 23 23 28 28 25 26 27 25 24 31 33 27 28 27 27 27 28 28 28 29 29 29 29 29 29 29 29 29 29 29 29 29	6 2 1 1 6 1 3 5 5 3 1 R 6 6 R 6 6 R 1 1 2 3 2 4 4 R 2 8 8 10 4	Tennessee South Florida Colgate LSU Wisconsin Florida Midwestern State Oklahoma Central Michigan Buffalo Notre Dame Yale California (PA) Western Illinois Princeton Illinois State Florida North Carolina A&T Dubuque Miami (FL) Southern California lowa Mississippi East Carolina UTEP	UFA-18 (KC) FA-20 UDFA-19 FA-20 FA-20 FA-20 FA-20 FA-20 WFA-19 (TB) WFA-19 (MIA) UDFA-20 UDFA-20 UDFA-20 UDFA-20 FA-20 UDFA-19 TR-19 (OAK) D4b-17 UDFA-18 UFA-20 (PIT) FA-20 D2a-18 UFA-16 (ARZ) FA-20 UDFA-16
Practice 4 4 4 3 3 3 4 4 4 5 5 5 8 7 7 7 7 7 7 7 7 7 7 7 7 7 7 7 7	e Squad (16) Sloter, Kyle Bray, Tyler Adams, Rodney Ives, Thomas Ware, Spencer Shelton, Sojoum Tabor, Teez Christian, Marqui Bond, Devante Crawford, Xavier Mack, Ledarius Te'o, Marti Eiselen, Dieter Kush, Eric London, LaCale Horsted, Jesper 2/NFIN (1) Roberson, Tre Reserve (9) Pineiro, Eddy Cohen, Tarik Joseph, Michael Burns, Artie Clark, Darion Daniels, James Massie, Bobby Harris, Dwayne Robertson-Harris, Roy	OB O	6-6 6-1 6-4 5-10 5-9 6-0 5-11 5-11 6-1 6-1 6-4 6-5 6-4 6-0 6-0 6-7 6-7 6-6 6-1 6-1 6-1 6-1 6-1 6-1 6-1 6-1 6-1	206 189 218 229 197 191 207 236 184 316 233 241 316 235 205 194 197 193 235 235 241 194 197 235 194 197 235 194 194 195 235 236 194 194 195 236 237 247 247 247 247 247 247 247 247 247 24	29 26 22 25 26 27 25 24 31 23 23 23 28 28 25 26 27 29 24 31 23 23 23 23 23 23 27 27 27 27 27 27 27 27 27 27 27 27 27	6 2 1 6 1 3 5 3 1 1 R 6 R 6 R 1 1 2 3 2 4 4 R 2 2 8 10 4 4	Tennessee South Florida Colgate LSU Wisconsin Florida Midwestern State Oklahoma Central Michigan Buffalo Notre Dame Yale California (PA) Western Illinois Princeton Illinois State Florida North Carolina A&T Dubuque Miami (FL) Southern California lowa Mississippi East Carolina UTEP Penn State	UFA-18 (KC) FA-20 UDFA-19 FA-20 FA-20 FA-20 WFA-19 (TB) WFA-19 (MIA) UDFA-20 UDFA-20 UDFA-20 UDFA-20 UDFA-19 TR-19 (OAK) D4b-17 UDFA-18 UFA-20 (FA-20 UDFA-18 UFA-20 (FA-20 UDFA-19 UDFA-18 UFA-19 UDFA-18 UFA-19 UDFA-18 UFA-19 UDFA-18 UFA-19 UDFA-18 UFA-20 (FA-20 UDFA-18 UFA-16 (ARZ) FA-20 UDFA-16
Practice 4 4 4 3 3 3 4 4 4 5 5 5 8 7 7 7 7 7 7 7 7 7 7 7 7 7 7 7 7	e Squad (16) Sloter, Kyle Bray, Tyler Adams, Rodney Ives, Thomas Ware, Spencer Shelton, Sojourn Tabor, Teez Christlan, Marqui Bond, Devante Crawford, Xavier Mack, Ledarius Te'o, Manti Eiselen, Dieter Kush, Eric London, LaCale Horsted, Jesper 2/NFIN (1) Roberson, Tre Reserve (9) Plineiro, Eddy Cohen, Tarik Joseph, Michael Burns, Artie Clark, Darion Daniels, James Massie, Bobby Harris, Dwayne Robertson-Harris, Roy	OB OB OB WR WR RB DB	6-6 6-1 6-4 5-10 5-9 6-0 5-11 6-1 5-11 6-1 6-4 6-5 6-4 6-0 5-11 6-7 6-7 6-7 6-7 6-6-8	206 189 218 229 177 191 207 236 184 322 237 241 312 235 205 205 205 205 205 205 205 205 205 20	29 26 23 29 25 26 27 25 24 31 23 23 28 28 25 26 27 25 24 31 33 27 28 27 27 27 28 28 28 29 29 29 29 29 29 29 29 29 29 29 29 29	6 2 1 1 6 1 3 5 5 3 1 R 6 6 R 6 6 R 1 1 2 3 2 4 4 R 2 8 8 10 4	Tennessee South Florida Colgate LSU Wisconsin Florida Midwestern State Oklahoma Central Michigan Buffalo Notre Dame Yale California (PA) Western Illinois Princeton Illinois State Florida North Carolina A&T Dubuque Miami (FL) Southern California lowa Mississippi East Carolina UTEP	UFA-18 (KC) FA-20 UDFA-19 FA-20 FA-20 FA-20 FA-20 FA-20 WFA-19 (TB) WFA-19 (MIA) UDFA-20 UDFA-20 UDFA-20 UDFA-20 FA-20 UDFA-19 TR-19 (OAK) D4b-17 UDFA-18 UFA-20 (PIT) FA-20 D2a-18 UFA-16 (ARZ) FA-20 UDFA-16
Practice 4 4 4 3 3 3 4 4 4 5 5 5 8 7 7 7 7 7 7 7 7 7 7 7 7 7 7 7 7	e Squad (16) Sloter, Kyle Bray, Tyler Adams, Rodney Ives, Thomas Ware, Spencer Shelton, Sojoum Tabor, Teez Christian, Marqui Bond, Devante Crawford, Xavier Mack, Ledarius Te'o, Marti Eiselen, Dieter Kush, Eric London, LaCale Horsted, Jesper 2/NFIN (1) Roberson, Tre Reserve (9) Pineiro, Eddy Cohen, Tarik Joseph, Michael Burns, Artie Clark, Darion Daniels, James Massie, Bobby Harris, Dwayne Robertson-Harris, Roy	OB O	6-6 6-1 6-4 5-10 5-9 6-0 5-11 5-11 6-1 6-1 6-4 6-5 6-4 6-0 6-0 6-7 6-7 6-6 6-1 6-1 6-1 6-1 6-1 6-1 6-1 6-1 6-1	206 189 218 229 197 191 207 236 184 316 233 241 316 235 205 194 197 193 235 235 241 194 197 235 194 197 235 194 194 195 235 236 194 194 195 236 237 247 247 247 247 247 247 247 247 247 24	29 26 22 25 26 27 25 24 31 23 23 23 28 28 25 26 27 29 24 31 23 23 23 23 23 23 27 27 27 27 27 27 27 27 27 27 27 27 27	6 2 1 6 1 3 5 3 1 1 R 6 R 6 R 1 1 2 3 2 4 4 R 2 2 8 10 4 4	Tennessee South Florida Colgate LSU Wisconsin Florida Midwestern State Oklahoma Central Michigan Buffalo Notre Dame Yale California (PA) Western Illinois Princeton Illinois State Florida North Carolina A&T Dubuque Miami (FL) Southern California lowa Mississippi East Carolina UTEP Penn State	UFA-18 (KC) FA-20 UDFA-19 FA-20 FA-20 FA-20 FA-20 WFA-19 (TB) WFA-19 (MIA) UDFA-20 FA-20 UDFA-20 UDFA-20 UDFA-19 TR-19 (OAK) D4b-17 UDFA-18 UFA-20 (PIT) FA-20 UDFA-18 UFA-16 (ARZ) FA-20 UDFA-16
999 Practice 4 8 8 8 13 14 14 14 15 15 15 16 16 16 16 16 16 16 16 16 16 16 16 16	eSquad (16) Sloter, Kyle Bray, Tyler Adams, Rodney Ives, Thomas Ware, Spencer Shelton, Sojourn Tabor, Teez Christlan, Marqui Bond, Devante Crawford, Xavier Mack, Ledarius Te'o, Manti Eiselen, Dieter Kush, Eric London, LaCale Horsted, Jesper e/NFIN (1) Roberson, Tre Reserve (9) Pineiro, Eddy Cohen, Tarik Joseph, Michael Burns, Artie Clark, Darion Daniels, James Massie, Bobby Harris, Dwayne Robertson-Harris, Roy e/Opt-Out (2) Lucas, Jordan Goldman, Eddie	OB O	6-6 6-1 6-4 5-10 5-9 6-0 5-11 5-11 6-1 6-1 6-4 6-5 6-4 6-0 6-0 6-7 6-7 6-6 6-1 6-1 6-1 6-1 6-1 6-1 6-1 6-1 6-1	206 189 218 229 197 191 207 236 184 316 233 241 316 235 205 194 197 193 235 235 241 194 197 235 194 197 235 194 194 195 235 236 194 194 195 236 237 247 247 247 247 247 247 247 247 247 24	29 26 22 25 26 27 25 24 31 23 23 23 28 28 25 26 27 29 24 31 23 23 23 23 23 23 27 27 27 27 27 27 27 27 27 27 27 27 27	6 2 1 6 1 3 5 3 1 1 R 6 R 6 R 1 1 2 3 2 4 4 R 2 2 8 10 4 4	Tennessee South Florida Colgate LSU Wisconsin Florida Midwestern State Oklahoma Central Michigan Buffalo Notre Dame Yale California (PA) Western Illinois Princeton Illinois State Florida North Carolina A&T Dubuque Miami (FL) Southern California lowa Mississippi East Carolina UTEP Penn State	UFA-18 (KC) FA-20 UDFA-19 FA-20 FA-20 FA-20 WFA-19 (TB) WFA-19 (MIA) UDFA-20 UDFA-20 UDFA-20 UDFA-20 UDFA-19 TR-19 (OAK) D4b-17 UDFA-18 UFA-20 (FA-20 UDFA-18 UFA-20 (FA-20 UDFA-19 UDFA-18 UFA-19 UDFA-18 UFA-19 UDFA-18 UFA-19 UDFA-18 UFA-19 UDFA-18 UFA-20 (FA-20 UDFA-18 UFA-16 (ARZ) FA-20 UDFA-16
999 Practice 4 8 8 8 13 14 14 14 15 15 15 15 16 16 16 16 16 16 16 16 16 16 16 16 16	e Squad (16) Sloter, Kyle Bray, Tyler Adams, Rodney Ives, Thomas Ware, Spencer Shelton, Sojoum Tabor, Teez Christian, Marqui Bond, Devante Crawford, Xavier Mack, Ledarius Te'o, Marti Eiselen, Dieter Kush, Eric London, LaCale Horsted, Jesper 2/NFIN (1) Roberson, Tre Reserve (9) Pineiro, Eddy Cohen, Tarik Joseph, Michael Burns, Artie Clark, Darion Daniels, James Massie, Bobby Harris, Dwayne Robertson-Harris, Roy	OB O	6-6 6-1 6-4 5-10 5-9 6-0 5-11 5-11 6-1 6-1 6-4 6-5 6-4 6-0 6-0 6-7 6-7 6-6 6-1 6-1 6-1 6-1 6-1 6-1 6-1 6-1 6-1	206 189 218 229 197 191 207 236 184 316 233 241 316 235 205 194 197 193 235 235 241 194 197 235 194 197 235 194 194 195 235 236 194 194 195 236 237 247 247 247 247 247 247 247 247 247 24	29 26 22 25 26 27 25 24 31 23 23 23 28 28 25 26 27 29 24 31 23 23 23 23 23 23 27 27 27 27 27 27 27 27 27 27 27 27 27	6 2 1 6 1 3 5 3 1 1 R 6 R 6 R 1 1 2 3 2 4 4 R 2 2 8 10 4 4	Tennessee South Florida Colgate LSU Wisconsin Florida Midwestern State Oklahoma Central Michigan Buffalo Notre Dame Yale California (PA) Western Illinois Princeton Illinois State Florida North Carolina A&T Dubuque Miami (FL) Southern California lowa Mississippi East Carolina UTEP Penn State	UFA-18 (KC) FA-20 UDFA-19 FA-20 FA-20 FA-20 WFA-19 (TB) WFA-19 (MIA) UDFA-20 UDFA-20 UDFA-20 UDFA-20 UDFA-19 TR-19 (OAK) D4b-17 UDFA-18 UFA-20 (FA-20 UDFA-18 UFA-20 (FA-20 UDFA-19 UDFA-18 UFA-19 UDFA-18 UFA-19 UDFA-18 UFA-19 UDFA-18 UFA-19 UDFA-18 UFA-20 (FA-20 UDFA-18 UFA-16 (ARZ) FA-20 UDFA-16



ROSTER/ALPHABETICAL

9 Coward, 7 Edwards 8 Foles, N 8 Gipson, 9 Gipson, 9 Gipson, 10 Gipson, 11 Hambrig 12 Hambrig 13 Hicks, A 16 Houstor 17 Miller, A 18 McCulle 18 McCulle 19 Jackson, 10 Jenkins, 11 Jenkins, 12 Montog 17 Mustiph 18 Nichols, 19 Jenkins, 10 Jenkins, 10 Jenkins, 10 Jenkins, 11 Jenkins, 12 Jenkins, 13 Jenkins, 14 Quinn, 15 Nail, Py 18 Riddley, I 20 Winn, 16 Jenkins, 17 Jenkins, 18 Smith, 18 Smith, 19 Trevath, 10 Trubisk, 10 Trubisk, 10 Trubisk, 11 Jenkins, 12 Widors, 13 Wims, 14 Bond, 15 Winteh 16 Trubisk, 17 Trubisk, 18 Smith, 19 Trevath 10 Trubisk, 10 Trubisk, 11 Jenkins, 12 Woods, 13 Woods, 14 Bond, 15 Winteh 16 Trubisk, 17 Tre'o, M 18 Bond, 18 Jenkins, 18 Jenki	Alex Deon r, DeAndre rd, Rashaad rds Jr., Mario Nick , Nick , Kyle n Sr., Tashaun n, Trevis m, Jimmy night, Arlington , Demetrius	POS. OL DB WR OL DE OB DB	6-5 6-0 5-8 6-5 6-3	316 196 190 319	25 27 27 27 26	1 4 3	COLLEGE Notre Dame Miami (FL) Sacramento State	HOMETOWN Nashville, Tenn. Miami, Fla. San Jose, Calif.
6 Bush, D 7 Coward, 9 Carter, [1 Holts, [6 Hicks, A I 7 Miller, A I 8 McCulle 8 McCulle 9 Jackson, O Jenkins, B 9 Jackson, O Jenkins, B 9 Jackson, O Jenkins, B 10 Jenkins, B 10 Miller, A 10 Mingo, B 17 Miller, A 18 McLulle 18 Michols, B 19 Michols, B 10 Cland, B 10 Cland, B 11 Right, B 12 Robinson, B 13 Simmer, B 14 Quinn, E 15 Winder, B 16 Winson, B 17 Miller, A 18 Ridley, B 18 Ridle	Deon r, DeAndre rd, Rashaad rds Jr., Mario , Nick , Kyle n Sr., Tashaun n, Trevis im, Jimmy oright, Arlington , Demetrius	DB WR OL DE QB DB	6-0 5-8 6-5 6-3	196 190 319	27 27	4 3	Miami (FL) Sacramento State	Miami, Fla. San Jose, Calif.
Garter, C. 7 Carter, C. 7 Edward 7 Edward 7 Edward 7 Edward 8 Gipson, 9 Gipson, 1 Hambris 6 Harris, C. 1 Heller, K. 1 Holtz, J. 6 Houston 1 Hambris 6 Harris, C. 1 Heller, C. 1 Heller, C. 2 Harris, C. 3 Johnson 5 Kmet, C. 2 Leno Jr. 8 McMani 7 Miller, C. 8 McMani 8 McMani 8 McMani 9 Jackson, 9 Mastiph 15 Nall, Ry: 8 McMani 9 Jackson, 10 Mingo, E. 2 Leno Jr. 1 McMani 1 Hambris 8 McMani 9 Jackson, 10 Mingo, E. 2 Leno Jr. 2 Montgo 1 McMani 1 Hambris 8 McMani 9 Jackson, 1 McMani 9 Jackson, 1 Miller, J. 2 Montgo 1 McMani 1 Hambris 8 McMani 9 Jackson, 1 Miller, J. 2 Montgo 1 McMani 9 Jackson, 1 Miller, J. 2 Montgo 1 Monney 1 Miller, J. 3 Jackson, 3 Simmon 3 Naller, Willer, J. 3 Simmon 4 Skrine, E. 3 Simmon 6 Pierce, A. 4 Willer, J. 6 Villor, J. 6 Willer, J. 7 Crawford 7 Crawford 8 Willer, J. 7 Crawford 8 Willer, J. 7 Crawford 9 Clark, J. 7 Crawford 9 Clark, J. 7 Crawford 1 Roberso 1	r, DeAndre rd, Rashaad rds Jr., Mario , Nick , Kyle n Sr., Tashaun n, Trevis un, Jimmy right, Arlington , Demetrius	WR OL DE QB DB	5-8 6-5 6-3	190 319	27	3	Sacramento State	San Jose, Calif.
7 Edwards Foles, N 3 Fuller, K 6 Gipson, O 9 Gipson, O 1 Hambiri 6 Harris, C 1 Hambiri 6 Harris, C 1 Hambiri 6 Hicks, A 1 Holtz, J 1 Holtz, J 2 Harris, C 2 Mack, K 5 McCullar 7 Miller, A 0 Mingo, E 2 Mack, K 7 McMani 7 Miller, A 0 Mingo, E 2 Moto, B 1 Money 1 Money 1 Money 2 Money 1 Money 2 Moto, B 1 Mithols, C 2 Moto, B 1 Money 1 M	rds Jr., Mario , Nick , Kyle n Sr., Tashaun n, Trevis ım, Jimmy oright, Arlington , Demetrius	DE QB DB	6-3		26			
Foles, N.	, Nick , Kyle n Sr., Tashaun n, Trevis ım, Jimmy ıright, Arlington s, Demetrius	QB DB			20	2	Old Dominion	Brooklyn, N.Y.
3 Fuller, K 8 Gipson, 9 Gipson, 10 Hambris 6 Harris, C 6 Harris, C 11 Hambris 6 Harris, C 12 Harris, C 13 Holtz, J 14 Heltz, J 15 Holtz, J 16 House, 17 Miller, 18 McMari 19 Jackson, 19 J	; Kyle n Sr., Tashaun n, Trevis um, Jimmy oright, Arlington s, Demetrius	DB		280	26	5	Florida State	Denton, Texas
8 Gipson, 20 Gipson, 20 Graham 16 Hambris, 16 Hambris, 16 Hicks, A J. 6	n Śr., Tashaun n, Trevis m, Jimmy oright, Arlington s, Demetrius		6-6	253	31	8	Arizona	Austin, Tex.
9 Gipson, O Graham 1 Hambrif 66 Hicks, A 1 Holtz, Ji 66 Houston 41 Helte, A 1 Holtz, Ji 66 Houston 44 Ifedi, Ge 45 House, O Jenkins, O Jenkins, O Jenkins, O Jenkins, O Mingo, I C Jeno Jr. C Jr. C Jr. C Jr. C Jr. C Jr. C	n, Trevis ım, Jimmy oright, Arlington s, Demetrius		5-11	193	28	5	Virginia Tech	Baltimore, Md.
O Gráham 1 Hambris 6 Hicks, G 6 Hicks, G 6 Hicks, G 6 Hicks, G 11 Hotstz, J 11 Hotstz, J 12 Houstor 7 Houstor 7 Miller, A 12 Montgo 15 Kmet, C 2 Mack, K 2 Montgo 1 Montgo 2 Miller, A 1 Miller, A 2 Miller, A 2 Montgo 1 Montgo 1 Montgo 2 Montgo 1 Montgo 2 Montgo 2 Montgo 3 Miller, A 3 Michols, 8 Nichols, 8 Nichols, 9 Patters, 9 Patters, 9 Patters, 9 Patters, 1 Robinso 1 Skrine, E 1 Robinso 2 Wildor, R 2 Robinso 3 Simtos, 1 Wintel 3 Wims, J 3 Wims, J 3 Wims, J 4 Band, D 5 Wildor, R 5 Wintel 6 Bray, Trubisk, 9 Trevath 9 Trubisk, 9 Trevath 1 G 1 Horsted 1 Wigs, H 1 G 1 Horsted 1 Wes, Th 1 G 2 Robinso 3 Mack, Li 6 Bray, T 6 Bray, T 7 Crawfor 0 Eisselen, 1 Bray, T 1 Te'o, M 1 Tabor, T 1 Te'o, M 1 Tabor, T 1 Te'o, Me 1 Termin T 1 Termin T 1 Te	ım, Jimmy oright, Arlington s, Demetrius	DB	6-1	209	30	8	Wyoming	Dallas, Texas
1 Hambris 6 Harris 6 Harris 6 Harris 6 Harris 6 Harris 6 Hottz 1 Hottz 1 Houstor 4 Fed 6 Hotz 1 Houstor 4 Fed 6 Hotz 1 Houstor 4 Fed 6 Hory 1 Houstor 5 Iviegbur 2 Leno 7 Miller 8 Nichols 9 Mooney 1 Mooney	oright, Arlington s, Demetrius	LB	6-4	255	23	R	Tulsa	Cedar Hill, Texas
6 Harris, E. A 6 Hicks, A 6 Hicks, A 6 Hicks, A 6 Holtz, J. I 6 Houston 7 Hied, Ge 9 Jackson, 9 Jackson, 9 Jackson, 3 Johnson 5 Kmet, C 2 Mack, K 6 McMani 7 Miller, A 7 Miller, A 8 McMani 7 Miller, A 8 Michols, 6 O'Donn 8 Nichols, 6 O'Donn 8 Nichols, 8 Nichols, 8 Nichols, 8 Nichols, 9 Patters 6 Pierce, A 9 Ouinn, F 2 Robinso 8 Santos, 8 Scales, I 9 Trevath 9 Tribisk, 9 Trevath 9	, Demetrius	TE	6-7	260	34	10	Miami (FL)	Goldsboro, N.C.
6 Hicks, A Hicks, A Houstor Houston Ho		OL	6-5	315	24	R	Colorado	Ypsilanti, Mich.
1 Holtz, J. Holt		TE	6-7	258	29	6	UW-Milwaukee	Little Rock, Ark.
6 Houstor 4 Hedi, Ge 5 Jiylegbur 9 Jackson, 0 Jenkins, 3 Jenkins, 15 Kmet, C 2 Leno Jr., 2 Mack, K 5 McCulle 5 McCulle 6 Montgo 7 Miller, A 2 Montgo 1 Montgo 1 Montgo 1 Montgo 1 Montgo 1 Montgo 1 Montgo 2 Montgo 2 Montgo 2 Montgo 2 Montgo 2 Montgo 3 Montgo 4 Patters 6 Quinn, F 8 Riddley, I 2 Robinso 8 Santos, 8 Santos, 8 Santos, 8 Santos, 9 Trevath.		DT	6-4	347	31	8	Regina	Elk Grove, Calif.
4 ffedi, Ge 5 yiegbur 9 jackson, on jenkins, 3 jackson, on jenkins, 3 jackson, on jenkins, 3 jackson, on jenkins, 3 jackson, on jenkins, 4 MacMari 7 Miller, on Mingo, en 5 Nall, Ry, 6 O'Donne 4 Patters 6 Nichols, 6 O'Donne 6 Pierce, A 6 Quinn, F 8 Ridley, F 9 Cales, F 9 Trevath 1 Address Cales, F 1 Address Christial 1 Address Christial 2 Winst, B 3 Simmor 4 Syringe, E 5 Winst, B 6 Christial 7 Horsted 4 Ves, Th 8 Sandon, Slotter, K 9 Chart, D 7 Horsted 8 Horsted 8 Horsted 8 Horsted 8 Horsted 8 Horsted 9 Horsted 9 Chen, I	, J.P.	TE	6-3	259	27	4	Pittsburgh	Pittsburgh, Pa.
5 y egbur 9 jackson, 9 jackson, 10 jenkins, 12 Leno [r., 22 Mack. K 23 Mack. K 24 Mortgol 25 Mortgol 26 Montgol 27 Montgol 28 Montgol 29 Montgol 20 Montgol 21 Montgol 22 Montgol 23 Montgol 24 Montgol 25 Montgol 26 Montgol 27 Mustiph 28 Nichols, 29 Pierce, 24 Quinn, 25 Robinso 26 Robinso 27 Santos, 28 Smith, 29 Trevath, 20 Trubisk, 21 Urban, 22 Urban, 23 Vildor, 24 Woods, 25 Winter, 26 Woods, 27 Woods, 28 Woods, 29 Christian 20 Shelley, 31 Gravitan 32 Mack, Li 33 Mack, Li 34 London, 35 Mack, Li 36 Mack, Li 37 Crawford 38 Mack, Li 39 Chark, 30 Shelley, 31 Roberso 32 Wirrs, 33 Mack, Li 34 Wirrs, 35 Ware, 36 Christian 37 Tabor, 38 Tabor, 39 Chark, 30 Shelton 31 Roberso 32 Ware, 33 Mack, Li 34 Roberso 35 Ware, 36 Roberso 37 Roberso 38 Roberso 39 Clark, 30 Roberso 40 Pierre, 41 Pierre, 42 Pierre, 43 Pierre, 44 Pierre, 45 Pierre, 46 Pierre, 47 Pierre, 48 Pierre, 49 Clark, 40 Pierre, 40 Pierre, 41 Pierre, 42 Pierre, 43 Pierre, 44 Pierre, 45 Pierre, 46 Pierre, 47 Pierre, 48 Pierre, 49 Pierre, 40 Pierre, 40 Pierre, 41 Pierre, 41 Pierre, 42 Pierre, 43 Pierre, 44 Pierre, 45 Pierre, 46 Pierre, 47 Pierre, 48 Pierre, 49 Pierre, 40 Pierre, 40 Pierre, 41 Pierre, 41 Pierre, 42 Pierre, 43 Pierre, 44 Pierre, 45 Pierre, 46 Pierre, 47 Pierre, 48 Pierre, 49 Pierre, 40 Pierre, 40 Pierre, 41 Pierre, 41 Pierre, 42 Pierre, 43 Pierre, 44 Pierre, 45 Pierre, 46 Pierre, 47 Pierre, 48 Pierre, 49 Pierre, 40 Pierre, 40 Pierre, 41 Pierre, 41 Pierre, 42 Pierre, 43 Pierre, 44 Pierre, 45 Pierre, 46 Pierre, 47 Pie	ton-Carson, DeAndre	DB	6-0	205	27	4	William & Mary	Woodford, Va.
9 jáckson, 9 jáckson, 1 jenkins, 3 johnson 2 leno Jr., 3 Montgo 1 Millog, 1 Money 1 Money 1 Money 1 Money 1 Money 1 Money 1 Mostiph 5 Nall, Ry. 6 O'Donn 6 Pierce, A 4 Quinn, F. 8 Ridley, F. 2 Robinso 5 Antos, 8 Scales, F. 2 Robinso 5 Antos, 8 Scales, F. 8 Sidley, F. 8 Sidley, F. 9 Trevath 10 Trubisk, G. 10 Shelley, 10 Trubisk, G. 11 Wins, J. 12 Wins, J. 13 Wins, J. 15 Winsteh 15 Winsteh 16 Wins, J. 16 Wins, J. 17 Crawford 17 Crawford 18 Bond, D. 18 Bray, Ty 18 Bray, Ty 19 Chester, The Company 10 Christial 10 Shelton, Trubisk, G. 10 Shelton, G. 11 Roberso 10 Shelton, G. 11 Roberso 12 Burns, A 19 Clark, D. 19 Clark, D. 19 Clark, D. 19 Chen, J. 20 Chen, J. 21 Roberso 22 Harris, E.		OL	6-5	340	26	4	Texas A&M	Houston, Texas
0 enkins, a onkins, a on		LB DB	6-1 6-0	232 199	25 27	3	Western Kentucky Alabama	Bowling Green, Ky. Lauderdale Lakes, Fla.
3 johnson, 1 5 Kmet, C 2 Leno Jr., 1 5 Mack, K 5 McCull 7 Mark, K 6 McMani T 7 Miller, A 0 Mingo, E 1 Money 2 Motto 3 Mingo, E 4 Patters 6 Pierce, A 4 Quinn, F 2 Robinso 5 Antos, S 8 Scales, I 8 Ridley, I 9 Abinso 5 Santos, S 8 Scales, I 1 Miller, I 1 Miller, I 2 Robinso 5 Santos, S 8 Scales, I 1 Miller, I 2 Robinso 5 Santos, S 8 Scales, I 1 Miller, I 2 Robinso 5 Simmor 6 Spriggs, S 8 Simmor 7 Horsten 7 Horsten 7 Horsten 8 Hond, D 8 Bray, Ty 8 Miller, I 8 Bond, D 8 Bray, Ty 9 Chek, I 9 Gravford 1 Roberso 1 Robers		DT	6-3	333	31	7	Georgia	Meriden, Conn.
Kmet. C C Lene Len		DB	6-0	196	21	Ŕ	Utah	Fresno, Calif.
2 Leno Jr., 2 2 Mack. K 55 McCulle 7 Miller, A 65 McCulle 7 Miller, A 62 Mongo, 62 Mongo, 63 Nall, Ry 64 Quinn, F 64 Quinn, F 64 Quinn, F 65 Pierce, A 64 Quinn, F 65 Pierce, A 64 Quinn, F 65 Pierce, A 65 Pierce, A 66 Pierce, A 67 Pierce, A 68 Ridley, F 69 Trevath 60 Shelley, 61 Shelley, 62 Robinso 63 Santos, 63 Scales, F 64 Quinn, F 65 Winteh 65 Winteh 66 Pierce, A 67 Trubisk, 68 Spriggs, 69 Trevath 60 Shelley, 60 Shelley, 61 Grawfon 61 Fisselen, 62 Whiteh 63 Winteh 64 Viss, T 65 Whiteh 65 Woods, 66 Trubisk, 67 Tabor, T 67 Horsted 64 Ves, T 67 Horsted 64 Ves, T 67 Horsted 65 Ware, S 67 Horsted 66 Pierce, A 67 Horsted 67 Horsted 67 Horsted 68 Pierce, A 68 Spriggs, 69 Trevath 69 Trubisk, 60 Shelley, 60 Shelley, 61 Trubisk, 62 Urban, 63 Winteh 65 Woods, 65 Woods, 67 Tabor, T 67 Horsted 64 Ves, T 67 Horsted 64 Ves, T 67 Horsted 65 Ware, S 67 Horsted 67 Horsted 67 Horsted 68 Pierce, A 68 Pierce, A 69 Clark, 67 Tabor, T 68 Pierce, A 69 Clark, 67 Burns, A 69 Clark, 69 Clark, 60 Shelley, 60 Shelley, 60 Shelley, 60 Shelley, 60 Shelley, 61 Shelley, 62 Shelley, 63 Shelley, 64 Shelley, 65 Shelley, 66 Shelley, 67 Shelley, 67 Shelley, 68 Shelley, 69 Shelley, 60 Shelley, 60 Shelley, 60 Shelley, 60 Shelley, 60 Shelley, 61 Shelley, 62 Shelley, 63 Shelley, 64 Shelley, 65 Shelley, 66 Shelley, 67 Shelley, 68 Shelley, 68 Shelley, 69 Shelley, 60 Shelley, 61 Shelley, 61 Shelley, 61 Shelley, 62 Shelley, 63 Shelley, 64 Shelley, 65 Shelley, 66 Shelley, 66 Shelley, 67 Shelley, 67 Shelley, 67 Shelley, 68 Shelley, 68 Shelley, 69 Shelley, 60 Shelley, 60 Shelley, 60 Shelley, 60 Shelley, 61 Shelley, 61 Shelley, 61 Shelley, 61 Shelley, 61 Shelley, 61 Shelley, 62 Shelley, 63 Shelley, 64 Shelley, 65 Shelley, 66 Shelley, 67 Shelley, 67 Shelley, 68 Shelley, 68 Shelley, 68 Shelley, 68 Shelley, 68 Shelley, 69 Shelley, 60 Shelley, 60 Shelley, 60 Shelley, 60 Shelley, 60 Shelley, 61 Shelley, 61 Shelley, 61 Shelley, 61 Shelley, 61 Shel	Cole	TE	6-6	258	21	R	Notre Dame	Lake Barrington, III.
2 Mack, K S McCulin McMani McMani McMani Montgo Mont	Jr., Charles	OL.	6-3	316	29	6	Boise State	Oakland, Calif.
55 McCuille 77 McMani 77 Miller, A 62 Montgo 18 Money 19		LB	6-3	260	29	6	Buffalo	Fort Pierce, Fla.
7 McMani 7 Miller, 7 Miller, 8 Mingo, 8 Montgo 9 Montgo 1 Montgo	llers, Daniel	DT	6-7	352	28	6	Tennessee	Raleigh, N.C.
7 Miller, A 7 Miller, A 7 Miller, A 8 Mingo, B 9 Montgo 1 Money 7 Mustiph 7 Mustiph 8 Nikhols, 6 H 9 A Patters 6 Quinn, F 8 Ridley, F 2 Robins 8 Scales, F 8 Ridley, F 8 Sprigs 8 Santos, 8 Scales, F 8 Sprigs 9 Trevath 9 Trevath 9 Trevath 1 Trubisk 2 Urban, E 8 Smith, F 8 Sprigs 9 Trevath 1 Trubisk 9 Trevath 9 Trevath 1 Trubisk 1 Trubisk 2 Urban, E 8 Smith, F 8 Sprigs 1 Trevath 1 Trubisk 2 Urban, E 8 Smith, F 8 Sprigs 1 Trevath 1 Trubisk 2 Urban, E 1 Trevath 1 Trubisk 2 Urban, E 1 Trubisk 2 Urban, E 1 Trevath 1 Trubisk 2 Urban, E 2 Wildor, K 5 Woods, 1 Trubisk 2 Urban, E 1 Trubisk 2 Urban, E 2 Urban, E 3 Mack, L 1 Trevath 1 Trubisk 2 Urban, E 3 Mack, L 1 Trevath 1 Trevath 2 Urban, E 3 Wins, A 4 Bond, D 5 Woods, 1 Trubisk 2 Urban, E 5 Woods, 1 Trubisk 2 Urban, E 1 Trubisk 2 Urban, E 2 Urban, E 3 Wins, A 4 Bond, D 5 Woods, 1 Trubisk 2 Urban, E 1 Trubisk 2 Urban, E 2 Urban, E 3 Mack, L 1 Trevath 1 Trevath 2 Urban, E 2 Urban, E 3 Mack, L 1 Trevath 2 Urban, E 3 Mack, L 1 Trevath 2 Urban, E 3 Mack, L 1 Trevath 3 Mack, L 1 Trevath 4 Urban, E 2 Urban, E 3 Urban, E 4 Urban, E 4 Urban, E 5 Urban, E 6 Urban, E 7 Burns, A 9 Clark, D 9 Cohen, I	anis, Sherrick	DB	5-11	202	33	10	Northwestern	Peoria, III.
0 Mingo, E 2 Montey 1 Montey 2 Montey 5 Nall, Ry, 8 Nichols, 6 O'Donne 6 Pierce, A 4 Quinn, E 2 Robinso 8 Scales, I 0 Shelley, 10 Singley 10 Trubisk, 10 Trubisk, 10 Trubisk, 11 Wingo, 12 Wingo, 13 Simmor 14 Skrine, E 15 Wingo, 16 Shelley, 17 Strine, E 18 Spriggs, 18 Smith, E 18 Smi	, Anthony	WR	5-11	198	26	2	Memphis	Memphis, Tenn.
2 Montgo 1 Mooney 7 Mustiph 5 Nall, Ry, 8 Nikhols, 6 O'Donne 6 Pierce, 6 Quinn, 8 Ridley, 9 Robisso 8 Scales, 10 Shelley, 8 Scales, 10 Shelley, 8 Scales, 10 Shelley, 10 Trubisk, 2 Horban, 2 Widor, 10 Trubisk, 2 Horban, 10 Trubisk, 2 Horban, 10 Trubisk, 2 Widor, 10 Trubisk, 2 Horban, 10 Trubisk, 2 Widor, 10 Trubisk, 2 Widor	o, Barkevious	LB	6-5	238	30	7	LSU	Belle Glade, Fla.
Mooney Mooney	gomery, David	RB	5-11	220	23	1	Iowa State	Cincinnati, Ohio
7 Mustiph 5 Nall, Rys 8 Nall, Rys 8 Nichols, 6 O'Donne 4 Pattersc 6 O'Donne 4 Quinn, F 8 Ridley, F 8 Ridley, F 9 Ridey, F	ey, Darnell	WR	5-11	177	23	R	Tulane	Gadsden, Ala.
5 Nall, Ry. 8 Nichols, 6 O'Donne 4 Patters, 6 Perce, A 4 Quinn, F 8 Ridley, F 2 Robinso 5 Santos, 8 Scales, F 8 Simmor 1 Simmor 2 Shelton 8 Smith, F 9 Trevath 0 Trubisk, 0 Trub	ipher, Sam	OL	6-2	314	24	1	Notre Dame	Owings Mills, Md.
6 O'Donne 6 Pierce, A 4 Patters 6 Pierce, A 8 Ridley, F 2 Robinso 5 Santos, 8 Scales, F 8 Simmor 6 Sheltey, 9 Trevath 10 Trubisk, 10 Urban, E 10 Whiteh 11 Woods, 12 Urban, E 13 Winteh 15 Whiteh 15 Whiteh 16 Whiteh 17 Tabor, T 18 T 18 Ware, S 19 Tre'e, Me 10 Shelten, S 10 Shelten, S 10 Shelten, S 10 Shelten, S 11 Shelten, S 12 Shelten, S 13 Shelten, S 14 Shelten, S 15 Ware, S 16 Shelten, S 17 Tabor, T 18 Shelten, S 18 Shelten, S 19 Shelten, S 19 Shelten, S 10 Shelten, S 10 Shelten, S 10 Shelten, S 10 Shelten, S 11 Shelten, S 12 Shelten, S 13 Shelten, S 14 Shelten, S 15 Shelten, S 16 Shelten, S 17 Shelten, S 18 Shelten, S 18 Shelten, S 19 Shelten, S 19 Shelten, S 19 Shelten, S 10 Shelten,	Ryan	RB	6-2	240	25	2	Oregon State	Sandy, Ore.
4 Patters: 6 Pierce, 7 Pie		DT	6-4	299	24	2	Delaware	Newark, Del.
6 Pierce, A 4 Quinn, F 8 Ridley, I 8 Ridley, I 8 Ridley, I 8 Robinso Santos, S 8 Scales, I 9 Shelley, I 1 Shelley, I 1 Shelley, I 1 Shelley, I 2 Urban, I 3 Urban, I 5 Winteh 3 Vaughte 3 Winteh 4 Skrine, I 8 Spriggs, I 9 Trevath 6 Whiteh 7 Trubisk, I 8 Spriggs, I 9 Trevath 7 Winteh 8 Spriggs, I 9 Urban, I 1 Shelley, I 2 Kush, E 1 Shelley, I 2 Kush, E 1 Shelley, I 3 Mack, L 1 Shelley, I 1 Roberso 1 R	nell, Pat	P	6-4	212	29	6	Miami (FL)	Lake Worth, Fla.
4 Quinn, 1 8 Ridley, 1 2 Robinso Santos, Scales, 1 6 Simeno, 1 8 Wins, 1 8 W	rson, Cordarrelle	WR	6-2	227	29	8	Tennessee	Rock Hill, S.C.
8 Ridley, 2 2 Robinso 5 Santos, 5 2 Robinso 8 Scales, 5 6 Scales, 6 0 Shelley, 3 3 Simmor 6 8 Sprigs, 7 10 Trubisk, 9 10 Trubisk, 9 10 Trevath, 10 Trubisk, 10 Tru	, Artavis	RB	5-11	210	24	R	Oregon State	Lake Alfred, Fla.
2 Robinso Santos, 8 Scales, 10 Shelley, 10 Shelley, 11 Strine, 12 Shelley, 12 Strine, 13 Shelley, 13 Simmor 4 Strine, 14 Shelley, 14 Strine, 15 Shelley, 15 Shelley, 16 Trevath, 17 Trevath, 17 Trevath, 18 Shelley, 18 Shelle	ı, Robert	LB	6-4	250	30	9	North Carolina	Ladson, S.C.
Santos, Santos, Secales, I of Shelley,		WR	6-1	192	24	1	Georgia	Coconut Creek, Fla.
8 Scales, 1 0 Shelley, 3 Shelley, 4 Skrine, 1 8 Smith, 6 8 Smith, 6 8 Smith, 6 9 Trevath, 0 Trubisk, 1 1 Vaught 1 1 Vidor, k 1 2 Wins, 1 2 Wins, 1 3 Wods, 4 Bond, D Bray, Ty 3 Christial 8 Bond, D Bray, Ty 4 Bond, D Bray, Ty 5 Wods, 4 Wins, 1 5 Wods, 4 Wins, 1 6 Bond, D Bray, Ty 6 Christial 7 Crawford 1 Christial 8 Bond, D Bray, Ty 1 Te'o, Ma 1 Te'o,		WR	6-2	216	27	6	Penn State	Detroit, Mich.
O Shelley, 3 Simmor 4 Skrine, I 8 Smith, F 8 Springs, 9 Trevath, 9 Trevath, 10 Trubisk, 2 Urban, E 5 Winder, 2 Wildor, K 5 Winder, 3 Wims, J 5 Woods, 4 Bond, D 6 Bray, T 7 Born, 10 Eiselen, 7 Horsted 4 Ves, Th 2 London, 1 Sloter, K 7 Tabor, 1 Te'o, M 5 Ware, S 7 Bruns, A 9 Clark, D 1 Teleserve/NFIN (1) 1 Roberso 1 Urban, E 7 Tabor, 1 Te'o, M 9 Clark, D		K LS	5-8 6-3	160 226	29 32	7 6	Tulane Utah State	St. Augustine, Fla.
3 Simmón 4 Skrine, f. 8 Smith, F. 8 Spriggs, 9 Trevath, 0 Trubisk, 0 Trubisk, 1 Winten, 3 Winten, 3 Winten, 5 Whiten, 6 Whoten, 6 Hond, D. 8 Hond, D. 9 Hond, D. 9 Keserve/NFIN (1) 1 Roberso 1 Hoberso 2 Harris, L								Louisville, Ky.
4 Skrine, E 8 Smith, F 8 Smith, F 8 Smith, F 8 Smith, F 8 Smith, F 9 Trevath, F 10 Trubisk, F 21 Widor, K 22 Wildor, K 25 Whiteha 25 Winteha 26 Woods, F 27 Bond, D 28 Adams, A 29 Christian 20 Sielen, T 21 Carbon, T 21 Carbon, T 22 Ware, S 23 Clark, D 24 Clark, D 25 Ware, S 26 Clark, D 27 Burns, A 29 Clark, D 29 Chen, D 20 Chen, D 20 Clark, D	ons, Lachavious	DB OL	5-9 6-5	178 325	24 24	1 R	Kansas State Tennessee State	Tucker, Ga. Selma, Ala.
8 Smith, F 8 Spriggs, 9 Trevath, 0 Trubisk, 12 Urban, E 3 Vaughte 5 Whiteh, 13 Wims, 15 Woods, 16 Band, D 17 Bray, T 18 Crawfon 0 Eiselen, 17 Horsted 14 Ves, Th 18 Crawfon 0 Fiselen, 17 Tabor, T 17 Teo, Ma 18 Clark, D 19 C		DB	5-9	192	31	9	Chattanooga	Woodstock, Ga.
8 Spriggs, 2 9 Trevath: 0 Trubisk, 2 Urban, 2 Urban, 3 3 Wims, 1 5 Winteh: 3 Adams, 4 Bond, D 3 Adams, 4 Bray, 1 7 Crawfor, 1 7 Crawfor, 1 7 Crawfor, 1 7 Horstein, 1 8 Hay, 1 7 Horstein, 1 8 Hay, 1 8 Hay, 1 9 Hay, 1 9 Hay, 1 9 Ware, 5 7 Burns, A 9 Clark, D 7 Burns, A 9 Clark, D 7 Burns, A 9 Clark, D 1 8 Hay,	, Dustei Doguan	LB	6-1	234	23	2	Georgia	Montezuma, Ga.
9 Trevath: 0 Trubisk) 2 Urban, E 2 Urban, E 3 Wings, 5 Whites, I 5 Woods, 1 Woods, 1 Woods, 1 Woods, 2 Woods, 2 Woods, 3 Adams, 4 Bond, D 5 Bray, T 7 Crawfor 7 Horsted 4 Ives, Th 10 Shelton, 3 Mack, L 10 Shelton, 17 Teo, M 18 Ware, S 19 Glark, D		OL	6-6	308	26	4	Indiana	Elkhart, Ind.
Trubisk, 2 Urban, 2 Urban, 2 Urban, 2 Urban, 2 Urban, 2 Urban, 3 Urban, 4 U	than, Danny	LB	6-0	238	30	8	Kentucky	Youngstown, Ohio
2 Urban, É 3 Vaughte 2 Vildor, k 5 Whitehe 5 Wirs, l 5 Woods, 4 Bond, D 6 Bray, T 7 Crawfron 0 Eiselen, 7 Horsted 14 Wes, Th 4 Wes, Th 5 Wes, T 7 Te'o, M 5 Ware, S 7 Burns, A 7 Clark, D 7 Roberso 7 Burns, A 7 Clark, D 7 Burns, A 7 Glark, D 7 Burns, A 7 Glark, D 7 Burns, A 7 Glark, D 7 Burns, A 7 Te'o, M 8 Tesserve (\$ T 8 Tesserve (\$ T 9 Clark, D 9 Cohen, I	sky, Mitchell	QB	6-2	220	26	3	North Carolina	Mentor, Ohio
3 Vaughte 2 Vildor, k 5 Whiteh 3 Wims, j 5 Woods, 4 Bond, D 3 Adams, 4 Bond, D 6 Eiselen, 7 Crawfor 0 Eiselen, 10 Shelton 5 Hory, T 6 Ware, S 7 Horste 7 Horste 7 Horste 8 Hord, D 7 Horste 9 Horste 10 Shelton 11 Roberso 11 Roberso 12 Harris, E 12 Harris, E 13 Landon, 14 London, 15 Helton 16 Horste 17 Horste 18 Horste 19 Shelton 19 Ghen, 10 Shelton 10		ĎĒ	6-7	305	29	5	Virginia	Mississauga, Ont.
2 Vildor, Kis 5 White, Kis 3 Wims, Ji 5 Woods, Woods, 4 Bond, Di 6 Bray, Ty 7 Crawfor 7 Horsted 4 Ves, Th 12 Kush, Er 2 Kush, Er 3 Mack, Li 7 Te'o, Ma 5 Ware, Sj 14 Roberso 15 Uark, Di 16 Clark, Di 17 Burns, A 19 Clark, Di 19 Chen, T 29 Cohen, T 30 Shelton, Kis 20 Shelton, Kis 4 Shelton, Kis 5 Ware, Sj 10 Clark, Di 10 Clark, Di 20 Clark, Di	hters, James	LB	6-2	255	27	3	Stanford	Chicago, III.
5 Whiteh, 3 Wines, 5 Woods, 5 Woods, 5 Woods, 7 Woods, 7 Woods, 8 Adams, 4 Bond, 0 Eiselen, 7 Crawfor 0 Eiselen, 7 Horsted, 4 Ives, Th. 3 London, 1 Condon,		DB	5-11	183	23	R	Georgia Southern	College Park, Ga.
3 Wims, Ji 5 Woods, 123 Adams, 4 Bond, D 3 Christia 6 Christia 7 Crawfor 10 Eiselen, 7 Horste 13 London, 13 Mack, Li 10 Shelton, 17 Te'o, Me 17 Te'o, Me 18 Ware, S 18 London, 19 Ware, S 19 Ware, S 19 Ware, S 19 Clark, D 19	ehair, Cody	OL	6-3	313	28	4	Kansas State	Kearney, Neb.
ractice Squad (1183 3 Adams, 4 Bond, D 4 Bond, D 5 Bray, T 6 Crawfor 0 Eiselen, 7 Horstel 4 Ives, Th 2 London, 3 Mack, L 0 Shelton, 7 Tabor, T 7 Te'o, Me 5 Ware, S 7 Burns, A 9 Clark, D 9 Clark, D 9 Clark, D 9 Clark, D 9 Chen, D 9 Chen, D 10 Shelton 10 Shelton 10 Shelton 10 Shelton 10 Shelton 11 Shelton 12 Shelton 13 Shelton 14 Shelton 15 Shelton 16 Shelton 16 Shelton 17 Tabor, T 17 Te'o, Me 18 Shelton 18 Shelton 19 Shelton 1		WR	6-4	219	26	2	Georgia	Carol City, Fla.
3 Adams, 3 A	ıs, Josh	LB	6-1	227	24	2	Maryland	Baltimore, Md.
3 Adams, 3 A								
4 Bond, D Bray, Ty 3 Christian 7 Crawfor 10 Eiselen, 7 Horsted 4 Ives, Th 3 London, 3 Mack, Li 0 Shelton, 7 Tabor, T 7 Te'o, Me 5 Ware, S 10 Clark, D 10 Clark, D 10 Clark, D 10 Clark, D 10 Shelton, D 10 Shelton, T 10 Shelton, T 10 Shelton, T 10 Shelton, T 10 Shelton, D 10 Shelton,	(16)							
Bray, Ty 3 Christia 7 Crawfon 7 Eiselen, 6 Horsted 4 Ives, Th 3 London, 3 London, 3 Mack, 10 Shelton, 7 Teo, Ma 5 Ware, S 1 Roberso 1 Roberso 1 Roberso 1 Roberso 1 Roberso 1 Burns, A 9 Clark, D 9 Chen, 9 Chen, 2 Harris, C	is, Rodney	WR	6-1	189	26	2	South Florida	St. Petersburg, Fla.
3 Christian 7 Crawfor 0 Eiselen, 7 Horsted 4 Ives, Th 3 London, 3 Mack, Li 0 Shelton - Sloter, K 7 Tabor, T 7 Te'o, Me 5 Ware, S 1 Reserve/NFIN (1) Roberso - Injured Reserve (5 7 Burns, A 9 Clark, D 9 Clark, D 9 Clark, D 9 Clark, D 9 Chen, C 1 Carris, C 1 Carris, C 2 Harris, C		LB	6-1	236	27	3	Oklahoma	Sacramento, Calif.
7 Crawfor 0 Eiselen, 7 Horsted 14 Ves, Th. 2 Kush, Er 3 Mack, Li 0 Shelton, 7 Telo, M. 5 Ware, Sj 1 Roberso 1 Roberso 1 Roberso 1 Glark, D. 9 Clark, D. 9 Chen, J. 2 Harris, E 2 Harris, E		QB	6-6	206	29	6	Tennessee	Fresno, Calif.
0 Eiselen, 7 Horsted 4 Ives, Th 2 Ives, Th 3 London, 3 Mack, Li 0 Shelton, 7 Tabor, T 7 Te'o, Me 5 Ware, S 7 Ware, S 7 Burns, A 9 Clark, D 9 Cohen, 1 Daniels, 2 Harris, C 2 Harris, C	ian, Marqui	DB	5-11	207	26	5	Midwestern State	Spring, Texas
7 Horsted 4 Ives, Th. 2 London, 3 Mack, Li 0 Shelton 7 Tabor, T 7 Te'o, Mare, Si 10 Store, Si 10 Shelton 11 Tabor, T 12 Tabor, T 13 Tabor, T 14 Tabor, T 15 Tabor, T 16 Tabor, T 17 Te'o, Mare, Si 18 Userve/NFIN (1) 19 Clark, D 20 Clark, D 20 Clark, D 20 Clark, S 20 Harris, L 21 Harris, L	ord, Xavier	DB	5-11	184	25	1	Central Michigan	Pittsburg, Calif.
44 Ives, Th 2 Kush, Er 3 London, 3 Mack, Li 0 Shelton, 7 Tabor, T 7 Te'o, Me 5 Ware, Si 1 Roberso 1 Roberso 1 Roberso 1 Roberso 2 Clark, D, 9 Cohen, 2 Harris, E		OL.	6-4	322	24	R	Yale	Stellenbosch, South Africa
2 Kush, Et 3 London, 13 Mack, Li 0 Shelton, 0 Shelton, 17 Tabor, 17 Teo, M 55 Ware, Sj Ware, Sj Ware, Sj Leserve/NFIN (1) 1 Roberso njured Reserve (5 7 Burns, A 9 Chen, 18 9 Cohen, 18 2 Harris, L 2 Harris, L 2		TE	6-4	235	23	1	Princeton	Shoreview, Minn.
3 London, 3 Mack, 1 0 Shelton Sloter, K 7 Tabor, T 7 Te'o, Mare, 5 Ware, 5 Ware, 5 Ware, 5 Cleserve/NFIN (1) Roberso 1 Roberso 1 Glark, D 9 Glark, D 9 Glark, D 9 Gnen, 1 2 Harris, E		WR	6-4	218	23	1	Colgate	Hinsdale, III.
3 Mack, Li O Shelton, Slotter, k 7 Te'o, Me 5 Ware, S teserve/NFIN (1) 1 Roberso njured Reserve (5 7 Burns, A 9 Clark, D 9 Cohen, T 9 Oneles, 2 Harris, E		OL DE	6-4	317	31	6	California (PA)	Bridgeville, Pa.
O Shelton Sloter, K 7 Tabor, T 7 Te'o, Me 5 Ware, S leserve/NFIN (1) 1 Roberso njured Reserve (5 7 Burns, A 9 Clark, D 9 Clark, S 9 Clark, S 2 Harris, E			6-5	316 237	23	R R	Western Illinois Buffalo	Peoria, III.
Sloter, K 7 Tabor, T 7 Te'o, Ma 5 Ware, S Reserve/NFIN (1) 1 Roberso njured Reserve (5 7 Burns, A 9 Clark, Da 9 Cohen, 1 8 Daniels, 2 Harris, E		LB DB	6-1 5-9	177	26	1	Wisconsin	Vero Beach, Fla. Fort Lauderdale, FL
7 Tabor, T 7 Te'o, Ma 5 Ware, S Reserve/NFIN (1) 1 Roberso njured Reserve (5 7 Burns, A 9 Clark, D 9 Cohen, 1 8 Daniels, 2 Harris, E	ni, Jujuuiii r Kulo	OB	5-9 6-5	218	26 26	3	Northern Colorado	Johns Creek, Ga.
7 Te'o, Ma 5 Ware, Si leserve/NFIN (1) 1 Roberso njured Reserve (5 7 Burns, A 9 Clark, Da 9 Cohen, 1 8 Daniels, 2 Harris, E	Teez	DB	6-0	191	25	3	Florida	Washington, D.C.
Reserve/NFIN (1) 1 Roberso njured Reserve (5 7 Burns, D 9 Clark, D 9 Cohen, 1 8 Daniels, 2 Harris, E		LB	6-1	241	29	6	Notre Dame	Laie, Hawaii
Reserve/NFIN (1) 1 Roberso njured Reserve (5 7 Burns, A 9 Clark, D 9 Cohen, 1 8 Daniels, 2 Harris, E	, Spencer	RB	5-10	229	29	6	LSU	Eunice, La.
njured Reserve (5 7 Burns, A 9 Clark, Da 9 Cohen, T 8 Daniels, 2 Harris, C	- p		0			-		,
njured Reserve (5 7 Burns, A 9 Clark, Da 9 Cohen, 1 8 Daniels, 2 Harris, D		DB	6-0	205	28	1	Illinois State	Indianapolis, Ind.
7 Burns, A 9 Clark, Da 9 Cohen, T 8 Daniels, 2 Harris, D	•					-		
9 Clark, Da 9 Cohen, 1 8 Daniels, 2 Harris, D		DB	6-0	193	25	4	Miami (FL)	Miami, Fla.
9 Cohen, 1 8 Daniels, 2 Harris, D	Darion	TE	6-7	235	26	R	Southern California	Conyers, Ga.
 Daniels, Harris, D 		RB	5-6	194	25	3	North Carolina A&T	Bunn, N.C.
2 Harris, D	ls, James	OL	6-4	310	23	2	lowa	Warren, Ohio
	s, Dwayne	WR	5-10	215	33	10	East Carolina	Stone Mountain, Ga.
	h, Michael	DB	6-1	197	25	2	Dubuque	Oswego, III.
	ie, Bobby	OL	6-6	312	31	8	Mississippi	Lynchburg, Va.
5 Pineiro,	o, Eddy	K	5-11	186	25	2	Florida	Miami, Fla.
5 Roberts	rtson-Harris, Roy	DE	6-5	298	27	4	UTEP	Oakland, Calif.
leserve/Opt-Out								
		NT	6-3	318	26	5	Florida State	Washington, D.C.
1 Lucas, Jo	nan, Eddie	DB	6-1	190	27	4	Penn State	New Rochelle, N.Y.
B Davis, R 9 Traore, I	nan, Eddie s, Jordan /Injured Reserve (2)	WR	5-11	161	25	3	Georgia	Tallahassee, Fla.

			2020 CHICAGO BEARS (as of	POSITION-BY-POSITION R January 5, 2021)	OSTER					
	QUARTERBACKS (4)									
NO.	NAME	POS. QB	HT.	WT.	AGE 26	EXP.	COLLEGE			
8	Sloter, Kyle (PS) Bray, Tyler (PS)	QB	6-6	206	29	6	Northern Colorado Tennessee			
9 10	Foles, Nick Trubisky, Mitchell	QB QB	6-6 6-2	253 220	31 26	8	Arizona North Carolina			
			DIINNIN	G BACKS	(5)					
NO.	NAME	POS.	HT.	WT.	* *	EXP.	COLLEGE			
25 29	Ware, Spencer (PS) Cohen, Tarik (IR)	POS. RB RB	5-10 5-6	229 194	29 25	6 3	LSU North Carolina A&T			
32	Montgomery, David	RB RB	5-11 6-2	220 240	23 25	1 2	Iowa State			
35 46	Nall, Ryan Pierce, Artavis	RB	5-2 5-11	210	25	R	Oregon State Oregon State			
			WIDE RE	CEIVERS	(11)					
NO.	NAME	POS. WR	HT.	WT.	AGE 23	EXP.	COLLEGE			
11 12	Mooney, Darnell Robinson II, Allen	WR	5-11 6-2	216	27	6 6	Tulane Penn State			
13 14	Adams, Rodney (PS) Ives, Thomas (PS)	WR WR	6-1 6-4	189 218	26 23	2	South Florida Colgate			
17	Miller, Anthony Davis, Reggie (PSIR)	WR WR	5-11 5-11	198	26 25	2	Memphis			
18 19	Carter, DeAndre	WR	5-8	161 190	27	3	Georgia Sacramento State			
82 83	Harris, Dwayne (IR) Wims, Javon	WR WR	5-10 6-4	215 219	33 26	10 2	East Carolina Georgia			
84 88	Patterson, Cordarrelle Ridley, Riley	WR WR	6-2 6-1	227 192	29 24	8	Tennessee Georgia			
88	Kidley, Kiley			ENDS (6)		•	dedigia			
NO.	NAME	noc	ПОПІ	EIAD2 (6)		EVD	COLLEGE			
49 80	Clark, Darion (IR) Graham, Jimmy	POS. TE TE	6-7 6-7	235 260	26 34	EXP. R 10	Southern California Miami (FL)			
81	Holtz, J.P.	TE	6-3	259	27	4	Pittsburgh			
85 86	Kmet, Cole Harris, Demetrius	TE TE	6-6 6-7	258 258	21 29	R 6	Notre Dame UW-Milwaukee			
87	Horsted, Jesper (PS)	TE	6-4	235	23	1	Princeton			
				VE LINE (
NO. 60	NAME Eiselen, Dieter (PS)	POS. OL	HT. 6-4	WT. 322	AGE 24	EXP.	COLLEGE Yale			
62 64	Kush, Eric (PS) Bars, Alex	OL OL	6-4 6-5	317 316	31 25	6 1	California (PA) Notre Dame			
65	Whitehair, Cody	OL OL	6-3 6-2	313 314	28 24	4	Kansas State Notre Dame			
67 68	Mustipher, Sam Daniels, James (IR)	OL.	6-4	310	23	2	Iowa			
69 70	Coward, Rashaad Massie, Bobby (IR)	OL OL	6-5 6-6	319 312	26 31	2 8	Old Dominion Mississippi			
71 72	Hambright, Arlington	OL OL	6-5 6-3	315 316	24 29	R 6	Colorado Boise State			
73	Leno Jr., Charles Simmons, Lachavious	OL.	6-5	325	24	R	Tennessee State			
74 78	Ifedi, Germain Spriggs, Jason	OL OL	6-5 6-6	340 308	26 26	4	Texas AGM Indiana			
79	Traore, Badara (PSIR)	0L	6-7	324 CL/EDC /4	23	R	LSU			
			LINEBA	CKERS (1						
NO. 44	NAME Bond, Devante (PS)	POS. LB	HT. 6-1	WT. 236	AGE 27	EXP.	COLLEGE Oklahoma			
45 50	lyiegbuniwe, Joel Mingo, Barkevious	LB LB	6-1 6-5	232 238	25 30	7	Western Kentucky LSU			
52	Mack, Khalil	LB LB	6-3 6-1	260 237	29 24	6 R	Buffalo Buffalo			
53 55	Mack, Ledarius (PS) Woods, Josh	LB	6-1	227	24	2	Maryland			
57 58	Te'o, Manti (PS) Smith, Roquan	LB LB	6-1 6-1	241 234	29 23	6 2	Notre Dame Georgia			
59 93	Trevathan, Danny Vaughters, James	LB LB	6-0 6-2	238 255	30 27	8	Kentucky Stanford			
94 99	Quinn, Robert	LB LB	6-4 6-4	250 255	30 23	9 R	North Carolina			
99	Gipson, Trevis				-	к	Tulsa			
	NAME		JELENOIN	/E BACKS	(18)					
NO. 20	Shellev, Duke	POS. DB	5-9	WT. 178	24	EXP.	COLLEGE Kansas State			
21 22	Lucas, Jordan (R/00) Vildor, Kindle	DB DB	6-1 5-11	190 183	27 23	4 R	Penn State Georgia Southern			
23 24	Fuller, Kyle Skrine. Buster	DB DB	5-11 5-9	193 192	28 31	5 9	Virginia Tech Chattanooga			
26	Bush, Deon	DB DB	6-0	196 202	27	4	Miami (FL)			
27 30	McManis, Sherrick Joseph, Michael (IR)	DB	5-11 6-1	197	33 25	10 2	Northwestern Dubuque			
30 31	Shelton, Sojourn (PS) Roberson, Tre (R/NFIN)	DB DB	5-9 6-0	177 205	26 28	1	Wisconsin Illinois State			
33	Johnson, Jaylon	DB DB	6-0	196 205	21	R 4	Utah			
36 37	Houston-Carson, DeAndre Burns, Artie (IR)	DB	6-0 6-0	193	27 25	4	William & Mary Miami (FL)			
37 38	Tabor, Teez (PS) Gipson Sr., Tashaun	DB DB	6-0 6-1	191 209	25 30	3	Florida Wyoming			
39	Jackson, Eddie	DB DB	6-0 5-11	199 207	27 26	3 5	Alabama Midwestern State			
43 47	Christian, Marqui (PS) Crawford, Xavier (PS)	DB	5-11	184	25	1	Central Michigan			
			DEFENS	IVE LINE	(9)					
NO. 63	NAME London, LaCale (PS)	POS. DE	HT. 6-5 6-7	WT. 316	AGE 23	EXP.	COLLEGE Western Illinois			
75 90	McCullers, Daniel Jenkins, John	DT DT	6-7 6-3	352 333	28 31	6 7	Tennessee Georgia			
91	Goldman, Eddie (R/00)	NT DE	6-3 6-7	318 305	26 29	, 5 5	Florida State			
92 95	Urban, Brent Robertson-Harris, Roy (IR)	DE	6-5	298	27	4	Virginia UTEP			
96 97	Hicks, Akiem Edwards Jr., Mario	DT DE	6-4 6-3	347 280	31 26	8 5	Regina Florida State			
98	Nichols, Bilal	DT	6-4	299	24	2	Delaware			
			SPECIA	ALISTS (4)					
NO. 2	NAME Santos, Cairo	POS.	HT. 5-8	WT. 160	AGE 29	EXP. 7	COLLEGE Tulane			
15 16	Pineiro, Eddy (IR) O'Donnell, Pat	K P	5-11 6-4	186 212	25 29	2 6	Florida Miami (FL)			
48	Scales, Patrick	LS	6-3	226	32	6	Miami (FL) Utah State			

DEPTH CHART/PRONUNCIATIONS

(As of January 5, 2021) OFFENSE WR 12 Allen Robinson II 84 Cordarrelle Patterson TE 80 Jimmy Graham 85 Cole Kmet 86 Demetrius Harris 81 J.P. Holtz RT 74 Germain Ifedi 78 Jason Spriggs 73 Lachavious Simmons RG 64 Alex Bars 69 Rashaad Coward C 67 Sam Mustipher 65 Cody Whitehair LG 65 Cody Whitehair 69 Rashaad Coward 71 Arlington Hambright LT 72 Charles Leno Jr. 78 Jason Spriggs QB 10 Mitchell Trubisky 9 Nick Foles RB 32 David Montgomery 35 Ryan Nall 46 Artavis Pierce WR 17 Anthony Miller 83 Javon Wims 19 DeAndre Carter WR 11 Darnell Mooney 88 Riley Ridley
TE 80 Jimmy Graham 85 Cole Kmet 86 Demetrius Harris 81 J.P. Holtz RT 74 Germain Ifedi 78 Jason Spriggs 73 Lachavious Simmons RG 64 Alex Bars 69 Rashaad Coward C 67 Sam Mustipher 65 Cody Whitehair LG 65 Cody Whitehair 69 Rashaad Coward 71 Arlington Hambright LT 72 Charles Leno Jr. 78 Jason Spriggs QB 10 Mitchell Trubisky 9 Nick Foles RB 32 David Montgomery 35 Ryan Nall 46 Artavis Pierce WR 17 Anthony Miller 83 Javon Wims 19 DeAndre Carter WR 11 Darnell Mooney 88 Riley Ridley
RT 74 Germain Ifedi 78 Jason Spriggs 73 Lachavious Simmons RG 64 Alex Bars 69 Rashaad Coward C 67 Sam Mustipher 65 Cody Whitehair LG 65 Cody Whitehair 69 Rashaad Coward 71 Arlington Hambright LT 72 Charles Leno Jr. 78 Jason Spriggs QB 10 Mitchell Trubisky 9 Nick Foles RB 32 David Montgomery 35 Ryan Nall 46 Artavis Pierce WR 17 Anthony Miller 83 Javon Wims 19 DeAndre Carter WR 11 Darnell Mooney 88 Riley Ridley
RT 74 Germain Ifedi 78 Jason Spriggs 73 Lachavious Simmons RG 64 Alex Bars 69 Rashaad Coward C 67 Sam Mustipher 65 Cody Whitehair LG 65 Cody Whitehair 69 Rashaad Coward 71 Arlington Hambright LT 72 Charles Leno Jr. 78 Jason Spriggs QB 10 Mitchell Trubisky 9 Nick Foles RB 32 David Montgomery 35 Ryan Nall 46 Artavis Pierce WR 17 Anthony Miller 83 Javon Wims 19 DeAndre Carter WR 11 Darnell Mooney 88 Riley Ridley
RG 64 Alex Bars 69 Rashaad Coward C 67 Sam Mustipher 65 Cody Whitehair LG 65 Cody Whitehair 69 Rashaad Coward 71 Arlington Hambright LT 72 Charles Leno Jr. 78 Jason Spriggs QB 10 Mitchell Trubisky 9 Nick Foles RB 32 David Montgomery 35 Ryan Nall 46 Artavis Pierce WR 17 Anthony Miller 83 Javon Wims 19 DeAndre Carter WR 11 Darnell Mooney 88 Riley Ridley
C 67 Sam Mustipher 65 Cody Whitehair LG 65 Cody Whitehair 69 Rashaad Coward 71 Arlington Hambright LT 72 Charles Leno Jr. 78 Jason Spriggs QB 10 Mitchell Trubisky 9 Nick Foles RB 32 David Montgomery 35 Ryan Nall 46 Artavis Pierce WR 17 Anthony Miller 83 Javon Wims 19 DeAndre Carter WR 11 Darnell Mooney 88 Riley Ridley
LG 65 Cody Whitehair 69 Rashaad Coward 71 Arlington Hambright LT 72 Charles Leno Jr. 78 Jason Spriggs QB 10 Mitchell Trubisky 9 Nick Foles RB 32 David Montgomery 35 Ryan Nall 46 Artavis Pierce WR 17 Anthony Miller 83 Javon Wims 19 DeAndre Carter WR 11 Darnell Mooney 88 Riley Ridley
LT 72 Charles Leno Jr. 78 Jason Spriggs QB 10 Mitchell Trubisky 9 Nick Foles RB 32 David Montgomery 35 Ryan Nall 46 Artavis Pierce WR 17 Anthony Miller 83 Javon Wims 19 DeAndre Carter WR 11 Darnell Mooney 88 Riley Ridley
QB 10 Mitchell Trubisky 9 Nick Foles RB 32 David Montgomery 35 Ryan Nall 46 Artavis Pierce WR 17 Anthony Miller 83 Javon Wims 19 DeAndre Carter WR 11 Darnell Mooney 88 Riley Ridley
RB 32 David Montgomery 35 Ryan Nall 46 Artavis Pierce WR 17 Anthony Miller 83 Javon Wims 19 DeAndre Carter WR 11 Darnell Mooney 88 Riley Ridley
WR 17 Anthony Miller 83 Javon Wims 19 DeAndre Carter WR 11 Darnell Mooney 88 Riley Ridley
WR 11 Darnell Mooney 88 Riley Ridley
DEFENSE
DT 96 Akiem Hicks 75 Daniel McCullers
NT 98 Bilal Nichols 90 John Jenkins
DE 92 Brent Urban 97 Mario Edwards Jr.
OLB 52 Khalil Mack 99 Trevis Gipson
ILB 58 Roquan Smith 55 Josh Woods
ILB 59 Danny Trevathan 45 Joel lyiegbuniwe
OLB 94 Robert Quinn 50 Barkevious Mingo 93 James Vaughters
CB 23 Kyle Fuller 24 Buster Skrine
S 38 Tashaun Gipson Sr. 26 Deon Bush 36 DeAndre Houston-Carson
S 39 Eddie Jackson 27 Sherrick McManis
CB 33 Jaylon Johnson 20 Duke Shelley 22 Kindle Vildor
SPECIALISTS K 2 Cairo Santos
H 16 Pat O'Donnell
P 16 Pat O'Donnell
LS 48 Patrick Scales
PR 19 DeAndre Carter 17 Anthony Miller 11 Darnell Mooney
KR 84 Cordarrelle Patterson 11 Darnell Mooney 17 Anthony Miller
PRONUNCIATION GUIDE
Rashaad Coward ruh-SHADD Barkevious Mingo bar-KEY-vee-us
Tashaun Gipson Sr tuh-SHAWN Cordarrelle Patterson core-DARE-ul
Germain Ifedi jer-MANE ih-FEH-dee Buster Skrine SCREEN
Joel lyiegbuniwe jo-EL ee-yay-boo-NEE-way Danny Trevathan truh-VAY-than

Cole Kmet kuh-MET

Khalil Mack KAH-leel Sherrick McManis .. SHARE-rick mick-MAN-us

Mitchell Trubisky truh-BISS-kee

Kindle Vildor VIL-door

CHICAGO BEARS	ROSTER/HOW BUILT	WEEKLY RELI
	RUSTER/HOW BUILT	

YEAR	DRAFTEES (26)	FREE AGENTS (29)	COLLEGE FREE AGENTS (14)	TRADES/WAIVERS (10)	PRACTICE SQUAD (1)
2012				DB Sherrick McManis (TR-12 HOU)	
2014	DB Kyle Fuller (1) P Pat O'Donnell (6) OL Charles Leno Jr. (7)				
2015	NT Eddie Goldman (2) o			LS Patrick Scales (WFA-15 BAL)	
2016	OL Cody Whitehair (2) DB Deon Bush (4) DB DeAndre Houston-Carson (6)	DT Akiem Hicks (UFA-16 NE) OL Bobby Massie (UFA-16 ARZ) * LB Danny Trevathan (UFA-16 DEN)	DE Roy Robertson-Harris (UDFA-16) *		
2017	QB Mitchell Trubisky (1) RB Tarik Cohen (4) * DB Eddie Jackson (4)		OL Rashaad Coward (UDFA-17)		
2018	LB Roquan Smith (1) OL James Daniels (2) * WR Anthony Miller (2) LB Joel Iylegbuniwe (4) DT Bilal Nichols (5) WR Javon Wims (7)	QB Tyler Bray (UFA-18 KC) ^ WR Allen Robinson II (UFA-18 JAX)	DB Michael Joseph (UDFA-18) * RB Ryan Nall (UDFA-18) LB Josh Woods (UDFA-18)	LB Khalil Mack (TR-18 OAK)	
2019	RB David Montgomery (3) WR Riley Ridley (4) DB Duke Shelley (6)	WR Reggie Davis (WFA-19 DAL) ® WR Cordarrelle Patterson (UFA-19 NE) DB Buster Skrine (UFA-19 NY) LB James Vaughters (FA-19)		LB Devante Bond (WFA-19 TB) ^ DB Xavier Crawford (WFA-19 MIA) ^ TE J.P. Holtz (WFA-19 WAS) K Eddy Pineiro (TR-19 OAK) * DE Brent Urban (WFA-19 TEN)	
2020	DB Jaylon Johnson (2) TE Cole Kmet (2) LB Trevis Gipson (5) WR Darnell Mooney (5) DB Kindle Vildor (5) OL Arlington Hambright (7) OL Lachavious Simmons (7)	WR Rodney Adams (FA-20) * DB Artie Burns (UFA-20 PIT) * DB Marqui Christian (FA-20) * TE Darion Clark (FA-20) * DE Mario Edwards Jr. (UFA-20 NO) DB Tashaun Cipson Sr. (UFA-20 NO) DB Tashaun Cipson Sr. (UFA-20 HOU) TE Jimmy Graham (UFA-20 EE) TE Demetrius Harris (UFA-20 EE) DL Germain Hedi (UFA-20 SEA) DT John Jenkins (UFA-20 MIA) OL Eric Kush (FA-20) * DB Jordan Lucas (UFA-20 KC) 0 LB Barkevious Mingo (UFA-20 HOU) LB Robert Quinn (UFA-20 DAL) DB Tre Roberson (FA-20) © K Cairo Santos (FA-20) DB Sojourn Shelton (FA-20) * OB Kyle Sloter (FA-20) * OB Kyle Sloter (FA-20) * OL Jason Sprigss (UFA-20 GB) LB Mant Teo (FA-20) G	OL Dieter Eiselen (UDFA-20) * DE LaCale London (UDFA-20) * LB Ledarius Mark (UDFA-20) * RB Artavis Pierce (UDFA-20) OL Badara Traore (UDFA-20)	WR DeAndre Carter (W-'20 HOU) QB Nick Foles (TR-20 JAX)	DT Daniel McCullers (PS-20 PIT)

44

 $\textbf{Key: 0} \ \textit{Reserve/Opt-Out, *Injured Reserve, `^Practice Squad, \mathbb{Q} Practice Squad/Injured Reserve, \mathbb{Q} Reserve/NFIN $\mathcal{Q}_{\mathcal{Q}}$ and $\mathcal{Q}_{\mathcal{Q}}$ Reserve, $\mathcal{Q}_{\mathcal{Q}$ Reserve, $\mathcal{Q}_{\mathcal{Q}}$ Reserve, $\mathcal{Q}_{\mathcal{Q}}$ Reserve, $\mathcal{Q}_{\mathcal{Q}}$ Reserve, $\mathcal{Q}_{\mathcal{Q}}$ Reserve, $\mathcal{Q}_{\mathcal{Q}$ Reserve, $\mathcal{Q}_{\mathcal{Q}}$ Reserve, $\mathcal{Q}_{\mathcal{Q}$ Reserve, $\mathcal{Q}_{\mathcal{Q}$ Reserve, $\mathcal{Q}_{\mathcal{Q}$ Reserve, $\mathcal{Q}_{\mathcal{Q}$ Reserve, $\mathcal{Q}_{\mathcal{Q}$ Reserve$





WEEK 1 Chicago Bears 27, Detroit Lions 23 0 🧲 Ford Field 🧲 Sep 13, 2020



Chicago Bears 3 3 27 0 21 Detroit Lions 3 10 10 23 0

SCORI	NG DRIV	ES			
TEAM	QTR	TIME	SCORING PLAY	CHI	DET
Lions	1	06:30	M.Prater 27 yd. Field Goal (7-56, 2:27)	0	3
Bears	1	01:30	C.Santos 35 yd. Field Goal (10-58, 5:00)	3	3
Lions	2	05:33	M.Prater 32 yd. Field Goal (12-73, 5:11)	3	6
Bears	2	02:02	C.Santos 28 yd. Field Goal (8-67, 3:31)	6	6
Lions	2	00:19	D.Swift 1 yd. run (M.Prater kick) (4-48, 0:21)	6	13
Lions	3	10:37	T.Hockenson 4 yd. pass from M.Stafford (M.Prater kick) (8-72, 4:23)	6	20
Lions	3	03:19	M.Prater 44 yd. Field Goal (8-64, 4:10)	6	23
Bears	4	13:39	J.Graham 2 yd. pass from M.Trubisky (C.Santos kick) (11-59, 4:40)	13	23
Bears	4	02:58	J.Wims 1 yd. pass from M.Trubisky (C.Santos kick) (5-55, 1:04)	20	23
Bears	4	01:54	A.Miller 27 yd. pass from M.Trubisky (C.Santos kick) (2-37, 0:41)	27	23

CHICAGO BEARS				
PASSING	ATT CP YDS			
Mitchell Trubisky	36 20 242	1/28	3 27	0 104.2
TOTAL	36 20 242	1/28	3 27	0 104.2

DETROIT LIONS				
PASSING	ATT CP YDS S			
Matthew Stafford	42 24 297	1/9	1 32	1 77.2
TOTAL	42 24 297	1/9	1 32	1 77.2

RUSHING	ATT	YDS	AVG	LG	TD
David Montgomery	13	64	4.9	10	0
Tarik Cohen	7	41	5.9	16	0
Mitchell Trubisky	3	26	8.7	20	0
Cordarrelle Patterson	4	19	4.8	13	0
Allen Robinson II	1	-1	-1.0	-1	0
TOTAL	28	149	5.3	20	0

RUSHING	ATT	YDS	AVG	LG	TD
Adrian Peterson	14	93	6.6	21	0
Matthew Stafford	5	23	4.6	13	0
Kerryon Johnson	7	14	2.0	5	0
D'Andre Swift	3	8	2.7	6	1
TOTAL	29	138	4.8	21	1

RECEIVING	NO	YDS	AVG	LG	TD
Allen Robinson II	5	74	14.8	22	0
Anthony Miller	4	76	19.0	27t	1
Darnell Mooney	3	38	12.7	19	0
Jimmy Graham	3	25	8.3	16	1
Tarik Cohen	2	6	3.0	3	0
Cordarrelle Patterson	1	12	12.0	12	0
David Montgomery	1	10	10.0	10	0
Javon Wims	1	1	1.0	1t	1
TOTAL	20	242	12.1	27T	3

RECEIVING	NO	YDS	AVG	LG	TD
Danny Amendola	5	81	16.2	32	0
T.J. Hockenson	5	56	11.2	24	1
Marvin Jones Jr.	4	55	13.8	21	0
Quintez Cephus	3	43	14.3	20	0
Adrian Peterson	3	21	7.0	9	0
D'Andre Swift	3	15	5.0	7	0
Marvin Hall	1	26	26.0	26	0
TOTAL	24	297	12.4	32	1

TOTAL		20 242				-
TOP DEFENSE	TOT	SOLO	AST	SCK	YDS	INT
Danny Trevathan	7	5	2	0.0	0.0	0
Roquan Smith	7	5	2	0.0	0.0	0
Tashaun Gipson Sr.	7	5	2	0.0	0.0	0

TOP DEFENSE	TOT	SOLO	AST	SCK	YDS	INT
Tracy Walker	7	6	1	0.0	0.0	0
Duron Harmon	5	4	1	0.0	0.0	0
Jarrad Davis	5	2	3	0.0	0.0	0

FIELD GOALS	FGM/FGA	PERCENT	RESULTS
Cairo Santos	2-2	100.0	(35, 28)
TOTAL	2-2	100.0	

FIELD GOALS	FGM/FGA PE	FGM/FGA PERCENT			
Matt Prater	3-4	75.0	(27, 32, 44) 55WR		
TOTAL	3-4	75.0			

TEAM STATISTICS	BEARS	LIONS
First Downs	26	25
3rd Down Eff. (Made/Att/Pct)	2/11/18%	6/16/38%
4th Down Eff. (Made/Att/Pct)	1/2/50%	0/0/0%
Total Net Yards	363	426
Total Plays	65	72
Yards Per Play	5.6	5.9
Rushes/Net Yards	28/149	29/138
Net Passing	214	288
Pass Attempts/Completions	36/20	42/24
Had Intercepted	0	1
Sacked/Yards Lost	1/28	1/9
Punts/Average	5/42.6	4/49.3
Penalties/Yards	6/48	8/77
Fumbles/Lost	1/0	0/0
Possession Time	29:05	30:55





New York Giants 13, Chicago Bears 17 0 Soldier Field Sep 20, 2020



New York Giants 0	0	3	10	_	13
Chicago Bears 10	7	0	0	_	17

SCORI	ING DRIV	ES			
TEAM	QTR	TIME	SCORING PLAY	NYG	CHI
Bears	1	07:25	D.Montgomery 28 yd. pass from M.Trubisky (C.Santos kick) (12-82, 7:35)	0	7
Bears	1	04:36	C.Santos 34 yd. Field Goal (4-4, 1:36)	0	10
Bears	2	00:14	D.Mooney 15 yd. pass from M.Trubisky (C.Santos kick) (11-80, 5:15)	0	17
Giants	3	09:50	G.Gano 39 yd. Field Goal (4-4, 1:31)	3	17
Giants	4	14:18	D.Lewis 1 yd. run (G.Gano kick) (11-95, 4:39)	10	17
Giants	4	07:43	G.Gano 37 yd. Field Goal (10-47, 4:31)	13	17

NEW YORK GIANTS					
PASSING	ATT CP	YDS SK	/YD TD	LG INT	RTG
Daniel Jones	40 25	241	4/21 0		1 68.9
TOTAL	40 25	241	4/21 0	24 1	168.9
RUSHING	ATT	YDS	AVG	LG	TD
Saquon Barkley	4	28	7.0	18	0
Daniel Jones	3	21	7.0	12	0
Dion Lewis	10	20	2.0	6	1
Sterling Shepard	1	6	6.0	6	0
TOTAL	18	75	4.2	18	1

L	40 25	241	4/21 0	24 '	168.9	
ING	ATT	YDS	AVG	LG	TD	
n Barkley	4	28	7.0	18	0	Ī
Jones	3	21	7.0	12	0	1
.ewis	10	20	2.0	6	1	
ng Shepard	1	6	6.0	6	Π	

RECEIVING	NO	YDS	AVG	LG	TD
Evan Engram	6	65	10.8	22	0
Golden Tate III	5	47	9.4	20	0
Dion Lewis	4	36	9.0	15	0
Darius Slayton	3	33	11.0	17	0
C.J. Board	3	32	10.7	12	0
Sterling Shepard	2	29	14.5	24	0
Kaden Smith	2	-1	-0.5	2	0
TOTAL	25	241	9.6	24	0

TOP DEFENSE	TOT	SOLO	AST	SCK	YDS	INT
Blake Martinez	8	6	2	1.0	1.0	0
Logan Ryan	6	5	1	0.0	0.0	0
Dalvin Tomlinson	5	3	2	0.0	0.0	0

FIELD GOALS	FGM/FGA PERCEN	T RESULTS
Graham Gano	2-3 66	5.7 57WL (39, 37)
TOTAL	2-3 66	.7

CHICAGO BEARS								
PASSING	ATT	CP	YDS	SK/YD	TD	5	INT	RTG
Mitchell Trubisky	28	18	190	4/21	2	28	2	78.0
TOTAL	28	18	190	4/21	2	28	2	78.0

RUSHING	ATT	YDS	AVG	LG	TD
David Montgomery	16	82	5.1	23	0
Cordarrelle Patterson	7	25	3.6	10	0
Mitchell Trubisky	4	16	4.0	12	0
Tarik Cohen	5	12	2.4	5	0
TOTAL	32	135	4.2	23	Π

RECEIVING	NO	YDS	AVG	LG	ΤD
David Montgomery	3	45	15.0	28t	1
Darnell Mooney	3	36	12.0	16	1
Allen Robinson II	3	33	11.0	17	0
Javon Wims	2	17	8.5	12	0
Cordarrelle Patterson	2	8	4.0	9	0
Jimmy Graham	1	18	18.0	18	0
Tarik Cohen	1	15	15.0	15	0
Cole Kmet	1	12	12.0	12	0
Bobby Massie	1	4	4.0	4	0
Ryan Nall	1	2	2.0	2	0
TOTAL	18	190	10.6	28T	2

TOP DEFENSE	TOT	SOLO	AST	SCK	YDS	INT
Roquan Smith	8	6	2	0.0	0.0	
Eddie Jackson	7	7	0	0.0	0.0	0
Ruster Skrine	6	5	1	nη	nη	0

FIELD GOALS	FGM/FGA	PERCENT	RESULTS
Cairo Santos	1-2	50.0	(34) 50WL
TOTAL	1-7	50.0	

TEAM STATISTICS	GIANTS	BEARS
First Downs	22	18
3rd Down Eff. (Made/Att/Pct)	3/13/23%	9/16/56%
4th Down Eff. (Made/Att/Pct)	3/3/100%	1/1/100%
Total Net Yards	295	304
Total Plays	62	64
Yards Per Play	4.8	4.8
Rushes/Net Yards	18/75	32/135
Net Passing	220	169
Pass Attempts/Completions	40/25	28/18
Had Intercepted	1	2
Sacked/Yards Lost	4/21	4/21
Punts/Average	3/58.0	3/44.7
Penalties/Yards	3/10	5/48
Fumbles/Lost	1/1	1/0
Possession Time	25:31	34:29





Chicago Bears 30, Atlanta Falcons 26 0 Mercedes-Benz Stadium Sep 27, 2020



28

Chicago Bears 3	7	0	20	_	30
Atlanta Falcons 6	10	10	0	-	26

SCORING	DRIVES	;			
TEAM	QTR	TIME	SCORING PLAY	CHI	ATL
Falcons	1	09:43	H.Hurst 1 yd. pass from M.Ryan (kick failed, wl) (3-64, 1:09)	0	6
Bears	1	02:43	C.Santos 35 yd. Field Goal (12-58, 7:00)	3	6
Falcons	2	08:31	Y.Koo 29 yd. Field Goal (12-53, 6:18)	3	9
Falcons	2	04:37	B.Hill 35 yd. run (Y.Koo kick) (5-62, 1:17)	3	16
Bears	2	01:50	J.Graham 2 yd. pass from M.Trubisky (C.Santos kick) (7-75, 2:47)	10	16
Falcons	3	12:34	T.Gurley 10 yd. run (Y.Koo kick) (7-75, 2:26)	10	23
Falcons	3	09:58	Y.Koo 36 yd. Field Goal (4-1, 0:55)	10	26
Bears	4	06:20	J.Graham 3 yd. pass from N.Foles (pass failed) (9-62, 2:50)	16	26
Bears	4	04:21	A.Robinson 37 yd. pass from N.Foles (C.Santos kick) (3-55, 0:59)	23	26
Bears	4	01:53	A.Miller 28 yd. pass from N.Foles (C.Santos kick) (5-44, 2:06)	30	26

CHICAGO BEARS								
PASSING	ATT	CP	YDS	SK/YD	TD	LG	INT	RTG
Nick Foles	29	16	188	0/0	3	37	1	95.2
Mitchell Trubisky	22	13	128	2/9	1	19	1	71.8
TOTAL	51	29	316	2/9	4	37	2	85.1

ATLANTA FALCONS								
PASSING	ATT	CP	YDS	SK/YD	TD	LG	INT	RTG
Matt Ryan	38	19	238	2/11	1	63	1	67.7
TOTAL	38	19	238	2/11	1	63	1	67.7

RUSHING	ATT	YDS	AVG	LG	TD
David Montgomery	14	45	3.2	11	0
Mitchell Trubisky	1	45	45.0	45	0
Tarik Cohen	2	21	10.5	17	0
Cordarrelle Patterson	4	13	3.3	6	0
Anthony Miller	1	9	9.0	9	0
Nick Foles	3	-3	-1.0	-1	0
TOTAL	25	130	5.2	45	0

RUSHING	ATT	YDS	AVG	LG	ΤD
Todd Gurley II	14	80	5.7	16	1
Brian Hill	9	58	6.4	35t	1
Calvin Ridley	1	7	7.0	7	0
Matt Ryan	1	-1	-1.0	-1	0
TOTAL	25	144	5.8	35T	2

RECEIVING	NO	YDS	AVG	LG	TD
Allen Robinson II	10	123	12.3	37t	1
Jimmy Graham	6	60	10.0	29	2
Tarik Cohen	3	20	6.7	20	0
Demetrius Harris	3	15	5.0	8	0
Anthony Miller	2	41	20.5	28t	1
Darnell Mooney	2	19	9.5	12	0
David Montgomery	2	9	4.5	6	0
Ted Ginn Jr.	1	29	29.0	29	0
TOTAL	29	316	10.9	37T	4

RECEIVING	NO	YDS	AVG	LG	TD
Calvin Ridley	5	110	22.0	63	0
Olamide Zaccheaus	4	41	10.3	13	0
Brandon Powell	3	27	9.0	13	0
Russell Gage	2	26	13.0	14	0
Brian Hill	1	22	22.0	22	0
Luke Stocker	1	6	6.0	6	0
Keith Smith	1	3	3.0	3	0
Todd Gurley II	1	2	2.0	2	0
Hayden Hurst	1	1	1.0	1t	1
TOTAL	19	238	12.5	63	1

TOP DEFENSE	TOT	SOLO	AST	SCK	YDS	INT
Eddie Jackson	7	5	2	0.0	0.0	0
Buster Skrine	6	5	1	0.0	0.0	0
Tashaun Ginson Sr	6	4	2	nη	nη	1

TOP DEFENSE	TOT	SOLO	AST	SCK	YDS	INT
Mykal Walker	8	6	2	0.0	0.0	0
Isaiah Oliver	7	6	1	0.0	0.0	0
Keanu Neal	7	4	3	0.0	0.0	Π

FIELD GOALS	FGM/FGA		RESULTS
Cairo Santos	1-2	50.0	46WL (35)
TOTAL	4.2	FO 0	

FIELD GOALS	FGM/FGA PERCENT	DESIII TS
Younghoe Koo		(29, 36) 48WL
TOTAL	2.2 66.7	

TEAM STATISTICS	BEARS	FALCONS
First Downs	24	22
3rd Down Eff. (Made/Att/Pct)	4/15/27%	4/13/31%
4th Down Eff. (Made/Att/Pct)	1/2/50%	0/0/0%
Total Net Yards	437	371
Total Plays	78	65
Yards Per Play	5.6	5.7
Rushes/Net Yards	25/130	25/144
Net Passing	307	227
Pass Attempts/Completions	51/29	38/19
Had Intercepted	2	1
Sacked/Yards Lost	2/9	2/11
Punts/Average	4/53.8	6/38.8
Penalties/Yards	10/80	7/75
Fumbles/Lost	2/0	1/0
Possession Time	34:50	25:10





WEEK 4 Indianapolis Colts 19, Chicago Bears 11 0 Soldier Field Oct 4, 2020



Indianapolis Colts 7	6	3	3	-	19
Chicago Bears 0	3	0	8	_	11

SCORING DRIVES						
TEAM	QTR	TIME	SCORING PLAY	IND	CHI	
Colts	1	08:08	M.Alie-Cox 13 yd. pass from P.Rivers (R.Blankenship kick) (6-53, 3:35)	7	0	
Bears	2	09:24	C.Santos 27 yd. Field Goal (9-84, 4:55)	7	3	
Colts	2	03:47	R.Blankenship 21 yd. Field Goal (14-67, 5:37)	10	3	
Colts	2	00:06	R.Blankenship 30 yd. Field Goal (8-43, 1:59)	13	3	
Colts	3	00:55	R.Blankenship 44 yd. Field Goal (10-54, 5:11)	16	3	
Colts	4	03:47	R.Blankenship 30 yd. Field Goal (13-66, 7:12)	19	3	
Bears	4	01:35	A.Robinson 16 yd. pass from N.Foles (D.Montgomery run) (8-90, 2:12)	19	11	

INDIANAPOLIS COLTS							
PASSING	ATT	CP	YDS	SK/YD	TD	LG	INT RTG
Philip Rivers	29	16	190	1/4	1	36	0 86.9
TOTAL	29	16	190	1/4	1	36	0 86.9

CHICAGO BEARS				
PASSING	ATT CP YDS S	K/YD	TD LG	INT RTG
Nick Foles	42 26 249	1/8	1 33	1 76.4
TOTAL	42 26 249	1/8	1 33	1 76.4

RUSHING	ATT	YDS	AVG	LG	TD
Jonathan Taylor	17	68	4.0	16	0
Nyheim Hines	9	24	2.7	12	0
Jordan Wilkins	9	15	1.7	6	0
Philip Rivers	3	-4	-1.3	-1	0
TOTAL	38	103	2.7	16	0

RUSHING	ATT	YDS	AVG	LG	TD
David Montgomery	10	27	2.7	6	0
Cordarrelle Patterson	3	5	1.7	4	0
Nick Foles	2	-1	-0.5	0	0
Darnell Mooney	1	-3	-3.0	-3	0
TOTAL	16	28	1.8	6	0

RECEIVING	NO	YDS	AVG	LG	TD
Zach Pascal	3	58	19.3	36	0
T.Y. Hilton	3	29	9.7	13	0
Nyheim Hines	3	8	2.7	15	0
Trey Burton	2	16	8.0	8	0
Marcus Johnson	1	27	27.0	27	0
Jordan Wilkins	1	16	16.0	16	0
Mo Alie-Cox	1	13	13.0	13t	1
Jack Doyle	1	12	12.0	12	0
Jonathan Taylor	1	11	11.0	11	0
TOTAL	16	190	11.9	36	1

NO	YDS	AVG	LG	ΤD
7	101	14.4	27	1
5	52	10.4	33	0
4	33	8.3	11	0
3	30	10.0	17	0
3	16	5.3	12	0
2	11	5.5	6	0
1	6	6.0	6	0
1	0	0.0	0	0
26	249	9.6	33	1
	3 3 2 1	7 101 5 52 4 33 3 30 3 16 2 11 1 6 1 0	7 101 14.4 5 52 10.4 4 33 8.3 3 30 10.0 3 16 5.3 2 11 5.5 1 6 6.0 1 0 0.0	7 101 14.4 27 5 52 10.4 33 4 33 8.3 11 3 30 10.0 17 3 16 5.3 12 2 11 5.5 6 1 6 6.0 6 1 0 0.0 0

TOP DEFENSE	TOT	SOLO	AST	SCK	YDS	INT
Anthony Walker	11	9	2	0.0	0.0	0
Bobby Okereke	8	6	2	0.0	0.0	0
Kenny Moore II	5	5	n	nη	ΠN	n

TOP DEFENSE	TOT	SOLO	AST	SCK	YDS	INT
Roquan Smith	13	11	2	0.0	0.0	0
Tashaun Gipson Sr.	9	8	1	0.0	0.0	0
Akiem Hicks	6	3	3	0.0	0.0	Π

FIELD GOALS	FGM/FGA PERCENT	RESULTS
Rodrigo Blankenship	4-4 100.0	(21, 30, 44, 30)
ΤΠΤΔΙ	4-4 100 n	

FIELD GOALS	FGM/FGA	PERCENT	RESULTS
Cairo Santos	1-1	100.0	(27)
TOTAL	1-1	100.0	

TEAM STATISTICS	COLTS	BEARS
First Downs	18	16
3rd Down Eff. (Made/Att/Pct)	8/19/42%	4/14/29%
4th Down Eff. (Made/Att/Pct)	1/2/50%	0/0/0%
Total Net Yards	289	269
Total Plays	68	59
Yards Per Play	4.3	4.6
Rushes/Net Yards	38/103	16/28
Net Passing	186	241
Pass Attempts/Completions	29/16	42/26
Had Intercepted	0	1
Sacked/Yards Lost	1/4	1/8
Punts/Average	5/50.4	7/44.7
Penalties/Yards	8/76	8/103
Fumbles/Lost	0/0	0/0
Possession Time	32-28	27-32





WEEK 5 Tampa Bay Buccaneers 19, Chicago Bears 20 0 Soldier Field Oct 8, 2020

Tampa Bay Buccaneers 10 19 3 Chicago Bears 0 20 14 0 6

SCORING DR	IVES				
TEAM	QTR	TIME	SCORING PLAY	ТВ	CHI
Buccaneers	1	09:48	R.Succop 39 yd. Field Goal (11-54, 5:12)	3	0
Buccaneers	1	00:56	M.Evans 2 yd. pass from T.Brady (R.Succop kick) (5-50, 2:31)	10	0
Buccaneers	2	07:03	R.Succop 35 yd. Field Goal (13-73, 6:56)	13	0
Bears	2	01:48	D.Montgomery 3 yd. run (C.Santos kick) (10-75, 5:15)	13	7
Bears	2	00:36	J.Graham 12 yd. pass from N.Foles (C.Santos kick) (4-27, 0:55)	13	14
Buccaneers	3	09:04	R.Succop 46 yd. Field Goal (5-40, 3:11)	16	14
Bears	4	10:34	C.Santos 47 yd. Field Goal (12-59, 7:13)	16	17
Buccaneers	4	04:49	R.Succop 25 yd. Field Goal (10-66, 5:45)	19	17
Bears	4	01:13	C.Santos 38 yd. Field Goal (9-32, 1:08)	19	20

TAMPA BAT BUCK	ANEERS							
PASSING	ATT	CP	YDS	SK/YD	TD	LG	INT	RTG
Tom Brady	41	25	253	3/20	1	35	0	86.7
TOTAL	41	25	253	3/20	1	35	0	86.7

RUSHING	ATT	YDS	AVG	LG	Ш
Ronald Jones II	17	106	6.2	37	0
Tom Brady	3	0	0.0	1	0
TOTAL	20	106	5.3	37	0

RECEIVING	NO	YDS	AVG	LG	TD
Cameron Brate	5	44	8.8	20	0
Mike Evans	5	41	8.2	14	1
Tyler Johnson	4	61	15.3	35	0
Rob Gronkowski	3	52	17.3	23	0
Ronald Jones II	3	19	6.3	9	0
Jaydon Mickens	2	22	11.0	11	0
Ke'Shawn Vaughn	2	5	2.5	4	0
Tanner Hudson	1	9	9.0	9	0
TOTAL	25	253	10.1	35	1

TOP DEFENSE	TOT	SOLO	AST	SCK	YDS	INT
Carlton Davis III	7	7	0	0.0	0.0	1
Jordan Whitehead	6	2	4	0.0	0.0	0
Sean Murphy-Bunting	6	5	1	0.0	0.0	n

FIELD GOALS	FGM/FGA PERCENT	RESULTS
Ryan Succop	4-4 100.0 (3)	9, 35, 46, 25)
TOTAL	4-4 100 n	

CHICAGO BEARS		
PASSING	ATT CP YDS SK/YD TD LG INT RT	G
Nick Foles	42 30 243 3/35 1 25 1 83	.7
TOTAL	42 30 243 3/35 1 25 1 83	.7

RUSHING	ATT	YDS	AVG	LG	TD
David Montgomery	10	29	2.9	7	1
Cordarrelle Patterson	3	7	2.3	3	0
Nick Foles	1	-1	-1.0	-1	0
TOTAL	1/1	35	2.5	7	1

RECEIVING	NO	YDS	AVG	LG	TD
Allen Robinson II	10	90	9.0	24	0
David Montgomery	7	30	4.3	17	0
Anthony Miller	4	28	7.0	10	0
Cordarrelle Patterson	3	38	12.7	25	0
Jimmy Graham	3	33	11.0	13	1
Darnell Mooney	2	15	7.5	10	0
Demetrius Harris	1	9	9.0	9	0
TOTAL	30	243	8.1	25	1

TOP DEFENSE	TOT	SOLO	AST	SCK	YDS	INT
Danny Trevathan	8	7	1	0.0	0.0	0
Roquan Smith	7	6	1	0.0	0.0	0
Kyle Fuller	6	6	0	nη	nη	0

FIELD GOALS	FGM/FGA	PERCENT	RESULTS
Cairo Santos	2-2	100.0	(47, 38)
ΤΠΤΔΙ	7-7	100 0	

TEAM STATISTICS	BUCCANEERS	BEARS
First Downs	18	18
3rd Down Eff. (Made/Att/Pct)	4/14/29%	3/10/30%
4th Down Eff. (Made/Att/Pct)	1/2/50%	0/0/0%
Total Net Yards	339	243
Total Plays	64	59
Yards Per Play	5.3	4.1
Rushes/Net Yards	20/106	14/35
Net Passing	233	208
Pass Attempts/Completions	41/25	42/30
Had Intercepted	0	1
Sacked/Yards Lost	3/20	3/35
Punts/Average	3/46.7	5/45.6
Penalties/Yards	11/109	6/66
Fumbles/Lost	2/1	1/0
Possession Time	31:32	28:28







Chicago Bears 23, Carolina Panthers 16 5,240 C Bank of America Stadium C Oct 18, 2020



Chicago Bears 7 23 3 Carolina Panthers 3 3 10 16

SCORING DRIVES					
TEAM	QTR	TIME	SCORING PLAY	CHI	CAR
Bears	1	11:40	C.Kmet 9 yd. pass from N.Foles (C.Santos kick) (3-7, 1:36)	7	0
Panthers	1	05:07	J.Slye 21 yd. Field Goal (14-72, 6:33)	7	3
Bears	2	08:09	C.Santos 31 yd. Field Goal (11-48, 5:58)	10	3
Panthers	2	02:00	J.Slye 20 yd. Field Goal (13-73, 6:09)	10	6
Bears	2	00:02	C.Santos 55 yd. Field Goal (9-38, 1:58)	13	6
Bears	3	01:44	N.Foles 1 yd. run (C.Santos kick) (10-56, 4:29)	20	6
Panthers	4	13:11	M.Davis 1 yd. run (J.Slye kick) (9-75, 3:33)	20	13
Bears	4	09:19	C.Santos 31 yd. Field Goal (10-62, 3:52)	23	13
Panthers	4	07:46	J.Slye 48 yd. Field Goal (5-35, 1:33)	23	16

CHICAGO BEARS					
PASSING	ATT CP	YDS SK	/YD TD	LG INT	RTG
Nick Foles	39 23	198	0/0 1	23 ′	1 70.2
TOTAL	39 23	198	0/0 1	23 1	70.2
RUSHING	ATT	YDS	AVG	LG	TD
David Montgomery	19	58	3.1	12	0
Nick Foles	5	4	0.8	7	1
Cordarrelle Patterson	1	1	1.0	1	0
TOTAL	25	63	2.5	12	1

RECEIVING	NO	YDS	AVG	LG	TD
Allen Robinson II	5	53	10.6	23	0
Jimmy Graham	5	34	6.8	10	0
David Montgomery	4	39	9.8	13	0
Darnell Mooney	3	36	12.0	18	0
Anthony Miller	3	8	2.7	4	0
Cole Kmet	2	20	10.0	11	1
Cordarrelle Patterson	1	8	8.0	8	0
TOTAL	23	198	8.6	23	1

TOP DEFENSE	TOT	SOLO	AST	SCK	YDS	INT
Roquan Smith	12	7	5	0.0	0.0	0
Danny Trevathan	10	6	4	0.0	0.0	0
Tashaun Gipson Sr.	6	2	4	0.0	0.0	1

FIELD GOALS	FGM/FGA	PERCENT	RESULTS
Cairo Santos	3-3	100.0	(31, 55, 31)
TOTAL	3-3	100.0	

CAROLINA PANTHERS								
PASSING	ATT	CP	YDS	SK/YD	TD L	G	INT	RTG
Teddy Bridgewater	29	16	216	4/25	0.3	9	2	50.4
TOTAL	29	16	216	4/25	0.3	19	2	50.4

RUSHING	ATT	YDS	AVG	LG	TD
Mike Davis	18	52	2.9	12	1
Teddy Bridgewater	8	48	6.0	11	0
Trenton Cannon	3	12	4.0	10	0
TOTAL	29	117	3 9	12	1

RECEIVING	NO	YDS	AVG	LG	TD
DJ Moore	5	93	18.6	38	0
Robby Anderson	4	77	19.3	39	0
Trenton Cannon	2	15	7.5	19	0
Mike Davis	2	3	1.5	2	0
Keith Kirkwood	1	13	13.0	13	0
Ian Thomas	1	9	9.0	9	0
Chris Manhertz	1	6	6.0	6	0
TOTAL	16	216	13.5	39	Π

TOP DEFENSE	TOT	SOLO	AST	SCK	YDS	INT
Tre Boston	8	5	3	0.0	0.0	0
Shaq Thompson	6	4	2	0.0	0.0	0
Joromy Chinn	- 5	1	1	nη	nη	1

FIELD GOALS	FGM/FGA PERCENT	
Joey Slye	3-4 75.0	(21, 20) 54WR (48)
TOTAL	3-4 75.0	

TEAM STATISTICS	BEARS	PANTHERS
First Downs	22	23
3rd Down Eff. (Made/Att/Pct)	7/14/50%	3/13/23%
4th Down Eff. (Made/Att/Pct)	0/0/0%	1/2/50%
Total Net Yards	261	303
Total Plays	64	62
Yards Per Play	4.1	4.9
Rushes/Net Yards	25/63	29/112
Net Passing	198	191
Pass Attempts/Completions	39/23	29/16
Had Intercepted	1	2
Sacked/Yards Lost	0/0	4/25
Punts/Average	4/44.3	1/49.0
Penalties/Yards	10/92	8/69
Fumbles/Lost	1/0	1/1
Possession Time	20.54	21.00





Chicago Bears 10, Los Angeles Rams 24 0 SoFi Stadium Coct 26, 2020



Chicago Bears	0	3	0	7	-	10
Los Angeles Rams	7	3	14	0	-	24

SCORII	NG DRIVE	S			
TEAM	QTR	TIME	SCORING PLAY	CHI	LAR
Rams	1	03:57	J.Reynolds 4 yd. pass from J.Goff (S.Sloman kick) (7-52, 2:38)	0	7
Bears	2	14:13	C.Santos 42 yd. Field Goal (8-58, 4:44)	3	7
Rams	2	04:55	S.Sloman 22 yd. Field Goal (6-58, 3:10)	3	10
Rams	3	08:06	M.Brown 1 yd. run (S.Sloman kick) (7-55, 2:21)	3	17
Rams	3	01:34	G.Everett 12 yd. pass from J.Goff (S.Sloman kick) (8-80, 3:33)	3	24
Bears	4	07:30	E.lackson 8 vd. fumble return (C.Santos kick)	10	24

CHICAGO BEARS				
PASSING	ATT CP YDS	SK/YD TI	D LG	INT RTG
Nick Foles	40 28 261	4/31	0 42	2 66.8
TOTAL	40 28 261	4/31	0 42	2 66.8

RUSHING	ATT	YDS	AVG	LG	TD
David Montgomery	14	48	3.4	11	0
Cordarrelle Patterson	3	1	0.3	2	0
TOTAL	17	49	2.9	11	0

RECEIVING	NO	YDS	AVG	LG	TD
Jimmy Graham	5	31	6.2	14	0
David Montgomery	5	21	4.2	7	0
Allen Robinson II	4	70	17.5	42	0
Darnell Mooney	3	40	13.3	19	0
Anthony Miller	3	20	6.7	8	0
Cordarrelle Patterson	3	11	3.7	7	0
Cole Kmet	2	45	22.5	38	0
Demetrius Harris	2	15	7.5	9	0
Javon Wims	1	8	8.0	8	0
TOTAL	7.0	261	9.3	//2	0

TOP DEFENSE	TOT	SOLO	ΛST	SCK	vns	IMT
Eddie Jackson	9	8	1	0.0	0.0	П
Roquan Smith	8	7	1	0.0	0.0	Ö
Buster Skrine	7	5	2	0.0	0.0	0

FIELD GOALS	FGM/FGA	PERCENT	RESULTS
Cairo Santos	1-1	100.0	(42)
ΤΠΤΔΙ	1-1	100 0	

LOS ANGELES RAMS						
PASSING	ATT (CP YDS S	K/YD 1	TD LG I	NT	RTG
Jared Goff	33 :	23 220	1/9	2 34	0	108.1
ΤΠΤΔΙ	33 .	23 220	1/9	2 3/1	0	100 1

RUSHING	ATT	YDS	AVG	LG	ΤD
Darrell Henderson Jr.	15	63	4.2	11	0
Malcolm Brown	10	57	5.7	13	1
Robert Woods	4	23	5.8	25	0
Cooper Kupp	1	16	16.0	16	0
Jared Goff	4	1	0.3	6	0
TOTAL	34	160	4.7	25	1

RECEIVING	NO	YDS	AVG	LG	TD
Cooper Kupp	6	43	7.2	13	0
Josh Reynolds	4	52	13.0	21	1
Gerald Everett	4	28	7.0	16	1
Johnny Mundt	3	48	16.0	34	0
Robert Woods	3	22	7.3	13	0
Darrell Henderson Jr.	2	13	6.5	11	0
Van Jefferson	1	14	14.0	14	0
TOTAL	23	220	9.6	34	2

TOP DEFENSE	TOT	SOLO	AST	SCK	YDS	INT
Micah Kiser	8	3	5	0.0	0.0	
Michael Brockers	7	3	4	0.0	0.0	0
Taylor Pann	7	2	5	nη	nη	1

FIELD GOALS	FGM/FGA	PERCENT	RESULTS
Sam Sloman	1-2	50.0	(22) 48B
ΤΠΤΔΙ	1-7	50.0	

TEAM STATISTICS	BEARS	RAMS
First Downs	14	24
3rd Down Eff. (Made/Att/Pct)	4/14/29%	4/13/31%
4th Down Eff. (Made/Att/Pct)	1/4/25%	0/0/0%
Total Net Yards	279	371
Total Plays	61	68
Yards Per Play	4.6	5.5
Rushes/Net Yards	17/49	34/160
Net Passing	230	211
Pass Attempts/Completions	40/28	33/23
Had Intercepted	2	0
Sacked/Yards Lost	4/31	1/9
Punts/Average	5/47.6	5/44.2
Penalties/Yards	6/46	4/46
Fumbles/Lost	0/0	2/1
Possession Time	27:25	32:35





New Orleans Saints 26, Chicago Bears 23 (OT) 0 Soldier Field Nov 1, 2020



New Orleans Saints	3	7	6	73—	26
Chicago Bears	3	10	0	10 0 –	23

SCORIN	NG DRIVE	S			
TEAM	QTR	TIME	SCORING PLAY	NO	CHI
Saints	1	08:13	W.Lutz 38 yd. Field Goal (12-55, 6:47)	3	0
Bears	1	01:13	C.Santos 44 yd. Field Goal (14-49, 7:00)	3	3
Bears	2	08:10	A.Robinson 24 yd. pass from N.Foles (C.Santos kick) (4-80, 2:28)	3	10
Bears	2	01:39	C.Santos 29 yd. Field Goal (7-50, 2:13)	3	13
Saints	2	00:03	J.Cook 16 yd. pass from D.Brees (W.Lutz kick) (9-68, 1:36)	10	13
Saints	3	09:19	W.Lutz 27 yd. Field Goal (4-7, 1:32)	13	13
Saints	3	05:04	W.Lutz 39 yd. Field Goal (8-19, 3:30)	16	13
Saints	4	09:57	T.Hill 20 yd. pass from D.Brees (W.Lutz kick) (7-64, 4:14)	23	13
Bears	4	03:32	D.Mooney 3 yd. pass from N.Foles (C.Santos kick) (11-75, 6:25)	23	20
Bears	4	00:13	C.Santos 51 yd. Field Goal (12-35, 1:38)	23	23
Saints	OT	01:36	W.Lutz 35 yd. Field Goal (7-52, 2:12)	26	23

NEW ORLEANS SAINTS							
PASSING	ΑTT	CP	YDS	SK/YD'	TD LG	INT	RTG
Drew Brees	4	31	280	1/8	2 47	0	109.8
TOTAL	41	31	280	1/8	2 47	0	109.8

RUSHING	ATT	YDS	AVG	LG	TD
Alvin Kamara	12	67	5.6	20	0
Taysom Hill	5	35	7.0	12	0
Latavius Murray	8	17	2.1	4	0
Drew Brees	3	4	1.3	3	0
Michael Burton	1	1	1.0	1	0
Deonte Harris	1	-2	-2.0	-2	0
TOTAL	30	122	4.1	20	0

RECEIVING	NO	YDS	AVG	LG	TD
Alvin Kamara	9	96	10.7	47	0
Jared Cook	5	51	10.2	16t	1
Tre'Quan Smith	5	43	8.6	14	0
Deonte Harris	3	19	6.3	8	0
Latavius Murray	3	14	4.7	9	0
Taysom Hill	2	30	15.0	20t	1
Austin Carr	1	10	10.0	10	0
Josh Hill	1	7	7.0	7	0
Juwan Johnson	1	5	5.0	5	0
Tommylee Lewis	1	5	5.0	5	0
TOTAL	31	280	9.0	47	2

TOT	SOLO	AST	SCK	YDS	ΙNΊ
8	7	1	0.0	0.0	(
8	5	3	1.0	9.0	C
8	7	1	0.0	0.0	
	8 8	8 7 8 5	8 7 1 8 5 3	8 7 1 0.0 8 5 3 1.0	8 5 3 1.0 9.0

FIELD GOALS	FGM/FGA PER		RESULTS
Wil Lutz	4-5	80.0	(38) 27RU (27, 39, 35)
TOTAL	4-5	80.0	

CHICAGO BEARS							
PASSING	ATT CP	YDS	SK/YD	TD	LG	INT	RTG
Nick Foles	41 28	272	5/39	2	50	1	92.7
TOTAL	41 28	272	5/39	2	50	1.5	92.7

RUSHING	ATT	YDS	AVG	LG	TD
David Montgomery	21	89	4.2	38	0
Cordarrelle Patterson	1	4	4.0	4	0
Mitchell Trubisky	1	3	3.0	3	0
TOTAL	23	96	4.2	38	0

RECEIVING	NO	YDS	AVG	LG	TD
Anthony Miller	8	73	9.1	16	n
Allen Robinson II	6	87	14.5	28	1
Darnell Mooney	5	69	13.8	50	1
David Montgomery	2	16	8.0	9	0
immy Graham	2	13	6.5	11	0
ordarrelle Patterson	2	1	0.5	5	0
avon Wims	1	9	9.0	9	0
Cole Kmet	1	2	2.0	2	0
Ryan Nall	1	2	2.0	2	0
TOTAL	28	272	9.7	50	2

TOP DEFENSE	TOT	SOLO	AST	SCK	YDS	INT
Roquan Smith	11	9	2	0.0	0.0	0
Danny Trevathan	9	6	3	0.0	0.0	0
Eddie Jackson	8	6	2	0.0	0.0	0

FIELD GOALS	FGM/FGA	PERCENT	RESULTS
Cairo Santos	3-3	100.0	(44, 29, 51)
TOTAL	3-3	100.0	

TEAM STATISTICS	SAINTS	BEARS
First Downs	23	18
3rd Down Eff. (Made/Att/Pct)	2/13/15%	5/15/33%
4th Down Eff. (Made/Att/Pct)	2/3/67%	2/3/67%
Total Net Yards	394	329
Total Plays	72	69
Yards Per Play	5.5	4.8
Rushes/Net Yards	30/122	23/96
Net Passing	272	233
Pass Attempts/Completions	41/31	41/28
Had Intercepted	0	1
Sacked/Yards Lost	1/8	5/39
Punts/Average	4/38.3	4/50.0
Penalties/Yards	5/45	7/53
Fumbles/Lost	3/0	0/0
Possession Time	35:15	33:09





Chicago Bears 17, Tennessee Titans 24 13,871 Nissan Stadium Nov 8, 2020



Chicago Bears	0	0	0	17	_	17
Tennessee Titans	3	7	7	7	_	24

SCORI	NG DRIV	/ES			
TEAM	QTR	TIME	SCORING PLAY	CHI	TEN
Titans	1	04:22	S.Gostkowski 40 yd. Field Goal (8-56, 4:09)	0	3
Titans	2	04:39	A.Brown 40 yd. pass from R.Tannehill (S.Gostkowski kick) (12-91, 6:10)	0	10
Titans	3	04:41	D.King 63 yd. fumble return (S.Gostkowski kick)	0	17
Bears	4	12:30	C.Santos 22 yd. Field Goal (15-63, 7:11)	3	17
Titans	4	08:10	J.Smith 2 yd. pass from R.Tannehill (S.Gostkowski kick) (8-76, 4:20)	3	24
Bears	4	05:06	R.Nall 6 yd. pass from N.Foles (C.Santos kick) (9-75, 3:04)	10	24
Bears	4	01:04	J.Graham 8 yd. pass from N.Foles (C.Santos kick) (8-80, 0:58)	17	24

CHICAGO BEARS					
PASSING	ATT CF	YDS SI	K/YD T	D LG	INT RTC
Nick Foles	52 36	335	3/16	2 34	0 99.4
TOTAL	52 36	335	3/16	2 34	0 99.4

TENNESSEE TITANS							
PASSING	ATT	CP	YDS	SK/YD	TD LG	INT	RTG
Ryan Tannehill	21	10	158	3/22	2 40	0	104.9
TOTAL	21	10	158	3/22	2 40	0	104.9

RUSHING	ATT	YDS	AVG	LG	TD
David Montgomery	14	30	2.1	5	0
Cordarrelle Patterson	3	13	4.3	6	0
Barkevious Mingo	1	11	11.0	11	0
Nick Foles	2	2	1.0	2	0
TOTAL	20	56	2.8	11	0

RUSHING	ATT	YDS	AVG	LG	TD
Derrick Henry	21	68	3.2	26	0
D'Onta Foreman	5	11	2.2	3	0
Jeremy McNichols	2	10	5.0	5	0
Ryan Tannehill	3	3	1.0	5	0
TOTAL	31	92	3.0	26	0

RECEIVING	NO	YDS	AVG	LG	TD
Allen Robinson II	7	81	11.6	27	0
Jimmy Graham	6	55	9.2	24	1
Anthony Miller	5	59	11.8	34	0
Darnell Mooney	5	43	8.6	22	0
Ryan Nall	4	35	8.8	16	1
Cordarrelle Patterson	4	27	6.8	9	0
David Montgomery	3	12	4.0	13	0
Riley Ridley	2	23	11.5	18	0
TOTAL	36	335	9.3	34	2

RECEIVING	NO	YDS	AVG	LG	TD
A.J. Brown	4	101	25.3	40t	1
Anthony Firkser	3	19	6.3	12	0
Jonnu Smith	2	32	16.0	30	1
Cameron Batson	1	6	6.0	6	0
TOTAL	10	158	15.8	40T	2

TOP DEFENSE	TOT	SOLO	AST	SCK	YDS	INT
Roquan Smith	11	9	2	1.0	8.0	0
Akiem Hicks	6	4	2	0.0	0.0	0
Ructor Skring	6	1	2	nη	nη	0

TOP DEFENSE	TOT	SOLO	AST	SCK	YDS	INT
Jayon Brown	11	6	5	1.0	6.0	0
Breon Borders	9	7	2	0.0	0.0	0
Amani Hookor	7		2	0.0	0.0	0

FIELD GOALS	FGM/FGA	PERCENT	RESULTS
Cairo Santos	1-1	100.0	(22)
TOTAL	1-1	100.0	

FIELD GOALS	FGM/FGA	PERCENT	RESULTS
Stephen Gostkowski	1-1	100.0	(40)
TOTAL	1_1	100.0	

TEAM STATISTICS	BEARS	TITANS
First Downs	22	11
3rd Down Eff. (Made/Att/Pct)	2/15/13%	6/15/40%
4th Down Eff. (Made/Att/Pct)	3/4/75%	0/0/0%
Total Net Yards	375	228
Total Plays	75	55
Yards Per Play	5.0	4.1
Rushes/Net Yards	20/56	31/92
Net Passing	319	136
Pass Attempts/Completions	52/36	21/10
Had Intercepted	0	0
Sacked/Yards Lost	3/16	3/22
Punts/Average	6/49.7	8/50.5
Penalties/Yards	5/35	6/57
Fumbles/Lost	3/2	0/0
Possession Time	33:54	26:06





WEEK 10 Minnesota Vikings 19, Chicago Bears 13 0 Soldier Field Nov 16, 2020



13

Minnesota Vikings 7	0	6	6	_	19
Chicago Bears 3	3	7	0	_	13

SCORIN	G DRIVES	;			
TEAM	QTR	TIME	SCORING PLAY	MIN	CHI
Vikings	1	06:29	A.Thielen 17 yd. pass from K.Cousins (D.Bailey kick) (6-41, 3:05)	7	0
Bears	1	00:32	C.Santos 23 yd. Field Goal (14-70, 5:57)	7	3
Bears	2	00:49	C.Santos 42 yd. Field Goal (5-21, 1:02)	7	6
Bears	3	14:46	C.Patterson 104 yd. kickoff return (C.Santos kick) (0-0, 0:14)	7	13
Vikings	3	10:50	D.Bailey 37 yd. Field Goal (4-1, 0:54)	10	13
Vikings	3	01:52	D.Bailey 43 yd. Field Goal (7-60, 3:20)	13	13
Vikings	4	10:06	A.Thielen 6 yd. pass from K.Cousins (pass failed) (9-63, 4:43)	19	13

MINNESOTA VIKINGS							
PASSING	ATT (ŒР	YDS S	K/YD	TD LG	INT	RTG
Kirk Cousins	36	25	292	1/6	2 54	1	100.7
TOTAL	36	25	292	1/6	2 54	- 1	100.7

CHICAGO BEARS								
PASSING	ATT	CP	YDS	SK/YD	TD	LG	INT	RTG
Nick Foles	26	15	106	2/16	0	24	1	51.1
Tyler Bray	5	1	18	0/0	0	18	0	42.1
TOTAL	31	16	124	2/16	0	24	1	48.3

RUSHING	ATT	YDS	AVG	LG	ΤD
Dalvin Cook	30	96	3.2	14	0
Alexander Mattison	2	4	2.0	4	0
Kirk Cousins	1	-1	-1.0	-1	0
TOTAL	33	99	3.0	14	0

RUSHING	ATT	YDS	AVG	LG	TD
Cordarrelle Patterson	12	30	2.5	6	0
Artavis Pierce	3	9	3.0	6	0
Nick Foles	1	2	2.0	2	0
Ryan Nall	1	0	0.0	0	0
TOTAL	17	41	2.4	6	0

RECEIVING	NO	YDS	AVG	LG	ΤD
Justin Jefferson	8	135	16.9	54	0
Kyle Rudolph	4	63	15.8	22	0
Adam Thielen	4	43	10.8	17t	2
Dalvin Cook	4	16	4.0	9	0
Chad Beebe	2	16	8.0	12	0
Tyler Conklin	2	11	5.5	9	0
C.J. Ham	1	8	8.0	8	0
TOTAL	25	292	11.7	54	2

RECEIVING	NO	YDS	AVG	LG	TD
Allen Robinson II	6	43	7.2	24	0
Anthony Miller	2	28	14.0	21	0
Cordarrelle Patterson	2	19	9.5	10	0
Lamar Miller	2	6	3.0	7	0
Darnell Mooney	2	3	1.5	3	0
Ryan Nall	1	18	18.0	18	0
Cole Kmet	1	7	7.0	7	0
ΤΠΤΔΙ	16	124	7.8	24	n

TOTAL	25	25 292		11.7	54	2
TOP DEFENSE	тот	SOLO	AST	SCK	YDS	INT
Eric Wilson	7	4	3	0.5	3.5	0
Anthony Harris	5	4	1	0.0	0.0	0
Jeff Gladney	4	4	0	0.0	0.0	0

TOP DEFENSE	TOT	SOLO	AST	SCK	YDS	INT
Roquan Smith	14	8	6	1.0	6.0	0
Danny Trevathan	8	7	1	0.0	0.0	0
Eddie Jackson	7	6	1	nη	0.0	Π

FIELD GOALS	FGM/FGA	PERCENT	RESULTS
Dan Bailey	2-2	100.0	(37, 43)
TOTAL	2.2	100.0	

FIELD GOALS	FGM/FGA	PERCENT	RESULTS
Cairo Santos	2-2	100.0	(23, 42)
ΤΠΤΔΙ	7-7	100.0	

TEAM STATISTICS	VIKINGS	BEARS
First Downs	19	10
3rd Down Eff. (Made/Att/Pct)	8/15/53%	2/11/18%
4th Down Eff. (Made/Att/Pct)	0/0/0%	0/2/0%
Total Net Yards	385	149
Total Plays	70	50
Yards Per Play	5.5	3.0
Rushes/Net Yards	33/99	17/41
Net Passing	286	108
Pass Attempts/Completions	36/25	31/16
Had Intercepted	1	1
Sacked/Yards Lost	1/6	2/16
Punts/Average	5/41.6	5/44.2
Penalties/Yards	4/35	1/5
Fumbles/Lost	2/1	3/1
Possession Time	35:50	24:10







WEEK 12 Chicago Bears 25, Green Bay Packers 41 0 C Lambeau Field C Nov 29, 2020



Chicago Bears 3 25 15 Green Bay Packers 6 21 14 0 41

SCORII	NG DRI	VES			
TEAM	QTR	TIME	SCORING PLAY	CHI	GB
Packers	1	07:22	D.Adams 12 yd. pass from A.Rodgers (kick failed, wr) (14-75, 7:38)	0	6
Bears	1	05:14	C.Santos 27 yd. Field Goal (6-59, 2:08)	3	6
Packers	2	14:55		3	13
Packers	2	04:34	A.Lazard 2 yd. pass from A.Rodgers (M.Crosby kick) (13-80, 7:50)	3	20
Packers	2	03:11	P.Smith 14 yd. fumble return (M.Crosby kick)	3	27
Bears	2	00:19		10	27
Packers	3	06:30	R.Tonyan 39 yd. pass from A.Rodgers (M.Crosby kick) (4-53, 2:15)	10	34
Packers	3	01:12	J. Williams 13 yd. run (M.Crosby kick) (9-66, 4:57)	10	41
Bears	4	11:48	A.Robinson 6 yd. pass from M.Trubisky (C.Santos kick) (13-65, 4:24)	17	41
Bears	4	03:26	D.Montgomery 3 yd. pass from M.Trubisky (M.Trubisky-D.Mooney pass) (15-82, 5:16)	25	41

CHICAGO BEARS					
PASSING	ATT CP	YDS	SK/YD	TD LG	INT RTG
Mitchell Trubisky	46 26	242	3/13	3 20	2 74.7
TOTAL	46 26	242	3/13	3 20	2 74.7

RUSHING	ATT	YDS	AVG	LG	ΤD
David Montgomery	11	103	9.4	57	0
Mitchell Trubisky	3	10	3.3	11	0
Cordarrelle Patterson	2	8	4.0	6	0
ΤΠΤΔΙ	16	121	7.6	57	n

RECEIVING	NO	YDS	AVG	LG	TD
Allen Robinson II	8	74	9.3	20	2
David Montgomery	5	40	8.0	13	1
Darnell Mooney	3	34	11.3	13	0
Jimmy Graham	3	32	10.7	16	0
Anthony Miller	3	28	9.3	12	0
Riley Ridley	2	16	8.0	10	0
Ryan Nall	1	10	10.0	10	0
Cole Kmet	1	8	8.0	8	0
TOTAL	26	242	9.3	20	3

TOP DEFENSE	TOT	SOLO	AST	SCK	YDS	INT
Buster Skrine	13	10	3	0.0	0.0	0
Danny Trevathan	10	8	2	0.0	0.0	0
Kyle Fuller	8	5	3	0.0	0.0	0

FIELD GOALS	FGM/FGA	PERCENT	RESULTS
Cairo Santos	1-1	100.0	(27)
TOTAL	1-1	100.0	

GREEN BAY PACKERS							
PASSING	ATT	CP	YDS	SK/YD	TD LG	INT	RTG
Aaron Rodgers	29	21	211	0/0	4 39	0	132.3
TOTAL	29	21	211	0/0	4 39	0	132.3

RUSHING	A TT	YDS	A\/C	LG	77.5
	ATT		AVG		TD
Aaron Jones	17	90	5.3	16	0
Jamaal Williams	17	73	4.3	17	1
Aaron Rodgers	2	12	6.0	10	0
Equanimeous St. Brown	1	7	7.0	7	0
Tim Boyle	2	0	0.0	0	0
TOTAL	39	182	4.7	17	1

RECEIVING	NO	YDS	AVG	LG	ΤD
Davante Adams	6	61	10.2	15	1
Robert Tonyan	5	67	13.4	39t	1
Allen Lazard	4	23	5.8	8	1
Equanimeous St. Brown	2	39	19.5	24	0
Marcedes Lewis	2	16	8.0	11	1
Jace Sternberger	1	5	5.0	5	0
Aaron Jones	1	0	0.0	0	0
TOTAL	21	211	10.0	39T	4

TOP DEFENSE	TOT	SOLO	AST	SCK	YDS	INT
Adrian Amos	7	6	1	0.0	0.0	0
Raven Greene	7	3	4	0.0	0.0	0
laire Alexander	6	- 5	1	0.0	0.0	Π

FIELD GOALS	FGM/FGA	PERCENT	RESULTS
	No Field Goals		

TEAM STATISTICS	BEARS	PACKERS
First Downs	26	28
3rd Down Eff. (Made/Att/Pct)	4/10/40%	6/11/55%
4th Down Eff. (Made/Att/Pct)	1/1/100%	3/3/100%
Total Net Yards	350	393
Total Plays	65	68
Yards Per Play	5.4	5.8
Rushes/Net Yards	16/121	39/182
Net Passing	229	211
Pass Attempts/Completions	46/26	29/21
Had Intercepted	2	0
Sacked/Yards Lost	3/13	0/0
Punts/Average	2/44.0	2/46.0
Penalties/Yards	5/45	3/17
Fumbles/Lost	3/1	0/0
Possession Time	22:16	37:44





WEEK 13 Detroit Lions 34, Chicago Bears 30 0 Soldier Field Dec 6, 2020



Detroit Lions 6	5	7	7	14	_	34
Chicago Bears9) 1	4	0	7	_	30

TEAM OTR TIME SCORING PLAY Bears 1 12:37 C.Santos 45 yd. Field Goal (6-27, 2:23) 0 Bears 1 06:13 D.Montgomery 13 yd. run (kick blocked) (6-71, 3:16) 0 Lions 1 00:15 A.Peterson 3 yd. run (kick failed, hru) (12-72, 5:58) 6 Bears 2 10:10 C.Patterson 5 yd. run (C.Santos kick) (10-75, 5:05) 6 Lions 2 02:22 0.Cephus 49 yd. pass from M.Stafford (M.Prater kick) (4-72, 1:58) 13 Bears 2 00:36 D.Montgomery 4 yd. run (C.Santos kick) (6-68, 1:46) 13 Lions 3 03:55 I.James 9 yd. pass from M.Stafford (M.Prater kick) (10-66, 5:07) 20	
Bears 1 06:13 D.Montgomery 13 yd. run (kick blocked) (6-71, 3:16) 0 Lions 1 00:15 A.Peterson 3 yd. run (kick failed, hru) (12-72, 5:58) 6 Bears 2 10:10 C.Patterson 5 yd. run (C.Santos kick) (10-75, 5:05) 6 Lions 2 02:22 Q.Cephus 49 yd. pass from M.Stafford (M.Prater kick) (4-72, 1:58) 13 Bears 2 00:36 D.Montgomery 4 yd. run (C.Santos kick) (6-68, 1:46) 13	111
Lions 1 00:15 A.Peterson 3 yd. rún (kick failed, hru) (12-72, 5:58) 6 Bears 2 10:10 C.Patterson 5 yd. rún (C.Santos kick) (10-75, 5:05) 6 Lions 2 02:22 Q.Cephus 49 yd. pass from M.Stafford (M.Prater kick) (4-72, 1:58) 13 Bears 2 00:36 D.Montgomery 4 yd. run (C.Santos kick) (6-68, 1:46) 13	3
Bears 2 10:10 C.Patterson 5 yd. run (C.Santos kick) (10-75, 5:05) 6 Llons 2 02:22 O.Cephus 49 yd. pass from M.Stafford (M.Prater kick) (4-72, 1:58) 13 Bears 2 00:36 D.Montgomery 4 yd. run (C.Santos kick) (6-68, 1:46) 13	9
Lions 2 02:22 0.Cephus 49 yd. pass from M.Stafford (M.Prater kick) (4-72, 1:58) 13 Bears 2 00:36 D.Montgomery 4 yd. run (C.Santos kick) (6-68, 1:46) 13	9
Bears 2 00:36 D.Montgomery 4 yd. run (C.Santos kick) (6-68, 1:46) 13	16
	16
Lions 3 03:55 Llames 9 vd. pass from M Stafford (M Prater kick) (10-66-5:07)	23
	23
Bears 4 11:23 C.Kmet 11 yd. pass from M.Trubisky (C.Santos kick) (12-72, 7:32) 20	30
Lions 4 02:18 M.Jones 25 yd. pass from M.Stafford (M.Prater kick) (7-96, 2:15) 27	30
Lions 4 01:37 A.Peterson 5 yd. run (M.Prater kick) (2-7, 0:11) 34	30

DETROIT LIONS					
PASSING	ATT CP	YDS SK	/YD TD LC	INT	RTG
Matthew Stafford	42 27	402	2/2 3 49	1	109.4
TOTAL	42 27	402	2/2 3 49	1.	109.4
DUCUING	A T.T	VDC	AVC	1.6	70
RUSHING	AII	YUS	AVG		עוו

CHICAGO BEARS				
PASSING	ATT CP YD:	S SK/YD TO	LG IN1	RTG
Mitchell Trubisky	34 26 26	7 2/18 1	1 21 (108.3
TOTAL	34 26 26	7 2/18 1	121 (108.3

RUSHING	ATT	YDS	AVG	LG	TD
Adrian Peterson	16	57	3.6	15	2
Kerryon Johnson	3	3	1.0	2	0
Matthew Stafford	2	0	0.0	1	0
Jamal Agnew	1	0	0.0	0	0
TOTAL	22	60	2.7	15	2

RUSHING	ATT	YDS	AVG	LG	TD
David Montgomery	17	72	4.2	13t	2
Cordarrelle Patterson	10	59	5.9	13	1
Mitchell Trubisky	3	6	2.0	3	0
Anthony Miller	1	3	3.0	3	0
TOTAL	31	140	4.5	13T	3

RECEIVING	NO	YDS	AVG	LG	ΤD
Marvin Jones Jr.	8	116	14.5	25t	1
T.J. Hockenson	7	84	12.0	24	0
Danny Amendola	3	62	20.7	23	0
Quintez Cephus	2	63	31.5	49t	1
Mohamed Sanu	2	36	18.0	21	0
Jamal Agnew	2	24	12.0	19	0
Kerryon Johnson	2	8	4.0	5	0
Jesse James	1	9	9.0	9t	1
TOTAL	27	402	14.9	49T	3

RECEIVING	NO	YDS	AVG	LG	ΤĐ
Allen Robinson II	6	75	12.5	21	0
Anthony Miller	5	56	11.2	19	0
Cole Kmet	5	37	7.4	13	1
Darnell Mooney	4	43	10.8	21	0
David Montgomery	4	39	9.8	16	0
Javon Wims	1	13	13.0	13	0
Cordarrelle Patterson	1	4	4.0	4	0
TOTAL	26	267	10.3	21	1

TOP DEFENSE	TOT	SOLO	AST	SCK	YDS	INT
Jamie Collins Sr.	10	4	6	0.0	0.0	0
Jayron Kearse	7	6	1	0.0	0.0	0
Amani Oruwariye	5	5	Π	0.0	0.0	Π

TOP DEFENSE	TOT	SOLO	AST	SCK	YDS	INT
Roquan Smith	9	7	2	0.0	0.0	0
Buster Skrine	6	5	1	0.0	0.0	0
Kyle Fuller	6	6	0	0.0	0.0	0

FGM/FGA PERCENT RESULTS
No Field Goals FIELD GOALS

FIELD GOALS	FGM/FGA	PERCENT	RESULTS
Cairo Santos	1-1	100.0	(45)
TOTAL	1-1	100.0	

TEAM STATISTICS	LIONS	BEARS
First Downs	24	26
3rd Down Eff. (Made/Att/Pct)	6/11/55%	4/11/36%
4th Down Eff. (Made/Att/Pct)	1/2/50%	0/1/0%
Total Net Yards	460	389
Total Plays	66	67
Yards Per Play	7.0	5.8
Rushes/Net Yards	22/60	31/140
Net Passing	400	249
Pass Attempts/Completions	42/27	34/26
Had Intercepted	1	0
Sacked/Yards Lost	2/2	2/18
Punts/Average	3/44.0	4/42.5
Penalties/Yards	7/45	3/20
Fumbles/Lost	0/0	1/1
Possession Time	27:42	32:18





WEEK 14

Houston Texans 7, Chicago Bears 36

Soldier Field Chicago, Ill. Dec 13, 2020



Houston Texans 0	7	0	0	-	7
Chicago Bears7	23	3	3	-	36

SCORI	IG DRIV	ES			
TEAM	QTR	TIME	SCORING PLAY	HOU	CHI
Bears	1	10:04	D.Montgomery 80 yd. run (C.Santos kick) (1-80, 0:12)	0	7
Bears	2	12:57	J.Graham 5 yd. pass from M.Trubisky (C.Santos kick) (12-79, 6:46)	0	14
Texans	2	08:37	K.Coutee 5 yd. pass from D.Watson (K.Fairbairn kick) (8-86, 4:20)	7	14
Bears	2	06:04	D.Watson sacked in end zone by K.Mack for a Safety	7	16
Bears	2	03:22	D.Mooney 12 yd. pass from M.Trubisky (C.Santos kick) (5-66, 2:42)	7	23
Bears	2	00:08	A.Robinson 3 yd. pass from M.Trubisky (C.Santos kick) (11-77, 1:37)	7	30
Bears	3	10:37	C.Santos 39 yd. Field Goal (7-56, 4:23)	7	33
Bears	4	10:47	C.Santos 32 yd. Field Goal (8-28, 4:13)	7	36

HOUSTON TEXANS							
PASSING	ATT	CP	YDS	SK/YD	TD LG	INT	RTG
Deshaun Watson	30	21	219	6/52	148	0	101.9
AJ McCarron	0	0	0	1/12	0 0	0	0.0
TOTAL	30	21	219	7/64	148	0	101.9

Deshaun Watson	30 21	219	5/52 1·	48 O	101.9
AJ McCarron	0 0	0	1/12 0	0 0	0.0
TOTAL	30 21	219	7/64 1	48 0	101.9
RUSHING	ATT	YDS	AVG	LG	TD
Buddy Howell	11	42	3.8	9	0

Buddy Howell	11	42	3.8	9	0
Deshaun Watson	7	38	5.4	14	0
Duke Johnson	8	26	3.3	10	0
C.J. Prosise	1	2	2.0	2	0
TOTAL	27	108	4.0	14	0

RECEIVING	NO	YDS	AVG	LG	TD
Chad Hansen	7	56	8.0	15	0
Steven Mitchell Jr.	3	38	12.7	15	0
Keke Coutee	3	24	8.0	11	1
Jordan Akins	3	20	6.7	8	0
Duke Johnson	2	53	26.5	48	0
Darren Fells	1	15	15.0	15	0
C.J. Prosise	1	10	10.0	10	0
Buddy Howell	1	3	3.0	3	0
TOTAL	21	219	10.4	48	1

TOP DEFENSE	TOT	SOLO	AST	SCK	YDS	INT
Eric Murray	11	10	1	2.0	18.0	0
Keion Crossen	9	8	1	0.0	0.0	0
Zach Cunningham	8	4	4	0.0	0.0	n

FIELD GOALS	FGM/FGA	PERCENT	RESULTS
	No Field Goals		

CHICAGO BEARS				
PASSING	ATT CP YD:	S SK/YD	TD LG I	NT RTG
Mitchell Trubisky	33 24 26	7 3/26	3 35	0 126.7
TOTAL	33 24 26	7 3/26	3 35	n 126.7

RUSHING	ATT	YDS	AVG	LG	TD
David Montgomery	11	113	10.3	80t	1
Cordarrelle Patterson	6	26	4.3	12	0
Mitchell Trubisky	4	23	5.8	9	0
Darnell Mooney	1	5	5.0	5	0
Javon Wims	1	2	2.0	2	0
TOTAL	23	169	7.3	ROT	1

RECEIVING	NO	YDS	AVG	LG	TD
Allen Robinson II	9	123	13.7	35	1
Cole Kmet	4	41	10.3	16	0
Jimmy Graham	4	23	5.8	12	1
David Montgomery	3	42	14.0	18	0
Darnell Mooney	2	22	11.0	12t	1
Anthony Miller	2	16	8.0	10	0
TOTAL	24	267	11.1	35	3

TOP DEFENSE	TOT	SOLO	AST	SCK	YDS	INT
Roquan Smith	12	8	4	2.0	18.0	0
Danny Trevathan	10	4	6	0.0	0.0	0
Tachaun Cincon Sr	6	- 5	1	n n	n n	0

FIELD GOALS	FGM/FGA	PERCENT	RESULTS
Cairo Santos	2-2	100.0	(39, 32)
TOTAL	2.2	100.0	

TEAM STATISTICS	TEXANS	BEARS
First Downs	17	23
3rd Down Eff. (Made/Att/Pct)	7/14/50%	3/10/30%
4th Down Eff. (Made/Att/Pct)	1/3/33%	0/0/0%
Total Net Yards	263	410
Total Plays	64	59
Yards Per Play	4.1	6.9
Rushes/Net Yards	27/108	23/169
Net Passing	155	241
Pass Attempts/Completions	30/21	33/24
Had Intercepted	0	0
Sacked/Yards Lost	7/64	3/26
Punts/Average	4/43.0	5/39.8
Penalties/Yards	6/50	7/44
Fumbles/Lost	2/2	0/0
Possession Time	30:26	29:34





Chicago Bears 33, Minnesota Vikings 27 0 C U.S. Bank Stadium Dec 20, 2020



Chicago Bears	10	10	7	6	_	33
Minnesota Vikings	7	3	10	7	-	27

SCORIN	G DRIVE	S			
TEAM	QTR	TIME	SCORING PLAY	CHI	MIN
Bears	1	09:01	D.Mooney 8 yd. pass from M.Trubisky (C.Santos kick) (5-58, 2:07)	7	0
Vikings	1	04:46	A.Thielen 3 yd. pass from K.Cousins (D.Bailey kick) (8-75, 4:15)	7	7
Bears	1	01:16	C.Santos 42 yd. Field Goal (8-51, 3:30)	10	7
Bears	2	06:46	D.Montgomery 1 yd. run (C.Santos kick) (13-76, 7:19)	17	7
Bears	2	03:34	C.Santos 35 yd. Field Goal (6-17, 2:13)	20	7
Vikings	2	00:26	D.Bailey 24 yd. Field Goal (12-69, 3:08)	20	10
Vikings	3	10:54	D.Cook 1 yd. run (D.Bailey kick) (8-75, 4:06)	20	17
Bears	3	05:30	D.Montgomery 14 yd. run (C.Santos kick) (11-75, 5:24)	27	17
Vikings	3	02:38	D.Bailey 22 yd. Field Goal (7-71, 2:52)	27	20
Bears	4	13:33	C.Santos 48 yd. Field Goal (8-42, 4:05)	30	20
Vikings	4	08:05	T.Conklin 20 yd. pass from K.Cousins (D.Bailey kick) (11-75, 5:28)	30	27
Bears	4	00:56	C.Santos 42 yd. Field Goal (4-5, 0:58)	33	27

CHICAGO BEARS							
PASSING	ATT	СP	YDS	SK/YD	TD	LG	INT RTG
Mitchell Trubisky	21	15	202	1/4	1	35	1 97.7
TOTAL	21	15	202	1/4	1	35	1 97.7
PUSUING					W/-		

RUSHING	ATT	YDS	AVG	LG	TD
David Montgomery	32	146	4.6	19	2
Mitchell Trubisky	8	34	4.3	8	0
Darnell Mooney	1	16	16.0	16	0
Cordarrelle Patterson	1	3	3.0	3	0
TOTAL	42	199	4.7	19	2

RECEIVING	NO	YDS	AVG	LG	TD
Allen Robinson II	4	83	20.8	35	0
Darnell Mooney	4	49	12.3	22	1
Jimmy Graham	2	25	12.5	16	0
Cole Kmet	2	12	6.0	7	0
David Montgomery	1	16	16.0	16	0
Anthony Miller	1	13	13.0	13	0
Cordarrelle Patterson	1	4	4.0	4	0
TOTAL	15	202	13.5	35	1

TOP DEFENSE	TOT	SOLO	AST	SCK	YDS	INT
Danny Trevathan	11	4	7	0.0	0.0	0
Bilal Nichols	7	1	6	1.0	7.5	0
Duke Shelley	7	4	3	0.0	0.0	0

FIELD GOALS	FGM/FGA PERCENT	RESULTS
Cairo Santos	4-4 100.0 (4	42, 35, 48, 42)
TOTAL	4-4 100.0	

MINNESOTA VIKINGS					
PASSING	ATT CP	YDS	SK/YD	TD LG	INT RTG
Kirk Cousins	35 24	271	3/22	2 30	1 98.6
TOTAL	35 24	271	3/22	2 30	1 98.6

RUSHING	ATT	YDS	AVG	LG	TD
Dalvin Cook	24	132	5.5	20	1
Kirk Cousins	3	25	8.3	10	0
Alexander Mattison	1	1	1.0	1	0
TOTAL	28	158	5.6	20	1

RECEIVING	NO	YDS	AVG	LG	TD
Justin Jefferson	8	104	13.0	26	0
Dalvin Cook	5	27	5.4	13	0
Tyler Conklin	3	57	19.0	30	1
Irv Smith Jr.	3	37	12.3	21	0
Chad Beebe	2	21	10.5	12	0
Adam Thielen	2	11	5.5	8	1
Alexander Mattison	1	14	14.0	14	0
TOTAL	24	271	11.3	30	2

TOP DEFENSE	TOT	SOLO	AST	SCK	YDS	INT
Eric Wilson	11	5	6	0.0	0.0	0
Todd Davis	8	4	4	1.0	4.0	0
Anthony Harris	7	4	3	0.0	0.0	0

FIELD GOALS	FGM/FGA	PERCENT	RESULTS
Dan Bailey	2-2	100.0	(24, 22)
TOTAL	2-2	100.0	

TEAM STATISTICS	BEARS	VIKINGS
First Downs	23	26
3rd Down Eff. (Made/Att/Pct)	6/12/50%	4/11/36%
4th Down Eff. (Made/Att/Pct)	0/0/0%	0/2/0%
Total Net Yards	397	407
Total Plays	64	66
Yards Per Play	6.2	6.2
Rushes/Net Yards	42/199	28/158
Net Passing	198	249
Pass Attempts/Completions	21/15	35/24
Had Intercepted	1	1
Sacked/Yards Lost	1/4	3/22
Punts/Average	1/44.0	2/40.0
Penalties/Yards	4/36	1/5
Fumbles/Lost	0/0	1/0
Possession Time	32-59	27-∩1







WEEK 16 Chicago Bears 41, Jacksonville Jaguars 17 17,445 C TIAA Bank Field C Dec 27, 2020



Chicago Bears 7 21 41 Jacksonville Jaguars 3 17 7 0 7

SCORIN	G DRIV	ES			
TEAM	QTR	TIME	SCORING PLAY	CHI	JAX
Jaguars	1	08:14	A.Rosas 26 yd. Field Goal (12-71, 6:46)	0	3
Bears	1	03:18	J.Graham 5 yd. pass from M.Trubisky (C.Santos kick) (10-75, 4:56)	7	3
Bears	2	13:17	C.Santos 20 yd. Field Goal (8-63, 3:12)	10	3
Jaguars	2	08:21	D.Chark Jr. 20 yd. pass from M.Glennon (A.Rosas kick) (10-70, 4:56)	10	10
Bears	2	00:00	C.Santos 40 yd. Field Goal (2-10, 0:08)	13	10
Bears	3	09:14	M.Trubisky 6 yd. run (C.Santos kick) (11-77, 5:46)	20	10
Bears	3	03:17	D.Montgomery 6 yd. run (C.Santos kick) (8-54, 4:01)	27	10
Bears	3	02:30	J.Graham 22 yd. pass from M.Trubisky (C.Santos kick) (2-25, 0:33)	34	10
Bears	4	11:47	A.Pierce 3 yd. run (C.Santos kick) (9-48, 4:08)	41	10
Jaguars	4	04:29	L.Shenault Jr. 34 yd. pass from M.Glennon (A.Rosas kick) (6-64, 2:12)	41	17

CHICAGO BEARS								
PASSING	ATT	СР	YDS	SK/YD	TD	LG	INT	RTG
Mitchell Trubisky	35	24	265	1/2	2	30	1	97.9
Nick Foles	1	0	0	0/0	0	0	0	39.6
TOTAL	36	24	265	1/2	2	30	1	95.3

JACKSONVILLE JAGUARS								
PASSING	ATT	CP	YDS	SK/YD	TD	LG	INT	RTG
Mike Glennon	37	24	211	1/8	2	34	2	75.4
TOTAL	37	24	211	1/8	2	34	2	75.4

RUSHING	ATT	YDS	AVG	LG	TD
David Montgomery	23	95	4.1	26	1
Artavis Pierce	2	26	13.0	23	1
Mitchell Trubisky	2	10	5.0	6t	1
Darnell Mooney	1	2	2.0	2	0
Ryan Nall	2	0	0.0	0	0
Nick Foles	2	-2	-1.0	-1	0
Cole Kmet	1	-3	-3.0	-3	0
TOTAL	33	128	3.9	26	3

RUSHING	ATT	YDS	AVG	LG	TD
Dare Ogunbowale	14	71	5.1	25	0
Craig Reynolds	1	4	4.0	4	0
Devine Ozigbo	1	1	1.0	1	0
TOTAL	16	76	4.8	25	0

RECEIVING	NO	YDS	AVG	LG	TD
Allen Robinson II	10	103	10.3	21	0
Jimmy Graham	4	69	17.3	30	2
Darnell Mooney	4	39	9.8	13	0
David Montgomery	2	26	13.0	24	0
Cole Kmet	2	18	9.0	10	0
Anthony Miller	2	10	5.0	8	0
TOTAL	24	265	11.0	30	2

RECEIVING	NO	YDS	AVG	LG	TD
Laviska Shenault Jr.	5	48	9.6	34t	1
DJ Chark Jr.	4	62	15.5	20t	1
Chris Conley	3	27	9.0	10	0
Keelan Cole Sr.	3	26	8.7	14	0
Dare Ogunbowale	3	7	2.3	6	0
James O'Shaughnessy	2	18	9.0	14	0
Tyler Eifert	2	17	8.5	9	0
Craig Reynolds	1	3	3.0	3	0
Devine Ozigbo	1	3	3.0	3	0
TOTAL	24	211	8.8	34T	2

TOP DEFENSE	TOT	SOLO	AST	SCK	YDS	INT
Roquan Smith	8	8	0	0.0	0.0	2
Kindle Vildor	6	4	2	0.0	0.0	0
Danny Trevathan	4	1	3	1.0	8.0	n

TOP DEFENSE	TOT	SOLO	AST	SCK	YDS	INT
Greg Mabin	10	10	0	0.0	0.0	0
Joe Schobert	8	6	2	1.0	2.0	1
Myles lack	Q	6	7	nη	nη	0

FIELD GOALS	FGM/FGA	PERCENT	RESULTS
Cairo Santos	2-2	100.0	(20, 40)
TOTAL	7-7	100.0	

FIELD GOALS	FGM/FGA	PERCENT	RESULTS
Aldrick Rosas	1-1	100.0	(26)
TOTAL	1.1	100.0	

TEAM STATISTICS	BEARS	JAGUARS
First Downs	28	14
3rd Down Eff. (Made/Att/Pct)	6/12/50%	5/12/42%
4th Down Eff. (Made/Att/Pct)	2/2/100%	0/0/0%
Total Net Yards	391	279
Total Plays	70	54
Yards Per Play	5.6	5.2
Rushes/Net Yards	33/128	16/76
Net Passing	263	203
Pass Attempts/Completions	36/24	37/24
Had Intercepted	1	2
Sacked/Yards Lost	1/2	1/8
Punts/Average	3/44.3	6/45.3
Penalties/Yards	4/40	10/115
Fumbles/Lost	3/0	0/0
Possession Time	33:00	27:00







GREEN BAY PACKERS

WEEK 17 Green Bay Packers 35, Chicago Bears 16 0 ← Soldier Field ← Jan 3, 2021



16

Green Bay Packers	0	21	0	14	_	35
Chicago Bears	7	6	3	0	-	16

SCORIN	G DRIVI	ES			
TEAM	QTR	TIME	SCORING PLAY	GB	CHI
Bears	1	07:31	D.Montgomery 2 yd. run (C.Santos kick) (14-60, 7:29)	0	7
Packers	2	14:55	R.Tonyan 3 yd. pass from A.Rodgers (M.Crosby kick) (12-80, 7:36)	7	7
Bears	2	10:08	C.Santos 30 yd. Field Goal (4-8, 2:12)	7	10
Packers	2	08:31	M.Valdes-Scantling 72 yd. pass from A.Rodgers (M.Crosby kick) (3-78, 1:37)	14	10
Packers	2	03:57	D.Dafney 13 yd. pass from A.Rodgers (M.Crosby kick) (6-22, 3:39)	21	10
Bears	2	00:03	C.Santos 27 yd. Field Goal (13-62, 3:54)	21	13
Bears	3	05:30	C.Santos 20 yd. Field Goal (11-87, 6:50)	21	16
Packers	4	03:47	A.Jones 4 yd. run (M.Crosby kick) (12-76, 7:35)	28	16
Packers	4	02:56	D.Adams 6 yd. pass from A.Rodgers (M.Crosby kick) (3-26, 0:17)	35	16

PASSING	ATT (P	YDS SK	/VD	TDLG	INT	RTG
Aaron Rodgers					4 72		
TOTAL	24	19	240	1/3	4 72	0	147.9
DUCHING	Α-	4.5	VDC		W.C	1.0	

RUSHING	ATT	YDS	AVG	LG	TD
Aaron Jones	11	42	3.8	10	1
Jamaal Williams	5	26	5.2	14	0
Aaron Rodgers	1	4	4.0	4	0
Marquez Valdes-Scantling	1	4	4.0	4	0
AJ Dillon	1	3	3.0	3	0
TOTAL	19	79	4.2	14	1

RECEIVING	NO	YDS	AVG	LG	TD
Davante Adams	6	46	7.7	9	1
Aaron Jones	4	43	10.8	17	0
Marquez Valdes-Scantling	2	87	43.5	72t	1
Robert Tonyan	2	18	9.0	15	1
Allen Lazard	2	17	8.5	14	0
Dominique Dafney	1	13	13.0	13t	1
Marcedes Lewis	1	9	9.0	9	0
Tavon Austin	1	7	7.0	7	0
TOTAL	19	240	12.6	72T	4

TOP DEFENSE	TOT	SOLO	AST	SCK	YDS	INT
Krys Barnes	14	8	6	0.0	0.0	0
Darnell Savage	10	8	2	0.0	0.0	0
Kevin King	10	7	3	0.0	0.0	0

FIELD GOALS	FGM/FGA	PERCENT	RESULTS
	No Field Coals		

CHICAGO BEARS				
PASSING	ATT CP YD	S SK/YD T	D LG	INT RTG
Mitchell Trubisky	42 33 25	2 1/4	0 53	1 81.7
TOTAL	42 33 25	2 1/4	0 53	1 81.7

RUSHING	ATT	YDS	AVG	LG	ΤD
David Montgomery	22	69	3.1	8	1
Mitchell Trubisky	4	22	5.5	13	0
Cordarrelle Patterson	4	18	4.5	7	0
Artavis Pierce	1	-1	-1.0	-1	0
TOTAL	31	108	3.5	13	1

RECEIVING	NO	YDS	AVG	LG	TD
Darnell Mooney	11	93	8.5	53	0
David Montgomery	9	63	7.0	14	0
Cole Kmet	7	41	5.9	11	0
Allen Robinson II	2	37	18.5	23	0
Anthony Miller	2	13	6.5	7	0
Jimmy Graham	2	5	2.5	3	0
TOTAL	33	252	7.6	53	0

Ī	OP DEFENSE	TOT	SOLO	AST	SCK	YDS	INT
Ī	Janny Trevathan	8	4	4	0.0	0.0	0
E	ddie Jackson	4	2	2	0.0	0.0	0
L	och Woods	1	1	0	nη	nη	0

FIELD GOALS	FGM/FGA	PERCENT	RESULTS
Cairo Santos	3-3	100.0	(30, 27, 20)
TOTAL	2.2	100.0	

TEAM STATISTICS	PACKERS	BEARS
First Downs	17	21
3rd Down Eff. (Made/Att/Pct)	4/7/57%	6/15/40%
4th Down Eff. (Made/Att/Pct)	0/0/0%	5/6/83%
Total Net Yards	316	356
Total Plays	44	74
Yards Per Play	7.2	4.8
Rushes/Net Yards	19/79	31/108
Net Passing	237	248
Pass Attempts/Completions	24/19	42/33
Had Intercepted	0	1
Sacked/Yards Lost	1/3	1/4
Punts/Average	2/43.5	1/53.0
Penalties/Yards	4/30	1/16
Fumbles/Lost	1/1	1/1
Possession Time	24:31	35:29







Ht: 6-5 **DOB:** 9/8/95 (25) Bears Season: 2 Acquired: UDFA-19 Wt: 316 College: Notre Dame NFL Season: 2

OFFENSIVE LINEMAN

PRO CAREER:

In his second NFL season; spent his rookie season on the practice squad before being promoted to the active roster Oct. 15

2020 SEASON (Bears):

- · Has played in every game this season with eight starts (one at center, one at left guard and six at right guard)
- Made his first career start at center in Week 9 at Tennessee and then his first start at left guard in Week 10 vs. Minnesota
- Made his first start at right guard in Week 12 at Green Bay, helping David Montgomery top 100 yards rushing
- Helped the Bears rush for 140 yards and three rushing scores in Week 13 vs. Detroit, 169 yards and a score vs. Houston and a seasonhigh 199 yards and two scores in the win at Minnesota in Week 15
- Saw extended time at left guard in Week 5 vs. Tampa Bay in place of the injured James Daniels and also in Week 8 vs. the Saints

2019 SEASON (Bears):

- Appeared in five games as a rookie; spent Weeks 1-6 on practice squad and inactive for Weeks 7-12
- · Signed to active roster Oct. 15; made NFL debut in Week 13 at Detroit

KEY TRANSACTIONS:

- 10/15/2019: Promoted to active roster from the practice squad
- 09/01/2019: Signed to Bears practice squad
- 05/02/2019: Signed by Bears (UDFA); released (8/31/19)

COLLEGE:

- Appeared in 36 games (32 starts) for Notre Dame, making starts at right tackle, right guard and left guard over his career
 2018: Sporting News First-Team All-American
- 2017: Started all 13 games at right guard; part of the offensive line that paved the way for the seventh-ranked rushing offense in the FBS (269.3 rush yards/game)
- 2016: Started all 12 games at right tackle; part of the offensive line that paved the way for 417.6 total yards per game
 2015: Appeared in six games and made two starts at left guard in place of an injured Quenton Nelson before an ankle injury suffered against rival USC ended his season

PERSONAL:

- Played at Montgomery Bell High School in Nashville, Tennessee
- Second-team offensive lineman on USA Today All-USA prep All-America squad for 2013

				ALEX BARS' NFL REGULAR SEASON STATISTICS
DATE	TEAM	GP	GS	
2019	Bears	5	0	
2020	Bears	16	8	
NFL TO	OTALS	21	8	



2020 GAME-BY-GAME REGULAR SEASON STATISTICS (BEARS)

DATE	OPPONENT	P/S	W/L	ı
09/13	at Lions	Р	W	
9/20	Giants	Р	W	
9/27	at Falcons	Р	w	
0/04	Colts	Р	L	
0/08	Buccaneers	Р	w	
10/18	at Panthers	Р	W	
0/26	at Rams	Р	L	
1/01	Saints	Р	L	
1/08	at Titans	S	L	
11/16	Vikings	S	L	
11/29	at Packers	S	L	
12/06	Lions	S	L	
12/13	Texans	S	W	
12/20	at Vikings	S	W	
12/27	at Jaguars	S	w	
01/03	Packers	S	L	
2020 T	OTALS	16-8	8-8	

^{+ -} Overtime









Ht: 6-0 **DOB:** 8/14/93 (27) Bears Season: 5 Acquired: D4b-16 Wt: 196 College: Miami (FL) NFL Season: 5

DEFENSIVE BACK

PRO CAREER:

- In his fifth NFL season in 2020; has appeared in 65 games with eight starts for the Bears
- Owns 37 tackles, 1 INT, 1.0 sack, 5 PDs and 12 special teams tackles

2020 SEASON (Bears):

- · Recorded his first career interception in the Week 2 win over the Giants, stepping in front of a Daniel Jones pass and returning it 10
- Inactive for Weeks 5-6 with a hamstring injury; also Weeks 15 and 17 with a foot injury
- Missed Week 9 at Tennessee after being placed on the COVID-19 list

Appeared in 15 games as a reserve, recording six tackles, two pass defenses and three special teams tackles

2018 SEASON (Bears):

- . Appeared in 15 games (2 starts), recording six tackles, one sack, one TFL and one forced fumble
- Made three tackles in Wild Card playoff game vs. Philadelphia (1/6/19)

2017 SEASON (Bears):

Appeared in 13 games as a reserve, recording three tackles and three special teams tackles

2016 SEASON (Bears):

Played in 11 games, starting six (Games 10-15), recording 22 tackles and, one pass breakup and one special teams tackle

TRANSACTIONS:

- 03/20/2020: Signed/UFA (one-year contract through 2020)
- 05/09/2016: Signed/draft choice with Bears (four-year contract through 2019)

- Three-time All-ACC honoree (2013-15) who started 32-of-45 career games in four seasons (2012-15) with Miami
- Totaled 168 tackles, 10 TFLs, 5.0 sacks, 9 FF, 3 FR, 13 PBUs and 4 INTs; started 12-of-13 games in 2015

As a senior out of Columbus H.S. (Miami, Fla.) made 40 stops and had 7 interceptions

	DEON BUSH'S NFL REGULAR SEASON DEFENSIVE STATISTICS																								
						T/	ACKLE	S			IN	TERC	EPT	ION	S	0.	. FUI	МВ			ST			MI	sc
DATE	TEAM	GP GS	TK	S	Α	TFL	YDS	SK	YDS	QBH	NO	YDS	LG	TD	PD	FF	FR	YDS	TK	S	Α	FF	FR	S	Α
2016	Bears	11 6	21	16	5	0	0	0.0	0.0	0	0	0	0	0	1	0	0	0	1	1	0	0	0	0	0
2017	Bears	13 (3 ا	1	2	0	0	0.0	0.0	0	0	0	0	o	0	0	0	0	3	3	0	0	0	0	0
2018	Bears	15 2	6	6	0	1	7	1.0	7.0	1	0	0	0	0	0	1	0	0	2	2	0	0	0	0	0
2019	Bears	15 (6	6	0	0	0	0.0	0.0	0	0	0	0	0	2	0	0	0	2	2	0	0	0	0	0
2020	Bears	11 (1	1	0	0	0	0.0	0.0	0	1	10	10	o	2	0	0	0	4	4	0	0	0	0	0
NFL TO	OTALS	65 8	37	30	7	1	7	1.0	7.0	1	1	10	10	0	5	1	0	0	12	12	0	0	0	0	0

	DEON BUSH'S NFL POSTSEASON DEFENSIVE STATISTICS																									
							T.	ACKL	ES			IN	TERC	EPT	ION	S	0	. FUI	МВ			ST			МІ	SC
DATE	TEAM	GP	GS	TK	S	Α	TFL	YDS	SK	YDS	QВН	NO	YDS	LG	TD	PD	FF	FR	YDS	ΤK	S	A	FF	FR	S	Α
2018	Bears	1	1	3	3	0	0	0	0.0	0.0	0	0	0	0	0	0	0	0	0	0	0	0	0	0	0	0
NFL TO	DTALS	1	1	3	3	0	0	0	0.0	0.0	0	0	0	0	0	0	0	0	0	0	0	0	0	0	0	0

SINGLE-GAME HIGHS: DEFENSIVE

Total Tackles Sacks Passes Defensed

7 at New York Giants, Nov 20, 2016 1.0 at Detroit Lions, Nov 22, 2018 1 vs. Detroit Lions, Dec 06, 2020 ...4 more at 1.

Tackles For Loss Interceptions Interception Return Yards **Special Teams Tackles**

1 at Detroit Lions, Nov 22, 2018 1 vs. New York Giants, Sep 20, 2020 10 vs. New York Giants, Sep 20, 2020 1 vs. Minnesota Vikings, Nov 16, 2020 11 more at 1

Forced Fumbles 1 at San Francisco 49ers | Dec 23 | 2018

SINGLE-GAME HIGHS - POSTSEASON: DEFENSIVE

Total Tackles 3 vs. Philadelphia Eagles, Jan 06, 2019





2020 GAME-BY-GAME REGULAR SEASON STATISTICS (BEARS)

			EULU GAME DI GAME REGUERR SEASOR STATISTICS (BEARS)																							
					T.	ACKL	ES			INT	ERC	EPT	ION:	5	0.	FUM	1B		9	T			MIS	c		
DATE	OPPONENT	P/S	TK S	5 A	SK	YDS	TFL '	YDS Q	βH	NO '	YDS	LG	TD I	PD	FF	FR \	YDS	ΤK	S	A I	FF F	R	S	Α	W/L	SCORE
09/13	at Lions	Р	0 (0 0	0.0	0.0	0	0	0	0	0	0	0	0	0	0	0	0	0	0	0	0	0	0	W	27-23
09/20	Giants	Р	1	1 0	0.0	0.0	0	0	o	1	10	10	0	1	0	0	0	0	0	0	0	0	0	0	W	17-13
09/27	at Falcons	Р	0 (0 0	0.0	0.0	0	0	0	0	0	0	0	0	0	0	0	1	1	0	0	0	0	0	W	30-26
10/04	Colts	Р	0 (0 0	0.0	0.0	0	0	o	0	0	0	0	0	0	0	0	0	0	0	0	0	0	0	L	11-19
10/08	Buccaneers										INA	CTI	VE											1	W	20-19
10/18	at Panthers									ON	INA	CTIV	/E LI	ST										1	W	23-16
10/26	at Rams	Р	0 (0 0	0.0	0.0	0	0	0	0	0	0	0	0	0	0	0	1	1	0	0	0	0	0	L	10-24
11/01	Saints	Р	0 (0 0	0.0	0.0	0	0	0	0	0	0	0	0	0	0	0	1	1	0	0	0	0	0	L	23-26+
11/08	at Titans									RES	ERV	E/C	OVID)-19										-	L	17-24
11/16	Vikings	Р	0 (0 0	0.0	0.0	0	0	0	0	0	0	0	0	0	0	0	1	1	0	0	0	0	0	L	13-19
11/29	at Packers	Р	0 (0 0	0.0	0.0	0	0	o	0	0	0	0	0	0	0	0	0	0	0	0	0	0	0	L	25-41
12/06	Lions	Р	0 (0 0	0.0	0.0	0	0	o	0	0	0	0	1	0	0	0	0	0	0	0	0	0	0	L	30-34
12/13	Texans	Р	0 (0 0	0.0	0.0	0	0	o	0	0	0	0	0	0	0	0	0	0	0	0	0	0	0	W	36-7
12/20	at Vikings									ON	INA	CTIV	/E LI	ST										-	W	33-27
12/27	at Jaguars	Р	0 (0 0	0.0	0.0	0	0	0	0	0	0	0	0	0	0	0	0	0	0	0	0	0	0	W	41-17
01/03	Packers									ON	INA	CTIV	/E LI	ST								•		1	L	16-35
2020 T	OTALS	11-0	1	1 0	0.0	0.0	0	0	0	1	10	10	0	2	0	0	0	4	4	0	0	0	0	0	8-8	

^{+ -} Overtime







Ht: 5-8 **DOB:** 4/10/93 (27) Bears Season: 1 Acquired: W-'20 (HOU) Wt: 190 College: Sacramento State NFL Season:

WIDE RECEIVER

2020 (Texans/Bears):

- Caught one pass for eight yards and returned three kickoffs for 66 yards (22.0 avg.) in Week 1 at Kansas City
- · Returned one punt for 5 yards in Week 13 vs. the Lions
- · Returned three punts for 25 yards, including a long of 13, in the Week 16 win at the Jaguars

2019 (Texans):

- Played in all 16 games (three starts) for the first time in his career, serving as a wide receiver and the primary punt and kick returner
- Finished with 14 kickoff returns for 308 yards (22.0 avg.) and 22 punt returns for 214 yards (9.7 avg.). Added 11 receptions for 162 yards for a single-season career-high 14.7 yards per catch
- His 9.7 yards per punt return average was the third-best mark in the NFL among qualified returners
- Fielded a season-high four punts for 22 yards (5.5 avg.) and one kickoff return for 22 yards vs. Atlanta (10/6)
- · Posted a season-high 63 yards on three kickoff returns (21.0 avg.) at Indianapolis (10/20) and added one punt return for three yards
- · Notched his first reception of the season on a 46-yard catch, the second-longest catch of his NFL career vs. Oakland (10/27) and added one kickoff return for 22 yards and four punt returns for 32 yards (8.0 avg.)
- Finished with 44 receiving yards on two receptions (22.0 avg.) at Tampa Bay (12/21), including a game-long 39-yard reception in the fourth quarter
- Led the team with six receptions and 65 receiving yards (10.8 avg.), including a 21-yard reception vs. Tennessee (12/29). His six receptions tied a single-game career high and his 65 receiving yards established a new single-game career high Returned one punt for 11 yards, one kickoff for 13 yards and pulled in one reception for five yards in the win over Buffalo in the Wild
- Card Round (1/4/20)
- Caught one pass for 17 yards, returned one punt for 11 yards and returned two kickoffs for 47 yards (23.5 avg.) in the Divisional Round at Kansas City (1/12/20)

2018 (Fagles/Texans):

- Recorded 20 receptions for 195 yards (9.8 avg.), returned 16 punts for 146 yards (9.1 avg.) and returned nine kicks for 221 yards (24.6 Accordance to Receptions for 19 yards (3.2 agg), returned to putilis in 144 yards (3.1 avg), and returned mine kicks 1 avg), in seven regular season games with Houston after being claimed off waivers by the Texans prior to Week 10
 Made his NFL debut and recorded his first career reception for 10 yards vs. Atlanta (9/6)
 Returned one punt for 16 yards and one kickoff for 18 yards in his Texans debut at Washington (11/18)

- Caught two passes for 55 yards (27.5 avg.), including a 50-yard reception, and rushed once for seven yards at the N.Y. Jets (12/15).
 Returned three punts for 17 yards (5.7 avg.) and one kickoff for 28 yards (28.0 avg.)
- Logged six receptions for 61 yards (10.2 avg.), and returned five kickoffs for 122 yards (24.4 avg.) and one punt for eight yards at Philadelphia (12/23)
- Caught four passes for 33 receiving yards (8.3 avg.) and returned six punts for 56 yards (9.3 avg.), including a 30-yard long, and had three fair catches vs. Jacksonville (12/30)
 • Returned one kickoff for 26 yards in the Wild Card Round vs. Indianapolis (1/5/19)

- · Participated in the offseason and preseason with the 49ers
- · Spent the entirety of the 2017 season on the 49ers practice squad

2016 (Patriots):

· Spent the offseason and preseason with the Patriots

2015 (Raiders/Patriots):

- · Spent the offseason and preseason with the Ravens
- Signed to the Raiders practice squad prior to Week 2
- Spent Weeks 2-12 on the Raiders practice squad
- Signed to the Patriots practice squad and spent the final four weeks of the regular season and both postseason contests on the practice squad

TRANSACTIONS:

Signed by the Baltimore Ravens as a college free agent on May 8, 2015...Waived by the Ravens on Aug. 31, 2015...Signed to the Oakland Raiders practice squad on Sept. 16, 2015...Released from the Raiders practice squad on Dec. 1, 2015...Signed to the New England Patriots Raiders practice squad on Dec. 15, 2015...Released from the Raiders practice squad on Dec. 1, 2015...Signed to the New England Fatnots practice squad on Jan. 12, 2016...Signed to the Patriots practice squad on Jan. 12, 2016...Signed by the Patriots on Jan. 25, 2016...Waived by the Patriots on Sept. 3, 2016...Signed by the San Francisco 49ers on Feb. 24, 2017...Waived by the 49ers on Sept. 2, 2017...Signed by the 49ers on Sept. 2, 2017...Signed by the 49ers on Jan. 2, 2018...Waived by the 49ers on May 15, 2018...Signed by the Philadelphia Eagles on July 28, 2018...Waived by the Eagles on Sept. 18, 2018...Signed to the Eagles practice squad on Sept. 20, 2018...Waived by the San Sept. 20, 2018...Waived by the Eagles on Sept. 18, 2018...Signed to the Eagles practice squad on Sept. 20, 2018...Waived by the Eagles on Nov. 6, 2018...Claimed off waivers by the Houston Texans on Nov. 7, 2018...Be-signed by the Texans on March 11, 2019...Signed a contract extension with the Texans on March 11, 2020 ... claimed off waivers by the Bears on Nov. 18, 2020.

COLLEGE:

- Played four seasons (2011-14) at California State University, Sacramento
- Returned 18 career kickoffs for 426 yards (13.3 avg.) and 35 touchdowns in 41 career games for the Hornets
 Returned 18 career kickoffs for 426 yards (23.7 avg.) and 10 punts for 125 yards (12.5 avg.) and one touchdown
 Earned All-America honors from the Associated Press and the FCS Athletic Directors Association as a senior in 2014
- · Named the only unanimous first-team all-Big Sky selection in 2014 Served as team captain as a senior
- Led the FCS with 99 receptions for 1,321 yards (13.3 avg.) and 17 touchdowns in 2014
- Earned FCS and Big Sky Player of the Week honors after recording a program-record 16 receptions for 273 yards and four touchdowns.

- vs. Southern Utah (11/8)

- vs. Southern Utah (17/8)

 Scored multiple touchdowns in six games as a senior

 Tallied 64 receptions for 934 yards (14.6 avg.) and 14 touchdowns as a junior in 2013

 Earned first-team all-Big Sky honors as a junior

 Set the program record for touchdown receptions in a single game with five vs. Southern Oregon (9/14)

 Recorded 32 receptions for 344 yards (10.8 avg.) and four touchdowns in 10 games as a sophomore

 Led the team with an average of 28.6 yards per kickoff in 2012

 Played in eight games as a true freshman and caught 12 passes for 161 yards (13.4 avg.) in 2011

 Returned eight kickoffs for an average of 21.25 yards per return

PERSONAL:

- Attended Washington High School in Fremont, Calif.
 Named third-team all-state, first-team all-East Bay and the Mission Valley Athletic League Offensive Player of the Year as a senior in 2010
- Caught 69 passes for 1,093 yards and 15 touchdowns as a senior
- Recorded 380 rushing yards and eight touchdowns in 2010
 Name first-team all-league at wide receiver and defensive back and was a second-team selection as a kick returner.
- · Majored in communications studies at Sacramento State

REGULAR SEASON COMPARISON: RECEIVING - NEW ORLEANS SAINTS

DATE OPP	W/L	GP/GS	REC	YDS.	AVG.	TD	LG	TGTS	YAC
9/9/19 HST @ NO	L	S	1	-1	-1.0	0	-1	1	3
TOTALS	0/1	1/1	1	-1	-1.0	0	0	1	3

	017 49ers 0 0 0 0 0.0 0 0 0 0 0 0 0 0 0 0 0 0 0												
					REC	EIVING				RUS	HING		
DATE	TEAM	GP	GS	NO.	YDS.	AVG.	LG	TD	NO.	YDS.	AVG.	LG	TD
2017	49ers	0	0	0	0	0.0	0	0	0	0	0.0	0	0
2018	Eagles	7	1	2	21	10.5	11	0	0	0	0.0	0	0
				V	Vent from I	Philadelph	ia to Hou	ıston.					
2018	Texans	7	3	20	195	9.8	50	0	1	7	7.0	7	0
2018	TOTAL	14	4	22	216	9.8	50	0	1	7	7.0	7	0
2019	Texans	16	3	11	162	14.7	46	0	0	0	0.0	0	0
2020	Texans	8	О	1	8	8.0	8	0	0	0	0.0	0	0
			'		Went from	m Houston	to Chica	go.					
2020	Bears	4	o	0	0	0.0	0	0	0	0	0.0	0	0
2020	TOTAL	12	О	1	8	8.0	8	0	0	0	0.0	0	0
NFL TO	DTALS	42	7	34	386	11.4	50	0	1	7	7.0	7	0

		DE	ANDRE	CARTER'S	S NFL POS	TSEASON F	RUSHING	/RECE	IVING STAT	ISTICS			
					REC	EIVING				RU:	SHING		
DATE	TEAM	GP	GS	NO.	YDS.	AVG.	LG	TD	NO.	YDS.	AVG.	LG	TD
2018	Texans	1	0	0	0	0.0	0	0	0	0	0.0	0	0
2019	Texans	2	1	2	22	11.0	17	0	0	0	0.0	0	0
NFL TO	DTALS	3	1	2	22	11.0	17	0	0	0	0.0	0	0

		ا	DEANDRE C	ARTER'S N	L REGUL	AR SEAS	SON RETUR	N STATIS	TICS			
			KICKOF	F RETURNS					PUNT RETU	JRNS		
DATE	TEAM	RET.	YDS.	AVG.	LG	TD	NO.	FC	YDS.	AVG.	LG	TD
2017	49ers	0	0	0.0	0	0	0	0	0	0.0	0	0
2018	Eagles	10	204	20.4	30	0	10	0	103	10.3	42	0
				Went fro	m Phila d	lelphia to	Houston.					
2018	Texans	9	221	24.6	30	0	16	8	146	9.1	30	0
2018	TOTAL	19	425	22.4	30	0	26	8	249	9.6	42	0
2019	Texans	14	308	22.0	31	0	22	18	214	9.7	23	0
2020	Texans	12	250	20.8	29	0	11	4	96	8.7	19	0
				Went	from Ho u	iston to (Chicago.					
2020	Bears	0	0	0.0	0	0	4	7	30	7.5	13	0
2020	TOTAL	12	250	20.8	29	0	15	11	126	8.4	19	0
NFL TO	DTALS	45	983	21.8	31	0	63	37	589	9.3	42	0

			DEANDRE	CARTER'S	NFL POST	SEASO	N RETURN S	TATISTI	cs			
			KICKOFF	RETURNS					PUNT RETU	JRNS		
DATE	TEAM	RET.	YDS.	AVG.	LG	TD	NO.	FC	YDS.	AVG.	LG	TD
2018	Texans	1	26	26.0	26	0	0	2	0	0.0	0	0
2019	Texans	3	60	20.0	26	0	2	2	22	11.0	11	0
NFL TO	TALS	4	86	21.5	26	0	2	4	22	11.0	11	0



SINGLE-GAME HIGHS: RUSHING/RECEIVING

Rush Attempts Rushing Yards Longest Runs Receptions

7 at New York Jets, Dec 15, 2018 6 vs. Tennessee Titans, Dec 29, 2019 ...2 more at 6. 65 vs. Tennessee Titans, Dec 29, 2019

Receiving Yards Longest Receptions All-purpose yards

1 at New York lets. Dec 15, 2018 7 at New York Jets, Dec 15, 2018 Fair Catches

50 at New York Jets, Dec 15, 2018 191 at Philadelphia Eagles, Dec 23, 2018 **Punt Returns** SINGLE-GAME HIGHS - POSTSEASON: RUSHING/RECEIVING

Kickoff Returns Kickoff Return Yards Longest Kickoff Return

Punt Return Yards Longest Punt Return 5 at Philadelphia Eagles, Dec 23, 2018 122 at Philadelphia Eagles, Dec 23, 2018 31 at Tennessee Titans, Dec 15, 2019 3 at Jacksonville Jaguars, Dec 27, 2020

...1 more at 3. 56 vs. Jacksonville Jaguars, Dec 30, 2018 42 at Tennessee Titans, Sep 30, 2018 6 vs. Jacksonville Jaguars, Dec 30, 2018

Receiving Yards Longest Receptions All-purpose yards

Kickoff Returns

Kickoff Return Yards

Receptions

1 at Kansas City Chiefs, Jan 12, 2020 ...1 more at 1. 17 at Kansas City Chiefs, Jan 12, 2020 17 at Kansas City Chiefs, Jan 12, 2020 75 at Kansas City Chiefs, Jan 12, 2020 2 at Kansas City Chiefs, Jan 12, 2020 47 at Kansas City Chiefs, Jan 12, 2020 Longest Kickoff Return

Fair Catches Punt Return Yards

Longest Punt Return

Punt Returns

26 at Kansas City Chiefs, Jan 12, 2020

...1 more at 26.

2 vs. Indianapolis Colts, Jan 05, 2019 11 at Kansas City Chiefs, Jan 12, 2020

...1 more at 11. 11 at Kansas City Chiefs, Jan 12, 2020

...1 more at 11. 1 at Kansas City Chiefs, Jan 12, 2020 ...1 more at 1.

2020 GAME-BY-GAME REGULAR SEASON STATISTICS (TEXANS/BEARS)

				REC	EIVING				RU!	SHING				
DATE	OPPONENT	P/S	NO.	YDS.	AVG.	LG	TD	NO.	YDS.	AVG.	LG	TD	W/L	SCORE
09/10	at Chiefs	Р	1	8	8.0	8	0	0	0	0.0	0	0	L	20-34
09/20	Ravens	Р	0	0	0.0	0	o	0	0	0.0	0	o	L	16-33
09/27	at Steelers	Р	0	0	0.0	0	0	0	0	0.0	0	0	L	21-28
10/04	Vikings	Р	0	0	0.0	0	o	0	0	0.0	0	0	L	23-31
10/11	Jaguars	Р	0	0	0.0	0	o	0	0	0.0	0	О	W	30-14
10/18	at Titans	Р	0	0	0.0	0	О	0	0	0.0	0	0	L	36-42+
10/25	Packers	Р	0	0	0.0	0	o	0	0	0.0	0	o	L	20-35
11/08	at Jaguars	Р	0	0	0.0	0	0	0	0	0.0	0	0	W	27-25
					١	Nent fro	m Texa	ns to Bea	rs.					
11/29	at Packers	Р	0	0	0.0	0	0	0	0	0.0	0	0	L	25-41
12/06	Lions	Р	0	0	0.0	0	0	0	0	0.0	0	0	L	30-34
12/13	Texans					RES	ERVE/C	OVID-19					W	36-7
12/20	at Vikings					RES	ERVE/C	OVID-19					W	33-27
12/27	at Jaguars	Р	0	0	0.0	0	0	0	0	0.0	0	0	W	41-17
01/03	Packers	Р	0	0	0.0	0	0	0	0	0.0	0	0	L	16-35
2020 T	OTALS	12-0	1	8	8.0	8	0	0	0	0.0	0	0	5-9	

^{+ -} Overtime

2019 GAME-BY-GAME REGULAR SEASON STATISTICS (TEXANS)

				REC	EIVING				RU!	SHING				
DATE	OPPONENT	P/S	NO.	YDS.	AVG.	LG	TD	NO.	YDS.	AVG.	LG	TD	W/L	SCORE
09/09	at Saints	S	1	-1	-1.0	-1	0	0	0	0.0	0	0	L	28-30
09/15	Jaguars	Р	0	0	0.0	0	0	0	0	0.0	0	0	W	13-12
09/22	at Chargers	Р	0	0	0.0	0	0	0	0	0.0	0	0	W	27-20
09/29	Panthers	Р	0	0	0.0	0	0	0	0	0.0	0	0	L	10-16
10/06	Falcons	Р	0	0	0.0	0	0	0	0	0.0	0	0	W	53-32
10/13	at Chiefs	Р	0	0	0.0	0	0	0	0	0.0	0	0	W	31-24
10/20	at Colts	Р	0	0	0.0	0	0	0	0	0.0	0	0	L	23-30
10/27	Raiders	Р	1	46	46.0	46	0	0	0	0.0	0	0	W	27-24
11/03	at Jaguars	S	1	8	8.0	8	0	0	0	0.0	0	0	W	26-3
11/17	at Ravens	Р	0	0	0.0	0	0	0	0	0.0	0	0	L	7-41
11/21	Colts	Р	0	0	0.0	0	0	0	0	0.0	0	0	W	20-17
12/01	Patriots	Р	0	0	0.0	0	0	0	0	0.0	0	0	W	28-22
12/08	Broncos	Р	0	0	0.0	0	0	0	0	0.0	0	0	L	24-38
12/15	at Titans	Р	0	0	0.0	0	0	0	0	0.0	0	0	W	24-21
12/21	at Buccaneers	Р	2	44	22.0	39	0	0	0	0.0	0	0	W	23-20
12/29	Titans	S	6	65	10.8	21	0	0	0	0.0	0	0	L	14-35
2019 T	OTALS	16-3	11	162	14.7	46	0	0	0	0.0	0	0	10-6	







Ht: 6-5 **DOB:** 11/6/94 (26) Bears Season: 3 **Acquired: UDFA-17** Wt: 319 College: Old Dominion NFL Season: 3

OFFENSIVE LINEMAN

PRO CAREER:

- · Has played in 30 career games with 15 starts, 10 coming in 2019 at right guard after starter Kyle Long was placed on IR; also has three starts at left guard and one at right tackle in 2020
- Appeared in one game as a rookie as a defensive lineman in 2017 after being called up from the practice squad
- Made the transition from defensive line to offensive line during the 2018 offseason

- Has appeared in every game this season with five starts; started three games at LG (Weeks 6-8) and two at RT (Weeks 9-10)
- · Received his first start of the season at LG in Week 6 in place of the injured James Daniels

Appeared in 13 games with 10 starts at right guard; inactive for Weeks 1-2 and 17

2018 SEASON (Bears):

· Inactive for all 16 games and Wild Card playoff game

2017 SEASON (Bears):

Spent time on the Chicago's practice squad before being called up to the active roster Dec. 9

TRANSACTIONS:

- 04/05/2019: Re-signed/exclusive FA (one-year tender through 2019)
- 12/09/2017: Promoted to active roster from the practice squad
- 09/03/2017: Signed to Bears practice squad
- 09/02/2017: Released by Bears • 05/11/2017: Signed by Bears (UDFA)

COLLEGE:

- Team captain; appeared in 47 games, totaling 136 tackles, 14.5 tackles for a loss, 3.5 sacks, two fumble recoveries and one pass breakup in four seasons (2013-16) at Old Dominion
- Started all 13 games at defensive tackle as a senior; finished fourth on the team with 50 tackles and added 7.5 tackles for a loss and 1.5 sacks
- · Also scored a touchdown on a seven-yard fumble recovery

PERSONAL:

Attended Sheepshead Bay High School in Brooklyn, N.Y.

			R	ASHAAD COWARD'S NFL REGULAR SEASON STATISTICS
DATE	TEAM	GP	GS	
2017	Bears	1	0	
2018	Bears	0	0	
2019	Bears	13	10	
2020	Bears	16	5	
NFL TO	TALS	30	15	

				RASHAAD COWARD'S NFL POSTSEASON STATISTICS
DATE	TEAM	GP	GS	
2018	Bears	0	0	
NFL TO	DTALS	0	0	




2020 GAME-BY-GAME REGULAR SEASON STATISTICS (BEARS)

DATE	OPPONENT	P/S	W/L	SCORE
09/13	at Lions	Р	W	27-23
09/20	Giants	Р	W	17-13
09/27	at Falcons	Р	W	30-26
10/04	Colts	Р	L	11-19
10/08	Buccaneers	Р	W	20-19
10/18	at Panthers	S	W	23-16
10/26	at Rams	S	L	10-24
11/01	Saints	S	L	23-26+
11/08	at Titans	S	L	17-24
11/16	Vikings	S	L	13-19
11/29	at Packers	Р	L	25-41
12/06	Lions	Р	L	30-34
12/13	Texans	Р	W	36-7
12/20	at Vikings	Р	W	33-27
12/27	at Jaguars	Р	W	41-17
01/03	Packers	Р	L	16-35
2020 T	OTALS	16-5	8-8	

^{+ -} Overtime





115 11

Ht: 6-3

DOB: 1/25/94 (26) Bears Season: 1 Acquired: UFA-20 (NO)

Wt: 280 College: Florida State NFL Season: 6

EFENSIVE END

PRO CAREER:

- . In his first season with the Bears, the sixth-year pro has totaled 14.5 sacks in his stops with Oakland, New York Giants, New Orleans and Chicago
- Has played in 74 games with 24 starts; also has 30 QBH, 18 TFL and 5 FF to his credit
- Also has played in two postseason games; one with Oakland in 2016 and the other last season with New Orleans

• 2015: NFL.com All-Rookie team (Gil Brandt); Pepsi NFL Rookie of the Week (Week 10)

2020 SEASON (Bears):

- Career-high 2.0 sacks for minus-27 yards in the Week 14 win over the Texans
- Recorded his first sack of the season in Week 6 at Carolina; also had two tackles
- Recorded his second sack of the season in Week 9 at the Titans
- Posted a career-high two TFL in the Week 7 at the Rams

2019 SEASON (Saints):

- Played in 14 games for New Orleans totaling 3.0 sacks and one forced fumble
- Had his first sack at Carolina in Week 12 where he also had one QBH and a FF
- Notched his second sack of the season vs. SF in Week 14 and his third in Week 17 at Carolina

2018 SEASON (Giants):

Played in 15 games for the Giants recording 2.0 sacks and one forced fumble

- 2017 SEASON (Raiders):

 Recorded a career-high 3.5 sacks and four tackles for loss
 Played and started in 14 games

2016 SEASON (Raiders):

- · Missed a majority of the season with a hip injury
- · Played in two games towards end of season, and logged one tackle

2015 SEASON (Raiders):

- Logged a career best 33 tackles as a rookie
- Also had 2.0 sacks, starting 10 games and playing in 14

- . 09/08/2020: Signed by the Chicago Bears
- 09/05/2020: Cut by the New Orleans Saints
- 03/15/2019: Signed/unrestricted free agent with the New Orleans Saints (Two-year contract through 2020)
- 09/02/2018: Acquired on waivers by the New York Giants
- . 09/01/2018: Cut by the Oakland Raiders
- 06/19/2015: Signeed/draft choice with Oakland Raiders (Four-year contract through 2018)

COLLEGE

- Played three years at Florida State from 2012-14; appeared in 36 games with 26 starts, primarily at defensive end
 Totaled 89 tackles, 23 tackles for loss, eight sacks, seven passes defensed, three forced fumbles and two fumble recoveries in his collegiate career
- Started all 13 games as a junior, totaling three sacks and 11 tackles for loss helping Florida State win the National Championship
 Named All-ACC First Team (2014) by the coaches and media; earned Sports Illustrated second-team All-American in 2014
- BCS National Champion (2014)

PERSONAL:

- Attended two different high schools in Denton, Texas and was the near-consensus top rated prospect in the nation
 Was a three-sport star athlete in football, baseball and track at Prosper High School, starting at defensive end for the state champion Eagles
- Named the Texas Class 4A Defensive Player of the Year by the Associated Press in 2011
- Named the USA Today High School Defensive Player of the Year
- One of just four players given a perfect 100 rating by 247Sports, being named their 2012 Defensive Player of the Year
 Listed as No. 1 prospect by ESPN, Scout and 247Sports and No. 3 by Rivals.com
- His Father, Mario Edwards Sr., was also a former Florida State player and played five NFL seasons in the NFL as a CB, with the Dallas Cowboys (2000-03) and Tampa Bay Buccaneers (2004)



			MARIO	EDV	VAF	RDS	JR.'S	NFL	REGU	LAR :	EASC	ON D	EFEN	SIV	E ST	ATI	STIC	S								
							TA	CKLE	S			IN	TERC	EPT	ION	s	0.	FU	МВ			ST			MIS	SC
DATE	TEAM	GP	GS	ΤK	S	Α	TFL	YDS	SK	YDS	QBH	NO	YDS	LG	TD	PD	FF	FR	YDS	ΤK	S	Α	FF	FR	S	Α
2015	Raiders	14	10	42	33	9	3	10	2.0	10.0	6	0	0	0	0	2	3	0	0	0	0	0	0	0	0	0
2016	Raiders	2	0	2	1	1	0	0	0.0	0.0	0	0	o	0	0	0	0	0	0	0	0	0	0	0	0	0
2017	Raiders	14	14	27	19	8	4	12	3.5	14.5	9	0	o	0	0	0	0	0	0	0	0	0	0	0	0	0
2018	Giants	15	0	14	12	2	3	17	2.0	17.0	5	0	0	0	0	0	1	0	0	0	0	0	0	0	0	0
							Went	fron	N.Y.	Gian	ts to C	Dakla	and.													
2018	Raiders	0	0	0	0	0	0	0	0.0	0.0	0	0	0	0	0	0	0	0	0	0	0	0	0	0	0	0
2018	TOTAL	15	0	14	12	2	3	17	2.0	17.0	5	0	0	0	0	0	1	0	0	0	0	0	0	0	0	0
2019	Saints	14	0	8	6	2	2	14	3.0	22.0	3	0	0	0	0	0	1	0	0	0	0	0	0	0	0	0
2020	Bears	15	0	17	11	6	6	39	4.0	36.0	7	0	0	0	0	1	0	0	0	0	0	0	0	0	0	0
NFL TO	DTALS	74	24	110	82	28	18	92	14.5	99.5	30	0	0	0	0	3	5	0	0	0	0	0	0	0	0	0

		М	ARI	0 E	D۷	VA	RDS J	R.'S I	NFLI	POST!	SEASC)N D	EFEN	SIVE	ST	ATIS	TIC	S								
							T/	ACKL	ES			IN	TERC	EPT	ION	S	0	. FUI	МВ			ST			MI	SC
DATE	TEAM	GP (GS 1	ΤK	S	Α	TFL	YDS	SK	YDS	QBH	NO	YDS	LG	TD	PD	FF	FR	YDS	TK	s	A	FF	FR	S	Α
2016	Raiders	1	1	3	3	0	0	0	0.0	0.0	0	0	0	0	0	0	0	0	0	0	0	0	0	0	0	0
2019	Saints	1	0	2	1	1	1	2	0.0	0.0	0	0	0	0	0	0	0	0	0	0	0	0	0	0	0	0
NFL TO	OTALS	2	1	5	4	1	1	2	0.0	0.0	0	0	0	0	0	0	0	0	0	0	0	0	0	0	0	0

SINGLE-GAME HIGHS: DEFENSIVE

Total Tackles 11 vs. Minnesota Vikings, Nov 15, 2015 1 vs. Carolina Panthers, Nov 24, 2019 Forced Fumbles

Sacks 2.0 vs. Houston Texans, Dec 13, 2020 ...4 more at 1.

Passes Defensed 1 vs. Detroit Lions, Dec 06, 2020 **Tackles For Loss** 2 vs. Houston Texans, Dec 13, 2020

...2 more at 1. ...2 more at 2.

SINGLE-GAME HIGHS - POSTSEASON: DEFENSIVE

Total Tackles 3 at Houston Texans, Jan 07, 2017 Tackles For Loss 1 vs. Minnesota Vikings, Jan 05, 2020

2020 GAME-BY-GAME REGULAR SEASON STATISTICS (BEARS)

			TACKLES							INTERCEPTIONS				5	0.	FUM	ST				þ	MIS	c			
DATE	OPPONENT	P/S	ΤK	S	A SK	YDS .	TFL	YDS (ŅВН	NO Y	/DS	LG	TD I	PD	FF	FR \	YDS	ΤK	S /	٩F	F F	R	S.	Α	W/L	SCORE
09/13	at Lions									ON	NAC	TIV	E LI	ST										Т	W	27-23
09/20	Giants	P	0	0	0.0	0.0	0	0	0	0	0	0	0	0	0	0	0	0	0 1	0	0	0	0	o	W	17-13
09/27	at Falcons	Р	0	0	0.0	0.0	0	0	0	0	0	0	0	0	0	0	0	0	0 1	0	0	0	0	o	W	30-26
10/04	Colts	P	0	0	0.0	0.0	0	0	0	0	0	0	0	0	0	0	0	0	0 1	0	0	0	0	o	L	11-19
10/08	Buccaneers	Р	0	0	0.0	0.0	0	0	1	0	0	0	0	0	0	0	0	0	0 1	0	0	0	0	o	W	20-19
10/18	at Panthers	Р	2	1	1 1.0	3.0	1	3	1	0	0	0	0	0	0	0	0	0	0 1	0	0	0	0	o	W	23-16
10/26	at Rams	Р	3	3	0.0	0.0	2	3	1	0	0	0	0	0	0	0	0	0	0 1	0	0	0	0	0	L	10-24
11/01	Saints	Р	0	0	0.0	0.0	0	0	0	0	0	0	0	0	0	0	0	0	0 1	0	0	0	0	o	L	23-26+
11/08	at Titans	Р	2	1	1 1.0	6.0	1	6	1	0	0	0	0	0	0	0	0	0	0 1	0	0	0	0	0	L	17-24
11/16	Vikings	Р	2	1	1 0.0	0.0	0	0	0	0	0	0	0	0	0	0	0	0	0 1	0	0	0	0	o	L	13-19
11/29	at Packers	Р	2	2	0.0	0.0	0	0	0	0	0	0	0	0	0	0	0	0	0 1	0	0	0	0	o	L	25-41
12/06	Lions	Р	1	1	0.0	0.0	0	0	0	0	0	0	0	1	0	0	0	0	0 1	0	0	0	0	0	L	30-34
12/13	Texans	Р	2	2	0 2.0	27.0	2	27	2	0	0	0	0	0	0	0	0	0	0 1	0	0	0	0	o	W	36-7
12/20	at Vikings	P	0	0	0.0	0.0	0	0	0	0	0	0	0	0	0	0	0	0	0 1	0	0	0	0	o	W	33-27
12/27	at Jaguars	P	2	0	2 0.0	0.0	0	0	1	0	0	0	0	0	0	0	0	0	0 1	0	0	0	0	o	W	41-17
01/03	Packers	Р	1	0	1 0.0	0.0	0	0	0	0	0	0	0	0	0	0	0	0	0 1	0	0	0	0	0	L	16-35
2020 TOTALS		15-0	17	11	6 4.0	36.0	6	39	7	0	0	0	0	1	0	0	0	0	0 (0	0	0	0	0	8-8	

+ - Overtime









Ht: 6-6 DOB: 1/20/89 (31) Bears Season: 1 Acquired: TR-20 (IAX) Wt: 253 College: Arizona NFL Season: 9

QUARTERBACK

PRO CARFER

- Ninth-year veteran QB, has played in 67 career regular season games with 55 starts, throwing for 13,753 yards, 81 TDs and 43 INTs; also has six postseason starts, throwing for 1,633 yards, 11 TDs and 5 INTs
 Has an overall record of 32-29 as a starter, which includes a 28-27 mark in the regular season and 4-2 in six postseason starts

- Named Super Bowl LII MVP after leading Philadelphia to its first Super Bowl championship in 2017
 En route to capturing the Lombardi Trophy in 2017, Foles recorded a 100-plus passer rating in all three playoff games, posting 971 yards, six TDs and an NFL single-postseason record 72.6 completion percentage, and the third-highest passer rating in a single postseason in league history (115.7)
- Is one of eight quarterbacks all-time to throw for an NFL-record seven touchdown passes in a single game (11/3/13 at OAK); the others include Sid Luckman (1943, Bears), Adrian Burk (1954, Eagles), George Blanda (1961, Houston Oilers), Y. A. Tittle (1962, Giants), Joe Kapp (1969, Vikings), Peyton Manning (2013, Broncos) and Drew Brees (2015, Saints)
- Owns the highest passer rating in Eagles franchise history (93.2) and the sixth-highest in NFL postseason history (98.8)

HONORS

- . 2018: NFC Offensive Player of the Week (Week 16)
- 2017: Super Bowl LII MVP; awarded the ESPY for "Best Championship Performance" in July 2018 following his postseason and Super Bowl success
- 2013: Pro Bowl selection; NFC Offensive Player of the Month (November); NFC Offensive Player of the Week (Week 6, Week 9)

- Saw his first action in relief in Week 3 at the Falcons; entered the game with 9:58 left in the third quarter and led the Bears back from a 26-10 deficit for the 30-26 win
- In that game. Foles completed 16 of 29 passes for 188 yards, three touchdowns and one interception; tossed a 28-yard game-winner to Anthony Miller with 1:53 remaining; also added a 37-yard touchdown to Allen Robinson II in the fourth quarter
- Completed 30 of 42 passes for 243 yards with one TD and one INT in a 20-19 win over the Buccaneers in Week 5
- . Threw for 249 yards on 26 of 42 passing in Week 4 against the Colts with one TD and one INT
- . Threw for 261 yards in Week 7 at the Rams and a season-high 272 yards and two TDs in Week 8 vs. the Saints
- . Threw for a season-high 335 yards with two fourth-quarter touchdowns in the Week 9 loss at the Titans; tied a personal career high and Bears single-game record with 36 completions
- . Inactive for Week 12 at Green Bay with a hip injury

2019 SEASON (laguars):

- Started four games, completing 77 of 117 passes (65.8%) for 736 yards, three TDs, two INTs and a passer rating of 84.6
 - Spent Weeks 2-9 on the reserve/injured list before being activated to the team's 53-man roster on Nov. 5, 2019
 - Made his first start for the Jaguars at QB, throwing for 75 yards on 5 of 8 passing and one TD for a QB rating of 132.8 before leaving the game due to injury (shoulder) vs. Kansas City
 - Completed 33 of 47 passes (70.2%) for 296 yards, two TDs and one INT for a passer rating of 92.2 at the Colts
 - Completed 32 of 48 passes (66.7%) for 272 yards at the Titans

- Started the final five games of the regular season, posting a 4-1 record and leading the Eagles to a playoff berth; completed 141 of 195 passes for 1,413 yards and seven TDs
- Threw for 471 yards on 35 of 49 passing and recorded a season-high 120.4 passer rating vs. Houston
- Tied an NFL récord shared by QBs Phillip Rivers and Ryan Tannehill for the most consecutive completions (25) vs. Washington; Foles and Rivers are the only QBs to do so in a single game
- . Threw for 266 yards and two TDs in the Divisional round road win at Chicago; threw the game-winning touchdown to Golden Tate with:56 seconds remaining

- Started the final three games of the regular season, posting a 2-1 record, including a division-clinching road win at the Giants
 Recorded a 100-plus passer rating in all three playoff games, posting 971 yards, six TDs and the highest completion percentage in NFL single-postseason history (72.6), and the third-highest passer rating in league history (115.7)

 • Became the third player in NFL history to record a postseason passing TD, rushing TD and receiving TD, joining QB Kordell Stewart
- (Steelers) and RB Freeman McNeil (Jets)
- Completed 24 of 38 passes for 237 yards and four TDs and zero INTs en route to a 115.8 passer rating at the Giants

- Lompleted 24 or 138 passes for 237 yards and four IUs and zero INI's enroute to a 115.8 passer rating at the Liants
 Clinched the NFC Championship title with a 352-yard performance, tallying three TDs and zero INTs vs. Minnesota
 Threw for 373 yards and three TDs, earning Super Bowl LII MVP honors in the win over the Patriots
 His 373 yards were the third-most among Super Bowl-winning QBs in league history
 Became the first QB to catch a TD in the Super Bowl when he caught a 1-yard pass from Trey Burton on fourth down, known as the "Philly Special," which garnered an ESPY for "Best Play"

2016 SEASON (Chiefs):

Played in three games, starting one, throwing for 410 yards and three TDs

- Started in all 11 games that he played, throwing for 2,052 yards and seven TDs
- . Threw for 297 yards and one touchdown in a Week 1 win vs. Seattle
- Tossed a season-high three touchdowns in a Week 4 win at Arizona

2014 SEASON (Eagles):

 Posted a 6-2 record before suffering a broken collarbone and was placed on IR; threw for 325 yards and three TDs en route to a 114.4 passer rating vs. Washington

- 2013 SEASON (Eagles):
 Started the final 10 games of the season, posting an 8-2 record en route to his first Pro Bowl appearance
 Totaled 2,891 passing yards and recorded a 27-2 TD-INT ratio

 - Posted passer ratings of 100-plus in eight of his 10 starts and set a team record with 233 consecutive passes without an INT
 Threw for 406 yards on 22 of 28 passing for a career-high seven TDs and zero INTs for a 158.2 passer rating at Oakland; became one of eight QBs in NFL history to throw seven TDs in a single game
 - Set a career-high 84 percent completion percentage on 21 of 25 passing for 230 yards in a 54-11 victory vs. Chicago

- Started the final six games of the season, throwing for 1,699 yards and six TDs
- Tallied a season-high 381 yards, including the game-winning, 1-yard TD pass as time expired, at Tampa Bay

- 03/31/2020: Traded to Chicago (for 2020 compensatory 4th-round pick)
- 03/14/2019: Signed by Jacksonville/UFA (four-year contract through 2022)
- 03/13/2017: Signed by Philadelphia/UFA (two-year contract through 2018) 08/05/2016: Signed by Kansas City (one-year contract through 2017)
- 07/27/2016: Released by the Rams
- 08/08/2015: Re-signed by the Rams (two-year extension through 2017)
- 03/10/2015: Traded to Rams (for QB Sam Bradford and draft pick)
- 05/21/2012: Signed by Eagles/draft choice (four-year contract through 2015)

- Began his collegiate career at Michigan State, where he appeared in one game before transferring to Arizona following the 2007 season
- · Redshirted during his freshman season at Arizona in 2008
- Played in all 13 games during his redshirt sophomore season, starting the final 10 games with 2,486 passing yards and 19 TDs
- As a junior, led the Wildcats to a 7-1 start and finished the season with 3,191 yards and 20 TDs
- During his final season in Tucson, completed 387 of 560 passes of 4,334 yards and 28 TDs, ranking first in the Pac-12 and fifth among all NCAA Division I FBS QBs with an average of 352.58 yards per game
- Finished his career at UA as the school's all-time leader in attempts (1,369), completions (933), passing yards (10,011) & TDs (67)
- · Graduated with a degree in communications

PERSONAL:

- . He and his wife, Tori, have one daughter, Lily, a son, Duke, and one golden doodle, Henry
- Tori played volleyball at Arizona, where the couple met
 Co-hosts a podcast titled "Mission of Truth" with former Eagles teammate Chris Maragos
- Son of Melissa and Larry, who both are in the restaurant business; has two sisters, Lacey and Katie
 Authored, Believe It, which recounts his "journey of success, failure and overcoming the odds" and debuted at No. 5 on the New York Times' best-seller list for hardcover nonfictions; also appeared on the Publishers Weekly and USA Today best-seller lists; donated 100 percent of the book's profits to charity
- Attended Westlake (Texas) High School, where he set school records for passing yards (5,658) and TDs (56), breaking marks previously held by QB Drew Brees; was teammates with current Baltimore K Justin Tucker
- Also a three-year starter and two-time MVP of the school's basketball team, and was recruited by numerous Division I basketball programs

REGULAR SEASON COMPARISON: PASSING - NEW ORLEANS SAINTS

DATE OPP	W/L	GP/GS	C	ATT	YDS.	AVG.	TD	LG	INT	SK	SKYD	RTG
11/1/20 CHI vs. NO	L	S	28	41	272	6.6	2	50	1	5	39	92.7
TOTALS	0/1	1/1	28	41	272	6.6	2	50	1	5	39	

POSTSEASON COMPARISON: PASSING - NEW ORLEANS SAINTS

DATE OPP	W/L	GP/GS	C	ATT	YDS.	AVG.	TD	LG	INT	SK	SKYD	RTG
1/4/14 PHI vs. NO	L	S	23	33	195	5.9	2	40	0	2	19	105.0
1/13/19 PHI @ NO	L	S	18	31	201	6.5	1	37	2	0	0	61.4
TOTALS	0/2	2/2	41	64	396	6.2	3	40	2	2	19	

		N	NICK I	FOLES' I	NFL RE	GULAI	R SEASO	ON PAS	SIN	G/RUS	HINC	ST/	TIST	ICS					
								PASSI	NG							RUS	SHING		
DATE	TEAM	GP	GS	ATT.	CMP.	PCT.	YDS	AVG.	TD	INT.	LG	SK	LST	RATE	NO.	YDS.	AVG.	LG	TD
2012	Eagles	7	6	265	161	60.8	1,699	6.4	6	5	46	20	131	79.1	11	42	3.8	14	1
2013	Eagles	13	10	317	203	64.0	2,891	9.1	27	2	63t	28	173	119.2	57	221	3.9	21	3
2014	Eagles	8	8	311	186	59.8	2,163	7.0	13	10	68t	9	74	81.4	16	68	4.3	14	0
2015	Rams	11	11	337	190	56.4	2,052	6.1	7	10	68	14	98	69.0	17	20	1.2	10	1
2016	Chiefs	3	1	55	36	65.5	410	7.5	3	0	49	4	34	105.9	4	-4	-1.0	0	0
2017	Eagles	7	3	101	57	56.4	537	5.3	5	2	35	5	44	79.5	11	3	0.3	9	0
2018	Eagles	5	5	195	141	72.3	1,413	7.2	7	4	83t	9	47	96.0	9	17	1.9	4	0
2019	Jaguars	4	4	117	77	65.8	736	6.3	3	2	39	8	60	84.6	4	23	5.8	13	0
2020	Bears	9	7	312	202	64.7	1,852	5.9	10	8	50	18	145	80.8	16	1	0.1	7	1
TOTAL	.S	67	55	2,010	1,253	62.3	13,753	6.8	81	43	83t	115	806	87.1	145	391	2.7	21	6



			NIC	K FOLE	S' NFL	POSTS	EASO	N PASS	ING	RUSH	ING :	STAT	ISTIC	S					
								PASS	ING							RU!	SHING		
DATE	TEAM	GP	GS	ATT.	CMP.	PCT.	YDS	AVG.	TD	INT.	LG	SK	LST	RATE	NO.	YDS.	AVG.	LG	TD
2013	Eagles	1	1	33	23	69.7	195	5.9	2	0	40	2	19	105.0	1	3	3.0	3	0
2016	Chiefs	0	0	0	0	0.0	0	0.0	0	0	0	0	0	0.0	0	0	0.0	0	0
2017	Eagles	3	3	106	77	72.6	971	9.2	6	1	55	2	14	115.7	5	-2	-0.4	1	0
2018	Eagles	2	2	71	43	60.6	467	6.6	3	4	37t	1	8	70.6	3	-1	-0.3	1t	1
TOTAL	.S	6	6	210	143	68.1	1,633	7.8	11	5	55	5	41	98.8	9	0	0.0	3	1

SINGLE-GAME HIGHS: QUARTERBACK

62 at Arizona Cardinals, Oct 26, 2014 158 3 at Oakland Raiders Nov 03 2013 Pass Attempts **Passer Rating** Pass Completions 36 at Tennessee Titans, Nov 08, 2020 **Rush Attempts** 9 vs. Arizona Cardinals, Dec 01, 2013 ...1 more at 36. ...1 more at 9. Yards Passing 471 vs. Houston Texans, Dec 23, 2018 **Rushing Yards** 47 vs. Washington, Nov 17, 2013 Longest Runs TD Passes 7 at Oakland Raiders, Nov 03, 2013 21 at Minnesota Vikings, Dec 15, 2013 Long Passes 83t vs. Houston Texans, Dec 23, 2018 1 at Carolina Panthers, Oct 18, 2020 Rushing TDs **Completion Percentage** 84.8 at Washington, Dec 30, 2018 ...5 more at 1.

SINGLE-GAME HIGHS - POSTSEASON: QUARTERBACK

Pass Attempts 43 at New England Patriots, Feb 04, 2018 Passer Rating 141.4 vs. Minnesota Vikings, Jan 21, 2018 Pass Completions 28 at New England Patriots, Feb 04, 2018 Rush Attempts 5 vs. Atlanta Falcons, Ian 13, 2018 373 at New England Patriots, Feb 04, 2018 3 vs. New Orleans Saints, Jan 04, 2014 Yards Passing Rushing Yards TD Passes 3 at New England Patriots, Feb 04, 2018 Longest Runs 3 vs. New Orleans Saints, Jan 04, 2014 ...1 more at 3. Rushing TDs 1 at New Orleans Saints, Jan 13, 2019 Long Passes 55 at New England Patriots, Feb 04, 2018

300-YARD PASSING GAMES (11): REGULAR SEASON

78.8 vs. Minnesota Vikings, Jan 21, 2018

Completion Percentage

DATE	TEAM	NO.	YDS.	AVG.	LG	TD
12/09/12	at Buccaneers	32	381	11.9	39	2
12/23/12	WASHINGTON	32	345	10.8	38	1
11/03/13	at Raiders	22	406	18.5	63t	7
12/15/13	at Vikings	30	428	14.3	51	3
09/07/14	JAGUARS	27	322	11.9	68t	2
09/15/14	at Colts	21	331	15.8	57	1
09/21/14	WASHINGTON	27	325	12.0	50	3
10/26/14	at Cardinals	36	411	11.4	54t	2
09/16/18	at Buccaneers	35	334	9.5	50	1
12/23/18	TEXANS	35	471	13.5	83t	4
11/08/20	at Titans	36	335	9.3	34	2

300-YARD PASSING GAMES (2): POSTSEASON

DATE	TEAM	NO.	YDS.	AVG.	LG	TD
01/21/18	VIKINGS	26	352	13.5	53t	3
02/04/18	at Patriots	28	373	13.3	55	3

2020 GAME-BY-GAME REGULAR SEASON STATISTICS (BEARS)

							PA	SSIN	G					R	USHI	NG			
DATE	OPPONENT	P/S	ATT	CMP	YDS	PCT	Y/A	Y/C	TD	INT	LG	SK/YD	RATE	ATT	YDS	LG	TD	W/L	SCORE
09/13	at Lions						DI	D NO	T PLA	AY (N	11-NO	IJURY)						W	27-23
09/20	Giants						DI	D NO	T PLA	AY (N	11-NO	IJURY)						W	17-13
09/27	at Falcons	Р	29	16	188	55.2	6.5	11.8	3	1	37t	0/0	95.2	3	-3	-1	0	W	30-26
10/04	Colts	S	42	26	249	61.9	5.9	9.6	1	1	33	1/8	76.4	2	-1	0	0	L	11-19
10/08	Buccaneers	S	42	30	243	71.4	5.8	8.1	1	1	25	3/35	83.7	1	-1	-1	0	W	20-19
10/18	at Panthers	S	39	23	198	59.0	5.1	8.6	1	1	23	0/0	70.2	5	4	7	1	W	23-16
10/26	at Rams	S	40	28	261	70.0	6.5	9.3	0	2	42	4/31	66.8	0	0	0	0	L	10-24
11/01	Saints	S	41	28	272	68.3	6.6	9.7	2	1	50	5/39	92.7	0	0	0	0	L	23-26+
11/08	at Titans	S	52	36	335	69.2	6.4	9.3	2	0	34	3/16	99.4	2	2	2	0	L	17-24
11/16	Vikings	S	26	15	106	57.7	4.1	7.1	0	1	24	2/16	51.1	1	2	2	0	L	13-19
11/29	at Packers								IN	ACTI	/E							L	25-41
12/06	Lions						DI	D NO	T PLA	AY (N	11-NO	IJURY)						L	30-34
12/13	Texans						DI	D NO	T PLA	AY (N	N-IN	IJURY)						W	36-7
12/20	at Vikings						DI	D NO	T PLA	AY (N	11-NO	IJURY)						W	33-27
12/27	at Jaguars	Р	1	0	0	0.0	0.0	0.0	0	0	0	0/0	39.6	2	-2	-1	0	W	41-17
01/03	Packers						DI	D NO	T PLA	AY (N	11-NO	IJURY)						L	16-35
2020 T	OTALS	9-7	312	202	1,852	64.7	5.9	9.2	10	8	50	18/145	80.8	16	1	7	1	8-8	
+ - Overt	ime																		







Ht: 5-11 **DOB:** 2/16/92 (28) Bears Season: 6 Acquired: D1-14

Wt: 193 College: Virginia Tech NFL Season: 6

DEFENSIVE BACK

QQ

PRO CAREER:

- Two-time Pro Bowl selection (2018 and 2019 seasons)
- · Has started 94 of 96 games, producing 19 INTs, 82 PDs and 4 forced fumbles
- · Has 19 career interceptions since entering the league in 2014, the fourth most in the NFC during that span
- Named to PFWA All-Rookie team following the 2014 season

- . 2019: Pro Bowl selection; ranked No. 95 on NFL's Top 100
- 2018: Pro Bowl; Associated Press, Sporting News and PFWA All-Pro
- 2014: NFL All-Rookie Team (PFWA, Gil Brandt), NFL Defensive Rookie of the Month (September), NFC Defensive Player of the Week (Week 2 at SF), NFL Rookie of the Week (Week 3 at NY)), Brian Piccolo Award

2020 SEASON (Bears):

- . Has started every game at corner; has 64 tackles on the season, 52 of those solo
- Came up with a clutch interception late in the fourth quarter in the win at Detroit in Week 1, setting up Chicago's game-winning touchdown: also recorded four tackles in the victory
- Season-high two PDs in the win over the Giants in Week 2
- · Forced a key fumble late in the second quarter against the Buccaneers in Week 5 that led to a Bears TD just before the half; also recorded a season-high six solo tackles
- · Posted a career-high eight tackles in Week 12 at Green Bay

2019 SEASON (Bears):

- · Named to his second-straight Pro Bowl
- Started 16 games for the third straight season
- Led the Bears with three interceptions, 12 passes defensed and 72 solo tackles; his 82 total tackles were second on the team
 Recorded his first INT of the season in Week 2 at Denver late in the fourth quarter, then his second a week later at Washington on
- Monday Night Football; his third INT came in Week 8 at home against the Chargers when he intercepted Philip Rivers in the first quarter and returned it 29 yards inside the 5-yard line

2018 SEASON (Bears):

- . Selected to his first Pro Bowl and named to Associated Press All-Pro team after tying for first in the NFL with seven interceptions
- Started all 16 games, recording 55 tackles and added 21 passes defensed Picked off Brock Osweller twice at Miami, becoming the first Bears player to record two interceptions in a game since he did it as a rookie in 2014
- Intercepted Matthew Stafford in the end zone late in the fourth quarter to seal the Thanksgiving Day victory at DET
- · Recorded three tackles and one pass defense in Wild Card game vs. the Eagles

- . Enjoyed a breakout season, totaling 68 total tackles, two interceptions and 22 passes defensed while starting all 16 games
- Was one of only two players in the NFL with at least 65 tackles and 20 passes defensed during the regular season
- His two interceptions came in Week 13 vs. San Francisco and Week 16 vs. Cleveland; during that win over the Browns he also recorded a career-high six passes defensed – the most by an NFL player in 2017 and the most by a Bears player since 1994
- Of his 22 passes defensed, none were bigger than the one in Week 6 at Baltimore when he deflected a Joe Flacco pass along the sideline that led to 90-yard interception return for a touchdown by Adrian Amos in a 27-24 overtime victory over the Ravens

2016 SEASON (Bears):

Spent 2016 on Injured Reserve

2015 SEASON (Bears):

Started all 16 games at CB, manufacturing 56 tackles, 2 interceptions (led team) and 19 pass breakups (2nd on team)

2014 SEASON (Bears):

- · Led all NFL rookies with 4 interceptions (sixth player in franchise history to accomplish the feat) and tied for league lead among rookies with 3 forced fumbles
- Appeared in all 16 contests for Chicago making 14 starts (Games 3-16), recording 73 tackles, 10 PBUs and 3 TFLs
 One of two NFL players, along with Detroit's James Ihedigbo, to record at least 4 interceptions and 3 forced fumbles

TRANSACTIONS

- 03/20/2018: Bears matched offer sheet (four-year contract through 2021)
- 03/16/2018: Signed/offer sheet from Packers
- 03/06/2018: Designated transition player by Bears
- 05/01/2017: Team declines fifth-year option on rookie contract
- 05/14/2014: Signed/draft choice by Bears (four-year contract; fifth-year option)

COLLEGE:

- Finished his career at Virginia Tech (2010-13) starting 41-of-50 games, accumulating 6 INTs, 34 PBUs, 173 tackles including 23.5 TFLs and 4.5 sacks - 4 FFs and 1 FR
- Added one blocked kick and three PRs for 41 yards (13.7 avg) and 1 touchdown on special teams
- Named permanent captain as a junior and senior earning second-team All-America honors by Walter Camp Foundation as a senior, first-team all-ACC selection by the coaches and a third-team all-ACC selection by ACSMA





PERSONAL:

- Played for Coach Chip Armstrong at Mount St. Joseph High (Baltimore, Md.)
 Brother of former NFL safety Vincent Fuller (2005-11) and former NFL WR Corey Fuller; youngest brother, Kendall, plays corner for The Washington Football Team
- Participated in the NFL's Second Annual Personal Finance Camp during the 2016 offseason

REGULAR SEASON COMPARISON: DEFENSIVE - NEW ORLEANS SAINTS

			1	TACKLES									MISC	
DATE OPP	W/L	GP/GS	TOT	SOLO	ASST	SACK	YDS.	INT	TFL	PD	QBH	TD	FF	FR
12/15/14 CHI vs. NO	L	S	3	2	1	0.0	0	0	0	0	0	0	0	0
10/29/17 CHI @ NO	L	S	5	4	1	0.0	0	0	0	0	0	0	0	0
10/20/19 CHI vs. NO	L	S	4	3	1	0.0	0	0	0	0	0	0	0	0
11/1/20 CHI vs. NO	L	S	1	1	0	0.0	0	0	0	1	0	0	0	0
TOTALS	0/4	4/4	13	10	3	0.0	0	0	0	1	0	0	0	0

			KY	LE FL	JLLE	R'S	NFL	REGU	ILAR	SEAS	SON D	EFE	NSIVI	E ST	ATI	STIC	S									
							TAC	KLES	5			IN	TERC	EPT	ION	IS	0.	FU	МВ			ST			MI	SC
DATE	TEAM	GP	GS	TK	S	Α	TFL	YDS	SK	YDS	QBH	NO	YDS	LG	TD	PD	FF	FR	YDS	ΤK	s	Α	FF	FR	S	Α
2014	Bears	16	14	63	50	13	3	4	0.0	0.0	0	4	81	31	0	10	3	0	0	1	1	0	0	0	0	0
2015	Bears	16	16	54	46	8	0	0	0.0	0.0	0	2	24	15	0	9	0	0	0	1	1	0	0	0	0	0
2016	Bears	0	0	0	0	0	0	0	0.0	0.0	0	0	o	0	0	0	0	0	0	0	0	0	0	0	0	0
2017	Bears	16	16	68	60	8	2	6	0.0	0.0	0	2	o	0	0	22	0	0	0	1	1	0	0	0	0	0
2018	Bears	16	16	55	45	10	0	0	0.0	0.0	0	7	52	35	0	21	0	0	0	0	0	0	0	0	0	0
2019	Bears	16	16	82	72	10	1	0	0.0	0.0	0	3	37	29	0	12	0	0	0	0	0	0	0	0	0	0
2020	Bears	16	16	64	52	12	0	0	0.0	0.0	0	1	5	5	0	8	1	0	0	0	0	0	0	0	0	0
NFL TO	TALS	96	94	386	325	61	6	10	0.0	0.0	0	19	199	35	0	82	4	0	0	3	3	0	0	0	0	0

			K	YLE	F	UL	LER'S	NFL	POS	TSEA	SON D	EFE	NSIVE	ST	ATIS	TIC	S									
							T.	ACKL	ES			IN	TERC	EP1	ION	s	0.	. FU	МВ			ST			М	ISC
DATE	TEAM	GP (s	ΤK	S	Α	TFL	YDS	SK	YDS	QВН	NO	YDS	LG	TD	PD	FF	FR	YDS	TK	S	Α	FF	FR	S	Α
2018	Bears	1	1	5	5	0	0	0	0.0	0.0	0	0	0	0	0	1	0	0	0	0	0	0	0	0	0	0
NFL TO	TALS	1	1	5	5	0	0	0	0.0	0.0	0	0	0	0	0	1	0	0	0	0	0	0	0	0	0	0

SINGLE-GAME HIGHS: DEFENSIVE

Total Tackles 8 at Green Bay Packers, Nov 29, 2020

...2 more at 8.

Passes Defensed Forced Fumbles Tackles For Loss

2 at New York Jets, Sep 22, 2014 1 at Washington, Sep 23, 2019 ...5 more at 1.

6 vs. Cleveland Browns, Dec 24, 2017

Interception Return Yards Special Teams Tackles

Interceptions

...1 more at 2. 38 at San Francisco 49ers, Sep 14, 2014 1 vs. Pittsburgh Steelers, Sep 24, 2017

2 at Miami Dolphins, Oct 14, 2018

...2 more at 1.

SINGLE-GAME HIGHS - POSTSEASON: DEFENSIVE

Total Tackles 5 vs. Philadelphia Eagles, Jan 06, 2019 Passes Defensed 1 vs. Philadelphia Eagles, Jan 06, 2019

2020 GAME-BY-GAME REGULAR SEASON STATISTICS (BEARS)

					TA	ACKLI	S			INT	ERCI	PT	ION	S	0.	FUM	IB		S	г		MIS	c		
DATE	OPPONENT	P/S	ΤK	S	A SK	YDS	TFL '	YDS QI	ВН	NO Y	/DS	LG	TD	PD	FF	FR \	/DS	TK	S A	FF	FR	S	Α	W/L	SCORE
09/13	at Lions	S	4	3	1 0.0	0.0	0	0	0	1	5	5	0	1	0	0	0	0	0 0	0	0	0	0	W	27-23
09/20	Giants	S	5	5	0.0	0.0	0	0	0	0	0	0	0	2	0	0	0	0	0 0	0	0	0	0	W	17-13
09/27	at Falcons	S	4	4	0.0	0.0	0	0	0	0	0	0	0	1	0	0	0	0	0 0	0	0	0	0	W	30-26
10/04	Colts	S	2	2	0.0	0.0	0	0	0	0	0	0	0	1	0	0	0	0	0 0	0	0	0	0	L	11-19
10/08	Buccaneers	S	6	6	0.0	0.0	0	0	0	0	0	0	0	0	1	0	0	0	0 0	0	0	0	0	W	20-19
10/18	at Panthers	S	4	3	1 0.0	0.0	0	0	0	0	0	0	0	0	0	0	0	0	0 0	0	0	0	0	W	23-16
10/26	at Rams	S	5	4	1 0.0	0.0	0	0	0	0	0	0	0	0	0	0	0	0	0 0	0	0	0	0	L	10-24
11/01	Saints	S	1	1	0.0	0.0	0	0	0	0	0	0	0	1	0	0	0	0	0 0	0	0	0	0	L	23-26+
11/08	at Titans	S	2	0	2 0.0	0.0	0	0	0	0	0	0	0	1	0	0	0	0	0 0	0	0	0	0	L	17-24
11/16	Vikings	S	1	1	0.0	0.0	0	0	0	0	0	0	0	1	0	0	0	0	0 0	0	0	0	0	L	13-19
11/29	at Packers	S	8	5	3 0.0	0.0	0	0	0	0	0	0	0	0	0	0	0	0	0 0	0	0	0	0	L	25-41
12/06	Lions	S	6	6	0.0	0.0	0	0	0	0	0	0	0	0	0	0	0	0	0 0	0	0	0	0	L	30-34
12/13	Texans	S	5	3	2 0.0	0.0	0	0	0	0	0	0	0	0	0	0	0	0	0 0	0	0	0	0	W	36-7
12/20	at Vikings	S	4	4	0.0	0.0	0	0	0	0	0	0	0	0	0	0	0	0	0 0	0	0	0	0	W	33-27
12/27	at Jaguars	S	3	2	1 0.0	0.0	0	0	0	0	0	0	0	0	0	0	0	0	0 0	0	0	0	0	W	41-17
01/03	Packers	S	4	3	1 0.0	0.0	0	0	0	0	0	0	0	0	0	0	0	0	0 0	0	0	0	0	L	16-35
2020 T	OTALS	16-16	64	52	12 0.0	0.0	0	0	0	1	5	5	0	8	1	0	0	0	0 0	0	0	0	0	8-8	

+ - Overtime









LINEBACKER

Ht: 6-4 **DOB:** 6/13/97(23) Bears Season: R Acquired: D5a-20 Wt: 255 College: Tulsa NFL Season: R

PRO CAREER:

- Rookie linebacker in his first year in the NFL
- . Selected in the fifth round of the 2020 NFL Draft (155th overall) by the Bears

- Played in the Week 1 win at Detroit as a reserve and on special teams; also played Week 4 and 13-17
- · Recorded two tackles and one QBH in the Week 15 win at the Vikings; had one tackle and one QBH in Week 17 vs. the Packers
- In active in Weeks 2-3 and 5-12

• 04/25/2020: Drafted by the Bears (four-year contract through 2023)

COLLEGE:

- A four-year letterwinner and two-year starter, played in 49 career games and had 24 career starts
 Completed his career with 114 tackles, 25.5 TFLs for minus-114 yards, 13 sacks for minus-82 yards and 8 forced fumbles
 Played in all 12 games and had 11 starts in 2019, earning first-team all-conference honorferences.
- Had 49 tackles, 15 TFLs for minus-72 yards, 8 sacks for minus-52 yards, 6 QB hurries and 2 forced fumbles Totaled 5 tackles and one QB hurry in season finale vs. ECU Had season-highs of 7 tackles and 3.5 TFLs for -13 yards vs. Houston
- Collected 3 solo tackles, including 2.0 sacks for minus-10 yards vs. UCF
- Totaled 5 tackles, one forced fumble and one QB hurry vs. #25 Memphis
- Tallied 3 tackles, one sack for minus-9 yards and forced one fumble at #23 Cincinnati
- Had 4 stops, all solos, 2 TFLs for minus-9 yards and one sack for minus-6 yards at SMU
- Compiled 6 stops, 2 TFLs for minus-8 yards, one sack for minus-5 yards and one QB hurry vs. Wyoming Totaled 4 stops, 2.5 TFLs for minus-13 yards and one sack for minus-9 yards at San Jose State
- · Had 4 tackles, 2 TFL, 1.0 sack and 2 hurries in the season opener at Michigan State
- Played and started all 12 games as a junior in 2018, ranking second in the nation with five forced fumbles · Had 46 tackles, 9 TFLs for minus-30 yards, four sacks for minus-20 yards, five FF, three QB hurries and one pass break-up in 12 starts
- Had a career-best seven tackles at Texas; tied his career-high of seven tackles and added 3.5 TFLs for minus-15 yards, 2.0 sacks for minus-14 yards and two FF vs. SMU
- Totaled four tackles and 1.0 sack for minus-4 yards vs. Arkansas State
- Compiled six tackles, one stop for minus-4 yards and one forced fumble at Arkansas

- Had four tackles, the stop for minus-4 yards and one lotted until the at characters.
 Had four tackles, two quarterback hurries and one pass breakup vs. #23 USF
 Had three stops, including two TFLs for minus-4 yards, one forced fumble and one QBH vs. UConn
 Played in all 12 games as a sophomore in 2017, received his first career start vs. New Mexico; recorded 11 stops, one PBU and one forced fumble that season
- Had a season-best two tackles against Toledo, Houston and Temple
- Played in all 13 games in 2016 as a freshman and had eight tackles, played mostly on special teams
- Saw his first career action in the season opener vs. San Jose State and had one tackle
- Had two stops and one sack for minus-10 yards against North Carolina A&T

- Was a three-year defensive starter; played his senior season at Cedar Hill High School and his junior and senior seasons at Richardson Berkner High School
- Helped lead his prep team to the Class 6A state title
- Named to the Dallas Morning News top-100 for the Dallas-area, coming in rated No. 91, as a senior
- · High school coach at Cedar Hill High School was Joey McGuire
- Has three siblings; brother, Thomas, plays professional basketball in Finland
- Parents are Thomas and Cassundra Gipson; mother ran track at North Texas and his dad played basketball at Texas

			TRE	VIS	GII	250	IN'S	NFL R	EGU	LAR S	EASO	N DI	FEN!	SIVE	ST	ATIS	TICS	,								
							T.	ACKL	ES			IN	TERC	EPT	ION	S	0.	. FUI	МВ			ST			МІ	SC
DATE	TEAM	GP	GS	ΤK	S	A	TFL	YDS	SK	YDS	QВН	NO	YDS	LG	TD	PD	FF	FR	YDS	TK	S	A	FF	FR	S	Α
2020	Bears	7	0	4	1	3	0	0	0.0	0.0	3	0	0	0	0	0	0	0	0	1	0	1	0	0	0	0
NFL TO	TALS	7	0	4	1	3	0	0	0.0	0.0	3	0	0	0	0	0	0	0	0	1	0	1	0	0	0	0

SINGLE-GAME HIGHS: DEFENSIVE

Total Tackles 2 at Minnesota Vikings, Dec 20, 2020 Special Teams Tackles 1 at lacksonville laguars, Dec 27, 2020



								`							_ i	_			•	_	_		1		1	
						T	ACKL	ES			INT	ERC	EPT	ION	5	0.	FUM	IB		S	Г		M	SC		
DATE	OPPONENT	P/S	T	(S	Α	SK	YDS	TFL \	/DS (QВН	NO	YDS	LG	TD	PD	FF	FR '	YDS	тк	S A	FF	FR	S	Α	W/L	SCORE
09/13	at Lions	Р	(0 0	0	0.0	0.0	0	0	0	0	0	0	0	0	0	0	0	0	0 0	0	0	0	0	W	27-23
09/20	Giants										ON	INA	CTIV	/E LI	ST										W	17-13
09/27	at Falcons										ON	INA	CTIV	/E LI	ST										W	30-26
10/04	Colts	Р	(0 0	0	0.0	0.0	0	0	0	0	0	0	0	0	0	0	0	0	0 0	0	0	0	0	L	11-19
10/08	Buccaneers											INA	CTI	VE	·										W	20-19
10/18	at Panthers										ON	INA	CTIV	/E LI	ST										W	23-16
10/26	at Rams										ON	INA	CTIV	/E LI	ST										L	10-24
11/01	Saints										ON	INA	CTIV	/E LI	ST										L	23-26+
11/08	at Titans										ON	INA	CTIV	/E LI	ST										L	17-24
11/16	Vikings										ON	INA	CTIV	/E LI	ST										L	13-19
11/29	at Packers											INA	CTI	VE											L	25-41
12/06	Lions	P	(0 0	0	0.0	0.0	0	0	0	0	0	0	0	0	0	0	0	0	0 0	0	0	0	0	L	30-34
12/13	Texans	Р	(0 0	0	0.0	0.0	0	0	1	0	0	0	0	0	0	0	0	0	0 0	0	0	0	0	W	36-7
12/20	at Vikings	P	:	2 0	2	0.0	0.0	0	0	1	0	0	0	0	0	0	0	0	0	0 0	0	0	0	0	W	33-27
12/27	at Jaguars	P		1 0	1	0.0	0.0	0	0	0	0	0	0	0	0	0	0	0	1	0 1	0	0	0	0	W	41-17
01/03	Packers	P		1 1	0	0.0	0.0	0	0	1	0	0	0	0	0	0	0	0	0	0 0	0	0	0	0	L	16-35
2020 T	OTALS	7-0	4	1 1	3	0.0	0.0	0	0	3	0	0	0	0	0	0	0	0	1	0 1	0	0	0	0	8-8	

^{+ -} Overtime





马可告



Ht: 6-1 **DOB:** 8/7/90 (30) Bears Season: 1 Acquired: UFA-20 (HOU) Wt: 209 College: Wyoming NFL Season: 9

DEFENSIVE BACK

PRO CAREER:

- In his ninth NFL season and his first in Chicago in 2020
- Has 25 career INTs, 52 PDs and 13 TFL in 128 career games played with 120 starts
- · Has three career interception returns for touchdowns
- Owns the most interceptions by an undrafted free agent since entering the NFL in 2012 (25)
- Ranked first in the AFC and second in the NFL with six interceptions in 2014
- Tied for first the AFC with five interceptions in 2013

HONORS:

• 2014: Pro Bowl selection

2020 SEASON (Bears):

- . Has started every game at strong safety; tied for the team lead with two INTs on the season (at ATL, at CAR)
- Sealed the come-from-behind win at the Falcons in Week 3 with his interception of QB Matt Ryan late in the fourth quarter
- Posted a career-high nine tackles, including eight solo, in Week 4 vs. the Colts
- Recorded his second INT of the season in Week 6 at Carolina on the Panthers opening drive, leading to Chicago's first TD of the game
- · Recovered a fumble (forced by Danny Trevathan) in Week 10 vs. Minnesota

2019 SEASON (Texans):

- Played and started in 14 games with the Texans, racking up 51 total tackles (37 solo), two tackles for loss, three quarterback hits, three interceptions (one returned for a touchdown) and eight passes defensed
 - Missed the postseason due to injury
- Posted five solo tackles and one quarterback hit vs. Jacksonville (9/15); eclipsed 400 career tackles, becoming one of only five players
- since 2012 to record at least 400 tackles and 20 interceptions (Earl Thomas, Glover Quin, Harrison Smith and Reggie Nelson)

 Notched his first interception of the season vs. Atlanta (10/6), picking off Falcons QB Matt Ryan and returning it 79 yards for a
- touchdown, the longest interception return of his career Tied for the team lead with five total tackles (three solo) and notched an interception for the second-consecutive week at Kansas City (10/13), the first time he has recorded an interception in back-to-back games since Weeks 8-9 of 2014
- Finished with two total tackles (two solo), two passes defensed, one quarterback hit and notched his 23rd career interception vs. Denver (12/8), picking off Broncos QB Drew Lock at the Texans' three-yard line and returning it 26 yards

- 2018 SEASON (Jaguars):

 Recorded 54 total tackles (44 solo), one INT, seven PD, one TFL and one QBH after starting all 16 games
 - Matched a season high with six solo tackles and one pass defensed vs. Tennessee (9/23)
 - Tallied two solo tackles, a season-high two passes defensed and intercepted Chiefs QB Patrick Mahomes at Kansas City (10/7) Notched a season-high seven total tackles (six solo) vs. Philadelphia (10/28)

 - Registered four total tackles (two solo) and one tackle for loss at Tennessee (12/9)
 - Led the AFC in interceptions in back-to-back seasons (2013-14)

2017 SEASON (Jaguars):

- ** Tallied 64 total tackles (53 solo), four INTs, seven PD, four TFL and one FR in 16 games played

 Part of a Jaguars secondary that ranked first in the NFL in pass defensed

 Notched six total tackles (four solo), two passes defensed and one interception at Houston (9/10)

 Set a season high with seven solo tackles and one pass defensed at the N.Y. Jets (10/1)

 Matched a career high with two INTs of Steelers QB Ben Roethlisberger with six tackles and two PD in a win at Pittsburgh (10/8)

 Registered four total tackles (two solo), one interception and one pass defensed vs. Indianapolis (12/3)

 Compiled five solo stops in his NFL postseason debut in the Wild Card Round vs. Buffalo (1/7/18)

- 2016 SEASON (Jaguars):

 Registered 41 total tackles (34 solo), two passes defensed and one interception in 16 games played

 Made his Jaguars debut and notched three solo tackles vs. Green Bay (9/11)

 Recorded three solo tackles and one interception vs. Baltimore (9/25)

 - Set a season high with six total tackles (four solo) at Indianapolis (1/1/17)

- Recorded 60 total tackles (42 solo), two interceptions, two tackles for loss and two passes defensed in 13 games played

- Tallied five total tackles (three solo) and one interception at the N.Y. Jets (9/13) Registered a team-high eight total tackles (five solo) vs. Tennessee (9/20) Notched one solo tackle, one interception and one pass defensed vs. Arizona (11/1) Compiled a season-high nine total tackles (five solo) at Seattle (12/20)

2014 SEASON (Browns):

- Selected to first-career Pro Bowl after tallying 52 tackles (28 solo), a career-high six INTs, eight PD, two TFL and one FF
 Finished second in the NFL with his six interceptions, despite missing the final five games of the season
- Registered eight total tackles (three solo), and one interception which he returned for a touchdown in a win vs. New Orleans (9/14)
- Recorded five total tackles (three solo) and one interception vs. Baltimore (9/21)
- Matched a career high with two interceptions at Jacksonville (10/19)
- Notched two solo tackles, one tackle for loss and one interception vs. Oakland (10/26)
- · Tallied five total tackles (three solo) and one interception vs. Tampa Bay (11/2) becoming one of six players to record an interception in three consecutive games in 2014

- Finished with a career-high 95 total tackles (63 solo), five INTs, a career-high 12 PD and two tackles for loss
- Recorded three solo tackles and one interception vs. Miami (9/8)
- Tallied six total tackles (three solo) and a career-high three passes defensed vs. Cincinnati (9/29)
- Notched seven total tackles (four solo) and one interception vs. Detroit (10/13)
- Set a career high with nine solo tackles at Kansas City (10/27)
- Recorded eight tackles and matched a career high with two INTs, including one returned 44 yards for a TD vs. Chicago (12/15)
- Finished with six total tackles (three solo) and one interception at Pittsburgh (12/29)

2012 SEASON (Browns):

- Recorded 29 total tackles (23 solo), one INT, one PD and four total special teams tackles in 10 games played as a rookie
- Registered four total tackles (three solo) and a career-high two special teams tackles vs. Buffalo (9/23)
- Notched two total tackles (one solo) and his first-career interception vs. Kansas City (12/9)

- 04/30/2020: Signed by the Bears/UFA (one-year contract through 2020)
- 04/27/2020: Released by the Texans
- 03/12/2019: Signed by the Texans (three-year contract through 2021)
- . 03/08/2019: Released by the Jaguars
- 03/10/2016: Signed by the Jaguars/UFA (five-year contract through 2020)
- 06/12/2015: Re-signed/RFA by the Browns
- . 05/09/2012: Signed by the Browns (undrafted free agent)

COLLEGE:

- Played four seasons (2008-11) at the University of Wyoming in Laramie, Wyo.
- Started all 50 games of his career, recording 250 tackles (179 solo), nine INTs and eight TFL
- Tallied the fourth-most career interceptions (nine) in program history
- · Played in 38 games in the same defensive backfield as his brother, Marcell

PERSONAL:

- · Attended Kimball High School in Dallas, where he received all-state honorable mention honors; was named the 4A District 14 Dallas City League MVP and was named first-team all-district as both a cornerback and returner during his senior season in 2007
- · Also lettered in basketball and track
- · One of six children; father and all three brothers played Division I college football

- Has a son, Tashaun Jr., and daughter, Nala
 Aspires to start an Alzheimer's awareness charity, as the disease has affected his family
 Graduated with a degree in communications after finishing coursework during the offseason in 2015

REGULAR SEASON COMPARISON: DEFENSIVE - NEW ORLEANS SAINTS

			1	TACKLES									MISC	J
DATE OPP	W/L	GP/GS	TOT	SOLO	ASST	SACK	YDS.	INT	TFL	PD	QВН	TD	FF	FR
9/14/14 CLV vs. NO	W	S	8	3	5	0.0	0	1	0	1	0	0	0	0
TOTALS	0/2	2/2	11	7	4	0.0	0	0	0	0	0	0	0	0

		T	ASHA	UN G	IPSC	IN SI	R.'S N	NFL R	EGU	LAR S	SEAS	ON D	EFEN	ISIVE	ST	ATI:	STIC	S								
							TAC	KLES	;			IN	ITER	EPT	ION	s	0.	FUI	МВ		9	SΤ			MIS	5C
DATE	TEAM	GP	GS	TK	S	Α	TFL	YDS	SK	YDS	QBH	NO	YDS	LG	TD	PD	FF	FR	YDS	ΤK	S	A I	FF I	FR	S	Α
2012	Browns	10	3	29	23	6	0	0	0.0	0.0	0	1	23	23	0	1	0	0	0	4	3	1	0	0	0	0
2013	Browns	16	15	95	63	32	2	4	0.0	0.0	0	5	143	44t	1	12	0	0	0	0	0	0	0	0	0	0
2014	Browns	12	11	52	28	24	2	2	0.0	0.0	0	6	158	62t	1	8	1	0	0	0	0	0	0	0	0	0
2015	Browns	13	13	60	42	18	2	5	0.0	0.0	0	2	0	o	0	2	0	0	0	0	0	0	0	0	0	0
2016	Jaguars	16	16	41	34	7	0	0	0.0	0.0	0	1	30	30	0	2	0	0	0	0	0	0	0	0	0	0
2017	Jaguars	16	16	64	53	11	4	15	0.0	0.0	0	4	83	67	0	7	0	1	0	0	0	0	0	0	0	0
2018	Jaguars	16	16	54	44	10	1	0	0.0	0.0	1	1	7	8	0	7	0	0	0	0	0	0	0	0	0	0
2019	Texans	14	14	51	37	14	2	2	0.0	0.0	3	3	105	79t	1	8	0	0	0	0	0	0	0	0	0	0
2020	Bears	16	16	66	48	18	0	0	0.0	0.0	0	2	10	9	0	5	0	1	0	0	0	0	0	0	0	0
NFL TO	OTALS	129	120	512	372	140	13	28	0.0	0.0	4	25	559	79t	3	52	1	2	0	4	3	1	0	0	0	0

		1	TASH	AUI	N G	IPS	50N S	R.'S	NFL	POST	SEAS	ON D	EFEN	ISIV	E ST	ATIS	STIC	S								
							T/	ACKL	ES			IN	TERC	ЕРТ	ION	S	0	. FUI	мв			ST			МІ	SC
DATE	TEAM	GP	GS	ΤK	S	Α	TFL	YDS	SK	YDS	QBH	NO	YDS	LG	TD	PD	FF	FR	YDS	ΤK	s	Α	FF	FR	s	Α
2017	Jaguars	3	3	7	6	1	0	0	0.0	0.0	0	0	0	0	0	0	0	0	0	0	0	0	0	0	0	0
2019	Texans	0	0	0	0	0	0	0	0.0	0.0	0	o	0	0	0	0	0	0	0	0	0	0	0	0	0	0
NFL TO	DTALS	3	3	7	6	1	0	0	0.0	0.0	0	0	0	0	0	0	0	0	0	0	0	0	0	0	0	0

SINGLE-GAME HIGHS: DEFENSIVE

Total Tackles 9 vs. Indianapolis Colts, Oct 04, 2020 **Tackles For Loss** 2 at Tennessee Titans, Dec 31, 2017 ...5 more at 9. ...1 more at 2. 3 vs. Cincinnati Bengals, Sep 29, 2013 2 at Pittshurgh Steelers Oct 08 2017 Passes Defensed Interceptions Forced Fumbles 1 at Cincinnati Bengals, Nov 06, 2014 Fumble Decoveries 1 vs. Minnesota Vikings, Nov 16, 2020 79 vs. Atlanta Falcons, Oct 06, 2019

Interception Return Yards ...1 more at 1. ...1 more at 79

> 2 vs. Buffalo Bills, Sep 23, 2012 Special Teams Tackles



SINGLE-GAME HIGHS - POSTSEASON: DEFENSIVE

Total Tackles


5 vs. Buffalo Bills, Jan 07, 2018

2020 GAME-BY-GAME REGULAR SEASON STATISTICS (BEARS)

						TA	CKLE	S			INT	ERCI	EPT	ION	S	0.	FUN	4B		S	Т		MIS	ic		
DATE	OPPONENT	P/S	TK	S	Α	SK	YDS 1	TFL	YDS (ŅВН	NO	YDS	LG	TD	PD	FF	FR	YDS	ΤK	S A	FF	FR	S	Α	W/L	SCORE
09/13	at Lions	S	7	5	2 (0.0	0.0	0	0	0	0	0	0	0	0	0	0	0	0	0 0	0	0	0	0	W	27-23
09/20	Giants	S	2	2	0 (0.0	0.0	0	0	0	0	0	0	0	0	0	0	0	0	0 0	0	0	0	0	W	17-13
09/27	at Falcons	S	6	4	2 (0.0	0.0	0	0	0	1	1	1	0	1	0	0	0	0	0 0	0	0	0	0	W	30-26
10/04	Colts	S	9	8	1 (0.0	0.0	0	0	0	0	0	0	0	1	0	0	0	0	0 0	0	0	0	0	L	11-19
10/08	Buccaneers	S	4	4	0 (0.0	0.0	0	0	0	0	0	0	0	0	0	0	0	0	0 0	0	0	0	0	W	20-19
10/18	at Panthers	S	6	2	4 (0.0	0.0	0	0	0	1	9	9	0	1	0	0	0	0	0 0	0	0	0	0	W	23-16
10/26	at Rams	S	1	1	0 (0.0	0.0	0	0	0	0	0	0	0	1	0	0	0	0	0 0	0	0	0	0	L	10-24
11/01	Saints	S	8	6	2 (0.0	0.0	0	0	0	0	0	0	0	0	0	0	0	0	0 0	0	0	0	0	L	23-26+
11/08	at Titans	S	0	0	0 (0.0	0.0	0	0	0	0	0	0	0	0	0	0	0	0	0 0	0	0	0	0	L	17-24
11/16	Vikings	S	3	2	1 (0.0	0.0	0	0	0	0	0	0	0	0	0	1	0	0	0 0	0	0	0	0	L	13-19
11/29	at Packers	S	4	3	1 (0.0	0.0	0	0	0	0	0	0	0	0	0	0	0	0	0 0	0	0	0	0	L	25-41
12/06	Lions	S	3	2	1 (0.0	0.0	0	0	0	0	0	0	0	1	0	0	0	0	0 0	0	0	0	0	L	30-34
12/13	Texans	S	6	5	1 (0.0	0.0	0	0	0	0	0	0	0	0	0	0	0	0	0 0	0	0	0	0	W	36-7
12/20	at Vikings	S	3	2	1 (0.0	0.0	0	0	0	0	0	0	0	0	0	0	0	0	0 0	0	0	0	0	W	33-27
12/27	at Jaguars	S	1	1	0 (0.0	0.0	0	0	0	0	0	0	0	0	0	0	0	0	0 0	0	0	0	o	W	41-17
01/03	Packers	S	3	1	2 (0.0	0.0	0	0	0	0	0	0	0	0	0	0	0	0	0 0	0	0	0	0	L	16-35
2020 T	OTALS	16-16	66	48	18 (0.0	0.0	0	0	0	2	10	9	0	5	0	1	0	0	0 0	0	0	0	0	8-8	

^{+ -} Overtime









TIGHT END

Ht: 6-7 **DOB:** 11/24/86 (34) Bears Season: 1 Acquired: UFA-20 (GB) Wt: 260 College: Miami (FL) NFL Season: 11

00000

PRO CAREER:

- Five-time Pro Bowler (2011, 2013, 2014, 2016, 2017)
- · Ranks No. 2 among NFL tight ends since 2010 with 8,339 receiving yards, 699 receptions and 82 receiving TDs; Rob Gronkowski is first with 86
- Ranks No. 4 in NFL history among tight ends with his 82 career TD catches and is tied for second in the league in TD receptions among all players since entering the NFL in 2010
- . Needs one more receptions to become the sixth tight end to hit 700 for his career; he would join the company of Hall of Fame tight ends Tony Gonzalez and Antonio Gates as the only three TE's to eclipse over 700 career receptions, 8,000 yards and score 75 TDs
- · Has 17 career multi-TD games, which is tied for third all-time alongside Rob Gronkowski, and trails only Antonio Gates (21) and Tony Gonzalez (18)
- 2013 Associated Press, PFWA and Sporting News All-Pro after leading all NFL tight ends with 86 catches, 1,215 yards and 16 TDs
 Led all NFL tight ends in receptions in 2011 (99) and 2013 (86)
- · Led all NFL tight ends with 14.2 yards per catch in 2016 as a member of the Seattle Seahawks
- Is the only tight end in league history to have two seasons with 1,200-plus receiving yards and 10-plus receiving TDs (2011, 2013) and
- is the only TE to register four consecutive seasons with 85-plus catches (2011-14)

 Has four seasons with 10-plus TDs, tied for No. 2 (Antonio Gates) in league annals among TEs behind only Rob Gronkowski (5)
- · Has recorded 67 career TD receptions in the red zone, which ranks No. 1 in the league since 2010; his 22 red zone TDs since 2017 are the most by a TE in that span
- Has posted 18 games with 100-plus receiving yards in his career
 Joins Jared Cook (four teams) and Benjamin Watson (three) as the only TEs in league history to register a 100-yard receiving game with three or more franchises
- Has registered 10-plus catches in a game five times in his career
- Holds career records among tight ends for receptions, receiving yards and receiving TDs for both the Saints (386 catches for 4,752 yards and 51 TDs) and the Seahawks (170 catches for 2,048 yards and 18 TDs)
- Registered 1,310 receiving yards with the Saints in 2011, the second most in NFL history by a TE to that point behind only Gronkowski (1,327 in 2011), and posted 16 TD catches for New Orleans in 2013, No. 2 in a season among TEs behind only Gronkowski (17 in 2011)
- Led the Saints in receptions in four consecutive seasons (2011-14)
- Has played 15+ games in nine of his 10 years in the league, including seven seasons playing all 16 games
 Has been ranked among the NFL's Top 100 players four times (2012, 2014, 2015, 2018)

2020 SEASON (Bears):

- Chicago Bears Walter Payton Man of the Year nominee
- Leads the team with eight receiving touchdowns and is third among all pass catchers with 50 receptions for 456 yards
 Ranks second in the NFC among tight ends with his eight TD catches and is tied for fourth among all tight ends
 Caught four passes for a season-high 69 yards and two touchdowns -- one 5-yarder and the other a 22-yarder -- in the Week 16 win
- at Jacksonville; it marked his 17th career multi-touchdown catch game
- Caught six passes for 60 yards, including two touchdown grabs in the red zone, in the Week 3 win at the Falcons
 Tied his season high with six catches for 55 yards and a score in Week 9 at the Titans
- · Caught three passes for 25 yards, including a two-yard touchdown grab to help spark Chicago's come-from-behind win in Week 1 at Detroit
- · Caught three passes for 33 yards, including a 12-yard, one-handed touchdown catch late in the second quarter in the Week 5 win over
- · Caught five passes for 34 yards in the Week 6 win at the Panthers and another five passes (31 yards) the following week at the Rams
- Hauled in four passes for 23 yards and a touchdown in the Week 14 win over the Texans

2019 SEASON (Packers):

- Played in all 16 regular season games with 10 starts, catching 38 passes for 447 yards (11.8 avg) and three touchdowns
- · Recorded a season-high six catches for 61 yards (10.2 avg) and a touchdown vs. Philadelphia
- Recorded four catches for 65 yards and a touchdown vs. Oakland
- · Played in both playoff games with one start in the divisional round win over the Seahawks where he caught three passes for 49 yards
- Caught four passes for 59 yards, including a long of 42, in the NFC championship game at San Francisco

- · Played in all 16 games with 12 starts and ranked No. 2 on the team with 55 receptions for 636 yards (11.6 avg.) and two TDs
- . Was tied for No. 2 on the team in receptions of 20-plus yards with seven
- Among TEs, ranked No. 9 in the league in receiving yards and receptions and No. 10 in yards per catch
 His 636 receiving yards were the most by a Green Bay TE since Jermichael Finley's 667 yards in 2012
- Led the team with 95 receiving yards on six receptions (15.8 avg.) vs. Minnesota, his best single-game receiving-yardage total since Nov. 7, 2016, when he was with Seattle (103 yards on eight catches vs. Buffalo).
- Registered a season-high 104 yards receiving on five catches (20.8 avg.) vs. San Francisco, his first 100 yard receiving game since Nov. 7, 2016, vs. Buffalo when he was with the Seahawks; posted a 54-yard reception late in the first quarter, the third-longest catch of his career and his longest since a 56-yard TD grab with the Saints at Tampa Bay on Sept. 15, 2013

2017 SEASON (Seahawks):

- Appeared in all 16 games with 10 starts and posted 57 receptions for 520 yards (9.1 avg.) and 10 TDs
- · Led all NFL tight ends in TD catches on his way to earning Pro Bowl honors for the fifth time in his career; all 10 of his TD receptions came in the red zone, the most in the league among all players

 Caught nine TD passes in Weeks 5-13, the most in the league over that span

 Registered a season-high seven cathes for a season-best 72 yards (10.3 avg.) at Tennessee

 Hauled in three passes for 51 yards (17.0 avg.) and a TD at the Giants

- · Matched his season high with seven catches for 58 yards (8.3 avg.) and a TD vs. the Falcons





2016 SEASON (Seahawks):

- · Played in all 16 games and set Seattle single-season franchise records for receptions (65) and receiving yards (923) by a tight end
- Ranked No. 1 among NFL tight ends in yards per catch (career-high 14.2 average) and No. 3 in receiving yards
- Recorded three 100-yard receiving games, which tied for No. 2 in the NFL among TEs
 Was selected to his fourth career Pro Bowl
- Also started both playoff games, hauling in six passes for 59 yards (9.8 avg.) and a TD
- · Caught six passes for 100 yards (16.7 avg.) vs. San Francisco, including an 18-yard TD grab in the second quarter
- Eclipsed the 100-yard receiving mark for the second straight game at the lets, hauling in six passes for a season-high 113 yards
 Posted a season-high eight receptions for 103 yards (12.9 avg.) and two TDs at the Bills, becoming the first TE in team history to register eight-plus catches, 100-plus receiving yards and two TD catches in a game

2015 SEASON (Seahawks):

- Started all 11 games he appeared in; saw his first season in Seattle cut short when he was placed on IR (knee) on Nov. 30
- Caught 48 passes for 605 yards (12.6 avg.) and two TDs; ranked No. 6 in the league among TEs in receiving yards through Week 12
 Caught six passes for 51 yards (8.5 avg.) and a TD in his Seattle debut at St. Louis

- Hauled in seven passes for 83 yards (11.9 avg.) vs. Chicago, highlighted by a 30-yard TD catch in the third quarter
 Tied a single-game franchise record (Charle Young, Oct. 9, 1983) among TEs with 140 receiving yards on a season-best eight catches (17.5 avg.) vs. Carolina, the third-best yardage output of his career

2014 SEASON (Saints):

- Appeared in all 16 games with 13 starts for the Saints and caught 85 passes for 889 yards (10.5 avg.) and 10 TDs on his way to earning Pro Bowl honors for the third time in his career

 • Became the first TE in league history to register four consecutive seasons with 85-plus receptions
- Ranked No. 2 in the league among TEs in receptions, No. 4 in TD catches and No. 5 in receiving yards
 Had two games with 10-plus catches, tied for No. 1 in the NFL among tight ends
- . Matched his career high with 10 receptions for 118 yards (11.8 avg.) and two TDs at Cleveland, with nine of his catches picking up first downs, a career best
- . Tied his career high with 10 catches for 76 yards (7.6 avg.) and two TDs vs. SF, becoming the first TE in league history to post two games with 10-plus receptions/two TD catches in a season
- Registered his third game on the season with two TD catches as part of a six-catch, 47-yard effort (7.8 avg.) vs. Baltimore

2013 SEASON (Saints):

- Played in all 16 games with 12 starts and posted a team-high 86 receptions for 1,215 yards (14.1 avg.) and a career-high 16 TDs
- Led the league in TD catches and ranked No. 1 among TEs in receptions and receiving yards; his TD total was the second most in NFL history by a TE behind only Gronkowski's 17 in 2011
- · Posted a career-high five games with two TD catches
- Tied the franchise single-season record with six 100-yard receiving games, which was also tied for No. 1 at the time among TEs in
- . Was named first-team All-Pro by AP and was selected to his second career Pro Bowl
- · Was named the NFC Offensive Player of the Month for September, becoming the first TE in NFL history to earn the honor
- During a four-game stretch (Weeks 2-5), totaled 548 receiving yards, which was the most by a TE over a four-game span in a single season in league history to that point
- Played in both playoff contests with one start and caught four passes for 52 yards (13.0 avg.)

- Appeared in 15 games with nine starts and posted a team-high 85 catches for 982 yards (11.6 avg.) and nine TDs
- Was tied for No. 2 in the NFL among TEs in TD catches, ranked No. 2 in receiving yards and ranked No. 3 in receptions
- Posted four receptions for 16 yards (4.0 avg.) and a TD vs. Kansas City, giving him a TD catch in six consecutive games dating back to 2011; that stretch set a franchise record for the most consecutive games with a TD catch and tied the second-longest streak among TEs since the 1970 AFL-NFL merger
- Led the team with a season-high 146 yards and two TDs on seven receptions (20.9 avg.) vs. the Falcons, with all seven catches picking up first downs
- · Registered a team-high nine receptions for 115 yards (12.8 avg.) and a TD vs. Carolina

2011 SEASON (Saints):

- Played in all 16 games with 11 starts and posted a career-high 99 receptions for a career-best 1,310 yards (13.2 avg.) and 11 TDs
- The 99 catches were the most in a season in franchise history to that point, and his receiving-yardage total was the second most in NFL history by a tight end
- · Was selected to his first career Pro Bowl and earned second-team AP All-Pro recognition
- · Team winner of the Ed Block Courage Award
- Started both postseason contests, posting 12 receptions for 158 yards (13.2 avg.) and a team-high three TDs
 Hauled in four passes for 100 yards (25.0 avg.) and a TD vs. Houston
- Posted a career-high 10 receptions for 132 yards and a TD at lacksonville, highlighted by a career-long 59-yard catch
- Led the team with eight catches for 129 yards (16.1 avg.) at Carolina
 Tied an NFL record for TEs by posting his fourth straight 100-yard receiving effort, recording 124 yards on seven catches at TB
- Caught six passes for 54 yards and two TDs vs. the Colts as the Saints set a single-game franchise record for points in the 62-7 win
- In his postseason debut vs. Detroit, caught seven passes for 55 yards and a TD, setting a club playoff record for receptions

2010 SEASON (Saints):

- · Appeared in 15 games with five starts as a rookie, posting 31 receptions for 356 yards (11.5 avg.) and five TDs
- Caught four of his TDs in a three-week span (Weeks 15-17)
- · Made his first career start at Arizona (Oct. 10) as the Saints opened up with two TEs
- Posted his first NFL catch at Tampa Bay (Oct. 17), an 11-yard grab from Brees in the second quarter

TRANSACTIONS

- 03/18/2020: Signed by the Bears/UFA (two-year contract through 2021)
- 03/12/2020: Released by the Packers
- 03/16/2018: Signed by the Packers/UFA (three-year contract through 2020)
- o 3/10/2015: Traded to the Seahaws (for C May Value year contract through 2020)

 o 3/10/2015: Traded to the Seahaws (for C May Value year) Ist-round pick)

 o 3/15/2014: Re-signed by the Saints (four-year contract through 2017)
- 03/03/2014: Designated franchise player
- . 07/28/2010: Signed by the Saints/draft choice (four-year contract)

- · Played football for one season at Miami (Fla.) and four seasons of basketball; was a two-time Atlantic Coast Conference All-Academic selection
- · Earned a business degree with a double major in marketing and management
- Senior season (2009). Appeared in 13 games with one start in his lone season of football with the Hurricanes; caught 17 passes for 213 yards (12.5 avg.) and ranked No. 2 on the team with five TD catches
- 2005-09: Lettered four times in basketball for the Hurricanes, appearing in 120 games with 40 starts and averaging 4.2 points per



game and 4.2 rebounds per game
Ranked No. 8 in school history at the end of his career with 104 blocked shots and No. 2 on the team as a senior with an average of 5.9 rebounds per game

PERSONAL:

- Earned his pilot's license in 2011; has earned several ratings and flies aerobatics, seaplanes and helicopters
- Attended Charis Preparatory Academy in Wilson, N.C., where he played basketball, football, baseball and tennis
 Earned honorable mention All-American recognition from Street and Smith in addition to earning all-state and all-conference honors
- As a senior, averaged 20.7 points, 13.8 rebounds and 4.6 blocks per game; averaged 18.2 points and 15.1 rebounds per game as a junior

REGULAR SEASON COMPARISON: RECEIVING - NEW ORLEANS SAINTS

DATE OPP	W/L GP/GS	REC	YDS.	AVG.	TD	LG	TGTS	YAC
10/30/16 SEA @ NO	L S	3	34	11.3	0	15	5	7
11/1/20 CHI vs. NO	L S	2	13	6.5	0	11	7	0
TOTALS	0/2 2/2	5	47	9.4	0	15	12	7

		JIM	MY GRA	HAM'S NF	L REGULAF	R SEASON	RUSHING	/RECEI	/ING STAT	ristics			
			·		REC	EIVING		·		RUS	HING		
DATE	TEAM	GP	GS	NO.	YDS.	AVG.	LG	TD	NO.	YDS.	AVG.	LG	TD
2010	Saints	15	5	31	356	11.5	52	5	1	3	3.0	3	0
2011	Saints	16	11	99	1,310	13.2	59	11	0	0	0.0	0	0
2012	Saints	15	9	85	982	11.6	46	9	0	0	0.0	0	0
2013	Saints	16	12	86	1,215	14.1	56t	16	0	0	0.0	0	0
2014	Saints	16	13	85	889	10.5	29	10	0	0	0.0	0	0
2015	Seahawks	11	11	48	605	12.6	45	2	0	0	0.0	0	0
2016	Seahawks	16	15	65	923	14.2	42	6	1	0	0.0	0	0
2017	Seahawks	16	13	57	520	9.1	33	10	0	0	0.0	0	0
2018	Packers	16	12	55	636	11.6	54	2	0	0	0.0	0	0
2019	Packers	16	10	38	447	11.8	48	3	0	0	0.0	0	0
2020	Bears	16	15	50	456	9.1	30	8	0	0	0.0	0	0
NFL TO	DTALS	169	126	699	8,339	11.9	59	82	2	3	1.5	3	0

		JI	MMY GF	RAHAM'S	NFL POSTS	EASON RI	JSHING/	RECEIVI	NG STATIS	TICS			
					REC	EIVING				RUS	SHING		
DATE	TEAM	GP	GS	NO.	YDS.	AVG.	LG	TD	NO.	YDS.	AVG.	LG	TD
2010	Saints	0	0	0	0	0.0	0	0	0	0	0.0	0	0
2011	Saints	2	2	12	158	13.2	66t	3	0	0	0.0	0	0
2013	Saints	2	1	4	52	13.0	21	o	0	0	0.0	0	0
2016	Seahawks	2	2	6	59	9.8	14	1	0	0	0.0	0	0
2019	Packers	2	1	7	108	15.4	42	О	0	0	0.0	0	0
NFL TO	OTALS	8	6	29	377	13.0	66t	4	0	0	0.0	0	0

SINGLE-GAME HIGHS: RUSHING/RECEIVING

Rush Attempts	1 vs. Los Angeles Rams, Dec 15, 2016	Longest Receptions	59 at Jacksonville Jaguars, Oct 02, 2011
	1 more at 1.	Receiving TDs	2 at Jacksonville Jaguars, Dec 27, 2020
Rushing Yards	3 vs. Carolina Panthers, Oct 03, 2010		16 more at 2.
Longest Runs	3 vs. Carolina Panthers, Oct 03, 2010	All-purpose yards	179 at Tampa Bay Buccaneers, Sep 15, 2013
Receptions	10 vs. San Francisco 49ers, Nov 09, 20144 more at 10.	Most TDs	2 at Jacksonville Jaguars, Dec 27, 2020 16 more at 2.
Deceiving Vards	179 at Tampa Ray Ruccaneers Sen 15, 2013		

SINGLE-GAME HIGHS - POSTSEASON: RUSHING/RECEIVING

Receptions	7 vs. Detroit Lions, Jan 07, 2012	All-purpose yards	103 at San Francisco 49ers, Jan 14, 2012
Receiving Yards	103 at San Francisco 49ers, Jan 14, 2012	Miscellaneous Tackles	1 at San Francisco 49ers, Jan 19, 2020
Longest Receptions Receiving TDs	66t at San Francisco 49ers, Jan 14, 2012 2 at San Francisco 49ers, Jan 14, 2012	Most TDs	2 at San Francisco 49ers, Jan 14, 2012



100-YARD RECEIVING GAMES (18): REGULAR SEASON

DATE	TEAM	NO.	YDS.	AVG.	LG	TD
09/25/11	TEXANS	4	100	25.0	32	1
10/02/11	at Jaguars	10	132	13.2	59	1
10/09/11	at Panthers	8	129	16.1	30	0
10/16/11	at Buccaneers	7	124	17.7	43	0
11/11/12	FALCONS	7	146	20.9	46	2
12/30/12	PANTHERS	9	115	12.8	27	1
09/15/13	at Buccaneers	10	179	17.9	56t	1
09/22/13	CARDINALS	9	134	14.9	29	2
09/30/13	DOLPHINS	4	100	25.0	43t	2
10/06/13	at Bears	10	135	13.5	38	0
11/03/13	at Jets	9	116	12.9	51t	2
11/21/13	at Falcons	5	100	20.0	44t	1
09/14/14	at Browns	10	118	11.8	23	2
10/18/15	PANTHERS	8	140	17.5	45	0
09/25/16	49ERS	6	100	16.7	40	1
10/02/16	at Jets	6	113	18.8	27	0
11/07/16	BILLS	8	103	12.9	18t	2
10/15/18	49ERS	5	104	20.8	54	0
		100-YARD RE	CEIVING GAMES (1): PO	OSTSEASON		
DATE	TEAM	NO	VNS	AVC	ıc	TD

DATE	TEAM	NO.	YDS.	AVG.	LG	TD
01/14/12	at 49ers	5	103	20.6	66t	2

2020 GAME-BY-GAME REGULAR SEASON STATISTICS (BEARS)

			2020	UAME-DT	-UAME RE	UULAR .	JEAJUN	IJIAIIJI	IC3 (BEAI	K3)				
				REC	EIVING				RU!	SHING				
DATE	OPPONENT	P/S	NO.	YDS.	AVG.	LG	TD	NO.	YDS.	AVG.	LG	TD	W/L	SCORE
09/13	at Lions	S	3	25	8.3	16	1	0	0	0.0	0	0	W	27-23
09/20	Giants	S	1	18	18.0	18	0	0	0	0.0	0	o	W	17-13
09/27	at Falcons	S	6	60	10.0	29	2	0	0	0.0	0	О	W	30-26
10/04	Colts	S	4	33	8.3	11	0	0	0	0.0	0	o	L	11-19
10/08	Buccaneers	S	3	33	11.0	13	1	0	0	0.0	0	o	W	20-19
10/18	at Panthers	S	5	34	6.8	10	0	0	0	0.0	0	0	W	23-16
10/26	at Rams	S	5	31	6.2	14	0	0	0	0.0	0	o	L	10-24
11/01	Saints	S	2	13	6.5	11	0	0	0	0.0	0	О	L	23-26+
11/08	at Titans	S	6	55	9.2	24	1	0	0	0.0	0	o	L	17-24
11/16	Vikings	S	0	0	0.0	0	0	0	0	0.0	0	0	L	13-19
11/29	at Packers	S	3	32	10.7	16	0	0	0	0.0	0	0	L	25-41
12/06	Lions	P	0	0	0.0	0	0	0	0	0.0	0	o	L	30-34
12/13	Texans	S	4	23	5.8	12	1	0	0	0.0	0	О	W	36-7
12/20	at Vikings	S	2	25	12.5	16	0	0	0	0.0	0	o	W	33-27
12/27	at Jaguars	S	4	69	17.3	30	2	0	0	0.0	0	o	W	41-17
01/03	Packers	S	2	5	2.5	3	0	0	0	0.0	0	О	L	16-35
2020 T	OTALS	16-15	50	456	9.1	30	8	0	0	0.0	0	0	8-8	
0														

^{+ -} Overtime







Ht: 6-5 **DOB:** 1/30/96 (24) Bears Season: R Acquired: D7a-20 Wt: 315 College: Colorado NFL Season: R

OFFENSIVE LINEMAN

PRO CAREER:

- Rookie offensive lineman in his first year in the NFL
- . Selected in the seventh round of the 2020 NFL Draft (226th overall) by the Bears

- · Made his first career start at LG in Week 9 at the Titans; has played in nine games overall, primarily on special teams
- Inactive for Weeks 1-7

TRANSACTIONS

• 04/25/2020: Drafted by the Bears (four-year contract through 2023)

COLLEGE:

- In 2019 at Colorado, Hambright started all 11 games with 68 knockdown blocks, 12 touchdown blocks and 13 perfect plays on passing touchdowns
- · Against Stanford, he was named the Pac-12 Offensive Lineman of the Week, one of three times he was nominated with the others coming against Nebraska and Washington
- In 2018 at Oklahoma State, he started the first five games of the season before suffering an injury that kept him out until the Liberty
- The Cowboys were 5-1 in the six games Hambright played an 2-5 in the seven games he missed
- In those six games, Oklahoma State averaged 43.3 points per game while gaining 537.8 yards per game of total offense, including 317.2 passing and 220.7 rushing yards per game
- · Redshirted the 2017 season
- · At Garden City CC, was part of the 11-0 NJCAA National Championship team in 2016 as a sophomore, improving from a 3-8 record his freshman season in 2015
- · Garden City featured a rushing attack that averaged 194.8 yards per game while averaging 349.7 total yards per game that season, number that jumped to 206.0 rushing yards and 367.0 total yards of offense during a 7-0 run through the Jayhawk Conference in
- · Rivals named him the No. 34 JUCO player in the class and Scout tabbed him as the No. 59 prospect

PERSONAL:

- · Graduated from Oklahoma State University and pursued his graduate studies at Colorado
- Lettered three seasons at Belleville High School under coaches Matt Davenport and Marcus Hosman
- · As a senior, he played on the offensive and defensive line
- His junior season in 2013, Belleville averaged 205.6 rushing yards per game
- . Led the team that season in pancake blocks and also saw action in nine games on defense Also played basketball at Hamilton, helping the team to a 14-7 record as a senior including a 6-2 mark in league play

			ARLI	NGTON HAMBRIGHT'S NFL REGULAR SEASON STATISTICS
DATE	TEAM	GP	GS	
2020	Bears	9	1	
NFL TO	TALS	9	1	



DATE	OPPONENT	P/S		W/L	SCORE
09/13	at Lions		ON INACTIVE LIST	W	27-23
09/20	Giants		ON INACTIVE LIST	W	17-13
09/27	at Falcons		ON INACTIVE LIST	W	30-26
10/04	Colts		ON INACTIVE LIST	L	11-19
10/08	Buccaneers		ON INACTIVE LIST	W	20-19
10/18	at Panthers		ON INACTIVE LIST	w	23-16
10/26	at Rams		ON INACTIVE LIST	L	10-24
11/01	Saints	Р		L	23-26+
11/08	at Titans	S		L	17-24
11/16	Vikings	Р		L	13-19
11/29	at Packers	Р		L	25-41
12/06	Lions	P		L	30-34
12/13	Texans	Р		W	36-7
12/20	at Vikings	Р		w	33-27
12/27	at Jaguars	P		w	41-17
01/03	Packers	Р		L	16-35
2020 T	OTALS	9-1		8-8	

^{+ -} Overtime







Ht: 6-7 **DOB:** 7/29/91(29) Bears Season: 1 Acquired: UFA-20 (CLE) Wt: 258 College: UW-Milwaukee NFL Season: 7

TIGHT END

PRO CAREER:

- Came to Chicago following stops with the Cleveland Browns (2019) and Kansas City Chiefs (2014-18)
- A seven-year veteran, Harris' career numbers include 100 games played (44 starts), 79 catches for 799 yards (10.1 avg) and nine touchdowns

2020 SEASON (Bears):

- · Caught three passes for 15 yards in the Week 3 win at the Falcons
- Caught two passes for 15 yards in Week 7 at the Rams
- . Made his first start of the season in the Week 2 win over the Giants
- · Inactive for Week 16 at the Jaguars
- · Forced a fumble on punt coverage that led to a Chicago field goal in Week 17 vs. the Packers

2019 SEASON (Browns):

- Appeared in 15 games with six starts with the Browns
- Recorded 15 catches for 149 yards (9.9. avg.) and three touchdowns
- Caught at least one pass in 10 of 15 games
- · Hauled in a 21-yard touchdown pass at New England
- Also caught touchdown passes at home against the Rams and Ravens

2018 SEASON (Chiefs):

- Started four of 11 games, posting 12 receptions for 164 yards and three touchdowns
- · Started one of two postseason games
- Caught two passes for a season-high 59 yards at Denver
- Registered season highs with three receptions in back-to-back games at Oakland and versus Baltimore

- Played all 16 games with seven starts, adding career highs in receptions (18) and receiving yards (224) with one touchdown
- Recorded postseason career highs with two catches for 22 yards in the playoffs
- · Caught his lone touchdown pass of the season at New England
- Notched a season-high four receptions at Miami
- Caught three passes for a season-high 73 yards at Denver

2016 SEASON (Chiefs):

- · Appeared in every game with 11 starts
- · Caught 17 passes for 123 yards and a score
- · Played in one postseason contest
- Recovered a fumble on special teams and returned it 27 yards for a touchdown at the Jets
- Posted seasons highs with six receptions for 37 yards and a touchdown vs. Denver

2015 SEASON (Chiefs):

- · Played in all 16 regular season games for the first time in his career with nine starts
- Caught seven passes for 74 yards and a touchdown
- Made his postseason debut in two games, along with one start, and added a 10-yard reception

2014 SEASON (Chiefs):

- Saw action in eight games with three starts
- · Tallied three receptions for 20 yards
- · Finished the season on the injured reserve list with an ankle injury
- Made NFL debut at Denver where he caught his first career pass for 10 yards

Spent the majority of the season on the Chiefs' practice squad

- 02/20/2020: Signed by Chicago/UFA (one-year contract through 2020)
- 02/17/2020: Released by Cleveland
- 03/14/2019: Signed by Cleveland/UFA (two-year contract through 2020)
- 03/11/2015: Re-signed by Kansas City/EFA
 01/06/2014: Signed to Chiefs active roster
- 09/01/2013: Signed to Chiefs practice squad
- 08/31/2013: Released by Chiefs
- 05/01/2013: Signed by Chiefs/UDFA

- · Played basketball for UW-Milwaukee, serving as the team's power forward
- Originally signed on to play football at Arkansas State after high school but then decided to pursue his basketball career
- As a senior, he led the team in rebounding and finished ninth in the league in field goal percentage

· Attended Jacksonville (Ark.) High School where he was an all-state football and basketball player

CHICAGO BEARS



• Won a state title in basketball

REGULAR SEASON COMPARISON: RECEIVING/RUSHING - NEW ORLEANS SAINTS

					REC	EIVING					RU:	SHING		
DATE OPP	W/L	GP/GS	NO.	YDS.	AVG.	LG	TD	TGTS	YAC	NO.	YDS.	AVG.	LG	TD
10/23/16 KC vs. NO	W	Р	1	10	10.0	10	0	3	4	0	0	0	0	0
TOTALS	1/0	1/0	1	10	10.0	10	0	3	4	0	0	0	0	0

		DEME	TRIUS	HARRIS' N	IFL REGUL	AR SEASO	N RUSHI	NG/REC	EIVING ST	ATISTICS						
		DEMETRIUS HARRIS' NFL REGULAR SEASON RUSHING/RECEIVING STATISTICS RUSHING RUSHING RUSH														
DATE	TEAM	GP	GS	NO.	YDS.	RECEIVING RUSHING S. AVG. LG TD NO. YDS. AVG. LG										
2013	Chiefs	0	0	0	0	0.0	0	0	0	0	0.0	0	0			
2014	Chiefs	8	3	3	20	6.7	10	0	0	0	0.0	0	0			
2015	Chiefs	16	9	7	74	10.6	25	1	0	0	0.0	0	0			
2016	Chiefs	16	11	17	123	7.2	13	1	0	0	0.0	0	0			
2017	Chiefs	16	7	18	224	12.4	51	1	0	0	0.0	0	0			
2018	Chiefs	15	3	12	164	13.7	35	3	0	0	0.0	0	0			
2019	Browns	15	6	15	149	9.9	23	3	0	0	0.0	0	0			
2020	Bears	15	5	7	45	6.4	9	0	0	0	0.0	0	0			
NFL TO	TALS	101	44	79	799	10.1	51	9	0	0	0.0	0	0			

		DE	METRIU	S HARRIS	'NFL POS	TSEASON I	RUSHING	/RECEI	VING STAT	ISTICS			
					REC	EIVING				RU!	SHING		
DATE	TEAM	GP	GS	NO.	YDS.	AVG.	LG	TD	NO.	YDS.	AVG.	LG	TD
2015	Chiefs	2	1	1	10	10.0	10	0	0	0	0.0	0	0
2016	Chiefs	1	О	0	0	0.0	0	0	0	0	0.0	0	0
2017	Chiefs	1	0	2	22	11.0	13	0	0	0	0.0	0	0
2018	Chiefs	2	1	1	2	2.0	2	0	0	0	0.0	0	0
NFL TO	DTALS	6	2	4	34	8.5	13	0	0	0	0.0	0	0

SINGLE-GAME HIGHS: RUSHING/RECEIVING

Receptions	6 vs. Denver Broncos, Dec 25, 2016	Kickoff Return Yards	19 vs. New Orleans Saints, Oct 23, 2016
Receiving Yards	73 at Denver Broncos, Dec 31, 2017	Longest Kickoff Return	19 vs. New Orleans Saints, Oct 23, 2016
Longest Receptions	51 at Denver Broncos, Dec 31, 2017	Special Teams Tackles	1 vs. Green Bay Packers, Jan 03, 2021
Receiving TDs	1 vs. Baltimore Ravens, Dec 22, 2019		14 more at 1.
	8 more at 1.	Miscellaneous Tackles	1 vs. Green Bay Packers, Jan 03, 2021
All-purpose yards	73 at Denver Broncos, Dec 31, 2017		2 more at 1.
Kickoff Returns	1 at Green Bay Packers, Nov 29, 2020 3 more at 1.	Most TDs	1 vs. Baltimore Ravens, Dec 22, 2019 9 more at 1.

SINGLE-GAME HIGHS - POSTSEASON: RUSHING/RECEIVING

Receptions	2 vs. Tennessee Titans, Jan 06, 2018	Kickoff Returns	1 vs. New England Patriots, Jan 20, 2019
Receiving Yards	22 vs. Tennessee Titans, Jan 06, 2018		1 more at 1.
Longest Receptions	13 vs. Tennessee Titans, Jan 06, 2018	Kickoff Return Yards	25 vs. Pittsburgh Steelers, Jan 15, 2017
All-purpose yards	25 vs. Pittsburgh Steelers, Jan 15, 2017	Longest Kickoff Return	25 vs. Pittsburgh Steelers, Jan 15, 2017
		Special Teams Tackles	1 at New England Patriots, Jan 16, 2016



				REC	EIVING				RU:	SHING				
DATE	OPPONENT	P/S	NO.	YDS.	AVG.	LG	TD	NO.	YDS.	AVG.	LG	TD	W/L	SCORE
09/13	at Lions	Р	0	0	0.0	0	0	0	0	0.0	0	0	W	27-23
09/20	Giants	S	0	0	0.0	0	0	0	0	0.0	0	0	W	17-13
09/27	at Falcons	S	3	15	5.0	8	0	0	0	0.0	0	0	W	30-26
10/04	Colts	S	1	6	6.0	6	0	0	0	0.0	0	О	L	11-19
10/08	Buccaneers	Р	1	9	9.0	9	0	0	0	0.0	0	0	W	20-19
10/18	at Panthers	S	0	0	0.0	0	0	0	0	0.0	0	О	W	23-16
10/26	at Rams	S	2	15	7.5	9	0	0	0	0.0	0	0	L	10-24
11/01	Saints	Р	0	0	0.0	0	0	0	0	0.0	0	0	L	23-26+
11/08	at Titans	Р	0	0	0.0	0	0	0	0	0.0	0	О	L	17-24
11/16	Vikings	Р	0	0	0.0	0	0	0	0	0.0	0	0	L	13-19
11/29	at Packers	Р	0	0	0.0	0	0	0	0	0.0	0	О	L	25-41
12/06	Lions	Р	0	0	0.0	0	0	0	0	0.0	0	0	L	30-34
12/13	Texans	Р	0	0	0.0	0	0	0	0	0.0	0	0	W	36-7
12/20	at Vikings	Р	0	0	0.0	0	0	0	0	0.0	0	0	W	33-27
12/27	at Jaguars					ON	INACTI	VE LIST					W	41-17
01/03	Packers	Р	0	0	0.0	0	0	0	0	0.0	0	О	L	16-35
2020 T	OTALS	15-5	7	45	6.4	9	0	0	0	0.0	0	0	8-8	

^{+ -} Overtime







Ht: 6-4 **DOB:** 11/16/89 (31) Bears Season: 5 Acquired: UFA-16 (NE) Wt: 347 College: Regina NFL Season: 9

Q

DEFENSIVE TACKLE

PRO CAREER:

- . In his fifth season with the Bears and ninth overall in 2020
- · Earned his first career Pro Bowl selection in 2018
- Has started 101 of 129 games with 37.0 sacks, 68 TFLs, six forced fumbles and six fumble recoveries with the Saints (2012-15), Patriots (2015) and Bears (2016-20)

- 2019: Ranked No. 39 on NFL's Top 100 list
- 2018: Named to the Pro Bowl (DT)
- · 2016: Named Week 13 NFC Defensive Player of the Week

2020 SEASON (Bears

- Has a team-high 21 QBHs on the season; has 3.5 sacks for minus-23.5 yards
- · Recorded 1.5 sacks in the Week 3 win at the Falcons, where he also had a career-high 5 QBHs; added 3 QBHs in the Week 15 win at Minnesota
- Recorded 1.0 sack for minus-9 vards in the Week 1 win at Detroit: also had four tackles in that game with one OBH
- Had his second sack of the season in the Week 2 win over the Giants to go along with three tackles
- . Season-high six tackles in Week 4 vs. the Colts, including one TFL and two QBH
- · Recovered a fumble and also added a TFL in the Week 6 win at the Panthers · Inactive for Week 12 at Green Bay with a hamstring injury

2019 SEASON (Bears):

- Started five games in which he played, recording 10 tackles, 1.0 sack, one fumble recovery and one TFL
- Placed on Injured Reserve on 10/15
- Activated from Injured Reserve on 12/14 and recorded four tackles and two QBH in Week 15 at GB

- Name to his first Pro Bowl after starting 16 games and recording 55 tackles, 7.5 sacks, 12 tackles for loss, five pass breakups and three forced fumbles
- · Recorded a career-high five tackles for loss vs. MIN (11/18)
- Scored on a one-yard touchdown run at NYG (12/2)
- Led team in tackles for loss and was second on the team in sacks
- Recorded four tackles and one tackle for loss in Wild Card playoff game vs. PHI (1/6/19)

2017 SEASON (Bears):

- Started all 16 games, recording 54 tackles, 15 TFLs, 2 fumble recoveries and a career-high 8.5 sacks for a loss of 57 yards
- Recorded 20 QBHs, the most by a Chicago Bear in single-season since the stat was tracked in 2006

- Started all 16 games at DE, setting a career-high in tackles (71), sacks (7), pass breakups (3) and forced fumbles (2), 5 TFLs and recovered 1 fumble
- · Only defensive player to start every game

2015 SEASON (Saints/Patriots):

- . Appeared in 16 games, making 3 starts with the Patriots and Saints
- Posted 23 tackles, 3 sacks, 5 TFLs and 1 FR
 All 3 starts came with New Orleans, where he collected 2 assisted tackles
- In 13 games with New England, notched 21 tackles, 3 sacks, 5 TFLs and 1 FR
 Saw action in 2 playoff games, posting 3 tackles and 1 TFL

2014 SEASON (Saints):

- Started 14-of-15 games, posting 41 tackles, 2 sacks and 7 TFLs
- · Placed on Injured Reserve prior the season finale

2013 SEASON (Saints):

- . Started 16-of-16 games for the first time in his career
- Posted then career-highs in tackles (56), sacks (4.5) and TFLs (8)
- . Fifty-six (56) tackles were the most among the Saints defensive front
- Started both of the Saints' postseason contests, notching 7 tackles and 0.5 sacks

2012 SEASON (Saints):

Appeared in 14 games with the Saints as a rookie, tallying 20 tackles, 1 pass breakup, 2 TFLs and 1 forced fumble

TRANSACTIONS

- 09/09/2017: Re-signed with the Bears (four-year extension thorugh 2021)
- 03/13/2016: Signed/UFA with the Bears (two-year contract through 2017)
- 10/01/2015: Traded to New England Patriots
- 06/28/2012: Signed/draft choice with the Saints (four-year contract through 2015)

- Started all 16 games from 2010-11 at Regina in Canada, recording 76 tackles, 8 sacks, 4 forced fumbles and 13 TFLs
 Attended LSU in 2009 but did not play
 At Sacramento City College from 2007-08, where he was an All-American as a sophomore, posted 65 tackles in 17 games

A native of Sacramento, Calif., Hicks was born in Elk Grove and attended Del Campo High School in Fair Oaks

REGULAR SEASON COMPARISON: DEFENSIVE - NEW ORLEANS SAINTS

			1	ACKLES								I	MISC	
DATE OPP	W/L	GP/GS	TOT	SOLO	ASST	SACK	YDS.	INT	TFL	PD	QBH	TD	FF	FR
10/29/17 CHI @ NO	L	S	2	2	0	1.0	8	0	1	0	2	0	0	0
11/1/20 CHI vs. NO	L	S	3	2	1	0.0	0	0	0	0	1	0	0	0
TOTALS	0/2	2/2	5	4	1	1.0	8	0	1	0	3	0	0	0

Name																										
							TA	CKLE	S			IN.	TERC	EPT	ION	S	0.	FU	ИΒ		:	ST		7	MIS	C
DATE	TEAM	GP	GS	TK	S	Α	TFL	YDS	SK	YDS	QBH	NO	YDS	LG	TD	PD	FF	FR	YDS	ΤK	S	ΑI	FF I	FR	S	Α
2012	Saints	14	0	20	10	10	2	0	0.0	0.0	4	0	0	0	0	1	1	0	0	0	0	0	0	0	0	0
2013	Saints	16	16	56	29	27	8	32	4.5	27.5	5	0	0	0	0	0	0	0	0	0	0	0	0	0	0	0
2014	Saints	15	14	41	27	14	7	25	2.0	16.0	7	0	0	0	0	0	0	0	0	0	o	0	0	0	0	0
2015	Saints	3	3	2	0	2	0	0	0.0	0.0	0	0	0	0	0	0	0	0	0	0	0	0	0	0	0	0
					٧	Vent	fron	n Nev	v Orle	ans to	New	Engl	and.													
2015	Patriots	13	0	21	9	12	5	13	3.0	12.0	7	0	0	0	0	0	0	1	0	0	0	0	0	0	0	0
2015	TOTAL	16	3	23	9	14	5	13	3.0	12.0	7	0	0	0	0	0	0	1	0	0	0	0	0	0	0	0
2016	Bears	16	16	54	36	18	11	54	7.0	49.0	17	0	0	0	0	2	2	1	0	0	0	0	0	0	0	0
2017	Bears	16	16	54	39	15	15	67	8.5	57.0	20	0	0	0	0	0	0	2	0	0	o	0	0	0	0	0
2018	Bears	16	16	55	41	14	12	48	7.5	65.5	16	0	0	0	0	5	3	0	0	0	o	0	0	0	0	0
2019	Bears	5	5	10	10	0	1	8	1.0	8.0	5	0	0	0	0	0	0	1	0	0	0	0	0	0	0	0
2020	Bears	15	15	49	31	18	7	26	3.5	23.5	21	0	0	0	0	1	o	1	4	0	o	0	0	0	0	0
NFL TO	TALS	129	101	362	232	130	68	273	37.0	258.5	102	0	0	0	0	9	6	6	4	0	0	0	0	0	0	0

			ı	AKI	ЕМ	Н	CKS'	NFL F	POST	SEAS	ON D	EFEN	ISIVE	STA	TIS	TICS										
							T.	ACKL	ES			IN	TERC	EPT	ION	s	0	. FUI	ΜВ			ST			MI	SC
DATE	TEAM	GP	GS	ΤK	S	Α	TFL	YDS	SK	YDS	QBH	NO	YDS	LG	TD	PD	FF	FR	YDS	ΤK	S	Α	FF	FR	S	Α
2013	Saints	2	2	7	3	4	0	0	0.5	4.0	1	0	0	0	0	0	0	0	0	0	0	0	0	0	0	0
2015	Patriots	2	0	3	1	2	1	1	0.0	0.0	0	0	0	0	0	0	0	0	0	0	0	0	0	0	0	0
2018	Bears	1	1	4	3	1	1	1	0.0	0.0	1	0	0	0	0	0	0	0	О	0	О	0	0	0	0	0
NFL TO	DTALS	5	3	14	7	7	2	2	0.5	4.0	2	0	0	0	0	0	0	0	0	0	0	0	0	0	0	0

SINGLE-GAME HIGHS: DEFENSIVE

Total Tackles	10 vs. San Francisco 49ers, Dec 04, 2016	Forced Fumbles	1 at Miami Dolphins, Oct 14, 2018
Sacks	2.0 vs. Minnesota Vikings, Oct 09, 2017		5 more at 1.
	4 more at 2.0.	Fumble Recoveries	1 at Carolina Panthers, Oct 18, 2020

Passes Defensed	3 at San Francisco 49ers, Dec 23, 2018	5 more at 1.

rasses Deleliseu	3 at 3aii Fiaiiciscu 43eis, Dec 23, 2010		Illuie at I.
		Tackles For Loss	5 vs. Minnesota Vikings, Nov 18, 2018

SINGLE-GAME HIGHS - POSTSEASON: DEFENSIVE

Total Tackles 4 vs. Philadelphia Eagles, Jan 06, 2019 Tackles For Loss 1 vs. Philadelphia Eagles, Jan 06, 2019
--

...1 more at 4. ...1 more at 1.

Sacks 0.5 at Philadelphia Eagles, Jan 04, 2014



				21	J2U GA	ME-B	Y-GAI	ME KE	:601	AK 5	EASI	JN :	SIA	115	IILS	(BE	AK)							
					T.	ACKL	ES			INT	ERCE	PT	ON	s	0.	FUM	В		ST		- þ	MIS	c		
DATE	OPPONENT	P/S	ΤK	S	A SK	YDS	TFL '	YDS (QВН	NO Y	/DS	LG '	TD I	PD	FF	FR Y	DS	TK S	A F	FF	R	S	Α	W/L	SCORE
09/13	at Lions	S	5	4	1 1.0	9.0	1	9	1	0	0	0	0	0	0	0	0	0 0	0	0	0	0	0	W	27-23
09/20	Giants	S	3	2	1 1.0	7.0	2	8	1	0	0	0	0	0	0	0	o	0 0	0	0	0	0	o	W	17-13
09/27	at Falcons	S	4	3	1 1.5	7.5	1	4	5	0	0	0	0	0	0	0	o	0 0	0	0	0	0	О	W	30-26
10/04	Colts	S	6	3	3 0.0	0.0	1	1	2	0	0	0	0	0	0	0	0	0 0	0	0	0	0	0	L	11-19
10/08	Buccaneers	S	3	2	1 0.0	0.0	0	0	0	0	0	0	0	1	0	0	o	0 0	0	0	0	0	o	W	20-19
10/18	at Panthers	S	2	2	0.0	0.0	1	1	1	0	0	0	0	0	0	1	4	0 0	0	0	0	0	0	W	23-16
10/26	at Rams	S	3	1	2 0.0	0.0	1	3	1	0	0	0	0	0	0	0	o	0 0	0	0	0	0	o	L	10-24
11/01	Saints	S	3	2	1 0.0	0.0	0	0	1	0	0	0	0	0	0	0	o	0 0	0	0	0	0	О	L	23-26+
11/08	at Titans	S	6	4	2 0.0	0.0	0	0	1	0	0	0	0	0	0	0	0	0 0	0	0	0	0	0	L	17-24
11/16	Vikings	S	4	3	1 0.0	0.0	0	0	1	0	0	0	0	0	0	0	o	0 0	0	0	О	0	o	L	13-19
11/29	at Packers										INAC	TIV	E										- 1	L	25-41
12/06	Lions	S	2	1	1 0.0	0.0	0	0	0	0	0	0	0	0	0	0	0	0 0	0	0	0	0	0	L	30-34
12/13	Texans	S	4	2	2 0.0	0.0	0	0	2	0	0	0	0	0	0	0	o	0 0	0	0	0	0	О	W	36-7
12/20	at Vikings	S	1	0	1 0.0	0.0	0	0	3	0	0	0	0	0	0	0	0	0 0	0	0	0	0	0	W	33-27
12/27	at Jaguars	S	1	0	1 0.0	0.0	0	0	0	0	0	0	0	o	0	0	o	0 0	0	0	0	0	o	W	41-17
01/03	Packers	S	2	2	0.0	0.0	0	0	2	0	0	0	0	0	0	0	0	0 0	0	0	О	0	o	L	16-35
2020 T	OTALS	15-15	49	31	18 3.5	23.5	7	26	21	0	0	0	0	1	0	1	4	0 0	0	0	0	0	0	8-8	

^{+ -} Overtime









Ht: 6-3 **DOB:** 8/28/93 (27) Bears Season: 2 Acquired: WFA-19 (WAS)

Wt: 259 College: Pittsburgh NFL Season: 5

TIGHT END

PRO CAREER:

· Has played in 31 career games with eight starts; has caught seven passes for 91 yards

- . Started and lined up at fullback in the Week 1 win at Detroit
- Saw action as a reserve and on special teams in every other game this season

2019 SEASON (Bears):

- · Appeared in one game as a reserve for the Washington Redskins before being waived, then claimed by the Bears, inactive for Week 2
- Appeared in 14 games (seven starts) for the Bears, catching seven passes for 91 yards
 Caught a season-high three passes for 56 yards, including a 30-yarder, in the Week 14 win over the Cowboys

- KEY TRANSACTIONS:
 09/11/2019: Acquired from waivers from Redskins
 - 09/10/2019: Cut by Redskins
 - 09/07/2019: Promoted to active roster from the practice squad
 - 09/01/2019: Signed to Redskins practice squad
 - 08/31/2019: Cut by Redskins
 - 12/29/2018: Promoted to active roster from the practice squad • 09/05/2018: Signed to Redskins practice squad
 - 09/01/2018: Cut by Redskins

 - 08/11/2018: Signed by Redskins
 10/10/2017: Released from Browns practice squad
 - 09/03/2017: Signed to Browns practice squad
 - 09/02/2017: Cut by Browns
 - 01/02/2017: Signed by Browns • 12/20/2016: Signed to Browns practice squad
 - 09/03/2016: Cut by Browns
 - 05/05/2016: Signed by Browns

		J	.P. HOLT	Z'S NFL F	REGULAR S	EASON RU	ISHING/	RECEIVII	NG STATIS	TICS			
					REC	EIVING				RU!	SHING		
DATE	TEAM	GP	GS	NO.	YDS.	AVG.	LG	TD	NO.	YDS.	AVG.	LG	TD
2017	Browns	0	0	0	0	0.0	0	0	0	0	0.0	0	0
2018	Washington	0	О	0	0	0.0	0	0	0	0	0.0	0	0
2019	Washington	1	О	0	0	0.0	0	0	0	0	0.0	0	0
			•	١	Nent from	Washingto	on to Chi	cago.					
2019	Bears	14	7	7	91	13.0	30	0	0	0	0.0	0	0
2019	TOTAL	15	7	7	91	13.0	30	0	0	0	0.0	0	0
2020	Bears	16	1	0	0	0.0	0	0	0	0	0.0	0	0
NFL TO	DTALS	31	8	7	91	13.0	30	0	0	0	0.0	0	0

SINGLE-GAME HIGHS: RUSHING/RECEIVING

Receptions Receiving Yards Longest Receptions All-purpose yards

3 vs. Dallas Cowboys, Dec 05, 2019 56 vs. Dallas Cowboys, Dec 05, 2019 30 vs. Dallas Cowboys, Dec 05, 2019 56 vs. Dallas Cowboys, Dec 05, 2019 Kickoff Returns **Kickoff Return Yards**

Longest Kickoff Return Special Teams Tackles

2 vs. Detroit Lions, Dec 06, 2020 17 vs. Detroit Lions, Dec 06, 2020 ...1 more at 17.

17 at Green Bay Packers, Nov 29, 2020

2 vs. Detroit Lions, Dec 06, 2020



				REC	EIVING				RU:	SHING				
DATE	OPPONENT	P/S	NO.	YDS.	AVG.	LG	TD	NO.	YDS.	AVG.	LG	TD	W/L	SCORE
09/13	at Lions	S	0	0	0.0	0	0	0	0	0.0	0	0	W	27-23
09/20	Giants	Р	0	0	0.0	0	0	0	0	0.0	0	0	W	17-13
09/27	at Falcons	Р	0	0	0.0	0	0	0	0	0.0	0	0	W	30-26
10/04	Colts	Р	0	0	0.0	0	0	0	0	0.0	0	0	L	11-19
10/08	Buccaneers	Р	0	0	0.0	0	0	0	0	0.0	0	0	W	20-19
10/18	at Panthers	Р	0	0	0.0	0	О	0	0	0.0	0	0	W	23-16
10/26	at Rams	Р	0	0	0.0	0	0	0	0	0.0	0	0	L	10-24
11/01	Saints	Р	0	0	0.0	0	0	0	0	0.0	0	0	L	23-26+
11/08	at Titans	Р	0	0	0.0	0	0	0	0	0.0	0	0	L	17-24
11/16	Vikings	Р	О	0	0.0	0	О	0	0	0.0	0	0	L	13-19
11/29	at Packers	Р	0	0	0.0	0	О	0	0	0.0	0	0	L	25-41
12/06	Lions	Р	0	0	0.0	0	0	0	0	0.0	0	0	L	30-34
12/13	Texans	Р	0	0	0.0	0	0	0	0	0.0	0	0	W	36-7
12/20	at Vikings	Р	0	0	0.0	0	0	0	0	0.0	0	0	W	33-27
12/27	at Jaguars	Р	О	0	0.0	0	О	0	0	0.0	0	0	W	41-17
01/03	Packers	Р	0	0	0.0	0	О	0	0	0.0	0	0	L	16-35
2020 T	OTALS	16-1	0	0	0.0	0	0	0	0	0.0	0	0	8-8	

^{+ -} Overtime





HOUSTON-CARSON



Ht: 6-0 DOB: 4/13/93 (27) Bears Season: 5 Acquired: D6-16 Wt: 205 College: William & Mary NFL Season: 5

EFENSIVE BACK

PRO CAREER:

- In his fifth NFL season in 2020; has appeared in 64 games for the Bears
- · Has 32 special teams tackles, two forced fumbles and one fumble recovery in his career

2020 SEASON (Rears)

- · Has played in every game on special teams and as a reserve in the defensive backfield
- · Recovered a fumble on punt coverage deep in Packers territory in Week 17, leading to a Bears field goal
- · Recorded his first career INT late in the fourth quarter to seal the Week 6 victory at Carolina
- Made two special teams tackles in the Week 1 win at Detroit
- . Broke up the pass on the final play to help secure the Week 5 win over the Buccaneers; also had two tackles in that game

2019 SEASON (Boars)

Appeared in 16 games as a reserve and on special teams, recording six special teams tackles

2018 SEASON (Bears):

- · Appeared in 13 games as a reserve, recording four tackles and adds six tackles and one fumble recovery on special teams
- Recorded one special team tackle in Wild Card playoff game vs. Philadelphia (1/6/19)

2017 SEASON (Bears):

- Appeared in 11 games after being promoted from practice squad on 9/19; inactive for games 11-13
- Recorded 10 special teams tackles

2016 SEASON (Rears)

• Appeared in 8 games (Games 1-5, 8, 12 & 16) on special teams as a rookie and added 2 special teams tackles

TRANSACTIONS

- 03/31/2020: Re-signed with the Bears/UFA (one-year contract through 2020)
- 03/29/2019: Re-signed with Bears/UFA (one-year contract through 2019)
- 09/19/2017: Promoted to active roster from the practice squad
- 09/03/2017: Signed to Bears practice squad
- 09/02/2017: Released by the Bears
- 05/09/2016: Signed/draft choice with Bears (four-year contract through 2019)

COLLEGE:

- Started every game he appeared in (45) over four seasons at William & Mary (2012-15)
- Finished his career with 293 tackles, 11.5 TFLs, 34 pass breakups, 1 forced fumble, 2 fumble recoveries and 2 sacks; also tallied 10
 interceptions with 1 returned for a touchdown and on special teams, notched 9 blocked kicks and 4 punt returns for 11 yards
- Following his senior season, became the third player in the program's history to earn consensus first-team All-America honors and was named Colonial Athletic Association co-Defensive Player of the Year
- Transitioned from corner to safety prior to the start of the 2015 season
- Started all 13 contests, notching a team-high 109 tackles, 4 interceptions (tied for 2nd in the CAA), 4.5 TFLs, 7 pass breakups, 1 forced fumbles and 1 sack as a senior
- Became the third player in school history to earn consensus first-team All-America honors (AP, AFCA, STATS, WCFF and College Sporting News)
- Named Colonial Athletic Association co-Defensive Player of the Year and VaSID State Defensive Player of the Year

PERSONAL:

- Three-time letterwinner as a running back, wide receiver and defensive back at Massaponax High School (Spotsylvania, Va.)
- Garnered all-area accolades from the Free Lance-Star as a senior
- Named his school's Offensive Player of the Year; rushed for more than 1,000 yards with 17 total touchdowns (11 rushing, 6 receiving) during senior season
- Earned three letters in basketball as a guard and one letter in track

		DEANDR	E H	OU:	STO	N-	CARS	ON'S	NFL	. REG	ULAR	SEA	SON	DEF	ENS	IVE :	STA	TIST	TICS							
							T/	ACKLE	S			IN	TERC	EPT	ION	s	0	. FUI	МВ			ST			MIS	sc
DATE	TEAM	GP (GS	ΤK	S	Α	TFL	YDS	SK	YDS	QВН	NO	YDS	LG	TD	PD	FF	FR	YDS	ΤK	S	Α	FF	FR	S	Α
2016	Bears	8	0	0	0	0	0	0	0.0	0.0	0	0	0	0	0	0	0	0	0	2	0	2	0	0	0	0
2017	Bears	11	0	0	0	0	0	0	0.0	0.0	0	0	0	0	0	0	0	0	0	10	10	0	2	0	0	0
2018	Bears	13	0	4	4	0	0	0	0.0	0.0	1	0	0	0	0	0	0	0	0	6	4	2	0	1	0	0
2019	Bears	16	0	0	0	0	0	0	0.0	0.0	0	0	0	0	0	0	0	0	0	6	3	3	0	0	0	0
2020	Bears	16	0	7	6	1	0	0	0.0	0.0	0	1	0	0	0	3	0	0	0	8	6	2	0	1	0	0
NFL TO	TALS	64	0	11	10	1	0	0	0.0	0.0	1	1	0	0	0	3	0	0	0	32	23	9	2	2	0	0

DEARS 96





				1	ACKL	ES			INT	ERCE	PT	IONS	5	0.	FUM	IB		S	Т		M	SC		
DATE	OPPONENT	P/S	TK S	A SK	YDS '	TFL	YDS Q	ВН	NO '	YDS	LG	TD I	PD	FF	FR '	YDS	ΤK	S A	\ F	FFF	S	Α	W/L	SCORE
09/13	at Lions	Р	0 0	0.0	0.0	0	0	0	0	0	0	0	0	0	0	0	2	2 () () (0	0	W	27-23
09/20	Giants	Р	0 0	0.0	0.0	0	0	0	0	0	0	0	0	0	0	0	0	0 () () (0	0	W	17-13
09/27	at Falcons	Р	0 0	0.0	0.0	0	0	0	0	0	0	0	0	0	0	0	0	0 () () (0	0	W	30-26
10/04	Colts	Р	0 0	0.0	0.0	0	0	0	0	0	0	0	0	0	0	0	0	0 () () (0	0	L	11-19
10/08	Buccaneers	Р	2 2	0.0	0.0	0	0	0	0	0	0	0	1	0	0	0	0	0 () () (0	0	W	20-19
10/18	at Panthers	Р	0 0	0.0	0.0	0	0	0	1	0	0	0	1	0	0	0	1	1 () () (0	0	w	23-16
10/26	at Rams	Р	0 0	0.0	0.0	0	0	0	0	0	0	0	0	0	0	0	0	0 () () (0	0	L	10-24
11/01	Saints	Р	0 0	0.0	0.0	0	0	0	0	0	0	0	0	0	0	0	1	1 () () (0	0	L	23-26+
11/08	at Titans	Р	0 0	0.0	0.0	0	0	0	0	0	0	0	0	0	0	0	1	1 () () (0	0	L	17-24
11/16	Vikings	Р	0 0	0.0	0.0	0	0	0	0	0	0	0	0	0	0	0	0	0 () () (0	0	L	13-19
11/29	at Packers	Р	0 0	0.0	0.0	0	0	0	0	0	0	0	0	0	0	0	0	0 () () (0	0	L	25-41
12/06	Lions	Р	3 3	0.0	0.0	0	0	0	0	0	0	0	0	0	0	0	2	1	1 () (0	0	L	30-34
12/13	Texans	Р	1 1	0.0	0.0	0	0	0	0	0	0	0	0	0	0	0	0	0 () () (0	0	w	36-7
12/20	at Vikings	Р	10	1 0.0	0.0	0	0	0	0	0	0	0	0	0	0	0	1	0	1 () (0	0	W	33-27
12/27	at Jaguars	Р	0 0	0.0	0.0	0	0	0	0	0	0	0	1	0	0	0	0	0 () () (0	0	w	41-17
01/03	Packers	Р	0 0	0.0	0.0	0	0	0	0	0	0	0	0	0	0	0	0	0 () () '	0	0	L	16-35
2020 T	OTALS	16-0	7 6	1 0.0	0.0	0	0	0	1	0	0	0	3	0	0	0	8	6 :	2 () '	0	0	8-8	

^{+ -} Overtime









Ht: 6-5 **DOB:** 6/2/94 (26) Bears Season: 1 Acquired: UFA-20 (SEA) Wt: 340 College: Texas A&M NFL Season: 5

OFFENSIVE LINEMAN

PRO CAREER:

· Has 76 career starts at both guard and tackle, including five postseason contests; has three playoff starts at right tackle and two at right guard

2020 SEASON (Bears):

- . Started every game for the Bears, 10 at right guard and six at right tackle
- · Helped the Bears rush for 149 yards in the Week 1 win at Detroit, 135 in Week 2 vs. NYG and 130 in Week 3 vs. ATL
- . Helped David Montgomery rush for 103 yards in Week 12 at Green Bay
- Helped the Bears rush for 140 yards and three rushing touchdowns in Week 13 vs. Detroit and 169 yards and a score in the Week 14 win vs. the Texans
- · Paved the way for the Bears to rush for a season-high 199 yards and two rushing scores in the Week 15 win at Minnesota

2019 SEASON (Seahawks):

Started all 16 games at right tackle as the Seahawks finished fourth in the NFL with 137.5 yards per game on the ground

2018 SEASON (Seahawks):

 Started all 15 games played and helped Seattle lead the league in rushing, averaging 160.0 yards per game; started at right tackle 14 games and one at right guard in Week 17

2017 SEASON (Seahawks):

Started at right tackle all 16 games in 2017

2016 SEASON (Seahawks):

· Rookie-year starter at right guard for 13 games and both postseason contests

TRANSACTIONS:

- 04/01/2020: Signed by the Bears/UFA (one-year contract through 2020)
- 05/02/2019: Seahawks decline fifth-year option on rookie contract
- 05/06/2016: Signed by the Seahawks/draft choice (four-year contract; fifth-year option)

COLLEGE:

- . Three-year starter after redshirting in 2012; started all 37 games played in his Aggies career
- Voted team captain his junior season and was named second-team All-SEC after starting 13 games at right tackle
- · Named to the Sporting News Freshman All-America team

- · Prepped at Houston Westside High School
- First-team All-Greater Houston by the Houston Chronicle in 2011
- Earned second-team All-State honors by the Associated Press and first-team All-District 20-5A honors
 Recorded 96 pancakes as a senior, and also blocked a kick
- ESPN rated him as a four-star recruit and the No. 26 guard prospect; rated as a four-star recruit and the No. 15 guard nationally by Scout.com

				GERMAIN IFEDI'S NFL REGULAR SEASON STATISTICS
DATE	TEAM	GP	GS	
2016	Seahawks	13	13	
2017	Seahawks	16	16	
2018	Seahawks	15	15	
2019	Seahawks	16	16	
2020	Bears	16	16	
NFL TO	DTALS	76	76	

				GERMAIN IFEDI'S NFL POSTSEASON STATISTICS
DATE	TEAM	GP	GS	
2016	Seahawks	2	2	
2018	Seahawks	1	1	
2019	Seahawks	2	2	
NFL TO	DTALS	5	5	



DATE	OPPONENT	P/S	W/L	SCORE
09/13	at Lions	S	W	27-23
09/20	Giants	S	W	17-13
09/27	at Falcons	S	W	30-26
10/04	Colts	S	L	11-19
10/08	Buccaneers	S	W	20-19
10/18	at Panthers	S	W	23-16
10/26	at Rams	S	L	10-24
11/01	Saints	S	L	23-26+
11/08	at Titans	S	L	17-24
11/16	Vikings	S	L	13-19
11/29	at Packers	S	L	25-41
12/06	Lions	S	L	30-34
12/13	Texans	S	W	36-7
12/20	at Vikings	S	W	33-27
12/27	at Jaguars	S	W	41-17
01/03	Packers	S	L	16-35
2020 T	OTALS	16-16	8-8	

^{+ -} Overtime





Ht: 6-1 **DOB:** 10/12/95 (25) Bears Season: 3 Acquired: D4-18

Wt: 232 College: Western Kentucky NFL Season: 3

LINEBACKER

PRO CAREER:

· Has appeared in 47 games over two-plus seasons with the Bears, primarily on special teams

2020 SEASON (Bears):

- Has played in every game for the Bears as a reserve ILB and also primarily on special teams
- · Career-high two special teams tackles in Week 7 at the Rams
- · Added another two tackles on special teams in Week 13 vs. the Lions

2019 SEASON (Bears):

Appeared in 15 games, making four STTs ... inactive for Week 5 at Oakland

2018 SEASON (Bears):

- Appeared in 16 games as a reserve, making three tackles, one tackle for loss and five tackles on special teams
 Appeared in Wild Card playoff game as a reserve

TRANSACTIONS:

• 05/10/2018: Signed/draft choice by Bears (four-year contract through 2021)

COLLEGE:

- · Appeared in 44 games (27 starts) at Western Kentucky, recording 201 tackles, 22.5 TFLs, 5.5 sacks, 4 pass breakups, 3 forced fumbles and 1 fumble recovery

 Named First Team All-CUSA in 2017

PERSONAL:

- Played at South Warren High School in Bowling Green, Ky.
- Was the No. 12 prospect in the Bluegrass by 247Sports.com

		JOE	. IYIE	GE	BUN	IWE'	S NFL	REG	ULAF	SEAS	SON	DEFE	NSI	VE S	TAT	IST	CS								
						T.	ACKL	ES			IN	TERC	ЕРТ	ION	S	0	. FUI	МВ			ST			MI	SC
DATE	TEAM	GP G	S TK	3	S A	TFL	YDS	SK	YDS	QBH	NO	YDS	LG	TD	PD	FF	FR	YDS	TK	S	A	FF	FR	S	Α
2018	Bears	16	0 3	3 3	3 0	1	6	0.0	0.0	0	0	0	0	0	0	0	0	0	6	6	0	0	0	0	0
2019	Bears	15	0 0) (0 0	0	0	0.0	0.0	0	0	0	0	0	0	0	0	0	4	3	1	0	0	0	0
2020	Bears	16	0 2	2 2	2 0	0	0	0.0	0.0	0	0	0	0	0	0	0	0	0	10	7	3	0	0	0	0
NFL TO	OTALS	47	0 !	:	0	1	6	0.0	0.0	0	0	0	0	0	0	0	0	0	20	16	4	0	0	0	0

			JOE	LIY	IEC	вι	JNIW	E'S N	FL P	OSTSI	EASO	N DE	FENS	IVE	STA	TIST	ICS									
							T.	ACKL	ES			IN	TERC	ЕРТ	ION	s	0	. FUI	МВ			ST			МІ	SC
DATE	TEAM	GP	GS	TK	S	Α	TFL	YDS	SK	YDS	QBH	NO	YDS	LG	TD	PD	FF	FR	YDS	TK	S	Α	FF	FR	S	Α
2018	Bears	1	0	0	0	0	0	0	0.0	0.0	0	0	0	0	0	0	0	0	0	0	0	0	0	0	0	0
NFL TO	TALS	1	0	0	0	0	0	0	0.0	0.0	0	0	0	0	0	0	0	0	0	0	0	0	0	0	0	0

SINGLE-GAME HIGHS: DEFENSIVE

Total Tackles 2 at Buffalo Bills, Nov 04, 2018 Tackles For Loss 1 at Buffalo Bills, Nov 04, 2018

Special Teams Tackles

2 vs. Detroit Lions, Dec 06, 2020

...2 more at 2.






				T/	ACKLES	5			INT	RCE	PT	IONS	5	0.	FUM	В		S	Т		MIS	SC		
DATE	OPPONENT	P/S	TK S A	SK	YDS TI	FL Y	DS QB	Н	NO Y	'DS I	LG	TD I	PD	FF	FR Y	/DS	ΤK	S A	FF	FR	S	Α	W/L	SCORE
09/13	at Lions	Р	000	0.0	0.0	0	0	0	0	0	0	0	0	0	0	0	1	0 1	l 0	0	0	0	W	27-23
09/20	Giants	Р	000	0.0	0.0	0	0	0	0	0	0	0	0	0	0	0	0	0 0	0	0	0	0	W	17-13
09/27	at Falcons	Р	000	0.0	0.0	0	0	0	0	0	0	0	0	0	0	0	1	1 0	0	0	0	0	W	30-26
10/04	Colts	Р	000	0.0	0.0	0	0	0	0	0	0	0	0	0	0	0	0	0 0	0	0	0	0	L	11-19
10/08	Buccaneers	Р	000	0.0	0.0	0	0	0	0	0	0	0	0	0	0	0	1	1 0	0	0	0	0	W	20-19
10/18	at Panthers	Р	000	0.0	0.0	0	0	0	0	0	0	0	0	0	0	0	0	0 0	0	0	0	0	W	23-16
10/26	at Rams	Р	000	0.0	0.0	0	0	0	0	0	0	0	0	0	0	0	2	1 1	0	0	0	0	L	10-24
11/01	Saints	Р	000	0.0	0.0	0	0	0	0	0	0	0	0	0	0	0	1	1 0	0	0	0	0	L	23-26+
11/08	at Titans	Р	000	0.0	0.0	0	0	0	0	0	0	0	0	0	0	0	0	0 0	0	0	0	0	L	17-24
11/16	Vikings	Р	000	0.0	0.0	0	0	0	0	0	0	0	0	0	0	0	0	0 0	0	0	0	0	L	13-19
11/29	at Packers	Р	000	0.0	0.0	0	0	0	0	0	0	0	0	0	0	0	0	0 0	0	0	0	0	L	25-41
12/06	Lions	Р	000	0.0	0.0	0	0	0	0	0	0	0	0	0	0	0	2	1 1	0	0	0	0	L	30-34
12/13	Texans	Р	110	0.0	0.0	0	0	0	0	0	0	0	0	0	0	0	0	0 0	0	0	0	0	W	36-7
12/20	at Vikings	Р	000	0.0	0.0	0	0	0	0	0	0	0	0	0	0	0	0	0 0	0	0	0	0	W	33-27
12/27	at Jaguars	Р	110	0.0	0.0	0	0	0	0	0	0	0	0	0	0	0	1	1 (0	0	0	0	W	41-17
01/03	Packers	Р	000	0.0	0.0	0	0	0	0	0	0	0	0	0	0	0	1	1 (0	0	0	0	L	16-35
2020 T	OTALS	16-0	220	0.0	0.0	0	0	0	0	0	0	0	0	0	0	0	10	7 3	0	0	0	0	8-8	

^{+ -} Overtime









Ht: 6-0 **DOB:** 12/10/93 (27) Bears Season: 4 Acquired: D4a-17

Wt: 199 College: Alabama NFL Season: 4

DEFENSIVE BACK

QQ

PRO CAREER:

- Two-time Pro Bowl selection (2018, 2019)
- Has started all 62 games in which he has played in his career, missing just two games in 2018
- Has six defensive touchdowns in his career, the most in the NFL since he entered the league in 2017
- Owns 31 passes defensed, six fumble recoveries (three returned for TDs), 10 interceptions (three returned for TDs) and seven forced fumbles
- Named to his first Pro Bowl after the 2018 season and was named to the Associated Press All-Pro team
- His 76-yard INT and 75-yard fumble recovery for touchdowns vs. CAR (10/22/17) made him the first player in NFL history to return both a fumble recovery and interceptions 75+ yard touchdowns in the same game; also made him the first rookie in NFL history with multiple 75+ yard defensive touchdowns in the same game
- Since 1970, he is the only other player with 3+ defensive touchdowns of 65+ yards in a 2-season span is Deion Sanders (3 in 1994)

HONORS

- 2019: Pro Bowl Selection; ranked No. 30 on NFL's Top 100
- . 2018: Pro Bowl, AP All-Pro, Sporting News All-Pro, PFWA All-NFL, NFC Defensive Player of the Week (Week 12 at DET), NFC Defensive Player of the Month (November)
- . 2017: NFC Defensive Player of the Week (Week 7 vs. CAR)

2020 SEASON (Bears):

- · Has three forced fumbles on the season
 - · Recorded a scoop-and-score touchdown on an 8-yard fumble return in Week 7 at the Rams, the sixth touchdown of his career and the third FR for touchdown; also had a season-high nine tackles
 - · Recorded six tackles, including five solo, in the Week 1 win at Detroit; deflected a Matthew Stafford pass late in the fourth quarter that led to a Kyle Fuller interception, setting up Chicago's game-winning drive in the final minutes
 - Eight tackles (seven solo) in the win over the Giants in Week 2; had a pick-6 called back due to penalty
 - Forced a fumble in the Week 6 win at the Panthers; had another pick-6 called back due to penalty
 - · Tailled seven tackles and forced a fumble in Week 10 vs. Minnesota

- Pro Bowl selection for the second straight year
 - Started all 16 games, recording 60 tackles, five passes defensed, two interceptions, one forced fumble, one fumble recovery, one sack and five TFLs
 - Tied his career-high with 10 tackles at Denver (9/15) before besting that with 11 tackles at PHI (11/3)
 Recorded game-clinching interceptions in Week 13 at Detroit and in Week 17 at Minnesota

2018 SEASON (Bears):

- · Selected to his first Pro Bowl and named to the Associated Press All-Pro team after finishing fourth in the NFL with six interceptions
- Started 14 games (inactive Games 15-16), recording 51 tackles, 14 pass defenses, six interceptions (two returned for a TD), one sack, one tackle for loss, two forced fumbles and one fumble recovery (returned for a TD)
- · 65-yard fumble recovery for a touchdown at BUF was his second career fumble recovery for a touchdown
- Recorded first career sack vs. Seattle (9/17)
 - Active, but did not play in Wild Card playoff game vs. Philadelphia (1/6/19)

2017 SEASON (Bears):

- Started all 16 games as a rookie, recording 70 tackles, 6 pass defenses, 3 fumble recoveries (1 returned for TD), 2 interceptions (1 returned for TD), 1 FF and 1 TFL
- Jackson's 76-yard INT and 1-FL

 Jackson's 76-yard INT and 75-yard fumble recovery for touchdowns vs. CAR (10/22) made him the first player in NFL history to return both a fumble recovery and an INT 75+ yard TDs in the same game; also made him the first rookie in NFL history with multiple 75+ vard defensive touchdowns in the same game
- T5-yard fumble recovery was 3rd-longest in Bears history
 Week 7 performance earned him NFC Defensive Player of the Week Honors
- Career-high 10 tackles Week 17 vs. Minnesota
- Recorded multiple tackles in 13 of 16 games

TRANSACTIONS:

- 01/03/2020: Re-signed by Bears (four-year extension through 2024)
- 05/15/2017: Signed/draft choice by Bears (four-year contract through 2020)

 Started 38-of-41 career contests at Alabama, posting 130 tackles, 8.5 TFLs, 14 pass breakups, and 9 interceptions (3 returned for touchdowns)

102

- Earned second team All-SEC as a senior and first team All-SEC and second-team All-America as a junior
- Owns the Alabama record for career interception return yards with 303 on 9 interceptions
- Led SEC in INTs (6) as a junior in 2015 • As a senior he was selected as one of the Crimson Tide's permanent team captains for the 2016 season
- Earned second team All-SEC honors from the conference coaches, despite playing in only eight games
- Suffered a season-ending leg injury against Texas A&M as a senior
 As a junior, made the transition to safety in the spring of 2015 and excelled in his new role
- Selected to the All-SEC First Team by the conference coaches in 2015
- One of 16 semifinalists for the Jim Thorpe Award, presented annually to the nation's top defensive back, in 2015



PERSONAL:



- · Played at Boyd Anderson High School in Lauderdale Lakes, Florida under coach Wayne Blair
- · ESPN listed him as No. 54 wide receiver
- Caught 37 passes for 792 yards and touchdowns on the offensive side of the ball as a senior in 2012
- · Added five interceptions, 66 tackles and one forced fumble on defense
- · Returned two interceptions for touchdowns

REGULAR SEASON COMPARISON: DEFENSIVE - NEW ORLEANS SAINTS

			1	ACKLES									MISC	
DATE OPP	W/L	GP/GS	TOT	SOLO	ASST	SACK	YDS.	INT	TFL	PD	QВН	TD	FF	FR
10/29/17 CHI @ NO	L	S	1	1	0	0.0	0	0	0	0	0	0	0	0
10/20/19 CHI vs. NO	L	S	2	2	0	0.0	0	0	0	0	0	0	0	0
11/1/20 CHI vs. NO	L	S	8	6	2	0.0	0	0	0	1	0	0	1	0
TOTALS	0/3	3/3	11	9	2	0.0	0	0	0	1	0	0	1	0

		E	DDIE	E JAC	CKSO	N'S	NFL	REG	ULAI	R SEA	SON	DEF	ENSI\	/E S	ГАТ	ISTI	cs									
							TAC	KLES	;			IN	ITERO	EPT	ION	S	0.	. FU	МВ			ST			МІ	sc
DATE	TEAM	GP	GS	ΤK	S	Α	TFL	YDS	SK	YDS	QВН	NO	YDS	LG	TD	PD	FF	FR	YDS	TK	S	Α	FF	FR	S	Α
2017	Bears	16	16	70	53	17	1	1	0.0	0.0	0	2	82	76t	1	6	1	3	75	3	2	1	0	0	0	0
2018	Bears	14	14	51	41	10	2	3	1.0	2.0	1	6	81	41t	2	15	2	1	65	0	0	0	0	0	0	0
2019	Bears	16	16	60	51	9	5	16	1.0	1.0	0	2	18	14	0	5	1	1	3	0	0	0	0	0	0	0
2020	Bears	16	16	82	63	19	1	0	0.0	0.0	0	0	0	0	0	5	3	1	8	0	0	0	0	0	0	0
NFL TO	DTALS	62	62 2	263	208	55	9	20	2.0	3.0	1	10	181	76t	3	31	7	6	151	3	2	1	0	0	0	0

			ED	DIE	JΑ	CK	SON'	'S NF	L PO	STSE/	ASON	DEFI	NSIV	E S	ΓΑΤΙ	STI	CS									
							T.	ACKL	ES			IN	TERC	ЕРТ	ION	s	0.	. FU	МВ			ST			MI	SC
DATE	TEAM	GP (GS '	ΤK	s	Α	TFL	YDS	SK	YDS	QBH	NO	YDS	LG	TD	PD	FF	FR	YDS	ΤK	s	A	FF	FR	S	Α
2018	Bears	0	0	0	0	0	0	0	0.0	0.0	0	0	0	0	0	0	0	0	0	0	0	0	0	0	0	0
NFL TO	TALS	0	0	0	0	0	0	0	0.0	0.0	0	0	0	0	0	0	0	0	0	0	0	0	0	0	0	0

SINGLE-GAME HIGHS: DEFENSIVE

Total Tackles

11 at Philadelphia Eagles, Nov 03, 2019 Sacks

1.0 vs. Dallas Cowboys, Dec 05, 2019

1 more at 1 ft

Passes Defensed

3 vs. Los Angeles Rams, Dec 09, 2018 Forced Fumbles 1 vs. Minnesota Vikings, Nov 16, 2020

...6 more at 1.

Fumble Recoveries 1 at Los Angeles Rams, Oct 26, 2020

5 more at 1

Tackles For Loss Interceptions

Interception Return Yards

Special Teams Tackles

1 at Minnesota Vikings, Dec 29, 2019 9 more at 1 76 vs. Carolina Panthers, Oct 22, 2017

1 at Minnesota Vikings, Dec 31, 2017

2 at Los Angeles Rams, Nov 17, 2019

...2 more at 1.

SINGLE-GAME HIGHS: RUSHING/RECEIVING

All-purpose yards **Fair Catches Punt Return Yards Longest Punt Return** 151 vs. Carolina Panthers, Oct 22, 2017 1 vs. Minnesota Vikings, Oct 09, 2017 6 at Baltimore Ravens, Oct 15, 2017 7 at Baltimore Ravens, Oct 15, 2017

Punt Returns Special Teams Tackles

...2 more at 1. Most TDs

2 at Baltimore Ravens, Oct 15, 2017 1 at Minnesota Vikings, Dec 31, 2017

2 vs. Carolina Panthers, Oct 22, 2017



				20	120 GAI	ME-B	Y-GAN	ME RE	GUL	AR S	EAS	ON:	STA	TIS	TICS	(BE	ARS	5)							
					T/	ACKL	ES			INT	ERCI	EPT	ION	s	0.	FUM	IB		ST			MIS	c		
DATE	OPPONENT	P/S	ΤK	S	A SK	YDS	TFL '	YDS ()BH	NO Y	/DS	LG	TD	PD	FF	FR ۱	/DS	TK S	Α	FF F	R	S	Α	W/L	SCORE
09/13	at Lions	S	6	5	1 0.0	0.0	0	0	0	0	0	0	0	0	0	0	0	0 0	0	0	0	0	0	W	27-23
09/20	Giants	S	7	7	0.0	0.0	0	0	0	0	0	0	0	0	0	0	0	0 0	0	0	0	0	0	W	17-13
09/27	at Falcons	S	7	5	2 0.0	0.0	0	0	0	0	0	0	0	0	0	0	0	0 0	0	0	0	0	0	W	30-26
10/04	Colts	S	5	4	1 0.0	0.0	1	0	0	0	0	0	0	0	0	0	0	0 0	0	0	0	0	0	L	11-19
10/08	Buccaneers	S	4	2	2 0.0	0.0	0	0	0	0	0	0	0	0	0	0	0	0 0	0	0	0	0	0	W	20-19
10/18	at Panthers	S	3	1	2 0.0	0.0	0	0	0	0	0	0	0	0	1	0	0	0 0	0	0	0	0	0	W	23-16
10/26	at Rams	S	9	8	1 0.0	0.0	0	0	0	0	0	0	0	0	0	1	8	0 0	0	0	0	0	0	L	10-24
11/01	Saints	S	8	6	2 0.0	0.0	0	0	0	0	0	0	0	1	1	0	0	0 0	0	0	0	0	0	L	23-26+
11/08	at Titans	S	2	2	0.0	0.0	0	0	0	0	0	0	0	1	0	0	0	0 0	0	0	0	0	0	L	17-24
11/16	Vikings	S	7	6	1 0.0	0.0	0	0	0	0	0	0	0	0	1	0	0	0 0	0	0	0	0	0	L	13-19
11/29	at Packers	S	4	3	1 0.0	0.0	0	0	0	0	0	0	0	1	0	0	0	0 0	0	0	0	0	0	L	25-41
12/06	Lions	S	2	2	0.0	0.0	0	0	0	0	0	0	0	1	0	0	0	0 0	0	0	0	0	0	L	30-34
12/13	Texans	S	5	4	1 0.0	0.0	0	0	0	0	0	0	0	0	0	0	0	0 0	0	0	0	0	0	W	36-7
12/20	at Vikings	S	7	5	2 0.0	0.0	0	0	0	0	0	0	0	1	0	0	0	0 0	0	0	0	0	0	W	33-27
12/27	at Jaguars	S	2	1	1 0.0	0.0	0	0	0	0	0	0	0	0	0	0	0	0 0	0	0	0	0	0	W	41-17
01/03	Packers	S	4	2	2 0.0	0.0	0	0	0	0	0	0	0	0	0	0	0	0 0	0	0	0	0	0	L	16-35
2020 T	OTALS	16-16	82	63	19 0.0	0.0	1	0	0	0	0	0	0	5	3	1	8	0 0	0	0	0	0	0	8-8	
Over	imo																								

^{+ -} Overtime





Ht: 6-3 **DOB:** 7/11/89 (31) Bears Season: 2 Acquired: UFA-20 (MIA) Wt: 333 College: Georgia NFL Season: 8

DEFENSIVE TACKLE

PRO CAREER:

Has played in 93 career games with 28 starts; has logged 2.5 sacks, 8 TFL, 1 forced fumble and 1 fumble recovery

- . Season-high four tackles, one QBH and one PD in the Week 15 win at the Vikings
- · Recorded two tackles in the Week 1 win at Detroit
- Spent Weeks 3-5 on IR with a thumb injury; inactive Weeks 9-10
- · Returned to action Week 6 at Carolina, recording two tackles
- · Posted three tackles in Week 12 at Green Bay

2019 SEASON (Dolphins):

- Has played in 16 games with 5 starts in Miami (spent the offseason and training camp with the New York Giants)
- Tallied 34 tackles (20 solo), 1 sack and 1 pass defensed with Miami

In his lone season with the Giants, appeared in seven games and logged 1 quarterback hurry

2017 SEASON (Bears):

- Appeared in 8 games (1 start); logged 8 tackles (5 solo)
- Lone start came in a 33-7 win over Cincinnati on Dec. 10, 2017 (2 total tackles, 1 solo)

2016 SEASON (Saints/Seahawks):

- Played in 7 games with 1 start for New Orleans (10 tackles, 6 solo)
- Played in 2 games with Seattle (3 tackles)

2015 SEASON (Saints):

Played in 14 games (12 starts); totaled 49 tackles (23 solo), 0.5 sacks, 1 pass defensed, 1 forced fumble and 1 fumble recovery

- Played in 12 games (4 starts); logged 30 tackles (20 solo), 1 sack and 1 pass defensed
- Missed the final game of the season after being placed on injured reserve on Dec. 27

Played in all 16 games (5 starts); totaled 21 tackles (13 solo)

- 04/28/2020: Signed with Bears/UFA (one-year contract through 2020)
- . 09/02/2019: Signed with the Miami Dolphins
- 08/31/2019: Released by the Giants
- 05/13/2019: Re-signed with the Giants
- 09/04/2018: Signed with the Giants
- 09/01/2018: Released by the Bears
- 04/07/2018: Re-signed by the Bears (one-year contract through 2018)
- · 09/04/2017: Signed by the Bears
- 09/02/2017: Released by the Bears
- 03/17/2017: Signed by the Bears (one-year contract through 2017)
- 11/15/2016: Signed by the Seahawks
- 11/08/2016: Released by the Saints
- 05/10/2013: Signed by the Saints (four-year contract through 2016)

COLLEGE:

- Two-year starter at Georgia (2011-12); named second-team All-SEC as a senior in 2012
- Played in 27 games with 18 starts at Georgia, making 78 tackles (36 solo), 4.0 sacks, 1 interception, 2 passes defensed, 1 forced fumble and 1 blocked kick
- Transferred to Georgia from Gulf Coast (Miss.) Community College following his sophomore year in 2010

Played football at Francis T. Maloney High School in Meriden, Conn.

REGULAR SEASON COMPARISON: DEFENSIVE - NEW ORLEANS SAINTS

			1	ACKLES								I	MISC	
DATE OPP	W/L	GP/GS	TOT	SOLO	ASST	SACK	YDS.	INT	TFL	PD	QBH	TD	FF	FR
11/1/20 CHI vs. NO	L	Р	2	0	2	0.0	0	0	0	0	0	0	0	0
TOTALS	0/1	1/0	2	n	2	0.0	n	n	n	n	n	n	0	



			JOH	IN JE	NK	INS	NFL	REGI	JLAF	SEA	SON I	DEFE	NSIV	E ST	ATI	STIC	S									
							TAC	CKLE	S			IN	TERC	EPT	ION	S	0.	. FU	МВ			ST			MI:	SC
DATE	TEAM	GP	GS	ΤK	S	Α	TFL	YDS	SK	YDS	QВН	NO	YDS	LG	TD	PD	FF	FR	YDS	ΤK	S	Α	FF	FR	S	Α
2013	Saints	16	5	21	13	8	2	4	0.0	0.0	2	0	0	0	0	0	0	0	0	0	0	0	0	0	0	0
2014	Saints	12	4	30	20	10	3	8	1.0	6.0	1	0	0	0	0	1	0	0	0	0	0	0	0	0	0	0
2015	Saints	14	12	49	23	26	1	1	0.5	2.5	2	0	0	0	0	1	1	1	0	0	0	0	0	0	0	0
2016	Saints	7	1	10	6	4	О	0	0.0	0.0	0	0	0	0	0	0	0	0	0	0	0	0	0	o	0	0
						Í	Went	from	Nev	v Orle	ans to	Sea	ttle.									ď	ď			
2016	Seahawks	2	0	3	0	3	0	0	0.0	0.0	0	0	0	0	0	0	0	0	0	0	0	0	0	0	0	0
2016	TOTAL	9	1	13	6	7	0	0	0.0	0.0	0	0	0	0	0	0	0	0	0	0	0	0	0	0	0	0
2017	Bears	8	1	8	5	3	o	0	0.0	0.0	0	0	0	0	0	0	0	0	0	0	0	0	0	0	0	0
2018	Giants	7	0	0	0	0	o	0	0.0	0.0	1	0	0	0	0	0	0	0	0	0	0	0	0	0	0	0
2019	Dolphins	16	5	34	20	14	2	10	1.0	7.0	1	0	0	0	0	1	0	0	0	0	0	0	0	0	0	0
2020	Bears	11	0	21	7	14	О	0	0.0	0.0	1	0	0	0	0	1	0	0	0	0	0	0	0	0	0	0
NFL TO	OTALS	93	28	176	94	82	8	23	2.5	15.5	8	0	0	0	0	4	1	1	0	0	0	0	0	0	0	0

				ОНІ	N JE	ENI	KINS'	NFL	POST	TSEA!	SON D	EFEN	ISIVE	ST	ATIS	TICS	;									
							T/	ACKL	ES			IN	TERC	EPT	ION	S	0	. FUI	МВ			ST			М	SC
DATE	TEAM	GP	GS	ΤK	S	A	TFL	YDS	SK	YDS	QBH	NO	YDS	LG	TD	PD	FF	FR	YDS	TK	s	A	FF	FR	S	Α
2013	Saints	2	0	5	5	0	0	0	1.0	0.0	1	0	0	0	0	0	0	0	0	0	0	0	0	0	0	0
2016	Seahawks	1	0	1	1	0	0	0	0.0	0.0	0	0	0	0	0	0	0	0	0	0	0	0	0	0	0	0
NFL TO	TALS	3	0	6	6	0	0	0	1.0	0.0	1	0	0	0	0	0	0	0	0	0	0	0	0	0	0	0

SINGLE-GAME HIGHS: DEFENSIVE

Total Tackles 9 vs. Tennessee Titans, Nov 08, 2015
Sacks 1.0 vs. New England Patriots, Sep 15, 2019
...1 more at 1.0.

...1 more at 1.0. 1 at Minnesota Vikings, Dec 20, 2020

Passes Defensed 1 at Minnesota ...3 more at 1. Forced Fumbles Fumble Recoveries Tackles For Loss 1 at Atlanta Falcons, Jan 03, 2016 1 at Atlanta Falcons, Jan 03, 2016 1 at Indianapolis Colts, Nov 10, 2019

...7 more at 1.

SINGLE-GAME HIGHS - POSTSEASON: DEFENSIVE

Total Tackles 4 at Philadelphia Eagles, Jan 04, 2014 Sacks 1.0 at Seattle Seahawks, Jan 11, 2014

2020 GAME-BY-GAME REGULAR SEASON STATISTICS (BEARS)

				T	ACKLE	S		1	INT	ERCI	PT	ION	s	0.	FUM	В		S	Т		MI:	sc		
DATE	OPPONENT	P/S	TK S	A SK	YDS '	TFL Y	'DS QBI	н	NO '	YDS	LG	TD	PD	FF	FR \	/DS	ΤK	S A	FF	FR	S	A	W/L	SCORE
09/13	at Lions	Р	2 1	1 0.0	0.0	0	0	0	0	0	0	0	0	0	0	0	0	0 0	0	0	0	0	W	27-23
09/20	Giants	Р	0 0	0.0	0.0	0	0	0	0	0	0	0	0	0	0	0	0	0 0	0	0	0	0	W	17-13
09/27	at Falcons								INJU	JRED	RE	SER	VE.			·							W	30-26
10/04	Colts								INJU	JRED	RE	SER	VE										L	11-19
10/08	Buccaneers								INJU	JRED	RE	SER	VE										W	20-19
10/18	at Panthers	Р	2 0	2 0.0	0.0	0	0	0	0	0	0	0	0	0	0	0	0	0 0	0	0	0	0	W	23-16
10/26	at Rams	Р	10	1 0.0	0.0	0	0	0	0	0	0	0	0	0	0	0	0	0 0	0	0	0	0	L	10-24
11/01	Saints	Р	2 0	2 0.0	0.0	0	0	0	0	0	0	0	0	0	0	0	0	0 0	0	0	0	0	L	23-26+
11/08	at Titans								ON	INAC	TIV	E LI	ST										L	17-24
11/16	Vikings								ON	INAC	TIV	E LI	ST										L	13-19
11/29	at Packers	Р	3 0	3 0.0	0.0	0	0	0	0	0	0	0	0	0	0	0	0	0 0	0	0	0	0	L	25-41
12/06	Lions	Р	2 1	1 0.0	0.0	0	0	0	0	0	0	0	0	0	0	0	0	0 0	0	0	0	0	L	30-34
12/13	Texans	Р	11	0.0	0.0	0	0	0	0	0	0	0	0	0	0	0	0	0 0	0	0	0	0	W	36-7
12/20	at Vikings	Р	4 1	3 0.0	0.0	0	0	1	0	0	0	0	1	0	0	0	0	0 0	0	0	0	0	W	33-27
12/27	at Jaguars	Р	3 2	1 0.0	0.0	0	0	0	0	0	0	0	0	0	0	0	0	0 0	0	0	0	0	W	41-17
01/03	Packers	Р	11	0.0	0.0	0	0	0	0	0	0	0	0	0	0	0	0	0 0	0	0	0	0	L	16-35
2020 T	OTALS	11-0	21 7	14 0.0	0.0	0	0	1	0	0	0	0	1	0	0	0	0	0 0	0	0	0	0	8-8	

+ - Overtime



2019 GAME-BY-GAME REGULAR SEASON STATISTICS (DOLPHINS)

					T/	ACKLI	ES			INT	ERC	PT	ION	s	0.	FUM	IB		ST			MIS	c		
DATE	OPPONENT	P/S	TK	S	A SK	YDS	TFL	YDS QI	вн	NO Y	YDS	LG	TD	PD	FF	FR ۱	/DS	TK S	Α	FF I	FR	S	Α	W/L	SCORE
09/08	Ravens	Р	4	3	1 0.0	0.0	0	0	0	0	0	0	0	0	0	0	0	0 0	0	0	0	0	0	L	10-59
09/15	Patriots	Р	2	2	0 1.0	7.0	1	7	1	0	0	0	0	0	0	0	0	0 0	0	0	0	0	0	L	0-43
09/22	at Cowboys	Р	1	1	0.0	0.0	0	0	0	0	0	0	0	0	0	0	0	0 0	0	0	0	0	0	L	6-31
09/29	Chargers	Р	0	0	0.0	0.0	0	0	0	0	0	0	0	0	0	0	0	0 0	0	0	0	0	0	L	10-30
10/13	Washington	Р	2	1	1 0.0	0.0	0	0	0	0	0	0	0	0	0	0	0	0 0	0	0	0	0	0	L	16-17
10/20	at Bills	Р	4	2	2 0.0	0.0	0	0	0	0	0	0	0	o	0	0	0	0 0	0	0	0	0	0	L	21-31
10/28	at Steelers	S	1	1	0.0	0.0	0	0	0	0	0	0	0	1	0	0	0	0 0	0	0	0	0	0	L	14-27
11/03	Jets	S	1	0	1 0.0	0.0	0	0	0	0	0	0	0	0	0	0	0	0 0	0	0	0	0	0	W	26-18
11/10	at Colts	Р	2	2	0.0	0.0	1	3	0	0	0	0	0	0	0	0	0	0 0	0	0	0	0	0	W	16-12
11/17	Bills	Р	2	1	1 0.0	0.0	0	0	0	0	0	0	0	0	0	0	0	0 0	0	0	0	0	0	L	20-37
11/24	at Browns	S	6	3	3 0.0	0.0	0	0	0	0	0	0	0	0	0	0	0	0 0	0	0	0	0	0	L	24-41
12/01	Eagles	Р	1	0	1 0.0	0.0	0	0	0	0	0	0	0	0	0	0	0	0 0	0	0	0	0	0	W	37-31
12/08	at Jets	Р	2	1	1 0.0	0.0	0	0	0	0	0	0	0	0	0	0	0	0 0	0	0	0	0	0	L	21-22
12/15	at Giants	Р	3	2	1 0.0	0.0	0	0	0	0	0	0	0	0	0	0	0	0 0	0	0	0	0	0	L	20-36
12/22	Bengals	S	2	1	1 0.0	0.0	0	0	0	0	0	0	0	0	0	0	0	0 0	0	0	0	0	0	W	38-35+
12/29	at Patriots	S	1	0	1 0.0	0.0	0	0	0	0	0	0	0	0	0	0	0	0 0	0	0	0	0	0	W	27-24
2019 T	DTALS	16-5	34	20	14 1.0	7.0	2	10	1	0	0	0	0	1	0	0	0	0 0	0	0	0	0	0	5-11	

^{+ -} Overtime



Ht: 6-0 DOB: 4/19/99 (21) Bears Season: R Acquired: D2b-20 Wt: 196 College: Utah NFL Season: R

DEFENSIVE BACK

PRO CAREER:

Rookie defensive back; selected in the second round of the 2020 NFL Draft (50th overall) by the Bears

- · Started all but three games (Weeks 15-17) for the Bears at cornerback
- . Despite missing three games, finished fourth in the NFC with 15 PDs; had five games this season with multiple PDs
- · His five PDs in his first two games were the second most by a rookie defender in their first two games since the league started tracking PDs in 1999 (Marcus Peters had seven through his first two games in 2015)
- Started at cornerback Week 1 at Detroit, making him the first Bears rookie to start at corner on opening day since Walt Harris in 1996; became the first non-first round draft pick to start at corner for the Bears in the opener since Mike Richardson in 1983
- · Recorded three tackles and two PDs in the win at the Panthers; broke up a pass on Carolina's opening drive that led to a Tashaun Gipson INT and setting up Chicago's first touchdown
- . Logged five tackles his second most of the season in Week 10 and added one PD

• 04/24/2020: Drafted by the Bears (four-year contract through 2023)

COLLEGE

- 2019 All-American and two-time first-team All-Pac-12 cornerback (2018-19)
- Played in 38 career games with 29 starts, logging seven career interceptions and 28 career passes defended
 His 21 career pass breakups ranked tied for 10th all-time at Utah
- Two-time Pac-12 All-Academic honoree
- 2018 and 2019 First Team All-Pac-12; earned second-team All-America honors from Walter Camp and the Associated Press in 2019 · Also earned second-team All-America honors from Sports Illustrated and USA Today and third-team honors from Pro Football Focus and Phil Steele
- . Started 13 games at corner, missing the bowl game after declaring for the NFL Draft
- Ranked third in the Pac-12 and led Utah with 11 pass breakups, fourth in the league in passes defended (13) and passes defended per game (1.00)
- Tied career high with eight tackles (1.0 TFL) and had two pass breakups against Oregon State
- Had an interception and two pass breakups vs. Washington State
 Three tackles vs. Washington and returned an interception 39 for his second career touchdown

- Started all 14 games at corner in 2018, recorded four interceptions led Utah and tied for third in the Pac-12
 Second in the Pac-12 and eighth in the nation with 126 interception return yards; recorded 41 tackles (2.0 TFL, 1.0 sack)
 Named Pac-12 Defensive Player of the Week after returning an interception 100 yards for a touchdown against Stanford for just the third 100-yard interception return in Utah's history
- Five tackles and an interception against Arizona State
- An interception and three tackles against USC
- An interception with a 21-yard return and two tackles vs. Colorado
- Two pass breakups vs. Washington in the Pac-12 Championship game
- Played in all 12 regular season games as a freshman in 2017 with two starts (Arizona, Washington)
- Tied for the team lead with six pass breakups and second on the team in passes defended (7)

PERSONAL:

- Named to the US Army High School All-American Bowl
- Sixth-ranked cornerback in the 2017 recruiting class by Rivals.com and eighth by Scout
- Four-star recruit by both Rivals and Scout
 2016 First Team USA Today All-USA California Football Team
- · Also lettered three years in basketball
- Business major, received his degree in December 2019

REGULAR SEASON COMPARISON: DEFENSIVE - NEW ORLEANS SAINTS

	TACKLES											MISC							
DATE OPP	W/L	GP/GS	TOT	SOLO	ASST	SACK	YDS.	INT	TFL	PD	QBH	TD	FF	FR					
11/1/20 CHI vs. NO	L	S	3	3	0	0.0	0	0	0	0	0	0	0	0					
TOTALS	0/1	1/1	3	3	n	0.0	η.	n	n	n	- 0	n	n						

	JAYLON JOHNSON'S NFL REGULAR SEASON DEFENSIVE STATISTICS															ı										
				TACKLES						INTERCEPTIONS				O. FUMB			ST				MISC					
DATE	TEAM	GP	GS	TK	S	Α	TFL	YDS	SK	YDS	QBH	NO	YDS	LG	TD	PD	FF	FR	YDS	ΤK	S	Α	FF	FR	S	Α
2020	Bears	13	13	44	34	10	1	4	0.0	0.0	0	0	0	0	0	15	0	0	0	0	0	0	0	0	0	0
NFL TO	DTALS	13	13	44	34	10	1	4	0.0	0.0	0	0	0	0	0	15	0	0	0	0	0	0	0	0	0	0



SINGLE-GAME HIGHS: DEFENSIVE

Total Tackles 6 at Detroit Lions, Sep 13, 2020 Tackles For Loss 1 at Green Bay Packers, Nov 29, 2020

Passes Defensed 3 at Detroit Lions, Sep 13, 2020

2020 GAME-BY-GAME REGULAR SEASON STATISTICS (BEARS)

					TA	CKL	S			INT	ERCI	PT	ION	s	0.	FUM	1B		5	т		M	4IS			
DATE	OPPONENT	P/S	TK	S	A SK	YDS	TFL Y	/DS Ç)BH	NO '	YDS	LG '	TD	PD	FF	FR \	YDS	ΤK	S A	\ FI	F FF	3	S	A	W/L	SCORE
09/13	at Lions	S	6	5	1 0.0	0.0	0	0	0	0	0	0	0	3	0	0	0	0	0 () () ()	0	0	W	27-23
09/20	Giants	S	4	3	1 0.0	0.0	0	0	0	0	0	0	0	2	0	0	0	0	0 () () ()	0	0	W	17-13
09/27	at Falcons	S	4	3	1 0.0	0.0	0	0	0	0	0	0	0	0	0	0	0	0	0 () () ()	0	o	W	30-26
10/04	Colts	S	2	2	0.0	0.0	0	0	0	0	0	0	0	2	0	0	0	0	0 () () ()	0	o	L	11-19
10/08	Buccaneers	S	2	2	0.0	0.0	0	0	0	0	0	0	0	0	0	0	0	0	0 () () ()	0	o	W	20-19
10/18	at Panthers	S	3	1	2 0.0	0.0	0	0	0	0	0	0	0	2	0	0	0	0	0 () () ()	0	o	W	23-16
10/26	at Rams	S	2	2	0.0	0.0	0	0	0	0	0	0	0	1	0	0	0	0	0 () () ()	0	o	L	10-24
11/01	Saints	S	3	3	0.0	0.0	0	0	0	0	0	0	0	0	0	0	0	0	0 () () ()	0	o	L	23-26+
11/08	at Titans	S	2	1	1 0.0	0.0	0	0	0	0	0	0	0	2	0	0	0	0	0 () () ()	0	o	L	17-24
11/16	Vikings	S	5	5	0.0	0.0	0	0	0	0	0	0	0	1	0	0	0	0	0 () () ()	0	o	L	13-19
11/29	at Packers	S	4	1	3 0.0	0.0	1	4	0	0	0	0	0	1	0	0	0	0	0 () () ()	0	o	L	25-41
12/06	Lions	S	4	3	1 0.0	0.0	0	0	0	0	0	0	0	1	0	0	0	0	0 () () ()	0	o	L	30-34
12/13	Texans	S	3	3	0.0	0.0	0	0	0	0	0	0	0	0	0	0	0	0	0 () () ()	0	o	W	36-7
12/20	at Vikings									ON I	NAC.	ΓIVE	LIS	ST .											W	33-27
12/27	at Jaguars									ON I	NAC	ΓIVE	LIS	šΤ											W	41-17
01/03	Packers									ON I	NAC	ΓIVE	LIS	šΤ											L	16-35
2020 T	OTALS	13-13	44	34	10 0.0	0.0	1	4	0	0	0	0	0	15	0	0	0	0	0 () () (ו	0	0	8-8	

^{+ -} Overtime











TIGHT END

Ht: 6-6 **DOB:** 3/10/99 (21) Bears Season: R Acquired: D2a-20 Wt: 258 College: Notre Dame NFL Season: R

PRO CAREER:

Selected in the second round of the 2020 NFL Draft (43rd overall) by the Bears

2020 SEASON (Bears):

- Started nine of 16 games in his rookie season; had 28 catches for 243 yards and two TDs on the season
- · Caught a season-high seven passes for 41 yards in Week 17 vs. the Packers
- · Made his first career catch in the Week 2 win vs. the Giants, a 12-yarder from Mitchell Trubisky
- · Hauled in his first touchdown catch in Week 6 at Carolina, a 9-yard pass from Nick Foles on Chicago's opening drive
- · Had two catches for 45 yards, including a season-long 38-yarder, in Week 7 at the Rams
- · Caught his second touchdown of the season in Week 13 vs. the Lions, an 11-yarder from Mitchell Trubisky; caught a career-high five passes for 37 yards in that game
 • Caught four passes for 41 yards (10.3 avg) in the Week 14 win over the Texans

• 04/24/2020: Drafted by the Bears (four-year contract through 2023)

COLLEGE:

- A three-year letterwinner at Notre Dame; totaled 60 receptions for 691 yards and six touchdowns
- CoSIDA Academic All-District (2019)
- Named to the Mackey Award Watch List (2019), awarded to the nation's top tight end
- Started 11 games in 2019 as a junior after missing the first two due to a broken collarbone suffered during fall camp
- Notre Dame's second-leading receiver in 2019 with 43 catches for 515 yards and six touchdowns
- Had nine receptions for 108 yards and a TD in his first game back from injury at Georgia, earning Mackey Award Tight End of the Week honors
- · Recorded a receiving TD in four straight games against Bowling Green, Southern Cal, Michigan and Virginia Tech
- Made a TD reception among seven receptions for 78 yards against Boston College
- Caught all six passes thrown his way for 61 yards and a score in win over Southern Cal
- · Caught all five targets in regular-season finale at Stanford for a total of 77 yards
- Played in 11 games, making 15 catches for 162 yards in 2018 as a sophomore; season-high four catches for 31 yards in the win over Navy that year
- Played tight end in all 13 games as a freshman throughout the 2017 season, finishing with two catches for 14 yards
- · Also played for the baseball team; in the Spring of 2018 he led the Irish with eight saves while adding 39 strikeouts

PERSONAL:

- · Played for coach David Archibald at Saint Viator High School near his hometown of Lake Barrington, III.
- Caught 48 passes for 773 yards and four TDs as a senior at Saint Viator in 2016
- Averaged 96.6 receiving yards/game and 16.1 yards/reception
 83-ranked overall player and No. 3 tight end by ESPN.com
 Illinois' No. 3-ranked player by Scout.com, No. 3-ranked player by 247Sports, No. 3-ranked player by ESPN and No. 3-ranked player by Rivals
- Played in the U.S. Army All-American Bowl in San Antonio
- Majored in Psychology at Notre Dame
- Named 2016 Second Team Chicago Tribune Preps Plus All-State
- 2016 First Team Illinois High School Coaches Association Class 6A All-Illinois

REGULAR SEASON COMPARISON: RECEIVING - NEW ORLEANS SAINTS

DATE OPP	W/L	GP/GS	REC	YDS.	AVG.	TD	LG	TGTS	YAC
11/1/20 CHI vs. NO	L	Р	1	2	2.0	0	2	1	0
TOTALS	0/1	1/0	1	2	2.0	0	2	1	0

	C	OLE KM	ET'S NFL I	REGULAR S	SEASON RU	JSHING/	RECEIV	ING STATI	STICS											
				REC	EIVING			RUSHING												
DATE TEAM	GP	GS	NO.	YDS.	AVG.	LG	TD	NO.	YDS.	AVG.	LG	TD								
2020 Bears	16	9	28	243	8.7	38	2	1	-3	-3.0	-3	0								
NFL TOTALS	16	9	28	243	8.7	38	2	1	-3	-3.0	0	0								

			COLE KM	ET'S NFL RI	EGULAR S	EASON	I RETURN S	TATISTIC	s			
			KICKOFF	RETURNS					PUNT RETU	JRNS		
DATE	TEAM	RET.	YDS.	AVG.	LG	TD	NO.	FC	YDS.	AVG.	LG	TD
2020	Bears	0	0	0.0	0	0	0	0	0	0.0	0	0
NFL TO	OTALS	0	0	0.0	0	0	0	0	0	0.0	0	0



SINGLE-GAME HIGHS: RUSHING/RECEIVING

Rush Attempts Receptions Receiving Yards Longest Receptions 1 at Jacksonville Jaguars, Dec 27, 2020 7 vs. Green Bay Packers, Jan 03, 2021 45 at Los Angeles Rams, Oct 26, 2020 38 at Los Angeles Rams, Oct 26, 2020 Receiving TDs

All-purpose yards Miscellaneous Tackles Most TDs 1 vs. Detroit Lions, Dec 06, 2020

...1 more at 1. 45 at Los Angeles Rams, Oct 26, 2020 1 vs. Minnesota Vikings, Nov 16, 2020

1 vs. Detroit Lions, Dec 06, 2020 ...1 more at 1.

2020 GAME-BY-GAME REGULAR SEASON STATISTICS (BEARS)

				REC	EIVING		- 1		RU!	SHING				
DATE	OPPONENT	P/S	NO.	YDS.	AVG.	LG	TD	NO.	YDS.	AVG.	LG	TD	W/L	SCORE
09/13	at Lions	Р	0	0	0.0	0	0	0	0	0.0	0	0	W	27-23
09/20	Giants	Р	1	12	12.0	12	0	0	0	0.0	0	o	W	17-13
09/27	at Falcons	S	0	0	0.0	0	0	0	0	0.0	0	0	W	30-26
10/04	Colts	S	0	0	0.0	0	0	0	0	0.0	0	0	L	11-19
10/08	Buccaneers	S	0	0	0.0	0	0	0	0	0.0	0	0	W	20-19
10/18	at Panthers	Р	2	20	10.0	11	1	0	0	0.0	0	o	W	23-16
10/26	at Rams	S	2	45	22.5	38	0	0	0	0.0	0	0	L	10-24
11/01	Saints	Р	1	2	2.0	2	0	0	0	0.0	0	0	L	23-26+
11/08	at Titans	Р	0	0	0.0	0	0	0	0	0.0	0	0	L	17-24
11/16	Vikings	Р	1	7	7.0	7	0	0	0	0.0	0	0	L	13-19
11/29	at Packers	S	1	8	8.0	8	0	0	0	0.0	0	o	L	25-41
12/06	Lions	S	5	37	7.4	13	1	0	0	0.0	0	0	L	30-34
12/13	Texans	Р	4	41	10.3	16	0	0	0	0.0	0	0	W	36-7
12/20	at Vikings	S	2	12	6.0	7	0	0	0	0.0	0	0	W	33-27
12/27	at Jaguars	S	2	18	9.0	10	0	1	-3	-3.0	-3	0	W	41-17
01/03	Packers	S	7	41	5.9	11	0	0	0	0.0	0	О	L	16-35
2020 T	OTALS	16-9	28	243	8.7	38	2	1	-3	-3.0	-3	0	8-8	

^{+ -} Overtime







Ht: 6-3 **DOB:** 10/9/91 (29) **Bears Season:** 7 Acquired: D7-14

Wt: 316 College: Boise State NFL Season: 7

Q

OFFENSIVE LINEMAN

PRO CAREER:

- Has appeared in 102 contests with 94 starts over six-plus seasons with Chicago (2014-20)
- Owns 93 consecutive starts at left tackle, the only Bear on offense to start every game at the same position the past five seasons (2016-2020)
- · His 93 consecutive starts are the third most amongst Bears offensive linemen since 1991 (Olin Kreutz and James Williams, both with 134)
- In 2015, helped the Bears offense to franchise's fourth-highest single-season gross passing total in 2015 (3,843 yards), fifth-highest single-season net passing total (3,660 yards) and sixth highest total for net yards (5,514)
- Made NFL debut on November 9, 2014 at Green Bay
 Made first NFL start on November 16, 2014 versus Minnesota as a sixth eligible lineman

HUNUDS:

• 2018: Pro Bowl selection

- 2020 SEASON (Bears) Started every game at left tackle for the fifth consecutive season
 - Helped pave the way for the Bears to rush for a season-high 199 yards and two rushing scores in the Week 15 win at Minnesota
 - Helped the Bears rush for 149 yards in the Week 1 win at Detroit, 135 in Week 2 vs. NYG and 130 in Week 3 vs. ATL
 - Playing on a bad toe, he helped pave the way for David Montgomery to rush for 103 yards in Week 12 at Green Bay
 - Helped the Bears rush for 140 yards and three rushing scores in Week 13 vs. Detroit and 169 yards and a score in the Week 14 win over the Texans

· Started 16 games at left tackle for the fourth consecutive season

2018 SEASON (Bears):

- · Started 16 games at left tackle
- Part of an offensive line that allowed just 33 sacks, tied for the third fewest in the NFC
- Started Wild Card playoff game vs. Philadelphia (1/6/19)
- Selected to the 2018 Pro Bowl

2017 SEASON (Bears):

Started all 16 games at left tackle, the second consecutive season starting all 16 games at left tackle

2016 SEASON (Bears):

- . Started all 16 games at left tackle
- . One of only two offensive players to start every game
- Helped pave the way for rookie Jordan Howard to 1,313 rushing yards (2nd in NFL)
- Helped the Bears to the 3rd most passing yards (gross and net) in franchise history

2015 SEASON (Bears):

- Appeared in all 16 contests, with 13 starts (Games 4-16) at left tackle
- Helped the Bears offense to franchise's fourth-highest single-season gross passing total in 2015 (3,843 yards), fifth-highest singleseason net passing total (3,660 yards) and sixth highest total for net yards (5,514)

- Appeared in 6 contests with 1 start in his rookie season with the Bears, spending most of his time as a sixth eligible lineman
- Made NFL debut at Green Bay (11/9) and first career start a week later vs. MIN (11/6) as a sixth eligible lineman and saw action in Games 9-14
- Inactive Games 1-5, 7 and 8 and 16, while active but did not play in Games 6 and 15

- 08/23/2017: Re-signed with Bears (four-year extension through 2021)
- 05/13/2014: Signed/draft choice with Bears (four-year contract through 2017)

COLLEGE:

- Concluded his collegiate career at Boise State (2010-13) having started 39 consecutive games, including each of the last 26 at left tackle
- . Saw action in 49 games, accounting for 39 touchdown saving blocks and 245 knockdowns
- Blocked a field goal attempt on special teams
 Named first-team All-Mountain West tackle as a senior and second-team all-conference as a junior.
- · Part of offensive line that ranked sixth nationally in sacks allowed (0.77 per game) as a junior and led the nation as a sophomore (0.62 per game)

DEDSONAL.

- Played football and basketball, earning three varsity letters in each sport at San Leandro High School (San Leandro, Calif.)
- · Named first team all-conference as an offensive tackle and second-team all-conference as a defensive end as a senior
- Earned honorable mention all-conference honors on offense as a junior
- Named first-team All-Metro, first-team all-East Bay and was selected to the "Cream of the Crop" Bay Area, which includes the top 22 players in the region 112





Named the NFLPA Community MVP for Week 16 of the 2020 season; contributed nearly \$35,000 in monetary donations and gifts to help underserved communities in his team city of Chicago and hometown of the Bay Area through his Leno Claus' 25 Day Countdown To Christmas initiative

			C	HARLES LENO JR.'S NFL REGULAR SEASON STATISTICS
DATE	TEAM	GP	GS	
2014	Bears	6	1	
2015	Bears	16	13	
2016	Bears	16	16	
2017	Bears	16	16	
2018	Bears	16	16	
2019	Bears	16	16	
2020	Bears	16	16	
NFL TO	TALS	102	94	

				CHARLES LENO JR.'S NFL POSTSEASON STATISTICS
DATE	TEAM	GP	GS	
2018	Bears	1	1	
NFL TO	TALS	1	1	

2020 GAME-BY-GAME REGULAR SEASON STATISTICS (BEARS)

			2020 GAME-DI-GAME REGULAR SEASON STATISTICS (BEARS)		
DATE	OPPONENT	P/S		W/L	SCORE
09/13	at Lions	S		W	27-23
09/20	Giants	S		w	17-13
09/27	at Falcons	S		w	30-26
10/04	Colts	S		L	11-19
10/08	Buccaneers	S		w	20-19
10/18	at Panthers	S		w	23-16
10/26	at Rams	S		L	10-24
11/01	Saints	S		L	23-26+
11/08	at Titans	S		L	17-24
11/16	Vikings	S		L	13-19
11/29	at Packers	S		L	25-41
12/06	Lions	S		L	30-34
12/13	Texans	S		w	36-7
12/20	at Vikings	S		w	33-27
12/27	at Jaguars	S		w	41-17
01/03	Packers	S		L	16-35
2020 T	OTALS	16-16		8-8	

^{+ -} Overtime











Ht: 6-3 **DOB:** 2/22/91(29) Bears Season: 3 Acquired: TR-18 (OAK) Wt: 260 College: Buffalo NFL Season: 7

LINEBACKER

00000

PRO CAREER:

- Six-time Pro Bowler (2015, 2016, 2017, 2018, 2019, 2020) and three-time Associated Press All-Pro (2015, 2016, 2018)
- · 2016 Associated Press and PFWA NFL Defensive Player of the Year
- Became the first player in NFL history to be named to the Associated Press All-Pro First Team at two positions (DE & LB) in 2015 Named to his first Pro Bowl in 2015 after finishing second in the NFL with 15.0 sacks; tied a Raiders single-game franchise record with 5.0 sacks on Dec. 13, 2015 at Denver
- Named to PFWA, Sports Illustrated and NFL.com All-Rookie Teams in 2014
- Owns 15 career multi-sack games (9 with OAK, 6 with CHI)
- Had 21.0 sacks from 2018-19, which were the most by a Bears player in his first two years with the team
 His 22 forced fumbles since the start of 2015 are tied for the most in the NFL during that span
- Has recorded at least 1.0 sack in 23 games for the Bears, with the Bears going 16-6 in those games (7-2 in 2018, 5-2 in 2019 and 4-3 in 2020)
- Has 66.5 sacks since the start of 2015, the third most in the NFL in that span; has 21.0 3rd-quarter sacks since the start of 2015, the most in the NFL; also has 41 sacks in the second half/overtime during that span, which is second best in the NFL behind only Aaron Donald
- . In his Bears debut (Week 1, 2018, at GB), he became the first player in franchise history to record a sack and an INT in his debut; recorded a sack and a forced fumble in each of the first four weeks in 2018, becoming the first player in NFL history to do so
- . In 13 primetime games with the Bears Mack has 11.0 sacks, eight forced fumbles, two fumble recoveries and two interceptions, one which was returned for a touchdown.

- 2020: Pro Bowl Selection
- 2019: Pro Bowl Selection; ranked No. 3 on NFL's Top 100
- 2018: Pro Bowl Selection, AP All-Pro, Sporting News All-Pro, PFWA All-NFL, NFC Defensive Player of the Month (September)
- 2017: Pro Bowl Selection
- 2016: AP and PFWA Defensive Player of the Year, All-Pro Selection, Pro Bowl Selection
- 2015: All-Pro Selection, Pro Bowl Selection
- 2014: PFWA All-Rookie Team

2020 SEASON (Bears):

- Led the team with 9.0 sacks on the year; recorded at least 1.0 sack in four straight games from Weeks 5-8
- Sacked Texans QB Deshaun Watson in the end zone to log the Bears first safety since the season finale of 2019 at Minnesota by former LB Nick Kwiatkoski. Also, forced a fumble on Texans RB Duke Johnson in the first quarter in the Bears Week 14 win
- . Season-high 2.0 sacks for minus-14 yards in the Week 5 win over TB; also had three QBHs and one PD
- Recorded 1.0 sack and 2 TFL in the Week 6 win at Carolina; also had 1.0 sack and a FF in Week 7 at the Rams
- · Recorded four tackles in the Week 1 win at Detroit
- Recorded his first sack of the season in the Week 2 win over the Giants, dropping QB Daniel Jones for a loss of eight yards
- · Recorded 0.5 sack and two QBHs in the win at the Falcons
- Recorded a strip-sack on Saints QB Drew Brees in the second quarter of the Week 8 matchup at Soldier Field Intercepted Vikings QB Kirk Cousins in Week 10 and returned in 33-yards (career-long) which led to a Cairo Santos field goal

- Voted to his fifth consecutive Pro Bowl after starting all 16 games for the fifth time in six years
 Finished with a team-best 8.5 sacks, 14 QBH and five forced fumbles, which ranked fourth in the NFL
 Recorded 4.5 sacks in Weeks 2-4 at Denver (1.0), at Washington (2.0) and vs. the Vikings (1.5)
 Added 1.0 sack and two passes defensed vs. the Chargers
 Also had 1.0 sack vs. the Giants and Chiefs

2018 SEASON (Bears):

- . Selected to his fourth consecutive Pro Bowl; AP, PFWA and Sporting News All-Pro
- Tied for the league lead with six forced fumbles
- Recorded a team-high 12.5 sacks, good for sixth most in the NFL
- Appeared in 14 games (13 starts), recording 47 tackles, 12.5 sacks, 11.0 tackles-for-loss, six forced fumbles, three passes defensed, two fumble recoveries and one interception (returned for a touchdown)
 Turned in an impressive debut for the Bears at GB in Week 1, recording 1.0 sack for minus-12 yards, one INT for a TD, one pass
- defensed, one forced fumble and one fumble recovery; in doing so, he became the first player since 1982, when sacks became a statistic, to record a sack, a forced fumble, a fumble recovery, an INT and touchdown in one half (source: Elios Sports Bureau)

 Named NFC Defensive Player of the Month (September)

2017 SEASON (Raiders):

- Started all 16 games and totaled a career-high 87 tackles (65 solo) to go along with 10.5 sacks
- Named to his third straight Pro Bowl
- Led the Raiders in sacks for the third consecutive season
- Was one of two defensive players in the NFL with 70+ tackles and 10+ sacks (Joey Bosa, LAC) and was the only defensive player in the NFL to tally at least 75 tackles, 10.0 sacks, five passes defensed, one forced fumble and one fumble recovery
- Recorded nine tackles (seven) and posted a sack of QB Kirk Cousins, dropping him for a 9-yard loss in the first half at WAS
- · Totaled seven tackles and a season-high two sacks at Denver
- · Recorded four tackles, one sack, one FF and one FR vs. the Giants; late in the first half with the Giants driving, took down QB Geno Smith and simultaneously took the ball away from him, recording a forced fumble and fumble recovery on the play
- · Recorded six tackles and posted his second multi-sack contest of the year vs. Dallas

2016 SEASON (Raiders):

- · Turned in one of the most impressive seasons in Raiders history while earning his second consecutive Pro Bowl selection
- Started all 16 games and totaled 77 tackles (56 solo), 11 sacks, five forced fumbles, three fumble recoveries, one INT returned for a TD and four passes defensed
- Named the Associated Press Defensive Player of the Year, becoming just the second player in franchise history (Lester Hayes, 1980) to earn the prestigious award
- to earn the prestigious awaiu

 Was also named the PFWA's Defensive Player of the Year and the NFL 101 Awards' AFC Defensive Player of the Year

 Named to the Associated Press All-Pro First Team and the Pro Football Writers of America's All-NFL Team

 Named to the Associated Press All-Pro First Team and the Pro Football Writers of America's All-NFL Team
- Named the AFC Defensive Player of the Month for November after posting 13 tackles (10), four sacks, two forced fumbles, two fumble recoveries, one INT-TD and two passes defensed, helping the Raiders go 3-0 in the month

 Earned AFC Defensive Player of the Week honors twice (Week 9 vs. Denver and Week 12 vs. Carolina)

 Led the team in sacks for the second straight season; also led team with three fumble recoveries

- Tied an NFL record by recording a sack in eight straight games from Weeks 6-14
 Tied for the team lead with seven tackles while recording a forced fumble and two sacks (10/30) at TB Recorded three tackles, two sacks, one forced fumble, one fumble recovery and one pass defensed in the victory vs. DEN, earning AFC Defensive Player of the Week honors; helped limit the Denver offense to just 33 rushing yards in the game
- · Turned in one of the finest defensive performances in NFL history vs. Carolina, becoming the first player since Charles Woodson in 2009 to record a sack, interception returned for a touchdown, forced fumble and fumble recovery in the same game; earned his second AFC Defensive Player of the Week award for his performance, his second of the month; finished the game with seven tackles, two sacks, one forced fumble, one fumble recovery, one INT-TD, and one pass defensed; tallied his first career INT and first career TD when he intercepted a screen pass and returned it six yards for the score; on the Panthers' final offensive play of the game, forced and recovered a fumble to seal the victory
- . Went on to win the AFC Defensive Player of the Month for November

- Started all 16 games and was named to his first Pro Bowl
- Became the first player in NFL history to be named to the AP All-Pro First Team at two positions (DE & LB)
- Finished second in the NFL with 15.0 sacks, falling just one sack short of the Raiders' franchise record Posted 10 sacks over a four-game stretch from Weeks 12-15 and had four multiple-sack games
- Credited with 79 tackles (58 solo), four passes defensed and two forced fumbles on the year Named AFC Defensive Player of the Week after enjoying a career performance at Denver (12/13), tying the franchise record with five
- Name arc Definite Final Properties of the Week after enjoying a career performance at Defined (12/15), typing the Haritimes sacks, matching a mark set by Pro Football Hall of Famer Howie Long in 1983; all five sacks came in the second half
 Posted second career two-sack game at CLE, getting to QB Josh McCown twice on a fourth-quarter series
 Posted another standout performance, totaling eight tackles (seven) and two sacks vs. KC

- 2014 SEASON (Raiders):

 Started all 16 games as a rookie, totaling 84 tackles (59 solo), four sacks, one forced fumble and four passes defensed

 Became just the third rookie LB in Raiders history to start all 16 games, following Matt Millen (1980) and Reggie McKenzie (1985)

 Posted first career multiple-sack game vs. SF, getting to QB Colin Kaepernick twice in the fourth quarter.

 Finished third in voting for the Associated Press Defensive Rookie of the Year Award

 Selected to the Pro Football Writers of America, Sports Illustrated and NFL.com All-Rookie Teams

 - Only rookie named to the USA Football All-Fundamentals Team, which honors 26 NFL players who exhibit exemplary football techniques for young players to emulate

TRANSACTIONS:

- 09/01/2018: Re-signed with Chicago (six-year extension through 2024)
- 09/01/2018: Traded from Oakland to Chicago (for 2019 and 2020 picks)
- 04/20/2017: Raiders exercise fifth-year option on rookie contract
- 05/15/2014: Signed/draft choice with Raiders (four-year contract; fifth-year option)

- · Played four years at Buffalo, starting all 48 games in which he appeared
- · Posted a school record 28.5 career sacks
- Totaled 327 tackles (186 solo), 28.5 sacks, 75 tackles for loss, 16 forced fumbles, three fumble recoveries, four INTs, 21 passes defensed and 31 quarterback pressures
- Earned first-team All-MAC honors for the third straight season
- · Was named the MAC Defensive Player of the Year and was awarded the Jack Lambert Award; finished second in the voting for the Butkus Award
- · Recorded two TDs on INT returns
- His 16 forced fumbles are an NCAA record and his 75 TFL tied the NCAA modern-day record (since the 2000 season)
 Started all 13 games as a senior, leading the Bulls in tackles (100), TFL (19), sacks (10.5), INTs (3) and forced fumbles (5)

PERSONAL:

- · Attended Westwood High School in Fort Pierce, Fla.
- Named first-team all-area and third-team all-state selection and helped lead the Panthers to the district title as a senior
- Recorded 140 tackles with nine sacks, three forced fumbles and two fumble recoveries
 Didn't play football until junior year of high school

REGULAR SEASON COMPARISON: DEFENSIVE - NEW ORLEANS SAINTS

			1	TACKLES								ı	MISC	
DATE OPP	W/L	GP/GS	TOT	SOLO	ASST	SACK	YDS.	INT	TFL	PD	QВН	TD	FF	FR
9/11/16 OAK @ NO	W	S	7	4	3	0.0	0	0	0	0	0	0	0	0
10/20/19 CHI vs. NO	L	S	8	8	0	0.0	0	0	0	0	1	0	0	0
11/1/20 CHI vs. NO	L	S	5	2	3	1.0	8	0	1	0	0	0	1	0
TOTALS	1/2	3/3	20	14	6	1.0	R	n	1	n	1	n	1	n

REARS 115



			KH	ALIL	MAC	K'S	NFL	REGL	JLAR	SEASC	N DE	FEN	SIVE	STA	TIS	TICS	;								
							TA	CKLE	S			IN	TERC	EPT	ION	IS	0.	FU	МВ		S	Т		МІ	SC
DATE	TEAM	GP	GS	TK	S	Α	TFL	YDS	SK	YDS	QBH	NO	YDS	LG	TD	PD	FF	FR	YDS	ΤK	S A	FF	FR	S	Α
2014	Raiders	16	16	76	59	17	16	57	4.0	29.0	12	0	0	0	0	3	1	0	0	0	0 0) (0	0	0
2015	Raiders	16	16	77	57	20	23	95	15.0	89.0	24	0	0	0	0	2	2	0	0	0	o c) (0	0	0
2016	Raiders	16	16	73	54	19	14	55	11.0	75.0	26	1	6	6t	1	3	5	3	1	0	o c) (0	0	0
2017	Raiders	16	16	78	61	17	15	71	10.5	75.5	22	0	0	0	0	3	1	1	0	0	0 0) (0	0	0
2018	Bears	14	13	47	37	10	10	59	12.5	78.0	18	1	27	27t	1	4	6	2	0	0	o c) (0	0	0
2019	Bears	16	16	47	40	7	8	38	8.5	80.5	14	0	0	0	0	4	5	1	0	0	o c) (0	0	0
2020	Bears	16	16	50	29	21	11	47	9.0	64.0	12	1	33	33	0	3	3	2	0	0	0 0) (0	0	0
NFL TO	DTALS	110	109	448	337	111	97	422	70.5	491.0	128	3	66	33	2	22	23	9	1	0	0	0	0	0	0

			К	(HAI	LILI	MΑ	CK'S	NFL	POST	SEAS	ON D	EFEN	ISIVE	ST	ATIS	TICS	;									ı
							T/	ACKLE	S			IN	TERC	EPT	ION	S	0.	. FUI	МВ			ST			MI	SC
DATE	TEAM	GP	GS	ΤK	S	Α	TFL	YDS	SK	YDS	QBH	NO	YDS	LG	TD	PD	FF	FR	YDS	ΤK	S	Α	FF	FR	S	Α
2016	Raiders	1	1	11	8	3	2	5	0.0	0.0	0	0	0	0	0	0	0	0	0	0	0	0	0	0	0	0
2018	Bears	1	1	6	5	1	1	3	0.0	0.0	2	0	0	0	0	0	0	0	0	0	0	0	0	0	0	0
NFL TO	DTALS	2	2	17	13	4	3	8	0.0	0.0	2	0	0	0	0	0	0	0	0	0	0	0	0	0	0	0

SINGLE-GAME HIGHS: DEFENSIVE

Total Tackles Sacks Passes Defensed Forced Fumbles **Fumble Recoveries** 11 vs. Arizona Cardinals, Oct 19, 2014 5.0 at Denver Broncos, Dec 13, 2015 2 vs. Los Angeles Chargers, Oct 27, 2019

1 vs. Houston Texans, Dec 13, 2020 ...8 more at 1.

2 at Washington, Sep 23, 2019

Tackles For Loss Interceptions

Interception Return Yards Safeties

5 at Denver Broncos, Dec 13, 2015 1 vs. Minnesota Vikings, Nov 16, 2020

...2 more at 1.

33 vs. Minnesota Vikings, Nov 16, 2020 1 vs. Houston Texans, Dec 13, 2020

SINGLE-GAME HIGHS - POSTSEASON: DEFENSIVE


Total Tackles 11 at Houston Texans, Jan 07, 2017 **Tackles For Loss** 2 at Houston Texans, Jan 07, 2017

2020 GAME-BY-GAME REGULAR SEASON STATISTICS (BEARS)

					T	ACKLE	s			INT	ERC	EPT	ION	S	0.	FUN	1В	•	ST		- 1	MIS	c		
DATE	OPPONENT	P/S	тк	S	A SK	YDS	TFL	YDS (QВН	NO	YDS	LG	TD	PD	FF	FR '	YDS	TK:	5 A	FF	FR	S	Α	W/L	SCORE
09/13	at Lions	S	4	2	2 0.0	0.0	0	0	1	0	0	0	0	0	0	0	0	0	0 0	0	0	0	0	W	27-23
09/20	Giants	S	3	2	1 1.0	8.0	1	8	1	0	0	0	0	0	0	1	0	0	0 0	0	0	0	o	W	17-13
09/27	at Falcons	S	5	1	4 0.5	3.5	0	0	2	0	0	0	0	0	0	0	0	0	0 0	0	0	0	0	W	30-26
10/04	Colts	S	2	2	0.0	0.0	1	0	0	0	0	0	0	0	0	0	0	0	0 0	0	0	0	0	L	11-19
10/08	Buccaneers	S	3	2	1 2.0	14.0	2	14	3	0	0	0	0	1	0	0	0	0	0 0	0	0	0	0	W	20-19
10/18	at Panthers	S	4	2	2 1.0	5.0	2	5	1	0	0	0	0	0	0	0	0	0	0 0	0	0	0	0	W	23-16
10/26	at Rams	S	4	4	0 1.0	9.0	1	3	1	0	0	0	0	0	1	0	0	0	0 0	0	0	0	0	L	10-24
11/01	Saints	S	5	2	3 1.0	8.0	1	3	0	0	0	0	0	0	1	0	0	0	0 0	0	0	0	0	L	23-26+
11/08	at Titans	S	3	3	0.0	0.0	0	0	0	0	0	0	0	0	0	0	0	0	0 0	0	0	0	0	L	17-24
11/16	Vikings	S	3	2	1 0.0	0.0	0	0	0	1	33	33	0	1	0	0	0	0	0 0	0	0	0	0	L	13-19
11/29	at Packers	S	3	0	3 0.0	0.0	0	0	0	0	0	0	0	0	0	0	0	0	0 0	0	0	0	0	L	25-41
12/06	Lions	S	0	0	0.0	0.0	0	0	0	0	0	0	0	0	0	0	0	0	0 0	0	0	0	0	L	30-34
12/13	Texans	S	2	1	1 1.0	9.0	1	9	1	0	0	0	0	1	1	1	0	0	0 0	0	0	0	0	W	36-7
12/20	at Vikings	S	3	1	2 0.5	4.5	0	0	1	0	0	0	0	0	0	0	0	0	0 0	0	0	0	0	W	33-27
12/27	at Jaguars	S	2	2	0.0	0.0	1	2	0	0	0	0	0	0	0	0	0	0	0 0	0	0	0	0	W	41-17
01/03	Packers	S	4	3	1 1.0	3.0	1	3	1	0	0	0	0	0	0	0	0	0	0 0	0	0	0	0	L	16-35
2020 T	OTALS	16-16	50	29	21 9.0	64.0	11	47	12	1	33	33	n	3	3	2	n	n	n n	n	n	n	n	8-8	

+ - Overtime





Ht: 6-7 DOB: 8/11/92 (28) Bears Season: 1 Acquired: PS-20 (PIT) Wt: 352 College: Tennessee NFL Season: 7

DEFENSIVE TACKLE

PRO CAREER:

- . In his seventh NFL season and first with the Bears
- · Spent his first six seasons with the Steelers where he played in 76 games with three starts

- Acquired prior to the game at the Falcons; inactive in Weeks 3-5, 14, 16-17
- Was on the practice squad in Weeks 6-9
- . Made his Bears debut in Week 10 vs. Minnesota, recording one tackle.
- · Made three stops in Week 12 at Green Bay

		DAI	NIEL	M	ccu	ILLE	RS' I	NFL R	EGU	LAR S	SEASC)N D	EFEN	SIVE	ST	ATIS	TIC	S								
							TA	CKLE	S			IN	TERC	EPT	ION	S	0.	FUI	ΜВ			ST			МІ	SC
DATE	TEAM	GP (is T	ľK	S	Α	TFL	YDS	SK	YDS	QBH	NO	YDS	LG	TD	PD	FF	FR	YDS	ΤK	s	Α	FF	FR	S	Α
2014	Steelers	9	1	2	1	1	0	0	0.0	0.0	0	0	0	0	0	0	0	0	0	0	0	0	0	0	0	0
2015	Steelers	12	0	8	4	4	0	0	0.5	3.0	1	0	0	0	0	0	0	0	0	0	0	0	0	0	0	0
2016	Steelers	16	1	17	10	7	1	8	1.0	8.0	3	0	0	0	0	1	0	0	0	0	0	0	0	0	0	0
2017	Steelers	5	0	1	1	0	0	0	0.0	0.0	0	0	0	0	0	0	0	0	0	0	0	0	0	0	0	0
2018	Steelers	15	1	5	2	3	1	4	1.0	4.0	1	0	0	o	0	0	О	0	0	0	0	0	0	0	0	0
2019	Steelers	16	0	8	3	5	0	0	0.0	0.0	0	0	0	0	0	1	0	0	0	0	0	0	0	0	0	0
2020	Steelers	0	0	0	0	0	0	0	0.0	0.0	0	0	0	0	0	0	0	0	0	0	0	0	0	0	0	0
						'	Wen	t fron	n Pit	tsbu	gh to	Chic	ago.	'				'								
2020	Bears	3	0	8	3	5	0	0	0.0	0.0	0	0	0	0	0	0	0	0	0	0	0	0	0	0	0	0
2020	TOTAL	3	0	8	3	5	0	0	0.0	0.0	0	0	0	0	0	0	0	0	0	0	0	0	0	0	0	0
NFL TO	OTALS	76	3 4	19	24	25	2	12	2.5	15.0	5	0	0	0	0	2	0	0	0	0	0	0	0	0	0	0

		D	ANIE	LI	۷CC	ULLE	RS' N	FL P	OSTSI	EASOI	N DE	FENS	IVE	STA	TIST	ıcs									
						T.	ACKL	ES			IN	TERC	EPT	ION	S	0	. FUI	МВ			ST			MI	SC
DATE	TEAM	GP G	S TH	9	5 A	TFL	YDS	SK	YDS	QBH	NO	YDS	LG	TD	PD	FF	FR	YDS	TK	S	Α	FF	FR	S	Α
2014	Steelers	1	0 .	1 () 1	0	0	0.0	0.0	0	0	0	0	0	0	0	0	0	0	0	0	0	0	0	0
2015	Steelers	2	0 0	0	o (c	0	0	0.0	0.0	0	0	0	0	0	0	0	0	0	0	0	0	0	0	o	0
2016	Steelers	3	0 0	0	o (c	0	0	0.0	0.0	0	0	0	0	0	0	0	0	0	0	0	0	0	0	o	0
2017	Steelers	0	0 0	0	o (c	0	0	0.0	0.0	0	0	0	0	0	0	0	0	0	0	0	0	0	0	o	0
NFL TO	DTALS	6	0 '	1) 1	0	0	0.0	0.0	0	0	0	0	0	0	0	0	0	0	0	0	0	0	0	0

SINGLE-GAME HIGHS: DEFENSIVE

Total Tackles 5 vs. Cleveland Browns, Jan 01, 2017 **Passes Defensed** 1 at Los Angeles Chargers, Oct 13, 2019 1.0 vs. Kansas City Chiefs, Sep 16, 2018 Sacks

...1 more at 1.

...1 more at 1.0. **Tackles For Loss** 1 vs. Kansas City Chiefs, Sep 16, 2018

...1 more at 1.

SINGLE-GAME HIGHS - POSTSEASON: DEFENSIVE

Total Tackles 1 vs. Baltimore Ravens, Jan 03, 2015





2020 GAME-BY-GAME REGULAR SEASON STATISTICS (STEELERS/BEARS)

				T.	ACKLE	S			INT	ERCE	PTIC	ONS		0. I	FUME	1		ST	•		MIS	c		
DATE	OPPONENT	P/S	TK S	A SK	YDS T	FL Y	DS I	QBH	NO Y	/DS L	.G T	D PC	F	F	R Y	05	TK	S A	FF	FR	S	Α	W/L	SCORE
09/14	at Giants								D	ID NO	T Pl	LAY										Т	W	26-16
09/20	Broncos								D	ID NO	T PI	LAY										1	W	26-21
								Wen	t fro	m Ste	eler	rs to I	Bea	ırs.								-		
09/27	at Falcons								ON	INAC	TIVE	LIST											W	30-26
10/04	Colts								ON	INAC	TIVE	LIST											L	11-19
10/08	Buccaneers									INAC	TIV	E											W	20-19
10/18	at Panthers								PR/	ACTIC	E SC	DAUÇ											W	23-16
10/26	at Rams								PR/	ACTIC	E SC	DAUÇ											L	10-24
11/01	Saints								PR/	ACTIC	E SC	DAUÇ											L	23-26+
11/08	at Titans								PR/	ACTIC	E SC	DAUÇ											L	17-24
11/16	Vikings	Р	1 0	1 0.0	0.0	0	0	0	0	0	0	0 0	þ	0	0	0	0	0 0	0	0	0	0	L	13-19
11/29	at Packers	Р	3 0	3 0.0	0.0	0	0	0	0	0	0	0 0)	0	0	0	0	0 0	0	0	0	0	L	25-41
12/06	Lions									INAC	TIV	E											L	30-34
12/13	Texans								ON	INAC	TIVE	LIST											W	36-7
12/20	at Vikings							DID	TOV	PLAY	(NC	N-IN	JUI	RY)								1	W	33-27
12/27	at Jaguars								ON	INAC	TIVE	LIST	-									1	W	41-17
01/03	Packers								ON	INAC	TIVE	LIST										1	L	16-35
2020 T	OTALS	2-0	4 0	4 0.0	0.0	0	0	0	0	0	0	0 0	ı	0	0	0	0	0 0	0	0	0	0	8-8	

^{+ -} Overtime





Ht: 5-11 **DOB:** 12/19/87 (33) Bears Season: 9 Acquired: TR-12 (HOU)

Wt: 202 College: Northwestern NFL Season: 11

DEFENSIVE BACK

PRO CAREER:

- Has appeared in 142 contests (5 starts) over 11 seasons with Houston (2010-11) and Chicago (2012-20)
- · Has 101 STTs, one blocked punt (which was returned by the Bears for a touchdown), one blocked FG, one forced fumble and three fumble recoveries on special teams
- His 85 special teams tackles leads the Bears since joining the team in 2012
- Has ranked in the top 3 on the Bears in special teams tackles in each of his eight seasons with the Bears
- Also owns 11 kickoff returns for 230 yards (20.9 avg)

HONORS:

• 2012; NFC Special Teams Player of the Week (11/4/12)

2020 SEASON (Bears)

- Played on special teams in 11 games outside of Weeks 4-5, 7 and 10-11 (inactive)
 Saw extensive time in the defensive backfield in Week 15 at Minnesota and recorded the game-clinching interception on the game's final play
- Season-high three special teams tackles in the Week 14 win over the Texans.
- Recorded two special teams tackles in wins at the Falcons and Panthers; also downed a punt inside the 5-yard line at Carolina
- Recorded a fumble recovery on special teams in the third quarter in Week 16 at Jacksonville, setting up a David Montgomery touchdown and a 27-10 lead
- · Had two special teams tackles, including one that put him over 100 for his career, in Week 17 against the Packers

2019 SEASON (Bears):

- Appeared in nine games as a reserve, recording three tackles, one pass defense and one forced fumble ... added eight STTs
- Inactive for Weeks 2-3 and 13
- · Placed on injured reserve in Week 14

2018 SEASON (Bears):

- · Appeared in 15 games (one start), recording 21 tackles, one sack, one interception, four passes defensed and two tackles for loss
- Recorded his first career sack at Arizona (9/23)
- · Adds three specials teams tackles
- Started Wild Card playoff game, recording three tackles, three passes defensed and one tackle for loss

2017 SEASON (Bears):

 Appeared in 13 games as a reserve, recording one tackle, a blocked FG and a fumble recovery on special teams and added 12 special teams tackles

2016 SEASON (Bears):

 Appeared in all 16 games as a reserve defensive back and special teams contributor; recorded 3 tackles while leading the team with 13 special teams tackles

2015 SEASON (Bears):

- Saw action in all 16 contests, starting 4 (Games 1, 3 & 5-6) in a 3 CB-set, collecting 19 tackles and 3 pass breakups
- Led the Bears with a career-high 17 special teams tackles

2014 SEASON (Bears):

- Appeared in 12 games; totaled 13 special teams tackles, which ranked second on the team
- Added 1 FR off a muffed punt and 4 defensive tackles

2013 SEASON (Bears):

- · Played in 15 games with 1 start, the first of his career
- · Finished second on the Bears with 15 special teams tackles

- . Finished tied for third on the team with 10 STTs in 12 games
- Helped the Bears set a franchise record in punt coverage allowing 3.4 ypr
- Recovered 1 fumble
- Named NFC Special Teams Player of the Week after blocking a punt week 9 at TEN (11/4/12), which was returned for a Bears touchdown

2011 SEASON (Texans):

- Recorded 5 STTs in 9 games played in Houston
 Returned 10 kickoffs for 205 yards (20.5 avg)

2010 SEASON (Texans):

Saw action in 14 games with the Texans; made 11 special teams tackles, 2 defensive tackles and 1 INT

- 04/16/2020: Re-signed with Bears/UFA (one-year contract through 2020)
- 03/27/2018: Re-signed with Bears/UFA (two-year contract through 2019)







- 03/10/2016: Re-signed with Bears/UFA (two-year contract through 2017)
- 04/01/2015: Re-signed with Bears/UFA (one-year contract through 2015)
- 03/19/2014: Re-signed with Bears/UFA (one-year contract through 2014)
 08/31/2012: Traded from Texans to Bears (for FB Tyler Clutts)
- . 05/28/2010: Signed/draft choice with Texans (four-year contract)

COLLEGE:

- . Finished sixth on NU's career INT list with nine and third on NU's career PBU list with 30
- 2009 First Team All-Big Ten selection by media
- . Team's 2009 defensive most valuable player; ranked first in Big Ten and eighth nationally in INTs

- · Attended Richwoods High School (Peoria, III.) where he earned team MVP and all-state honors (played eight different positions his senior year)
- Earned all-state honors from the Champaign-Urbana News-Gazette
- First team Peoria Journal Star all-conference selection in 2005
- · Won the Illinois state long jump his junior year

		SI	HERF	RICK	MC	M	ANIS	NFL	REG	ULAF	SEAS	SON	DEFE	NSI	VE S	TAT	IST	ICS								
							TA	CKLE	S			IN	TERC	EPT	ION	S	0.	FU	МВ			ST			MI	sc
DATE	TEAM	GP	GS	ΤK	S	Α	TFL	YDS	SK	YDS	QBH	NO	YDS	LG	TD	PD	FF	FR	YDS	TK	S	Α	FF	FR	S	Α
2010	Texans	14	0	2	1	1	0	0	0.0	0.0	0	1	1	1	0	1	0	0	0	11	8	3	0	0	0	0
2011	Texans	9	0	0	0	o	0	0	0.0	0.0	0	0	o	0	0	0	0	0	0	5	4	1	1	0	o	0
2012	Bears	12	0	0	0	o	0	0	0.0	0.0	0	0	o	0	0	0	0	0	0	7	4	3	0	1	0	0
2013	Bears	15	1	1	1	0	0	0	0.0	0.0	0	0	o	0	0	1	0	0	0	9	7	2	0	0	0	0
2014	Bears	12	0	4	3	1	0	0	0.0	0.0	0	0	o	0	0	0	0	0	0	8	7	1	0	1	o	0
2015	Bears	16	4	16	12	4	0	0	0.0	0.0	0	0	О	0	0	0	0	0	0	13	11	2	0	0	0	0
2016	Bears	16	0	3	3	О	0	0	0.0	0.0	0	0	o	0	0	0	0	0	0	13	12	1	0	0	0	0
2017	Bears	13	0	1	1	o	0	0	0.0	0.0	0	0	o	0	0	0	0	0	0	12	7	5	0	1	o	0
2018	Bears	15	0	22	20	2	2	12	1.0	7.0	3	1	О	0	0	4	0	0	0	4	4	0	0	0	0	0
2019	Bears	9	0	3	3	О	0	0	0.0	0.0	0	0	О	0	0	1	1	0	0	8	6	2	0	0	0	0
2020	Bears	11	0	1	1	o	0	0	0.0	0.0	0	1	О	0	0	1	0	0	0	11	10	1	1	1	0	0
NFL TO	DTALS	142	5	53	45	8	2	12	1.0	7.0	3	3	1	1	0	8	1	0	0	101	80	21	2	4	0	0

			SHE	RRI	CK	М	CMAI	NIS' N	IFL P	osts	EASO	N DE	FENS	IVE	STA	TIST	rics								ı	
							T/	ACKL	ES			IN	TERC	EPT	ION	s	0.	. FUI	МВ			ST			MIS	SC
DATE	TEAM	GP	GS	ΤK	S	Α	TFL	YDS	SK	YDS	QBH	NO	YDS	LG	TD	PD	FF	FR	YDS	ΤK	S	Α	FF	FR	S	Α
2011	Texans	2	0	0	0	0	0	0	0.0	0.0	0	0	0	0	0	0	0	0	0	1	0	1	0	0	0	0
2018	Bears	1	1	3	2	1	1	1	0.0	0.0	0	0	0	0	0	3	0	0	0	0	0	0	0	0	0	0
NFL T	DTALS	3	1	3	2	1	1	1	0.0	0.0	0	0	0	0	0	3	0	0	0	1	0	1	0	0	0	0

SINGLE-GAME HIGHS: DEFENSIVE

Total Tackles	7 vs. Los Angeles Rams, Dec 09, 2018	Interceptions	1 at Minnesota Vikings, Dec 20, 2020
	1 more at 7.		2 more at 1.
Sacks	1.0 at Arizona Cardinals, Sep 23, 2018	Interception Return Yards	1 vs. New York Giants, Oct 10, 2010
Daccas Defensed	2 vs. Croop Pay Backers, Dec 16, 2019	Enocial Teams Tackles	2 vs. Houston Toyons, Doc 12, 2020

1 at Oakland Raiders, Oct 06, 2019 Forced Fumbles ...6 more at 3. Tackles For Loss 1 vs. Los Angeles Rams, Dec 09, 2018 1 vs. Houston Texans, Dec 13, 2020 **Special Teams Forced Fumbles**

...1 more at 1. ...1 more at 1.

Special Teams Fumble Recoveries 1 at Jacksonville Jaguars, Dec 27, 2020

...3 more at 1.

SINGLE-GAME HIGHS - POSTSEASON: DEFENSIVE

3 vs. Philadelphia Eagles, Jan 06, 2019 1 vs. Philadelphia Eagles, Jan 06, 2019 **Total Tackles** Tackles For Loss Passes Defensed 3 vs. Philadelphia Eagles, Jan 06, 2019 1 vs. Cincinnati Bengals, Jan 07, 2012 Special Teams Tackles

SINGLE-GAME HIGHS: RUSHING/RECEIVING

All-purpose yards	67 vs. Cleveland Browns, Nov 06, 2011	Longest Kickoff Return	45 at Jacksonville Jaguars, Nov 27, 2011
Kickoff Returns	3 at Cincinnati Bengals, Dec 11, 2011	Punt Returns	1 at Minnesota Vikings, Dec 28, 2014
	2 more at 3.	Special Teams Tackles	3 vs. Houston Texans, Dec 13, 2020
Kickoff Return Yards	67 vs. Cleveland Browns, Nov 06, 2011		6 more at 3.



2020 GAME-BY-GAME REGULAR SEASON STATISTICS (BEARS)

					TA	CKLES			П	INT	ERCE	PT	ION	s	0.	FUMI	В		:	ST			MIS	SC		
DATE	OPPONENT	P/S	TK S	A S	ΚY	DS TFI	L YDS	QBH	I	10 Y	'DS	LG	TD I	PD	FF	FR Y	DS	ΤK	S	Α	FF I	FR	S	Α	W/L	SCORE
09/13	at Lions	Р	0.0	0 0.	0 (0.0) () (П	0	0	0	0	0	0	0	0	0	0	0	0	0	0	0	W	27-23
09/20	Giants	Р	0.0	0 0.	0 (0.0	0 0) (ı	0	0	0	0	0	0	0	0	0	0	0	0	0	0	0	W	17-13
09/27	at Falcons	Р	0.0	0 0.	0 0	0.0	0 0) (ı	0	0	0	0	0	0	0	0	2	2	0	0	0	0	0	W	30-26
10/04	Colts									ON	INA	CTI	/E L	IST											L	11-19
10/08	Buccaneers										INA	CTI	VE												W	20-19
10/18	at Panthers	Р	0.0	0 0.	0 0	0.0	0 0) (ı	0	0	0	0	0	0	0	0	2	1	1	0	0	0	0	W	23-16
10/26	at Rams									ON	INA	CTI	/E L	IST											L	10-24
11/01	Saints	Р	0.0	0 0.	0 (0.0	0 0) (ı	0	0	0	0	0	0	0	0	0	0	0	0	0	0	0	L	23-26+
11/08	at Titans	Р	0.0	0 0.	0 (0.0	0 0) (ı	0	0	0	0	0	0	0	0	1	1	0	0	0	0	0	L	17-24
11/16	Vikings									ON	INA	CTI	/E L	IST											L	13-19
11/29	at Packers										INA	CTI	VE												L	25-41
12/06	Lions	Р	0.0	0 0.	0 (0.0	0 0) (ı	0	0	0	0	0	0	0	0	0	0	0	0	0	0	0	L	30-34
12/13	Texans	Р	0.0	0 0.	0 (0.0	0 0) (ı	0	0	0	0	0	0	0	0	3	3	0	1	0	0	0	W	36-7
12/20	at Vikings	Р	0.0	0 0.	0 (0.0	0 0) (ı	1	0	0	0	1	0	0	0	0	0	0	0	0	0	0	W	33-27
12/27	at Jaguars	Р	1 1	l o 0.	0 (0.0	0 0) (ı	0	0	0	0	0	0	0	0	1	1	0	0	1	0	0	W	41-17
01/03	Packers	Р	0.0	0 0.	0 (0.0	0 0) (ı	0	0	0	0	0	0	0	0	2	2	0	0	0	0	0	L	16-35
2020 T	OTALS	11-0	1 1	0 0.	0 (0.0 (0 0	0		1	0	0	0	1	0	0	0	11	10	1	1	1	0	0	8-8	

^{+ -} Overtime









Ht: 5-11 **DOB:** 10/9/94 (26) Bears Season: 3 Acquired: D2b-18 Wt: 198 College: Memphis NFL Season: 3

WIDE RECEIVER

PRO CAREER:

- Has played in 47 games with 17 starts, catching 134 passes for 1,564 yards (11.7 avg) and 11 touchdowns
- Caught seven touchdowns in 2018, the second most among rookie wide receivers that season

- Played in all 16 games with six starts, catching 49 passes for 485 yards and two touchdowns
- · Caught a season-high eight passes for 73 yards in the Week 8 overtime loss to the Saints
- · Caught four passes for 76 yards in the Week 1 win at Detroit, including a 27-yard touchdown from QB Mitchell Trubisky late in the fourth quarter to give Chicago the lead
- Caught the game winning 28-yard touchdown from QB Nick Foles late in the fourth quarter in the come-from-behind win at the Falcons in Week 3; also rushed one time for 9 yards
- Caught four passes for 28 yards in the Week 5 win over the Buccaneers
- Caught five passes for 59 yards in the Week 9 loss at the Titans, including a season-long 34-yarder
- Caught another five passes for 56 yards in Week 13 vs. the Lions

2019 SEASON (Bears):

- · Appeared in 16 games with seven starts, including the final five games of the season
- Finished second on the team with 656 receiving yards on 52 catches with two TDs
- Led the team with 12.6 yards per reception (min. 2 per game)
 From Weeks 11-15, recorded 33 catches for 431 yards (13.1 avg) and two scores, with two 100-yard receiving games
- Set career-highs with nine catches and 140 yards receiving in the Thanksgiving win at Detroit; caught three passes for 78 yards on the
 fourth-quarter game-winning drive; first an 11-yarder on first and 15, then a 35-yarder on third and 4, before a 32-yarder on third and 5, taking the Bears inside the Lions 2-yard line

 • Caught another nine passes for 118 yards and a TD in Week 15 at Green Bay
- Caught six passes for 77 yards in a home win over the Giants in Week 12

2018 SEASON (Bears):

- Appeared in 15 games (four starts), catching 33 passes for 423 yards (12.8 avg) and seven touchdowns
 His seven touchdowns are most by a Bears rookie wideout since 1996 and ranked second among rookies in the NFL in 2018 (Calvin Ridley Atlanta)
- Also rushed six times for 26 yards (4.3 avg)
 Caught first career touchdown on Monday Night Football on a 10-yard pass from Mitchell Trubisky
- Hauled in his second of the season on a 29-yard touchdown pass in the fourth quarter in Week 6 at the Dolphins
 Caught a four-yard touchdown in the third quarter in a Week 7 home win over the Jets
- Logged a season-high 122 receiving yards on five catches in a win vs. Detroit in Week 10, including a 45-yard touchdown in the second quarter; later caught a career-long 55-yarder from Trubisky in the third quarter

 • Caught an 18-yard touchdown on Sunday Night Football in a Week 11 home win over the Vikings
- Caught a diving 1-yard pass from RB Tarik Cohen with: 03 seconds remaining in regulation to force overtime
- . Caught a four-yard touchdown pass in a Week 16 win at San Francisco right before halftime
- Caught three passes for 34 yards in Wild Card playoff game vs. Philadelphia (1/6/19)

• 05/10/2018: Signed/draft choice with Bears (four-year contract through 2021)

COLLEGE:

- Started 30-of-38 career contests at Memphis, recording 238 receptions for 3,590 yards (15.1 avg) and 37 touchdowns
 Added 31 carries for 148 yards (4.8 avg) and 3 touchdowns on the ground
 2017 Consensus All-American, the first non-specialist to win that honor at Memphis

- Graduated from Memphis with career, single season and single game records for catches, yards receiving and touchdown receptions Miller and Isaac Bruce are the only 2 Memphis 1,000 yard, single-season receivers in school history
- · Caught a pass in every game he played

PERSONAL:

· Played at Boyd Anderson High School in Lauderdale Lakes, Florida under coach Wayne Blair

DECILI AD SEASON COMPADISON: DECEIVING - NEW ODLEANS SAINTS

DATE OPP	W/L GP/GS	REC	YDS.	AVG.	TD	LG	TGTS	YAC
10/20/19 CHI vs. NO	L S	5	64	12.8	0	28	9	20
11/1/20 CHI vs. NO	L S	8	73	9.1	0	16	11	19
TOTALS	0/2 2/2	13	137	10.5	0	28	20	39



		AN	THONY	MILLER'S I	NFL REGUL	AR SEASOI	N RUSHI	NG/REC	EIVING ST	ATISTICS			
					REC	EIVING				RU	SHING		
DATE	TEAM	GP	GS	NO.	YDS.	AVG.	LG	TD	NO.	YDS.	AVG.	LG	TD
2018	Bears	15	4	33	423	12.8	55	7	6	26	4.3	9	0
2019	Bears	16	7	52	656	12.6	35	2	1	-1	-1.0	-1	0
2020	Bears	16	6	49	485	9.9	34	2	2	12	6.0	9	0
NFL TO	TALS	47	17	134	1,564	11.7	55	11	9	37	4.1	9	0

			OHTMA	NY MILLER	'S NFL POS	TSEASON	RUSHIN	G/RECE	IVING STA	TISTICS			
					RE	CEIVING				RU	SHING		
DATE	TEAM	GP	GS	NO.	YDS.	AVG.	LG	TD	NO.	YDS.	AVG.	LG	TD
2018	Bears	1	0	3	34	11.3	23	0	0	0	0.0	0	0
NFL TO	OTALS	1	0	3	34	11.3	23	0	0	0	0.0	0	0

		AN	ITHONY M	LLER'S NFI	L REGULA	AR SEAS	ON RETURI	N STATIS	TICS			
			KICKOFF	RETURNS					PUNT RETU	IRNS		
DATE	TEAM	RET.	YDS.	AVG.	LG	TD	NO.	FC	YDS.	AVG.	LG	TD
2018	Bears	6	139	23.2	31	0	0	0	0	0.0	0	0
2019	Bears	1	28	28.0	28	0	0	0	0	0.0	0	0
2020	Bears	1	16	16.0	16	0	5	3	55	11.0	32	0
NFL TO	OTALS	8	183	22.9	31	0	5	3	55	11.0	32	0

SINGLE-GAME HIGHS: RUSHING/RECEIVING

Rush Attempts	2 at Minnesota Vikings, Dec 30, 2018	Kickoff Return Yards	75 vs. Green Bay Packers, Dec 16, 2018
Rushing Yards	9 at Atlanta Falcons, Sep 27, 2020	Longest Kickoff Return	31 vs. Green Bay Packers, Dec 16, 2018
	1 more at 9.	Fair Catches	2 vs. Houston Texans, Dec 13, 2020
Longest Runs	9 at Atlanta Falcons, Sep 27, 2020	Punt Return Yards	44 vs. Minnesota Vikings, Nov 16, 2020
	1 more at 9.	Longest Punt Return	32 vs. Minnesota Vikings, Nov 16, 2020
Receptions	9 at Green Bay Packers, Dec 15, 2019	Punt Returns	2 vs. Minnesota Vikings, Nov 16, 2020
	1 more at 9.	Special Teams Tackles	1 vs. Detroit Lions, Nov 10, 2019
Receiving Yards	140 at Detroit Lions, Nov 28, 2019		2 more at 1.
Longest Receptions	55 vs. Detroit Lions, Nov 11, 2018	Miscellaneous Tackles	1 vs. Green Bay Packers, Jan 03, 2021
Receiving TDs	1 at Atlanta Falcons, Sep 27, 2020		7 more at 1.
	10 more at 1.	Most TDs	1 at Atlanta Falcons, Sep 27, 2020
All-purpose yards	140 at Detroit Lions, Nov 28, 2019		10 more at 1.
Kickoff Returns	3 vs. Green Bay Packers, Dec 16, 2018		

SINGLE-GAME HIGHS - POSTSEASON: RUSHING/RECEIVING

Receptions Receiving Yards 3 vs. Philadelphia Eagles, Jan 06, 2019 **Longest Receptions** 23 vs. Philadelphia Eagles, Jan 06, 2019 All-purpose yards 34 vs. Philadelphia Eagles, Jan 06, 2019 34 vs. Philadelphia Eagles, Jan 06, 2019

100-YARD RECEIVING GAMES (3): REGULAR SEASON

			(5,		
DATE	TEAM	NO.	YDS.	AVG.	LG	TD
11/11/18	LIONS	5	122	24.4	55	1
11/28/19	at Lions	9	140	15.6	35	0
12/15/19	at Packers	9	118	13.1	33	1



2020 GAME-BY-GAME REGULAR SEASON STATISTICS (BEARS)

				REC	EIVING				RU:	SHING				
DATE	OPPONENT	P/S	NO.	YDS.	AVG.	LG	TD	NO.	YDS.	AVG.	LG	TD	W/L	SCORE
09/13	at Lions	Р	4	76	19.0	27t	1	0	0	0.0	0	0	W	27-23
09/20	Giants	Р	0	0	0.0	0	0	0	0	0.0	0	0	w	17-13
09/27	at Falcons	Р	2	41	20.5	28t	1	1	9	9.0	9	0	W	30-26
10/04	Colts	Р	3	16	5.3	12	О	0	0	0.0	0	0	L	11-19
10/08	Buccaneers	Р	4	28	7.0	10	0	0	0	0.0	0	0	W	20-19
10/18	at Panthers	S	3	8	2.7	4	О	0	0	0.0	0	0	w	23-16
10/26	at Rams	Р	3	20	6.7	8	0	0	0	0.0	0	0	L	10-24
11/01	Saints	S	8	73	9.1	16	0	0	0	0.0	0	0	L	23-26+
11/08	at Titans	Р	5	59	11.8	34	О	0	0	0.0	0	0	L	17-24
11/16	Vikings	S	2	28	14.0	21	О	0	0	0.0	0	0	L	13-19
11/29	at Packers	Р	3	28	9.3	12	О	0	0	0.0	0	0	L	25-41
12/06	Lions	S	5	56	11.2	19	0	1	3	3.0	3	0	L	30-34
12/13	Texans	S	2	16	8.0	10	0	0	0	0.0	0	0	W	36-7
12/20	at Vikings	Р	1	13	13.0	13	О	0	0	0.0	0	0	w	33-27
12/27	at Jaguars	S	2	10	5.0	8	О	0	0	0.0	0	0	w	41-17
01/03	Packers	Р	2	13	6.5	7	О	0	0	0.0	0	0	L	16-35
2020 T	OTALS	16-6	49	485	9.9	34	2	2	12	6.0	9	0	8-8	

^{+ -} Overtime







Ht: 6-5 **DOB:** 10/4/90 (30) Bears Season: 1 Acquired: UFA-20 (HOU)

Wt: 238 College: LSU NFL Season: 8

LINEBACKER

PRO CAREER:

- · Has played in 126 career games with 40 starts at linebacker; also owns one postseason start at LB for the Seahawks in the 2018 wild card loss to the Cowboys
- . Has 211 career tackles, including 44 on special teams to go with 12.5 sacks
- Started a career-high 14 of 16 games at linebacker for the Seahawks in 2018

- Played in all 16 games with three starts at OLB in Weeks 1-3
- . Season-high five tackles in Week 8 vs. NO; recorded four tackles, including three solo, in Week 1 at Detroit
- · Recoded his first sack of the season in the Week 2 win over the Giants
- · Also had a half sack and a QBH in the win at the Panthers in Week 6
- · Recorded four tackles, including two TFL, in Week 7 at the Rams
- Recorded an 11-yard rush on a fake punt in Week 9 at the Titans, converting a first down
- . Logged three tackles and one QB hit in Week 10 vs. Minnesota
- . Recorded 1.0 sack in Week 13 vs. the Lions

2019 SEASON (Houston):

- · Played in all 16 games (one start) and contributed mostly on special teams, totaling five special teams tackles and one tackle and two quarterback hits on defense
- . Made his Texans debut in the season opener at New Orleans
- · Registered one special teams tackle at Baltimore · Made his first start of the season on defense and logged a season-high two special teams tackles in the win over New England
- Finished with one total tackle and two quarterback hits vs. Tennessee (12/29), notching his fifth career game with multiple quarterback hits and first since Week 7 of the 2017 season vs. Jacksonville
- Contributed on both defense and special teams in the win over Buffalo in the Wild Card Round (1/4/20)
- Notched his first career punt block in the Divisional Round at Kansas City (1/12/20) that was recovered by CB Lonnie Johnson Jr. and returned for a touchdown; notched the first blocked punt for Houston since Week 1 of the 2014 season vs. Washington (Alfred Blue) and first in the postseason in franchise history

2018 SEASON (Seattle):

- Appeared in all 16 games for the Seahawks and started in a career-high 14 games as an outside linebacker and key special teams contributor
- Tallied 36 total tackles (28 solo) on the season and added three tackles for loss, one sack, two quarterback hits, one pass defensed. one forced fumble and led the team with 12 special teams tackles
- · Notched his only sack of the season against the Cowboys, bringing down QB Dak Prescott for a loss of 10 yards to open up the second
- · Tied his single-game career high with seven total tackles vs. the L.A. Rams and added one quarterback hit
- Posted a season-high seven solo tackles, including one tackle for loss in the Week 6 win at Oakland
- Recorded four tackles, one pass defensed and forced a fumble by RB Christian McCaffrey at Carolina · Started in the NFC Wild Card Round at Dallas and recorded one tackle

- Appeared in all 16 games (six starts) and finished the season tied for fifth on the team with a career-high 44 tackles (32 solo). Added 2.0 sacks for a career-high 27 yards, seven quarterback hits, two passes defensed, while leading the team with career highs in forced fumbles (three) and fumble recoveries (two)
- · Matched his season-high with seven solo tackles and recorded the Colts' only sack, for a loss of 17 yards, in Week 16 at Baltimore
- · Notched his first sack of the season vs. Denver, bringing down QB Trevor Siemian for a loss of 10 yards. Also recorded four tackles and forced a fumble by RB Devontae Booker in the contest

2016 SEASON (New England):

- · Played in all 16 regular season games for the Patriots and saw action in all three postseason contests including the Super Bowl LI win vs. Atlanta
- · Finished the season with four defensive tackles and five special teams tackles

- Appeared in all 16 games with the Brows (two starts) and finished the season with 18 tackles (13 solo), one tackle for loss, one interception and four passes defensed. Added six special teams tackles on the season
- · Notched the only interception of his career vs. Denver, picking off a pass from QB Peyton Manning in overtime

2014 SEASON (Cleveland):

- · Saw action in 15 games (11 starts) and notched 39 tackles (24 solo), three tackles for loss, 2.0 sacks, eight quarterback hits, three passes defensed and one fumble recovery
- · Posted a season-high seven tackles vs. Cincinnati
- Tallied two tackles and notched his second sack of the season vs. Indianapolis, bringing down QB Andrew Luck for a loss of four yards
- · Recorded his first sack of the season vs. Tampa Bay and added four tackles and two quarterback hits in the contest

2013 SEASON (Cleveland):

- Appeared in 15 games (three starts) as a rookie with the Browns, finishing the season with 40 tackles (27 solo), a career-high 5.0 sacks, nine tackles for loss, 12 quarterback hits and four passes defensed
- His 5.0 sacks and nine tackles for loss ranked third among rookies and his 12 quarterback hits were second on the team

· Started the season with a sack in each of the first three games, at Baltimore, at Minnesota and vs. Cincinnati



· Posted a season-high four quarterback hits vs. Buffalo and added three tackles in the game

- 03/22/2020: Signed by the Bears/UFA (one-year contract through 2020)
 08/31/2019: Traded to Houston (for DE/LB Jadeveon Clowney)
- 03/16/2018: Signed by the Seahawks/UFA (two-year contract through 2019)
- O3/09/2018: Signed by the Seanawks/OrA (two-year contract through 2017)
 O8/25/2016: Traded to New England (for a 2017 5th-round draft pick)
 O5/02/2016: Team declines fifth-year option on rookie contract

- 07/21/2013: Signed by the Browns/draft choice (four-year contract; fifth-year option)

COLLEGE:

- · Played three seasons (2009-12) at Louisiana State University in Baton Rouge, La. And appeared in 40 career games with the Tigers
- Amassed 199 tackles, 15.0 sacks, 27 quarterback hurries and 11 passes defensed over his collegiate career
 Named second-team All-SEC as a sophomore (2011) and junior (2012) and earned Freshman All-SEC in 2010

- · Attended West Monroe (La.) High School, where he was named a Class 5A first-team all-state after recording 59 tackles, seven sacks, four tackles for loss, four forced fumbles and seven fumble recoveries, helping his team to the state championship as a senior in 2008
- · Son of Hugh Mingo and Barbara Johnson

REGULAR SEASON COMPARISON: DEFENSIVE - NEW ORLEANS SAINTS

			1	TACKLES									MISC	
DATE OPP	W/L	GP/GS	TOT	SOLO	ASST	SACK	YDS.	INT	TFL	PD	QBH	TD	FF	FR
11/1/20 CHI vs. NO	L	Р	5	5	0	0.0	0	0	0	0	0	0	0	0
TOTALS	0/1	1/0	5	5	0	0.0	0	0	0	0	0	0	0	0

		В	ARKE	VIO	US M	IINC	:0'S I	NFL F	REGU	LAR S	EASC)N D	EFEN	SIV	E ST	ATI	STI	CS								
							TA	CKLE	s			IN	TERC	EPT	ION	IS	0.	FUI	ИΒ			ST			MIS	5C
DATE	TEAM	GP	GS	TK	S	Α	TFL	YDS	SK	YDS	QBH	NO	YDS	LG	TD	PD	FF	FR	YDS	ΤK	S	Α	FF	FR	S	Α
2013	Browns	15	3	40	27	13	9	53	5.0	24.0	12	0	0	0	0	4	0	0	0	2	2	0	0	0	0	0
2014	Browns	15	11	39	24	15	3	17	2.0	8.0	8	0	0	0	0	3	0	1	0	3	2	1	0	0	0	0
2015	Browns	16	2	18	13	5	1	1	0.0	0.0	0	1	7	7	0	4	0	0	0	6	2	4	0	0	0	0
2016	Patriots	16	0	4	4	0	О	0	0.0	0.0	0	0	0	0	0	0	0	0	0	7	5	2	0	0	0	0
2017	Colts	16	6	44	32	12	5	37	2.0	27.0	7	0	0	0	0	2	3	2	0	3	3	0	0	1	0	0
2018	Seahawks	16	14	36	28	8	3	16	1.0	10.0	2	0	0	0	0	1	1	0	0	12	9	3	1	1	0	0
2019	Texans	16	1	1	0	1	o	0	0.0	0.0	2	0	0	0	0	0	0	0	0	5	5	0	О	0	0	0
2020	Bears	16	3	29	18	11	3	4	2.5	5.5	5	0	0	0	0	2	0	0	0	6	5	1	0	0	0	0
NFL TO	DTALS	126	40	211	146	65	24	128	12.5	74.5	36	1	7	7	0	16	4	3	0	44	33	11	1	2	0	0

			BAR	KEV	10	US	MIN	30'S N	NFL F	OSTS	EASO	N DE	FENS	IVE	ST	ATIS	TICS	5								
							T.	ACKLI	ES			IN	TERC	ЕРТ	ION	S	0.	. FUI	МВ			ST			MI	SC
DATE	TEAM	GP	GS	ΤK	S	A	TFL	YDS	SK	YDS	QBH	NO	YDS	LG	TD	PD	FF	FR	YDS	TK	s	Α	FF	FR	S	Α
2016	Patriots	3	0	0	0	0	0	0	0.0	0.0	0	0	0	0	0	0	0	0	0	2	2	0	0	0	0	0
2018	Seahawks	1	1	1	1	0	0	0	0.0	0.0	0	0	0	0	0	0	0	0	0	0	0	0	0	0	0	0
2019	Texans	2	0	0	0	0	0	0	0.0	0.0	0	0	0	0	0	0	0	0	0	0	0	0	0	0	0	0
NFL TO	TALS	6	1	1	1	0	0	0	0.0	0.0	0	0	0	0	0	0	0	0	0	2	2	0	0	0	0	0

SINGLE-GAME HIGHS: DEFENSIVE

Total Tackles	7 at Oakland Raiders, Oct 14, 2018	Interceptions	1 vs. Denver Broncos, Oct 18, 2015
	4 more at 7.	Interception Return Yards	7 vs. Denver Broncos, Oct 18, 2015
Sacks	1.0 vs. Detroit Lions, Dec 06, 2020	Special Teams Tackles	3 vs. Los Angeles Chargers, Nov 04, 2018
	11 more at 1.0.	Special Teams Forced Fumbles	1 vs. Kansas City Chiefs, Dec 23, 2018
Passes Defensed	2 vs. Pittsburgh Steelers, Nov 12, 2017	Special Teams Fumble Recoverie	s 1 at Detroit Lions, Oct 28, 2018
Forced Fumbles	1 at Carolina Panthers, Nov 25, 2018	•	1 more at 1.

...1 more at 1.

SINGLE-GAME HIGHS - POSTSEASON: DEFENSIVE

...3 more at 1.

...2 more at 2.

1 at Buffalo Bills, Dec 10, 2017 ...2 more at 1.

2 at Los Angeles Rams, Oct 26, 2020

Fumble Recoveries

Tackles For Loss

1 at Dallas Cowboys, Jan 05, 2019 2 at Atlanta Falcons, Feb 05, 2017 **Total Tackles Special Teams Tackles**




2020 GAME-BY-GAME REGULAR SEASON STATISTICS (BEARS)

					TA	ACKLE	ES			INT	ERCE	PT	ION	S	0.	FUM	B		SI	Γ		MIS	C		
DATE	OPPONENT	P/S	TK	S	A SK	YDS	TFL \	/DS QE	ЗН	NO Y	/DS	LG '	TD	PD	FF	FR \	/DS	TK S	A	FF	FR	S	Α	W/L	SCORE
09/13	at Lions	S	4	2	2 0.0	0.0	0	0	1	0	0	0	0	0	0	0	0	0 0	0	0	0	0	0	W	27-23
09/20	Giants	S	2	2	0 1.0	1.0	1	1	1	0	0	0	0	0	0	0	0	0 0	0	0	0	0	0	W	17-13
09/27	at Falcons	S	0	0	0.0	0.0	0	0	0	0	0	0	0	0	0	0	0	0 0	0	0	0	0	0	W	30-26
10/04	Colts	Р	2	0	2 0.0	0.0	0	0	0	0	0	0	0	1	0	0	0	0 0	0	0	0	0	0	L	11-19
10/08	Buccaneers	P	2	1	1 0.0	0.0	0	0	0	0	0	0	0	o	0	0	0	0 0	0	0	0	0	0	W	20-19
10/18	at Panthers	Р	1	0	1 0.5	4.5	0	0	1	0	0	0	0	0	0	0	0	1 (1	0	0	0	0	W	23-16
10/26	at Rams	P	4	3	1 0.0	0.0	2	3	0	0	0	0	0	0	0	0	0	1 '	0	0	0	0	0	L	10-24
11/01	Saints	Р	5	5	0.0	0.0	0	0	0	0	0	0	0	0	0	0	0	1 1	0	0	0	0	0	L	23-26+
11/08	at Titans	P	1	0	1 0.0	0.0	0	0	0	0	0	0	0	0	0	0	0	0 0	0	0	0	0	0	L	17-24
11/16	Vikings	Р	3	3	0.0	0.0	0	0	1	0	0	0	0	0	0	0	0	0 0	0	0	0	0	0	L	13-19
11/29	at Packers	Р	0	0	0.0	0.0	0	0	0	0	0	0	0	0	0	0	0	1 1	0	0	0	0	0	L	25-41
12/06	Lions	P	1	1	0 1.0	0.0	0	0	1	0	0	0	0	0	0	0	0	1 '	0	0	0	0	0	L	30-34
12/13	Texans	Р	1	0	1 0.0	0.0	0	0	0	0	0	0	0	0	0	0	0	1 1	0	0	0	0	0	W	36-7
12/20	at Vikings	P	2	0	2 0.0	0.0	0	0	0	0	0	0	0	0	0	0	0	0 0	0	0	0	0	0	W	33-27
12/27	at Jaguars	P	0	0	0.0	0.0	0	0	0	0	0	0	0	o	0	0	0	0 0	0	0	0	0	0	W	41-17
01/03	Packers	Р	1	1	0.0	0.0	0	0	0	0	0	0	0	1	0	0	0	0 0	0	0	0	0	0	L	16-35
2020 T		16-3	29	18	11 2.5	5.5	3	4	5	0	0	0	0	2	0	0	0	6 5	1	0	0	0	0	8-8	

^{+ -} Overtime







团月亩



Ht: 5-11 DOB: 6/7/97(23) Bears Season: 2 Acquired: D3-19

Wt: 220 College: Iowa State NFL Season: 2

RUNNING BACK

PRO CAREER:

- In his second season in 2020, rushed for 1,070 yards on 247 carries with 10 total TDs (8 rushing and 2 receiving)
- · His 2,582 yards from scrimmage through two professional seasons ranks fourth most in Bears history during that span
- Appeared in all 16 games during his rookie season for the Bears after being selected in the third round of the 2019 draft
- Finished his rookie season with 889 rushing and 185 receiving yards to become the ninth Bears rookie to top 1,000 yards from scrimmage in their rookie season (1,074 yards from scrimmage) and the first since Jordan Howard in 2016; his 889 yards and six TDs were both second in the NFL

2020 SEASON (Bears)

- Had 1,508 total yards from scrimmage (5th in the NFL); 1,070 on the ground (5th in the NFL) and 438 through the air with 10 touchdowns (8 rushing, 2 receiving)
- Was one of five NFL players with over 1,500 yards from scrimmage and was the only NFL RB with over 1,000 rushing yards and over 400 receiving yards
- Montgomery found the end zone for the sixth consecutive week in Week 17; he is the first Bears player to have scored in five straight
 weeks since Alshon Jeffery in 2014 and the first to rush for a TD in five straight since Neal Anderson in 1990
 Eclipsed 1,000 rushing yards this season in Week 16 for the first time in his career; he is Chicago's first 1,000-yard back since Jordan
- Howard in 2017
- In Week 15 at Minnesota, set career-highs with 146 rushing yards on 32 carries with two TDs; joined Walter Payton as only the second player in Bears history with 30+ carries, 140+ rushing yards, and at least two rushing TDs in single game

 Became the first Bears rusher since Jordan Howard in 2016 to rush for 100+ yards in back to back games (Weeks 14-15)
- In Week 14 vs. Houston, he broke a career-long 80-yard TD run on the Bears first play from scrimmage; it tied the longest TD run by the Bears in the SB era, with Neil Anderson's 80-yard TD run vs. Green Bay on Nov. 27, 1988
- · Had 106 yards in the first half in Week 14 vs. Houston, the first time a Bears rusher had over 100 yards in the first half since Matt Forte on 9/13/2015; finished with 113 yards on 11 carries, the fourth 100-yard performance of his career
- Rushed for two TDs in Week 13 and Week 15, and now has three career multi-TD game, the other being 11/3/2019 at Philadelphia
- · Rushed for 103 yards on 11 carries at Green Bay, while adding five receptions for 40 yards and a receiving TD. His 143 yards from scrimmage was the second most of his career (147, 10/27/19 vs. LAC)
- · Rushed for 89 yards rushing on 21 attempts in the Week 8 overtime loss to the Saints; also had a long run of 38 yards in that game
- Carried the ball 13 times for 64 yards (4.9 avg) in the Week 1 win at Detroit; also caught one pass for 10 yards
- Recorded 82 yards on 16 carries (5.1 avg) and added 45 yards on three catches, including a 28-yard TD catch in the first quarter in the Week 2 win over the Giants
- Week 2 Will Over the Gallists

 Scored on a 3-yard rushing TD in the Week 5 win over the Buccaneers; also caught seven passes for 30 yards, including a key 17-yarder along the left sideline late in the fourth quarter to help set up the game-winning field goal

 Rushed for 58 yards in Week 6 at Carolina and caught four passes for 39 yards

 Sat out Week 10 with a concussion

2019 SEASON (Bears):

- · Appeared in 16 games (eight starts) in his rookie season
- Finished the season with 889 rushing and 185 receiving yards to become the ninth Bears rookie to top 1,000 yards from scrimmage in their rookie season (1,074 yards from scrimmage) and the first since Jordan Howard in 2016

 His 889 yards and six TDs were both second in the NFL behind Oakland's Josh Jacobs (1,150 yds, 7 TDs) among rookie RBs
- Tied for the team lead with seven total touchdowns (6 rushing, 1 receiving)
- Added 25 receptions for 185 yards (7.4 avg) and one touchdown
- Rushed for 113 yards on 23 carries, including a 14-yard TD, in the Week 17 win at the Vikings, his second 100-yard game
 Rushed for a career-high 135 yards in Week 8 vs. the Chargers
- · Recorded the first multi-touchdown game of his career at Philadelphia when he scored two 1-yard rushing scores in the third and fourth quarters; also recorded a season-long 30-yard reception in that game
- Scored the game-winning TD on a 3-yard pass from Mitchell Trubisky to cap a season-long 90-yard drive on Thanksgiving at Detroit

TRANSACTIONS:

• 06/14/2019: Signed/draft choice with Bears (four-year contract through 2022)

COLLEGE:

- Played three seasons in Ames, finishing with 2,925 rushing yards (6th in ISU history) and 26 rushing TDs (8th in school history)
 Posted 15 100-yard rushing games (third best) and racked up 3,507 all-purpose yards (sixth best)
 Recorded 71 career receptions, fifth-best all-time by a Cyclone running back, for 582 yards
 2017 and 2018 First-Team All-Big 12; First-Team All-American by Pro Football Focus
 Ranked third in the Big 12 and 23rd nationally in rushing yards per game (101.3) in 2018
 Roke the 1,000-yard wishing hards for the second consequitive wear in 2018 (1216), becoming the eighth Cyclone with multiple

 - Broke the 1,000-yard rushing barrier for the second consecutive year in 2018 (1,216), becoming the eighth Cyclone with multiple 1,000-yard seasons
- Had seven 100-yard rushing games in 2018, tying for third on ISU's season list, and 13 rushing TDs, tying for second in the Big 12
- Led the nation in forced missed tackles in 2018 according to Pro Football Focus for the second-straight year (99)

PERSONAL:

- Played at Mount Healthy High School in Cincinnati, Ohio
- Three-time all-state selection, rushing for 6,666 yards and 91 TDs in his four-year career
- Was a dual-threat quarterback and was named the Division III Ohio Player of the Year by the AP in 2015
- Rambled for a career-high 373 yards vs. Edgewood; also passed for 726 yards and seven TDs
- Posted 13 games in his career with over 200 yards rushing





REGULAR SEASON COMPARISON: RECEIVING - NEW ORLEANS SAINTS

DATE OPP	W/L GP/GS	REC	YDS.	AVG.	TD	LG	TGTS	YAC
10/20/19 CHI vs. NO	L P	2	13	6.5	0	10	2	11
11/1/20 CHI vs. NO	L S	2	16	8.0	0	9	5	7
TOTALS	0/2 2/1	4	29	7.3	n	10	7	18

		DAVID	MONTO	GOMERY'S	NFL REGU	LAR SEAS	ON RUSH	IING/RE	ECEIVING S	TATISTICS	5		
					RU	SHING				REC	EIVING		
DATE	TEAM	GP	GS	NO.	YDS.	AVG.	LG	TD	NO.	YDS.	AVG.	LG	TD
2019	Bears	16	8	242	889	3.7	55	6	25	185	7.4	30	1
2020	Bears	15	14	247	1,070	4.3	80t	8	54	438	8.1	28t	2
NFL TO	DTALS	31	22	489	1,959	4.0	80t	14	79	623	7.9	30	3

SINGLE-GAME HIGHS: RUSHING/RECEIVING

Rush Attempts Rushing Yards Longest Runs Rushing TDs

Receptions

Receiving Yards

32 at Minnesota Vikings, Dec 20, 2020 146 at Minnesota Vikings, Dec 20, 2020 80t vs. Houston Texans, Dec 13, 2020 2 at Minnesota Vikings, Dec 20, 2020 ...2 more at 2.

9 vs. Green Bay Packers, Jan 03, 2021 63 vs. Green Bay Packers, Jan 03, 2021 Longest Receptions Receiving TDs

All-purpose yards Miscellaneous Tackles

Most TDs

30 at Philadelphia Eagles, Nov 03, 2019 1 at Green Bay Packers, Nov 29, 2020

...2 more at 1.

162 at Minnesota Vikings, Dec 20, 2020 1 vs. New York Giants, Sep 20, 2020 ...2 more at 1.

2 at Minnesota Vikings, Dec 20, 2020 ...2 more at 2.

100-YARD RUSHING GAMES (5): REGULAR SEASON

DATE	TEAM	ATT.	YDS.	AVG.	LG	TD
10/27/19	CHARGERS	27	135	5.0	55	1
12/29/19	at Vikings	23	113	4.9	14t	1
11/29/20	at Packers	11	103	9.4	57	0
12/13/20	TEXANS	11	113	10.3	80t	1
12/20/20	at Vikings	32	146	4.6	19	2

2020 GAME-BY-GAME REGULAR SEASON STATISTICS (BEARS)

			2020	UAME-DT	UAME RE	GULAR 3	DEADU	NOIAIIOI	ILS (DEA	K)				
				RU:	SHING				REC	EIVING				
DATE	OPPONENT	P/S	NO.	YDS.	AVG.	LG	TD	NO.	YDS.	AVG.	LG	TD	W/L	SCORE
09/13	at Lions	S	13	64	4.9	10	0	1	10	10.0	10	0	W	27-23
09/20	Giants	S	16	82	5.1	23	0	3	45	15.0	28t	1	W	17-13
09/27	at Falcons	S	14	45	3.2	11	0	2	9	4.5	6	О	W	30-26
10/04	Colts	S	10	27	2.7	6	0	3	30	10.0	17	0	L	11-19
10/08	Buccaneers	S	10	29	2.9	7	1	7	30	4.3	17	О	W	20-19
10/18	at Panthers	S	19	58	3.1	12	0	4	39	9.8	13	0	W	23-16
10/26	at Rams	S	14	48	3.4	11	0	5	21	4.2	7	0	L	10-24
11/01	Saints	S	21	89	4.2	38	0	2	16	8.0	9	0	L	23-26+
11/08	at Titans	Р	14	30	2.1	5	0	3	12	4.0	13	0	L	17-24
11/16	Vikings					ON	INACTI	VE LIST					L	13-19
11/29	at Packers	S	11	103	9.4	57	0	5	40	8.0	13	1	L	25-41
12/06	Lions	S	17	72	4.2	13t	2	4	39	9.8	16	0	L	30-34
12/13	Texans	S	11	113	10.3	80t	1	3	42	14.0	18	0	W	36-7
12/20	at Vikings	S	32	146	4.6	19	2	1	16	16.0	16	0	W	33-27
12/27	at Jaguars	S	23	95	4.1	26	1	2	26	13.0	24	0	W	41-17
01/03	Packers	S	22	69	3.1	8	1	9	63	7.0	14	0	L	16-35
2020 T	OTALS	15-14	247	1,070	4.3	80t	8	54	438	8.1	28t	2	8-8	

+ - Overtime









Ht: 5-11 **DOB:** 10/29/97 (23) Bears Season: R Acquired: D5c-20

Wt: 177 College: Tulane NFL Season: R

WIDE RECEIVER

PRO CAREER:

- Rookie wide receiver in his first year in the NFL
- . Selected in the fifth round of the 2020 NFL Draft (173rd overall) by the Bears
- HIs 61 receptions as a rookie were second most all-time by a Bear's rookie, only behind Matt Forte (63, 2008)
- His 61 receptions are tied for fourth most ever by a NFL rookie drafted in the fifth round or later, and the most since Tyreek Hill also had 61 in 2016.

2020 SEASON (Bears)

- · Has multiple catches in every game this season; had 61 total catches on the season, which finished fifth among NFL rookie WR leaders
- · With his four receptions in Week 15, he broke the record for most receptions by a Bears rookie wide receiver (Harlon Hill, 45 receptions, 1954)
- His 631 receiving yards are most in a season by a Bears rookie since Willie Gault had 836 in 1983
 Had a team season-high 11 receptions in Week 17. 11 receptions are the most by a Bears rookie ever in a game, breaking the previous mark of Ken Margerum (10, 1981).

 Caught TDs in consecutive Weeks (14-15); a 12-yard TD in Week 14 and a 8-yard TD in Week 15.
- Hauled in a 12-yard touchdown in Week 14 vs. Houston
- Averaged 13.3 yards per catch with 40 yards on three receptions in Week 7 at the Rams
- Posted a season-long 50-yard reception vs. the Saints; tied a season-high with 5 catches for 69 yards and a touchdown in that game
 Posted five catches for 52 yards (10.4 avg) in Week 4 vs. the Colts
- Caught three passes for 38 yards (12.7 avg) in his rookie debut in Week 1 at the Lions
- Caught another three passes for 36 yards in the Week 2 win over the Giants, including a 15-yard touchdown from Mitchell Trubisky in the second quarter
- Caught two passes for 19 yards in the Week 3 win at the Falcons and had three catches for 36 yards in the Week 6 win at the

TRANSACTIONS:

• 04/25/2020: Signed by the Bears (four-year contract through 2023)

COLLEGE:

- A four-year letterwinner; played in 46 career games for Tulane
 Totaled 154 catches for 2,572 yards (16.7 yards per catch) and 19 touchdowns
- Nearly missed a 1,000-yard season when he caught 48 passes for 993 yards and eight touchdowns in 2018
 Named to the Fred Biletnikoff Award watch list in 2018 and 2019, given to the nation's most outstanding wide receiver.

- Started every game for Tulane as a senior in 2019; one of the five captains Led the team in receiving yards (640) and touchdowns (5) for the second straight year Opened the season with four catches for 84 yards and a touchdown at home against FIU (Aug.29)
- Hauled in three passes for 48 yards on the road against No. 10 Auburn (Sept. 7
- Caught five passes for 51 yards at home against MSU (Sept. 14)
- Made a 48-yard touchdown catch at home against Houston (Sep. 19)
- Reeled in four catches for 77 yards and a touchdown at home against UConn (Oct. 12)
- Snagged five passes for 65 yards and a touchdown away at Memphis (Oct. 18)
- Racked up a season-best 112 yards on 5 catches, including one for a touchdown away at Navy (Oct. 26)
- Finished his collegiate career with three receptions for 43 against Southern Miss in the 2020 Lockheed Martin Armed Forces Bowl
- · Posted a breakout junior season as a junior in 2018 as he recorded single season highs for receptions (47), receiving yards (993) and touchdowns (8)
- Earned Second Team All-AAC honors in 2018 as his 20.6 yards per reception ranked sixth nationally
- Recorded one of the best receiving performances in school history against ECU as he finished with six receptions for 217 yards and two touchdowns

- His two touchdowns against ECU came from 86 and 79 yards out
 His 217-yard receiving performance was just the sixth 200-yard receiving performance in school history
 Started all 12 games as a sophomore in 2017, finished the year with 599 yards receiving and four touchdowns; averaged 17.6 yards per catch during the year
- Totaled three catches for 61 yards, including a then career-long 36-yard catch versus USF
 Hauled in four receptions for 70 yards, including a 40-yard touchdowns against Memphis
- Posted his first 100-yard receiving day of the season against Cincinnati, as he caught seven passes for 115 yards
 Recorded a team-best six receptions for 67 yards at East Carolina
- Closed out the year on a high note, as he caught six passes for 168 yards
- · Played in 12 games as a freshman in 2016, including eight starts, finished second on the team in receptions (24), yards (267) and touchdowns (2)
- In his first collegiate start vs. UL Lafayette on Sept. 24, Mooney caught three passes for 51 yards, including a 25-yard touchdown reception in the second overtime
- · Led the team in receptions (7) and receiving yards (63), both career highs, including a 21-yard touchdown catch, at Houston on Nov. 12

- · Prepped at Gadsen City High School for Coach Matt Scott as a wide receiver and defensive back
- Led the Titans to a pair of state playoff appearances
- · Named an Alabama Sports Writers Association Class 7A First-team All-State selection after his senior season when he caught 37 passes for 697 yards and nine touchdowns
- Also returned three punts for touchdowns, one kickoff for a score while picking up one interception on defense as well
- Was also the point guard on the basketball team and led his squad to three state playoff appearances





REGULAR SEASON COMPARISON: RECEIVING - NEW ORLEANS SAINTS

DATE OPP	W/L	GP/GS	REC	YDS.	AVG.	TD	LG	TGTS	YAC
11/1/20 CHI vs. NO	L	S	5	69	13.8	1	50	6	11
TOTALS	0/1	1/1	5	69	13.8	1	50	6	11

		DAR	NELL M	OONEY'S N	IFL REGUL	AR SEASOI	N RUSHI	NG/REC	EIVING ST	ATISTICS						
			RECEIVING RUSHING													
DATE	TEAM	GP	GS	NO.	YDS.	AVG.	LG	TD	NO.	YDS.	AVG.	LG	TD			
2020	Bears	16	9	61	631	10.3	53	4	4	20	5.0	16	0			
NFL TO	DTALS	16	9	61	631	10.3	53	4	4	20	5.0	16	0			

		DA	RNELL MO	ONEY'S NF	L REGUL	AR SEAS	ON RETUR	N STATIS	TICS			
			KICKOFF	RETURNS					PUNT RETU	JRNS		
DATE	TEAM	RET.	YDS.	AVG.	LG	TD	NO.	FC	YDS.	AVG.	LG	TD
2020	Bears	1	5	5.0	5	0	0	0	0	0.0	0	0
NFL TO	OTALS	1	5	5.0	5	0	0	0	0	0.0	0	0

SINGLE-GAME HIGHS: RUSHING/RECEIVING

Rush Attempts

Rushing Yards Longest Runs Receptions Receiving Yards Longest Receptions Receiving TDs

1 at Jacksonville Jaguars, Dec 27, 2020

...3 more at 1. 16 at Minnesota Vikings, Dec 20, 2020 16 at Minnesota Vikings, Dec 20, 2020 11 vs. Green Bay Packers, Jan 03, 2021 93 vs. Green Bay Packers, Jan 03, 2021 53 vs. Green Bay Packers, Jan 03, 2021 1 at Minnesota Vikings, Dec 20, 2020

...3 more at 1.

All-purpose yards Kickoff Returns Kickoff Return Yards Longest Kickoff Return Miscellaneous Tackles

Most TDs

93 vs. Green Bay Packers, Jan 03, 2021 1 vs. Detroit Lions, Dec 06, 2020 5 vs. Detroit Lions, Dec 06, 2020 5 vs. Detroit Lions, Dec 06, 2020 1 vs. Indianapolis Colts, Oct 04, 2020 1 at Minnesota Vikings, Dec 20, 2020 ...3 more at 1.

2020 GAME-BY-GAME REGULAR SEASON STATISTICS (BEARS)

				REC	EIVING				RU:	SHING				
DATE	OPPONENT	P/S	NO.	YDS.	AVG.	LG	TD	NO.	YDS.	AVG.	LG	TD	W/L	SCORE
09/13	at Lions	Р	3	38	12.7	19	0	0	0	0.0	0	0	W	27-23
09/20	Giants	S	3	36	12.0	16	1	0	0	0.0	0	0	W	17-13
09/27	at Falcons	Р	2	19	9.5	12	О	0	0	0.0	0	0	W	30-26
10/04	Colts	Р	5	52	10.4	33	0	1	-3	-3.0	-3	0	L	11-19
10/08	Buccaneers	Р	2	15	7.5	10	О	0	0	0.0	0	0	W	20-19
10/18	at Panthers	Р	3	36	12.0	18	0	0	0	0.0	0	0	W	23-16
10/26	at Rams	Р	3	40	13.3	19	О	0	0	0.0	0	0	L	10-24
11/01	Saints	S	5	69	13.8	50	1	0	0	0.0	0	0	L	23-26+
11/08	at Titans	S	5	43	8.6	22	0	0	0	0.0	0	0	L	17-24
11/16	Vikings	S	2	3	1.5	3	О	0	0	0.0	0	0	L	13-19
11/29	at Packers	S	3	34	11.3	13	0	0	0	0.0	0	0	L	25-41
12/06	Lions	S	4	43	10.8	21	О	0	0	0.0	0	0	L	30-34
12/13	Texans	S	2	22	11.0	12t	1	1	5	5.0	5	0	W	36-7
12/20	at Vikings	S	4	49	12.3	22	1	1	16	16.0	16	0	W	33-27
12/27	at Jaguars	Р	4	39	9.8	13	0	1	2	2.0	2	0	W	41-17
01/03	Packers	S	11	93	8.5	53	0	0	0	0.0	0	0	L	16-35
2020 T	OTALS	16-9	61	631	10.3	53	4	4	20	5.0	16	n	8-8	

+ - Overtime



MUSTIPHER

Ht: 6-2
DOB: 8/13/96 (24)
Bears Season: 2
Acquired: UDFA-19

Wt: 314 College: Notre Dame NFL Season: 2

OFFENSIVE LINEMAN

PRO CAREER:

· Spent his 2019 rookie season on the practice squad; elevated to the active roster in 2020 prior to Week 6 at the Panthers

2020 SEASON (Bears):

- · Played in nine games with seven starts at center; received his first career start at center in the Week 8 overtime loss to the Saints
- · Helped pave the way for the Bears to rush for a season-high 199 yards and two rushing scores in the Week 15 win at Minnesota
- Helped the Bears rush for 140 yards and three rushing scores in Week 13 vs. Detroit and 169 yards and a score vs. Houston in Week 14
- Spent Weeks 1-5 on the practice squad; called up to the active roster in Week 6
- Played in a reserve roll at center for the injured Cody Whitehair in Week 7 at the Rams
 Inactive with a knee injury for Weeks 9-10; came back Week 12 at Green Bay where he started once again at center

2019 SEASON (Bears):

Spent entire 2019 season on Bears practice squad

KEY TRANSACTIONS:

- 09/06/2020: Signed to the Bears practice squad; promoted to active roster (10/14)
- 10/14/2020: Signed to the active roster from the practice squad
- 12/30/2019: Signed reserve/future contract with Bears
- 09/01/2019: Signed to Bears practice squad
- 08/31/2019: Cut by Bears
- 05/02/2019: Signed with Bears (UDFA)

COLLEGE:

- · Appeared in 46 games (37 starts) at Notre Dame
- Started all 12 games at center in 2018 as a senior; made 36th consecutive start vs. USC
- Started all 13 games at center as a junior in 2017; named to Rimington Award Watch List and was a First Team CoSIDA Academic All-District
- Started all 12 games at center in 2016 as he helped paved the way for 417.6 total yards per game

PERSONAL:

- · Played at Good Counsel High School in Olney, Md.
- Named to 2013 Maryland consensus all-state squad on offensive line
- Played on both offensive and defensive lines
- · First-team pick as offensive lineman on Washington Post All-Met squad for 2013

2020 GAME-BY-GAME REGULAR SEASON STATISTICS (BEARS)

			• • •		
DATE	OPPONENT	P/S		W/L	SCORE
09/13	at Lions		PRACTICE SQUAD	W	27-23
09/20	Giants		PRACTICE SQUAD	w	17-13
09/27	at Falcons		PRACTICE SQUAD	w	30-26
10/04	Colts		PRACTICE SQUAD	L	11-19
10/08	Buccaneers		PRACTICE SQUAD	w	20-19
10/18	at Panthers	Р		w	23-16
10/26	at Rams	Р		L	10-24
11/01	Saints	S		L	23-26+
11/08	at Titans		ON INACTIVE LIST	L	17-24
11/16	Vikings		ON INACTIVE LIST	L	13-19
11/29	at Packers	S		L	25-41
12/06	Lions	S		L	30-34
12/13	Texans	S		w	36-7
12/20	at Vikings	S		w	33-27
12/27	at Jaguars	S		w	41-17
01/03	Packers	S		L	16-35
2020 T	OTALS	9-7		8-8	

+ - Overtime

DEARS 132



2019 GAME-BY-GAME REGULAR SEASON STATISTICS (BEARS)

DATE	OPPONENT	P/S		W/L	SCORE
09/05	Packers		DID NOT PLAY	L	3-10
09/15	at Broncos		DID NOT PLAY	w	16-14
09/23	at Washington		DID NOT PLAY	w	31-15
09/29	Vikings		DID NOT PLAY	w	16-6
10/06	at Raiders		DID NOT PLAY	L	21-24
10/20	Saints		DID NOT PLAY	L	25-36
10/27	Chargers		DID NOT PLAY	L	16-17
11/03	at Eagles		DID NOT PLAY	L	14-22
11/10	Lions		DID NOT PLAY	w	20-13
11/17	at Rams		DID NOT PLAY	L	7-17
11/24	Giants		DID NOT PLAY	W	19-14
11/28	at Lions		DID NOT PLAY	w	24-20
12/05	Cowboys		DID NOT PLAY	w	31-24
12/15	at Packers		DID NOT PLAY	L	13-21
12/22	Chiefs		DID NOT PLAY	L	3-26
12/29	at Vikings		DID NOT PLAY	w	21-19
2019 TO	OTALS	0-0		8-8	







RUNNING BACK

Ht: 6-2 **DOB:** 12/27/95 (25) Bears Season: 3 **Acquired: UDFA-18**

Wt: 240 College: Oregon State NFL Season: 3

PRO CAREER:

In his third NFL season in 2020 with the Bears

2020 SEASON (Bears)

- Played in all 16 games, primarily on special teams
 Has eight catches for 67 yards and a score this season
- Scored his first career touchdown in Week 9 at the Titans on a 6-yard pass from Nick Foles; also posted career highs with four catches for 35 yards in that game

2019 SEASON (Bears):

- Appeared in eight games after being promoted from practice squad in Week 10
 Two carries for eight yards in Week 17 at Minnesota
 Recorded two special teams tackles

2018 SEASON (Bears):

Spent 2018 season on Bears practice squad

TRANSACTIONS

- 11/09/2019: Promoted to active roster from the practice squad
- 09/01/2019: Signed to Bears practice squad
- 08/31/2019: Cut by Bears
- 01/08/2019: Signed by Bears 09/02/2018: Signed to Bears practice squud
- 09/01/2018: Cut by Bears
- 05/11/2018: Signed by Bears (UDFA)

COLLEGE:

- · Appeared in 32 games, making 19 starts
- Ranks eighth in Oregon State history with 2,216 rushing yards
 Has carried the ball 385 times, and averages 5.8 yards per carry, which ties him with J.J. Young for the best mark in OSU history
- His 24 rushing touchdowns ranks seventh in school history
- Has nine 100-yard rushing games, tied for seventh all-time
- Only player in Oregon State history with three carries of 75 or more yards
- Adds 563 receiving yards and four touchdowns; has caught 56 passes, and averages 10.1 yards per reception
 Three-time Pac-12 All-Academic selection: second team in 2017, honorable mention in 2015 and 2016
 Also earned CoSIDA Academic All-District 8 honors as a junior

- 2016 All-Pac-12 Honorable Mention

PERSONAL:

- Played at Central Catholic High School in Sandy, Oregon
 Rushed for 1,684 yards and 22 touchdowns as a senior

 - Named the Oregon Sports Awards Prep Football Player of the Year
 - . 6A Offensive Player of the Year
 - · First team all-state running back and linebacker as a senior

REGULAR SEASON COMPARISON: RECEIVING - NEW ORLEANS SAINTS

DATE OPP	W/L GP/GS	REC	YDS.	AVG.	TD	LG	TGTS	YAC
11/1/20 CHI vs. NO	L P	1	2	2.0	0	2	1	0
TOTALS	0/1 1/0	1	2	2.0	0	2	1	0

		R	YAN NA	LL'S NFL I	REGULAR S	SEASON R	USHING/	RECEIV	ING STATI	STICS			
					RU!	SHING				REC	EIVING		
DATE	TEAM	GP	GS	NO.	YDS.	AVG.	LG	TD	NO.	YDS.	AVG.	LG	TD
2018	Bears	0	0	0	0	0.0	0	0	0	0	0.0	0	0
2019	Bears	8	О	2	8	4.0	7	0	0	0	0.0	0	0
2020	Bears	16	О	3	0	0.0	0	0	8	67	8.4	18	1
NFL TO	TALS	24	0	5	8	1.6	7	0	8	67	8.4	18	1





SINGLE-GAME HIGHS: RUSHING/RECEIVING

Rush Attempts

Receiving TDs

Rushing Yards Longest Runs Receptions Receiving Yards Longest Receptions

2 at Jacksonville Jaguars, Dec 27, 2020 ...1 more at 2. 8 at Minnesota Vikings, Dec 29, 2019

7 at Minnesota Vikings, Dec 29, 2019 4 at Tennessee Titans, Nov 08, 2020 35 at Tennessee Titans, Nov 08, 2020 18 vs. Minnesota Vikings, Nov 16, 2020 1 at Tennessee Titans, Nov 08, 2020

All-purpose yards Kickoff Returns

Most TDs

Kickoff Return Yards Longest Kickoff Return Special Teams Tackles

35 at Tennessee Titans, Nov 08, 2020 1 vs. New Orleans Saints, Nov 01, 2020

...2 more at 1.

17 vs. New Orleans Saints. Nov 01, 2020 17 vs. New Orleans Saints, Nov 01, 2020 1 at Jacksonville Jaguars, Dec 27, 2020 ...6 more at 1.


1 at Tennessee Titans, Nov 08, 2020

2020 GAME-BY-GAME REGULAR SEASON STATISTICS (BEARS)

				RUS	SHING				REC	EIVING				
DATE	OPPONENT	P/S	NO.	YDS.	AVG.	LG	TD	NO.	YDS.	AVG.	LG	TD	W/L	SCORE
09/13	at Lions	Р	0	0	0.0	0	0	0	0	0.0	0	0	W	27-23
09/20	Giants	Р	0	0	0.0	0	0	1	2	2.0	2	0	W	17-13
09/27	at Falcons	Р	0	0	0.0	0	0	0	0	0.0	0	0	W	30-26
10/04	Colts	Р	0	0	0.0	0	0	0	0	0.0	0	0	L	11-19
10/08	Buccaneers	Р	0	0	0.0	0	0	0	0	0.0	0	0	W	20-19
10/18	at Panthers	Р	0	0	0.0	0	0	0	0	0.0	0	0	W	23-16
10/26	at Rams	Р	0	0	0.0	0	0	0	0	0.0	0	0	L	10-24
11/01	Saints	Р	0	0	0.0	0	0	1	2	2.0	2	0	L	23-26+
11/08	at Titans	Р	0	0	0.0	0	0	4	35	8.8	16	1	L	17-24
11/16	Vikings	Р	1	0	0.0	0	0	1	18	18.0	18	0	L	13-19
11/29	at Packers	Р	0	0	0.0	0	0	1	10	10.0	10	0	L	25-41
12/06	Lions	Р	0	0	0.0	0	0	0	0	0.0	0	0	L	30-34
12/13	Texans	Р	0	0	0.0	0	0	0	0	0.0	0	0	W	36-7
12/20	at Vikings	Р	0	0	0.0	0	0	0	0	0.0	0	0	W	33-27
12/27	at Jaguars	Р	2	0	0.0	0	0	0	0	0.0	0	0	W	41-17
01/03	Packers	Р	0	0	0.0	0	0	0	0	0.0	0	0	L	16-35
2020 T	OTALS	16-0	3	0	0.0	0	0	8	67	8.4	18	1	8-8	

^{+ -} Overtime





NICHOLS

d d

Ht: 6-4 DOB: 9/14/96 (24) Bears Season: 3 Acquired: D5-18 Wt: 299
College: Delaware
NFL Season: 3

DEFENSIVE TACKLE

PRO CAREER:

- In his third NFL season after being drafted in the fifth round (145th overall) in the 2018 draft
- Has appeared in 43 games with 34 starts, recording 95 tackles, 8.0 sacks, 22 QBH and 1 INT
- Appeared as a reserve in Wild Card playoff game vs. PHI (1/6/19)

2020 SEASON (Rears)

- . Started every game along the defensive line; ranks second on the team with 5.0 sacks and 13 QBHs
- Recorded a career-high seven total tackles, 1.0 sack (two half sacks) for minus-7.5 yards and a career-high three QBHs in the Week 15 win at the Vikings
- · Matched his season best four tackles in Week 10 vs. Minnesota
- Recorded another four tackles, 1.0 sack and his his first career INT in Week 13 vs. the Lions
- · Recorded his fourth sack of the season the very next week in the win over the Titans
- Recorded one TFL for minus-3 yards in Week 2 vs. the Giants
- Recorded three tackles in Week 4 vs. Colts; also had 3 tackles and a QBH in Week 7 at the Rams
- · Recorded his first sack of the season in Week 6 at Carolina, sacking Teddy Bridgewater inside the 1-yard line
- · Posted his second sack of the season in Week 9 at Tennessee

2019 SEASON (Bears):

Appeared in 13 games with 12 starts, recording 27 tackles, one fumble recovery and one TFL

2018 SEASON (Bears):

· Appeared in 14 games (six starts), recording 28 tackles, 3.0 sacks, two forced fumbles, one fumble recovery and five tackles for loss

TRANSACTIONS:

• 05/10/2018: Signed/draft choice with Bears (four-year contract through 2021)

OLLEGI

 Played in 44 career games with 21 starts, recording 104 tackles, 17.5 TFLs, 9.5 sacks, 4 forced fumbles, 2 interceptions and 15 pass breakups

PERSONAL:

• Played at Hodgson Vo-Tech High School in Newark, Del.

REGULAR SEASON COMPARISON: DEFENSIVE - NEW ORLEANS SAINTS

			1	ACKLES								I	MISC	
DATE OPP	W/L	GP/GS	TOT	SOLO	ASST	SACK	YDS.	INT	TFL	PD	QВН	TD	FF	FR
10/20/19 CHI vs. NO	L	S	4	3	1	0.0	0	0	1	0	1	0	0	0
11/1/20 CHI vs. NO	L	S	4	2	2	0.0	0	0	0	0	0	0	0	0
TOTALS	0/2	2/2	8	5	3	0.0	0	0	1	0	1	0	0	0

		ВІ	LAL	NICH	10L9	5' NFI	L REC	ULA	R SEA	SON	DEF	ENSIV	E S	ΓΑΤ	ISTI	cs									
						TA	CKLE	S			IN	TERC	EPT	ION	S	0.	FUI	мв			ST			MI	SC
DATE	TEAM	GP G	5 TK	S	Α	TFL	YDS	SK	YDS	QBH	NO	YDS	LG	TD	PD	FF	FR	YDS	TK	S	Α	FF	FR	S	Α
2018	Bears	14	5 28	20	8	5	21	3.0	29.5	7	0	0	0	0	0	2	1	0	0	0	0	0	0	0	0
2019	Bears	13 1	2 27	15	12	1	2	0.0	0.0	2	0	0	0	0	1	0	1	0	0	0	0	0	0	o	0
2020	Bears	16 1	6 40	16	24	7	38	5.0	35.5	13	1	7	7	0	3	0	0	0	0	0	0	0	0	o	0
NFL TO	DTALS	43 34	1 95	51	44	13	61	8.0	65.0	22	1	7	7	0	4	2	2	0	0	0	0	0	0	0	0

			ВІ	ILA	LN	IIC	HOLS	' NFL	POS	TSEA	SON C	EFE	NSIVI	E ST	ATIS	STIC	S									
							T.	ACKL	ES			IN	TERC	EP1	ION	S	0.	. FU	МВ			ST			МІ	SC
DATE	TEAM	GP	GS '	ΤK	S	Α	TFL	YDS	SK	YDS	QBH	NO	YDS	LG	TD	PD	FF	FR	YDS	TK	S	Α	FF	FR	S	Α
2018	Bears	1	0	0	0	0	0	0	0.0	0.0	0	0	0	0	0	0	0	0	0	0	0	0	0	0	0	0
NFL TO	TALS	1	0	0	0	0	0	0	0.0	0.0	0	0	0	0	0	0	0	0	0	0	0	0	0	0	0	0



SINGLE-GAME HIGHS: DEFENSIVE

Total Tackles 7 at Minnesota Vikings, Dec 20, 2020 Sacks 1.0 at Minnesota Vikings, Dec 20, 2020 ...6 more at 1.0.

Passes Defensed 1 at Jacksonville Jaguars, Dec 27, 2020

...3 more at 1. Forced Fumbles 1 vs. Detroit Lions, Nov 11, 2018

...1 more at 1.

Fumble Recoveries 1 at Minnesota Vikings, Dec 29, 2019

...1 more at 1.

Tackles For Loss 2 vs. Indianapolis Colts, Oct 04, 2020

...1 more at 2.

1 vs. Detroit Lions, Dec 06, 2020 Interceptions Interception Return Yards 7 vs. Detroit Lions, Dec 06, 2020

2020 GAME-BY-GAME REGULAR SEASON STATISTICS (BEARS)

					TA	CKLE	S			INT	ERCE	PT	ION	s	0.	FUM	1B		ST			MIS	c		
DATE	OPPONENT	P/S	TK	S	A SK	YDS	TFL '	YDS Q)BH	NO Y	/DS	LG	TD	PD	FF	FR۱	YDS	TK S	Α	FF I	FR	S	Α	W/L	SCORE
09/13	at Lions	S	2	1	1 0.0	0.0	0	0	1	0	0	0	0	0	0	0	0	0 0	0	0	0	0	0	W	27-23
09/20	Giants	S	2	1	1 0.0	0.0	1	3	0	0	0	0	0	0	0	0	0	0 0	0	0	0	0	0	W	17-13
09/27	at Falcons	S	1	0	1 0.0	0.0	0	0	0	0	0	0	0	1	0	0	0	0 0	0	0	0	0	0	W	30-26
10/04	Colts	S	3	3	0.0	0.0	2	7	0	0	0	0	0	0	0	0	0	0 0	0	0	0	0	0	L	11-19
10/08	Buccaneers	S	0	0	0.0	0.0	0	0	2	0	0	0	0	0	0	0	0	0 0	0	0	0	0	0	W	20-19
10/18	at Panthers	S	3	2	1 1.0	8.0	1	8	1	0	0	0	0	0	0	0	0	0 0	0	0	0	0	0	W	23-16
10/26	at Rams	S	3	0	3 0.0	0.0	0	0	1	0	0	0	0	0	0	0	0	0 0	0	0	0	0	0	L	10-24
11/01	Saints	S	4	2	2 0.0	0.0	0	0	0	0	0	0	0	0	0	0	0	0 0	0	0	0	0	0	L	23-26+
11/08	at Titans	S	1	1	0 1.0	8.0	1	8	1	0	0	0	0	0	0	0	0	0 0	0	0	0	0	0	L	17-24
11/16	Vikings	S	4	1	3 0.0	0.0	0	0	1	0	0	0	0	0	0	0	0	0 0	0	0	0	0	0	L	13-19
11/29	at Packers	S	3	1	2 0.0	0.0	0	0	0	0	0	0	0	0	0	0	0	0 0	0	0	0	0	0	L	25-41
12/06	Lions	S	4	2	2 1.0	2.0	1	2	1	1	7	7	0	1	0	0	0	0 0	0	0	0	0	0	L	30-34
12/13	Texans	S	2	1	1 1.0	10.0	1	10	1	0	0	0	0	0	0	0	0	0 0	0	0	0	0	0	W	36-7
12/20	at Vikings	S	7	1	6 1.0	7.5	0	0	3	0	0	0	0	0	0	0	0	0 0	0	0	0	0	0	W	33-27
12/27	at Jaguars	S	1	0	1 0.0	0.0	0	0	1	0	0	0	0	1	0	0	0	0 0	0	0	0	0	0	W	41-17
01/03	Packers	S	0	0	0.0	0.0	0	0	0	0	0	0	0	0	0	0	0	0 0	0	0	0	0	0	L	16-35
2020 T		16-16	40	16	24 5.0	35.5	7	38	13	1	7	7	0	3	0	0	0	0 0	0	0	0	0	0	8-8	

^{+ -} Overtime









PUNTER

Ht: 6-4 **DOB:** 2/22/91(29) **Bears Season:** 7 Acquired: D6b-14 Wt: 212 College: Miami (FL) NFL Season: 7

PRO CAREER:

- Recently completed his seventh season in Chicago (2014-20); has a 45.0 gross avg while landing 181 punts inside the 20 with 32
- · Has allowed 2,017 return yards for a net average of 39.4 (ranks first in franchise history)
- Recorded a 38-yard passing touchdown on a fake punt vs. MIN (10/9/17)

- . Finished tied for third in the NFL with 28 punts downed inside the 20 this season
- Averaged 53.8 yards on four punts (45.8 net avg) in the Week 3 win at the Falcons, including a season-long 64-yarder
- Punted five times for 213 yards (42.6 avg) in the Week 1 win at Detroit, dropping two inside the 20; had a long punt of 55 yards
- Punted three times with an average of 44.7 and two downed inside the 20 in the Week 2 win over the Giants
- Dropped three punts inside the 20 yard line in the Week 5 win over the Buccaneers and again in the Week 6 win at Carolina

2019 SEASON (Bears):

- Appeared in 16 games, punting 80 times for 3,586 yards (44.8 avg), recording a long of 75 with 27 landing inside the 20
 75-yard punt at DEN (9/15) was a career-high
- Set Bears single-season net average (40.7) topping mark by Adam Podlesh in 2011 (40.4)

Appeared in 16 games, punting 62 times for 2,791 yards (45.0 avg), with a net of 39.7 and a long of 65

2017 SEASON (Bears):

In 16 games, punted 87 times for 4,087 yards for a gross average of 47.0 (all career-highs)

2016 SEASON (Bears):

 Punted 68 times for 2,994 yards (44.0 gross avg) with 24 inside the 20, five touchbacks and 282 return yards for a 38.4 net average in 16 games

2015 SEASON (Rears):

• Hit 70 punts for 3,097 yards (44.2 avg) with 28 inside the 20, four touchbacks and 197 return yards for a 39.7 net average in 15 rontests

2014 SEASON (Bears):

 Finished rookie campaign totaling 71 punts for 3,107 yards (43.8 gross avg) with 20 punts downed inside the 20, three touchbacks, one blocked punt and 335 opponent return yards for a 37.7 net avg

TRANSACTIONS:

- 03/20/2019: Re-signed/UFA (two-year contract through 2020)
- 03/16/2018: Re-signed/UFA (one-year contract through 2018)
- 05/13/2014: Signed/draft choice with Bears (four-year contract through 2017)

COLLEGE:

- Appeared in 54 games for Cincinnati (2009-12) and Miami (2013); had 234 punts for 10.168 vards (43.5 avg) with 78 punts downed
- inside the opponent's 20-yard line
- Set Miami's single-season record for yards-per-punt average (47.1)
- Was named to various All-ACC teams following the 2013 season and also named the Hurricane's Special Teams MVP

- Three-year letterwinner in both football and track and field at Palm Beach Central High School in Wellington, Fla.
- Earned first team all-state honors after averaging 45 yards on punts and had 95 percent touchback rate of kickoffs

REGULAR SEASON COMPARISON: PUNTING - NEW ORLEANS SAINTS

DATE OPP	W/L	GP/GS	NO.	YDS.	AVG.	ТВ	120	LG
12/15/14 CHI vs. NO	L	Р	6	299	49.8	0	3	56
10/29/17 CHI @ NO	L	Р	5	270	54.0	1	2	61
10/20/19 CHI vs. NO	L	Р	6	263	43.8	0	0	54
11/1/20 CHI vs. NO	L	Р	4	200	50.0	0	1	55
TOTALS	0/4	4/0	21	1,032	0.0	1	6	61





	PAT O'DONNELL'S NFL REGULAR SEASON PUNTING STATISTICS												
						OPP.		NET					
DATE	TEAM	GP	NO.	YDS.	AVG.	RET.	YDS.	YDS.	AVG.	TB	IN20	LG	ВК
2014	Bears	16	71	3,107	43.8	33	335	2,712	37.7	3	20	61	1
2015	Bears	15	70	3,097	44.2	27	197	2,820	39.7	4	28	72	1
2016	Bears	16	68	2,994	44.0	22	282	2,612	38.4	5	24	67	0
2017	Bears	16	87	4,087	47.0	49	512	3,455	39.7	6	27	69	0
2018	Bears	16	62	2,791	45.0	20	150	2,501	39.7	7	28	65	1
2019	Bears	16	80	3,586	44.8	35	247	3,299	40.7	2	26	75	1
2020	Bears	16	64	2,924	45.7	25	294	2,530	39.5	5	28	64	0
NFL TO	OTALS	111	502	22,586	45.0	211	2,017	19,929	39.4	32	181	75	4

	PAT O'DONNELL'S NFL POSTSEASON PUNTING STATISTICS												
						OPP.		NET					
DATE	TEAM	GP	NO.	YDS.	AVG.	RET.	YDS.	YDS.	AVG.	TB	IN20	LG	ВК
2018	Bears	1	6	243	40.5	1	-1	244	40.7	0	4	49	0
NFL TO	TALS	1	6	243	40.5	1	-1	244	40.7	0	4	49	0

SINGLE-GAME HIGHS: PUNTER

Punts **Gross Punting Yards** Gross Punting Avg Net Punting Yards **Net Punting Avg** Longest Punts Inside the 20

10 at Seattle Seahawks, Sep 27, 2015 477 at Seattle Seahawks, Sep 27, 2015 57.4 at Denver Broncos, Sep 15, 2019 384 at Seattle Seahawks, Sep 27, 2015 50.4 at Denver Broncos, Sep 15, 2019 75 at Denver Broncos, Sep 15, 2019 4 vs. Dallas Cowboys, Dec 05, 2019 ...4 more at 4.

Pass Attempts Pass Completions Yards Passing **TD Passes Rush Attempts Special Teams Tackles**

1 vs. Minnesota Vikings, Oct 09, 2017 1 vs. Minnesota Vikings, Oct 09, 2017 38 vs. Minnesota Vikings, Oct 09, 2017 1 vs. Minnesota Vikings, Oct 09, 2017 1 at Green Bay Packers, Nov 09, 2014 1 at Washington, Sep 23, 2019 ...5 more at 1.

SINGLE-GAME HIGHS - POSTSEASON: PUNTER

Punts **Gross Punting Yards Gross Punting Avg Net Punting Yards**

6 vs. Philadelphia Eagles, Jan 06, 2019 243 vs. Philadelphia Eagles, Jan 06, 2019 40.5 vs. Philadelphia Eagles, Jan 06, 2019 244 vs. Philadelphia Eagles, Jan 06, 2019

Net Punting Avg Longest Punts Inside the 20


40.7 vs. Philadelphia Eagles, Jan 06, 2019 49 vs. Philadelphia Eagles, Jan 06, 2019 4 vs. Philadelphia Eagles, Jan 06, 2019

2020 GAME-BY-GAME REGULAR SEASON STATISTICS (BEARS)

						OPP.		NET						W/L/	
DATE	OPPONENT		NO.	YDS.	AVG.	RET.	YDS.	YDS.	AVG	ТВ	IN20	LG	ВК	Т	SCORE
09/13	at Lions	P	5	213	42.6	1	16	197	39.4	0	2	55	0	W	27-23
09/20	Giants	P	3	134	44.7	1	11	123	41.0	0	2	51	0	W	17-13
09/27	at Falcons	Р	4	215	53.8	3	32	183	45.8	0	1	64	0	W	30-26
10/04	Colts	Р	7	313	44.7	4	42	251	35.9	1	2	62	0	L	11-19
10/08	Buccaneers	P	5	228	45.6	2	20	208	41.6	0	3	59	o	W	20-19
10/18	at Panthers	Р	4	177	44.3	1	9	148	37.0	1	3	54	o	W	23-16
10/26	at Rams	Р	5	238	47.6	2	14	224	44.8	0	2	55	О	L	10-24
11/01	Saints	P	4	200	50.0	3	67	133	33.3	0	1	55	О	L	23-26+
11/08	at Titans	Р	6	298	49.7	3	49	229	38.2	1	2	64	О	L	17-24
11/16	Vikings	Р	5	221	44.2	1	0	201	40.2	1	2	54	О	L	13-19
11/29	at Packers	P	2	88	44.0	0	0	88	44.0	0	1	47	О	L	25-41
12/06	Lions	Р	4	170	42.5	2	20	150	37.5	0	2	53	О	L	30-34
12/13	Texans	P	5	199	39.8	1	7	172	34.4	1	2	48	О	W	36-7
12/20	at Vikings	P	1	44	44.0	0	0	44	44.0	0	1	44	О	W	33-27
12/27	at Jaguars	Р	3	133	44.3	0	0	133	44.3	0	1	58	О	W	41-17
01/03	Packers	Р	1	53	53.0	1	7	46	46.0	0	1	53	О	L	16-35
2020 T	OTALS	16	64	2,924	45.7	25	294	2,530	39.5	5	28	64	0	8-8	

+ - Overtime







Ht: 6-2 **DOB:** 3/17/91 (29) Bears Season: 2 Acquired: UFA-19 (NE) Wt: 227 College: Tennessee NFL Season: 8

WIDE RECEIVER

000

PRO CAREER:

- Eight-year NFL veteran; has appeared in 127 games (36 starts) with the Minnesota Vikings (2013-16), Oakland Raiders (2017), New
- England Patriots (2018) and Chicago Bears (2019-20)
 Four-time Pro Bowler (2013, 2016, 2019, 2020)
- · Leads all kickoff returners in touchdowns since entering the league in 2013 (8), a mark that also is tied for the most all-time in the NFL with Josh Cribbs and Leon Washington
- Recorded a franchise-record breaking 104-yard KO return in Week 10 vs. the Vikings, eclipsing Gale Sayers' 103-yard TD vs. the Steelers in 1967
- Owns a 29.8 kickoff return avgerage, the second-highest return average in NFL history (Gale Sayers, 30.6)
 Led the NFL in kick return average on four occasions: 2013 (32.4), 2015 (31.8), 2016 (31.7) and 2019 (29.5)

- . 2020: Named to the Pro Bowl (KR)
- 2019: Named to the Pro Bowl (ST); Associated Press First Team All-Pro; NFC Special Player of the Month for November
- 2016: Named to the Pro Bowl (KR); Associated Press, Sporting News and PFWA First Team All-Pro
- 2015: Sporting News and PFWA First Team All-Pro (KR)
- 2013: Named to the Pro Bowl (KR); Associated Press, Sporting News and PFWA First Team All-Pro; NFC Special Player of the Month for September; NFL All-Rookie Team; Week 8 NFC Special Teams Player of the Week

2020 SEASON (Bears)

- · Named to his fourth Pro Bowl
 - · Has totaled a league-high 1,017 kick return yards on 35 returns for a 29.1 yards-per-return average
- Rushed 64 times for 232 yards and a touchdown and also caught 21 passes for 132 yards
 Recorded a franchise-record breaking 104-yard KO return in Week 10 vs. the Vikings, eclipsing Gale Sayers' 103-yard TD vs. the Steelers in 1967; also rushed 12 times for 30 yards in that game
- Rushed 10 times for 59 yards, including a 5-yard touchdown in the second quarter
 Rushed four times for 19 yards and had one catch for 12 yards in the Week 1 win at Detroit; also returned three kickoffs for 110 yards, with a long of 45 yards
- Carried the ball seven times for 25 yards and caught two passes for eight yards in Week 2 vs. NYG; had three KOR for 83 yards
- Rushed four times for 27 yards and caught three passes for 13 yards in Week 9 at the Titans
- · Totaled 119 kick return yards on three attempts in the Week 5 win vs. TB, an average of 39.6 yards per return; also added one tackle on special teams; also caught three passes for 38 yards, including a 25-yarder to set up Chicago's first touchdown

- Appeared in 16 games (four starts), catching 11 passes for 83 yards and rushing 17 times for 103 yards (6.1 avg), including 46-yard run at DEN (9/15)
- · Voted to the Pro Bowl as a special teamer
- Led the league in kickoff return yards (825) and kick return average (29.5)
- Returned a kickoff 102 yards for a TD in Week 7 against NO, the first KO return for a TD by the Bears since Chris Williams returned a KO 101 yards for a TD at Green Bay (11/9/2014) and the first KO return for a TD by a Bears player at Soldier Field since Devin Hester
- against the Vikings on 10/16/2011

 Awarded Special Teams Player of the Month (November), becoming the first Bear to win award since Devin Hester in 2011

- Appeared in 15 games, making six starts for the Super Bowl Champion Patriots
 Tallied 247 receiving yards on 21 grabs (11.8 avg.) with three touchdowns while rushing for single-season career-best figures in both yards (228) and carries (42) while adding an additional score on the ground
- · Logged the league's third-highest kick return average at 28.8 yards per return with 663 yards on 23 attempts with one touchdown

- 2017 SEASON (Raiders):
 Played all 16 regular-season games with two starts and totaled 31 receptions for 309 yards and 13 rushing attempts for 121 yards and
 - Returned 19 kickoffs for 538 vards

2016 SEASON (Vikings):

- Played all 16 regular-season games with eight starts and caught a career-high 52 passes for 453 yards and two touchdowns
- Selected to his second-career Pro Bowl as a kick returner and was named to the Associated Press All-Pro First Team for the second time and the PFWA All NFL Team for the third time
- Rushed seven times for 43 yards
- · Returned 25 kickoffs for 792 yards and a touchdown and one punt for 9 yards

2015 SEASON (Vikings):

- Played in all 16 regular-season games with one start
- · Named to the PFWA All-NFL Team for the second time as a kick returner
- · Returned 32 kickoffs for 1,019 yards and two touchdowns

2014 SEASON (Vikings):

- Played in all 16 games with seven starts
- Posted 33 receptions for 384 yards and one touchdown
- Returned 34 kickoffs for 871 vards



· Set the NFL record for most rushing yards by a wide receiver in a single game with 102 yards on three carries at St. Louis, including a 67-yard touchdown, the longest rushing touchdown by a wide receiver in Vikings history

2013 SEASON (Vikings):

- Played in all 16 games with six starts and finished with 45 receptions for 469 yards and four touchdowns and 12 rushing attempts for 158 yards and three touchdowns
- · Selected to his first career Pro Bowl as a kick returner and was named to the Associated Press All-Pro First Team
- · Named to the PFWA All-NFL Team and All-Rookie Team
- Earned NFC Special Teams Player of the Month for September in his first month as a pro after returning 12 kickoffs for 406 yards and a touchdown
- · Named NFC Offensive Rookie of the Month for December for posting 16 receptions for 219 yards and three touchdowns and totaling 10 rushing attempts for 156 yards and three more scores
- Returned 43 kickoffs for a team record 1,393 yards and two touchdowns

TRANSACTIONS:

- 03/13/2019: Signed/UFA with Bears (two-year contract through 2020) . 03/19/2018: Traded to New England Patriots
- 03/13/2017: Signed/UFA with Raiders (two-year contract through 2018)
- 05/03/2016: Vikings decline fifth-year option on rookie contract
- 07/25/2013: Signed/draft choice with Vikings (four-year contract; fifth-year option)

COLLEGE:

- Played one season at Tennessee after transferring from Hutchinson (Kansas) Community College, earning All-SEC honors in 2012
 Tabbed as All-SEC First Team by Associated Press as an All-Purpose Player and earned All-SEC First Team All-Purpose Player by
- conference coaches
- Started all 12 games and set a school record with 1,858 all-purpose yards
- · Became the first player to score a touchdown four different ways in a season since 2008 (receiving, rushing, punt return, kickoff return)

PERSONAL:

- Attended Northwestern High School in Rock Hill, South Carolina and helped lead team to the Class 4A Division II state title game as a senior in 2008
- · Majored in communications at Tennessee

REGULAR SEASON COMPARISON: RECEIVING - NEW ORLEANS SAINTS

DATE OPP	W/L G	P/GS	REC	YDS.	AVG.	TD	LG	TGTS	YAC
9/21/14 MIN @ NO	L	Р	4	61	15.3	0	28	5	43
10/20/19 CHI vs. NO	L	Р	2	21	10.5	0	11	3	12
11/1/20 CHI vs. NO	L	Р	2	1	0.5	0	5	2	11
TOTALS	0/3	3/0	8	83	10.4	0	28	10	66

		CORDAR	ELLE P	ATTERSO	N'S NFL RE	GULAR SE	ASON RU	JSHING/	RECEIVIN	IG STATIST	rics		
					REC	EIVING				RU	SHING		
DATE	TEAM	GP	GS	NO.	YDS.	AVG.	LG	TD	NO.	YDS.	AVG.	LG	TD
2013	Vikings	16	6	45	469	10.4	79t	4	12	158	13.2	50t	3
2014	Vikings	16	7	33	384	11.6	28	1	10	117	11.7	67t	1
2015	Vikings	16	1	2	10	5.0	9	О	2	15	7.5	9	0
2016	Vikings	16	8	52	453	8.7	39	2	7	43	6.1	22	0
2017	Raiders	16	2	31	309	10.0	59	О	13	121	9.3	47t	2
2018	Patriots	15	5	21	247	11.8	55t	3	42	228	5.4	27	1
2019	Bears	16	4	11	83	7.5	33	О	17	103	6.1	46	0
2020	Bears	16	3	21	132	6.3	25	О	64	232	3.6	13	1
NFL TO	DTALS	127	36	216	2,087	9.7	79t	10	167	1,017	6.1	67t	8

	CORDARRELLE PATTERSON'S NFL POSTSEASON RUSHING/RECEIVING STATISTICS												
	RECEIVING									RU!	SHING		
DATE	TEAM	GP	GS	NO.	YDS.	AVG.	LG	TD	NO.	YDS.	AVG.	LG	TD
2015	Vikings	1	0	0	0	0.0	0	0	0	0	0.0	0	0
2018	Patriots	3	О	4	32	8.0	15	0	3	10	3.3	6	0
NFL TO	OTALS	4	0	4	32	8.0	15	0	3	10	3.3	6	0





	CORDARRELLE PATTERSON'S NFL REGULAR SEASON RETURN STATISTICS												
			KICKOF	F RETURNS	i				PUNT RETU	JRNS			
DATE	TEAM	RET.	YDS.	AVG.	LG	TD	NO.	FC	YDS.	AVG.	LG	TD	
2013	Vikings	43	1,393	32.4	109t	2	0	1	0	0.0	0	0	
2014	Vikings	34	871	25.6	51	o	0	0	0	0.0	0	0	
2015	Vikings	32	1,019	31.8	101t	2	0	0	0	0.0	0	0	
2016	Vikings	25	792	31.7	104t	1	1	1	9	9.0	9	0	
2017	Raiders	19	538	28.3	49	o	0	0	0	0.0	0	0	
2018	Patriots	23	663	28.8	95t	1	0	0	0	0.0	0	0	
2019	Bears	28	825	29.5	102t	1	0	0	0	0.0	0	0	
2020	Bears	35	1,017	29.1	104t	1	0	0	0	0.0	0	0	
NFL TO	OTALS	239	7,118	29.8	109t	8	1	2	9	9.0	9	0	

	CORDARRELLE PATTERSON'S NFL POSTSEASON RETURN STATISTICS											
			KICKOFF	RETURNS				PUNT RETU	JRNS			
DATE	TEAM	RET.	YDS.	AVG.	LG	TD	NO.	FC	YDS.	AVG.	LG	TD
2015	Vikings	3	65	21.7	34	0	0	0	0	0.0	0	0
2018	Patriots	5	141	28.2	38	0	0	0	0	0.0	0	0
NFL TO	TALS	8	206	0	0	0	0	0.0	0	0		

SINGLE-GAME HIGHS: RUSHING/RECEIVING

Rush Attempts Rushing Yards	12 vs. Minnesota Vikings, Nov 16, 2020 102 at St. Louis Rams, Sep 07, 2014	Kickoff Return Yards Longest Kickoff Return	228 vs. Green Bay Packers, Oct 27, 2013 109t vs. Green Bay Packers, Oct 27, 2013
Longest Runs	67t at St. Louis Rams, Sep 07, 2014	Kickoff Return TDs	1 vs. Minnesota Vikings, Nov 16, 2020
Rushing TDs	1 vs. Detroit Lions, Dec 06, 2020		7 more at 1.
	7 more at 1.	Fair Catches	1 vs. Dallas Cowboys, Dec 01, 2016
Receptions	8 at Green Bay Packers, Nov 24, 2013		1 more at 1.
Receiving Yards	141 at Baltimore Ravens, Dec 08, 2013	Punt Return Yards	9 at Tennessee Titans, Sep 11, 2016
Longest Receptions	79t at Baltimore Ravens, Dec 08, 2013	Punt Returns	1 vs. Dallas Cowboys, Dec 01, 2016
Receiving TDs	1 at Miami Dolphins, Dec 09, 2018 9 more at 1.	Special Teams Tackles	1 vs. Tampa Bay Buccaneers, Oct 08, 202019 more at 1.
All-purpose yards	258 at Baltimore Ravens, Dec 08, 2013	Miscellaneous Tackles	1 vs. Miami Dolphins, Sep 30, 2018
Kickoff Returns	5 vs. Seattle Seahawks, Dec 06, 2015		1 more at 1.
	2 more at 5.	Most TDs	2 vs. Detroit Lions, Dec 29, 2013

	SINGLE-GAME HIGHS - POSTSEASON: RUSHING/RECEIVING										
Rush Attempts	2 at Los Angeles Rams, Feb 03, 2019	Longest Receptions	15 at Kansas City Chiefs, Jan 20, 2019								
Rushing Yards	7 at Los Angeles Rams, Feb 03, 2019	All-purpose yards	98 at Kansas City Chiefs, Jan 20, 2019								
Longest Runs	6 at Los Angeles Rams, Feb 03, 2019	Kickoff Returns	3 at Kansas City Chiefs, Jan 20, 2019								
Receptions	2 at Los Angeles Rams, Feb 03, 2019		1 more at 3.								
	1 more at 2.	Kickoff Return Yards	80 at Kansas City Chiefs, Jan 20, 2019								
Receiving Yards	18 at Kansas City Chiefs, Jan 20, 2019	Longest Kickoff Return	38 at Los Angeles Rams, Feb 03, 20191 more at 38.								

100-YARD RECEIVING GAMES (1): REGULAR SEASON

DATE	TEAM	NO.	YDS.	AVG.	LG	TD
12/08/13	at Ravens	5	141	28.2	79t	1
100-YARD	RUSHING GAMES (1): F	REGULAR SEASON				
DATE	TEAM	ATT.	YDS.	AVG.	LG	TD
09/07/14	at Rams	3	102	34.0	67t	1



2020 GAME-BY-GAME REGULAR SEASON STATISTICS (BEARS)

				REC	EIVING				RU:	SHING				
DATE	OPPONENT	P/S	NO.	YDS.	AVG.	LG	TD	NO.	YDS.	AVG.	LG	TD	W/L	SCORE
09/13	at Lions	Р	1	12	12.0	12	0	4	19	4.8	13	0	W	27-23
09/20	Giants	Р	2	8	4.0	9	О	7	25	3.6	10	0	W	17-13
09/27	at Falcons	Р	0	0	0.0	0	0	4	13	3.3	6	0	W	30-26
10/04	Colts	Р	1	0	0.0	0	О	3	5	1.7	4	0	L	11-19
10/08	Buccaneers	S	3	38	12.7	25	О	3	7	2.3	3	0	W	20-19
10/18	at Panthers	Р	1	8	8.0	8	О	1	1	1.0	1	0	W	23-16
10/26	at Rams	Р	3	11	3.7	7	О	3	1	0.3	2	0	L	10-24
11/01	Saints	P	2	1	0.5	5	0	1	4	4.0	4	0	L	23-26+
11/08	at Titans	S	4	27	6.8	9	О	3	13	4.3	6	0	L	17-24
11/16	Vikings	S	2	19	9.5	10	О	12	30	2.5	6	0	L	13-19
11/29	at Packers	P	0	0	0.0	0	О	2	8	4.0	6	0	L	25-41
12/06	Lions	Р	1	4	4.0	4	О	10	59	5.9	13	1	L	30-34
12/13	Texans	P	0	0	0.0	0	0	6	26	4.3	12	0	W	36-7
12/20	at Vikings	Р	1	4	4.0	4	О	1	3	3.0	3	0	W	33-27
12/27	at Jaguars	P	0	0	0.0	0	О	0	0	0.0	0	0	W	41-17
01/03	Packers	P	0	0	0.0	0	О	4	18	4.5	7	0	L	16-35
2020 T	OTALS	16-3	21	132	6.3	25	0	64	232	3.6	13	1	8-8	

^{+ -} Overtime

2020 GAME-BY-GAME REGULAR SEASON STATISTICS (BEARS)

				KICKOFI	F RETURI	NS			P	UNT RET	URNS				
DATE	OPPONENT	P/S	RET	YDS	AVG	LG	TD	NO	FC	YDS	AVG	LG	TD	W/L	SCORE
09/13	at Lions	Р	3	110	36.7	45	0	0	0	0	0.0	0	0	W	27-23
09/20	Giants	P	3	83	27.7	30	0	0	0	0	0.0	0	o	W	17-13
09/27	at Falcons	Р	3	91	30.3	40	0	0	0	0	0.0	0	0	W	30-26
10/04	Colts	Р	3	65	21.7	26	0	0	0	0	0.0	0	o	L	11-19
10/08	Buccaneers	S	3	119	39.7	47	0	0	0	0	0.0	0	o	W	20-19
10/18	at Panthers	Р	0	0	0.0	0	0	0	0	0	0.0	0	0	W	23-16
10/26	at Rams	P	4	94	23.5	28	0	0	0	0	0.0	0	o	L	10-24
11/01	Saints	Р	3	44	14.7	32	0	0	0	0	0.0	0	0	L	23-26+
11/08	at Titans	S	2	46	23.0	26	0	0	0	0	0.0	0	o	L	17-24
11/16	Vikings	S	2	135	67.5	104t	1	0	0	0	0.0	0	0	L	13-19
11/29	at Packers	Р	2	41	20.5	21	0	0	0	0	0.0	0	0	L	25-41
12/06	Lions	P	1	45	45.0	45	0	0	0	0	0.0	0	o	L	30-34
12/13	Texans	Р	0	0	0.0	0	0	0	0	0	0.0	0	0	W	36-7
12/20	at Vikings	Р	3	69	23.0	30	0	0	0	0	0.0	0	o	W	33-27
12/27	at Jaguars	P	1	22	22.0	22	0	0	0	0	0.0	0	o	W	41-17
01/03	Packers	Р	2	53	26.5	33	0	0	0	0	0.0	0	О	L	16-35
2020 T	OTALS	16-3	35	1,017	29.1	104t	1	0	0	0	0.0	0	0	8-8	

^{+ -} Overtime





Ht: 5-11 **DOB:** 5/17/96 (24) Bears Season: R Acquired: UDFA-20

Wt: 210 College: Oregon State NFL Season: R

RUNNING BACK

PRO CAREER:

Joined the Bears as an undrafted free agent out of Oregon State

2020 SEASON (Bears):

- Played in five games; rushed six times for 34 yards in his first season
 Called up to the active roster prior to Week 4 (inactive); saw his first action on special teams in Week 6 at Carolina
- Carried the ball three times for nine yards in Week 10 vs. the Vikings
- . Had two carries for 26 yards, including a 13-yard touchdown run, in Week 16 at the Jaguars

• 04/24/2020: Signed by the Bears/draft choice (four-year contract through 2023)

COLLEGE:

- Played in 44 career games, making 13 starts; 2017 and 2018 Pac-12 All-Academic honorable mention
 Concluded his career with 2,127 rushing yards, which ranks 10th all-time at Oregon State. Averaged 5.8 yards per carry (366 overall), which is tied for the best mark in program history; scored 15 rushing touchdowns
 County 17 paces for 50 yards and the best before.
- Caught 74 passes for 578 yards and two touchdowns
- Played in all 12 games, making seven starts as a senior in 2019
 Carried the ball 146 times for a team-best 873 yards, averaging 6.0 per carry; scored six rushing touchdowns and one through the air and caught 23 passes for 169 yards
- Surpassed 100 yards rushing three times, including a season-best 141 versus Stanford
- Played in nine games as a junior in 2018, making three starts; carried the ball 54 times for 408 yards, averaging 7.6 yards per rush, with four rushing touchdowns
- · Played in all 12 games as a sophomore in 2017, making two starts, against Minnesota and Arizona
- Carried the ball 68 times for 323 yards (4.8 avg.)
- Served as a returner on kickoffs, totaling 27 returns and finishing with 540 yards (20.0 avg.)
- Played in 11 games as a true freshman in 2016, posted 98 carries for 523 yards and four touchdowns
- · Scored his first career touchdown in the Beavers' overtime win over California

PERSONAL:

- · First in his family to go to college; studied sociology at OSU
- . Logged 2,076 career rushing yards and 18 touchdowns
- Sprinter on the high school track team (200 meters) and a small forward on the basketball team

ARTAVIS PIERCE'S NFL REGULAR SEASON RUSHING/RECEIVING STATISTICS													
				RUSHING					RECEIVING				
DATE	TEAM	GI	GS GS	NO.	YDS.	AVG.	LG	TD	NO.	YDS.	AVG.	LG	TD
2020	Bears		5 0	6	34	5.7	23	1	0	0	0.0	0	0
NFL TO	TALS	!	5 0	6	34	5.7	23	1	0	0	0.0	0	0

ARTAVIS PIERCE'S NFL REGULAR SEASON RETURN STATISTICS												
KICKOFF RETURNS						PUNT RETURNS						
DATE	TEAM	RET.	YDS.	AVG.	LG	TD	NO.	FC	YDS.	AVG.	LG	TD
2020	Bears	0	0	0.0	0	0	0	0	0	0.0	0	0
NFL TO	TALS	0	0	0.0	0	0	0	0	0	0.0	0	0

SINGLE-GAME HIGHS: RUSHING/RECEIVING

Rush Attempts	3 vs. Minnesota Vikings, Nov 16, 2020	All-purpose yards	26 at Jacksonville Jaguars, Dec 27, 2020
Rushing Yards	26 at Jacksonville Jaguars, Dec 27, 2020	Special Teams Tackles	1 vs. Green Bay Packers, Jan 03, 2021
Longest Runs	23 at Jacksonville Jaguars, Dec 27, 2020		1 more at 1.
Rushing TDs	1 at Jacksonville Jaguars, Dec 27, 2020	Most TDs	1 at Jacksonville Jaguars, Dec 27, 2020



				RU:	SHING				REC	EIVING				
DATE	OPPONENT	P/S	NO.	YDS.	AVG.	LG	TD	NO.	YDS.	AVG.	LG	TD	W/L	SCORE
09/13	at Lions					PR.	ACTICE	SQUAD					W	27-23
09/20	Giants					PR.	ACTICE	SQUAD					w	17-13
09/27	at Falcons					PR.	ACTICE	SQUAD					W	30-26
10/04	Colts					ON	INACT	IVE LIST					L	11-19
10/08	Buccaneers					DID NOT	PLAY	(NON-INJUI	RY)				W	20-19
10/18	at Panthers	Р	0	0	0.0	0	0	0	0	0.0	0	0	w	23-16
10/26	at Rams					ON	INACT	IVE LIST					L	10-24
11/01	Saints					ON	INACT	IVE LIST					L	23-26+
11/08	at Titans	Р	0	0	0.0	0	0	0	0	0.0	0	0	L	17-24
11/16	Vikings	Р	3	9	3.0	6	0	0	0	0.0	0	0	L	13-19
11/29	at Packers					DID NOT	PLAY	(NON-INJUI	RY)				L	25-41
12/06	Lions						INAC	ΓIVE					L	30-34
12/13	Texans					DID NOT	PLAY	(NON-INJUI	RY)				W	36-7
12/20	at Vikings					ON	INACT	IVE LIST					w	33-27
12/27	at Jaguars	Р	2	26	13.0	23	1	0	0	0.0	0	0	w	41-17
01/03	Packers	Р	1	-1	-1.0	-1	o	0	0	0.0	0	0	L	16-35
2020 T	OTALS	5-0	6	34	5.7	23	1	0	0	0.0	0	0	8-8	

^{+ -} Overtime









Ht: 6-4 **DOB:** 5/18/90 (30) Bears Season: 1 Acquired: UFA-20 (DAL) Wt: 250 College: North Carolina NFL Season: 10

LINEBACKER

QQ

PRO CAREER:

- A two-time Pro Bowler (2013, 2014)
- · Has appeared in 142 NFL games (119 starts), tallying 82.5 sacks, 35 tackles-for-loss, 166 QBH and 27 forced fumbles
- With 80.5 sacks at age 29, only von Miller (98.0), Chandler Jones (96.0), J.J. Watt (92.0) and Terrell Suggs (82.5) had more before turning 30
- 2013 PWFA Defensive Player of the Year when he finished second in the NFL with a then Rams franchise-record 19.0 sacks while also setting career-highs with 11 tackles-for-loss, 34 pressures and seven forced fumbles

 Originally entered the NFL as a first-round pick (14th overall) by the St. Louis Rams out of the University of North Carolina in the 2011
- NFI Draft
- Has been ranked among the NFL's Top 100 players twice (2014, 2015)

2020 SEASON (Bears)

- Played in all 16 games with 13 starts; inactive for Week 1; received his first start of the season in Week 4 vs. the Colts
- . Saw his first action in Week 2 vs. the NYG, recording a strip-sack on Daniel Jones on his first play; also added three total tackles and an additional forced fumble
- Recorded a strip-sack on Kirk Cousins in the Week 15 win at Minnesota
- Recovered a fumble in the Week 5 win vs. Tampa Bay
- Season-high four tackles in Week 12 at Green Bay; had two tackles and two QBH in the re-match with the Packers in Week 17
- · Forced a fumble that led to an Eddie Jackson scoop-and-score touchdown in Week 7 at the Rams

2019 SEASON (Cowboys):

- Started 14 games for the Cowboys and wrapped up 11.5 sacks (for minus-86 yards) while adding a team-high 22 QBH and 13 TFL
- · Recorded his fourth season with double-digit sacks and his highest sack total since the 2013 campaign when he tallied a career-high 19 N
- Recorded a team-high 22 QBH and 13 TFL
- Recorded 2.0 sacks at New Orleans and again at the lets
- Generated pressure on 14.0 percent of pass rushes last season, second highest in the NFL behind Green Bay's Za'Darius Smith (14.6 percent), according to Next Gen Stats

2018 SEASON (Dolphins):

- In his lone season with the Dolphins, started all 16 games for the third time in his career and the first since 2014; tallied 38 tackles, 6.5 sacks. 15 pressures, four tackles-for-loss and two forced fumbles
- Made his Dolphins debut against Tennessee with four tackles
- . Logged his first sack of the season at the N.Y. Jets
- Had a season-high 1.5 sacks at Green Bay before posting four straight games with a sack Weeks 13-16

2017 SEASON (Los Angeles Rams):

- In his final season with the Rams, notched 34 tackles, 8.5 sacks, four tackles for loss, 12 hurries, one breakup and two forced fumbles, starting 14 of the 15 games he played
- · Had a sack in the opener against Indianapolis
- Notched a season-high five tackles along with a sack against New Orleans to start a streak of four games with at least one sack
- · Notched 2.0 sacks in games at Arizona and at Seattle
- · Made his post season debut in the Rams Wild Card game against Atlanta and logged three tackles, a sack, one tackle for loss and a

2016 SEASON (Los Angeles Rams):

- · Was limited to starts in eight-of-nine games played after suffering a shoulder injury mid-season and a concussion near the end of the season
- Tallied 10 tackles, 4.0 sacks, six hurries, two breakups and two forced fumbles
- Had sacks in back-to-back games twice Weeks 2-3 and 11-12

· Missed the final five games with a concussion

2015 SEASON (St. Louis Rams):

- · Had 5.0 sacks, 21 tackles, seven hurries, three breakups, two tackles for loss and three forced fumbles in eight games (seven starts) before landing on Reserve/Injured (back) for the final three games of the season
- · Missed the final eight games with a combination of hip and back injuries
- Opened the season with a pair of sacks against Seattle and logged sacks in games against Pittsburgh, at Green Bay and against San Francisco

2014 SEASON (St. Louis Rams):

- Started all 16 games for the second consecutive season and notched 46 tackles, 10.5 sacks, 20 pressures, seven tackles for losses, six breakups and five forced fumbles
- · Opened the season with a tackle behind the line of scrimmage in five straight games
- Had three straight weeks with six tackles (Weeks 6-8) and four straight games with at least one sack (Weeks 7-10), including a twosack game at Kansas City
- Had a season-high 3.0 sacks against Oakland, followed by 1.5 at Washington

2013 SEASON (St. Louis Rams):

- Started all 16 games for the first time in his career and tallied 57 tackles, career-bests with 19.0 sacks second in the league and a franchise record - 11 tackles for loss and 34 pressures
- Tied his single-game high with 3.0 sacks in the opener against Arizon. BEARS 146



- Added another sack against San Francisco before notching 5.0 sacks in three games, including a three-sack day against Seattle; also had a career-best five pressures against the Seahawks
- Had back-to-back games with sacks with 2.0 at Indianapolis and one against Chicago before closing the season out with sacks in the final three games - 2.0 against New Orleans, 3.0 against Tampa Bay and one at Seattle

2012 SEASON (St. Louis Rams):

- In his second NFL season, played in all 16 games with 14 starts and notched 10.5 sacks and was second on the defense with 25
 pressures along with 40 tackles
- Teamed with Chris Long to become the first Rams defenders to record double-digit sack numbers since 2000
- Had a single-game best with 3.0 sacks against Arizona
- Notched his second career multi-sack game, finishing with 1.5 at San Francisco

2011 SEASON (St. Louis Rams):

- Drafted in the first round (14th overall) by St. Louis and finished with 20 tackles and 5.0 sacks
- . Made his NFL debut at the N.Y. Giants and had his first career sack
- · Had sacks in consecutive games two times
- Made his first NFL start against Cincinnati and logged his third blocked punt of the season

TRANSACTIONS:

- 04/01/2020: Signed/UFA (five-year contract through 2024)
- 04/01/2019: Signed by the Cowboys (one-year contract through 2019)
- 03/29/2019: Traded to Cowboys (for 2020 sixth-round draft pick)
- 03/14/2018: Traded to Dolphins (w/ pick for two 2018 draft-picks)
- 09/13/2014: Re-signed by the Rams (four-year extension through 2019)
 04/28/2014: Rams exercises fifth-year option on rookie contract
- 04/28/2014: Rams exercises firth-year option on rookie contract
 07/30/2011: Signed by Rams/draft choice (four-year contract; fifth-year option)

COLLEGE:

- In two years at North Carolina, started 25 games and logged 86 tackles, 13.0 sacks, four pass breakups and eight forced fumbles
- First team All-ACC, second team All-American as a sophomore, starting all 13 games and posting 52 tackles, 11.0 sacks (second in the ACC), three breakups and six forced fumbles (fourth in the country)
- · As a true freshman, started 12 games and logged 34 tackles, 2.0 sacks, a breakup and a two forced fumbles

PERSONAL:

- Had his senior year at Fort Dorchester High School in Ladson, S.C., cut short due to a head injury, but made 54 tackles, five sacks, 10 tackles for loss and 21 hurries
- Was also a three-time state heavyweight champion wrestler
- He and his wife, Christina, have a son, Robert Jr., and a daughter, Chloe

REGULAR SEASON COMPARISON: DEFENSIVE - NEW ORLEANS SAINTS

			1	ACKLES								I	MISC	
DATE OPP	W/L	GP/GS	TOT	SOLO	ASST	SACK	YDS.	INT	TFL	PD	QBH	TD	FF	FR
10/30/11 SL vs. NO	W	Р	2	2	0	1.0	9	0	0	0	3	0	0	0
12/15/13 SL vs. NO	W	S	5	5	0	2.0	16	0	0	0	2	0	1	1
11/27/16 LA @ NO	L	S	1	1	0	1.0	6	0	0	0	1	0	0	0
11/26/17 LA vs. NO	W	S	5	3	2	1.0	6	0	0	0	0	0	1	0
9/29/19 DAL @ NO	L	S	3	1	2	2.0	18	0	0	1	4	0	0	0
11/1/20 CHI vs. NO	L	S	2	2	0	0.0	0	0	0	0	1	0	0	0
TOTALS	3/3	6/5	18	14	4	7.0	55	0	0	1	11	0	2	

			ROE	ERT	QUIN	IN'S	NFL	REG	ULAF	SEAS	ON DE	FEN	ISIVE	ST	ATIS	STIC	s									
							TA	CKL	S			IN	TERC	EPT	ION	IS	0.	FU	МВ			ST			MI	SC
DATE	TEAM	GP	GS	TK	S	Α	TFL	YDS	SK	YDS	QBH	NO	YDS	LG	TD	PD	FF	FR	YDS	ΤK	s	A	FF	FR	S	Α
2011	Rams	15	1	22	19	3	1	1	5.0	35.0	12	0	0	0	0	2	0	0	0	0	0	0	0	0	0	0
2012	Rams	16	14	29	24	5	3	6	10.5	61.0	17	0	0	0	0	2	1	0	0	0	О	0	0	0	0	0
2013	Rams	16	16	57	50	7	11	33	19.0	145.0	34	0	0	0	0	1	7	2	33	0	О	0	0	0	0	0
2014	Rams	16	16	46	39	7	7	13	10.5	73.0	20	0	0	0	0	6	5	0	0	0	О	0	0	0	0	0
2015	Rams	9	7	21	13	8	2	4	5.0	23.0	7	0	0	0	0	3	3	0	0	0	o	0	0	0	0	0
2016	Rams	9	8	10	8	2	0	0	4.0	33.0	6	0	0	0	0	2	2	0	0	0	О	0	0	0	0	0
2017	Rams	15	14	32	21	11	4	11	8.5	68.0	12	0	0	0	0	1	2	0	0	0	o	0	0	0	0	0
2018	Dolphins	16	16	38	25	13	4	13	6.5	48.0	15	0	0	0	0	0	2	0	0	0	o	0	o	0	0	0
2019	Cowboys	14	14	25	12	13	3	12	11.5	86.0	37	0	0	0	0	3	2	0	0	0	О	0	0	0	0	0
2020	Bears	16	13	19	13	6	0	0	2.0	12.0	6	0	0	0	0	0	3	1	0	0	О	0	0	0	0	0
NFL TO	OTALS	142	119	299	224	75	35	93	82.5	584.0	166	0	0	0	0	20	27	3	33	0	0	0	0	0	0	0

			RC	DBE	RT	Ō٢	JINN'	S NFI	L PO	STSE/	ASON	DEF	ENSI\	/E S	ΓΑΤΙ	ISTIC	S									
							T	ACKL	ES			IN	TERC	EPT	ION	S	0.	FU	МВ			ST			MI	SC
DATE	TEAM	GP	GS	ΤK	s	A	TFL	YDS	SK	YDS	QВН	NO	YDS	LG	TD	PD	FF	FR	YDS	TK	S	Α	FF	FR	S	Α
2017	Rams	1	1	3	3	0	2	10	1.0	10.0	1	0	0	0	0	0	0	0	0	0	0	0	0	0	0	0
NFL TO	NFL TOTALS 1 1 3 3 0							10	1.0	10.0	1	0	0	0	0	0	0	0	0	0	0	0	0	0	0	0





SINGLE-GAME HIGHS: DEFENSIVE

Total Tackles 6 at Green Bay Packers, Oct 11, 2015 Forced Fumbles 2 vs. Oakland Raiders, Nov 30, 2014 ...1 more at 2.

...2 more at 6.

3.0 vs. Oakland Raiders, Nov 30, 2014 **Fumble Recoveries** 1 vs. Tampa Bay Buccaneers, Oct 08, 2020 ...2 more at 1.

...4 more at 3.0.

Passes Defensed 3 vs. Denver Broncos, Nov 16, 2014 **Tackles For Loss** 2 at Jacksonville Jaguars, Oct 15, 2017 ...3 more at 2.

SINGLE-GAME HIGHS - POSTSEASON: DEFENSIVE

Total Tackles 3 vs. Atlanta Falcons, Jan 06, 2018 Tackles For Loss 2 vs. Atlanta Falcons, Jan 06, 2018 1.0 vs. Atlanta Falcons, Jan 06, 2018 Sacks

					T	ACKLE	S		-	INT	ERCI	PT	ION	s	0.	FUM	1B		9	SΤ			MIS	SC		
DATE	OPPONENT	P/S	ΤK	S	A SK	YDS '	TFL \	YDS QB	Н	NO Y	/DS	LG	TD	PD	FF	FR '	YDS	ΤK	S	A I	FF I	R	S	Α	W/L	SCORE
09/13	at Lions	Р	0	0	0.0	0.0	0	0	0	0	0	0	0	0	0	0	0	0	0	0	0	0	0	0	W	27-23
09/20	Giants	Р	1	1	0 1.0	5.0	0	0	1	0	0	0	0	0	1	0	0	0	0	0	0	0	0	0	W	17-13
09/27	at Falcons	Р	0	0	0.0	0.0	0	0	0	0	0	0	0	0	0	0	0	0	0	0	0	0	0	0	W	30-26
10/04	Colts	S	1	1	0.0	0.0	0	0	0	0	0	0	0	0	0	0	0	0	0	0	0	0	0	0	L	11-19
10/08	Buccaneers	S	0	0	0.0	0.0	0	0	0	0	0	0	0	0	0	1	0	0	0	0	0	0	0	0	W	20-19
10/18	at Panthers	S	1	0	1 0.0	0.0	0	0	0	0	0	0	0	0	0	0	0	0	0	0	0	0	0	0	W	23-16
10/26	at Rams	S	2	1	1 0.0	0.0	0	0	0	0	0	0	0	0	1	0	0	0	0	0	0	0	0	0	L	10-24
11/01	Saints	S	2	2	0.0	0.0	0	0	1	0	0	0	0	0	0	0	0	0	0	0	0	0	0	0	L	23-26+
11/08	at Titans	S	2	1	1 0.0	0.0	0	0	0	0	0	0	0	0	0	0	0	0	0	0	0	0	0	0	L	17-24
11/16	Vikings	S	0	0	0.0	0.0	0	0	1	0	0	0	0	0	0	0	0	0	0	0	0	0	0	0	L	13-19
11/29	at Packers	S	4	3	1 0.0	0.0	0	0	0	0	0	0	0	0	0	0	0	0	0	0	0	0	0	0	L	25-41
12/06	Lions	S	0	0	0.0	0.0	0	0	0	0	0	0	0	0	0	0	0	0	0	0	0	0	0	0	L	30-34
12/13	Texans	S	0	0	0.0	0.0	0	0	0	0	0	0	0	0	0	0	0	0	0	0	0	0	0	0	W	36-7
12/20	at Vikings	S	2	1	1 1.0	7.0	0	0	1	0	0	0	0	0	1	0	0	0	0	0	0	0	0	0	W	33-27
12/27	at Jaguars	S	2	2	0.0	0.0	0	0	0	0	0	0	0	0	0	0	0	0	0	0	0	0	0	0	W	41-17
01/03	Packers	S	2	1	1 0.0	0.0	0	0	2	0	0	0	0	0	0	0	0	0	0	0	0	0	0	0	L	16-35
2020 T	OTALS	16-13	19	13	6 2.0	12.0	0	0	6	0	0	0	0	0	3	1	0	0	0	0	0	0	0	0	8-8	

^{+ -} Overtime









Ht: 6-1 **DOB:** 7/21/96 (24) Bears Season: 2 Acquired: D4-19

Wt: 192 College: Georgia NFL Season: 2

WIDE RECEIVER

PRO CAREER:

Has appeared in 10 career games, recording 10 receptions for 108 yards (10.8 avg)

2020 SEASON (Bears)

- Inactive for Weeks 1-8, 13, 16-17
- · Saw his first action in Week 9 at the Titans, catching two passes for 23 yards, including a long of 18 yards
- · Caught two more passes for 16 yards in Week 12 at Green Bay

2019 SEASON (Bears):

 Logged a season-high three catches for 54 yards in Week 17 at the Vikings, including a 32-yarder on a fourth-and-9 on the gamewinning drive

TRANSACTIONS:

• 05/13/2019: Signed/draft choice with Bears (four-year contract through 2022)

COLLEGE:

Played in 39 career games for the Bulldogs, recording 70 catches for 1,026 yards (14.7 avg) and 13 touchdowns
 Led the Bulldogs with 44 catches for 570 yards and nine scores in 2018

- Played at Deerfield Beach High School in Coconut Creek, Florida
- 2016 Under Armour All-American Game selection

		RIL	EY RID	LEY'S NFL	. REGULAR	SEASON F	RUSHING	/RECEI	VING STAT	ISTICS			
							RU!	SHING					
DATE	TEAM	GP	GS	NO.	YDS.	AVG.	LG	TD	NO.	YDS.	AVG.	LG	TD
2019	Bears	5	0	6	69	11.5	32	0	0	0	0.0	0	0
2020	Bears	5	1	4	39	9.8	18	0	0	0	0.0	0	0
NFL TO	OTALS	10	1	10	108	10.8	32	0	0	0	0.0	0	0

			RILEY RIDI	LEY'S NFL R	REGULAR	SEASON	RETURNS	TATISTI	cs			
			KICKOFF	RETURNS					PUNT RETU	JRNS		
DATE	TEAM	RET.	YDS.	AVG.	LG	TD	NO.	FC	YDS.	AVG.	LG	TD
2019	Bears	0	0	0.0	0	0	0	0	0	0.0	0	0
2020	Bears	0	0	0.0	0	0	0	0	0	0.0	0	0
NFL T	NFL TOTALS 0 0 0.0 0 0 0 0 0 0.0											

SINGLE-GAME HIGHS: RUSHING/RECEIVING

3 at Minnesota Vikings, Dec 29, 2019 Longest Receptions 32 at Minnesota Vikings, Dec 29, 2019 Receptions 54 at Minnesota Vikings, Dec 29, 2019 **Receiving Yards** 54 at Minnesota Vikings, Dec 29, 2019 All-purpose yards



				REC	EIVING				RU:	SHING				
DATE	OPPONENT	P/S	NO.	YDS.	AVG.	LG	TD	NO.	YDS.	AVG.	LG	TD	W/L	SCORE
09/13	at Lions					ON	INACTI	VE LIST					W	27-23
09/20	Giants					ON	INACTI	VE LIST					W	17-13
09/27	at Falcons					ON	INACTI	VE LIST					W	30-26
10/04	Colts					ON	INACTI	VE LIST					L	11-19
10/08	Buccaneers					ON	INACTI	VE LIST					W	20-19
10/18	at Panthers					ON	INACTI	VE LIST					W	23-16
10/26	at Rams					ON	INACTI	VE LIST					L	10-24
11/01	Saints					ON	INACTI	VE LIST					L	23-26+
11/08	at Titans	S	2	23	11.5	18	0	0	0	0.0	0	0	L	17-24
11/16	Vikings	Р	0	0	0.0	0	0	0	0	0.0	0	0	L	13-19
11/29	at Packers	Р	2	16	8.0	10	0	0	0	0.0	0	0	L	25-41
12/06	Lions						INACT	IVE					L	30-34
12/13	Texans	Р	0	0	0.0	0	0	0	0	0.0	0	0	W	36-7
12/20	at Vikings	Р	0	0	0.0	0	0	0	0	0.0	0	0	W	33-27
12/27	at Jaguars					ON	INACTI	VE LIST					W	41-17
01/03	Packers					ON	INACTI	VE LIST					L	16-35
2020 T	OTALS	5-1	4	39	9.8	18	0	0	0	0.0	0	0	8-8	

^{+ -} Overtime







Ht: 6-2 **DOB:** 8/24/93 (27) Bears Season: 3 Acquired: UFA-18 (IAX) Wt: 216 College: Penn State NFL Season: 7

WIDE RECEIVER

PRO CAREER:

- Has appeared in 88 career NFL games with 83 starts over six-plus seasons with the Jaguars (2014-17) and Bears (2018-20)
- Has recorded 457 career receptions for 5,999 yards (13.1 avg) and 39 touchdowns
- · Has recorded at least one reception in all 88 career games
- Became the fifth Bears player ever to post back-to-back 1,000 yard-seasons (2019-20)
- Owns 16 games of 100+ receiving yards and his eight career multi-touchdown performances, is tied for seventh in the NFL since he entered the league in 2014
- Recorded four multiple TD games in Jacksonville, which are tied for the second most in franchise history
- · His 14 TD receptions in 2015 with Jacksonville set the single-season franchise record

HONORS:

- · 2019: Walter Payton Man of the Year nominee; Ed Block Courage Award
- . 2015: Pro Bowl Selection; Ed Block Courage Award

- Led the team with 102 receptions for 1.250 yards and six touchdowns
- In Week 16, he reached 100 receptions on the season for the first time in his career, it marked the first 100-catch season by a Bears player since Matt Forte in 2014 (102) and the first by a WR since Brandon Marshall in 2013 (100) In Week 14, he eclipsed 1,000 yards for the season, becoming the fifth Bears player ever to post back-to-back 1,000-yard campaigns,
- joining Curtis Conway (1995-96), Marty Booker (2001-02), Brandon Marshall (2012-13), and Alshon Jeffery (2013-14)
- He joins former WR Brandon Marshall as the only Bears players to surpass season totals of 100 catches and 1,200 receiving yards (Marshall did so twice 2012-13)
- Tied for first in 10+ reception games with five in franchise history with Brandon Marshall and Alshon Jeffery
- Had 22 receptions of 20+ yards, which was tied for most in Bears history (Marcus Robinson, 22, 1999)
- Currently has a catch of 20+ yards in 14 straight games, the longest such streak in Bears history

- Currently has a catch of 20+ yards in 14 straight games, the longest such streak in Bears history
 Has nine games with at least 70 yards receiving, including four games with 100+
 Caught two touchdowns on eight receptions for 74 yards in Week 12 at Green Bay. His four multi-TD games as a Bear is four off of Harlon Hill's (8) for the most multi-TD games in Bears history
 Tied a career high with 10 catches for 123 yards and a 37-yard touchdown in the Week 3 win over the Falcons
 Also recorded 10 catches for 90 yards in the Week 5 win over the Buccaneers
 Recoreded another 100-yard performance in Week 4 vs. the Colts, catching seven passes for 101 yards, including one touchdown late in the fourth quarter, eclipsed 5,000 career receiving yards with a 27-yard grab in the second quarter vs. IND
 Caught five passes for 74 yards in the Week 1 win at Detroit, including a long of 22 yards in the game
 Decorded sity earthce for 87 yards and a touchdown in the Mey 8 yards lost to game

- Recorded six catches for 87 yards and a touchdown in the Week 8 overtime loss to the Saints; became the 17th NFL player in history to hit career totals of at least 400 receptions, 5,000 receiving yards and 35 TDs by their 80th career game vs. NO

2019 SEASON (Bears):

- Appeared in 16 games with 15 starts, recording a career-high 98 receptions for 1,147 yards (11,7 avg) and seven touchdowns (all team highs)
- Recorded three 100-yard receiving games, including a season-high 131 in the Week 12 win over the Giants
 Recorded 13 games with at least five catches, including seven games with seven or more
- Went over the 1,000-yard mark in Week 15 at GB, becoming the first Bears receiver to eclipse 1,000 yards since Alshon Jeffery in 2014
- His 1,147 total receiving yards marked the second-highest of his career and he joined Brandon Marshall (2012-13) and Marty Booker (2002) as the only Bears to record 95+ receptions and 1,100 yards in a single season
- Over the last six games Robinson totaled 41 catches for 514 yards and four TDs; 29 of those 41 catches went for first downs
- · Walter Payton Man of the Year nominee

2018 SEASON (Bears):

- · Appeared in 13 games (12 starts), recording 754 yards on 55 receptions (13.7 avg) and four touchdowns
- . Hauled in 10 receptions in Week 2 vs. Seattle, which matched his career-high
- · Recorded two touchdowns vs. Detroit
- · Caught 10 passes for 143 yards in Wild Card playoff game vs. PHI; the 10 receptions tied Matt Forte for most receptions in a
- postseason game and 143 receiving yards are most all-time in a postseason game in franchise history (passing Willie Gault 129)
 Inactive for Games 7-8 and 16

2017 SEASON (Jaguars):

- Started the opening game, catching one pass for 17 yards before injuring his knee in the first quarter at Houston
 Placed on Injured Reserve in Week 2 for the remainder of the season

- Started all 16 games for the Jaguars, catching 73 passes for 883 yards (12.1 avg) and six touchdowns
- Recorded two 100+ yard games: had 9 catches for 147 yards in Week 16 win vs. TEN and had 9 catches for 107 yards in a Week 10 loss to Houston

2015 SEASON (Jaguars):

- Started all 16 games, recording 80 receptions for 1,400 yards (17.5 avg) and 14 touchdowns
- His 14 touchdowns set a single-season franchise record and tied for the NFL lead (Doug Baldwin, Brandon Marshall)
 Set career-highs in receptions with 10 at Tennessee (12/6), receiving yards (155, vs. MIA 9/15) and receiving TDs (3, at TEN 12/6)
- Caught a career-long 90-yard touchdown at New Orleans
- Recorded six 100-yard receiving games, including two games with 150+ yards



· Recorded 61 catches for first downs and 19 catches of 25+ yards

- Played in 10 games (8 starts) as a rookie, recording 48 receptions for 548 yards (11.4 avg) and 2 touchdowns
- Was tied for first among rookies in receptions and fourth in receiving yards at the time of his injury
- Placed on Injured Reserve in Week 12

TRANSACTIONS:

- 03/14/2018: Signed with the Bears/UFA (three-year contract through 2020)
 06/24/2014: Signed with the Jaguars/draft choice (four-year contract through 2017)

COLLEGE:

- Played in 25 games with 24 starts at Penn State
 Finished career with 177 receptions for 2,474 yards (14.0 avg) with 17 touchdowns
- Ranked second in school history for career receptions
- Two-time Big Ten Conference Receiver of the Year and earned first-team All-Big Ten honors in back-to-back seasons
 Became third WR in school history to earn first-team All-American honors
- Led Big Ten in receptions and receiving yards in each of his last two seasons

PERSONAL:

- Played football at St. Mary's Preparatory School in Detroit, Mich.
 Led team to Michigan Division III state championship game as a senior
- Recorded 44 receptions for 720 yards as a senior
- Returned two punts for TDs and added two interceptions
- · Also was captain of the varsity basketball team

REGULAR SEASON COMPARISON: RECEIVING/RUSHING - NEW ORLEANS SAINTS

					REC	EIVING					RU	SHING		
DATE OPP	W/L	GP/GS	NO.	YDS.	AVG.	LG	TD	TGTS	YAC	NO.	YDS.	AVG.	LG	TD
12/27/15 JAX @ NO	L	S	6	151	25.2	90t	1	9	92	0	0	0	0	0
10/20/19 CHI vs. NO	L	S	10	87	8.7	17	1	16	32	0	0	0	0	0
11/1/20 CHI vs. NO	L	S	6	87	14.5	28	1	7	14	0	0	0	0	0
TOTALS	0/3	3/3	22	325	14.8	90T	3	32	138	0	0	0	0	0

		ALLEI	N ROBI	NSON II'S I	NFL REGUL	AR SEASO	N RUSHII	NG/REC	EIVING ST	ATISTICS			
					REC	EIVING				RU!	SHING		
DATE	TEAM	GP	GS	NO.	YDS.	AVG.	LG	TD	NO.	YDS.	AVG.	LG	TD
2014	Jaguars	10	8	48	548	11.4	54	2	0	0	0.0	0	0
2015	Jaguars	16	16	80	1,400	17.5	90t	14	0	0	0.0	0	0
2016	Jaguars	16	16	73	883	12.1	42	6	0	0	0.0	0	0
2017	Jaguars	1	1	1	17	17.0	17	О	0	0	0.0	0	0
2018	Bears	13	12	55	754	13.7	43	4	1	9	9.0	9	0
2019	Bears	16	15	98	1,147	11.7	49	7	1	2	2.0	2	0
2020	Bears	16	16	102	1,250	12.3	42	6	1	-1	-1.0	-1	0
NFL TO	OTALS	88	84	457	5,999	13.1	90t	39	3	10	3.3	9	0

		ALI	LEN RO	BINSON II'	S NFL POS	TSEASON	RUSHIN	G/RECEI	VING STA	TISTICS			
							RU:	SHING					
DATE	TEAM	GP	GS	NO.	YDS.	AVG.	LG	TD	NO.	YDS.	AVG.	LG	TD
2017	Jaguars	0	0	0	0	0.0	0	0	0	0	0.0	0	0
2018	Bears	1	1	10	143	14.3	45	1	0	0	0.0	0	0
NFL TO	DTALS	1	1	10	143	14.3	45	1	0	0	0.0	0	0

SINGLE-GAME HIGHS: RUSHING/RECEIVING

Rush Attempts	1 at Detroit Lions, Sep 13, 2020	Longest Receptions	90t at New Orleans Saints, Dec 27, 2015
	2 more at 1.	Receiving TDs	3 at Tennessee Titans, Dec 06, 2015
Rushing Yards	9 at San Francisco 49ers, Dec 23, 2018	All-purpose yards	155 vs. Miami Dolphins, Sep 20, 2015
Longest Runs	9 at San Francisco 49ers, Dec 23, 2018	Miscellaneous Tackles	1 vs. New York Giants, Sep 20, 2020
Receptions	10 at Jacksonville Jaguars, Dec 27, 2020		6 more at 1.
•	5 more at 10.	Most TDs	3 at Tennessee Titans, Dec 06, 2015
Deceiving Vards	155 vs. Miami Dolphins, Sep 20, 2015		

SINGLE-GAME HIGHS - POSTSEASON: RUSHING/RECEIVING

Receptions	10 vs. Philadelphia Eagles, Jan 06, 2019	Receiving TDs	1 vs. Philadelphia Eagles, Jan 06, 2019
Receiving Yards	143 vs. Philadelphia Eagles, Jan 06, 2019	All-purpose yards	143 vs. Philadelphia Eagles, Jan 06, 2019
Longest Receptions	45 vs. Philadelphia Eagles, Jan 06, 2019	Most TDs	1 vs. Philadelphia Eagles, Jan 06, 2019



100-YARD RECEIVING GAMES (16): REGULAR SEASON

DATE	TEAM	NO.	YDS.	AVG.	LG	TD
09/20/15	DOLPHINS	6	155	25.8	52	2
11/08/15	at Jets	6	121	20.2	44	0
11/19/15	TITANS	5	113	22.6	38	0
12/06/15	at Titans	10	153	15.3	44	3
12/27/15	at Saints	6	151	25.2	90t	1
01/03/16	at Texans	5	108	21.6	36	0
11/13/16	TEXANS	9	107	11.9	19	1
12/24/16	TITANS	9	147	16.3	37	0
11/11/18	LIONS	6	133	22.2	36t	2
09/05/19	PACKERS	7	102	14.6	27	0
11/24/19	GIANTS	6	131	21.8	49	1
12/15/19	at Packers	7	125	17.9	34	0
09/27/20	at Falcons	10	123	12.3	37t	1
10/04/20	COLTS	7	101	14.4	27	1
12/13/20	TEXANS	9	123	13.7	35	1
12/27/20	at Jaguars	10	103	10.3	21	0

100-YARD RECEIVING GAMES (1): POSTSEASON

DATE	TEAM	NO.	YDS.	AVG.	LG	TD
01/06/19	EAGLES	10	143	14.3	45	1

2020 GAME-BY-GAME REGULAR SEASON STATISTICS (BEARS)

				REC	EIVING			RUSHING						
DATE	OPPONENT	P/S	NO.	YDS.	AVG.	LG	TD	NO.	YDS.	AVG.	LG	TD	W/L	SCORE
09/13	at Lions	S	5	74	14.8	22	0	1	-1	-1.0	-1	0	W	27-23
09/20	Giants	S	3	33	11.0	17	0	0	0	0.0	0	0	W	17-13
09/27	at Falcons	S	10	123	12.3	37t	1	0	0	0.0	0	О	W	30-26
10/04	Colts	S	7	101	14.4	27	1	0	0	0.0	0	0	L	11-19
10/08	Buccaneers	S	10	90	9.0	24	0	0	0	0.0	0	О	W	20-19
10/18	at Panthers	S	5	53	10.6	23	0	0	0	0.0	0	0	W	23-16
10/26	at Rams	S	4	70	17.5	42	0	0	0	0.0	0	0	L	10-24
11/01	Saints	S	6	87	14.5	28	1	0	0	0.0	0	0	L	23-26+
11/08	at Titans	S	7	81	11.6	27	0	0	0	0.0	0	0	L	17-24
11/16	Vikings	S	6	43	7.2	24	0	0	0	0.0	0	О	L	13-19
11/29	at Packers	S	8	74	9.3	20	2	0	0	0.0	0	0	L	25-41
12/06	Lions	S	6	75	12.5	21	0	0	0	0.0	0	0	L	30-34
12/13	Texans	S	9	123	13.7	35	1	0	0	0.0	0	0	W	36-7
12/20	at Vikings	S	4	83	20.8	35	0	0	0	0.0	0	0	W	33-27
12/27	at Jaguars	S	10	103	10.3	21	0	0	0	0.0	0	О	W	41-17
01/03	Packers	S	2	37	18.5	23	0	0	0	0.0	0	0	L	16-35
2020 T	OTALS	16-16	102	1,250	12.3	42	6	1	-1	-1.0	-1	0	8-8	

^{+ -} Overtime









KICKER

Ht: 5-8 **DOB:** 11/12/91 (29) Bears Season: 2 Acquired: FA-20

Wt: 160 College: Tulane NFL Season: 7

PRO CAREER:

- · Seventh-year NFL veteran has converted on 83.1 percent of his career field goals
- Has played for Kansas City (2014-17), Chicago (2017, '20) L.A. Rams (2018), New York Jets (2018), Tampa Bay Buccaneers (2019), and Tennessee Titans (2019)
- Made a career-high seven field goals at Cincinnati (10/4/15)
- Made a career-long 55-yard field goal at Carolina (10/18/20)
- Set a Bears records for consecutive field goals both overall and in a single-season (27) in 2020; also set a single-season percentage record, making 93.8 percent of his attempts (30-of-32)
- Connected on a career-best six extra point attempts against Detroit (11/1/15), which he matched at New England (9/7/17)

- Set a Bears records for consecutive field goals both overall and in a single-season (27) in 2020, breaking the old record of 26 straight held by Robbie Gould from 2005-06 (Weeks 16-17 in 2005, Weeks 1-11 in 2006); also set a single-season percentage record, making 93.8 percent of his attempts (30-of-32)
- Is 30 of 32 on the season (93.8 percent) on field goals, including 36 of 37 on PATs
- · Connected on a season-high four field goals in the Week 15 win at Minnesota
- Connected on all three of his attempts in Week 17 against the Packers
- Made all three of his FG attempts, including a 51-yarder that sent the game into overtime, in Week 8 vs. NO
 Drilled a career-long 55-yard FG just before the half in the Week 6 win at Carolina; went 3 for 3 in that game and picked up NFC Special Teams Player of the Week honors in the process
- Connected on both field goals in the Week 5 win over the Buccaneers, including the game-winning 38-yarder with 1:13 remaining; also connected on a season-long 47-yarder in the win

HONORS & AWARDS:

- 2020: NFC Special Teams Player of the Week (Week 6)
- 2019: NFC Special Teams Player of the Week (Week 6)
- 2016: AFC Special Teams Player of the Month (November)

TRANSACTIONS:

- 08/25/2020: Signed by Bears; promoted to active roster 9/12; practice squad 9/14; active roster 9/16
- 10/07/2019: Released by Titans
- 09/04/2019: Signed by Titans
- 08/31/2019: Cut by Tampa Bay Buccaneers
- 03/13/2019: Re-signed One-year extension (through 2019) with Tampa Bay Buccaneers
- 11/12/2018: Signed by Tampa Bay Buccaneers 10/16/2018: Cut by Los Angeles Rams
- 10/02/2018: Signed by Los Angeles Rams
- 08/22/2018: Cut by New York Jets
- 03/16/2018: Signed/unrest FA One-year contract with New York Jets (through 2018)
- 11/20/2017: Signed by Bears
- . 09/30/2017: Cut by Kansas City Chiefs
- 04/17/2017: Re-signed/rest FA with Chiefs One-year tender (through 2017)
- 05/19/2014: Signed by Chiefs

COLLE

- Played in 50 games at Tulane (2010-13), connecting on 61-of-78 field goals (78.2 pct.) and 129-of-132 extra points (98.0 pct.)
- Established a school record for field goal percentage and ranking second in school history in points (312) and field goals made (61)
- · As a senior (2013), earned the Lou Groza Award, given annually to the best kicker in college football
- Also named the College Football Performance National Kicker of the Year
- A native of Sao Paulo, Brazil and was part of a high school exchange program at St. Joseph's Academy (St. Augustine, Florida)

REGULAR SEASON COMPARISON: KICKING - NEW ORLEANS SAINTS

DATE OPP	W/L	GP/GS	FGA	FGM	PCT	LONG	XPA	XPM	PTS	1-19	20-29	30-39	40-49	50+	КО	ТВ
11/1/20 CHI vs. NO	L	Р	3	3	100%	51	2	2	11	0-0	1-1	0-0	0-0	0-0	7	2
TOTALS	0/1	1/0	3	3	100%	51	2	2	11	0-0	1-1	0-0	0-0	0-0	7	2





	CAIRO SANTOS' NFL REGULAR SEASON KICKING STATISTICS												
DATE	TEAM	GP	FGM	FGA	PCT.	LG	XP	XPA	PCT.	BLK	PTS		
2014	Chiefs	16	25	30	83.3	53	38	38	100.0	0	113		
2015	Chiefs	16	30	37	81.1	53	39	41	95.1	1	129		
2016	Chiefs	16	31	35	88.6	54	36	39	92.3	0	129		
2017	Chiefs	3	3	3	100.0	39	12	12	100.0	0	21		
				Went f	rom Kansas	City to	Chicago.						
2017	Bears	2	1	2	50.0	38	2	2	100.0	0	5		
2017	TOTAL	5	4	5	80.0	39	14	14	100.0	0	26		
2018	Rams	2	5	6	83.3	39	5	6	83.3	0	20		
				Went fr	om L.A. Ram	s to Tai	mpa Bay.						
2018	Buccaneers	7	9	12	75.0	45	17	17	100.0	0	44		
2018	TOTAL	9	14	18	77.8	45	22	23	95.7	0	64		
2019	Titans	5	4	9	44.4	53	12	12	100.0	1	24		
2020	Bears	16	30	32	93.8	55	36	37	97.3	0	126		
NFL TO	DTALS	83	138	166	83.1	55	197	204	96.6	2	611		

CAIRO SANTOS' NFL POSTSEASON KICKING STATISTICS											
DATE	TEAM	GP	FGM	FGA	PCT.	LG	XP	XPA	PCT.	BLK	PTS
2015	Chiefs	2	5	5	100.0	49	5	5	100.0	0	20
2016	Chiefs	1	1	1	100.0	48	1	1	100.0	0	4
2019	Titans	0	0	0	0.0	0	0	0	0.0	0	0
NFL TO	DTALS	3	6	6	100.0	49	6	6	100.0	0	24

		CAIR	SANTOS' I	NFL REGULA	AR SEASON	FIELD-GOA	L ACCURA	Y STATISTI	CS		
DATE	TEAM	1-19	PCT.	20-29	PCT.	30-39	PCT.	40-49	PCT.	50+	PCT.
2014	Chiefs	1-1	100.0	10-10	100.0	6-7	85.7	7-10	70.0	1-2	50.0
2015	Chiefs	0-0	0.0	7-8	87.5	10-10	100.0	9-11	81.8	4-8	50.0
2016	Chiefs	0-0	0.0	8-9	88.9	15-17	88.2	6-7	85.7	2-2	100.0
2017	Chiefs	0-0	0.0	0-0	0.0	3-3	100.0	0-0	0.0	0-0	0.0
				Went fr	om Kansas	City to Chic	ago.				
2017	Bears	0-0	0.0	0-0	0.0	1-1	100.0	0-0	0.0	0-1	0.0
2017	TOTAL	0-0	0.0	0-0	0.0	4-4	100.0	0-0	0.0	0-1	0.0
2018	Rams	1-1	100.0	2-2	100.0	2-2	100.0	0-1	0.0	0-0	0.0
				Went fro	m L.A. Ran	ns to Tampa	a Bay.				
2018	Buccaneers	0-0	0.0	2-2	100.0	4-4	100.0	3-5	60.0	0-1	0.0
2018	TOTAL	1-1	100.0	4-4	100.0	6-6	100.0	3-6	50.0	0-1	0.0
2019	Titans	0-0	0.0	0-0	0.0	1-3	33.3	2-3	66.7	1-3	33.3
2020	Bears	0-0	0.0	9-9	100.0	10-10	100.0	9-10	90.0	2-3	66.7
NFL TO	DTALS	2-2	100.0	38-40	95.0	52-57	91.2	36-47	76.6	10-20	50.0

	CAIRO SANTOS' NFL POSTSEASON FIELD-GOAL ACCURACY STATISTICS										
DATE	TEAM	1-19	PCT.	20-29	PCT.	30-39	PCT.	40-49	PCT.	50+	PCT.
2015	Chiefs	0-0	0.0	0-0	0.0	3-3	100.0	2-2	100.0	0-0	0.0
2016	Chiefs	0-0	0.0	0-0	0.0	0-0	0.0	1-1	100.0	0-0	0.0
2019	Titans	0-0	0.0	0-0	0.0	0-0	0.0	0-0	0.0	0-0	0.0
NFL TO	DTALS	0-0	0.0	0-0	0.0	3-3	100.0	3-3	100.0	0-0	0.0

SINGLE-GAME HIGHS: KICKER

Field Goals Made **Field Goal Attempts** Longest Field Goals Made PATs Made

7 at Cincinnati Bengals, Oct 04, 2015 7 at Cincinnati Bengals, Oct 04, 2015 55 at Carolina Panthers, Oct 18, 2020 6 at New England Patriots, Sep 07, 2017 PAT Attempts **Points**

6 at New England Patriots, Sep 07, 2017 21 at Cincinnati Bengals, Oct 04, 2015

Special Teams Tackles

1 vs. New Orleans Saints, Nov 01, 2020

SINGLE-GAME HIGHS - POSTSEASON: KICKER

Field Goals Made **Field Goal Attempts** Longest Field Goals Made

3 at Houston Texans, Jan 09, 2016 3 at Houston Texans, Jan 09, 2016 49 at Houston Texans, Jan 09, 2016 PATs Made PAT Attempts Points

3 at Houston Texans, Jan 09, 2016 3 at Houston Texans, Jan 09, 2016 12 at Houston Texans, Jan 09, 2016



				FIELD GO	ALS		EXTRA POINTS						
DATE	OPPONENT		FGM	FGA	PCT	LG	ΧP	XPA	PCT	BLK	PTS	W/L	SCORE
09/13	at Lions	Р	2	2	100.0	35	3	3	100.0	0	9	W	27-23
09/20	Giants	Р	1	2	50.0	34	2	2	100.0	0	5	w	17-13
09/27	at Falcons	Р	1	2	50.0	35	3	3	100.0	0	6	w	30-26
10/04	Colts	Р	1	1	100.0	27	0	0	0.0	0	3	L	11-19
10/08	Buccaneers	Р	2	2	100.0	47	2	2	100.0	0	8	W	20-19
10/18	at Panthers	Р	3	3	100.0	55	2	2	100.0	0	11	w	23-16
10/26	at Rams	Р	1	1	100.0	42	1	1	100.0	0	4	L	10-24
11/01	Saints	Р	3	3	100.0	51	2	2	100.0	0	11	L	23-26+
11/08	at Titans	Р	1	1	100.0	22	2	2	100.0	0	5	L	17-24
11/16	Vikings	Р	2	2	100.0	42	1	1	100.0	0	7	L	13-19
11/29	at Packers	Р	1	1	100.0	27	2	2	100.0	0	5	L	25-41
12/06	Lions	Р	1	1	100.0	45	3	4	75.0	1	6	L	30-34
12/13	Texans	Р	2	2	100.0	39	4	4	100.0	0	10	W	36-7
12/20	at Vikings	Р	4	4	100.0	48	3	3	100.0	0	15	W	33-27
12/27	at Jaguars	Р	2	2	100.0	40	5	5	100.0	0	11	W	41-17
01/03	Packers	Р	3	3	100.0	30	1	1	100.0	0	10	L	16-35
2020 T	OTALS	16	30	32	93.8	55	36	37	97.3	1	126	8-8	

^{+ -} Overtime









Ht: 6-3 DOB: 2/11/88 (32) Bears Season: 5 Acquired: WFA-15 (BAL) Wt: 226 College: Utah State NFL Season: 6

LONG SNAPPER

PRO CAREER:

- Has appeared in 71 contests as a long snapper for the Ravens (2014) and Bears (2015-20) during the regular seasons, recording two
 special teams tackles
- Spent 2017 season on Injured Reserve after suffering a knee injury in the preseason
- Appeared in 5 contests in 2015 (games 12-16) as the Bears long snapper after spending the preseason with Baltimore
- In 2014 he appeared in two contests for Baltimore handling the long snapping duties; made NFL debut on Dec. 21 at Houston
- Signed by Miami during the 2013 offseason but was released prior to training camp
 Spent a majority of the 2012 offseason and training camp with Baltimore but was released prior to the start of the regular season
- Entered the NFL with Baltimore as an undrafted free agent out of Utah State
- Spent training camp with the team but was released prior to the start of the regular season

KEY TRANSACTIONS:

- 03/18/2020: Re-signed/UFA with Bears (one-year contract through 2020)
- 04/03/2019: Re-signed/UFA with Bears (one-year contract through 2019)
- 04/03/2018: Re-signed/UFA with Bears (one-year contract through 2018)
- 03/04/2017: Re-signed/UFA with Bears (one-year contract through 2017)
- . 09/05/2016: Signed by the Bears
- 09/03/2016: Released by the Bears
- 11/28/2015: Signed by the Bears
- . 08/31/2015: Released by the Ravens
- 04/21/2015: Re-signed by the Ravens/EFA
- 12/18/2014: Signed by the Ravens
- 08/26/2012: Released by the Ravens
- 04/30/2012: Signed by the Ravens
- 09/03/2011: Released by the Ravens
 07/28/2011: Signed by the Ravens

COLLEGE

· Saw action in 40 games during his career at Utah State, serving as the team's long snapper his final three seasons

PERSONAL:

- Attended Weber (Pleasant View, UT) HS, where he garnered second-team All-Region honors playing TE, DE and long snapper as a senior
- · Also played basketball and baseball
- Father, Herbert, played football at Georgia Tech

PATRICK SCALES' NFL REGULAR SEASON STATISTICS TEAM GP DATE 2013 Ravens 0 2014 2 Ravens 2015 5 2016 Bears 16 2017 Bears n 2018 Rears 16 2019 Bears 16 2020 Bears 16 **NFL TOTALS** 71


	PATRICK SCALES' NFL POSTSEASON STATISTICS										
DATE	TEAM	GP									
2014	Ravens	2									
2018	Bears	1									
NFL TO	OTALS	3									



DATE	OPPONENT		W/L	SCORE
09/13	at Lions	Р	W	27-23
09/20	Giants	P	W	17-13
09/27	at Falcons	Р	w	30-26
10/04	Colts	Р	L	11-19
10/08	Buccaneers	Р	w	20-19
10/18	at Panthers	P	w	23-16
10/26	at Rams	Р	L	10-24
11/01	Saints	P	L	23-26+
11/08	at Titans	Р	L	17-24
11/16	Vikings	P	L	13-19
11/29	at Packers	Р	L	25-41
12/06	Lions	P	L	30-34
12/13	Texans	P	w	36-7
12/20	at Vikings	Р	w	33-27
12/27	at Jaguars	Р	w	41-17
01/03	Packers	Р	L	16-35
2020 T	OTALS	16	8-8	

^{+ -} Overtime







Ht: 5-9 **DOB:** 10/8/96 (24) Bears Season: 2 Acquired: D6-19

Wt: 178 College: Kansas State NFL Season: 2

DEFENSIVE BACK

PRO CAREER:

In his second season with the Bears in 2020 after playing in nine games as a rookie in 2019

2020 SEASON (Bears):

- · Played in 11 games in 2020 with two starts; inactive for Weeks 1-3, 6-8; made starts in Week 15 at the Vikings and Week 17 vs. the Packers
- Made his first appearance of the season on special teams in Week 4 vs. the Colts
- · Recorded one special teams tackle in Week 9 at the Titans
- · Saw significant time on defense in Week 14 vs. the Texans, filling in for the injured Buster Skrine; recorded three total tackles and
- · Made his first career start in Week 15 win at the Vikings, recording a career-high seven tackles

- · Appeared in nine games as a reserve in his rookie season
- Inactive for Weeks 5-12

• 06/20/2019: Signed/draft choice with Bears (four-year contract through 2022)

COLLEGE:

- A mainstay at cornerback for the Wildcats, starting 37 games over his four-year career, concluding his career tied for fourth in school history in career interception-return touchdowns (2)
- Started the first seven games of the 2018 season before an injury cut his season short
- Named a Second Team All-Big 12 performer; had at least one pass defended in six of his seven games, including a season-high three against both South Dakota and Oklahoma State
- Carded two interceptions against the Cowboys to tie for seventh in school history for single-game INTs
 Started 12 games played in 2017, ranking fourth in the Big 12 with 13 passes defended en route to honorable mention All-Big 12
- Tallied the second pick-six of his career and carded three total passes defended at Texas Tech as he earned Big 12 Defensive Player of the Week accolades
- · In 2016 he played in 11 games with 10 starts, totaling 48 tackles, three interceptions and four pass breakups
- · Ranked seventh in the Big 12 in INTs, while he was fourth in conference-only games as all three picks came against Big 12 foes · Tallied a 29-yard pick-six against Oklahoma State; had an interception the week prior at lowa State in addition to one at Oklahoma
- . In 2015 he played in each of the final eight regular-season games, starting each contest; became the first K-State true freshman to start at cornerback since 2006
- . Totaled 28 tackles all solo stops with 1.0 tackle for loss, seven pass breakups and a forced fumble; his seven breakups were the most by a Wildcat freshman since Jerametrius Butler in 1998
- · Had four passes defended against West Virginia, the most nationally by a freshman during the 2015 season and the most by a Wildcat freshman since at least 1990

PERSONAL:

A three-year letter winner at Tucker High School in Tucker, Ga.; helped lead the Tigers to a 10-3 record and a playoff appearance

An honorable mention all-state selection by the Atlanta Journal-Constitution in 2014


			DUK	(E SI	HE	LLI	Y'S N	IFL R	EGUI	LAR S	EASO	N DE	FENS	IVE	STA	TIST	TIC:	5								
							T	ACKL	ES			IN	TERC	ЕРТ	ION	s	0	. FUI	мв			ST			MIS	sc
DATE	TEAM	GP	GS	ΤK	S	Α	TFL	YDS	SK	YDS	QВН	NO	YDS	LG	TD	PD	FF	FR	YDS	ΤK	S	Α	FF	FR	S	Α
2019	Bears	9	0	0	0	0	0	0	0.0	0.0	0	0	0	0	0	0	0	0	0	0	0	0	0	0	0	0
2020	Bears	11	2	15	9	6	0	0	0.0	0.0	0	0	0	0	0	1	0	0	0	1	1	0	0	0	0	0
NFL TO	TALS	20	2	15	9	6	0	0	0.0	0.0	0	0	0	0	0	1	0	0	0	1	1	0	0	0	0	0



			2020 07	UVIE-D	-uni	IL KLUU	LAN	JLAJ	,014	317			3 (DE		"							
			Т.	ACKLE	S		IN	TERCE	EPT	IONS	•	0.	FUM	В		ST	•		MIS	SC		
DATE	OPPONENT	P/S	TK S A SK	YDS T	FL YI	OS QBH	NO	YDS	LG	TD F	סי	FF I	FR Y	DS '	TK	S A	FF	FR	S	Α	W/L	SCORE
09/13	at Lions						01	INAC	TIV	E LIS	ST										W	27-23
09/20	Giants						٥N	INAC	TIV	E LIS	SΤ										W	17-13
09/27	at Falcons						٥N	INAC	TIV	E LIS	SΤ										W	30-26
10/04	Colts	Р	0.0 0 0.0	0.0	0	0 0	0	0	0	0	0	0	0	0	0	0 0	0	0	0	0	L	11-19
10/08	Buccaneers	Р	0.0 0 0.0	0.0	0	0 0	0	0	0	0	0	0	0	0	0	0 0	0	0	0	0	W	20-19
10/18	at Panthers						01	INAC	TIV	E LIS	ST			Ċ							W	23-16
10/26	at Rams	Р	0.0 0 0.0	0.0	0	0 0	0	0	0	0	0	0	0	0	0	0 0	0	0	0	0	L	10-24
11/01	Saints						01	INAC	TIV	E LIS	ST			·							L	23-26+
11/08	at Titans	P	0.0 0 0.0	0.0	0	0 0	0	0	0	0	0	0	0	0	1	1 0	0	0	0	0	L	17-24
11/16	Vikings	Р	0.0 0 0.0	0.0	0	0 0	0	0	0	0	0	0	0	0	0	0 0	0	0	0	0	L	13-19
11/29	at Packers	P	1 0 1 0.0	0.0	0	0 0	0	0	0	0	0	0	0	0	0	0 0	0	0	0	0	L	25-41
12/06	Lions	Р	0.0 0 0.0	0.0	0	0 0	0	0	0	0	0	0	0	0	0	0 0	0	0	0	0	L	30-34
12/13	Texans	Р	3 2 1 0.0	0.0	0	0 0	0	0	0	0	1	0	0	0	0	0 0	0	0	0	0	W	36-7
12/20	at Vikings	S	7 4 3 0.0	0.0	0	0 0	0	0	0	0	0	0	0	0	0	0 0	0	0	0	0	W	33-27
12/27	at Jaguars	P	3 2 1 0.0	0.0	0	0 0	0	0	0	0	0	0	0	0	0	0 0	0	0	0	0	W	41-17
01/03	Packers	S	1 1 0 0.0	0.0	0	0 0	0	0	0	0	0	0	0	0	0	0 0	0	0	0	0	L	16-35
2020 T	OTALS	11-2	15 9 6 0.0	0.0	0	0 0	0	0	0	0	1	0	0	0	1	1 0	0	0	0	0	8-8	

^{+ -} Overtime





Ht: 6-5 **DOB:** 9/12/96 (24) Bears Season: R Acquired: D7b-20 Wt: 325 College: Tennessee State NFL Season: R

OFFENSIVE LINEMAN

PRO CAREER:

• Selected in the seventh round of the 2020 NFL Draft (227th overall) by the Bears

• 04/25/2020: Drafted by the Bears (four-year contract through 2023)

COLLEGE:

- Played and stared in all 12 games for the Tigers as a senior in 2019; played in seven games in 2018, starting six on the offensive line; Saw time at left guard, right tackle and left tackle
 saw time at left guard, right tackle and left tackle
 Helped an offensive unit which ranked 20th in the country in passing and ranked 31st in total offense in 2018
 Earned a spot on the Ohio Valley Conference Commissioner's Honor Roll (3.25+ GPA)

- Played in all 11 games in 2017 at right guard and right tackle; started seven games at right tackle
- Played in all 11 games in 2016 predominantly at right tackle, started at left tackle against Arkansas-Pine Bluff (9/3); part of the line for the top scoring team in the OVC, averaging 32.3 points per game that season
- Helped offense generate 415.1 yards per game and topped the OVC at 6.6 yards per play
- The line allowed an OVC-low 14 sacks

PERSONAL:

- · Played on both sides of the line at Selma High School in Alabama
- Also had offers from Jacksonville State, Alabama A&M, Alabama State, Samford and Savannah State
- Majored in Human Performance and Sport Sciences at Tennessee State

LACHAVIOUS SIMMONS' NFL REGULAR SEASON STATISTICS TEAM GP cs DATE 2020 Bears 0 0 NFL TOTALS 0 0

2020 GAME-BY-GAME REGULAR SEASON STATISTICS (BEARS)

			· · ·		
DATE	OPPONENT	P/S		W/L	SCORE
09/13	at Lions		PRACTICE SQUAD	W	27-23
09/20	Giants		PRACTICE SQUAD	w	17-13
09/27	at Falcons		PRACTICE SQUAD	W	30-26
10/04	Colts		PRACTICE SQUAD	L	11-19
10/08	Buccaneers		PRACTICE SQUAD	w	20-19
10/18	at Panthers		PRACTICE SQUAD	w	23-16
10/26	at Rams		PRACTICE SQUAD	L	10-24
11/01	Saints		PRACTICE SQUAD	L	23-26+
11/08	at Titans		RESERVE/COVID-19	L	17-24
11/16	Vikings		RESERVE/COVID-19	L	13-19
11/29	at Packers		INACTIVE	L	25-41
12/06	Lions		INACTIVE	L	30-34
12/13	Texans		ON INACTIVE LIST	w	36-7
12/20	at Vikings		ON INACTIVE LIST	w	33-27
12/27	at Jaguars		ON INACTIVE LIST	w	41-17
01/03	Packers		ON INACTIVE LIST	L	16-35
2020 T	OTALS	0-0		8-8	

+ - Overtime







Ht: 5-9 **DOB:** 4/26/89 (31) Bears Season: 2 Acquired: UFA-19 (NYI) Wt: 192 College: Chattanooga NFL Season: 10

DEFENSIVE BACK

PRO CAREER:

- Has appeared in 151 games (92 starts) through nine-plus seasons with the Browns (2011-14), Jets (2015-18) and Bears (2019-20)
- Has 545 career tackles (462 solo), 85 passes defended, 16 tackles for loss, nine interceptions, 3.5 sacks, four fumble recoveries, five forced fumbles and 28 special teams tackles

2020 SEASON (Bears):

- · Played in 12 games with three starts; inactive Weeks 14-17 with a concussion
- Career-high 13 tackles in Week 12 at Green Bay
- Made a season-high seven tackles in Week 7 at the Rams
- · Made his first start of the season in Week 5 vs. the Buccaneers; had one TFL in the game
- · Recorded four tackles, all solo, and also recorded two PD in the Week 1 win at the Lions
- Had six tackles (five solo) in the Week 2 win over the Giants and also at the Falcons; five tackles in the Week 6 win at Carolina

2019 SEASON (Bears):

- Appeared in 16 games (four starts) in his first season in Chicago, recording 46 tackles, two forced fumbles, five pass defenses and one TFL
- · Forced career-high two fumbles in Week 11 at LAR

2018 SEASON (Jets):

 Appeared in 14 games with 11 starts for the Jets, tallying 57 tackles (51 solo), eight passes defensed, four tackles for loss, 0.5 sacks, one forced fumble and one fumble recovery

- Started all 15 games he appeared in, posting 67 tackles, a sack, one interception,10 passes defensed (ranking second on the team) and tied for the team-lead in both forced fumbles and fumble recoveries with two
- One of 16 players in the NFL to record a sack, forced fumble, fumble recovery and interception
- One of only two cornerbacks to have multiple forced fumbles and fumble recoveries

2016 SEASON (lets):

· Started all 14 games he played in, recording 51 tackles, one sack, eight passes defensed and one interception

2015 SEASON (lets):

- · Appeared in all 16 games (eight starts)
- · Logged 65 tackles (the most by a Jets cornerback), one interception and eight passes defensed while seeing action at both inside and outside cornerback
- · Part of a secondary that produced all 18 of the team's interceptions (tripling its 2014 total) and held opposing quarterbacks to just a 57.1 completion percentage, the lowest in the league

- . Started all 16 games for the first time in his career
 - Amassed 66 tackles (55 solo), 18 passes defensed and a career-high four interceptions on the season
 - Was part of a Cleveland secondary that ranked first in opponents passer ratings (74.1) and second in INTs (21)

2013 SEASON (Browns):

- Played in all 16 games with 15 starts
 Career-best 75 tackles (63 solo), his first career sack, one interception and a career-high and team-best 23 passes defensed

2012 SEASON (Browns):

- · Played in all 16 regular-season games with six starts
- Posted 73 tackles and 11 passes defensed, which ranked second on the team
- Recovered a fumble and added 11 stops on special teams, second most on the club
 Part of a kickoff coverage unit that ranked second in the NFL, having allowed a 19.8-yard average on 43 returns

2011 SEASON (Browns):

- Played in all 16 games in a reserve role
 Helped Browns finish second in the NFL in pass defense
- · Tallied 10 tackles, an interception and a pair of passes defensed

- 3/13/2019: Signed/UFA with Bears (three-year contract through 2021)
- 3/11/2015: Signed/UFA with Jets (four-year contract through 2018)
- 7/30/2011: Signed/draft choice with Browns (four-year contract through 2014)

COLLEGE:

- Appeared in 42 games at the University of Tennessee-Chattanooga (2007-10) with 30 starts
- Totaled 155 career tackles and five interceptions, including a 46-yard return for a touchdown
- Also returned 40 kickoffs for 891 yards (22.3 avg.)
- Named to the All-Southern Conference first team as a junior and senior

PERSONAL

CHICAGO BEARS



- Played at Etowah High School in Woodstock, Georgia
 Earned all-county, all-region and all-state honors and was named the Cherokee County Player of the Year as a senior
 As a junior, named all-county at defensive back and was selected as the team's MVP after recording 61 tackles and two interceptions

REGULAR SEASON COMPARISON: DEFENSIVE - NEW ORLEANS SAINTS

			1	TACKLES								I	MISC	
DATE OPP	W/L	GP/GS	TOT	SOLO	ASST	SACK	YDS.	INT	TFL	PD	QBH	TD	FF	FR
9/14/14 CLV vs. NO	W	S	4	3	1	0.0	0	0	0	0	0	0	0	0
12/17/17 NYJ @ NO	L	S	5	5	0	0.0	0	0	1	1	0	0	1	1
10/20/19 CHI vs. NO	L	Р	3	3	0	0.0	0	0	0	1	0	0	0	0
11/1/20 CHI vs. NO	L	Р	5	4	1	0.0	0	0	0	0	0	0	1	0
TOTALS	1/3	4/2	17	15	2	0.0	0	0	1	2	0	0	2	1

							TAC	KLES	5			IN	TERC	EPT	ION	S	0.	FUI	ΜВ			ST			MI	sc
DATE	TEAM	GP	GS	TK	S	Α	TFL	YDS	SK	YDS	QBH	NO	YDS	LG	TD	PD	FF	FR	YDS	ΤK	S	Α	FF	FR	S	I
2011	Browns	16	0	9	7	2	0	0	0.0	0.0	0	1	5	5	0	2	0	0	0	9	7	2	0	0	0	ſ
2012	Browns	16	6	73	65	8	3	0	0.0	0.0	1	0	0	0	0	10	0	1	0	12	7	5	0	0	o	(
2013	Browns	16	15	63	54	9	2	2	1.0	1.0	1	1	5	5	0	17	0	0	0	2	1	1	0	0	o	(
2014	Browns	16	16	66	55	11	0	0	0.0	0.0	0	4	34	30	0	18	0	0	0	1	0	1	0	0	0	(
2015	Jets	16	8	54	44	10	2	4	0.0	0.0	2	1	9	9	0	7	0	0	0	2	2	0	0	0	o	0
2016	Jets	14	14	47	39	8	1	14	1.0	14.0	1	1	51	51	0	6	0	0	0	0	0	0	0	0	0	(
2017	Jets	15	15	63	56	7	2	7	1.0	12.0	2	1	0	0	0	9	2	2	8	0	0	0	0	0	o	(
2018	Jets	14	11	57	51	6	4	8	0.5	4.5	2	0	0	0	0	8	1	1	0	1	1	0	0	0	o	(
2019	Bears	16	4	47	39	8	1	5	0.0	0.0	2	0	0	0	0	5	2	0	0	1	0	1	0	0	0	(
2020	Bears	12	3	66	52	14	1	1	0.0	0.0	0	0	0	0	0	3	1	0	0	0	0	0	0	0	0	1
NFL TO	OTALS	151	92	545	462	83	16	41	3.5	31.5	11	9	104	51	0	85	6	4	8	28	18	10	0	0	0	1

SINGLE-GAME HIGHS: DEFENSIVE

Total Tackles 13 at Green Bay Packers, Nov 29, 2020 Sacks 1.0 vs. Miami Dolphins, Sep 24, 2017 ...2 more at 1.0.

Passes Defensed 4 vs. Pittsburgh Steelers, Oct 12, 2014 2 at Los Angeles Rams, Nov 17, 2019 Forced Fumbles **Fumble Recoveries** 1 at Jacksonville Jaguars, Sep 30, 2018 **Tackles For Loss** 1 vs. Tampa Bay Buccaneers, Oct 08, 2020 ...15 more at 1.

2 at Cincinnati Bengals, Nov 06, 2014 Interceptions

Interception Return Yards 51 vs. Baltimore Ravens, Oct 23, 2016 Special Teams Tackles 3 at New York Giants, Oct 07, 2012

...3 more at 1.

2020 GAME-BY-GAME REGULAR SEASON STATISTICS (BEARS)

					TA	ACKLI	ES		INT	ERCI	EPT	ION	S	0.	FUM	IB		S	Т		MIS	SC		
DATE	OPPONENT	P/S	TK	S	A SK	YDS	TFL \	YDS QBH	NO	YDS	LG	TD	PD	FF	FR۱	/DS	TK :	S A	FF	FR	S	Α	W/L	SCORE
09/13	at Lions	Р	4	3	1 0.0	0.0	0	0 0	0	0	0	0	2	0	0	0	0	0 0	0	0	0	0	W	27-23
09/20	Giants	Р	6	5	1 0.0	0.0	0	0 0	0	0	0	0	0	0	0	0	0	0 0	0	0	0	0	W	17-13
09/27	at Falcons	Р	6	5	1 0.0	0.0	0	0 0	0	0	0	0	0	0	0	0	0	0 0	0	0	0	0	W	30-26
10/04	Colts	Р	2	2	0.0	0.0	0	0 0	0	0	0	0	0	0	0	0	0	0 0	0	0	0	0	L	11-19
10/08	Buccaneers	S	3	3	0.0	0.0	1	1 0	0	0	0	0	0	0	0	0	0	0 0	0	0	0	0	W	20-19
10/18	at Panthers	S	5	4	1 0.0	0.0	0	0 0	0	0	0	0	0	0	0	0	0	0 0	0	0	0	0	W	23-16
10/26	at Rams	Р	7	5	2 0.0	0.0	0	0 0	0	0	0	0	0	0	0	0	0	0 0	0	0	0	0	L	10-24
11/01	Saints	Р	5	4	1 0.0	0.0	0	0 0	0	0	0	0	0	1	0	0	0	0 0	0	0	0	0	L	23-26+
11/08	at Titans	Р	6	4	2 0.0	0.0	0	0 0	0	0	0	0	0	0	0	0	0	0 0	0	0	0	0	L	17-24
11/16	Vikings	Р	3	2	1 0.0	0.0	0	0 0	0	0	0	0	0	0	0	0	0	0 0	0	0	0	0	L	13-19
11/29	at Packers	S	13	10	3 0.0	0.0	0	0 0	0	0	0	0	1	0	0	0	0	0 0	0	0	0	0	L	25-41
12/06	Lions	Р	6	5	1 0.0	0.0	0	0 0	0	0	0	0	0	0	0	0	0	0 0	0	0	0	0	L	30-34
12/13	Texans								ON	INAC	TIVI	ELIS	ST										W	36-7
12/20	at Vikings								ON	INAC	TIVI	ELIS	SΤ										W	33-27
12/27	at Jaguars								ON	INAC	TIVI	ELIS	SΤ										W	41-17
01/03	Packers								ON	INAC	TIVI	ELIS	SΤ										L	16-35
2020 T	OTALS	12-3	66	52	14 0.0	0.0	1	1 0	0	0	0	0	3	1	0	0	0	0 0	0	0	0	0	8-8	

+ - Overtime





Ht: 6-1 **DOB:** 4/8/97 (23) Bears Season: 3 Acquired: D1-18

Wt: 234 College: Georgia NFL Season: 3

LINEBACKER

PRO CAREER:

- . In his third NFL season in 2020 after being drafted in the first round (8th overall) in the 2018 draft
- Has appeared in 44 career games (42 starts), totaling 361 tackles, 14 PDs, 4 INTs, 11.0 sacks and 31 TFLs
- · Has now recorded 100+ tackles in each of his first three seasons, becoming the first Chicago defender to have three straight seasons of 100-plus tackles, since Lance Briggs did so for six seasons (2004-2009)
- His 139 tackles in 2020 ranked 4th most by a Bears defender in a season, since tackles were an offical stat
- His 107 tackles in 2018 ranked second all-time among Bears rookies
- Recorded a sack on his first ever NFL snap in Week 1 of 2018 at Green Bay
- Recorded seven tackles and an interception in Wild Card playoff game vs. PHI (1/6/19), making him just the sixth rookie in Bears history to record an interception in a postseason game

 Has 17 career 10+ tackle games, the third most in Bears history since 1987

HONORS:

• 2018: ESPN.com All-Rookie team

2020 SEASON (Bears):

- · Finished second in the NFL with 98 solo tackles; and sixth in combined tackles (139) and was second in the NFL with 18 TFL, only behind T.J. Watt (23)
 - · Finished the season as the only NFL defender to record over 100 tackles, 10 tackles for loss and have at least two sacks and interceptions. These totals have only been accomplished three times now since 2015.
- Intercepted two passes in Week 16, becoming the first Chicago linebacker to have a multi-interception game since Lance Briggs in 2008; additionally, he is one of 15 defenders and the only LB to have a multi-interception game in 2020
- · Matched a career best two sacks in the Week 14 win vs. Houston; finished with 12 tackles and two sacks
- Logged a season-high 14 tackles, matched a career-high with three TFL and added one sack in Week 10 vs. Minnesota
- Logged a team-high 11 tackles vs. New Orleans and again the very next week at the Titans
 Tallied 13 tackles (13 solo) and a career-high 3 TFL in Week 4 vs. the Colts
 Had 12 tackles, one TFL and one PD in the Week 6 win at Carolina

- · Recorded seven tackles, including five solo and one TFL, in the Week 1 win in Detroit
- Had eight tackles (seven solo) and one TFL in the Week 2 win over the Giants

2019 SEASON (Bears):

- Started 12 games in which he played, recording 100 tackles, two pass defenses, two sacks, one interception and five TFLs
- Recorded career-highs with 16 tackles and 2.0 sacks on Thanksgiving at DET, joining Vinny Rey and Patrick Willis as the only platers to have 15+ tackles and two more sacks in a game since 1982
- Recorded five double-digit tackle games
 Intercepted Rams QB Jared Goff in Week 11
- inactive for Week 4 vs. MIN; placed on Injured Reserve on 12/9

2018 SEASON (Bears):

- · Appeared in 16 games (14 starts), recording team-high 122 tackles (two shy of the Bears rookie record), four passes defensed, one
- interception, five sacks and eight tackles-for-loss
 Recorded a sack on his first ever NFL snap at GB
- Recorded a season-high 13 tackles at Miami (10/14); tied that season-high at Buffalo (11/4)
- 107 tackles is second all-time among Bears rookies
- Recorded seven tackles and an interception in Wild Card playoff game vs. PHI (1/6/19), making him just the sixth rookie in Bears history to record an interception in a postseason game

TRANSACTIONS:

. 08/14/2018: Signed/draft choice with the Bears (four-year contract; fifth-year option)

- . Unanimous 2017 First Team All-American, the SEC Defensive Player of the Year and winner of the Butkus Award, presented annually to the nation's most outstanding linebacker
- Finalist for the Bronko Nagurski Trophy and Chuck Bednarik Award, both of which are presented to the country's top overall defensive player
- Became first Georgia player to win Butkus Award, given to the nation's best linebacker
 MVP of the 2017 SEC Championship game

- · Played at Macon County High School in Montezuma, Ga.
- Competed in the 2015 Under Armour All-America Game
- PrepStar Magazine five-star prospect, #61 nationally on its Top 150 Dream Team
- ESPN.com four-star prospect, #29 player nationally, #2 OLB nationally, #5 player in Georgia



REGULAR SEASON COMPARISON: DEFENSIVE - NEW ORLEANS SAINTS

			T	ACKLES									MISC	
DATE OPP	W/L	GP/GS	TOT	SOLO	ASST	SACK	YDS.	INT	TFL	PD	QBH	TD	FF	FR
10/20/19 CHI vs. NO	L	S	6	6	0	0.0	0	0	0	1	0	0	0	0
11/1/20 CHI vs. NO	L	S	11	9	2	0.0	0	0	2	1	0	0	0	0
TOTALS	0/2	2/2	17	15	2	0.0	0	0	2	2	0	0	0	0

		RO)UAN	SMI	TH'S	NFL	REGI	JLAR	SEAS	ON D	EFE	NSIV	E ST	ATI	STIC	S									
						TAC	KLES	;			IN	TERC	EP1	ION	S	0.	FU	МВ			ST			MI	SC
DATE	TEAM	GP GS	TK	S	Α	TFL	YDS	SK	YDS	QBH	NO	YDS	LG	TD	PD	FF	FR	YDS	TK	S	Α	FF	FR	S	Α
2018	Bears	16 14	121	89	32	8	44	5.0	37.0	5	1	22	22	0	5	0	0	0	0	0	0	0	0	0	0
2019	Bears	12 12	100	65	35	5	29	2.0	21.0	2	1	o	0	0	2	0	0	0	1	1	0	0	0	0	0
2020	Bears	16 16	139	99	40	18	58	4.0	32.0	6	2	16	11	0	7	1	1	0	0	0	0	0	0	0	0
NFL TO	DTALS	44 42	360	253	107	31	131	11.0	90.0	13	4	38	22	0	14	1	1	0	1	1	0	0	0	0	0

			RC	oộu	ΑN	I SI	мітн	'S NF	L PO	STSE	ASON	DEFI	ENSI\	/E S	TAT	ISTI	cs									
			- 1				T.	ACKL	ES			IN	TERC	ЕРТ	ION	S	0.	. FUI	МВ			ST			МІ	SC
DATE	TEAM	GP	GS	ΤK	s	Α	TFL	YDS	SK	YDS	QBH	NO	YDS	LG	TD	PD	FF	FR	YDS	TK	S	Α	FF	FR	S	Α
2018	Bears	1	1	7	6	1	0	0	0.0	0.0	0	1	0	0	0	1	0	0	0	0	0	0	0	0	0	0
NFL TO	TALS	1	1	7	6	1	0	0	0.0	0.0	0	1	0	0	0	1	0	0	0	0	0	0	0	0	0	0

SINGLE-GAME HIGHS: DEFENSIVE

 Total Tackles
 16 at Detroit Lions, Nov 28, 2019
 Tackles For Loss
 3 vs. Minnesota Vikings, Nov 16, 2020

 Sacks
 2.0 vs. Houston Texans, Dec 13, 2020
 ...1 more at 3.

...1 more at 2.0. Interceptions 2 at Jacksonville Jaguars, Dec 27, 2020 Interception Return Yards 2 vs. Los Angeles Rams, Dec 09, 2018

Passes Defensed 2 at Jacksonville Jaguars, Dec 27, 2020 Interception Return Yards 22 vs. Los Angeles Rams, Dec 09, 2018
... 2 more at 2. Special Teams Tackles 1 vs. New Orleans Saints, Oct 20, 2019
Forced Fumbles 1 at Atlanta Falcons, Sep 27, 2020

Fumble Recoveries 1 at Jacksonville Jaguars, Dec 27, 2020

SINGLE-GAME HIGHS - POSTSEASON: DEFENSIVE

 Total Tackles
 7 vs. Philadelphia Eagles, Jan 06, 2019
 Interceptions
 1 vs. Philadelphia Eagles, Jan 06, 2019

 Passes Defensed
 1 vs. Philadelphia Eagles, Jan 06, 2019


Passes Detelised

2020 GAME-BY-GAME REGULAR SEASON STATISTICS (BEARS)

							U/1-1									(55		,							
					TA	CKLES	5			INT	ERCI	EPT	ION	s	0.	FUM	1B		ST			MIS	C		
DATE	OPPONENT	P/S	TK	S	A SK	YDS .	TFL '	YDS (QВН	NO '	YDS	LG '	TD	PD	FF	FR ۱	/DS	TK S	А	FF	FR	S	Α	W/L	SCORE
09/13	at Lions	S	7	5	2 0.0	0.0	1	1	0	0	0	0	0	0	0	0	0	0 0	0 0	0	0	0	0	W	27-23
09/20	Giants	S	8	6	2 0.0	0.0	1	1	0	0	0	0	0	0	0	0	0	0 0	0 (0	0	0	0	W	17-13
09/27	at Falcons	S	5	3	2 0.0	0.0	0	0	0	0	0	0	0	1	1	0	0	0 0	0 0	0	0	0	0	W	30-26
10/04	Colts	S	13	11	2 0.0	0.0	3	9	0	0	0	0	0	o	0	0	0	0 0	0 (0	0	0	0	L	11-19
10/08	Buccaneers	S	7	6	1 0.0	0.0	1	2	0	0	0	0	0	2	0	0	0	0 0	0 (0	0	0	0	W	20-19
10/18	at Panthers	S	12	7	5 0.0	0.0	1	4	0	0	0	0	0	1	0	0	0	0 0	0 (0	0	0	0	W	23-16
10/26	at Rams	S	8	7	1 0.0	0.0	1	1	0	0	0	0	0	0	0	0	0	0 0	0 (0	0	0	0	L	10-24
11/01	Saints	S	11	9	2 0.0	0.0	2	1	o	0	0	0	0	1	0	0	0	0 0	0 0	0	0	0	0	L	23-26+
11/08	at Titans	S	11	9	2 1.0	8.0	2	10	1	0	0	0	0	o	0	0	0	0 0	0 (0	0	0	0	L	17-24
11/16	Vikings	S	14	8	6 1.0	6.0	3	10	1	0	0	0	0	0	0	0	0	0 0	0 (0	0	0	0	L	13-19
11/29	at Packers	S	5	0	5 0.0	0.0	0	0	0	0	0	0	0	0	0	0	0	0 0	0 (0	0	0	0	L	25-41
12/06	Lions	S	9	7	2 0.0	0.0	0	0	1	0	0	0	0	0	0	0	0	0 0	0 (0	0	0	0	L	30-34
12/13	Texans	S	12	8	4 2.0	18.0	2	18	3	0	0	0	0	0	0	0	0	0 0	0 (0	0	0	0	W	36-7
12/20	at Vikings	S	6	4	2 0.0	0.0	0	0	0	0	0	0	0	o	0	0	0	0 0	0 (0	0	0	0	W	33-27
12/27	at Jaguars	S	8	8	0.0	0.0	0	0	0	2	16	11	0	2	0	1	0	0 0	0 (0	0	0	0	W	41-17
01/03	Packers	S	3	1	2 0.0	0.0	1	1	0	0	0	0	0	0	0	0	0	0 0	0 (0	0	0	0	L	16-35
2020 T	OTALS	16-16	139	99	40 4.0	32.0	18	58	6	2	16	11	0	7	1	1	0	0 0	0	0	0	0	0	8-8	

+ - Overtime





Ht: 6-6 **DOB:** 5/17/94 (26) Bears Season: 1 Acquired: UFA-20 (GB) Wt: 308 College: Indiana NFL Season: 5

OFFENSIVE LINEMAN

PRO CAREER:

- . Joined the Bears after spending the last four seasons in Green Bay where he played in 36 games with nine starts seven at right tackle and two at right guard - from 2016-18; spent the 2019 season on IR
- . Drafted by the Packers in the second round of the 2016 NFL Draft (No. 48 overall) out of Indiana University

- · Played in nine games this season, primarily on special teams
- · Saw extensive action at right tackle in Week 8 vs. the Saints after Bobby Massie left with an injury

2019 SEASON (Packers):

Spent the 2019 season Injured Reserve

2018 SEASON (Packers):

- Appeared in 13 games with two starts at RT, seeing time on offense and special teams
 Inactive for three contests due to injury (Weeks 6, 16-17)

2017 SEASON (Packers):

- Played in seven games with five starts, opening at right tackle in Weeks 12-16
 Placed on injured reserve (hamstring) on Sept. 21 and was activated from injured reserve on Nov. 18
 Was placed on injured reserve (knee) on Dec. 26

2016 SEASON (Packers):

- Was the only Packer rookie on the offensive side of the ball to appear in all 16 games, with two starts at right guard
 Also played in all three postseason contents that year, including 30 snaps at right guard and tackle in the NFC Championship game at the Falcons

TRANSACTIONS

- 04/17/2020: Signed by the Bears/UFA (one-year contract through 2020)
 05/09/2016: Signed by Packers/draft choice (four-year contract through 2019)

- Played in 48 career games with 47 starts at Indiana University from 2012-15
- 2015 First Team All-American by the Football Writers Association of America

NFL TOTALS

- Played T, TE, DE and LS during his time at Concord High School in Elkhart, Ind.
- Named Indiana Class 5A all-state (defensive line) by the AP

45

9

· Also lettered four years in both basketball and lacrosse and two years in track and field

IASON SPRIGGS' NFL REGULAR SEASON STATISTICS DATE TEAM C.D GS 2016 Packers 16 2 2017 Packers 7 5 2018 Packers 13 2 2019 Packers n n Bears 9 2020 n

				JASON SPRIGGS' NFL POSTSEASON STATISTICS
DATE	TEAM	GP	GS	
2016	Packers	3	0	
2019	Packers	0	0	
NEL TO	TALC	2	_	



DATE	OPPONENT	P/S		W/L	SCORE
09/13	at Lions	Р		W	27-23
09/20	Giants		DID NOT PLAY (NON-INJURY)	w	17-13
09/27	at Falcons		DID NOT PLAY (NON-INJURY)	w	30-26
10/04	Colts		DID NOT PLAY (NON-INJURY)	L	11-19
10/08	Buccaneers	Р		w	20-19
10/18	at Panthers		DID NOT PLAY (NON-INJURY)	w	23-16
10/26	at Rams		DID NOT PLAY (NON-INJURY)	L	10-24
11/01	Saints	Р		L	23-26+
11/08	at Titans		RESERVE/COVID-19	L	17-24
11/16	Vikings		DID NOT PLAY (NON-INJURY)	L	13-19
11/29	at Packers	P		L	25-41
12/06	Lions	P		L	30-34
12/13	Texans	Р		w	36-7
12/20	at Vikings	P		w	33-27
12/27	at Jaguars	P		w	41-17
01/03	Packers	P		L	16-35
2020 T	OTALS	9-0		8-8	

^{+ -} Overtime





Ht: 6-0 **DOB:** 3/24/90 (30) Bears Season: 5 Acquired: UFA-16 (DEN) Wt: 238 College: Kentucky NFL Season: 9

LINEBACKER

PRO CAREER:

- Started 93 of 112 career games in nine seasons with the Denver Broncos (2012-15) and the Chicago Bears (2016-20), producing 10.0 sacks, 8 interceptions – including 1 returned for a touchdown – 39 PD, 29 TFLs, 6 forced fumbles and 3 fumble recoveries

 • Led the Broncos in total tackles (275) over his four seasons with the team (2012-15)

- His 125 tackles in 2013 were the most by a Broncos defender since 2007
 Led the Broncos in tackles twice (125 in 2013 & 109 in 2015) ... appeared in 8 postseason contests with 7 starts
- Collected 52 tackles, 1 pass breakup, 3 TFLs and 1 fumble recovery during the playoffs
- Won Super Bowl 50 with the Broncos

• 2018: NFC Defensive Player of the Week in Week 2 vs. Seattle

2020 SEASON (Bears):

- · Started every game at ILB; had 112 tackles on the season, his fourth season recording 100 or more
- Recorded his first sack of the season in Week 16 at the laguars; also tipped a pass over the middle that led to a Roquan Smith interception in the third quarter
- Recorded a season-high 11 tackles in the Week 15 win the Vikings
- Recorded 10 tackles in the Week 6 win at Carolina and again in Week 12 at Green Bay
- · Recorded another 10 tackles in the Week 14 win over the Texans
- · Nine tackles in the Week 8 overtime loss to the Saints
- · Forced a fumble on the Vikings opening possession in Week 10 (recovered by Tashaun Gipson); finished the game with eight total tackles
- · Recorded six stops, one QBH and one PD in Week 9 at the Titans
- · Recorded seven tackles, including five solo, in the Week 1 win in Detroit and eight tackles in the Week 5 win over the Bucs

2019 SEASON (Bears):

- Started nine games, recording 69 tackles, 1.0 sack, two TFLs, two pass defenses and one forced fumble
 Recorded a career-high 12 solo tackles vs. Oakland in London

- Recorded three double-digit tackle games
 Two QBH in the MNF win at Washington
 Inactive for Weeks 11-15 and placed on Injured Reserve for Weeks 16-17

2018 SEASON (Bears):

- · Started 16 games, recording 102 tackles, two sacks, six passes defensed, eight tackles for loss, one interception, one forced fumble and one fumble recovery
- Made a season-high 12 tackles at BUF (11/4)
- Recorded his first career multi-sack game in Week 2 vs. Seattle
 Earned NFC Defensive Player of the Week honors for his performance vs. Seattle (9/17)
 Recorded six tackles and one tackle for loss in Wild Card playoff game vs. PHI (1/6/19)

2017 SEASON (Bears):

- Started 12 games, recording 91 tackles, 3 sacks, 1 interception, 4 TFLs, 1 forced fumble, 1 fumble recovery and 5 pass breakups
- Intercepted Cam Newton in Week 7 to help seal at 17-3 win over the Panthers
- Recorded five 10+ tackle games, including a season-high 13 tackles twice at Green Bay in Week 4 and at New Orleans in Week 8

2016 SEASON (Bears):

 Appeared in 9 games (Games 1-2 & 5-11) with 8 starts (Games 1-2, 5-6 and 8-11) recording 73 tackles, 3 pass breakups, 1 sack and 1 TFL before going on injured reserve

2015 SEASON (Broncos):

- · Started all 15 games he appeared in for the Super Bowl Champion Denver Broncos
- Recorded a team-high 109 tackles, 2 interceptions, 1 interception return touchdown, 6 pass breakups and 3 TFLs
- Started all 3 of Denver's playoff games, posting a team-high 22 tackles with 1 pass breakup, 1 TFL and 2 fumble recoveries

- · Finished the season with 11 tackles in 3 games (1 start)
- Placed on injured reserve December 16 with a knee injury

2013 SEASON (Broncos):

- Started 16-of-16 contests for Denver posting career highs in tackles (125), sacks (2), interceptions (3), pass breakups (10), TFLs (7), forced fumbles (3) and fumble recoveries (1) ... added 4 STTs
- 125 tackles led the Broncos
- Appeared in 3 postseason contests, producing 24 tackles and 1 TFL
 Made a game-high 12 tackles in Super Bowl XLVIII vs. SEA (2/2)

- Played in all 16 games for the Broncos as a rookie
 - Collected 30 tackles, 1 sack, 2 pass breakups and 1 TFL
 - Added 3 special teams tackles
 - · Finished second among the team's rookies with 30 defensive stops



CHICAGO BEARS



TRANSACTIONS:

- 03/13/2020: Re-signed with Bears (three-year contract through 2022)
- 03/09/2016: Signed with Bears/UFA (four-year contract through 2019)
 05/22/2012: Signed/draft choice with Broncos (four-year contract through 2015)

COLLEGE:

- Saw action in all 52 possible games with 31 starts at Kentucky and totaled 374 career tackles (198 solo), 6 sacks, 4 interceptions, 9
 passes breakups, 11 forced fumbles and 2 fumble recoveries
- Led the SEC in tackles during each of his final two seasons
- Named National Linebacker of the Year (College Football Performance Awards), second-team All-America (Sl.com) and second-team All-SEC as a senior after leading the Wildcats in tackles (143), sacks (3), interceptions (4) and forced fumbles (5)
- · Totaled a career-high 144 tackles as a junior in 2010 and became the first Kentucky linebacker to earn first-team All-America honors (CollegeFootballNews.com) in addition to receiving first-team All-SEC recognition

PERSONAL:

- . Three-year starter for Leesburg (Fla.) High School, where he was a third-team all-state selection by the Florida Sportswriters Association as a senior
- Totaled 117 tackles, 5.5 sacks and 3 forced fumbles on defense in addition to playing quarterback and running back on offense during his final prep campaign
- His father, Vincent Hicks, played football at Toledo

...2 more at 1.

REGULAR SEASON COMPARISON: DEFENSIVE - NEW ORLEANS SAINTS

			1	ACKLES								ı	MISC	
DATE OPP	W/L	GP/GS	TOT	SOLO	ASST	SACK	YDS.	INT	TFL	PD	QBH	TD	FF	FR
10/28/12 DEN vs. NO	W	Р	3	3	0	0.0	0	0	0	1	0	0	0	0
10/29/17 CHI @ NO	L	S	13	9	4	0.0	0	0	1	0	0	0	0	0
10/20/19 CHI vs. NO	L	S	10	7	3	0.0	0	0	0	0	0	0	0	0
11/1/20 CHI vs. NO	L	S	9	6	3	0.0	0	0	1	0	0	0	0	0
TOTALS	1/3	4/3	35	25	10	0.0	0	0	2	1	0	0	0	0

		D/	MNN	Y TR	EVAT	THAN	I'S N	FL RE	GUL	AR SE	ASON	I DEI	FENS	IVE :	STA	TIST	rics	;								
							TAC	KLES	5			IN	TERC	EPT	ION	s	0.	. FUI	ΜВ			ST			MIS	SC .
DATE	TEAM	GP	GS	TK	S	Α	TFL	YDS	SK	YDS	QBH	NO	YDS	LG	TD	PD	FF	FR	YDS	ΤK	S	Α	FF	FR	S	Α
2012	Broncos	16	0	30	21	9	1	0	1.0	0.0	1	0	0	0	0	2	0	0	0	3	1	2	0	0	0	0
2013	Broncos	16	16	125	85	40	7	37	2.0	18.0	5	3	29	29	0	10	2	1	0	4	3	1	1	0	0	0
2014	Broncos	3	1	11	9	2	0	0	0.0	0.0	0	0	0	0	0	0	0	0	0	0	0	0	0	0	0	0
2015	Broncos	15	15	109	73	36	3	7	0.0	0.0	2	2	39	25t	1	6	0	0	0	0	0	0	0	0	0	0
2016	Bears	9	8	66	49	17	1	7	1.0	7.0	1	0	0	0	0	4	0	0	0	0	0	0	0	0	0	0
2017	Bears	12	12	89	60	29	4	21	2.0	14.0	5	1	8	8	0	5	1	1	0	0	0	0	0	0	0	0
2018	Bears	16	16	102	76	26	8	27	2.0	6.0	4	2	12	12	0	6	1	1	0	0	0	0	0	0	0	0
2019	Bears	9	9	70	50	20	2	13	1.0	11.0	4	0	0	0	0	1	1	0	0	0	0	0	0	0	0	0
2020	Bears	16	16	112	68	44	3	12	1.0	8.0	2	0	0	0	0	5	1	0	0	0	0	0	0	0	0	0
NFL TO	OTALS	112	93	714	491	223	29	124	10.0	64.0	24	8	88	29	1	39	6	3	0	7	4	3	1	0	0	0

		DAI	YNV	TRE	VA	THAN	I'S NE	L PC	STSE	ASON	I DEI	FENS	VE :	STA	TIST	ics									
						TA	CKLE	S			IN	TERC	EPT	ION	S	0.	. FU	мв			ST			МІ	SC
DATE	TEAM	GP GS	TK	S	Α	TFL	YDS	SK	YDS	QBH	NO	YDS	LG	TD	PD	FF	FR	YDS	TK	s	Α	FF	FR	S	Α
2012	Broncos	1 (0	0	0	0	0	0.0	0.0	0	0	0	0	0	0	0	0	0	1	1	0	0	0	0	0
2013	Broncos	3 3	24	18	6	1	1	0.0	0.0	0	0	0	0	0	0	0	0	0	0	0	0	0	0	0	0
2015	Broncos	3 3	22	16	6	1	1	0.0	0.0	0	0	0	0	0	1	0	2	0	0	0	0	0	0	0	0
2018	Bears	1 1	6	6	0	1	2	0.0	0.0	0	0	0	0	0	0	0	0	0	0	0	0	0	0	0	0
NFL TO	OTALS	8 7	52	40	12	3	4	0.0	0.0	0	0	0	0	0	1	0	2	0	1	1	0	0	0	0	0

SINGLE-GAME HIGHS: DEFENSIVE

Total Tackles	19 at Indianapolis Colts, Nov 08, 2015	Tackles For Loss	2 at Minnesota Vikings, Dec 30, 2018
Sacks	2.0 vs. Seattle Seahawks, Sep 17, 2018		2 more at 2.
Passes Defensed	2 at Jacksonville Jaguars, Dec 27, 2020 5 more at 2.	Interceptions	1 at San Francisco 49ers, Dec 23, 2018 7 more at 1.
Forced Fumbles	1 vs. Minnesota Vikings, Nov 16, 2020 5 more at 1.	Interception Return Yards Special Teams Tackles	29 vs. Baltimore Ravens, Sep 05, 2013 1 at Houston Texans, Dec 22, 2013
Fumble Recoveries	1 at Arizona Cardinals, Sep 23, 2018	•	6 more at 1.

SINGLE-GAME HIGHS - POSTSEASON: DEFENSIVE


Special Teams Forced Fumbles 1 at New England Patriots, Nov 24, 2013

Total Tackles	12 vs. Seattle Seahawks, Feb 02, 2014	Tackles For Loss	1 vs. Philadelphia Eagles, Jan 06, 2019
Passes Defensed	1 vs. New England Patriots, Jan 24, 2016		2 more at 1.
Fumble Recoveries	2 vs. Carolina Panthers, Feb 07, 2016	Special Teams Tackles	1 vs. Baltimore Ravens, Jan 12, 2013



					TA	CKLE	S			INT	ERCI	PT	ION	s	0.	FUM	IB		ST	•		MIS	c		
DATE	OPPONENT	P/S	TK	S	A SK	YDS '	TFL	YDS	QВН	NO Y	/DS	LG '	TD	PD	FF	FR \	/DS	TK S	Α	FF I	FR	S	Α	W/L	SCORE
09/13	at Lions	S	7	5	2 0.0	0.0	0	0	0	0	0	0	0	0	0	0	0	0 0	0	0	0	0	0	W	27-23
09/20	Giants	S	2	1	1 0.0	0.0	0	0	0	0	0	0	0	0	0	0	0	0 0	0	0	0	0	0	W	17-13
09/27	at Falcons	S	5	4	1 0.0	0.0	0	0	0	0	0	0	0	0	0	0	0	0 0	0	0	0	0	0	W	30-26
10/04	Colts	S	4	3	1 0.0	0.0	0	0	0	0	0	0	0	0	0	0	0	0 0	0	0	0	0	0	L	11-19
10/08	Buccaneers	S	8	7	1 0.0	0.0	0	0	0	0	0	0	0	1	0	0	0	0 0	0	0	0	0	0	W	20-19
10/18	at Panthers	S	10	6	4 0.0	0.0	0	0	0	0	0	0	0	0	0	0	0	0 0	0	0	0	0	0	W	23-16
10/26	at Rams	S	5	2	3 0.0	0.0	0	0	0	0	0	0	0	0	0	0	0	0 0	0	0	0	0	0	L	10-24
11/01	Saints	S	9	6	3 0.0	0.0	1	3	0	0	0	0	0	0	0	0	0	0 0	0	0	0	0	0	L	23-26+
11/08	at Titans	S	6	2	4 0.0	0.0	0	0	1	0	0	0	0	1	0	0	0	0 0	0	0	0	0	0	L	17-24
11/16	Vikings	S	8	7	1 0.0	0.0	0	0	0	0	0	0	0	0	1	0	0	0 0	0	0	0	0	0	L	13-19
11/29	at Packers	S	10	8	2 0.0	0.0	0	0	0	0	0	0	0	0	0	0	0	0 0	0	0	0	0	0	L	25-41
12/06	Lions	S	5	4	1 0.0	0.0	0	0	0	0	0	0	0	0	0	0	0	0 0	0	0	0	0	0	L	30-34
12/13	Texans	S	10	4	6 0.0	0.0	0	0	0	0	0	0	0	0	0	0	0	0 0	0	0	0	0	0	W	36-7
12/20	at Vikings	S	11	4	7 0.0	0.0	0	0	0	0	0	0	0	1	0	0	0	0 0	0	0	0	0	0	W	33-27
12/27	at Jaguars	S	4	1	3 1.0	8.0	1	8	1	0	0	0	0	2	0	0	0	0 0	0	0	0	0	0	W	41-17
01/03	Packers	S	8	4	4 0.0	0.0	1	1	0	0	0	0	0	0	0	0	0	0 0	0	0	0	0	0	L	16-35
2020 T	OTALS	16-16	112	68	44 1.0	8.0	3	12	2	0	0	0	0	5	1	0	0	0 0	0	0	0	0	0	8-8	

^{+ -} Overtime





Ht: 6-2 **DOB:** 8/20/94 (26) Bears Season: 4 Acquired: D1-17

Wt: 220 College: North Carolina NFL Season: 4

Q

QUARTERBACK

PRO CAREER:

- · Has a career record of 29-21 as a starter over three-plus seasons, including a 25-13 record since the start of 2018 under Coach Matt
- 2018 Pro Bowl selection, the first Bears QB to play in the Pro Bowl since Jim McMahon after the 1985 season
- Has completed 1,010 of 1,577 passes for 10,609 yards (64.0 pct), 64 TDs and 37 INTs; his 1,010 completions rank third all-time in Bears history and is one of only three Bears QBs to ever complete 1,000 passes (Jim Harbaugh, Jay Cutler)
- Has 1,057 rushing yards on 190 attempts (5.6 avg) and 8 TDs; his 1,057 yards rank sixth in Bears history among QBs
- Became the fastest Bears quarterback to top 10,000 yards passing and 1,000 yards rushing in the Week 15 win at Minnesota in 2020, doing so in his first 49 career games
- Threw for a career-high six touchdown passes in 2018 vs. Tamps Bay in Week 4, one shy of the NFL record; threw touchdowns to five different receivers, all in the first half
- Completed 26-of-43 passes for 303 yards and one touchdown in Wild Card playoff game vs. PHI; his 303 yards and 26 completions were the most in Bears postseason history

 • Started 12 games in his rookie season, setting Bears franchise rookie records for completions (196) and passing yards (2,193) and
- finishing second in attempts (330) and tied for third in touchdown passes (7)
- Tied Billy Wade for the third-fastest Bears player to hit the 6,000-yard passing mark (30 games)
- Recorded back-to-back 3,000 yard passing seasons in 2018 and 2019, the second Bears QB to accomplish the feat (Jay Cutler)

HONORS:

. 2018: Pro Bowl selection, Week 10 NFC Offensive Player of the Week

2020 SEASON (Bears):

- Played in 10 games with nine starts, going 6-3 in his nine starts; threw for 2,055 yards, 16 TDs and 8 INTs; also had 33 rushes for 195 yards and a score
- Completed 67.0 percent of his passes during the regular season, tying a Bears single-season record (Brian Hoyer, 2016)
 Completed 20 of 36 passes for 242 yards and three touchdowns in the Week 1 win at Detroit; threw all three TDs in the fourth quarter as he went 8 for 10 for 89 yards with a 143.3 rating in the final quarter; also rushed three tiems for 26 yards, including a long run of 20 yards
- Trubisky's three touchdown passes in the fourth quarter marked the first time since Jay Cutler in 2014 in which a Bears player tossed for three scores in a fourth quarter, and marked only the third time in the past 30 years by a Bears QB; also became just the second QB in the past 25 years to throw three TD passes in the fourth quarter of Week 1 (Aaron Rodgers)
 - Totaled 290 yards of offense in the Week 14 win over Houston; completed 24 of 33 passes for 267 yards and three touchdowns and zero interceptions for a 126.7 passer rating; also rushed four times for 23 yards
- Passed for 242 yards, three TDs and two INTs in Week 12 at Green Bay
- Completed 33 passes, the second-most of his career, on 42 attempts for 252 yards in Week 17 vs. the Packers; completed a seasonlong 53-yard pass to Darnell Mooney
- Accounted for three touchdowns in the 41-17 win over Jacksonville in Week 16; threw for 265 yards and two scores on 24 of 35 passing and also rushed for a score

2019 SEASON (Bears):

- Started 15 games, going 8-7; missed the game vs. Oakland in London due to a shoulder injury suffered the week prior
- Finished the season with 3,138 passing yards, marking back-to-back 3,000-yard seasons and becoming just the second Bear to accomplish the feat (Jay Cutler, 2x, 2009-10 and 2014-15)
 Had his best game in the Week 14 win vs. the Cowboys, completing 23-of-31 passes for 244 yards with three passing TDs and one
- more on the ground to become the first QB in NFL history to complete 70.0+ percent of his passes on 30+ attempts, throw 3+ TD
- passes, rush for 50+ yards and have a rushing TD all in the same game

 Finished the Cowboys game with a 115.5 passer rating (Bears are 9-1 since the start of last season and 11-2 in his career when he posts a passer rating of 100.0 or higher)

 Accounted for 13 TDs from Weeks 10-14, 11 passing and two rushing
- On Thanksgiving in Detroit, completed 29-of-38 passes for a season-high 338 yards with three TDs; marched the offense on a season-long 90-yard scoring drive late in the fourth quarter and connected with rookie RB David Montgomery on a 3-yard TD pass to give the Bears a 24-20 lead
- Completed 16-of-23 passes for 173 yards and three TDs in the Week 10 win over the Lions with a passer rating of 131.0
- Finished 25-of-31 passing for 231 yards, 3 TDs and 1 INT in the MNF win at Washington in Week 3; completed a career-high 20 passes in the first half at Washington as the Bears raced out to a 28-3 halftime lead
- Completed a career-high 34 passes in Week 7 vs. New Orleans, tied for the second most in franchise history; also posted a careerhigh 54 attempts in that game, which tied for third most all time

2018 SEASON (Bears):

- Named to his first Pro Bowl, the first Bears quarterback to play in the Pro Bowl since Jim McMahon after the 1985 season
 Started 14 games (11-3 record as starter), completing 289-of-434 (66.6 pct.) passes for 3,223 yards, 24 TDs and 12 INTs
- Added 421 rushing yards on 68 attempts (6.1 avg) and three TDs; also converted five two-point conversions (1 rushing, 4 passing)
- Rushed for a career-best 81 yards on six attempts in Week 7 vs. New England, the eighth-highest by a Bears QB since 1960
- Recorded four 300-yard passing games in 14 regular season contests, tied for the most by a Bears QB in a single season Threw for 354 yards and set a career-high in passing touchdowns (6) and total offense (407) vs. Tampa Bay in Week 4; his six passing touchdowns ranks second all-time in Bears history and is one off the NFL record
- Threw five touchdowns to five different receivers in the first half vs. TB, becoming just the second player in league history to do so
- Threw for 13 touchdowns during Weeks 4-8, the most over a four-game span by a Bears QB since Sid Luckman in 194
- Threw for a career-high 355 yards in a Week 10 win vs. Detroit; completed 23 of 30 passes with three TDs and a 148.6 rating Recorded a 120.4 passer rating at home vs. Green Bay, the highest QBR by a Bear against the Packers since 2000
- Completed 94.1 percent (16 of 17) of his passes in the second half at San Francisco, the highest second-half completion percentage in



the NFL in 2018; also marked the second highest by a Bears quarterback dating back to 1960

Completed 26-of-43 passes for 303 yards and one touchdown in Wild Card playoff game vs. Philadelphia (1/6/19); 303 yards and 26 completions are both the most in Bears postseason history

- · Active, but did not play in first four games
- Made first career start on MNF (10/9) vs. Minnesota, becoming the first Bears rookie to start at QB since Kyle Orton in 2005
- Completed 196-of-330 passes for 2,193 yards, 7 touchdowns and 7 interceptions
 Carried the ball 41 times for 248 yards (6.0 avg) and 2 touchdowns
- Became the first Bears rookie QB to win their first road start since Craig Krenzel in 2004 (vs. BAL 10/15); also became the second rookie quarterback to win a game in Baltimore since the franchise moved from Cleveland to Baltimore in 1996

- Completed 31 of 46 passes for 314 yards in Week 15 at Detroit -- all Bears rookie records

 Became the first Bears rookie QB to pass for 300+ yards in a game since Cade McNown threw for 301 yards in 1999 vs. Detroit

 Set Bears franchise rookie records for completions (196) and passing yards (2,193), finished second in attempts (330) and tied for third in touchdown passes (7)

TRANSACTIONS

- 05/02/2020: Team declines fifth-year option on rookie contract
- 07/19/2017: Signed/draft choice with Bears (four-year contract; fifth-year option)

COLLEGE:

- Started 13-of-34 career games for North Carolina, completing 386-of-572 passes (67.5 pct.) for 4,762 yards, 41 touchdowns and 10 interceptions in three seasons of action; added 439 rushing yards and 8 touchdowns
- Finished his UNC career fifth in passing TDs (41), sixth in passing yards (4,762) and seventh in total offense (5,201)
 As a junior in 2016 he started all 13 games in his first season as a starter for the Tar Heels
- Set UNC single-season records for passing yards (3,748), passing touchdowns (30) and total offense (4,056) while completing 304of-477 (68.0) passes on the year
- Set the multi-game school record with 30 consecutive completions over two games (last 18 vs. JMU; first 12 vs. Pitt); also set the school record for most passing yards in consecutive games with 885 (432 vs. JMU; 453 vs. Pitt)
 Had 7 games with 3+ passing touchdowns in 2016 and added 308 rushing yards on 93 attempts (3.3 avg) and 5 touchdowns
- Set career highs with 453 yards and 5 touchdowns with zero interceptions on 35-of-46 passing vs. Pitt
 Completed 31-of-38 passes for 405 yards and 3 touchdowns in the 37-35 win at No. 12 Florida State
- Completed 33-of-46 passes for 299 yards and 2 touchdowns in the win at No. 16 Miami (Fla.) Threw for 280 yards and 2 touchdowns on 23-of-39 passing vs. Stanford in the Sun Bowl

PERSONAL:

- Named 2016 Mr. Football in the state of Ohio by the Associated Press and honorable-mention Parade All-America
- Most prolific passer in the Greater Cleveland area, becoming the first to pass for more than 9,000 career yards and more than 4,000 vards as a senior
- Rated the No. 1 dual-threat quarterback by 247sports.com and the No. 3 player in Ohio
- Passed for 4,063 yards and 42 touchdowns as a senior, including 1,593 in four playoff games; ranked among the top 10 passers in Ohio High School history with 9,126 yards and 92 touchdowns
- Rushed for 1,559 career yards and 33 touchdowns, averaging 4.1 per carry
- Also served as Mentor's punter in 2012, posted a 40.8 average
- Coached by Steve Trivisonno

DECILI AD SEASON COMPADISON: DASSING - NEW ODLEANS SAINTS

DATE OPP	W/L	GP/GS	С	ATT	YDS.	AVG.	TD	LG	INT	SK	SKYD	RTG
10/29/17 CHI @ NO	L	S	14	32	164	5.1	0	45	1	2	14	46.9
10/20/19 CHI vs. NO	L	S	34	54	251	4.6	2	28	0	2	16	86.3
TOTALS	0/2	2/2	48	86	415	4.8	2	45	1	4	30	

		МІТСНІ	ELL 1	TRUBIS	KY'S N	IFL RE	GULAR 9	EASO	N PA	SSINC	/RU	SHIN	IG ST	ATISTIC	S				
								PASSI	NG							RU:	SHING		
DATE	TEAM	GP	GS	ATT.	CMP.	PCT.	YDS	AVG.	TD	INT.	LG	SK	LST	RATE	NO.	YDS.	AVG.	LG	TD
2017	Bears	12	12	330	196	59.4	2,193	6.6	7	7	70	31	196	77.5	41	248	6.0	46	2
2018	Bears	14	14	434	289	66.6	3,223	7.4	24	12	70t	24	143	95.4	68	421	6.2	39	3
2019	Bears	15	15	516	326	63.2	3,138	6.1	17	10	53	38	234	83.0	48	193	4.0	23t	2
2020	Bears	10	9	297	199	67.0	2,055	6.9	16	8	53	18	125	93.5	33	195	5.9	45	1
TOTAL	S	51	50	1,577	1,010	64.0	10,609	6.7	64	37	70t	111	698	87.2	190	1,057	5.6	46	8

		MIT	CHEL	L TRUI	BISKY'S	NFL P	OSTS	EASON	PAS	SING/	RUS	HING	STAT	ISTICS					
								PASS	ING							RU	SHING		
DATE	TEAM	GP	GS	ATT.	CMP.	PCT.	YDS	AVG.	TD	INT.	LG	SK	LST	RATE	NO.	YDS.	AVG.	LG	TD
2018	Bears	1	1	43	26	60.5	303	7.0	1	0	45	2	12	89.6	3	9	3.0	6	0
TOTAL	S	1	1	43	26	60.5	303	7.0	1	0	45	2	12	89.6	3	9	3.0	6	0

SINGLE-GAME HIGHS: QUARTERBACK

Pass Attempts 54 vs. New Orleans Saints, Oct 20, 2019 Pass Completions 34 vs. New Orleans Saints, Oct 20, 2019 **Yards Passing** 355 vs. Detroit Lions, Nov 11, 2018 6 vs. Tampa Bay Buccaneers, Sep 30, 2018 **TD Passes** 70t vs. New York lets. Oct 28, 2018 **Long Passes** 1 more at 70 Completion Percentage 86.2 at San Francisco 49ers, Dec 23, 2018

154.6 vs. Tampa Bay Buccaneers, Sep 30, 2018 Passer Rating Rush Attempts 10 vs. Dallas Cowboys, Dec 05, 2019 ...1 more at 10.

81 vs. New England Patriots, Oct 21, 2018 **Rushing Yards** Longest Runs 46 at New Orleans Saints, Oct 29, 2017 1 at Jacksonville Jaguars, Dec 27, 2020 Rushing TDs ...7 more at 1.



SINGLE-GAME HIGHS - POSTSEASON: OUARTERBACK

Pass Attempts
Pass Completions
Yards Passing
TD Passes
Long Passes

43 vs. Philadelphia Eagles, Jan 06, 2019 26 vs. Philadelphia Eagles, Jan 06, 2019 303 vs. Philadelphia Eagles, Jan 06, 2019 1 vs. Philadelphia Eagles, Jan 06, 2019 45 vs. Philadelphia Eagles, Jan 06, 2019 Completion Percentage Passer Rating Rush Attempts Rushing Yards

Longest Runs

60.5 vs. Philadelphia Eagles, Jan 06, 2019 89.6 vs. Philadelphia Eagles, Jan 06, 2019 3 vs. Philadelphia Eagles, Jan 06, 2019 9 vs. Philadelphia Eagles, Jan 06, 2019 6 vs. Philadelphia Eagles, Jan 06, 2019

300-YARD PASSING GAMES (7): REGULAR SEASON

DATE	TEAM	NO.	YDS.	AVG.	LG	TD
12/16/17	at Lions	31	314	10.1	22	1
09/30/18	BUCCANEERS	19	354	18.6	47	6
10/14/18	at Dolphins	22	316	14.4	54	3
10/21/18	PATRIOTS	26	333	12.8	54	2
11/11/18	LIONS	23	355	15.4	55	3
11/28/19	at Lions	29	338	11.7	35	3
12/15/19	at Packers	29	334	11.5	34	1

300-YARD PASSING GAMES (1): POSTSEASON

DATE	TEAM	NO.	YDS.	AVG.	LG	TD
01/06/19	EAGLES	26	303	11.7	45	1

							PA	SSING	5				ĺ	F	RUSHI	NG			
DATE	OPPONENT	P/S	ATT	CMP	YDS	PCT	Y/A	Y/C	TD	INT	LG	SK/YD	RATE	ATT	YDS	LG	TD	W/L	SCORE
09/13	at Lions	S	36	20	242	55.6	6.7	12.1	3	0	27t	1/28	104.2	3	26	20	0	W	27-23
09/20	Giants	S	28	18	190	64.3	6.8	10.6	2	2	28t	4/21	78.0	4	16	12	0	W	17-13
09/27	at Falcons	S	22	13	128	59.1	5.8	9.8	1	1	19	2/9	71.8	1	45	45	0	W	30-26
10/04	Colts						D	ID NOT	ΓPLA	Y (N	N-NC	IJURY)						L	11-19
10/08	Buccaneers						D	ID NOT	ΓPLA	Y (N	N-NC	IJURY)						W	20-19
10/18	at Panthers						D	ID NOT	ΓPLA	Y (N	N-NC	IJURY)						W	23-16
10/26	at Rams						D	ID NOT	ΓPLA	Y (N	N-NC	IJURY)						L	10-24
11/01	Saints	P	0	0	0	0.0	0.0	0.0	0	0	0	0/0	0.0	1	3	3	0	L	23-26+
11/08	at Titans							10	ANI V	CTIV	E LIS	Т						L	17-24
11/16	Vikings							10	N INA	CTIV	E LIS	Т						L	13-19
11/29	at Packers	S	46	26	242	56.5	5.3	9.3	3	2	20	3/13	74.7	3	10	11	0	L	25-41
12/06	Lions	S	34	26	267	76.5	7.9	10.3	1	0	21	2/18	108.3	3	6	3	0	L	30-34
12/13	Texans	S	33	24	267	72.7	8.1	11.1	3	0	35	3/26	126.7	4	23	9	0	W	36-7
12/20	at Vikings	S	21	15	202	71.4	9.6	13.5	1	1	35	1/4	97.7	8	34	8	0	W	33-27
12/27	at Jaguars	S	35	24	265	68.6	7.6	11.0	2	1	30	1/2	97.9	2	10	6t	1	W	41-17
01/03	Packers	S	42	33	252	78.6	6.0	7.6	0	1	53	1/4	81.7	4	22	13	0	L	16-35
2020 T	OTALS	10-9	297	199	2.055	67.0	6.9	10.3	16	8	53	18/125	93.5	33	195	45	1	8-8	

^{+ -} Overtime









Ht: 6-7 **DOB:** 5/5/91(29) Bears Season: 2 Acquired: WFA-19 (TEN) Wt: 305 College: Virginia NFL Season: 6

DEFENSIVE END

PRO CAREER:

Has played in 70 career games with 27 starts over six seasons with the Baltimore Ravens, Tennessee Titans and Chicago Bears

2020 SEASON (Bears):

- Played in 16 games with eight starts; received his first start of the season in Week 9 at the Titans, recording three tackles and one овн
- · Started in Week 10 vs. Minnesota, logging a career-high six tackles
- · Recorded four tackles and had his first sack of the season in Week 4 vs. the Colts
- · Also added a TFL in the Week 5 win over the Bucs
- · Recorded his second sack of the season in the Week 14 win over the Texans
- Credited with a half sack in the Week 15 win at Minnesota

- Appeared in five games as a reserve for the Tennessee Titans before being cut and signed by the Chicago Bears
- Appeared in eight games for the Bears, recording 16 tackles, one TFL and 2 passes defensed

· Started all 16 games for the first time in his career and recorded a career-high 27 tackles, two passes defensed and a half-sack for the league's No. 1 overall and No. 2 scoring defense

2017 SEASON (Ravens):

- Started three games and posted four tackles for a unit that led the league in both takeaways (34) and intercpetions (22)
- Missed the final 13 games after being placed on injured reserve with a foot injury

2016 SEASON (Ravens):

Appeared in all 16 games and produced 10 tackles, two passes defensed and a single-season career-high two sacks for a defense that
allowed the NFL's fifth-fewest rushing yards and ranked seventh overall

2015 SEASON (Ravens):

• Saw his first-career NFL action, playing in six games as a reserve and posting 11 tackles, a sack and a blocked field goal, for the NFL's eighth-ranked defense

2014 SEASON (Ravens):

· Spent his entire rookie season on injured reserve due to a knee injury suffered in training camp

- 03/23/2020: Signed by the Bears/UFA (one-year contract through 2020)
- 10/22/2019: Signed by the Bears
- 10/19/2019: Released by the Titans
- 04/26/2019: Signed by the Titans/UFA (one-year contract through 2019)
- 03/06/2018: Re-signed with Ravens (one-year contract through 2018)
 05/19/2014: Signed/draft choice with Ravens (four-year contract through 2017)

COLLEGE:

· Played in 36 games with 20 starts at Virginia, totaling 75 tackles, 16.5 TFL, 3.0 sacks, two FR, one FF and 11 passes defensed

PERSONAL:

- · Attended Lorne Park (Mississauga, Ontario) Secondary School, where he was a two-time Toronto Star All-Star
- · Also played basketball and junior hockey; played left wing on the best junior hockey team in North America

REGULAR SEASON COMPARISON: DEFENSIVE - NEW ORLEANS SAINTS

			T	ACKLES									MISC	
DATE OPP	W/L	GP/GS	TOT	SOLO	ASST	SACK	YDS.	INT	TFL	PD	QBH	TD	FF	FR
10/21/18 BLT vs. NO	L	S	2	2	0	0.0	0	0	0	0	0	0	0	0
11/1/20 CHI vs. NO	L	Р	2	1	1	0.0	0	0	0	0	0	0	0	0
TOTALS	0/2	2/1	4	3	1	0.0	0	0	0	0	0	0	0	0



			BRE	NTL	JRB.	AN'	S NFI	LREC	ULA	R SE/	ASON	DEF	ENSIV	E S	ΓΑΤ	ISTI	cs									
							TA	CKLE	s			IN	TERC	EPT	ION	s	0.	FU	МВ			ST			MI	SC
DATE	TEAM	GP	GS	TK	S	Α	TFL	YDS	SK	YDS	QBH	NO	YDS	LG	TD	PD	FF	FR	YDS	ΤK	S	Α	FF	FR	S	Α
2015	Ravens	6	0	11	6	5	1	3	1.0	3.0	1	0	0	0	0	0	0	0	0	0	0	0	0	0	0	0
2016	Ravens	16	0	10	7	3	3	10	2.0	9.0	2	0	0	0	0	2	0	0	0	0	0	0	0	0	0	0
2017	Ravens	3	3	4	3	1	1	1	0.0	0.0	0	0	0	0	0	1	0	0	0	0	0	0	0	0	0	0
2018	Ravens	16	16	27	17	10	2	5	0.5	3.5	1	0	0	0	0	2	0	0	0	0	0	0	0	0	0	0
2019	Titans	4	0	0	0	0	0	0	0.0	0.0	0	0	0	0	0	0	0	0	0	0	0	0	0	0	0	0
							Wen	t fron	n Ter	ness	ee to (Chica	ago.													
2019	Bears	9	0	16	10	6	1	1	0.0	0.0	1	0	0	0	0	2	0	0	0	0	0	0	0	0	0	0
2019	TOTAL	13	0	16	10	6	1	1	0.0	0.0	1	0	0	0	0	2	0	0	0	0	0	0	0	0	0	0
2020	Bears	16	8	35	17	18	2	6	2.5	7.0	4	0	0	0	0	1	0	0	0	0	0	0	0	0	0	0
NFL TO	OTALS	70	27	103	60	43	10	26	6.0	22.5	9	0	0	0	0	8	0	0	0	0	0	0	0	0	0	0

					TA	CKLE	S			INT	ERCE	PT	ON	s	0.	FUM	В	•	ST			MIS	c		
DATE	OPPONENT	P/S	TK	S	A SK	YDS	TFL '	YDS Q	ВН	NO Y	/DS	LG	TD	PD	FF	FR \	/DS	TK S	Α	FF I	FR	S	Α	W/L	SCORE
09/13	at Lions	Р	1	0	1 0.0	0.0	0	0	0	0	0	0	0	0	0	0	0	0 0	0	0	0	0	0	W	27-23
09/20	Giants	Р	2	1	1 0.0	0.0	0	0	0	0	0	0	0	0	0	0	0	0 0	0	0	0	0	0	W	17-13
09/27	at Falcons	Р	2	1	1 0.0	0.0	0	0	0	0	0	0	0	1	0	0	0	0 0	0	0	0	0	0	W	30-26
10/04	Colts	Р	4	2	2 1.0	4.0	1	4	1	0	0	0	0	0	0	0	0	0 0	0	0	0	0	0	L	11-19
10/08	Buccaneers	Р	1	1	0.0	0.0	1	2	0	0	0	0	0	0	0	0	0	0 0	0	0	0	0	0	W	20-19
10/18	at Panthers	Р	2	0	2 0.0	0.0	0	0	0	0	0	0	0	0	0	0	0	0 0	0	0	0	0	0	W	23-16
10/26	at Rams	Р	0	0	0.0	0.0	0	0	0	0	0	0	0	0	0	0	0	0 0	0	0	0	0	0	L	10-24
11/01	Saints	Р	2	1	1 0.0	0.0	0	0	0	0	0	0	0	0	0	0	0	0 0	0	0	0	0	0	L	23-26+
11/08	at Titans	S	4	2	2 0.0	0.0	0	0	1	0	0	0	0	0	0	0	0	0 0	0	0	0	0	0	L	17-24
11/16	Vikings	S	6	3	3 0.0	0.0	0	0	0	0	0	0	0	0	0	0	0	0 0	0	0	0	0	0	L	13-19
11/29	at Packers	S	3	2	1 0.0	0.0	0	0	0	0	0	0	0	0	0	0	0	0 0	0	0	0	0	0	L	25-41
12/06	Lions	S	3	1	2 0.0	0.0	0	0	0	0	0	0	0	0	0	0	0	0 0	0	0	0	0	0	L	30-34
12/13	Texans	S	2	2	0 1.0	0.0	0	0	1	0	0	0	0	0	0	0	0	0 0	0	0	0	0	0	W	36-7
12/20	at Vikings	S	3	1	2 0.5	3.0	0	0	1	0	0	0	0	0	0	0	0	0 0	0	0	0	0	0	W	33-27
12/27	at Jaguars	S	0	0	0.0	0.0	0	0	0	0	0	0	0	0	0	0	0	0 0	0	0	0	0	0	W	41-17
01/03	Packers	S	0	0	0.0	0.0	0	0	0	0	0	0	0	0	0	0	0	0 0	0	0	0	0	0	L	16-35
2020 T	OTALS	16-8	35	17	18 2.5	7.0	2	6	4	0	0	0	0	1	0	0	0	0 0	0	0	0	0	0	8-8	

+ - Overtime



VAUGHTERS



LINEBACKER

Ht: 6-2 DOB: 6/27/93 (27) Bears Season: 2 Acquired: FA-19 Wt: 255 College: Stanford NFL Season: 2

PRO CAREER:

. In his second full NFL season in 2020

0020 SEASON (Rears)

- Played in all but two games this season (Weeks 13-14) as a reserve along the defensive front and on special teams
- Had 1.0 sack for minus-6 yards in the Week 5 win over Tampa Bay and then had another half sack in Week 6 at Carolina

2019 SEASON (Bears):

Appeared in three games for the Bears on special teams, logging three tackles

KEY TRANSACTIONS:

- 03/14/2018: Re-signed/UFA with Bears (one-year contract through 2020)
- 09/01-12/30/2019: Spent majority of season on Bears practice squad, called up to active roster four times
- 02/06/2019: Signed by the Bears; released (8/31/19)
- 08/15/2016: Signed by the Chargers; released (9/3/16)
- 01/21/2016: Signed by the Patriots; released (5/2/16)
- 09/08/2015: Signed to the Packers practice squad; released (9/30/15)
- 05/08/2015: Signed by the Packers

COLLEGE:

• Appeared in 55 games at Stanford, totaling 139 tackles, 12.5 sacks, 3 forced fumbles and 3 fumble recoveries.

PERSONAL:

- Played at Tucker High School in Stone Mountain, Ga.
- Ranked nation's fourth-best inside linebacker and 54th overall recruit by Rivals; ranked 44th on ESPN's Top 150

REGULAR SEASON COMPARISON: DEFENSIVE - NEW ORLEANS SAINTS

			1	TACKLES								I	MISC	
DATE OPP	W/L	GP/GS	TOT	SOLO	ASST	SACK	YDS.	INT	TFL	PD	QBH	TD	FF	FR
11/1/20 CHI vs. NO	L	Р	1	0	1	0.0	0	0	0	0	0	0	0	0
TOTALS	0/1	1/0	1	п	1	0.0	n	п	п	n	О	n	n	

2020 GAME-BY-GAME REGULAR SEASON STATISTICS (BEARS)

				1	ACKL	ES		INT	ERC	PT	ONS	5	0.	FUM	В		ST			MIS	c		
DATE	OPPONENT	P/S	TK	S A SK	YDS	TFL \	YDS QBH	NO	YDS	LG '	TD I	PD	FF	FR ۱	/DS	TK S	Α	FF I	FR	S	Α	W/L	SCORE
09/13	at Lions	Р	2	2 0 0.0	0.0	1	2 0	0	0	0	0	0	0	0	0	0 0	0	0	0	0	0	W	27-23
09/20	Giants	Р	1	1 0 0.0	0.0	0	0 0	0	0	0	0	0	0	0	0	1 1	0	0	0	0	0	W	17-13
09/27	at Falcons	Р	2	1 1 0.0	0.0	0	0 0	0	0	0	0	0	0	0	0	0 0	0	0	0	0	0	W	30-26
10/04	Colts	Р	2	2 0 0.0	0.0	0	0 0	0	0	0	0	0	0	0	0	0 0	0	0	0	0	0	L	11-19
10/08	Buccaneers	Р	1	1 0 1.0	6.0	1	6 1	0	0	0	0	0	0	0	0	1 1	0	0	0	0	0	W	20-19
10/18	at Panthers	Р	3	2 1 0.5	4.5	0	0 1	0	0	0	0	0	0	0	0	0 0	0	0	0	0	0	W	23-16
10/26	at Rams	Р	2	2 0 0.0	0.0	0	0 0	0	0	0	0	0	0	0	0	0 0	0	0	0	0	0	L	10-24
11/01	Saints	Р	1	0 1 0.0	0.0	0	0 0	0	0	0	0	0	0	0	0	0 0	0	0	0	0	0	L	23-26+
11/08	at Titans	Р	1	0 1 0.0	0.0	0	0 0	0	0	0	0	0	0	0	0	0 0	0	0	0	0	0	L	17-24
11/16	Vikings	Р	2	0 2 0.0	0.0	0	0 0	0	0	0	0	0	0	0	0	0 0	0	0	0	0	0	L	13-19
11/29	at Packers	Р	0	0.0 0.0	0.0	0	0 0	0	0	0	0	0	0	0	0	0 0	0	0	0	0	0	L	25-41
12/06	Lions								INA	ZTIν	Æ											L	30-34
12/13	Texans							ON	INAC	TIV	E LIS	SΤ										W	36-7
12/20	at Vikings	Р	1	1 0 0.0	0.0	0	0 0	0	0	0	0	0	0	0	0	0 0	0	0	0	0	0	W	33-27
12/27	at Jaguars	Р	1	0 1 0.0	0.0	0	0 0	0	0	0	0	0	0	0	0	1 1	0	0	0	0	0	W	41-17
01/03	Packers	Р	0	0.0 0.0	0.0	0	0 0	0	0	0	0	0	0	0	0	0 0	0	0	0	0	0	L	16-35
2020 T	OTALS	14-0	19	12 7 1.5	10.5	2	8 2	0	0	0	0	0	0	0	0	3 3	0	0	0	0	0	8-8	

+ - Overtime







Ht: 5-11 **DOB:** 12/11/97 (23) Bears Season: R Acquired: D5b-20 Wt: 183 College: Georgia Southern NFL Season: R

DEFENSIVE BACK

PRO CAREER:

- · Rookie defensive back in his first year in the NFL
- Selected in the fifth round of the 2020 NFL Draft (163rd overall) by the Bears

- · Played in every game primarily on special teams; started his first game in Week 16 at Jacksonville
- Recorded his first special teams tackle in Week 4 vs. the Colts
- · Saw his first significant action on defense in the Week 14 win over the Texans, recording two tackles
- · Recorded a career-high five tackles in the Week 15 win at Minnesota with the Bears short-handed in the secondary due to injuries

• 04/25/2020: Drafted by the Bears (four-year contract through 2023)

COLLEGE:

- Two-time first-team All-Sun Belt Conference selection in 2018 and 2019
 Played in 39 career games, including 36 over his final three seasons, totaling nine INTs, nine TFL and 25 PBUs
 Tallied 27 tackles, including three for loss, to go along with two interceptions and six pass break ups in 2019
 Named a second-team All-American and the Sun Belt Player of the Year by Pro Football Focus

- Led the team with four interceptions and logged a team-high 11 pass breakups
 Played in all 12 games in 2017, starting the final five games; had 21 tackles, including 1.5 for loss and a sack on the season
- Logged three interceptions and seven pass break-ups
- Played in 12 games as a true freshman in 2016

PERSONAL:

- Played at North Clayton High for Coach James Soza
 Named the Defensive MVP at the Cam Newton 7v7 Camp
- Led the team with 892 all-purpose yards and three interceptions as a junior; had 22 tackles, three interceptions, six pass breakups and two fumble recoveries that year as well
- Sport Management major at Georgia Southern

		к	IND	LE'	VIL	DO	R'S N	IFL RI	EGUL	AR S	EASO!	N DE	FENS	IVE	STA	TIS.	TICS	;								
							TA	ACKLE	S			IN	TERC	EPT	ION	S	0	. FU	МВ			ST			МІ	SC
DATE	TEAM	GP	GS .	ГΚ	S	Α	TFL	YDS	SK	YDS	QВН	NO	YDS	LG	TD	PD	FF	FR	YDS	TK	S	Α	FF	FR	S	Α
2020	Bears	16	1	15	12	3	0	0	0.0	0.0	0	0	0	0	0	1	0	0	0	2	1	1	0	0	0	0
NFL TO	TALS	16	1	15	12	3	0	0	0.0	0.0	0	0	0	0	0	1	0	0	0	2	1	1	0	0	0	0

SINGLE-GAME HIGHS: DEFENSIVE

Total Tackles 6 at Jacksonville Jaguars, Dec 27, 2020 Special Teams Tackles 1 at Los Angeles Rams, Oct 26, 2020 Passes Defensed 1 vs. Green Bay Packers, Ian 03, 2021 1 more at 1






					TAC	KLES	;			INT	ERCE	PT	ION	s	0.	FUM	1B		S	Т		MI	SC		
DATE	OPPONENT	P/S	TK	SAS	(YI	DS TI	FL Y	DS QBI	Н	NO Y	/DS	LG	TD I	PD	FF	FR \	YDS	ΤK	S A	FF	FR	S	Α	W/L	SCORE
09/13	at Lions	Р	0	0 0 0.) (0.0	0	0 (0	0	0	0	0	0	0	0	0	0	0 0) (С	0	0	W	27-23
09/20	Giants	Р	0	0 0 0.	0 0	0.0	0	0 (0	0	0	0	0	0	0	0	0	0	0 0	0	C	0	0	W	17-13
09/27	at Falcons	Р	0	0 0 0.	0 0	0.0	0	0 (0	0	0	0	0	0	0	0	0	0	0 0	0	С	0	0	W	30-26
10/04	Colts	Р	0	0 0 0.	0 0	0.0	0	0 (0	0	0	0	0	0	0	0	0	1	1 0	0	0	0	0	L	11-19
10/08	Buccaneers	Р	0	0 0 0.	0 0	0.0	0	0 (0	0	0	0	0	0	0	0	0	0	0 0	0	С	0	0	W	20-19
10/18	at Panthers	Р	0	0 0 0.	0 0	0.0	0	0 (0	0	0	0	0	o	0	0	0	0	0 0	0	С	0	0	W	23-16
10/26	at Rams	Р	0	0 0 0.	0 0	0.0	0	0 (0	0	0	0	0	0	0	0	0	1	0 1	1 0	0	0	0	L	10-24
11/01	Saints	Р	0	0 0 0.	0 0	0.0	0	0 (0	0	0	0	0	0	0	0	0	0	0 0	0	С	0	0	L	23-26+
11/08	at Titans	Р	0	0 0 0.	0 0	0.0	0	0 (0	0	0	0	0	o	0	0	0	0	0 0	0	С	0	0	L	17-24
11/16	Vikings	Р	0	0 0 0.	0 0	0.0	0	0 (0	0	0	0	0	0	0	0	0	0	0 0	0	0	0	0	L	13-19
11/29	at Packers	Р	0	0 0 0.	0 0	0.0	0	0 (0	0	0	0	0	o	0	0	0	0	0 0	0	С	0	0	L	25-41
12/06	Lions	Р	0	0 0 0.	0 0	0.0	0	0 (0	0	0	0	0	0	0	0	0	0	0 0	0	0	0	0	L	30-34
12/13	Texans	Р	2	2 0 0.	0 0	0.0	0	0 (0	0	0	0	0	0	0	0	0	0	0 0	0	С	0	0	W	36-7
12/20	at Vikings	Р	5	4 1 0.	0 0	0.0	0	0 (0	0	0	0	0	o	0	0	0	0	0 0	0	С	0	0	W	33-27
12/27	at Jaguars	S	6	4 2 0.	0 0	0.0	0	0 (0	0	0	0	0	0	0	0	0	0	0 0	0	0	0	0	W	41-17
01/03	Packers	Р	2	2 0 0.) (0.0	0	0 (О	0	0	0	0	1	0	0	0	0	0 0	0	0	0	0	L	16-35
2020 T	OTALS	16-1	15	12 3 0.	0 0	0.0	0	0 (0	0	0	0	0	1	0	0	0	2	1 1	1 0	0	0	0	8-8	

^{+ -} Overtime









Ht: 6-3 **DOB:** 7/11/92 (28) Bears Season: 5 Acquired: D2-16

Wt: 313 College: Kansas State NFL Season: 5

Q

OFFENSIVE LINEMAN

PRO CAREER:

- . In his fifth NFL season in 2020, starting 78 games (60 at C, 16 at LG, 2 at RG) for the Bears
- Had a streak of 71 consecutive games with a start snapped in Week 8 vs. NO
- Paved the way for rookie Jordan Howard to 1,313 rushing yards (2nd in NFL) and also help Howard become the first Chicago Bear to rush for 1,000+ yards in his first two seasons as a Bear

- 2018: Pro Bowl selection
- 2016: PFWA All-Rookie Team

2020 SEASON (Bears)

- Played and started in 14 of 16 games; had started every game at center before an injury in Week 7; inactive for Weeks 8 6 9 with calf
 injury; returned Week 10 vs. MIN
- Helped the Bears rush for 149 yards in the Week 1 win at Detroit, 135 in Week 2 vs. NYG and 130 in Week 3 vs. ATL
 Helped pave the way for David Montgomery to rush for 103 yards in Week 12 at Green Bay
- Helped the Bears rush for 140 vs. the Lions in Week 13, including three rushing scores, and 169 vards on the ground in the Week 14 win over the Texans
- · Helped pave the way for the Bears to rush for a season-high 199 yards and two rushing scores in the Week 15 win at Minnesota

2019 SEASON (Bears):

· Started 16 games, the first eight at left guard before finishing the season at center for the final eight

2018 SEASON (Bears):

- Named to his first Pro Bowl
- Started 16 games at center; part of an offensive line that allowed just 33 sacks, tied for the third fewest in the NFC
- Started Wild Card playoff game vs. PHI (1/6/19)

2017 SEASON (Bears):

- Started 16 games; played three different positions on the offensive line: 12 at C, 2 at LG, 2 at RG
- Help Jordan Howard become the first Chicago Bear to rush for 1,000+ yards in his first two seasons as a Bear

2016 SEASON (Bears):

- Started all 16 games as a rookie for the Chicago Bears paved the way for rookie Jordan Howard to 1,313 rushing yards (2nd in NFL)
- Helped the Bears to the third most passing yards (gross and net) in franchise history

- 09/01/2019: Re-signed with the Bears (five-year extension through 2024)
- 05/09/2016: Signed/draft choice with the Bears (four-year contract through 2019)

COLLEGE:

- Team captain and four-time all-Big 12 honoree (2012-15) who started 51-of-52 career games
 Helped the Wildcats compile a 34-18 record en route to a Big 12 Championship (2012) and four bowl berths (2012-15) Started all 13 games at left tackle in 2015, earning first-team all-Big 12 honors, the first first-team honor of his career
- Helped K-State rank second nationally in red zone offense (94.5-percent) and 18th in passing yards per completion (14.12)
- Posted 13 starts in 13 games in 2013, earning second team all-Big 12 honors from the league's coaches and Phil Steele

PERSONAL:

- Four-year letter winner at Abilene High School in Abilene. Kansas: named to the All-Kansas Top-11 Team by the Kansas Football
- Coaches Association (KFBCA) and Varsity Kansas Also earned All-Kansas 4A honors from the KFBCA and Varsity Kansas
- Had 140 pancake blocks and recorded 81 total tackles (41 solo, 40 assisted) with 15 sacks during his senior season


			(CODY WHITEHAIR'S NFL REGULAR SEASON STATISTICS
DATE	TEAM	GP	GS	
2016	Bears	16	16	
2017	Bears	16	16	
2018	Bears	16	16	
2019	Bears	16	16	
2020	Bears	14	14	
NFL TO	OTALS	78	78	



				CODY WHITEHAIR'S NFL POSTSEASON STATISTICS
DATE	TEAM	GP	GS	
2018	Bears	1	1	
NFL TO	DTALS	1	1	

DATE	OPPONENT	P/S		W/L	SCORE
09/13	at Lions	S		W	27-23
09/20	Giants	S		W	17-13
09/27	at Falcons	S		W	30-26
10/04	Colts	S		L	11-19
10/08	Buccaneers	S		W	20-19
10/18	at Panthers	S		W	23-16
10/26	at Rams	S		L	10-24
11/01	Saints		ON INACTIVE LIST	L	23-26+
11/08	at Titans		RESERVE/COVID-19	L	17-24
11/16	Vikings	S		L	13-19
11/29	at Packers	S		L	25-41
12/06	Lions	S		L	30-34
12/13	Texans	S		W	36-7
12/20	at Vikings	S		W	33-27
12/27	at Jaguars	S		W	41-17
01/03	Packers	S		L	16-35
2020 T	OTALS	14-14		8-8	

^{+ -} Overtime







Ht: 6-4 DOB: 9/11/94 (26) Bears Season: 3 Acquired: D7-18 Wt: 219 College: Georgia NFL Season: 3

WIDE RECEIVER

PRO CAREER:

- Completed his second season in 2019 after being drafted in the 7th round (224th overall) in the 2018 draft
- · Has appeared in 33 games (seven starts), catching 28 passes for 266 yards (9.5 avg) and two touchdowns

2020 SEASON (Rears)

- Played in 13 games with one start (Week 1 at the Lions); caught 6 passes for 48 yards and a touchdown
- Caught a 1-yard touchdown pass in the fourth quarter to bring the Bears within one score during the come-from-behind win in Detroit
 in Week 1
- · Caught two passes for 17 yards in the Week 2 win over the Giants
- Caught one pass for 13 yards in Week 13 vs. Detroit

2019 SEASON (Bears)

- . Appeared in 16 games (six starts), catching 18 passes for 186 yards (10.3 avg) and one touchdown
- . Logged a career-high five catches for 56 yards in the Thanksgiving Day win at the Lions

2018 SEASON (Bears):

Appeared in four games as a reserve, catching four passes for 32 yards (8.0 avg)

TRANSACTIONS

• 05/10/2018: Signed/draft choice with Bears (four-year contract through 2021)

COLLEGE:

- . Appeared in 27 games (17 starts) at Georgia in two seasons, recording 62 receptions for 910 yards (14.7 avg) and 8 touchdowns
- Was the leading receiver on a Bulldog team that won the SEC Championship and appeared in the 2017 National Championship

PERSONAL:

- . Spent one season playing at Hinds (Miss.) Community College prior to playing at Georgia, catching 47 passes for 779 yards and 9 TDs
- Also spent a season at Belhaven University, catching 7 passes for 55 yards in 6 games
- . Played at Ed White High School in Miami, Fla., lettering in basketball and football

REGULAR SEASON COMPARISON: RECEIVING - NEW ORLEANS SAINTS

DATE OPP	W/L	GP/GS	REC	YDS.	AVG.	TD	LG	TGTS	YAC
10/20/19 CHI vs. NO	L	Р	1	6	6.0	1	6t	1	0
11/1/20 CHI vs. NO	L	Р	1	9	9.0	0	9	1	2
TOTALS	0/2	2/0	2	15	7.5	1	9	2	2

		J <i>F</i>	AVON W	/IMS' NFL I	REGULAR	SEASON R	USHING/	RECEIVI	ING STATI	STICS			
					REC	EIVING				RU!	SHING		
DATE	TEAM	GP	GS	NO.	YDS.	AVG.	LG	TD	NO.	YDS.	AVG.	LG	TD
2018	Bears	4	0	4	32	8.0	16	0	0	0	0.0	0	0
2019	Bears	16	6	18	186	10.3	37	1	0	0	0.0	0	0
2020	Bears	13	1	6	48	8.0	13	1	1	2	2.0	2	0
NFL TO	DTALS	33	7	28	266	9.5	37	2	1	2	2.0	2	0

SINGLE-GAME HIGHS: RUSHING/RECEIVING

Rush Attempts 1vs. Houston Texans, Dec 13, 2020
Rushing Yards 2vs. Houston Texans, Dec 13, 2020
Longest Runs 2vs. Houston Texans, Dec 13, 2020
Receptions 5 at Detroit Lions, Nov 28, 2019
Receiving Yards 56 at Detroit Lions, Nov 28, 2019
...1 more at 56.

Longest Receptions 37 vs. Minnesota Vikings, Sep 29, 2019

Receiving TDs 1 at Detroit Lions, Sep 13, 2020 ...1 more at 1.

All-purpose yards 56 at Detroit Lions, Nov 28, 2019 ...1 more at 56.

Special Teams Tackles Miscellaneous Tackles Most TDs

1 vs. Tampa Bay Buccaneers, Oct 08, 2020 1 at Oakland Raiders, Oct 06, 2019 1 at Detroit Lions. Sep 13, 2020

...1 more at 1.



2020 GAME-BY-GAME REGULAR SEASON STATISTICS (BEARS)

				REC	EIVING				RUS	SHING				
DATE	OPPONENT	P/S	NO.	YDS.	AVG.	LG	TD	NO.	YDS.	AVG.	LG	TD	W/L	SCORE
09/13	at Lions	S	1	1	1.0	1t	1	0	0	0.0	0	0	W	27-23
09/20	Giants	P	2	17	8.5	12	o	0	0	0.0	0	0	W	17-13
09/27	at Falcons	Р	0	0	0.0	0	О	0	0	0.0	0	0	W	30-26
10/04	Colts	P	0	0	0.0	0	o	0	0	0.0	0	0	L	11-19
10/08	Buccaneers	Р	0	0	0.0	0	О	0	0	0.0	0	0	W	20-19
10/18	at Panthers	Р	0	0	0.0	0	o	0	0	0.0	0	О	W	23-16
10/26	at Rams	Р	1	8	8.0	8	О	0	0	0.0	0	0	L	10-24
11/01	Saints	Р	1	9	9.0	9	О	0	0	0.0	0	0	L	23-26+
11/08	at Titans					RESER	VE/LEA	GUE SUSI	٥.				L	17-24
11/16	Vikings					RESER	VE/LEA	GUE SUSI	٥.				L	13-19
11/29	at Packers						INACTI	IVE					L	25-41
12/06	Lions	Р	1	13	13.0	13	o	0	0	0.0	0	0	L	30-34
12/13	Texans	Р	0	0	0.0	0	О	1	2	2.0	2	0	W	36-7
12/20	at Vikings	Р	0	0	0.0	0	О	0	0	0.0	0	0	W	33-27
12/27	at Jaguars	Р	0	0	0.0	0	О	0	0	0.0	0	0	W	41-17
01/03	Packers	Р	0	0	0.0	0	o	0	0	0.0	0	О	L	16-35
2020 T	OTALS	13-1	6	48	8.0	13	1	1	2	2.0	2	0	8-8	

^{+ -} Overtime









LINEBACKER

Ht: 6-1 **DOB:** 7/1/96 (24) Bears Season: 3 **Acquired: UDFA-18** Wt: 227 College: Maryland NFL Season: 3

PRO CAREER:

- Has appeared in 24 career games as a reserve and on special teams
 Spent the 2018 season on Chicago's practice squad

- · Played in 15 games as a reserve; had 14 tackles on the season, seven on special teams and seven on defense
- · Saw extensive time in Week 17 against the Packers, recording a career-high four tackles
- . Recorded one STT in the Week 1 win in Detroit; inactive for Week 2
- · Had three special teams tackles in Week 4 vs. the Colts
- · Recorded one STT and also a fumble recovery on special teams in the Week 14 win over the Texans

Appeared in nine games as a reserve; has recorded five tackles on special teams; inactive for Weeks 1-3 and 7-10

2018 SEASON (Bears):

Spent 2018 season on Bears practice squad

TRANSACTIONS:

- 01/08/2019: Signed with Bears
- 09/02/2018: Signed to Bears practice squad
- 09/01/2018: Cut by Bears
- 06/07/2018: Signed with Bears (UDFA)

- 2017: Appeared in 10 games (9 starts) Had a career-best season, posting 62 tackles, 4.5 tackles for loss, four pass breakups and two interceptions
- · 2016: Appeared in 10 games (5 starts)
- · 2015: Appeared in the final six games, primarily on special teams
- . 2014: Appeared in the final eight games of the season, primarily on special teams

- · Played at the McDonogh School in Baltimore, Maryland where he played cornerback and wide receiver
- Helped the Eagles complete an 11-0 season in 2013 culminating in the school's first MIAA A outright titlehad 35 tackles and four interceptions at safety
- Totaled 35 catches for 800 yards and 10 touchdowns as a wide receiver
- A Maryland Consensus All-State selection and a first team Maryland Private School All-State honoree · Named a Baltimore Sun first team All-Metro selection on defense
- Named to Team Maryland for the 2014 Big 33 Football Classic

			jos	ΗV	VO	OD	S' NF	L RE	GUL/	AR SE	ASON	DEF	ENSI	/E S	TAT	ISTI	cs									
							T/	ACKL	ES			IN	TERC	EPT	ION	s	0.	. FUI	ΜВ			ST			MIS	5C
DATE	TEAM	GP	GS .	ΤK	S	Α	TFL	YDS	SK	YDS	QВН	NO	YDS	LG	TD	PD	FF	FR	YDS	TK	S	Α	FF	FR	S	Α
2018	Bears	0	0	0	0	0	0	0	0.0	0.0	0	0	0	0	0	0	0	0	0	0	0	0	0	0	0	0
2019	Bears	9	0	0	0	0	0	0	0.0	0.0	0	0	0	0	0	0	0	0	0	5	3	2	0	0	0	0
2020	Bears	15	0	7	5	2	0	0	0.0	0.0	0	0	0	0	0	0	0	0	0	7	5	2	0	1	0	0
NFL TO	OTALS	24	0	7	5	2	0	0	0.0	0.0	0	0	0	0	0	0	0	0	0	12	8	4	0	1	0	0



2020 GAME-BY-GAME REGULAR SEASON STATISTICS (BEARS)

			- 2	2020 GA	ME-B	Y-GA	ME RE	:60	LAR	SEAS	ON	STA	ATIS	TIC	S (BI	EARS	5)							
				T.	ACKLI	ES			INT	ERCE	PT	ION:	5	0.	FUM	В		ST	•		MIS	c		
DATE	OPPONENT	P/S	TK S	A SK	YDS '	TFL Y	'DS Q	вн	NO Y	/DS	LG	TD I	PD	FF	FR \	/DS	TK :	5 A	FF	FR	S	Α	W/L	SCORE
09/13	at Lions	Р	0 0	0.0	0.0	0	0	0	0	0	0	0	0	0	0	0	1	ງ 1	0	0	0	0	W	27-23
09/20	Giants								ON	INAC	TIV	E LI	ST										W	17-13
09/27	at Falcons	Р	0 0	0.0	0.0	0	0	0	0	0	0	0	0	0	0	0	0	0 0	0	0	0	0	W	30-26
10/04	Colts	Р	0 0	0.0	0.0	0	0	0	0	0	0	0	0	0	0	0	3	3 0	0	0	0	0	L	11-19
10/08	Buccaneers	Р	0 0	0.0	0.0	0	0	o	0	0	0	0	0	0	0	0	0	0 0	0	0	0	0	W	20-19
10/18	at Panthers	Р	0 0	0.0	0.0	0	0	o	0	0	0	0	0	0	0	0	0	0 0	0	0	0	0	W	23-16
10/26	at Rams	Р	0 0	0.0	0.0	0	0	0	0	0	0	0	0	0	0	0	0	0 0	0	0	0	0	L	10-24
11/01	Saints	Р	0 0	0.0	0.0	0	0	o	0	0	0	0	0	0	0	0	1	1 0	0	0	0	0	L	23-26+
11/08	at Titans	Р	0 0	0.0	0.0	0	0	0	0	0	0	0	0	0	0	0	0	0 0	0	0	0	0	L	17-24
11/16	Vikings	Р	0 0	0.0	0.0	0	0	o	0	0	0	0	0	0	0	0	0	0 0	0	0	0	0	L	13-19
11/29	at Packers	Р	0 0	0.0	0.0	0	0	o	0	0	0	0	0	0	0	0	0	0 0	0	0	0	0	L	25-41
12/06	Lions	Р	0 0	0.0	0.0	0	0	0	0	0	0	0	0	0	0	0	0	0 0	0	0	0	0	L	30-34
12/13	Texans	Р	1 1	0.0	0.0	0	0	o	0	0	0	0	0	0	0	0	1	1 0	0	1	0	0	W	36-7
12/20	at Vikings	Р	10	1 0.0	0.0	0	0	О	0	0	0	0	0	0	0	0	0	0 0	0	0	0	0	W	33-27
12/27	at Jaguars	Р	1 0	1 0.0	0.0	0	0	О	0	0	0	0	0	0	0	0	1	1 (0	0	0	0	W	41-17
01/03	Packers	Р	4 4	0.0	0.0	0	0	0	0	0	0	0	0	0	0	0	0	0 0	0	0	0	0	L	16-35
2020 T	OTALS	15-0	7 5	2 0.0	0.0	0	0	0	0	0	0	0	0	0	0	0	7	5 2	0	1	0	0	8-8	

^{+ -} Overtime



CHICAGO BEARS / REGULAR SEASON WEEK 17 / THROUGH SUNDAY, JANUARY 3, 2021

WON 8, LOST 8				
09/13	W	27-23	at Detroit	
09/20	W	17-13	N.Y. Giants	
09/27	W	30-26	at Atlanta	
10/04	L	11-19	Indianapolis	
10/08	W	20-19	Tampa Bay	
10/18	W	23-16	at Carolina	5,240
10/26	L	10-24	at L.A. Rams	
11/01	L	23-26 (OT)	New Orleans	
11/08	L	17-24	at Tennessee	13,871
11/16	L	13-19	Minnesota	
11/29	L	25-41	at Green Bay	
12/06	L	30-34	Detroit	
12/13	W	36-7	Houston	
12/20	W	33-27	at Minnesota	
12/27	W	41-17	at Jacksonville	17,445
01/03	L	16-35	Green Bay	
		2020 754	AL CTATICTICS	

2020 TEAM STATISTICS		
	CHI	OPP.
FIRST DOWNS	335	331
Rushing	93	104
Passing	218	190
Penalty	24	37
Third Down-Made/Att	71/205	80/210
Third Down Efficiency	34.6%	38.1%
Fourth Down-Made/Att	17/28	13/22
Fourth Down Efficiency	60.7%	59.1%
TOTAL NET YARDS	5,302	5,519
Avg. Per Game	331.4	344.9
Total Plays	1,043	1,020
Avg. Per Play	5.1	5.4
NET YARDS RUSHING	1,647	1,814
Avg. Per Game	102.9	113.4
Total Rushes	393	438
Avg. Per Rush	4.2	4.1
NET YARDS PASSING	3,655	3,705
Avg. Per Game	228.4	231.6
Sacked/Yards Lost	36/270	35/234
Gross Yards	3,925	3,939
Attempts/Completions	614/402	547/350
Pct. of Completion	65.5%	64.0%
Had Intercepted	16	10
PUNTS/AVERAGE	64/45.7	63/45.5
Net Punting Average	39.5	40.6
PUNT RETURN/AVG.	25/7.6	25/11.8
KICKOFF RETURN/AVG.	47/24.4	41/20.2
INTERCEPTION RETURN/AVG.	10/8.1	16/7.4
PENALTIES/YARDS	88/777	95/861
FUMBLES/BALL LOST	20/6	16/8
TOUCHDOWNS	40	41
Rushing	12	11
Passing	26	28
Returns	2	2
EXTRA POINTS/ATTEMPTS	36/37	37/40
TWO POINT CONVERSION/ATT.	2/3	0/1
FIELD GOALS/ATTEMPTS	30/32	29/35
AVG. TIME OF POSSESSION	30:13	29:47

SCORE BY PERIODS		Q1		Q2	QЗ	Q4		ОТ	PTS
TEAM		72	1	22	48	130		0	372
OPPONENTS		71	1	115	93	88		3	370
SCORING	TD	RU	PA	RT	K-PAT	FG	2PT	S	PTS
C. Santos	0	0	0	0	36/37	30/32	0	0	126
D. Montgomery	10	8	2	0	0/0	0/0	1	0	62
J. Graham	8	0	8	0	0/0	0/0	0	0	48
A. Robinson II	6	0	6	0	0/0	0/0	0	0	36
D. Mooney	4	0	4	0	0/0	0/0	1	0	26
C. Kmet	2	0	2	0	0/0	0/0	0	0	12
A. Miller	2	0	2	0	0/0	0/0	0	0	12
C. Patterson	2	1	0	1	0/0	0/0	0	0	12
N. Foles	1	1	0	0	0/0	0/0	0	0	6
E. Jackson	1	0	0	1	0/0	0/0	0	0	6
R. Nall	1	0	1	0	0/0	0/0	0	0	6
A. Pierce	1	1	0	0	0/0	0/0	0	0	6
M. Trubisky	1	1	0	0	0/0	0/0	0	0	6
J. Wims	1	0	1	0	0/0	0/0	0	0	6
K. Mack	0	0	0	0	0/0	0/0	0	1	2
TEAM	40	12	26	2	36/37	30/32	2	1	372
OPPONENTS	41	11	28	2	37/40	29/35	0	0	370

RUSHING	NO.	YDS	AVG	LONG	TD
D. Montgomery	247	1,070	4.3	80t	8
C. Patterson	64	232	3.6	13	1
M. Trubisky	33	195	5.9	45	1
T. Cohen	14	74	5.3	17	Ö
A. Pierce	6	34	5.7	23	1
D. Mooney	4	20	5.0	16	Ö
A. Miller	2	12	6.0	9	Ö
B. Mingo	1	11	11.0	11	0
J. Wims	1	2	2.0	2	Ö
N. Foles	16	1	0.1	7	1
R. Nall	3	0	0.0	0	Ö
A. Robinson II	1	-1	-1.0	-1	Ö
C. Kmet	1	-3	-3.0	-3	0
TEAM	393	1,647	4.2	80t	12
OPPONENTS	438	1,814	4.1	37	11
RECEIVING	TAP	NΩ	VNS	AVG ION	IG TD

RECEIVING	TAR	NO.	YDS	AVG	LONG	TD
A. Robinson II	151	102	1,250	12.3	42	6
D. Mooney	98	61	631	10.3	53	4
A. Miller	76	49	485	9.9	34	2
J. Graham	76	50	456	9.1	30	8
D. Montgomery	68	54	438	8.1	28t	2
C. Kmet	44	28	243	8.7	38	2
C. Patterson	25	21	132	6.3	25	0
R. Nall	9	8	67	8.4	18	1
J. Wims	12	6	48	8.0	13	1
D. Harris	14	7	45	6.4	9	0
T. Cohen	9	6	41	6.8	20	0
T. Ginn Jr.	6	3	40	13.3	29	Ö
R. Ridley	4	4	39	9.8	18	0
L. Miller	2	2	6	3.0	7	Ö
B. Massie	1	1	4	4.0	4	Ö
J. Holtz	1	0	0	0.0	0	Ö
TEAM	596	402	3,925	9.8	53	26
OPPONENTS	523	350	3,939	11.3	72t	28
INTERCEPTIONS	NO.	YDS	AVC		LONG	TD
R. Smith	2	16	8.0		11	0
T. Gipson Sr.	2	10	5.0		9	0
K. Mack	1	33	33.0		33	0
D. Bush	1	10	10.0	1	10	0
B. Nichols	1	7	7.0		7	0
K. Fuller	1	5	5.0		5	0
S. McManis	1	0	0.0		0	0
D. Houston- Carson	1	0	0.0		0	0

INTERCEPTIONS	NO.	YDS	AVG	LONG	TD
R. Smith	2	16	8.0	11	0
T. Gipson Sr.	2	10	5.0	9	0
K. Mack	1	33	33.0	33	0
D. Bush	1	10	10.0	10	0
B. Nichols	1	7	7.0	7	0
K. Fuller	1	5	5.0	5	0
S. McManis	1	0	0.0	0	0
D. Houston-	1	0	0.0	0	0
Carson					
TEAM	10	81	8.1	33	0
OPPONENTS	16	119	7.4	34	0
FUMBLES	FUM	LST	FF	REC	TD

FUMBLES	FUM	LST	FF	REC	TD
M. Trubisky	6	2	0	3	0
D. Harris	1	1	0	0	0
D. Montgomery	1	1	0	0	0
C. Kmet	1	1	0	0	Ö
A. Miller	2	1	0	2	0
B. Massie	0	0	0	1	Ö
J. Graham	1	0	0	0	0
C. Whitehair	1	0	0	0	0
D. Mooney	1	0	0	1	Ö
C. Leno Jr.	0	0	0	1	0
A. Bars	1	0	0	0	Ö
C. Patterson	0	0	0	1	0
T. Ginn Jr.	1	0	0	1	Ö
D. Carter	1	0	0	0	0
R. Smith	1	0	1	1	0
N. Foles	2	0	0	2	Ö
S. McManis	0	0	1	1	0
TEAM	20	6	2	14	0
OPPONENTS	16	8	0	5	0

PUNTING	NO.	YDS	AVG	NET	TB	IN	LG	В
P. O'Donnell	64	2,924	45.7	39.5	5	28	64	0
TEAM	64	2,924	45.7	39.5	5	28	64	0
OPPONENTS	63	2,866	45.5	40.6	6	20	65	0
PUNT RETURNS	RET	FC	YDS		AVG	LON	G	TD

FUNI RETURNS	REI	FL	YUS	AVG	LUNG	ייו
D. Harris	10	0	81	8.1	19	0
A. Miller	5	3	55	11.0	32	0
D. Carter	4	7	30	7.5	13	0
T. Ginn Jr.	5	1	24	4.8	10	0
T. Cohen	1	3	0	0.0	0	Ö
TEAM	25	14	190	7.6	32	0
OPPONENTS	25	22	294	11.8	42	0

RICKOFF RETURNS	NO.	YDS	AVG	LONG	TD
C. Patterson	35	1,017	29.1	104t	1
J. Holtz	5	49	9.8	17	0
R. Nall	3	35	11.7	17	0
D. Harris	2	23	11.5	16	0
A. Miller	1	16	16.0	16	0
D. Mooney	1	5	5.0	5	0
TEAM	47	1,145	24.4	104t	1
OPPONENTS	41	830	20.2	35	0
FIELD GOALS	1-19	20-29	30-39	40-49	50+
C. Santos	0/0	9/9	10/10	9/10	2/3

0/0 11/12 12/12 6/8 0/3 C. Santos: (35G, 28G) (34G, 50WL) (46WL, 35G) (27G) (47G, 38G) (31G, 55G, 31G) (42G) (44G, 29G, 51G) (22G) (23G, 42G) (27G) (45G) (39G, 32G) (45G, 39G, 48G, 42G) (20G, 40G) (30G, 27G, 20G) (90PP; (27G, 32G, 44G, 55WR) (57WL, 39G, 37G) (29G, 36G, 48WL) (21G, 30G, 44G, 30G) (39G, 35G, 46G, 25G) (21G, 20G, 54WR, 48G) (22G, 48B) (38G, 27RU, 27G, 33G, 35G) (40G) (37G, 43G) (24G, 22G) (25G)



2/3

TEAM



2-Pt Conv: D. Mooney 1, D. Montgomery 1, TM 2-3, OPP 0-1

SACKS: K. Mack 9.0, B. Nichols 5.0, M. Edwards Jr. 4.0, R. Smith 4.0, A. Hicks 3.5, B. Urban 2.5, B. Mingo 2.5, R. Quinn 2.0, J. Vaughters 1.5, D. Trevathan 1.0, TM 35.0, OPP 36.0 FUM/LDST: M. Trubisky 6/2, A. Miller 2/1, N. Foles 2/0, D. Montgomery 1/1, C. Kmet 1/1, D. Harris 1/1, T. Ginn Jr. 1/0, J. Graham 1/0, R. Smith 1/0, A. Bars 1/0, D. Mooney 1/0, D. Carter 1/0, C. Whitehair 1/0, TM 20/6, OPP 16/8

PASSING	ATT	CMP	YDS	CMP%	YDS/ATT	TD	TD%	INT	INT%	LONG	SACK/	LOST	RATING
N. Foles	312	202	1,852	64.7	5.9	10	3.2	8	2.6	50	18/	145	80.8
M. Trubisky	297	199	2,055	67.0	6.9	16	5.4	8	2.7	53	18/	125	93.5
T. Bray	5	1	18	20.0	3.6	0	0.0	0	0.0	18	0/	0	42.1
TEAM	614	402	3,925	65.5	6.4	26	4.2	16	2.6	53	36/	270	86.5
OPPONENTS	547	350	3,939	64.0	7.2	28	5.1	10	1.8	72t	35/	234	94.9





		2020 R	EGULAR		HICAGO UGH WI	BEARS DEFENSI EEK 17)	VE STA	TS			
POS.	PLAYER	TKL	AST.	TOTAL	TFL	SACKS/YDS.	PR	FR	FF	INT./YDS.	PD
LB	R. Smith	99	40	139	18	4.0/32.0	6	1	1	2/16	7
LB	D. Trevathan	68	44	112	3	1.0/8.0	2	0	1	0/0	5
DB	E. Jackson	63	19	82	1	0.0/0.0	0	1	3	0/0	5
DB	B. Skrine	52	14	66	1	0.0/0.0	0	0	1	0/0	3
DB	T. Gipson Sr.	48	18	66	0	0.0/0.0	0	1	0	2/10	5
DB	K. Fuller	52	12	64	0	0.0/0.0	0	0	1	1/5	8
LB	K. Mack	29	21	50	11	9.0/64.0	12	2	3	1/33	3
DT	A. Hicks	31	18	49	7	3.5/23.5	21	1	0	0/0	1
DB	J. Johnson	34	10	44	1	0.0/0.0	0	0	0	0/0	15
DT	B. Nichols	16	24	40	7	5.0/35.5	13	0	0	1/7	3
DE	B. Urban	17	18	35	2	2.5/7.0	4	0	0	0/0	1
LB	B. Mingo	18	11	29	3	2.5/5.5	5	0	0	0/0	2
DT	J. Jenkins	7	14	21	0	0.0/0.0	1	0	0	0/0	1
LB	R. Quinn	13	6	19	0	2.0/12.0	6	1	3	0/0	0
LB	J. Vaughters	12	7	19	2	1.5/10.5	2	0	0	0/0	0
DE	M. Edwards Jr.	11	6	17	6	4.0/36.0	7	0	0	0/0	1
DB	K. Vildor	12	3	15	0	0.0/0.0	0	0	0	0/0	1
DB	D. Shelley	9	6	15	0	0.0/0.0	0	0	0	0/0	1
DE	R. Robertson-Harris	7	3	10	1	0.0/0.0	5	0	0	0/0	0
DT	D. McCullers	3	5	8	0	0.0/0.0	0	0	0	0/0	0
DB	D. Houston-Carson	6	1	7	0	0.0/0.0	0	0	0	1/0	3
LB	J. Woods	5	2	7	0	0.0/0.0	0	0	0	0/0	0
LB	T. Gipson	1	3	4	0	0.0/0.0	3	0	0	0/0	0
DB	X. Crawford	2	0	2	0	0.0/0.0	0	0	0	0/0	0
LB	J. lyiegbuniwe	2	0	2	0	0.0/0.0	0	0	0	0/0	0
DB	D. Bush	1	0	1	0	0.0/0.0	0	0	0	1/10	2
DB	S. McManis	1	0	1	0	0.0/0.0	0	0	0	1/0	1
	BEARS TOTALS	619	305	924	63	35.0/234.0	87	7	13	10/81	68
	OPP. TOTALS	623	307	930	67	36.0/270.0	100	5	11	16/118	80

Ast.=Assist, TFL=Tackle for a Loss, PR=Pressures, INT.=Interception, FR=Fumble Recovery, FF=Forced Fumble, PD=Pass Defense

	2020 BEARS SPEC	IAL	TEAN	۸S			
POS.	. PLAYER	TKL.	AST.	сомв	.FF	FR	BL
DB	McManis, Sherrick	10	1	11	-1	1	0
LB	lyiegbuniwe, Joel	7	3	10	0	0	0
DB	Houston-Carson, DeAndre		2	8	0	1	0
LB	Woods, Josh	5	2	7	0	1	0
LB	Mingo, Barkevious	5	1	6	0	0	0
TE	Holtz, J.P.	4	1	5	0	0	0
DB	Bush, Deon	4	0	4	0	0	0
RB	Nall, Ryan	3	1	4	0	0	0
WR	Patterson, Cordarrelle	3	1	4	0	0	0
LB	Vaughters, James	3	0	3	0	0	0
TE	Harris, Demetrius	2	1	3	1	0	0
RB	Pierce, Artavis	1	1	2	0	0	0
DB	Vildor, Kindle	1	1	2	0	0	0
DB	Crawford, Xavier	0	2	2	0	0	0
K	Santos, Cairo	1	0	1	0	0	0
LS	Scales, Patrick	1	0	1	0	0	0
DB	Shelley, Duke	1	0	1	0	0	0
LB	Gipson, Trevis	0	1	1	0	0	0
WR	Wims, Javon	0	1	1	0	0	0
DE	Robertson-Harris, Roy	0	0	0	0	0	1
	TOTALS	57	19	76	2	3	1

SACKS		INTERCEPTIONS	5	TACKLES FOR LOS	S	PASSES DEFENSE	D	PRESSURES	
PLAYER	NO.	PLAYER	NO.	PLAYER	NO.	PLAYER	NO.	PLAYER	NO
K. Mack	9.0		2	R. Smith	18	J. Johnson	15	A. Hicks	21
B. Nichols	5.0	R. Smith	2	K. Mack	11	K. Fuller	8	B. Nichols	13
M. Edwards Jr.	4.0	D. Bush	1	A. Hicks	7	R. Smith	7	K. Mack	12
R. Smith	4.0	K. Fuller	- 1	B. Nichols	7	T. Gipson Sr.	5	M. Edwards Jr.	7
A. Hicks	3.5	D. Houston-Carson	1	M. Edwards Jr.	6	E. Jackson	5	R. Quinn	6
B. Mingo	2.5	K. Mack	- 1	B. Mingo	3	D. Trevathan	5	R. Smith	6
B. Urban	2.5	S. McManis	1	D. Trevathan	3	D. Houston-Carson	3	B. Mingo	5
R. Quinn	2.0	B. Nichols	1	B. Urban	2	K. Mack	3	R. Robertson-Harris	5
J. Vaughters	1.5			J. Vaughters	2	B. Nichols	3	B. Urban	4
D. Trevathan	1.0			E. Jackson	1	B. Skrine	3	T. Gipson	3
				J. Johnson	1	D. Bush	2	D. Trevathan	2
				R. Robertson-Harris	1	B. Mingo	2	J. Vaughters	2
				B. Skrine	1	M. Edwards Jr.	1	J. Jenkins	- 1
						A. Hicks	-1		
						J. Jenkins	1		
						S. McManis	-1		
						D. Shelley	1		
						B. Urban	1		
						K. Vildor	1		

	@ DET		@ ATL		TB	@ CAR	@ LAR	NO	@ TEN	LAYER P	@ GB	DET		@ MIN		GB			
PLAYERS	9/13 PS	9/20 PS	9/27 PS	10/4 PS	10/8 PS	10/18	10/26	11/1 PS	11/8 PS	11/16 PS	11/29	12/6 PS	12/13 PS	12/20	12/27	1/3 PS	GP	GS	DN
Rodney Adams Abdullah	PS PS	P5	P5	P5	P5	PS ^	PS ^	P5	P5	P5	PS ^	P5	P5	PS	PS ^	P5	0		0
Abdullah Anderson	r-5				'				'	'				'			0	0	0
Alex Bars	Р	P	P	Р	P	P	P	P	С	LG	RG	RG	RG	RG	RG	RG	16	8	0
erry Beckner	^	^	^	PS	PS PS	P5	P5	^	^	^	^	^	^	^	^	^	0	0	(
Devante Bond	^	P	Active	Active	Р	PSIR	PSIR	PSIR	PSIR	PSIR	PSIR	PSIR	PS	PS	PS	PS	2	0	(
yler Bray	PS	PS	PS	N	PS	PS PS	PS	PS	X	Р	X	PS	PS	PS	PS	PS	1	0	
Artie Burns	IR	IR	IR	IR	IR	IR	IR	IR	IR	IR	IR	IR	IR	IR	IR	IR	0	0	-
Deon Bush	P	P	P	P	N	N	P	P	R/C19	Р	P	P	P	N	Р	N	11	0	
DeAndre Carter	^	^	^	^	^	^	^	^	^	^	Р	Р	R/C19	R/C19	Р	Р	4	0	
Marqui Christian	R/SUS	R/SUS	^	^	^	^	P5	PS	PS	PS	PS PS	P5	PS	PS	PS	PS	0	0	
Darion Clark	IR	IR	IR	IR	IR	IR	IR	IR	IR	IR	IR	IR	IR	IR	IR	IR	0	0	
Tyler Clark	NOT	NOT	NOT	NOT	NOT	NOT	NOT	NOT	NOT	NOT	NOT	P5	PS	PS	NOT	^	0	0	
Tarik Cohen	Р	Р	Р	IR	IR	IR	IR	IR	IR	IR	IR	IR	IR	IR	IR	IR	3	0	
Rashaad Coward	Р	Р	Р	P	Р	LG	LG	LG	RT	RT	P	P	Р	P	Р	Р	16	5	
Xavier Crawford	P5	P5	P5	PS	P5	P5	P5	PS	PS	P5	P5	P5	PS	P	Р	P	3	0	
James Daniels	LG PS	LG PS	LG PS	LG PS	LG	IR	IR	IR PS	IR PS	IR PS	IR PS	IR PS	IR	IR PS	IR	IR	5	5	
Reggie Davis	PS PS	PS PS	PS PS	PS PS	PS	PS	PS	PS	PS	PS	P5	PS	PS A	PS	PSIR	PSIR	0	0	
Stephen Denmark		<i>P</i> 5	<i>P</i> 5	PS P	P	P	P	P	P	P	P	P	P	P	P	P	0	0	
Mario Edwards Jr.	N																15	0	
Dieter Eiselen	^	PS ^	PS	PS PS	PS PS	PS	PS ^	PS	P	PS ^	PS ^	PS ^	PS	PS	PS ^	PS ^	1	0	-
Sharif Finch	X	X	P	OB	OB	PS QB	OB	QB	ОВ	ОВ	N	X	X	X	P	X	9	7	
Nick Foles	CB	CB	CB	CB	CB	CB	CB	CB	CB	CB	CB	CB	CB	CB	CB	CB	16	16	-
Kyle Fuller Ted Ginn Jr.	P	N	P	P	P	P	P	N	, CB	, CB			^				6	0	
Tashaun Gipson	S	S	S	S	S	S	S	S	S	S	S	S	S	S	S	S	16	16	
Sr.	,	,	•	'	,	"	,	,		•	-	,	,		•	,	10	10	Ι'
Trevis Gipson	Р	N	N	Р	N	N	N	N	N	N	N	Р	P	Р	Р	P	7	0	-
Jimmy Graham	TE	TE	TE	TE	TE	TE	TE	TE	TE	TE	TE	Р	TE	TE	TE	TE	16	15	-
Arlington	N	N	N	N	N	N	N	P	LG	Р	Р	Р	Р	P	Р	P	9	1	-
Hambright																			
Demetrius Harris	Р	TE	TE	TE	P	TE	TE	P	P	P	P	P	P	P	N	P	15	5	- (
Dwayne Harris	^	^	^	^	^	^	^	Р	P	P	IR	IR	IR	IR	IR	IR	3	0	
Akiem Hicks	DT	DT	DT	DT	DT	DT	DT	DT	DT	DT	N	DT	DT	DT	DT	DT	15	15	
J.P. Holtz	FB	P	P	P	P	P	P	P	P	P	P	P	P	P	P	P	16	1	
esper Horsted	PS	PS -	PS	PS -	PS -	PS	PS -	PS	PS	PS -	PS .	PS -	PS	PS -	PS	PS -	0	0	-
D. Houston- Carson	Р	Р	Р	Р	Р	Р	Р	Р	Р	Р	Р	Р	Р	Р	Р	Р	16	0	
Germain Ifedi	RG	RG	RG	RG	RG	RG	RG	RG	RG	RG	RT	RT	RT	RT	RT	RT	16	16	Н
Isaiah Irving	NF	^	^	^	^	^	^	^	^	^	^	^	^	^	^	^	0	0	
Thomas Ives	PS	P5	PS	PS	PS	P5	PS	PS	P5	PS	PS	P5	R/C19	R/C19	PS	P5	0	0	Н
Joel lyiegbuniwe	P	P	P	P	P	P	P	P	P	P	P	P	P	Р.	P	P	16	0	
Eddie Jackson	S	S	S	S	5	S	S	S	S	S	S	S	S	S	S	S	16	16	
John Jenkins	P	P	IR	IR	IR	P	P	P	N	N	P	P	P	P	P	P	11	0	
aylon Johnson	СВ	СВ	СВ	СВ	СВ	СВ	СВ	СВ	СВ	СВ	СВ	СВ	СВ	N	N	N	13	13	
Michael Joseph	IR	IR	IR	IR	IR	IR	R/C19	R/C19	R/C19	IR	IR	IR	IR	IR	IR	IR	0	0	
Cole Kmet	Р	P	TE	TE	TE	P	TE	P	Р	Р	TE	TE	Р	TE	TE	TE	16	9	-
Charles Leno Jr.	LT	LT	LT	LT	LT	LT	LT	LT	LT	LT	LT	LT	LT	LT	LT	LT	16	16	
LaCale London	PS	PS	PS	PS	PS	PS PS	PS	PS	PS	PS	PS	PS	R/C19	PS	PS	PS	0	0	
Khalil Mack	OLB	OLB	OLB	OLB	OLB	OLB	OLB	OLB	OLB	OLB	OLB	OLB	OLB	OLB	OLB	OLB	16	16	
Ledarius Mack	^	PS	PS	PS	PS	PS	PS	PS	PS	PS	PS PS	PS	PS	PS	PS	PS	0	0	
Bobby Massie	RT	RT	RT	RT	RT	RT	RT	RT	IR	IR	IR	IR	IR	IR	IR	IR	8	8	
Daniel McCullers	^	^	N	N	N	PS PS	PS PS	PS	P	Р	P	N	N	Х	N	N	3	0	
Sherrick McManis	Р	Р	P	N	N	P	N	P	P	N	N	P	Р	P	P	P	11	0	- (
Anthony Miller	Р	P	P	P	P	WR	Р	WR	P	WR	P	WR	WR	P	WR	P	16	6	1
Lamar Miller				^	PS	PS	PS P	PS	PS	P	PS P	PS	PS PS	^	P	^	1	0	-
Barkevious Mingo	OLB	OLB	OLB	P	P	P		P	P	P		P	P	P		P	16	3	
David Montgomery	RB	RB	RB	RB	RB	RB	RB	RB	Р	N	RB	RB	RB	RB	RB	RB	15	14	1
Darnell Mooney	Р	WR	P	P	P	P	P	WR	WR	WR	WR	WR	WR	WR	P	WR	16	9	
Sam Mustipher	PS	PS	PS	PS	PS PS	P	P	C	N	N	C	C	C	C	C	C	9	7	
Ryan Nall	P	P	P	P	P	P	P	P	P	P	P	P	P	P	P	P	16	0	
Aaron Neary	^	^	^	^	^	^	^	^	X	^	^	^	^	^	^	^	0	0	Н
Bilal Nichols	NT	NT	NT	NT	NT	NT	NT	NT	NT	NT	NT	NT	NT	NT	NT	NT	16	16	
Pat O'Donnell	P	P	P	P	P	P	P	P	P	P	P	P	P	P	P	P	16	0	
C. Patterson	Р	P	P	Р	WR	P	P	P	RB	RB	Р	P	P	Р	Р	P	16	3	
Artavis Pierce	P5	P5	PS	N	X	P	N	N	P	Р	X	N	X	N	Р	P	5	0	
Eddy Pineiro	IR	IR	IR	IR	IR	IR	IR	IR	IR	IR	IR	IR	IR	IR	IR	IR	0	0	
Robert Quinn	P	P	P	OLB	OLB	OLB	OLB	OLB	OLB	OLB	OLB	OLB	OLB	OLB	OLB	OLB	16	13	
RODEIT QUIIII	N	N	N	N	N	N	N	N	WR	Р	P	N	Р	P	N	N	5	1	-
Riley Ridley		R/NFIN	R/NFIN			R/NFIN		R/NFIN		R/NFIN		R/NFIN	R/NFIN		R/NFIN		0	0	-
Riley Ridley Tre Roberson	R/NFIN			DE	Р	P	DE	DE	N	IR	IR	IR	IR	IR	IR	IR	8	6	
Riley Ridley Tre Roberson Roy Robertson-		DE	DE	DL					I		WR	18/77	1875	14/7	10/2	18/77	15	15	\vdash
Riley Ridley Tre Roberson Roy Robertson- Harris	R/NFIN DE				10.7		10		107-	107-	WP	WR	WR	WR	WR	WR	16	16	
Riley Ridley Tre Roberson Roy Robertson- Harris Allen Robinson II	R/NFIN	DE WR	WR	WR	WR	WR	WR	WR	WR	WR				_	-	^	0	0	
Riley Ridley Tre Roberson Roy Robertson- Harris Allen Robinson II Anthony Rush	R/NFIN DE WR	WR	WR	WR ^	^	^	^	^	^	Х	^	^	^	^	^	-		0	
Riley Ridley Tre Roberson Roy Robertson- Harris Allen Robinson II Anthony Rush Cairo Santos	R/NFIN DE WR ^				WR ^ P	WR ^ P	WR ^ P	^ P	WR ^ P		P	P	P	P	P	P	16	-	
Riley Ridley Tre Roberson Roy Robertson- Harris Allen Robinson II Anthony Rush Cairo Santos Eric Saubert	R/NFIN DE WR ^ P N	WR ^ P	WR ^ P	WR ^ P	^ P	^ P ^	^ P ^	^ P ^	^ P ^	X P	^ P ^	^	^	^	Р	^	1	0	
Riley Ridley Tre Roberson Roy Robertson- Harris Allen Robinson II Anthony Rush Cairo Santos Eric Saubert Patrick Scales	R/NFIN DE WR P N P	WR ^ P ^ P	WR ^ P ^ P	WR ^ P ^	^ P	^ P ^ P	^ P ^ P	^ P ^ P	^ P	X P ^	P P	^ P	^ P	^ P	P P	^ P	1 16	0	
Riley Ridley Tre Roberson Roy Robertson- Harris Allen Robinson II Anthony Rush Cairo Santos Eric Saubert Patrick Scales Duke Shelley	R/NFIN DE WR ^ P N P N	WR ^ P ^ P N	WR ^ P ^ P N	WR P P P	P P	P P N	^ P P P	^ P P N	P P P	X P ^ P	P P	P P	P P	P CB	P P P	P CB	1 16 11	0	
Riley Ridley Tre Roberson Roy Robertson- Harris Allen Robinson II Anthony Rush Cairo Santos Eric Saubert Patrick Scales Duke Shelley Lachavious	R/NFIN DE WR P N P	WR ^ P ^ P	WR ^ P ^ P	WR ^ P ^	^ P	^ P ^ P	^ P ^ P	^ P ^ P	^ P	X P ^	P P	^ P	^ P	^ P	P P	^ P	1 16	0	1
Riley Ridley Fre Roberson Roy Robertson- Harris Allen Robinson II Anthony Rush Cairo Santos Eric Saubert Patrick Scales Duke Shelley Lachavious Simmons	R/NFIN DE WR ^ P N P N	WR ^ P ^ P N	WR ^ P ^ P N	P P PS	P P PS	P P N PS	^ P P P	^ P P N	P P P	X P ^ P	P P P N	P P	P P N	P CB N	P P P	P CB	1 16 11 0	0 2 0	1
Riley Ridley Tre Roberson Roy Robertson- Harris Allen Robinson II Anthony Rush Cairo Santos Eric Saubert Patrick Scales Duke Shelley Lachavious Simmons Buster Skrine	R/NFIN DE WR P N P N PS	P P N PS	WR P N PS	WR P P P	P P	P P N	P P PS	P P N PS	P P P R/C19	P P P R/C19	P P	P P N	P P	P CB	P P P N	P CB N	1 16 11 0	0 2 0 3	-
Riley Ridley Tre Roberson Roy Robertson- Harris Allen Robinson II Anthony Rush Cairo Santos Eric Saubert Patrick Scales Duke Shelley Lachavious Simmons Buster Skrine Kyle Sloter	R/NFIN DE WR P N P N PS	P P N PS	WR P N PS	P P PS	P P PS	P P N PS	P P PS	P P N PS	P P P R/C19	X P ^ P P R/C19	^ P P P N CB	P P N	P P N	P CB N	P P P N	P CB N	1 16 11 0	0 2 0 3	1
Riley Riley Tire Roberson Roy Robertson- Harris Allien Robinson II Anthony Rush Cairo Santos Eric Saubert Patrick Scales Duke Shelley Lachavious Simmons Buster Skrine Kyle Sloter Rashad Smith	R/NFIN DE WR ^ P N P N P N PS	P	P	P P PS	P P P PS CB	^ P P N PS CB ^	P P PS	P P N PS	P P P R/C19	X P ^ P P R/C19	P P P N CB PS	P P N	P P N	P CB N	P P P N N	P CB N N PS	1 16 11 0 12 0	0 2 0 3	-
Riley Ridley The Roberson Roy Robertson- Harris Allein Robinson II Anthony Rush Eric Saubert Patrick Scales Duke Shelley Lachavious Simmons Simmons Simmons Simmons Signer Kyle Sloter Rashad Smith Roquan Smith	R/NFIN DE WR ^ P N P N PS PS	WR ^ P ^ P N PS P ^	WR ^ P ^ P N PS P ^	WR	P P P PS CB	^ P P N PS CB ^ ^	P P P P P P P P P P P P P P P P P P P	P P N PS P	P P P R/C19	X P ^ P P R/C19	^ P P N CB PS ^	P P PS	P P N N PS	P CB N PS	P P P N N	P CB N PS	1 16 11 0 12 0	0 2 0 3 0	
Riley Ridley Tre Roberson Roy Robertson- Harris Roy Robertson- Harris Robinson II Anthony Rush Caliro Santos Eric Saubert Patrick Scales Duke Shelley Lachavious Simmons Buster Skrine Kyle Sloter Rashad Smith Roquan Smith Roquan Smith Roquan Smith Roquan Smith	R/NFIN DE WR ^ P N P N PS P S ILB	WR ^ P P N PS P 1LB	WR ^ P P N PS P 1LB	WR A P A P P P P P ILB	P P PS CB	^ P P N PS CB ^ 1LB	P P PS P A A ILB	P N PS P A ILB	P P P R/C19 P	X P ^ P P R/C19 P PS ^	^ P P N CB PS ^ ILB	P P N P PS	P P N N PS	P CB N N PS	P P N N PS ^	P CB N N PS	1 16 11 0 12 0 0	0 2 0 3 0 0	
Riley Ridley Tre Roberson Roy Robertson- Harris Allein Robinson II Anthony Rush Caliro Santos Eric Saubert Patrick Scales Duke Shelley Lachavious Simmons Buster Skrine Kyle Sloter Rashad Smith Roquan Smith ason Spriggs Teez Tabor	R/NFIN DE WR ^ P N P N PS P S ILB	WR	WR ^ P P N PS P 1LB	WR A P A P P P P P ILB	P P PS CB	^ P P N PS CB ^ 1LB	P P PS P A A ILB	P N PS P A ILB	P P P R/C19 P	X P ^ P P R/C19 P PS ^	^ P P N CB PS ^ ILB	P P N P PS	P P N N PS	P CB N N PS	P P P N N PS ^ ILB P	P CB N PS ^ ILB P	1 16 11 0 12 0 0 16 9	0 2 0 3 0 0 16	
Riley Rildey Tre Roberson Roy Robertson- Harris Alleln Robinson II Anthony Rush Carlio Santos Eric Saubert Patrick Scales Duke Shelley Lachavious Simmons Buster Skrine Kyle Sloter Rashad Smith Roquan Smith Iason Spriggs Teez Tabor Manti Te'o	R/NFIN DE WR P N P N PS P ILB P	WR ^ P P N PS P 1LB	WR ^ P P N PS P 1LB	WR A P A P P P P P ILB	P P PS CB	^ P P N PS CB ^ ^ 1LB X ^ ^	P P P P P P P P P P P P P P P P P P P	P P N PS P 1LB P	P P P R/C19 P ^ ^ ^ 1LB R/C19 ^ ^	X P ^ P P R/C19 P PS ^ ILB X ^ ^	^ P P P N CB PS ^ ILB P ^	^ P P N P PS ^ ILB P ^	^ P P N N PS ^ ILB P ^	^ P CB N N PS ^ ILB P	P P P N N PS ^ ILB P	P CB N N PS ILB P PS	1 16 11 0 12 0 0 16 9	0 2 0 3 0 0 16 0	
Riley Ridley Tre Roberson Roy Robertson- Harris Auften Robinson II Anthony Rush Calrio Santos Fric Saubert Patrick Scales Duke Shelley Lachavious Simmons Buster Skrine Kyle Sloter Rashad Smith Roquan Smith Roquan Smith Roquan Smith Romanni Teo Badadra Traore	R/NFIN DE WR A P N P N PS P A PS ILB P A	WR	WR	WR	P P P P P P P P P P P P P P P P P P P	P P N PS CB	P P P P P P P P P P P P P P P P P P P	P P N PS P 1LB P PS	P P P R/C19 P ^ ^ ^ P ILB R/C19 ^ P S	X P P P P R/C19 P S A ILB X A PS	^ P P P N CB PS ^ ILB P ^	P P P N P P P P P P P P P P P P P P P P	^ P P P N N PS ^ P ILB P A R/C19	^ P CB N N PS ^ PS PS	P P P N N PS ^ ILB P PS PS	P CB N N PS A ILB P PS PS	1 16 11 0 12 0 0 16 9 0	0 2 0 3 0 0 16 0 0 0	
Riley Ridley Tre Roberson Roy Robertson- Roy Robertson- Harris Allien Robinson II Anthony Rush Carlio Santos Fric Saubert Patrick Scales Duke Shelley Lachavious Jimmons Buster Skrine Kyle Sloter Rashad Smith Roquan Smith ason Spriggs Feez Tabor Badara Traore Badnry Trevetthan	R/NFIN DE WR ^ P N P N PS P ^ PS ILB P ^ PS	WR	WR	WR	P P P P P P P P P P P P P P P P P P P	^ P P N PS CB ^ ^ ILB X ^ ^ R/C19 ILB X	P P P P P P P P P P P P P P P P P P P	P P N PS PS ILB P	P P P R/C19 P A A A A A A A A A A A A A A A A A A	X P P P P R/C19 P S A ILB X A PS PS	^ P P P N CB PS ^ ILB P PS PS	P P N N P P P N N P P P N N P P P N N P P P N N P P N N P P N N P N N P N N P	^ P P P N N PS ^ ILB P ^ R/C19 PS	^ P CB N N PS ^ ILB P PS PS PS	P P P N N PS ^ ILB P PS PS PS	^ P CB N N PS ^ ILB P PS PS PSIR	1 16 11 0 12 0 0 16 9 0	0 2 0 3 0 0 16 0 0	
Riley Ridley Tre Roberson Roy Robertson- Harris Auften Robinson II Anthony Rush Calrio Santos Fric Saubert Patrick Scales Duke Shelley Lachavious Simmons Buster Skrine Kyle Sloter Rashad Smith Roquan Smith Ison Spriggs Feez Tabor Manti Te'o Baddara Traore Danny Trevathan Mitchell Trubisky	R/NFIN DE WR ^ P N P N PS F S ILB P S ILB QB P	WR ^ P N PS P ILB	WR ^ P N PS P ILB	WR	P P P P P P P P P P P P P P P P P P P	^ P P	P P P P P P P P P P P P P P P P P P P	P P N PS PS ILB	P P P P P P P P P P P P P P P P P P P	X P ^ P P P R/C19 P S * * * * * * * * * * * * * * * * * *	^ P P P P N CB PS ^ ILB PS PS ILB	^ P P P N P P P P P P P P P P P P P P P	^ P P P N N PS ^ ILB P PS ILB	^ P CB N N PS ^ 1LB P PS PS ILB	P P P N N PS ^ ILB P PS PS PS ILB	P CB N N PS A ILB P PS PS PSIR ILB	1 16 11 0 12 0 0 16 9 0 0	0 2 0 3 0 0 16 0 0 0	
Riley Riley Tire Roberson Roy Robertson- Harris Allien Robinson II Anthony Rush Cairo Santos Eric Saubert Patrick Scales Duke Shelley Lachavious Simmons Buster Skrine Kyle Sloter Rashad Smith	R/NFIN DE WR A P N P N PS ILB P A PS ILB OB P P P P P P P P P P P P P P P P P P	WR	WR ^ P N PS P ILB V PS ILB QB	WR	P P P P P P P P P P P P P P P P P P P	^ P P N PS CB ^ ^ ILB X ^ ^ R/C19 ILB X	P P P P P P P P P P P P P P P P P P P	P P N PS PS ILB P	P P P R/C19 P A A B R/C19 A A B R/C19 A A B R/C19 A B R B R B R B R B R B R B R B R B R B	X P P R/C19 P R/C19 P S S S S ILB N DE P	^ P P P N CB PS ^ ILB PS ILB QB	^ P P P N P P P P P P P P P P P P P P P	^ P P P N N P S ^ ILB P S ILB QB	^ P CB N N PS ^ 1LB P PS PS ILB QB	P P N N N PS ^ ILB PS PS PS ILB QB	P CB N N PS ILB P PS PS PSIR ILB QB	1 16 11 0 12 0 0 16 9 0 0 0 16 10	0 2 0 3 0 0 16 0 0 0 0	
Riley Ridley Tre Roberson Roy Robertson- Roy Robertson- Harris Allen Robinson II Anthony Rush Carior Santos Fric Saubert Patrick Scales Duke Shelley Lachavious Simmons Buster Skrine Kyle Sloter Rashad Smith Roquan Smith ason Spriggs Teez Tabor Manti Te'o Badara Traore Danny Trevathan Mitchell Trubisky Benet Urban Mitchell Trubisky	R/NFIN DE WR ^ P N P N PS F S ILB P S ILB QB P	WR	WR	WR	P P P P P P P P P P P P P P P P P P P	^ P P	P P P P P P P P P P P P P P P P P P P	P	P P R/C19 P A ILB R/C19 A ILB R/C19 A DT	X P P P R/C19 P PS A ILB X A PS PS PS ILB N DE	^ P P P N N CB PS ^ ILB P PS PS ILB QB DE	PPNNPS	^ P P P N N PS ^ ILB P A R/C19 PS ILB QB DE	P CB N PS A ILB P PS PS ILB QB DE	P P P N N PS ^ ILB P PS PS PS ILB OB DE	P CB N PS A ILB P PS PS PSIR ILB QB DE	1 16 11 0 12 0 0 16 9 0 0 0 16 10 10	0 2 0 3 0 0 16 0 0 0 0 16 9	
Riley Ridley Tre Roberson Roy Robertson- Harris Allen Robinson II Anthony Rush Cairo Santos Frietrick Scales Duke Shelley Lachavious Simmons Buster Skrine Kyle Sloter Rashad Smith Roquan Smith Roquan Smith ason Sprigs Feez Tabor Manti Te'o Badara Traore Danny Trevatthan Mitchell Trubisky Brent Urban James Yaughters	R/NFIN DE WR ^ P N P N PS ILB P A PS ILB P A PS ILB P A PS ILB P A	WR ^ P N PS N PS ILB X A PS ILB QB P P P A	WR ^ P N PS N PS ILB V C B U B U B U B U B U B U B U B U B U B	WR ^ P P P P P P S ILB X P ILB X P P P P A	P P P P P P P P P P P P P P P P P P P	^ P P N PS CB	P P P P P P P P P P P P P P P P P P P	P P N PS	P P P P P P P P P P P P P P P P P P P	X P P P P R/C19 P P S S S S S S S S S S S S S S S S S	^ P P P N N CB PS ^ ILB P S PS ILB QB DE P	P P P N P P P N N P P P N N P P P N N P P P N N P P P N N P P N P N P N P N N P N N P N N P N N P N N P N N P N N P N N P N N N P N N N P N N N P N N N P N N N P N N N N P N	P P P N N PS ^ ILB P S ILB QB DE N P A	P CB N PS A ILB P PS ILB QB DE P A	P P P N N PS ^ ILB P PS PS ILB QB DE P CB PS	P CB N N PS A ILB PS PS PSIR ILB QB DE P PS	1 16 11 0 12 0 0 16 9 0 0 0 16 10 16 10 16 10	0 2 0 3 0 0 16 0 0 0 16 9 8 0	
Riley Ridley Fre Roberson Roy Robertson- Roy Robertson- Auris Airis Alien Robinson II Anthony Rush Airio Santos Fric Saubert Patrick Scales Duke Shelley Acchavious Simmons Buster Skrine Cyle Sloter Rashad Smith Roquan Smith Ro	R/NFIN DE WR A P N P N PS ILB P A PS ILB OB P P P P P P P P P P P P P P P P P P	WR ^ P N PS P 1LB X PS ILB QB P P	WR	WR ^ P P P P P S ILB X P ILB X P P P	P P P P P P P P P P P P P P P P P P P	^ P P N PS CB ^ ^ 1LB X ^ P P P	P P P P P P P P P P P P P P P P P P P	P	P P P R/C19 P A A B R/C19 A A B R/C19 A A B R/C19 A B R B R B R B R B R B R B R B R B R B	X P P P P R/C19 P PS	^ P P P N N CB PS ^ ILB P S PS ILB QB DE P	P P P N P P P P P P P P P P P P P P P P	^ P P P N N PS ^ ILB P ^ S ILB QB DE N	^ P CB N N PS ^ ILB PS PS ILB QB DE P	P P P N N PS A ILB P PS PS ILB OB DE P CB	P CB N PS A ILB P PS PS PSIR ILB QB DE	1 16 11 0 12 0 0 16 9 0 0 16 10 16 10 14 16	0 2 0 3 0 0 16 0 0 0 16 9 8 0 1	

CAPS=Starter, P=Player was a substitution, X=Did Not Play (Non-injury), N=On Inactive List, PS=Practice Squad, IR=Injured Reserve, R/C19=Reserve/COVID-19, PSIR=Practice Squad/Injured Reserve, NF=Non-Football Injury (NF), R/NFIN=Reserve/NFIN, R/SUS=Reserve/League Susp., NOT=Not on Roster, ^=With Other Team

Josh Woods LEGEND:



				2020	REGULAR SE	ASON					
					OFFENSE						
DATE	OPPONENT	WR		LG		RG	RT	TE	QB	RB	FB
9/13	at Detroit	A. Robinson II/ J. Wims	C. Leno Jr.	J. Daniels	C. Whitehair	G. Ifedi	B. Massie	J. Graham	M. Trubisky	 D. Montgomery 	J. Holtz
9/20	N.Y. Giants	A. Robinson II/ J. Wims/ D. Mooney	C. Leno Jr.	J. Daniels	C. Whitehair	G. Ifedi	B. Massie	J. Graham/ D. Harris	M. Trubisky	D. Montgomery	
9/27	at Atlanta	A. Robinson II	C. Leno Jr.	J. Daniels	C. Whitehair	G. Ifedi	B. Massie	J. Graham/ D. Harris/ <u>C. Kmet</u>	M. Trubisky	D. Montgomery	
10/4	Indianapolis	A. Robinson II	C. Leno Jr.	,	C. Whitehair		B. Massie	J. Graham/ D. Harris/ <u>C. Kmet</u>	N. Foles	D. Montgomery	
10/8	Tampa Bay	A. Robinson II/ C. Patterson	C. Leno Jr.	J. Daniels	C. Whitehair	G. Ifedi	B. Massie	J. Graham/ <u>C. Kmet</u>	N. Foles	D. Montgomery	
10/18	at Carolina	A. Robinson II/ A. Miller	C. Leno Jr.	R. Coward	C. Whitehair	G. Ifedi	B. Massie	J. Graham/ D. Harris	N. Foles	D. Montgomery	
10/26	at L.A. Rams	A. Robinson II	C. Leno Jr.	R. Coward	C. Whitehair	G. Ifedi	B. Massie	J. Graham/ D. Harris/ C. Kmet	N. Foles	D. Montgomery	
11/1	New Orleans	A. Robinson II/ D. Mooney/ A. Miller	C. Leno Jr.	R. Coward	S. Mustipher	G. Ifedi	B. Massie	J. Graham	N. Foles	D. Montgomery	
11/8	at Tennessee	A. Robinson II/ D. Mooney/ R. Ridley	C. Leno Jr.	A. Hambright	A. Bars	G. Ifedi	R. Coward	J. Graham	N. Foles	C. Patterson	
11/16	Minnesota	A. Robinson II/ A. Miller/ D. Mooney	C. Leno Jr.	A. Bars	C. Whitehair	G. Ifedi	R. Coward	J. Graham	N. Foles	C. Patterson	
11/29	at Green Bay	A. Robinson II/ D. Mooney	C. Leno Jr.	C. Whitehair	S. Mustipher	A. Bars	G. Ifedi	J. Graham/ <u>C. Kmet</u>	M. Trubisky	D. Montgomery	
12/6	Detroit	A. Robinson II/ A. Miller/ D. Mooney	C. Leno Jr.	C. Whitehair	S. Mustipher	A. Bars	G. Ifedi	C. Kmet	M. Trubisky	D. Montgomery	
12/13	Houston	A. Robinson II/ A. Miller/ D. Mooney	C. Leno Jr.	C. Whitehair	S. Mustipher	A. Bars	G. Ifedi	J. Graham	M. Trubisky	D. Montgomery	
12/20	at Minnesota	A. Robinson II/ D. Mooney	C. Leno Jr.	C. Whitehair	S. Mustipher	A. Bars	G. Ifedi	J. Graham/ <u>C. Kmet</u>	M. Trubisky	D. Montgomery	
12/27	at Jacksonville	A. Robinson II/ A. Miller	C. Leno Jr.	C. Whitehair	S. Mustipher	A. Bars	G. Ifedi	J. Graham/ <u>C. Kmet</u>	M. Trubisky	D. Montgomery	
1/3	Green Bay	A. Robinson II/ D. Mooney	C. Leno Jr.	C. Whitehair	S. Mustipher	A. Bars	G. Ifedi	J. Graham/ <u>C. Kmet</u>	M. Trubisky	D. Montgomery	

					2020	REGULAR SEA DEFENSE	SON						
DATE	OPPONENT	DE	NT	DT	OLB	ILB	ILB	OLB	СВ	S	S	СВ	DB
9/13	at Detroit	R. Robertson-Harris	B. Nichols	A. Hicks	K. Mack	D. Trevathan	R. Smith	B. Mingo	K. Fuller	E. Jackson	T. Gipson Sr.	J. Johnson	
9/20	N.Y. Giants	R. Robertson-Harris	B. Nichols	A. Hicks	K. Mack	D. Trevathan	R. Smith	B. Mingo	K. Fuller	E. Jackson	T. Gipson Sr.	J. Johnson	
9/27	at Atlanta	R. Robertson-Harris	B. Nichols	A. Hicks	K. Mack	D. Trevathan	R. Smith	B. Mingo	K. Fuller	E. Jackson	T. Gipson Sr.	J. Johnson	
10/4	Indianapolis	R. Robertson-Harris	B. Nichols	A. Hicks	K. Mack	D. Trevathan	R. Smith	R. Quinn	K. Fuller	E. Jackson	T. Gipson Sr.	J. Johnson	
10/8	Tampa Bay		B. Nichols	A. Hicks	K. Mack	D. Trevathan	R. Smith	R. Quinn	K. Fuller	E. Jackson	T. Gipson Sr.	J. Johnson	B. Skrine
10/18	at Carolina		B. Nichols	A. Hicks	K. Mack	D. Trevathan	R. Smith	R. Quinn	K. Fuller	E. Jackson	T. Gipson Sr.	J. Johnson	B. Skrine
10/26	at L.A. Rams	R. Robertson-Harris	B. Nichols	A. Hicks	K. Mack	D. Trevathan	R. Smith	R. Quinn	K. Fuller	E. Jackson	T. Gipson Sr.	J. Johnson	
11/1	New Orleans	R. Robertson-Harris	B. Nichols	A. Hicks	K. Mack	D. Trevathan	R. Smith	R. Quinn	K. Fuller	E. Jackson	T. Gipson Sr.	J. Johnson	
11/8	at Tennessee	B. Urban	B. Nichols	A. Hicks	K. Mack	D. Trevathan	R. Smith	R. Quinn	K. Fuller	E. Jackson	T. Gipson Sr.	J. Johnson	
11/16	Minnesota	B. Urban	B. Nichols	A. Hicks	K. Mack	D. Trevathan	R. Smith	R. Quinn	K. Fuller	E. Jackson	T. Gipson Sr.	J. Johnson	
11/29	at Green Bay	B. Urban	B. Nichols		K. Mack	D. Trevathan	R. Smith	R. Quinn	K. Fuller	E. Jackson	T. Gipson Sr.	J. Johnson	B. Skrine
12/6	Detroit	B. Urban	B. Nichols	A. Hicks	K. Mack	D. Trevathan	R. Smith	R. Quinn	K. Fuller	E. Jackson	T. Gipson Sr.	J. Johnson	
12/13	Houston	B. Urban	B. Nichols	A. Hicks	K. Mack	D. Trevathan	R. Smith	R. Quinn	K. Fuller	E. Jackson	T. Gipson Sr.	J. Johnson	
12/20	at Minnesota	B. Urban	B. Nichols	A. Hicks	K. Mack	D. Trevathan	R. Smith	R. Quinn	K. Fuller	E. Jackson	T. Gipson Sr.	D. Shelley	
12/27	at Jacksonville	B. Urban	B. Nichols	A. Hicks	K. Mack	D. Trevathan	R. Smith	R. Quinn	K. Fuller	E. Jackson	T. Gipson Sr.	K. Vildor	
1/3	Green Bay	B. Urban	B. Nichols	A. Hicks	K. Mack	D. Trevathan	R. Smith	R. Quinn	K. Fuller	E. Jackson	T. Gipson Sr.	D. Shelley	

Rookies underlined.

			2020 RE	GULAR SEASON INA	CTIVES		
DATE	OPPONENT		2	3	4	5	6
09/13	at Detroit	Mario Edwards Jr.	Arlington Hambright	Riley Ridley	Eric Saubert	Duke Shelley	
09/20	N.Y. Giants	Ted Ginn Jr.	Trevis Gipson	Arlington Hambright	Riley Ridley	Duke Shelley	Josh Woods
09/27	at Atlanta	Trevis Gipson	Arlington Hambright	Daniel McCullers	Riley Ridley	Duke Shelley	
10/04	Indianapolis	Tyler Bray	Arlington Hambright	Daniel McCullers	Sherrick McManis	Artavis Pierce	Riley Ridley
10/08	Tampa Bay	Deon Bush	Trevis Gipson	Arlington Hambright	Daniel McCullers	Sherrick McManis	Riley Ridley
10/18	at Carolina	Deon Bush	Trevis Gipson	Arlington Hambright	Riley Ridley	Duke Shelley	
10/26	at L.A. Rams	Trevis Gipson	Arlington Hambright	Sherrick McManis	Artavis Pierce	Riley Ridley	
11/01	New Orleans	Ted Ginn Jr.	Trevis Gipson	Artavis Pierce	Riley Ridley	Duke Shelley	Cody Whitehair
11/08	at Tennessee	Trevis Gipson	John Jenkins	Sam Mustipher	Roy Robertson-Harris	Mitchell Trubisky	
11/16	Minnesota	Trevis Gipson	John Jenkins	Sherrick McManis	David Montgomery	Sam Mustipher	Mitchell Trubisky
11/29	at Green Bay	Nick Foles	Trevis Gipson	Akiem Hicks	Sherrick McManis	Lachavious Simmons	Javon Wims
12/06	Detroit	Daniel McCullers	Artavis Pierce	Riley Ridley	Lachavious Simmons	James Vaughters	
12/13	Houston	Daniel McCullers	Lachavious Simmons	Buster Skrine	James Vaughters		
12/20	at Minnesota	Deon Bush	Jaylon Johnson	Artavis Pierce	Lachavious Simmons	Buster Skrine	
12/27	at Jacksonville	Demetrius Harris	Jaylon Johnson	Daniel McCullers	Riley Ridley	Lachavious Simmons	Buster Skrine
01/03	Green Bay	Deon Bush	Jaylon Johnson	Daniel McCullers	Riley Ridley	Lachavious Simmons	Buster Skrine

Bold underline denotes rookie

						20	20 REGULAR	SEA!			EARS WEE WEEK 17)	K-B	Y-WEEK LE	ADE	RS						
						_	RECEIVIN	G			SOLO	-				FORCED	RECOVERE				
		SCORING		RUSHING YARDS	RECEPTION		YARDS		TACKLE		TACKLE		SACKS		INTERCEPTIONS	FUMBLES	FUMBLES	YARE		CARRIES	
	OPPONENT at Detroit	PLAYER C. Santos		PLAYER NO D. Montgomery 64					PLAYER T. Gipson		T. Gipson		PLAYER A. Hicks		PLAYER NO. K. Fuller 1	PLAYER NO	PLAYER NO	M.		D. Montgomery	NO.
61 /60	at Detroit	C. Santos	3	D. Montgomery 64	II II	3	A. Miller	76	Sr. R. Smith D. Trevathan		Sr. R. Smith D. Trevathan E. Jackson J. Johnson	,	A. HICKS	1.0	K. Fuller	-	-	Trubisky	242	D. Montgomery	13
09/20	N.Y. Giants	D. Montgomery D. Mooney	6	D. Montgomery 82	A. Robinson II D. Montgomery D. Mooney		D. Montgomery		R. Smith	8	E. Jackson	7	A. Hicks K. Mack B. Mingo R. Quinn	1.0	D. Bush 1	R. Quinn 1	K. Mack 1	M. Trubisky	190	D. Montgomery	16
09/27	at Atlanta	J. Graham		D. Montgomery 45 M. Trubisky	A. Robinson	10	A. Robinson	123	E. Jackson		E. Jackson B. Skrine	5	A. Hicks	1.5	T. Gipson Sr. 1	R. Smith 1		N. Foles	188	D. Montgomery	14
10/04	Indianapolis	A. Robinson	6	D. Montgomery 27	A. Robinson	7	A. Robinson	101	R. Smith	13	R. Smith	11	B. Urban	1.0	-			N. Foles	249	D. Montgomery	10
10/08	Tampa Bay	C. Santos	8	D. Montgomery 29	A. Robinson	10	A. Robinson	90	D. Trevathan	8	D. Trevathan	7	K. Mack	2.0		K. Fuller 1		N. Foles	243	D. Montgomery	10
10/18	at Carolina	C. Santos	11	D. Montgomery 58	J. Graham A. Robinson II	5	A. Robinson	53	R. Smith	12	R. Smith	7	K. Mack B. Nichols M. Edwards Jr.		T. Gipson Sr. 1 D. Houston- Carson	E. Jackson 1	A. Hicks 1	N. Foles	198	D. Montgomery	19
10/26	at L.A. Rams	E. Jackson	6	D. Montgomery 48	J. Graham D. Montgomery		A. Robinson	70	E. Jackson	9	E. Jackson	8	K. Mack	1.0		K. Mack 1 R. Quinn	E. 1 Jackson	N. Foles	261	D. Montgomery	14
11/01	New Orleans	C. Santos	11	D. Montgomery 89	A. Miller	8	A. Robinson	87	R. Smith	11	R. Smith	9	K. Mack	1.0	-	E. Jackson 1 B. Skrine K. Mack		N. Foles	272	D. Montgomery	21
11/08	at Tennessee	R. Nall J. Graham	6	D. Montgomery 30	A. Robinson	7	A. Robinson	81	R. Smith	11	R. Smith	9	R. Smith M. Edwards Jr. B. Nichols					N. Foles	335	D. Montgomery	14
11/16	Minnesota	C. Santos	7	C. Patterson 30	A. Robinson	6	A. Robinson	43	R. Smith	14	R. Smith	8	R. Smith	1.0	K. Mack 1	D. 1 Trevathan E. lackson	T. 1 Gipson Sr.	N. Foles	106	C. Patterson	12
11/29	at Green Bay	A. Robinson	12	D. Montgomery 103	A. Robinson	8	A. Robinson	74	B. Skrine	13	B. Skrine	10				-		M. Trubisky	242	D. Montgomery	11
12/06	Detroit	D. Montgomery	12	D. Montgomery 72	A. Robinson	6	A. Robinson	75	R. Smith	9	R. Smith	7	B. Nichols B. Mingo	1.0	B. Nichols 1			M. Trubisky	267	D. Montgomery	17
12/13	Houston	C. Santos	10	D. Montgomery 113	A. Robinson	9	A. Robinson	123	R. Smith	12	R. Smith	8	R. Smith M. Edwards Ir.	2.0		K. Mack 1	K. Mack 1	M. Trubisky	267	D. Montgomery	11
12/20	at Minnesota	C. Santos	15	D. Montgomery 146	A. Robinson II D. Mooney	4	A. Robinson	83	D. Trevathan	11	E. Jackson	5	B. Nichols R. Quinn	1.0	S. McManis 1	R. Quinn 1		M. Trubisky	202	D. Montgomery	32
12/27	at Jacksonville	J. Graham	12	D. Montgomery 95		10	A. Robinson	103	R. Smith	8	R. Smith	8	D. Trevathan		R. Smith 2		R. 1 Smith	M. Trubisky	265	D. Montgomery	23
01/03	Green Bay	C. Santos	10	D. Montgomery 69	D. Mooney	11	D. Mooney	93	D. Trevathan	8	D. Trevathan I. Woods	4	K. Mack		-	-		M. Trubisky	252	D. Montgomery	22
	TIMES LED IDING TIES)	C. SANTOS	8	D. 15 MONTGOMERY	A. ROBINSON II	13	A. ROBINSON II	13	R. SMITH	10		9	K. MACK	6	T. GIPSON SR. 2	R. QUINN 3 E. JACKSON K. MACK	K. 2 MACK	N. FOLES M. TRUBISK		D. MONTGOMERY	15



			(AS 0	F JAN 5	, 2021, 3	3:13 AM	PST)							20	20 : REGU	LAR SEASON
					BE	ARS					OPPO	NENTS			POINT	OVERALL
DATE	OPPONENT	W/L/T	1ST	2ND	3RD	4TH	OT	TOTAL	1ST	2ND	3RD	4TH	OT	TOTAL	DIFF	RECORD
9/13	at Detroit	W	3	3	0	21		27	3	10	10	0		23	4	1-0
9/20	N.Y. Giants	W	10	7	0	0		17	0	0	3	10		13	4	2-0
9/27	at Atlanta	W	3	7	0	20		30	6	10	10	0		26	4	3-0
10/4	Indianapolis	L	0	3	0	8		11	7	6	3	3		19	-8	3-1
10/8	Tampa Bay	W	0	14	0	6		20	10	3	3	3		19	1	4-1
10/18	at Carolina	W	7	6	7	3		23	3	3	0	10		16	7	5-1
10/26	at L.A. Rams	L	0	3	0	7		10	7	3	14	0		24	-14	5-2
11/1	New Orleans	L	3	10	0	10	0	23	3	7	6	7	3	26	-3	5-3
11/8	at Tennessee	L	0	0	0	17		17	3	7	7	7		24	-7	5-4
11/16	Minnesota	L	3	3	7	0		13	7	0	6	6		19	-6	5-5
11/29	at Green Bay	L	3	7	0	15		25	6	21	14	0		41	-16	5-6
12/6	Detroit	L	9	14	0	7		30	6	7	7	14		34	-4	5-7
12/13	Houston	W	7	23	3	3		36	0	7	0	0		7	29	6-7
12/20	at Minnesota	W	10	10	7	6		33	7	3	10	7		27	6	7-7
12/27	at Jacksonville	W	7	6	21	7		41	3	7	0	7		17	24	8-7
1/3	Green Bay	L	7	6	3	0		16	0	21	0	14		35	-19	8-8
	2020 TOTALS	8-8	72	122	48	130	0	372	71	115	93	88	3	370	2	8-8
	AVG/GAME		4.5	7.6	3.0	8.1	0.0	23.3	4.4	7.2	5.8	5.5	3.0	23.1	0.1	

		CHI +/-	СНІ	POINTS OFF	СНІ	POINTS OFF	POINTS OFF
DATE	OPPONENT	RATIO	TAKES	TAKES	GIVES	GIVES	TO RATIO
09/13	at Detroit	+1	1 (0 FUM, 1 INT)	7	0 (0 FUM, 0 INT)	0	+7
09/20	N.Y. Giants	0	2 (1 FUM, 1 INT)	3	2 (0 FUM, 2 INT)	6	-3
09/27	at Atlanta	-1	1 (0 FUM, 1 INT)	0	2 (0 FUM, 2 INT)	3	-3
10/04	Indianapolis	-1	0 (0 FUM, 0 INT)	0	1 (0 FUM, 1 INT)	3	-3
10/08	Tampa Bay	0	1 (1 FUM, 0 INT)	7	1 (0 FUM, 1 INT)	7	0
10/18	at Carolina	+2	3 (1 FUM, 2 INT)	7	1 (0 FUM, 1 INT)	0	+7
10/26	at L.A. Rams	-1	1 (1 FUM, 0 INT)	7	2 (0 FUM, 2 INT)	7	0
11/01	New Orleans	-1	0 (0 FUM, 0 INT)	0	1 (0 FUM, 1 INT)	3	-3
11/08	at Tennessee	-2	0 (0 FUM, 0 INT)	0	2 (2 FUM, 0 INT)	7	-7
11/16	Minnesota	0	2 (1 FUM, 1 INT)	3	2 (1 FUM, 1 INT)	10	-7
11/29	at Green Bay	-3	0 (0 FUM, 0 INT)	0	3 (1 FUM, 2 INT)	21	-21
12/06	Detroit	0	1 (0 FUM, 1 INT)	0	1 (1 FUM, 0 INT)	7	-7
12/13	Houston	+2	2 (2 FUM, 0 INT)	0	0 (0 FUM, 0 INT)	0	0
12/20	at Minnesota	0	1 (0 FUM, 1 INT)	0	1 (0 FUM, 1 INT)	0	0
12/27	at Jacksonville	+1	2 (0 FUM, 2 INT)	10	1 (0 FUM, 1 INT)	0	+10
01/03	Green Bay	-1	1 (1 FUM, 0 INT)	3	2 (1 FUM, 1 INT)	14	-11
	TOTALS	-4	18 (8 FUM, 10 INT)	47	22 (6 FUM, 16 INT)	88	-41



TURNOVER BREAKDOW	

		2020 REGULAR SEASON - DEFENSIVE TAKEAWAYS				
DATE	OPPONENT	TAKEAWAY	QTR.	SCORE	YD-LINE	RESULT
09/13	at Detroit	K. Fuller INT (M. Stafford)	4	20-23	DET-42	TD
09/20	N.Y. Giants	K. Mack FR (R. Quinn FF)	1	7-0	NYG-20	FG
		D. Bush INT (D. Jones)	2	10-0	CHI-24	Punt
09/27	at Atlanta	T. Gipson Sr. INT (M. Ryan)	4	30-26	CHI-24	EOG
10/04	Indianapolis	None				
10/08	Tampa Bay	R. Quinn FR (K. Fuller FF)	2	7-13	TB-27	TD
10/18	at Carolina	T. Gipson Sr. INT (T. Bridgewater)	1	0-0	CAR-16	TD
		A. Hicks FR (E. Jackson FF)	3	13-6	CAR-26	INT
		D. Houston-Carson INT (T. Bridgewater)	4	23-16	CAR-35	EOG
10/26	at L.A. Rams	E. Jackson FR (R. Quinn FF)	4	0-0	LA-8	TD
11/01	New Orleans	None				
11/08	at Tennessee	None				
11/16	Minnesota	T. Gipson Sr. FR (D. Trevathan FF)	1	0-0	CHI-27	INT
		K. Mack INT (K. Cousins)	2	3-7	CHI-22	FG
11/29	at Green Bay	None				
12/06	Detroit	B. Nichols INT (M. Stafford)	4	30-20	CHI-47	Punt
12/13	Houston	K. Mack FR (K. Mack FF)	1	7-0	HST-41	Punt
12/20	at Minnesota	S. McManis INT (K. Cousins)	4	33-27	CHI-(-2)	EOG
12/27	at Jacksonville	R. Smith INT (M. Glennon)	2	10-10	JAX-34	FG
	•	R. Smith INT (M. Glennon)	3	27-10	JAX-30	TD
01/03	Green Bay	None				

		2020 REGULAR SEASON - OFFENSIVE GIVEAWAYS				
DATE	OPPONENT	GIVEAWAY	QTR.	SCORE	YD-LINE	RESULT
9/13	at Detroit	None				
9/20	N.Y. Giants	M. Trubisky INT (J. Love)	3	17-0	CHI-38	FG
		M. Trubisky INT (J. Bradberry IV)	4	17-10	NYG-35	FG
9/27	at Atlanta	M. Trubisky INT (B. Wreh-Wilson)	3	10-23	CHI-42	FG
		N. Foles INT (D. Dennard: touchback)	3	10-26	ATL-(-6)	Punt
10/4	Indianapolis	N. Foles INT (J. Blackmon)	4	3-16	IND-7	FG
10/8	Tampa Bay	N. Foles INT (C. Davis III)	1	0-3	TB-16	TD
10/18	at Carolina	N. Foles INT (J. Chinn)	3	13-6	CAR-9	Missed FG
10/26	at L.A. Rams	N. Foles INT (T. Rapp: touchback)	3	3-17	LA-(-8)	TD
		N. Foles INT (J. Ramsey)	4	10-24	CHI-41	Punt
11/1	New Orleans	N. Foles INT (M. Lattimore)	3	13-13	CHI-39	FG
11/8	at Tennessee	D. Montgomery fumble (J. Simmons FF; D. King II FR)	3	10-24	TEN-37	TD
		A. Miller fumble (J. Brown FF; J. Simmons FR)	4	10-24	CHI-43	Punt
11/16	Minnesota	N. Foles INT (H. Smith)	1	0-0	CHI-49	TD
11/29	at Green Bay	M. Trubisky INT (D. Savage: touchback)	2	3-13	GB-(-7)	TD
		M. Trubisky fumble (Z. Smith FF; P. Smith FR)	2	10-27	CHI-14	TD
		M. Trubisky INT (D. Savage)	3	25-41	GB-47	TD
12/6	Detroit	M. Trubisky fumble (R. Okwara FF; J. Penisini FR)	4	30-27	CHI-7	TD
12/13	Houston	None				
12/20	at Minnesota	M. Trubisky INT (C. Dantzler: touchback)	4	30-27	MIN-(-8)	Downs
12/27	at Jacksonville	M. Trubisky INT (J. Schobert: touchback)	2	10-10	JAX-(-4)	INT
1/3	Green Bay	C. Kmet fumble (J. Alexander FF; R. Gary FR)	2	10-14	CHI-23	TD
	,	M. Trubisky INT (A. Amos)	4	16-28	50	TD

	2020 REGULAR SEASON - SPECIAL TEAMS/MISC TAKE	AWAYS			
DATE OPPONENT	TAKEAWAY	QTR	SCORE	YD-LINE	RESULT
12/13 Houston	J. Woods FR (S. McManis FF)	4	36-7	HST-37	Punt
01/03 Green Bay	D. Houston-Carson FR (D. Harris FF)	2	7-7	GB-20	FG

	2020 REGULAR SEASON - SPECIAL TEAMS/MISC GIVE	AWAYS			
DATE OPPONENT	GIVEAWAY	QTR	. SCORE	YD-LINE	RESULT
11/16 Minnesota	D. Harris; J. Metellus FR	3	13-7	CHI-20	FG

	2020 REGULAR SEAS	ON - TURNOVERS
Offense:	21 Giveaways 85 Points (10 TD, 5 FG)	Ratio
Defense:	16 Takeaways 44 Points (5 TD, 3 FG)	-4 (18 takes, 22 gives)
Special Teams:	1 Giveaway 3 Points (0 TD, 1 FG)	Points Off Turnovers Ratio
	2 Takeaways 3 Points (0 TD, 1 FG)	-41 (47 scored, 88 allowed)



			BEARS	2020 RE	GULAR S	EASON T	HIRD DO	WN EFF	ICIENCY			
						BEARS						
Date	Opponent	3rd & 1	3rd & 2	3rd & 3	3rd & 4	3rd & 5	3rd & 6	3rd & 7	3rd & 8	3rd & 9	3rd & 10+	Total
09/13	at Detroit	0/1	1/1	0/0	0/1	0/1	0/0	0/3	0/0	0/1	1/3	2 / 11
09/20	N.Y. Giants	2/2	2/3	1/1	0/1	1/1	0/3	2/2	1/1	0/1	0 / 1	9 / 16
09/27	at Atlanta	1/1	0/1	1/1	0/0	0/2	0/2	0/1	2/4	0/1	0 / 2	4 / 15
10/04	Indianapolis	1/2	1/2	0/1	1/2	0/1	0/1	1/2	0/0	0/0	0/3	4 / 14
10/08	Tampa Bay	0/0	0/1	1/1	0/0	0/0	0/1	1/1	0/1	1/2	0/3	3 / 10
10/18	at Carolina	1/1	0/1	0/2	1/1	1/1	1/1	1/1	0/0	2/4	0/2	7 / 14
10/26	at L.A. Rams	1/1	1/1	0/0	1/2	0/1	1/2	0/1	0/1	0/1	0 / 4	4 / 14
11/01	New Orleans	1/1	0/0	1/2	0/1	1/1	0/0	1/2	0/1	0/1	1/6	5 / 15
11/08	at Tennessee	0/1	0/1	0/1	0/1	1/3	0/3	0/0	0/1	0/0	1/4	2 / 15
11/16	Minnesota	0/0	1/1	0/0	0/1	0/3	0/1	1/2	0/0	0/0	0/3	2 / 11
11/29	at Green Bay	2/2	0/0	0/0	0/0	0/0	2/2	0/1	0/0	0/1	0 / 4	4 / 10
12/06	Detroit	1/1	0/1	0/0	1/4	0/1	1/1	1/1	0/0	0/0	0/2	4 / 11
12/13	Houston	0/0	1/2	1/2	0/0	0/0	1/1	0/2	0/1	0/0	0 / 2	3 / 10
12/20	at Minnesota	2/3	1/1	1/2	1/3	0/0	0/2	0/0	0/0	0/0	1/1	6 / 12
12/27	at Jacksonville	0/0	2/3	2/2	0/0	0/2	1/1	0/1	0/0	1/1	0/2	6 / 12
01/03	Green Bay	2/4	1/3	2/3	0/0	1/1	0/1	0/1	0/0	0/0	0/2	6 / 15
	TOTALS	14 / 20	11 / 22	10 / 18	5 / 17	5 / 18	7 / 22	8 / 21	3 / 10	4 / 13	4 / 44	71 / 205
		70.0%	50.0%	55.6%	29.4%	27.8%	31.8%	38.1%	30.0%	30.8%	9.1%	34.6%
		3RD & 1-	3: 35 / 60	= 58.3%	3RD & 4-	6: 17 / 57	= 29.8%	3	RD & 7-1	0+: 19 / 8	38 = 21.6%	



FOURTH DOWN EFFICIENCY

			202	20 REGU	LAR SEA	SON FOU	RTH DOV	VN EFFI	CIENCY				
				BE	ARS					OPP	ONENT		
Date	Opponent	4th & 1	4th & 2	4th & 3	4th & 4	4th & 5+	Total	4th & 1	4th & 2	4th & 3	4th & 4	4th & 5+	Total
09/13	at Detroit	1/1	0/0	0/0	0/0	0/1	1/2	0/0	0/0	0/0	0/0	0 / 0	0/0
09/20	N.Y. Giants	0/0	1/1	0/0	0/0	0 / 0	1/1	2/2	0/0	0/0	1/1	0 / 0	3/3
09/27	at Atlanta	0/0	0/0	0/0	0/0	1/2	1/2	0/0	0/0	0/0	0/0	0 / 0	0/0
10/04	Indianapolis	0/0	0/0	0/0	0/0	0 / 0	0/0	1/1	0/0	0/0	0/0	0/1	1/2
10/08	Tampa Bay	0/0	0/0	0/0	0/0	0 / 0	0/0	1/1	0/0	0/0	0/0	0/1	1/2
10/18	at Carolina	0/0	0/0	0/0	0/0	0 / 0	0/0	1/1	0/1	0/0	0/0	0 / 0	1/2
10/26	at L.A. Rams	0/1	0/0	1/1	0/1	0/1	1/4	0/0	0/0	0/0	0/0	0 / 0	0/0
11/01	New Orleans	0/0	1/1	0/0	0/0	1/2	2/3	1/2	0/0	0/0	0/0	1/1	2/3
11/08	at Tennessee	1/2	0/0	0/0	0/0	2/2	3 / 4	0/0	0/0	0/0	0/0	0/0	0/0
11/16	Minnesota	0/0	0/0	0/0	0/0	0/2	0/2	0/0	0/0	0/0	0/0	0 / 0	0/0
11/29	at Green Bay	0/0	0/0	0/0	0/0	1/1	1/1	1/1	2/2	0/0	0/0	0/0	3/3
12/06	Detroit	0/1	0/0	0/0	0/0	0 / 0	0/1	1/2	0/0	0/0	0/0	0 / 0	1/2
12/13	Houston	0/0	0/0	0/0	0/0	0 / 0	0/0	1/2	0/0	0/0	0/0	0/1	1/3
12/20	at Minnesota	0/0	0/0	0/0	0/0	0/0	0/0	0/2	0/0	0/0	0/0	0/0	0/2
12/27	at Jacksonville	1/1	0/0	0/0	0/0	1/1	2/2	0/0	0/0	0/0	0/0	0/0	0/0
01/03	Green Bay	3 / 4	0/0	1/1	0/0	1/1	5/6	0/0	0/0	0/0	0/0	0/0	0/0
	TOTALS	6 / 10	2/2	2/2	0/1	7 / 13	17 / 28	9 / 14	2/3	0/0	1/1	1/4	13 / 22
		60.0%	100.0%	100.0%	0.0%	53.8%	60.7%	64.3%	66.7%	0.0%	100.0%	25.0%	59.1%



	BEARS 2020 REGULAR SEASON INSIDE 20 EFFICIENCY																	
								BEAR	15									
						Miss			Blk/				Di	rive En	ds		Score	Pts/
Date	Opponent	Pos	TD	PAT	2-Pt.	PAT	FG	FGA	MFG	INT	Fum	Dwns	Half	Game	Pts	TD%	Pct.	Poss
09/13	at Detroit	4	2	2	0	0	2	2	0	0	0	0	0	0	20	50.0	100.0	5.0
09/20	N.Y. Giants	2	1	1	0	0	1	1	0	0	0	0	0	0	10	50.0	100.0	5.0
09/27	at Atlanta	4	2	1	0	0	1	1	0	0	0	1	0	0	16	50.0	75.0	4.0
10/04	Indianapolis	2	1	0	1	0	1	1	0	0	0	0	0	0	11	50.0	100.0	5.5
10/08	Tampa Bay	3	2	2	0	0	1	1	0	0	0	0	0	0	17	66.7	100.0	5.7
10/18	at Carolina	4	2	2	0	0	2	2	0	0	0	0	0	0	20	50.0	100.0	5.0
10/26	at L.A. Rams	2	0	0	0	0	0	0	0	1	0	1	0	0	0	0.0	0.0	0.0
11/01	New Orleans	2	1	1	0	0	1	1	0	0	0	0	0	0	10	50.0	100.0	5.0
11/08	at Tennessee	3	2	2	0	0	1	1	0	0	0	0	0	0	17	66.7	100.0	5.7
11/16	Minnesota	1	0	0	0	0	1	1	0	0	0	0	0	0	3	0.0	100.0	3.0
11/29	at Green Bay	4	3	2	1	0	1	1	0	0	0	0	0	0	25	75.0	100.0	6.3
12/06	Detroit	4	4	3	0	1	0	0	0	0	0	0	0	0	27	100.0	100.0	6.8
12/13	Houston	4	3	3	0	0	1	1	0	0	0	0	0	0	24	75.0	100.0	6.0
12/20	at Minnesota	5	3	3	0	0	1	1	0	1	0	0	0	0	24	60.0	80.0	4.8
12/27	at Jacksonville	6	4	4	0	0	1	1	0	1	0	0	0	0	31	66.7	83.3	5.2
01/03	Green Bay	5	1	1	0	0	3	3	0	0	0	0	0	1	16	20.0	80.0	3.2
	TOTALS	55	31	27	2	1	18	18	0	3	0	2	0	1	271	56.4	89.1	4.9

	OPPONENT 2020 REGULAR SEASON INSIDE 20 EFFICIENCY																	
	OPPONENT																	
						Miss			Blk/				D	rive En	ds		Score	Pts/
Date	Opponent	Pos	TD	PAT	2-Pt.	PAT	FG	FGA	MFG	INT	Fum	Dwns	Half	Game	Pts	TD%	Pct.	Poss
09/13	at Detroit	5	2	2	0	0	2	2	0	0	0	0	0	1	20	40.0	80.0	4.0
09/20	N.Y. Giants	3	1	1	0	0	1	1	0	0	0	0	0	1	10	33.3	66.7	3.3
09/27	at Atlanta	4	2	1	0	1	2	2	0	0	0	0	0	0	19	50.0	100.0	4.8
10/04	Indianapolis	4	1	1	0	0	3	3	0	0	0	0	0	0	16	25.0	100.0	4.0
10/08	Tampa Bay	3	1	1	0	0	2	2	0	0	0	0	0	0	13	33.3	100.0	4.3
10/18	at Carolina	3	1	1	0	0	2	2	0	0	0	0	0	0	13	33.3	100.0	4.3
10/26	at L.A. Rams	4	3	3	0	0	1	1	0	0	0	0	0	0	24	75.0	100.0	6.0
11/01	New Orleans	4	1	1	0	0	2	3	1	0	0	0	0	0	13	25.0	75.0	3.3
11/08	at Tennessee	1	1	1	0	0	0	0	0	0	0	0	0	0	7	100.0	100.0	7.0
11/16	Minnesota	3	2	1	0	0	1	1	0	0	0	0	0	0	16	66.7	100.0	5.3
11/29	at Green Bay	5	4	3	0	1	0	0	0	0	0	0	0	1	27	80.0	80.0	5.4
12/06	Detroit	3	3	2	0	1	0	0	0	0	0	0	0	0	20	100.0	100.0	6.7
12/13	Houston	2	1	1	0	0	0	0	0	0	0	1	0	0	7	50.0	50.0	3.5
12/20	at Minnesota	4	2	2	0	0	2	2	0	0	0	0	0	0	20	50.0	100.0	5.0
12/27	at Jacksonville	1	0	0	0	0	1	1	0	0	0	0	0	0	3	0.0	100.0	3.0
01/03	Green Bay	4	4	4	0	0	0	0	0	0	0	0	0	0	28	100.0	100.0	7.0
	TOTALS	53	29	25	0	3	19	20	1	0	0	1	0	3	256	54.7	90.6	4.8



	BEARS 2020 REGULAR SEASON GOAL-TO-GO																	
	BEARS																	
						Miss			Blk/				Di	rive En	ds		Score	Pts/
Date	Opponent	Pos	TD	PAT	2-Pt.	PAT	FG	FGA	MFG	INT	Fum	Dwns	Half	Game	Pts	TD%	Pct.	Poss
09/13	at Detroit	2	2	2	0	0	0	0	0	0	0	0	0	0	14	100.0	100.0	7.0
09/20	N.Y. Giants	0	0	0	0	0	0	0	0	0	0	0	0	0	0	0.0	0.0	0.0
09/27	at Atlanta	3	2	1	0	0	0	0	0	0	0	1	0	0	13	66.7	66.7	4.3
10/04	Indianapolis	0	0	0	0	0	0	0	0	0	0	0	0	0	0	0.0	0.0	0.0
10/08	Tampa Bay	1	1	0	0	0	0	0	0	0	0	0	0	0	6	100.0	100.0	6.0
10/18	at Carolina	2	2	1	0	0	0	0	0	0	0	0	0	0	13	100.0	100.0	6.5
10/26	at L.A. Rams	1	0	0	0	0	0	0	0	0	0	1	0	0	0	0.0	0.0	0.0
11/01	New Orleans	1	1	1	0	0	0	0	0	0	0	0	0	0	7	100.0	100.0	7.0
11/08	at Tennessee	3	2	1	0	0	1	1	0	0	0	0	0	0	16	66.7	100.0	5.3
11/16	Minnesota	1	0	0	0	0	1	1	0	0	0	0	0	0	3	0.0	100.0	3.0
11/29	at Green Bay	4	3	2	1	0	1	1	0	0	0	0	0	0	25	75.0	100.0	6.3
12/06	Detroit	1	1	1	0	0	0	0	0	0	0	0	0	0	7	100.0	100.0	7.0
12/13	Houston	2	2	2	0	0	0	0	0	0	0	0	0	0	14	100.0	100.0	7.0
12/20	at Minnesota	3	2	2	0	0	0	0	0	1	0	0	0	0	14	66.7	66.7	4.7
12/27	at Jacksonville	4	3	3	0	0	1	1	0	0	0	0	0	0	24	75.0	100.0	6.0
01/03	Green Bay	3	1	1	0	0	2	2	0	0	0	0	0	1	13	33.3	100.0	4.3
	TOTALS	31	22	17	1	0	6	6	0	1	0	2	0	1	169	71.0	90.3	5.5



	2020 REGULAR SEASON GXG DRIVES																					
DATE	OPPONENT	STARTING QB	POSS	TD	PAT	2-PT	M-2P	ΓFG	FGA	MFG	BK-FC	PUNT	INT	FUM	SAF	DWNS	HF	GΜ	PTS	TD%	SCORE%	PTS/POSS
9/13	at Detroit	M. Trubisky	12	3	3	0	0	2	2	0	0	5	0	0	0	1	1	0	27	25.0	41.7	2.25
9/20	N.Y. Giants	M. Trubisky	9	2	2	0	0	1	2	1	0	3	2	0	0	0	0	0	17	22.2	33.3	1.89
9/27	at Atlanta	M. Trubisky	14	4	3	1	0	1	2	1	0	4	2	0	0	1	0	1	30	28.6	35.7	2.14
10/4	Indianapolis	N. Foles	11	1	0	1	1	1	1	0	0	7	1	0	0	0	1	0	11	9.1	18.2	1.00
10/8	Tampa Bay	N. Foles	11	2	2	0	0	2	2	0	0	5	1	0	0	0	0	1	20	18.2	36.4	1.82
10/18	at Carolina	N. Foles	11	2	2	0	0	3	3	0	0	4	1	0	0	0	0	1	23	18.2	45.5	2.09
10/26	at L.A. Rams	N. Foles	11	0	1	0	0	1	1	0	0	5	2	0	0	3	0	0	3	0.0	9.1	0.27
11/1	New Orleans	N. Foles	12	2	2	0	0	3	3	0	0	4	1	0	0	1	1	0	23	16.7	41.7	1.92
11/8	at Tennessee	N. Foles	13	2	2	0	0	1	1	0	0	6	0	2	0	1	1	0	17	15.4	23.1	1.31
11/16	Minnesota	N. Foles	11	0	1	0	0	2	2	0	0	5	1	1	0	2	0	0	6	0.0	27.3	0.55
11/29	at Green Bay	M. Trubisky	9	3	2	1	1	1	1	0	0	2	2	1	0	0	0	0	25	33.3	44.4	2.78
12/6	Detroit	M. Trubisky	11	4	4	0	0	1	1	0	0	4	0	1	0	1	0	0	30	36.4	45.5	2.73
12/13	Houston	M. Trubisky	11	4	4	0	0	2	2	0	0	5	0	0	1	0	0	0	34	36.4	54.5	3.09
12/20	at Minnesota	M. Trubisky	10	3	3	0	0	4	4	0	0	1	1	0	0	0	1	0	33	30.0	70.0	3.30
12/27	at Jacksonville	M. Trubisky	12	5	5	0	0	2	2	0	0	3	1	0	0	0	0	1	41	41.7	58.3	3.42
1/3	Green Bay	M. Trubisky	9	1	1	0	0	3	3	0	0	1	1	1	0	1	0	1	16	11.1	44.4	1.78
	M. TRUBISKY		97	29	27	2	1	17	19	2	0	28	9	3	1	4	2	3	253	29.9	47.4	2.61
	TOTALS:																					
	N. FOLES TOTALS:		80	9	10	1	1	13	13	0	0	36	7	3	0	7	3	2	103	11.3	28.8	1.29
	2020 TOTALS		177	38	37	3	2	30	32	2	0	64	16	6	1	11	5	5	356	21.5	39.0	2.01

Report only includes Starting QB stats.

	OPPONENTS GXG DRIVES																					
DATE	OPPONENT	STARTING QB	POSS	TD	PAT	2-PT	M-2P1	FG	FGA	MFG	BK-FC	PUNT	INT	FUM	SAF	DWNS	HF	GM	PTS	TD%	SCORE%	PTS/PO
9/13	at Detroit	M. Stafford	12	2	2	0	0	3	4	1	0	4	1	0	0	0	0	1	23	16.7	41.7	1.92
9/20	N.Y. Giants	D. Jones	10	1	1	0	0	2	3	1	0	3	1	1	0	0	0	1	13	10.0	30.0	1.30
9/27	at Atlanta	M. Ryan	14	3	3	0	0	2	3	1	0	6	1	0	0	0	1	0	26	21.4	35.7	1.86
10/4	Indianapolis	P. Rivers	11	1	1	0	0	4	4	0	0	5	0	0	0	1	0	0	19	9.1	45.5	1.73
10/8	Tampa Bay	T. Brady	11	1	1	0	0	4	4	0	0	3	0	1	0	1	1	0	19	9.1	45.5	1.73
10/18	at Carolina	T. Bridgewater	11	1	1	0	0	3	4	1	0	1	2	1	0	1	1	0	16	9.1	36.4	1.45
10/26	at L.A. Rams	J. Goff	13	3	3	0	0	1	2	1	1	5	0	1	0	0	1	1	24	23.1	30.8	1.85
11/1	New Orleans	D. Brees	13	2	2	0	0	4	5	1	0	4	0	0	0	1	1	0	26	15.4	46.2	2.00
11/8	at Tennessee	R. Tannehill	12	2	3	0	0	1	1	0	0	8	0	0	0	0	0	1	17	16.7	25.0	1.42
11/16	Minnesota	K. Cousins	13	2	1	1	0	2	2	0	0	5	1	1	0	0	1	1	19	15.4	30.8	1.46
11/29	at Green Bay	A. Rodgers	9	5	6	0	0	0	0	0	0	2	0	0	0	0	1	1	34	55.6	55.6	3.78
12/6	Detroit	M. Stafford	12	5	5	0	0	0	0	0	0	3	1	0	0	1	1	1	34	41.7	41.7	2.83
12/13	Houston	D. Watson	11	1	1	0	0	0	0	0	0	4	0	2	0	2	1	1	7	9.1	18.2	0.64
12/20	at Minnesota	K. Cousins	10	3	3	0	0	2	2	0	0	2	1	0	0	2	0	0	27	30.0	50.0	2.70
12/27	at Jacksonville	M. Glennon	11	2	2	0	0	1	1	0	0	6	2	0	0	0	0	0	17	18.2	27.3	1.55
1/3	Green Bay	A. Rodgers	8	5	5	0	0	0	0	0	0	2	0	1	0	0	1	0	35	62.5	62.5	4.38
	2020 TOTALS		181	39	40	1	0	29	35	6	1	63	10	8	0	9	10	8	356	21.5	38.1	1.97

Report only includes Starting QB stats.



BEARS 2020 REGULAR SEASON SCORING DRIVES										
			DRIVE				FIRST			
DATE	OPPONENT	ACQUIRED	START	PLAYS	YARDS	Q TIME	DOWNS	SCORING PLAY	СНІ	OPF
09/13	at Detroit	Kickoff	CHI 25	10	58	Q1 5:00	3	C. Santos: 35-yard FG	3	3
		Kickoff	CHI 23	8	67	Q2 3:31	4	C. Santos: 28-yard FG	6	6
		Kickoff	CHI 41	11	59	Q3 4:40	4	Q4: J. Graham: 2-yard pass from M. Trubisky	13	23
		Missed FG	CHI 45	5	55	Q4 1:04	4	J. Wims: 1-yard pass from M. Trubisky	20	23
		Interception	DET 37	2	37	Q4 0:41	2	A. Miller: 27-yard pass from M. Trubisky	27	23
09/20	N.Y. Giants	Kickoff	CHI 18	12	82	Q1 7:35	4	D. Montgomery: 28-yard pass from M. Trubisky	7	0
		Fumble	NYG 20	4	4	Q1 1:36	0	C. Santos: 34-yard FG	10	0
		Punt	CHI 20	11	80	Q2 5:15	5	D. Mooney: 15-yard pass from M. Trubisky	17	0
09/27	at Atlanta	Kickoff	CHI 25	12	58	Q1 7:00	4	C. Santos: 35-yard FG	3	6
		Kickoff	CHI 25	7	75	Q2 2:47	4	J. Graham: 2-yard pass from M. Trubisky	10	16
		Punt	CHI 38	9	62	Q4 2:50	4	J. Graham: 3-yard pass from N. Foles	16	26
		Punt	CHI 45	3	55	Q4 0:59	2	A. Robinson II: 37-yard pass from N. Foles	23	26
		Punt	ATL 44	5	44	Q4 2:06	2	A. Miller: 28-yard pass from N. Foles	30	26
10/04	Indianapolis	Punt	CHI 7	9	84	Q2 4:55	3	C. Santos: 27-yard FG	3	7
		Kickoff	CHI 10	8	90	Q4 2:12	5	A. Robinson II: 16-yard pass from N. Foles	11	19
10/08	Tampa Bay	Kickoff	CHI 25	10	75	Q2 5:15	5	D. Montgomery: 3-yard run	7	13
		Fumble	TB 27	4	27	Q2 0:55	2	J. Graham: 12-yard pass from N. Foles	14	13
		Punt	CHI 12	12	59	Q3 7:13	4	Q4: C. Santos: 47-yard FG	17	16
		Punt	CHI 48	9	32	Q4 1:08	2	C. Santos: 38-yard FG	20	19
10/18	at Carolina	Interception	CAR 7	3	7	01 1:36	1	C. Kmet: 9-yard pass from N. Foles	7	0
,		Punt	CHI 39	11	48	Q2 5:58		C. Santos: 31-yard FG	10	3
		Kickoff	CHI 25	9	38	Q2 1:58		C. Santos: 55-yard FG	13	6
		Missed FG	CHI 44	10	56	Q3 4:29		N. Foles: 1-yard run	20	6
		Kickoff	CHI 25	10	62	Q4 3:52		C. Santos: 31-yard FG	23	13
10/26	at L.A. Rams	Kickoff	CHI 18	8	58	01 4:44		Q2: C. Santos: 42-yard FG	3	7
11/01	New Orleans	Kickoff	CHI 25	14	49	Q1 7:00		C. Santos: 44-yard FG	3	3
11/01	New Offeatis	Missed FG	CHI 20	4	80	02 2:28		A. Robinson II: 24-yard pass from N. Foles	10	3
		Punt	CHI 39	7	50	02 2:13		C. Santos: 29-yard FG	13	3
		Kickoff	CHI 25	, 11	75	Q4 6:25		D. Mooney: 3-yard pass from N. Foles	20	
		Punt		12	35	Q4 1:38		C. Santos: 51-yard FG	23	
11 /00	at Tennessee		CHI 33	15	63			Q4: C. Santos: 22-yard FG	3	17
11/06	at rennessee	Kickoff	CHI 25	9	75	Q3 7:11 Q4 3:04		R. Nall: 6-yard pass from N. Foles	10	
		Punt	CHI 20	8	75 80	Q4 0:58		J. Graham: 8-yard pass from N. Foles	17	24
								· · · · · · · · · · · · · · · · · · ·		
11/16	Minnesota	Kickoff		14	70	Q1 5:57		C. Santos: 23-yard FG	3 6	7 7
		Interception			21	Q2 1:02		C. Santos: 42-yard FG	ь 13	7
		Kickoff	0	0	0	Q3 0:14		C. Patterson: 104-yard run		
11/29	at Green Bay	Kickoff	CHI 32	6	59	Q1 2:08		C. Santos: 27-yard FG	3	6
		Kickoff	CHI 13	14	87	Q2 2:52		A. Robinson II: 1-yard pass from M. Trubisky	10	
		Kickoff	CHI 35	13	65	Q3 4:24		Q4: A. Robinson II: 6-yard pass from M. Trubisky		41
		Punt	CHI 18	15	82	Q4 5:16		D. Montgomery: 3-yard pass from M. Trubisky	25	
12/06	Detroit	Kickoff	CHI 46	6	27	Q1 2:23		C. Santos: 45-yard FG	3	0
		Downs	CHI 29	6	71	Q1 3:16	4	D. Montgomery: 13-yard run	9	0
		Kickoff	CHI 25	10	75	Q1 5:05		Q2: C. Patterson: 5-yard run	16	6
		Kickoff	CHI 32	6	68	Q2 1:46		D. Montgomery: 4-yard run	23	
		Kickoff	CHI 28	12	72	Q3 7:32	5	Q4: C. Kmet: 11-yard pass from M. Trubisky	30	20
12/13	Houston	Punt	CHI 20	1	80	Q1 0:12	1	D. Montgomery: 80-yard run	7	0
		Punt	CHI 21	12	79	Q1 6:46	7	Q2: J. Graham: 5-yard pass from M. Trubisky	14	•
		Kickoff	CHI 34	5	66	Q2 2:42	5	D. Mooney: 12-yard pass from M. Trubisky	23	
		Punt	CHI 23	11	77	Q2 1:37	5	A. Robinson II: 3-yard pass from M. Trubisky	30	
		Kickoff	CHI 23	7	56	Q3 4:23	2	C. Santos: 39-yard FG	33	
		Downs	HOU 42	8	28	Q4 4:13	2	C. Santos: 32-yard FG	36	7

	TOTALS			580	3,855	250:49	240			
	AVG			8.4	55.9	3:38.10	3.5			
		Punt	CHI 11	11	87	Q3 6:50	3	C. Santos: 20-yard FG	16	21
		Kickoff	CHI 29	13	62	Q2 3:54	5	C. Santos: 27-yard FG	13	21
		Fumble	GB 20	4	8	Q2 2:12	0	C. Santos: 30-yard FG	10	7
01/03	Green Bay	Kickoff	CHI 40	14	60	Q1 7:29	5	D. Montgomery: 2-yard run	7	0
		Punt	JAX 48	9	48	Q3 4:08	4	Q4: A. Pierce: 3-yard run	41	10
		Interception	JAX 25	2	25	Q3 0:33	1	J. Graham: 22-yard pass from M. Trubisky	34	10
		Punt	CHI 46	8	54	Q3 4:01	4	D. Montgomery: 6-yard run	27	10
		Kickoff	CHI 23	11	77	Q3 5:46	5	M. Trubisky: 6-yard run	20	10
		Interception	JAX 32	2	10	Q2 0:08	1	C. Santos: 40-yard FG	13	10
		Punt	CHI 35	8	63	Q1 3:12	3	Q2: C. Santos: 20-yard FG	10	3
12/27	at Jacksonville	Kickoff	CHI 25	10	75	Q1 4:56	5	J. Graham: 5-yard pass from M. Trubisky	7	3
		Downs	MIN 29	4	5	Q4 0:58	0	C. Santos: 42-yard FG	33	27
		Kickoff	CHI 28	8	42	Q3 4:05	2	Q4: C. Santos: 48-yard FG	30	20
		Kickoff	CHI 25	11	75	Q3 5:24	5	D. Montgomery: 14-yard run	27	17
		Downs	MIN 34	6	17	Q2 2:13	1	C. Santos: 35-yard FG	20	7
		Punt	CHI 24	13	76	Q2 7:19	6	D. Montgomery: 1-yard run	17	7
		Kickoff	CHI 25	8	51	Q1 3:30	3	C. Santos: 42-yard FG	10	7
12/20	at Minnesota	Punt	CHI 42	5	58	Q1 2:07	3	D. Mooney: 8-yard pass from M. Trubisky	7	0

OPPONENTS SCORING DRIVES

BEARS OPPONENTS 2020 REGULAR SEASON SCORING DRIVES										
			DRIVE				FIRST			
DATE	OPPONENT	ACQUIRED	START	PLAYS	YARDS	Q TIME	DOWNS	SCORING PLAY	CHI	OPP
09/13	at Detroit	Downs	DET 35	7	56	Q1 2:27	3	M. Prater: 27-yard FG	0	3
		Punt	DET 13	12	73	Q2 5:11	4	M. Prater: 32-yard FG	3	6
		Punt	CHI 48	4	48	Q2 0:21	3	D. Swift: 1-yard run	6	13
		Kickoff	DET 28	8	72	Q3 4:23	5	T. Hockenson: 4-yard pass from M. Stafford	6	20
		Punt	DET 10	8	64	Q3 4:10	4	M. Prater: 44-yard FG	6	23
09/20	N.Y. Giants	Interception	CHI 25	4	4	Q3 1:31	0	G. Gano: 39-yard FG	17	3
		Punt	NYG 5	11	95	Q3 4:39	7	Q4: D. Lewis: 1-yard run	17	10
		Interception	NYG 34	10	47	Q4 4:31	4	G. Gano: 37-yard FG	17	13
09/27	at Atlanta	Missed FG	ATL 36	3	64	Q1 1:09	2	H. Hurst: 1-yard pass from M. Ryan	0	6
		Punt	ATL 36	12	53	Q2 6:18	4	Y. Koo: 29-yard FG	3	9
		Punt	ATL 38	5	62	Q2 1:17	2	B. Hill: 35-yard run	3	16
		Kickoff	ATL 25	7	75	Q3 2:26	5	T. Gurley II: 10-yard run	10	23
		Interception	CHI 19	4	1	Q3 0:55	0	Y. Koo: 36-yard FG	10	26
10/04	Indianapolis	Punt	IND 47	6	53	Q1 3:35	3	M. Alie-Cox: 13-yard pass from P. Rivers	0	7
		Kickoff	IND 30	14	67	Q2 5:37	5	R. Blankenship: 21-yard FG	3	10
		Punt	IND 45	8	43	Q2 1:59	2	R. Blankenship: 30-yard FG	3	13
		Punt	IND 20	10	54	Q3 5:11	2	R. Blankenship: 44-yard FG	3	16
		Interception	IND 22	13	66	Q4 7:12	4	R. Blankenship: 30-yard FG	3	19
10/08	Tampa Bay	Kickoff	TB 25	11	54	Q1 5:12	3	R. Succop: 39-yard FG	0	3
		Interception	50 yard line	5	50	Q1 2:31	2	M. Evans: 2-yard pass from T. Brady	0	10
		Punt	TB 10	13	73	Q2 6:56	5	R. Succop: 35-yard FG	0	13
		Punt	TB 32	5	40	Q3 3:11	1	R. Succop: 46-yard FG	14	16
		Kickoff	TB 27	10	66	Q4 5:45	4	R. Succop: 25-yard FG	17	19
10/18	at Carolina	Kickoff	CAR 25	14	72	Q1 6:33	6	J. Slye: 21-yard FG	7	3
		Kickoff	CAR 25	13	73	Q2 6:09	6	J. Slye: 20-yard FG	10	6
		Kickoff	CAR 25	9	75	Q3 3:33	5	Q4: M. Davis: 1-yard run	20	13
		Kickoff	CAR 35	5	35	Q4 1:33	1	J. Slye: 48-yard FG	23	16
10/26	at L.A. Rams	Punt	LAR 48	7	52	Q1 2:38	4	J. Reynolds: 4-yard pass from J. Goff	0	7
		Punt	LAR 38	6	58	Q2 3:10	2	S. Sloman: 22-yard FG	3	10
		Punt	LAR 45	7	55	Q3 2:21	5	M. Brown: 1-yard run	3	17
		Interception	LAR 20	8	80	Q3 3:33	5	G. Everett: 12-yard pass from J. Goff	3	24
11/01	New Orleans	Kickoff	NO 25	12	55	Q1 6:47	3	W. Lutz: 38-yard FG	0	3
		Kickoff	NO 32	9	68	Q2 1:36	5	J. Cook: 16-yard pass from D. Brees	13	10
		Punt	CHI 16	4	7	Q3 1:32	0	W. Lutz: 27-yard FG	13	13
		Interception	CHI 39	8	19	Q3 3:30	1	W. Lutz: 39-yard FG	13	16
		Downs	NO 36	7	64	Q4 4:14	5	T. Hill: 20-yard pass from D. Brees	13	23
		Punt	NO 32	7	52	OT 2:12	4	W. Lutz: 35-yard FG	23	26
11/08	at Tennessee	Punt	TEN 22	8	56	Q1 4:09	2	S. Gostkowski: 40-yard FG	0	3
		Punt	TEN 9	12	91	Q2 6:10	4	A. Brown: 40-yard pass from R. Tannehill	0	10
		Kickoff	TEN 24	8	76	Q4 4:20	4	J. Smith: 2-yard pass from R. Tannehill	3	24
11/16	Minnesota	Interception	CHI 41	6	41	Q1 3:05	2	A. Thielen: 17-yard pass from K. Cousins	0	7
		Muffed Punt		4	1	Q3 0:54		D. Bailey: 37-yard FG	13	10
		Punt	MIN 15	7	60	Q3 3:20		D. Bailey: 43-yard FG	13	13
		Punt	MIN 37	9	63	Q4 4:43		A. Thielen: 6-yard pass from K. Cousins	13	19
11/29	at Green Bay	Kickoff	GB 25	14	75	Q1 7:38		D. Adams: 12-yard pass from A. Rodgers	0	6
,		Kickoff	GB 25	9	75	Q1 5:19		Q2: M. Lewis: 5-yard pass from A. Rodgers	3	13
		Interception		13	80	Q2 7:50		A. Lazard: 2-yard pass from A. Rodgers	3	20
		Interception		4	53	Q3 2:15		R. Tonyan: 39-yard pass from A. Rodgers	10	34
		Punt	GB 34	9	66	Q3 4:57		J. Williams: 13-yard run	10	41
12/06	Detroit	Kickoff	DET 28	12	72	Q1 5:58		A. Peterson: 3-yard run	9	6
, 00		Punt	DET 28	4	72	Q2 1:58		Q. Cephus: 49-yard pass from M. Stafford		
		Punt	DET 34	10	66	Q3 5:07		J. James: 9-yard pass from M. Stafford		20
		Punt	DET 4	7	96	Q4 2:15		M. Jones Jr.: 25-yard pass from M. Stafford		27
		Fumble	CHI 7	2	7	Q4 0:11		A. Peterson: 5-yard run		34
12/13	Houston	Kickoff	HOU 14	8	86	Q2 4:20		<u> </u>	14	
12/15	HUUSUUII	KILKUII	1100 14	0	00	ų2 4:2U	→	K. Coutee: 5-yard pass from D. Watson	17	

OPPONENTS SCORING DRIVES

	TOTALS			562	4,033	264:44 240			
	AVG			8.3	59.3	3:53.59 3.5			
		Interception	CHI 26	3	26	Q4 0:17 2	D. Adams: 6-yard pass from A. Rodgers	16	35
		Downs	GB 24	12	76	Q4 7:35 6	A. Jones: 4-yard run	16	28
		Fumble	CHI 22	6	22	Q2 3:39 2	D. Dafney: 13-yard pass from A. Rodgers	10	21
		Kickoff	GB 22	3	78	Q2 1:37 1	M. Valdes-Scantling: 72-yard pass from A. Rodgers	10	14
01/03	Green Bay	Kickoff	GB 20	12	80	Q1 7:36 5	Q2: R. Tonyan: 3-yard pass from A. Rodgers	7	7
		Punt	JAX 36	6	64	Q4 2:12 2	L. Shenault Jr.: 34-yard pass from M. Glennon	41	17
		Kickoff	JAX 30	10	70	Q2 4:56 5	D. Chark Jr.: 20-yard pass from M. Glennon	10	10
12/27	at Jacksonville	Kickoff	JAX 21	12	71	Q1 6:46 4	A. Rosas: 26-yard FG	0	3
		Kickoff	MIN 25	11	75	Q4 5:28 5	T. Conklin: 20-yard pass from K. Cousins	30	27
		Kickoff	MIN 25	7	71	Q3 2:52 3	D. Bailey: 22-yard FG	27	20
		Kickoff	MIN 25	8	75	Q3 4:06 6	D. Cook: 1-yard run	20	17
		Kickoff	MIN 25	12	69	Q2 3:08 5	D. Bailey: 24-yard FG	20	10
12/20	at Minnesota	Kickoff	MIN 25	8	75	Q1 4:15 4	A. Thielen: 3-yard pass from K. Cousins	7	7

	2020 REGULAR SEASON											
			OFF	ENSE			DEF	ENSE				
DATE	OPPONENT	TOTAL	RUSH	PASS	*POINTS SCORED	TOTAL	RUSH	PASS	*POINTS SCORED			
09/13	at Detroit	17	7	20	T-9	29	T-23	27	T-16			
09/20	N.Y. Giants	23	T-9	29	T-21	16	11	19	T-3			
09/27	at Atlanta	17	11	23	20	15	17	17	9			
10/04	Indianapolis	24	20	21	25	8	16	9	7			
10/08	Tampa Bay	27	27	23	27	9	16	10	4			
10/18	at Carolina	28	28	23	27	7	14	10	7			
10/26	at L.A. Rams	29	32	25	27	10	15	8	7			
11/01	New Orleans	29	31	22	28	12	16	13	8			
11/08	at Tennessee	29	32	21	29	9	14	7	7			
11/16	Minnesota	31	32	25	31	10	14	12	7			
[bye]		31	32	25	31	9	14	10	6			
11/29	at Green Bay	31	32	23	29	14	20	11	8			
12/06	Detroit	30	31	23	28	15	17	17	12			
12/13	Houston	28	28	24	25	13	17	15	T-9			
12/20	at Minnesota	27	24	22	T-23	14	16	13	10			
12/27	at Jacksonville	25	24	22	18	11	15	13	9			
01/03	Green Bay	26	25	22	T-22	11	15	12	14			

^{*}Points per game

DATE	OPPONENT	QTR	BEARS PLAYER	VDS	DOWN	DESIII T	OTR	(20+ YARDS)	YDS.	DOWN	RESULT
00/12				77	1 10 CIU 22	Field Goal	QTR 1	Matthew Stafford - Outstan Section			Field Goa
09/13	at Detroit		Mitchell Trubisky -> Allen Robinson II					Matthew Stafford -> Quintez Cephus		1-10-CHI 31	Field Go
			Mitchell Trubisky -> Allen Robinson II			Touchdown		Matthew Stafford -> Marvin Hall		1-10-DET 13	
		4	Mitchell Trubisky -> Anthony Miller		1-10-DET 27	Touchdown	2	Matthew Stafford -> Marvin Jones Jr.	21	3-10-50	Field Go
				Т			2	Matthew Stafford -> T.J. Hockenson		1-10-CHI 25	Touchdov End Gam
							4	Matthew Stafford -> Danny Amendola	32	3-7-CHI 48	Ellu Gall
09/20	NV	1	Mitchell Trubisky -> David	28	3-7-NYG 28	Touchdown	2	Daniel Jones -> Sterling Shepard	24	1-10-NYG 25	Missed F
03,20	Giants		Montgomery	Т	3 / 111020		3	Daniel Jones -> Golden Tate III		1-10-NYG 23	Touchdov
	Giunts		y	•			4	Daniel Jones -> Evan Engram		3-10-NYG 40	End Gam
00/27	at Atlanta	3	Nick Foles - Tarik Cohon	20	2 10 ATL 4F	Interception		Matt Ryan -> Calvin Ridley			Touchdov
09/27	at Atlanta	4	Nick Foles -> Tarik Cohen Nick Foles -> Jimmy Graham		2-10-ATL 45 3-8-ATL 38	Downs	3	Matt Ryan -> Calvin Ridley		1-10-ATL 36 1-10-CHI 34	Touchdo
		4	,	29	4-6-CHI 42	Touchdown	3	Matt Ryan -> Brian Hill		1-10-CTI 34	Punt
		4	,	37	2-6-ATL 37	Touchdown	-	Matt Nyan > Dhan i iii		1 10 A1E 33	
		4	Nick Foles -> Anthony Miller	T	3-8-ATL 28	Touchdown					
			THER I GIES & PARTIEUM, PARTIE	28							
				Т							
10/04	Indianapol	2	Nick Foles -> Darnell Mooney	33	1-10-CHI 7	Field Goal	1	Philip Rivers -> Zach Pascal	36	3-9-IND 46	Touchdox
10/04	is	2	Nick Foles -> Allen Robinson II	27	2-8-CHI 42	Field Goal	3	Philip Rivers -> Marcus Johnson		3-3-IND 27	Field Go
	13	4	Nick Foles -> Allen Robinson II	25	1-10-CHI 21	Touchdown	-	Timp Rivers > Marcus Johnson	۷,	3 3 1140 27	1101000
		4	Nick Foles -> Allen Robinson II	22	1-10-IND 38	Touchdown					
10 /00	Tamas	1				Interception	1	Tom Drade, a Tolor Johnson	25	2.4.011.44	Touchdov
10/08	Tampa Bay	2	Nick Foles -> Allen Robinson II Nick Foles -> Cordarrelle Patterson	24 25	1-10-CHI 25 1-10-TB 28	Touchdown	1	Tom Brady -> Tyler Johnson Tom Brady -> Cameron Brate		2-4-CHI 44 3-15-TB 45	Punt
	Jay	-	NICK COIES -> COIDATTEILE PALLETSON	25	1-1U-1D 26	. GueriaovvII	4	Tom Brady -> Cameron Brate Tom Brady -> Rob Gronkowski	23	2-11-50	Field Go
10 /10	at Carel'-	4	Niek Folos y Allen Debinser "	22	2.0.00.40	Field Goal	1				Field Go
10/18	at Carolin	4	Nick Foles -> Allen Robinson II	23	3-9-CAR 49	rieiu Goal		Teddy Bridgewater -> DJ Moore		1-15-CAR 20	
	a						3	Teddy Bridgewater -> Robby		3-3-CAR 10	Fumble Missed F
							4	Anderson		2-10-CAR 20 1-10-CAR 35	Field Go
							4	Teddy Bridgewater -> Robby	38	1-1U-LAR 35	rieiu uo
								Anderson			
		_				51116	_	Teddy Bridgewater -> DJ Moore			51.116
10/26	at L.A.	1	Nick Foles -> Cole Kmet		1-10-CHI 18	Field Goal	2	Jared Goff -> Johnny Mundt		1-10-CHI 46	Field Go
	Rams	4			1-10-CHI 38	Downs	3	Jared Goff -> Josh Reynolds	21	3-5- 50	Touchdou
11/01	New	2	Nick Foles -> Darnell Mooney	50	2-5-CHI 25	Touchdown	1	Drew Brees -> Alvin Kamara	47	2-8-NO 14	Missed F
	Orleans	2	Nick Foles -> Allen Robinson II	24	2-9-NO 24	Touchdown	4	Drew Brees -> Taysom Hill	20	1-10-CHI 20	Touchdou
		4	Nick Foles -> Allen Robinson II	Т	1-10-CHI 49	Touchdown			Т		
				28							
11/08	at Tennes	1	Nick Foles -> Jimmy Graham	24	2-2-CHI 33	Downs	1	Ryan Tannehill -> A.J. Brown	38	1-10-TEN 34	Field Go
	see	3	Nick Foles -> Anthony Miller	34	2-13-CHI 26	Punt	2	Ryan Tannehill -> A.J. Brown	40	3-2-CHI 40	Touchdov
		3	Nick Foles -> Darnell Mooney	22	1-10-CHI 39	Fumble	4	Ryan Tannehill -> Jonnu Smith	т	2-10-CHI 32	Touchdov
		3	Nick Foles -> Allen Robinson II	23	2-7-CHI 36	Field Goal			30		
		4	Nick Foles -> Allen Robinson II	27	2-5-CHI 30	Touchdown					
11/16	Minnesota	1	Nick Foles -> Allen Robinson II	24	1-10-MIN 43	Field Goal	2	Kirk Cousins -> Justin Jefferson	23	3-5-MIN 30	Punt
		2	Nick Foles -> Anthony Miller	21	1-10-MIN 45	Field Goal	3	Kirk Cousins -> Justin Jefferson	54	3-11-MIN 14	Field Go
							4	Kirk Cousins -> Kyle Rudolph	22	1-20-CHI 48	Touchdou
							4	Kirk Cousins -> Kyle Rudolph	21	2-6-MIN 39	Punt
11/29	at Green	2	Mitchell Trubisky -> Allen Robinson II	20	2-2-CHI 29	Interception	3	Aaron Rodgers -> Robert Tonyan	39	2-8-CHI 39	Touchdov
	Bay						3	Aaron Rodgers -> Equanimeous St.	т	3-10-GB 34	Touchdov
	,							Brown	24		
12/06	Detroit	2	Mitchell Trubisky -> Allen Robinson II	21	3-6-CHI 29	Touchdown	1	Matthew Stafford -> Mohamed Sanu	21	1-10-DET 20	Downs
12,00	Detroit		Mitchell Trubisky -> Darnell Mooney		3-7-DET 45	Touchdown	2	Matthew Stafford -> Marvin Jones Jr.		3-12-DET 26	Touchdox
			,				2	Matthew Stafford -> Quintez Cephus			Touchdou
							2	Matthew Stafford -> Marvin Jones Jr.		3-10-DET 31	End Hal
							3	Matthew Stafford -> T.J. Hockenson		1-10-CHI 34	Touchdo
							4	Matthew Stafford -> Danny		3-7-DET 28	Intercepti
							4	Amendola		1-10-DET 18	Touchdo
							4	Matthew Stafford -> Danny	22	1-10-CHI 25	Touchdou
								Amendola	25		
								Matthew Stafford -> Marvin Jones Jr.	T		
12/13	Houston	2	Mitchell Trubisky -> Allen Robinson II	22	1-10-CHI 35	Touchdown	2	Deshaun Watson -> Duke Johnson		3-3-HOU 33	Touchdou
-,		3	Mitchell Trubisky -> Allen Robinson II			Field Goal	Ī	> Danc joinison	.5		220
12/20	at Minnes	1	Mitchell Trubisky -> Allen Robinson II			Touchdown	1	Kirk Cousins -> Irv Smith Jr.	71	3-2-MIN 33	Touchdox
12/20		3	Mitchell Trubisky -> Darnell Mooney		2-7-CHI 41	Field Goal	1	Kirk Cousins -> Justin Jefferson		1-10-CHI 33	Touchdo
	ota		Mitchell Trubisky -> Allen Robinson II			Interception		Kirk Cousins -> Justin Jefferson		1-10-LHI 33 1-10-MIN 25	Field Go
		7		دد	2 / CHI 40	стсерион	3			1-10-MIN 25	Field Go
							4		30 20	1-10-CHI 49 1-10-CHI 20	Touchdo
							7	Kirk Cousins -> Tyler Conklin	20 T	1-10-CHI 20	routhull
42/27		1	Mindre Harmanian Ave. Co. 11		2 42 5::: 25	Touchdow	2	Mile Classes B. C.		2 40 5::: 2	Touchd -
12/27	at Jackson	1	Mitchell Trubisky -> Allen Robinson II		2-12-CHI 33	Touchdown	2	Mike Glennon -> DJ Chark Jr.		2-10-CHI 20	Touchdo
	ville	1	Mitchell Trubisky -> Jimmy Graham		1-10-CHI 35	Field Goal	4	Mike Glennon -> Laviska Shenault Jr.		3-2-CHI 34	Touchdou
			Mitchell Trubisky -> David		1-10-CHI 35	Touchdown			34		
		3	Montgomery	22	2-7-JAX 22	Touchdown			т		
				_							
			Mitchell Trubisky -> Jimmy Graham	Т			_				
01/03	Green Bay	3 4	Mitchell Trubisky -> Darnell Mooney	53	2-8-CHI 38 4-6-CHI 49	Field Goal End Game	2	Aaron Rodgers -> Marquez Valdes- Scantling	72 T	3-4-GB 28	Touchdox

DATE	OPPONENT	GAIN	RUSHES PLAYER	QTR	RESULT	GAIN	RECEPTIONS PLAYER	QTR.	RESULT	GAIN	RETURNS PLAYER	QTR	RESUL
09/13	at Detroit	13	Cordarrelle Patterson	1	Downs	22	Allen Robinson II	2	FG	36	Cordarrelle Patterson (KR)	2	Half
		16	Tarik Cohen	1	FG	22	Allen Robinson II	3	TD	45	Cordarrelle Patterson (KR)	3	TD
		10	David Montgomery	3	Punt	27t	Anthony Miller	4	TD				
		20	Mitchell Trubisky	4	Punt		,						
09/20	N.Y. Giants	10	Cordarrelle Patterson	2	Punt	28t	David Montgomery	1	TD	30	Cordarrelle Patterson (KR)	3	Pun
33,20		11	David Montgomery	4'	Miss FG		David Montgomery			30	Cordarrelle Patterson (KR)	4	INT
		10	David Montgomery	4'	Miss FG						Cordanciae i decersori (kiri)		
		12	Mitchell Trubisky	4'	Miss FG								
		23	David Montgomery	4	Miss FG								
20 (27		17		1	Miss FG	20	TII. C-b	3	INT	40	C	3	INT
09/27	at Atlanta	45	Tarik Cohen	2	TD	29	Tarik Cohen	4	Downs	40	Cordarrelle Patterson (KR)	3	""
		10	Mitchell Trubisky	4	TD	29	Jimmy Graham	4	TD				
			David Montgomery				Ted Ginn Jr.						
		11	David Montgomery	4	Game	37t	Allen Robinson II	4	TD				
						28t	Anthony Miller	4	TD				
10/04	Indianapolis					33	Darnell Mooney	2'	FG				
						27	Allen Robinson II	2'	FG				
						25	Allen Robinson II	4'	TD				
						22	Allen Robinson II	4	TD				
0/08	Tampa Bay					24	Allen Robinson II	1	INT	32	Cordarrelle Patterson (KR)	1	Punt
						25	Cordarrelle Patterson	2	TD	47	Cordarrelle Patterson (KR)	1	Punt
										40	Cordarrelle Patterson (KR)	3	Punt
10/18	at Carolina	11	David Montgomery	3	TD	23	Allen Robinson II	4	FG				
		12	David Montgomery	4	FG								
10/26	at L.A. Rams	11	David Montgomery	3	INT	38	Cole Kmet	1	FG				
			,			42	Allen Robinson II	4	Downs				
11/01	New Orleans	38	David Montgomery	2	FG	50	Darnell Mooney	2'	TD	32	Cordarrelle Patterson (KR)	3	INT
11/01	ivew offeatis	30	David Montgomery	-		24t	Allen Robinson II	2'	TD	"	Cordanelle Patterson (KK)]	
						28	Allen Robinson II	4	TD				
		11		2	Punt	24		1	Downs	-			
11/08	at Tennessee	"	Barkevious Mingo	2	Punt		Jimmy Graham						
						34	Anthony Miller	3	Punt				
						22	Darnell Mooney	3	Fumble				
						23	Allen Robinson II	3	FG				
						27	Allen Robinson II	4	TD				
11/16	Minnesota					24	Allen Robinson II	1	FG	33	Khalil Mack (INT)	2	INT
						21	Anthony Miller	2	FG	104t	Cordarrelle Patterson (KR)	3	TD
										31	Cordarrelle Patterson (KR)	4	Punt
										32	Anthony Miller (PR)	4	Punt
11/29	at Green Bay	57	David Montgomery	1	FG	20	Allen Robinson II	2	INT				
		11	Mitchell Trubisky	2	TD								
		10	David Montgomery	4	TD								
12/06	Detroit	12	Cordarrelle Patterson	1'	TD	21	Allen Robinson II	2	TD	45	Cordarrelle Patterson (KR)	1	FG
,	betron	13	Cordarrelle Patterson	1'	TD	21	Darnell Mooney	4	TD		Cordanciae i decersori (kiri)	'	
		13t	David Montgomery	1'	TD		Darrien Mouney	Ė					
		10	David Montgomery	2	TD								
		13		3	TD								
12.42	Harrist.		Cordarrelle Patterson			22	Aller Debi: "	2	TD				
12/13	Houston	80t	David Montgomery	1	TD	22	Allen Robinson II						
		13	David Montgomery	2	TD	35	Allen Robinson II	3	FG				
		11	David Montgomery	2	TD								
		12	Cordarrelle Patterson	3	Punt								
12/20	at Minnesota	19	David Montgomery	1	TD	24	Allen Robinson II	1	TD	30	Cordarrelle Patterson (KR)	4	INT
		16	Darnell Mooney	2'	TD	22	Darnell Mooney	3	FG				
		10	David Montgomery	2'	TD	35	Allen Robinson II	4	INT				
		11	David Montgomery	3'	TD								
		14t	David Montgomery	3	TD								
12/27	at Jacksonville	26	David Montgomery	1	TD	21	Allen Robinson II	1	TD				
	.,	12	David Montgomery	3'	TD	30	Jimmy Graham	1	FG				
		12	David Montgomery	3'	TD	24	David Montgomery	3	TD				
		23	Artavis Pierce	4	TD	22t	Jimmy Graham	3	TD				
							JIIIIIIII VII diidiii		10	1	I .		1
01/03	Green Bay	13	Mitchell Trubisky	4	Game	53	Darnell Mooney	3	FG	33	Cordarrelle Patterson (KR)	2	FG



	LONGEST DRIVE	
Most Plays (Bears)	15 plays at Tennessee (11/08)	63 yards, 7:11, Field Goal
	15 plays at Green Bay (11/29)	82 yards, 5:16, Touchdown
Most Plays (Opponent)	14 plays vs. Indianapolis (10/04)	67 yards, 5:37, Field Goal
	14 plays at Carolina (10/18)	72 yards, 6:33, Field Goal
	14 plays at Green Bay (11/29)	75 yards, 7:38, Touchdown
Most Yards (Bears)	90 yards vs. Indianapolis (10/04)	8 plays, 2:12, Touchdown
Most Yards (Opponent)	96 yards vs. Detroit (12/06)	7 plays, 2:15, Touchdown
Most Time (Bears)	7:35 vs. N.Y. Giants (09/20)	12 plays, 82 yards, Touchdown
Most Time (Opponent)	7:50 at Green Bay (11/29)	13 plays, 80 yards, Touchdown

LC	NGEST TOUCHDOWN D	RIVE
Most Plays (Bears)	15 plays at Green Bay (11/29)	82 yards, 5:16
Most Plays (Opponent)	14 plays at Green Bay (11/29)	75 yards, 7:38
Most Yards (Bears)	90 yards vs. Indianapolis (10/04)	8 plays, 2:12
Most Yards (Opponent)	96 yards vs. Detroit (12/06)	7 plays, 2:15
Most Time (Bears)	7:35 vs. N.Y. Giants (09/20)	12 plays, 82 yards
Most Time (Opponent)	7:50 at Green Bay (11/29)	13 plays, 80 yards

L	ONGEST FIELD GOAL DR	RIVE
Most Plays (Bears)	15 plays at Tennessee (11/08)	63 yards, 7:11
Most Plays (Opponent)	14 plays vs. Indianapolis (10/04)	67 yards, 5:37
	14 plays at Carolina (10/18)	72 yards, 6:33
Most Yards (Bears)	87 yards vs. Green Bay (01/03)	11 plays, 6:50
Most Yards (Opponent)	73 yards at Detroit (09/13)	12 plays, 5:11
	73 yards vs. Tampa Bay (10/08)	13 plays, 6:56
	73 yards at Carolina (10/18)	13 plays, 6:09
Most Time (Bears)	7:13 vs. Tampa Bay (10/08)	12 plays, 59 yards
Most Time (Opponent)	7:12 vs. Indianapolis (10/04)	13 plays, 66 yards

SH	SHORTEST TOUCHDOWN DRIVE											
Fewest Plays (Bears)	0 plays vs. Minnesota (11/16)	0 yards, 0:14										
Fewest Plays (Opponent)	2 plays vs. Detroit (12/06)	7 yards, 0:11										
Fewest Yards (Bears)	0 yards vs. Minnesota (11/16)	0 plays, 0:14										
Fewest Yards (Opponent)	7 yards vs. Detroit (12/06)	2 plays, 0:11										
Shortest Time (Bears)	0:12 vs. Houston (12/13)	1 plays, 80 yards										
Shortest Time (Opponent)	0:11 vs. Detroit (12/06)	2 plays, 7 yards										

SI	HORTEST FIELD GOAL DI	RIVE
Fewest Plays (Bears)	2 plays at Jacksonville (12/27)	10 yards, 0:08
Fewest Plays (Opponent)	4 plays vs. N.Y. Giants (09/20)	4 yards, 1:31
	4 plays at Atlanta (09/27)	1 yards, 0:55
	4 plays vs. New Orleans (11/01)	7 yards, 1:32
	4 plays vs. Minnesota (11/16)	1 yards, 0:54
Fewest Yards (Bears)	4 yards vs. N.Y. Giants (09/20)	4 plays, 1:36
Fewest Yards (Opponent)	1 yards at Atlanta (09/27)	4 plays, 0:55
	1 yards vs. Minnesota (11/16)	4 plays, 0:54
Shortest Time (Bears)	0:08 at Jacksonville (12/27)	2 plays, 10 yards
Shortest Time (Opponent)	0:54 vs. Minnesota (11/16)	4 plays, 1 yards



AIKMAN EFFICIENCY RATINGS

spertradar

2020 Aikman Report



2020 Aikman Rankings

2020 NFL Rankings

			Offense	Defense	Combined
1	Green Bay Packers	13-3 (.813)	100.4	65.1	165.5
2	New Orleans Saints	12-4 (.750)	95.1	69.6	164.7
3	Tampa Bay Buccaneers	11-5 (.688)	94.1	70.2	164.3
- 4	Baltimore Ravens	11-5 (.688)	91.7	69.3	161.0
5	Los Angeles Rams	10-6 (.625)	83.7	76.1	159.8
6	Pittsburgh Steelers	12-4 (.750)	84.3	74.5	158.8
7	Indianapolis Colts	11-5 (.688)	89.2	69.2	158.4
8	Buffalo Bills	13-3 (.813)	93.0	64.5	157.5
9	Arizona Cardinals	8-8 (.500)	89.3	67.7	157.0
10	Seattle Seahawks	12-4 (.750)	92.7	64.3	157.0
11	Kansas City Chiefs	14-2 (.875)	94.7	61.6	156.3
12	Cleveland Browns	11-5 (.688)	92.7	63.5	156.2
13	Miami Dolphins	10-6 (.625)	84.2	71.4	155.6
14	Tennessee Titans	11-5 (.688)	98.5		155.1
15	Minnesota Vikings	7-9 (.438)	92.2	60.9	153.1
16	San Francisco 49ers	6-10 (.375)	83.7	68.5	152.2
17	Washington Football Team	7-9 (.438)		73.2	150.6
18	Los Angeles Chargers	7-9 (.438)	86.3	63.5	149.8
19	Chicago Bears	8-8 (.500)	81.1	66.6	147.7
20	Atlanta Falcons	4-12 (.250)	85.8	61.3	147.1
21	New England Patriots	7-9 (.438)	81.4	63.9	145.3
22	Las Vegas Raiders	8-8 (.500)	88.2	55.0	143.2
23	New York Giants	6-10 (.375)	74.7	67.5	142.2
24	Philadelphia Eagles	4-11-1 (.281)	78.3	63.9	142.2
25	Dallas Cowboys	6-10 (.375)	81.8	59.3	141.1
26	Carolina Panthers	5-11 (.313)	80.7	59.7	140.4
27	Denver Broncos	5-11 (.313)	75.9	63.6	139.5
28	Houston Texans	4-12 (.250)	86.4	52.3	138.7
29	Detroit Lions	5-11 (.313)	86.0	50.6	136.6
30	Cincinnati Bengals	4-11-1 (.281)	75.9	57.9	133.8
31	Jacksonville Jaguars	1-15 (.063)	78.8	54.4	133.2
32	New York Jets	2-14 (.125)	70.3	61.5	131.8
		NFL Average	85.9	64.0	149.9

			Offense	Defense	Combined
1	Green Bay Packers	13-3 (.813)	5	9	14
2	New Orleans Saints	12-4 (.750)	12	4	16
3	Tampa Bay Buccaneers	11-5 (.688)	7		13
4	Baltimore Ravens	11-5 (.688)	19		26
5	Los Angeles Rams	10-6 (.625)	- 11	1	12
6	Pittsburgh Steelers	12-4 (.750)	24	3	27
7	Indianapolis Colts	11-5 (.688)	10	8	18
8	Buffalo Bills	13-3 (.813)	2	14	16
9	Arizona Cardinals	8-8 (.500)	6	13	19
10	Seattle Seahawks	12-4 (.750)	17	22	39
11	Kansas City Chiefs	14-2 (.875)	- 1	16	17
12	Cleveland Browns	11-5 (.688)	16	17	33
13	Miami Dolphins	10-6 (.625)	22	20	42
14	Tennessee Titans	11-5 (.688)	2	28	30
15	Minnesota Vikings	7-9 (.438)	4		31
16	San Francisco 49ers	6-10 (.375)	15	5	20
17	Washington Football Team	7-9 (.438)	30	2	32
18	Los Angeles Chargers	7-9 (.438)	9	10	19
19	Chicago Bears	8-8 (.500)	26	11	37
20	Atlanta Falcons	4-12 (.250)	18	29	47
21	New England Patriots	7-9 (.438)	27	15	42
22	Las Vegas Raiders	8-8 (.500)	8		33
23	New York Giants	6-10 (.375)	31	12	43
24	Philadelphia Eagles	4-11-1 (.281)	24	19	43
25	Dallas Cowboys	6-10 (.375)	14	23	37
26	Carolina Panthers	5-11 (.313)	21	18	39
27	Denver Broncos	5-11 (.313)	23	21	44
28	Houston Texans	4-12 (.250)	13	30	43
29	Detroit Lions	5-11 (.313)	20	32	52
30	Cincinnati Bengals	4-11-1 (.281)	29		55
31	Jacksonville Jaguars	1-15 (.063)	28	31	59
32	New York Jets	2-14 (.125)	32	24	56

NFL Rankings Based On Net Yardage

2020 Aikman Report



2020 Aikman Ratings - Offense

2020 Aikman Rankings - Defense

ikman Rank	NFL Rank			Aikman E
1	5	Green Bay Packers	13-3 (.813)	100.4
2	2	Tennessee Titans	11-5 (.688)	98.5
3	12	New Orleans Saints	12-4 (.750)	95.1
4	1	Kansas City Chiefs	14-2 (.875)	94.7
5	7	Tampa Bay Buccaneers	11-5 (.688)	94.1
6	2	Buffalo Bills	13-3 (.813)	93.0
7	17	Seattle Seahawks	12-4 (.750)	92.7
8	16	Cleveland Browns	11-5 (.688)	92.7
9	4	Minnesota Vikings	7-9 (.438)	92.2
10	19	Baltimore Ravens	11-5 (.688)	91.7
11	6	Arizona Cardinals	8-8 (.500)	89.3
12	10	Indianapolis Colts	11-5 (.688)	89.2
13	8	Las Vegas Raiders	8-8 (.500)	88.2
14	13	Houston Texans	4-12 (.250)	86.4
15	9	Los Angeles Chargers	7-9 (.438)	86.3
16	20	Detroit Lions	5-11 (.313)	86.0
17	18	Atlanta Falcons	4-12 (.250)	85.8
18	24	Pittsburgh Steelers	12-4 (.750)	84.3
19	22	Miami Dolphins	10-6 (.625)	84.2
20	15	San Francisco 49ers	6-10 (.375)	83.7
21	11	Los Angeles Rams	10-6 (.625)	83.7
22	14	Dallas Cowboys	6-10 (.375)	81.8
23	27	New England Patriots	7-9 (.438)	81.4
24	26	Chicago Bears	8-8 (.500)	81.1
25	21	Carolina Panthers	5-11 (.313)	80.7
26	28	Jacksonville Jaguars	1-15 (.063)	78.8
27	24	Philadelphia Eagles	4-11-1 (.281)	78.3
28	30	Washington Football Team	7-9 (.438)	77.4
29	23	Denver Broncos	5-11 (.313)	75.9
30	29	Cincinnati Bengals	4-11-1 (.281)	75.9
31	31	New York Giants	6-10 (.375)	74.7
32	32	New York Jets	2-14 (.125)	70.3
			NFL Average	85.9

kman Rank	NFL Rank			Aikmar
1	1	Los Angeles Rams	10-6 (.625)	76.1
2	3	Pittsburgh Steelers	12-4 (.750)	74.5
3	2	Washington Football Team	7-9 (.438)	73.2
4	20	Miami Dolphins	10-6 (.625)	71.4
5	6	Tampa Bay Buccaneers	11-5 (.688)	70.2
6	4	New Orleans Saints	12-4 (.750)	69.6
7	7	Baltimore Ravens	11-5 (.688)	69.3
8	8	Indianapolis Colts	11-5 (.688)	69.2
9	5	San Francisco 49ers	6-10 (.375)	68.5
10	13	Arizona Cardinals	8-8 (.500)	67.7
11	12	New York Giants	6-10 (.375)	67.5
12	11	Chicago Bears	8-8 (.500)	66.6
13	9	Green Bay Packers	13-3 (.813)	65.1
14	14	Buffalo Bills	13-3 (.813)	64.5
15	22	Seattle Seahawks	12-4 (.750)	64.3
16	19	Philadelphia Eagles	4-11-1 (.281)	63.9
17	15	New England Patriots	7-9 (.438)	63.9
18	21	Denver Broncos	5-11 (.313)	63.6
19	17	Cleveland Browns	11-5 (.688)	63.5
20	10	Los Angeles Chargers	7-9 (.438)	63.5
21	16	Kansas City Chiefs	14-2 (.875)	61.6
22	24	New York Jets	2-14 (.125)	61.5
23	29	Atlanta Falcons	4-12 (.250)	61.3
24	27	Minnesota Vikings	7-9 (.438)	60.9
25	18	Carolina Panthers	5-11 (.313)	59.7
26	23	Dallas Cowboys	6-10 (.375)	59.3
27	26	Cincinnati Bengals	4-11-1 (.281)	57.9
28	28	Tennessee Titans	11-5 (.688)	56.6
29	25	Las Vegas Raiders	8-8 (.500)	55.0
30	31	Jacksonville Jaguars	1-15 (.063)	54.4
31	30	Houston Texans	4-12 (.250)	52.3
32	32	Detroit Lions	5-11 (.313)	50.6
			NEL Averes	64.0



	AMERICAN FOOTBALL CONFERENCE												
EAST DIVISION													
TEAM	w	L	Т	PCT	PF	PA	NET PTS	HOME	AWAY	CONF	DIV	STREAK	
Buffalo Bills	13	3	0	.813	501	375	126	7-1-0	6-2-0	10-2-0	6-0-0	Won 6	
Miami Dolphins	10	6	0	.625	404	338	66	5-3-0	5-3-0	7-5-0	3-3-0	Lost 1	
New England Patriots	7	9	0	.438	326	353	-27	5-3-0	2-6-0	6-6-0	3-3-0	Won 1	
New York Jets	2	14	0	.125	243	457	-214	1-7-0	1-7-0	1-11-0	0-6-0	Lost 1	

NORTH DIVISION	IORTH DIVISION														
TEAM	w	L	Т	PCT	PF	PA	NET PTS	HOME	AWAY	CONF	DIV	STREAK			
Pittsburgh Steelers	12	4	0	.750	416	312	104	7-1-0	5-3-0	9-3-0	4-2-0	Lost 1			
Baltimore Ravens	11	5	0	.688	468	303	165	5-3-0	6-2-0	7-5-0	4-2-0	Won 5			
Cleveland Browns	11	5	0	.688	408	419	-11	6-2-0	5-3-0	7-5-0	3-3-0	Won 1			
Cincinnati Bengals	4	11	1	.281	311	424	-113	3-5-0	1-6-1	4-8-0	1-5-0	Lost 1			

SOUTH DIVISION	OUTH DIVISION														
TEAM	w	L	Т	PCT	PF	PA	NET PTS	HOME	AWAY	CONF	DIV	STREAK			
Indianapolis Colts	11	5	0	.688	451	362	89	6-2-0	5-3-0	7-5-0	4-2-0	Won 1			
Tennessee Titans	11	5	0	.688	491	439	52	5-3-0	6-2-0	8-4-0	5-1-0	Won 1			
Houston Texans	4	12	0	.250	384	464	-80	2-6-0	2-6-0	3-9-0	2-4-0	Lost 5			
Jacksonville Jaguars	1	15	0	.063	306	492	-186	1-7-0	0-8-0	1-11-0	1-5-0	Lost 15			

WEST DIVISION	VEST DIVISION														
TEAM	W	L	Т	PCT	PF	PA	NET PTS	HOME	AWAY	CONF	DIV	STREAK			
Kansas City Chiefs	14	2	0	.875	473	362	111	6-2-0	8-0-0	10-2-0	4-2-0	Lost 1			
Las Vegas Raiders	8	8	0	.500	434	478	-44	2-6-0	6-2-0	6-6-0	4-2-0	Won 1			
Los Angeles Chargers	7	9	0	.438	384	426	-42	4-4-0	3-5-0	6-6-0	3-3-0	Won 4			
Denver Broncos	5	11	0	.313	323	446	-123	2-6-0	3-5-0	4-8-0	1-5-0	Lost 3			

	NATIONAL FOOTBALL CONFERENCE													
EAST DIVISION	AST DIVISION													
TEAM	w	L	Т	PCT	PF	PA	NET PTS	HOME	AWAY	CONF	DIV	STREAK		
Washington	7	9	0	.438	335	329	6	3-5-0	4-4-0	5-7-0	4-2-0	Won 1		
New York Giants	6	10	0	.375	280	357	-77	3-5-0	3-5-0	5-7-0	4-2-0	Won 1		
Dallas Cowboys	6	10	0	.375	395	473	-78	4-4-0	2-6-0	5-7-0	2-4-0	Lost 1		
Philadelphia Eagles	4	11	1	.281	334	418	-84	3-4-1	1-7-0	4-8-0	2-4-0	Lost 3		

NORTH DIVISION												
TEAM	w	L	Т	PCT	PF	PA	NET PTS	HOME	AWAY	CONF	DIV	STREAK
Green Bay Packers	13	3	0	.813	509	369	140	7-1-0	6-2-0	10-2-0	5-1-0	Won 6
Chicago Bears	8	8	0	.500	372	370	2	3-5-0	5-3-0	6-6-0	2-4-0	Lost 1
Minnesota Vikings	7	9	0	.438	430	475	-45	3-5-0	4-4-0	5-7-0	4-2-0	Won 1
Detroit Lions	5	11	0	.313	377	519	-142	1-7-0	4-4-0	4-8-0	1-5-0	Lost 4

SOUTH DIVISION												
TEAM	W	L	Т	PCT	PF	PA	NET PTS	HOME	AWAY	CONF	DIV	STREAK
New Orleans Saints	12	4	0	.750	482	337	145	6-2-0	6-2-0	10-2-0	6-0-0	Won 2
Tampa Bay Buccaneers	11	5	0	.688	492	355	137	5-3-0	6-2-0	8-4-0	4-2-0	Won 4
Carolina Panthers	5	11	0	.313	350	402	-52	2-6-0	3-5-0	4-8-0	1-5-0	Lost 1
Atlanta Falcons	4	12	0	.250	396	414	-18	2-6-0	2-6-0	2-10-0	1-5-0	Lost 5

WEST DIVISION												
TEAM	w	L	Т	PCT	PF	PA	NET PTS	HOME	AWAY	CONF	DIV	STREAK
Seattle Seahawks	12	4	0	.750	459	371	88	7-1-0	5-3-0	9-3-0	4-2-0	Won 4
Los Angeles Rams	10	6	0	.625	372	296	76	6-2-0	4-4-0	9-3-0	3-3-0	Won 1
Arizona Cardinals	8	8	0	.500	410	367	43	4-4-0	4-4-0	6-6-0	2-4-0	Lost 2
San Francisco 49ers	6	10	0	.375	376	390	-14	1-7-0	5-3-0	4-8-0	3-3-0	Lost 1