

NEW ORLEANS SAINTS WEEKLY MEDIA INFORMATION GUIDE

NEW ENGLAND PATRIOTS vs. NEW ORLEANS SAINTS OCTOBER 8, 2023 @ GILLETTE STADIUM

GAME INFORMATION. ROSTERS. DEPTH CHART STATISTICS. MINIBIOS

The state of the s



GAME RELEASE

NEW ORLEANS SAINTS (2-2) AT

NEW ENGLAND PATRIOTS (1-3)

GAME #5

SUNDAY, OCTOBER 8, 2023 – 12:00 P.M. (CST)
GILLETTE STADIUM – FOXBORO, MA.

TV: CBS (WWL 4 locally) – Kevin Harlan (play-by-play), Trent Green (color analyst) and Melanie Collins (sideline)

NATIONAL RADIO: Compass Media Networks – Chris Carrino (play -by-play) and Brian Baldinger (color analyst)

LOCAL RADIO: WWL (870 AM and 105.3 FM) – Mike Hoss (play-by-play), Deuce McAllister (color analyst) and Jeff Nowak (sideline)

SPANISH LANGUAGE RADIO: KGLA (830 AM and 105.7 FM) – Mario Jerez (play-by-play), Juan Carlos Ramos and Victor Quinonez (color analysts)



THE MATCHUP

After going 2-2 for the first four games of the 2023 season, the New Orleans Saints go on the road for two consecutive contests, starting with taking on the New England Patriots Sunday at Gillette Stadium in Foxboro, Mass.

It is the 16th contest all-time between the two clubs, with New England holding a 10-5 advantage, the Patriots leading 5-4 at home. The Saints and Patriots have split the last two meetings, each winning at the opponent's home stadium. For New Orleans, they posted their first victory against New England at Gillette Stadium, a 28-13 win on Sept. 26, 2021.

The next two road games serve as the midpoint of a stretch for the first eight contests of the season where the Saints play five away from the Caesars Superdome. Since 2018, New Orleans' 30-13 road mark is ranked first in the NFC and second in the NFL. New Orleans will be looking to remove the bad taste in their mouths associated with a 26-9 home loss to the Tampa Bay Buccaneers on Sunday.

Offensively, New Orleans takes the task of improving their overall efficiency and re-integrating five-time Pro Bowl running back **Alvin Kamara** into the offensive attack. Kamara made his 2023 debut on Sunday, carrying 11 times for 51 yards (4.6 avg.) and also caught 13 passes, tied for the second-highest total of his seven-year career.

Wide receiver **Michael Thomas**, rounding into form after missing the last 14 contests of 2022 with a toe injury, showed explosion, averaging 13.3 yards per catch, totaling 53 receiving yards on four receptions.

On defense, New Orleans allowed only 3.5 yards per carry on the ground, uncharacteristically allowing Tampa Bay to convert 8-of-15 third down attempts (53.3%), while both of the Buccaneers' red zone trips ended with touchdowns. Cornerback **Isaac Yiadom** recorded his first interception as a Saint near the end of the second half and rookie defensive tackle **Bryan Bresee** finished with four tackles, including one sack and three stops for loss. Defensive lineman **Malcolm Roach** and linebacker **Pete Werner** tied for the team lead with eight tackles.

Special teams continued to be a bright spot for New Orleans in keeping the contest close. Rookie kicker **Blake Grupe** drilled all three field goal attempts and rookie punter **Lou Hedley** had a career-high three punts drop inside-the-20-yard line. Second-year wide receiver/return specialist **Rashid Shaheed** returned two punts for 45 yards, including a 29-yard runback and caught three passes for 33 yards. Shaheed currently leads the NFL with a 23.8 punt return average and ranks second with 567 all-purpose yards.

New England comes off a 38-3 loss at the Dallas Cowboys on Sunday.

THE COACHES

Dennis Allen was hired as the 17th head coach in New Orleans Saints history on February 8, 2022. Now in his 28th year coaching and 21st in the NFL, Allen has spent 13 seasons in New Orleans in two separate stints, including the six-and-a half campaigns (2015-21) as the team's defensive coordinator prior to being promoted to head coach. He succeeded Sean Payton, who coached the team for 16 seasons, including the 2009 campaign, when Allen was secondary coach and ended with the Super Bowl XLIV championship. When Allen took control of a Black and Gold defense in Week 11 of the 2015 season that was ranked 32nd both in opponent net yards per game and opponent points per game, he methodically molded a unit that has finished in the top 10 in both categories each of the last three years. From 2017 to the present, New Orleans is the only defense in the NFL to rank in the top five in the National Football League in both opponent rushing yards per game and sacks.

In his first year as head coach of the Saints, Allen guided New Orleans through the challenge of significant injuries at several positions to win three of their last four games after a Week 14 bye and give up 20 or fewer points in the final eight contests of the season, ten points apiece in the final three. Carrying over to the 2023 season, where New Orleans has started 2-2, the Saints had surrendered 20 or fewer points in a franchise-record 11 consecutive games until this past Sunday.

Before rejoining the Saints coaching staff in 2015, Allen served as head coach of the Oakland Raiders from 2012-14 and as defensive coordinator of the Denver Broncos in 2011. Prior to his first stint in New Orleans from 2006-10, Allen was also an assistant with the Atlanta Falcons from 2002-05, where he received his NFL coaching start.

Over the course of his coaching career in New Orleans, Allen has coached linebacker Demario Davis and defensive end Cameron Jordan to career seasons. Davis has led the team in tackles in every campaign since signing with the club as an unrestricted free agent in 2018 and has garnered *AP* All-Pro honors four straight times. Since Allen returned to New Orleans in 2015, his 86.5 sacks rank third in the NFL.

Allen played safety at Texas A&M from 1992-95, where he started the final 21 games of his college career before being signed as an undrafted free agent by the Buffalo Bills in 1996. Prior to entering the National Football League coaching ranks in 2002, Allen served as a graduate assistant at his alma mater from 1996-99 and as secondary coach at the University of Tulsa from 2000-2001. He earned a bachelor of business administration degree and a master's in kinesiology from Texas A&M.

Raised in Hurst, Texas, Allen and his wife, Alisson, have

a daughter, Layla and a son, Garrison.

Bill Belichick is in his 47th season as an NFL coach and his 24th season as head coach of the Patriots. Belichick led the Patriots to 19 consecutive winning seasons (2001-19). The only other NFL coach to have at least 10 consecutive winning seasons with one team since the 1970 merger was Tom Landry, who led the Cowboys to 16 consecutive winning seasons (1970-1985). Through 23 seasons with New England, Belichick has delivered six Super Bowl championships, nine conference titles, 17 division crowns and 30 playoff wins in 18 playoff seasons, while posting an overall record of 293-123. Belichick won his sixth Super Bowl title as a head coach in 2018 with the Patriots' 13-3 victory over the Los Angeles Rams. He joined George Halas and Curly Lambeau as the only coaches with six NFL Championships and owns the record for the most Super Bowl titles, two ahead of Pittsburgh's Chuck Noll. Belichick is the only of those five to win three titles in a fouryear span with Super Bowl wins in 2001 and back-to-back Super Bowl wins in 2003 and 2004. With the victory over Indianapolis in the 2014 AFC Championship, he collected his 21st career postseason win, the most postseason wins by a head coach. He expanded on that record and now has 31 postseason victories. The 2018 AFC Championship was Belichick's ninth conference championship as a head coach, adding to his mark as the most in NFL history. New England's berth in Super Bowl LII was Belichick's 12th Super Bowl during his coaching career, the most among any individual who became a head coach in NFL history. Belichick has recorded 311 career wins (regular season and postseason), which is third all-time in NFL history. He owns a career winning percentage of .678, second all-time, behind George Halas (.682). Belichick directed the Patriots to victories in Super Bowls XXXVI (2001), XXXVIII (2003), XXXIX (2004), XLIX (2014) and LI (2016) and LIII (2018), and in 2007 he became the first NFL head coach to guide his team to a 16-0 regular season. His 17 division titles are the most among any coach. He also is the first NFL head coach to lead his team to 11 straight division crowns (2009) -19). Belichick helped the Patriots become the first franchise in NFL history to score 500--or-more points in four seasons (2007-589, 2010-518, 2011-513 and 2012-557). The Rams are the only other team to have done it three times, while Belichick is the only head coach in NFL history to lead a team to three-straight 500-point seasons. Belichick is the only head coach in NFL history to win at least 14 regular-season games in five separate seasons. Only five other coaches – George Seifert (3), Joe Gibbs (2), Mike Ditka (2), Andy Reid (3) and Don Shula (2) - have more than one 14-win season. Belichick's Patriots teams own the all-time NFL records for consecutive victories, including the postseason (21 from 2003-04) and consecutive playoff victories (10 from 2001-05). Over a 100-game span from 2003-09, he directed the Patriots to an 81 wins -the most in NFL history by a head coach. Belichick's recent accomplishments are the latest triumphs in a career during which he has helped produce eight Super Bowl titles, 12 conference championships and 24 division titles since entering the NFL in 1975. He won his first two Super Bowls as defensive coordinator for the New York Giants in 1986 and 1990. Seifert is the only other man to have won multiple Super Bowls both as a head coach and as an assistant coach. CONTINUED ON NEXT PAGE

CONTINUED FROM PREVIOUS PAGE-BILL BELICHICK

Belichick launched his coaching career in 1975 with the Baltimore Colts and continued as an assistant with Detroit (1976-77), Denver (1978) and the Giants (1979-1990). Belichick was named head coach of the Cleveland Browns in 1991, becoming the youngest head coach in the NFL at age 38. By 1994, under Belichick the Browns finished 11-5 and advanced to the second round of the playoffs, while allowing a league-low 204 total points. In 1996, Belichick joined New England and was a key contributor to the Patriots first division title in 10 years en route to the Patriots appearance in Super Bowl XXXI. Belichick then spent three seasons with the New York Jets (1997-99), helping New York improve from a 1-15 season in 1996 to an appearance in the AFC Championship Game in 1998.

<u>NEW ORLEANS - NEW ENGLAND</u> STATISTICAL COMPARISON

2023 NFL Rankings

	<u>Saints</u>	<u>Patriots</u>
Record	2-2	1-3
Scoring Avg. (NFL Rank)	15.5 (25t)	13.8 (31)
Opp. Scoring Avg. (NFL Rank)	19.0 (9)	24.3 (20)
Total Off. (NFL Rank)	285.3 (23)	320.3 (18)
Rushing Off. (NFL Rank)	87.5 (25)	93.5 (23)
Passing Off. (NFL Rank)	197.8 (21)	226.8(13t)
Total Def. (NFL Rank)	304.3 (11)	297.0 (10)
Rushing Def. (NFL Rank)	103.3 (11)	101.0 (8)
Passing Def. (NFL Rank)	201.0 (12)	196.0 (10)
Kickoff Return Avg. (NFL Rank)	20.7 (20)	24.3 (11)
Punt Return Avg. (NFL Rank)	23.8 (2)	7.0 (21)
Turnover Margin (NFL Rank)	Even (15t)	-5 (27t)
Penalties	24	24
Penalty Yards	237	188
Opp. Penalties	34	19
Opp. Penalty Yards	261	142

SERIES HISTORY

New England dominated the series in early years, with a stretch where the Patriots won the first five games between the two clubs and currently leads the series 10-5. New Orleans posted three-straight victories from 1989-95 – all on the road. The Saints broke a three-game losing streak with a 38-17 win over the Patriots on Monday, November 30, 2009, when they improved their record to 11-0

Eight of the 15 games have been decided by a touchdown or less - including two by a field goal. The Saints have a 4-5 record in Foxboro, having broken a three

game losing streak with a 28-13 win on Sept. 26, 2021, their first victory in Gillette Stadium. A view of the results:

Date	Result	Site	Att.
12/10/72	L, 10-17	Tulane Stadium	64,889
12/5/76	L, 6-27	@ Schaefer Stad.	53,592
12/21/80	L, 27-38	Superdome	38,277
12/4/83	L, 0-7	@ Sullivan Stad.	24,579
11/30/86	L, 20-21	Superdome	58,259
10/12/89	W, 28-24	@ Sullivan Stad.	47,680
11/8/92	W, 31-14	@ Foxboro Stad.	45,513
12/3/95	W, 31-17	@ Foxboro Stad.	59,876
10/4/98	L, 27-30	Superdome	56,172
11/25/01	L, 17-34	@ Foxboro Stad.	60,292
11/20/05	L, 17-24	@ Gillette Stad.	68,756
11/30/09	W, 38-17	Superdome	70,768
10/13/13	L, 27-30	@ Gillette Stad.	68,756
9/17/17	L, 20-36	Superdome	73,168
9/26/23	W, 28-13	@ Gillette Stad.	65,878

SERIES FAST FACTS

t) **Saints' Largest Margin of Victory:** 21 (Saints 38, Patriots 17, 11/30/09 at Superdome)

Patriots' Largest Margin of Victory: 19 (Patriots 27,

Saints 6, 12/5/76 at Schaefer Stadium)

Current Series Streak: Saints 1 (9/26/21-present)

Saints' Longest Win Streak: 3 (11/12/89-12/3/95)

Patriots' Longest Win Streak: 5 (12/10/72-11/30/86)

Most Points by Saints: 38, (Saints 38, Patriots 17,

11/30/09 at Superdome)

Most Points by Patriots: 38, Saints 27 (12/21/80 at Louisiana Superdome)

Most Points, Both Teams: 65 (Patriots 38, Saints 27, 12/21/80 at Louisiana Superdome)

Fewest Points by Saints: 0, Patriots 7 (12/4/83 at Sullivan Stadium)

Fewest Points by Patriots: 7, Saints 9 (12/4/83 at Sullivan Stadium)

Fewest Points, Both Teams: 7, (Patriots 7, Saints 0, 12/4/83 at Sullivan Stadium)

SUPERLATIVES

A look at the top individual performances for Saints players against the Patriots in the previous 15 meetings between the two clubs:

RUSHING YARDAGE vs. PATS (100+yards)

- RB **Rueben Mayes** 33 carries for 157 yards, @ the Louisiana Superdome, Nov. 30, 1986.
- RB **Mario Bates** 15 carries for 123 yards, @ Foxboro Stadium, Dec. 3, 1995.
- RB **Dalton Hilliard** 28 carries for 106 yards, @ Sullivan Stadium, Nov. 12, 1989.

PASSING YARDAGE vs. PATS (250+yards)

- QB **Drew Brees** 18 of 23 for 371 yards, @ Louisiana Superdome, Nov. 30, 2009.
- QB **Drew Brees** 27 of 45 for 356 yards, @ Mercedes-Benz Superdome, Sept. 17, 2017.
- QB **Aaron Brooks** 27 of 50 for 343 yards, @ Foxboro Stadium, Nov. 25, 2001.
- QB **Aaron Brooks** 16 of 39 for 307 yards, @ Foxboro Stadium, Nov. 20, 2005.
- QB **Archie Manning** 24 of 39 for 301 yards @ Schaefer Stadium, Dec. 21, 1980.
- QB **Danny Wuerffel** 25 of 47 for 278 yards, @ the Louisiana Superdome, Oct. 4, 1998.

RECEIVING YARDAGE vs. PATS (100+yards)

- WR **Marques Colston** Four Rec. for 121 yards, @ Louisiana Superdome, Nov. 30, 2009.
- WR **Devery Henderson** Three Rec. for 116 yards, @ Louisiana Superdome, Nov. 30, 2009.

SAINTS-PATRIOTS CONNECTIONS

New Orleans Offensive Coordinator **Pete Carmichael** prepped at Medway (Mass.) High School in football and baseball and went on to a baseball career at Boston College where he was a four-year letterman and team captain in 1994. Carmichael started his coaching career as an assistant coach at the University of New Hampshire in 1994...Saints Senior Offensive Assistant **Bob Bicknell** is a Holliston (Mass.) native, who was a three-year letterwinner at Boston College, where his father Jack Sr., was head coach for ten seasons. Bob Bicknell started his coaching

career as an assistant at Boston University from 1993-97...New Orleans CB Isaac Yiadom prepped at Doherty Memorial (Worcester, Mass) HS and was a standout defender at Boston College from 2014-17. Yiadom played for Patriots Assistant Head Coach Joe Judge with the New York Giants in 2021, when Judge was head coach and also was a teammates of New England S Jabrill Peppers that season...New Orleans CB Marshon Lattimore and WR Michael Thomas were teammates with Patriots RB Ezekiel Ellliott at Ohio State...Senior Defensive Asst. Peter Giunta is a Salem, Mass. native who played at St. Johns (Danvers, Mass.) Prep, Northeastern and served as an assistant at Brown...New Orleans Offensive Line Coach Doug Marrone and New England area Offensive Coordinator Bill O'Brien served on the same Georgia Tech coaching staff from 1995-99...New England Running Backs Coach Vinnie Sunseri was a fifth round draft pick of New Orleans in 2014 and payed for the Saints from 2014-15... New England WR Ty Montgomery II played for New Orleans from 2020-21. Montgomery and Saints G/T Andrus Peat were teammates at Stanford and Montgomery also played with Saints QB Taysom Hill and RB Jamaal Williams in Green Bay...New England Special Teams Coordinator **Darren Rizzi** played at the University of Rhode Island from 1989-91 and coached in Kingstown in 1992 and 1998 (head coach). Rizzi also served as head coach at the University of New Haven, where Saints assistant Special Teams Coach Phil Galiano served on his staff...Patriots WR Kayshon Boutte prepped at Westgate (new Iberia) HS and played at LSU from 2020-22 ... Saints DT Khalen Saunders and Patriots WR JuJu Smith-Schuster were teammates with the Kansas City Chiefs in 2022...New Orleans QB Derek Carr and Patriots WR Pharaoh Brown were teammates with the Oakland Raiders in 2017. Yiadom and Brown were teammates in Houston in 2022 Carr and Saints TE Foster Moreau played with Patriots T Trent Brown with the Raiders from 2019-20. Saints OL Max Garcia and Brown were teammates at the University of Florida. Moreau and New England S Jalen Mills and DT Davon Godchaux, wrepped at Plaquemine HS were teammates at LSU...New Orleans Guard/Center Cesar Ruiz, Patriots guard Mike Onwenu and linebacker Josh Uche were college teammates at the University of Michigan...Patriots Special Teams Coordinator Cameron Achford is a McComb, Miss, native who played at Belhaven College and coached at Southern Mississippi and Southwest Mississippi Community College...New Orleans TE Juwan Johnson and Patriots TE Mike Gesicki were college teammates at Penn State...Saints Assistant General Manager/VP of Football Operations Khai Harley earned a master's degree in sports management from Springfield College...Saints DL Malcolm Roach and New England CB Brendan Schooler were college teammates at Texas... CONTINUED ON NEXT PAGE

CONTINUED FROM PREVIOUS PAGE - SAINTS-PATRIOTS CONNECTIONS

New Orleans Pro Scout **Tosen Eyetsemitan** prepped at Moses Brown (Providence, R.I.) School...Saints Football Communications Director **Justin Macione** is a Chelmsford native who went to Austin Prep (Reading, Mass.) and graduated from Providence College...New Orleans LB **Pete Werner** and Patriots CB **Shaun Wade** were college teammates at Ohio State.

HOW DO YOU SAY IT?

SAINTS PRONUNCIATION GUIDE

PLAYERS

СВ	Paulson Adebo (uh-DEE-boh)
DB	Ugo Amadi (ooh-go uh-MAH-dee)
LB	Zack Baun (BONN)
WR	Lynn Bowden (BOH-den)
DT	Bryan Bresee (bruh-ZEE)
LB	Demario Davis (duh-MAR-ee-oh)
DE	Isaiah Foskey (FAW-skee)
K	Blake Grupe (GROOP-ee)
DF	Tanoh Knassagnon (tawn-oh nass-

DE **Tanoh Kpassagnon** (tawn-oh pass-N-yo)
S **Tyrann Mathieu** (ty-REN MATH-you)

ΤE Foster Moreau (muh--ROH) WR Chris **Olave** (oh-LAH-vay) Т Andrus Peat (ann-druss pete) Т Ryan **Ramczyk** (RAM-check) DT Khalen Saunders (KAWL-en) LB Nephi Sewell (KNEE-fy soo-ul) CB Alontae Taylor (Alon-tay) WR Rashid Shaheed (rah-SHEED) TE Isaac Yiadom (YEAH-dum)

COACHES

Senior Offensive Asst. Bob Bicknell (bick-NELL).

Senior Defensive Asst. Peter Giunta (GEN-ta)

TRANSACTIONS (July 20 — Aug. 31)

JULY

- 20 Waived C/G Billy Price.
- **25 –** Signed TE **Jimmy Graham**, C/G **Max Garcia** and G **Trai Turner** to one-year contracts and waived TE **Miller Forristall** and G **Koda Martin**.
- **28 –** Signed LS **Zach Wood** to four-year contract extension.
- **30 –** Re-signed G **Koda Martin** and placed DE **Jabari Zuniga** on Reserve/Retired.
- 31 Signed DE Kyle Phillips. Placed G Trai Turner on In-

jured Reserve.

AUGUST

- **2 –** Signed G **Tommy Kraemer**. Awarded G **Chuck Filiaga** off waivers (Green Bay). Placed LB **Andrew Dowell** on Injured Reserve.
- 3 Placed T Scott Lashley on Injured Reserve.
- 4 Signed DE Cameron Jordan to two-year extension.
- **6 –** Signed WR **Jontre Kirklin** and placed RB **Eno Benjamin** on Injured Reserve.
- 9 Signed TE J.P. Holtz. Waived/injured G Koda Martin.
- 10 Placed G Koda Martin on Injured Reserve.
- **11 –** Signed LB **Jaylon Smith** and terminated contract of WR **Keke Coutee**.
- 13 Reached an injury settlement with G Koda Martin.
- **15 –** Signed RB **Darrel Williams** and terminated contract of WR **James Washington**.
- **22 –** Reached an injury settlement with T **Scott Lashley**. Waived WR **Bryan Edwards**.
- 29 Waived S Johnathan Abram, LB Nick Anderson, WRs Kawaan Baker, Lynn Bowden Jr., Shaq Davis and Jontre Kirklin, FB Jake Bargas, DL Jerron Cage, TE Lucas Krull, DE Niko Lalos, DT Prince Emili, OLs Mark Evans II and Lewis Kidd, G Chuck Filiaga, DB Adrian Frye, P Blake Gillikin, DT Jack Heflin, DB Anthony Johnson, GTommy Kraemer, LB Ellis Merriweather, S Smoke Monday, LB Anthony Orji, DE Kyle Phillips, OLs Alex Pihlstrom and Calvin Throckmorton and DB Troy Pride. Terminated contracts of LB Ryan Connelly, TEs J.P. Holtz and Jesse James, T Storm Norton, CB Bradley Roby, LB Jaylon Smith, LB Ty Summers and RB Darrel Williams. Traded K Wil Lutz to Denver in exchange for a 2024 seventh round pick. Placed RB Alvin Kamara on Reserve/Suspended By Commissioner.
- 30 Signed to practice squad contracts; S Johnathan Abram, WR Lynn Bowden, LB Ryan Connely, WR Shaq Davis, OL Mark Evans DL Jack Heflin, DB Anthony Johnson, WR Jontre Kirklin, G Tommy Kraemer, DE Niko Lalos, RB Ellis Merriweather, T Storm Norton, LB Anfernee Orji, DE Kyle Phillips and LBs Jaylon Smith. and Ty Summers.
- 31 Terminated practice squad contracts of RB Ellis Merriweather and LB Ty Summers and signed RBs Tony Jones Jr. and Jordan Mims to the practice squad.

CONTINUED ON NEXT PAGE

TRANSACTIONS (Aug. 20 — Sept. 25)

SEPTEMBER

- **4** Terminated practice squad contract of OL **Mark Evans II** and signed TE **Tommy Hudson** to the practice squad.
- 6 Placed QB Jake Haener on Reserve/Suspended By Commissioner.
- **9** Placed WR **Tre'Quan Smith** on Injured Reserve. Standard elevations of practice squad LB **Ryan Connelly** and RB **Tony Jones Jr**. Signed G/C **Cesar Ruiz** to a four-year contract extension.
- 12 Signed WR Lynn Bowden Jr. and DE Kyle Phillips to the active roster from the practice squad, signed DB Faion Hicks, TE Michael Jacobson and LBs Terrell Lewis and Ty Summers to the practice squad, terminated practice squad contract of WR Jontre Kirklin, placed LB Ryan Connelly on practice squad injured Reserve and placed DE Payton Turner on Injured Reserve.
- **18** Standard elevations of practice squad LB **Ty Summers** and RB **Tony Jones Jr**.
- 19 Waived RB Kirk Merritt.
- **20** Signed RB **Tony Jones Jr.** to the active roster from the practice squad, signed DB **Cameron Dantzler Sr.** to the practice squad and placed S **Marcus Maye** on Reserve/ Suspended by Commissioner.
- **21** S LB **Ty Summers** to the active roster from the practice squad and signed RB **Kirk Merritt** to the practice squad.
- **23** Placed RB **Jamaal Williams** on Injured Reserve, elevated S **Johnathan Abram** and DB **Camron Dantzler Sr.** to the active roster. Signed DE **Carl Granderson** to a four-year contract extension.
- **25** RB **Alvin Kamara** reinstated from Reserve/Suspended by Commissioner.
- 27 Released WR Tre'Quan Smith from Injured Reserve. T Storm Norton terminated practice squad contract (signed to Atlanta active roster). Terminated practice squad contract of RB Kirk Merritt. Signed QB Jake Luton from Carolina practice squad to active roster. Signed S Daniel Sorensen and OL Mark Evans to the practice squad.
- **30** Elevated S **Johnathan Abram** and DB **Camron Dantz-ler Sr.** to the active roster.

SCHEDULE/RESULTS

REGULAR SEASON

<u>Date</u>	Opponent	Result/Time/Network
Sept. 1	0 TENNESSEE TITANS	W, 16-15
Sept. 1	8 @ Carolina Panthers	W, 20-17
Sept. 2	3 @ Green Bay Packers	L, 17-18
Oct. 1	TAMPA BAY BUCCAN	IEERS L, 9-26
Oct. 8	@ New England Patriot	s Noon/CBS
Oct. 15	@ Houston Texans	Noon/FOX
Oct. 19	JACKSONVILLE JAG	JARS 7:15/Amazon
Oct. 29	@ Indianapolis Colts	Noon/FOX
Nov. 5	CHICAGO BEARS	Noon/CBS
Nov. 12	2 @ Minnesota Vikings	Noon/FOX
Nov. 19	BYE	
Nov. 26	6 @ Atlanta Falcons	Noon/FOX
Dec. 3	DETROIT LIONS	Noon/FOX
Dec. 10	CAROLINA PANTHER	S Noon/FOX
Dec. 17	NEW YORK GIANTS	Noon/FOX
Dec. 21	@ Los Angeles Rams	7:15/Amazon
Dec. 31	@ Tampa Bay Buccane	eers NOON/FOX
Jan. 6-	7* ATLANTA FALCONS	TBD

ON DECK

New Orleans will return to action for their second consecutive week on the road, when they face the Houston Texans on October 15, at NRG Stadium. The 12:00 p.m. CT contest will be regionally televised on FOX. New Orleans holds a 3-2 series lead against the Texans, the most recent meeting a September 9, 2019 victory at the Superdome. The Saints will be looking for their first victory at NRG Stadium. The Saints and the Texans faced off this preseason on Sunday, August 27, a 17-13 Houston win at the Caesars Superdome.

TEAM NOTES

FAMILY TIES

Numerous Saints players, coaches and administrators are not the only members of their families to make a name for themselves in pro football. 23 Saints roster players, coaches or front office staff have relatives who have played, coached or served in the front office in the NFL.

Head Coach Dennis Allen - Late father, Grady Allen, played linebacker for the Atlanta Falcons from 1968-72.

Offensive Coordinator Pete Carmichael - Late father, Pete, served as an assistant from 1994-2003 with the Jacksonville Jaguars (1994-99), Cleveland Browns (2000) and Chicago Bears (2002-03).

Senior Offensive Assistant Bob Bicknell - Father, Jack spent 13 seasons as a head coach in NFL Europe. Brother, Jack Jr. served as an assistant with the New York Giants, Kansas City Chiefs, Pittsburgh Steelers and Miami Dolphins.

Offensive Assistant D.J. Williams - Father, Doug, is a veteran of Washington's front office, who won Super Bowl XXII as their starting quarterback, the pinnacle of a storied 12-year pro football career, which includes him being in the Buccaneers Ring of Honor, also working in the Tampa Bay front office.

Vice President/Assistant General Manager-College Personnel Jeff Ireland – Stepson of Kansas City Chiefs Hall of Fame linebacker/center E.J. Holub. Grandson of Eagles running back and Bears personnel exec. Jim Parmer.

National Scout Terry Wooden - Brother, JoJo, is Director of Player Personnel for the Los Angeles Chargers.

Quarterback Derek Carr - Older brother, Derek, was the No. 1 overall pick in 2002 by the Houston Texans and played 11 years with Houston, Carolina, the New York Giants and San Francisco. Uncle, Lon Boyett, played tight end for Tampa Bay, the Raiders and San Francisco.

Linebacker Demario Davis - Late cousin Steve McNair was a former standout quarterback for the Houston Oilers/Tennessee Titans (1995-2005) and Ravens (2006-07).

Tight End Taysom Hill - Brother-in-law, David Nixon played linebacker and on special teams for the Raiders (2009), Houston Texans (2010) and St. Louis Rams (2010-11).

Defensive Back Jordan Howden - Cousin, Saldin Martin, played with the New York Giants, New York Jets and San Francisco 49ers.

Linebacker D'Marco Jackson - Cousin Maurice Morris played running back for the Seattle Seahawks (2002-08) and the Detroit Lions (2009-11).

Defensive End Cameron Jordan - Father, Steve, had a prolific 13-year career at tight end for the Vikings, with six Pro Bowl selections, being inducted into their Ring of Honor.

Tight End Juwan Johnson - Brother George, played defensive end for eight years in the NFL with the Tampa Bay Buccaneers, Minnesota Vikings, Detroit Lions and Saints.

Center/Guard Erik McCoy - Cousin Jorvoski Lane, played fullback for four years in the NFL with the Miami Dolphins and Tampa Bay Buccaneers.

Guard/Tackle Andrus Peat - Father, Todd, played six NFL seasons with the Phoenix/Arizona Cardinals and the Raiders.

Linebacker Nephi Sewell - One brother, Penei, was the No. 7 overall pick in the 2021 NFL Draft of the Detroit Lions. A second brother, Noah, was a fifth round draft pick of the Chicago Bears in 2023.

Wide Receiver Michael Thomas - Uncle, Keyshwan Johnson, played 12 seasons with the New York Jets, Tampa Bay Buccaneers, Dallas Cowboys and the Carolina Panthers.

Linebacker Pete Werner - Father, Greg, played nine games for the New York Jets in 1989 and went to training camp with the Philadelphia Eagles in 1990.

Running Back Jamaal Williams - Cousin Victor Butler played linebacker for the Dallas Cowboys (2009-12), Saints (2013) and Indianapolis Colts (2014).

Senior Scouting Consultant Scott Campbell - Late father, Marion, played for the 49ers (1954-55) and Eagles (1956-61) as one of the league's last two-way players along the line as a two-time Pro Bowl selection and first-team All-Pro (1960), was a defensive assistant with the Patriots (1962-63), the Minnesota Vikings (1964-66), Los Angeles Rams (1967-68), Eagles (1977-82) and Atlanta Falcons (1969-74) and former head coach of the Eagles (1983-85) and Falcons (1987-89).

Area Scout Joey Vitt - The son of longtime NFL Coach Joe Vitt, who served as assistant head coach/linebackers with the Saints from 2006-16 and is currently assistant head coach of the Denver Broncos.

Area Scout Matt Phillips - The son of longtime Chicago Bears front office member and former team president, Ted Phillips.

TEAM NOTES

2023 PRACTICE SQUAD

The following players make up the New Orleans Saints practice squad:

Player	Pos.	School	Ехр.
Johnathan Abram	S	Mississippi State	5
Niko Lalos	DE	Dartmouth	2
Faion Hicks	DB	Wisconsin	1
Michael Jacobson	TE	Iowa State	1
Shaq Davis	WR	South Carolina State	R
Tommy Hudson	TE	Arizona State	2
Jack Heflin	DL	Iowa	2
Anthony Johnson	DB	Virginia	R
Daniel Sorensen	S	Brigham Young	10
Terrell Lewis	LB	Alabama	4
Tommy Kraemer	G	Notre Dame	3
Jordan Mims	RB	Fresno State	R
Mark Evans	Т	Arkansas-Pine Bluff	R
Cameron Dantzler Sr.	DB	Mississippi State	4
Anthony Orji	LB	Vanderbilt	R
Jaylon Smith	LB	Notre Dame	7

ROSTER FACTS AND FIGURES

Oldest Saints player: Tight End Jimmy Graham, 36, 10/24/86

Youngest Saint: Running Back Kendre Miller, 21, 6/11/02

Most Seasons as a Saint: Defensive End Cameron Jordan - 13

Most NFL seasons: Jordan and Graham - 13

Most consecutive starts: Linebacker Demario Davis,

Consecutive games played: Long snapper Zach Wood, 102

Most playoff experience: Jordan and safety Tyrann

Mathieu, 11 games

Heaviest Saint: Tackle Landon Young, 321

Tallest Saint: Graham and Young, 6-7 **Shortest Saint:** Kicker Blake Grupe, 5-7.

Former first round draft picks: 8 – Jordan, defensive tackle Bryan Bresee, cornerback Marshon Lattimore, Olave, tackle Trevor Penning, tackle Ryan Ramczyk, Ruiz and guarterback Jameis Winston.

8

Pro Bowlers: 10 – Graham, defensive back J.T. Gray (special teams), linebacker Demario Davis, wide receiver Michael Thomas, Jordan, running back Alvin Kamara, guard/tackle Andrus Peat, Lattimore, Mathieu and Winston.

Colleges with the most Saints: Ohio State - 4 (Olave, Lattimore, Thomas and linebacker Pete Werner).

Rookies and first-year players: 9

Players with three years or less NFL experience: 21

Players age 30 or older: 11

Players drafted by New Orleans: 23

MY HOMETOWN

Saints players come from 25 states, Australia and Canada. Of the players on the team's roster, California (quarterback Derek Carr, defensive end Isaiah Foskey, defensive end Carl Granderson, defensive back Jordan Howden, wide receiver Chris Olave, fullback Adam Prentice, wide receiver/return specialist Rashid Shaheed and wide receiver Michael Thomas) claims the most with nine.

COACHES IN THE NFL

Seven members of the 2023 Saints coaching staff have prior playing experience in the National Football League.

Offensive Line Coach **Doug Marrone** - Played for the Miami Dolphins in 1987 and the Saints in 1989.

Passing Game Coordinator/Quarterbacks Coach **Ronald Curry** - A seventh round draft pick (235th overall) of the Oakland Raiders in 2002 out of the University of North Carolina and played for Oakland from 2002-08, appearing in 76 games with 32 starts, registering 193 receptions for 2,347 yards with 13 TDs.

Assistant Offensive Line Coach **Kevin Carberry** - Prior to entering the coaching ranks, Carberry competed in training camps of the Cleveland Browns (2005) and Carolina Panthers (2006) and spent the 2005 season on the Detroit Lions practice squad. He also played for the Berlin Thunder of NFL Europe in the spring of 2006. From 2007-08, he played in the Arena Football League for the New York Dragons and Philadelphia Soul and was a member of the Soul's 2008 Arena Bowl Championship squad.

CONTINUED ON NEXT PAGE

CONTINUED FROM PREVIOUS PAGE-COACHES IN THE NFL

Offensive Assistant Jahri Evans - Evans was selected by the Saints in the fourth round (108th overall) of the 2006 NFL Draft and spent the first 11 seasons of his 12-year playing career with the Saints. Overall, he started 183 career regular season games at right guard for the Saints (2006-16) and Green Bay Packers (2017), 169 for the Black and Gold. Evans was a six-time Pro Bowl selection, a five-time Associated Press All-Pro and was named to the Pro Football Hall of Fame's 2020's All-Decade Team, as New Orleans finished in the Top Ten in total offense each of the 11 seasons he lined up for the Saints, while the 196 sacks surrendered by the offensive line over the period were the lowest in the NFC and second-lowest in the NFL. After being selected as a consensus All-Rookie in 2006. Evans was a Pro Bowl starter and consensus first-team All -Pro each season from 2009-12. He was inducted into the Saints Hall of Fame in 2020, the Louisiana Sports Hall of Fame in 2022 and was a semifinalist for the Pro Football Hall of Fame's Class of 2023.

Defensive Assistant **Matt Giordano** - Giordano was a fourth round draft pick of the Indianapolis Colts in 2005 and enjoyed a nine-year NFL career with the Colts (2005-08), Green Bay Packers (2009), Saints (2010), Oakland Raiders (2011-12) and St. Louis Rams (2013), starting 30-of-116 career games, accumulating 202 tackles, one sack, 11 interceptions, including two returned for touchdowns, 16 passes defensed, two forced fumbles, 52 special teams stop and one coverage fumble recovery. He also appeared in seven postseason games for the Colts and Packers and was a member of Indianapolis' Super Bowl XLI champion-ship team.

Secondary Coach **Marcus Robertson** - Robertson played in the NFL for 12 years with the Houston Oilers/Tennessee Titans (1991-00) and the Seattle Seahawks (2001-02) after entering the league with Houston as a fourth-round selection (102nd overall) in the 1991 NFL Draft out of Iowa State. Robertson was a first-team All-Pro at free safety in 1993 and 1997. The Pasadena, Calif. native finished his career by appearing in 162 games (144 starts), collecting 24 interceptions, 72 passes defensed, 11 fumble recoveries, nine forced fumbles and 795 tackles (638 solo).

Pass Rush Specialist **Brian Young** - Played in the National Football League from 2000-08 with the St. Louis Rams his first four seasons, who originally selected him in the fifth round of the 2000 NFL Draft (139th overall) from Texas-El Paso and final five campaigns with the Saints, playing in 124 games, recording 22.5 career sacks and eight fumble recoveries.

ROSTER ROLL CALL

On the 53-player Saints active roster as of Oct. 2, 37 were on the active roster, a reserve list or the practice squad at the end of the 2022 season. Among newcomers, the roster includes three unrestricted free agents, 13 veteran free agents, six draft picks and two rookie free agents.

Of the players, 21 have less than four years of previous NFL experience, including eight players who were in their first training camp or preseason. The following is a breakdown of New Orleans' roster by years of experience (year entering): 13 years-2, 12 years-1, 11 years-1, 10 years-2, 9 years-3, 8 years-1, 7 years-6, 6 years-3, 5 years-7, 4 years-6, 3 years-6, 2 years-6, 1 year-1 rookies-8.

HIGHER EDUCATION

35 colleges and universities are represented on the Saints 53-man roster. 12 are represented by multiple Saints, four from Ohio State, three from Kentucky and Notre Dame two from LSU, Wisconsin, Kentucky, Miami (Fla.), Oregon, TCU, Stanford, BYU, and Tennessee.

IN THE NFL

The Saints have the second-best regular season record in the NFC and tied for fourth-best in the NFL since 2006.

NFL REGULAR SEASON RECORDS SINCE 2006

Team	W	L	T	Pct.
New England Patriots	200	78	0	.719
Green Bay Packers	176	100	2	.637
Pittsburgh Steelers	172	104	2	.622
New Orleans Saints	168	110	0	.604
Baltimore Ravens	168	110	0	.604

Since 2009, New Orleans' 143-86 regular season record is ranked second in the NFC and fourth in the NFL.

NFL REGULAR SEASON RECORDS SINCE 2009

Team	W	L	T	Pct.
New England Patriots	160	70	0	.696
Green Bay Packers	149	79	2	.652
Pittsburgh Steelers	144	84	2	.630
New Orleans Saints	143	87	0	.622
Baltimore Ravens	139	91	0	.604

POINTS PER GAME

Since 2006, the Saints have averaged 27.0 points per game (7,497 points) in 278 games, second in the NFL. Since 2006, they've scored 20 or more points in 210 contests (75.5%) and 30 or more in 119 (42.8%).

NFL POINTS PER GAME LEADERS SINCE 2006

Team	Pts.	Pts./Gm.
1. New England	7,738	27.8
2. New Orleans	7,497	27.0

OPPONENT POINTS PER GAME

After ranking in the top 10 in opponent points per game in 2020 and 2021, New Orleans had slipped in 2022 to 31st (28.9 ppg.), going into the Week Eight contest vs. Las Vegas. Since that 24-0 shutout of the Raiders, New Orleans is third in the NFL opponent points per game (15.8 ppg.), moving up to ninth overall to conclude 2022. Giving up 20 or fewer points in eight consecutive games, New Orleans gave up 20 or fewer in five straight contests in three consecutive seasons for the first time in 2022. In Sunday's 26-9 loss to Tampa Bay, a club-record 11 game streak of giving up 20 or fewer points came to end.

NFL OPPONENT POINTS PER GAME LEADERS FROM OCT. 30, 2022 - PRESENT

Te	am	Pts.	Pts./Gm.
1.	San Francisco	202	14.4
2.	Baltimore	190	14.6
3.	New Orleans	221	15.8

2023 NFL OPPONENT POINTS PER GAME LEADERS

Tea	am	Pts.	Pts./Gm.
1.	Dallas	41	10.3
2.	Buffalo	55	13.8
3t.	Baltimore	58	14.8
3t.	San Francisco	58	14.5
5t.	Cleveland	60	15.0
5t .	Kansas City	60	15.0
7.	Tampa Bay	68	17.0
8.	Tennessee	70	17.5
9.	New Orleans	76	19.0

Since Head Coach **Dennis Allen**'s second full season in charge of the Saints defense in 2017, New Orleans has ranked first in the NFC and fourth in the NFL in opponent points per game.

NFL OPPONENT POINTS PER GAME LEADERS SINCE 2017

Te	am	Pts.	Pts./Gm.
1.	Baltimore	1,940	19.0
2.	New England	1,946	19.1
3.	Buffalo	1,997	17.8
4.	New Orleans	2,113	20.7
5.	Pittsburgh	2,227	20.7

STREAKS IN NEW ORLEANS SAINTS HISTORY OF SURRENDERING 20 OR FEWER POINTS

- 1. 11 Games 11/13/22-9/24/23
- 2. 9 Games 9/8/91-11/10/91
- 3. 8 Games 12/16/91-10/11/92

ROAD WARRIORS

Since 2006, the Saints have the best road record in the NFC, second-best in the National Football League at 80-59 (.580).

NATIONAL FOOTBALL LEAGUE REGULAR SEASON ROAD RECORDS SINCE 2006

Team	Record
1. New England	91-48
2. New Orleans	80-59
3. Pittsburgh	75-62-1
4. Dallas	75-62

Since 2009, with a 68-47 (.591) road mark, the Saints have the best record in the NFC and second-best in the National Football League.

NATIONAL FOOTBALL LEAGUE REGULAR SEASON ROAD RECORDS SINCE 2009

Team	Record
1. New England	71-44
2. New Orleans	68-47
3. Dallas	62-52
4. Pittsburgh	62-52-1

CONTINUED ON NEXT PAGE

CONTINUED FROM PREVIOUS PAGE-ROAD WARRIORS

Since 2018, with a 30-13 (.698) road mark, the Saints have the best road record away in the NFC and second-best in the NFL.

NFL REGULAR SEASON ROAD RECORDS SINCE 2018

Team	Record
1. Kansas City	33-9
2. New Orleans	30-13
3. Baltimore	27-16

AT HOME IN THE DOME

Since 2008, the Saints have posted an 82-39 regular season home record, fifth in the NFL. In 2022, New Orleans improved upon their 2021 record at the Caesars Superdome of 2-5, going 4-4 and winning back to back contests at their home stadium for the first time since the middle of the 2020 campaign.

NFL REGULAR SEASON HOME RECORDS SINCE 2008

Team	Record
1. New England	94-26
2. Green Bay	90-27-2
3. Pittsburgh	87-35-1
4. Baltimore	86-36
5. New Orleans	82-39

Below is a breakdown of the club's regular season record on their home turf since 2008:

September	16-10
October	
November	21-10
December	16-13
January	2-2
Playing at noon or before	
Playing between 3:05-3:30	15-3
Playing on prime time	
Played on Thursday	3-2
Played on Friday	
Played on Saturday	1-1
Played on Sunday	
Played on Monday	11-6
Playing against the NFC South	29-17
Played against the NFC (non-NFC South)	33-12

Played against the AFC	
Vs. Arizona	2-0
Vs. Atlanta	10-5
Vs. Baltimore	0-2
Vs. Buffalo	1-1
Vs. Carolina	9-6
Vs. Chicago	
Vs. Cincinnati	
Vs. Cleveland	1-1
Vs. Dallas	3-2
Vs. Denver	0-1
Vs. Detroit	3-2
Vs. Green Bay	3-1
Vs. Indianapolis	5-5
Vs. Houston	2-0
Vs. Jacksonville	1-0
Vs. Kansas City	0-2
Vs. Las Vegas	2-1
Vs. Los Angeles Chargers	3-0
Vs. Los Angeles Rams	4-0
Vs. Tampa Bay	10-6
Vs. Tennessee	1-1
Vs. Washington	2-1

BUCKING THE ODDS

The Saints have a long tradition of finding players as free agents signed after the draft that make an impact immediately or developing their careers initially on the team's practice squad. Several undrafted Saints on the roster play key roles on offense, defense and special teams that the club developed.

Wide receiver/return specialist Rashid Shaheed came to New Orleans as an undrafted free agent out of Weber State in 2022 after being one of the all-time best Division FCS returners and after spending the first five weeks on the practice squad, made an immediate impact, becoming the only Saint to score a touchdown in each of his first two offensive touches. In the December 18 win over Atlanta, 16-10 he finished with three receptions for 95 yards, with a 68yard touchdown grab from Taysom Hill, the longest play from scrimmage of the season for New Orleans and the 3 fifth-longest receiving TD by a Saints rookie all-time. On the Christmas Eve win at Cleveland in challenging conditions, Shaheed led the team in receiving with four grabs for 41 yards. In the January 1 victory at Philadelphia, he led the team in receiving for the third consecutive week, posting six receptions for 79 yards, including a 58-yard grab to set up a field goal. Overall, he carried four times for 57 yards with a 44-yard touchdown, caught 28 passes for 488 yards (17.4 avg.) with two TDs, returned 20 punts for 193 yards (9.7 avg.) and returned 14 kickoffs for 320 yards (22.9 avg.). CONTINUED ON NEXT PAGE

TEAM NOTES

CONTINUED FROM PREVIOUS PAGE-BUCKING THE ODDS

LONGEST SAINTS ROOKIE RECEIVING TDS

Rk.	. Rookie, Game	Yds.
1.	Marques Colston, 10/1/06 at Car.	86t
2.	Kenny Stills, 12/29/13 vs. TB	76t
3.	Reggie Bush, 12/3/06 vs. SF	74
4.	Kenny Stills, 10/27/13 vs. Buf.	69t
5.	Rashid Shaheed, 12/18/22 vs. Atl.	68t

In 2023, Shaheed is no longer a secret, as he has caught 12 passes for 185 yards (club-best 15.4 avg.) with one touchdown, including grabs of 41– and 45 yards, while also carrying three times for 11 yards and ranking first in the NFL in punt return average (23.8) and second in all purpose yards (567). On Sept. 24 in Green Bay, he had his first career punt return for a touchdown, the second-longest scoring return in franchise history (76 yards). This past Sunday vs. Tampa Bay, Shaheed had a 29-yard return, making him the first Saint to have a return of at least 25 yards in back to back contests since Darren Sproles (9/25-10/2/11). With a return of at least 25 yards on Sunday in New England, Shaheed would become the first Saints to do so in three straight contests since Michael Lewis (12/12-12/26/04).

2023 NATIONAL FOOTBALL LEAGUE ALL PURPOSE YARD LEADERS

Rk	. Player	No.
1.	Christian McCaffrey, SF	600
2.	Rashid Shaheed, NO	567

2023 NATIONAL FOOTBALL LEAGUE PUNT RETURN AVERAGE LEADERS

Rk	. Player	Avg.
1.	Rashid Shaheed, NO	23.8
2.	Charlie Jones, Cin.	18.8
3.	Britain Covey, Phi.	16.8

Tight end **Juwan Johnson** led his position group with four touchdown receptions in 2021, converting to the position after playing wide receiver in college and starting his Black

and Gold career in 2020 as a wideout on the team's practice squad after signing as an undrafted free agent from Oregon. In 2022, he led his position group in receiving with 42 grabs for 508 yards with a club-best and career-high seven receiving touchdowns, tied for third at the position in the National Football League. On January 1, 2023 at Philadelphia, Johnson tied his career-high in receiving with five grabs for 62 yards. Johnson leads the Saints with 11 receiving touchdowns over the past three seasons, while being tied for sixth among league tight ends.

NFL RECEIVING TOUCHDOWN LEADERS AMONG TIGHT ENDS IN 2022

Rk	. Tight End	No.
1.	Travis Kelce, KC	12
2.	George Kittle, SF	11
3t.	Juwan Johnson, NO	7
3t.	Cole Kmet, Chi.	7

Johnson has gotten off to a positive start in 2023, leading the team's tight ends group in receiving with seven grabs for 61 yards.

Signed as an undrafted free agent out of Notre Dame in 2020, RB **Tony Jones Jr.** first made his playing debut in the team's regular season finale as a rookie. In 2021, he rushed for 142 yards in 11 games with four starts. In 2022, after splitting the season between New Orleans and Seattle, Jones returned to the Saints practice squad at the end of the 2023 preseason. In four contests, Jones has rushed for 70 yards and his first two NFL touchdowns and on Sept. 24 at Green Bay, added a career-high four receptions for 21 yards

Defensive end **Carl Granderson** played in 15 games in 2021 with three starts and posted 24 tackles and three sacks. In 2022, he posted 53 stops (30 solo) and a careerhigh 5.5 sacks, recovering the first fumble of his career on December 5 at Tampa Bay. In the Christmas Eve win at Cleveland, Granderson, sacked Browns Quarterback Deshaun Watson at the Saints 22-yard line on fourth down with 19 seconds left in the fourth quarter to secure the win. The following week on January 1, 2023 at Philadelphia, he posted two stops, 1.5 sacks, one stop for loss and two quarterback hits, as Granderson posted at least half a takedown in three consecutive weeks for the first time in his career.

CONTINUED ON NEXT PAGE

CONTINUED FROM PREVIOUS PAGE-BUCKING THE ODDS

Earning the starting right end position in 2023, Granderson has posted 13 tackles, leads the team with 2.5 sacks and has forced a fumble, signing a four-year contract extension on September 23. In the Sept. 18 win over Carolina, Granderson had a standout performance with two solo tackles and a sack/forced fumble of Panthers rookie quarterback Bryce Young to save a potential score.

Punter **Lou Hedley** was signed following the 2023 NFL Draft by the Saints out of the University of Miami, where he played from 2019-22 and punted 206 times for 9,315 yards with a 45.2 gross punting average and 77 inside-the-20. The Australia native, who won the punting job in a punting competition in training camp at 30 years old earned All-ACC second-team honors in 2021 and was selected as a semifinalist for the Ray Guy Award, honoring the nation's top punter. In 2020, Hedley was recognized with *AP* second-team All-American honors and a Ray Guy Award finalist, as the Hurricanes ranked second in the FBS in net punting average. In 2023, he has punted 21 times for 906 yards with a 43.1 gross punting average, a 39.2 net and eight inside the 20-yard line to tie for third in the NFL.

Kicker **Blake Grupe** was signed by New Orleans as an undrafted free agent out of Notre Dame, where he played his graduate campaign in 2022, after handling kicking duties at Arkansas State from 2017-21. In 2022, he led the Fighting Irish with 91 points on 14-of-19 field goals and a perfect 49 -for-49 in PATs. The Missouri native was Arkansas State's career record holder in scoring (354), field goals (64) and PATs (162). In the 2023 preseason, Grupe secured a roster spot, by making five-of-six field goal attempts.

In the team's first four games, Grupe has made nine of ten field goal attempts and all five PAT attempts to lead the team with 32 points, tied for 19th in the NFL, while also tying for 11th in the NFL with 17 touchbacks on kickoffs.

Wide Receiver **Keith Kirkwood** originally joined the Saints as an undrafted free agent out of Temple in 2018. The New Jersey native spent the first two months of his rookie season on the New Orleans practice squad, before being signed to the active roster at midseason and recording 13 receptions for 209 yards (16.1 avg.) with two touchdowns. He added one more scoring grab in the NFC Divisional playoff win over Philadelphia to help the Saints advance to the NFC Championship. After spending most of the 2019 campaign on Injured Reserve and playing for Carolina from 2020-21, Kirkwood returned to New Orleans in 2022, where he contributed on offense and special teams. In the 2023 preseason opening win over Kansas City, he caught

a four-yard touchdown pass from QB Derek Carr.

NEW ORLEANS SAINTS WHO HAVE JOINED THE TEAM AS UNDRAFTED ROOKIE FREE AGENTS

(ON 53-MAN ROSTER)

PLAYER, SCHOOL	SEASON
DB J.T. Gray, Mississippi State	2018
WR Keith Kirkwood, Temple	2018
DE Carl Granderson, Wyoming	2019
TE Juwan Johnson, Oregon	2020
RB Tony Jones Jr., Notre Dame	2020
WR/RS Rashid Shaheed, Weber State	2022
LB Nephi Sewell, Utah	2022
K Blake Grupe, Notre Dame	2023
P Lou Hedley, Miami (Fla.)	2023

SAINTS IN 2023 WHEN?

Leading After First Quarter	0-2
Tied After First Quarter	1-0
Trailing After First Quarter	1-0
Leading at Halftime	1-1
Trailing at Halftime	1-1
Leading After Third Quarter	2-1
Trailing After Third Quarter	0-1
Saints Score First	
Opponent Scores First	2-0
Saints 200+ Yards Passing	2-0
+ 1 Turnover Margin	1-1
Even Turnover Margin	1-0
-1 Turnover Margin	0-1
Recording 1 Takeaway	1-2
Recording 3 Takeaways	1-0
Defense Has 3+ Sacks	2-0
Indoors	1-1
Outdoors	1-1
Home Games	1-1
Road Games	1-1
On Artificial Turf	2-1
On Grass	0-1
Allowing 20 Or Fewer Points	2-1
Scoring 20 Or More Points	

SAINTS BY THE NUMBERS

- **0** Number of points surrendered by New Orleans in the Oct. 30, 2022 24-0 shutout of Las Vegas. With the defense under Head Coach Dennis Allen's supervision, the Saints have had three of the franchise's 16 shutouts.
- **1 –** With the Sept. 10 16-15 season-opening win over Tennessee, Head Coach Dennis Allen became the first Saints head coach to win his first two season openers in charge of the team.
- 2 With his 200th career start (regular season and post-season combined) on Dec. 24, 2022 at Cleveland, defensive end Cameron Jordan joined quarterback Drew Brees as only the second Saint reach that milestone. Playing in his 206th career game (regular season and postseason combined) on Sept. 24 at Green Bay, Jordan surpassed Thomas Morstead for sole possession of second on the club's games played list. With 196 regular season appearances, Jordan is tied for second with K Morten Andersen and will surpass Anderson on Sunday at New England.
- **3 –** The number of times New Orleans has posted a shutout since 2017. Also with a 76-yard punt return for a touchdown on Sunday at Green Bay, WR/RS Rashid Shaheed had the third-longest touchdown return in franchise history.
- **4 –** The number of Saints players who have appeared in 200 games in a Black and Gold uniform (regular season and postseason combined), with Jordan joining Brees, punter Thomas Morstead and kicker Morten Andersen in 2022.
- **5 –** The Saints have won a franchise-record five consecutive season openers dating back to the 2019 season. The five-game winning streak for season openers is the longest current running streak in the NFL. Also the career-high number of passes defensed CB Alontae Taylor had on Sept. 24 at Green Bay.
- **6.5** The career-high number of sacks in 2022 by line-backer Demario Davis, who was selected to the Pro Bowl for the first time. Davis had his first sack of 2023 in the Sept. 18 win over Carolina in the fourth quarter, an important third down stop in the red zone that forced a field goal.
- **7 –** The number of Ring of Honor members, including LB Sam Mills who was inducted posthumously on Dec. 2, 2021 at halftime and was inducted into the Pro Football Hall of Fame in 2022 to join former Saints teammates in K Morten Andersen, Jackson and T William Roaf.
- **8 –** The number of Pro Bowl selections by Jordan, the most in club history by a defensive player and second in club record books. Among defensive ends, only Reggie

White, Bruce Smith and Gino Marchetti have been selected to more.

- **8.5** The number of sacks by Jordan in the last three games in 2021, the most in the NFL over that period. Also the team-leading number of sacks by Jordan in 2022 when he became the franchise's all-time leader (116 after recording a split sack in the Sept. 10 season opener).
- **9 –** Franchise-record number of consecutive games New Orleans surrendered 18 points or fewer from 11/27/22-9/24/23.
- 11 Franchise-record number of consecutive games New Orleans has surrendered 20 points or fewer from 11/13/22-9/24/23. For the first time in franchise history in 2022, the Saints had streaks of giving up 20 or fewer points in at least five straight games for three consecutive campaigns.
- **11 –** After Jordan's three sacks on Jan. 1, 2023 at Philadelphia to up his season total to 8.5, he became the sixth player in NFL history to record at least seven takedowns in 11 consecutive seasons.
- **12** Team-leading number of special teams tackles recorded by DB J.T. Gray in 2022, who has three in 2023 despite missing the season opener (shoulder)..
- **17.4 –** WR/RS Rashid Shaheed's 17.4 yards per catch average in 2022 ranked second in the NFC and third in the NFL among players with at least 28 receptions. In 2023, Shaheed leads the team with 15.4 yards per reception.
- **19 –** The special teams tackle total by Gray in 2021, which led the NFL.
- 23.8 NFL-leading punt return average by Shaheed.
- **32 –** The number of years since the club last had shutouts in back-to-back seasons (1991-92) after the club has posted shutouts in both 2021 and 2022.
- **48 –** The number of sacks by New Orleans in 2022, tied for fifth in the NFL.
- **49 –** The club opened 49th season at the Caesars Superdome on Sept. 10 against the Titans.
- **53** With his 53-yard receiving touchdown on Oct. 20, 2022 at Arizona following up a 44-yard rushing touchdown the prior week, Shaheed become the first Saint to score touchdowns on his first two career offensive touches.
- **567 –** Shaheed had a career-high 216 all-purpose yards in the Sept. 10 win over Tennessee, the highest total by a Saint since the 2017 regular season finale. He ranks second in the NFL through four contests with 567 all-purpose yards.
- **57** The club's in its 57th season of play.

CONTINUED ON NEXT PAGE

CONTINUED FROM PREVIOUS PAGE-SAINTS BY THE NUMBERS

- 415 Franchise wins (Regular season/postseason).
- **116** Career and franchise-record number of sacks by Jordan, first in team records and ranked 23th in NFL. Jordan is 5.5 sacks from reaching 22nd, six from 21st and seven from reaching the top 20.
- **12 –** With three sacks against Atlanta, Nov. 22, 2020, upping his all-time total against the club to 21, Jordan became only the 12th player in NFL history to have 20 sacks against an opponent. Jordan now has 23 takedowns against the Falcons.
- **12.5 –** With 12.5 sacks in 2021, the sixth double-digit total in his career, Jordan finished tied for seventh in the NFL despite missing one contest under COVID-19 protocols.
- **15** With one sack against Tampa Bay on Oct. 31, 2021, Jordan became the 15th National Football League player with at least 15 takedowns against two different teams. Jordan has 17 sacks against the Buccaneers, the second-most against an opponent.
- **15.5** 2019 sack total by Jordan, ranked third in the NFL. It is tied for the fourth-highest total in franchise history.
- **27 –** After the Jan. 1, 2023 three-sack performance against Philadelphia, the number of career multi-sack games by Jordan, tied with Jackson for first in club record books.
- **28 –** Number of opponents Jordan has a sack against. Jordan has not recorded a sack against Baltimore, Kansas City and the New York Jets.
- **45** Number of players sacked by Jordan in his career after he split a sack of Steelers rookie signal-caller Kenny Pickett on Nov. 13, 2022. On Sunday at New England, Jordan will be looking to make Patriots signal-caller Mac Jones the 46th player he has sacked.
- **109** Team-leading number of tackles by linebacker Demario Davis in 2022, who was selected to the Pro Bowl for the first time. Davis is the third Saint to have 100 stops in five consecutive seasons, has done so in six straight campaigns overall and in nine of his 11 seasons overall.
- **105** Team-leading 2021 tackle total by Davis, as he became the first Saint since safety Roman Harper (2008-12) to have four straight seasons at the century mark and only the second Saint, joining Joe Federspeil to have four straight campaigns exceeding 100 stops.
- **100** Davis was the only NFL linebacker in 2022 to play in 100% of his team's defensive snaps.

- 1,239 Career number of tackles by Davis.
- **146 –** QB Derek Carr has started 145 career games, the most by a signal-caller since 2014.
- **219 –** Number of career touchdown passes by Carr, ranked 37th in the NFL.
- **3,281 –** Number of career completions by Carr, ranked 25th all-time. Carr is 17 completions from surpassing Dan Fouts at 24th.
- **35,985 –** Number of career passing yards by Carr, ranked 30th all-time.

PRO BOWL PLAYERS COACHED BY DENNIS ALLEN

Allen's coached ten players who've earned 23 Pro Bowl selections as head coach, coordinator and position coach, three who are currently with the club.

PRO BOWL PLAYERS COACHED BY ALLEN AS A HEAD COACH, COORDINATOR OR POSITION COACH

Pos.	Player	Pro Bowls	Years
CB	Champ Bailey	1	2011
LB	Demario Davis	1	2022
S	Brian Dawkins	1	2011
DE	Elvis Dumervil	1	2011
S	Roman Harper	2	2009-10
DE	Cameron Jordan	6	2015, 2017-22
СВ	Marshon Lattimore	4	2017, 2019-21
OLB	Von Miller	1	2011
FB	Marcel Reece	3	2012-14
S	Darren Sharper	1	2009
DE	Will Smith	1	2006

PRIME TIME POWER

Since 2006, the Saints have the fourth-best winning percentage in prime time contests (games starting 7 pm or later EST). New Orleans defeated Carolina 2017 on Sept. 18 to even their all-time record on Monday Night Football (25-25). They will also play two Thursday Night Football contests; vs. Jacksonville (Oct. 19) and at the L. A. Rams (Dec. 21).

TOP FIVE NFL PRIME TIME RECORDS SINCE 2006

Team	W	L	Т	Pct.
Seattle Seahawks	38	18	1	.679
Pittsburgh Steelers	52	29	0	.642
New England Patriots	48	28	0	.632
New Orleans Saints	39	25	0	.609
Green Bay Packers	46	34	0	.575

TEAM NOTES

PRACTICE MAKES PERFECT

A spot on the practice squad is another avenue to eventually get onto the active roster and have the opportunity to contribute. Below is an overview of nine key contributors players on the club's Week One 53-man roster with extensive practice squad experience.

TE **Juwan Johnson** was signed by New Orleans out of Oregon, where he spent his graduate transfer season, following the 2020 NFL Draft as a wideout. Recording four receptions for 39 yards in seven contests, Johnson spent the majority of his rookie season on the practice squad. Converted to tight end in 2021 and leading the position group with four touchdowns, Johnson took advantage of his first full offseason strength and conditioning program in 2022, led the tight ends group with 42 receptions for 508 yards with a club-best seven TD grabs, tied for third in the league at his position.

After spending his first three seasons with the Seattle Seahawks, contributing on both defense and special teams, DB **Ugo Amadi** split the 2022 campaign between the Titans active roster and the Kansas City Chiefs practice squad, also appearing in one contest for Kansas City. Possessing the versatility to play in multiple roles, Amadi secured a roster spot with the Saints in the preseason, recording eight tackles, one interception, two passes defensed and one coverage stop. He has contributed on both defense and special teams in four games.

After splitting his rookie season in 2018 between the practice squad and active roster, DV **J.T. Gray** enjoyed a breakthrough campaign in 2019, when he was selected *AP* second-team All-Pro when he recorded 16 special teams tackles, one blocked punt and one coverage fumble recovery. In 2021, he was selected as a first-team All-Pro and to his first career Pro Bowl (starter), when he led the NFL with 19 special teams tackles (league-leading 16 solo). Gray led the team with 12 special teams stops in 2022, despite missing three games with a hamstring, the third time in four seasons, he has led New Orleans in coverage tackles. After missing the 2023 opener with a shoulder injury, he has three stops in his last three contests.

WR/RS **Rashid Shaheed** came to New Orleans as one of the all-time best Division I-AA returners and after spending the first five weeks on the practice squad, made a quick impact on Oct. 16 vs. Cincinnati with a 44-yard rushing TD. With his 53-yard receiving touchdown on October 20 at Arizona, Shaheed became the only Saint to score touchdowns on each of his first two career offensive touches. In addition to finishing with 28 grabs for 488 yards (17.4 avg.) with two touchdowns, Shaheed also handled return duties for New Orleans since being activated, bringing back 20

punts for 193 yards (9.7 avg.). He made big contribution's in the Sept. 10 season opening win over Tennessee with a career-high 216 all-purpose yards, including five receptions for 89 yards, including a 19-yard touchdown and a late fourth quarter 41-yard grab to help secure the victory. In the Sept. 18 win over Carolina, he posted four catches for 63 yards (15.8 avg.), including a fourth quarter 45-yard grab. On Sept. 24 at Green Bay, Shaheed had a 76-yard punt return for a touchdown.

WR **Keith Kirkwood** originally joined the Saints as an undrafted free agent out of Temple in 2018. The New Jersey native spent the first two months of his rookie season on the New Orleans practice squad, before being signed to the active roster at midseason and recording 13 receptions for 209 yards (16.1 avg.) with two touchdowns. He added one more scoring grab in the NFC Divisional Playoff win over Philadelphia to help the Saints advance to the NFC Championship. After spending most of the 2019 campaign on Injured Reserve and playing for Carolina from 2020-21, Kirkwood returned to New Orleans in 2022, where he has contributed on offense and special teams.

FB Adam Prentice was originally signed by Denver following the 2021 NFL Draft out of South Carolina. Joining the Saints at the conclusion of the 2021 preseason, Prentice appeared in seven games with three starts for New Orleans, carrying three times for five yards and catching three passes for 16 yards, while making one special teams stop. In 2022, he played in 11 games with two starts, rushing four times for nine yards, catching three passes for nine yards and also contributing on special teams with three tackles. Prentice recorded one coverage stop in the season opening win over Tennessee and has also contributed as a lead blocker in 2023.

LB **Nephi Sewell** was signed by New Orleans following the 2022 NFL Draft out of Utah and appeared in four games as a rookie, contributing on special teams, while spending the remainder of the campaign on the practice squad. Sewell has progressed on both defense and special teams and secured a spot on the 53-man roster, making his first two career coverage stops on Sept. 24 at Green Bay.

Originally a third round draft pick of the Broncos in 2018, **Isaac Yiadom** has played in 74 games with 21 starts for Denver, the Giants, Green Bay, Houston and New Orleans and has posted 118 tackles, a split sack, two interceptions, 19 passes defensed, one forced fumble and 19 special teams stops. After starting 2022 with the Texans, Yiadom joined the Saints practice squad midway through the season and upon being signed to the active roster, recorded two special teams stops in six appearances. In 2023, Yiadom has contributed on both defense and special teams, playing in four games with one start, recording 11 tackles, one interception, seven passes defensed and one coverage stop.

OFFENSIVE NOTES

IN THE NFL

New Orleans' 387.3 net yards per game since 2006 ranks first in the NFL

NATIONAL FOOTBALL LEAGUE NET YARDS PER GAME LEADERS SINCE 2006

Rk. Team	Yds.	Yds./Gm.
1. New Orleans	107,657	387.3
2. New England	103,977	374.0
3. Philadelphia	102,823	369.9

THROUGH THE AIR

New Orleans' 275.4 net passing yards per game lead the National Football League since 2006.

NATIONAL FOOTBALL LEAGUE NET PASSING YARDS PER GAME SINCE 2006

Rk. Team	Yds.	Yds./Gm.
1. New Orleans	76,562	275.4
2. LA Chargers	71,653	257.7
3. New England	70,659	254.2

YARDAGE RAMPAGE

Since 2006, the Saints have racked up the team's top nine highest single-game net yardage totals. Prior to 2006, New Orleans had only reached 500 yards in seven games. Since then, they've met the mark in 29 contests.

TOP NINE SAINTS TOTAL NET YARDAGE GAMES

Rk.	Opponent	Yds.	Rush	Pass	Date
1.	vs. Dallas	625	242	383	11/10/13
2.	vs. Carolina	617	208	409	1/1/12
3.	vs. NYG	608	103	505	11/1/15
4.	vs. Cin.	595	91	504	11/19/06
5.	vs. Min.	583	264	319	12/25/20
6.	vs. NYG	577	205	172	11/28/11
7.	at Min.	573	161	412	12/18/11
8.	at SF	571	248	323	11/6/16
9.	at Dal.	562	116	446	12/23/12

KEEPING DRIVES GOING

The Saints have converted a National Football Leaguebest 45.0 of their third down attempts since 2006.

NFL THIRD DOWN PCT. LEADERS SINCE 2006

Team	Made	Att.	Pct.
1. New Orleans	1,628	3,616	45.0
2. L.A. Chargers	1,577	3,629	43.5
3. New England	1,558	3,648	42.7

FIRST DOWNS

The Saints' 6,131 first downs since 2006 are ranked first in the NFC and second in the National Football League.

NFL FIRST DOWN LEADERS SINCE 2006

Te	am	Tot.	Rush	Pass	Pen
1.	New England	6,215	2,036	3,621	558
2.	New Orleans	6,131	1,802	3,910	419
3.	L.A. Chargers	5,861	1,653	3,701	507

FOUR DOWN TERRITORY

Since 2006, the Saints first in the NFC and third in the NFL in fourth down conversion rate.

NFL FOURTH DOWN PCT. LEADERS SINCE 2006

Rk. Team	Conv./Att.	Pct.
1. New England Patriots	160/274	58.4
2. Cincinnati Bengals	152/267	56.9
3. New Orleans Saints	153/273	56.0
4. Dallas Cowboys	150/270	55.6
5. Kansas City Chiefs	143/262	54.6

HOLDING THE LINE

Since 2006 the Saints have allowed the fewest sacks in the NFL, surrendering only 458 takedowns.

SACKS ALLOWED IN THE NFL FROM 2006-PRESENT

Rk. Team		Sacks
1.	New Orleans	458
2.	New England	526
3.	Indianapolis	529

CONTINUED ON NEXT PAGE

OFFENSIVE NOTES

CONTINUED FROM PREVIOUS PAGE-HOLDING THE LINE

Ahead is a synopsis of several returning players and newcomers through the draft and free agency to the 2023 Saints offensive line:

T/G James Hurst - A nine-year NFL veteran who was signed as a free agent from Baltimore in 2020, Hurst has 138 career regular season appearances with 83 starts at three different positions on the inside and outside. His versatility came in handy in 2020, as he started two contests at left tackle and one at left guard, while the Saints gained over 200 yards rushing each time. In 2021, Hurst moved into the lineup for eight games at left tackle in place of an injured Armstead, two at left guard in place of an injured Andrus Peat and three at right tackle for an injured Ryan Ramczyk. Hurst started 15 games at left tackle and one at left guard in 2022, the position he has opened three games at left guard and one at right guard in 2023.

RT Ryan Ramczyk - The Black and Gold used their second first round selection in the 2017 NFL Draft to snag Ramczyk out of the University of Wisconsin, one of the best offensive linemen in the entire draft. After opening all 16 games and both postseason contests in 2017 and being selected as a PFWA All-Rookie, he has been selected as an Associated Press All-Pro selection three times since. After missing seven contests in 2021, Ramczyk rebounded to open the first 16 games in 2022 and continues to anchor the right side of the line.

T/G Andrus Peat - A first round selection (13th overall) in the 2015 NFL Draft out of Stanford, Peat was considered one of the top college linemen in 2014. In nine seasons, he's played in 99 regular season games with 91 starts, opening a contest at every position except center. In 2020, he opened 13 contests at left guard as he was part of the NFC Pro squad for the third consecutive season. In 2021, he opened the first six contests, where New Orleans got off to a 4-2 start before suffering a season-ending pectoral injury. In his return to to the starting lineup in the 2022 season opener in Atlanta, New Orleans rushed for 151 yards. In back-to-back weeks, Peat was a part of rushing efforts of 200-yards plus by the club for the first time since 2020. On Sept. 24, Peat moved into left guard after a concussion suffered by Cesar Ruiz and started this past Sunday vs. Tampa Bay before being forced to depart with a concussion.

C/G Erik McCoy - New Orleans traded up in the second round of the 2019 NFL Draft to select this standout from Texas A&M, who was a three-year starter, anchoring the middle of the Aggies line. In 2018, he was a team captain who paved the way for the SEC's leading rusher and in

2019 was the first Saint in franchise history to start at center in Week One, opening all 16 contests. McCoy has opened all 61 contests he has appeared in at center and signed a five-year contract extension with the team in 2022.

18

G/C Cesar Ruiz - The hard-working, talented and intelligent lineman is a perfect fit for New Orleans' culture. He was selected with the 24th pick in the 2020 NFL Draft out of the University of Michigan. The three-year letterman played in 36 games in college, starting his last 31 including the final 26 at center, earning All-Big Ten in 2019. Ruiz settled in at right guard in the last 15 games, with nine starts, as well as both postseason contests. When McCoy suffered a lower leg injury in the first quarter of the 2021 opening win over Green Bay, Ruiz transitioned over to his natural position, where the Saints did not give up a sack in his four starts at center. He returned to right guard on Oct. 25 at Seattle and was the only lineman in 2021 to not miss a start. Ruiz opened 13 games at right guard and one at center in 2022 before suffering a season-ending foot injury Dec. 18, vs. Atlanta. The 46 consecutive starts for Ruiz at the time of his injury was the longest active streak for a Saint. Following an ardent rehab, Ruiz returned to the starting lineup for the season opener on September 10, the day after signing a four-year contract extension.

T Landon Young - A mainstay at left tackle for his entire college career at Kentucky, Young played in 49 contests with 30 starts in his college career. The Lexington, Ky. native was selected by New Orleans in the sixth round of the 2021 NFL Draft and held up to the competition in training camp to snare a roster spot. Young opened one contest at right tackle in 2021 and serves as Ramczyk's backup on the right side, also playing jumbo tight end. In 2022, Young showed versatility. On October 13 at Pittsburgh, he slide over to left tackle for the second half to replace Hurst (concussion) and opened this the November 20 win over the Rams at one of the league's most challenging positions. In the January 1, 2023 win at Philadelphia, Young played the final three quarters in place of Ramczyk (hip) and then started the following week's season finale vs. Carolina.

T Trevor Penning - The club's second first round draft choice (19th overall) in 2022 out of Northern Iowa, the 6-7, 322-pound Penning competed with Hurst for the starting left tackle slot in the preseason before suffering a toe injury. The Clear Lake, Iowa native brings athleticism and extensive college experience to the tackle position, where he played in 37 games with 33 starts. Activated for the second half of the season, Penning served as the club's sixth offensive lineman in jumbo packages and started the season finale at left tackle, carrying over in 2023 to start at the position in the first four contests with rapidly improving results.

DEFENSIVE NOTES

IN THE NFL

After finishing ranked seventh in 2021, surrendering 318.2 net yards per game, the New Orleans defense returned to the top five again in 2022, ranking fifth, while giving up 314.8 net yards per game. New Orleans and San Francisco are the only two teams to rank in the top ten each of the last three seasons and this marked the third time the Saints have ranked in the top ten in total defense for three straight seasons (1982-84 and 1991-93).

NATIONAL FOOTBALL LEAGUE TOTAL DEFENSE LEADERS IN 2022

Team	Yds.	Yds./Gm.
1. San Francisco	5,110	300.6
2. Philadelphia	5,125	301.5
3. Washington	5,178	304.6
4. New York Jets	5,288	311.1
5. New Orleans	5,352	314.8

In 2023, New Orleans is ranked 11th in the NFL in net opponent yards per game.

NATIONAL FOOTBALL LEAGUE TOTAL DEFENSE LEADERS IN 2023

Team	Yds.	Yds./Gm.
1. Cleveland	787	196.8
2. Dallas	1,039	259.8
3. Baltimore	1,043	260.8
4. Detroit	1,122	280.5
5. San Francisco	1,137	284.3
6. Buffalo	1,152	288.0
7. Atlanta	1,163	290.8
8. Kansas City	1,178	294.5
9. L.A. Rams	1,183	295.8
10. New England	1,188	297.0
11. New Orleans	1,217	304.3
12. Tennessee	1,245	311.3

Since 2017, Allen's second full season in charge of the Saints defense, the team has ranked fifth in the NFL in opponent net yards per game.

NFL TOTAL DEFENSE LEADERS SINCE 2017

Team	Yds.	Yds./Gm.
1. Buffalo	31,695	313.8
2. San Francisco	32,227	316.0
3. Baltimore	32,707	320.7
4. New Orleans	33,251	326.0
5. Pittsburgh		
o. i ittoburgii	33,272	326.2
6. New England	33,272 33,622	326.2 329.6

TOP OF THE CLASS

The New Orleans Saints will face their fifth consecutive team to start the season with a first round draft pick quarter-back this Sunday when they take on QB **Mac Jones** and the New England Patriots. The Saints squared off against two No. 1 overall picks in two of the first four weeks in quarter-backs **Bryce Young** (2023) and **Baker Mayfield** (2018) and will face another first overall pick, when they return home on Oct. 19 to host **Trevor Lawrence** (2021) and the Jackson-ville Jaguars. When you look at New Orleans' first half of the schedule, the first nine opponents feature a quarterback selected in the first round of the NFL Draft. Three were chosen first overall.

Below is a list of quarterbacks the Saints have faced and will face through the first half of the season:

Week	Team	QB	Overall Pick	Year
1	Ten.	Ryan Tannehill	8	2013
2	Car.	Bryce Young	1	2023
3	GB	Jordan Love	26	2020
4	TB	Baker Mayfield	1	2018
5	NE	Mac Jones	15	2021
6	Hou.	C.J. Stroud	2	2023
7	Jax.	Trevor Lawrence	1	2021
8	Ind.	Anthony Richardson	4	2023
9.	Chi.	Justin Fields	11	2021

DEFENSIVE NOTES

STOPPING THE RUN

New Orleans has ranked third in the NFL in opponent rushing yards per game and fifth in opponent yards per rush since 2017.

2017- NATIONAL FOOTBALL LEAGUE OPP. RUSHING YARDS PER GAME

Team	Opp. Rush Yards/Game
1. Bal.	95.2
2. Tenn.	97.2
3. NO	100.5

2017- NFL OPP. RUSHING YARDS PER PLAY

	Team	Opp. Rush Yards/Play
1.	Ten.	3.93
2.	SF	3.95
3.	Ind.	4.03
4.	Bal.	4.06
5.	NO	4.08

SACK ATTACK

Since 2017, New Orleans' 290 sacks are ranked first in the NFC and second in the NFL. With 48 quarterback takedowns recorded in the 2022 season, the Black and Gold have at least 45 sacks in five straight seasons (2018-22) for only the third time in franchise history (1983-87 and 1997-2001), standing tied for streaks for 45-sack seasons since they were recognized as an official statistic in 1982.

NATIONAL FOOTBALL LEAGUE SACK LEADERS FROM 2017-

	Team	Sacks
1.	Pittsburgh	326
2.	New Orleans	290
3.	Los Angeles Rams	287
4.	Philadelphia	284
5.	Washington	275

In 2022, New Orleans finished the season tied for fifth in the NFL in quarterback takedowns (48).

2022 NATIONAL FOOTBALL LEAGUE SACK LEADERS

Team	Sacks
1. Philadelphia	70
2. Kansas City	55
3t. New England	54
3t. Dallas	54
5t. New Orleans	48
5t. Baltimore	48

BALANCED PRODUCTION

Since 2017, the Saints are the only team in the National Football League to rank in the top three in both opponent rushing yards per game and sacks cumulatively over the seven-season period.

IN THE RED ZONE

In 2022, New Orleans' 50.0% red zone touchdown percentage ranked third in the NFC and sixth in the NFL.

This continued in the Sept. 10 season-opening win over Tennessee as New Orleans made stops when they needed them most in the 16-15 victory. In addition to three takeaways outside of the red zone, the Saints held the Titans to just nine points on three red zone trips. The 0.0. opposing red zone touchdown percentage was the best mark in the NFL in Week 1 (min. three opportunities). In 2023, New Orleans is ranked fifth in the NFC in red zone touchdown percentage

2022 NATIONAL FOOTBALL LEAGUE OPPONENT RED ZONE TOUCHDOWN PERCENTAGE LEADERS

Tea	am	Driv.	Pts.	TD	TD%
1.	L.A. Rams	54	241	24	44.4
2.	Buffalo	49	195	22	44.9
3.	Baltimore	56	243	26	46.4
4.	N.Y. Jets	46	206	22	47.8
5.	N.Y. Giants	63	288	31	49.2
6.	New Orleans	44	203	22	50.0

SPECIAL TEAMS NOTES

RETURN GAME

New Orleans WR/RS **Rashid Shaheed** has provided a spark to the New Orleans punt return game. Signed as an undrafted free agent in 2023 out of FCS Weber State, Shaheed leads the NFL in punt return average following his 76-yard return for a touchdown at Green Bay on Sept. 24, the team's first punt return for a touchdown since the 2019 campaign.

2023 NFL PUNT RETURN LEADERS

Rk	. Player	Ret.	Yds.	TD	Avg.
1.	Rashid Shaheed	7	143	1	23.8
2.	Charlie Jones	8	150	1	18.8
3.	Britain Covey	9	151	0	16.8

COVERAGE UNITS

New Orleans' coverage and block units in 2023 are led by defensive team co-captain DB **J.T. Gray**.

Signed by the Saints following the 2018 NFL Draft out of Mississippi State, Gray enjoyed a banner campaign in 2021. Voted by teammates as the club's special teams captain for the first time, Gray led the NFL with 19 tackles in 16 games, as he was selected as a Pro Bowl starter and as the team's only first-team *Associated Press* All-Pro. Playing in 70 career games, Gray has career totals of 59 special teams stops, a blocked punt, three fumble recoveries and ten defensive tackles, 2.5 sacks and a pass defense, ranked first on the team with 12 coverage stops in 2022 despite missing three games (hamstring). In 2023, despite missing the season opener with a shoulder injury, he leads the team with three coverage stops. Gray has led the Black and Gold in special teams stops in three of the last four seasons.

2021 NFL SPECIAL TEAMS TACKLES LEADERS (PRESS BOX TOTALS)

Rk. Player/Team	Tackles
1. J.T. Gray, NO	19
2. Ashton Dulin, Ind.	17
3t. Nick Bellore, Sea.	15
3t. Cody Davis, NE	15

2021 NFL SOLO SPECIAL TEAMS TACKLES LEADERS (PRESS BOX TOTALS)

Rk. Player/Team	Solo Tackles
1. J.T. Gray, NO	16
2. Ashton Dulin, Ind.	12
3. Henry Black, GB	11

Gray's 59 tackles since 2018 are tied for second in the league despite missing three contests in 2022 with a hamstring injury and the 2023 season opener (shoulder).

2018-PRESENT NFL SPECIAL TEAMS TACKLES LEADERS

(PRESS BOX TOTALS)

Rk. Player/Team	Tackles
1. George Odum, IndSF	68
2t. J.T. Gray, NO	59
2t. Nick Bellore, Sea.	59
4. Justin Bethel, AtlBalNE-Mia.	58

A third round draft pick of the Denver Broncos in 2018 out of Boston College, in addition to starting 21 of his 74 career contests on defense and posting 118 tackles, a split sack, two interceptions, 19 passes defensed and a forced fumble, **Isaac Yiadom** has recorded 19 career coverage stops for five teams. Brought up to the active roster during Gray's injury, Yiadom brought a boost to the Saints coverage units with two stops, remaining an integral part of the group after Gray's return to the lineup and re-signing in the offseason.

One of the club's two third round draft picks in 2020, **Zack Baun**, a former Wisconsin standout, has embraced work on the team's special teams units. He has recorded 20 tackles on coverage, one blocked field goal and 42 defensive stops. On Sept. 10 at Tennessee, Baun got his hands on a punt that went out of bounds one yard past the line of scrimmage, a game-changing play.

Selected in the second round of the 2019 NFL Draft by the Houston Texans out of Kentucky, DB **Lonnie Johnson Jr.** provides extensive experience and depth to the Saints defensive and special teams units. In 60 games with 19 starts for the Texans, Tennessee Titans and Saints, Johnson has posted 17 coverage stops, in addition to posting 169 defensive tackles, four interceptions and 15 passes defensed. Johnson has found a significant role on multiple special teams units for New Orleans after signing in the offseason as an unrestricted free agent and ranks among team leaders with two tackles.

QUARTERBACKS

DEREK CARR

- On March 6, 2023 the New Orleans Saints agreed to terms with QB Derek Carr on a four-year contract to solidify the team's quarterback position, He spent the first nine seasons of his NFL career with the Oakland/Las Vegas Raiders. Originally selected in the second round (36th overall) of the 2014 NFL Draft by the Raiders out of Fresno State, the Bakersfield, Calif. native has started all 146 career regular season games he's played in, completing 3,281-of-5,082 passes (64.6 percent) for 35,985 yards with 219 touchdown passes, 101 interceptions and a 91.6 passer rating, while adding 846 rushing yards and six touchdowns. From 2014-22 as a member of the Raiders, Carr was selected to four Pro Bowl Games (2015-17, 2022) and set numerous team passing records including the franchise's career passing yardage and touchdown pass marks and single-season mark in passing yards (4,804 in 2021). as the only signal-caller in the team's history with multiple seasons reaching the 4,000 yard mark. He also holds franchise records from his Raiders tenure for multipletouchdown pass games (69), contests with a passer rating of at least 100.0 (47) and 300-yard passing performances (33).
- Since entering the league in 2014, Carr ranks third in the NFL in completions, fourth in passing yardage and seventh in passing touchdowns. He became the third quarterback in history to pass for 3,000-plus yards in each of his first nine seasons, joining Pro Football Hall of Fame signal-caller Peyton Manning and Russell Wilson. He is just the fourth player in NFL history to reach 35,000 passing yards in his first nine seasons. He has completed 282 passes of 25+ yards since he entered the league in 2014, the fifth-most in the NFL over that span. His 146 starts are the most by a quarterback since 2014.
- Carr enjoyed a successful Saints debut in the Sept. 10 win over Tennessee, when he completed 23-of-33 passes (69.7%) for 305 yards with one touchdown, one interception and a 96.1 passer rating.
- .• Carr helped lead New Orleans to a 20-17 victory at Carolina on Monday Night Football on Sept. 18, when in the second half, he completed a 42-yard pass to Chris Olave and a 45-yard pass to Rashid Shaheed to set up the Saints' two touchdowns.
- .• On Sept. 24 at Green Bay, Carr had completed 13-of-18 (72.2%) of his passes for 103 yards with an eight-yard scoring throw to TE Jimmy Graham and a 104.6 passer rating to help put New Orleans ahead 17-0 over the Packers before being forced to leave in the third quarter with a sprained AC joint injury that puts his status at day-to-day for this week's matchup against Tampa Bay.

WHERE HE RANKS

Since entering the league in 2014, Carr has totaled 35,755 passing yards the fourth best mark in the NFL over that span.

PASSING YARDS SINCE 2014

Yards	QB	Teams
40,065	Tom Brady	NE/TB
39,320	Matt Ryan	Atl./Ind.
37,034	Kirk Cousins	Was./Min
35,985	Derek Carr	Rai./ NO
35,854	Matthew Stafford	Det./LAR

His 219 touchdown passes since 2014 are also the seventh most in the NFL over that span

TOUCHDOWN PASSES SINCE 2014

Touch	downs	Quarterback
290		Tom Brady
287		Aaron Rodgers
265		Russell Wilson
255		Kirk Cousins
228		Matt Ryan
227		Matthew Stafford
219		Derek Carr
209		Drew Brees
200		Philip Rivers
200	Patrick	Mahomes

His 3,258 completions since 2014 are also the third-most in the NFL over that span, the most among an active player.

COMPLETIONS SINCE 2014

Completions	Quarterback
3,575	Tom Brady
3,458	Matt Ryan
3,281	Derek Carr
3,243	Kirk Cousins
3,126	Matthew Stafford

20+ TDS

With 24 touchdown passes in 2022, Derek Carr notched his eighth career season with 20+ passing touchdowns, tied for the second most 20-touchdown seasons by NFL signal-callers since 2014.

SEASONS WITH 20+ PASSING TOUCHDOWNS-SINCE 2014

Rk. Quarterback	Seasons
1. Tom Brady	9
2t. Derek Carr	8
2t. Russell Wilson	8
2t. Matt Ryan	8
2t. Aaron Rodgers	8
2t. Kirk Cousins	8

Carr is only the sixth player in National Football League history to have eight or more campaigns with 20+ passing touchdowns in their first nine seasons in the league.

SEASONS WITH 20+ PASSING TOUCHDOWNS-FIRST 9 NFL SEASONS

Rk. Quarterback	Seasons
1t. Russell Wilson	9
1t. Peyton Manning	9
1t. Dan Marino	9
4t. Derek Carr	8
4t. Matt Ryan	8
4t. Eli Manning	8

Carr is also currently one of only six quarterbacks with 20+ passing touchdowns in each of the last four seasons (2019 -22), joining Josh Allen, Tom Brady, Patrick Mahomes, Aaron Rodgers and Kirk Cousins.

MULTI-TD GAMES

Carr's 69 career regular season games with multiple passing touchdowns are tied for sixth since entering the league in 2014.

GAMES WITH MULTIPLE TOUCHDOWN PASSES SINCE 2014

23

Rk. Quarterback	No.
1. Aaron Rodgers	92
2. Tom Brady	89
3. Russell Wilson	81
4. Kirk Cousins	79
5. Matthew Stafford	72
6t. Derek Carr	69
6t. Philip Rivers	69
6t. Matt Ryan	69

3,000 x 9

Carr is one of just three quarterbacks in NFL history to pass for at least 3,000 yards in each of his first nine seasons in the league.

QUARTERBACKS W/NINE 3,000 YARD SEASONS TO START CAREER

Quarterback	Years
Derek Carr	2014-22
Peyton Manning	1998-2006
Russell Wilson	2012-20

35,000+ IN 9

Carr is one of just four players in National Football League record books to reach 35,000 yards in their first nine seasons.

PASSING YARDS - FIRST NINE SEASONS

Rk.	Quarterback	Yards
1.	Matt Ryan	37,701
1.	Peyton Manning	37,586
3.	Dan Marino	35,386
4.	Derek Carr	35,222

CLUTCH CARR

Carr has now thrown three passing touchdowns in overtime in his career. Since overtime began in the NFL in 1974, his three passing touchdowns are tied for the second most, only behind Drew Bledsoe's four.

OVERTIME PASSING TOUCHDOWNS-SINCE 1974

Rk.	Quarterback	Pass TDs
1.	Drew Bledsoe	4
2t.	Derek Carr	3
2t.	Dak Prescott	3
2t.	Terry Bradshaw	3

CHUNK PLAYS

Carr owns 284 completions of 20 yards or more over the last six seasons (2018-23), the fourth most in the NFL over that span.

20+ YARD COMPLETIONS - SINCE 2018

Rk. Quarterback	No.
1. Patrick Mahomes	336
2. Tom Brady	301
3. Jared Goff	297
4. Derek Carr	289
5. Aaron Rodgers	272

After tossing completions of 42 yards to Chris Olave and 45 to Rashid Shaheed on Sept. 18 at Carolina, Carr owns 85 completions of 40 yards or more in his career, the fifth-most in the NFL over that span (2014-).

40+ YARD COMPLETIONS - SINCE 2014

Rk. Quarterback	No.
1. Russell Wilson	100
2. Aaron Rodgers	93
3. Matthew Stafford	91
4. Kirk Cousins	86
5. Derek Carr	85
6. Ben Roethlisberger	84
7. Tom Brady	82

In 2022, Carr led the NFL with 10 touchdown passes for 30+ yards. His 53 career 30-yard touchdown passes since 2014 are the most over that span.

30+ YARD PASSING TDs - 2022 SEASON

Rk. Quarterback	No.
1. Derek Carr	10
2t. Joe Burrow	8
2t. Jalen Hurts	8
2t. Tua Tagovailoa	8
2t. Geno Smith	8

JAMEIS WINSTON

- The 2013 Heisman Trophy winner at Florida State and the first pick in the 2015 NFL Draft, Winston has appeared in 88 games with 80 starts, completing 1,748-of-2,852 passes (61.3%) for 21,941 yards with 139 touchdowns, 97 interceptions and an 87.5 rating, adding 1,220 rushing yards and 11 touchdowns. In 2021, before suffering a season-ending knee injury in Week Eight, Winston completed 95-of-161 passes for 1,170 yards, 14 touchdowns, three interceptions and a 102.8 passer rating, ranked first in the NFL at the time of his injury in touchdown percentage (8.7).
- Serving as the backup to Carr with extensive starting experience, Winston has completed 10-of-17 passes for 101 yards.

TAYSOM HILL

 Hill's brought unheralded versatility to the Saints offense and special teams. A constant participant on special teams from midseason in 2017 to midseason in 2020, as well as the backup signal-caller and as a runner and receiver, in 2018, Hill averaged 24.9 yards per return on 14 kickoff returns, had six coverage stops, second on the team, completed a ten-yard pass on a fake punt and blocked a punt. Overall, Hill carried 37 times for 196 yards (5.3 avg.), third on the team, with two touchdowns and completed three of seven passes for 64 yards. The blocked punt that sparked a division-clinching win at Tampa Bay, earned him Week 14 NFC Special Teams Player of the Week honors. In the postseason, he caught a touchdown, made a special teams tackle and executed a successful fake punt, making significant contributions in all facets as the team advanced to the NFC Championship game for the third time in franchise history.

- In 2019, Hill carried 27 times for 156 yards (5.8 avg.) with a touchdown, catching 19 passes for 234 yards with six TDs, deflecting a punt and posting two coverage stops. He ranked third on the club in touchdowns and third in receiving TDs. After a multi-threat performance Thanksgiving night at Atlanta, when he deflected a punt and caught and rushed for a touchdown. Hill became the first quarterback to rush for and catch a touchdown in the same contest since Jim McMahon (1983). In a valiant postseason effort vs. Minnesota, Hill led the team in rushing with four carries for 50 yards, caught two passes for 25 yards with a TD and completed a 50-yard pass.
- •In 2020, Hill contributed on multiple facets, completing 88of-121 passes (72.7%) for 928 yards with a 98.8 rating, rushing 87 times for 457 (5.3 avg.) yards with eight touchdowns, catching eight passes for 98 yards with a TD and playing on special teams units until Brees' rib injury. Following Brees' injury, Nov. 15, Hill went 3-1 in four starts.
- •In 12 games with nine starts in 2021, providing value at quarterback on offense and special teams, he completed 78-of-134 passes for 978 yards with four touchdowns, carried 70 times for 374 yards (5.3 avg.) with a club-best five touchdowns, caught four passes for 52 yards and added a special teams stop.
- In 2022, Hill assisted the Black and Gold offense in multiple facets. He contributed on both offense and special teams in the season opener at Atlanta, Hill carried four times for a club-best 81 yards (20.3 avg.), including a career-long 57-yard carry, as well as an 11-yard rushing touchdown on the same first quarter drive of his long run. Hill also caught a pass for a two-yard gain and contributed on multiple special teams units both on the coverage and return teams. Overall, he ranked second on the team in rushing with 96 carries for a career-high 575 yards (clubbest 6.0 avg.) with a club-best seven rushing touchdowns, nine catches for 75 yards with two scores, leading the team in total touchdowns, while completing 13-of-19 passes for 240 yards with two touchdown throws and a 146.3 passer rating.

HILL MOVES THE CHAINS

In the Sept. 18 win at Carolina, Hill's importance to his team was even further accentuated after running back Jamaal Williams suffered a hamstring injury in the second quarter that left only one healthy tailback on the active roster. Hill carried nine times for 75 yards, including gaining a key 11-yard rush on New Orleans' final possession for the first down, allowing the Saints to kneel down for an important 20-17 divisional victory. In addition, he completed his only passing attempt for an eight-yard gain in the contest. Over the past two seasons, Hill has been especially successful moving the chains with his legs with 40 of his

116 rushes going for first downs. The 34.5 rushing first down percentage ranks sixth in the NFL over that time.

NFL LEADERS, RUSHING FIRST DOWN PERCENTAGE, 2022-

	Player	1st Pct.	1st	Att.
1.	Josh Allen	45.7	64	140
2.	Daniel Jones, NYG	44.1	70	154
3.	Lamar Jackson	41.8	64	153
4.	Jalen Hurts	41.0	84	205
5.	Justin Fields	38.8	73	188
6.	Taysom Hill	34.8	39	112

RUNNING BACKS

JAMAAL WILLIAMS

- Signed by the Saints as an unrestricted free agent from Detroit in the offseason, Williams is a talented runner who had a breakout season in 2022, as he led the National Football League and set a Lions single-season franchise record for rushing touchdowns with 17. In 17 games with nine starts for Detroit, Williams added on 262 attempts for 1,066 rushing yards and 12 receptions for 73 yards, producing the first 1,000 yard rushing season of his career.
- The former BYU star's talent came consistently all over the field, as well as in short bursts, as ten of his rushing touchdowns in 2022 came from exactly one yard out, tied for third-most in NFL history. A sound ballcarrier, he went 752 career touches before fumbling the ball and became the league's first active running back to reach 600 carries before fumbling.
- Since being drafted by Green Bay in the fourth round (134th overall) of the 2017 NFL Draft, Williams has played in 92 games with 42 starts, totaling 942 attempts for 3,726 yards and 30 touchdowns, while adding 162 receptions for 1,198 yards and eight touchdowns against only five fumbles.

2022 NATIONAL FOOTBALL LEAGUE RUSHING TOUCHDOWN LEADERS

Rk.	Player	No.
1.	Jamaal Williams	17 .
2t.	Austin Ekeler	13
2t.	Derrick Henry	13
2t.	Jalen Hurts	13

ALVIN KAMARA

• A talented runner and receiver with a 5-10, 215-pound frame who was selected by the Saints in the third round of the 2017 NFL Draft out of the University of Tennessee, Kamara enjoyed an outstanding rookie campaign. He ranked first on the club and sixth in the NFL in yards from scrimmage (1,554), second on the team in rushing and receiving, carrying 120 times for 728 yards (6.1 avg.) with eight TDs and a two-point conversion, catching 81 passes for 826 yards (10.2 avg.) with five TDs and a kickoff return for a TD for a club rookie record 14 total scores, tied for second in the NFL. Kamara finished first in the NFL in yards per carry.

•Kamara was the first Saints offensive rookie selected to the Pro Bowl since Rueben Mayes (1986), as an *AP* second team All-Pro (flex), the clubs' first rookie All-Pro since 1993. He was named *The Sporting News* NFL Rookie of the Year and *AP* NFL Offensive Rookie of the Year.

SCRIMMAGE LEADER

Since entering the National Football League in 2017, Kamara ranks third in the league in total yards from scrimmage (8,888). Kamara is the first NFL player since Julio Jones (2014-19) to have six consecutive seasons of at least 1,300 total yards from scrimmage.

NATIONAL FOOTBALL LEAGUE YARDS FROM SCRIMANGE LEADERS SINCE 2017

Rk.	Player	No.
1.	Derrick Henry	9,319
2.	Christian McCaffrey	9,082
3.	Alvin Kamara	8,972

ALL-PURPOSE LEADER

In the 2022 season finale vs. Carolina, Kamara became only the second Saint with 9,500 career all-purpose yards, needing 137 to surpass Marques Colston as the franchise's all-time leader.

NEW ORLEANS SAINTS CAREER ALL-PURPOSE YARDAGE LEADERS

Rk	. Saint	No.
1.	Marques Colston, 2006-15	9,766
2.	Alvin Kamara, 2017-	9,630
3.	Deuce McAllister, 2001-08	8,931

TOUCHDOWN LEADER

In the Saints' 2020 Christmas Day 52-33 win over the Vikings, Kamara tied the NFL record for total touchdowns and rushing touchdowns (6), as he carried 22 times for a career-high 155 yards (7.0 avg.), adding three receptions for 17 yards for 172 yards from scrimmage. The rushing touchdowns record tied the record held by Ernie Nevers of the Chicago Cardinals since Nov. 28, 1929, while for total touchdowns, Kamara joins Nevers, Cleveland's Dub Jones (Nov. 25, 1951) and Chicago's Gayle Sayers (Dec. 12, 1965). The performance catapulted Kamara to the NFL's touchdown lead, as he joined running back Dalton Hilliard as only the second Saint to lead the league in touchdowns.

2020 NATIONAL FOOTBALL LEAGUE TOUCHDOWN LEADERS

Rk.	Player	No.
1.	Alvin Kamara, NO	21 .
2t.	Tyreek Hill, KC	17
2t.	Dalvin Cook, Min.	17
2t.	Davante Adams, GB	17

SAINTS SINGLE SEASON TOUCHDOWN LEADERS

Rk	. Saint	No.
1.	Alvin Kamara, 2020	21
2t.	Alvin Kamara, 2018	18
2t.	Dalton Hilliard, 1989	18

Through his first six seasons since being drafted, Kamara is the club's all-time leader in multiple touchdown performances.

NEW ORLEANS SAINTS CAREER MULTI-TOUCHDOWN GAMES

Rk. Saint	
1. Alvin Kamara, 2017-	20
2t. Marques Colston, 2006-15	15
2t. Deuce McAllister, 2001-09	15

TOUCHDOWN LEADER

Despite missing two games with rib injuries, Kamara ranked 17th in the NFL with 1,387 total yards from scrimmage in 2022 to go with four touchdowns. With the four scores in 2022, Kamara is tied with former Black and Gold wideout Marques Colston for first on the club's list, needing one to become the franchise's all-time leader.

NEW ORLEANS SAINTS CAREER TOTAL TD LEADERS

Rk. Saint	No.
1t. Marques Colston, 2006-15	72
1t. Alvin Kamara, 2017-	72

THIRD THROUGH FIVE

After Kamara's two-touchdown performance in the 2021 Week Five win over Washington, Kamara's 19 career games with at least two touchdowns are tied with four players for the third-most such games by a player in his first five seasons in NFL history. Only Pro Football Hall of Famers Ladainian Tomlinson (21) and Emmitt Smith (20) had more than Kamara's total from 2017-21.

TEN OF ONE OF EACH

With the one rushing TD, two receiving TD performance on October 30, 2022 vs. Las Vegas, Kamara along with San Francisco's Christian McCaffrey on the same day became the first two players in NFL history to have at least 10 games with at least one rushing and one receiving touchdown in their first seven seasons. One Marshall Faulk (15), Brian Westbrook (12) and McCaffrey (11) have more in NFL records.

67 THROUGH 70

Kamara in his first game returning from a knee injury in the December 12, 2021 30-9 win at the New York Jets rushed 27 times for 120 yards with a score and caught 4 passes for 25 yards. Kamara's touchdown run in the second quarter was the 67th score of his career and tied him for the 2nd-most touchdowns in a player's first 70 games since the league merger behind LaDainian Tomlinson's 68 touchdowns in 67 career games.

ON THE RUN

Kamara finished 2018 ranked second in the National Foot-

ball League with a club-record 14 rushing touchdowns and tied for second with a franchise-best 16 scores on the ground in 2020.

2018 NFL RUSHING TOUCHDOWN LEADERS

Rk.	Player	No.
1.	Todd Gurley, LAR	17
2	Alvin Kamara NO	1/

2020 NATIONAL FOOTBALL LEAGUE RUSHING TOUCHDOWN LEADERS

Rk.	Player	No.
1.	Derrick Henry, Ten.	17
2t.	Alvin Kamara, NO	16
2t.	Dalvin Cook, Min.	16
2t.	Dalvin Cook, Min.	16

Kamara is tied for second place in club records in rushing touchdowns with the opportunity to take sole possession of second with his next and to move into a tie for first with two.

SAINTS CAREER RUSHING TOUCHDOWN LEADERS

Rk. Saint	No
1. Mark Ingram, 2011-18, 2021-22	51
2t. Deuce McAllister, 2001-09	49
2t. Alvin Kamara, 2017-	49

The 49 rushing touchdowns since coming into the league in 2017 are also ranked fourth in the National Football League over that period, needing two to move into the top three.

RUSHING TOUCHDOWNS SINCE 2017

Rk. Player	
1. Derrick Henry, Ten	75
2. Ezekiel Elliott	53
3. Todd Gurley, LAR/Atl.	51
4. Alvin Kamara, NO	49
5. Nick Chubb, Cle.	48
6. Dalvin Cook	47
7. James Conner	46
8. Melvin Gordon III	45
9. Aaron Jones	44

RECEIVING LEADER

In 2018, Kamara's 81 receptions in only 15 games played after sitting out the regular season finale were ranked fourth in the National Football League among running backs.

MOST RECEPTIONS BY RB-NFL (2018)

Player	Rec.	Yds.	Avg.	TDs
1. Christian McCaffrey, Car.	107	867	8.1	6
2. Saquon Barkley, NYG	91	721	7.9	4
3. James White, NE	87	751	8.6	7
4. Alvin Kamara, NO	81	709	8.8	4

In 14 games in 2019, Kamara finished third in the NFL in receptions by running backs (81). He led New Orleans in rushing, carrying 171 times for 797 yards (4.7 avg.) and five TDs. With 1,330 yards from scrimmage, Kamara joined Deuce McAllister (2002-04) as the second Saint to have 1,300 yards from scrimmage in three consecutive seasons.

MOST RECEPTIONS BY RB-NFL (2019)

Player	Rec.	Yds. Avg.	TDs
1. Christian McCaffrey, Car.	116	1,005 8.7	4
2. Austin Ekeler, LAC	92	993 10.8	8
3. Alvin Kamara, NO	81	533 6.6	1

RECEIVING LEADER

In 2020, Kamara led National Football League running backs in receiving with a club-best 83 receptions for 756 yards and five TDs, first in yards after the catch (742), third in total yards from scrimmage (1,516) and second in first downs (83).

MOST RECEPTIONS BY RUNNING BACK-NFL (2020)

	Running Back	Rec.	Yds.	Avg.	TDs
1.	Alvin Kamara, NO	83	756	9.1	5
2.	J.D. McKissic, Was.	80	589	7.4	2

2020 NFL YARDS AFTER THE CATCH LEADERS

Rk.	Player	No.
1.	Alvin Kamara, NO	742
2.	Darren Waller, LV	576

Kamara ranks first in Saints history among running backs in receptions, receiving yards and receiving touchdowns.

RB RECEPTIONS IN NEW ORLEANS SAINTS HISTORY

Player	Seasons	Receptions
Alvin Kamara	2017-	443
Pierre Thomas	2007-14	327

RB RECEIVING YARDS IN SAINTS HISTORY

Player Alvin Kamara	Seasons 2017-	Receiving Yards 3,786
Pierre Thomas	2007-14	2,608

RB TOUCHDOWN RECEPTIONS IN SAINTS HISTORY

Player Alvin Kamara	Seasons 2017-	Receiving TDs 22
Darren Sproles	2011-13	16
Dalton Hilliard	1986-93	14
Wayne Wilson	1979-86	14

Since entering the league in 2017, Kamara's 443 receptions and 3,786 receiving yards rank second among running backs, while his 23 receiving touchdowns are third.

RB RECEPTIONS SINCE 2017

Player	Team	Receptions
Christian McCaffrey	Carolina-SF	460
Alvin Kamara	New Orleans	443
Austin Ekeler	LA Chargers	393

RUNNING BACK RECEIVING YARDS SINCE 2017

Player Christian McCaffrey	Team Carolina	Receiving Yards 3,897
Alvin Kamara	New Orleans	3,786
Austin Ekeler	LA Chargers	3,495

RB RECEIVING TOUCHDOWNS SINCE 2017

Player	Team	Receiving TDs
Austin Ekeler	LA Chargers	29
Christian McCaffrey	Carolina	23
Alvin Kamara	New Orleans	22

VERSATILE THREAT

In 2020, Kamara carried 187 times for a club-best and career-high 932 yards (5.0 avg.) with a franchise-record 16 TDs, becoming the second Saint to reach double-digits in rushing scores in two seasons. He caught a team-high 83 passes for a club-best 756 yards and five TDs, leading the team in rushing, receiving and receiving yardage.

2020 NFL YARDS FROM SCRIMMAGE LEADERS

F	Player	Team	Total Yds.	Rush	Rec.
1.	Derrick Henry	Ten.	2,141	2,027	114
2.	Dalvin Cook	Min.	1,918	1,557	361
3.	Alvin Kamara	NO	1,688	932	756

SAINTS SINGLE SEASON YARDS FROM SCRIMMAGE LEADERS

	Saint	Year	Total Yds.	Rush	Rec.
1.	Deuce McAllister	2003	2,157	1,641	516
2.	George Rogers	1981	1,800	1,674	126
3.	Dalton Hilliard	1989	1776	1,262	514
4.	Ricky Williams	2001	1,756	1,245	511
5.	Deuce McAllister	2002	1,740	1,388	352
6.	Michael Thomas	2019	1,716	1,725	-9
7.	Alvin Kamara	2020	1,688	932	756

2020 NFL FIRST DOWNS LEADERS

Player		Team	First Dns.	Rush	Receive
1.	Dalvin Cook	Min.	108	91	17
2.	Derrick Henry	Ten.	102	98	4
3.	Alvin Kamara	NO	93	58	35

NFL 2020 ALL-PURPOSE YARD LEADERS

Rk. Player No		
1.	Derrick Henry, Ten	2,141
2.	Dalvin Cook	1,918
3.	Alvin Kamara, NO	1,732

Kamara's 43 regular season games of 100+ scrimmage yards since 2017 are tied for second in the NFL:

MOST 100+ TOTAL YARDS FROM SCRIMMAGE GAMES SINCE 2017

Rk	. Player	No.
1.	Christian McCaffrey, CarSF	47
2t.	Alvin Kamara, NO	43
3t.	Derrick Henry, Ten	43

WIDE RECEIVERS

CHRIS OLAVE

· A talented wide receiver who became one of the most prolific receivers in Buckeyes history, Olave played in 47 games and caught 176 passes for 2,711 yards (15.4 avg.) with 35 touchdowns. Olave's 35 career touchdown receptions set an Ohio State program record and ranks fourth in Big Ten history. His 11 career 100-yard games also ranks second in school history. Olave entered the starting lineup in 2019 with immediate results. He helped lead the Buckeyes to three consecutive Big Ten championships (2018-2020) and back-to-back College Football Playoff appearances (2019, 2020). In the 2020 CFP Semifinal vs. Clemson, Olave had a career night, hauling in six passes for 132 yards and two touchdowns in a 49-28 win, securing a bid to play in the championship game. Olave seamlessly integrated into the Saints offense following a standout senior campaign, where he caught 65 passes for 936 yards (14.4 avg.) and 13 touchdowns, tied for sixth nationally, as he was selected as an AFCA first-team All-American and a consensus second-team All-American.

•Following a September, where he captured NFL Offensive Rookie of the Month honors with 17 grabs for a league rookie-best 268 yards, including scoring receiving touchdowns in back to back contests, Olave led the team in receiving, yards per catch and receiving yardage with 72 grabs for 1,042 yards (14.5 avg.) with four touchdowns along with a successful two-point conversion, ranking second among rookies in receiving yardage and tied for second in catches and third down grabs (26). Olave became the first Saints rookie since Danny Abramowicz (1967) to lead the team in receiving, receiving yardage and yards per catch in his first campaign. The receiving yardage total was second all-time among Saints rookies, as he was only the third Black and Gold rookie to reach 1,000.

1,000 CLUB

Saints at Patriots: Week 5

Chris Olave became the 24th player since the 1970 AFL-NFL merger to record 1,000 receiving yards in his rookie season in 2022, recording 1,042.

Player/Season	Receiving Yards
Ja'Marr Chase, 2021	1,455
Justin Jefferson, 2020	1,400
Anquan Boldin, 2003	1,377
Randy Moss, 1998	1,317
Odell Beckham Jr. 2014	1,305
Michael Clayton, 2004	1,193
Michael Thomas, 2016	1,137
Terry Glenn, 1996	1,132
Bill Brooks, 1986	1,131
Garrett Wilson, 2022	1,103
Amari Cooper, 2015	1,070
Ernest Givins, 1986	1,062
A.J. Green, 2011	1,057
Mike Evans, 2014	1,051
A.J. Brown, 2019	1,051
Keenan Allen, 2013	1,046
Chris Olave, 2022	1,042
Joey Galloway, 1995	1,039
Marques Colston, 2006	1,038
Kyle Pitts, 2021	1,026
Jaylen Waddle, 2021	1,015
Cris Collinsworth, 1981	1,009
Kelvin Benjamin, 2014	1,008
John Jefferson, 1978	1,001

BY THE NUMBERS

- **2** With 72 receptions for 1,042 yards (14.5 avg.), Olave joined Danny Abramowicz (1967), as the second Saints rookie to lead the team in receiving, receiving yardage and yards per catch in his rookie campaign with the club.
- **3** In 2023, Olave will be looking to join WRs Marques Colston (2006-07) and Michael Thomas (2016-17) to become only the third Saint to open his career with back-to-back

- 1,000-yard receiving campaigns.
- **5** Number of 100-yard receiving games by Olave, the most recent a 104-yard effort on Sept. 24 at Green Bay, his second of the season.
- **5.0** Olave's 5.0 receptions per game since 2022, is the most by receivers drafted in the 2022 class, as well as his 1,348 receiving yards.
- **7** Consecutive games where Olave recorded at least four receptions and at least 50 receiving yards from Sept. 18-Nov. 7.
- **9** Career-high number of receptions by Olave, who also had a career-best 147 receiving yards on Sept. 25, 2002 at Carolina.
- **11** Selected with the 11th overall pick in the 2022 NFL Draft out of Ohio State, Olave is the highest pick for a Saints wideout since Wes Chandler (third overall) in 1978.
- **12** Olave led all rookies with 12 games with 50-or-more receiving yards, tied for the third-most such games ever by a rookie, trailing only Michael Clayton (14 games in 2004) and Terry Glenn (13 in 1996).
- 23 Olave has a team-leading 23 receptions in 2023.
- **26** Olave's 26 third down receptions were ranked second among NFL rookies and was tied for ninth overall in the league.
- **69.5 -** Olave led all NFL rookies with 69.5 receiving yards per game in 2022.
- **72 -** With 72 receptions in 2022, Olave was tied for second among NFL rookies, the fourth-highest total by a Saints rookie all-time.
- **135** Olave has made an impact to get his team going after halftime in 2023 with 135 of his 306 receiving yards occurring in the third quarter to rank second in the National Football League, 218 in the second half, ranked fourth in the league.
- **345** With 345 fourth quarter receiving yards in 2022, Olave finished ranked second of all National Football League rookies and was ranked second in the NFC and fifth in the league overall.
- **1,042** With 1,042 receiving yards, Olave was ranked second among National Football League rookies and was the second-highest total all-time for a Saints rookie behind Michael Thomas' 1,137 yards (2016).

ROOKIE RANKS

Chris Olave ranked first among all rookies in receiving yards per game (69.5) and 50-or-more receiving yard games (12), second among all rookies in receiving yards (1,042) and fourth quarter receiving yards (345), tied for second in receptions (72) and third down receptions (26), third with 217 yards after the catch and ranked fourth in yards per catch (14.5).

2022 NFL ROOKIE RECEIVING LEADERS

Rookie	Rec.	Yds. A	vg. TD	S
1. Garrett Wilson, NYJ	83	1,103 1	3.3. 4	
2t. Chris Olave, NO	72	1,042 1	4.5 4	
2t. Drake London, Atl.	72	866 12	0 4	

STARRY SOPHOMORE

Olave has picked up right where he left off from his rookie campaign in 2023, as he leads the team in receiving and receiving yards with 23 receptions for 306 yards (13.3 avg.). Olave is ranked 13th in the NFL in receiving yardage and tied for 16th in catches.

MICHAEL THOMAS

• A talented wideout with a 6-3, 212-pound frame who was selected by the Saints in the second round of the 2016 NFL Draft out of Ohio State, Thomas had an outstanding rookie campaign, leading the team with 92 receptions for 1,137 yards and a nine touchdowns. He became the first Saints rookie to break 1,000 yards since Marques Colston (1,038-2006). In 2017, Thomas was New Orleans' receiving leader, making a then-club-record 104 receptions for 1,245 yards with five TDs to rank third in the league and making him only the second player in NFL record books, joining Odell Beckham Jr. to have 90 catches in each of his first two seasons, his 196 grabs being the most by a player in in his first two seasons.

2017 NFL RECEIVING LEADERS

Player	Rec.	Yds.	Avg.	TD
1. Jarvis Landry	112	987	8.8	9
2. Larry Fitzgerald	109	1,156	10.6	6
3. Michael Thomas	104	1,245	12.0	5

TOP OF THE CHARTS

Thomas picked up where he left off from his standout 2017 in the 2018 opener vs. Tampa Bay. He set a club single-game record with 16 receptions for 180 yards and one touchdown.

31

NEW ORLEANS SAINTS SINGLE-GAME RECEIVING LEADERS

	Player	Rec.	Yds.	Avg.	TDs
1.	Michael Thomas, 9/8/18	16	180	11.3	1
2.	Tony Galbreath, 9/10/78	14	122	8.7	0

In a November 4. 2018 win vs. The Los Angeles Rams, Thomas had a franchise-record 211 yards receiving, 72 of which came on a late touchdown reception in a 45-35 victory.

NEW ORLEANS SAINTS SINGLE-GAME RECEIVING YARDAGE TOTALS

	Player	Rec.	Yds.	Avg.	TDs
1.	Michael Thomas, 11/4/18	12	211	17.6	1
2.	Wes Chandler, 9/2/79	6	205	34.2	1

Thomas finished 2018 where the Black and Gold advanced to their third NFC Championship game with a league-high 125 receptions for 1,405 yards and nine touchdowns, leading the Black and Gold in all three major receiving categories, breaking his own club record at the time for receptions and setting what was the team record for receiving yards. The receptions total was fifth-most in NFL history at the time before his 2019 record-setting number.

RECORD-SETTING 2019

With 149 receptions for 1,725 yards and nine TDs in 2019, Thomas became the National Football League's single-season receptions leader, repeated as the NFL's receptions leader and added his first receiving yardage crown.

2019 NFL RECEIVING LEADERS

Player	Rec.	Yds.	Avg.	TD
1. Michael Thomas	149	1,725	11.6	9
2. Christian McCaffrey	/ 116	1,005	8.7	4
3t. Deandre Hopkins	104	1,165	11.2	7
3t. Keenan Allen	104	1,199	11.5	7

RECORD-BREAKING 2019

2019 NFL RECEIVING YARDAGE LEADERS

Player	Rec.	Yds.	Avg.	TD
1. Michael Thomas	149	1,725	11.6	9
2. Julio Jones	99	1,394	14.1	6
3. Chris Godwin	86	1,333	15.5	9

TOP NINE NFL SINGLE-SEASON RECEIVING TOTALS

Player	Rec.	Yds.	Avg.	TD
1. Michael Thomas, 2019	149	1,725	11.6	9
2. Cooper Kupp, 2021	145	1,947	13.4	16
3. Marvin Harrison, 2002	143	1,722	12.0	11
4t. Antonio Brown, 2015	136	1,834	13.5	10
4t. Julio Jones, 2015	136	1,871	13.8	8
6. Antonio Brown, 2014	129	1,698	13.2	13
7. Justin Jefferson, 2022	128	1,809	14.1	8
8. Stefon Diggs, 2020	127	1,535	12.1	8
9. Michael Thomas, 2018	125	1,405	11.2	9

TOPS THROUGH FOUR AND FIVE

With 470 receptions from 2016-19, Michael Thomas has the most receptions through a player's first four seasons. He's the only NFL player through his first four campaigns to have over 400 receptions and 5,000 receiving yards.

RECEPTIONS THROUGH FIRST FOUR NATIONAL FOOTBALL LEAGUE SEASONS

Player	Years	Rec.	Yds.	TDs
Michael Thomas	2016-19	470	5,512	32
Jarvis Landry	2014-17	400	4,038	22

Despite missing nine games in 2020, Thomas became the fastest player in NFL record books to record 500 receptions.

RECEPTIONS THROUGH FIRST FIVE NFL SEASONS

Player	Years	Rec.	Yds.	TDs
Michael Thomas	2016-	510	5,950	32
Jarvis Landry	2014-18	481	5,014	26

BY THE NUMBERS

548 - Career grabs, the second-highest total in club history and eighth in the league since 2016 despite missing the entire 2021 campaign and all but three games of 2022. His 470 receptions from 2016-19 are the most by a player through his first four seasons and his 510 are the most through a player's first five seasons. Reaching 500 grabs in his 69th career contest, Thomas reached the mark the quickest in NFL record books. Thomas' 548 career receptions rank second in club record books.

32

- **6,340 -** Career receiving yardage, fourth-highest in club history.
- **35** Career receiving touchdowns, the seventh-most in franchise history. Thomas needs two touchdown receptions to tie Danny Abramowicz for sixth.
- **21** 100-yard receiving games, third in team history—including a club-record three games with 180 yards. Thomas reached the century mark a club-record ten times in 2019 and twice in 2020.
- **31 -** The number of contests over the last eight seasons when Thomas has recorded eight or more receptions.
- **347 -** Career receptions that have moved the chains for a first down 63.3 percent of his catches.
- 35 Catches of 25 yards or more.
- **5** Career multiple-touchdown games. Also with the November 24, 2019 101-yards receiving performance vs. Carolina, Thomas surpassed tight end Jimmy Graham (four-2011 and 201313) to become the first player in franchise history with five consecutive games of 100-yards receiving.
- **3 -** The number of quarterbacks Thomas caught passes from in his NFL record-setting 149 grabs in 2019, including Drew Brees, Teddy Bridgewater and Taysom Hill.
- **4 -** Thomas became the first player in NFL history to have 90 receptions in each of his first four NFL seasons.
- **56** On November 10, 2019 vs. Atlanta, in his 56th game, Thomas surpassed Odell Beckham Jr. (61) to become the player to reach 400 catches in the fewest games.
- **9 -** With nine games of at least ten grabs in 2019, Thomas set the NFL single-season record.
- **149 -** NFL-record number of receptions Thomas posted in in 2019, surpassing Marvin Harrison's (143 in 2002).
- **1,725 -** NFL-leading and career-high receiving yardage total in 2019, the seventh-highest single-season total in NFL history.

RETURN TO ACTION

After being sidelined for all but three games in 2022 with a toe injury that required surgery, Thomas has had a successful return to the field in 2023, ranking second on the team in receiving with 22 receptions for 219 yards.

TIGHT ENDS

JUWAN JOHNSON

- The former Penn State and Oregon wideout joined the Saints in 2020 following the NFL Draft and transitioned to tight end his second season. In 2022, the New Jersey native had a breakout campaign as he appeared in 16 games with 12 starts and finished with 42 receptions for 508 yards and a team-best seven touchdown grabs. Johnson's touchdown grab total was tied for third among NFL tight ends.
- In three games in 2023, Johnson leads the Saints tight ends with seven receptions for 61 yards.

FOSTER MOREAU

- •This veteran tight end and New Orleans native enters his fifth NFL season and first with the Black and Gold after spending his first four seasons with the Oakland/Las Vegas Raiders. In his career, Moreau has appeared in 63 regular season games with 36 starts and has recorded 93 receptions for 1,127 yards (12.1 avg.) with 12 touchdowns and has posted at least 30 catches in each of his last two campaigns. In 2022, the former Jesuit High School and LSU standout set career-highs in receptions (33) and receiving yards (420), while adding two touchdowns.
- •While also serving as an important blocking presence, Moreau got involved in the stat sheet in the Sept. 18 win at Carolina with two receptions for 20 yards.

JIMMY GRAHAM

• New Orleans' third round draft choice in 2010 after playing four years of basketball and just one year of football at the University of Miami (Fla.). Graham broke out in his second year with the Saints totaling 99 catches for 1,310 yards with 11 touchdowns and went on to lead the team in receiving for four consecutive seasons. Graham's production has been among the top 10 in NFL history at the tight end position in all three major categories: receptions, yards, and receiving touchdowns. Graham posts career totals of 714 receptions, 8,514 yards, and 86 touchdowns. His 86 receiving touchdowns rank 4th all time among NFL tight ends,

while his 52 touchdowns as a Saint rank 2nd in franchise history. He and Kansas City's Travis Kelce are the only two tight ends in NFL history to have multiple seasons of 1,200-plus receiving yards and 10- plus receiving touchdowns. Graham returns to New Orleans, the location of his most personal and team success, after playing in seven campaigns with three other teams.

33

RECEIVING LEADER

Saints TE Jimmy Graham's 86 career touchdown receptions rank fourth among tight ends all-time, his 714 receptions seventh and his 8,514 receiving yards eighth.

CAREER TE RECEIVING TD TOTALS

Tight End	Rec.	Yds.	<u>Avg.</u>	<u>TD</u>
1. Antonio Gates	955	11,841	12.4	116
2. Tony Gonzalez	1,325	15,127	11.4	111
3. Rob Gronkowski	621	9,286	15.0	92
4. Jimmy Graham	714	8,514	11.9	86
5. Jason Witten	1,228	13,046	10.6	74

RECEPTIONS BY A TE IN SAINTS HISTORY (SINGLE SEASON)

Tight End, Year	Rec.	Yds.	Avg.	<u>TD</u>
1. Jimmy Graham, 2011	99	1,310	13.2	11
2. Jimmy Graham, 2013	86	1,215	14.1	16
3t. Jimmy Graham, 2014	85	889	10.5	10
3t. Jimmy Graham, 2012	85	982	11.6	9

RECEPTIONS BY A TIGHT END IN SAINTS HISTORY (ALL-TIME)

Tight End	Rec. Yds. Avg.	<u>TD</u>
1. Jimmy Graham	387 4,760 12.3	52
2. Hoby Brenner	267 3,849 14.4	21

TOUCHDOWN RECEPTIONS IN TEAM HISTORY BY A TIGHT END

	Tight End	Rec.	Yds.	Avg.	<u>TD</u>
1.	Jimmy Graham	387	4,760	12.3	52
2.	Henry Childs	207	3,224	15.6	27

RECEIVING LEADER

RECEIVING YARDS BY A TE IN TEAM HISTORY (ALL-TIME)

Tight End	Rec. Yds. Avg.	<u>TD</u>
1. Jimmy Graham	387 4,760 12.3	52
0 11 1 5	007 0040444	0.4

2. Hoby Brenner 267 3,849 14.4 21

DEFENSIVE LINE

CAMERON JORDAN

•New Orleans' first choice in the 2011 NFL Draft (24th overall) out of California, Jordan enjoyed another standout season in 2022, recording 66 tackles, a club-best 8.5 sacks for a loss of 67.5 yards, a team-high 12 stops for loss and 14 quarterback hits, two passes defensed and two forced fumbles to tie for the team lead.

RECORD-BREAKER

Jordan is now ranked first on the club's all-time sack list (116) and 23rd on the NFL's list. He has headlined the only defense in the NFL to rank both in the top three in opponent rushing yards per game and sacks over the past seven seasons.

SAINTS ALL-TIME SACK LEADERS (Since 1982)

Rk.	Player, Years	No.
1.	Cameron Jordan, 2011-	116.0
2.	Rickey Jackson, 1982-93	115.0
3.	Wayne Martin, 1989-99	82.5

JORDAN SACK NOTES

After recording only one sack as a rookie in 2011, Jordan immediately picked up his production with eight takedowns in 2012. Jordan's 114.5 sacks since his second season (2012), leads the NFL over that span.

MOST SACKS IN THE NFL SINCE 2012

Rk. Player, Team	No.
1. Cameron Jordan, NO	115
2t. Von Miller, DenLAR-Buf.	112
2t. Chandler Jones, NE-AriLV	112

With his three-sack performance on Jan. 1, 2023 at Philadelphia, Jordan became the sixth player since sacks became an official statistic in 1982 to record at least seven takedowns in 11 consecutive seasons, joining Reggie White (14 consecutive seasons), Chris Doleman (13), John Randle (12), Derrick Thomas (11) and Robert Mathis (11).

Jordan's 69.5 quarterback takedowns since 2017 are ranked second in the NFC and fourth in the NFL.

MOST SACKS IN THE NFL SINCE 2017

Rk. Player, Team					
1. T.J. Watt, Pit.	83.5				
2. Myles Garrett, Cle.	80				
3. Aaron Donald, LAR	77.5				
4. Cameron Jordan, NO	69.5				
5. Chris Jones. KC	66.5				

Die Dieven Teens

Dk Dlavor

Jordan's 116.0 career sacks are ranked second among active players.

LEADING ACTIVE NFL PLAYERS IN SACKS

No

ΝN	NO.	
1.	Von Miller	123.5
2.	Cameron Jordan	116.0
3t.	Chandler Jones	112.0
3t.	Justin Houston	112.0

MULTI-SACK GAMES

Jordan has posted 116 career sacks and is the only player to have 90 takedowns and 50 passes defensed. During this time, the Saints own a 57-23 regular season record when he corrals a signal-caller, and they boast a 24-3 mark in a multi-sack performance in the regular season, including a three-sack performance on Jan. 1, 2023 at Philadelphia that made him the franchise's all-time leader in sacks, the same opponent of his first three-sack performance in 2012. With the three-takedown performance against the Eagles, Jordan's 27 multi-sack games are tied for first in franchise record books with Pro Football Hall of Fame linebacker Rickey Jackson's 27, with both of them leading the franchise with six performances of at least three sacks.

CAMERON JORDAN'S MULTIPLE SACK GAMES

<u>Date</u>	<u>Opp.</u>	<u>Tackles</u>	<u>Solo</u>	<u>Asst.</u>	<u>Sacks</u>	<u>Yards</u>
11/5/12	vs. Phi	. 3	3	3	3	21
9/22/13	s vs. Arz	. 7	3	4	2	14
11/21/1	3 @ Atl.	7	3	4	2.5	10.5

MULTI-SA	ACK G	AME	S				<u>Sacks</u>	<u>Yards</u>
						NFC NORTH	13.0	93.0
CAMERON JORDAN'S MULTIPLE SACK GAMES				NFC EAST	12.0	71.0		
Date Opp.	Tackles	<u>Solo</u>	<u>Asst.</u>	<u>Sacks</u>	<u>Yards</u>	AFC	23.0	128.5
12/8/13 vs. Ca	ar. 5	3	2	2	19	AFC SOUTH	7.5	42.5
10/26/14 vs. G	B 4	3	1	2	15	AFC EAST	6.0	46.0
12/28/14 @	ГВ 6	4	2	1.5	9	AFC WEST	5.0	23.5
10/15/15 vs. A	tl. 7	6	1	3	12	AFC NORTH	4.5	16.5
10/25/15 @ Ir	nd. 3	2	1	2	12			
10/15/17 vs. D	et. 5	4	1	2	12		BY TEA	М
11/5/17 vs. Ti	3 7	5	2	1.5	9		<u>Sacks</u>	<u>Yards</u>
11/26/17 @ LA	AR 4	4	0	2	20	Atlanta	23.0	118.0
12/24/17 vs. A	.tl. 3	3	0	2	10	Tampa Bay	17.0	131.5
9/16/18 vs. Cle	e. 2	2	0	2	11	Carolina	13.5	112.5
9/23/18 at Atl.	5	4	1	2	8	Philadelphia	7.0	39.0
11/22/18 vs. At	1. 4	4	0	2	9	Arizona	5.0	39.0
11/29/18 @ Da	al. 7	3	4	2	10	L.A. Rams	4.0	37.0
12/9/18 @ TB	. 4	4	0	2	21	Detroit	4.0	23.0
10/13/19 @Jax	c. 4	3	1	2	12	Minnesota	3.5	26.5
10/20/19 @Ch	. 2	2	0	2	16	Chicago	3.5	19.0
11/17/19@TB	3	1	2	1.5	12	Seattle	3.0	28.0
11/28/19@Atl.	5	1	6	4	19	San Francisco	2.5	13.5
11/22/20 vs.Atl	. 4	0	4	3	14	L.A. Chargers	2.5	16.0
12/19/21 at TB	5	0	5	2	13	Green Bay	2.0	15.0
12/27/21 vs. M	ia. 4	2	6	2	9	Cleveland	2.0	11.0
1/2/22 vs. Car.	8	6	2	3.5	21.5	Dallas	2.0	10.0
10/9/22 vs. Sea	a. 3	3	0	2	23	Washington	2.0	16.0
1/1/23 at Phi.	5	5	0	3	16	Houston	2.0	15.0
JORDAN	SACK	NO	TES			Miami	2.0	19.0
						Jacksonville	2.0	12.0

Cameron Jordan has posted 116 sacks overall, first in club record books and 23rd in NFL records. Below is a breakdown of them

BY CONFERENCE AND DIVISION

	<u>Sacks</u>	<u>Yards</u>
NFC	97.0	643.5
NFC SOUTH	53.5	362.0
NFC WEST	14.5	117.5

CONTINUED ON NEXT PAGE

2.0

2.0

1.5

1.5

1.0

12.0

5.0

3.5

3.5

5.0

Indianapolis

Tennessee

Pittsburgh

New England

Denver

MULTI-SACK GAMES

CONTINUED FROM PREVIOUS PAGE-JORDAN SACK NOTES

BY TEAM

	<u>Sacks</u>	<u>Yards</u>
Buffalo	1.0	13.0
N.Y. Giants	1.0	6.0
Cincinnati	1.0	2.0
Las Vegas	0.5	2.5

BY PLAYER

_		
	<u>Sacks</u>	<u>Yards</u>
Matt Ryan	23.0	118.0
Jameis Winston	10.0	70.5
Cam Newton	8.0	74.0
Gardner Minshew	5.0	28.0
Jared Goff	4.0	37.0
Matthew Stafford	4.0	23.0
Tom Brady	4.0	24.0
Sam Darnold	3.5	21.5
Josh Freeman	3.0	23.0
Carson Palmer	3.0	23.0
Michael Vick	3.0	21.0
Geno Smith	3.0	28.0
Kirk Cousins	2.5	24.5
Mitchell Trubisky	2.5	20.5
Colin Kaepernick	2.5	13.5
Ryan Tannehill	2.5	12.5
Dak Prescott	2.0	10.0
Tyrod Taylor	2.0	11.0
Kyler Murray	2.0	16.0
Andrew Luck	2.0	12.0
Josh McCown	1.5	9.0
Baker Mayfield	1.0	10.0
Brian Hoyer	1.0	10.0
Jacoby Brissett	1.0	0.0
Ben Roethlisberger	1.0	0.0

	<u>Sacks</u>	<u>Yards</u>
Jay Cutler	1.0	10.0
Thad Lewis	1.0	13.0
Kendall Hinton	1.0	1.0
Teddy Bridgewater	1.0	7.0
Eli Manning	1.0	6.0
Trevor Siemian	1.0	4.0
Sam Bradford	1.0	5.0
Andy Dalton	1.0	2.0
Alex Smith	1.0	6.0
Jalen Hurts	1.0	2.0
Philip Rivers	1.0	7.0
Tua Tagovailoa	1.0	9.0
Deshaun Watson	1.0	5.0
Will Grier	1.0	7.0
Nick Foles	1.0	8.0
Justin Herbert	0.5	4.0
Derek Carr	0.5	2.5
Kenny Pickett	0.5	3.5

MR. 200

Dec. 24, 2022 at Cleveland, Jordan played in his 200th career game (regular season/postseason combined) in a Black and Gold uniform, moving him into third place on the club's games played list. The following week at Philadelphia, Jan. 1, 2023, Jordan also started his 200th career game, joining Drew Brees as only the second player to start 200 games in Black and Gold uniform. On Sunday at Green Bay, Jordan played in his 206th game, passing P Thomas Morstead for sole possession of second in club record books.

MOST GAMES PLAYED IN SAINTS HISTORY (REGULAR SEASON AND POSTSEASON COMBINED)

Rk. Player	No.
1. Drew Brees	245
2. Cameron Jordan	n 207
3. Thomas Morstea	d 205
4. Morten Anderse	n 200

VERSATILE DEFENDER

Jordan's the only NFL defender to record at least 300 tackles, 60 sacks, 75 stops for loss and 90 quarterback hits since 2017. Since 2017, Jordan has posted 353 stops, 69.5 sacks, 86 tackles for loss and 127 QB hits.

FOUR IN A ROW

Jordan's had three consecutive contests of at least one sack in 2013, 2014, 2016, 2017-19 and 2021-22. With at least one sack in the final four contests of 2021, Jordan did so twice in a season for the first time. In the 2021 finale at Atlanta, when Jordan dropped Falcons signal-caller Matt Ryan for the 23rd time, he finished the campaign with least one takedown in four consecutive games for the second time in his career, which matched a stretch from October 6-October 27, 2019. In the Oct. 9 win vs. Seattle, with two sacks of Seahawks QB Geno Smith, Jordan recorded takedowns in three consecutive games for the ninth season with his three-game streak in the 2022 campaign.

TACKLES FOR LOSS

Jordan's 86 tackles for loss since 2017 rank second in the NFC and third in the National Football League over that period.

MOST TACKLES FOR LOSS IN THE NFL SINCE 2017

Rk. Player, Team	No.
1. Aaron Donald, LAR	107
2. T.J. Watt, Pit.	93
3. Cameron Jordan, NO	86
4. Matt Judon, BalNE	83
5. Myles Garrett, Cle.	82
6. Danielle Hunter, Min.	74
7. Cameron Heyward, Pit.	73
8T. Demario Davis, NYJ-NO	70
8T. Von Miller, DenLAR-Buf.	70
10. Maxx Crosby, LV	69

IRON MAN

Until missing the Dec. 12, 2021 contest at the New York Jets on the Reserve/COVID-19 list, Jordan had enjoyed the longest active games played streak among position players

and the longest games started streak. Missing one contest in 2022 due an eye injury, Jordan has played in at least 16 games in each of his 12 previous seasons, missing only two contests.

CONSECUTIVE REGULAR SEASON GAMES PLAYED BY ACTIVE DEFENSIVE LINEMEN THROUGH DEC. 9, 2021

Rk. DL		Team	No.
1.	Cameron Jordan	NO	172
2t.	DaQuan Jones	Car.	60
2t.	B.J. Hill	Cin.	60

CONSECUTIVE REGULAR SEASON GAMES PLAYED BY ACTIVE POSITION PLAYERS THROUGH DEC. 9, 2021

Rk	. Defensive Player	Team	No.
1.	Cameron Jordan	NO	172
2.	Demario Davis	NYJ-NO	156
3.	Duron Harmon	NE-DetAtl.	139

CONSECUTIVE REGULAR SEASON GAMES STARTED AMONG ACTIVE DEFENSIVE ENDS THROUGH 12/9/21

Rk	. Defensive End	Team	No.
1.	Cameron Jordan	NO	157
2.	Maxx Crosby	LV.	36

In the 2020 regular season finale, Jordan's consecutive games started streak became the longest in Saints records.

MOST CONSECUTIVE REGULAR SEASON GAMES STARTED BY NEW ORLEANS SAINTS PLAYERS

Rk. Saint		Dates	No.
1.	Cameron Jordan	(1/2/12-12/2/21)	157
2.	Wayne Martin	(9/19/91-1/2/99)	144
3.	Jahri Evans	(9/10/06-9/15/13)	114

MOST CONSECUTIVE REGULAR SEASON GAMES PLAYED BY NEW ORLEANS SAINTS PLAYERS

Rk. S	aint	Dates	No.
1. Ca	ameron Jordan	(9/8/11-12/2/21)	172
Jim D	ombrowski	(10/25/87-11/3/96)	148

IRON MAN

On Sunday vs. Tampa Bay, Jordan moved into a tie for second overall and ranked first among Saints defensive players for regular season games played. On Sunday, he will move into a sole possession of second past Pro Football Hall of Fame kicker Morten Andersen.

SAINTS ALL-TIME GAMES PLAYED (REG. SEASON)

Rk.	Saint	Years	No.
1.	Drew Brees	2006-20	228
2t.	Cameron Jordan	2011-	196
2t.	Morten Andersen	1982-94	196
4.	Rickey Jackson	1982-93	195

PRO BOWL LEADER

With eight Pro Bowl appearances as a Saint, no defensive player has more selections than Jordan in franchise record books and Jordan is ranked second in team records

SAINTS ALL-TIME PRO BOWL SELECTIONS

Rk.	Saint	Pro Bowl Selections	
1.	Drew Brees	12	
2.	Cameron Jordan	8	
3.	William Roaf	7	
4t.	Morten Andersen	6	
4t.	Jahri Evans	6	
4t.	Rickey Jackson	6	

YEAR BY YEAR

In addition to being the franchise's all-time sack leader, Jordan has led the Saints in takedowns a franchise-best nine times (2012-13, 2015-19, 2021-22).

MOST SEASONS LEADING SAINTS IN SACKS

Player	Seasons	Sacks
Cameron Jordan	9	115.5
Rickey Jackson	5	115
Pat Swilling	5	76.5

LINEBACKERS

DEMARIO DAVIS

• This dependable and sure-tackling defender joined the New Orleans Saints in 2018 after spending his first six National Football League seasons with the New York Jets and Cleveland Browns. For his career, the Brandon, Miss. native has appeared in 181 career regular season games with 166 starts for the Jets (2012-15, 2017), Cleveland (2016) and the Saints (2018-), recording 1,239 stops (802 solo), 37 sacks, three interceptions, 51 passes defensed, three forced fumbles, seven fumble recoveries and 24 special teams tackles. With a club-best seven stops on Jan. 1, 2023 at Philadelphia, Davis joined Bobby Wagner and Lavonte David as only the third active NFL player with 1,200 stops.

•In 2018, Davis opened all 16 contests and led the team with 110 stops (74 solo), five sacks to lead the linebackers, four passes defensed, two forced fumbles and one fumble recovery. Davis' abilities to diagnose and tackle played a key role in New Orleans ranking second in the NFL in opponent rushing yards per game and opponent rushing yards per play. Participating in the postseason for the first time, Davis led the defense with 22 stops (15 solo), an interception in the NFC Championship and a pass defense. In 2019, he posted 111 stops, ranked first on the club, four sacks, one interception and 11 passes defensed to help spur the league's fourth-ranked run defense.

•In 2020, Davis filled up the stat sheet with a team-leading 119 tackles (74 solo), four sacks and six passes defensed, becoming the first Saint to lead the team in tackles in three consecutive seasons since Jonathan Vilma (2008-10).

2020 NEW ORLEANS SAINTS TACKLE LEADERS

Rk. Saint		No.
1.	Demario Davis	119
2.	Malcolm Jenkins	91
3.	C.J. Gardner-Johnson	65

•In 2021 Davis led the team in tackles for the fourth consecutive season with 105 stops (70 solo), three sacks and seven passes defensed, With 105 stops in 2021, Davis became the first Saint to reach the century mark in four consecutive seasons since S Roman Harper (2008-12) and joined Joe Federspeil as only the second Saint to exceed 100 stops in four consecutive seasons.

2021 NEW ORLEANS SAINTS TACKLE LEADERS

Rk.	Saint	No.
1.	Demario Davis	105
2.	Malcolm Jenkins	79
3.	Marcus Williams	74

• In 2022, Davis led the team in stops for the fifth straight season as he posted 109 tackles (53 solo), a career-high 6.5 sacks, one interception, six passes defensed and one fumble recovery as he was selected to the Pro Bowl Games for the first time in his career. He joined Federspiel and Harper as the third Saint to have 100 stops in five straight seasons, has done so in his last six campaigns and his ninth season overall of his 11-year NFL career.

2022 NEW ORLEANS SAINTS TACKLE LEADERS

Rk.	Saint	No.
1.	Demario Davis	109
2.	Tyrann Mathieu	91
3.	Pete Werner	79
4.	Kaden Elliss	74
5.	Cameron Jordan	66

CONSECUTIVE SEASONS W/ 100 TACKLES BY A SAINT

(SAINTS DID NOT TRACK TACKLES BEFORE 1975)

Player	Consec. Seasons	Tackles
Joe Federspiel	6 (1975-80)	818
Demario Davis	5 (2018-22)	554

Sunday's matchup with Tampa Bay will feature two of the NFL's three leading active tackles in Davis and Buccaneers LB Lavonte David.

ACTIVE NFL TACKLE LEADERS

Player	Seasons	Tackles
Bobby Wagner	12 (2012-)	1,572
Lavonte David	12 (2012-)	1,552
Demario Davis	12 (2012-)	1,239

IRON MAN

Davis who had never missed a game in his career until December 27, 2021 vs. Miami due to COVID-19 protocols, ranks as one of the league's most durable defenders, while playing one of the game's most physically demanding positions. His 158 consecutive games played streak was the longest in the NFL by a position player and his 79 straight games started were the most at his position. In 2022, Davis was one of three Black and Gold starting defenders to open every contest, joining safety Tyrann Mathieu and defensive tackle David Onyemata. More impressive, he was the only linebacker in the NFL to play in every defensive snap for his teams.

PETE WERNER

- New Orleans selected this three-year starter from Ohio State in the second round of the 2021 NFL Draft. The Indianapolis native finished his college career playing in 47 career games with 35 starts, recording 185 tackles (111 solo), 16 stops for loss, four sacks, 11 passes defensed, four forced fumbles and two fumble recoveries. Werner helped power the Buckeyes to the College Football Playoff championship game as a senior in 2020, when he was voted by Big Ten coaches as a first-team All-Conference selection and a Butkus Award semifinalist, posting 54 tackles, 2.5 stops for loss, one sack and two forced fumbles. Werner made his second career start Oct. 3 vs. the Giants and recorded a ten tackles. With 13 stops in Week Five at Washington, he became the first Saints rookie defender to reach double-digit totals in back-to-back games. He ranked fifth on the team with 59 tackles.
- Werner enjoyed a standout 2022 season, appearing in 12 games with 11 starts at weakside linebacker and ranked third on the team and second at the linebacker position, despite missing five games, with 79 tackles (55 solo), three stop for loss, three passes defensed, two forced fumbles and one special teams tackle.
- Werner got off to an impressive start for the 2023 season, finishing second on the team with eight stops in the Sept. 10 season-opening win over Tennessee, one stop for loss and a split sack, his first career takedown. Leading or tying for the team lead in stops in the last three contests, Werner has a club-best 34 stops, a split sack and one quarterback hit for the season from the weakside position.

SECONDARY

S TYRANN MATHIEU

 This versatile, hard-hitting, playmaking safety and New Orleans native returned home, signing after the draft and brings extensive experience to the secondary. Mathieu was selected by the Arizona Cardinals in the third round (69th overall) in the 2013 NFL Draft out of LSU and has played for the Cardinals (2013-17), Houston Texans (2018), Kansas City Chiefs (2019-21) and now the Saints. In 11 NFL seasons, he has played in 150 regular season games with 141 starts and has posted career totals of 715 tackles (59 solo), 42 stops for loss, ten sacks for a loss of 78 yards, 29 interceptions for 379 returns yards, three brought back for touchdowns, 91 passes defensed, four forced fumbles, seven fumble recoveries and five special teams stops. Mathieu has been selected to three Pro Bowls, three Associated Press All-Pro teams and the Pro Football Hall of Fame's 2010's All-Decade Team.

NOSE FOR THE BALL

Mathieu came to New Orleans after starting all 16 games he played in for Kansas City in 2021 and recording 76 tackles, one sack, a career-high three fumble recoveries, one sack and two interceptions to earn his second consecutive Pro Bowl selection. With a team-leading three picks and one fumble recovery, adding up to a team-best four takeaways to go with a career-high 91 tackles (club-best 64 solo) to rank third on the team and first in the secondary.

Mathieu's 29 picks since coming into the league in 2013 are ranked fourth in the NFL. 2022 marked the fourth consecutive season that he led the team he played for in picks.

NFL INTERCEPTION LEADERS (2013-PRESENT)

Rk. Player	Interceptions
1. Marcus Peters	32
2t. Harrison Smith	31
2t. Tashaun Gipson Sr.	31
4t. Tyrann Mathieu	29
4t. Stephon Gilmore	29
4t. Xavien Howard	29
7t. Justin Simmons	27
7t. Darius Slay	27
7t. Kevin Byard	27

CB MARSHON LATTIMORE

.•Selected by the Saints in the first round (11th overall) of the 2017 NFL Draft, Lattimore started all 13 games he appeared in. He totaled 53 tackles (44 solo), a forced fumble, one fumble recovery, five interceptions for 85 yards and 18 passes defensed, as he became the youngest Saint (21 years old) ever selected to the Pro Bowl and was selected as the *AP* NFL Defensive Rookie of the Year.

40

.

- In 2018, Lattimore opened all 16 contests and posted a career-high 59 tackles (49 solo), two interceptions, 12 passes defensed, a club-best four forced fumbles (tied for fourth in the NFL) and three fumble recoveries returned for 91 yards, leading the team in takeaways and tied for the NFL lead in defensive fumble recoveries, the highest total among defensive backs.
- A standout 2019 campaign by Lattimore resulted in him being voted to the Pro Bowl, the only Saints cornerback to ever be selected multiple times. Lattimore started all 14 games he played in and posted 57 stops, one interception and ranked first on the team with 14 passes defensed.
- .• In 2020, he posted a career-high 62 tackles (52 solo), two interceptions and 11 passes defensed as he was voted to the Pro Bowl for the third time.
- .• After signing a contract extension in 2021, Lattimore continued to fulfill high expectations as he posted 68 stops, three picks, a career-high 19 passes defensed, ranked third in the NFL and one fumble recovery, being selected to his fourth Pro Bowl.
- .• After missing ten games (abdomen) in 2022, Lattimore returned to action Jan. 1, 2023 at Philadelphia and made an instant impact, tying for the team lead with six solo tackles, a team-high two passes defensed and returning an interception 12 yards for a touchdown for New Orleans' first defensive score of the season. He started all seven games he appeared in and posted 21 stops, the pick for a score and four passes defensed.
- .• To open 2023, Lattimore came up with a standout performance in the season-opening win over Tennessee. In addition to his 15th career pick, to move him into a tie for eighth place in club record books in interceptions, he also had four passes defensed, the third time in his career, he has deflected at least four throws in a contest.

GET A HAND UP

Lattimore's 84 passes defensed since entering the NFL in 2017 are the most by a Saint and ranked third in the league despite missing ten games in 2022.

PASSES DEFENSED IN THE NFL SINCE 2017

(Press Box Stats)

Rk. Defender	PD
1. James Bradberry, CarNYG-Phi.	90
2. Darius Slay, DetPhi.	89
3. Marshon Lattimore, NO	84
4. Xavien Howard, Mia.	80
5. Jalen Ramsey, Jax-LAR	78

2021 NFL PASS DEFENSED LEADERS

(Press Box Stats)

3.	Marshon Lattimore, NO	19
2.	Trevon Diggs, Dal.	21
1.	J.C. Jackson, NE	23
Rk. Defender, Team		PD

CB PAULSON ADEBO

- New Orleans' third round selection (76th overall) in the 2021 NFL Draft out of Stanford, Adebo overcame not playing college football in 2020 to make significant contributions to the Saints secondary in his first season with the club.
 The Texas native finished his college career playing in 22 games with 21 starts for Stanford and recording 97 tackles, 34 passes defensed and eight interceptions, earning All-Pac 12 honors in both 2018 and 2019.
- Adebo showed his development by opening opposite Lattimore in the 2021 regular season opening win vs. Green Bay and returning a pick 33 yards in the third quarter to become the first Saints defender to have an interception in his NFL debut since LB James Allen vs. Tampa Bay on September 8, 2002. He then added a second pick in the Week Five win at Washington. With a pick in the regular season finale at Atlanta, Adebo finished his rookie campaign ranked fifth on the club with 63 tackles (54 solo), tied for first with three picks and added eight passes defensed and two special teams stops.

- Adebo fought off injuries and played in 13 games with 12 starts to lead the team's corners with 60 tackles (51 solo) and added seven passes defensed for the NFL's second-ranked club in opponent passing yards per game.
- •Sharpened by an extensive training camp competition, Adebo recorded his first interception since his rookie year in the season-opening win over Tennessee and a fumble recovery in Monday night's win at Carolina.

CB ALONTAE TAYLOR

- .•Selected by the Saints in the second round (49th overall) of the 2022 NFL Draft out of Tennessee, Taylor shook off early injuries to play in 13 games with nine starts and posted 45 tackles (38 solo) and a club-best 11 passes defensed.
- Moving to the nickel position in 2023, has 19 tackles and an seven passes defensed playing in the nickel, tied for first in the NFL with teammate Isaac Yiadom.

Taylor's pass defense total was ranked fourth among NFL rookies.

2022 NFL ROOKIE PASS DEFENSED LEADERS (Press Box Stats)

Rk	k. Rookie, Team	PD
1.	Sauce Gardner, NYJ	20
2.	Tariq Woolen, Sea.	16
3.	Martin Emerson Jr., Cle.	15
4.	Alontae Taylor, NO	11

He was the first rookie since Lattimore to lead the Saints in pass breakups (11), and only the fourth rookie in team history to do so (Saints did not track passes defensed before 1980).

NEW ORLEANS SAINTS ROOKIES TO LEAD DEFENSE IN PASSES DEFENSED

Player, Season	PD
Marshon Lattimore, 2017	18
Robert Massey, 1989	18
Dave Waymer, 1980	18
Alontae Taylor, 2022	11

TRIPLE TROUBLE

In 2023, Taylor and teammates Marshon Lattimore and Isaac Yiadom are three of the league's top four leaders in passes defensed.

2023 NFL PASS DEFENSED LEADERS

(Press Box Stats)

Rk	. Rookie, Team	PD
1.	Alontae Taylor, NO	7
1t.	Isaac Yiadom, NO	6
3t.	Marshon Lattimore, NO	6
3t.	Levi Wallace, Pit.	6
3t.	Darious Williams, Jax.	6

WHAT TO LOOK FOR

- If the Saints defeat the Patriots, they would improve their record on the season to 3-2.
- In addition to improving their record on the season to 3-2, New Orleans would improve their record in contests against AFC opponents this season to 2-0 after a seasonopening win against Tennessee.
- A Saints victory would improve their all-time record against the Patriots to 6-10 and even their road mark at New England to 5-5.
- LB Zack Baun is expected to appear in his 50th career regular season contest on Sunday.
- QB Derek Carr will be looking to extend his winning streak as a starter against New England to two, after leading the Las Vegas Raiders to a 30-24 victory on Dec. 18, 2022 in overtime. Overall with a 1-3 record as a starter against the Patriots, Carr will be looking to improve his record against New England to 2-3 and defeat the Patriots at Gillette Stadium for the first time in his third try.
- Carr has 3,281 career completions, ranked 25th all-time, needing 16 completions to tie Dan Fouts for 24th and 17 to surpass him.
- Carr has 219 career touchdown passes, ranked 37th alltime, needing four to tie Ryan Fitzpatrick for 26th and five to surpass him.
- LB Demario Davis has 1,239 career tackles, needing 11 to reach 1,250 for his career.
- TE Jimmy Graham has 8,514 career receiving yards, ranked 92nd all-time. With 51 receiving yards, he would tie Pro Football Hall of Fame WR Paul Warfield for 91st and with 52 would surpass Warfield.
- With 86 career touchdown receptions, Graham is ranked 17th all-time. With one touchdown reception, he would move into a tie for 16th with Pro Football Hall of Fame WR Andre Reed and with two, he would surpass Reed and move into a tie for 15th with Don Maynard.

- DE Cameron Jordan's 27 multi-sack games are tied for first in franchise record books with Pro Football Hall of Fame LB Rickey Jackson, needing one more to become the franchise's all-time leader. With his six three-sack games, that is tied for first in club history with Jackson, needing one more to become the leader in that category.
- Jordan will play in his 197th career regular season game on Sunday, surpassing Pro Football Hall of Fame K Morten Andersen for second in club record books.
- Jordan needs four tackles to reach 750 for his career.
- Jordan has sacked 45 players in his career. With a sack of Patriots QB Mac Jones, he will have dropped 46 players for a takedown.
- RB Alvin Kamara has 72 career touchdowns, tied for first in franchise history with WR Marques Colston. With his next touchdown, Kamara would become the franchise's alltime leader.
- Kamara's 49 career rushing touchdowns are tied with RB Deuce McAllister for second in club record books. With one rushing touchdown, he would surpass McAllister and join RB Mark Ingram II as the second Saint with 50 rushing touchdowns, with two, would tie Ingram for first in club record books and with three would become the franchise's new recordholder in the category.
- Kamara's four career two point conversions are tied with Ingram for first in club record books, needing one more to become the club's all-time leader.
- Kamara's 3,758 career receiving yards rank tenth in club record books. With 64 receiving yards, he would surpass TE Hoby Brenner for ninth.
- CB Marshon Lattimore's 15 career receptions are tied for eighth in club record books with Brett Maxie, Marcus Williams and Ernie Jackson. With one interception, he would move into a tie for seventh with CB Toi Cook and with two, he would move into a tie for sixth with CB Johnnie Poe.
- S Tyrann Mathieu has 592 career solo tackles and needs four to reach 600 for his career.
- QB Taysom Hill needs one receiving touchdown to became the first player to have at least ten career rushing touchdowns, at least ten career passing touchdowns and at least ten career receiving touchdowns since Frank Gifford.
- WR/RS Rashid Shaheed had a 76-yard punt return for a touchdown at Green Bay on Sept. 24 and a 29-yard return vs. Tampa Bay this past Sunday. With a return of at least 25 yards on Sunday in New England, Shaheed would become the first Saints to do so in three straight contests since Michael Lewis (12/12-12/26/04).
- LS Zach Wood will play in his 103rd career game on Sunday, moving him into a tie with DL Elex Price and S Malcolm Jenkins for 49th on the club's games played list.

CB Paulson Adebo (3)

HOW THE SAINTS WERE BUILT

• 2011	T Landon Young (6)
DRAFT	FREE AGENTS
DE Cameron Jordan (1a)	DE Tanoh Kpassagnon (UFA-KC)
	WAIVERS
• 2015	FB Adam Prentice (Den.)
DRAFT	
T Andrus Peat (1a)	• 2022
	DRAFT
• 2016	WR Chris Olave (1a)
DRAFT	T Trevor Penning (1b)
WR Michael Thomas (2a)	CB Alontae Taylor (2)
	LB D'Marco Jackson (5)
• 2017	FREE AGENTS
DRAFT	WR Keith Kirkwood (FA)
CB Marshawn Lattimore (1a)	S Tyrann Mathieu (FA)
T Ryan Ramczyk (1b)	WR Rashid Shaheed (Rookie FA)
RB Alvin Kamara (3a)	LB Nephi Sewell (Rookie FA)
FREE AGENTS	LB Ty Summers (FA)
LS Zach Wood (FA)	CB Isaac Yiadom (FA)
WAIVERS	
QB Taysom Hill (GB)	• 2023
	DRAFT
• 2018	DT Bryan Bresee (1)
FREE AGENTS	DE Isaiah Foskey (2)
LB Demario Davis (UFA-NYJ)	RB Kendre Miller (3)
DB J.T. Gray (Rookie FA)	OL Nick Saldiveri (4a)
• 2019	DB Jordan Howden (5)
DRAFT	WR A.T. Perry (6)
C/G Erik McCoy (2)	FREE AGENTS
FREE AGENTS	S Ugo Amadi (FA)
DE Carl Granderson (Rookie FA)	WR Lynn Bowden (FA)
	QB Derek Carr (FA)
• 2020	G/C Max Garcia (FA)
C/G Cesar Ruiz (1)	TE Jimmy Graham (FA)
LB Zack Baun (3a)	K Blake Grupe (Rookie FA)
FREE AGENTS	P Lou Hedley (Rookie FA)
OL James Hurst (FA)	DB Lonnie Johnson Jr. (UFA-Ten.)
TE Juwan Johnson (Rookie FA)	RB Tony Jones Jr. (FA)
DL Malcolm Roach (Rookie FA)	QB Jake Luton (FA)
QB Jameis Winston (UFA-TB	TE Foster Moreau (FA)
	DE Kyle Phillips (FA)
• 2021	DT Khalen Saunders (UFA-KC)
DRAFT	DT Nathan Shepherd (UFA-NYJ)
LB Pete Werner (2)	

PLAYER BIOS NOT IN MEDIA GUIDE

73 MAX GARCIA G/C

HEIGHT: 6-4 WEIGHT: 309

COLLEGE: FLORIDA

JOINED SAINTS: FA-23

NFL EXPERIENCE: 9

BORN: 10/9/91

NFL CAREER – Garcia has played in 105 regular-season games with 59 starts and in 4 postseason games with one start and was a member of the Broncos team that won Super Bowl 50 in his rookie season after he was selected by Denver in the fourth round of the NFL Draft out of Florida. This versatile lineman has started 46 games at right guard, nine at left guard and four at center in the regular season with his lone playoff start coming at right guard, allowing him to compete at all three interior positions after signing with New Orleans at the start of training camp. In 2022, he appeared in 12 games with seven starts at right guard for Arizona.

CAREER TRANSACTIONS – Signed by the New Orleans Saints to a one-year contract, 7/25/23; Signed off the Giants' practice squad by the Arizona Cardinals, 9/10/22; Signed to the Giants practice squad, 9/2/22; Released by the Giants, 8/31/22; Signed by the Giants to a one-year contract (UFA-Arz.), 3/28/22; Re-signed by Arizona to a one-year contract, 3/25/21; Re-signed by Arizona to a one-year contract, 3/24/20; Activated by Arizona off PUPL, 11/6/19; Placed by Arizona on PUPL, 8/31/19; Signed by the Cardinals to a one-year contract (UFA-Den.), 3/14/19; Placed by Denver on Injured Reserve, 11/20/18; Signed by the Broncos to a four-year contract, 5/13/15; Selected by the Broncos in the fourth round (133rd overall) of the 2015 NFL Draft.

2022 - Spent the season with the Cardinals after being signed off the Giants' practice squad in week one. Appeared in 12 games with five starts at right guard and two at left guard, allowing only one sack...Received first start of season in Thursday Night victory vs. New Orleans, Oct. 22, when Cardinals rushed for 127 yards and two touchdowns. **2021** – Appeared in 15 games for Arizona with 11 starts, including seven at right guard and four at center. Opened NFC Wild Card Playoff loss at Los Angeles Rams at right guard, 1/17/22. **2020** – Appeared in 14 games for the Cardinals, seeing the majority of his snaps on special teams. 2019 - Appeared in seven games for Arizona after starting the season on PUP from a knee injury the prior season, seeing the majority of his snaps on special teams. 2018 -Saw action in nine games for the Denver Broncos, starting his last four appearances, allowing only one sack... Suffered a season-ending knee injury vs. Houston, Nov. 4.

2017 – Played and started all 16 games for Broncos at right guard. **2016** – Played and started all 16 games at left guard for Denver. **2015** – Played in 16 games for Denver in his rookie campaign, making five starts, including the last three regular season contests at left guard. Played in all three postseason contests.

COLLEGE – Began his collegiate career at Maryland before transferring to University of Florida...Played in 39 games with 37 starts at the two schools...Started at left-tackle, guard and center...In 2014, voted second-team All-SEC after starting all 13 games at center following offseason transition from tackle to left guard...Twice named SEC Lineman of the week...In his first season with Florida in 2013, started all 12 games and saw action at both left tackle and guard...Redshirted in 2012...Started 12 games at left tackle for Maryland in 2011...Majored in Family, Youth and Community Sciences.

PERSONAL – Attended Norcross (Ga.) HS, where he was named honorable mention Class 5A All-Georgia as a senior...Also competed in the shot put and discus events and traveled to Australia in the summer of 2009 to compete in a World Track meet.

80 JIMMY GRAHAM TE

HEIGHT: 6-7 WEIGHT: 265

COLLEGE: MIAMI (Fla.)
JOINED SAINTS: FA-23
NFL EXPERIENCE: 13

BORN: 11/24/86

NFL CAREER - New Orleans' third round draft choice in 2010 after playing four years of basketball and just one year of football at the University of Miami (Fla.). Graham broke out in his second year with the Saints totaling 99 catches for 1,310 yards with 11 touchdowns and went on to lead the team in receiving for four consecutive seasons. Graham's production has been among the top 10 in NFL history at the tight end position in all three major categories: receptions, yards, and receiving touchdowns. Graham posts career totals of 713 receptions, 8,506 yards, and 85 touchdowns. His 85 receiving touchdowns rank 4th all time among NFL tight ends, while his 51 touchdowns as a Saint rank 2nd in franchise history. He and Kansas City's Travis Kelce are the only two tight ends in NFL history to have multiple seasons of 1200- plus receiving yards and 10- plus receiving touchdowns. Graham returns to New Orleans, the location of his most personal and team success

CONTINUED ON NEXT PAGE

CONTINUED FROM PREVIOUS PAGE-JIMMY GRAHAM

HONORS – 2020: Team nominee for Walter Payton NFL Man of the Year; 2017: Pro Bowl; 2016: Pro Bowl; 2014: Pro Bowl; 2013: Pro Bowl; First-team *AP* All-Pro; All-Pro (CBSSports.com, ESPN.com, *Sports Illustrated* and *The Sporting News*); PFWA All-NFL and All-NFC; NFC Offensive Player of the Week (Week 3); NFC Offensive Player of the Month (September). 2012: NFC Offensive Player of the Week (Week 10); 2011: Pro Bowl starter; Second-team *Associated Press* All-Pro; *Pro Football Weekly*/PFWA All-NFC; Ed Block Courage Award (Saints recipient).

CAREER TRANSACTIONS – Signed to a one-year contract by the Saints , 7/25/23; Signed to a two-year contract with the Bears. 3/18/20; Released by the Packers, 3/12/2020; Signed to a three-year contract with the Packers (UFA-Sea.), 3/16/18; Placed by Seahawks on Injured Reserve, 11/30/15; Traded to the Seahawks in exchange for C Max Unger and a first round draft pick, 3/10 2015; Resigned to a four- year contract by the Saints, 7/15/14; Designated franchise player by New Orleans, 3/3/14; Agreed to terms on a four-year contract with New Orleans, 7/28/10; Selected by the Saints in the third round (95th overall) of the 2010 NFL Draft.

2021 - Appeared in 15 games with six starts totaling 14 receptions for 167 yards (11.9 avg.) and three touchdowns in second season in Chicago...Caught a season-long 28yard pass at Pittsburgh, Nov. 8... Recorded a season-high 34 yards on two receptions and a touchdown against Detroit, Nov. 25...Posted two receptions for 30 yards and a touchdown in a win at Seattle, Dec. 26. 2020 - Appeared in all 16 games with 15 starts in his first season with Chicago; led the Bears with eight receiving touchdowns and was third on the team with 50 receptions for 456 yards...Walter Payton Man of the Year team nominee...Hauled in a season-high six catches for 60 yards and two touchdowns at Atlanta, Sept. 27...Posted six catches for 55 yards and a touchdown at Tennessee, Nov. 8...Recorded a seasonhigh 69 yards on four receptions, including a season-long 30 yard reception to go along with two touchdowns at Jacksonville, Dec. 27. The two TD receptions marked his 17th career multi-touchdown game. Reeled in two passes for 25 yards, including a 19-yard touchdown reception in the NFC Wild Card playoff at New Orleans, 1/10/21. 2019 - Appeared in all 16 games with ten starts in final season with Green Bay, racking up 38 receptions for 447 yards and three TDs...Posted a season-high six catches for 61 yards and a TD vs Philadelphia, Sept. 26...Recorded four catches for 65 yards and a TD against Detroit, Oct. 14...Played in both playoff games: Caught three passes for 49 yards in a divisional round victory against Seattle, 1/12/20...Had four receptions for 59 yards, including a long of 42 yards, in

NFC Championship at San Francisco, 1/19/20. 2018 - Appeared in all 16 games with 12 starts in his first season with Packers. Second on team with 55 receptions for 636 yards and two touchdowns...Recorded ninth-most receiving yards and catches among NFL tight ends. Led team in receiving with 95 yards on six catches against Minnesota, Sept. 16...Posted season-high 104 yards on five receptions vs. San Francisco, Oct. 15, his first 100 yard receiving game since 2016; Season-high 54 yard grab at the end of the first quarter... Hauled in season high eight receptions for 50 yards against Arizona, Dec. 2. 2017 - Played in all 16 games with 10 starts posting 57 receptions for 527 yards and 10 touchdowns in final season in Seattle...Led all NFL tight ends in TD receptions and earned fifth Pro Bowl selection...All 10 of his receiving touchdowns came inside the red zone, most in league... Recorded a seasonhigh 72 yards on seven catches at Tennessee, Sept. 24... Hauled in two touchdowns on six receptions at Arizona, Nov. 9...Tied season-high with seven catches for 58 yards and one touchdown against Atlanta, Nov. 20. 2016 - Appeared in all 16 games with 15 starts, setting Seattle tight end records with 65 receptions for 923 yards...ranked No. 1 among NFL tight ends in yards per catch with a careerhigh 14.2 average and No. 3 in receiving yards...Tied for second among NFL tight ends with three games of 100plus receiving yards...Was selected to his fourth career Pro Bowl...Started both playoff games totaling six receptions for 59 yards and a touchdown...Recorded six catches for 100 yards and a TD against San Francisco, Sept. 25... Eclipsed the 100-yard mark for the second straight game reeling in game highs with six catches and 113 yards at New York Jets, Oct. 2...Led the Seahawks with six receptions for 89 yards against Atlanta, Oct. 16...Posted a season-high eight catches for 103 yards and two touchdowns vs. Buffalo, Nov. 7, becoming the first TE in team history with eight-plus catches, 100-plus yards, and two TD catches in a game...Hauled in six passes for 63 yards and touchdown against Carolina, Dec. 4. 2015 - Started all 11 games he appeared in; his first season with the Seahawks was cut short (knee)...Caught 48 passes for 605 yards and two TDs...Recorded six receptions for 51 yards and one TD in Seahawks debut at St. Louis, Sept. 13...Led team with seven receptions for 83 yards and a touchdown against Chicago, Sept. 27...Posted season-high eight catches and tied franchise single-game record for a TE with 140 yards receiving vs. Carolina, Oct. 18... Team highs with seven receptions for 75 yards at Dallas, Nov. 1...Tied for second on team with four catches for 75 yards including a 36-yard reception against Pittsburgh, Nov. 29.

CONTINUED ON NEXT PAGE

CONTINUED FROM PREVIOUS PAGE-JIMMY GRAHAM

2014 – Appeared in 16 games with 13 starts. Led team in receiving for fourth consecutive season and finished second in NFL in receiving among TEs with 85 catches for 889 yards and 10 TDs. Led team with eight receptions for 82 yards at Atlanta, Sept. 7...Tied career-high with 10 receptions for 118 yards and two TDs at Cleveland, Sept.14, his 10th multiple touchdown game and 13th career game with 100+ yards...Team-high eight receptions for game-high 86 yards and a TD at Dallas, Sept. 28...Second on team with five receptions for 59 yards and a 22-yard TD vs. Green Bay, Oct. 26...Had game-high seven receptions for 83 yards with a TD at Carolina, Oct. 30...Led team and tied career-high with 10 receptions for 76 yards and two TDs vs. San Francisco, Nov. 9...Hauled in six receptions for 47 yards and two TDs vs. Baltimore, Nov. 24...Tied for team lead with five receptions for game-high 87 yards at Chicago, Dec. 15... Tied for team lead with six receptions for 53 yards and a TD vs. Atlanta, Dec. 21. 51st career TD, gaining sole possession of second place on team's all-time list. First Saint to have three seasons with double-digit TD grabs...Started and led team with game-high six receptions for 54 yards at Tampa Bay, Dec. 28. 2013 - Enjoyed one of the most prolific campaigns for a TE, leading team in receiving for third consecutive season with 86 receptions for 1,215 yards (14.1 avg.) with team-record 16 TDs, second-highest receiving TD total for a tight end all-time, which led the NFL in scoring grabs, second in scoring among non -kickers...Led TDs in virtually every receiving category, while overall, ranked 13th in NFL in receptions, 15th in receiving yardage and tied for 11th in third down receptions (25). Tied club record for 100-yard receiving games (6), tied for most in NFL records for a TE...Started and caught four receptions for 45 yards and a TD vs. Atlanta, Sept. 8... Started and finished with ten receptions for career-high 179 yards with a TD at Tampa Bay, Sept. 15...Started and caught nine passes for game-high 134 yards and two TDs vs. Arizona, Sept. 22, earning NFC Offensive Player of the Week...Capped month hauling in four passes for 100 yards and two TDs as he became the first Saints TE to be named NFC Offensive Player of the Month, as his 413 receiving yards over the final three games of month is tied with Shannon Sharpe (1996) and Dave Kocourek (1961) for highest total by a TE in a three-game span...At Chicago, Oct. 6, hauled in ten receptions for 135 yards (13.5 avg.), as he tied NFL-record streak of four consecutive games with over 100-yards receiving by a TE. 548 receiving yards during streak were the most by a TE over any four-game span in a single season...Caught three passes for 37 yards and two TDs vs. Buffalo, Oct. 27...Started and posted nine receptions for 116 yards with two TDs to lead team in catches, vardage and TDs at N.Y. Jets, Nov. 3... Caught five passes

for 59 yards vs. Dallas, Nov. 10...Started and caught teamleading six passes for 41 yards vs. San Francisco, Nov. 17...Started and led team in receiving, catching five passes for 100 yards, including a 44-yard TD at Atlanta, Nov. 21. With sixth 100-yard receiving game of season, tied franchise record and NFL single-season mark for a tight end (Tony Gonzalez - 2000, 04)...Led team in receiving with 42 yards, while hauling in a TD to set then-team-mark with 12 scores at Seattle, Dec. 2...Had six receptions for 58 yards with two TDs, surpassing the 1,000 yards receiving mark for second time in three seasons vs. Carolina, Dec. 8... Started and tied for team receiving lead with five grabs for 73 yards, including a five-yard TD at Carolina, Dec. 22... Started and caught five passes for 71 yards and a TD vs. Tampa Bay, Dec. 29...In two postseason contests with one start, recorded four receptions for 52 yards (13.0 avg.). 2012 - Played in 15 games with nine starts and led team in receiving with 85 receptions for 982 yards with nine TDs. Third on team in receiving yardage and second in TD receptions. Tied for 13th in the NFL in receiving, third at his position. Among tight ends, yardage total ranked second and touchdown total tied for second. With at least one touchdown in the first three games, carrying over from the last three contests of 2011, Graham's six-game streak of touchdown receptions set a team record, while he tied for the longest streak in touchdowns. The six-game touchdown reception streak tied for second-longest among TEs since the 1970 AFL-NFL merger. 2012 - Vs. Washington, Sept. 9, started and tied for team-lead with six receptions for 85 yards (14.2 avg.) with a TD...Started at Carolina, Sept. 16 and caught seven passes for 71 yards with a TD...Started and hauled in four receptions for 16 yards with a TD vs. Kansas City, Sept. 23...Made seven receptions for 76 yards at Green Bay, Sept. 30...Inactive (ankle) at Tampa Bay, Oct. 21...At Denver, Oct. 28, made five receptions for 63 yards with a TD...Vs. Philadelphia, Nov. 5, led team with eight receptions for 72 yards and a TD...Most explosive game of career to date vs. Atlanta, Nov. 11, when he caught seven passes for 146 yards (20.9 avg.) and tied career-best with two TDs. Yardage total highest by Saints TE in a game. Named NFC Offensive Player of the Week for first time...Started and led team in receptions with six catches for 29 yards and a TD at Oakland, Nov. 18... Caught four passes for 59 yards (14.8 avg.) at Atlanta, Nov. 29...Finished with five receptions for 56 yards at N.Y. Giants, Dec. 9...Started and recorded five receptions for 69 yards (13.8 avg.) vs. Tampa Bay, Dec. 16...Hauled in seven passes for 88 yards at Dallas, Dec. 23, but his biggest play was when he recovered a fumble by Marques Colston in overtime that set up the game-winning field goal...In finale vs. Carolina, Dec. 30, led team in receiving with nine catches for 115 yards and a TD.

CONTINUED FROM PREVIOUS PAGE-JIMMY GRAHAM

2011 - Enjoyed the most prolific season by a TE in franchise history to date in all categories. Played in all 16 games with 11 starts, leading team in catches, yardage and scoring grabs with a then-club record 99 receptions for 1,310 yards (13.2 avg.) with 11 touchdowns as he was selected a Pro Bowl starter, second-team AP All-Pro and the team winner of the Ed Block Courage Award. Receiving touchdown total was tied for first in club record books at the time. Yardage total ranked fourth. Yardage total was ranked second all-time in NFL history for tight ends, while receptions total tied for third and scoring grab total was then tied for eighth. Also set team record for a tight end with seven or more receptions in seven games and at least six in 10 contests and set a club mark for all Saints by having at least 50 yards receiving in 14 games (now tied with Michael Thomas-2019). Contributed to an offense that produced an NFL-record 7,474 net yards and club record 416 first downs...In postseason, finished with 12 receptions for 158 yards (16.6 avg.) with a team-best three TDs...In NFL opener at Green Bay, Sept. 8, had four receptions for 56 yards, including a fourth quarter five-yard TD grab... Finished with six receptions for 79 yards (13.2 avg.) in home opener vs. Chicago, Sept. 18...Had first career 100yard game, when he finished with four grabs for a teambest 100 yards (25.0 avg.) with a TD vs. Houston, Sept. 25. Fourth quarter 27-yard scoring grab ignited a 23-point fourth quarter...Set career-highs in catches (has equaled four additional times), yardage (since broken) and receiving long at Jacksonville, Oct. 2, when he grabbed ten balls for 132 yards (13.2 avg.), including a 59-yard grab, with one TD...Became first Saints TE to have three straight 100yard games when he led New Orleans in receiving and yardage with eight grabs for 129 yards at Carolina, Oct. 9... Became the first Saint and only the second TE since the 1970 AFL-NFL merger to have four straight games of 100 yards receiving when he had seven grabs for a game-high 124 yards at Tampa Bay, Oct. 16. This capped a four-game period where Graham had 29 receptions for 485 yards with two TDs...Caught two TDs as part of six receptions for 54 yards vs. Indianapolis, Oct. 23, his second career multiple-TD game...Finished with seven receptions for 82 yards, including a second quarter 21-yard scoring grab at Atlanta, Nov. 13...Had second two-TD performance of the season and third of his career to date as he tied for the team lead with eight catches for 84 yards vs. N.Y. Giants, Nov. 28... Caught eight passes for 89 yards on Sunday night vs. Detroit, Dec. 4, to become the first Saints tight end to surpass 1,000 yards receiving...Shook off an early fumble to record seven receptions for 70 yards with a second quarter oneyard TD at Minnesota, Dec. 18...Had four receptions for 42 yards, including a second guarter nine-yard TD near the

end of the first half to give New Orleans a 21-10 halftime lead vs. Atlanta, Dec. 26. It was the tenth TD grab of the season for Graham, giving him the club record for a tight end...Vs. Carolina, 1/1/12, Graham had eight receptions for 97 yards and a TD. For a brief moment, Graham held the NFL record for receiving yards in a season by a TE (1,310) before New England's Rob Gronkowski caught a 23-yard pass in the final two minutes at Buffalo to up his season total to 1,327...In NFL postseason debut in the NFC Wild Card Playoff vs. Detroit, third quarter three-yard TD grab opened up a 24-14 lead. Tied for team lead in receiving with seven catches for 55 yards. Reception total was the highest by a Saints TE in a postseason contest...In the NFC Divisional playoff at San Francisco, Graham finished with five receptions for 103 yards with two TDs, the latter two being franchise playoff records for a TE. Graham's 66yard fourth quarter scoring reception, the longest for a Saints TE in a postseason contest, had given New Orleans a lead with under two minutes left...In the Pro Bowl, finished with five receptions for 74 yards, including a second quarter two-yard TD pass from Drew Brees. 2010 - Appeared in 15 games with five starts and had 31 receptions for 356 yards with five TDs...Added a three-yard rush and a special teams tackle...Reception and yardage total third all-time among Saints rookie tight ends and receiving TD total second...Caught four of his TDs in a three-week span from weeks 15-17...Recorded one special teams stop and made an athletic play to save a ball on a punt from going out of bounds that was recovered by LS Jason Kyle to set up a TD vs. Atlanta, Sept. 26...Converted a third down with a three-yard rush vs. Carolina, Oct. 3...Made first career start in two-TE set at Arizona, Oct. 10...Made first career catch, an 11-yard grab at Tampa Bay, Oct. 17...Caught four passes for 38 yards and recovered a fumble on a Saints punt return and advanced ball 20 yards vs. Cleveland, Oct. 24...Started and had three receptions for 49 yards, including his first career TD, a 19-yard grab, at Carolina, Nov. 7 field goal...Filled in for an injured Jeremy Shockey and had five receptions for 72 yards vs. Seattle, Nov. 21...Caught three passes for 72 yards, including a career-long 52-yard grab to set up a field goal before halftime at Cincinnati, Dec. 5...Had five receptions for 29 yards, including 18-yard and one-yard TD grabs in first multiple-score game at Baltimore, Dec. 19...Started in three-TE set and had game-winning six-yard TD with 3:24 left on Monday night at Atlanta, Dec. 27...Started and had two receptions for 15 yards, including a four-yard TD in regular season finale vs. Tampa Bay, 1/2/11, before departing with a season-ending ankle injury.

PLAYER BIOS NOT IN MEDIA GUIDE

CONTINUED FROM PREVIOUS PAGE-JIMMY GRAHAM

COLLEGE – Appeared in 13 games with one start in a multiple-TD set in only season of college football for Miami and made 17 receptions for 213 yards (12.5 avg.) with five TDs...Appeared in 120 games with 39 starts for basketball team as a four-year letterwinner and averaged 4.2 points per game and 4.2 rebounds per game, while his 104 blocked shots ranked eighth in school history when he finished his career...Two-time Academic All-ACC...Earned business degree with a double major in marketing and management.

PERSONAL – Attended Charis Preparatory (Goldsboro, N.C.) Academy, where he played basketball, football, baseball and tennis...On the hardwood, earned All-American honorable mention from Street & Smith Magazine, in addition to garnering All-State and conference and team Most Valuable Player honors...As a senior, averaged 20.7 points, 13.8 rebounds and 4.6 blocks per game...During his junior season, grabbed 15.1 rebounds and scored an average of 18.2 points per game...Earned his pilot's license in 2012; has earned several ratings and flies aerobatics, seaplanes and helicopters...The only two NFL games Graham had ever attended prior to being drafted by the Saints was a 2008 New Orleans-Oakland contest at the Superdome and Super Bowl XLIV...A former foster child, has provided both financial and in-person support to Boys Town Louisiana...Supported Second Harvest Food Bank of Greater New Orleans and the Toys for Tots program.

34 TONY JONES JR. RB

HEIGHT: 5-11 WEIGHT: 224

COLLEGE: NOTRE DAME

NFL EXPERIENCE: 2
JOINED SAINTS: FA-23

BORN: 11/24/97

NFL CAREER – After spending the majority of his rookie season on the Saints practice squad, Jones secured a spot on the team's 53-man roster in 2021 when he appeared in 11 games with four starts and carried 54 times for 142 yards and added five receptions for 29 yards. After splitting the 2022 season between New Orleans and Seattle, Jones returned to the Saints at the start of the 2023 season to contribute to the team's tailback rotation.

CAREER TRANSACTIONS - Signed to New Orleans Saints active roster, 9/20/23; Elevated to active roster by Saints (standard), 9/18/23; Elevated to active roster by Saints (standard), 9/9/23; Signed to Saints practice squad, 8/31/23; Released by Denver, 8/29/23; Signed by Denver to a one-year contract (UFA-Sea.); Elevated to active roster by Seattle (standard), 1/13/23; Signed to Seattle practice squad, 12/27/21; Waived by Seattle, 12/21/22; Awarded to Seattle off waivers, 10/10/22; Waived by New Orleans, 10/8/22; Activated by Saints from Injured Reserve, 11/20/21; Placed by the Saints on Injured Reserve, 10/6/21; Signed by Saints to a reserve/future contract, 1/18/21; Elevated to active roster by the Saints (COVID-19), 1/2/21; Agreed to terms with the Saints on a practice squad contract, 9/6/20; Waived by the Saints, 9/5/20; Agreed to terms with the New Orleans Saints as an undrafted free agent, 4/27/20.

48

2022 – Appeared in six games for New Orleans and Seattle and carried ten times for 24 yards and caught five passes for a career-high 30 yards...In Seattle's 27-23 win at Los Angeles Rams, Dec. 4, carried seven times for 14 yards and caught two passes for 18 yards. 2021 – Appeared in 11 games with four starts for New Orleans and carried 54 times for 142 yards and caught five passes for 29 yards... In season-opening win over Green Bay in Jacksonville, Sept. 12, carried 11 times for 50 yards (4.5 avg.) and caught a pass for a three-yard gain. Missed Week 5-11 contests on injured reserve with ankle injury and inactive for Week 13 contest vs. Dallas. 2020 – After spending first 16 weeks on the practice squad, made NFL debut in Week 17 starting at Carolina, 1/3/21, rushing for 13 yards on three attempts.

COLLEGE – Four-year letterman for Notre Dame, who played three years...In 2019, started 12 games, rushing for 857 yards and six TDs as he became the tenth player in school single-season history with five or more 100-yard rushing games...Rumbled for an 84-yard TD in the Camping World Bowl win over lowa State, the longest rush in Notre Dame's bowl history and the bowl's history...In 2018 as a redshirt junior, played in all 13 games, totaling 392 rushing yards and three TDs...In 2017 as redshirt freshman, played in 12 games, gaining 232 yards on 44 carries with three TDs...Graduated with a degree in film, television and theatre.

CONTINUED ON NEXT PAGE

PLAYER BIOS NOT IN MEDIA GUIDE

CONTINUED FROM PREVIOUS PAGE-TONY JONES JR. 115 yards with one touchdown and one interception. 2022

PERSONAL – St. Petersburg, Fl. native was a dynamic running back for Florida powerhouse IMG (Bradenton, Fl.) Academy, where he in 2015 was a teammate of Saints G/C Cesar Ruiz...Rushed for 514 yards and 11 TDs on 78 carries (6.6 yards per carry, including three 100-yard rushing games and a season-long run of 59 yards as a senior, also catching six passes for 149 yards (24.8 yards per reception) and one TD...Also an outstanding baseball player for IMG...Batted .491 (26 of 53) with two doubles, a triple, one home run, nine runs batted in, 11 stolen bases and 16 runs scored in 18 games as a junior...Participated in the 2022 Saints Hall of Fame Golf Tournament.

JAKE LUTON QB 16

HEIGHT: 6-0 WEIGHT: 206 **COLLEGE: WASHINGTON STATE**

JOINED SAINTS: FA-23 NFL EXPERIENCE: 2

BORN: 4/11/96

NFL CAREER - Originally selected in the sixth round of the 2020 NFL draft out of Washington State by the Jacksonville Jaguars, Luton started three games as a rookie and completed 60-of-110 passes for 624 yards with two touchdowns and carried for a 13-yard touchdown. After spending two games on the active roster of the Saints and the remainder on the practice squad in 2022, Luton returned to the Saints in Week Four of the 2023 campaign after spending the preseason with Carolina and one week of the regular season on the Panthers active roster.

CAREER TRANSACTIONS – Signed to Saints active roster off of Panthers practice squad, 9/26/23; Elevated by Panthers to active roster (standard), 9/23/23; Signed to Panthers practice squad, 9/20/23; Waived by Carolina, 8/26/23; Signed by Carolina Panthers, 7/29/23; Waived by New Orleans Saints, 5/2/23; Signed by Saints to reserve/ future contract, 1/9/23; Re-signed to Saints practice squad, HEIGHT: 6-4 WEIGHT: 277 11/9/22; Practice squad contract terminated by Saints, 11/1/22; Re-signed to Saints practice squad, 10/18/22; Waived by Saints, 10/15/22; Signed to Saints active roster, 10/1/22; Signed to New Orleans practice squad, 9/6/22; Waived by Jacksonville, 8/26/22; Re-signed by Jacksonville, 8/23/22; Waived by Jacksonville, 8/15/22; Signed by Jacksonville to reserve/future contract, 2/11/22; Signed to Miami practice squad, 11/17/21; Practice squad contract terminated by Seattle Seahawks, 11/16/21; Elevated by Seattle to active roster, 10/25/21; Elevated by Seahawks to as a rookie free agent in 2019, out of Tennessee. Nashville active roster, 10/16/21; Signed to Seahawks practice native played in 29 games with eight starts for Jets (2019squad, 9/30/21; Waived by Seattle, 9/28/21; Signed by 21) and has career totals of 68 tackles (44 solo), 2.5 sacks, Seahawks. 9/2/21: Waived by Jacksonville Jaguars. 8/31/21; Reinstated by Jacksonville, 7/29/21; Placed by Jaguars on Reserve/COVID-19, 7/22/21; Signed by Jaguars to a four-year contract, 7/20/20; Selected by Jaguars in the sixth round (189rd overall) of the 2020 NFL Draft.

2023 - Spent Week Three on Panthers practice squad, elevated to active roster for contest at Seattle, Sept. 24. In ished with 15 tackles, one sack and two stops for loss in the preseason for Carolina, completed 8-of-19 passes for 2021. CONTINUED ON NEXT PAGE

Spent two weeks on Saints active roster and remainder of regular season on practice squad. In the preseason for Jacksonville, completed 22-of-38 passes for 186 yards. **2021 –** After competing in the preseason with Jacksonville, spent four games on Seattle active roster, in addition to practice squad stint and spent final seven weeks on Dolphins practice squad. 2020 - Started three games in rookie campaign for Jaguars, completing 60 of 110 passes for 624 yards and two TDs...Nov. 18 vs. Houston, completed 26 of 48 passes for 304 yards and two total TDs (one rush, one pass). 304-yard performance marked the most passing yards by a rookie QB in their debut in franchise history. His 13-yard rushing TD brought the Jaguars within two points in the final minutes, joining Jonathan Quinn (1998) and Byron Leftwich (2003) as the only rookie signal-callers in franchise history to throw and rush for a TD in the same game.

49

COLLEGE – Completed Oregon State career by playing in 23 games for the Beavers, including 21 starts, after spending seasons at Ventura Community College (2016) and Idaho (2014-2015)...Concluded college career ranked fifth at Oregon State with 42 career TD passes and seventh with 5,227 passing yards...In sixth year of eligibility (2019), completed 222-of-358 (62%) of his attempts, throwing for 28 touchdowns to just three interceptions. Became just the third quarterback in OSU history to throw for more than 20 touchdowns and nine or less interceptions...Graduated with a degree in innovation management.

PERSONAL – Attended Marysville-Pitchuck (Marysville, Wash.) HS and led the Tomahawks to the Wesco 3A League Championship as senior...Three-year starter at QB and also earned three letters at pitcher in baseball... Younger brother, Jordan, pitched at Towson from 2022-23.

91 KYLE PHILLIPS DE

COLLEGE: TENNESSEE

JOINED SAINTS: FA-23

NFL EXPERIENCE: 4

BORN: 10/20/95

NFL CAREER – Phillips was originally signed by the Jets 23 stops for loss and a pass defense. In 2019, snared a roster spot and played in 15 games with four starts. He recorded 42 tackles, including a team-leading 18 for loss (coaches stats) to go with 1.5 sacks. In 2021, Returned to action from a season-ending ankle injury in 2020 and fin-

CONTINUED FROM PREVIOUS PAGE-TONY JONES JR.

CAREER TRANSACTIONS – Signed by Saints, 7/31/23; Activated by the Jets off Reserve/Non-Football Injury (COVID-19), 1/6/22; Placed by the Jets on Reserve/Non-Football Injury (COVID-19), 1/2/22; Activated off PUP, 11/17/21; Placed by the Jets on PUP, 8/31/21; Placed by the Jets on Injured Reserve (ankle), 10/28/20; Signed by New York Jets as undrafted free agent, 5/10/19.

2021 – Appeared in seven games for Jets with one start, recording 15 tackles with a stop for loss and a sack...

Dropped Taysom Hill for a nine-yard loss vs. New Orleans, Dec. 12, to go with three tackles (two solo). 2020 – Appeared in seven games for Jets, recording 11 tackles with three stops for loss. Week Seven ankle injury sidelined Phillips for rest of season. 2019 – Appeared in 15 games for the Jets with four starts, recording 42 tackles (31 solo), 1.5 sacks and a pass defense. Became one of two undrafted rookies to start at least four games for Jets. Had teamleading 18 tackles for loss.

COLLEGE - In his four years at Tennessee, Phillips appeared in 41 games with 21 starts on the defensive line and recorded 114 total tackles, including 16 for loss, 8.0 sacks, nine passes defensed, one interception returned for a touchdown and one forced and recovered fumble during that time...As senior (2018), posted career-best 56 tackles and finished second on team in sacks (five) and tackles for loss (eight) after appearing in all 12 games and added four passes defensed, a forced fumble, a recovered fumble and a blocked kick...Three-time Academic All-SEC selection was named a semifinalist for the second annual Jason Witten Collegiate Man of the Year Award following his senior year, presented to a Division I football player that demonstrates leadership, sportsmanship and integrity on and off the field. Additionally, Phillips took part in a 13-day study abroad trip to Vietnam after he was inducted into the 2016-17 VOLeaders Academy Class...Graduated with a degree in Communication Studies.

PERSONAL – Attended Hillsboro (Nashville, Tenn.) HS, where as a senior he recorded 58 tackles (22.5 for loss) with 13 sacks and was named All-Midstate as well as one of *The Tennessean...*Four-star recruit and played in the 2015 All-American Bowl...Mother, Theresa, served as athletic director of Tennessee State from 2002-19, previously serving as their women's basketball coach from 1989-2000 after a playing career at Vanderbilt...In his time with Jets, Was selected by the Jets equipment staff as the 2019 Bill Hampton Award winner, which is given annually to a Jets rookie who displays the most friendly, courteous, and neat behavior in the locker room.

NEW ORLEANS SAINTS AL	.PHABE	TICAL	ROST	ER (as of	10/3/23	3)	
No. Name	Pos.	Ht.	Wt.	Born	Ехр.	College	H.S. Hometown
29 Adebo, Paulson	СВ	6-1	192	7/3/99	3	Stanford	Mansfield, Texas
0 Amadi, Ugo	S	5-9	201	5/16/97	5	Oregon	Nashville, Tenn.
53 Baun, Zack 5 Bowden Jr., Lynn	LB WR	6-3 6-1	225 204	12/30/96 10/14/97	4 3	Wisconsin Kentucky	Brown Deer, Wis. Warren, Ohio
90 Bresee, Bryan	DT	6-5	305	10/6/01	R	Clemson	Damascus, Md.
4 Carr, Derek	QB	6-3	215	3/28/91	10	Fresno State	Bakersfield, Calif.
56 Davis, Demario	LB	6-2	248	1/11/89	12	Arkansas State	Brandon, Miss.
55 Foskey, Isaiah	DE	6-5	265	10/30/00	R	Notre Dame	Concord, Calif.
73 Garcia, Max 80 Graham, Jimmy	G TE	6-4 6-7	309 265	11/9/91 10/24/86	9 13	Florida Miami (Fla.)	Norcross, Ga. Goldsboro, N.C.
96 Granderson, Carl	DE	6-5	261	12/18/96	5	Wyoming	Sacramento, Calif.
48 Gray, J.T.	DB	6-0	202	1/18/96	6	Mississippi State	Clarksdale, Miss.
19 Grupe, Blake	K	5-7	156	11/5/98	R	Notre Dame	Sedalia, Mo.
39 Hedley, Lou	P	6-4 6-2	220	6/27/93	R 7	Miami (Fla.) Brigham Young	Mandurah, Au.
7 Hill, Taysom 31 Howden, Jordan	QB DB	6-0	221 209	8/23/90 5/14/00	r R	Minnesota	Pocatello, Idaho San Diego, Calif.
74 Hurst, James	OL	6-5	310	12/17/91	10	North Carolina	Plainfield, Ind.
52 Jackson, D'Marco	LB	6-1	233	7/20/98	2	Appalachian State	Spartanburg, S.C.
28 Johnson Jr., Lonnie	CB	6-2	213	11/4/95	5	Kentucky	Gary, Ind.
83 Johnson, Juwan	TE	6-4	231	9/13/96	4	Oregon Natra Dama	Glassboro, N.J.
34 Jones Jr., Tony 94 Jordan, Cameron	RB DE	5-11 6-4	224 287	11/24/97 7/10/89	3 13	Notre Dame California	Bradenton, Fla. Chandler, Ariz.
41 Kamara, Alvin	RB	5-10	215	7/10/05	7	Tennessee	Atlanta, Ga.
18 Kirkwood, Keith	WR	6-3	210	12/26/94	4	Temple	Neptune Township, N.J.
92 Kpassagnon, Tanoh	DE	6-7	289	6/14/94	7	Villanova	Ambler, Pa.
23 Lattimore, Marshon	CB	6-0	192	5/20/96	7	Ohio State	Cleveland, Ohio
16 Luton, Jake 32 Mathieu, Tyrann	QB S	6-6 5-9	224 190	4/11/96 5/13/92	2 11	Oregon State LSU	Marysville, Wash. New Orleans, La.
78 McCoy, Erik	C/G	6-4	303	8/27/97	5	Texas A&M	Lufkin, Texas
25 Miller, Kendre	RB	6-0	220	6/11/02	R	TCU	Mount Enterprise, Texas
87 Moreau, Foster	TE	6-4	250	5/6/97	5	LSU	New Orleans, La.
12 Olave, Chris	WR	6-0	187	6/27/00	2	Ohio State	San Marcos, Calif.
75 Peat, Andrus 70 Penning, Trevor	G/T T	6-7 6-7	316 325	11/4/93 5/15/99	9 2	Stanford Northern Iowa	Tempe, Ariz Mason City, Iowa
17 Perry, A.T.	WR	6-5	205	10/26/99	R	Wake Forest	Lake Worth, Fla.
91 Phillips, Kyle	DE	6-4	277	5/5/97	4	Tennessee	Nashville, Tenn.
46 Prentice, Adam	FB	6-0	245	1/16/97	3	South Carolina	Clovis, Calif.
71 Ramczyk, Ryan	T	6-6	314	4/22/94	7	Wisconsin	Stevens Point, Wis.
97 Roach, Malcolm	DL C/G	6-3	290	6/9/98	4 4	Texas	Baton Rouge, La.
51 Ruiz, Cesar 64 Saldiveri, Nick	OL	6-4 6-6	316 316	6/14/99 8/14/00	4 R	Michigan Old Dominion	Camden, N.J. Monroe. N.C.
99 Saunders, Khalen	DT	6-0	324	8/9/96	5	Western Illinois	St. Louis, Mo.
45 Sewell, Nephi	LB	6-0	228	12/19/98	1	Utah	St. George, Utah
22 Shaheed, Rashid	WR/RS		180	8/31/98	2	Weber State	San Diego, Calif.
93 Shepherd, Nathan 42 Summers, Ty	DT LB	6-4 6-1	315 241	10/9/93 12/31/95	6 5	Fort Hays State TCU	Ajax, Ontario, Canada San Antonio, Texas
1 Taylor, Alontae	CB	6-1	199	12/3//98	2	Tennessee	Manchester, Tenn.
13 Thomas, Michael	WR	6-3	212	3/3/93	8	Ohio State	Woodland Hills, Calif.
20 Werner, Pete	LB	6-3	242	6/5/98	3	Ohio State	Indianapolis, Ind.
2 Winston, Jameis	QB	6-4	231	1/6/94	9	Florida State	Hueytown, Ala.
49 Wood, Zach 27 Yiadom, Isaac	LS CB	6-3 6-1	255 188	1/10/93 2/20/96	7 6	Southern Methodist Boston College	Rowlett, Texas Worcester, Mass.
67 Young, Landon	T	6-7	321	8/21/97	3	Kentucky	Lexington, Ky.
Players on Active Roster: (53)						•	,
Practice Squad: (15)	0		005	40/05/00	-	Mindon Otata	Only making Minn
24 Abram, Johnathan 11 Dantzler, Cameron	S DB	6-0 6-2	205 188	10/25/96 9/3/98	5 4	Mississippi State Mississippi State	Columbia, Miss. Hammond, La.
88 Davis, Shaq	WR	6-5	215	2/8/00	R	South Carolina State	Summerville, S.C.
68 Evans II, Mark	OL	6-4	295	10/11/99	R	Arkansas Pine Bluff	Houston, Texas
95 Heflin, Jack	DT	6-3	304	3/8/98	2	lowa	Prophetstown, III.
30 Hicks, Faion	DB	5-10	192	10/2/98	1	Wisconsin	Pembroke Pines, Fla.
89 Hudson, Tommy 86 Jacobson, Michael	TE TE	6-5 6-7	255 244	2/22/97 4/4/97	2 1	Arizona State Iowa State	San Jose, Calif. Waukee, Iowa
36 Johnson, Anthony	DB	6-2	205	6/12/99	R	Virginia	Hollywood, Fla.
62 Kraemer, Tommy	G	6-6	316	4/16/98	3	Notre Dame	Cincinnati, Ohio
57 Lalos, Niko	DE	6-5	269	6/25/97	2	Dartmouth	Akron, Ohio
37 Mims, Jordan 58 Orji, Anfernee	RB LB	6-0 6-2	205 230	6/16/99 10/6/00	R R	Fresno State Vanderbilt	Atherton, Calif. Rockwall, Texas
54 Smith, Jaylon	LB	6-2	240	6/14/95	7	Notre Dame	Fort Wayne, Ind.
26 Sorensen, Daniel	S	6-2	208	3/5/90	10	Brigham Young	Colton, Calif.
Reserve/Injured: (6)							
26 Benjamin, Eno	RB	5-9	207	4/13/99	3	Arizona State	Wylie, Texas
43 Connelly, Ryan	LB	6-2	234	10/3/95	4	Wisconsin	Eden Prairie, Minn.
50 Dowell, Andrew	LB	6-1	225	11/16/96	4	Michigan State	Lakewood, Ohio
98 Turner, Payton 59 Turner, Trai	DE G	6-6 6-3	270 320	1/7/99 6/14/93	3 9	Houston LSU	Houston, Texas New Orleans, La.
21 Williams, Jamaal	RB	6-0	224	4/3/95	9 7	Brigham Young	Fontana, Calif.
		*				5	•
Reserve/Suspended: (2) 3 Haener, Jake	QB	6-1	200	3/10/99	R	Fresno State	Danville, Calif.
6 Maye, Marcus	QB S	6-0	200	3/10/99	7	Florida	Melbourne, Fla.
· · · · · · · · · · · · · · · · · · ·							,

HEAD COACH: DENNIS ALLEN. Assistants: Clancy Barone(Tight Ends), Bob Bicknell (Senior Offensive Assistant), Kodi Burns (Wide Receivers), Kevin Carberry (Assistant Offensive Line), Pete Carmichael (Offensive Coordinator), Ronald Curry (Passing Game Coordinator)/Quarterbacks), Jahri Evans (Offensive Assistant), Phil Galiano (Assistant Special Teams), Matt Giordano (Defensive Assistant), Peter Giunta (Senior Defensive Assistant), Todd Grantham (Defensive Line), Adam Gristick (Defensive Assistant), Michael Hodges (Linebackers), Doug Marrone (Offensive Line), Mike Martinez (Assistant to the Head Coach), Kevin Petry (Offensive Assistant), Darren Rizzi (Assistant Head Coach/Special Teams Coordinator), Marcus Robertson (Secondary), Joel Thomas (Running Backs), Jordan Traylor (Offensive Assistant), D.J. Williams (Offensive Assistant), Joe Woods (Defensive Coordinator), Brian Young (Pass Rush Specialist).

NEW ORLEANS SAINTS N	UMERI <u>C</u>	AL R	OSTE	R (as	of 1	0/3/23)						
No. Name	Pos.	Ht.	Wt.			. College	H.S. Hometown	How Acquired	GP	GS	DNP	IA
0 Ugo Amadi	S	5-9	201	26	5	Oregon	Nashville, Tenn.	FA-23	4	0	0	0
1 Alontae Taylor	СВ	6-1	199	24	2	Tennessee	Manchester, Tenn.	D2-22	4	2	0	0
2 Jameis Winston 4 Derek Carr	QB QB	6-4 6-3	231 215	29 32	9 10	Florida State Fresno State	Hueytown, Ala. Bakersfield, Calif.	UFA-20 (TB) FA-23	2 4	0 4	2	0
5 Lynn Bowden Jr.	WR	6-3 6-1	204	32 25	3	Kentucky	Warren, Ohio	FA-23 FA-23	2	0	0	1
7 Taysom Hill	QB	6-2	221	33	7	Brigham Young	Pocatello, Idaho	WAI-17 (GB)	4	2	0	0
12 Chris Olave	WR	6-0	187	23	2	Ohio State	San Marcos, Calif.	D1a-22 ` ′	4	2	0	0
13 Michael Thomas	WR	6-3	212	30	8	Ohio State	Woodland Hills, Calif.	D2a-16	4	2	0	0
16 Jake Luton	QB	6-6	224	27	2	Oregon State	Marysville, Wash.	FA-23	0	0	0	1
17 A.T. Perry 18 Keith Kirkwood	WR WR	6-6 6-3	205 210	23 28	R 4	Wake Forest Temple	Lake Worth, Fla. Neptune Township, N.J.	D6-23 FA-22	0 4	0 2	0	4
19 Blake Grupe	K	5-7	156	24	R	Notre Dame	Sedalia, Mo.	FA-23	4	0	0	0
20 Pete Werner	LB	6-3	242	25	3	Ohio State	Indianapolis, Ind.	D2-21	4	4	0	0
22 Rashid Shaheed	WR/RS	6-0	180	25	2	Weber State	San Diego, Calif.	FA-22	4	2	0	0
23 Marshon Lattimore	СВ	6-0	192	27	7	Ohio State	Cleveland, Ohio	D1a-17	4	4	0	0
25 Kendre Miller 27 Isaac Yiadom	RB CB	6-0 6-1	220 188	21 27	R 6	TCU Boston College	Mount Enterprise, Texas Worcester, Mass.	D3-23 FA-22	2 4	0 1	0	2
28 Lonnie Johnson Jr.	CB	6-2	213	27	5	Kentucky	Gary, Ind.	UFA-23 (TEN)	4	0	0	0
29 Paulson Adebo	CB	6-1	192	24	3	Stanford	Mansfield, Texas	D3-21	2	2	0	2
31 Jordan Howden	DB	6-0	209	23	R	Minnesota	San Diego, Calif.	D5-23	3	1	0	1
32 Tyrann Mathieu	S	5-9	190	31	11	LSU	New Orleans, La.	UFA-22 (KC)	4	4	0	0
34 Tony Jones Jr.	RB	5-11	224	25	3	Notre Dame	Bradenton, Fla.	FA-23	4	1	0	0
39 Lou Hedley 41 Alvin Kamara	P RB	6-4 5-10	220 215	30 28	R 7	Miami (Fla.) Tennessee	Mandurah, Au. Atlanta, Ga.	FA-23 D3a-17	4 1	0 1	0	0
42 Ty Summers	LB	6-1	241	27	5	TCU	San Antonio, Texas	FA-22	3	0	0	0
45 Nephi Sewell	LB	6-0	228	24	1	Utah	St. George, Utah	FA-22	4	0	0	0
46 Adam Prentice	FB	6-0	245	26	3	South Carolina	Clovis, Calif.	WAI-21 (DEN)	4	1	0	0
48 J.T. Gray	DB	6-0	202	27	6	Mississippi State	Clarksdale, Miss.	FA-18	3	0	0	1
49 Zach Wood 51 Cesar Ruiz	LS C/G	6-3 6-4	255 316	30 24	7 4	Southern Methodist Michigan	Rowlett, Texas Camden, N.J.	FA-17 D1-20	4	0 3	0	0
51 Cesar Ruiz 52 D'Marco Jackson	LB	6-4 6'1	233	24 25	2	Appalachian State	Spartanburg, S.C.	D5-22	4	0	0	0
53 Zack Baun	LB	6-3	225	26	4	Wisconsin	Brown Deer, Wis.	D3a-20	4	3	0	0
55 Isaiah Foskey	DE	6-5	265	22	R	Notre Dame	Concord, Calif.	D2-23	3	0	0	1
56 Demario Davis	LB	6-2	248	34	12	Arkansas State	Brandon, Miss.	UFA-18 (NYJ)	4	4	0	0
64 Nick Saldiveri	OL -	6-6	316	23	R	Old Dominion	Monroe. N.C.	D4a-23	1	0	0	3
67 Landon Young 70 Trevor Penning	T T	6-7 6-7	321 325	26 24	3 2	Kentucky Northern Iowa	Lexington, Ky. Mason City, Iowa	D6-21 D1b-22	4 4	0 4	0	0
71 Ryan Ramczyk	T.	6-6	314	29	7	Wisconsin	Stevens Point, Wis.	D1b-17	4	4	0	0
73 Max Garcia	G	6-4	309	31	9	Florida	Norcross, Ga.	FA-23	4	0	0	0
74 James Hurst	OL	6-5	310	31	10	North Carolina	Plainfield, Ind.	FA-20	4	4	0	0
75 Andrus Peat	G/T	6-7	316	29	9	Stanford	Tempe, Ariz.	D1a-15	4	1	0	0
78 Erik McCoy	C/G	6-4	303	26	5	Texas A&M	Lufkin, Texas	D2-19	4	4	0	0
80 Jimmy Graham 83 Juwan Johnson	TE TE	6-7 6-4	265	36 27	13 4	Miami (Fla.)	Goldsboro, N.C.	FA-23 FA-20	4 3	0 3	0	0
87 Foster Moreau	TE	6-4 6-4	231 250	26	5	Oregon LSU	Glassboro, N.J. New Orleans. La.	FA-23	2	2	0	2
90 Bryan Bresee	DT	6-5	305	22	R	Clemson	Damascus, Md.	D1-23	4	1	0	0
91 Kyle Phillips	DE	6-4	277	26	4	Tennessee	Nashville, Tenn.	FA-23	0	0	0	3
92 Tanoh Kpassagnon	DE	6-7	289	29	7	Villanova	Ambler, Pa.	UFA-21 (KC)	4	0	0	0
93 Nathan Shepherd	DT DE	6-4 6-4	315 287	30 34	6	Fort Hays State	Ajax, Ontario, Canada	UFA-23 (NYJ)	4 4	4 4	0	0
94 Cameron Jordan 96 Carl Granderson	DE	6-4 6-5	261	26	13 5	California Wyoming	Chandler, Ariz. Sacramento, Calif.	D1a-11 FA-19	4	4	0	0
97 Malcolm Roach	DL	6-3	290	25	4	Texas	Baton Rouge, La.	FA-20	4	0	0	0
99 Khalen Saunders	DT	6-0	324	27	5	Western Illinois	St. Louis, Mo.	UFA-23 (KC)	4	4	0	0
Players on Active Roster: (53)												
Practice Squad: (15)	DD	6.0	400	05		Mississin-: Ct-t	Hammar J. L.	FA 00	•	•	^	^
11 Cameron Dantzler 24 Johnathan Abram	DB S	6-2 6-0	188 205	25 26	4 5	Mississippi State Mississippi State	Hammond, La. Columbia. Miss.	FA-23 UFA-23 (SEA)	2	0 1	0	0
24 Johnsthan Abram 26 Daniel Sorensen	S	6-2	208	33	10	Brigham Young	Colton, Calif.	FA-23 (SEA)	0	0	0	0
30 Faion Hicks	DB	5-10	192	25	1	Wisconsin	Pembroke Pines, Fla.	FA-23	0	0	0	0
36 Anthony Johnson	DB	6-2	205	24	R	Virginia	Hollywood, Fla.	FA-23	0	0	0	0
37 Jordan Mims	RB	6-0	205	24	R	Fresno State	Atherton, Calif.	FA-23	0	0	0	0
54 Jaylon Smith 57 Niko Lalos	LB DE	6-2 6-5	240 269	28 26	7 2	Notre Dame Dartmouth	Fort Wayne, Ind. Akron, Ohio	FA-23 FA-23	0	0	0	0
58 Anfernee Orji	LB	6-2	230	23	R	Vanderbilt	Rockwall, Texas	FA-23	0	0	0	0
62 Tommy Kraemer	G	6-6	316	25	3	Notre Dame	Cincinnati, Ohio	FA-23	0	0	0	0
68 Mark Evans II	OL	6-4	295	23	R	Arkansas Pine Bluff	Houston, Texas	FA-23	0	0	0	0
86 Michael Jacobson	TE	6-7	244	26	1	Iowa State	Waukee, Iowa	FA-23	0	0	0	0
88 Shaq Davis 89 Tommy Hudson	WR TE	6-5 6-5	215 255	23 26	R 2	South Carolina State Arizona State	Summerville, S.C. San Jose, Calif.	FA-23 FA-23	0	0	0	0
95 Jack Heflin	DT	6-3	304	25	2	lowa	Prophetstown, III.	FA-23	0	0	0	0
Reserve/Injured: (6)	D.D.	6.0	004	00	-	Duigh and Verre	Fantana O-115	LIEA CO (DET)	•	•	^	^
21 Jamaal Williams 26 Eno Benjamin	RB RB	6-0 5-9	224 207	28 24	7 3	Brigham Young Arizona State	Fontana, Calif. Wylie, Texas	UFA-23 (DET) WAI-22 (HOU)	2	2	0	0
43 Ryan Connelly	LB KB	5-9 6-2	207	28	4	Arizona State Wisconsin	Wylle, Texas Eden Prairie, Minn.	WAI-22 (HOU) FA-23	1	0	0	0
50 Andrew Dowell	LB	6-1	225	26	4	Michigan State	Lakewood, Ohio	FA-23 FA-19	0	0	0	0
59 Trai Turner	G	6-3	320	30	9	LSU	New Orleans, La.	FA-23	0	0	0	0
98 Payton Turner	DE	6-6	270	24	3	Houston	Houston, Texas	D1-21	1	0	0	0
Reserve/Suspended: (2) 3 Jake Haener	QB	6-1	200	24	R	Fresno State	Danville, Calif.	D4b-23	0	0	0	0
6 Marcus Maye	S	6-0	207	30	7	Florida	Melbourne, Fla.	UFA-22 (NYJ)	2	2	0	0
-												

HEAD COACH: DENNIS ALLEN. Assistants: Clancy Barone(Tight Ends), Bob Bicknell (Senior Offensive Assistant), Kodi Burns (Wide Receivers), Kevin Carberry (Assistant Offensive Line), Pete Carmichael (Offensive Coordinator), Ronald Curry (Passing Game Coordinator/Quarterbacks), Jahri Evans (Offensive Assistant), Phil Galiano (Assistant Special Teams), Matt Giordano (Defensive Assistant), Peter Giunta (Senior Defensive Assistant), Todd Grantham (Defensive Line), Adam Gristick (Defensive Assistant), Michael Hodges (Linebackers), Doug Marrone (Offensive Line), Mike Martinez (Assistant to the Head Coach), Kevin Petry (Offensive Assistant), Darren Rizzi (Assistant Head Coach/Special Teams Coordinator), Marcus Robertson (Secondary), Joel Thomas (Running Backs), Jordan Traylor (Offensive Assistant), D.J. Williams (Offensive Assistant), Joe Woods (Defensive Coordinator), Brian Young (Pass Rush Specialist).

New Orleans Saints Unofficial Depth Chart (as of 10/3/23)

OFFENSE

WR	13 Michael Thomas	22 Rashid Shaheed	17 A.T. Perry	
LT	70 Trevor Penning	67 Landon Young		
LG	74 James Hurst	75 Andrus Peat	64 <u>Nick Saldiveri</u>	
С	78 Erik McCoy	73 Max Garcia		
RG	51 Cesar Ruiz	64 <u>Nick Saldiveri</u>		
RT	71 Ryan Ramczyk	67 Landon Young		
TE	83 Juwan Johnson	87 Foster Moreau	80 Jimmy Graham	
WR	12 Chris Olave	18 Keith Kirkwood	5 Lynn Bowden Jr.	
QB	4 Derek Carr	2 Jameis Winston	7 Taysom Hill	16 Jake Luton
RB	41 Alvin Kamara	34 Tony Jones Jr.	25 <u>Kendre Miller</u>	
FB	46 Adam Prentice			
DEFENSE				
RDE	96 Carl Granderson	55 <u>Isaiah Foskey</u>	91 Kyle Phillips	
DT	99 Khalen Saunders	97 Malcolm Roach		
DT	93 Nathan Shepherd	90 <u>Bryan Bresee</u>		
LDE	94 Cameron Jordan	92 Tanoh Kpassagnon		
WILL	20 Pete Werner	45 Nephi Sewell		
MLB	56 Demario Davis	52 D'Marco Jackson		
SAM	53 Zack Baun	42 Ty Summers		
LCB	29 Paulson Adebo	27 Isaac Yiadom		
SS	31 <u>Jordan Howden</u>	48 J.T. Gray		
FS	32 Tyrann Mathieu	28 Lonnie Johnson Jr.	0 Ugo Amadi	
RCB	23 Marshon Lattimore	1 Alontae Taylor		

SPECIAL TEAMS

P	39 Lou Hedley
K	19 <u>Blake Grupe</u>
KO	19 <u>Blake Grupe</u>
LS	49 Zach Wood
Н	39 Lou Hedley
PR	22 Rashid Shaheed
KR	22 Rashid Shaheed

NEW ORLEANS SAINTS / WEEK 4 / THROUGH SUNDAY, OCTOBER 1, 2023

Carr

Hill

TEAM

Winston

OPPONENTS

124

17

10 101 58.8 5.94

```
* RUSHING
WON 2, LOST 2
                                                                               No. Yds
                                                                                         Ava Lona TD
09/10 W 16-15
                 Tennessee
                                          70,024 Hill
                                                                               20
                                                                                   101
                                                                                          5.1
                                                                                               19
                                                                                                      0
09/18 W 20-17
                 at Carolina
                                          72,709 Williams
                                                                               27
                                                                                     74
                                                                                          2.7
                                                                                                11
09/24 L 17-18
                  at Green Bay
                                          78,043 Jones
                                                                                     70
                                                                               21
                                                                                                19
                                                                                          3.3
                                                                                          4.6
10/01 L 9-26
                   Tampa Bay
                                          70,003 Kamara
                                                                               11
                                                                                     51
                                                                                                13
                                                  Miller
10/08
                  at New England
                                                                              10
                                                                                     37
                                                                                          3.7
                                                                                               10
                                                                              3
10/15
                                                                                     11
                   at Houston
                                                  Shaheed
                                                                                          3.7
                                                                                                6
                                                                                                      \cap
                                                                                    5
1
10/19
                   Jacksonville
                                                  Prentice
                                                                                1
                                                                                           5.0
                                                                                                5
                                                                                                      0
                                                                                               7
                                                                               8
10/29
                  at Indianapolis
                                                 Carr
                                                                                          0.1
                                                                                                      0
                                                                            101
                                                                                          3.5 19
4.1 26
11/05
                  Chicago
                                                 TEAM
                                                                                    350
                                                                                                      2
                                                  OPPONENTS
11/12
                  at Minnesota
                                                                              100
                                                                                   413
                                                  * RECEIVING
11/26
                  at Atlanta
                                                                              No Yds
                                                                                          Avg Long
                                                                                                    TП
                                                                              23
12/03
                  Detroit
                                                 Olave
                                                                                   306
                                                                                         13.3 45
                                                                                                      0
12/10
                  Carolina
                                                  Thomas
                                                                               22
                                                                                   219
                                                                                         10.0
                                                                                                25
                                                                                                      0
                                                                              13
12/17
                  N.Y. Giants
                                                  Kamara
                                                                                     33
                                                                                          2.5
                                                                                               1.0
                                                                                                      \cap
12/21
                                                  Shaheed
                                                                              12
                                                                                   185
                                                                                         15.4
                                                                                               45
                  at L.A. Rams
                                                                                               27
10
12/31
                   at Tampa Bay
                                                                                7
                                                                                    61
                                                                                          8.7
                                                  J. Johnson
                                                                                                      0
01/07
                   Atlanta
                                                  Jones
                                                                                4
                                                                                     21
                                                                                          5.3
                                                                                                      \cap
                                   Opp.
                                                  Hill
                                                                                3
                                                                                     15
                                                                                          5.0
                                                                                                9
TOTAL FIRST DOWNS
                              69
                                          72
                                                                                2
                                                                                     2.0
                                                                                         10.0
                                                                                               14
                                                                                                      0
                                                  Moreau
  Rushing
  Rushing
Passing
Penalty
7 10
3rd Down: Made/Att 23/60 22/59 Prentice
3rd Down Pct. 38.3 37.3 TEAM
4th Down: Made/Att 2/3 2/4 OPPONEN
4th Down Pct. 66.7 50.0 * INTER
DSSESSION AVG. 29:26 30:34 Maye
VARDS 1141 1217 Adebo
285.3 304.3 L. Joh
Tattim
                              21
                                          20
                                                  Williams
                                                                                2
                                                                                      7
                                                                                          3.5
                                                                                                5
                                                                                                      0
                                                 Miller
                                                                                2
                                                                                          2.5
                                                                                                      0
                                                                                    8
5
                                                                                               8t
5
                                                 Graham
                                                                                1
                                                                                          8.0
                                                                                                      1
                                                                                          5.0
                                                  Prentice
                                                                                1
                                                                                                      0
                                                                            92 885
                                                                                         9.6 45
                                                                                                      2
                                                                              85 856
                                                 OPPONENTS
                                                                                         10.1 46
                                                                                                      5
                                                  * INTERCEPTIONS
                                                                             No. Yds
                                                                                         Avg Long TD
POSSESSION AVG.
                                                                                         5.0
                                                                                               5
                                                                                    5
                                                                                                      0
                                                                              1
TOTAL NET YARDS
                                                                               1
                                                                                     Ω
                                                                                         0.0
                                                                                                 Ω
                                                                                                      \cap
                          285.3
259
                                                                                                0
                                                  L. Johnson
                                                                               1
                                                                                     0
                                                                                         0.0
                                                                                                      0
 Total Plays
                                        253
                                                                                         0.0
                                                  Lattimore
                                                                               1
                                                                                     Ω
                                                                                                      0
                                                                                    0
                            4.4
                                        4.8 Yiadom
  Avg. Per Play
                                                                               1
                                                                                         0.0
                          350
                             350
87.5
NET YARDS RUSHING
                                         413
                                                  TEAM
                                                                               5
                                                                                     5
                                                                                         1.0
                                                                                                 5
                                                                                                      Ω
                                                                                              11
  Avg. Per Game
Total Rushes
                                        103.3
                                                  OPPONENTS
                                                                               3
                                                                                  25
                                                                                         8.3
                                                                                                      \cap
  Total Rushes 101 100 * PUNT:

ET YARDS PASSING 791 804 Hedley

Avg. Per Game 197.8 201.0 TEAM

Sacked/Yards Lost 15/94 9/52 OPPONEI

Gross Yards 885 856 * PUNT

Att./Completions 143/92 144/85 Shaheed
                                                                    No. Yds Avg Net TB In Lg B
                                                  * PUNTING
                                                  Hedley
                                                                       21 906 43.1 39.2 1 8 52 0
21 906 43.1 39.2 1 8 52 0
NET YARDS PASSING
                                                OPPONENTS
                                                                       16 689 43.1 34.1 0 7 63 0
  Gross Yards
Att./Completions
                                                  * PUNT RETURNS
                                                                           Ret FC Yds Avg Long TD 6 7 143 23.8 76t 1
                                                 Shaheed
                         64.3 59.0 TEAM
                                                                              6 7 143 23.8 76t 1
  Completion Pct.
                                                OPPONENTS
                              3
                                          5
                                                                             10 4 63 6.3 14 0
  Had Intercepted
                         21/43.1
21/39.2
                                     16/43.1
16/34.1
PUNTS/AVERAGE
                                                  * KICKOFF RETURNS
                                                                              No. Yds Avg Long
NET PUNTING AVG.
                                                  Shaheed
                                                                              11 228 20.7 27
                                                                             11 228 20.7
1 24 24.0
                                                                                                27
PENALTIES/YARDS
                         24/237
                                      34/261
                                                  TEAM
                                                                                                      \cap
FUMBLES/BALL LOST
                          4/3
                                      2/1
                                                  OPPONENTS
                                          6
                                                  * FIELD GOALS
                                                                       1-19 20-29 30-39 40-49 50+
TOUCHDOWNS
                              5
                                                                       0/ 0 4/ 4 3/ 3 1/ 2 1/ 1
0/ 0 4/ 4 3/ 3 1/ 2 1/ 1
0/ 0 3/ 3 3/ 3 1/ 1 4/ 4
                                                 Grupe
 Rushing
                               2
                                           1
  Passing
                                           5
                                                  TEAM
                                                OPPONENTS
                                          0
  Returns
                               1
* SCORE BY PERIODS
                        Q1 Q2 Q3 Q4 OT PTS Grupe: (26G, 33G, 52G) (28G, 23G) (25G, 46N) (37G, 32G,
                                     10 0 62 44G)
47 0 76 OPP:
                        16
                             16 20
TEAM
                         9 17
                                               76 OPP: (50G, 27G, 31G, 45G, 29G) (52G, 54G, 36G) (38G)
OPPONENTS
                                 3
                TD-Ru-Pa-Rt K-PAT
                                      FG S PTS (51G,28G)
* SCORING
                0 0 0 0 5/5 9/10 0 32
2 2 0 0 0 12
Grupe
Jones
                 2 0 1 1
Shaheed
                                               12
Graham 1 0 1 0 0 6
TEAM 5 2 2 1 5/5 9/10 0 62
OPPONENTS 6 1 5 0 3/3 11/11 0 76
2-Pt Conv: TM 0-0, OPP 2-3
SACKS: Granderson 2.5, Bresee 1.5,
D. Davis 1, Maye 1, Shepherd 1, Taylor 1,
Jordan 0.5, Werner 0.5, TM 9, OPP 15
FUM/LOST: Carr 1/1, Prentice 1/1,
Shaheed 1/1, Williams 1/0
* PASSING
                             Att Cmp Yds Cmp% Yds/Att TD
                                                                 TD% Int Int% Long Sack/Lost Rating
                                   80 763 64.5 6.15
                                                           2
```

1.6 2

0

2 2 21 100.0 10.50 0 0.0 0 0.0 13 143 92 885 64.3 6.19 2 1.4 3 2.1 45 144 85 856 59.0 5.94 5 3.5 5 3.5 46

0.0 1

1.6 45

28

5.9

13/ 83

9/ 52

8

1/

1/ 15/ 94 80.1

51.3

77.4

73.1

3 110.4

Now	Orloopo	Cainta	2023	Defensive	Stata
NEW '	urieans	James	ZUZJ	Delensive	SIZIS

				Regular	Defens	ive Pl	ays						Spec	ial Te	eams		M	iscella	aneou	ıs
Name	TKL	AST	TOT	SACK	YDS	TFL	QH	IN	PD	FF	FR	TKL	AST	FF	FR	BL	TKL	AST	FF	FR
Werner, Pete	18	16	34	0.5	4	0	1	0	0	0	0	0	0	0	0	0	0	0	0	0
Davis, Demario	17	11	28	1	5	2	3	0	0	0	0	0	0	0	0	0	0	0	0	0
Lattimore, Marshon	14	5	19	0	0	0	0	1	6	0	0	0	0	0	0	0	0	0	0	0
Mathieu, Tyrann	11	8	19	0	0	0	0	0	1	0	0	0	0	0	0	0	0	0	0	0
Taylor, Alontae	15	3	18	1	14	4	1	0	7	0	0	0	0	0	0	0	0	0	0	0
Saunders, Khalen	4	10	14	0	0	0	1	0	0	0	0	0	0	0	0	0	0	0	0	0
Roach, Malcolm	4	10	14	0	0	2	1	0	0	0	0	0	0	0	0	0	0	0	0	0
Maye, Marcus	11	2	13	1	0	0	0	1	1	0	0	0	0	0	0	0	0	0	0	0
Granderson, Carl	7	6	13	2.5	12	2	6	0	0	1	0	0	0	0	0	0	0	0	0	0
Jordan, Cameron	6	7	13	0.5	0	0	3	0	2	0	0	0	0	0	0	0	0	0	0	0
Yiadom, Isaac	7	4	11	0	0	0	0	1	7	0	0	2	0	0	0	0	0	0	0	0
Bresee, Bryan	5	2	7	1.5	11	3	4	0	1	0	0	0	0	0	0	0	0	0	0	0
Foskey, Isaiah	4	3	7	0	0	0	0	0	0	0	0	0	0	0	0	0	0	0	0	0
Adebo, Paulson	5	1	6	0	0	0	0	1	1	0	1	0	0	0	0	0	0	0	0	0
Shepherd, Nathan	2	4	6	1	6	1	2	0	0	0	0	0	0	0	0	0	0	0	0	0
Abram, Johnathan	1	4	5	0	0	0	0	0	0	0	0	0	0	0	0	0	0	0	0	0
Howden, Jordan	1	3	4	0	0	0	0	0	0	0	0	0	0	0	0	0	0	0	0	0
Baun, Zack	3	1	4	0	0	0	0	0	0	0	0	0	0	0	0	0	0	0	0	0
Kpassagnon, Tanoh	1	1	2	0	0	0	2	0	0	0	0	0	0	0	0	0	0	0	0	0
Turner, Payton	0	1	1	0	0	0	0	0	0	0	0	0	0	0	0	0	0	0	0	0
Johnson Jr., Lonnie	0	1	1	0	0	0	0	1	2	0	0	2	0	0	0	0	0	0	0	0
Gray, J.T.	0	1	1	0	0	0	0	0	0	0	0	2	1	0	0	0	0	0	0	0
Amadi, Ugo	0	0	0	0	0	0	0	0	1	0	0	0	0	0	0	0	0	0	0	0
Hill, Taysom	0	0	0	0	0	0	0	0	0	0	0	1	0	0	0	0	0	0	0	0
Jackson, D'Marco	0	0	0	0	0	0	0	0	0	0	0	0	3	0	0	0	0	0	0	0
Sewell, Nephi	0	0	0	0	0	0	0	0	0	0	0	1	1	0	0	0	0	0	0	0
Wood, Zach	0	0	0	0	0	0	0	0	0	0	0	0	2	0	0	0	0	0	0	0
Prentice, Adam	0	0	0	0	0	0	0	0	0	0	0	0	1	0	0	0	0	0	0	0
Johnson, Juwan	0	0	0	0	0	0	0	0	0	0	0	0	0	0	0	0	1	0	0	0
Jones Jr., Tony	0	0	0	0	0	0	0	0	0	0	0	0	0	0	0	0	1	0	0	0
Williams, Jamaal	0	0	0	0	0	0	0	0	0	0	0	0	0	0	0	0	0	0	0	1
Totals	118	88	206	8.5	48	14	23	5	29	1	1	8	8	0	0	0	2	0	0	1

Defense: TKL: tackle, AST: assist, TOT: total, INT: interception, PD: pass defense, FF: forced fumble, FR: fumble recovery Special Teams: BL: kicks blocked.

	ıs Sa	ints	Gan	1e Pa	rtic	ipati	on											
	9/10	9/18	9/24	10/1	10/8	10/15	10/19	10/29	11/5	11/12		-	12/10	12/17	12/21	12/31	TBD	Regular Season
Name	TEN	@CAR	@GB	TB	@NE	@HOU	JAX	@IND	CHI	@MIN	@ATL		CAR	NYG	@LAR	@TB	ATL	GP-GS-DNP-IA
Abram, Johnathan	PS	PS	PL	ST											,			2-1-0-0
Adebo, Paulson	ST	ST	IA	IA														2-2-0-2
Amadi, Ugo	PL	PL	PL	PL														4-0-0-0
Baun, Zack	ST	ST	PL	ST														4-3-0-0
Benjamin, Eno Bowden Jr., Lynn	IR PS	IR IA	IR PL	IR PL														0-0-0-0 2-0-0-1
Bresee, Bryan	PL	PL	PL	PL														4-0-0-0
Carr, Derek	ST	ST	ST	ST														4-4-0-0
Connelly, Ryan	PL	IR	IR	IR														1-0-0-0
Dantzler, Cameron	XXX	XXX	PL	PL														2-0-0-0
Davis, Demario	ST	ST	ST	ST														4-4-0-0
Davis, Shaq	PS	PS	PS	PS														0-0-0-0
Dowell, Andrew	IR	IR	IR	IR														0-0-0-0
Foskey, Isaiah	IA	PL	PL	PL														3-0-0-1
Garcia, Max	PL	PL	PL	PL														4-0-0-0
Graham, Jimmy	PL ST	PL ST	PL ST	ST ST														3-0-0-0 4-4-0-0
Granderson, Carl Gray, J.T.	IA	PL	PL	PL														3-0-0-1
Grupe, Blake	PL	PL	PL	PL														4-0-0-0
Haener, Jake	SUSP	SUSP	SUSP	SUSP														0-0-0-0
Hedley, Lou	PL	PL	PL	PL														4-0-0-0
Heflin, Jack	PS	PS	PS	PS														0-0-0-0
Hill, Taysom	PL	ST	PL	ST														4-2-0-0
Howden, Jordan	PL	PL	ST	IA														3-1-0-1
Hudson, Tommy	PS	PS	PS	PS														0-0-0-0
Hurst, James	ST	ST	ST	ST														4-4-0-0
Jackson, D'Marco	PL	PL	PL	PL														4-0-0-0
Johnson Jr., Lonnie	PL	PL	PL	PL														4-0-0-0
Johnson, Anthony	PS ST	PS ST	PS ST	PS														0-0-0-0
Johnson, Juwan Jones Jr., Tony	PL	PL	ST	DNP PL														3-3-1-1 4-1-0-0
Jordan, Cameron	ST	ST	ST	ST														4-4-0-0
Kamara, Alvin	SUSP	SUSP	SUSP	ST														1-1-0-0
Kirklin, Jontre	PS	XXX	XXX	XXX														0-0-0-0
Kirkwood, Keith	PL	PL	ST	ST														4-2-0-0
Kpassagnon, Tanoh	PL	PL	PL	PL														4-0-0-0
Kraemer, Tommy	PS	PS	PS	PS														0-0-0-0
Lalos, Niko	PS	PS	PS	PS														0-0-0-0
Lattimore, Marshon	ST	ST	ST	ST														4-4-0-0
Mathieu, Tyrann	ST ST	ST ST	ST	SUSP														4-4-0-0 2-2-0-0
Maye, Marcus McCoy, Erik	ST	ST	ST	ST														4-4-0-0
Merritt, Kirk	PL	IA	PS	XXX														1-0-0-1
Miller, Kendre	IA	IA	PL	PL														2-0-0-2
Mims, Jordan	PS	PS	PS	PS														0-0-0-0
Moreau, Foster	ST	ST	IA	IA														2-2-0-2
Norton, Storm	PS	PS	PS	XXX														0-0-0-0
Olave, Chris	ST	PL	PL	ST														4-2-0-0
Orji, Anfernee	PS	PS	PS	PS														0-0-0-0
Peat, Andrus	PL	PL	PL	ST														4-1-0-0
Penning, Trevor	ST	ST	ST IA	ST									-					4-4-0-0 0-0-0-4
Perry, A.T. Phillips, Kyle	PS	IA	IA IA	IA IA														0-0-0-4
Prentice, Adam	PL	PL	ST	PL														4-1-0-0
Ramczyk, Ryan	ST	ST	ST	ST														4-4-0-0
Roach, Malcolm	PL	PL	PL	PL														4-0-0-0
Ruiz, Cesar	ST	ST	ST	IA														3-3-0-1
Saldiveri, Nick	IA	IA	IA	PL														1-0-0-3
Saunders, Khalen	ST	ST	ST	ST														4-4-0-0
Sewell, Nephi	PL	PL	PL	PL														4-0-0-0
Shaheed, Rashid	PL	PL	ST	PL														4-1-0-0
Shepherd, Nathan	ST	ST	ST	ST									-					4-4-0-0
Smith, Jaylon Smith, Tre'Quan	PS IR	PS IR	PS IR	PS XXX														0-0-0-0 0-0-0-0
Summers, Ty	XXX	PL	PL	PL														3-0-0-0
Taylor, Alontae	PL	PL	ST	ST														4-2-0-0
Thomas, Michael	ST	ST	PL	PL														4-2-0-0
Turner, Payton	PL	IR	IR	IR														1-0-0-0
Turner, Trai	IR	IR	IR	IR														0-0-0-0
Werner, Pete	ST	ST	ST	ST														4-4-0-0
Williams, Jamaal	ST	ST	IR	IR														2-2-0-0
Winston, Jameis	DNP	DNP	PL	PL														2-0-2-0
Wood, Zach	PL	PL	PL	PL														4-0-0-0
Yiadom, Isaac Young, Landon	PL	PL	ST	PL														4-1-0-0
TOURG Landon	PL	PL	PL	PL	GFNI													4-0-0-0

LEGEND RC=Reserve/COVID DNP=Did Not Play IA=Inactive
IR=Injured Reserve
PL=Played
PS=Practice Squad
ST=Started OP=Opt Out
RS=Reserve/Suspended
SUSP=Suspension
XXX=Not With Team
RE=Roster Exemption

2023 New Orleans Saints Game-By-Game Starters

Date	Орр.	WR	LT	LG	С	RG	RT	TE	WR	QB	RB	FB
9/10	TEN	Thomas	Penning	Hurst	McCoy	Ruiz	Ramczyk	Johnson	Olave	Carr	Williams	Moreau (TE)
9/18	@CAR	Thomas	Penning	Hurst	McCoy	Ruiz	Ramczyk	Johnson	Hill (TE)	Carr	Williams	Moreau (TE)
9/24	@GB	Kirkwood	Penning	Hurst	McCoy	Ruiz	Ramczyk	Johnson	Shaheed	Carr	Jones Jr.	Prentice
10/1	TB	Kirkwood	Penning	Peat	McCoy	Hurst	Ramczyk	Graham	Olave	Carr	Kamara	Hill (TE)
10/8	@NE											
10/15	@HOU											
10/19	JAX											
10/29	@IND											
11/5	CHI											
11/12	@MIN											
11/26	@ATL											
12/3	DET											
12/10	CAR											
12/17	NYG											
12/21	@LAR											
12/31	@TB											
TBD	ATL											

							DEFENSE					
Date	Орр.	LDE	LDT	RDT	RDE	WLB	MLB	SAM	LCB	RCB	SS	FS
9/10	TEN	Jordan	Saunders	Shepherd	Granderson	Werner	Davis	Baun	Adebo	Lattimore	Maye	Mathieu
9/18	@CAR	Jordan	Saunders	Shepherd	Granderson	Werner	Davis	Baun	Adebo	Lattimore	Maye	Mathieu
9/24	@GB	Jordan	Saunders	Shepherd	Granderson	Werner	Davis	Taylor (CB)	Yiadom	Lattimore	Howden	Mathieu
10/1	TB	Jordan	Saunders	Shepherd	Granderson	Werner	Davis	Baun	Taylor	Lattimore	Abram	Mathieu
10/8	@NE											
10/15	@HOU											
10/19	JAX											
10/29	@IND											
11/5	СНІ											
11/12	@MIN											
11/26	@ATL											
12/3	DET											
12/10	CAR											
12/17	NYG											
12/21	@LAR											
12/31	@TB											
TBD	ATL											

					IN/ACTIV	E0			
Date	Орр.	Inactive	Inactive	Inactive	Inactive	Inactive	Inactive	Inactive	Inactive
9/10	TEN	Perry	Miller	Gray	Foskey	Saldiveri			
9/18	@CAR	Perry	Miller	Merritt	Phillips	Saldiveri	Bowden		
9/24	@GB	Adebo	Perry	Moreau	Phillips	Saldiveri			
10/1	TB								
10/8	@NE								
10/15	@HOU								
10/19	JAX								
10/29	@IND								
11/5	CHI								
11/12	@MIN								
11/26	@ATL								
12/3	DET								
12/10	CAR								
12/17	NYG								
12/21	@LAR								
12/31	@TB								
TBD	ATL								

2023 New Orleans Saints Game-By-Game

																		S	aint	(3																			
			First D	Down	ns		(Offense		N	et Rushi	ing			Net P	assin	g			Fu	mb.	P	en.		Punt	s			Ret	turns				TD's		PAT	FG	2P	ТОР
Game	Pts	т	R	Pa	Pe	L.	Att	Yards	Avg.	Att	Yards	Avg.	Α	С	Yds	TD	Int	Sk	Yds	#	Lst	#	Yds	#	Yds	Avg.	Р	Yds	ко	Yds	Int	Yds	Ru	Pa	Ret	M/A	M/A	M/A	
TEN	16	15	2	12	1		64	351	5.5	27	69	2.6	33	23	282	1	1	4	23	2	1	7	45	5	241	48.2	2	6	5	110	3	5	0	1	0	1/1	3/3	0/0	28:40
@CAR	20	23	10	11	2		74	341	4.6	33	134	4.1	37	22	207	0	1	4	29	0	0	3	32	5	210	42.0	1	16	2	47	0	0	2	0	0	2/2	2/2	0/0	32:49
@GB	17	15	5	9	1		60	252	4.2	22	77	3.5	34	23	175	1	0	4	29	0	0	7	102	7	293	41.9	1	76	2	32	0	0	0	1	1	2/2	1/2	0/0	27:25
TB	9	16	4	9	3		61	197	3.2	19	70	3.7	39	24	127	0	1	3	13	2	2	7	58	4	162	40.5	2	45	2	39	1	0	0	0	0	0/0	3/3	0/0	28:49
@NE	0	0	0	0	0		0	0	0.0	0	0	0.0	0	0	0	0	0	0	0	0	0	0	0	0	0	0.0	0	0	0	0	0	0	0	0	0	0/0	0/0	0/0	00:00
@HOU	0	0	0	0	0		0	0	0.0	0	0	0.0	0	0	0	0	0	0	0	0	0	0	0	0	0	0.0	0	0	0	0	0	0	0	0	0	0/0	0/0	0/0	00:00
JAX	0	0	0	0	0		0	0	0.0	0	0	0.0	0	0	0	0	0	0	0	0	0	0	0	0	0	0.0	0	0	0	0	0	0	0	0	0	0/0	0/0	0/0	00:00
@ND	0	0	0	0	0		0	0	0.0	0	0	0.0	0	0	0	0	0	0	0	0	0	0	0	0	0	0.0	0	0	0	0	0	0	0	0	0	0/0	0/0	0/0	00:00
СНІ	0	0	0	0	0		0	0	0.0	0	0	0.0	0	0	0	0	0	0	0	0	0	0	0	0	0	0.0	0	0	0	0	0	0	0	0	0	0/0	0/0	0/0	00:00
@MN	0	0	0	0	0		0	0	0.0	0	0	0.0	0	0	0	0	0	0	0	0	0	0	0	0	0	0.0	0	0	0	0	0	0	0	0	0	0/0	0/0	0/0	00:00
@ATL	0	0	0	0	0		0	0	0.0	0	0	0.0	0	0	0	0	0	0	0	0	0	0	0	0	0	0.0	0	0	0	0	0	0	0	0	0	0/0	0/0	0/0	00:00
DET	0	0	0	0	0		0	0	0.0	0	0	0.0	0	0	0	0	0	0	0	0	0	0	0	0	0	0.0	0	0	0	0	0	0	0	0	0	0/0	0/0	0/0	00:00
CAR	0	0	0	0	0		0	0	0.0	0	0	0.0	0	0	0	0	0	0	0	0	0	0	0	0	0	0.0	0	0	0	0	0	0	0	0	0	0/0	0/0	0/0	00:00
NYG	0	0	0	0	0		0	0	0.0	0	0	0.0	0	0	0	0	0	0	0	0	0	0	0	0	0	0.0	0	0	0	0	0	0	0	0	0	0/0	0/0	0/0	00:00
@LAR	0	0	0	0	0		0	0	0.0	0	0	0.0	0	0	0	0	0	0	0	0	0	0	0	0	0	0.0	0	0	0	0	0	0	0	0	0	0/0	0/0	0/0	00:00
@ТВ	0	0	0	0	0		0	0	0.0	0	0	0.0	0	0	0	0	0	0	0	0	0	0	0	0	0	0.0	0	0	0	0	0	0	0	0	0	0/0	0/0	0/0	00:00
ATL	0	0	0	0	0	L	0	0	0.0	0	0	0.0	0	0	0	0	0	0	0	0	0	0	0	0	0	0.0	0	0	0	0	0	0	0	0	0	0/0	0/0	0/0	00:00
Totals	62	69	21	41	7	1:	259	1141	4.4	101	350	3.5	143	92	791	2	3	15	94	4	3	24	237	21	906	43.1	6	143	11	228	4	5	2	2	1	5/5	9/10	0/0	29:26

																0	pp	one	ent:	3																		
			First D	own	s		Offense	•	N	et Rush	ing			Net P	assin	9			Fu	mb.	P	en.		Punt	s			Ret	turns				TD's		PAT	FG	2P	ТОР
Game	Pts	т	R	Pa	Pe	Att	Yards	Avg.	Att	Yards	Avg.	Α	С	Yds	TD	Int	Sk	Yds	#	Lst	#	Yds	#	Yds	Avg.	Р	Yds	ко	Yds	Int	Yds	Ru	Pa I	Ret	M/A	M/A	M/A	
TEN	16	15	5	8	3	59	285	4.8	22	104	4.7	34	16	181	0	3	3	17	0	0	6	45	3	107	35.7	4	37	0	0	1	10	0	0	0	0/0	5/5	0/0	31:20
@CAR	17	14	4	8	2	56	239	4.3	19	100	5.3	33	22	139	1	0	4	14	1	1	6	35	5	239	47.8	2	15	0	0	1	11	0	1	0	0/0	3/3	1/1	27:11
@GB	18	21	5	13	5	71	340	4.8	26	95	3.7	44	22	245	1	1	1	14	0	0	11	90	4	153	38.3	3	4	1	24	0	0	1	1	0	2/2	1/1	1/1	32:35
TB	26	21	6	13	2	67	353	5.3	33	114	3.5	33	25	239	3	1	1	7	0	0	11	91	4	190	47.5	1	7	0	0	1	4	0	3	0	2/2	2/2	0/1	31:11
@NE	0	0	0	0	0	0	0	0.0	0	0	0.0	0	0	0	0	0	0	0	0	0	0	0	0	0	0.0	0	0	0	0	0	0	0	0	0	0/0	0/0	0/0	00:00
@HOU	0	0	0	0	0	0	0	0.0	0	0	0.0	0	0	0	0	0	0	0	0	0	0	0	0	0	0.0	0	0	0	0	0	0	0	0	0	0/0	0/0	0/0	00:00
JAX	0	0	0	0	0	0	0	0.0	0	0	0.0	0	0	0	0	0	0	0	0	0	0	0	0	0	0.0	0	0	0	0	0	0	0	0	0	0/0	0/0	0/0	00:00
@ND	0	0	0	0	0	0	0	0.0	0	0	0.0	0	0	0	0	0	0	0	0	0	0	0	0	0	0.0	0	0	0	0	0	0	0	0	0	0/0	0/0	0/0	00:00
CHI	0	0	0	0	0	0	0	0.0	0	0	0.0	0	0	0	0	0	0	0	0	0	0	0	0	0	0.0	0	0	0	0	0	0	0	0	0	0/0	0/0	0/0	00:00
@MN	0	0	0	0	0	0	0	0.0	0	0	0.0	0	0	0	0	0	0	0	0	0	0	0	0	0	0.0	0	0	0	0	0	0	0	0	0	0/0	0/0	0/0	00:00
@ATL	0	0	0	0	0	0	0	0.0	0	0	0.0	0	0	0	0	0	0	0	0	0	0	0	0	0	0.0	0	0	0	0	0	0	0	0	0	0/0	0/0	0/0	00:00
DET	0	0	0	0	0	0	0	0.0	0	0	0.0	0	0	0	0	0	0	0	0	0	0	0	0	0	0.0	0	0	0	0	0	0	0	0	0	0/0	0/0	0/0	00:00
CAR	0	0	0	0	0	0	0	0.0	0	0	0.0	0	0	0	0	0	0	0	0	0	0	0	0	0	0.0	0	0	0	0	0	0	0	0	0	0/0	0/0	0/0	00:00
NYG	0	0	0	0	0	0	0	0.0	0	0	0.0	0	0	0	0	0	0	0	0	0	0	0	0	0	0.0	0	0	0	0	0	0	0	0	0	0/0	0/0	0/0	00:00
@LAR	0	0	0	0	0	0	0	0.0	0	0	0.0	0	0	0	0	0	0	0	0	0	0	0	0	0	0.0	0	0	0	0	0	0	0	0	0	0/0	0/0	0/0	00:00
@TB	0	0	0	0	0	0	0	0.0	0	0	0.0	0	0	0	0	0	0	0	0	0	0	0	0	0	0.0	0	0	0	0	0	0	0	0	0	0/0	0/0	0/0	00:00
ATL	0	0	0	0	0	0	0	0.0	0	0	0.0	0	0	0	0	0	0	0	0	0	0	0	0	0	0.0	0	0	0	0	0	0	0	0	0	0/0	0/0	0/0	00:00
Totals	77	71	20	42	12	253	1217	4.8	100	413	4.1	144	85	804	5	5	9	52	1	1	34	261	16	689	43.1	10	63	1	24	3	25	1	5	0	4/4	11/11	2/3	30:34

2023 SUPERLATIVES

NEW ORLEANS SAINTS					
Category		High		Low	
POINTS	20	at CAR, 9/18/23	9	vs TB, 10/1/23	
TOTAL FIRST DOWNS	23	at CAR, 9/18/23	15	2x, Last at GB, 9/24/23	
RUSHING FIRST DOWNS	10	at CAR, 9/18/23	2	vs TEN, 9/10/23	
PASSING FIRST DOWNS	12	vs TEN, 9/10/23	9	2x, Last vs TB, 10/1/23	
PENALTY FIRST DOWNS	3	vs TB, 10/1/23	1	2x, Last at GB, 9/24/23	
3RD DOWN CONVERSIONS	7	2x, Last at CAR, 9/18/23	4	at GB, 9/24/23	
4TH DOWN CONVERSIONS	1	2x, Last vs TB, 10/1/23	0	vs TEN, 9/10/23	
TOTAL NET YARDS	351	vs TEN, 9/10/23	252	at GB, 9/24/23	
TOTAL PLAYS	74	at CAR, 9/18/23	60	at GB, 9/24/23	
NET RUSHING YARDS	134	at CAR, 9/18/23	69	vs TEN, 9/10/23	
RUSHING ATTEMPTS	33	at CAR, 9/18/23	19	vs TB, 10/1/23	
NET PASSING YARDS	282	vs TEN, 9/10/23	127	vs TB, 10/1/23	
PASS ATTEMPTS	39	vs TB, 10/1/23	33	vs TEN, 9/10/23	
PASS COMPLETIONS	24	vs TB, 10/1/23	22	at CAR, 9/18/23	
INTERCEPTIONS	1	3x, Last vs TB, 10/1/23	0	at GB, 9/24/23	
TIMES SACKED	4	3x, Last at GB, 9/24/23	3	vs TB, 10/1/23	
PUNTS	7	at GB, 9/24/23	4	vs TB, 10/1/23	
PENALTIES	7	3x, Last vs TB, 10/1/23	3	at CAR, 9/18/23	
PENALTY YARDS	102	at GB, 9/24/23	32	at CAR, 9/18/23	
FUMBLES	2	2x, Last vs TB, 10/1/23	0	2x, Last at GB, 9/24/23	
FUMBLES LOST	2	vs TB, 10/1/23	0	2x, Last at GB, 9/24/23	
TOUCHDOWNS	2	2x, Last at GB, 9/24/23	0	vs TB, 10/1/23	
RUSHING	2	at CAR, 9/18/23	0	3x, Last vs TB, 10/1/23	
PASSING	1	2x, Last at GB, 9/24/23	0	2x, Last vs TB, 10/1/23	
RETURNS	1	at GB, 9/24/23	0	3x, Last vs TB, 10/1/23	
TIME OF POSSESSION	32:49	at CAR, 9/18/23	27:25	at GB, 9/24/23	

OPPONENTS						
Category		High			Low	
POINTS	26	vs TB, 10/1/23		15	vs TEN, 9/10/23	
TOTAL FIRST DOWNS	21	2x, Last vs TB, 10/1/23		14	at CAR, 9/18/23	
RUSHING FIRST DOWNS	6	vs TB, 10/1/23		4	at CAR, 9/18/23	
PASSING FIRST DOWNS	13	2x, Last vs TB, 10/1/23		8	2x, Last at CAR, 9/18/23	
PENALTY FIRST DOWNS	3	2x, Last at GB, 9/24/23		2	2x, Last vs TB, 10/1/23	
3RD DOWN CONVERSIONS	8	2x, Last vs TB, 10/1/23		2	vs TEN, 9/10/23	
4TH DOWN CONVERSIONS	1	2x, Last at GB, 9/24/23		0	2x, Last vs TB, 10/1/23	
TOTAL NET YARDS	353	vs TB, 10/1/23		239	at CAR, 9/18/23	
TOTAL PLAYS	71	at GB, 9/24/23		56	at CAR, 9/18/23	
NET RUSHING YARDS	114	vs TB, 10/1/23		95	at GB, 9/24/23	
RUSHING ATTEMPTS	33	vs TB, 10/1/23		19	at CAR, 9/18/23	
NET PASSING YARDS	245	at GB, 9/24/23		139	at CAR, 9/18/23	
PASS ATTEMPTS	44	at GB, 9/24/23		33	2x, Last vs TB, 10/1/23	
PASS COMPLETIONS	25	vs TB, 10/1/23		16	vs TEN, 9/10/23	
INTERCEPTIONS	3	vs TEN, 9/10/23		0	at CAR, 9/18/23	
TIMES SACKED	4	at CAR 9/18/23		1	2x, Last vs TB, 10/1/23	
PUNTS	5	at CAR 9/18/23		3	vs TEN, 9/10/23	
PENALTIES	11	2x, Last vs TB, 10/1/23		6	2x, Last at CAR, 9/18/23	
PENALTY YARDS	91	vs TB, 10/1/23		45	vs TEN, 9/10/23	
FUMBLES	1	at CAR 9/18/23		0	3x, Last vs TB, 10/1/23	
FUMBLES LOST	1	at CAR 9/18/23		0	3x, Last vs TB, 10/1/23	
TOUCHDOWNS	3	vs TB, 10/1/23		0	vs TEN, 9/10/23	
RUSHING	1	at GB, 9/24/23		0	3x, Last vs TB, 10/1/23	
PASSING	3	vs TB, 10/1/23		0	vs TEN, 9/10/23	
RETURNS	0			0	4x, Last vs TB, 10/1/23	
TIME OF POSSESSION	32:35	at GB, 9/24/23	·	27:11	at CAR, 9/18/23	

2023 NEW ODLEANS SAINTS	& ODDONI	ENT INDIVIDUAL GAME SUPERLATIVES				
CATEGORY	SAINTS	ENT INDIVIDUAL GAME SOI ENEATIVES		OPPON	NENTS	
PASS ATTEMPTS	37	Derek Carr	vs TB, 10/1/23	44	Jordan Love	at GB, 9/24/23
PASS COMPLETIONS	23	Derek Carr (2x)	2x, Last vs TB, 10/1/23	25	B. Mayfield	vs TB, 10/1/23
GROSS PASSING YARDS	305	Derek Carr	vs TEN, 9/10/23	259	Jordan Love	vs TEN, 9/10/23
COMPLETION PERCENTAGE	69.7%	Derek Carr	vs TEN, 9/10/23	78.1%	B. Mayfield	vs TB, 10/1/23
TOUCHDOWN PASSES	1	Derek Carr (2x)	2x, Last at GB, 9/24/23	3	B. Mayfield	vs TB, 10/1/23
PASSES HAD INTERCEPTED	1	D. Carr (2x) / J. Winston	3x, Last vs TB, 10/1/23	3	Ryan Tannehill	vs TEN, 9/10/23
RUSHING ATTEMPTS	18	Jamaal Williams	vs TEN, 9/10/23	15	D. Henry/ R. White	2x, Last vs TB, 10/1/23
YARDS RUSHING	75	Taysom Hill	at CAR 9/18/23	63	Derrick Henry	vs TEN, 9/10/23
RUSHING TOUCHDOWNS	2	Tony Jones Jr.	at CAR 9/18/23	1	Jordan Love	at GB, 9/24/23
LONGEST RUN FROM SCRIMMAGE	19	T. Hill/ T. Jones Jr.	2x, Last at GB, 9/24/23	24	Jordan Love	at GB, 9/24/23
RECEPTIONS	13	Alvin Kamara	vs TB, 10/1/23	8	Chris Godwin	vs TB, 10/1/23
RECEIVING YARDS	112	Chris Olave	vs TEN, 9/10/23	114	Chris Godwin	vs TB, 10/1/23
RECEIVING TOUCHDOWNS	1	R. Shaheed/ J. Graham	2x, Last at GB, 9/24/23	1	A. Thielen/ R. Doubs/ D. Thompkins, C. Otton, T. Palmer	3x, Last vs TB, 10/1/23
LONGEST PASS RECEPTION	45	C. Olave/ R. Shaheed	2x, Last at CAR, 9/18/23	46	Derrick Henry	vs TEN, 9/10/23
TOTAL YARDS FROM SCRIMMAGE	112	Chris Olave	vs TEN, 9/10/23	119	Derrick Henry	vs TEN, 9/10/23
FIELD GOALS	3	Blake Grupe (2x)	2x, Last vs TB, 10/1/23	5	Nick Folk	vs TEN, 9/10/23
LONGEST FIELD GOAL ATTEMPT	52	Blake Grupe	vs TEN, 9/10/23	54	Eddie Pineiro	at CAR, 9/18/23
LONGEST FIELD GOAL MADE	52	Blake Grupe	vs TEN, 9/10/23	54	Eddie Pineiro	at CAR, 9/18/23
PUNTS	7	Lou Hedley	at GB, 9/24/23	5	Johnny Hekker	at CAR, 9/18/23
LONGEST PUNT	52	Lou Hedley (2x)	2x, Last vs TB, 10/1/23	63	Jake Camarda	vs TB, 10/1/23
LONGEST PUNT RETURN	76	Rashid Shaheed	at GB, 9/24/23	14	Kearis Jackson	vs TEN, 9/10/23
LONGEST KICKOFF RETURN	27	Rashid Shaheed	vs TEN, 9/10/23	24	Keisean Nixon	at GB, 9/24/23
TACKLES	11	Pete Werner	at GB, 9/24/23	9	K. Byard/ F. Luvu/ A. Winfield	3x, Last vs TB, 10/1/23
INTERCEPTIONS	1	M. Maye, M. Lattimore, P. Adebo / L. Johnson Jr./ I. Yiadom	3x, Last vs TB, 10/1/23	1	A. Hooker/ V. Bell	2x, Last at CAR, 9/18/23
LONGEST INTERCEPTION RETURN	5	Marcus Maye	vs TEN, 9/10/23	11	Vonn Bell	at CAR, 9/18/23
LONGEST FUMBLE RETURN	0	Paulson Adebo	at CAR 9/18/23	0	A. Hooker/ V. Vea, A. Winfield	2x, Last vs TB, 10/1/23

2023 BIG GAMES

SAINTS				
300-Yard Passers	100-Yard Rushers		100-Yard Receivers	
Derek Carr		112	Chris Olave	vs TEN, 9/10/23
		104	Chris Olave	at GB, 9/24/23
OPPONENTS				
300-Yard Passers	100-Yard Rushers		100-Yard Receivers	
		114	Chris Godwin	vs TB, 10/1/23
		114	Chris Godwin	vs TB, 10/1/23
		114	Chris Godwin	vs TB, 10/1/23
		114	Chris Godwin	vs TB, 10/1/23
		114	Chris Godwin	vs TB, 10/1/23

2023 NEW ORLEANS SAINTS SUPPLEMENTAL STATISTICS

DRIVE ENGINEERING

SAIN	TS														
Date	Орр.	Drives	TD	FG	Miss FG	Punt	Bk Punt	Fumble	INT	Downs	Safety	Half	Game	Off.Pts.	Score Pct.
9/10	TEN	12	1	3	0	5	0	1	1	0	0	0	0	16	33.3%
9/18	@CAR	11	2	2	0	5	0	0	1	0	0	0	1	20	36.4%
9/24	@GB	10	1	1	1	7	0	0	0	0	0	0	0	10	20.0%
10/1	TB	11	0	3	0	4	0	2	1	0	0	1	0	9	27.3%
10/8	@NE	0	0	0	0	0	0	0	0	0	0	0	0	0	#DIV/0!
10/15	@HOU	0	0	0	0	0	0	0	0	0	0	0	0	0	#DIV/0!
10/19	JAX	0	0	0	0	0	0	0	0	0	0	0	0	0	#DIV/0!
10/29	@IND	0	0	0	0	0	0	0	0	0	0	0	0	0	#DIV/0!
11/5	CHI	0	0	0	0	0	0	0	0	0	0	0	0	0	#DIV/0!
11/12	@MIN	0	0	0	0	0	0	0	0	0	0	0	0	0	#DIV/0!
11/26	@ATL	0	0	0	0	0	0	0	0	0	0	0	0	0	#DIV/0!
12/3	DET	0	0	0	0	0	0	0	0	0	0	0	0	0	#DIV/0!
12/10	CAR	0	0	0	0	0	0	0	0	0	0	0	0	0	#DIV/0!
12/17	NYG	0	0	0	0	0	0	0	0	0	0	0	0	0	#DIV/0!
12/21	@LAR	0	0	0	0	0	0	0	0	0	0	0	0	0	#DIV/0!
12/31	@TB	0	0	0	0	0	0	0	0	0	0	0	0	0	#DIV/0!
TBD	ATL	0	0	0	0	0	0	0	0	0	0	0	0	0	#DIV/0!
То	tals	44	4	9	1	21	0	3	3	0	0	1	1	55	29.5%

OPPO	ONENT	'S													
Date	Орр.	Drives	TD	FG	Miss FG	Punt	Bk Punt	Fumble	INT	Downs	Safety	Half	Game	Off.Pts.	Score Pct.
9/10	TEN	12	0	5	0	3	1	0	3	0	0	0	0	15	41.7%
9/18	@CAR	11	1	3	0	5	0	1	0	0	0	1	0	17	36.4%
9/24	@GB	12	2	1	0	4	0	0	1	2	0	1	1	18	25.0%
10/1	TB	11	3	2	0	0	0	0	1	0	0	0	1	26	45.5%
10/8	@NE	0	0	0	0	0	0	0	0	0	0	0	0	0	#DIV/0!
10/15	@HOU	0	0	0	0	0	0	0	0	0	0	0	0	0	#DIV/0!
10/19	JAX	0	0	0	0	0	0	0	0	0	0	0	0	0	#DIV/0!
10/29	@IND	0	0	0	0	0	0	0	0	0	0	0	0	0	#DIV/0!
11/5	CHI	0	0	0	0	0	0	0	0	0	0	0	0	0	#DIV/0!
11/12	@MIN	0	0	0	0	0	0	0	0	0	0	0	0	0	#DIV/0!
11/26	@ATL	0	0	0	0	0	0	0	0	0	0	0	0	0	#DIV/0!
12/3	DET	0	0	0	0	0	0	0	0	0	0	0	0	0	#DIV/0!
12/10	CAR	0	0	0	0	0	0	0	0	0	0	0	0	0	#DIV/0!
12/17	NYG	0	0	0	0	0	0	0	0	0	0	0	0	0	#DIV/0!
12/21	@LAR	0	0	0	0	0	0	0	0	0	0	0	0	0	#DIV/0!
12/31	@TB	0	0	0	0	0	0	0	0	0	0	0	0	0	#DIV/0!
TBD	ATL	0	0	0	0	0	0	0	0	0	0	0	0	0	#DIV/0!
То	tals	46	6	11	0	12	1	1	5	2	0	2	2	76	37.0%

INSIDE THE RED ZONE

SAIN															
Date	Opp.	No.	TD	FG	MFG	INT	Fumble	Downs	Punt	Half	End Reg	Game	TD%	Score Pct.	Points
9/10	TEN	4	1	2	0	0	0	0	0	0	0	1	25%	75%	13
9/18	@CAR	4	2	2	0	0	0	0	0	0	0	0	50%	!00%	20
9/24	@GB	2	1	1	0	0	0	0	0	0	0	0	50%	100%	10
10/1	TB	2	0	2	0	0	0	0	0	0	0	0	0%	100%	6
10/8	@NE	0	0	0	0	0	0	0	0	0	0	0	0	0	0
10/15	@HOU	0	0	0	0	0	0	0	0	0	0	0	0	0	0
10/19	JAX	0	0	0	0	0	0	0	0	0	0	0	0	0	0
10/29	@IND	0	0	0	0	0	0	0	0	0	0	0	0	0	0
11/5	CHI	0	0	0	0	0	0	0	0	0	0	0	0	0	0
11/12	@MIN	0	0	0	0	0	0	0	0	0	0	0	0	0	0
11/26	@ATL	0	0	0	0	0	0	0	0	0	0	0	0	0	0
12/3	DET	0	0	0	0	0	0	0	0	0	0	0	0	0	0
12/10	CAR	0	0	0	0	0	0	0	0	0	0	0	0	0	0
12/17	NYG	0	0	0	0	0	0	0	0	0	0	0	0	0	0
12/21	@LAR	0	0	0	0	0	0	0	0	0	0	0	0	0	0
12/31	@TB	0	0	0	0	0	0	0	0	0	0	0	0	0	0
TBD	ATL	0	0	0	0	0	0	0	0	0	0	0	0	0	0
То	tals	12	4	7	0	0	0	0	0	0	0	1	33.3%	91.7%	49

OPPO	DNENT	s													
Date	Opp.	No.	TD	FG	MFG	INT	Fumble	Downs	Punt	Half	End Reg	Game	TD%	Score Pct.	Points
9/10	TEN	3	0	3	0	0	0	0	0	0	0	0	0%	100%	9
9/18	@CAR	3	1	1	0	0	1	0	0	0	0	0	33.33%	66.67%	11
9/24	@GB	3	2	0	0	0	0	1	0	0	0	0	66.67%	66.67%	15
10/1	TB	4	3	1	0	0	0	0	0	0	0	0	75%	100%	26
10/8	@NE	0	0	0	0	0	0	0	0	0	0	0	0	0	
10/15	@HOU	0	0	0	0	0	0	0	0	0	0	0	0	0	
10/19	JAX	0	0	0	0	0	0	0	0	0	0	0	0	0	
10/29	@IND	0	0	0	0	0	0	0	0	0	0	0	0	0	
11/5	CHI	0	0	0	0	0	0	0	0	0	0	0	0	0	
11/12	@MIN	0	0	0	0	0	0	0	0	0	0	0	0	0	
11/26	@ATL	0	0	0	0	0	0	0	0	0	0	0	0	0	
12/3	DET	0	0	0	0	0	0	0	0	0	0	0	0	0	
12/10	CAR	0	0	0	0	0	0	0	0	0	0	0	0	0	
12/17	NYG	0	0	0	0	0	0	0	0	0	0	0	0	0	
12/21	@LAR	0	0	0	0	0	0	0	0	0	0	0	0	0	
12/31	@TB	0	0	0	0	0	0	0	0	0	0	0	0	0	
TBD	ATL	0	0	0	0	0	0	0	0	0	0	0	0	0	
То	tals	13	6	5	0	0	1	1	0	0	0	0	46.2%	84.6%	61

2023 NEW ORLEANS SAINTS SCORING PLAYS

SAINTS	SCO	RING	PLAYS					
Орр	Qtr	Time	Play	Plays	Yards	Time	Saints	Opp.
vs TEN	1	10:18	B. Grupe 26 yd. Field Goal	9	67	3:22	3	3
vs TEN	2	7:37	B. Grupe 33 yd. Field Goal	7	14	2:!7	6	6
vs TEN	3		B. Grupe 52 yd. Field Goal	7	60	3:30	9	9
vs TEN	3	1:23	R. Shaheed 19 yd. pass from D. Carr	5	33	1:45	16	9
at CAR	1	0:36	B. Grupe 28 yd. Field Goal	15	65	6:28	3	3
at CAR	2	9:52	B. Grupe 23 yd. Field Goal	12	51	4:23	6	3
at CAR	3	2:56	T. Jones Jr. 2 yd run	10	75	6:14	13	6
at CAR	4	3:14	T. Jones Jr. 2 yd run	6	79	2:16	20	9
at GB	1	6:40	J. Graham 8 yd. pass from D. Carr	9	56	4:04	7	0
at GB	2		R. Shaheed 76 yd. Punt Return				14	0
at GB	2	0:06	B. Grupe 25 yd. Field Goal	14	82	4:24	17	0
vs TB	1	9:20	B. Grupe 37 yd. Field Goal	11	56	5:40	3	0
vs TB	3		B. Grupe 32 yd. Field Goal	12	57	7:09	6	14
vs TB	4		B. Grupe 44 yd. Field Goal	14	49	5:02	9	17
Scoring 1	otals:	5 TDs (2	pass, 2 rush, 1 return, 0 safeties), 9 FGs - 62 pts					

OPPON	IENT	SCOR	NG PLAYS					
Орр	Qtr	Time	Play	Plays	Yards	Time	Saints	Opp.
vs TEN	1	13:40	N. Folk 50 yd. Field Goal	4	-8	1:16	0	3
vs TEN	1	3:07	N. Folk 27 yd. Field Goal	11	66	7:11	3	6
vs TEN	2	1:40	N. Folk 31 yd. Field Goal	7	57	2:49	6	9
vs TEN	4		N. Folk 45 yd. Field Goal	12	48	5:11	16	12
vs TEN	4	2:17	N. Folk 29 yd. Field Goal	9	62	4:25	16	15
at CAR	1	7:04	E. Pineiro 52 yd. Field Goal	9	31	4:53	0	3
at CAR	3	9:10	E. Pineiro 54 yd. Field Goal	4	5	1:15	6	6
at CAR	4	5:30	E. Pineiro 36 yd. Field Goal	11	62	7:17	13	9
at CAR	4	1:16	A. Thielen 3 yd. pass from B. Young (B. young- A. Thielen Pass)	11	75	1:58	20	17
at GB	4	11:00	A Carlson 38 yd. Field Goal	7	46	1:50	17	3
at GB	4		J. Love 1 yd. run (J. Love- S. Toure Pass)	7	80	1:29	17	11
at GB	4	2:56	R. Doubs 8 yd. pass from J. Love	9	80	2:27	17	18
vs TB	2	5:19	C. Otton 4 yd. pass from B. Mayfield	17	87	8:51	3	7
vs TB	2	0:19	T. Palmer 1 yd. pass from B. Mayfield	2	6	0:10	3	14
vs TB	4	13:31	C. McLaughlin 51 yd. Field Goal	6	42	2:18	6	17
vs TB	4	3:44	D. Thompkins 5 yd. pass from B. Mayfield (Pass Failed)	10	75	4:45	9	23
vs TB	4		C. McLaughlin 28 yd. Field Goal	4	9	0:58	9	26
Scoring	Totals:	6 TDs	(5 pass, 1 rush, 0 returns, 0 safeties), 11 FGs - 76 pts					

GOAL-TO-GO SITUATIONS

SAINTS															
Date	Opp.	No.	TD	FG	MFG	INT	Fumble	Downs	Punt	Half	End Reg	Game	TD%	Score Pct.	Points
9/10	TEN	1	0	0	0	0	0	0	0	0	0	1	0.0%	0.0%	0
9/18	@CAR	3	2	1	0	0	0	0	0	0	0	0	66.7%	100.0%	17
9/24	@GB	1	0	1	0	0	0	0	0	0	0	0	0.0%	100.0%	3
10/1	TB	0	0	0	0	0	0	0	0	0	0	0			0
10/8	@NE														
10/15	@HOU														
10/19	JAX														
10/29	@IND														
11/5	CHI														
11/12	@MIN														
11/26	@ATL														
12/3	DET														
12/10	CAR														
12/17	NYG														
12/21	@LAR														
12/31	@TB														
TBD	ATL														
Tota	ıls	5	2	2	0	0	0	0	0	0	0	1	40.0%	80.0%	20

OPPONE	NTS														
Date	Opp.	No.	TD	FG	MFG	INT	Fumble	Downs	Punt	Half	End Reg	Game	TD%	Score Pct.	Points
9/10	TEN	0	0	0	0	0	0	0	0	0	0	0			0
9/18	@CAR	1	1	0	0	0	0	0	0	0	0	0	100.0%	100.0%	8
9/24	@GB	1	1	0	0	0	0	0	0	0	0	0	100.0%	100.0%	8
10/1	TB	3	3	0	0	0	0	0	0	0	0	0	100.0%	100.0%	20
10/8	@NE														
10/15	@HOU														
10/19	JAX														
10/29	@IND														
11/5	CHI														
11/12	@MIN														
11/26	@ATL														
12/3	DET														
12/10	CAR														
12/17	NYG														
12/21	@LAR														
12/31	@TB														
TBD	ATL														
Tota	ıls	5	5	0	0	0	0	0	0	0	0	0	100.0%	100.0%	36

		TAKE	AWAYS		GIVE	AWAY	5		
		INT	Fum	Total	INT	Fum	Total	+/-	Rec
9/10	TEN	3	0	3	1	1	2	1	W
9/18	@CAR	0	1	1	1	0	1	0	W
9/24	@GB	1	0	1	0	0	0	1	L
10/1	TB	1	0	1	1	2	3	-2	L
10/8	@NE								
10/15	@HOU								
10/19	JAX								
10/29	@IND								
11/5	CHI								
11/12	@MIN								
11/26	@ATL								
12/3	DET								
12/10	CAR								
12/17	NYG								
12/21	@LAR								
12/31	@TB								
TBD	ATL								
Tota	ls	5	1	6	3	3	6	0	(2-2)

3rd DOW	N CON	/ERSION	IS
SAINTS			
3rd &	Made	Att.	Percent
1	4	7	57.1%
2	3	5	60.0%
3	3	4	75.0%
4	1	4	25.0%
5	3	5	60.0%
6	3	5	60.0%
7	3	6	50.0%
8	1	3	33.3%
9	1	8	12.5%
10+	2	13	15.4%
Totals	24	60	40.0%

OPPONE	NTS		
3rd &	Made	Att.	Percent
1	3	5	60.0%
2	1	3	33.3%
3	2	5	40.0%
4	4	4	100.0%
5	2	6	33.3%
6	2	5	40.0%
7	2	6	33.3%
8	1	3	33.3%
9	0	4	0.0%
10+	5	18	27.8%
Totals	22	59	37.3%

BLOCKS				
	FGs	PATs	Punts	Total
Saints	0	0	1	1
Opp.	0	0	0	0

4th DOW	N CON	/ERSI	ONS
	Made	Att.	Pct.
Saints	2	3	66.7%
Opp.	1	4	25.0%

SCORING BY QUARTERS

SAINTS								OPPONE	NTS						
Date	Орр.	1st	2nd	3rd	4th	OT	Total	Date	Орр.	1st	2nd	3rd	4th	OT	Total
9/10	TEN	3	3	10	0		16	9/10	TEN	6	3	0	6		15
9/18	@CAR	3	3	7	7		20	9/18	@CAR	3	0	3	11		17
9/24	@GB	7	10	0	0		17	9/24	@GB	0	0	0	18		18
10/1	TB	3	0	3	3		9	10/1	TB	0	14	0	12		26
10/8	@NE						0	10/8	@NE						0
10/15	@HOU						0	10/15	@HOU						0
10/19	JAX						0	10/19	JAX						0
10/29	@IND						0	10/29	@IND						0
11/5	CHI						0	11/5	CHI						0
11/12	@MIN						0	11/12	@MIN						0
11/26	@ATL						0	11/26	@ATL						0
12/3	DET						0	12/3	DET						0
12/10	CAR						0	12/10	CAR						0
12/17	NYG						0	12/17	NYG						0
12/21	@LAR						0	12/21	@LAR						0
12/31	@TB						0	12/31	@TB						0
TBD	ATL						0	TBD	ATL						0
Totals		16	16	20	10	0	62	Totals		9	17	3	47	0	76

2023 NEW ORLEANS SAINTS TURNOVER TABLE

		BIVEAWAYS Turnover	Snot*	Result
P TEN			Spot*	
TEN	2	R. Tannehill intercepted by M. Lattimore	NO 41	Punt
TEN		R. Tannehill intercepted by M. Maye	NO 1	Field Goal
TEN		R. Tannehill intercepted by P. Adebo		Touchdown
CAR		B. Young fumble (C. Granderson), recovered by P. Adebo	NO 23	Punt
GB		J. Love intercepted by L. Johnson Jr.	NO 38	Punt
тВ	2	B. Mayfield intercepted by I. Yiadom	NO 1	Fumble
	<u> </u>			
	<u> </u>			
,				
	Ì			
		way Totals: 6 Takeaways (5 interceptions, 1 fumbles, 0 muffed kicks), 10 points (1	TDs, 1 FC	G)
		AWAYS		
рр	Qtr	Turnover	Spot*	Result
s TEN	1	R. Shaheed fumble (A. Hooker), recovered by A. Hooker	NO 24	Field Goal
s TEN	2	D. Carr intercepted by A. Hooker	TEN 12	End of Half
t CAR	2	D. Carr intercepted by V. Bell	NO 37	Fumble
s TB	2	A. Prentice fumble (A. Winfield), recovered by A. Winfield	NO 6	Touchdown
s TB	4	D. Carr fumble (V. Vea), recovered by L. Hall	NO 19	Field Goal
s TB	4	J. Winston intercepted by D. Delaney	TB 42	End of Game
	1			
	 			
	-			
	-			
	 			
	 			
	-			
	 			
			1	

24 Johnathan Abram

Pos.: S Ht.: 6-0 Wt.: 205 Exp.: 5 College: Mississippi State

€

Regular Season Career GP/GS: (45/37); **2023:** (2/1)

2023 REVIEW: vs. Green Bay (9/24): Gameday elevation from the practice squad. Saw action on special teams in his first appearance as a Saint. **vs. Tampa Bay (10/1):** Gameday elevation from the practice squad. Made his first start as a Saint at SS and appeared on special teams, finishing with five tackles (1 solo).

ADDITIONAL STATS: Special Teams Tackles — (2020, 7), (2021, 2), (2022, 2); **Total: 11**.

CAREER HIGHS: Tackles -13, at Carolina (9/13/20); **Solo Tackles** -9 (2x), last vs. LA Chargers (9/11/22); **Fumble Recoveries** -1 (2x), last vs. Philadelphia (10/24/21); **Special Teams Tackles** -3, at LA Chargers (11/8/20); **Passes Defensed** -1 (14x), last at NY Jets (1/1/23); **Interceptions** -1 (3x), last at Denver (10/17/21).

24 S J	24 S Jonathan Abram												
Date	Орр.	GP	ST	Solo	Ast	Total	Sac	k/Yds	INT	/Yds	PD	FF	FR
9/24	@GB	Х		0	0	0	0.0	0.0	0	0	0	0	0
10/1	TB	Х	Х	1	4	5	0.0	0.0	0	0	0	0	0
2023	Season	2	1	1	4	5	0.0	0.0	0	0	0	0	0
Saints	Career	2	1	1	4	5	0.0	0.0	0	0	0	0	0
Caree	r Totals	45	37	163	98	261	0.0	0.0	3	35	14	0	2

29 Paulson Adebo

Pos.: CB Ht.: 6-1 Wt.: 192 Exp.: 3 College: Stanford



Regular Season Career GP/GS: (32/31); 2023: (2/2)

2023 REVIEW: vs. Tennessee (9/10): Started at LCB. Recorded two solo tackles, a pass defense, and delivered a crucial interception off QB Ryan Tannehill in the second half, as the secondary helped force Tannehill to have a career-low 28.8 passer rating. at Carolina (9/18): Started at LCB and recorded four tackles (three solo) and had his first career fumble recovery off a strip sack by DE Carl Granderson. at Green Bay (9/24): Inactive (hamstring). vs. Tampa Bay (10/1): Inactive (hamstring).

ADDITIONAL STATS: Special Teams Tackles – (2021, 3); Total: 3.

CAREER HIGHS: Tackles -8 (3x), last vs. Las Vegas (10/30/22); **Solo Tackles** -8, vs. Minnesota (10/2/22); **Special Teams Tackles** -1 (2x), last vs. Miami (12/27/21); **Passes Defensed** -2 (2x), at Atlanta (1/9/22) and at San Francisco (11/27/22); **Interceptions** -1 (4x), last at Tennessee (9/10/23); **Fumble Recoveries** -1, at Carolina (9/18/23).

29 CB	29 CB Paulson Adebo												
Date	Орр.	GP	ST Solo Ast Total Sack/Yds INT/Yds PD FF F								FR		
9/10	TEN	Х	Х	2	0	2	0.0	0.0	1	0	1	0	0
9/18	@CAR	Х	Х	3	1	4	0.0	0.0	0	0	0	0	1
9/24	@GB						I	nactive	•				
10/1	ТВ						I	nactive	•				
2023	Season	2	2	5	1	6	0.0	0.0	1	0	1	0	1
Career Totals 32 31 110 19 129 0.0 0.0 4 50 16 0 1								1					

0 Ugo Amadi

Pos.: S Ht.: 5-9 Wt.: 205 Exp.: 5 College: Oregon



Regular Season Career GP/GS: (54/12); **2023:** (4/0)

2023 REVIEW: vs. Tennessee (9/10): Rotated in at nickel in his first game action with the Black and Gold and recorded one pass defense. at Carolina (9/18): Saw action on special teams. at Green Bay (9/24): Saw action on special teams. vs. Tampa Bay (10/1): Saw action on special teams.

ADDITIONAL STATS: Special Teams Tackles — (2019, 10), (2020, 5), (2021, 3), (2022, 1); Total: 19.

CAREER HIGHS: Tackles -9, vs. Jacksonville (10/31/21); **Solo Tackles** -8 (2x), last vs. Jacksonville (10/31/21); **Special Teams Tackles** -2, vs. Arizona (12/22/19); **Passes Defensed** -2 (4x), last at Houston (12/21/21); **Interceptions** -1, vs. Detroit (1/2/22).

0 S Ug	o Amadi	!											
Date	Орр.	GP	ST	Solo	Ast	Total	Sac	k/Yds	INT	/Yds	PD	FF	FR
9/10	TEN	Х		0	0	0	0.0	0.0	0	0	1	0	0
9/18	@CAR	Х		0	0	0	0.0	0.0	0	0	0	0	0
9/24	@GB	Х		0	0	0	0.0	0.0	0	0	0	0	0
10/1	TB	Х		0	0	0	0.0	0.0	0	0	0	0	0
2023	Season	4	0	0	0	0	0.0	0.0	0	0	1	0	0
Saints	Career	4	0	0	0	0	0.0	0.0	0	0	1	0	0
Caree	r Totals	54	12	92	20	112	0.0	0.0	1	12	14	2	0

53 Zack Baun

Pos.: LB Ht.: 6-3 Wt.: 225 Exp.: 4 College: Wisconsin

2kg

Regular Season Career GP/GS: (49/11); **2023:** (4/3)

2023 REVIEW: vs. Tennessee (9/10): Started at SLB and saw action on special teams. Put his hands on the ball to set up a one-yard punt. at Carolina (9/18): Started at SLB and saw action on special teams. at Green Bay (9/24): Rotated in at SLB and saw action on special teams. vs. Tampa Bay (10/1): Started at SLB and saw action on special teams. Finished with four tackles (3 solo).

ADDITIONAL STATS: Special Teams Tackles – (2020, 4), (2021, 8) (2022, 8); Total: 20; Blocked Field Goal Recoveries – (2021, 1).

CAREER HIGHS: Tackles -7 (2x), last vs. Miami (12/27/21); **Solo Tackles** -6, last vs. Miami (12/27/21); **Special Teams Tackles** -2 (3x), last vs. Cincinnati (10/16/22).

53 LB	Zack Baur	1											
Date	Орр.	GP	ST	Solo	Ast	Total	Sac	k/Yds	INT	/Yds	PD	FF	FR
9/10	TEN	Х	X	0	0	0	0.0	0.0	0	0	0	0	0
9/18	@CAR	Х	Х	0	0	0	0.0	0.0	0	0	0	0	0
9/24	@GB	Х		0	0	0	0.0	0.0	0	0	0	0	0
10/1	ТВ	Х	Х	3	1	4	0.0	0.0	0	0	0	0	0
2023	Season	4	3	3	1	4	0.0	0.0	0	0	0	0	0
Caree	r Totals	49	11	28	14	42	0.0	0.0	0	0	0	0	0

5 Lynn Bowden Jr.

Pos.: WR Ht.: 6-1 Wt.: 204 Exp.: 3 College: Kentucky



2023 REVIEW: at Carolina (9/18): Signed off the practice squad to the active roster, (9/13). Inactive. **vs. Green Bay (9/24):** Saw action on special teams in his first appearance as a Saint. **vs. Tampa Bay (10/1):** Rotated in at WR and saw action on special teams.

CAREER HIGHS: Receptions — 8, at Buffalo (1/3/21); **Receiving Yards** — 82, vs. Kansas City (12/13/20); **Long Reception** — 22, vs. Kansas City (12/13/22).

5 WR I	Lynn Bov	vden	Jr.					
					Rec	eiving	J	
Date	Орр.	GP	ST	Rec	Yds	Avg.	Lg	TD
9/18	@CAR			li	nactive	;		
9/24	@GB	Х		0	0	0.0	0	0
10/1	ТВ	Х						
2023 5	Season	2	0	0	0	0.0	0	0
Saints	Career	2	0	0	0	0.0	0	0
Career	Totals	13	4	28	211	7.5	22	0

90 Bryan Bresee

Pos.: DT Ht.: 6-5 Wt.: 305 Exp.: R College: Clemson

Regular Season Career GP/GS: (4/0); **2023:** (4/0)

2023 REVIEW: vs. Tennessee (9/10): Rotated in at DT in his NFL debut, recording one assisted tackle, two QB hurries and a half-sack. at Carolina (9/18): Rotated in at DT and registered a QB hurry. at Green Bay (9/24): Rotated in at DT and saw action on special teams. Registered two solo tackles and one pass defense. vs. Tampa Bay (10/1): Rotated in at DT. Finished with a four tackles (three solo), three stops for loss, a QB hit and his first full sack.

CAREER HIGHS: Tackles — 4, vs. Tampa Bay (10/1/23); **Solo Tackles** — 3, vs. Tampa Bay (10/1/23); **Tackles For Loss** — 3, vs. Tampa Bay (10/1/23); **Sacks** — 1, vs. Tampa Bay (10/1/23); **Passes Defensed** — 1, at Green Bay (9/24/23).

90 DT	Bryan Bre	see											
Date	Opp.	GP	ST	Solo	Ast	Total	Sac	k/Yds	INT	/Yds	PD	FF	FR
9/10	TEN	Х		0	1	1	0.5	4.0	0	0	0	0	0
9/18	@CAR	Х		0	0	0	0.0	0.0	0	0	0	0	0
9/24	@GB	Χ		2	0	2	0.0	0.0	0	0	1	0	0
10/1	ТВ	Χ		3	1	4	1.0	7.0	0	0	0	0	0
2023	Season	4	0	5	2	7	1.5	11.0	0	0	1	0	0
Caree	r Totals	4	0	5	2	7	1.5	11.0	0	0	1	0	0

4 Derek Carr

Pos.: QB Ht.: 6-3 Wt.: 215 Exp.: 10 College: Fresno State

Regular Season Career GP/GS: (146/146); 2023: (4/4)

2023 REVIEW: vs. Tennessee (9/10): Started in his Saints debut, completing 23-of-33 passes for 305 yards with a TD and an INT. With his 143rd start since coming into the league in 2014, surpassed Tom Brady for most starts since that season. Carr had completions of 45 yards to WR Chris Olave and 41-yards to WR/RS Rashid Shaheed, bringing his 83 completions of 40-yards or more to sixth in the NFL among active QBs since coming into the league in 2014. His 305 yards brought him to 35,527 career passing yards, ranking 31st all-time in the NFL record books, surpassing Jim Kelly. His 23 completions brought his career total to 3,224, which rank 26th all-time in NFL record books, surpassing Matt Hasselbeck. Carr also became the 37th player to start a contest at the position for New Orleans and the 12th to win his first start with the club. **at Carolina (9/18):** Started and finished 21-of-36 passing for 228 yards and an INT. With his 228 passing yards, Carr surpassed Alex Smith in all-time passing yards with 35,755, ranking 30th all-time in





league history. Monday night's win also marked the fourth time Carr has led a team to a 2-0 start, previously doing so in 2017, 2020, and 2021 as a member of the Raiders. Carr also improved his record as a starter on Monday Night Football to 7-4. at Green Bay (9/24): Started and completed 13-of-18 passes for 103 yards and a TD with a 104.6 QBR. After being sacked in the third quarter, Carr suffered a shoulder injury and did not return to the game. vs. Tampa Bay (10/1): Started at QB and completed 23-of-37 passes for 127 yards.

CAREER HIGHS: Attempts - 59, at Tampa Bay (10/30/16); Completions - 40, at Tampa Bay (10/30/16); Completion Pct. - 91.20 (31-for-34), vs. Philadelphia (10/24/21); Passing Yards - 513, at Tampa Bay (10/30/16); Long Pass - 87, at LA Chargers (12/31/17); Interceptions - 3 (4x), last at Pittsburgh (12/24/22); Passing TDs - 4 (6x), last vs. Cleveland (9/30/18); Passer Rating - 140.2, vs. San Francisco (12/7/14); Rushes - 7 (2x), last vs. Denver (10/2/22); Rushing Yards - 58, vs. Houston (9/14/14); Long Rush - 41, vs. Houston (9/14/14); Rushing TDs - 1 (6x), last vs. Miami (12/26/20).

4 QB D	erek Carı															
							Passing						F	Rushing		
Date	Орр.	GP	ST	Comp	Att	Pct.	Yards	TD	INT	Lg	Rating	Att	Yds	Avg.	Lg	TD
9/10	TEN	Х	X	23	33	69.7%	305	1	1	45	96.1	3	4	1.3	7	0
9/18	@CAR	Х	X	21	36	58.3%	228	0	1	45	65.5	3	-4	-0.8	-1	0
9/24	@GB	Х	X	13	18	72.2%	103	1	0	27	104.6	0	0	0.0	0	0
10/1	ТВ	Х	Х	23	37	62.2%	127	0	0	20	68.2	2	1	0.5	2	0
2023	Season	4	4	80	124	64.5%	763	2	2	45	80.1	8	1	0.1	7	0
Saints	Career	4	4	80	124	64.5%	763	2	2	45	80.1	8	1	0.1	7	0
Caree	r Totals	146	146	3,281	5,082	64.6%	35,985	219	101	87	91.5	286	846	3.0	41	6

43 Ryan Connelly

Pos.: LB Ht.: 6-2 Wt.: 234 Exp.: 4 College: Wisconsin



Regular Season Career GP/GS: (32/3); **2023:** (1/1)

2023 REVIEW: vs. Tennessee (9/10): Gameday elevation from the practice squad. Rotated in at LB and on special teams. Placed on Injured Reserve (knee), 9/13.

ADDITIONAL STATS: Special Teams Tackles — (2020, 5), (2021, 3); Total: 8.

CAREER HIGHS: Tackles — 7, at Tampa Bay (9/22/19); **Solo Tackles** — 3 (2x), vs. Buffalo (9/15/19) and vs. Washington (9/29/19); **Sacks** — 1, vs. Washington (9/29/19); **Interceptions** — 1 (2x), at Tampa Bay (9/22/19) and vs. Washington (9/29/19); **Passes Defensed** — 1 (2x), at Tampa Bay (9/22/19) and vs. Washington (9/29/19).

43 LB	Ryan Conne	elly											
Date	Орр.	GP	ST	Solo	Ast	Total	Sac	k/Yds	INT	/Yds	PD	FF	FR
9/10	TEN	Х		0	0	0	0.0	0.0	0	0	0	0	0
2023	Season	1	0	0	0	0	0.0	0.0	0	0	0	0	0
Saints	Career	1	0	0	0	0	0.0	0.0	0	0	0	0	0
Caree	r Totals	32	3	11	10	21	1.0	2.0	2	18	2	0	0

11 Cameron Dantzler

Pos.: CB Ht.: 6-2 Wt.: 188 Exp.: 4 College: Mississippi State



2023 REVIEW: vs. Green Bay (9/24): Signed to the practice squad, (9/20). Gameday elevation from the practice squad. Appeared on special teams in his first game as a Saint. **vs. Tampa Bay (10/1):** Gameday elevation from the practice squad. Appeared on special teams.

CAREER HIGHS: Tackles — 7, at Tampa Bay (9/22/19); **Solo Tackles** — 3 (2x), vs. Buffalo (9/15/19) and vs. Washington (9/29/19); **Sacks** — 1, vs. Washington (9/29/19); **Interceptions** — 1 (2x), at Tampa Bay (9/22/19) and vs. Washington (9/29/19); **Passes Defensed** — 1 (2x), at Tampa Bay (9/22/19) and vs. Washington (9/29/19).

11 CB	Cameron D	antzl	er										
Date	Орр.	GP	ST	Solo	Ast	Total	Sac	k/Yds	INT	/Yds	PD	FF	FR
9/24	@GB	Х		0	0	0	0.0	0.0	0	0	0	0	0
10/1	ТВ	Х		0	0	0	0.0	0.0	0	0	0	0	0
2023	Season	2	0	0	0	0	0.0	0.0	0	0	0	0	0
Saints	Career	2	0	0	0	0	0.0	0.0	0	0	0	0	0
Caree	r Totals	37	26	125	23	148	0.0	0.0	3	0	17	3	2

56 Demario Davis

Pos.: LB Ht.: 6-2 Wt.: 248 Exp.: 12 College: Arkansas State

€

Regular Season Career GP/GS: (181/167); 2023: (4/4)

2023 REVIEW: vs. Tennessee (9/10): Started at MLB, recording a team-high 10 tackles (9 solo), including a tackle for loss. at Carolina (9/18): Started at MLB and tied for a team-high with seven tackles (4 solo), a fourth quarter third down sack, tackle for loss, and a QB hurry. Davis led the way for the Saints defense to hold Carolina to 17 points, marking the tenth consecutive game in which the defense held an opponent to less than 20 points, a franchise record. at Green Bay (9/24): Started at MLB and recorded three tackles (one solo) and a QB hurry. Davis' lone solo tackle on the afternoon brought his career total to 800. vs. Tampa Bay (10/1): Started at MLB and finished with five tackles (two solo).

ADDITIONAL STATS: Special Teams Tackles — (2012, 16); (2013, 6); (2014, 2); Total: 24.

CAREER HIGHS: Tackles - 15, vs. Kansas City (12/20/20); **Solo Tackles** - 11 (2x), vs. Pittsburgh (11/9/14) and vs. Miami (9/24/17); **Sacks** - 2 (4x), last vs. Cincinnati (10/16/22); **Interceptions** - 1 (3x), last at Tampa Bay (12/5/22); **Passes Defensed** - 4, at Tampa Bay (11/17/19); **Forced Fumbles** - 1 (3x), last vs. Atlanta (11/22/18); **Fumble Recoveries** - 1 (7x), last vs. Tampa Bay (9/18/22).

56 LB	Demario	Davis											
Date	Орр.	GP	ST	Solo	Ast	Total	Sac	k/Yds	INT	/Yds	PD	FF	FR
9/10	TEN	Х	Х	9	1	10	0.0	0.0	0	0	0	0	0
9/18	@CAR	Х	Х	4	3	7	1.0	5.0	0	0	0	0	0
9/24	@GB	Х	Х	1	2	3	0.0	0.0	0	0	0	0	0
10/1	ТВ	Х	Х	2	3	5	0.0	0.0	0	0	0	0	0
2023	Season	4	4	16	9	25	1.0	5.0	0	0	0	0	0
Saints	Career	85	85	373	206	579	23.5	178.5	2	5	34	2	2
Caree	r Totals	181	167	802	437	1239	37.0	270.0	3	5	51	3	7

55 Isaiah Foskey

Pos.: DE Ht.: 6-5 Wt.: 265 Exp.: R College: Notre Dame



2023 REVIEW: vs. Tennessee (9/10): Inactive. at Carolina (9/18): Saw action on defense and special teams in NFL debut. at Green Bay (9/24): Rotated in at DE and saw action on special teams. Recorded first NFL stats, finishing with four tackles (three solo). vs. Tampa Bay (10/1): Rotated in at DE and saw action on special teams, recording three tackles (one solo).

CAREER HIGHS: Tackles -4, at Green Bay (9/24/23); **Solo Tackles** -3, at Green Bay (9/24/23).

55 DE	Isaiah Fo	skey											
Date	Орр.	GP	ST	Solo	Ast	Total	Sac	k/Yds	INT	/Yds	PD	FF	FR
9/10	TEN						I	nactive	•				
9/18	@CAR	Х		0	0	0	0.0	0.0	0	0	0	0	0
9/24	@GB	Χ		3	1	4	0.0	0.0	0	0	0	0	0
10/1	ТВ	Х		1	2	3	0.0	0.0	0	0	0	0	0
2023	Season	3	0	4	3	7	0.0	0.0	0	0	0	0	0
Caree	r Totals	3	0	4	3	7	0.0	0.0	0	0	0	0	0

73 Max Garcia

Pos.: G Ht.: 6-4 Wt.: 309 Exp.: 9 College: Florida

Regular Season Career GP/GS: (109/59); 2023: (4/0)

2023 REVIEW: vs. Tennessee (9/10): Saw action on special teams. at Carolina (9/18): Saw action on special teams. at Green Bay (9/24): Saw action on special teams. vs. Tampa Bay (10/1): Rotated in at RG and saw action on special teams.

80 Jimmy Graham

Pos.: TE **Ht.:** 6-7 **Wt.:** 265 **Exp.:** 13 **College:** Miami (Fla.)

Regular Season Career GP/GS: (188/134); 2023: (4/1)

2023 REVIEW: vs. Tennessee (9/10): Rotated in at TE. **at Carolina (9/18):** Rotated in at TE. **at Green Bay (9/24):** Rotated in at TE and made his first catch as a Saint since 2014, an 8-yard TD catch in the first quarter. Graham's touchdown catch brought him to 53rd all time in receptions (714) and 17th all time in touchdown receptions (86), passing Lance Alworth, Hines Ward, and Paul Warfield. Graham's TD reception was his first since Dec. 2014 against Atlanta, spanning 8 years, 277 days, the fourth-longest span in team history between touchdowns. **vs. Tampa Bay (10/1):** Made his first start of the season at TE.

CAREER HIGHS: Receptions — 10 (5x), last vs. San Francisco (11/9/14); **Targets** — 16 (2x), last at Tampa Bay (9/15/13); **Receiving Yards** — 179, at Tampa Bay (9/15/13); **Long Reception** — 59, at Jacksonville (10/2/11); **Receiving TDs** — 2 (17x), last at Jacksonville (12/27/20).

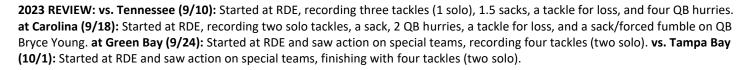
80 TE J	limmy G	rahan	n								
				Receiving							
Date	Орр.	GP	ST	Rec	Yds	Avg.	Lg	TD			
9/10	TEN	Х		0	0	0.0	0	0			
9/18	@CAR	Х		0	0	0.0	0	0			
9/24	@GB	Х		1	8	8.0	8	1			
10/1	ТВ	Х	Х	0	0	0.0	0	0			
2023 5	eason	4	1	1	8	8.0	8	1			
Saints	Career	82	52	387	4,760	12.3	59	53			
Career	Totals	188	134	714	8,514	11.9	59	86			



96 Carl Granderson

Pos.: DE Ht.: 6-5 Wt.: 261 Exp.: 5 College: Wyoming

Regular Season Career GP/GS: (58/11); 2023: (4/4)



ADDITIONAL STATS: Blocked Field Goals — (2021, 1); Total: 1; Special Teams Tackles — (2021, 1); Total: 1.

CAREER HIGHS: Tackles -7 (2x), vs. L.A. Rams (11/20/22) and vs. Atlanta (12/18/22); **Solo Tackles** -5, vs. Cleveland (12/24/22); **Sacks** -2, at Carolina (1/3/21). **Forced Fumbles** -1 (3x), vs. Tampa Bay (9/13/20), at Atlanta (12/6/20) and at Carolina (9/18/23); **Fumble Recoveries** -1, at Tampa Bay (12/5/22); **Passes Defensed** -1, vs. Green Bay, (9/27/20). **Blocked Field Goals** -1, at Carolina (9/19/21).

96 DE	Carl Gran	derso	on										
Date	Орр.	GP	ST	Solo	Ast	Total	Sac	k/Yds	INT	/Yds	PD	FF	FR
9/10	TEN	Х	Х	1	2	3	1.5	9.0	0	0	0	0	0
9/18	@CAR	Х	Х	2	0	2	1.0	3.0	0	0	0	1	0
9/24	@GB	Х	Х	2	2	4	0.0	0.0	0	0	0	0	0
10/1	TB	Х	Х	2	2	4	0.0	0.0	0	0	0	0	0
2023	Season	4	4	7	6	13	2.5	12.0	0	0	0	1	0
Caree	r Totals	58	11	66	48	114	17.0	108.5	0	0	1	3	1

48 J.T. Gray

Pos.: DB Ht.: 6-0 Wt.: 202 Exp.: 6 College: Mississippi State

Regular Season Career GP/GS: (70/0); **2023:** (3/0)

2023 REVIEW: vs. Tennessee (9/10): Inactive (shoulder). **at Carolina (9/18):** Made his season debut on special teams, recording one tackle. **at Green Bay (9/24):** Saw action on special teams and recorded two tackles. **vs. Tampa Bay (10/1):** Saw action at S and on special teams, finishing with one assisted tackle.

ADDITIONAL STATS: Special Teams Tackles — (2018, 2); (2019, 16); (2020, 7), (2021, 19), (2022, 12), (2023, 3); **Total: 59**; **Special Teams Fumble Recoveries** — (2019, 1); **Total: 1**.

CAREER HIGHS: Tackles -2 (2x), last at Carolina (9/25/22); **Solo Tackles** -1 (6x), last vs. Carolina (1/8/23); **Passes Defensed** -1, at Carolina (1/3/21); **Sacks** -1 (2x), vs Seattle (10/9/22) and vs. Carolina (1/8/23); **Special Teams Tackles** -3 (2x), last vs. Minnesota (10/2/2); **Blocked Punts** -1, at Chicago (10/20/19); **Special Teams Fumble Recoveries** -1, vs. Carolina (11/24/19).

48 DB	J.T. Gray													
Date	Орр.	GP	ST	Solo	Ast	Total	Sac	k/Yds	INT	/Yds	PD	FF	FR	
9/10	TEN		Inactive											
9/18	@CAR	Х		0	0	0	0.0	0.0	0	0	0	0	0	
9/24	@GB	Х		0	0	0	0.0	0.0	0	0	0	0	0	
10/1	ТВ	Х		0	1	1	0.0	0.0	0	0	0	0	0	
2023	Season	3	0	0	1	1	0.0	0.0	0	0	0	0	0	
Caree	r Totals	70	0	6	5	11	2.5	12.5	0	0	1	0	0	

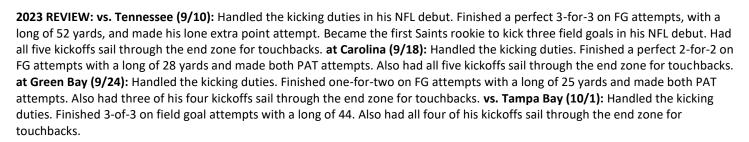




19 Blake Grupe

Pos.: K Ht.: 5-7 Wt.: 156 Exp.: R College: Notre Dame

Regular Season Career GP: (4); 2023: (4)



ADDITIONAL STATS: Touchbacks — (2023, 17); Total: 17.

CAREER HIGHS: Field Goals Made -3 (2x), vs. Tampa Bay (10/1/23) and vs. Tennessee (9/10/23); Field Goal Attempts -3 (2x), vs. Tampa Bay (10/1/23) and vs. Tennessee (9/10/23); Longest Field Goal Made -52, vs. Tennessee (9/10/23); PATs Made -2 (2x), last at Green Bay (9/24/23); Points -10, vs. Tennessee (9/10/23); Touchbacks -5 (2x), last at Carolina (9/18/23).

19 K BI	ake Grup	е																		
				Fi	eld Goals			1-	19	20-	29	30	-39	40	-49	50	0+	PA	Ts	
Date	Орр.	GP	M	Α	Pct.	Lg	Blk	M	Α	М	Α	M	Α	М	Α	М	Α	M	Α	Pts
9/10	TEN	Х	3	3	100.0%	52	0	0	0	1	1	1	1	0	0	1	1	1	1	10
9/18	@CAR	Х	2	2	100.0%	28	0	0	0	2	2	0	0	0	0	0	0	2	2	8
9/24	@GB	Х	1	2	50.0%	25	0	0	0	1	1	0	0	0	1	0	0	2	2	5
10/1	ТВ	Х	3	3	100.0%	44	0	0	0	0	0	2	2	1	1	0	0	0	0	9
2023	Season	4	9	10	90.0%	52	0	0	0	4	4	3	3	1	2	1	1	5	5	32
Caree	r Totals	4	9	10	90.0%	52	0	0	0	4	4	3	3	1	2	1	1	5	5	32

3 Jake Haener

Pos.: QB Ht.: 6-1 Wt.: 200 Exp.: R College: Fresno State

Regular Season Career GP: (0); 2023: (0)

2023 REVIEW: vs. Tennessee (9/10): Placed on Reserve/Suspended by Commissioner list, (9/8).

3 QB Ja	ake Haen	er														
							Passing						F	Rushing		
Date	Орр.	GP	ST	Comp	Att	Pct.	Yards	TD	INT	Lg	Rating	Att	Yds	Avg.	Lg	TD
9/10	TEN		Reserve/Suspended by Commissioner													
9/18	@CAR		Reserve/Suspended by Commissioner													
9/24	@GB					Res	erve/Suspe	nded b	y Com	miss	ioner					
10/1	ТВ					Res	erve/Suspe	nded b	y Com	miss	ioner					
2023	Season	0	0	0	0	#DIV/0!	0	0	0	0	0.0	0	0	#DIV/0!	0	0
Caree	r Totals	0	0	0	0	#DIV/0!	0	0	0	0	0.0	0	0	#DIV/0!	0	0





39 Lou Hedley

Pos.: P Ht.: 6-4 Wt.: 220 Exp.: R College: Miami (Fla.)



Regular Season Career GP: (4); 2023: (4)

2023 REVIEW: vs. Tennessee (9/10): Handled the punting and holding duties in his NFL debut. Punted five times for 241 yards (48.2 avg., 40.2 net) with a long of 52 yards and one downed inside the 20. **at Carolina (9/18):** Handled the punting and holding duties. Punted five times for 210 yards (42.0 avg., 35.0 net) with a long of 49 yards and two downed inside the 20. **at Green Bay (9/24):** Handled the punting and holding duties. Punted seven times for 293 yards (41.9 avg., 41.2 net) with a long of 49 yards and two downed inside the 20. **vs. Tampa Bay (10/2):** Handled the punting and holding duties. Punted four times for 162 yards (40.5 avg., 38.8 net) with a career-high three downed inside the 20 and a long of 52.

CAREER HIGHS: Punts -7, at Green Bay (9/24/23); **Yards** -293, at Green Bay (9/24/23); **Gross Punting Average** -48.2, at Tennessee (9/10/23); **Net Punting Average** -41.2, at Green Bay (9/24/23). **Punts Inside the 20-Yard Line** -3, vs. Tampa Bay (10/1/23); **Longest Punt** -52 (2x), vs. Tampa Bay (10/1/23) and vs. Tennessee (9/24/23).

39 P Lo	ou Hedley	/								
Date	Орр.	GP	No	Yds	Avg	Net	TB	In20	Lg	Blk
9/10	TEN	Х	5	241	48.2	40.2	0	1	52	0
9/18	@CAR	Х	5	210	42.0	35.0	1	2	49	0
9/24	@GB	Х	7	293	41.9	41.2	0	2	49	0
10/1	ТВ	Х	4	162	40.5	38.8	0	3	52	0
2023 9	Season	4	21	906	43.1	38.8	1	8	52	0
Caree	r Totals	4	21	906	43.1	38.8	1	8	52	0

7 Taysom Hill

Pos.: QB Ht.: 6-2 Wt.: 221 Exp.: 7 College: Brigham Young



Regular Season Career GP/GS: (85/36); **2023:** (4/2)

2023 REVIEW: vs. Tennessee (9/10): Rotated in at QB and saw action on special teams. Rushed three times for four yards and recorded one special teams tackle. at Carolina (9/18): Started at WR and saw action at QB, RB, TE, and on special teams. Finished the game 1-for-1 passing for 8 yards, had nine carries for 75 yards, and caught one pass for -1 yards. at Green Bay (9/24): Saw action on offense and special teams, appearing at QB, RB, and TE. Rushed four times for 12 yards and caught one pass for 9 yards. vs. Tampa Bay (10/1): Started at WR and appeared at QB, TE and special teams. Rushed four times for ten yards, caught one pass for seven yards, and completed his lone pass attempt for 13 yards.

ADDITIONAL STATS: Special Teams Tackles — (2017, 4), (2018, 6), (2019, 2), (2021, 1); (2023, 1); **Total: 14**; **Blocked Punts** — (2018, 1); **Total: 1**.

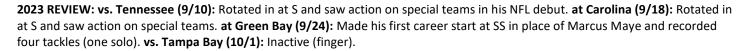
CAREER HIGHS: Passing Attempts — 41, vs. Dallas (12/2/21); Completions — 28, at Philadelphia (12/13/20); Passing Yards — 291, at Philadelphia (12/13/20); Long Completion — 70, vs. Dallas (12/2/21); Passing TDs — 2 (3x), last vs. Dallas (12/2/21); Interceptions — 4, vs. Dallas (12/2/21); Receptions — 3, vs. Arizona (10/27/19); Receiving Yards — 63, vs. Arizona (10/27/19); Long Reception — 45, at Carolina (12/29/19); Receiving TDs — 1 (9x), last at Tampa Bay (12/5/22); Rushes — 14, at Atlanta (12/6/20); Rushing Yards — 112, vs. Seattle (10/9/22); Long Rush — 60, vs. Seattle (10/9/22); Rushing TDs — 3, vs. Seattle (10/9/22); Kickoff Returns — 3 (2x), vs. Seattle (10/9/22) and at Atlanta (9/23/18); Kickoff Return Yards — 69, vs. Seattle (10/9/22); Long Kickoff Return — 47, vs. Cleveland (10/6/18); Special Teams Tackles — 2 (2x), last at Baltimore (10/21/18); Special Teams Fumble Recoveries — 1, vs. Seattle (10/9/22); Total: 1; Blocked Punts — 1, at Tampa Bay (12/9/18).

7 QB T	aysom F	lill																			
					R	ushing				Rec	eiving	J					Pas	sing			
Date	Орр.	GP	ST	Att	Yds	Avg.	Lg	TD	Rec	Yds	Avg.	Lg	TD	Comp	Att	Pct.	Yards	TD	INT	Lg	Rating
9/10	TEN	Х		3	4	1.3	4	0	0	0	0.0	0	0	0	0	0%	0	0	0	0	0
9/18	@CAR	Х	Х	9	75	8.3	19	0	1	-1	-1.0	-1	0	1	1	100%	8	0	0	8	100
9/24	@GB	Х		4	12	3.0	6	0	1	9	9.0	9	0	0	0	0%	0	0	0	0	0
10/1	ТВ	Х	Х	4	10	2.5	4	0	1	7	7.0	7	0	1	1	100%	13	0	0	13	118.8
2023 5	Season	4	2	20	101	5.1	19	0	3	15	5.0	9	0	2	2	100%	21	0	0	0	109.4
Career	Totals	85	36	337	1,859	5.5	60t	23	46	480	10.4	45t	9	187	289	64.7%	2,286	10	8	70t	88.8

31 Jordan Howden

Pos.: DB Ht.: 6-0 Wt.: 209 Exp.: R College: Minnesota

Regular Season Career GP/GS: (3/1); **2023:** (3/1)



31 DB	Jordan H	owde	n										
Date	Орр.	GP	ST	Solo	Ast	Total	Sac	k/Yds	INT	/Yds	PD	FF	FR
9/10	TEN	Х		0	0	0	0.0	0.0	0	0	0	0	0
9/18	@CAR	Х		0	0	0	0.0	0.0	0	0	0	0	0
9/24	@GB	Х	Х	1	3	4	0.0	0.0	0	0	0	0	0
10/1	TB						I	nactive)				
2023	Season	3	1	1	3	4	0.0	0.0	0	0	0	0	0
Caree	r Totals	3	1	1	3	4	0.0	0.0	0	0	0	0	0

74 James Hurst

Pos.: OL Ht.: 6-5 Wt.: 310 Exp.: 10 College: North Carolina

Regular Season Career GP/GS: (139/84); 2023: (4/4)

2023 REVIEW: vs. Tennessee (9/10): Started at LG. **at Carolina (9/18):** Started at LG, blocking for a rushing attack that gained 134 yards and two touchdowns. **at Green Bay (9/24):** Started at LG. Moved to RG for the remainder of the contest during the second quarter after Cesar Ruiz left (concussion). **vs. Tampa Bay (10/1):** Started at RG.

52 D'Marco Jackson

Pos.: LB Ht.: 6-1 Wt.: 233 Exp.: 2 College: Appalachian State

Regular Season Career GP/GS: (4/0); **2023:** (4/0)

2023 REVIEW: vs. Tennessee (9/10): Saw action on special teams in his NFL debut, recording two special teams tackles. at Carolina (9/18): Saw action on special teams. Recovered the onside kick at the end of the game to help New Orleans seal the victory and start 2-0 for the first time since 2013. at Green Bay (9/24): Saw action on special teams. vs. Tampa Bay (10/1): Saw action on special teams and recorded one tackle.

ADDITIONAL STATS: Special Teams Tackles — (2023, 3); Total: 3.



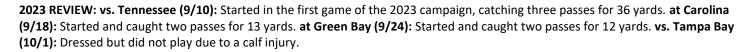


52 LB	D'Marco .	Jackso	on										
Date	Орр.	GP	ST	Solo	Ast	Total	Sac	k/Yds	INT	/Yds	PD	FF	FR
9/10	TEN	Х		0	0	0	0.0	0.0	0	0	0	0	0
9/18	@CAR	Х		0	0	0	0.0	0.0	0	0	0	0	0
9/24	@GB	Х		0	0	0	0.0	0.0	0	0	0	0	0
10/1	ТВ	Х		0	0	0	0.0	0.0	0	0	0	0	0
2023	Season	4	0	0	0	0	0.0	0.0	0	0	0	0	0
Caree	r Totals	4	0	0	0	0	0.0	0.0	0	0	0	0	0

83 Juwan Johnson

Pos.: TE Ht.: 6-4 Wt.: 233 Exp.: 4 College: Oregon

Regular Season Career GP/GS: (40/21); 2023: (3/3)



ADDITIONAL STATS: Special Teams Tackles — (2022, 1); Total: 1.

CAREER HIGHS: Receptions — 5 (3x), at Arizona (10/20/22), at Pittsburgh (11/13/22) and at Philadelphia (1/1/23); **Receiving Yards** — 67, vs. Atlanta (12/18/22); **Long Reception** — 41, vs. Baltimore (11/7/22); **TD Receptions** — 2 (3x), last vs. Atlanta (12/18/22). **Special Teams Tackles** — 1, at Carolina (9/25/22).

83 TE .	luwan Jo	hnso	n					
					Rec	eiving	l	
Date	Орр.	GP	ST	Rec	Yds	Avg.	Lg	TD
9/10	TEN	Х	Х	3	36	12.0	27	0
9/18	@CAR	Х	Х	2	13	6.5	8	0
9/24	@GB	Х	Х	2	12	6.0	7	0
10/1	ТВ		Dre	ssed	but did	not p	lay	
2023 5	Season	3	3	7	61	8.7	27	0
Career	Totals	40	21	66	767	11.6	42	11

28 Lonnie Johnson Jr.

Pos.: CB Ht.: 6-2 Wt.: 213 Exp.: 5 College: Kentucky

Regular Season Career GP/GS: (60/19); **2023:** (4/0)

2023 REVIEW: vs. Tennessee (9/10): Saw action on special teams in his Saints debut, recording one tackle. at Carolina (9/18): Saw action on special teams, recording one tackle. at Green Bay (9/24): Saw action on special teams and rotated in at safety. Recorded one assisted tackle, one pass defense, and an interception, the first of his Saints tenure. vs. Tampa Bay (10/1): Rotated in at safety and also saw action on special teams, recording one pass defense. Left the game with a hamstring injury in the second quarter and did not return.

ADDITIONAL STATS: Special Teams Tackles — (2019, 3); (2020, 6), (2021, 4), (2022, 2); (2023, 2); Total: 17.

CAREER HIGHS: Tackles -11, vs. Cincinnati (12/27/20); **Solo Tackles** -7 (2x), at Indianapolis (10/20/19) and at Indianapolis (12/20/20); **Interceptions** -1 (4x), last at Green Bay (9/24/23); **Long Interception Return** -32, at Buffalo (10/3/21); **Interception Return TDs** -0; **Passes Defensed** -2, at Kansas City (10/13/19); **Special Teams Tackles** -2 (2x), last at Chicago (12/13/20).

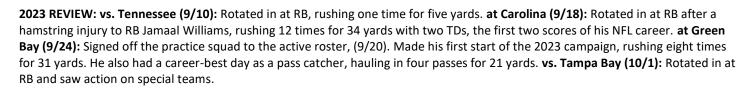


28 CB	Lonnie Jo	hnso	n Jr.										
Date	Орр.	GP	ST	Solo	Ast	Total	Sac	k/Yds	INT	/Yds	PD	FF	FR
9/10	TEN	Х		0	0	0	0.0	0.0	0	0	0	0	0
9/18	@CAR	Х		0	0	0	0.0	0.0	0	0	0	0	0
9/24	@GB	Х		0	1	1	0.0	0.0	1	0	1	0	0
10/1	ТВ	Х		0	0	0	0.0	0.0	0	0	1	0	0
2023	Season	4	0	0	1	1	0.0	0.0	1	0	2	0	0
Saints	Career	4	0	0	1	1	0.0	0.0	1	0	2	0	0
Caree	r Totals	60	19	122	47	169	0.0	0.0	4	47	15	0	0

34 Tony Jones Jr.

Pos.: RB Ht.: 5-11 Wt.: 224 Exp.: 3 College: Notre Dame

Regular Season Career GP/GS: (22/6); **2023:** (4/1)



ADDITIONAL STATS: Miscellaneous Tackles — (2023, 1); Total: 1.

CAREER HIGHS: Rushes - 16, vs. Buffalo (11/25/21); Rushing Yards - 50, vs. Green Bay (9/12/21); Long Rush - 19, at Green Bay (9/24/23); Rushing TDs - 2, at Carolina (9/18/23); Receptions - 4, at Green Bay (9/24/23); Receiving Yards - 21, at Green Bay (9/24/23); Long Reception - 19, at N.Y. Jets (12/12/21).

34 RB	Tony Jor	nes Jr											
					F	Rushing				Rec	eiving	l	
Date	Орр.	GP	ST	Att	Yds	Avg.	Lg	TD	Rec	Yds	Avg.	Lg	TD
9/10	TEN	X		1	5	5.0	5	0	0	0	0.0	0	0
9/18	@CAR	Х		12	34	2.8	6	2	0	0	0.0	0	0
9/24	@GB	Х	Х	8	31	3.9	19	0	4	21	5.3	10	0
10/1	ТВ	Х		0	0	0.0	0	0	0	0	0.0	0	0
2023 5	Season	4	1	21	70	3.3	19	2	4	21	5.3	10	0
Saints	Career	18	6	80	233	2.9	19	2	11	62	5.6	19	0
Career	Totals	22	6	88	249	2.8	19	2	14	80	5.7	19	0

94 Cameron Jordan

Pos.: DE Ht.: 6-4 Wt.: 287 Exp.: 13 College: California

Regular Season Career GP/GS: (196/195); 2023: (4/4)

2023 REVIEW: vs. Tennessee (9/10): Started at LDE, recording five tackles (2 solo), a half sack, two pass defenses and a QB hurry, leading a defensive line that forced Titans QB Ryan Tannehill into a career-low 28.8 passer rating. at Carolina (9/18): Started at LDE and played in his 205th career game (regular season/postseason combined), moving him into a tie with P Thomas Morstead for second place on the team's games played list. Finished Monday night's contest with four tackles (one solo) along with a QB hurry. at Green Bay (9/24): Started at LDE. Sunday's contest marked Jordan's 206th game as a Saint (regular season/postseason combined), passing Morstead for sole possession of second place on the franchise's all-time games played list. Also made his 195th regular season appearance in Green Bay, putting him in a tie for third with HOF LB Rickey Jackson for regular season games played by a Saint. vs. Tampa Bay (10/1): Started at LDE and registered four tackles (four solo) and a QB hit. Made his 196th regular season





appearance, the most by a Saints defender and tied for second in franchise history with Pro Football Hall of Fame K Morten Andersen.

ADDITIONAL STATS: Blocked Field Goals — (2015, 1); **Total: 1.**

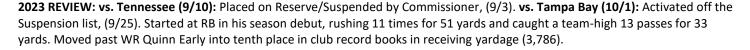
CAREER HIGHS: Tackles - 13, vs. Washington (9/9/12); **Sacks** - 4, at Atlanta (11/28/19); **Interceptions** - 1 (2x), last vs. Detroit (10/15/17); **Long Interception Return** - 6, at Pittsburgh (11/30/14); **Interception Return TDs** - 1, vs. Detroit (10/15/17); **Passes Defensed** - 4, vs. N.Y. Jets (12/17/17); **Forced Fumbles** - 1 (15x), last at Philadelphia (1/1/23); **Fumble Recoveries** - 1 (10x), last at. L.A. Rams (9/15/19); **Blocked Field Goals** - 1, vs. Atlanta (1/3/16).

94 DE	Cameron	Jord	an										
Date	Орр.	GP	ST	Solo	Ast	Total	Sack	c/Yds	INT	Yds	PD	FF	FR
9/10	TEN	Χ	Χ	2	თ	5	0.5	0.0	0	0	2	0	0
9/18	@CAR	Х	Х	1	3	4	0.0	0.0	0	0	0	0	0
9/24	@GB	Х	Х	0	0	0	0.0	0.0	0	0	0	0	0
10/1	ТВ	Х	Х	3	1	4	0.0	0.0	0	0	0	0	0
2023	Season	4	4	6	7	13	0.5	0.0	0	0	2	0	0
Caree	r Totals	196	195	465	281	746	116.0	771.5	2	6	62	15	10

41 Alvin Kamara

Pos.: RB Ht.: 5-10 Wt.: 215 Exp.: 7 College: Tennessee

Regular Season Career GP/GS: (89/59); **2023:** (1/1)



ADDITIONAL STATS: Two-Point Conversions — (2017, 1), (2018, 3); Total: 4; Fumble Recoveries — (2020, 2), (2021, 1); Total: 3; Miscellaneous Tackles — (2020, 1), (2021, 1); Total: 2.

CAREER HIGHS: Receptions - 15, at Atlanta (9/23/18); Receiving Yards - 139, vs. Green Bay (9/27/20); Long Reception - 54, vs. Seattle (10/9/22); Receiving TDs - 2 (2x), vs. Green Bay (9/27/20) and vs. Las Vegas (10/30/22); Rushes - 30, at Atlanta (1/9/22); Rushing Yards - 155, vs. Minnesota (12/25/20); Long Rush - 74, at L.A. Rams (11/26/17); Rushing TDs - 6-Tied NFL Record, vs. Minnesota (12/25/20); Total TDs - 6 - Tied NFL Record, vs. Minnesota (12/25/20); Total Yards From Scrimmage - 197, vs. Green Bay (9/27/20); Punt Returns - 3 (4x), last at Washington (10/10/21); Punt Return Yards - 32, at Tampa Bay (11/17/19); Long Punt Return - 27, at Tampa Bay (11/17/19); Kickoff Returns - 4, at Tampa Bay (12/31/17); Kickoff Return Yards - 155, at Tampa Bay (12/31/17); Long Kickoff Return - 106, at Tampa Bay (12/31/17); Total TDs - 6-Tied NFL Record, vs. Minnesota (12/25/20).

41 RB	Alvin Ka	mara											
					Rus	hing				F	Receiving		
Date	Орр.	GP	ST	Att	Yds	Avg.	Lg	TD	Rec	Yds	Avg.	Lg	TD
9/10	TEN				Reser	ve/Su	spend	ded b	y Com	mission	er		
9/18	@CAR				Reser	ve/Su	spend	ded b	y Com	mission	er		
9/24	@GB				Reser	ve/Su	spend	ded b	y Com	mission	er		
10/1	ТВ	Х	Х	11	51	4.6	13	0	13	33	2.5	12	0
2023 S	eason	1	1	11	51	4.6	13	0	13	33	2.5	12	0
Career	Totals	89	59	1,146	5,186	4.5	74	49	443	3,786	8.5	54	22



Regular Season Career GP/GS: (22/4); 2023: (4/2)

2023 REVIEW: vs. Tennessee (9/10): Rotated in at WR. **at Carolina (9/18):** Rotated in at WR. **at Green Bay (9/24):** Made his first start of the 2023 campaign and saw action on special teams. **vs. Tampa Bay (10/1):** Started at WR and saw action on special teams.

ADDITIONAL STATS: Special Teams Tackles — (2018, 1); **Total: 1**.

CAREER HIGHS: Receptions -3 (2x), last at N.Y. Giants (10/24/21); Receiving Yards -45, at Cincinnati (11/18/18); Long Reception -42, at Cincinnati (11/11/18); Receiving TDs -1 (2x), vs. Atlanta (11/22/18) and at Dallas (11/29/18); Special Teams Tackles -1, at Cincinnati (11/18/18).

18 WR	Keith Ki	rkwo	od					
					Rec	eiving	l	
Date	Орр.	GP	ST	Rec	Yds	Avg.	Lg	TD
9/10	TEN	Х		0	0	0.0	0	0
9/18	@CAR	Х		0	0	0.0	0	0
9/24	@GB	Х	Х	0	0	0.0	0	0
10/1	ТВ	Х	Х	0	0	0.0	0	0
2023 5	Season	4	2	0	0	0.0	0	0
Saints	Career	19	4	16	240	15.0	42	2
Career	Totals	22	4	19	257	13.5	42	2

92 Tanoh Kpassagnon

Pos.: DE Ht.: 6-7 Wt.: 289 Exp.: 7 College: Villanova

Regular Season Career GP/GS: (88/34); **2023:** (4/0)

2023 REVIEW: vs. Tennessee (9/10): Rotated in along the defensive line and saw action on special teams. Finished with one solo tackle and two QB hurries. at Carolina (9/18): Rotated in along the defensive line and saw action on special teams. Finished Monday night's contest with one tackle. at Green Bay (9/24): Rotated along the defensive line and saw action on special teams. vs. Tampa Bay (10/1): Rotated along the defensive line and saw action on special teams.

ADDITIONAL STATS: Special Teams Tackles — (2017, 1); Total: 1; Blocked Field Goals — (2019, 1); Total: 1.

CAREER HIGHS: Tackles -7, at Denver (12/31/17); **Solo Tackles** -5, vs. Baltimore (11/7/22); **Sacks** -2 (2x), at Denver (12/31/17) and vs. Green Bay (10/27/19); **Passes Defensed** -1 (7x), last at Washington (10/10/21); **Forced Fumbles** -1, at Oakland (11/29/18); **Fumble Recoveries** -1, at Tennessee (11/10/19); **Special Teams Tackles** -1, at N.Y. Jets (12/3/17).

92 DE	Tanoh Kp	assag	non										
Date	Opp.	GP	ST	Solo	Ast	Total	1		INT	/Yds	PD	FF	FR
9/10	TEN	Х		1	0	1	0.0	0.0	0	0	0	0	0
9/18	@CAR	Х		0	1	1	0.0	0.0	0	0	0	0	0
9/24	@GB	Х		0	0	0	0.0	0.0	0	0	0	0	0
10/1	TB	Х		0	0	0	0.0	0.0	0	0	0	0	0
2023	Season	4	0	1	1	2	0.0	0.0	0	0	0	0	0
Saints	Career	27	10	30	18	48	6.0	51.0	0	0	2	1	0
Caree	r Totals	88	34	81	41	122	13.0	118.0	0	0	7	2	1



Regular Season Career GP/GS: (84/84); 2023: (4/4)

2023 REVIEW: vs. Tennessee (9/10): Started at CB, recording two solo tackles, four passes defensed, and an interception, the 15th of his career to move into a tie for eighth in club record books. at Carolina (9/18): Started at CB, recording five tackles (three solo) along with a pass breakup. at Green Bay (9/24): Started at CB, recording seven tackles (four solo) and one pass defense. vs. Tampa Bay (10/1): Started at CB, finishing with five solo tackles.

CAREER HIGHS: Tackles - 12, at Seattle (9/22/19); **Solo Tackles** - 10, at. Seattle (9/22/19); **Interceptions** - 1 (15x), last vs. Tennessee (9/10/23); **Long Interception Return** - 33, at Atlanta (12/7/17); **Passes Defensed** - 6, at Washington (10/10/21); **Forced Fumbles** - 1 (5x), last at Tampa Bay (11/29/18); **Fumble Recoveries** - 1 (5x), last at Tampa Bay (12/19/21).

23 CB	Marshon	Latti	mor	е									
Date	Орр.	GP	ST	Solo	Ast	Total	Sac	k/Yds	INT	/Yds	PD	FF	FR
9/10	TEN	Х	Х	2	0	2	0.0	0.0	1	0	4	0	0
9/18	@CAR	Х	Х	3	2	5	0.0	0.0	0	0	1	0	0
9/24	@GB	Х	Х	4	3	7	0.0	0.0	0	0	1	0	0
10/1	TB	Х	Х	5	0	5	0.0	0.0	0	0	0	0	0
2023	Season	4	4	14	5	19	0.0	0.0	1	0	6	0	0
Caree	r Totals	84	84	279	67	346	0.0	0.0	15	145	84	5	5

16 Jake Luton

Pos.: QB Ht.: 6-6 Wt.: 224 Exp.: 1 College: Oregon State



Regular Season Career GP/GS: (3/3); **2023:** (0/0)

2023 REVIEW: vs. Tampa Bay (10/1): Signed off Carolina's practice squad to the active roster, (9/26). Inactive.

16 QB	Jake Luto	n														
							Passing						F	Rushing		
Date	Орр.	GP	ST	Comp	Att	Pct.	Yards	TD	INT	Lg	Rating	Att	Yds	Avg.	Lg	TD
10/1	ТВ				Inactive											
2023	10/1 TB 2023 Season 0 0			0	0	#DIV/0!	0	0	0	0	0.0	0	0	#DIV/0!	0	0
Saints	s Career	0	0	0	0	#DIV/0!	0	0	0	73t	0.0	0	0	#DIV/0!	0	0
Caree	r Totals	3	3	60	110	54.5%	624	2	6	73t	54.5	1	13	13.0	13	0

32 Tyrann Mathieu

Pos.: S Ht.: 5-9 Wt.: 190 Exp.: 11 College: Louisiana State



Regular Season Career GP/GS: (150/141); **2023:** (4/4)

2023 REVIEW: vs. Tennessee (9/10): Started at FS in the season opener and recorded five tackles (3 solo) to surpass 700 career stops. **at Carolina (9/18):** Started at FS and recorded five tackles (three solo) to help lead the Saints defense to hold Carolina to 17 points, marking the tenth consecutive game in which the defense held an opponent to less than 20 points, a franchise record. **at Green Bay (9/24):** Started at FS, recording four tackles (two solo) and one pass defense. **vs. Tampa Bay (10/1):** Started at FS in his 150th regular season appearance, finishing with five tackles (three solo).

ADDITIONAL STATS: Special Teams Tackles — (2013, 1), (2017, 4); Total: 5.


CAREER HIGHS: Tackles -13, at San Francisco (11/25/15); **Solo Tackles** -11 (2x), at San Francisco (11/25/15) and vs. San Francisco (10/1/17); **Tackles for Loss** -3, vs. Baltimore (10/26/15); **Sacks** -1 (11x), last vs. Atlanta (12/18/22); **Interceptions** -2 (3x), last at Baltimore (9/19/21); **Passes Defensed** -3 (5x), last at Baltimore (9/19/21); **Forced Fumbles** -1 (5x), last vs. Carolina (1/8/23); **Fumble Recoveries** -1 (7x), last at Atlanta (9/11/22); **Special Teams Tackles** -1 (5x), last at Seattle (12/31/17).

32 S T	yrann Ma	thieu											
Date	Орр.	GP	ST	Solo	Ast	Total	Sac	k/Yds	INT	/Yds	PD	H	FR
9/10	TEN	Х	Χ	3	2	5	0.0	0.0	0	0	0	0	0
9/18	@CAR	Х	Х	3	2	5	0.0	0.0	0	0	0	0	0
9/24	@GB	Х	Х	2	2	4	0.0	0.0	0	0	1	0	0
10/1	ТВ	Х	Х	3	2	5	0.0	0.0	0	0	0	0	0
2023	Season	4	4	11	8	19	0.0	0.0	0	0	1	0	0
Saints	Career	21	21	75	35	110	1.0	0.0	3	44	9	1	1
Caree	r Totals	150	141	595	121	716	11.0	78.0	29	379	91	5	7

6 Marcus Maye

Pos.: S Ht.: 6-0 Wt.: 207 Exp.: 7 College: Florida

Regular Season Career GP/GS: (72/72); 2023: (2/2)



2023 REVIEW: vs. Tennessee (9/10): Started at SS, recording six tackles (five solo), one pass defense, and a crucial interception to stop the Titans offensive momentum. **at Carolina (9/18):** Started at SS and tied a team-high with seven tackles (team-high six solo) and a sack, helping lead Saints defense to hold Carolina to 17 points, marking the tenth consecutive game in which the defense held an opponent to less than 20 points, a franchise record. **at Green Bay (9/24):** Placed on Reserve/Suspended by Commissioner, (9/20).

CAREER HIGHS: Tackles - 12, at New England (10/24/21); **Solo Tackles** - 8 (3x), last at Tampa Bay (12/5/22); **Sacks** - 2, at Buffalo (9/13/20); **Tackles for Loss** - 2 (2x), at Buffalo (9/13/20) and vs. New England (9/19/21); **Interceptions** - 1 (7x), last vs. Tennessee (9/10/23); **Passes Defensed** - 2 (5x), last vs. Atlanta (12/18/22); **Forced Fumbles** - 1 (5x), last at Atlanta (9/11/22); **Fumble Recoveries** - 1, vs. Las Vegas (12/6/20).

6 S M	arcus May	уe											
Date	Орр.	GP	ST	Solo	Ast	Total	Sac	k/Yds	INT	/Yds	PD	FF	FR
9/10	TEN	Х	Х	5	1	6	0.0	0.0	1	5	1	0	0
9/18	@CAR	Х	Х	6	1	7	1.0	0.0	0	0	0	0	0
9/24	@GB		X 6 1 7 1.0 0.0 0 0 0 0 0 0 0 0										
10/1	TB				Res	erve/S	uspei	nded by	y Co	mmis	sioner		
2023	Season	2	2	11	2	13	1.0	0.0	1	5	1	0	0
Saints	Career	12	12	53	20	73	1.0	0.0	1	5	3	1	0
Caree	r Totals	72	72	274	107	381	4.5	19.0	7	153	27	5	1

78 Erik McCoy

Pos.: C/G **Ht.:** 6-4 **Wt.:** 315 **Exp.:** 5 **College:** Texas A&M

Regular Season Career GP/GS: (61/61); 2023: (4/4)

2023 REVIEW: vs. Tennessee (9/10): Started at C. at Carolina (9/18): Started at C, blocking for a rushing attack that gained 134 yards and two touchdowns. at Green Bay (9/24): Started at C. vs. Tampa Bay (10/1): Started at C.

33 Kirk Merritt

Pos.: RB Ht.: 6-1 Wt.: 214 Exp.: 1 College: Arkansas State





Regular Season Career GP/GS: (8/0); **2023:** (1/0)

2023 REVIEW: vs. Tennessee (9/10): Saw action on special teams. **at Carolina (9/18):** Inactive. Waived, (9/19). Re-signed to the practice squad, (9/21). Released from the practice squad, (9/26).

33 RB	Kirk Mer	rritt											
					ı	Rushing	j			Rec	eiving		
Date	Орр.	GP	ST	Att	Yds	Avg.	Lg	TD	Rec	Yds	Avg.	Lg	TD
9/10	TEN	Х		0	0	0.0	0	0	0	0	0.0	0	0
9/18	@CAR						Ina	ctiv	е				
2023 5	2023 Season 1			0	0	0.0	0	0	0	0	0.0	0	0
Saints	Saints Career 5 (0	0	0.0	23	0	0	0	0.0	0	0
Career	Saints Career Career Totals			0	0	0.0	44t	0	1	13	13.0	13	0

25 Kendre Miller

Pos.: RB Ht.: 6-0 Wt.: 220 Exp.: R College: TCU



2023 REVIEW: vs. Tennessee (9/10): Declared inactive (hamstring). at Carolina (9/18): Declared inactive (hamstring). at Green Bay (9/24): Made his NFL debut, leading the team in rushing with nine attempts for 34 yards. Also caught one pass for no gain. vs. Tampa Bay (10/1): Rotated in at RB, finishing with one carry for three yards and a reception for five yards.

CAREER HIGHS: Rushes -9, at Green Bay (9/24/23); **Rushing Yards** -34, at Green Bay (9/24/23); **Long Rush** -10, at Green Bay (9/24/23).

25 RB	Kendre I	Miller												
					F	Rushing				Rec	eiving	J		
Date	Орр.	GP	ST	Att	Yds	Avg.	Lg	TD	Rec	Yds	Avg.	Lg	TD	
9/10	TEN		Inactive											
9/18	@CAR		Inactive											
9/24	@GB	Х		9	34	3.8	10	0	1	0	0.0	0	0	
10/1	ТВ	Х		1	3	3.0	3	0	1	5	0.0	5	0	
2023 5	Season	2	0	10	37	3.7	10	0	2	5	2.5	5	0	
Saints	Saints Career 2 0				37	3.7	10	0	2	5	2.5	5	0	
Career	Totals	2	0	10	37	3.7	10	0	2	5	2.5	5	0	

87 Foster Moreau

Pos.: TE Ht.: 6-4 Wt.: 250 Exp.: 5 College: Louisiana State

Regular Season Career GP/GS: (63/36); **2023:** (2/2)

2023 REVIEW: vs. Tennessee (9/10): Started at TE. **at Carolina (9/18):** Started at TE and caught two passes for 20 yards, his first receptions as a member of the Black and Gold. **at Green Bay (9/24):** Inactive (ankle). **vs. Tampa Bay (10/1):** Inactive (ankle).

ADDITIONAL STATS: Special Teams Tackles — (2019, 3), (2020, 2), (2021, 2); **Total: 7**.

CAREER HIGHS: Receptions - 7, at Cleveland (12/20/21); **Receiving Yards** - 67, vs. Denver (12/26/21); **Long Reception** - 47t, vs. Indianapolis (12/13/20); **Receiving TDs** - 1 (12x), last at Seattle (11/27/22).





87 TE I	Foster M	orea	J						
					Rec	eiving	J		
Date	Орр.	G	ST	Rec	Yds	Avg.	Lg	TD	
9/10	TEN	X	X	0	0	0.0	0	0	
9/18	9/18 @CAR X X 2 20 10.0 14 0								
9/24	@GB			l	nactive)			
10/1	ТВ			l	nactive)			
2023 5	Season	2	2	2	20	10.0	14	0	
Saints	Career	2	2	2	20	10.0	14	0	
Career	Totals	63	36	93	1,127	12.1	47t	12	

12 Chris Olave

Pos.: WR Ht.: 6-0 Wt.: 187 Exp.: 2 College: Ohio State

Regular Season Career GP/GS: (19/12); 2023: (4/3)

2023 REVIEW: vs. Tennessee (9/10): Started and led the team in receiving in the season opener, hauling in eight passes for 112 yards. at Carolina (9/18): Started and caught six passes for a team-high 86 yards, including a third quarter 42-yard grab. at Green Bay (9/24): Led the team in receiving with eight catches for 104 yards, his second game 100-yard game of the 2023 campaign and fifth career. vs. Tampa Bay (10/1): Started and finished with one catch for four yards.

ADDITIONAL STATS: Two-Point Conversions — (2022, 1); Total: 1.

CAREER HIGHS: Receptions — 9, at Carolina (9/25/22); Receiving Yards — 147, at Carolina (9/25/22); Long Reception — 53, vs. Los Angeles Rams (11/20/22); Receiving TDs — 1 (4x), last vs Carolina (1/8/23).

12 WR	Chris O	lave						
					Rec	eiving	ı	
Date	Орр.	GP	ST	Rec	Yds	Avg.	Lg	TD
9/10	TEN	X	Х	8	112	14.0	45	0
9/18	@CAR	Х	Х	6	86	14.3	42	0
9/24	@GB	Х		8	104	13.0	28	0
10/1	ТВ	Х	Х	1	4	4.0	4	0
2023 5	eason	4	3	23	306	13.3	45	0
Career	Totals	19	12	95	1,348	14.2	53t	4

75 Andrus Peat

Pos.: G/T Ht.: 6-7 Wt.: 316 Exp.: 9 College: Stanford

Regular Season Career GP/GS: (99/91); **2023:** (4/1)

2023 REVIEW: vs. Tennessee (9/10): Saw action on special teams. at Carolina (9/18): Saw action on offense and special teams. at Green Bay (9/24): Saw action along the offensive line and on special teams. Shifted to LG in the second quarter after Cesar Ruiz left the game due to a concussion. vs. Tampa Bay (10/1): Made his first start of the 2023 campaign at LG. Left the game in the third quarter with a concussion and did not return.

70 Trevor Penning

Pos.: T Ht.: 6-7 Wt.: 325 Exp.: 2 College: Northern Iowa





Regular Season Career GP/GS: (10/5); **2023:** (4/4)

2023 REVIEW: vs. Tennessee (9/10): Started at LT. at Carolina (9/18): Started at LT, blocking for a rushing attack that gained 134 yards and two TDs. at Green Bay (9/24): Started at LT. vs. Tampa Bay (10/1): Started at LT.

17 A.T. Perry

Pos.: WR Ht.: 6-5 Wt.: 205 Exp.: R College: Wake Forest



Regular Season Career GP/GS: (0/0); **2023:** (0/0)

2023 REVIEW: vs. Tennessee (9/10): Inactive. at Carolina (9/18): Inactive. at Green Bay (9/24): Inactive. vs. Tampa Bay (10/1): Inactive.

17 WR	A.T. Pei	rry										
					Rec	eiving	l					
Date	Орр.	GP	ST	Rec	Yds	Avg.	Lg	TD				
9/10 TEN Inactive												
9/18	9/18 @CAR Inactive											
9/24	@GB			lı	nactive	;						
10/1	ТВ			l	nactive	;						
2023 5	Season	0	0	0	0	0.0	0	0				
Career	Totals	0	0	0	0	0.0	0	0				

91 Kyle Phillips

Pos.: DE Ht.: 6-4 Wt.: 277 Exp.: 4 College: Tennessee



Regular Season Career GP/GS: (29/8); 2023: (0/0)

2023 REVIEW: at Carolina (9/18): Signed off the practice squad to the active roster, (9/13). Inactive. **at Green Bay (9/24):** Inactive. **vs. Tampa Bay (10/1):** Inactive.

CAREER HIGHS: Tackles -7 (2x), vs. Dallas (10/13/19) and vs. New England (10/21/19); **Solo Tackles** -4, vs. New England (10/21/19); **Passes Defensed** -1, at Philadelphia (10/6/19).

91 DE	Kyle Phill	lips											
Date	Орр.	GP	GP ST Solo Ast Total Sack/Yds INT/Yds PD FF FR										
9/18	@CAR		Inactive										
9/24	@GB						I	nactive)				
10/1	ТВ						I	nactive)				
2023	Season	0	0	0	0	0	0.0	0.0	0	0	0	0	0
Saints Career 0 0 0 0 0 0 0.0 0.0 0 0 0 0													
Caree	r Totals	29	8	34	31	65	2.5	14.0	0	0	1	0	0

46 Adam Prentice
Pos.: RB Ht.: 6-0 Wt.: 245 Exp.: 3 College: South Carolina



Regular Season Career GP/GS: (22/6); 2023: (4/1)

2023 REVIEW: vs. Tennessee (9/10): Saw action on offense and special teams. Recorded one tackle. at Carolina (9/18): Saw action on offense and special teams. at Green Bay (9/24): Made his first start of the 2023 campaign at FB and saw action on special teams. vs. Tampa Bay (10/1): Appeared at FB and on special teams, finishing with one carry for five yards and a fumble.

ADDITIONAL STATS: Miscellaneous Tackles — (2021, 1); Total: 1; Special Teams Tackles — (2021, 1); (2022, 3) (2023, 1); Total: 5.

CAREER HIGHS: Receptions -1, (6x) last at Philadelphia (1/1/23); **Receiving Yards** -10, vs. Buffalo (11/25/21); **Long Reception** -10, vs. Buffalo (11/25/21); **Rushes** -2, at Cleveland (12/24/22); **Rushing Yards** -5 (2x), at Cleveland (12/24/22) and vs. Tampa Bay (10/2/23); **Long Rush** -5, vs. Tampa Bay (10/1/23); **Rushing TDs** -0; **Total TDs** -0; **Total Yards From Scrimmage** -10, vs. Buffalo (11/25/21).

46 RB	Adam Pr	entic	e										
					F	Rushing				Rec	eiving	j	
Date	Орр.	GP	ST	Att	Yds	Avg.	Lg	TD	Rec	Yds	Avg.	Lg	TD
9/10	TEN	Х		0	0	0.0	0	0	0	0	0.0	0	0
9/18	@CAR	Х		0	0	0.0	0	0	0	0.0	0	0	
9/24	@GB	Х	Х	0	0	0.0	0	0	0	0	0.0	0	0
10/1	TB	Х		1	5	5.0	5	0	0	0	0.0	0	0
2023 S	Season	4	1	1	5	5.0	5	0	0	0	0.0	0	0
Career	Totals	22	6	8	19	2.4	5	0	6	25	4.2	0	0

71 Ryan Ramcyzk

Pos.: T Ht.: 6-6 Wt.: 314 Exp.: 7 College: Wisconsin

Regular Season Career GP/GS: (93/93); **2023:** (4/4)

2023 REVIEW: vs. Tennessee (9/10): Started at RT. **at Carolina (9/18):** Started at RT, blocking for a rushing attack that gained 134 yards and two TDs. **at Green Bay (9/24):** Started at RT. **vs. Tampa Bay (10/1):** Started at RT.

97 Malcolm Roach

Pos.: DL Ht.: 6-3 Wt.: 290 Exp.: 4 College: Texas

Regular Season Career GP/GS: (33/5); **2023:** (4/0)

2023 REVIEW: vs. Tennessee (9/10): Rotated in on defense and special teams, recording two assisted tackles. at Carolina (9/18): Rotated in on defense and special teams, recording two assisted tackles. at Green Bay (9/24): Rotated in on defense and on special teams, recording two tackles (one solo) with a stop for loss. vs. Tampa Bay (10/1): Rotated in on defense and special teams, finishing with career-high eight tackles (three solo), a QB hit, and a stop for loss.

CAREER HIGHS: Tackles -8, vs. Tampa Bay (10/1/23); **Solo Tackles** -5, at Pittsburgh (11/13/22); **Sacks** -1, at Pittsburgh (11/13/22); **Interceptions** -1, at Carolina (9/19/21); **Passes Defensed** -1, at Carolina (9/19/21).



97 DL	Malcolm	Roacl	h										
Date	Орр.	GP	ST	Solo	Ast	Total	Sac	k/Yds	INT	/Yds	PD	FF	FR
9/10	TEN	Х		0	2	2	0.0	0.0	0	0	0	0	0
9/18	@CAR	Х		0	2	2	0.0	0.0	0	0	0	0	0
9/24	@GB	Х		1	1	2	0.0	0.0	0	0	0	0	0
10/1	TB	Х		3	5	8	0.0	0.0	0	0	0	0	0
2023	Season	4	0	4	10	14	0.0	0.0	0	0	0	0	0
Caree	r Totals	33	5	29	37	66	1.0	3.0	1	5	1	0	0

51 Cesar Ruiz

Pos.: C/G Ht.: 6-4 Wt.: 316 Exp.: 4 College: Michigan

Regular Season Career GP/GS: (49/43); 2023: (3/3)

2023 REVIEW: vs. Tennessee (9/10): Started at RG. at Carolina (9/18): Started at RG. at Green Bay (9/24): Started at RG. Left the game in the second quarter after suffering a concussion. vs. Tampa Bay (10/1): Declared inactive (concussion).

64 Nick Saldiveri

Pos.: OL Ht.: 6-6 Wt.: 316 Exp.: R College: Old Dominion

Regular Season Career GP/GS: (1/0); **2023:** (1/0)

2023 REVIEW: vs. Tennessee (9/10): Inactive. at Carolina (9/18): Inactive. at Green Bay (9/24): Inactive. vs. Tampa Bay (10/1): Made his NFL debut, appearing on special teams.

99 Khalen Saunders

Pos.: DT Ht.: 6-0 Wt.: 324 Exp.: 5 College: Western Illinois

Regular Season Career GP/GS: (42/9); **2023:** (4/4)

2023 REVIEW: vs. Tennessee (9/10): Started at DT in his Saints debut and recorded one solo tackle. at Carolina (9/18): Started at DT and recorded four tackles (three solo). at Green Bay (9/24): Started at DT, recording four tackles and a QB hurry. vs. Tampa Bay (10/1): Started at DT, recording five assisted tackles.

CAREER HIGHS: Tackles -8, at Indianapolis (9/5/22); **Solo Tackles** -3 (3x), last vs. Tennessee (11/6/22); **Sacks** -1 (4x), last vs. Denver (1/1/23); **Interceptions** -0; **Passes Defensed** -1 (2x), last at Houston (12/8/22).

99 DT	Khalen Sa	aunde	ers										
Date	Орр.	GP	ST	Solo	Ast	Total	Sac	k/Yds	INT	/Yds	PD	FF	FR
9/10	TEN	Х	X	1	0	1	0.0	0.0	0	0	0	0	0
9/18	@CAR	Х	Х	3	1	4	0.0	0.0	0	0	0	0	0
9/24	@GB	Х	Х	0	4	4	0.0	0.0	0	0	0	0	0
10/1	TB	Х	Х	0	5	5	0.0	0.0	0	0	0	0	0
2023	Season	4	4	4	10	14	0.0	0.0	0	0	0	0	0
Saints	Career	4	4	4	10	14	0.0	0.0	0	0	0	0	0
Caree	r Totals	42	9	44	51	95	4.5	22.5	0	0	2	0	0







45 Nephi Sewell

Pos.: LB Ht.: 6-0 Wt.: 228 Exp.: 1 College: Utah



Regular Season Career GP/GS: (8/0); **2023:** (4/0)

2023 REVIEW: vs. Tennessee (9/10): Saw action on special teams. at Carolina (9/18): Saw action on special teams. at Green Bay (9/24): Saw action on special teams and recorded two tackles. vs. Tampa Bay (10/1): Saw action on special teams.

ADDITIONAL STATS: Special Teams Tackles – (2023, 2); Total: 2.

45 LB	Nephi Se	well											
Date	Орр.	GP	ST	Solo	Ast	Total	Sac	k/Yds	INT	/Yds	PD	FF	FR
9/10	TEN	Х		0	0	0	0.0	0.0	0	0	0	0	0
9/18	@CAR	Х		0	0	0	0.0	0.0	0	0	0	0	0
9/24	@GB	Х		0	0	0	0.0	0.0	0	0	0	0	0
10/1	TB	Х		0	0	0	0.0	0.0	0	0	0	0	0
2023	Season	4	0	0	0	0	0.0	0.0	0	0	0	0	0
Caree	r Totals	8	0	0	0	0	0.0	0.0	0	0	0	0	0

22 Rashid Shaheed

Pos.: WR Ht.: 6-0 Wt.: 180 Exp.: 2 College: Weber State



Regular Season Career GP/GS: (16/7); **2023:** (4/1)

2023 REVIEW: vs. Tennessee (9/10): Rotated in at WR and handled the return duties. Caught five passes for 89 yards with a TD, rushed two times for 11 yards, returned two punts for six yards and five kickoffs for 110 yards for a career-high 216 all-purpose yards. at Carolina (9/18): Rotated in at WR and handled the return duties, catching four passes for 63 yards, returning two kicks for 47 yards and returning a punt for 16 yards. at Green Bay (9/24): Started at WR and handled the return duties. Rushed one time for no gain, returned two kicks for 32 yards, and returned one punt for a 76-yard touchdown. Shaheed's punt return was the first by a Saint since a 53-yard return by Deonte Harty at Seattle in 2019. Shaheed's punt return was also the third longest in franchise history behind Michael Lewis (Oct. 13, 2002 at Washington) and Tyrone Hughes (Dec. 26, 1993 at Philadelphia), who are tied for the franchise lead with 83-yard TD returns. vs. Tampa Bay (10/1): Rotated at WR and handled the return duties. Caught three passes for 33 yards, returned two kicks for 39 yards, and two punts for 45 yards, including a 29-yard runback.

ADDITIONAL STATS: Punt Returns TDs — (2023, 1); **Total: 1**.

CAREER HIGHS: Receptions — 6, vs. Philadelphia (1/1/23); Receiving Yards — 95, vs. Atlanta (12/18/22); Long Reception — 68t, vs. Atlanta (12/18/22); Receiving TDs — 1 (3x), last vs. Tennessee (9/13/23); Rushing Attempts — 1 (4x), last at Carolina (1/8/23), Rushing Yards — 44, vs. Cincinnati (10/16/22); Punt Returns — 4, vs. L.A. Rams (11/20/22); Punt Return Yards — 76, at Green Bay (9/24/23); Long Punt Return — 76, at Green Bay (9/24/23); Kickoff Returns — 4, at Pittsburgh (11/13/22); Kickoff Return Yards — 93, at Pittsburgh (11/13/22); Long Kickoff Return — 31, at Pittsburgh (11/13/22); All-Purpose Yards (Rushing, Receiving, Kickoff Return, Punt Return) — 216, vs. Tennessee (9/10/23).

22 WR	Rashid	Shahe	eed																				
						Rushing				Rec	eiving				Punt	Return	s			Kicko	ff Retu	ırns	
Date	Орр.	GP	ST	Att	Yds	Avg.	Lg	TD	Rec	Yds	Avg.	Lg	TD	Ret	Yds	Avg.	Lg	TD	Ret	Yds	Avg.	Lg	TD
9/10	TEN	Х		2	11	5.5	6	0	5	89	17.8	41	1	2	6	3.0	6	0	5	110	22.0	27	0
9/18	@CAR	Х		0	0	0.0	0	0	4	63	15.8	45	0	1	16	16.0	16	0	2	47	23.5	25	0
9/24	@GB	Х	Х	1	0	0.0	0	0	0	0	0.0	0	0	1	76	76.0	76	1	2	32	16.0	17	0
10/1	TB	Х		0	0	0.0	0	0	3	33	11.0	12	0	2	45	22.5	29	0	2	39	19.5	22	0
2023 5	Season	4	1	3	11	3.7	6	0	12	185	15.4	45	1	6	143	23.8	76	1	11	228	20.7	27	0
Career	Totals	16	7	7	68	9.7	44t	1	40	673	16.8	68t	3	26	336	12.9	76	1	25	548	21.9	31	0

93 Nathan Shepherd

Pos.: DT Ht.: 6-4 Wt.: 315 Exp.: 6 College: Fort Hayes State

Regular Season Career GP/GS: (77/16); **2023:** (4/4)

2023 REVIEW: vs. Tennessee (9/10): Started at DT in his Saints debut. **at Carolina (9/18):** Started at DT, recording two tackles, two QB hurries, a tackle for loss, and a sack, the first quarterback takedown of his Saints tenure. **at Green Bay (9/24):** Started at DT, recording one tackle. **vs. Tampa Bay (10/1):** Started at DT, recording three tackles (1 solo).

CAREER HIGHS: Tackles -5 (2x), vs. Buffalo (11/11/18) and at Buffalo (1/9/22); **Solo Tackles** -3 (5x), last vs. Detroit (12/18/22); **Tackles for Loss** -3, vs. N.Y. Giants (11/10/19); **Sacks** -1 (6x), last at Carolina (9/18/23).

93 DT	Nathan S	heph	erd										
Date	Орр.	GP	ST	Solo	Ast	Total	Sac	k/Yds	INT	/Yds	PD	FF	FR
9/10	TEN	Х	Х	0	0	0	0.0	0.0	0	0	0	0	0
9/18	@CAR	Х	Х	1	1	2	1.0	6.0	0	0	0	0	0
9/24	@GB	Х	Х	0	1	1	0.0	0.0	0	0	0	0	0
10/1	ТВ	Х	Х	1	2	3	0.0	0.0	0	0	0	0	0
2023	Season	4	4	2	4	6	1.0	6.0	0	0	0	0	0
Saints	Career	4	4	2	4	6	1.0	6.0	0	0	0	0	0
Caree	r Totals	77	16	54	56	110	7.0	61.0	0	0	0	0	0

42 Ty Summers

Pos.: LB Ht.: 6-1 Wt.: 241 Exp.: 5 College: TCU

Regular Season Career GP/GS: (55/1); **2023:** (3/0)

2023 REVIEW: at Carolina (9/18): Signed to the practice squad, (9/13), and elevated to the active roster for Monday night's contest. Saw action on special teams. at Green Bay (9/24): Signed off the practice squad to the active roster, (9/21). Saw action on special teams. vs. Tampa Bay (10/1): Appeared on special teams.

ADDITIONAL STATS: Special Teams Tackles - (2019, 4), (2020, 12), (2021, 5), (2022, 6); Total: 27.

CAREER HIGHS: Tackles -9, at New Orleans (9/27/20); **Solo Tackles** -6 (2x), at New Orleans (9/27/20) and at Atlanta (10/5/20); **Special Teams Tackles** -3, vs. Carolina (12/19/20); **Passes Defensed** -1, vs. Tennessee (12/27/20); **Fumble Recoveries** -1, at Arizona (10/28/21).



42 LB	Ty Summ	ers											
Date	Орр.	GP	ST	Solo	Ast	Total	Sac	k/Yds	INT	/Yds	PD	FF	FR
9/18	@CAR	Х		0	0	0	0.0	0.0	0	0	0	0	0
9/24	@GB	Х		0	0	0	0.0	0.0	0	0	0	0	0
10/1	ТВ	Х		0	0	0	0.0	0.0	0	0	0	0	0
2023	Season	3	0	0	0	0	0.0	0.0	0	0	0	0	0
Saints	Career	6	0	0	0	0	0.0	0.0	0	0	0	0	0
Caree	r Totals	55	1	23	8	31	0.0	0.0	0	0	1	0	1

1 Alontae Taylor

Pos.: CB Ht.: 6-1 Wt.: 199 Exp.: 2 College: Tennessee

Regular Season Career GP/GS: (17/11); **2023:** (4/2)

2023 REVIEW: vs. Tennessee (9/10): Rotated in at nickel and saw action on special teams. Recorded four tackles (two solo) with one pass defense. **at Carolina (9/18):** Rotated in at nickel and saw action on special teams. Recorded five solo tackles, two stops for loss, and a pass breakup. **at Green Bay (9/24):** Made his first start of the 2023 campaign at nickel, recording five solo tackles, two tackles for loss, a QB hurry, five passes defensed and a sack. Taylor's five pass breakups were a career-high and his sack of QB Jordan Love was the first of his career. **vs. Tampa Bay (10/1):** Started at CB, recording four tackles (3 solo).

ADDITIONAL STATS: Special Teams Tackles — (2022, 1); Total: 1.

CAREER HIGHS: Tackles -8, at Tampa Bay (12/5/22); **Solo Tackles** -6 (2x), last at Tampa Bay (12/5/22); **Tackles for Loss** -2 (2x), at Green Bay (9/24/23) and at Carolina (9/18/23); **Passes Defensed** -5, at Green Bay (9/24/23); **Sacks** -1, at Green Bay (9/24/23); **Special Teams Tackles** -1, at Cleveland (12/24/22).

1 CB A	Montae Ta	aylor											
Date	Орр.	GP	ST	Solo	Ast	Total	Sac	k/Yds	INT	/Yds	PD	FF	FR
9/10	TEN	Х		2	2	4	0.0	0.0	0	0	1	0	0
9/18	@CAR	Х		5	0	5	0.0	0.0	0	0	1	0	0
9/24	@GB	Х	Х	5	0	5	1.0	14.0	0	0	5	0	0
10/1	TB	Х	Х	3	1	4	0.0	0.0	0	0	0	0	0
2023	Season	4	2	15	3	18	1.0	14.0	0	0	7	0	0
Caree	r Totals	17	11	53	10	63	1.0	14.0	0	0	18	0	0

13 Michael Thomas

Pos.: WR Ht.: 6-3 Wt.: 212 Exp.: 8 College: Ohio State

Regular Season Career GP/GS: (77/67); 2023: (4/2)

2023 REVIEW: vs. Tennessee (9/10): Started and recorded five catches for 61 yards. **at Carolina (9/18):** Started and recorded a team-high seven receptions for 55 yards. With his second reception, surpassed WR Eric Martin to move into second place all-time in franchise history (538). **at Green Bay (9/24):** Caught six passes for 50 yards. **vs. Tampa Bay (10/1):** Rotated in at WR, catching four passes for a team-high 53 yards.

CAREER HIGHS: Receptions — 16, vs. Tampa Bay (9/9/18); **Receiving Yards** — 211, vs. L.A. Rams (11/4/18); **Long Reception** — 72, vs. L.A. Rams (11/4/18); **Receiving TDs** — 2 (5x), last at Atlanta (9/11/22).

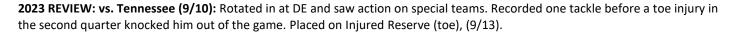


13 WR	Michael	Tho	mas					
					Rec	eiving	l	
Date	Орр.	GP	ST	Rec	Yds	Avg.	Lg	TD
9/10	TEN	Х	Х	5	61	12.2	25	0
9/18	@CAR	Х	Х	7	55	7.9	19	0
9/24	@GB	Х		6	50	8.3	18	0
10/1	ТВ	Х		4	53	13.3	20	0
2023 5	Season	4	2	22	219	10.0	25	0
Career	Totals	77	67	548	6,340	11.6	72t	35

98 Payton Turner

Pos.: DE Ht.: 6-6 Wt.: 270 Exp.: 3 College: Houston

Regular Season Career GP/GS: (14/0); **2023:** (1/0)



ADDITIONAL STATS: Blocked Field Goals — (2022, 1); Total: 1.

CAREER HIGHS: Tackles -5 (2x), at Carolina (9/19/21) and at Pittsburgh (11/13/22); **Solo Tackles** -4, at Carolina (9/19/21) and at Pittsburgh (11/13/22); **Sacks** -2, vs. Las Vegas (10/30/22).

98 DE	Payton To	urner											
Date	Орр.	GP	ST	Solo	Ast	Total	Sac	k/Yds	INT	/Yds	PD	FF	FR
9/10	TEN	1	0	0	1	1	0.0	0.0	0	0	0	0	0
9/18	9/18 @CAR Reserve/Injured												
9/24	@GB						Rese	erve/Inj	ured				
10/1	TB						Rese	erve/Inj	ured				
2023 Season 1 0 0 1 1 0.0 0.0 0 0 0 0								0	0				
Caree	r Totals	14	0	20	9	29	3.0	19.0	0	0	11	0	0

20 Pete Werner

Pos.: LB Ht.: 6-3 Wt.: 242 Exp.: 3 College: Ohio State

Regular Season Career GP/GS: (31/23); 2023: (4/4)

2023 REVIEW: vs. Tennessee (9/10): Started at WLB, recording eight tackles (3 solo), a half-sack, his first career quarterback takedown and a QB hurry. at Carolina (9/18): Started at WLB, tying a team-high seven tackles (three solo), helping lead the Saints defense to hold Carolina to 17 points, marking the tenth consecutive game in which the defense held an opponent to less than 20 points, a franchise record. at Green Bay (9/24): Started at WLB, recording a team-high 11 tackles (7 solo). vs. Tampa Bay (10/1): Started at WLB, tying for a team-high eight tackles (5 solo).

ADDITIONAL STATS: Special Teams Tackles — (2021, 2), (2022, 1); Total: 3.

CAREER HIGHS: Tackles — 13, at Washington (10/10/21); **Solo Tackles** — 11, at Atlanta (9/11/22); **Passes Defensed** — 1 (3x), last vs. Las Vegas (10/30/22); **Forced Fumbles** — 1 (2x), last vs. Seattle (10/9/22).



20 LB	Pete Werne	er											
Date	Орр.	GP	ST	Solo	Ast	Total	Sac	k/Yds	INT	/Yds	PD	FF	FR
9/10	TEN	Χ	Х	3	5	8	0.5	4.0	0	0	0	0	0
9/18	@CAR	Χ	Х	3	4	7	0.0	0.0	0	0	0	0	0
9/24	@GB	Х	Х	7	4	11	0.0	0.0	0	0	0	0	0
10/1	ТВ	Х	Х	5	3	8	0.0	0.0	0	0	0	0	0
2023	Season	4	4	18	16	34	0.5	4.0	0	0	0	0	0
Caree	r Totals	31	23	109	63	172	0.5	4.0	0	0	3	2	0

21 Jamaal Williams

Pos.: RB Ht.: 6-0 Wt.: 224 Exp.: 7 College: Brigham Young

Regular Season Career GP/GS: (92/42); 2023: (2/2)

2023 REVIEW: vs. Tennessee (9/10): Started at RB in his Saints debut. Rushed 18 times for 45 yards and caught two passes for seven yards. **at Carolina (9/18):** Started at RB and rushed nine times for 29 yards before leaving the game with a hamstring injury in the second quarter. **at Green Bay (9/24):** Placed on Injured Reserve (hamstring), (9/23).

ADDITIONAL STATS: Two-Point Conversions — (2020, 2), (2022, 1); Total: 3.

CAREER HIGHS: Receptions — 8 (2x), vs. Atlanta (10/5/20) and vs. San Francisco (9/12/21); **Receiving Yards** — 95, vs. Atlanta (10/5/20); **Long Reception** — 54t, at Pittsburgh (11/26/17); **Receiving TDs** — 1 (8x), last at Indianapolis (11/22/20); **Rushes** — 24, vs. Green Bay (11/6/22); **Rushing Yards** — 144, vs. Chicago (1/1/23); **Long Rush** — 58, vs. Chicago (1/1/23); **Rushing TDs** — 3, at N.Y. Giants (11/20/22); **Total TDs** — 3, at N.Y. Giants (11/20/22); **Total Yards From Scrimmage** — 157, vs. Chicago (1/1/23).

21 RB	Jamaal \	Willia	ms					_					
					R	ushing				Rec	eiving	J	
Date	Орр.	GP	ST	Att	Yds	Avg.	Lg	D	Rec	Yds	Avg.	Lg	TD
9/10	TEN	Х	X	18	45	2.5	11	0	2	7	3.5	5	0
9/18	@CAR	Х	Х	9	29	3.2	7	0	0	0	0.0	0	0
9/24	@GB					Rese	rve/l	njur	ed				
10/1	ТВ					Rese	rve/l	njur	ed				
2023 5	Season	2	2	27	74	2.7	11	0	2	7	3.5	5	0
Saints	Career	2	2	27	74	2.7	11	0	2	7	3.5	5	0
Career	Totals	92	42	942	3,726	4.0	58	30	162	1,198	7.4	54t	8

2 Jameis Winston

Pos.: QB Ht.: 6-4 Wt.: 231 Exp.: 9 College: Florida State

Regular Season Career GP/GS: (88/80); 2023: (2/0)

2023 REVIEW: vs. Tennessee (9/10): Dressed but did not play. **at Carolina (9/18):** Dressed but did not play. **at Green Bay (9/24):** Saw his first action of the 2023 campaign after Derek Carr went down with a shoulder injury in the third quarter. Finished 10-of-16 passing for 101 yards with a 80.5 QBR. **vs. Tampa Bay (10/1):** Rotated in at QB, finishing 0-for-1 passing with an interception.

CAREER HIGHS: Attempts — 58, vs. L.A. Rams (9/25/16); Completions — 36, vs L.A. Rams (9/25/16); Completion Pct. — 80.0 (16-for-20), at Chicago (9/30/18); Passing Yards — 458, at Detroit (12/15/19); Long Pass — 72, at Washington (10/10/21); Consecutive Completions — 12 (2x), last vs. N.Y. Giants (10/3/21); Interceptions — 5, vs. Carolina (10/13/19); Passing TDs — 5 (2x), last vs. Green Bay (9/12/21); Passer Rating — 131.6, at Philadelphia (11/22/15); Rushes — 10, vs. Cleveland (10/21/18); Rushing Yards — 55, vs. Cleveland (10/21/18); Long Rush — 26, vs. Arizona (11/10/19); Rushing TDs — 1 (11x), last vs. Carolina (9/19/21).





2 QB Ja	ameis Wir	ston														
							Passing						R	Rushing		
Date	Орр.	GP	ST	Comp	Att	Pct.	Yards	TD	INT	Lg	Rating	Att	Yds	Avg.	Lg	TD
9/10	TEN						Dressed	but di	d not _l	play						
9/18	@CAR				Dressed but did not play											
9/24	@GB	Х		10	16	62.5%	101	0	0	28	80.5	0	0	0.0	0	0
10/1	ТВ	Х		0	1	0.0%	0	0	1	0	0.0	0	0	0.0	0	0
2023	Season	2	0	10	17	58.8%	101	0	1	28	80.5	0	0	#DIV/0!	0	0
Saints	2023 Season 2 0 caints Career 16 10		10	185	304	60.9%	2,204	18	9	72t	92.7	45	176	3.9	20	1
Caree	r Totals	88	80	1,748	2,852	61.3%	21,941	139	97	72t	87.5	293	1,220	4.2	26	11

49 Zach Wood

Pos.: LS Ht.: 6-3 Wt.: 255 Exp.: 7 College: Southern Methodist

Regular Season Career GP: (102); 2023: (4)

2023 REVIEW: vs. Tennessee (9/10): Handled the snapping duties and recorded one special teams tackle. at Carolina (9/18): Handled the snapping duties in his 100th career game. at Green Bay (9/24): Handled the snapping duties. vs. Tampa Bay (10/1): Handled the snapping duties and recorded one special teams tackle.

ADDITIONAL STATS: Special Teams Tackles — (2018, 1), (2022, 4), (2023, 2); Total: 7.

27 Isaac Yiadom

Pos.: CB Ht.: 6-1 Wt.: 188 Exp.: 6 College: Boston College

Regular Season Career GP/GS: (73/21); **2023:** (3/1)

2023 REVIEW: vs. Tennessee (9/10): Rotated in at CB and saw action on special teams. Recorded one special teams tackle and one pass defense, which led to a Marcus Maye interception. at Carolina (9/18): Saw action on defense and special teams. at Green Bay (9/24): Made his first start as a Saint at CB in place of the injured Paulson Adebo and saw action on special teams. Recorded five tackles (two solo), a career-best four passes defensed, and made one special teams tackle. vs. Tampa Bay (10/1): Rotated in at CB and appeared on special teams. Finished with six tackles (5 solo), defended two passes, and had his first interception as a Saint.

ADDITIONAL STATS: Special Teams Tackles — (2018, 6), (2019, 5), (2020, 1), (2021, 3), (2022, 2), (2023, 2); Total: 19.

CAREER HIGHS: Tackles — 8 (3x), last vs. Tampa Bay (11/2/20); Solo Tackles — 8, at Tampa Bay (11/2/20); Sacks — 8, at Washington (11/8/20); Passes Defensed — 8, at Green Bay (9/24/23); Forced Fumbles — 8, at Tampa Bay (11/2/20); Interceptions — 1 (2x), vs. L.A. Chargers (12/30/18) and vs. Tampa Bay (10/1/23).

27 CB Isaac Yiadom													
Date	Орр.	GP	ST	Solo	Ast	Total	Sac	k/Yds	INT	/Yds	PD	FF	FR
9/10	TEN	Х		0	0	0	0.0	0.0	0	0	1	0	0
9/18	@CAR	Х		0	0	0	0.0	0.0	0	0	0	0	0
9/24	@GB	Х	Х	2	3	5	0.0	0.0	0	0	4	0	0
10/1	TB	Х		5	1	6	0.0	0.0	1	0	2	0	0
2023 Season		4	1	7	4	11	0.0	0.0	1	0	7	0	0
Saints Career		10	1	7	4	11	0.0	0.0	1	0	7	0	0
Career Totals		74	21	83	35	118	0.5	7.5	2	4	19	1	0



67 Landon Young

Pos.: T Ht.: 6-7 Wt.: 321 Exp.: 3 College: Kentucky



Regular Season Career GP/GS: (31/3); **2023:** (4/0)

2023 REVIEW: vs. Tennessee (9/10): Saw action on special teams. at Carolina (9/18): Saw action on offense and special teams. at Green Bay (9/24): Saw action at T in the jumbo package and on special teams. vs. Tampa Bay (10/1): Saw action at T in the jumbo package and on special teams.





TAMPA BAY BUCCANEERS AT NEW ORLEANS SAINTS

OCTOBER 1. 2023 · CAESARS SUPERDOME · NEW ORLEANS, LA · 12:00 PM CT

WR 13 MICHAEL THOMAS

70 TREVOR PENNING

74 JAMES HURST

78 ERIK McCOY

41 ALVIN KAMARA

46 ADAM PRENTICE



17 A.T. Perry

64 Nick Saldiveri

16 Jake Luton

25 Kendre Miller



It's what we do! | PAPER. TAMPA BAY BUCCANEERS No. Name Pos. YAYA DIABYOLB

1	RACHAAD WHITERB
2	KYLE TRASKQB
4	CHASE McLAUGHLINK
5	JAKE CAMARDA P
6	BAKER MAYFIELD QB
7	SHAQUIL BARRETTOLB
8	SIRVOCEA DENNIS LB
9	JOE TRYON-SHOYINKAOLB
10	TREY PALMERWR
13	MIKE EVANSWR
14	CHRIS GODWIN WR
18	RAKIM JARRETTWR
21	Ke'Shawn Vaughn RB
23	RYAN NEAL S
24	CARLTON DAVIS III CB
26	KAEVON MERRIWEATHER S
27	ZYON McCollumCB
29	CHRISTIAN IZIEN S
30	DEE DELANEYDB
31	ANTOINE WINFIELD JR
32	JOSH HAYESDB
35	JAMEL DEANCB
38	DERREK PITTS JR CB
41	Ko KIEFT TE
44	SEAN TUCKERRB
45	DEVIN WHITE LB
49	CAM GILLOLB
50	VITA VEA NT
52	K.J. BrittLB
54	LAVONTE DAVID LB
58	MARKEES WATTSOLB
60	NICK LEVERETT OL
64	AARON STINNIE G
67	LUKE GOEDEKET
69	CODY MAUCHG
70	ROBERT HAINSEY C
71	MATT FEILER G
73	Brandon Walton OL
77	JUSTIN SKULET
78	Tristan WirfsT
79	PATRICK O'CONNOR DL
83	DEVEN THOMPKINS WR
87	PAYNE DURHAM TE
88	CADE OTTON TE
89	David Wells TE
90	LOGAN HALL DL
91	MIKE GREENEDL
92	WILLIAM GHOLSTON DL
94	CALIJAH KANCEY DL
96	GREG GAINESDL
97	ZACH TRINER LS
98	ANTHONY NELSONOLB

	BUCCANEERS PRACTICE SQUAD
11	JOHN WOLFORD QB
15	RICHARD LECOUNTE III S
16	KEENAN ISAAC CB
19	DAVID MOOREWR
25	PATRICK LAIRD RB
28	CEPHUS JOHNSON III WR
33	JOSE RAMIREZ OLB
51	J.J. RUSSELLLB
53	BRANDON BOUYER-RANDLE LB
56	DEADRIN SENAT DT
61	SILAS DZANSIT
72	LUKE HAGGARD OL
74	LOGAN STENBERG OL
81	RYAN MILLER WR
84	TANNER TAULA TE
95	C.J. Brewer DL

		SAIN		S uerens		
RDE	96	CARL GRANDERSON	55	<u>Isaiah Foskey</u>	91	Kyle Phillips
DT	99	KHALEN SAUNDERS	97	Malcolm Roach		
DT	93	NATHAN SHEPHERD	90	Bryan Bresee		
LDE	94	CAMERON JORDAN	92	Tanoh Kpassagnon		
WILL	20	PETE WERNER	45	Nephi Sewell		
MLB	56	DEMARIO DAVIS	52	D'Marco Jackson		
SAM	53	ZACK BAUN	42	Ty Summers		
LCB	29	PAULSON ADEBO	27	Isaac Yiadom		
SS	31	JORDAN HOWDEN	48	J.T. Gray		
FS	32	TYRANN MATHIEU	28	Lonnie Johnson Jr.	0	Ugo Amadi

offense WR 13 MIKE EVANS 10 Trey Palmer 18 Rakim Jarrett

WR 14 CHRIS GODWIN 83 Deven Thompkins

RCB 23 MARSHON LATTIMORE 1 Alontae Taylor

71 MATT FEILER 64 Aaron Stinnie

70 ROBERT HAINSEY

78 TRISTAN WIRFS

69 CODY MAUCH 60 Nick Leverett

67 LUKE GOEDEKE 73 Brandon Walton

88 CADE OTTON 89 David Wells

41 KO KIEFT 87 Payne Durham

6 BAKER MAYFIELD 2 Kyle Trask

1 RACHAAD WHITE 44 Sean Tucker 21 Ke'Shawn Vaughn

77 Justin Skule

specialists

5 JAKE CAMARDA

4 CHASE McLAUGHLIN

5 JAKE CAMARDA

н **5 JAKE CAMARDA**

97 ZACH TRINER

83 DEVENTHOMPKINS 10 Trey Palmer

83 DEVEN THOMPKINS 1 Rachaad White

pronunciations

P Jake Camarda (kuh-MARD-uh) LB Lavonte David (luh-VAWN-tay) LB SirVocea Dennis (sir-VAH-see-ay) OLB Yaya Diaby (dee-AW-bee) G Matt Feiler (FILE-er) DL William Gholston (GOAL-ston)
TE Luke Goedeke (GED-uh-kee) S Christian Izien (iz-EE-en)
WR Rakim Jarrett (rah-KIMM)
DT Calijah Kancey (KAN-see)
TE Ko Kieft (KEEFT)

G Cody Mauch (m(OW)k) K Chase McLaughlin (mick-LOFF-lin) S Kaevon Merriweather (kay-vawn) CB Derrek Pitts (duh-REEK) T Justin Skule (SCHOOL) LS Zach Triner (TRINN-er)
OLB Joe Tryon-Shoyinka (try-on shoh-YEEN-kuh)

RB Ke'Shawn Vaughn (KEY-shawn)

DT Vita Vea (VEET-uh VAY-uh)

GAME OFFICIALS

Referee: Shawn Hochuli (83); Umpire: Terry Killens Jr. (77); Down Judge: Patrick Holt (106); Line Judge: Tim Podraza (47); Field Judge: Jason Ledet (72); Side Judge: Chad Hill (125); Back Judge: Rich Martinez (39); Replay Official: Tyler Cerimeli; Replay Assistant: Tim Robinson.

S

RG 51 CESAR RUIZ 64 Nick Saldiveri 71 RYAN RAMCZYK 67 Landon Young 83 JUWAN JOHNSON 87 Foster Moreau 80 Jimmy Graham WR 12 CHRIS OLAVE 18 Keith Kirkwood 4 DEREK CARR 2 Jameis Winston 7 Taysom Hill

SAINTS offense

22 Rashid Shaheed

67 Landon Young

75 Andrus Peat

73 Max Garcia

34 Tony Jones Jr.

				EERS d	efe	ense
DL	94	CALIJAH KANCEY	91	Mike Greene		
NT	50	VITA VEA	96	Greg Gaines		
DL	90	LOGAN HALL	92	William Gholston	79	Pat O'Connor
OLB	9	JOE TRYON-SHOYINKA	0	Yaya Diaby	58	Markees Watts
ILB	45	DEVIN WHITE	52	K.J. Britt		
ILB	54	LAVONTE DAVID	8	SirVocea Dennis		
OLB	7	SHAQUIL BARRETT	98	Anthony Nelson	49	Cam Gill
СВ	35	JAMEL DEAN	27	Zyon McCollum	38	Derrek Pitts Jr.
СВ	24	CARLTON DAVIS III	30	Dee Delaney	32	Josh Hayes
s	31	ANTOINE WINFIELD JR.	26	Kaevon Merriweather		

SAINTS specialists

29 Christian Izien

39 LOU HEDLEY

19 BLAKE GRUPE

23 RYAN NEAL

19 BLAKE GRUPE

LS 49 ZACH WOOD

Н 39 LOU HEDLEY

22 RASHID SHAHEED

KR 22 RASHID SHAHEED

Underlined = Rookie

SAINTS pronunciations

CB Paulson Adebo (uh-DEE-boh)
DB Ugo Amadi (ooh-go ah-MAH-dee)
LB Zack Baun (BAWN)
DT Bryan Bresee (bruh-ZEE)
LB Demario Davis (duh-MAR-ee-oh)
DE Isaiah Foskey (FAW-skee)
K Blake Grupe (GROOP-ee)
RB Alvin Kamara (Kuh-MAIR-Uh)
DE Tanoh Kpassagnon (Tawn-oh) Pass-en-yoh)
QB Jake Luton (Loo-ten)
S Tyrann Mathieu (Tyren) (MATH-you) S Tyrann Mathieu (Ty-ren / MATH-you)

TE Foster Moreau (Muh-ROH)
WR Chris Olave (O-LAH-vay)
G/T Andrus Peat (ANN-druss /PEET)
T Ryan Ramczyk (Ram-check)
C/G Cesar Ruiz (Caesar Roo-ease)
DT Khalen Saunders (KAWL-en)
LB Nephi Sewell (NEE-fy / SOO-uhl)
WR Rashid Shaheed
) (rah-SHEED / shah-HEED)
CB Alontae Taylor (uh-LAWN-tay)
CB Isaac Yiadom (YEAH-dumm)

N	EW ORLEANS SAIN	TS
No.	N AME	Pos
0	Ugo Amadi	s

	ALONTAE TAYLOR CB
2	JAMEIS WINSTON QB
4	DEREK CARR QB
5	LYNN BOWDEN JRWR
7	TAYSOM HILL
12	CHRIS OLAVEWR
13	MICHAEL THOMASWR
16	JAKE LUTONQB
17 18	A.T. PERRYWR
18 19	KEITH KIRKWOOD
19 20	PETE WERNER LB
22	RASHID SHAHEEDWR/RS
23	Marshon Lattimore CB
25	KENDRE MILLER RB
27	ISAAC YIADOM CB
28	LONNIE JOHNSON JR CB
29	PAULSON ADEBOCB
31	JORDAN HOWDEN DE
32	TYRANN MATHIEU
34	TONY JONES JRRB
39	LOU HEDLEY P
11	ALVIN KAMARARB
12	Ty Summers LB
15	NEPHI SEWELL LB
16	ADAM PRENTICE FB
18	J.T. GRAY DB
19	ZACH WOOD LS
51	CESAR RUIZ C/G
52	D'MARCO JACKSON LB
53	ZACK BAUN LB
55	ISAIAH FOSKEY DE
56	DEMARIO DAVIS LB
64	NICK SALDIVERI OL
67	LANDON YOUNG
70	TREVOR PENNING
71	RYAN RAMCZYKT
73	Max Garcia G
74	JAMES HURSTOL
75	ANDRUS PEATG/T
78	ERIK McCoy
30	JIMMY GRAHAM TE
33	JUWAN JOHNSON TE
37	FOSTER MOREAU TE
90 91	BRYAN BRESEEDT
91 92	KYLE PHILLIPS DE TANOH KPASSAGNON DE
93	NATHAN SHEPHERDDT
94	CAMERON JORDAN DE
	CARL GRANDERSON DE
97	MALCOLM ROACHDL
99	KHALEN SAUNDERS DT
	SAINTS PRACTICE SQUAD
11	CAMERON DANTZLER DB
24	JOHNATHAN ABRAM S
26	DANIEL SORENSEN S
30	FAION HICKS DB
36	Anthony Johnson DB
37	JORDAN MIMSRB
17	TERRELL LEWIS LB
54	JAYLON SMITH LB
57	Niko Lalos DE
58	ANFERNEE ORJI LB
52	TOMMY KRAEMER
86	MARK EVANS II OL
96 86	MICHAEL IACORSON TE

SHAQ DAVIS.....WR

TOMMY HUDSON TE

JACK HEFLIN DT

TAMPA BAY BUCCANEERS No. Name Pos. BARRETT, SHAQUIL.....OLB Britt, K.J. LB CAMARDA, JAKE......P 54 DAVID, LAVONTE..... LB Davis III, Carlton..........CB DEAN, JAMEL CB 35 30 DELANEY, DEE DB DENNIS, SIRVOCEA.....LB DIABY, YAYA.....OLB 0 DURHAM, PAYNE..... TE EVANS, MIKEWR 13 FEILER, MATT..... G GAINES, GREG DL 92 GHOLSTON, WILLIAM..... DL GILL, CAMOLB GODWIN, CHRISWR 14 67 91 GREENE, MIKE DL 70 HAINSEY, ROBERT..... C HALL, LOGAN..... DL 32 Hayes, Josh DB IZIEN, CHRISTIAN......S JARRETT, RAKIM.....WR 18 94 KANCEY, CALIJAH..... DL KIEFT, KO TE 41 LEVERETT, NICK OL 60 Mauch, Cody G MAYFIELD, BAKER.....QB McCollum, Zyon CB McLaughlin, Chase K MERRIWEATHER, KAEVONS NELSON, ANTHONY OLB 98 O'CONNOR, PATRICK DL OTTON, CADE..... TE 88 10 PALMER, TREY WR PITTS JR., DERREK.....CB 77 STINNIE, AARON G THOMPKINS, DEVEN.....WR 83 Trask, Kyle QB TRINER, ZACH..... LS TRYON-SHOYINKA, JOE OLB TUCKER, SEAN RB Vaughn, Ke'Shawn......RB 21 50 VEA, VITA..... NT 73 WALTON, BRANDON OL 58 WATTS, MARKEES.....OLB WELLS, DAVID TE 45 WHITE, DEVIN..... LB WHITE, RACHAAD RB WINFIELD JR., ANTOINE......S



	BUCCANEERS PRACTICE SQUAD
53	BOUYER-RANDLE, BRANDON LE
95	Brewer, C.J DI
61	Dzansi, Silas
72	HAGGARD, LUKEOL
16	ISAAC, KEENANCE
28	JOHNSON III, CEPHUS WF
25	LAIRD, PATRICK RE
15	LeCounte III, Richard S
81	MILLER, RYANWF
19	Moore, David WF
33	RAMIREZ, JOSEOLE
51	Russell, J.J LE
56	SENAT, DEADRIND
74	STENBERG, LOGAN OI
84	TAULA, TANNER TE
11	WOLFORD, JOHNQE

No.	Name	Pos.	Ht.	Wt.	Age	Exp.	College	H.S. Hometown
0	Yaya Diaby	OLB	6-4	270	24	R	Louisville	Atlanta, Ga.
1	Rachaad White	RB	6-0	214	24	2	Arizona State	Kansas City, Mo.
2	Kyle Trask	QB	6-5	236	25	3	Florida	Manvel, Texas
4	Chase McLaughlin	K	6-0	190	27	5	Illinois	Cypress, Texas
5	Jake Camarda	Р	6-1	193	24	2	Georgia	Norcross, Ga.
6	Baker Mayfield	QB	6-1	215	28	6	Oklahoma	Austin, Texas
7	Shaquil Barrett	OLB	6-2	250	30	10	Colorado State	Baltimore, Md.
8	SirVocea Dennis	LB	6-1	230	23	R	Pittsburgh	Syracuse, N.Y.
9	Joe Tryon-Shoyinka	OLB	6-5	259	24	3	Washington	Renton, Wash.
10	Trey Palmer	WR	6-1	190	22	R	Nebraska	Kentwood, La.
13	Mike Evans	WR	6-5	231	30	10	Texas A&M	Galveston, Texas
14	Chris Godwin	WR	6-1	209	27	7	Penn State	Middletown, Del.
18	Rakim Jarrett	WR	6-0	192	22	R	Maryland	Palmer Park, Md.
21	Ke'Shawn Vaughn	RB	5-10	214	26	4	Vanderbilt	Nashville, Tenn.
23	Ryan Neal	S	6-3	200	27	4	Southern Illinois	Merrillville, Ind.
24	Carlton Davis III	СВ	6-1	206	26	6	Auburn	Miami, Fla.
26	Kaevon Merriweather	·s	6-0	212	23	R	Iowa	Belleville, Mich.
27	Zyon McCollum	СВ	6-2	199	24	2	Sam Houston State	Galveston, Texas
29	Christian Izien	s	5-10	200	23	R	Rutgers	Far Rockaway, N.Y.
30	Dee Delaney	DB	5-11	200	28	3	Miami (FL)	Beaufort, S.C.
31	Antoine Winfield Jr.	s	5-9	203	25	4	Minnesota	The Woodlands, Texas
32	Josh Hayes	DB	6-0	190	24	R	Kansas State	Lakeland, Fla.
35	Jamel Dean	СВ	6-1	206	26	5	Auburn	Cocoa, Fla.
38	Derrek Pitts Jr.	СВ	6-1	193	25	R	North Carolina State	Dunbar, W.Va.
41	Ko Kieft	TE	6-5	265	25	2	Minnesota	Sioux Center, Iowa
44	Sean Tucker	RB	5-10	205	21	R	Syracuse	Owings Mills, Md.
45	Devin White	LB	6-0	237	25	5	LSU	Springhill, La.
49	Cam Gill	OLB	6-3	240	25	4	Wagner	Douglasville, Ga.
50	Vita Vea	NT	6-4	347	28	6	Washington	Milpitas, Calif.
52	K.J. Britt	LB	6-0	235	24	3	Auburn	Oxford, Ala.
54	Lavonte David	LB	6-1	233	33	12	Nebraska	Miami, Fla.
58	Markees Watts	OLB	6-1	240	23	R	Charlotte	Lancaster, S.C.
60	Nick Leverett	OL	6-4	310	26	3	Rice	Salisbury, N.C.
64	Aaron Stinnie	G	6-3	312	29	6	James Madison	Charlottesville, Va.
67	Luke Goedeke	Т	6-5	312	24	2	Central Michigan	Whitelaw, Wis.
69	Cody Mauch	G	6-6	303	24	R	North Dakota State	Hankinson, N.D.
70	Robert Hainsey	С	6-4	306	25	3	Notre Dame	Pittsburgh, Pa.
71	Matt Feiler	G	6-6	330	31	7	Bloomsburg	Strasburg, Pa.
73	Brandon Walton	OL	6-5	300	25	2	Florida Atlantic	Largo, Fla.
77	Justin Skule	T	6-6	315	26	4	Vanderbilt	Clifton, Va.
78	Tristan Wirfs	r T	6-5	320	24	4	lowa	Mount Vernon, Iowa
70 79	Patrick O'Connor) DL	6-3 6-4	320 270	29	5	Eastern Michigan	Chicago, III.
							•	•
83	Deven Thompkins	WR	5-8	155	23	2	Utah State	Fort Myers, Fla.
87	Payne Durham	TE	6-5	255	23	R	Purdue	Suwanee, Ga.
88	Cade Otton	TE	6-5	247	24	2	Washington	Tumwater, Wash.
89	David Wells	TE	6-6	260	28	3	San Diego State	Clovis, Calif.
90	Logan Hall	DL	6-6	283	23	2	Houston	Belton, Texas
91	Mike Greene	DL	6-3	293	24	1	James Madison	Richmond, Va.
92	William Gholston	DL	6-6	281	32	11	Michigan State	Detroit, Mich.
94	Calijah Kancey	DL	6-0	280	22	R	Pittsburgh	Miami, Fla.
96	Greg Gaines	DL	6-1	312	27	5	Washington	La Habra, Calif.
97	Zach Triner	LS	6-3	245	32	5	Assumption	Marshfield, Mass.
98	Anthony Nelson	OLB	6-7	271	26	5	lowa	Urbandale, Iowa

New Orleans Saints

	N	-	114	184		-	0 "	110.11
No.	Name	Pos.	Ht.	Wt.	Age	Exp.	College	H.S. Hometown
0	Ugo Amadi	S	5-9	201	26	5	Oregon	Nashville, Tenn.
1	Alontae Taylor	СВ	6-1	199	24	2	Tennessee	Manchester, Tenn.
2	Jameis Winston	QB	6-4	231	29	9	Florida State	Hueytown, Ala.
4	Derek Carr	QB	6-3	215	32	10	Fresno State	Bakersfield, Calif.
5	Lynn Bowden Jr.	WR	6-1	204	25	3	Kentucky	Warren, Ohio
7	Taysom Hill	QB	6-2	221	33	7	Brigham Young	Pocatello, Idaho
12	Chris Olave	WR	6-0	187	23	2	Ohio State	San Marcos, Calif.
13	Michael Thomas	WR	6-3	212	30	8	Ohio State	Woodland Hills, Calif.
16	Jake Luton	QB	6-6	224	27	2	Oregon State	Marysville, Wash.
17	A.T. Perry	WR	6-6	205	23	R	Wake Forest	Lake Worth, Fla.
18	Keith Kirkwood	WR	6-3	210	28	4	Temple	Neptune Township, N.J.
19	Blake Grupe	K	5-7	156	24	R	Notre Dame	Sedalia, Mo.
20	Pete Werner	LB	6-3	242	25	3	Ohio State	Indianapolis, Ind.
22	Rashid Shaheed	WR/RS	6-0	180	25	2	Weber State	San Diego, Calif.
23	Marshon Lattimore	СВ	6-0	192	27	7	Ohio State	Cleveland, Ohio
25	Kendre Miller	RB	6-0	220	21	R	TCU I	Mount Enterprise, Texas
27	Isaac Yiadom	СВ	6-1	188	27	6	Boston College	Worcester, Mass.
28	Lonnie Johnson Jr.	СВ	6-2	213	27	5	Kentucky	Gary, Ind.
29	Paulson Adebo	СВ	6-1	192	24	3	Stanford	Mansfield, Texas
31	Jordan Howden	DB	6-0	209	23	R	Minnesota	San Diego, Calif.
32	Tyrann Mathieu	S	5-9	190	31	11	LSU	New Orleans, La.
34	Tony Jones Jr.	RB	5-11	224	25	3	Notre Dame	Bradenton, Fla.
39	Lou Hedley	Р	6-4	220	30	R	Miami (Fla.)	Mandurah, Au.
41	Alvin Kamara	RB	5-10	215	28	7	Tennessee	Atlanta, Ga.
42	Ty Summers	LB	6-1	241	27	5	TCU	San Antonio, Texas
45	Nephi Sewell	LB	6-0	228	24	1	Utah	St. George, Utah
46	Adam Prentice	FB	6-0	245	26	3	South Carolina	Clovis, Calif.
48	J.T. Gray	DB	6-0	202	27	6	Mississippi State	Clarksdale, Miss.
49	Zach Wood	LS	6-3	255	30	7	Southern Method	
51	Cesar Ruiz	C/G	6-4	316	24	4	Michigan	Camden, N.J.
52	D'Marco Jackson	LB	6'1	233	25	2	Appalachian Stat	
53	Zack Baun	LB	6-3	225	26	4	Wisconsin	Brown Deer, Wis.
55	Isaiah Foskey	DE	6-5	265	22	R	Notre Dame	Concord, Calif.
56	Demario Davis	LB	6-2	248	34	12	Arkansas State	,
	Nick Saldiveri			316		R		Brandon, Miss. Monroe. N.C.
64		OL T	6-6		23		Old Dominion	
67	Landon Young	T	6-7	321	26	3	Kentucky	Lexington, Ky.
70	Trevor Penning	T	6-7	325	24	2	Northern Iowa	Mason City, Iowa
71	Ryan Ramczyk	T	6-6	314	29	7	Wisconsin	Stevens Point, Wis.
73	Max Garcia	G	6-4	309	31	9	Florida	Norcross, Ga.
74	James Hurst	OL	6-5	310	31	10	North Carolina	Plainfield, Ind.
75	Andrus Peat	G/T	6-7	316	29	9	Stanford	Tempe, Ariz.
78	Erik McCoy	C/G	6-4	303	26	5	Texas A&M	Lufkin, Texas
80	Jimmy Graham	TE	6-7	265	36	13	Miami (Fla.)	Goldsboro, N.C.
83	Juwan Johnson	TE	6-4	231	27	4	Oregon	Glassboro, N.J.
87	Foster Moreau	TE	6-4	250	26	5	LSU	New Orleans, La.
90	Bryan Bresee	DT	6-5	305	21	R	Clemson	Damascus, Md.
91	Kyle Phillips	DE	6-4	277	26	4	Tennessee	Nashville, Tenn.
92	Tanoh Kpassagnon	DE	6-7	289	29	7	Villanova	Ambler, Pa.
93	Nathan Shepherd	DT	6-4	315	29	6	Fort Hays State	Ajax, Ontario, Canada
94	Cameron Jordan	DE	6-4	287	34	13	California	Chandler, Ariz.
96	Carl Granderson	DE	6-5	261	26	5	Wyoming	Sacramento, Calif.
97	Malcolm Roach	DL	6-3	290	25	4	Texas	Baton Rouge, La.
99	Khalen Saunders	DT	6-0	324	27	5	Western Illinois	St. Louis, Mo.

- HEAD COACH: TODD BOWLES

Assistant Coaches: Harold Goodwin (assistant head coach/run game coordinator); Keith Armstrong (special teams coordinator); Dave Canales (offensive coordinator); Larry Foote (inside linebackers/) pass game coordinator); Kacy Rodgers (defensive line/run game coordinator); Tim Atkins (assistant secondary); Cory Bichey (assistant strength & conditioning); Mike Chiurco (defensive assistant); George Edwards (outside linebackers); Sarah Evans (senior manager of coaching operations); Joey Fitzgerald (defensive quality control); Joe Gilbert (offensive line); Brad Idzik (wide receivers); Maral Javadifar (director of rehabilitation/performance coach); Rashad Johnson (assistant secondary); Jeff Kastl (offensive quality control); Thaddeus Lewis (quarterbacks); Tom Moore (Senior Offensive Assistant); Skip Peete (running backs); Anthony Piroli (head strength & conditioning); Nick Rapone (safeties); David Raih (offensive analyst); Kevin Ross (cornerbacks); Jordan Somerville (assistant quarterbacks); Keith Tandy (defensive/special teams assistant); John Van Dam (tight ends); Chad Wade (assistant strength & conditioning); DeAndre Ward (assistant strength & conditioning).

HEAD COACH: DENNIS ALLEN

Assistant Coaches: Clancy Barone (Tight Ends), Bob Bicknell (Senior Offensive Assistant), Kodi Burns (Wide Receivers), Kevin Carberry (Assistant Offensive Line), Pete Carmichael (Offensive Coordinator), Ronald Curry (Passing Game Coordinator/Quarterbacks), Jahri Evans (Offensive Assistant), Phil Galiano (Assistant Special Teams), Matt Giordano (Defensive Assistant), Peter Giunta (Senior Defensive Assistant), Todd Grantham (Defensive Line), Adam Gristick (Defensive Assistant), Michael Hodges (Linebackers), Doug Marrone (Offensive Line), Mike Martinez 58 (Assistant to the Head Coach), Kevin Petry (Offensive Assistant), Darren Rizzi (Assistant Head Coach/Special Teams Coordinator), Marcus Robertson (Secondary), Joel Thomas (Running Backs), Jordan Traylor (Offensive Assistant), D.J. Williams (Offensive Assistant), Joe Woods (Defensive Coordinator), Brian Young (Pass Rush Specialist)

No.	NAME Po	
29	ADEBO, PAULSON	СВ
0	A MADI, U GO	. s
3	Baun, Zack	LB
5	BOWDEN JR., LYNN	٧R
0	Bresee, Bryan	DT
4	Bresee, Bryan	QB
6	Davis, Demario	LB
55	FOSKEY, ISAIAH	DE
'3	GARCIA, MAX	
30	GRAHAM, JIMMY	ΤE
96	GRANDERSON, CARL	DE
18	Gray. J.T	DB
9	GRUPE, BLAKE	. K
39	HEDLEY, LOU	. Р
7	HILL, TAYSOM	QB
31	HOWDEN, JORDAN	
' 4	Hurst, James	
2	Jackson, D'Marco	
28	JOHNSON JR., LONNIE	СВ
33	JOHNSON, JUWAN	TE
34	JONES JR., TONY	RB
)4	JORDAN, CAMERON	DE
11	KAMARA, ALVIN	
8	KIRKWOOD, KEITH	
2	Kpassagnon, Tanoh	
23	LATTIMORE, MARSHON	
6	LUTON, JAKE	QB
32	MATHIEU, TYRANN	.s
' 8	McCoy, Erik	C/G
25	MILLER, KENDRE	
37	MOREAU, FOSTER	ΤE
2	OLAVE. CHRIS V	٧R
' 5	PEAT. ANDRUS	G/T
0	PENNING, TREVOR	. T
7	PERRY, A.T \	٨R
1	PHILLIPS, KYLE	DE
16	PRENTICE, ADAM	
'1	RAMCZYK, RYAN	. T
7	Roach, Malcolm	DL

New Orleans Saints



SALDIVERI, NICK.....OL

Saunders, Khalen DT SEWELL, NEPHI. LB

SHAHEED, RASHID..... WR/RS SHEPHERD, NATHANDT

SUMMERS, TY.....LB

TAYLOR, ALONTAE.....CB

THOMAS, MICHAEL WR

WERNER, PETE.....LB

WINSTON, JAMEIS QB

Wood, Zach LS

YIADOM, ISAAC CB Young, Landon.....T

42

27

36

SAINTS PRACTICE SQUAD
ABRAM, JOHNATHAN S
DANTZLER, CAMERON DB
Davis, ShaqWR
EVANS II, MARK OL
HEFLIN, JACKDT
HICKS, FAION DB
HUDSON, TOMMY TE
JACOBSON, MICHAEL TE
JOHNSON, ANTHONY DB
KRAEMER, TOMMY G
Lalos, Niko DE
Lewis, TerrellLB
MIMS, JORDAN RB

ORJI, ANFERNEE..... LB

SMITH, JAYLON.....LB

SORENSEN, DANIEL..... S

National Football League Game Summary

NFL Copyright © 2023 by The National Football League. All rights reserved. This summary and play-by-play is for the express purpose of assisting media in their coverage of the game; any other use of this material is prohibited without the written permission of the National Football League.

Date: Sunday, 10/1/2023 Start Time: 12:02 PM CDT **Tampa Bay Buccaneers at New Orleans Saints**

at Caesars Superdome, New Orleans, LA

Game Day Weather -

Game Weather: Sunny Closed Stadium on UBU Speed Series S5 Turf Temp: 82° F (27.8° C) Humidity: 69%, Wind: ENE 13 mph

Outdoor Weather: Sunny

Referee: Hochuli, Shawn (83) Line Judge: Podraza, Tim (47)

Umpire: Killens Jr., Terry (77) Field Judge: Ledet, Jason (72)

Officials -

Down Judge: Holt, Patrick (106) Side Judge: Hill, Chad (125)

Back Judge: Martinez, Rich (39) Replay Official: Cerimeli, Tyler (0)

Lineups

		Tampa Bay I	Buccanee	rs				New Or	leans Saints		
		Offense			Defense			Offense			Defense
WR	13	M.Evans	OLB	7	S.Barrett	WR	12	C.Olave	DE	96	C.Granderson
TE	88	C.Otton	NT	50	V.Vea	TE	80	J.Graham	DT	99	K.Saunders
LT	78	T.Wirfs	DL	90	L.Hall	LT	70	T.Penning	DT	93	N.Shepherd
LG	71	M.Feiler	OLB	9	J.Tryon	LG	75	A.Peat	LDE	94	C.Jordan
С	70	R.Hainsey	LB	45	D.White	С	78	E.McCoy	WILL	20	P.Werner
RG	69	C.Mauch	LB	54	L.David	RG	74	J.Hurst	MLB	56	D.Davis
RT	67	L.Goedeke	CB	24	C.Davis	RT	71	R.Ramczyk	LB	53	Z.Baun
TE	41	K.Kieft	CB	27	Z.McCollum	WR	18	K.Kirkwood	СВ	1	A.Taylor
WR	14	C.Godwin	S	31	A.Winfield	WR	7	T.Hill	СВ	23	M.Lattimore
QB	6	B.Mayfield	S	23	R.Neal	QB	4	D.Carr	S	32	T.Mathieu
RB	1	R.White	S	29	C.Izien	RB	41	A.Kamara	S	24	J.Abram

Substitutions Substitutions

OLB 0 Y.Diaby, K 4 C.McLaughlin, P 5 J.Camarda, WR 10 T.Palmer, CB 16 K.Isaac, WR 18 R.Jarrett, RB 21 K.Vaughn, S 26 K.Merriweather, DB 30 D.Delaney, DB 32 J.Hayes, RB 44 S.Tucker, OLB 49 C.Gill, LB 51 J.Russell, LB 52 K.Britt, T 77 J.Skule, DL 79 P.O'Connor, WR 83 D.Thompkins, TE 89 D.Wells, DL 91 M.Greene, DL 92 W.Gholston, DL 96 G.Gaines, LS 97 Z.Triner, OLB 98 A.Nelson

S 0 U.Amadi, QB 2 J.Winston, RB 5 L.Bowden, CB 11 C.Dantzler, WR 13 M.Thomas, K 19 B.Grupe, WR/RS 22 R.Shaheed, RB 25 K.Miller, CB 27 I. Yiadom, CB 28 L. Johnson, RB 34 T. Jones, P 39 L. Hedley, LB 42 T. Summers, LB 45 N.Sewell, FB 46 A.Prentice, DB 48 J.Gray, LS 49 Z.Wood, LB 52 D.Jackson, DE 55 I.Foskey, OL 64 N.Saldiveri, T 67 L.Young, G 73 M.Garcia, DT 90 B.Bresee, DE 92 T.Kpassagnon, DL 97 M.Roach

Did Not Play Did Not Play -

QB 2 K.Trask, G 60 N.Leverett, G 64 A.Stinnie

TE 83 J.Johnson

Not Active

Not Active

LB 8 S.Dennis, CB 35 J.Dean, CB 38 D.Pitts, OLB 58 M.Watts, OL 73 B.Walton, TE 87 P.Durham, DL 94 C.Kancey

QB 16 J.Luton, WR 17 A.Perry, CB 29 P.Adebo, DB 31 J.Howden, C/G 51 C.Ruiz, TE 87 F.Moreau, DE 91 K.Phillips

Field Goals (made () & missed)	Field Goals	(made () &	missed)	ı _
---------------------------------	-------------	---------	-----	---------	-----

C.McLaughlin	(51) (28)	B.Grupe			(37) (32) (44))	
		1	2	3	4	ОТ	Total
VISITOR:	Tampa Bay Buccaneers	0	14	0	12	0	26
HOME:	New Orleans Saints	3	0	3	3	0	9

Scoring Plays

Team	Qtr	Time	Play Description (Extra Point) (Drive Info)	Visitor	Home
Saints	1	9:20	B.Grupe 37 yd. Field Goal (11-56, 5:40)	0	3
Buccaneers	2	5:19	C.Otton 4 yd. pass from B.Mayfield (C.McLaughlin kick) (17-87, 8:51)	7	3
Buccaneers	2	0:19	T.Palmer 1 yd. pass from B.Mayfield (C.McLaughlin kick) (2-6, 0:10)	14	3
Saints	3	0:49	B.Grupe 32 yd. Field Goal (12-57, 7:09)	14	6
Buccaneers	4	13:31	C.McLaughlin 51 yd. Field Goal (6-42, 2:18)	17	6
Saints	4	8:29	B.Grupe 44 yd. Field Goal (14-49, 5:02)	17	9
Buccaneers	4	3:44	D.Thompkins 5 yd. pass from B.Mayfield (pass failed) (10-75, 4:45)	23	9
Buccaneers	4	2:24	C.McLaughlin 28 yd. Field Goal (4-9, 0:58)	26	9
Paid Attendand	e· 70 00	3		Tir	me: 3:04

Final Individual Statistics

	Tampa	a Bay	Bucca	aneers								New	<i>i</i> Orle	ans S	aints			
RUSHING		,	ATT	YDS	AVG	3	LG	TD	RUSH	IING				ATT	YDS	AVG	LG	TD
R.White			15	56	3.7	7	11	0	A.Kam	nara				11	51	4.6	13	0
B.Mayfield			8	31	3.9	9	10	0	T.Hill					4	10	2.5	4	0
K.Vaughn			9	16	1.8	3	8	0	A.Prer	ntice				1	5	5.0	5	0
D.Thompkins			1	11	11.0)	11	0	K.Mille	er				1	3	3.0	3	0
									D.Carı	r				2	1	0.5	2	0
Total			33	114	3.5	5	11	0	Total					19	70	3.7	13	0
PASSING	ATT	СМР	YDS	SK/YD	TD	LG	IN	RT	PASS	ING		ATT	СМР	YDS	SK/YD	TD	LG IN	RT
B.Mayfield	32	25	246	1/7	3	42	1	116.9	D.Carı	r		37	23	127	2/10	0	20 0	68.2
C.Godwin	1	0	0	0/0	0	0	0	39.6	T.Hill			1	1	13	1/3	0	13 0	118.8
									J.Wins	ston		1	0	0	0/0	0	0 1	0.0
Total	33	25	246	1/7	3	42	1	114.0	Total			39	24	140	3/13	0	20 1	57.6
PASS RECEIVING		TAR	REC	YDS	AVG	3	LG	TD	PASS	RECE	IVING		TAR	REC	YDS	AVG	LG	TD
C.Godwin		11	8	114	14.3	3	42	0	A.Kam	nara			14	13	33	2.5	10	0
D.Thompkins		4	4	45	11.3	3	26	1	M.Tho	omas			6	4	53	13.3	20	0
M.Evans		3	3	40	13.3	3	18	0	R.Sha	heed			7	3	33	11.0	12	0
R.White		3	3	22	7.3	3	11	0	T.Hill				1	1	7	7.0	7	0
C.Otton		4	3	13	4.3	3	6	1	A.Prer	ntice			2	1	5	5.0	5	0
T.Palmer		3	2	6	3.0)	5	1	K.Mille	er			1	1	5	5.0	5	0
K.Vaughn		1	1	3	3.0)	3	0	C.Olav	ve			6	1	4	4.0	4	0
R.Jarrett		1	1	3	3.0)	3	0	L.Bow	den			1	0	0	0.0	0	0
Total		30	25	246	9.8	3	42	3	Total				38	24	140	5.8	20	0
INTERCEPTIONS			NO	YDS	AVG	ì	LG	TD	INTE	RCEP	TIONS			NO	YDS	AVG	LG	TE
D.Delaney			1	4	4.0)	4	0	I.Yiad	om				1	0	0.0	0	C
Total			1	4	4.0)	4	0	Total					1	0	0.0	0	C
PUNTING	NO	YDS	AVG	NET	TE	3 I	N20	LG	PUNT	ING		NO	YDS	AVG	NET	ТВ	IN20	LG
J.Camarda	4	190	47.5	36.3	()	2	63	L.Hed	ley		4	162	40.5	38.8	0	3	52
Total	4	190	47.5	36.3	()	2	63	Total			4	162	40.5	38.8	0	3	52
PUNT RETURNS		NO	YDS	AVG	FC	2	LG	TD	PUNT	RET	URNS		NO	YDS	AVG	FC	LG	TD
D.Thompkins		1	7	7.0	3	3	7	0	R.Sha	heed			2	45	22.5	1	29	(
									[OUT	OF BC	OUNDS]		1	0	0.0	0	0	(
Total		1	7	7.0	3	3	7	0	Total				2	45	22.5	1	29	(
KICKOFF RETURNS	;	NO	YDS	AVG	FC	2	LG	TD	KICK	OFF R	RETURNS		NO	YDS	AVG	FC	LG	TE
[TOUCHBACK]		4	0	0.0	()	0	0	R.Sha				2	39	19.5	1	22	C
									[TOU	CHBAC	CK]		3	0	0.0	0	0	(
Total		0	0	0.0	()	0	0	Total				2	39	19.5	1	22	(
Tampa Ba	y Buccan	eers																
FUMBLES				FUM			01	WN-REC			FORCED	OPP	P-REC	YDS	TD	OUT	-BDS	
A.Winfield)	0		0					1	0	0		0	
V.Vea				(0		0					0	0	0		0	
L.Hall				(0		0					1	0	0		0	
Total				()	0		0	0	0	2		2	0	0		0	
New Orlea FUMBLES	ans Saints	5		FUM	I LO	СТ	O)	WN-REC	VDC	TD	FORCED	ODE	-REC	YDS	TD	OUT	-BDS	
D.Carr					l LO	1		0				JFF	0	0	0	501	0	
D.Carr A.Prentice					L L	1		0					0	0	0		0	
Total				4	2	2		0	0	0	0		0	0	0		0	

Final Team Statistics

	Visitor Buccaneers	Home Saints
TOTAL FIRST DOWNS	21	16
By Rushing	6	4
By Passing	13	9
By Penalty	2	3
THIRD DOWN EFFICIENCY	8-15-53.3%	5-14-35.7%
FOURTH DOWN EFFICIENCY	0-0-0.0%	1-2-50.0%
TOTAL NET YARDS	353	197
Total Offensive Plays (inc. times thrown passing)	67	61
Average gain per offensive play	5.3	3.2
NET YARDS RUSHING	114	70
Total Rushing Plays	33	19
Average gain per rushing play	3.5	3.7
Tackles for a loss-number and yards	3-6	0-0
NET YARDS PASSING	239	127
Times thrown - yards lost attempting to pass	1-7	3-13
Gross yards passing	246	140
PASS ATTEMPTS-COMPLETIONS-HAD INTERCEPTED	33-25-1	39-24-1
Avg gain per pass play (inc.# thrown passing)	7.0	3.0
KICKOFFS Number-In End Zone-Touchbacks	6-4-3	4-4-4
PUNTS Number and Average	4-47.5	4-40.5
Had Blocked	0	0
FGs - PATs Had Blocked	0-0	0-0
Net Punting Average	36.3	38.8
TOTAL RETURN YARDAGE (Not Including Kickoffs)	11	45
No. and Yards Punt Returns	1-7	2-45
No. and Yards Kickoff Returns	0-0	2-39
No. and Yards Interception Returns	1-4	1-0
PENALTIES Number and Yards	11-91	7-58
FUMBLES Number and Lost	0-0	2-2
TOUCHDOWNS	3	0
Rushing	0	0
Passing	3	0
EXTRA POINTS Made-Attempts	2-3	0-0
Kicking Made-Attempts	2-2	0-0
Passing Made-Attempts	0-1	0-0
FIELD GOALS Made-Attempts	2-2	3-3
RED ZONE EFFICIENCY	3-4-75%	0-2-0%
GOAL TO GO EFFICIENCY	3-3-100%	0-0-0%
SAFETIES	0	0
FINAL SCORE	26	9
TIME OF POSSESSION	31:11	28:49

Ball Possession And Drive Chart

Tampa Bay Buccaneers

#	Time Recd	Time Lost		How Ball Obtained	Drive Began	# Play	Yds Gain	Yds Pen	Net Yds	1st Down	Last Scrm	How Given Up
1	9:20	5:20	4:00	Kickoff	TB 25	7	49	-17	32	2	NO 43	Punt
2	4:24	3:34		Punt	TB 37	3	3	0	3	0	TB 40	Punt
3	14:10	5:19		Punt	TB 13	17	79	8	87	8	* NO 4	Touchdown
4	2:06	0:41	1:25	Punt	TB 20	8	69	-10	59	3	NO 21	Interception
5	0:29	0:19	0:10	Fumble	NO 6	2	6	0	6	1	* NO 1	Touchdown
6	15:00	12:45	2:15	Kickoff	TB 25	3	-5	0	-5	0	TB 20	Punt
7	11:23	7:58		Punt	TB 12	5	20	-4	16	1	TB 28	Punt
8	0:49	13:31		Kickoff	TB 25	6	52	-10	42	1	NO 33	Field Goal
9	8:29	3:44	4:45	Kickoff	TB 25	10	75	0	75	4	* NO 5	Touchdown
10	3:22	2:24	0:58	Fumble	NO 19	4	9	0	9	0	* NO 10	Field Goal
11	2:14	0:00	2:14	Interception	TB 46	4	-4	5	1	1	TB 48	End of Game

(403) Average TB 37

New Orleans Sain	ıts
------------------	-----

#	Time Recd	Time Lost		How Ball Obtained	Drive Began	# Play	Yds Gain	Yds Pen	Net Yds	1st Down	Last Scrm	How Given Up
1	15:00	9:20	5:40	Kickoff	NO 25	11	41	15	56	4	* TB 19	Field Goal
2	5:20	4:24	0:56	Punt	NO 16	3	1	0	1	0	NO 17	Punt
3	3:34	14:10	4:24	Punt	NO 19	8	37	-5	32	2	TB 49	Punt
4	5:19	2:06	3:13	Kickoff	NO 25	6	15	0	15	1	NO 40	Punt
5	0:41	0:29	0:12	Interception	NO 1	1	5	0	5	0	NO 1	Fumble
6	0:19	0:00	0:19	Kickoff	NO 17	1	-1	0	-1	0	NO 17	End of Half
7	12:45	11:23	1:22	Punt	NO 46	3	-6	10	4	1	50	Punt
8	7:58	0:49	7:09	Punt	NO 29	12	57	0	57	4	* TB 14	Field Goal
9	13:31	8:29	5:02	Kickoff	NO 25	14	54	-5	49	4	TB 26	Field Goal
10	3:44	3:22	0:22	Kickoff	NO 25	4	-6	0	-6	0	NO 25	Fumble
11	2:24	2:14	0:10	Kickoff	NO 25	1	0	0	0	0	NO 25	Interception

(253) Average NO 23

^{*} inside opponent's 20

Time of	Possession by Quarter	1st	2nd	3rd	4th	ОТ	Total
Visitor	Tampa Bay Buccaneers	4:50	10:26	6:29	9:26		31:11
Home	New Orleans Saints	10:10	4:34	8:31	5:34		28:49

Kickoff Drive No.-Start AverageBuccaneers: 4 - TB 25
Saints: 6 - NO 24

Final Defensive Statistics

Tampa Bay Buccaneers		Regular Defensive Plays										9	Special '		Misc					
	TKL	AST	СОМВ	SK	/ YDS	TFL	Q	IN	PD	FF	FR	TKL	AST	FF	FR	BL	TKL	AST	FF	FR
A.Winfield	6	3	9	1	4	2	. 1	L 0	1	1	1	0	0	0	0	0	0	0	0	0
C.Izien	4	2	6	0	0	0	(0	0	0	0	0	0	0	0	0	0	0	0	0
D.White	2	3	5	0	0	0	(0	0	0	0	0	0	0	0	0	0	0	0	0
L.David	0	5	5	0	0	0	(0	0	0	0	0	0	0	0	0	0	0	0	0
C.Davis	4	0	4	0	0	0	(0	1	0	0	0	0	0	0	0	0	0	0	0
Z.McCollum	4	0	4	0	0	0	(0	1	0	0	0	0	0	0	0	0	0	0	0
S.Barrett	3	0	3	0	0	0) 1	L 0	0	0	0	0	0	0	0	0	0	0	0	0
D.Delaney	3	0	3	0	0	0	() 1	1	0	0	0	0	0	0	0	0	0	0	0
V.Vea	2	1	3	2	9	1	. 2	2 0	0	1	0	0	0	0	0	0	0	0	0	0
Y.Diaby	2	0	2	0	0	1	. (0	0	0	0	0	0	0	0	0	0	0	0	0
W.Gholston	2	0	2	0	0	0	(0	0	0	0	0	0	0	0	0	0	0	0	0
J.Tryon	1	1	2	0	0	0	(0	0	0	0	0	0	0	0	0	0	0	0	0
G.Gaines	0	2	2	0	0	0) 1	L 0	0	0	0	0	0	0	0	0	0	0	0	0
L.Hall	1	0	1	0	0	0	(0	0	0	1	0	0	0	0	0	0	0	0	0
R.Neal	1	0	1	0	0	0	(0	0	0	0	1	0	0	0	0	0	0	0	0
M.Greene	1	0	1	0	0	0	(0	0	0	0	0	0	0	0	0	0	0	0	0
A.Nelson	0	1	1	0	0	0	(0	0	0	0	0	0	0	0	0	0	0	0	0
K.Britt	0	0	0	0	0	0	(0	0	0	0	2	0	0	0	0	0	0	0	0
K.Merriweather	0	0	0	0	0	0	(0	0	0	0	1	0	0	0	0	0	0	0	0
K.Kieft	0	0	0	0	0	0	(0	0	0	0	0	1	0	0	0	0	0	0	0
C.Godwin	0	0	0	0	0	0	(0	0	0	0	0	0	0	0	0	1	0	0	0
Total	36	18	54	3	13	4	5	1	4	2	2	4	1	0	0	0	1	0	0	0

TKL = Tackle AST = Assist COMB = Combined QH=QB Hit IN = Interception PD = Pass Defense FF = Forced Fumble FR = Fumble Recovery

New Orleans Saints			R	egular	Defensi	ive Pla	ays					S	pecial '	Team	ıs			Misc		
	TKL	AST	СОМВ	SK	/ YDS	TFL	QH	IN	PD	FF	FR	TKL	AST	FF	FR	BL	TKL	AST	FF	FR
P.Werner	5	3	8	0	0	0	0	0	0	0	0	0	0	0	0	0	0	0	0	0
M.Roach	3	5	8	0	0	1	1	0	0	0	0	0	0	0	0	0	0	0	0	0
I.Yiadom	5	1	6	0	0	0	0	1	2	0	0	0	0	0	0	0	0	0	0	0
M.Lattimore	5	0	5	0	0	0	0	0	0	0	0	0	0	0	0	0	0	0	0	0
T.Mathieu	3	2	5	0	0	0	0	0	0	0	0	0	0	0	0	0	0	0	0	0
D.Davis	2	3	5	0	0	0	0	0	0	0	0	0	0	0	0	0	0	0	0	0
J.Abram	1	4	5	0	0	0	0	0	0	0	0	0	0	0	0	0	0	0	0	0
K.Saunders	0	5	5	0	0	0	0	0	0	0	0	0	0	0	0	0	0	0	0	0
B.Bresee	3	1	4	1	7	3	1	0	0	0	0	0	0	0	0	0	0	0	0	0
C.Jordan	3	1	4	0	0	0	1	0	0	0	0	0	0	0	0	0	0	0	0	0
Z.Baun	3	1	4	0	0	0	0	0	0	0	0	0	0	0	0	0	0	0	0	0
A.Taylor	3	1	4	0	0	0	0	0	0	0	0	0	0	0	0	0	0	0	0	0
C.Granderson	2	2	4	0	0	0	0	0	0	0	0	0	0	0	0	0	0	0	0	0
N.Shepherd	1	2	3	0	0	0	0	0	0	0	0	0	0	0	0	0	0	0	0	0
I.Foskey	1	2	3	0	0	0	0	0	0	0	0	0	0	0	0	0	0	0	0	0
J.Gray	0	1	1	0	0	0	0	0	0	0	0	0	0	0	0	0	0	0	0	0
L.Johnson	0	0	0	0	0	0	0	0	1	0	0	0	0	0	0	0	0	0	0	0
Z.Wood	0	0	0	0	0	0	0	0	0	0	0	0	1	0	0	0	0	0	0	0
D.Jackson	0	0	0	0	0	0	0	0	0	0	0	0	1	0	0	0	0	0	0	0
Total	40	34	74	1	7	4	3	1	3	0	0	0	2	0	0	0	0	0	0	0

First Half Summary

PERIOD SCORES

TIME OF POSSESSION

Buccaneers	0 14 = 14	Buccaneers	15:16
Saints	3 0 = 3	Saints	14:44

——————————————————————————————————————									
Team	Qtr	Time	Play Description (Extra Point) (Drive Info)	Visitor	Home				
Saints	1	9:20	B.Grupe 37 yd. Field Goal (11-56, 5:40)	0	3				
Buccaneers	2	5:19	C.Otton 4 yd. pass from B.Mayfield (C.McLaughlin kick) (17-87, 8:51)	7	3				
Buccaneers	2	0:19	T.Palmer 1 yd. pass from B.Mayfield (C.McLaughlin kick) (2-6, 0:10)	14	3				

	Tampa Bay Buccaneers	New Orleans Saints
TOTAL FIRST DOWNS	14	7
First Downs Rushing-Passing-by Penalty	5 - 8 - 1	1 - 5 - 1
THIRD DOWN EFFICIENCY	5-7-71.4%	2-7-28.6%
TOTAL NET YARDS	206	98
Total Offensive Plays	37	29
NET YARDS RUSHING	63	28
NET YARDS PASSING	143	70
Gross Yards Passing	143	74
Times thrown-yards lost attempting to pass	0-0	1-4
Pass Attempts-Completions-Had Intercepted	24 - 18 - 1	18 - 12 - 0
Punts-Number and Average	2 - 34.0	3 - 41.3
Penalties-Number and Yards	6 - 57	4 - 38
Fumbles-Number and Lost	0 - 0	1 - 1
Red Zone Efficiency	2-2-100%	0-1-0%
Average Drive Start	TB 38	NO 17

Tam	pa Bay	Bucca	neers				New Orleans Saints									
		ATT	YDS	AVG	i	LG	TD	RUSHING			ATT	YDS	AVC	G	LG	TD
		8	36	4.5	5	11	0	A.Kamara			5	18	3.	6	5	0
		2	13	6.5	5	7	0	A.Prentice			1	5	5.	0	5	0
		1	11	11.0)	11	0	T.Hill			2	3	1.	5	2	0
		2	3	1.5	5	5	0	K.Miller			1	3	3.0	0	3	0
								D.Carr			1	-1	-1.0	0	-1	0
		13	63	4.8	3	11	0	Total			10	28	2.	8	5	0
ATT	СМР	YDS	SK/YD	TD	LG	IN	RT	PASSING	ATT	СМР	YDS	SK/YD	TD	LG	IN	RT
23	18	143	0/0	2	26	1	103.4	D.Carr	17	11	61	1/4	0	12	0	71.0
1	0	0	0/0	0	0	0	39.6	T.Hill	1	1	13	0/0	0	13	0	118.8
24	18	143	0/0	2	26	1	99.8	Total	18	12	74	1/4	0	13	0	74.8
	TAR	REC	YDS	AVG	ì	LG	TD	PASS RECEIVING		TAR	REC	YDS	AVO	G	LG	TD
	7	5	28	5.6	5	9	0	A.Kamara		6	6	16	2.	7	10	0
	3	3	40	13.3	3	18	0	R.Shaheed		6	3	33	11.	0	12	0
	2	2	32	16.0)	26	0	M.Thomas		2	1	13	13.	0	13	0
	2	2	21	10.5	5	11	0	T.Hill		1	1	7	7.	0	7	0
	3	2	10	5.0)	6	1	K.Miller		1	1	5	5.	0	5	0
	3	2	6	3.0)	5	1	C.Olave		1	0	0	0.0	0	0	0
	1	1	3	3.0)	3	0	A.Prentice		1	0	0	0.0	0	0	0
	1	1	3	3.0)	3	0									
	22	18	143	7.9	9	26	2	Total		18	12	74	6.	2	13	0
	ATT 23 1	ATT CMP 23 18 1 0 24 18 TAR 7 3 2 2 2 3 3 1 1	ATT	REC SE SE SE SE SE SE SE	ATT YDS AVC 8	ATT YDS AVG 8 36 4.5 1 11 11.0 2 3 1.5 1 11 11.0 2 3 1.5 ATT CMP YDS SK/YD TD LG 23 18 143 0/0 2 26 1 0 0 0/0 0 0 0 24 18 143 0/0 2 26 1 0 0 0/0 0 0 0 24 18 143 0/0 2 26 3 143 0/0 2 26 4 18 143 0/0 2 26 5 28 5.6 3 3 40 13.3 3 2 2 2 32 16.0 10.5 10.5 10.5 10.5 10.5 10.5 10.5 10.5 10.5 10.5 10.5 10.5 10.5 10.5 10.5	ATT YDS AVG LG	ATT YDS AVG LG TD	ATT YDS AVG LG TD RUSHING	ATT YDS AVG LG TD A.Kamara	ATT YDS AVG LG TD RUSHING A.Kamara A.Prentice 1 11 11.0 11 10 T.Hill T.Carr T.Arr T.Arr S. 2 33 1.5 55 50 T.Hill T.Arr T.Arr S. 2 34 1.5 11 10 T.Hill T.Arr T.Arr	ATT YDS AVG LG TD RUSHING ATT	ATT YDS AVG LG TD RUSHING ST YDS 18	ATT YDS AVG LG TD RUSHING ATT YDS AVG AV	ATT YDS AVG LG TD RUSHING ST YDS AVG ST ST ST ST ST ST ST S	ATT YDS AVG LG TD RUSHING ATT YDS AVG LG S S S S S S S S S

Tampa Bay Buccaneers		Regular Defensive Plays										Spe	Misc							
	TKL	AST	СОМВ	SK	/ YDS	TFL	Q	IN	PD	FF	FR	TKL	AST	FF	FR	BL	TKL	AST	FF	FR
A.Winfield	3	2	5	1	4	1	1	0	0	1	1	0	0	0	0	0	0	0	0	0
L.David	0	4	4	0	0	0	0	0	0	0	0	0	0	0	0	0	0	0	0	0
S.Barrett	3	0	3	0	0	0	0	0	0	0	0	0	0	0	0	0	0	0	0	0
Y.Diaby	2	0	2	0	0	1	0	0	0	0	0	0	0	0	0	0	0	0	0	0
Total	8	6	14	1	4	2	1	0	0	1	1	0	0	0	0	0	0	0	0	0

First Half Summary

New Orleans Saints		Regular Defensive Plays											Special Teams							
	TKL	AST	СОМВ	SK	/ YDS	TFL	QН	IN	PD	FF	FR	TKL	AST	FF	FR	BL	TKL	AST	FF	FR
P.Werner	5	1	6	0	0	0	0	0	0	0	0	0	0	0	0	0	0	0	0	0
M.Lattimore	5	0	5	0	0	0	0	0	0	0	0	0	0	0	0	0	0	0	0	0
M.Roach	2	2	4	0	0	1	1	0	0	0	0	0	0	0	0	0	0	0	0	0
D.Davis	1	3	4	0	0	0	0	0	0	0	0	0	0	0	0	0	0	0	0	0
Total	13	6	19	0	0	1	1	0	0	0	0	0	0	0	0	0	0	0	0	0

Play By Play First Quarter 10/1/2023

TB wins the coin toss and elects to defer. NO elects to Receive, and TB elects to defend the south goal.

J.Camarda kicks 62 yards from TB 35 to NO 3. R.Shaheed to NO 25 for 22 yards (R.Neal).

New Orleans Saints at 15:00, (1st play from scrimmage 14:56)

1-10-NO 25	(14:56) (Shotgun) D.Carr pass short right to A.Kamara to NO 25 for no gain (L.David; A.Winfield).	
2-10-NO 25	(14:22) (Shotgun) D.Carr pass short left to R.Shaheed to NO 37 for 12 yards (R.Neal). TB-R.Neal was injured during the play. His return is Probable.	P1
1-10-NO 37	(13:52) (Shotgun) T.Hill pass short right to M.Thomas to 50 for 13 yards (C.Davis).	P2
<u>1-10-50</u>	(13:17) A.Kamara left tackle to TB 45 for 5 yards (D.White).	
2-5-TB 45	(12:46) A.Kamara right guard to TB 41 for 4 yards (S.Barrett).	
3-1-TB 41	(12:09) (Shotgun) D.Carr pass incomplete deep right to R.Shaheed.	
4-1-TB 41	(12:05) (Shotgun) L.Young reported in as eligible. T.Hill up the middle to TB 39 for 2 yards (L.David; J.Tryon).	R3
<u>1-10-TB 39</u>	(11:32) (Shotgun) D.Carr pass incomplete short left.	
	PENALTY on TB-M.Greene, Roughing the Passer, 15 yards, enforced at TB 39 - No Play.	X4
<u>1-10-TB 24</u>	(11:27) (Shotgun) D.Carr pass short right to A.Kamara to TB 19 for 5 yards (G.Gaines; A.Nelson). INJURY UPDATE: NO 83-J.Johnson, calf, OUESTIONABLE to return.	
2-5-TB 19	(10:48) (Shotgun) D.Carr pass short middle to A.Kamara to TB 26 for -7 yards (Y.Diaby).	
3-12-TB 26	(10:02) (Shotgun) D.Carr pass short right to T.Hill to TB 19 for 7 yards (S.Barrett).	

4-5-TB 19 Timeout at 09:20.

TB 0 NO 3, 11 plays, 56 yards, 1 penalty, 5:40 drive, 5:40 elapsed

B.Grupe kicks 65 yards from NO 35 to end zone, Touchback.

Tampa Bay Buccaneers at 9:20

1-10-TB 25	(9:20) B.Mayfield pass deep left to M.Evans to TB 43 for 18 yards (M.Lattimore).	P1
<u>1-10-TB 43</u>	(8:42) R.White right tackle to TB 47 for 4 yards (Z.Baun).	
2-6-TB 47	(8:15) B.Mayfield pass short right to C.Godwin ran ob at NO 48 for 5 yards (Z.Baun).	
	Timeout #1 by NO at 07:43.	
3-1-NO 48	(7:43) PENALTY on TB-C.Otton, False Start, 5 yards, enforced at NO 48 - No Play.	
3-6-TB 47	(7:43) (Shotgun) B.Mayfield scrambles up the middle to NO 47 for 6 yards (P.Werner).	R2
<u>1-10-NO 47</u>	(7:05) B.Mayfield pass incomplete short right [M.Roach].	
	PENALTY on TB-B.Mayfield, Intentional Grounding, 12 yards, enforced at NO 47.	
2-22-TB 41	(6:58) (Shotgun) B.Mayfield pass short right to C.Otton to TB 47 for 6 yards (P.Werner, M.Roach).	
3-16-TB 47	(6:12) (Shotgun) B.Mayfield pass short right to R.White to NO 43 for 10 yards (M.Lattimore).	
4-6-NO 43	(5:27) J.Camarda punts 27 yards to NO 16, Center-Z.Triner, out of bounds.	

New Orleans Saints at 5:20

Timeout at 05:20.

1-10-NO 16	(5:20) D.Carr pass incomplete deep left to M.Thomas.
2-10-NO 16	(5:15) (Shotgun) L.Young reported in as eligible. T.Hill left tackle to NO 17 for 1 yard (A.Winfield).
3-9-NO 17	(4:37) (Shotgun) D.Carr pass incomplete short left to A.Prentice.
4-9-NO 17	(4:30) L.Hedley punts 36 yards to TB 47, Center-Z.Wood, fair catch by D.Thompkins.
	PENALTY on TB-J.Russell, Offensive Holding, 10 yards, enforced at TB 47.
	INJURY UPDATE: TB 23-R.Neal, concussion, OUT.

(9:23) B.Grupe 37 yard field goal is GOOD, Center-Z.Wood, Holder-L.Hedley.

Timeout at 04:24.

Tampa Bay Buccaneers at 4:24

1-10-TB 37	$ (4:24) \ (Shotgun) \ R. White \ right \ guard \ to \ TB \ 40 \ for \ 3 \ yards \ (N. Shepherd, \ K. Saunders). $
2-7-TB 40	(3:51) B.Mayfield pass incomplete deep right to C.Godwin.
3-7-TB 40	(3:46) (Shotgun) B.Mayfield pass incomplete short middle to C.Otton (L.Johnson).
4-7-TB 40	(3:41) J.Camarda punts 41 yards to NO 19, Center-Z.Triner, fair catch by R.Shaheed.

Timeout at 03:34.

New Orleans Saints at 3:34

1-10-NO 19	(3:34) (Shotgun) D.Carr pass incomplete short left to R.Shaheed.
2-10-NO 19	(3:30) A.Kamara right guard to NO 22 for 3 yards (Y.Diaby).
3-7-NO 22	(2.56) (Shotgun) D Carr pass short left to A Kamara pushed ob at NO 32 for 10 yards (C Izien)

<u>1-10-NO 32</u>	(2:16) (Shotgun) L.Young reported in as eligible. T.Hill scrambles right end to NO 41 for 9 yards (A.Nelson).
	PENALTY on NO-J.Hurst, Offensive Holding, 10 yards, enforced at NO 32 - No Play.
1-20-NO 22	(1:58) (Shotgun) D.Carr pass short right to A.Kamara to NO 30 for 8 yards (L.David; V.Vea).
2-12-NO 30	(1:23) (Shotgun) PENALTY on TB-Y.Diaby, Neutral Zone Infraction, 5 yards, enforced at NO 30 - No Play.
2-7-NO 35	(1:18) (Shotgun) D.Carr pass short left to R.Shaheed pushed ob at NO 46 for 11 yards (Z.McCollum).
<u>1-10-NO 46</u>	(:44) (Shotgun) D.Carr pass short right to A.Kamara to NO 46 for no gain (S.Barrett).

END OF QUARTER		Time			owns		Efficiencies	
	Score Poss	Poss	R	P	\mathbf{X}	T	3 Down	4 Down
Tampa Bay Buccaneers	0	4:50	1	1	0	2	1/3	0/0
New Orleans Saints	3	10:10	1	4	1	6	1/4	1/1

P6

Second Quarter Play By Play 10/1/2023 New Orleans Saints continued. 2-10-NO 46 (15:00) L. Young reported in as eligible. D.Carr pass short right to K.Miller pushed ob at TB 49 for 5 yards (D.Delaney). 3-5-TB 49 (14:22) (Shotgun) D.Carr pass incomplete deep left to R.Shaheed. 4-5-TB 49 (14:17) L.Hedley punts 36 yards to TB 13, Center-Z.Wood, fair catch by D.Thompkins. Tampa Bay Buccaneers at 14:10 1-10-TB 13 (14:10) (Shotgun) B.Mayfield pass short middle to K.Vaughn to TB 16 for 3 yards (P.Werner). 2-7-TB 16 (13:45) (Shotgun) B.Mayfield pass short left to C.Godwin to TB 25 for 9 yards (D.Davis; A.Taylor). P3 (13:08) D.Thompkins left end to TB 36 for 11 yards (I.Foskey; T.Mathieu). 1-10-TB 25 R4 1-10-TB 36 (12:35) K. Vaughn right guard to TB 41 for 5 yards (M.Roach; P.Werner). (11:59) B.Mayfield pass short right to C.Godwin pushed ob at TB 46 for 5 yards (I.Yiadom). 2-5-TB 41 P5 (11:20) B.Mayfield pass deep left to M.Evans pushed ob at NO 36 for 18 yards (M.Lattimore). 1-10-TB 46 P6 1-10-NO 36 (10:47) (Shotgun) B.Mayfield pass short middle to R.Jarrett to NO 33 for 3 yards (C.Granderson; I.Yiadom). 2-7-NO 33 (10:06) C.Godwin pass incomplete deep right to T.Palmer (I.Yiadom). 3-7-NO 33 (10:00) (Shotgun) B.Mayfield scrambles left end ran ob at NO 26 for 7 yards (C.Granderson). R7 1-10-NO 26 (9:20) R. White right guard to NO 29 for -3 yards (B.Bresee). Timeout #1 by TB at 08:42. 2-13-NO 29 (8:42) (Shotgun) B.Mayfield pass short left to D.Thompkins to NO 23 for 6 yards (M.Lattimore). 3-7-NO 23 (8:02) (Shotgun) B.Mayfield pass incomplete deep right to M.Evans. PENALTY on NO-M.Lattimore, Defensive Pass Interference, 8 yards, enforced at NO 23 - No Play. X8 1-10-NO 15 (7:58) R. White left tackle to NO 14 for 1 yard (P. Werner, C. Jordan). 2-9-NO 14 (7:21) (Shotgun) B.Mayfield pass short middle to C.Godwin to NO 13 for 1 yard (C.Jordan). 3-8-NO 13 (6:40) (Shotgun) B.Mayfield pass short right to R.White to NO 2 for 11 yards (D.Davis). **P9** 1-2-NO 2 (6:10) (No Huddle) B.Mayfield pass incomplete short right. 2-2-NO 2 (6:02) (Shotgun) K. Vaughn right guard to NO 4 for -2 yards (M.Roach). 3-4-NO 4 (5:25) (Shotgun) B.Mayfield pass short middle to C.Otton for 4 yards, TOUCHDOWN [C.Jordan]. P10 PENALTY on NO-N.Shepherd, Roughing the Passer, 15 yards, enforced between downs. C.McLaughlin extra point is GOOD, Center-Z.Triner, Holder-J.Camarda. Timeout at 05:19. TB 7 NO 3, 17 plays, 87 yards, 1 penalty, 8:51 drive, 9:41 elapsed J.Camarda kicks 38 yards from 50 to NO 12, fair catch by R.Shaheed. New Orleans Saints at 5:19 1-10-NO 25 (5:19) A.Kamara right tackle to NO 28 for 3 yards (W.Gholston). 2-7-NO 28 (4:49) (Shotgun) D.Carr pass incomplete short left to C.Olave (Z.McCollum). 3-7-NO 28 (4:46) (Shotgun) D.Carr pass short right to R.Shaheed ran ob at NO 38 for 10 yards. **P7** (4:11) (Shotgun) K.Miller left tackle to NO 41 for 3 yards (A.Winfield). 1-10-NO 38 2-7-NO 41 (3:36) (Shotgun) A.Kamara right guard to NO 44 for 3 yards (L.David; D.White). 3-4-NO 44 (3:01) (Shotgun) D.Carr sacked at NO 40 for -4 yards (A.Winfield). 4-8-NO 40 (2:17) L.Hedley punts 52 yards to TB 8, Center-Z.Wood. D.Thompkins to TB 15 for 7 yards (Z.Wood; D.Jackson). PENALTY on NO-Z. Wood, Ineligible Downfield Kick, 5 yards, enforced at TB 15. Timeout at 02:06. Tampa Bay Buccaneers at 2:06 1-10-TB 20 (2:06) (Shotgun) R. White right end to TB 31 for 11 yards (I. Yiadom, D. Davis). R11 Two-Minute Warning 1-10-TB 31 (2:00) (Shotgun) B.Mayfield pass short left to M.Evans to TB 35 for 4 yards (A.Taylor, D.Davis). 2-6-TB 35 (1:43) (No Huddle, Shotgun) B.Mayfield pass short left to T.Palmer pushed ob at TB 40 for 5 yards (A.Taylor). 3-1-TB 40 (1:38) (Shotgun) R.White left guard to TB 45 for 5 yards (N.Shepherd; K.Saunders). R12 (1:21) (No Huddle, Shotgun) B.Mayfield pass short left to D.Thompkins to NO 29 for 26 yards (M.Lattimore). P13 1-10-TB 45 Timeout #2 by NO at 00:59. 1-10-NO 29 (:59) (Shotgun) R.White left guard pushed ob at NO 11 for 18 yards (T.Mathieu).

PENALTY on TB-T.Palmer, Offensive Holding, 10 yards, enforced at NO 19.

1-10-NO 29 (:51) (Shotgun) B.Mayfield pass short right to C.Godwin pushed ob at NO 21 for 8 yards (P.Werner).

2-2-NO 21 (:46) (No Huddle, Shotgun) B.Mayfield pass deep right intended for C.Godwin INTERCEPTED by I.Yiadom at NO 1. I.Yiadom to NO 1 for no

gain (C.Godwin).

New Orleans Saints at 0:41

1-10-NO 1 (:41) A.Prentice right guard to NO 6 for 5 yards (A.Winfield; G.Gaines). FUMBLES (A.Winfield), RECOVERED by TB-A.Winfield at NO 6.

Tampa Bay Buccaneers at 0:29

1-6-NO 6 (:29) (Shotgun) R.White right guard to NO 1 for 5 yards (M.Roach, J.Abram).

INJURY UPDATE: TB 13-M.Evans, hamstring, QUESTIONABLE to return.

Timeout #2 by TB at 00:22.

2-1-NO 1 (:22) B.Mayfield pass short right to T.Palmer for 1 yard, TOUCHDOWN.

C.McLaughlin extra point is GOOD, Center-Z.Triner, Holder-J.Camarda.

Timeout at 00:19.

TB 14 NO 3, 2 plays, 6 yards, 0:10 drive, 14:41 elapsed

J.Camarda kicks 65 yards from TB 35 to NO 0. R.Shaheed to NO 17 for 17 yards (K.Britt).

New Orleans Saints at 0:19, (1st play from scrimmage 0:15)

1-10-NO 17 (:15) D.Carr kneels to NO 16 for -1 yards.

END OF QUARTER		First Downs				Efficiencies		
	Score	Poss	R	P	X	T	3 Down	4 Down
Tampa Bay Buccaneers	14	10:26	4	7	1	12	4/4	0/0
New Orleans Saints	3	4:34	0	1	0	1	1/3	0/0

P14

Play By Play Third Quarter 10/1/2023

TB elects to Receive, and NO elects to defend the South goal.

B.Grupe kicks 65 yards from NO 35 to end zone, Touchback.

INJURY UPDATE: NO 28-L.Johnson, hamstring, QUESTIONABLE to return. 83-J.Johnson, calf, OUT.

Tampa Bay Buccaneers at 15:00

1-10-TB 25	(15:00) R.White right guard to TB 26 for 1 yard (N.Shepherd; K.Saunders).
2-9-TB 26	(14:21) (Shotgun) B.Mayfield pass short right to R.White to TB 27 for 1 yard (C.Granderson).
3-8-TB 27	(13:44) (Shotgun) B.Mayfield sacked at TB 20 for -7 yards (B.Bresee).
4-15-TB 20	(13:07) J.Camarda punts 50 yards to NO 30, Center-Z.Triner. R.Shaheed ran ob at NO 45 for 15 yards (S.Tucker).
4-15-TB 20	Penalty on TB-R.Jarrett, Unsportsmanlike Conduct, offsetting, enforced at TB 20 - No Play. Penalty on NO-U.Amadi, Offensive Holding, offsetting. (12:57) J.Camarda punts 63 yards to NO 17, Center-Z.Triner. R.Shaheed to NO 46 for 29 yards (K.Britt, K.Kieft). INJURY UPDATE: TB 13-M.Evans, hamstring, OUT.

Timeout at 12:45.

New Orleans Saints at 12:45

1-10-NO 46	(12:45) PENALTY on NO-E.McCoy, False Start, 5 yards, enforced at NO 46 - No Play.	
1-15-NO 41	(12:45) L.Young reported in as eligible. D.Carr sacked at NO 38 for -3 yards (S.Barrett).	
	PENALTY on TB-S.Barrett, Face Mask, 15 yards, enforced at NO 41 - No Play.	X8
<u>1-10-TB 44</u>	(12:26) (Shotgun) D.Carr pass short middle to A.Kamara pushed ob at 50 for -6 yards (A.Winfield).	
2-16-50	(11:44) L.Young reported in as eligible. D.Carr pass incomplete deep right to C.Olave.	
3-16-50	(11:38) (Shotgun) D.Carr pass incomplete deep right to C.Olave (A.Winfield).	
4-16-50	(11:30) L.Hedley punts 38 yards to TB 12, Center-Z.Wood, fair catch by D.Thompkins.	
T: 11.02		

R15

P16

Timeout at 11:23.

Tampa Bay Buccaneers at 11:23

1-10-TB 12	(11:23) B.Mayfield scrambles left end ran ob at TB 16 for 4 yards (D.Davis).
2-6-TB 16	(10:45) R.White right guard to TB 23 for 7 yards (C.Jordan).
<u>1-10-TB 23</u>	(10:06) K.Vaughn left guard to TB 31 for 8 yards (C.Jordan).
2-2-TB 31	(9:40) (No Huddle, Shotgun) K.Vaughn left tackle to TB 32 for 1 yard (J.Abram; M.Roach).
3-1-TB 32	(8:57) (Shotgun) K.Vaughn right guard to TB 32 for no gain (M.Roach; B.Bresee).
4-1-TB 32	(8:12) (Run formation) PENALTY on TB-B.Mayfield, Delay of Game, 4 yards, enforced at TB 32 - No Play.
4-5-TB 28	(8:09) J.Camarda punts 59 yards to NO 13, Center-Z.Triner. R.Shaheed to NO 29 for 16 yards (K.Merriweather).

Timeout at 07:58.

New Orleans Saints at 7:58

1-10-NO 29	(7:58) A.Kamara right guard to NO 38 for 9 yards (D.Delaney).	
2-1-NO 38	(7:20) A.Kamara right guard to NO 44 for 6 yards (A.Winfield; C.Izien).	R9
<u>1-10-NO 44</u>	(6:37) (Shotgun) T.Hill left guard to NO 47 for 3 yards (A.Winfield).	
2-7-NO 47	(6:02) (Shotgun) D.Carr pass short right to M.Thomas to TB 45 for 8 yards (C.Izien).	P10
<u>1-10-TB 45</u>	(5:30) (Shotgun) A.Kamara right tackle to TB 32 for 13 yards (D.Delaney).	R11
<u>1-10-TB 32</u>	(4:48) L.Young reported in as eligible. A.Kamara right tackle to TB 31 for 1 yard (L.Hall, D.White).	
2-9-TB 31	(4:10) (Shotgun) T.Hill scrambles right guard to TB 27 for 4 yards (J.Tryon).	
3-5-TB 27	(3:23) (Shotgun) D.Carr pass short left to A.Kamara pushed ob at TB 19 for 8 yards (Z.McCollum).	P12
<u>1-10-TB 19</u>	(2:48) (Shotgun) T.Hill sacked at TB 22 for -3 yards (V.Vea).	
2-13-TB 22	(2:09) (Shotgun) D.Carr pass short right to C.Olave ran ob at TB 18 for 4 yards (C.Davis).	
3-9-TB 18	(1:32) (Shotgun) D.Carr pass short left to A.Kamara to TB 14 for 4 yards (L.David; C.Izien).	
4-5-TB 14	(:52) B.Grupe 32 yard field goal is GOOD, Center-Z.Wood, Holder-L.Hedley.	

Timeout at 00:49.

TB 14 NO 6, 12 plays, 57 yards, 7:09 drive, 14:11 elapsed

B.Grupe kicks 65 yards from NO 35 to end zone, Touchback.

Tampa Bay Buccaneers at 0:49

1-10-TB 25	(:49) R.White right guard to TB 28 for 3 yards (I.Foskey).
2-7-TB 28	(:12) B.Mayfield pass deep left to C.Godwin to NO 40 for 32 yards (A.Taylor).

END OF QUARTER	Time	First Downs				Efficiencies		
	Score	Poss	R	P	X	T	3 Down	4 Down
Tampa Bay Buccaneers	14	6:29	1	1	0	2	0/2	0/0
New Orleans Saints	6	8:31	2	2	1	5	1/3	0/0

Play By Play Fourth Quarter 10/1/2023

Tampa Bay Buccaneers continued.

4-3-NO 33	(13:35) C.McLaughlin 51 yard field goal is GOOD, Center-Z.Triner, Holder-J.Camarda.
3-10-NO 40	(14:10) (Shotgun) B.Mayfield scrambles right end pushed ob at NO 33 for 7 yards (J.Abram).
3-5-NO 35	(14:10) (Shotgun) PENALTY on TB-D.Thompkins, False Start, 5 yards, enforced at NO 35 - No Play.
2-15-NO 45	(14:51) (Shotgun) B.Mayfield scrambles up the middle to NO 35 for 10 yards (T.Mathieu).
	PENALTY on TB-R.Hainsey, Ineligible Downfield Pass, 5 yards, enforced at NO 40 - No Play.
2-10-NO 40	(14:55) (Shotgun) B.Mayfield pass incomplete short left.
<u>1-10-NO 40</u>	(15:00) B.Mayfield pass incomplete short left.

Timeout at 13:31.

TB 17 NO 6, 6 plays, 42 yards, 2:18 drive, 1:29 elapsed

J.Camarda kicks 65 yards from TB 35 to end zone, Touchback.

INJURY UPDATE: NO 75-A.Peat, concussion protocol.

New Orleans Saints at 13:31

1-10-NO 25	(13:31) (Shotgun) D.Carr pass short left to A.Prentice pushed ob at NO 30 for 5 yards (Z.McCollum).	
2-5-NO 30	(13:01) A.Kamara right tackle to NO 33 for 3 yards (C.Izien).	
3-2-NO 33	(12:25) (Shotgun) A.Kamara left tackle to NO 39 for 6 yards (M.Greene).	
	PENALTY on NO-M.Garcia, Offensive Holding, 10 yards, enforced at NO 34.	
3-11-NO 24	(12:11) (Shotgun) D.Carr pass short right to M.Thomas to NO 44 for 20 yards (C.Davis).	P13
<u>1-10-NO 44</u>	(11:33) (Shotgun) D.Carr pass incomplete deep left to R.Shaheed.	
2-10-NO 44	(11:27) (Shotgun) D.Carr pass short left to M.Thomas to TB 44 for 12 yards (Z.McCollum).	P14
<u>1-10-TB 44</u>	(11:03) (No Huddle, Shotgun) D.Carr pass short right to A.Kamara to TB 40 for 4 yards (C.Izien).	
2-6-TB 40	(10:36) (No Huddle, Shotgun) D.Carr pass short left to A.Kamara ran ob at TB 35 for 5 yards (A.Winfield).	
3-1-TB 35	(10:16) D.Carr up the middle to TB 33 for 2 yards (W.Gholston).	R15
<u>1-10-TB 33</u>	(9:41) (Shotgun) D.Carr pass short middle to A.Kamara to TB 31 for 2 yards (D.White).	
2-8-TB 31	(9:17) (No Huddle, Shotgun) D.Carr pass incomplete short right to C.Olave.	
	PENALTY on TB-C.Izien, Defensive Holding, 5 yards, enforced at TB 31 - No Play.	X16
<u>1-10-TB 26</u>	(9:13) (Shotgun) D.Carr pass short right to A.Kamara to TB 26 for no gain (C.Davis, D.White).	
2-10-TB 26	(8:46) (No Huddle, Shotgun) D.Carr pass incomplete short right.	
3-10-TB 26	(8:38) (Shotgun) D.Carr pass incomplete short right to A.Kamara [G.Gaines]. INJURY UPDATE: NO 75-A.Peat, concussion, OUT.	
4-10-TB 26	(8:34) B.Grupe 44 yard field goal is GOOD, Center-Z.Wood, Holder-L.Hedley.	
Time out at 09,20		

Timeout at 08:29.

TB 17 NO 9, 14 plays, 49 yards, 1 penalty, 5:02 drive, 6:31 elapsed

B.Grupe kicks 65 yards from NO 35 to end zone, Touchback.

Tampa l	Bay	Buccaneers	at	8:29
---------	-----	------------	----	------

1-10-TB 25	(8:29) (Shotgun) B.Mayfield pass short left to C.Otton to TB 28 for 3 yards (T.Mathieu).	
2-7-TB 28	(7:45) K.Vaughn left end to TB 30 for 2 yards (P.Werner; T.Mathieu).	
3-5-TB 30	(7:01) (Shotgun) B.Mayfield pass short right to D.Thompkins to TB 38 for 8 yards (I.Yiadom).	P17
<u>1-10-TB 38</u>	(6:19) (Shotgun) B.Mayfield pass short right to C.Godwin to 50 for 12 yards (I.Yiadom).	P18
<u>1-10-50</u>	(5:37) K.Vaughn left guard to NO 48 for 2 yards (J.Abram; K.Saunders).	
2-8-NO 48	(4:53) K.Vaughn right end to NO 47 for 1 yard (I.Yiadom).	
3-7-NO 47	(4:11) (Shotgun) B.Mayfield pass short middle to C.Godwin pushed ob at NO 5 for 42 yards (J.Abram; J.Gray).	P19
	Penalty on NO-D.Davis, Defensive Holding, declined.	
<u>1-5-NO 5</u>	(4:01) (Shotgun) R.White left guard to NO 5 for no gain (Z.Baun; C.Granderson).	
	Timeout #1 by NO at 03:57.	
2-5-NO 5	(3:57) B.Mayfield pass incomplete short right to C.Godwin.	
3-5-NO 5	(3:53) (Shotgun) B.Mayfield pass short right to D.Thompkins for 5 yards, TOUCHDOWN.	P20
	TWO-POINT CONVERSION ATTEMPT. B.Mayfield pass to T.Palmer is incomplete. ATTEMPT FAILS.	

Timeout at 03:44.

TB 23 NO 9, 10 plays, 75 yards, 4:45 drive, 11:16 elapsed

 $J. Camarda\ kicks\ 65\ yards\ from\ TB\ 35\ to\ end\ zone,\ Touchback.$

	Tampa Bay Buccaneers vs New Orleans Saints at Caesars Superdome							
1-10-NO 25	(3:44) (Shotgun) D.Carr pass incomplete deep right to C.Olave.							
2-10-NO 25	(3:38) (Shotgun) D.Carr pass incomplete short right to L.Bowden.							
3-10-NO 25	(3:34) (Shotgun) D.Carr pass incomplete deep middle to M.Thomas (C.Davis).							
4-10-NO 25	(3:29) (Shotgun) D.Carr sacked at NO 16 for -9 yards (V.Vea). FUMBLES (V.Vea) [V.Vea], RECOVERED by TB-L.Hall at NO 19.							
Tampa Bay Buccan	eers at 3:22							
1-10-NO 19	(3:22) R.White right guard to NO 12 for 7 yards (Z.Baun).							
2-3-NO 12	(2:43) R.White left guard to NO 10 for 2 yards (M.Roach, K.Saunders).							
	Timeout #2 by NO at 02:33.							
3-1-NO 10	(2:33) R. White right guard to NO 10 for no gain (M.Roach; P.Werner).							
	Timeout #3 by NO at 02:27.							

TB 26 NO 9, 4 plays, 9 yards, 0:58 drive, 12:36 elapsed

J.Camarda kicks 65 yards from TB 35 to end zone, Touchback.

New Orleans Saints at 2:24

4-1-NO 10

1-10-NO 25 (2:24) New quarterback for New Orleans is 2-J.Winston. (Shotgun) J.Winston pass deep right intended for C.Olave INTERCEPTED by

D.Delaney [S.Barrett] at TB 42. D.Delaney ran ob at TB 46 for 4 yards.

Penalty on NO-J.Hurst, Offensive Holding, declined.

Tampa Bay Buccaneers at 2:14

1-10-TB 46 (2:14) K. Vaughn left end to TB 45 for -1 yards (B.Bresee, I.Foskey).

Two-Minute Warning

2-11-TB 45 (2:00) K. Vaughn right tackle to TB 43 for -2 yards (J.Abram).

PENALTY on NO-B.Bresee, Illegal Use of Hands, 5 yards, enforced at TB 45 - No Play.

(2:27) C.McLaughlin 28 yard field goal is GOOD, Center-Z.Triner, Holder-J.Camarda.

(1:56) B.Mayfield kneels to TB 49 for -1 yards. <u>1-10-50</u> 2-11-TB 49 (1:15) B.Mayfield kneels to TB 48 for -1 yards. 3-12-TB 48 (:34) B.Mayfield kneels to TB 47 for -1 yards.

END OF QUARTER Time First Downs **Efficiencies** Poss Score R X \mathbf{T} 3 Down 4 Down **Tampa Bay Buccaneers** 26 5 3/6 0/0 9:26 1 **New Orleans Saints** 5:34 2/4 0/1

X21

Miscellaneous Statistics Report

Tampa Bay Buccaneers vs New Orleans Saints 10/1/2023 at Caesars Superdome

Ten Longest Plays for Tampa Bay Buccaneers

Yards	Qtr	Play Start	Play Description
42	4	3-7-NO 47	(4:11) (Shotgun) B.Mayfield pass short middle to C.Godwin pushed ob at NO 5 for 42 yards (J.Abram; J.Gray). Penalty on NO-D.Davis, Defensive Holding, declined.
32	3	2-7-TB 28	(:12) B.Mayfield pass deep left to C.Godwin to NO 40 for 32 yards (A.Taylor).
26	2	1-10-TB 45	(1:21) (No Huddle, Shotgun) B.Mayfield pass short left to D.Thompkins to NO 29 for 26 yards (M.Lattimore).
18	1	1-10-TB 25	(9:20) B.Mayfield pass deep left to M.Evans to TB 43 for 18 yards (M.Lattimore).
18	2	1-10-TB 46	(11:20) B.Mayfield pass deep left to M.Evans pushed ob at NO 36 for 18 yards (M.Lattimore).
12	4	1-10-TB 38	(6:19) (Shotgun) B.Mayfield pass short right to C.Godwin to 50 for 12 yards (I.Yiadom).
11	2	1-10-TB 25	(13:08) D.Thompkins left end to TB 36 for 11 yards (I.Foskey; T.Mathieu).
11	2	3-8-NO 13	(6:40) (Shotgun) B.Mayfield pass short right to R.White to NO 2 for 11 yards (D.Davis).
11	2	1-10-TB 20	(2:06) (Shotgun) R.White right end to TB 31 for 11 yards (I.Yiadom, D.Davis).
10	1	3-16-TB 47	(6:12) (Shotgun) B.Mayfield pass short right to R.White to NO 43 for 10 yards (M.Lattimore).

Ten Longest Plays for New Orleans Saints

Yards	Qtr	Play Start	Play Description
20	4	3-11-NO 24	(12:11) (Shotgun) D.Carr pass short right to M.Thomas to NO 44 for 20 yards (C.Davis).
13	1	1-10-NO 37	(13:52) (Shotgun) T.Hill pass short right to M.Thomas to 50 for 13 yards (C.Davis).
13	3	1-10-TB 45	(5:30) (Shotgun) A.Kamara right tackle to TB 32 for 13 yards (D.Delaney).
12	1	2-10-NO 25	(14:22) (Shotgun) D.Carr pass short left to R.Shaheed to NO 37 for 12 yards (R.Neal). TB-R.Neal was injured during the play.
12	4	2-10-NO 44	(11:27) (Shotgun) D.Carr pass short left to M.Thomas to TB 44 for 12 yards (Z.McCollum).
11	1	2-7-NO 35	(1:18) (Shotgun) D.Carr pass short left to R.Shaheed pushed ob at NO 46 for 11 yards (Z.McCollum).
10	1	3-7-NO 22	(2:56) (Shotgun) D.Carr pass short left to A.Kamara pushed ob at NO 32 for 10 yards (C.Izien).
10	2	3-7-NO 28	(4:46) (Shotgun) D.Carr pass short right to R.Shaheed ran ob at NO 38 for 10 yards.
9	3	1-10-NO 29	(7:58) A.Kamara right guard to NO 38 for 9 yards (D.Delaney).
8	1	1-20-NO 22	(1:58) (Shotgun) D.Carr pass short right to A.Kamara to NO 30 for 8 yards (L.David; V.Vea).

Touchdown Sco	oring Information	Offense	Defense	Special Teams
VISITOR	Tampa Bay Buccaneers	3	0	0
HOME	New Orleans Saints	0	0	0

Player Scoring Information

Club	Player	TD	Rush TD	Rec K TD	O TD	Punt In	t TD	Fum TD	Misc TD	FG	ХP	2Pt Rush	2Pt Rec	Sfty	Points
TB	C.McLaughlin	0	0	0	0	0	0	0	0	2	2	0	0	0	8
TB	D.Thompkins	0	0	1	0	0	0	0	0	0	0	0	0	0	6
TB	C.Otton	0	0	1	0	0	0	0	0	0	0	0	0	0	6
TB	T.Palmer	0	0	1	0	0	0	0	0	0	0	0	0	0	6
NO	B.Grupe	0	0	0	0	0	0	0	0	3	0	0	0	0	9

Possession Detail	First H	alf	Second I	Half	Game		
	Visitor	Home	Visitor	Home	Visitor	Home	
Largest Lead	11	3	17	0	17	3	
Drives Leading	2	2	6	0	8	2	
Time of Possession Leading	1:35	5:20	15:55	0:00	17:30	5:20	
Largest Deficit	-3	-11	0	-17	-3	-17	
Drives Trailing	3	3	0	5	3	8	
Time of Possession Trailing	13:41	3:44	0:00	14:05	13:41	17:49	
Times Score Tied Up		0		0		0	
Lead Changes		2		0		2	



GREG BENSEL * SENIOR VICE PRESIDENT OF COMMUNICATIONS

NEW ORLEANS SAINTS VS TAMPA BAY BUCCANEERS SUNDAY, OCTOBER 1, 2023 • CAESARS SUPERDOME SAINTS POSTGAME NOTES

- The New Orleans Saints fell to the Tampa Bay Buccaneers 26-9. The 26 points surrendered ended a franchise-record 11-game streak of giving up 20 points or loss, dating back to the 2022 season.
- With the loss, the Saints are now 2-2 overall, 1-1 at home and 1-1 in NFC South contests on the season. New Orleans returns to action on Sunday, October 8, when they take on the New England Patriots at Gillette Stadium in Foxboro, Mass. Kickoff is set for 12:00 p.m. CT.
- After the loss, New Orleans' all-time regular season record against Tampa Bay is now currently 39-24 and falls to currently 21-13 in games played in the Caesars Superdome.
- The Saints tallied 197 yards of total offense (70 rushing and 127 passing). Meanwhile, they surrounded 353 yards (239 passing and 114 rushing) to the Buccaneers. On the 114 rushing yards surrendered, New Orleans only gave up 3.5 yards per rushing attempt, a season-best.
- New Orleans converted 35.7% of its third down attempts (5-of-14) while allowing 53.3% (8-of-15).
- QB Derek Carr completed 23 of 37 passes for 127 yards.
- QB/TE Taysom Hill carried the ball four times for 10 yards, recorded one catch for seven yards and completed one pass for 13 yards.
- QB **Jameis Winston** replaced Carr late in the fourth quarter. Winston had one attempt that was an interception.
- RB **Alvin Kamara** moved into the Saints top-10 all time in receiving yards with a first-half reception, passing WR Quinn Early.
- Kamara finished the day with 33 receiving yards on 13 catches, as well as 11 carries for 51 yards.
- WR **Michael Thomas** led the Saints with 53 yards receiving on four receptions.
- WR Rashid Shaheed recorded three receptions for 33 yards and returned two punts for 45 yards, including a 29-yard runback.
- CB Isaac Yiadom recorded his second career interception late in the second quarter. It
 was his first as a Saint and New Orleans's fifth interception of the season. In total, he
 had six tackles, ranked third on the team (five solo, tied for a team-high) and two passes
 defensed.
- New Orleans LB **Pete Werner** recorded six tackles in the first half. Werner finished the game with a tie for a team-high eight tackles.

- DE **Cameron Jordan** played in his 196th career regular season game Sunday, surpassing LB Rickey Jackson for the most contests played by a Saints defender and putting him in a tie for second all-time with K Morten Andersen.
- Jordan finished the afternoon with four total tackles.
- DL Malcolm Roach tied Werner for the team lead with a career-high eight tackles.
- DL Bryan Bresee recorded his first full career sack early in the third quarter. The 2023 first round draft pick finished the afternoon with four total tackles (three solo), including three stops for loss.
- S Johnathan Abram had his first career start as a Saint and finished with five tackles.
- K **Blake Grupe** was perfect on the day, nailing all three field goal attempts, including a long of 44 yards. All four of his kickoffs sailed through the end zone for touchbacks.
- LS **Zach Wood** played in his 102nd career game, moving him into a tie with DL Bruce Clark, LS Justin Drescher, WR Joe Horn and RB Wayne Wilson for 51st on the club's all-time games played list and added one assisted special teams tackle.
- P **Lou Hedley** punted four times for 162 yards with a 38.8 net punting average, with a career-high three of his punts dropping inside-the-20-yard line.



GREG BENSEL * SENIOR VICE PRESIDENT OF COMMUNICATIONS

TAMPA BAY BUCCANEERS VS. NEW ORLEANS SAINTS SUNDAY, OCTOBER 1, 2023 • CAESARS SUPERDOME SAINTS HEAD COACH DENNIS ALLEN

(Opening statement) "We got our ass beat today. Unacceptable. Obviously nobody's happy about it and we have to be better. I think we weren't converting third downs offensively, which was a challenge. I don't think we got off the field defensively. Third downs I thought our tackling was not very good, particularly in the first half. We have to execute better. There's a lot of dirty hands that are involved in that performance. Obviously, it starts with me, so I've got to make sure that we put better product out there on the field next time we show up."

(On the struggle to be consistent offensively) "Obviously, primarily it goes to execution. It's frustrating because we're going to have to score points to win games. So far, it hasn't been good enough. So we have to figure that out."

(On the play-calling and execution) "I think there's...when you get beat like that, you have to look at it all. If you just said it was all on the execution, then that would look like a cop out, right? So, I think we've got to be better a lot of areas."

(On Derek Carr's shoulder during the game) "Not during the game, I didn't. He got a little sore there at the end. But there's probably a couple of throws where I felt like it might have come up a little bit short and I don't know that that was relative to the to the shoulder or not."

(On the momentum for a bit in the second half) "We felt like we had a little something there and look... we had some drives and we had got a little momentum, a few things going and then for one reason or another, we kind of stalled out. We have to get...that has to be fixed because we have to be able to get down in the red area and we have to be able to score touchdowns when we get down there."

(On being able to get off the field defensively on third down) "That's frustrating. Especially when you get them in longer yardage situations. I thought there was way too many times where (thre) quarterback was just running around, running around, running around and buying time. It's hard to hold up in coverage for that long so we got to be better."

(On the fumble near the end of the first half) "The point was there, get the ball just off the goal line. That was all we were trying to do get the ball off the goal line to where we could just take a knee and get out of the half. That was the plan there. Obviously, we can't have a fumble in that situation. I thought that was a huge play in the game."

(On the officials call where they ruled on the interception that Isaac Yiadom was on the one-yard line) "I don't know the answer to that."

(On if he felt like Carr was ready in hindsight) "I don't think there was anything in there that made me feel like you know he can't play. Did he miss some throws? Yeah, he missed some throws. Is it relevant relative (to today's game) or related to the shoulder injury? I can't tell you that. I thought we had some opportunities in the game and I don't think we took advantage of all the opportunities that we had."

(On when in the week he had decided on Carr starting) "I thought probably when he kind of went out Thursday and was able to get with the trainers and throw the ball a little bit and said he felt good. Then obviously, Friday the way he came out and threw the ball around. I didn't see anything on Friday to tell me that he wouldn't be available to play. So, kind of wanted to see how he felt on Saturday after getting a little bit of work and then make sure on Sunday."

(On how choosing Carr as the started affected the game plan) "I don't think that was a major factor in the game plan. I mean, obviously we want to get the ball to Alvin (Kamara). I thought there were some plays to be had with him. But look, overall, we didn't move the ball well enough, we didn't score enough points, we didn't stop them enough defensively."

(On the offensive identity as a concern) "It's a concern. We have to, as coaching staff, we have to do a better job of figuring out what we're going to be able to do, what we can do well and we got to be able to go out and execute those things. Because right now we're not scoring enough points and we know that and we know we haveto be better at that. We'll get back and work hard to try to figure out what we can do better and how we can how we can put some points on the board."

(On how they fix the offense) "Well, let's go back and watch the tape and let's see where we made our issues, where our challenges were and what we can...Try to figure out what we can do better. It is hard to say coming right off the field. There's been some things that we've done well, I just don't think we were consistent enough."

(On when he starts to question the play-calling) "I'm not going there. We'll go and we'll look and see what we could have done better, all of us, coaches and players, and then we'll go from there."

(On Juwan Johnson not appearing in the game) "He tweaked his calf in warm ups. We kind of had him get out there through the player introductions and kind of see if he could go and it just looked like he was going to be questionable to be able to go."

(On losing players early in the game) "You kind of go into a game expecting to call a game a certain way and have certain players and to have a guy go out that early is challenging."

(On if he considered switching to Jameis Winston) "No, not until there at the end."

(On if he's surprised where they are offensively considering training camp performances) "Yeah, I don't know if I'd say I'm surprised. I think we all knew it would be a little bit of work in progress. I'm a little concerned that it hasn't been better than it's been. It has to get better and it's our job to fix it."

(On the pass rush) "Yeah, wasn't very good today. Wasn't very good last week. It needs to be better."

(On if the pass rush is the style of the team or self-imposed) "I thought there was times we were back there on the quarterback today we couldn't get him on the ground. So let me look at the tape, I'll try to see what the issues were. But I did think that there were some times we got some pressure and

made him run around a little bit. But I thought tackling was probably the thing that we did worse today, thought it was one of our worst tackling games. We had a third down and chucked the ball down to the back in the flat we're going to be able to get off the field force field goal in the red zone, miss a tackle or goes to the first down, then they end up scoring a touchdown on that on that drive. They hit 83 (Deven Thompkins) on a pass down the field and he made two or three guys miss, that created a big explosive play. I didn't feel like we tackled very well today."

(On if changing the play caller is too drastic a measure) "I don't I don't think we're even going to go down that road right now."

(On restarting the evaluation if Carr looks back and determines his shoulder was affecting him) "Yeah, potentially. That's kind of a hypothetical question right now. We'll see how he got out of the game and then we'll go from there."

(On the trouble in getting Chris Olave involved) "That's hard for me to answer right now. I'll watch the tape and see exactly what was going on. But we've been getting a lot of guys in the game and we ended up having to chuck the ball down probably more than we would have liked to. We will look at and see."

(On the offense in third and short situations) "Well, look, it's just depending on how the defense is... typically, most defenses when it's third and shorter, you're going get some single high safety guys are going to be down on the line of scrimmage and trying to take all the underneath stuff away and there's some opportunities down the field."



GREG BENSEL * SENIOR VICE PRESIDENT OF COMMUNICATIONS

TAMPA BAY BUCCANEERS VS. NEW ORLEANS SAINTS SUNDAY, OCTOBER 1, 2023 • CAESARS SUPERDOME SAINTS PLAYER QUOTES

DE CARL GRANDERSON

(On bouncing back after today's loss) "We are looking to far into the future. We are taking it one game at a time. The last two weeks we are 0-1. We have a short-term memory. We are going to turn it around and preparing to be 1-0 for the following week."

(On Tampa Bay's third down success) "I think Baker (Mayfield) has pretty good mobility. He was extending plays. It's more of a knock on our techniques. We weren't staying in our gaps. They are going to take advantage of it when you give a mobile quarterback those lanes. We have to be more gap disciplined."

(On looking forward to next week) "There are teams that are 0-14 and they have to look forward to the next one. You have to play it. Fortunately, we are 2-2 and not even 0-4. Even if we were 0-4, you can still be 13-4 at the end of the year. We are focusing on going 1-0 every week. It's a blessing every opportunity we get to take the field. Your film is your resume. Today we didn't (put) out what we wanted to on film. We have a bunch of more opportunities to do that and I believe that we will."

WR MICHAEL THOMAS

(On the offensive struggles) "That's something where we need to watch the film and correct the mistakes."

(On if they thought they'd be more explosive in the second half) "Of course. That was non-negotiable that we have to go out there and get things going. We knew what the assignment was. We just came up short and failed to execute."

(On the red zone struggles) "We need to have a little bit more sense of urgency and figure out ways to get better. We have to have a sense of urgency always. We have to have a high level of focus. This is our opportunity to fix our mistakes. Sometimes things don't go our way, but we have got to find ways to get better.

(On the frustration level) It's very frustrating. We don't prepare to lose. No one in this building does. Our coach gives us our assignment and we know exactly what we have to focus on week in and week out. He also tells us whoever makes the least mistakes is going to win the game. That's true. We made a couple of mistakes. We can't turn the ball over against a team like that. We just have to find ways to get better. Guys have to make more plays. As leaders, we take ownership and accountability for it."

DE CAMERON JORDAN

(On getting more turnovers) "It's frustrating that we aren't getting more turnovers. I think we are collapsing the pockets. We are getting hands on the quarterback, but they are not becoming sacks. With the pressures, they will come. You just have to keep on drilling. You have to keep on hitting. You have to keep on giving more. At the end of the day, it's not about what we've done, it's about what can we give."

(On what you can learn from a game like this) "In a game like this, there was an opportunity in the third quarter where the defense took the field and there was a three and out. You have to be able to do that every time. If you don't allow points to be put on the board, then they can't win. We let points go (on the scoreboard) in the first half. That's on us. We had hands on a collapsing pocket on the quarterback (Baker Mayfield). The collapsing pocket wasn't getting him down. He was able to get the ball out however it may be. He made some great plays worthy of him being a former number one overall pick. Kudos to him. I think there was significant pressure on him. We just have to go back to the film and see what happens.

(On third downs) "I think that the first half when you limit a team to minimal points you have to take advantage. I think that end zone interception should have been a touch back, but nobody cares about coulda woulda shoulda. You leave it up to humans and there will be human error. At the end of the day, we have to find the way to win the games you are supposed to win.

S TYRANN MATHIEU

(On getting things going on defense when the offense is struggling) "For the most part, it's a pressure that you invite. Obviously, we take great pride in helping our offense out. I feel like for the most part that the games are tight and then defensively we miss a tackle or give up a touchdown. Now, we are looking at two score game. I think defensively we have our fair share of responsibility."

(On the frustration of the loss) "It's tough. Obviously, these are two games we feel like we should have one. Coming into both of those games I felt like we were the better team. It's the NFL, so you have to find a way to show up and minimize your mistakes. Defensively, we have to find a way to take the football away and execute. Obviously, those guys executed better than us."

(On Baker Mayfield's ability to escape) "The last three weeks we have been playing quarterbacks that aren't stationary. They are guys that can move the pocket and find rush lanes. We just have to do a better job defensively. We are playing tight coverage on the back end, so those guys are going to have more time to hold the ball. Last week at Green Bay (Jordan) Love was able to extend some drives with his legs. We just have to find a way to match that coverage and match that front and play well enough for four quarters."

QB DEREK CARR

(On if he was 100% today) "I don't think anyone is 100% after week one. There is no excuse for us playing the way that we did today. We have to be better and we will be better."

(On if the shoulder injury affected some throws) "I don't know if it is that or me trying to get more practice reps. Whatever I have to do, then I'll do it. I just don't want the shoulder to be an excuse for the way that we executed today."

(On the biggest detriment today) "There's a couple of things that we talked about as an offense. Obviously, you know how I am. I keep a lot of those things in close. I felt like the second half we came in with the right mindset of how poorly we did in the first half. This is what we are going to do and this is how we are going to do it. We just need to play consistently right now. It's too inconsistent as far as the standard that we set for ourselves. The inconsistency is not going to get you a lot of wins in this league especially against a good team like that. We have to get it right and right now. Yes, there is a lot of football ahead. Yes, there is a lot of games. Our focus is right now. We have to fix it now."

(On if he is surprised by the offense struggling like this through four games) "Yes, very, but we will get it right."

(On what hasn't clicked for him so far) "You know me. I keep them conversations and corrections in close. For me, I can say there are a couple of things that we have talked about that we are addressing, are going to work at and get better. It's not like we don't know. We are locked in We are focused. We have got to get better, but we have got to get better faster at this pace."

(On what he expects from the leadership this week) "We are going to bring it. We are already talking about it. Fresh after you want to address...how was the week? How was the game? All of the things that we talked about. I expect us to come ready to work."

(On having Alvin Kamara back) "Absolutely, Alvin is an unbelievable player. I just wish I could have gotten it to him in different ways or better. He is fun to watch play."



GREG BENSEL * SENIOR VICE PRESIDENT OF COMMUNICATIONS

TAMPA BAY BUCCANEERS VS. NEW ORLEANS SAINTS SUNDAY, OCTOBER 1, 2023 • CAESARS SUPERDOME BUCCANEERS HEAD COACH TODD BOWLES

(On the defensive performance) "They played great and did a heck of a job punching the ball out right there. We didn't play well Monday night, and we wanted to come back and regain ourselves. A lot of guys stepped up for injured guys. A lot of injured guys played and they played well as a group and as a team. I thought it was a great team win for us."

(On Mike Evans' injury) "Not yet. (Mike Evans) just tweaked it (hamstring) right now. We will see how serious it is or isn't once we get out of here and once they run some more tests on it. I thought the guys that came in, stepped up – (Deven) Thompkins, Trey (Palmer), (Rakim) Jarrett – all those guys stepped up in the decision."

(On the aggressive offensive play calling) "We wanted to be a lot more aggressive. We were trying to take what they gave us. If they crowded for the run, we threw it. If they tried to take away the pass, we ran it. It was a good balance with that."

(On preparing for the Saints QB whether it would be Derek Carr or Jameis Winston) "No, because the scheme is the scheme. They both can throw the ball pretty well. We kind of knew what the offense was with (Alvin) Kamara coming back. It's a very talented group over there. We know we have to see them again."

(On being 3-1 going into the bye) "It's great to come back with a win. Again, it's only the first quarter of the season. 3-1 is good, better than 1-3. We have to get some guys nursed up. We have to scheme some things up, iron some things out there, but we are morphing into kind of a physical tough team that's hard to beat. We just have to continue that without the mistakes."

(On the performance of Baker Mayfield) "Tough. He made some throws – long ones and short ones. He made some throws. He stayed away from sacks for the most part, almost gave away a pick, but it came incomplete. We did not count that one. He played a heck of a ballgame. Baker is tough. He fits in here. He understands the offense very well. The guys love to play for him. He works for us."

(On his concern with the hit Mayfield took early in the game) "You're always concerned when your quarterback gets hit. He's tough. He got up, and he fought it out. He's got two weeks. Hopefully, he can heal up and a lot of other guys, too."

(On the penalties) "Definitely, always too much for our liking, but they fought. They weren't going to play a perfect game. There were some penalties that happened that they called that we can't do anything about, but we can get better at that going forward."

(On the intensity of this NFC South matchup emotionally) "I thought the older guys did a great job all week, trying to keep things under wraps. Tristan (Wirfs) is not old, but he's a vet and has played down here along with Lavonte (David), Devin (White), Baker (Mayfield), Mike (Evans), Chris (Godwin). Those kinds of guys did a lot of good things, not having the young guys worried about making mistakes and looking back. We made a mistake; we played full speed. They played through them, and we came out on top."



GREG BENSEL * SENIOR VICE PRESIDENT OF COMMUNICATIONS

TAMPA BAY BUCCANEERS VS. NEW ORLEANS SAINTS SUNDAY, OCTOBER 1, 2023 • CAESARS SUPERDOME BUCCANEERS PLAYER QUOTES

QB BAKER MAYFIELD

(On the first half play where he was almost injured) "It was pretty scary to be honest with you. Just getting pinned down was a scary moment; and, obviously, a late hit kind of on top of that. Luckily, it wasn't worse than it was, so thank God for that."

(On the game plan to attack the Saints defense) "Yeah, just take advantage of one-on ones (and) just trusting our guys. I think you saw that throughout the game. Obviously, it was unfortunate to lose Mike (Evans) during the game, but our young guys are playing well. I think you saw that first hand. Chris (Godwin) stepped up in a big way. I still need to get him a touchdown. I underthrew him right before the half. It was just a bad throw on the interception; and, on that late fade ball right before we scored to DT (Deven Thompkins), just trying to get into the end zone. Everybody is playing well."

(On his good play this season) "It's a great team. Everybody is on the same page. Everybody is doing their job. It comes down to little details when you're playing against a good team like that. Obviously, you would like to have that one throw back today. That was a physical error. That wasn't anything mental. It was just a bad throw. We can correct those."

(On what this does for the team's confidence to be 3-1 entering the bye week) "It's good for us. An early bye...it's going to be a grind down the stretch for us, but looking at how we are at injury-wise, it's coming at a good time. Momentum-wise, having a good division win against a good, physical opponent, this couldn't have come at a better time for us."

(On how the team adapts to find a way to move the ball after an injury happens) "It comes down to everybody paying attention in meetings, practice, the next man up mentality and everybody being on the same page when it comes down (to it). Everybody is on the same page no matter who is in there. You have to know your job and do it at a high level. Our young guys did that at the same time today as our veterans."

(On the offense getting into a groove) "We were finally able to get into a groove. It's just a matter of us getting that first drive going. The first one, I think, was a six play drive. We hurt ourselves a little bit. We were finally able to get into a rhythm. That's when we can dial it up. The guys were on the same page. You see all the different, unique plays, but we practice those. We just have to be able to do the simple little things right to be able to get into that rhythm."

(On scrambling more today) "There was a couple (plays) there. Early on in the game, Thad Lewis pointed out that they (Saints) are not accounting for me. That last third down right before Chase

(McLaughlin) hit the long field goal, Dave (Canales) was telling me that we just need five yards right here, so we were looking for, obviously, to convert the first down and just getting it into field goal range. Chase has been consistent for us, so just getting him into range."

(On if he takes it personally if the defense does not account for him) "No, I don't take it personally. I'm not the athlete that our skill players are. I know better than that."

(On what the 3-1 record says about the Bucs) "It shows the accountability within our building, knowing when to do your job and not letting any outside noise affect us. So, now the narrative is going to flip. We have to keep that mindset even more so. We can't change whether people are patting you on the back or talking trash about you. We've known all along what we have in the building. We have been saying that since the offseason. We just have to keep getting better and better. That was the first complementary football game that we've had. It was a good one."

(On winning without Mike Evans in a tough division rivalry and what it says about the team) "We are never out of the fight. I think that we are a team with very strong-minded men; and just (our coaching) staff in general, they are going to put people in position to win and make plays. I just can't say enough about our defense at the same time. Nine points against that offense as well; that's incredible. And, they had Alvin (Kamara) back as well, so kudos to our guys on the defensive side of the ball. We just played well as a unit."

(On putting up points against the stout Saints defense) "Today shows us that if we do the little things right, what we are capable of doing. I mentioned it after the Eagles game, that's a very good defense as well. We missed it on that one. We didn't do the little things right. A good defense is going to take advantage of it, but, today, it was a different story."

(On what it was like witnessing the division rivalry) "Obviously, not having Mike (Evans) there, I think there was a little less drama, but there was still some trash talk going back and forth. You love it. It is a passionate rivalry, whether they (Saints) want to say it or not. It is a physical game when we play New Orleans."

WR CHRIS GODWIN

(On what he does and how his role changes after Mike Evans exits the game) "It doesn't really change my role too much. I think more than anything else, it provides opportunities for the younger guys in our room. They did a phenomenal job stepping up and making the plays that came their way. It's no surprise to us or anyone else on the team. They work their asses off, so I couldn't be happier for them."

(On Deven Thompkins) "DT is probably one of the more explosive people that I have ever been around. Day in and day out, he does some things that, I look at him, and I'm like...."

(On breaking the Saints streak of not allowing more than 20 points in 11 straight game) "I didn't know that, to be honest. I guess it's a cool thing. For us, I think it's more important that we got the win. It's a big divisional game, especially coming in here in a hostile environment and getting the victory. It is three straight (against them), so I think we are doing some pretty good things. It is still a lot of room for improvement."

(On the team's confidence and leading the division) "If we were listening to everything that everyone outside of the building was saying, why even strap it up? I think the good thing about the people that we have in our building is that we are only worried about what we can control. We understand that we have to go out there and play the games. It's up to us. We have to go out and put the work in and then go out and prove it on the field. Through the first month of the season, being 3-1, I think it's a good spot. Like I said, I think we have a lot of room for improvement, but I am excited about where we are going."

(On Baker Mayfield) "He's a fighter. (He's got) a ton of resilience. I think that he has been a great fit for us. You see him making plays scrambling. He takes some big shots and pops back up. I think that he is a leader, and I think that he loves ball, and I think that permeates through him. It's infectious for guys on the team. It makes the offensive line want to block more. It makes us want to run our routes a little bit harder and give him a chance because we know that he is going to extend the play as much as he can to give us a chance. I am happy to have him."