CAROLINA PANTHERS AT NEW ORLEANS SAINTS

MEDIA INFORMATION
WEEK 12 • NOVEMBER 24, 2019 • 1:00 P.M. ET





CAROLINA PANTHERS (5-5) AT NEW ORLEANS SAINTS (8-2)

Mercedes-Benz Superdome (73,000) November 24, 2019 • 1:00 p.m. et



CAROLINA AT NEW ORLEANS

- The Carolina Panthers head to New Orleans in Week 12 for an NFC South matchup with the Saints.
- **CAROLINA:** The Panthers brought their regular season record to 5-5 after falling to Atlanta last week by a score of 29-3. Carolina currently ranks second in the division, trailing New Orleans.
- **NEW ORLEANS:** Following a win last week at Tampa Bay, the Saints improved their record to 8-2.
- This week's game will mark the 50th regular season matchup between the Panthers and Saints. Carolina currently leads the series 25-24. The teams have faced off once in the postseason (2017 Wild Card Round) with New Orleans defeating Carolina.

RECORD PACE Carolina RB Christian McCaffrey is averaging 157.6 scrimmage yards per game in 2019. He is on pace to finish with 2,521 scrimmage yards, which would set an NFL single-season record. The current record is held by former Tennessee RB Chris Johnson (2,509 - 2009). All-time single-season leaders in scrimmage yards 2009 Chris Johnson TEN 2.509 2.006 503 16 156.8 1999 Marshall Faulk STL 2.429 1.048 12 1.381 151.8 1,860 2005 Tiki Barber NYG 2.390 530 11 149.4 McCaffrey's numbers through 10 games: **2019** Christian McCaffrey 1.576 1.059 517 157.6

2019 PANTHERS SCHEDULE

SCHEDULE		2019
9.8		L • 27-30
THURSDAY 9.12		L • 14-20
9.22	@ []	W • 38-20
9.29	@ \	W • 16-10
10.6		W • 34-27
10.13		W • 37-26
10.27		L • 13-51
11.3		W • 30-20
11.10	@ (C)	L • 16-24
11.17		L • 29-3
11.24		1:00 PM
12.1	AA LA	1:00 PM
12.8		1:00 PM
12.15		1:00 PM
12.22	@ 7	1:00 PM
12.29		1:00 PM

BROADCAST INFORMATION



TELEVISION
CBS • WBTV-TV

Play-by-Play: Jim Nantz Analyst: Tony Romo Sideline: Tracy Wolfson



NATIONAL RADIO ESPN RADIO

Play-by-Play: Adam Amin Analyst: Tom Ramsey Sideline: Dan Graziano



FLAGSHIP RADIO
WBT • 1110 AM/99.3 FM

Play-by-Play: Mick Mixon Analyst: Jim Szoke Analyst: Jake Delhomme Sideline: Caroline Cann



WEEK 11 RECAP





PANTHERS ADD TO SACK TOTAL

- Carolina entered Week 11 with a league-leading 36 sacks on the season.
- The Panthers added 3 sacks against Atlanta, bringing their season total to 39, tied with San Francisco for the most in the NFL.
- DE/LB **Mario Addison** tallied his 8th sack of the season, a team high. He now has 53.5 career sacks and needs 2.5 more to pass Mike Rucker (55.5) for 3rd most in Panthers history.
- DT **Gerald McCoy** and DT **Dontari Poe** each tallied a sack against the Falcons. Both McCoy and Poe have 4 sacks each in 2019.

Over the last 17 full NFL seasons (since 2002), only one team has tallied more sacks through the first 10 games of a season than the 2019 Panthers (Jacksonville - 40 sacks, 2017).



CMC KEEPS ROLLING

MCCAFFREY

191

RECEPTIONS

RECEIVING YARDS

1.0 5.

R YARDS RUS

Following Week 11 vs. Atlanta, RB Christian McCaffrey became the...

IST PLAYER IN NFL HISTORY WITH 1,000+ RUSHING YARDS AND 500+ RECEIVING YARDS IN THE FIRST 10 GAMES OF A SEASON

2ND PLAYER WITH 2,500+ RUSHING YARDS AND 2,000+ RECEIVING YARDS IN HIS FIRST 3 NFL SEASONS (JOINED HERSCHEL WALKER)

2ND PANTHERS PLAYER TO POST MULTIPLE 1,000-YARD RUSHING SEASONS (JOINED DEANGELO WILLIAMS)

MOORE LEADS WRs



8 Receptions

95 Receiving yards11.5 Yards per catch



- In Week 11, Moore recorded 95 receiving yards, 5 yards shy of his 3rd-consecutive 100-yard receiving game.
- On the season, Moore leads the Panthers with 779 receiving yards, 12th most in the NFL.
- His 62 receptions on the season are tied for 5th most in the NFL.





AROUND THE NFC SOUTH

- NFL

2019 NFC SOUTH STANDINGS

W T PCT. PF PA 2 **New Orleans** 8 .800 238 199 .500 228 257 Carolina 5 0 Atlanta 3 7 .300 220 262 0 .300 277 313 3 7 Tampa Bay

WEEK 11 RESULTS

Atlanta 29 @ Carolina 3 New Orleans 34 @ Tampa Bay 17

WEEK 12 SCHEDULE

Carolina (5-5) @ New Orleans (8-2) Tampa Bay (3-7) @ Atlanta (3-7)

Sun. 1:00 p.m. ET Sun. 1:00 p.m. ET



TOP 10 RANKINGS IN 2019

OFFENSE

PRESS BOX STATISTICS

DEFENSE

INDIVIDUAL			
Statistic	Leader	No.	NFL Rank
Scrimmage yards	Christian McCaffrey	1,576	1st
Scrimmage yards per game	Christian McCaffrey	157.6	1st
Rushing yards	Christian McCaffrey	1,059	1st
Rushing yards per game	Christian McCaffrey	105.9	1st
Yards per rush (min 50 att)	Christian McCaffrey	5.35	$4th\ among\ RBs$
Rush attempts	Christian McCaffrey	199	4th
Rushing TDs	Christian McCaffrey	11	t-1st
Total TDs	Christian McCaffrey	14	t-1st
Longest rush	Christian McCaffrey	84	3rd
Rushes of 20+ yards	Christian McCaffrey	6	t-7th
Receptions by RB	Christian McCaffrey	59	2nd
Receiving yards by RB	Christian McCaffrey	517	4th
Yards after catch	Christian McCaffrey	480	3rd
Receptions by TE	Greg Olsen	40	9th
Receiving yards by TE	Greg Olsen	486	8th
Receiving 1st downs by TE	Greg Olsen	29	t-6th
Receptions	DJ Moore	62	t-8th
Receiving 1st downs	DJ Moore	40	t-9th
Targets	DJ Moore	94	t-6th

TEAM

Statistic	No.	NFL Rank
Rushing yards per game	126.0	10th
Yards per rush	5.10	2nd
Rushing TDs	14	t-2nd
Big plays (50+ yards)	6	t-2nd
Offensive penalties	23	Fewest in NFI

INDIVIDUAL

Statistic	Leader	No.	NFL Rank
Tackles	Luke Kuechly	90	t-6th
Tackles per game	Luke Kuechly	9.8	3rd
Sacks among rookies	Brian Burns	4.5	t-4th
Sacks among rookies	Christian Miller	2.0	t-9th
Interceptions	James Bradberry	3	t-5th 🕶
Interceptions	Donte Jackson	3	t-5th
Safeties	Luke Kuechly	1	t-1st
Safeties	Bruce Irvin	1	t-1st
Opp. fumble recoveries	Eric Reid	2	t-8th
Forced fumbles	Vernon Butler	3	t-7th

TEAM

<i>1 = / 1///</i>		
Statistic	No.	NFL Rank
Sacks	39	t-1st
Passes defensed	49	t-8th
QB hits	70	t-5th
Safeties	2	t-1st
Takeaways	19	t-4th
Interceptions	12	3rd
Fumble recoveries	7	t-10th







36

4.86 (29th)

233.6 (14th)

39 (t-1st)

41.4 (22nd)

25.7 (25th)

Week 12 · Carolina Panthers at New Orleans Saints



REGULAR SEASON STATISTICS

PANTHERS

SAINTS

OFFENSE	
Total Yards Per Game	364.0 (14th)
Rushing Yards Per Game	107.5 (17th)
Rushing Yards Per Attempt	4.28 (16th)
Passing Net Yards Per Game	271.4 (11th)
Sacks Allowed	19 (t-6th)
Third Down Efficiency	44.2 (8th)
Points Per Game	23.8 (13th)
DEFENSE	
Total Yards Per Game	318.3 (6th)
Rushing Yards Per Game	85.3 (3rd)
	Total Yards Per Game Rushing Yards Per Game Rushing Yards Per Attempt Passing Net Yards Per Game Sacks Allowed Third Down Efficiency Points Per Game DEFENSE Total Yards Per Game

Rushing Yards Per Attempt

Passing Net Yards Per Game

Sacks

Third Down Efficiency

Points Allowed Per Game

PREVIOUS RESULTS

PANTHERS (25-24) vs SAINTS

Home: 12-12 • Away: 13-12 • Playoffs: 0-1

		· ·- · · · · · · · · · · · · · · · · ·	
10/22/95 NEW ORLEANS	W 20-3	11/25/07 NEW ORLEANS	L 6-31
11/26/95 at New Orleans	L 26-34	10/19/08 NEW ORLEANS	W 30-7
09/08/96 at New Orleans	W 22-20	12/28/08 at New Orleans	W 33-31
10/20/96 NEW ORLEANS	W 19-7	11/08/09 at New Orleans	L 20-30
10/19/97 at New Orleans	W 13-0	01/03/10 NEW ORLEANS	W 23-10
11/30/97 NEW ORLEANS	L 13-16	10/03/10 at New Orleans	L 14-16
09/13/98 at New Orleans	L 14-19	11/07/10 NEW ORLEANS	L 3-34
11/01/98 NEW ORLEANS	W 31-17	10/09/11 NEW ORLEANS	L 27-30
09/12/99 at New Orleans	L 10-19	01/01/12 at New Orleans	L 17-45
01/02/00 NEW ORLEANS	W 45-13	09/16/12 NEW ORLEANS	W 35-27
10/15/00 at New Orleans	L 6-24	12/30/12 at New Orleans	W 44-38
11/12/00 NEW ORLEANS	L 10-20	12/08/13 at New Orleans	L 13-31
10/14/01 NEW ORLEANS	L 25-27	12/22/13 NEW ORLEANS	W 17-13
12/02/01 at New Orleans	L 23-27	10/30/14 NEW ORLEANS	L 10-28
11/10/02 NEW ORLEANS	L 24-34	12/7/14 at New Orleans	W 41-10
12/29/02 at New Orleans	W 10-6	09/27/15 NEW ORLEANS	W 27-22
10/05/03 NEW ORLEANS	W 19-13	12/06/15 at New Orleans	W 41-38
10/26/03 at New Orleans	W 23-20	10/16/16 at New Orleans	L 38-41
12/05/04 at New Orleans	W 32-21	11/17/16 NEW ORLEANS	W 23-20
01/02/05 NEW ORLEANS	L 18-21	09/24/17 NEW ORLEANS	L 13-34
09/11/05 NEW ORLEANS	L 20-23	12/03/17 at New Orleans	L 21-31
12/18/05 at New Orleans (at LSU)	W 27-10	01/07/18 at New Orleans (playoffs)	
10/01/06 NEW ORLEANS		12/17/18 NEW ORLEANS	L 9-12
12/31/06 at New Orleans		12/30/18 at New Orleans	W 33-14
10/07/07 at New Orleans	W 16-13		

PANTHERS-SAINTS CONNECTIONS

4.16 (13th)

27 (t-12th)

33.6 (5th)

19.9 (12th)

233.0 (13th)

Pro Connections

- Panthers Running Game Coordinator John Matsko coached for the Saints from 1994-96.
- Panthers LBs coach Steve Russ played with Saints QBs coach Joe Lombardi at Air Force.
- Panthers TE Chris Manhertz spent time with New Orleans from 2015-16.
- Saints LB AJ. Klein played for the Panthers from 2013-16 after he was drafted by the Panthers in the 5th round of the 2013 NFL Draft.
- Panthers Assistant Defensive Line Coach Sam Mills III is the son of former Saints and Panthers LB Sam Mills, who played for New Orleans from 1986-94.
- Panthers TEs coach Pete Hoener served on Saints' LBs Coach Mike Nolan's San Francisco 49ers coaching staff from 2005-08.
- Saints Assistant WRs Coach Ronald Curry served as the Athletic Director and Head Football Coach at Mooresville Christian Academy in Mooresville, N.C. Curry also played college football and basketball at North Carolina.
- Saints Defensive Line Coach Ryan Nielsen served as the Defensive Line/Recruiting Coordinator/Run Game Coordinator at North Carolina State from 2013-16.
- Saints WR Ted Ginn Jr. had two stints as a Carolina Panther. He was with the organization in the 2013 season and again from 2015-16.
- Panthers LB/DE Bruce Irvin was teammates with Saints TE Jared Cook and RB Latavius Murray with the Oakland Raiders in 2017.

Regional Connections

- Panthers G Trai Turner is from New Orleans and played collegiately at LSU.
- Panthers S Eric Reid is from Geismar, La., and played at LSU.
- Panthers CB Donte Jackson is from Metairie, La., and went to LSU.
- Panthers defensive coordinator Eric Washington is a native of Shreveport, La., and played at Grambling State.
- Saints LB Stephone Anthony is a native of Wadesboro, N.C. and played collegiately at Clemson.
- Saints C/G Nick Easton is originally from Lenoir, N.C.
- Saints DT Shy Tuttle is a native of Welcome, N.C.


College Connections

- Panthers DT Vernon Butler played collegiately at Louisiana Tech.
- Saints DT Taylor Stallworth played collegiately at South Carolina.
- Panthers RB Christian McCaffrey and Saints T Andrus Peat were college teammates at Stanford.
- Panthers CB Donte Jackson and Saints C Will Clapp played together at LSU.
- Panthers WR Curtis Samuel and Saints WR Michael Thomas, CB Eli Apple, S Vonn Bell, CB Marshon Lattimore all played together at Ohio State.
- Panthers S Rashaan Gaulden played at Tennessee with Saints RB Alvin Kamara and rookie DL Shy Tuttle.
- Saints RB Dwayne Washington and Panthers LB Shaq Thompson played together at Washington.
- Panthers RB Jordan Scarlett and Saints S CJ. Gardner-Johnson played together at Florida
- Saints TE Jared Cook played collegiately at South Carolina.



THE HEAD COACHES






RON ZIVERA

23rd season 9th season 76-61-1 (.554) 3-4 (.429) PAYTON

NFL Coaching Experience
Years as HC w/ current team
Regular Season Record as HC
Postseason Record as HC

23rd season 13th season 126-76 (.624) 8-6 (.571)



Ron Rivera became the fourth coach in Carolina Panthers history on January 11, 2011. In eight seasons, Rivera has guided the team to a Super Bowl appearance, an NFC Championship and three NFC South titles. He is a two-time (2013 and 2015) Associated Press NFL Coach of the Year award winner.

Rivera inherited a 2-14 Carolina team as a rookie head coach in 2011 and guided it back to relevance with four playoffs appearances since 2013, the second-most playoff berths in the NFC over that six-year period. In that span, the Panthers recorded 58 wins, tied for the most in any six-year period in franchise history, and fifth-most in the NFL.

In 2015, Rivera led the Panthers to the second Super Bowl appearance in team history following a franchise-best 15-1 record and their third consecutive NFC South championship. In the process, Carolina became the fourth team in the Super Bowl era to start a season 14-0, joining the 1972 Miami Dolphins, 2007 New England Patriots and 2009 Indianapolis Colts.

Carolina's 18-game regular season winning streak was the longest in NFC history. In 2014, the Panthers became the first team since 1970 to overcome a six-game losing streak and win their division. In 2013, Rivera directed Carolina to 12 wins, the NFC South title and its first playoff appearance since 2008. Before joining the Panthers, Rivera coached the San Diego Chargers (2007-2010), Chicago Bears (2004- 06, 1997-98) and Philadelphia Eagles (1999- 2003). In 2006, the Bears defense led the NFL with 44 takeaways, helping propel Chicago to an appearance in Super Bowl XLI. He is just the third Latino head coach in NFL history, joining Tom Flores with the Oakland Raiders (1979-1987) and Seattle Seahawks (1992- 94) and Tom Fears with the New Orleans Saints (1967-1970). A second-round draft choice in 1984 by Chicago, Rivera played nine seasons with the Bears. Primarily an outside linebacker, he was a member of the 1985 Super Bowl XX winning team.

Rivera played linebacker at California (1980-83), where he finished as the school's all-time leader in sacks (22) and tackles (336).

Born January 7, 1962 in Fort Ord, Calif. He and his wife, Stephanie, have two children—Christopher and Courtney.

RIVERA COACHING HISTORY

	2011- 2008-10 2007-08 2004-06 1999-2003 1997-98	Carolina Panthers San Diego Chargers San Diego Chargers Chicago Bears Philadelphia Eagles Chicago Bears	Head Coach Defensive Coordinator Inside Linebackers Defensive Coordinator Linebackers Defensive Quality Control
--	--	--	---

Named the 14th head coach in Saints history on Jan. 18, 2006, Sean Payton has led the Saints to seven playoff appearances, five NFC South titles, three NFC Championship berths and the Super Bowl XLIV title.

Payton earned unanimous NFL Coach of the Year honors in his first season in 2006 and received the same honors from several outlets in 2009. The Saints have ranked among the league's top 10 offenses each season since his arrival, including finishing first in the NFL six times including putting up an NFL-record 7,474 net yards in 2011. Defensively, New Orleans ranked fourth in the league in 2010 and 2013.

He previously coached with the Dallas Cowboys (2003-05), New York Giants (1999-2002), and Philadelphia Eagles (1997-98).

Payton was a three-time All-American at Eastern Illinois, where he had the third-highest total (10,665 passing yards) in NCAA Division IAA history. He earned a degree in communications. He had brief playing stops with Chicago of the Arena League, the CFL's Ottawa Rough Riders and the Chicago Bears in 1987.

He coached collegiately at San Diego State (1988-89, 1992-93), Indiana State (1990-91), Miami (OH) (1994-95) and Illinois (1996).

Payton was born December 29, 1963 in San Mateo, Calif. and raised in Naperville, III. He has a daughter, Meghan, and a son, Connor.

PAYTON COACHING HISTORY



OFFENSE // CHRISTIAN McCAFFREY



IN GOOD COMPANY

- After last week's game vs. Atlanta, McCaffrey joined **Herschel Walker** as the only players in NFL history with 2,500+ rushing yards and 2,000+ receiving yards in his first 3 career seasons.
- Following Week 9 vs. Tennessee, McCaffrey joined Hall of Famer **Jim Brown** (1963) as the only players in NFL history to record 150+ scrimmage yards and a touchdown in 6 of their team's first 8 games of a season.



RECORD PACE

RB **Christian McCaffrey** enters Week 12 with 1,576 scrimmage yards. If he keeps keeps his pace of 157.6 yards from scrimmage per game, he will surpass the current NFL record for scrimmage yards in a season, held by RB Chris Johnson (2,509 - 2009).

2019 BY THE NUMBERS

1,576

SCRIMMAGE YARDS

- •Most in the NFL in 2019
- •3rd most by any player through first 10 games in a season

14

TOTAL TDs

•T-Most in the NFL

105.9

RUSH YARDS PER GAME

• Highest average in the NFL

11

RUSHING TDs

•T-Most in the NFL

3

TD RUSHES OF 50+ YARDS

•Most in the NFL...No other player has more than 1

59

RECEPTIONS

•2nd most by a RB in 2019

517

RECEIVING YARDS

•2nd most by a RB in 2019

480

YARDS AFTER CATCH

•3rd most in the NFL

84

LONGEST RUSH

- •3rd longest in NFL in 2019
- •Franchise-record long rush

RUN CMC

- McCaffrey **leads the NFL** with 1,059 rushing yards in 2019.
- At this rate, he is on pace for 1,694 rushing yards on the season which would surpass the current franchise record of 1,515 rushing yards by DeAngelo Williams (2008).

CATCH CMC

- Since entering the NFL in 2017, McCaffrey has recorded 246 receptions, most by any NFL RB in NFL history through the first 3 seasons of a career.
- Last season, he set the singleseason NFL record for receptions by a running back with 107 (2018).



2018 RECORDS

McCaffrey re-wrote the record book for both the Panthers and the NFL in 2018. Below is a list of his single-game and single-season numbers from last season.

SINGLE-SEASON NFL RECORDS SET IN 2018

- 107 receptions, most by a running back in NFL history
- First player in NFL history with 50 rushing and 50 receiving yards in five consecutive games (Weeks 9-13)
- **Second player in NFL history** with 50 yards rushing, receiving and passing in same game (vs. New Orleans 12/17)
- Third player in NFL history with over 1,000 rushing yards and 100 receptions in single season





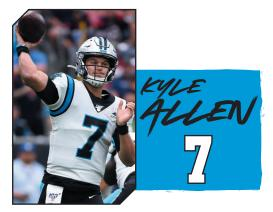
OFFENSE NOTES

A RUNNING HISTORY

- Under **Ron Rivera**, the Panthers have gone 67-39-1 when rushing for over 100 yards in a game in the regular season.
- Carolina has boasted a top-10 rushing offense in 7 of the previous 8 full seasons, including ranking 4th last year.
- Entering this week, Carolina is averaging 126.0 rushing yards per game, 10th in the NFL. RB Christian McCaffrey ranks 1st in the NFL with 105.9 average yards per game.
- Since McCaffrey entered the NFL in 2017, Carolina ranks 3rd in the NFL

in rushing yards with 5,498. TFAM RIISHING YARDS // 2017-19

I LAIM MOO	IIIII IAND	0 // 2017 10	
B	Baltimore		6,335
	Seattle	5,521	
	CAROLINA	<i>5,498</i>	
	Dallas	5,452	



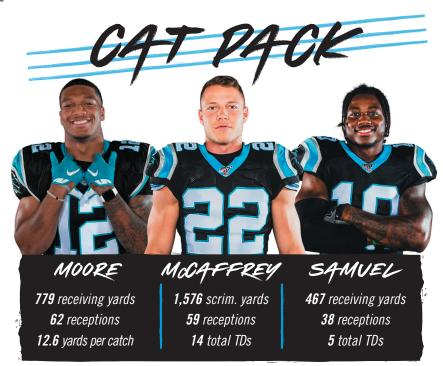
ALLEN'S HOT START

- In Week 6, **QB Kyle Allen** became the only quarterback since 1950 to go 5-0 with 0 interceptions in his first 5 career starts.
- In Week 3 at Arizona, Allen posted a 144.4 passer rating, the secondhighest rating by a Panthers QB (min. 10 attempts) in franchise history.
- Allen joined Kurt Warner, Patrick Mahomes, Ben Roethlisberger, Marc Bulger and Jimmy Garoppolo as the only QBs in the Super Bowl era to have a 5-0 record and 100+ overall passer rating over their first 5 career starts.

ALLEN'S FIRST 5 CAREER STARTS

	Comp-Att	Comp %	Yards	TDs	INTs	Rating
at NO ('18)	16-27	59.3	228	2	0	111.3
at ARZ	19-26	73.1	261	4	0	144.4
at HOU	24-34	70.6	232	0	0	89.3
vs JAX	17-30	56.7	181	1	0	85.6
at TB	20-32	62.5	227	2	0	104.6
TOTALS	96-149	64.4	1,129	9	0	107.5





- Carolina's Cat Pack RB Christian McCaffrey, WR DJ Moore and WR Curtis Samuel - has accounted for 2,893 of Carolina's 3,755 yards from scrimmage in 2019 (77% of the team's total scrimmage yards).
- In 2019, Carolina leads the NFL in scrimmage yards by players 23-years old or younger, with 3,036 yards, while no other NFL team has over 2,000.

LIMITED MISTAKES

- Carolina's offense has tallied just 23 penalties through the first 11 weeks of the season, a league low.
- The league average for offensive penalties through Week 11 is 34.6 per team.





OFFENSE NOTES

BIG PLAYS

- Carolina has posted 6 plays that have gone for 50+ yards (4 rushing, 2 receiving), tied for the 2nd most in the NFL.
- Of the 6 plays that went 50+ yards, 5 were touchdowns.
- The Panthers had 6 plays of at least 50 yards throughout the entire 2018 season.

TDs FROM 50+ OUT

- Carolina has 4 rushing touchdowns of 50+ yards in 2019, breaking the previous franchise record for most in a season (3 1999 and 2008).
- The Panthers have 5 total touchdowns of 50+ yards (4 rushing, 1 receiving). The franchise record for total 50+ yard touchdowns in one season is 8 (1999).

CAROLINA TDs OF 50+ YARDS

9.22.19 at ARI	Christian McCaffrey	76-yard TD run
9.22.19 at ARI	DJ Moore	52-yard TD catch
10.6.19 vs. JAX	Christian McCaffrey	84-yard TD run
10.6.19 vs. JAX	Reggie Bonnafon	59-yard TD run
11.3.19 vs. TEN	Christian McCaffrey	58-yard TD run

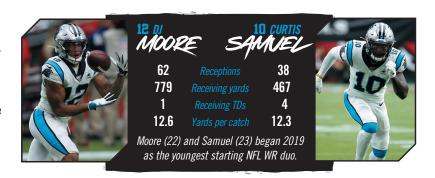
OLSEN CLIMBS THE RANKS

- In 2019, TE **Greg Olsen** became just the 5th TE in NFL history to surpass 8,000 career receiving yards and the 5th TE with 700 receptions.
- With 706 receptions, 8,333 receiving yards and 59 touchdown receptions in his career, tight end Greg Olsen ranks in the **top 10 all-time among NFL tight ends** in receptions, receiving yards and receiving touchdowns.
- Olsen ranks **5th all-time** among tight ends in receptions, **5th all-time** in receiving yards and **8th** in receiving touchdowns.

ALL-TIME NFL RECEPTIONS LEADERS // TES

	Kec.	Yas	עו
Tony Gonzalez, 1997-2013	1,325	15,127	111
Jason Witten, 2003-17, 2019	1,193	12,819	70
Antonio Gates, 2003-18	955	11,841	116
Shannon Sharpe, 1990-2003	815	10,060	62
Greg Olsen, 2007-19	706	<i>8,333</i>	<i>59</i>
Ozzie Newsome, 1978-90	662	7,980	47
The state of the s			






MOORE LIFE

- WR **DJ Moore** leads all Panthers with 62 receptions and 779 receiving yards. He is averaging 12.6 yards per catch through 10 games. He is tied for 8th in the NFL in receptions and 14th in receiving yards.
- Over the last 3 weeks, Moore **leads the NFL** with 24 receptions and ranks 2nd with 316 receiving yards.
- Moore is on pace to record his 1st 1,000-yard receiving season. He would become the youngest Panther ever to eclipse the 1K mark.
- Moore had a standout rookie season in 2018, posting the **most scrimmage yards** (960) and second-most receiving yards (788) by **any rookie wide receiver** in the NFL. His 7.7-average yards after the catch **topped the league** among qualifying receivers.

CURTCO

- WR **Curtis Samuel** ranks 2nd on the team with 5 total touchdowns this season (4 receiving, 1 rushing). He has recorded 513 scrimmage yards (467 receiving, 46 rushing) on 44 offensive touches.
- Samuel is just on pace for nearly 750 receiving yards and 800+ scrimmage yards this season.
- A dual-threat, Samuel has recorded 12 touchdowns since the start of 2018 9 receiving and 3 rushing. His 3 rushing touchdowns since the start of last season are the most among all NFL WRs.





DEFENSE // LUKE KUECHLY



QUICKEST TO 1,000 TACKLES IN NFL HISTORY (107 GAMES)

- According to press box statistics, only 28 players in NFL history have recorded 1,000+ career tackles.
- In his 107th career game in Week 5 vs Jacksonville, LB Luke **Kuechly** surpassed the 1K mark. Among all-time players with 1,000+ tackles, Kuechly has the fewest number of games.

KUECHLY LEADS THE PACK

• Since entering the NFL in 2012, press box crews have credited Kuechly with 1,038 tackles, the most in the NFL over that stretch.


NFL TACKLE LEADERS SINCE 2012 (Press Box Stats)			
	Tot	Sol	Ast
Luke Kuechly CAR	1,038	<i>658</i>	<i>380</i>
Bobby Wagner SEA	1,011	607	404
Lavonte David TB	959	690	269


- Following his 17-tackle performance in Week 2 vs Tampa Bay, Kuechly passed Brian Urlacher (966) for the most tackles by any player through his first 8 NFL seasons.
- Kuechly ranks 4th in career tackles among all active players in the NFL.
- He is the **only player in franchise history** with more than 100 tackles in each of his first 7 seasons as a Panther, including a team-record 205 stops (coaches' film) as a rookie in 2012.



Second highest in NFL history (min. 50 games played)

Tackles		1
per game	Player, Team	Seasons
9.8	Zach Thomas MIA/DAL	1996-2008
9.3	Luke Kuechly CAR	2012-19
8.9	Bobby Wagner SEA	2012-19
8.8	Ray Lewis BAI	1996-2012





KUECHLY LEADS THE PACK

Since entering the NFL in 2012, Luke Kuechly has tallied 18 interceptions, the most among NFL linebackers during that time.

NFL LEADERS, LINEBACKERS, INTERCEPTIONS, 2012-19

	////
Luke Kuechly CAR	18
Alec Ogletree NYG	11
Lavonte David TB	11
Four players	10

Over the past 8 seasons, Kuechly also has the lead in total takeaways (26) among linebackers, posting 18 interceptions and 8 opponent fumble recoveries.

NFL LEADERS, LINEBACKERS, TOTAL TAKEAWAYS, 2012-19

Total Takeaways

Luke Kuechly CAR	26
Lavonte David TB	24
Thomas Davis LAC	18
0 : 0 :	1.0

Luke Kuechly CAR	26
Lavonte David TB	24
Thomas Davis LAC	18
Craig Robertson NO	18



DEFENSE NOTES

ENTERING WEEK 12, CAROLINA'S DEFENSE RANKS:

T-1ST (39) 3RD INTERCEPTIONS (12) T-4TH TOTAL TAKEAWAYS (19) T-5TH QUARTERBACK HITS (70) T-8TH PASSES DEFENSED (49)

15 TOTAL TAKEAWAYS

- T-4TH MOST IN 2019
- 64 Points off Takeaways...6th most in 2019
 - 12 Interceptions...3rd most in 2019

TAKEAWAYS

- Carolina's defense has tallied 19 total takeaways through the first 10 games of 2019: 12 interceptions and 7 fumble recoveries.
- This season, the Panthers have scored 64 points off takeaways, 6th most in the league.
- Carolina leads the NFL with 131 total takeaways over the past five seasons (2015-19). They have a +18 turnover differential in that time frame, 7th best in the NFL.
- Over the last five seasons, the Panthers lead the league with 444 points scored off turnovers.

PASS RUSH

MOST SACKS BY TEAM // 2019

	CAROLINA		<i>39</i>
	San Francisco		39
	New England		37
Steelers	Pittsburgh	34	

2019 SACKS

- With 39 sacks this season, the Panthers are tied for the most in the NFL.
- The Panthers have 8 different players with 3.0+ sacks, the most in the NFL. Carolina has 13 total players in the sack column, tied for the 4th most in the NFL.
- Since Rivera was named head coach in 2011, Carolina has the most sacks of any NFL team with 382.

Player	Sacks
97 Mario Addison	8.0
53 Brian Burns	4.5
92 Vernon Butler	4.0
93 Gerald McCoy	4.0
95 Dontari Poe	4.0
55 Bruce Irvin	3.5
25 Eric Reid	3.0
54 Shaq Thompson	3.0
50 Christian Miller	2.0
24 James Bradberry	1.0
98 Marquis Haynes	1.0
56 Jermaine Carter	0.5
23 Javien Elliott	0.5









DEFENSE NOTES

SUPER MARIO

- Carolina's defense is tied for the league lead with 39 total sacks in 2019, led by LB/DE **Mario Addison's** team-high 8.0 sacks.
- Addison has 53.5 career sacks which ranks **3rd in the NFL** among active players that were undrafted free agents. He now ranks **4th in franchise history** in sacks. 2 sacks behind Mike Rucker (55.5 sacks).
- Addison has led or tied for the team lead in sacks in each of the past three seasons: 2018 9.0; 2017 11.0; 2016 9.5.




ACTION JACKSON

- CB **Donte Jackson** is tied for the team lead with 3 interceptions this season, despite missing 3 games due to injury.
- Since the start of the 2018 season, Jackson has recorded a team-high 7 interceptions.
- After his 2nd-career multi-interception game in Week 3 at Arizona, Jackson joined Chris Gamble and Deon Grant as the only three players in franchise history to have multiple games with 2+ interceptions.

BRADBERRY

- Carolina's 38 passes defensed rank t-8th in the NFL entering Week 12.
- CB James Bradberry leads the Panthers with 9 passes defensed, tied for the 11th most by any player this season.
- His 3 interceptions are tied for the team lead with CB Donte Jackson.



NEW CAT

• DT Gerald McCoy spent the first 9 years of his career with Tampa Bay. He is the only defensive tackle in the NFL to tally at least 6.0 sacks every year since 2013.



Since entering the

NFL in 2010, he ranks 3rd among all defensive tackles with 58.5 sacks.

NFL SACK LEADERS // DTs SINCE 2010

Geno Atkins CIN 75.5
Aaron Donald STL/LAR 67.5

Gerald McCoy TB/CAR 58.5
Ndamukong Suh DET/MIA/LAR/TB 57.5

SHAQ ATTACK

- LB **Shaq Thompson** currently ranks 2nd on the team with 78 tackles, only trailing Kuechly's 90 tackles.
- Thompson is averaging 7.8 tackles per game this season, the highest single-game average of his career.
- He is 1-of-3 players this year with 70+ tackles and 3.0+ sacks (**Eric Reid** 72, 3.0; Logan Ryan 74, 3.5).



MILESTONES IN 2019



MILESTONES HIT

76

With a win in Week 5 vs Jacksonville, head coach **Ron Rivera** brought his career wins to 74, passing John Fox (73-71; .507) for the most regular season wins by a head coach in Panthers history. Rivera's career record as Carolina's head coach is now 76-61-1.

1,000

According to press box stats, **LB Luke Kuechly** eclipsed 1,000 career tackles in Week 5 vs Jacksonville. Kuechly has the league record for most tackles through a player's first 8 seasons in NFL history.

Kuechly has now played in 112 career games with 1,038 tackles. His 9.3 average tackles per game are the 2nd most by any player in league history (min. 50 games played).

1,000/500

RB Christian McCaffrey became the first player in NFL history to record 1,000+ rushing yards and 500+ receiving yards in the first 10 games of a season.

After last week's game vs. Atlanta, McCaffrey joined Herschel Walker as the **only players in NFL history** with 2,500 rushing yards and 2,000 receiving yards in his first 3 career seasons.

Following Week 9 vs. Tennessee, McCaffrey joined Hall of Famer Jim Brown (1963) as the **only players in NFL history** to record 150+scrimmage yards and a touchdown in 6 of their team's first 8 games of a season.

McCaffrey is the only Panthers player to ever reach 1,200 scrimmage yards in the first half of a season.

8,000/700

In Week 3, **TE Greg Olsen** became the 4th TE in NFL history to surpass 8,000 career receiving yards. He ranks 5th among TEs all-time with 8,333 receiving yards.

In Week 10, Olsen surpassed 700 career receptions, becoming just the 5th TE in history to hit the milestone.

MILESTONES IN REACH

200

Carolina's regular season overall record to 195-198-1. The Panthers need 5 more wins to reach 200 regular season wins in franchise history.



Carolina's defense has tallied 39 sacks through the first 10 games of the season. The single-season franchise record for sacks is 60, which was set in 1996 and then tied in 2013.

The Panthers are averaging 3.9 sacks per game in 2019, the highest single-game average in team history.



TE Greg Olsen can move into 6th place all-time in touchdowns by a TE in NFL history by scoring four more times. Olsen currently has 59 touchdowns, trailing Vernon Davis (63) and Shannon Sharpe (62), who rank 6th and 7th, respectively.



LB/DE Mario Addison (53.5 sacks) needs 2.5 more sacks to pass Mike Rucker (55.5 sacks) for the 3rd-most sacks in franchise history. Addison has led or tied for the team lead in sacks in each of the last four seasons.



K Joey Slye has 5 field goals from 50+ yards out this season. He needs just 2 more field goals from 50+ yard to break the franchise record for most in a season (Graham Gano - 6, 2013).

1,515

RB Christian McCaffrey enters this week with 1,059 rushing yards on the season. McCaffrey is on pace to break the franchise rushing record of 1,515 yards (DeAngelo Williams, 2008). His 105.9 average rushing yards per game are a league high and would set a franchise record (current record is 103.1 - Stephen Davis 2003).

- NFL

2019 ROOKIE DRAFT CLASS








































ROUND 1 • 16TH PICK (16TH OVERALL)

The Panthers' 2019 first-round selection finished his collegiate career **ranked fifth in school history** with **24.0** sacks. In his final season at Florida State, Burns was named to Phil Steele's All-America team, All-ACC First Team and Bednarik Award semifinalist.

ROUND 2 • 5TH PICK (37TH OVERALL)

Little was a three-year player at Ole Miss with 29 career starts at left tackle, including all 24 in his sophomore (2017) and junior seasons (2018). According to Pro Football Focus, Little allowed just **26 total pressures** and three sacks in **993 pass-blocking snaps** over his final two seasons.

ROUND 3 • 37TH PICK (100TH OVERALL)

Though he only played two seasons at West Virginia, Grier finished his career with **71** touchdown passes and **7,354** career passing yards with the Mountaineers, ranking second and third in both categories in program history. He finished the 2018 season as the **NCAA active leader in passing yards per game** (305.6) and ranked fifth in the NCAA in career pass efficiency (165.1).

ROUND 4 • 13TH PICK (115TH OVERALL)

Carolina selected Miller in the fourth round after he played four years at Alabama. In his final season with the Crimson Tide, he tallied 36 tackles, including **11.5** for loss, **8.5** sacks and a team-high 12 quarterback hurries.

ROUND 5 • 16TH PICK (154TH OVERALL)

Scarlett played three years with Florida prior to being the Panthers' fifth round draft selection. In his three years with the Gators, he racked up **1,846** yards and **12** touchdowns.

ROUND 6 • 40TH PICK (212TH OVERALL)

Daley played two seasons at South Carolina after transferring from Georgia Military College. He started **23** of the last **24** games with the Gamecocks. Daley played left tackle in 2018 and the second half of 2017 after beginning the season at guard.



CAROLINA PANTHERS 2019 UNOFFICIAL DEPTH CHART



UFFENSE	
WR	12 DJ Moore
LT	74 Greg Little
LG	73 Greg Van Roten
С	61 Matt Paradis
RG	70 Trai Turner
RT	72 Taylor Moton
TE	88 Greg Olsen
WR	10 Curtis Samuel

13 Jarius Wright 19 Donte Moncrief 65 Dennis Daley 60 Daryl Williams 69 Tyler Larsen

69 Tyler Larsen 60 Daryl Williams 60 Daryl Williams 80 Ian Thomas

11 Brandon Zylstra

82 Chris Manhertz 18 DeAndrew White

43 Jordan Kunaszyk

42 Colin Jones

QB 7 Kyle Allen 3 Will Grier FB 40 Alex Armah

RB 40 Alex Arman
RB 22 Christian McCaffrey 39 Reggie Bonnafon

20 Jordan Scarlett 27 Mike Davis

DEFENSE

DE 93 Gerald McCoy 94 Efe Obada
NT 95 Dontari Poe 77 Kyle Love
DE 92 Vernon Butler 96 Wes Horton
OLB 97 Mario Addison 53 Brian Burns
U.B. 54 Shear Thompson 56 Jorgania Co.

ILB 54 Shaq Thompson 56 Jermaine Carter, Jr.
ILB 59 Luke Kuechly 57 Andre Smith

OLB 55 Bruce Irvin 98 Marquis Haynes 50 Christian Miller
CB 26 Donte Jackson 23 Javien Elliott 32 Cole Luke
CB 24 James Bradberry 47 Ross Cockrell 29 Corn Elder
SS 25 Eric Reid 28 Rashaan Gaulden

SS 25 Eric Reid 28 Rashaan Gaulden FS 33 Tre Boston 47 Ross Cockrell

SPECIAL TEAMS

PK 4 Joey Slye
P 5 Michael Palardy
KO 4 Joey Slye
H 5 Michael Palardy
PR 12 DJ Moore

PR 12 DJ Moore 11 Brandon Zylstra
KOR 18 DeAndrew White 39 Reggie Bonnafon
LS 44 JJ Jansen

ROOKIES Underlined

PANTHERS COACHING STAFF

Ron Rivera (head coach); Norv Turner (offensive coordinator); Eric Washington (defensive coordinator); Chase Blackburn (special teams coordinator); Everette Brown (assistant linebackers); Jerricho Cotchery (assistant wide receivers); Perry Fewell (secondary); Pete Hoener (tight ends); Jim Hostler (wide receivers); Ben Jacobs (assistant special teams); Joe Kenn (strength and conditioning); John Matsko (running game coordinator); Sam Mills III (defensive line/game management); Jake Peetz (running backs); Vincent Rivera (defensive quality control); Richard Rodgers (safeties); Steve Russ (linebackers); Drew Terrell (offensive quality control); Scott Turner (quarterbacks); Travelle Wharton (assistant offensive line).

PANTHERS PRONUNCIATION

Rashaan GAULDEN	GAWL-den
MARQUIS Haynes	
Luke KUECHLY	
Jordan KUNASZYK.	
Taylor MOTON	
EFE OBADA	TF ov OII hab dab
Michael PALARDY	pah-LAR-dee

Matt PARADIS	PARE-uh-diss
DONTARI Poe	don-TAR-ee
TRAI Turner	Trey
Greg Van ROTEN	ROAT-en
JARIUS Wright	
Brandon ZYLSTRA	

CAROLINA PANTHERS ALPHABETICAL ROSTER

_



/											M
No	Name	Pos	Ht	Wt	DOB	Age	Exp	College	Hometown	How Acq	GP/GS/DNP/INA
3	Will Grier	QB	6-1	220	04/03/95	24	R	West Virginia	Charlotte, N.C.	D3 '19 ·	0/0/8/2
4	Joey Slye	K	5-11	213	04/10/96	23	R	Virginia Tech	Stafford, Va.	FA '19	10/0/0/0
5	Michael Palardy	Р	5-11	200	07/06/92	27	4	Tennessee	Fort Lauderdale, Fla.	FA '16	10/0/0/0
7	Kyle Allen	QB	6-3	210	03/08/96	23	1	Houston	Scottsdale, Ariz.	FA '18	8/8/2/0
10 11	Curtis Samuel Brandon Zylstra	WR WR	5-11 6-2	195 215	08/11/96 03/25/93	23 26	3 2	Ohio State Concordia	Brooklyn, N.Y. Spicer, Minn.	D2a '17 WV '19 (MIN)	10/9/0/0 4/0/0/6
12	DJ Moore	WR	6-0	210	03/23/33	22	2	Maryland	Philadelphia, Pa.	D1 '18	10/10/0/0
13	Jarius Wright	WR	5-10	191	11/25/89	29	8	Arkansas	Warren, Ark.	FA '18	10/4/0/0
18	DeAndrew White	WR	6-0	195	10/16/91	28	2	Alabama	Houston, Texas	FA '18	4/0/0/0
19	Donte Moncrief	WR	6-2	215	08/06/93	26	6	Mississippi	Raleigh, Miss.	WV '19 (PIT)	2/0/0/0
20	Jordan Scarlett	RB	5-11	210	07/08/95	24	R	Florida	Fort Lauderdale, Fla.	D5 '19	8/0/2/0
22	Christian McCaffrey	RB	5-11	205	06/07/96	23	3	Stanford	Highlands Ranch, Colo.	D1 '17	10/10/0/0
23	Javien Elliott	CB	5-11	185	07/18/93	26	4	Florida State	Panama City, Fla.	FA '19	10/1/0/0
24	James Bradberry	CB	6-1	212	08/04/93	26	4	Samford	Pleasant Grove, Ala.	D2 '16	9/9/0/1
25	Eric Reid	S CB	6-1 5-10	215 180	12/10/91	27	7	Louisiana State	Geismar, La.	FA '18 D2 '18	10/10/0/0
26 27	Donte Jackson Mike Davis	RB	5-10 5-9	220	11/08/95 02/19/93	24 26	2 5	Louisiana State South Carolina	Metarie, La. Stone Mountain, Ga.	WV '19 (CHI)	7/6/0/3 0/0/0/1
28	Rashaan Gaulden	S	6-1	200	01/23/95	24	2	Tennessee	Spring Hill, Tenn.	D3 '18	8/0/0/2
29	Corn Elder	CB	5-10	185	10/09/94	25	3	Miami	Nashville, Tenn.	D5 '17	1/0/0/0
32	Cole Luke	CB	5-11	200	06/30/95	24	2	Notre Dame	Chandler, Ariz.	FA '17	2/0/0/0
33	Tre Boston	S	6-1	205	06/25/92	27	6	North Carolina	North Fort Myers, Fla.	UFA '19 (ARI)	10/10/0/0
39	Reggie Bonnafon	RB	6-0	215	01/04/96	23	1	Louisville	Louisville, Ky.	FA '18	10/0/0/0
40	Alex Armah	FB	6-2	255	05/17/94	22	3	West Georgia	Lawrenceville, Ga.	D6 '17	10/1/0/0
42	Colin Jones	S	6-0	205	10/27/87	32	9	Texas Christian	Bridgeport, Texas	TR '12 (SF)	10/0/0/0
43	Jordan Kunaszyk	LB	6-3	235	10/15/96	23	R	California	Sacramento, Calif.	FA '19	5/0/0/5
44	JJ Jansen	LS	6-2	235	01/20/86	33	12 6	Notre Dame	Phoenix, Ariz.	TR '09 (GB)	10/0/0/0
47 50	Ross Cockrell Christian Miller	CB LB/DE	6-0 6-3	190 245	08/06/91 06/16/96	28 22	o R	Duke Alabama	Charlotte, N.C. Columbia, S.C.	UFA '18 (NYG) D4 '19	9/6/0/1 5/0/0/5
53	Brian Burns	LB/DE	6-5	250	04/23/98	21	R	Florida State	Fort Lauderdale, Fla.	D1 '19	10/5/0/0
54	Shaq Thompson	LB	6-0	230	04/21/94	25	5	Washington	Sacramento, Calif.	D1 '15	10/10/0/0
55	Bruce Irvin	LB/DE	6-3	258	11/01/87	32	8	West Virginia	Stockbridge, Ga.	UFA '19 (ATL)	7/6/0/3
56	Jermaine Carter Jr.	LB	6-1	225	01/14/95	24	2	Maryland	Rockville, Md.	D5 '18	10/4/0/0
57	Andre Smith	LB	6-0	240	04/20/97	22	2	North Carolina	Jacksonville, Fla.	D7a '18	10/0/0/0
59	Luke Kuechly	LB	6-3	238	04/20/91	28	8	Boston College	Cincinnati, Ohio	D1 '12	10/10/0/0
60	Daryl Williams	T	6-6	330	08/31/92	27	5	Oklahoma	Lake Dallas, Texas	D4 '15	10/7/0/0
61 65	Matt Paradis	C G	6-3 6-6	300 325	10/12/89 08/07/96	30 23	5 R	Boise State	Council, Idaho	UFA '19 (DEN) D6 '19	10/10/0/0 8/4/0/2
69	Dennis Daley Tyler Larsen	C	6-4	325	07/08/91	28 28	4	South Carolina Utah State	Columbia, S.C. Sandy, Utah	FA '16	10/0/0/0
70	Trai Turner	G	6-3	315	06/14/93	26	6	Louisiana State	New Orleans, La.	D3 '14	7/7/0/3
72	Taylor Moton	Ť	6-5	325	03/18/94	25	3	Western Michigan	Okemos, Mich.	D2b '17	10/10/0/0
73	Greg Van Roten	G	6-3	305	02/26/90	29	5	Pennsylvania	Mineola, N.Y.	FA'17	10/10/0/0
74	Greg Little	T	6-5	310	11/04/97	22	R	Mississippi	Allen, Texas	D2 '19	3/2/0/7
77	Kyle Love	DT	6-1	310	11/18/86	32	8	Mississippi State	College Park, Ga.	FA '16	9/0/0/1
80	lan Thomas	TE	6-4	260	06/06/96	23	2	Indiana	Baltimore, Md.	D4a '18	10/1/0/0
82	Chris Manhertz	TE	6-6 6-5	255	04/10/92	27 34	4 13	Canisius Miami (Fla.)	New York, N.Y.	WV '16 (NO)	9/5/0/1
88 92	Greg Olsen Vernon Butler	TE DT	6-4	255 330	03/11/85 06/14/94	34 25	4	Miami (Fla.) Louisiana Tech	Wayne, N.J. Summit, Miss.	TR '11 (CHI) D1 '16	10/10/0/0 8/5/0/2
	Gerald McCoy	DT	6-4	300	02/25/88	31	10		Oklahoma City, Okla.	FA '19	10/10/0/0
94	Efe Obada	DE	6-6	265	04/13/92	27	2	none	London, England	FA '17	10/0/0/0
95	Dontari Poe	DT	6-3	346	08/18/90	29	8	Memphis	Memphis, Tenn.	UFA '18 (ATL)	10/7/0/0
96	Wes Horton	DE	6-5	265	12/17/89	29	7	Southern California	Sherman Oaks, Calif.	FA '19	2/0/0/0
97	Mario Addison	LB/DE	6-3	260	09/06/87	32	9	Troy	Tarrant, Ala.	FA '12	9/9/0/1
98	Marquis Haynes	LB/DE	6-2	235	12/16/93	25	2	Mississippi	Jacksonville, Fla.	D4b '18	10/0/0/0
Dro	notice Caued (10)										
14	ictice Squad (10) Greg Dortch	WR	5-7	175	05/29/98	21	R	Wake Forest	Richmond, Va.	FA '19 (NYJ)	1/0/0/2
21	Elijah Holyfield	RB	5-10	215	11/30/97	21	R	Georgia	College Park, Ga.	FA '19	0/0/0/0
35	Andre Chachere	CB	6-0	200	02/10/96	23	î	San Jose State	Fresno, Calif.	FA '19	0/0/0/0
37	Quin Blanding	S	6-2	210	05/01/96	23	1	Virginia	Virginia Beach, Va.	FA '19	0/0/0/0
46	Sione Teuhema	LB	6-4	250	09/28/95	24	R	Southeastern Louisiana	Keller, Texas	FA '19	0/0/0/0
62	Aaron Monteiro	Ţ	6-7	320	03/25/97	22	R	Boston College	Brockton, Mass	FA '19	0/0/0/0
64	Brad Lundblade	C	6-3	305	09/21/95	24	1	Oklahoma State	Argyle, Texas	FA '19	0/0/0/0
68	Greg Gilmore	DT	6-4	308	11/28/94	24	R	Louisiana State	Hope Mills, N.C.	FA '19	0/0/0/0
76 84	Garrett McGhin Temarrick Hemingway	T TE	6-6 6-5	300 245	10/13/94 07/30/93	25 26	R 3	East Carolina South Carolina State	Tallahassee, Fla Little River, S.C.	FA '19 WV '19 (DEN)	0/0/0/0 0/0/0/0
04	Temamer Hemmigway	12	0 0	240	07730733	20	0	South Galonna State	Little Mivel, 0.0.	*** 13 (DEIV)	0/0/0/0
Res	serve / Injured (9)										
1	Cam Newton	QB	6-5	245	05/11/89	30	9	Auburn	College Park, Ga.	D1 '11	2/2/0/5
9	Graham Gano	K	6-2	202	04/09/87	32	10	Florida State	Cantonment, Fla.	FA '12	0/0/0/0
15	Chris Hogan	WR	6-1	210	10/24/87	31	7	Monmouth	Wyckoff, N.J.	UFA '19 (NE)	4/0/0/0
30	Natrell Jamerson	DB	5-11	200	12/15/95	23	2	Wisconsin	Citra, Fla.	WV '19 (GB)	4/0/0/2
66 75	Dillon Gordon Brandon Greene	T T	6-4 6-5	320 295	09/02/93 03/01/94	26 25	3 1	Louisiana State Alabama	River Ridge, La. Ellenwood, Ga.	WV '19 (KC) FA '19	0/0/0/0 0/0/0/3
77	Kitt O'Brien	G	6-5	325	04/29/90	29	1	Ball State	Walton, Ind.	FA '19	0/0/0/3
85	Marcus Baugh	TE	6-4	245	12/09/94	24	1	Ohio State	Riverside, Calif.	FA '19	0/0/0/0
99	Kawann Short	DT	6-3	315	02/02/89	30	7	Purdue	East Chicago, Ind.	D2 '13	2/2/0/2
_									- ·		
	ctice Squad / Injured (1)	DE	G 1	340	11/06/95	24	1	Arkansas	El Darada Ark	FA '19	0/0/0/0
/ 1	Bijhon Jackson	νĽ	6-1	540	11/00/93	۷4	1	nikalisas	El Dorado, Ark.	IM 13	0/0/0/0

CAROLINA PANTHERS NUMERICAL ROSTER

-		
	W	_
	۳	



											<u> </u>
No		Pos	Ht	Wt	DOB	Age		College	Hometown	How Acq	GP/GS/DNP/INA
97	Addison, Mario	LB/DE	6-3 6-3	260 210	09/06/87	32	9	Troy	Tarrant, Ala.	FA '12 FA '18	9/9/0/1 8/8/2/0
7 40	Allen, Kyle Armah, Alex	QB FB	6-2	255	03/08/96 05/17/94	23 25	1	Houston West Georgia	Scottsdale, Ariz. Lawrenceville, Ga.	D6 '17	10/1/0/0
39	Bonnafon, Reggie	RB	6-0	215	01/04/96	23	ĺ	Louisville	Louisville, Ky.	FA '18	10/0/0/0
33	Boston, Tre	S	6-1	205	6/25/92	27	6	North Carolina	North Fort Myers, Fla.	UFA '19 (ARI)	10/10/0/0
24	Bradberry, James	CB LB/DE	6-1	212	08/04/93	26	4	Samford Florida Stata	Pleasant Grove, Ala.	D2 '16	9/9/0/1
53 92	Burns, Brian Butler, Vernon	LB/DE DT	6-5 6-4	250 330	04/23/98 06/14/94	21 25	R 4	Florida State Louisiana Tech	Fort Lauderdale, Fla. Summit, Miss.	D1 '19 D1 '16	10/5/0/0 8/5/0/2
56	Carter Jr. Jermaine	LB	6-1	225	01/14/95	24	2	Maryland	Rockville, Md.	D5 '18	10/4/0/0
47	Cockrell, Ross	CB	6-0	190	08/06/91	28	6	Duke	Charlotte, N.C.	UFA '18 (NYG)	9/6/0/1
65	Daley, Dennis	G RB	6-6 5-9	325 220	08/07/96	23	R 5	South Carolina	Columbia, S.C.	D6 '19	8/4/0/2 0/0/0/1
27 29	Davis, Mike Elder, Corn	CB	5-9 5-10	185	02/19/93 10/09/94	26 25	3	South Carolina Miami	Stone Mountain, Ga. Nashville, Tenn.	WV '19 (CHI) D5 '17	1/0/0/0
23	Elliott, Javien	CB	5-11	185	07/18/93	26	4	Florida State	Panama City, Fla.	FA '19	10/1/0/0
28	Gaulden, Rashaan	S	6-1	200	01/23/95	24	2	Tennessee	Spring Hill, Tenn.	D3 '18	8/0/0/2
3 98	Grier, Will Haynes, Marquis	QB LB/DE	6-1 6-2	220 235	04/03/95 12/16/93	24 25	R 2	West Virginia Mississippi	Charlotte, N.C. Jacksonville, Fla.	D3 '19 D4b '18	0/0/8/2 10/0/0/0
96	Horton, Wes	DE DE	6-5	265	12/17/89	29	7	Southern California	Sherman Oaks, Calif.	FA '19	2/0/0/0
55	Irvin, Bruce	LB/DE	6-3	258	11/01/87	32	8	West Virginia	Stockbridge, Ga.	UFA '19 (ATL)	7/6/0/3
26	Jackson, Donte	CB	5-10	180	11/08/95	24	2	Louisiana State	Metarie, La.	D2 '18	7/6/0/3
44 42	Jansen, JJ Jones, Colin	LS S	6-2 6-0	235 205	01/20/86 10/27/87	33 32	12 9	Notre Dame Texas Christian	Phoenix, Ariz. Bridgeport, Texas	TR '09 (GB) TR '12 (SF)	10/0/0/0 10/0/0/0
59	Kuechly, Luke	LB	6-3	238	04/20/91	28	8	Boston College	Cincinnati, Ohio	D1 '12	10/10/0/0
43	Kunaszyk, Jordan	LB	6-3	235	10/15/96	23	R	California	Sacramento, Calif.	FA '19	5/0/0/5
69	Larsen, Tyler	C	6-4 6-5	325 310	07/08/91 11/04/97	28	4 R	Utah State	Sandy, Utah	FA '16	10/0/0/0
74 77	Little, Greg Love, Kyle	T DT	6-1	310	11/04/97	22 32	к 8	Mississippi Mississippi State	Allen, Texas College Park, Ga.	D2 '19 FA '16	3/2/0/7 9/0/0/1
32		CB	5-11	200	06/30/95	24	2	Notre Dame	Chandler, Ariz.	FA '17	2/0/0/0
82	Manhertz, Chris	TE	6-6	255	04/10/92	27	4	Canisius	New York, N.Y.	WV '16 (NO)	9/5/0/1
22 93	McCaffrey, Christian McCoy, Gerald	RB DT	5-11 6-4	205 300	06/07/96 02/25/88	23 31	3 10	Stanford Oklahoma	Highlands Ranch, Colo. Oklahoma City, Okla.	D1 '17 FA '19	10/10/0/0 10/10/0/0
50	Miller, Christian	LB/DE	6-3	245	06/16/96	23	R	Alabama	Columbia, S.C.	D4 '19	5/0/0/5
19	Moncrief, Donte	WR	6-2	215	08/06/93	26	6	Mississippi	Raleigh, Miss.	WV '19 (PIT)	2/0/0/0
12	Moore, DJ	WR	6-0	210	04/14/97	22	2	Maryland	Philadelphia, Pa.	D1 '18	10/10/0/0
72 94	Moton, Taylor Obada, Efe	T DE	6-5 6-6	325 265	03/18/94 04/13/92	25 27	3 2	Western Michigan none	Okemos, Mich. London, England	D2b '17 FA '17	10/10/0/0 10/0/0/0
88	Olsen, Greg	TE	6-5	255	03/11/85	34	13	Miami (Fla.)	Wayne, N.J.	TR '11 (CHI)	10/10/0/0
5	Palardy, Michael	P	5-11	200	07/06/92	27	4	Tennessee	Fort Lauderdale, Fla.	FA '16	10/0/0/0
61 95	Paradis, Matt	C DT	6-3 6-3	300 346	10/12/89 08/18/90	30 29	5 8	Boise State	Council, Idaho	UFA '19 (DEN) UFA '18 (ATL)	10/10/0/0 10/7/0/0
25	Poe, Dontari Reid, Eric	S	6-3 6-1	215	12/10/91	27	7	Memphis Louisiana State	Memphis, Tenn. Geismar, La.	FA '18	10/7/0/0
10	Samuel, Curtis	WR	5-11	195	08/11/96	23	3	Ohio State	Brooklyn, N.Y.	D2a '17	10/9/0/0
20	Scarlett, Jordan	RB	5-11	210	07/08/95	24	R	Florida	Fort Lauderdale, Fla.	D5 '19	8/0/2/0
4 57	Slye, Joey Smith, Andre	K LB	5-11 6-0	213 240	04/10/96 04/20/97	23 22	R 2	Virginia Tech North Carolina	Stafford, Va. Jacksonville, Fla.	FA '19 D7a '18	10/0/0/0 10/0/0/0
80	Thomas, lan	TE	6-4	260	06/06/96	23	2	Indiana	Baltimore, Md.	D4a '18	10/1/0/0
54	Thompson, Shaq	LB	6-0	230	04/21/94	25	5	Washington	Sacramento, Calif.	D1 '15	10/10/0/0
70 73	Turner, Trai Van Roten, Greg	G G	6-3 6-3	315 305	06/14/93 02/26/90	26 29	6 5	Louisiana State	New Orleans, La.	D3 '14 FA '17	7/7/0/3 10/10/0/0
18	White, DeAndrew	WR	6-0	195	10/16/91	28	2	Pennsylvania Alabama	Mineola, N.Y. Houston, Texas	FA 17 FA '18	4/0/0/0
60	Williams, Daryl	T	6-6	330	08/31/92	27	5	Oklahoma	Lake Dallas, Texas	D4 '15	10/7/0/0
13	Wright, Jarius	WR	5-10	191	11/25/89	29	8	Arkansas	Warren, Ark.	FA '18	10/4/0/0
11	Zylstra, Brandon	WR	6-2	215	03/25/93	26	2	Concordia	Spicer, Minn.	WV '19 (MIN)	4/0/0/6
	actice Squad (10)	_	_								
37	Blanding, Quin	S	6-2	210	05/01/96	23	1	Virginia	Virginia Beach, Va.	FA '19	0/0/0/0
35 14	Chachere, Andre Dortch, Greg	CB WR	6-0 5-7	200 175	02/10/96 05/29/98	23 21	1 R	San Jose State Wake Forest	Fresno, Calif. Richmond. Va.	FA '19 FA '19 (NYJ)	0/0/0/0 1/0/0/2
68	Gilmore, Greg	DT	6-4	308	11/28/94	24	R	Louisiana State	Hope Mills, N.C.	FA '19	0/0/0/0
84	Hemingway, Temarrick	TE	6-5	245	07/30/93	26	3	South Carolina State	Little River, S.C.	WV '19 (DEN)	0/0/0/0
21 64	Holyfield, Elijah	RB	5-10 6-3	215	11/30/97 09/21/95	21 24	R 1	Georgia Oklahoma State	College Park, Ga.	FA '19 FA '19	0/0/0/0 0/0/0/0
76	Lundblade, Brad McGhin, Garrett	C T	6-6	305 300	10/13/94	25	R	East Carolina	Argyle, Texas Tallahassee, Fla	FA '19	0/0/0/0
62	Monteiro, Aaron	T	6-7	320	03/25/97	22	R	Boston College	Brockton, Mass	FA '19	0/0/0/0
46	Teuhema, Sione	LB	6-4	250	09/28/95	24	R	Southeastern Louisiana	Keller, Texas	FA '19	0/0/0/0
Res	serve / Injured (9)										
85	Baugh, Marcus	TE	6-4	245	12/09/94	24	1	Ohio State	Riverside, Calif.	FA '19	0/0/0/0
9	Gano, Graham	K	6-2	202	04/09/87	32	10	Florida State	Cantonment, Fla.	FA '12	0/0/0/0
66 75	Gordon, Dillon Greene, Brandon	T T	6-4 6-5	320 295	09/02/93 03/01/94	26 25	3 1	Louisiana State Alabama	River Ridge, La. Ellenwood, Ga.	WV '19 (KC) FA '19	0/0/0/0 0/0/0/3
15	Hogan, Chris	WR	6-1	210	10/24/87	32	7	Monmouth	Wyckoff, N.J.	UFA '19 (NE)	4/0/0/0
30	Jamerson, Natrell	DB	5-11	200	12/15/95	23	2	Wisconsin	Citra, Fla.	WV '19 (GB)	4/0/0/2
1 77	Newton, Cam O'Brien, Kitt	QB G	6-5 6-5	245 325	05/11/89 04/29/90	30 29	9 1	Auburn Ball State	College Park, Ga. Walton, Ind.	D1 '11 FA '19	2/2/0/5 0/0/0/0
99	Short, Kawann	G DT	6-3	315	04/29/90	30	7	Purdue	East Chicago, Ind.	D2 '13	2/2/0/2
		-				- •				==	_, _, _, _,
	actice Squad / Injured (1) Jackson, Bijhon	DE	6-1	340	11/06/95	24	1	Arkansas	El Dorado, Ark.	FA '19	0/0/0/0
/ 1	Jaonson, Dijilon	DL	0-1	J+U	11/00/33	۷4	1	Antansas	LI DOIGGO, AIN.	IN IJ	0/0/0/0

CAROLINA PANTHERS BY EXPERIENCE

7				ANULII	1/1 /	7/1/	TILKS DI LAI	LNILNOL		
No Name 13th Year (1)	Pos	Ht	Wt	DOB	Age	Exp	College	Hometown	How Acq	UN.
88 Olsen, Greg	TE	6-5	255	03/11/85	34	13	Miami (Fla.)	Wayne, N.J.	TR '11 (CHI)	10/10/0/0
12th Year (1) 44 Jansen, J.J.	LS	6-2	235	01/20/86	33	12	Notre Dame	Phoenix, Ariz.	TR '09 (GB)	10/0/0/0
11th Year (0)										
10th Year (1) 93 McCoy, Gerald	DT	6-4	300	02/25/88	31	10	Oklahoma	Oklahoma City, Okla.	FA '19	10/10/0/0
9th Year (2) 97 Addison, Mario 42 Jones, Colin	LB/DE S	6-3 6-0	260 205	09/06/87 10/27/87	32 32	9	Troy Texas Christian	Tarrant, Ala. Bridgeport, Texas	FA '12 TR '12 (SF)	9/9/0/1 10/0/0/0
8th Year (5) 55 Irvin, Bruce 59 Kuechly, Luke 77 Love, Kyle 95 Poe, Dontari 13 Wright, Jarius	LB/DE LB DT DT WR	6-3 6-3 6-1 6-3 5-10	258 238 310 346 191	11/01/87 04/20/91 11/18/86 08/18/90 11/25/89	32 28 32 29 29	8 8 8 8	West Virginia Boston College Mississippi State Memphis Arkansas	Stockbridge, Ga. Cincinnati, Ohio College Park, Ga. Memphis, Tenn. Warren, Ark.	UFA '19 (ATL) D1 '12 FA '16 UFA '18 (ATL) FA '18	7/6/0/3 10/10/0/0 9/0/0/1 10/7/0/0 10/4/0/0
7th Year (2) 96 Horton, Wes 25 Reid, Eric	DE S	6-5 6-1	265 215	12/17/89 12/10/91	29 27	7 7	Southern California Louisiana State	Sherman Oaks, Calif. Geismar, La.	FA '19 FA '18	2/0/0/0 10/10/0/0
6th Year (4) 33 Boston, Tre 47 Cockrell, Ross 19 Moncrief, Donte 70 Turner, Trai	S CB WR G	6-1 6-0 6-2 6-3	205 190 215 315	6/25/92 08/06/91 08/06/93 06/14/93	27 28 26 26	6 6 6	North Carolina Duke Mississippi Louisiana State	North Fort Myers, Fla. Charlotte, N.C. Raleigh, Miss. New Orleans, La.	UFA '19 (ARI) UFA '18 (NYG) WV '19 (PIT) D3 '14	10/10/0/0 9/6/0/1 2/0/0/0 7/7/0/3
5th Year (5) 29 Davis, Mike 61 Paradis, Matt 54 Thompson, Shaq 73 Van Roten, Greg 60 Williams, Daryl	RB C LB G T	5-9 6-3 6-0 6-3 6-6	220 300 230 305 330	02/19/93 10/12/89 04/21/94 02/26/90 08/31/92	26 30 25 29 27	5 5 5 5	South Carolina Boise State Washington Pennsylvania Oklahoma	Stone Mountain, Ga. Council, Idaho Sacramento, Calif. Mineola, N.Y. Lake Dallas, Texas	WV '19 (CHI) UFA '19 (DEN) D1 '15 FA '17 D4 '15	0/0/0/1 10/10/0/0 10/10/0/0 10/10/0/0 10/7/0/0
4th Year (6) 24 Bradberry, James 92 Butler, Vernon 23 Elliott, Javien 69 Larsen, Tyler 82 Manhertz, Chris 5 Palardy, Michael	CB DT CB C TE P	6-1 6-4 5-11 6-4 6-6 5-11	212 330 185 325 255 200	08/04/93 06/14/94 07/18/93 07/08/91 04/10/92 07/06/92	26 25 26 28 27 27	4 4 4 4 4	Samford Louisiana Tech Florida State Utah State Canisius Tennessee	Pleasant Grove, Ala. Summit, Miss. Panama City, Fla. Sandy, Utah New York, N.Y. Fort Lauderdale, Fla.	D2 '16 D1 '16 FA '19 FA '16 WV '16 (NO) FA '16	9/9/0/1 8/5/0/2 10/1/0/0 10/0/0/0 9/5/0/1 10/0/0/0
3rd Year (5) 40 Armah, Alex 29 Elder, Corn 22 McCaffrey, Christi 72 Moton, Taylor 10 Samuel, Curtis	FB CB an RB T WR	6-2 5-10 5-11 6-5 5-11	255 185 205 325 195	05/17/94 10/09/94 06/07/96 03/18/94 08/11/96	25 25 23 25 23	3 3 3 3	West Georgia Miami Stanford Western Michigan Ohio State	Lawrenceville, Ga. Nashville, Tenn. Highlands Ranch, Colo. Okemos, Mich. Brooklyn, N.Y.	D6 '17 D5 '17 D1 '17 D2b '17 D2a '17	10/1/0/0 1/0/0/0 10/10/0/0 10/10/0/0 10/9/0/0
2nd Year (11) 56 Carter Jr, Jermain 28 Gaulden, Rashaar 98 Haynes, Marquis 26 Jackson, Donte 32 Luke, Cole 12 Moore, DJ 94 Obada, Efe 57 Smith, Andre 80 Thomas, Ian 18 White, DeAndrew 11 Zylstra, Brandon		6-1 6-2 5-10 5-11 6-0 6-6 6-0 6-4 6-0 6-2	225 200 235 180 200 210 265 240 260 195 215	01/14/95 01/23/95 12/16/93 11/08/95 06/30/95 04/14/97 04/13/92 04/20/97 06/06/96 10/16/91 03/25/93	24 24 25 24 24 22 27 22 23 28 26	2 2 2 2 2 2 2 2 2 2 2 2 2 2 2 2 2 2 2	Maryland Tennessee Mississippi Louisiana State Notre Dame Maryland none North Carolina Indiana Alabama Concordia	Rockville, Md. Spring Hill, Tenn. Jacksonville, Fla. Metarie, La. Chandler, Ariz. Philadelphia, Pa. London, England Jacksonville, Fla. Baltimore, Md. Houston, Texas Spicer, Minn.	D5 '18 D3 '18 D4b '18 D2 '18 FA '17 D1 '18 FA '17 D7a '18 D4a '18 FA '18 WV '19 (MIN)	10/4/0/0 8/0/0/2 10/0/0/0 7/6/0/3 2/0/0/0 10/10/0/0 10/0/0/0 10/0/0/0 4/0/0/0 4/0/0/6
Rookie/1st Year (10) 7 Allen, Kyle 39 Bonnafon, Reggie 53 Burns, Brian 65 Daley, Dennis 3 Grier, Will 43 Kunaszyk, Jordan 74 Little, Greg 50 Miller, Christian 20 Scarlett, Jordan 4 Slye, Joey	QB RB LB/DE T QB LB T LB/DE RB K	6-6 6-1 6-3 6-5	210 215 250 325 220 235 310 245 210 213	03/08/96 01/04/96 04/23/98 08/07/96 04/03/95 10/15/96 11/04/97 06/16/96 07/08/95 04/10/96	23 23 21 23 24 23 22 23 24 23	1 R R R R R R R	Houston Louisville Florida State South Carolina West Virginia California Mississippi Alabama Florida Virginia Tech	Scottsdale, Ariz. Louisville, Ky. Fort Lauderdale, Fla. Columbia, S.C. Charlotte, N.C. Sacramento, Calif. Allen, Texas Columbia, S.C. Fort Lauderdale, Fla. Stafford, Va.	FA '18 FA '18 D1 '19 D6 '19 D3 '19 FA '19 D2 '19 D4 '19 D5 '19 FA '19	7/7/2/0 9/0/0/0 9/5/0/0 8/4/0/1 0/0/7/2 5/0/0/4 2/1/0/7 6/0/0/3 7/0/2/0 9/0/0/0

CAROLINA PANTHERS BY POSITION

										[
No Name	Pos	Ht	Wt	DOB	Age	Ехр	College	Hometown	How Acq	Ų
QUARTERBACKS (2)					_	-	_		-	
7 Allen, Kyle	QB	6-3	210	03/08/96	23	1	Houston	Scottsdale, Ariz.	FA '18	8/8/2/0
3 Grier, Will	QB	6-1	220	04/03/95	24	R	West Virginia	Charlotte, N.C.	D3 '19	0/0/8/2
RUNNING BACKS (5)										
40 Armah, Alex	FB	6-2	255	05/17/94	25	3	West Georgia	Lawrenceville, Ga.	D6 '17	10/1/0/0
39 Bonnafon, Reggie	RB	6-0	215	01/04/96	23	1	Louisville	Louisville, Ky.	FA '18	10/0/0/0
27 Davis, Mike	RB	5-9	220	02/19/93	26	5	South Carolina	Stone Mountain, Ga.	WV '19 (CHI)	0/0/0/1
22 McCaffrey, Christian	RB	5-11	205	06/07/96	23	3	Stanford	Highlands Ranch, Colo.	D1 '17	10/10/0/0
20 Scarlett, Jordan	RB	5-11	210	07/08/95	24	R	Florida	Fort Lauderdale, Fla.	D5 '19	8/0/2/0
WIDE RECEIVERS (6)										
19 Moncrief, Donte	WR	6-2	215	08/06/93	26	6	Mississippi	Raleigh, Miss.	WV '19 (PIT)	2/0/0/0
12 Moore, DJ	WR	6-0	210	04/14/97	22	2	Maryland	Philadelphia, Pa.	D1 '18	10/10/0/0
10 Samuel, Curtis	WR	5-11	195	08/11/96	23	3	Ohio State	Brooklyn, N.Y.	D2a '17	10/9/0/0
13 Wright, Jarius	WR	5-10	191	11/25/89	29	8	Arkansas	Warren, Ark.	FA '18	10/4/0/0
18 White, DeAndrew	WR	6-0	195	10/16/91	28	2	Alabama	Houston, Texas	FA '18	4/0/0/0
11 Zylstra, Brandon	WR	6-2	215	03/25/93	26	2	Concordia	Spicer, Minn.	WV '19 (MIN)	4/0/0/6
TIGHT ENDS (3)			0.5.5	0.4.(1.0.(0.0	0.7		0		WW 110 (NO)	0./5./0./1
82 Manhertz, Chris	TE	6-6	255	04/10/92	27	4	Canisius	New York, N.Y.	WV '16 (NO)	9/5/0/1
88 Olsen, Greg	TE	6-5	255	03/11/85	34	13	Miami (Fla.)	Wayne, N.J.	TR '11 (CHI)	10/10/0/0
80 Thomas, Ian	TE	6-4	260	06/06/96	23	2	Indiana	Baltimore, Md.	D4a '18	10/1/0/0
OFFENSIVE LINEMEN (8)						_				
65 Daley, Dennis	G	6-6	325	08/07/96	23	R	South Carolina	Columbia, S.C.	D6 '19	8/4/0/2
69 Larsen, Tyler	C	6-4	325	07/08/91	28	4	Utah State	Sandy, Utah	FA '16	10/0/0/0
74 Little, Greg	T	6-5	310	11/04/97	22	R	Mississippi	Allen, Texas	D2 '19	3/2/0/7
72 Moton, Taylor	T	6-5	325	03/18/94	22	3	Western Michigan	Okemos, Mich.	D2b '17	10/10/0/0
61 Paradis, Matt	С	6-3	300	10/12/89	30	5	Boise State	Council, Idaho	UFA '19 (DEN)	10/10/0/0
70 Turner, Trai	G	6-3	315	06/14/93	26	6	Louisiana State	New Orleans, La.	D3 '14	7/7/0/3
73 Van Roten, Greg	G	6-3	305	02/26/90	29	5	Pennsylvania	Mineola, N.Y.	FA'17	10/10/0/0
60 Williams, Daryl	T	6-6	330	08/31/92	27	5	Oklahoma	Lake Dallas, Texas	D4 '15	10/7/0/0
SPECIALISTS (3)	1.0		005	01/00/00	22	10	Notes Done	Discouries Asia	TD 100 (OD)	10/0/0/0
44 Jansen, J.J.	LS	6-2	235	01/20/86	33	12	Notre Dame	Phoenix, Ariz.	TR '09 (GB)	10/0/0/0
5 Palardy, Michael 4 Slye, Joey	P K	5-11 5-11	200 213	07/06/92 04/10/96	27 23	4 R	Tennessee Virginia Tech	Fort Lauderdale, Fla. Stafford, Va.	FA '16 FA '19	10/0/0/0 10/0/0/0
							· ·	,		
DEFENSIVE LINEMEN (11) 97 Addison, Mario	LB/DE	6-3	260	09/06/87	32	9	Troy	Tarrant, Ala.	FA '12	9/9/0/1
53 Burns, Brian	LB/DE		250	04/23/98	21	R	Florida State	Fort Lauderdale, Fla.	D1 '19	10/5/0/0
92 Butler, Vernon	DT	6-4	330	04/23/98	25	4	Louisiana Tech	Summit, Miss.	D1 '16	8/6/0/2
98 Haynes, Marguis	LB/DE		235	12/16/93	25	2	Mississippi	Jacksonville, Fla.	D4b '18	10/0/0/0
96 Horton, Wes	DE	6-5	265	12/10/33	29	7	Southern California	Sherman Oaks, Calif.	FA '19	2/0/0/0
55 Irvin, Bruce	LB/DE		258	11/01/87	31	8	West Virginia	Stockbridge, Ga.	UFA '19 (ATL)	7/6/0/3
77 Love, Kyle	DT	6-1	310	11/18/86	32	8	Mississippi State	College Park, Ga.	FA '16	9/0/0/1
93 McCoy, Gerald	DT	6-4	300	02/25/88	31	10	Oklahoma	Oklahoma City, Okla.	FA '19	10/10/0/0
50 Miller, Christian	LB/DE		245	06/16/96	23	R	Alabama	Columbia, S.C.	D4 '19	5/0/0/5
94 Obada, Efe	DE	6-6	265	04/13/92	27	2	none	London, England	FA '17	10/0/0/0
95 Poe, Dontari	DT	6-3	346	08/18/90	29	8	Memphis	Memphis, Tenn.	UFA '18 (ATL)	10/7/0/0
LINEBACKERS (5)										
56 Carter Jr, Jermaine	LB	6-1	225	01/14/95	24	2	Maryland	Rockville, Md.	D5 '18	10/4/0/0
59 Kuechly, Luke	LB	6-3	238	04/20/91	28	8	Boston College	Cincinnati, Ohio	D1 '12	10/10/0/0
43 Kunaszyk, Jordan	LB	6-3	235	10/15/96	23	R	California	Sacramento, Calif.	FA '19	5/0/0/5
57 Smith, Andre	LB	6-0	240	04/20/97	22	2	North Carolina	Jacksonville, Fla.	D7a '18	10/0/0/0
54 Thompson, Shaq	LB	6-0	230	04/21/94	25	5	Washington	Sacramento, Calif.	D1 '15	10/10/0/0
DEFENSIVE BACKS (10)										
33 Boston, Tre	S	6-1	205	6/25/92	27	6	North Carolina	North Fort Myers, Fla.	UFA '19 (ARI)	10/10/0/0
24 Bradberry, James	CB	6-1	212	08/04/93	26	4	Samford	Pleasant Grove, Ala.	D2 '16	9/9/0/1
47 Cockrell, Ross	CB	6-0	190	08/06/91	28	6	Duke	Charlotte, N.C.	UFA '18 (NYG)	9/6/0/1
29 Elder, Corn	CB	5-10	185	10/09/94	25	3	Miami	Nashville, Tenn.	D5 '17	1/0/0/0
23 Elliott, Javien	CB	5-11	185	07/18/93	26	4	Florida State	Panama City, Fla.	FA '19	10/1/0/0
28 Gaulden, Rashaan	S	6-1	200	01/23/95	24	2	Tennessee	Spring Hill, Tenn.	D3 '18	8/0/0/2
26 Jackson, Donte	CB	5-10	180	11/08/95	24	2	Louisiana State	Metarie, La.	D2 '18	7/6/0/3
42 Jones, Colin	S	6-0	205	10/27/87	32	9	Texas Christian	Bridgeport, Texas	TR '12 (SF)	10/0/0/0
32 Luke, Cole	CB	5-11	200	06/30/95	24	2	Notre Dame	Chandler, Ariz.	FA '17	2/0/0/0
25 Reid, Eric	S	6-1	215	12/10/91	27	7	Louisiana State	Geismar, La.	FA '18	10/10/0/0

2019 REGULAR SEASON STATISTICS

Won 5, Lost 5									Duching			No	Vdo	A.,,	Long	TD
WOII 5, LOSE 5									Rushing			No . 199	Yds 1059		Long 84t	TD 11
									C.McCaffrey					5.3		
9/8/2019	L	27 - 3		L	₋os Ang	jeles Ra	ms		R.Bonnafon			11	95	8.6		
9/12/2019	L	14 - 2	20			Bay Buc		ers	C.Samuel			6	46	7.7		1
9/22/2019	W	38 - 2		á	at Arizoi	na Card	inals		D.Moore			2	25	12.5		0
9/29/2019	W	16 - 1	10	á	at Hous	ton Texa	ns		K.Allen			14	21	1.5		0
10/6/2019	W	34 - 2	27		Jackson	ville Jag	guars		J.Scarlett			4	9	2.3		0
10/13/2019	W	37 - 2	26	á	at Tamp	a Bay B	uccar	neers	A.Armah			4	9	2.3		
10/27/2019	L	13 - 5	51	á	at San F	rancisc	o 49e	rs	C.Jones			1	5	5.0		0
11/3/2019	W	30 - 2	20	-	Tenness	see Titar	าร		C.Newton			5	-2	-0.4	. 3	0
11/10/2019	L	16 - 2		á	at Greei	n Bay Pa	ackers	3	J.Wright			1	-7	-7.0	-7	0
11/17/2019	Ē	3 - 29				Falcons		-	Team			247	1260	5.1	84t	14
11/11/2010	_	0 20		•		rolina	Onn	onont	Opponents			264	1284	4.9	48t	18
Total Firet Day					Ca		Oppo	onent	• •					_	_	
Total First Dov	vns					197		219	Receiving			No.	Yds		Long	TD
Rushing						48		73	D.Moore			62	779	12.6	52t	
Passing						135		127	C.McCaffrey			59	517	8.8	25t	3
Penalty						14		19	G.Olsen			40	486	12.2	41	2
3rd Down: Mad	le/Att				3	9/127	53	3/128	C.Samuel			38	467	12.3	44	4
3rd Down Pct.					3	0.7%	4	1.4%	J.Wright			16	190	11.9	33	0
4th Down: Mad	e/Att					7/15		4/5	R.Bonnafon			4	18	4.5	7	0
4th Down Pct.					4	6.7%	8	0.0%	C.Hogan			3	24	8.0		
Possession Av	va.				:	28:48	:	31:12	A.Armah			2	6	3.0		
Total Net Yard						3466		3620	D.White			1	8	8.0		0
Avg. Per Game						346.6		362.0				0	0			0
Total Plays	•				•	655	`	664	B.Zylstra					0.0		
•						5.3		5.5	I.Thomas			0	0	0.0		0
Avg. Per Play	la !								Team			225	2495	11.1		
Net Yards Rus	_					1260		1284	Opponents			230	2554	11.1	48	11
Avg. Per Game	;					126.0		128.4	Interceptions			No.	Yds	Ave	Long	TD
Total Rushes						247		264	D.Jackson			3	25	8.3		
Net Yards Pas	•					2206		2336					0			
Avg. Per Game	;					220.6		233.6	J.Bradberry			3		0.0		0
Sacked/Yards L	_ost				3	4/289	39	9/218	R.Cockrell			2	70	35.0		0
Gross Yards						2495		2554	L.Kuechly			2	26	13.0		0
Attempts/Comp	letions				37	4/225	36	1/230	T.Boston			1	20	20.0		0
Completion Pct	t.				6	0.2%	6	3.7%	J.Elliott			1	0	0.0		0
Had Intercepted						10		12	Team			12	141	11.8	37	0
Punts/Average					46	/46.0	43	/44.1	Opponents			10	119	11.9	46	0
Net Punting A						39.8		41.3	D	NI.	Vala	A	Nat	TD		
Penalties/Yard	-				5	9/527	7	7/610	Punting	No		Avg	Net		n Lg	
Fumbles/Ball I						15/9	•	13/7	M.Palardy		2114	46.0	39.8		7 58	
	LUSI								Team		2114	46.0	39.8		7 58	
Touchdowns						25		30	Opponents	43	1896	44.1	41.3	1 1	7 71	1
Rushing						14		18	Punt Returns			et FC	Yds	Ave	Long	TD
Passing						10		11						_	Long	
Returns						1		1	R.McCloud				82	8.2		0
Score By Perio	ods		Q1	Q2	Q3	Q4	OT	Pts	G.Dortch			2 0	11	5.5		0
Team			40	64	61	63	0	228	D.Moore			1 4	6	6.0		0
Opponents			48	73	81	55	0	257	B.Zylstra			1 1	-	0.0		-
Scoring	TD	Ru	Pa	Rt	PAT	FG	2Pt	Pts	Team			14 12	99	7.1		0
C.McCaffrey	14	11	га 3	0	0/0	0/0	2 P t	86	Opponents			26 11	245	9.4	78t	1
•	0	0	0	0	21/23	17/23	0	72	Kickoff Datur-			No.	Yds	A.,-	Lone	TD
J.Slye									Kickoff Returns					_	Long	
C.Samuel	5	1	4	0	0/0	0/0	0	30	D.White			8	174	21.8		
G.Olsen	2	0	2	0	0/0	0/0	0	12	R.McCloud			8	174	21.8		
B.Burns	1	0	0	1	0/0	0/0	0	6	R.Bonnafon			5	95	19.0		
A.Armah	1	1	0	0	0/0	0/0	0	6	G.Dortch			2	52	26.0		
R.Bonnafon	1	1	0	0	0/0	0/0	0	6	B.Zylstra			1	26	26.0	26	0
D.Moore	1	0	1	0	0/0	0/0	0	6	C.Hogan			1	21	21.0	21	0
B.Irvin	0	0	0	0	0/0	0/0	0	2	Team			25	542	21.7		0
L.Kuechly	0	Ö	0	Ō	0/0	0/0	0	2	Opponents			4	88	22.0		
Team	25	14	10	1	21/23	17/23	1	228								
Opponents	30	18	11	i		16/23	2	257	Field Goals		1-19	20-29	30-		-49	50+
2-Pt. Conversion						. 5, 20	-	_0,	J.Slye		0/0	2/ 2	5		5/ 8	5/8
						/ D. # -	4.0		Team		0/ 0	2/ 2	5	5	5/ 8	5/8
Sacks: M.Addis									Opponents		0/ 0	4/ 4	6	7	4/ 8	2/4
G.McCoy 4.0, E								ег	Eumbles Lost: 1/	۸۱۱۵۰	n 5 C !	Nowton 2	D Mac	Youd 1 F) Maa	. 1
2.0, M.Haynes				, J.Ca	arter 0.5	, J.Ellio	t 0.5		Fumbles Lost: K.	Alle	ıı ə, C.I	vewton 2,	K.IVICC	Joud 1, L	.ivioore	= 1
Team: 39.0, Oլ	ppone	nts: 34	.0						Total: 9			·				

Opponent Fumble Recoveries: E.Reid 2, D.Jackson 1, M.Haynes 1, J.Scarlett 1, B.Burns 1, B.Irvin 1 **Total: 7**

Passing	Att	Cmp	Yds	Cmp%	Yds/Att	TD	TD%	Int	Int%	Long	Sack	Lost	Rating
K.Allen	284	175	1923	61.6%	6.8	10	3.5%	9	3.2%	52t	28/	246	80.2
C.Newton	89	50	572	56.2%	6.4	0	0.0%	1	1.1%	44	6/	43	71.0
C.McCaffrey	1	0	0	0.0%	0.0	0	0.0%	0	0.0%	0	0/	0	39.6
Team	374	225	2495	60.2%	6.7	10	2.7%	10	2.7%	52t	34/	289	77.8





2019 DEFENSIVE STATISTICS (press box stats)

		TACKLES								
PLAYER	TOTAL	SOLO	ASSIST	SACKS	QBP	FF	FR	INT	PD	TD
Luke Kuechly	90	49	41	-	-	-	-	2	7	-
Shaq Thompson	78	53	25	3	3	-	-	-	3	-
Eric Reid	72	53	19	3	4	1	2	-	4	-
Tre Boston	44	35	9	-	-	-	-	1	6	-
James Bradberry	42	35	7	1	1	-	-	3	9	-
Ross Cockrell	36	24	12	-	-	-	-	2	6	-
Javien Elliott	28	17	11	0.5	2	-	-	1	2	1
Gerald McCoy	27	12	15	4	8	-	-	-	2	-
Donte Jackson	26	24	2	-	-	-	1	3	7	-
Dontari Poe	21	14	7	4	6	-	-	-	-	-
Bruce Irvin	19	13	6	3.5	9	-	1	-	1	-
Mario Addison	19	12	7	8	10	2	-	-	-	-
Vernon Butler	16	14	2	4	4	3	-	-	-	-
Brian Burns	16	12	4	4.5	11	1	1	-	-	1
Efe Obada	14	8	6	-	2	-	-	-	1	-
Jermaine Carter	11	7	4	0.5	1	-	-	-	-	-
Marquis Haynes	9	4	5	1	2	-	1	-	-	-
Kyle Love	5	3	2	-	2	-	-	-	1	-
Kawann Short	4	4	0	-	3	-	-	-	-	-
Christian Miller	3	2	1	2	2	-	-	-	-	-
Cole Luke	2	2	0	-	-	-	-	-	-	-
Colin Jones	1	1	0	-	-	-	-	-	-	-
Natrell Jamerson	1	1	0	-	-	-	-	-	-	-
Rashaan Gaulden	1	1	0	-	-	-	-	-	-	-
Bryan Cox	1	1	0	-	-	-	-	-	-	-
Wes Horton	1	0	1	-	-	-	-	-	-	-
TOTALS	587	401	186	39	70	7	6	12	49	1

2019 SPECIAL TEAMS STATISTICS (coaches' stats)

PLAYER	TACKLES	FF	FR	BL
Colin Jones	7	-	-	-
Jordan Kunaszyk	4	-	-	-
DeAndrew White	4	-	-	-
Reggie Bonnafon	3	-	-	-
Rashaan Gaulden	3	-	-	-
Jermaine Carter	2	-	-	1
Chris Hogan	2	-	-	-
Natrell Jamerson	2	-	-	-
J.J. Jansen	2	-	-	-
Andre Smith	2	-	-	-
Alex Armah	1	-	-	-
Bryan Cox Jr.	1	-	-	-
Javien Elliott	1	-	-	-
Marquis Haynes	1	-	-	-
Michael Palardy	1	-	-	-
Jordan Scarlett	1	-	1	-
Joey Slye	1	-	-	-
Donte Jackson	-	-	1	-
Ray-Ray McCloud	-	-	1	-
Brandon Zylstra	-	-	1	-
TOTALS	38	-	4	1



GAME-BY-GAME STATISTICS

CAROLINA PANTHERS - 2019 TEAM STATISTICS

	FII	RSTI	WOC	NS	TH	IRD D	OWN			TOTAL	NET C	FFENS	E				INT	BY P	ANTHE	ERS	PUNTS		PUNT	RETU	JRNS		K	O RET	TURN	S	PEN.	FUM				SCOF	RING		
	Т	R	Pa	Pe	MADE	ATT	%	YDS	PLAYS	RUSH	ATT	PASS	ATT	COM	INT	SK (YDS)	NO	YDS	LG	TD	NO-AVG.	NO	YDS	FC	LG	TD	NO	YDS	LG	TD	NO (YDS)	NO (LT)	TDS	RU	PA	RT	K-PAT	2-pt.	FG
09-08 LOS ANGELES RAMS	21	8	13	0	5	11	45.5	343	64	127	23	216	38	25	1	3 (23)	1	0	0	0	4-48.3	2	24	0	13	0	2	51	26	0	6 (46)	2 (2)	3	3	0	0	3-3	0	2
09-12 TAMPA BAY	20	2	16	2	3	14	21.4	343	72	39	19	304	50	24	0	3 (20)	0	0	0	0	5-50.6	4	39	0	39	0	1	21	21	0	5 (50)	3 (1)	0	0	0	0	0-0	0	4
09-22 at Arizona	21	4	14	3	4	10	40.0	413	59	173	31	240	26	19	0	2 (21)	2	25	25	0	3-48.3	1	0	2	0	0	2	36	20	0	3 (35)	2 (1)	5	1	4	0	5-5	0	1
09-29 at Houston	19	3	15	1	7	14	50.0	297	65	94	28	203	34	24	0	3 (29)	1	37	37	0	4-39.5	1	0	1	0	0	2	48	31	0	6 (35)	3 (3)	1	1	0	0	1-1	0	3
10-06 JACKSONVILLE	22	9	10	3	4	12	33.3	445	61	285	27	160	31	17	0	3 (21)	0	0	0	0	5-47.6	1	3	2	3	0	2	39	21	0	8 (70)	1 (0)	5	3	1	1	4-5	0	0
10-13 at Tampa Bay (London)	17	3	12	2	3	15	20.0	268	63	59	29	209	32	20	0	2 (18)	5	58	33	0	7-50.0	1	10	3	10	0	0		-	0	3 (30)	1 (1)	4	2	2	0	4-4	0	3
10-27 at San Francisco	12	4	8	0	2	13	15.4	230	63	130	19	100	37	19	3	7 (58)	1	1	1	0	7-44.7	1	0	0	0	0	7	147	35	0	9 (70)	1 (0)	1	1	0	0	0-0	1	1
11-03 TENNESSEE	22	7	13	2	5	14	35.7	370	68	156	33	214	32	17	1	3 (18)	2	20	20	0	4-38.8	2	11	0	11	0	2	52	32	0	6 (77)	0 (0)	4	2	2	0	3-4	0	1
11-10 at Green Bay	26	6	19	1	4	10	40.0	401	69	120	23	281	43	28	1	2 (8)	0	0	0	0	3-40.7	0	0	3	0	0	4	80	36	0	5 (46)	2 (1)	2	1	1	0	1-1	0	1
11-17 ATLANTA	17	2	15	0	2	14	14.3	347	70	77	15	270	50	31	4	5 (55)	0	0	0	0	4-46.8	1	6	1	6	0	3	68	25	0	8 (68)	0 (0)	0	0	0	0	0-0	0	1
11-24 at New Orleans																																							
12-01 WASHINGTON																																				T .			
12-08 at Atlanta																																				T .			
12-15 SEATTLE																																							
12-21 at Indianapolis																																				T .			
12-29 NEW ORLEANS																																							
REGULAR SEASON TOTALS	197	48	135	14	39	127	30.7	3457	654	1260	247	2197	373	224	10	34 (289)	12	141	37	0	46-46.0	14	93	12	39	0	25	542	36	0	59 (527)	15 (9)	25	14	10	1	20-22	1	17

CAROLINA PANTHERS - 2019 OPPONENT STATISTICS

	FII	RST	oowi	NS	TH	IIRD D	OWN			TOTA	AL OFF	ENSE					INT	BY O	PPON	ENT	PUNTS		PUNT	RETU	RNS		KC	RET	TURN:	S	PEN.	FUM				SCO	RING		
	Т	R	Pa	Pe	MADE	ATT	%	YDS	PLAYS	RUSH	ATT	PASS	ATT	COM	INT	SK (YDS)	NO	YDS	LG	TD	NO-AVG.	NO	YDS	FC	LG	TD	NO	YDS	LG	TD	NO(YDS)	NO(LT)	TDS	RU	PA	RT	K-PAT	2-pt.	FG
09-08 LOS ANGELES RAMS	22	9	12	1	9	17	52.9	349	72	166	32	183	39	23	1	1 (3)	1	26	26	0	4-34.5	2	19	1	16	0	0	0	0	0	5 (43)	1 (0)	3	2	1	0	3-3	0	3
09-12 TAMPA BAY	16	6	9	1	2	12	16.7	289	59	100	31	189	25	16	0	3 (19)	0	0	0	0	6-49.2	3	21	1	11	0	0	0	0	0	12 (66)	1 (0)	2	1	1	0	2-2	0	2
09-22 at Arizona	21	10	9	2	9	17	52.9	248	73	121	22	127	43	30	2	8 (46)	0	0	0	0	5-42.2	2	20	0	20	0	1	19	19	0	7 (52)	0 (0)	2	0	2	0	2-2	0	2
09-29 at Houston	18	8	7	3	4	11	36.4	264	62	136	22	128	34	21	1	6 (32)	0	0	0	0	5-51.4	1	18	2	18	0	0	0	0	0	7 (81)	1 (1)	1	1	0	0	1-1	0	1
10-06 JACKSONVILLE	28	8	18	2	6	13	46.2	507	77	149	31	358	44	26	0	2 (16)	0	0	0	0	4-48.3	3	17	1	15	0	0	0	0	0	9 (84)	3 (3)	3	1	2	0	3-3	0	2
10-13 at Tampa Bay (London)	23	3	19	1	5	15	33.3	407	75	42	14	365	54	30	5	7 (35)	0	0	0	0	6-44.5	6	12	1	7	0	0	0	0	0	9 (70)	4 (2)	3	2	1	0	3-3	0	1
10-27 at San Francisco	24	10	12	2	5	10	50.0	388	63	232	38	156	22	18	1	3 (19)	3	70	46	0	3-40.3	6	49	0	14	0	0	0	0	0	4 (31)	0 (0)	7	5	2	0	6-6	0	1
11-03 TENNESSEE	24	5	17	2	3	10	30.0	431	64	121	21	310	39	27	2	4 (21)	1	-2	-2	0	3-46.3	1	11	3	11	0	3	69	32	0	11 (99)	1 (1)	3	2	1	0	2-2	0	0
11-10 at Green Bay	23	10	9	4	4	9	44.4	388	58	163	27	225	29	17	0	3 (26)	1	0	0	0	4-35.3	0	0	1	0	0	0	0	0	0	10 (64)	0 (0)	3	3	0	0	3-3	0	1
11-17 ATLANTA	20	4	15	1	6	14	42.9	349	61	54	26	295	32	22	0	3 (19)	4	23	16	0	3-42.3	2	78	1	78	1	0	0	0	0	3 (20)	2 (0)	3	1	1	1	2-2	0	3
11-24 at New Orleans																																		Ī					
12-01 WASHINGTON																																							
12-08 at Atlanta																																		Ī					
12-15 SEATTLE																																		Ī					
12-21 at Indianapolis																																		Ī					
12-29 NEW ORLEANS																																							
REGULAR SEASON TOTALS	219	73	127	19	53	128	41.4	3620	664	1284	264	2336	361	230	12	39 (218)	10	117	46	0	42-45.1	26	245	11	78	1	4	88	32	0	77 (610)	13 (7)	30	18	11	1	22-22	0	16

CAROLINA PANTHERS - 2019 SCORING SUMMARY

OPPONENT **PANTHERS** 1ST 2ND 3RD TOTAL PANTHERS MADE FIELD GOALS 1ST 2ND 3RD 4TH TOTAL OPPONENT MADE FIELD GOALS 09-08 LOS ANGELES RAMS Slye (46, 52) Zuerlein (49, 56, 27) 09-12 TAMPA BAY Gay (40, 32) Slye (32, 37, 54, 51) 09-22 at Arizona Slye (36) Gonzalez (34, 47) Fairbairn (37) 09-29 at Houston Slye (48, 55, 26) 10-06 JACKSONVILLE Lambo (35) (38) none 10-13 at Tampa Bay (London) Slye (49, 46, 29) Gay (54) 10-27 at San Francisco Slye (41) Gould (20) 11-03 TENNESSEE Slye (35) none 11-10 at Green Bay Slye (50) Crosby (47) 11-17 ATLANTA Slye (31) Koo (38) 11-24 at New Orleans 12-01 WASHINGTON 12-08 at Atlanta 12-15 SEATTLE 12-21 at Indianapolis 12-31 NEW ORLEANS TOTALS 17-23 FGs 16-23 FGs

CAROLINA PANTHERS - 2019 STARTERS

Game-By-Game Offensive Star	er
-----------------------------	----

	W/L	WR	LT	LG	С	RG	RT	TE	WR	QB	WR/TE	RB
09-08 LOS ANGELES RAMS	L	12 Moore	60 Williams	73 Van Roten	61 Paradis	70 Turner	72 Moton	88 Olsen	10 Samuel	1 Newton	82 Manhertz	22 McCaffrey
09-12 TAMPA BAY	L	12 Moore	60 Williams	73 Van Roten	61 Paradis	70 Turner	72 Moton	88 Olsen	10 Samuel	1 Newton	82 Manhertz	22 McCaffrey
09-22 at Arizona	W	12 Moore	60 Williams	73 Van Roten	61 Paradis	70 Turner	72 Moton	88 Olsen	10 Samuel	7 Allen	13 Wright	22 McCaffrey
09-29 at Houston	W	12 Moore	74 Little	73 Van Roten	61 Paradis	60 Williams	72 Moton	88 Olsen	10 Samuel	7 Allen	82 Manhertz	22 McCaffrey
10-06 JACKSONVILLE	W	12 Moore	65 Daley	73 Van Roten	61 Paradis	60 Williams	72 Moton	88 Olsen	10 Samuel	7 Allen	80 Thomas	22 McCaffrey
10-13 at Tampa Bay (London)	W	12 Moore	65 Daley	73 Van Roten	61 Paradis	60 Williams	72 Moton	88 Olsen	10 Samuel	7 Allen	13 Wright	22 McCaffrey
10-27 at San Francisco	L	12 Moore	72 Moton	73 Van Roten	61 Paradis	70 Turner	60 Williams	88 Olsen	10 Samuel	7 Allen	13 Wright	22 McCaffrey
11-03 TENNESSEE	W	12 Moore	65 Daley	73 Van Roten	61 Paradis	70 Turner	72 Moton	88 Olsen	10 Samuel	7 Allen	82 Manhertz	22 McCaffrey
11-10 at Green Bay	L	12 Moore	65 Daley	73 Van Roten	61 Paradis	70 Turner	72 Moton	88 Olsen	40 Armah (FB)	7 Allen	82 Manhertz	22 McCaffrey
11-17 ATLANTA	L	12 Moore	74 Little	73 Van Roten	61 Paradis	70 Turner	72 Moton	88 Olsen	10 Samuel	7 Allen	13 Wright	22 McCaffrey
11-24 at New Orleans												
12-01 WASHINGTON												
12-08 at Atlanta												
12-15 SEATTLE												
12-21 at Indianapolis												
12-31 NEW ORLEANS		•			•	•			•		•	

Game-By-Game Defensive Starters

	W/L	DL	DL	DL	OLB	ILB	ILB	OLB	СВ	СВ	SS	FS
09-08 LOS ANGELES RAMS	L	93 McCoy	99 Short	56 Carter (5LB)	97 Addison	54 Thompson	59 Kuechly	53 Burns	24 Bradberry	26 Jackson	25 Reid	33 Boston
09-12 TAMPA BAY	L	93 McCoy	99 Short	56 Carter (5LB)	97 Addison	54 Thompson	59 Kuechly	53 Burns	24 Bradberry	26 Jackson	25 Reid	33 Boston
09-22 at Arizona	W	93 McCoy	92 Butler	47 Cockrell (5DB)	97 Addison	54 Thompson	59 Kuechly	53 Burns	24 Bradberry	26 Jackson	25 Reid	33 Boston
09-29 at Houston	W	93 McCoy (DT)	95 Poe	56 Carter (3LB)	97 Addison (DE)	54 Thompson	59 Kuechly	53 Burns (DE)	24 Bradberry	47 Cockrell	25 Reid	33 Boston
10-06 JACKSONVILLE	W	93 McCoy	95 Poe	23 Elliott (5DB)	97 Addison	54 Thompson	59 Kuechly	55 Irvin	24 Bradberry	47 Cockrell	25 Reid	33 Boston
10-13 at Tampa Bay (London)	W	93 McCoy	95 Poe	92 Butler	97 Addison	54 Thompson	59 Kuechly	55 Irvin	24 Bradberry	47 Cockrell	25 Reid	33 Boston
10-27 at San Francisco	L	93 McCoy (DT)	95 Poe	55 Irvin (DE)	97 Addison (DE)	54 Thompson	59 Kuechly	56 Carter	24 Bradberry	47 Cockrell	25 Reid	33 Boston
11-03 TENNESSEE	W	93 McCoy	95 Poe	92 Butler	53 Burns	54 Thompson	59 Kuechly	55 Irvin	24 Bradberry	26 Jackson	25 Reid	33 Boston
11-10 at Green Bay	L	93 McCoy	95 Poe	92 Butler	97 Addison	54 Thompson	59 Kuechly	55 Irvin	47 Cockrell	26 Jackson	25 Reid	33 Boston
11-17 ATLANTA	L	93 McCoy	95 Poe	92 Butler	97 Addison	54 Thompson	59 Kuechly	55 Irvin	24 Bradberry	26 Jackson	25 Reid	33 Boston
11-24 at New Orleans												
12-01 WASHINGTON												
12-08 at Atlanta												
12-15 SEATTLE												
12-21 at Indianapolis			•	•		•		•	•			
12-31 NEW ORLEANS		·	·	·	·	·	·	·	·	·	·	

INA = Inactive ps = Practice Squad

GP = Games Played psi = Practice Squad Injured
GS = Games Started PUP = physically unable to perform

DNP = Did Not Play EXE = roster exemption

IR = Injured Reserve SUS = suspended

		C PAN.				4,					
	c.	£5 01	7		أنح	ILL . ON	خ. د	600 .	EE A		
	LOSANIO	LE RANT TAMPA OLB DNP	Ailona	Houston	JACKEONVI	LL Tampa Bay	San Franci	I TEMES	att Green Bay	ATLANTA	GP/GS/E
Addison, Mario	OLB	OLB	OLB	DE	OLB	OLB	DE	INA	OLB	OLB	9/9/
Allen, Kyle	DNP	DNP	QB	QB	QB	QB	QB	QB	QB	QB	8/8/
Amichia, Kofi	IR	IR	IR								0/0/
Armah, Alex	Р	Р	Р	Р	Р	Р	Р	Р	Р	Р	9/0/
Baugh, Marcus	IR	IR	IR	IR	IR	IR	IR	IR	IR	IR	0/0/
Bonnafon, Reggie	Р	Р	Р	Р	Р	Р	Р	Р	Р	Р	10/0
Boston, Tre	FS	FS	FS	FS	FS	FS	FS	FS	FS	FS	10/10
Blanding, Quin	ps	ps	ps	ps	ps	ps	ps	ps	ps	ps	0/0/
Bradberry, James	СВ	CB	CB	CB	СВ	CB	CB	СВ	INA	CB	9/9/
Burns, Brian	OLB	OLB	OLB	DE	Р	Р	Р	OLB	Р	Р	10/5
Butler, Vernon	INA	INA	DT	Р	Р	DE	Р	DE	DE	DE	8/5/
Carter Jr, Jermaine	LB	LB	Р	LB	Р	Р	LB	Р	Р	Р	10/4
Cockrell, Ross	Р	Р	СВ	СВ	СВ	СВ	СВ	Р	СВ	INA	9/6/
Cook, Rishard	ps	ps	IR								0/0/
Cox Jr., Bryan	ps	ps	ps	ps	INA	INA	INA	Р			1/0/
Daley, Dennis	Р	Р	INA	P	LT	LT	P	LT	LT	INA	8/4/
Davis, Mike										INA	0/0/
Dortch, Greg								Р	INA	ps	1/0/
Elder, Corn										Р	1/0/
Elliott, Javien	Р	Р	Р	Р	СВ	Р	Р	Р	Р	Р	10/1
Gano, Graham	IR	IR	IR	IR	IR	IR	IR	IR	IR	IR	0/0/
Gaulden, Rashaan	Р	INA	INA	Р	Р	Р	Р	Р	Р	Р	8/0/
Gordon, Dillon	IR	IR	IR	IR	IR	IR	IR	IR	IR	IR	0/0/
Greene, Brandon	INA	INA	INA	IR	IR	IR	IR	IR	IR	IR	0/0/
Grier, Will	INA	INA	DNP	DNP	DNP	DNP	DNP	DNP	DNP	DNP	0/0/
Haynes, Marquis	Р	Р	Р	P	Р	Р	P	Р	Р	Р	10/0
Hemingway, Temarrick	ps	ps	ps	ps	ps	ps	ps	ps	ps	ps	0/0/
Hogan, Chris	Р	Р	Р	Р	IR	IR	IR	IR	IR	IR	4/0/
Holyfield, Elijah	ps	ps	ps	ps	ps	ps	ps	ps	ps	ps	0/0/
Horton, Wes									Р	Р	2/0/
Irvin, Bruce	INA	INA	INA	Р	OLB	OLB	DE	OLB	OLB	OLB	7/6/
Jackson, Bijhon	ps	ps	ps	ps	ps	ps	psi	psi	psi	psi	0/0/
Jackson, Donte	CB	CB	CB	INA	INA	INA	P	CB	CB	CB	7/6/
Jamerson, Natrell	P	P	P	P	P	IR .	IR .	IR	IR .	IR .	5/0/
Jansen, JJ	P	P	P	P	P	P	P	P	P	P	10/0
Jones, Colin	Р	Р	Р	Р	Р	Р	Р	Р	Р	Р	10/0
Kaskey, Matt				ps	ps	ps	ps	ps	ps		
Kuechly, Luke	LB	LB	LB	LB	LB	LB	LB	LB	LB	LB	10/10
Kunaszyk, Jordan	INA	Р	Р	INA	Р	Р	Р	INA	INA	INA	5/0/
Larsen, Tyler	P	Р	Р	Р	Р	Р	Р	Р	Р	Р	10/0
Little, Greg	INA	INA	Р	LT	INA	INA	INA	INA	INA	LT	3/2/
Love, Kyle	Р	P	Р	Р	Р	Р	Р	Р	Р	INA	9/0/
Luke, Cole	ps	ps	ps	ps	ps	ps	ps	ps	Р	Р	2/0/
Lundblade, Brad	ps	ps	ps	ps	ps	ps	ps	ps 	ps 	ps	0/0/
Manhertz, Chris	TE	TE	Р	TE	INA	INA	Р	TE	TE	Р	8/5/
McCaffrey, Christian	RB	RB	RB	RB	RB	RB	RB	RB	RB	RB	10/10
McCloud, Ray-Ray	Р	Р	Р	Р	Р	Р	-				6/0/
McCoy, Gerald	DE	DE	DE	DT	DE	DE	DT	DE	DE	DE	10/10
McGhin, Garrett	1									ps	0/0/
Miller, Christian	Р	Р	Р	Р	Р	INA	INA	INA	INA	INA	5/0/
Moncrief, Donte									Р	Р	2/0/
Monteiro, Aaron										ps	0/0/
Moore, DJ	WR	WR	WR	WR	WR	WR	WR	WR	WR	WR	10/10

Carolina Panthers - Participation Chart - PAGE 2

INA = Inactive ps = Practice Squad

GP = Games Played psi = Practice Squad Injured
GS = Games Started PUP = physically unable to perform

DNP = Did Not Play EXE = roster exemption

IR = Injured Reserve SUS = suspended

		~~															Totals
	LOS ANGEL	ES PAR.	7		لعي	ILLE Tampa Br	, <i>k</i>	disco si	£E où	A. E.	, grid	.5 <u>.</u> 6	(0 ²	SEATILE	á	,s NEWORL	EANS
	LOSAM	TAMPA	Arizona	Houston	JACKSU	Tampat	Sanfran	TEMMES	Cleenb	ATLANT	HenOria	WASHII	Atlanta	SEATIL	Indianal	MENO,	GP/GS/DNP/INA
Moton, Taylor	RT	RT	RT	RT	RT	RT	LT	RT	RT	RT							10/10/0/0
Newton, Cam	QB	QB	INA	INA	INA	INA	INA	INA	IR	IR							2/2/0/6
Obada, Efe	Р	Р	Р	Р	Р	Р	Р	Р	Р	Р							10/0/0/0
O'Brien, Kitt	IR	IR	IR	IR	IR	IR	IR	IR	IR	IR							0/0/0/0
Olsen, Greg	TE	TE	TE	TE	TE	TE	TE	TE	TE	TE							10/10/0/0
Palardy, Michael	Р	Р	Р	Р	Р	Р	Р	Р	Р	Р							10/0/0/0
Paradis, Matt	С	С	С	С	С	С	С	С	С	С							10/10/0/0
Parms, Damian	IR	IR	IR	IR	IR	IR	IR	IR	IR	IR							0/0/0/0
Poe, Dontari	Р	Р	Р	DT	DT	DT	DT	DT	DT	DT							10/7/0/0
Reid, Eric	SS	SS	SS	SS	SS	SS	SS	SS	SS	SS							10/10/0/0
Samuel, Curtis	WR	WR	WR	WR	WR	WR	WR	WR	Р	WR							10/9/0/0
Scarlett, Jordan	Р	DNP	DNP	Р	Р	Р	Р	Р	Р	Р							8/0/2/0
Short, Kawann	DL	DL	INA	INA	IR	IR	IR	IR	IR	IR							2/2/0/2
Slye, Joey	Р	Р	Р	Р	Р	Р	Р	Р	Р	Р							10/0/0/0
Smith, Andre	Р	Р	Р	Р	Р	Р	Р	Р	Р								10/0/0/0
Teuhema, Sione	ps	ps	ps	ps	ps	ps	ps	ps	ps	ps							0/0/0/0
Thomas, lan	Р	Р	Р	Р	TE	Р	Р	Р	Р	Р							10/1/0/0
Thompson, Shaq	LB	LB	LB	LB	LB	LB	LB	LB	LB	LB							10/10/0/0
Turner, Trai	RG	RG	RG	INA	INA	INA	RG	RG	RG	RG							7/7/0/3
Vaeao, Destiny	IR	IR															0/0/0/0
Van Roten, Greg	LG	LG	LG	LG	LG	LG	LG	LG	LG	LG							10/10/0/0
White, DeAndrew	ps	ps	ps	ps	ps	ps	Р	Р	Р	Р							4/0/0/0
Williams, Daryl	LT	LT	LT	RG	RG	RG	RT	Р	Р	Р							10/7/0/0
Witzmann, Bryan				INA	Р	Р	Р	INA	INA								3/0/0/2
Wright, Jarius	Р	Р	WR	Р	Р	WR	WR	Р	Р	WR							10/4/0/0
Zylstra, Brandon	INA	INA	INA	INA	Р	Р	Р	Р	INA	INA							4/0/0/6





2019 SEASON SCORING PLAYS - CAROLINA PANTHERS

Date	Opponent	Scoring Play	Yards	Quarter	Conversion
9/8/19	LOS ANGELES RAMS	Slye Field Goal	46	2	
(L, 27-30)		McCaffrey TD run	8	3	Slye PAT
		Slye Field Goal	52	3	
		McCaffrey TD run	2	4	Slye PAT
		Armah TD run	1	4	Slye PAT
9/12/19	TAMPA BAY	Slye Field Goal	32	1	
(L, 14-20)		Slye Field Goal	37	2	
		Slye Field Goal	54	2	
		Slye Field Goal	51	3	
		Kuechly tackles Barber for safety	-	4	
9/22/19	at Arizona	Allen to Samuel	5	2	Slye PAT
(W, 38-20)		Allen to Moore	52	2	Slye PAT
		Allen to Olsen	3	3	Slye PAT
		McCaffrey TD run	76	3	Slye PAT
		Allen to Olsen	3	3	Slye PAT
		Slye Field Goal	36	4	
9/29/19	at Houston	Slye Field Goal	48	1	
(W, 16-10)		McCaffrey TD run	3	2	Slye PAT
		Slye Field Goal	55	4	
		Slye Field Goal	26	4	
10/6/19	vs. Jacksonville	McCaffrey TD run	5	1	Slye PAT
(W, 34-27)		Allen to McCaffrey	18	1	Slye PAT
		Burns Fumble Return for TD	56	2	Slye PAT
		McCaffrey TD run	84	3	Slye PAT
		Bonnafon TD run	59	4	Slye missed PAT
10/13/19	at Tampa Bay	Slye Field Goal	49	1	
(W, 37-26)		McCaffrey TD run	1	1	Slye PAT
		Allen to McCaffrey	25	2	Slye PAT
		Slye Field Goal	46	3	
		Samuel TD run	8	3	Slye PAT
		Allen to Samuel	13	4	Slye PAT
		Slye Field Goal	29	4	5.70 1711
10/27/19	at San Francisco	Slye Field Goal	41	1	
	at San Francisco		41		
(L, 13-51)		Irvin tackles Garoppolo for safety	-	3	M O ((O)
		McCaffrey TD run	40	3	McCaffrey 2pt. conversion



CONTINUED - 2019 SEASON SCORING PLAYS - CAROLINA PANTHERS

Date	Opponent	Scoring Play	Yards	Quarter	Conversion
11/3/19	TENNESSEE	Slye Field Goal	35	2	
(W, 30-20)		Allen to McCaffrey	7	2	Slye PAT
		Allen to Samuel	12	2	Slye PAT
		McCaffrey TD run	1	3	Slye PAT
		McCaffrey TD run	58	4	Slye Blocked PAT
11/10/19	at Green Bay	Allen to Samuel	2	1	Slye PAT
(L, 16-24)		Slye Field Goal	50	2	
		McCaffrey TD run	3	4	Failed 2pt. Conversion
11/17/19		Slye Field Goal	31	4	
(L, 3-29)					

2019 BIG PASS PLAYS (20+ yards)

Date	W/L	Opponent	Panthers Big Play	Yards	Opponent Big Play	Yards
9/8/19	L	LOS ANGELES RAMS	none		Goff to Cooks	24
					Goff to Woods	22
9/12/19	L	TAMPA BAY	Newton to Samuel	44	Winston to Evans	41
			Newton to Olsen	41	Winston to Godwin	24
			Newton to Olsen	33	Winston to Godwin	22
			Newton to Samuel	24	Winston to Godwin Winston to Godwin	22 20
9/22/19	W	at Arizona	Allen to Moore	52	Murray to Edmonds	23
			Allen to Wright	33	Murray to Fitzgerald	23
			Allen to Hogan	21	Murray to Kirk	23
0/00/10	14/	at Hawatan	Allen to Olsen	20		
9/29/19	W	at Houston	Allen to Wright Allen to McCaffrey	27 21	none	
10/6/19	W	JACKSONVILLE	Allen to Moore	52	Minshew to Chark	37
			Allen to McCaffrey	24	Minshew to O'Shaughnessy	35
					Minshew to Chark Minshew to Chark	31
					Minshew to Westbrook	31 30
					Minshew to Westbrook Minshew to Conley	26
					Minshew to Chark	20
10/13/19	W	at Tampa Bay	Allen to Samuel	30	Winston to Brate	37
		(London)	Allen to McCaffrey	25	Winston to Howard	30
			Allen to Moore	23	Winston to Godwin	26
			Allen to Samuel	21	Winston to Godwin	22
					Winston to Ogunbowale Winston to Godwin	21 20
10/27/19	1	at San Francisco	Allen to McCaffrey	24	Garoppolo to Kittle	44
20,27,10	_	at Suil Fluiloisso	Allen to Samuel	20	Garoppolo to Kittle	25

CONTINUED - 2019 BIG PASS PLAYS (20+ yards)

CONTINUED - 2019 BIG FASS FLATS (20+ yalus)										
W/L	Opponent	Panthers Big Play	Yards	Opponent Big Play	Yards					
W	TENNESSEE	Allen to Samuel	32	Tannehill to Brown	35					
		Allen to Moore	32	Tannehill to Humphries	25					
		Allen to Olsen	23	Tannehill to Lewis	24					
		Allen to Samuel	20	Tannehill to Brown	23					
				Tannehill to Henry	23					
L	at Green Bay	Allen to Moore	38	Rodgers to Graham	48					
		Allen to Moore	24	Rodgers to Adams	38					
		Allen to Wright	21	Rodgers to Adams	37					
L	ATLANTA	Allen to Moore	31	Ryan to Jones	49					
		Allen to Olsen	26	Ryan to Ridley	36					
		Allen to McCaffrey	23	Ryan to Ridley	34					
		Allen to McCaffrey	20	Ryan to Ridley	26					
	W L	W/L Opponent W TENNESSEE L at Green Bay	W/L Opponent Panthers Big Play W TENNESSEE Allen to Samuel Allen to Moore Allen to Olsen Allen to Samuel L at Green Bay Allen to Moore Allen to Moore Allen to Wright L ATLANTA Allen to Moore Allen to Olsen Allen to Olsen Allen to McCaffrey	W/LOpponentPanthers Big PlayYardsWTENNESSEEAllen to Samuel Allen to Moore Allen to Olsen Allen to Samuel32 	W/LOpponentPanthers Big PlayYardsOpponent Big PlayWTENNESSEEAllen to Samuel Allen to Moore Allen to Olsen Allen to Samuel32 23 23 20 23 20 23 20 20 23 20 20 20 21 22 23 24 24 25 26 27 27 28 29 29 20 20 20 20 20 20 20 20 21 22 23 24 24 25 25 26 26 27 27 28 29 29 20 20 20 21 22 23 23 24 24 25 25 26 26 27 27 28 29 20 20 20 20 21 22 23 23 24 24 25 25 26 26 27 27 28 29 29 20<					

2019 BIG RUN PLAYS (10+ yards)

Date	W/L	Opponent	Panthers Big Play	Yards	Opponent Big Play	Yards
9/8/19	L	LOS ANGELES RAMS	McCaffrey McCaffrey McCaffrey McCaffrey McCaffrey	17 13 12 23 18	Brown Gurley Brown Woods Gurley Gurley	17 25 10 20 17 15
9/12/19	L	Tampa Bay	McCaffrey	10	Barber Barber Jones	16 13 12
9/22/19	W	at ARIZONA	Moore McCaffrey	12 76	Barber Murray Johnson Murray Murray Murray	12 12 15 17 13 20
9/29/19	W	at HOUSTON	McCaffrey McCaffrey McCaffrey	11 12 13	Hyde Johnson Watson Coutee Hyde	25 40 10 10
10/6/19	W	JACKSONVILLE	McCaffrey Bonnafon Bonnafon McCaffrey Samuel McCaffrey McCaffrey McCaffrey	84 59 18 18 16 16 11	Fournette Minshew	48





CONTINUED - 2019 BIG RUN PLAYS (10+ yards)

Date	W/L	Opponent	Panthers Big Play	Yards	Opponent Big Play	Yards
10/13/	/19 W	at Tampa Bay (London)	Moore McCaffrey	13 10	none	
10/27/	/19 L	at San Francisco	McCaffrey McCaffrey	40 37	Coleman Mostert Coleman Samuel Coleman Breida Breida	48 41 22 20 19 17
11/3/1	9 W	TENNESSEE	McCaffrey McCaffrey Samuel	58 11 10	Tannehill Lewis Henry	25 15 12
11/10/	/19 L	at Green Bay	McCaffrey McCaffrey	18 14	Jones Williams Williams	28 16 10
11/17/	/19 L	ATLANTA	McCaffrey	18	Hill	11

2019 TAKEAWAYS

Date	W/L	Opponent	Turnover	Qtr	Returned To	Drive Result
9/8	L	LOS ANGELES RAMS	Goff intercepted by Bradberry	4	CAR 29	Punt
9/12	L	TAMPA BAY	none			
9/22	W	at Arizona	Murray intercepted by Jackson Murray intercepted by Jackson	4 4	ARZ 22 ARZ 22	Touchdown Field Goal
9/29	W	at Houston	Watson intercepted by Cockrell Watson fumble	2 4	CAR 46 HST 33	Touchdown Field Goal
10/6	W	JACKSONVILLE	Minshew fumble Minshew fumble Minshew fumble	1 2 4	JAX 24 Endzone JAX 40	Touchdown Touchdown Punt
10/13	W	at Tampa Bay (London)	Winston intercepted by Bradberry Winston intercepted by Elliott Winston fumble Winston intercepted by Kuechly Wilson fumble Winston intercepted by Cockrell Winston intercepted by Bradberry	1 2 2 2 3 4 4	TB 29 TB 36 CAR 21 CAR 29 TB 8 TB 17 TB 24 Touchback	Touchdown Touchdown Punt Touchdown Field Goal Missed FG End of Game
10/27	L	at San Francisco	Garappolo intercepted by Kuechly	1	SF 41	Field Goal
11/3	W	TENNESSEE	Lewis fumble Tannehill intercepted by Jackson Tannehill intercepted by Boston	2 2 4	CAR 42 TEN 31 TEN 46	Punt Touchdown Missed FG
11/10	L	at Green Bay	none			
11/17	L	ATLANTA	none			

NFL

2019 GIVEAWAYS

Date	W/L	Opponent	Turnover	Qtr	Returned To	Drive Result
9/8	L	LOS ANGELES RAMS	Moore fumble	1	LA 26	Punt
			Newton fumble	2	CAR 10	TD
			Newton intercepted by Littleton	4	CAR 17	Missed FG
9/12	L	TAMPA BAY	Newton fumble	3	CAR 45	Missed FG
9/22	W	at Arizona	Allen fumble	1	ARZ 26	Touchdown
9/29	W	at Houston	Allen fumble Allen fumble Allen fumble	1 2 3	HST 19 CAR 46 CAR 18	Punt Interception Touchdown
10/6	W	JACKSONVILLE	none			
10/13	W	at Tampa Bay (London)	McCloud fumble	2	CAR 37	Touchdown
10/27	L	at San Francisco	Allen intercepted by Moseley Allen intercepted by Sherman Allen intercepted by Bosa	2 3 4	CAR 27 CAR 10 CAR 9	Touchdown Touchdown Field Goal
11/3	W	TENNESSEE	Allen intercepted by Landry	1	TEN 26	Punt
11/10	L	at Green Bay	Allen fumble	2	GB 48	Touchdown
11/17	L	ATLANTA	Allen intercepted by Campbell Allen intercepted by Trufant Allen intercepted by Allen Allen intercepted Kazee	1 2 2 4	CAR 30 Touchback ATL 21 ATL 14	Missed FG Field Goal End of Half Punt

TURNOVER SUMMARY

Date	Opponent	CAR +/- Ratio	CAR takeaways	Points off takeaways		CAR giveaway	'S	Points of giveawa		Points off TO Ratio
9/8	LOS ANGELES RAMS	-2	1 (1 FUM)	0	3	(1 INT, 2 FU	M)	7		-7
9/12	Tampa bay	-1	0	0		1 (1 FUM)		0		0
9/22	at Arizona	+1	2 (2 INT)	10		1 (1 FUM)		7		+3
9/29	at Houston	-1	2 (1 FUM, 1 INT)	10		3 (3 FUM)	7		+3
10/6	JACKSONVILLE	+3	3 (3 FUM)	14		0		0		+14
10/13	at Tampa Bay (London)	+6	7 (5 INT, 2 FUM)	20		1 (1 FUM)	7		+13
10/27	at San Francisco	-2	1 (1 INT)	3		3 (3 INT)		17		-14
11/3	TENNESSEE	+2	3 (2 INT, 1 FUM)	7		1 (1 INT)		0		+7
11/10	at Green Bay	-2	0	0	2	(1 INT, 1 FU	IM)	10		-10
11/17	ATLANTA	-4	0	0		4 (4 INT)		3		-3
	Offense Giveaways	19	Opponents P	oints	58	7 TD	3 FG	7 XP	0 2PT	
	Defense Takeaways	19	Panthers Poi	ints	64	7 TD	5 FG	7 XP	0 2PT	
	Turnover Different	ial 0	Net Points		+6					





2019 INSIDE THE 20 PRODUCTION - PANTHERS

Date/Opponent	Poss	TD	PAT	2PT	FG	Miss FG	INT	Fumble	Downs	Half	Game	Points	TD %	Score %	Pts/Poss
9/8 LOS ANGELES RAMS	3	3	3	0	0	0	0	0	0	0	0	21	100.0	100.0	7.0
9/12 TAMPA BAY	3	0	0	0	2	0	0	0	1	0	0	6	0.0	67.0	2.0
9/22 at Arizona	5	3	3	0	0	0	0	1	0	0	0	21	67.0	67.0	4.7
9/29 at Houston	2	1	1	0	1	0	0	0	0	0	0	10	50.0	100.0	5.0
10/6 JACKSONVILLE	3	2	2	0	1	0	0	0	1	0	0	17	67.0	67.0	4.7
10/13 at Tampa Bay	4	3	3	0	1	0	0	0	0	0	0	24	75.0	100.0	6.0
10/27 at San Francisco	0	0	0	0	0	0	0	0	0	0	0	0	-	-	-
11/3 TENNESSEE	4	3	3	0	1	0	0	0	0	0	0	24	75.0	100.0	6.0
11/10 at Green Bay	4	2	1	0	0	0	1	0	0	0	1	13	50.0	50.0	3.3
11/17 ATLANTA	2	0	0	0	1	0	1	0	0	0	0	3	0.0	50.0	1.5
Totals	30	17	16	0	7	0	2	1	2	0	1	136	56.7	80.0	4.5

2019 INSIDE THE 20 PRODUCTION - OPPONENTS

Date/Opponent	Poss	TD	PAT	2PT	FG	Miss FG	INT	Fumble	Downs	Half	Game	Points	TD %	Score %	Pts/Poss
9/8 LOS ANGELES	4	3	3	0	1	0	0	0	0	0	0	24	75.0	100.0	6.0
9/12 TAMPA BAY	2	1	1	0	1	0	0	0	0	0	0	10	50.0	100.0	5.0
9/22 at Arizona	3	2	2	0	1	0	0	0	0	0	0	14	67.0	100.0	4.7
9/29 at Houston	3	1	1	0	1	0	1	0	0	0	0	10	33.3	67.0	3.3
10/6 JACKSONVILLE	3	2	2	0	1	0	0	0	0	0	0	17	67.0	100.0	5.7
10/13 at Tampa Bay	4	3	3	0	0	0	1	0	0	0	0	17	75.0	75.0	4.5
10/27 at San Francisco	5	4	4	0	1	0	0	0	0	0	0	31	80.0	100.0	5.6
11/3 TENNESSEE	2	2	1	0	0	0	0	0	0	0	0	13	100.0	100.0	6.5
11/10 at Green Bay	4	3	3	0	0	0	0	0	0	1	0	21	75.0	75.0	5.3
11/17 ATLANTA	5	2	0	0	2	1	0	0	0	0	0	19	40.0	80.0	3.8
Totals	35	23	20	0	8	1	2	0	0	1	0	176	65.7	88.6	5.0





2019 BALL POSSESSION AND DRIVE CHART

Los Angeles Rams at Carolina Panthers (9/8/19)

CAROLINA (26:44) AVERAGE - CAR 34

LOS ANGELES RAMS (33:16) AVERAGE - LAR 37

NO	BEGIN	POSS	PLAYS	YDS	PEN	NET	LAST	RESULT	BEGIN	POSS	PLAYS	YDS	PEN	NET	LAST	RESULT
1	CAR 25	3:26	6	45	0	45	LAR 41	Fumble	LAR 33	3:52	8	25	0	25	CAR 42	Punt
2	CAR 35	2:11	3	8	0	8	CAR 43	Punt	LAR 20	0:54	3	0	0	0	LAR 20	Punt
3	CAR 25	3:56	9	45	-5	40	LAR 35	Missed FG	LAR 43	1:58	7	26	0	26	CAR 31	FIELD GOAL
4	CAR 25	0:36	1	-5	-10	-15	CAR 15	Fumble	CAR 10	0:23	7	10	0	10	CAR 5	TOUCHDOWN
5	CAR 32	3:12	4	12	-5	7	CAR 39	Punt	LAR 3	3:18	6	18	0	18	LAR 21	Punt
6	CAR 27	1:18	3	6	0	6	CAR 33	Punt	LAR 29	3:54	9	33	0	33	CAR 38	FIELD GOAL
7	CAR 25	1:02	8	47	0	47	LAR 28	FIELD GOAL	LAR 25	3:07	7	76	-10	66	CAR 9	FIELD GOAL
8	CAR 40	3:25	8	60	0	60	LAR 8	Touchdown	LAR 25	5:37	13	54	21	75	CAR 1	Touchdown
9	CAR 30	2:40	8	36	0	36	LAR 34	FIELD GOAL	LAR 25	1:3	3	3	-5	-2	LAR 23	Blocked Punt
10	LAR 5	0:28	2	5	0	5	LAR 2	Touchdown	LAR 25	1:08	3	26	0	26	CAR 49	Interception
11	CAR 29	1:31	3	4	0	4	CAR 33	Punt	LAR 43	3:54	7	57	0	57	CAR 5	TOUCHDOWN
12	CAR 25	0:51	3	11	0	11	CAR 36	Interception	CAR 32	1:40	4	9	0	9	CAR 23	Missed FG
13	CAR 31	2:08	9	69	0	69	LAR 1	TOUCHDOWN	50	1:58	4	9	0	9	CAR 40	End of Game

Tampa Bay Buccaneers at Carolina Panthers (9/12/19)

CAROLINA (26:07) AVERAGE - CAR 28

TAMPA BAY BUCCANEERS (33:53) AVERAGE - TB 26

NO	BEGIN	POSS	PLAYS	YDS	PEN	NET	LAST	RESULT	BEGIN	POSS	PLAYS	YDS	PEN	NET	LAST	RESULT
1	CAR 10	4:30	9	43	0	43	TB 47	Downs	TB 25	1:59	4	18	0	18	TB 43	Punt
2	CAR 25	2:44	8	61	0	61	TB 14	FIELD GOAL	TB 47	2:55	6	32	0	32	CAR 21	FIELD GOAL
3	CAR 22	3:08	6	14	-11	3	CAR 25	Punt	TB 25	2:12	3	14	-5	9	TB 34	Punt
4	TB 42	1:29	5	23	0	23	TB 19	FIELD GOAL	TB 22	2:37	3	6	-10	-4	TB 18	Punt
5	CAR 7	1:47	4	13	0	13	CAR 20	Punt	TB 25	2:52	5	29	-10	19	TB 44	Punt
6	CAR 25	1:20	9	39	0	39	TB 36	FIELD GOAL	TB 28	2:27	5	72	0	72	CAR 20	TOUCHDOWN
7	CAR 25	1:38	4	25	0	25	50	Punt	TB 8	2:01	3	1	-4	-3	TB 5	Punt
8	CAR 38	3:30	6	29	0	29	TB 33	FIELD GOAL	TB 25	3:31	7	60	15	75	CAR 16	TOUCHDOWN
9	CAR 25	1:26	4	14	5	19	CAR 44	Fumble	CAR 45	2:54	7	21	0	21	CAR 24	Missed FG
10	CAR 32	1:23	4	26	-10	16	CAR 48	Punt	TB 3	0:16	2	-2	-1	-3	TB 2	Safety
11	CAR 46	1:42	4	4	5	9	TB 45	Downs	TB 46	2:15	3	-15	0	-15	TB 31	Punt
12	CAR 21	0:26	3	0	0	0	CAR 21	Punt	TB 33	6:32	11	53	0	53	CAR 14	FIELD GOAL
13	CAR 25	1:04	10	52	21	73	TB 2	Downs	TB 2	1:22	3	0	0	0	TB 3	End of Game

Carolina Panthers at Arizona Cardinals (9/22/19)

CAROLINA (28:16) AVERAGE - CAR 36

ARIZONA CARDINALS (31:44) AVERAGE - ARZ 22

NO	BEGIN	POSS	PLAYS	YDS	PEN	NET	LAST	RESULT	BEGIN	POSS	PLAYS	YDS	PEN	NET	LAST	RESULT
1	CAR 25	4:13	8	44	5	49	ARZ 15	Fumble	ARZ 26	6:17	14	74	0	74	ARZ 43	TOUCHDOWN
2	CAR 25	5:21	11	60	15	75	ARZ 5	TOUCHDOWN	ARZ 25	3:30	7	24	0	24	CAR 21	Punt
3	CAR 11	3:05	5	28	0	28	CAR 39	Punt	ARZ 31	5:58	15	38	15	53	ARZ 34	FIELD GOAL
4	CAR 25	0:47	3	75	0	75	ARZ 48	TOUCHDOWN	ARZ 25	0:30	3	5	0	5	ARZ 18	Punt
5	CAR 35	0:19	3	3	0	3	CAR 35	End of Half	ARZ 25	3:40	9	70	5	75	ARZ 44	TOUCHDOWN
6	CAR 25	3:36	7	75	0	75	ARZ 3	TOUCHDOWN	ARZ 21	4:57	12	49	0	49	CAR 20	FIELD GOAL
7	CAR 16	0:54	2	84	0	84	CAR 24	TOUCHDOWN	ARZ 25	0:39	2	1	0	1	ARZ 5	Interception
8	ARZ 22	2:42	6	19	3	22	ARZ 3	TOUCHDOWN	ARZ 25	2:21	5	5	0	5	CAR 16	Punt
9	CAR 17	2:50	4	10	0	10	CAR 27	Punt	ARZ 10	1:20	3	0	0	0	CAR 24	Punt
10	CAR 46	1:38	3	3	0	3	CAR 49	Punt	ARZ 9	0:38	2	0	-4	-4	ARZ 2	Interception
11	ARZ 22	0:18	4	9	-5	4	ARZ 18	FIELD GOAL	ARZ 25	1:54	3	-18	0	-18	ARZ 31	Punt
12	ΔR7 /17	2.33	Λ	3	5	R	ΔR7 38	End of Game								



Carolina Panthers at Houston Texans (9/29/19)



CAROLINA (30:38) AVERAGE - CAR 30

HOUSTON TEXANS (29:22) AVERAGE - HST 30

NO	BEGIN	POSS	PLAYS	YDS	PEN	NET	LAST	RESULT	BEGIN	POSS	PLAYS	YDS	PEN	NET	LAST	RESULT
1	CAR 14	2:56	5	26	36	62	HST 24	Fumble	HST 19	7:09	11	16	5	21	HST 40	Punt
2	CAR 41	2:32	6	29	0	29	HST 30	FIELD GOAL	HST 25	3:48	9	41	0	41	CAR 34	Missed FG
3	CAR 42	1:01	3	6	0	6	CAR 48	Punt	HST 15	4:35	10	76	-10	66	CAR 19	FIELD GOAL
4	CAR 29	3:41	7	24	0	24	HST 34	Fumble	CAR 46	2:02	4	28	0	28	CAR 18	Interception
5	CAR 46	1:08	5	54	0	54	HST 3	TOUCHDOWN	HST 25	0:29	3	7	0	7	HST 32	Punt
6	CAR 10	0:35	4	21	0	21	CAR 31	Punt	HST 40	0:04	1	12	0	12	HST 40	End of Half
7	CAR 21	1:55	4	-3	0	-3	CAR 34	Fumble	HST 25	2:38	5	19	0	19	HST 44	Punt
8	CAR 25	3:39	8	33	0	33	HST 42	Punt	CAR 18	1:48	4	18	0	18	CAR 1	TOUCHDOWN
9	CAR 21	3:50	9	37	5	42	HST 37	FIELD GOAL	HST 10	1:20	3	5	-5	0	HST 10	Punt
10	CAR 13	5:44	10	40	0	40	HST 47	Punt	HST 25	2:03	3	-4	-5	-9	HST 16	Punt
11	HST 33	3:37	7	30	-5	25	HST 8	FIELD GOAL	HST 10	2:58	6	18	5	23	HST 36	Fumble
12									HST 25	0:28	5	28	0	28	CAR 47	End of Game

Jacksonville Jaguars at Carolina Panthers (10/6/19)

CAROLINA (27:36) AVERAGE - CAR 29

JACKSONVILLE JAGUARS (32:24) AVERAGE - JAX 23

NO	BEGIN	POSS	PLAYS	YDS	PEN	NET	LAST	RESULT	BEO	GIN	POSS	PLAYS	YDS	PEN	NET	LAST	RESULT
1	CAR 14	2:56	5	26	36	62	JAX 24	Fumble	JAX	19	7:09	11	16	5	21	JAX 40	Punt
2	CAR 41	2:32	6	29	0	29	JAX 30	FIELD GOAL	JAX	25	3:48	9	41	0	41	CAR 34	Missed FG
3	CAR 42	1:01	3	6	0	6	CAR 48	Punt	JAX	15	4:35	10	76	-10	66	CAR 19	FIELD GOAL
4	CAR 29	3:41	7	24	0	24	JAX 34	Fumble	CAF	R 46	2:02	4	28	0	28	CAR 18	Interception
5	CAR 46	1:08	5	54	0	54	JAX 3	TOUCHDOWN	JAX	25	0:29	3	7	0	7	JAX 32	Punt
6	CAR 10	0:35	4	21	0	21	CAR 31	Punt	JAX	40	0:04	1	12	0	12	JAX 40	End of Half
7	CAR 21	1:55	4	-3	0	-3	CAR 34	Fumble	JAX	25	2:38	5	19	0	19	JAX 44	Punt
8	CAR 25	3:39	8	33	0	33	JAX 42	Punt	CAF	R 18	1:48	4	18	0	18	CAR 1	TOUCHDOWN
9	CAR 21	3:50	9	37	5	42	JAX 37	FIELD GOAL	JAX	10	1:20	3	5	-5	0	JAX 10	Punt
10	CAR 13	5:44	10	40	0	40	JAX 47	Punt	JAX	25	2:03	3	-4	-5	-9	JAX 16	Punt
11	JAX 33	3:37	7	30	-5	25	JAX 8	FIELD GOAL	JAX	10	2:58	6	18	5	23	JAX 36	Fumble
12	JAX 33	3:37	7	30	-5	25	JAX 8	FIELD GOAL	JAX	25	0:28	5	28	0	28	CAR 47	End of Game

Carolina Panthers at Tampa Bay Buccaneers (10/13/19)

CAROLINA (31:10) AVERAGE - CAR 41

TAMPA BAY BUCCANEERS (28:50) AVERAGE - TB 27

NO	BEGIN	POSS	PLAYS	YDS	PEN	NET	LAST	RESULT	BEGIN	POSS	PLAYS	YDS	PEN	NET	LAST	RESULT
1	TB 29	1:30	4	-2	0	-2	TB 31	FIELD GOAL	TB 25	0:10	1	0	0	0	TB 25	Interception
2	CAR 25	0:26	3	0	0	0	CAR 25	Punt	TB 25	1:24	3	6	0	6	TB 31	Punt
3	CAR 1	7:32	12	84	15	99	TB1	TOUCHDOWN	TB 31	2:53	4	19	0	19	50	Punt
4	CAR 25	1:33	3	0	0	0	CAR 25	Punt	TB 25	2:03	3	3	0	3	TB 28	Punt
5	TB 36	1:39	4	36	0	36	TB 25	TOUCHDOWN	CAR 37	1:19	3	37	0	37	CAR 5	TOUCHDOWN
6	CAR 29	0:26	3	3	0	3	CAR 32	Punt	TB 15	1:59	4	14	0	14	TB 29	Interception
7	50	0:01	1	0	0	0	50	Missed FG	TB 25	6:25	12	46	0	46	CAR 21	Fumble
8	CAR 25	2:40	4	20	-10	10	CAR 35	Punt	TB 21	0:40	4	15	-25	-10	TB 11	Punt
9	CAR 33	1:58	5	39	0	39	TB 28	FIELD GOAL	TB 15	2:01	3	9	0	9	TB 24	Punt
10	TB 8	0:05	1	8	0	8	TB 8	TOUCHDOWN	TB 25	0:11	1	0	0	0	TB 25	Interception
11	CAR 25	5:32	10	75	0	75	TB 13	TOUCHDOWN	TB 25	2:38	7	49	-10	39	CAR 36	FIELD GOAL
12	CAR 25	0:59	3	-4	0	-4	CAR 21	Punt	TB 25	2:04	6	60	15	75	CAR 10	TOUCHDOWN
13	CAR 30	1:35	3	-4	0	4	CAR 34	Punt	TB 27	0:22	3	0	0	0	TB 27	Punt
14	TB 17	1:59	4	-4	10	6	TB 11	FIELD GOAL	TB 25	3:09	11	75	0	75	CAR 3	TOUCHDOWN
15	CAR 25	1:48	3	9	0	9	CAR 34	Punt	TB 23	0:36	6	22	0	22	TB 45	Interception
16	TB 24	1:11	4	1	0	1	TB 23	Missed FG	TB 31	0:56	5	49	0	49	CAR 20	Interception
17	CAR 20	0:16	1	-1	0	-1	CAR 20	End of Game								·



Carolina Panthers at San Francisco 49ers (10/27/19)



CAROLINA (26:59) AVERAGE - CAR 25

SAN FRANCISCO (33:01) AVERAGE - SF 46

NO	BEGIN	POSS	PLAYS	YDS	PEN	NET	LAST	RESULT	BEGIN	POSS	PLAYS	YDS	PEN	NET	LAST	RESULT
1	CAR 23	2:11	3	0	0	0	CAR 23	Punt	SF 25	5:46	11	75	0	75	CAR 4	TOUCHDOWN
2	SF 41	2:36	6	18	0	18	SF 23	FIELD GOAL	SF 38	0:04	1	0	0	0	SF 38	Interception
3	CAR 10	2:23	4	15	-5	10	CAR 20	Interception	SF 25	3:14	6	70	5	75	CAR 19	TOUCHDOWN
4	SF 47	3:04	3	3	-15	-12	CAR 41	Punt	CAR 27	1:03	3	27	0	27	CAR 10	TOUCHDOWN
5	CAR 7	2:36	6	26	0	26	CAR 33	Punt	SF 33	3:15	7	23	-5	18	CAR 49	Punt
6	CAR 25	1:03	7	14	0	14	CAR 39	Punt	SF 37	1:55	4	58	5	63	CAR 48	TOUCHDOWN
7	CAR 25	1:36	5	17	0	17	CAR 42	Punt	SF 25	0:50	2	1	0	1	SF 27	End of Half
8	CAR 49	1:28	3	51	0	51	SF 40	TOUCHDOWN	SF 2	0:41	2	-2	0	-2	SF 5	Safety
9	CAR 18	1:19	4	4	-10	-6	CAR 12	Punt	SF 25	4:00	8	75	0	75	CAR 20	TOUCHDOWN
10	CAR 2	1:56	5	9	0	9	CAR 11	Interception	CAR 45	2:10	3	-3	0	-3	CAR 48	Punt
11	CAR 25	0:29	2	37	0	37	SF 38	Interception	CAR 10	1:21	3	5	5	10	CAR 1	TOUCHDOWN
12	CAR 10	0:49	3	-1	0	-1	CAR 9	Punt	CAR 9	2:08	4	7	0	7	CAR 2	FIELD GOAL
13	CAR 18	3:21	9	28	-5	23	SF 47	Downs	SF 47	2:18	3	2	0	2	SF 49	Punt
14	CAR 32	2:08	4	9	0	9	CAR 41	Downs	CAR 41	0:08	1	41	0	41	CAR 41	Touchdown
15									CAR 41	4:08	6	9	0	9	CAR 31	End of Game

Tennessee Titans at Carolina Panthers (11/3/19)

CAROLINA (33:17) AVERAGE - CAR 39

TENNESSEE (26:43) AVERAGE - TEN 22

NO	BEGIN	POSS	PLAYS	YDS	PEN	NET	LAST	RESULT	BEGIN	POSS	PLAYS	YDS	PEN	NET	LAST	RESULT
1	CAR 25	2:58	6	14	0	14	CAR 39	Punt	TEN 24	2:21	4	9	42	51	CAR 25	Missed FG
2	CAR 33	2:52	6	28	5	33	TEN 34	Interception	TEN 26	3:00	3	35	-28	7	TEN 33	Punt
3	CAR 32	5:21	11	51	0	51	TEN 17	FIELD GOAL	TEN 25	1:59	3	30	0	30	CAR 45	Fumble
4	CAR 42	0:53	3	4	0	4	CAR 46	Punt	TEN 17	0:47	2	1	0	1	TEN 18	Interception
5	TEN 15	1:42	4	15	0	15	TEN 7	TOUCHDOWN	TEN 25	1:03	3	2	0	2	TEN 27	Punt
6	CAR 10	6:06	12	90	0	90	TEN 12	TOUCHDOWN	TEN 25	0:58	8	37	0	37	CAR 38	Missed FG
7	CAR 30	4:55	9	59	11	70	TEN 1	TOUCHDOWN	TEN 33	4:49	8	72	-5	67	CAR 8	TOUCHDOWN
8	50	1:00	3	4	0	4	TEN 46	Punt	TEN 15	1:56	3	-5	0	-5	TEN 10	Punt
9	CAR 17	3:51	6	93	-10	83	CAR 42	TOUCHDOWN	TEN 6	3:06	8	94	0	94	CAR 23	TOUCHDOWN
10	TEN 46	2:32	5	15	0	15	TEN 31	Missed FG	TEN 10	1:50	5	40	0	40	50	Interception
11	TEN 43	0:20	3	-1	0	-1	TEN 44	Punt	TEN 39	3:12	10	61	0	61	CAR 10	TOUCHDOWN
12	CAR 34	0:47	2	-2	0	-2	CAR 33	End of Game	TEN 14	1:42	10	55	5	60	CAR 26	FIELD GOAL

Carolina Panthers at Green Bay Packers (11/10/19)

CAROLINA (28:38) AVERAGE - CAR 23

GREEN BAY (31:22) AVERAGE - GB 25

NO	BEGIN	POSS	PLAYS	YDS	PEN	NET	LAST	RESULT	BEGIN	POSS	PLAYS	YDS	PEN	NET	LAST	RESULT
1	CAR 35	3:16	6	23	0	23	GB 42	Punt	GB 10	1:52	3	12	-5	7	GB 17	Punt
2	CAR 47	2:34	5	53	0	53	GB 2	TOUCHDOWN	GB 25	3:43	7	55	20	75	CAR 5	TOUCHDOWN
3	CAR 25	3:40	8	43	0	43	GB 32	FIELD GOAL	GB 25	1:34	3	8	-10	-2	GB 23	Punt
4	CAR 45	0:41	2	7	0	7	GB 46	Fumble	GB 48	3:20	6	52	0	52	CAR 1	TOUCHDOWN
5	CAR 28	4:13	6	24	0	24	GB 48	Punt	GB 10	5:07	13	70	16	86	CAR 1	End of Half
6	CAR 8	4:40	10	81	0	81	GB 11	Interception	GB 25	3:10	5	84	-9	75	CAR 13	TOUCHDOWN
7	CAR 18	4:23	10	82	0	82	GB 3	TOUCHDOWN	GB 20	5:49	11	56	-5	51	CAR 29	FIELD GOAL
8	CAR 8	2:46	5	8	0	8	CAR 16	Punt	GB 25	2:41	5	26	0	26	CAR 49	Punt
9	CAR 11	2:25	18	88	5	88	GB 2	End of Game	GB 42	4:06	6	25	-10	15	CAR 43	Punt





Atlanta Falcons at Carolina Panthers (11/17/19)

CAROLINA (28:34) AVERAGE - CAR 23

ATLANTA (31:26) AVERAGE - ATL 35

NO	BEGIN	POSS	PLAYS	YDS	PEN	NET	LAST	RESULT	BEGIN	POSS	PLAYS	YDS	PEN	NET	LAST	RESULT
1	CAR 25	0:54	3	6	0	6	CAR 31	Interception	ATL 25	3:21	8	55	0	55	CAR 20	FIELD GOAL
2	CAR 28	1:34	3	-6	0	-6	CAR 22	Punt	CAR 30	4:11	7	15	-5	10	CAR 20	Missed FG
3	CAR 20	2:36	5	1	0	1	CAR 21	Punt	50	1:25	3	5	0	5	CAR 45	Punt
4	CAR 25	5:17	12	60	0	60	ATL 15	Interception	ATL 20	5:00	10	75	0	75	CAR 5	FIELD GOAL
5	CAR 26	2:45	3	12	-18	-6	CAR 20	Punt	ATL 29	1:23	7	75	-4	71	CAR 2	TOUCHDOWN
6	CAR 8	1:31	10	70	0	70	ATL 22	Interception	ATL 21	0:03	1	-1	0	-1	ATL 21	End of Half
7	CAR 24	3:28	7	44	-15	29	ATL 35	Downs	ATL 47	4:52	10	53	0	53	CAR 6	TOUCHDOWN
8	CAR 25	1:44	4	18	-10	8	CAR 34	Downs	CAR 33	2:07	3	-8	0	-8	CAR 41	Punt
9	CAR 9	4:49	12	78	0	78	ATL 13	FIELD GOAL	ATL 25	5:59	12	74	-10	64	CAR 11	FIELD GOAL
10	CAR 25	2:20	9	69	-15	54	ATL 21	Interception	ATL 14	2:54	3	7	0	7	ATL 21	Punt
11	CAR 35	1:36	3	-5	0	-5	CAR 30	Punt	ATL 21	0:11	1	-1	0	-1	ATL 21	End of Game

- NFI

2019 REGULAR SEASON RECORDS WHEN...

OVERALL RECORD	5-5	ON GRASS	3-5
HOME	2-3	ON TURF	2-0
AWAY	3-2	OUTDOORS	3-5
		INDOORS	2-0
PANTHERS WIN COIN TOSS	0-1		
PANTHERS LOSE COIN TOSS	5-4	SEPTEMBER	2-2
SCORING FIRST	4-1	OCTOBER	2-1
OPPONENT SCORES FIRST	1-4	NOVEMBER	1-2
LEADING AT HALFTIME	5-0	DECEMBER	0-0
TIED AT HALFTIME	0-0		
TRAILING AT HALFTIME	0-5	AFC OPPONENTS	3-0
LEADING AFTER THREE QUARTERS	4-0	AFC SOUTH	3-0
TIED AFTER THREE QUARTERS	1-0	NFC OPPONENTS	2-5
TRAILING AFTER THREE QUARTERS	0-5	NFC SOUTH	1-2
OVERTIME	0-0	NFC EAST	0-0
		NFC WEST	1-2
SCORING ON FIRST POSSESSION	2-0	NFC NORTH	0-1
SCORING TOUCHDOWN ON FIRST POSSESSION	1-0		
SCORING FIELD GOAL ON FIRST POSSESSION	1-0	WHITE JERSEYS	3-2
SCORING 10 OR MORE POINTS	4-4	BLACK JERSEYS	1-2
SCORING 20 OR MORE POINTS	3-1	BLUE JERSEYS	1-1
SCORING 30 OR MORE POINTS	4-0		
ALLOWING 10 OR FEWER POINTS	1-0	DAY	5-4
ALLOWING 20 OR FEWER POINTS	3-1	NIGHT	0-1
ALLOWING 21 OR MORE POINTS	2-4		
		TURNOVERS POSITIVE	4-0
OUTCOMES OF 7 POINTS OR LESS	2-2	TURNOVERS EVEN	0-0
OUTCOMES OF 3 POINTS OR LESS	0-1	TURNOVERS NEGATIVE	1-5
RUSHING 20 OR MORE TIMES	5-2		
RUSHING 30 OR MORE TIMES	2-0		
RUSHING 40 OR MORE TIMES	0-0		
TIME OF POSSESSION 30:00 OR MORE MINUTES	3-0		
INDIVIDUAL PANTHERS 100-YARD RUSHER	3-3		
INDIVIDUAL PANTHERS 100-YARD RECEIVER	1-3		
INDIVIDUAL PANTHERS 300-YARD PASSER	0-3		
PANTHERS OUT-GAIN OPPOSITION	2-3		
PANTHERS OUT-RUSH OPPOSITION	4-1		
PANTHERS OUT-PASS OPPOSITION	2-3		
OPPONENT INDIVIDUAL 100-YARD RUSHER	1-2		
OPPONENT INDIVIDUAL 100-YARD RECEIVER	2-2		
OPPONENT INDIVIDUAL 300-YARD PASSER	3-1		



ALL-TIME LEADERS

ALL-TIME CAREER SCORERS

	SCORING	YEARS	TD	TDr	TDp	TDrt	FG	i - A	TT	PA	T - <i>F</i>	ATT	2pt	S	PTS
1	Kasay, John	1995-2010	0	0	0	0	351	-	424	429	-	438	0	0	1482
2	Gano, Graham	2012-2019	0	0	0	0	165	-	193	247	-	260	0	0	742
3	Smith, Steve	2001-2013	75	2	67	6	0	-	0	0	-	0	2	0	454
4	Newton, Cam	2011-2019	58	58	0	0	0	-	0	0	-	0	2	0	352
5	Stewart, Jonathan	2008-2017	58	51	7	0	0	-	0	0	-	0	0	0	348
6	Williams, DeAngelo	2006-2014	53	46	7	0	0	-	0	0	-	0	2	0	322
7	Muhammad, Muhs.	1996-04; 08-09	50	0	50	0	0	-	0	0	-	0	2	0	304
8	Walls, Wesley	1996-2002	44	0	44	0	0	-	0	0	-	0	0	0	264
9	Olsen, Greg	2011-2019	39	0	39	0	0	-	0	0	-	0	2	0	238
10	McCaffrey, Christian	2017-2019	34	20	14	0	0	-	0	0	-	0	1	0	206
11	Funchess, Devin	2015-2018	21	0	21	0	0	-	0	0	-	0	1	0	128
12	Davis, Stephen	2003-2005	20	20	0	0	0	-	0	0	-	0	0	0	120
13	Ginn Jr., Ted	2013, 15-16	19	0	19	0	0	-	0	0	-	0	0	0	114
14	Tolbert, Mike	2012-2016	19	13	6	0	0	-	0	0	-	0	0	0	114
15	Mare, Olindo	2011	0	0	0	0	22	-	28	44	-	45	0	0	110
16	Benjamin, Kelvin	2014-2017	18	0	18	0	0	-	0	0	-	0	0	0	108
17	Biakabutuka, Tsh.	1996-2001	17	14	3	0	0	-	0	0	-	0	0	0	102
18	Nedney, Joe	2000	0	0	0	0	26	-	28	20	-	20	0	0	98
19	Foster, DeShaun	2002-2007	14	10	4	0	0	-	0	0	-	0	0	0	84
20	Carrier, Mark	1995-1998	13	0	13	0	0	-	0	0	-	0	0	0	78
21	LaFell, Brandon	2010-2013	13	0	13	0	0	-	0	0	-	0	0	0	78
22	Lane, Fred	1997-1999	13	13	0	0	0	-	0	0	-	0	0	0	78
23	Jeffers, Patrick	1999-2001	12	0	12	0	0	-	0	0	-	0	0	0	72
24	Samuel, Curtis	2017-2019	12	3	9	0	0	-	0	0	-	0	0	0	72
25	Ismail, Raghib	1996-1998	11	1	10	0	0	-	0	0	-	0	0	0	66
26	Slye, Joey	2019	0	0	0	0	16	-	21	18	-	19	0	0	66
27	Graham, Shayne	2002	0	0	0	0	13	-	18	21	-	21	0	0	60
28	Goings, Nick	2001-2008	9	6	3	0	0	-	0	0	-	0	1	0	56
29	Johnson, Anthony	1995-1999	9	7	2	0	0	-	0	0	-	0	1	0	56
30	Floyd, William	1998-2000	9	7	2	0	0	-	0	0	-	0	0	0	54
31	Green, Willie	1995-1996	9	0	9	0	0	-	0	0	-	0	0	0	54
32	Hoover, Brad	2000-2009	9	3	6	0	0	-	0	0	-	0	0	0	54
33	King, Jeff	2006-2010	9	0	9	0	0	-	0	0	-	0	0	0	54
34	Mangum, Kris	1997-2006	9	0	9	0	0	-	0	0	-	0	0	0	54
35	Brown, Corey	2014-2016	8	0	7	1	0	-	0	0	-	0	0	0	48
36	Carter, Drew	2004-2007	8	0	8	0	0	-	0	0	-	0	0	0	48

	SCORING	YEARS	TD	TDr	TDp	TDrt	FG	- AT	T	PA	T - A	Π	2pt	S	PTS
37	Proehl, Ricky	2003-2005	8	0	8	0	0	-	0	0	-	0	0	0	48
38	Cunningham, Richie	1999-2000	0	0	0	0	8	-	10	22	-	23	0	0	46
39	Colbert, Keary	2004-2007	7	0	7	0	0	-	0	0	-	0	1	0	44
40	Medlock, Justin	2012	0	0	0	0	7	-	10	23	-	23	0	0	44
41	Hayes, Donald	1998-2001	7	0	7	0	0	-	0	0	-	0	0	0	42
42	Smith, Lamar	2002	7	7	0	0	0	-	0	0	-	0	0	0	42
43	Dickson, Ed	2014-2017	6	0	5	1	0	-	0	0	-	0	0	0	36
44	Weinke, Chris	2001-2006	6	6	0	0	0	-	0	0	-	0	0	0	36
45	Artis-Payne, Cam.	2015-2018	5	5	0	0	0	-	0	0	-	0	0	0	30
46	Bates, Michael	1996-2000	5	0	0	5	0	-	0	0	-	0	0	0	30
47	Brown, Dee	2002	5	4	1	0	0	-	0	0	-	0	0	0	30
48	Delhomme, Jake	2003-2009	5	5	0	0	0	-	0	0	-	0	0	0	30
49	Johnson, Keyshawn	2006	5	1	4	0	0	-	0	0	-	0	0	0	30
50	Munnerlyn, Captain	2009-13; 17-18	5	0	0	5	0	-	0	0	-	0	0	0	30
51	Rosario, Dante	2007-2010	5	0	5	0	0	-	0	0	-	0	0	0	30
52	Collins, Kerry	1995-1998	4	4	0	0	0	-	0	0	-	0	2	0	28
53	Cotchery, Jerricho	2014-2015	4	0	4	0	0	-	0	0	-	0	1	0	26
54	Byrd, Isaac	2000-2002	4	0	4	0	0	-	0	0	-	0	0	0	24
55	Carruth, Rae	1997-1999	4	0	4	0	0	-	0	0	-	0	0	0	24
56	Griffith, Howard	1995-1996	4	2	2	0	0	-	0	0	-	0	0	0	24
57	Minter, Mike	1997-2006	4	0	0	4	0	-	0	0	-	0	0	0	24
58	Moore, Derrick	1995	4	4	0	0	0	-	0	0	-	0	0	0	24
59	Shockey, Jeremy	2011	4	0	4	0	0	-	0	0	-	0	0	0	24
60	Whittaker, Fozzy	2014-2018	4	2	2	0	0	-	0	0	-	0	0	0	24
61	Catanzaro, Chand.	2018	0	0	0	0	5	-	5	7	-	8	0	0	22
62	Beuerlein, Steve	1996-2000	3	3	0	0	0	-	0	0	-	0	1	0	20
63	Armah, Alex	2017-2019	3	3	0	0	0	-	0	0	-	0	0	0	18
64	Gamble, Chris	2004-2012	3	0	0	3	0	-	0	0	-	0	0	0	18
65	Gettis, David	2010-2013	3	0	3	0	0	-	0	0	-	0	0	0	18
66	Goodson, Mike	2009-2011	3	3	0	0	0	-	0	0	-	0	0	0	18
67	Greene, Scott	1996-1997	3	1	2	0	0	-	0	0	-	0	0	0	18
68	Hetherington, Chris	1999-2001	3	2	1	0	0	-	0	0	-	0	0	0	18
69	Huntley, Richard	2001	3	2	1	0	0	-	0	0	-	0	0	0	18
70	Metzelaars, Pete	1995	3	0	3	0	0	-	0	0	-	0	0	0	18
71	Moore, DJ	2018-2019	3	0	3	0	0	-	0	0	-	0	0	0	18
72	Penners Iulius	2002-09-17-18	3	0	0	3	0	_	0	0	_	0	0	0	18

ALL-TIME CAREER SCORERS ————

	SCORING	YEARS	TD	TDr	TDp	TDrt	F	G - A1	Т	P.	T - AT	Г	2pt	S	PTS			SCORING	YEARS	TD	TDr	TDp	TDrt	FG -	ATT	PA	r - att	2	pt S	S PTS
73	Byrd, Damiere	2016-2018	3	0	2	1	0	-	0	0	-	0	0	0	18	-	109	Brockel, Richie	2011-2015	1	1	0	0	0 -	0	0	- (0) (6
74	Kuechly, Luke	2012-2019	2	0	0	2	0	-	0	0	-	0	0	1	14		110	Broughton, Luther	1997-1998	1	0	1	0	0 -	0	0	- (0 0) (6
75	Seidman, Mike	2003-2006	2	0	2	0	0	-	0	0	-	0	1	0	14		111	Burns, Brian	2019	1	1	0	0	0 -	0	0	- (0) (6
76	Coleman, Kurt	2015-2017	2	0	0	2	0	-	0	0	-	0	0	0	12		112	Clay, Kaelin	2017	1	0	0	1	0 -	0	0	- (0 0) (6
77	Crawford, Casey	2000-2001	2	0	1	1	0	-	0	0	-	0	0	0	12		113	Florence, Drayton	2013	1	0	0	1	0 -	0	0	- (0 0) (6
78	Davis, Eric	1996-2000	2	0	0	2	0	-	0	0	-	0	0	0	12		114	Gardner, Rod	2005	1	0	1	0	0 -	0	0	- (0 0) (6
79	Evans, Doug	1998-2001	2	0	0	2	0	-	0	0	-	0	0	0	12		115	Godfrey, Charles	2008-2014	1	0	0	1	0 -	0	0	- (0 0) (6
80	Fauria, Christian	2007	2	0	2	0	0	-	0	0	-	0	0	0	12		116	Greene, Kevin	1996; 98-99	1	0	0	1	0 -	0	0	- (0 0) (6
81	Gaines, Michael	2004-2006	2	2	0	0	0	-	0	0	-	0	0	0	12		117	Harper, Roman	2014-2015	1	0	0	1	0 -	0	0	- (0 0) (6
82	Guliford, Eric	1995	2	0	1	1	0	-	0	0	-	0	0	0	12		118	Hitchcock, Jimmy	2000-2001	1	0	0	1	0 -	0	0	- (0 0) (6
83	Kinchen, Brian	1999-2000	2	0	2	0	0	-	0	0	-	0	0	0	12		119	Hixon, Domenik	2013	1	0	1	0	0 -	0	0	- (0 0) (6
84	Manning, Jr., Ricky	2003-2005	2	0	0	2	0	-	0	0	-	0	0	0	12		120	Jarrett, Dwayne	2007-2010	1	0	1	0	0 -	0	0	- (0 0) (6
85	Marshall, Richard	2006-2010	2	0	0	2	0	-	0	0	-	0	0	0	12		121	Jones, Colin	2012-2019	1	0	0	1	0 -	0	0	- () O) (6
86	Mills, Sam	1995-1997	2	0	0	2	0	-	0	0	-	0	0	0	12		122	King, Shawn	1996-1998	1	0	0	1	0 -	0	0	- (0 0) (6
87	Murphy, Louis	2012	2	0	1	1	0	-	0	0	-	0	0	0	12		123	Kragen, Greg	1995-1997	1	0	0	1	0 -	0	0	- (0) (6
88	Norman, Josh	2011-2015	2	0	0	2	0	-	0	0	-	0	0	0	12		124	Lucas, Ken	2005-2008	1	0	0	1	0 -	0	0	- (0) (6
89	Pilares, Kealoha	2011-2012	2	0	1	1	0	-	0	0	-	0	0	0	12		125	Manhertz, Chris	2017-2019	1	0	1	0	0 -	0	0	- (0) (6
90	Smith, Torrey	2018	2	0	2	0	0	-	0	0	-	0	0	0	12		126	McKyer, Tim	1995	1	0	0	1	0 -	0	0	- (0) (6
91	Thomas, lan	2018-2019	2	0	2	0	0	-	0	0	-	0	0	0	12		127	Mills, Ernie	1997	1	0	1	0	0 -	0	0	- (0) (6
92	Wiggins, Jermaine	2002	2	0	2	0	0	-	0	0	-	0	0	0	12		128	Moorehead, Kindal	2003-07	1	0	0	1	0 -	0	0	- (0) (6
93	Chandler, Jeff	2004	0	0	0	0	0	-	2	8	-	8	0	0	8		129	Naanee, Legedu	2011	1	0	1	0	0 -	0	0	- (0) (6
94	Christian, Bob	1995-1996	1	0	1	0	0	-	0	0	-	0	2	0	8		130	Ogbonnaya, Chris	2014	1	1	0	0	0 -	0	0	- (0) (6
95	Davis, Thomas	2005-2018	0	0	0	1	0	-	0	0	-	0	0	1	8		131	Oliver, Winslow	1996-1998	1	0	0	1	0 -	0	0	- (0) (6
96	Stone, Dwight	1995-1998	1	0	0	1	0	-	0	0	-	0	0	1	8		132	Philyaw, Dino	1995-1996	1	1	0	0	0 -	0	0	- (0) (6
97	Wright, Jarius	2018-2019	1	0	1	0	0	-	0	0	-	0	0	0	8		133	Robertson, Jamal	2004-2005	1	1	0	0	0 -	0	0	- (0) (6
98	Sauerbrun, Todd	2001-2004	0	0	0	0	1	-	1	4	-	4	0	0	7		134	Shepard, Russell	2017	1	0	1	0	0 -	0	0	- (0) (6
99	Allen, Kyle	2018-2019	1	1	0	0	0	-	0	0	-	0	0	0	6		135	Smart, Rod	2002-2005	1	0	0	1	0 -	0	0	- (0) (6
100	Anderson, C.J.	2018	1	0	1	0	0	-	0	0	-	0	0	0	6		136	Thompson, Shaq	2015-2019	1	0	0	1	0 -	0	0	- (0) (6
101	Anderson, Rashard	2000-2001	1	0	0	1	0	-	0	0	-	0	0	0	6		137	Uwaezuoke, Iheanyi	2000	1	0	0	1	0 -	0	0	- (0) (6
102	Avant, Jason	2014	1	0	1	0	0	-	0	0	-	0	0	0	6		138	Vaughan, Josh	2010-2011	1	1	0	0	0 -	0	0	- (0) (6
103	Barnidge, Gary	2008-12	1	0	1	0	0	-	0	0	-	0	0	0	6			Wallace, Al	2002-2006	1	0	0	1	0 -	0	0	- (0) (6
104	Beebe, Don	1995	1	0	1	0	0	-	0	0	-	0	0	0	6		140	Wesley, Dante	2002-05; 07-09	1	0	0	1	0 -	0		- () (6
105	Bennett, Brandon	2004	1	1	0	0	0	-	0	0	-	0	0	0	6		141	White, Melvin	2013-2014	1	0	0	1	0 -	0	0	- (0) (6
106	Bersin, Brenton	2014-2017	1	0	1	0	0	-	0	0	-	0	0	0	6		142	Witherspoon, Will	2002-2005	1	0	0	1	0 -	0	0	- (0) (6
107	Bonnafon, Reggie	2019	1	1	0	0	0	-	0	0	-	0	0	0	6		143	Workman, Vince	1995	1	1	0	0	0 -	0	0	- (0) (6
108	Boston, Tre	2014-16; 19	1	0	0	1	0	-	0	0	-	0	0	0	6		144	Hardy, Greg	2010-2014	0	0	0	0	0 -	0	0	- (0 0) 2	2 4

ALL-TIME CAREER SCORERS ————

	SCORING	YEARS	TD	TDr	TDp	TDrt	FG	G - A	TT	PA	T - <i>F</i>	TT	2pt	S	PTS
145	Hilbert, Jon	2002	0	0	0	0	0	-	2	3	-	3	0	0	3
146	Addison, Mario	2012-2019	0	0	0	0	0	-	0	0	-	0	0	1	2
147	Applewhite, Antwan	2011-2012	0	0	0	0	0	-	0	0	-	0	0	1	2
148	Jackson, Donte	2018-2019	0	0	0	0	0	-	0	0	-	0	1	0	2
149	Irvin, Bruce	2019	0	0	0	0	0	-	0	0	-	0	0	1	2
150	Onatolu, Kenny	2012	0	0	0	0	0	-	0	0	-	0	0	1	2
151	Rasby, Walter	1995-1997	0	0	0	0	0	-	0	0	-	0	1	0	2
152	Rucker, Mike	1999-2007	0	0	0	0	0	-	0	0	-	0	0	1	2
153	Thomas, Hollis	2009	0	0	0	0	0	-	0	0	-	0	0	1	2
	TOTALS		926	340	514	73	614	-	742	846	-	872	24	11	8317

ALL-TIME CAREER PASSERS ————

	PLAYER	YEARS	ATT	CMP	PCT	YDS	TD	INT	SACK	YDS Lost	Rtg	300yd
1	Newton, Cam	2011-2019	3,980	2,371	59.6%	29,041	182	108	291	2,199	86.1	20
2	Delhomme, Jake	2003-2009	2,669	1,580	59.2%	19,258	120	89	154	1,158	82.6	11
3	Beuerlein, Steve	1996-2000	1,723	1,041	60.4%	12,690	86	50	191	1,109	87.7	8
4	Collins, Kerry	1995-1998	1,340	694	51.8%	8,306	47	54	79	515	66.0	5
5	Weinke, Chris	2001-2006	687	373	54.3%	3,800	14	26	42	267	61.4	2
6	Peete, Rodney	2002-2004	392	228	58.2%	2,652	15	14	34	212	76.6	3
7	Moore, Matt	2007-2010	392	227	57.9%	2,640	16	17	28	208	73.9	1
8	Allen, Kyle	2018-2019	315	195	61.9%	2,189	12	9	28	246	83.4	2
9	Clausen, Jimmy	2010-2012	299	157	52.5%	1,558	3	9	33	223	58.4	0
10	Anderson, Derek	2011-2017	168	111	66.1%	1,265	7	5	4	17	90.0	0
11	Testaverde, Vinny	2007	172	94	54.7%	952	5	6	9	46	65.8	0
12	Carr, David	2007	136	73	53.7%	635	3	5	13	74	58.3	0
13	Reich, Frank	1995	84	37	44.0%	441	2	2	12	100	58.7	1
14	Heinicke, Taylor	2018	57	35	61.4%	320	1	3	2	17	60.6	0
15	St. Pierre, Brian	2010	28	13	46.4%	173	1	2	3	23	48.7	0
16	Fasani, Randy	2002	44	15	34.1%	171	0	4	7	60	8.8	0
17	Lytle, Matt	2001	30	17	56.7%	133	1	3	3	24	39.3	0
18	Lewis, Jeff	1999-2000	35	18	51.4%	131	0	1	8	57	48.6	0
19	Trudeau, Jack	1995	17	11	64.7%	100	0	3	2	8	40.9	0
20	Basanez, Brett	2006-2008	11	6	54.5%	56	0	1	0	0	30.9	0
21	McCaffrey, Christian	2017-2019	2	1	50.0%	50	1	0	0	0	135.4	0
22	Pike, Tony	2010	12	6	50.0%	47	0	0	1	10	60.1	0

	PLAYER	YEARS	ATT	CMP	PCT	YDS	TD	INT	SACK	YDS Lost	Rtg	300yd
23	Guliford, Eric	1995	2	1	50.0%	46	0	1	0	0	56.3	0
24	Gilbert, Garrett	2018	3	2	66.7%	40	0	0	1	5	109.7	0
25	Craig, Dameyune	2001	8	4	50.0%	34	0	0	2	15	61.5	0
26	Naanee, Legedu	2011	1	1	100.0%	27	0	0	0	0	118.8	0
27	Edwards, Armanti	2010-2013	3	2	66.7%	11	0	0	0	0	72.9	0
28	McCown, Josh	2008-2009	6	1	16.7%	2	0	0	1	6	39.6	0
29	Bono, Steve	1999	1	0	0.0%	0	0	0	0	0	39.6	0
30	Brown, Dee	2001-2002	1	0	0.0%	0	0	1	0	0	0.0	0
31	Floyd, William	1998-2000	1	0	0.0%	0	0	1	0	0	0.0	0
32	Foster, DeShaun	2002-2005	1	0	0.0%	0	0	0	0	0	39.6	0
33	Huntley, Richard	2001	1	0	0.0%	0	0	0	1	0	39.6	0
34	Johnson, Keyshawn	2006	1	0	0.0%	0	0	1	0	0	0.0	0
35	LaFell, Brandon	2010-2013	1	0	0.0%	0	0	0	0	0	39.6	0
36	Palardy, Michael	2017-2019	1	0	0.0%	0	0	0	0	0	39.6	0
37	Proehl, Ricky	2003-2004	1	0	0.0%	0	0	0	0	0	39.6	0
38	Sauerbrun, Todd	2001-2004	1	0	0.0%	0	0	0	0	0	39.6	0
39	Smith, Steve	2001-2013	1	0	0.0%	0	0	0	0	0	39.6	0
40	Walter, Ken	1997-2000	2	0	0.0%	0	0	0	0	0	39.6	0
41	Workman, Vince	1995	1	0	0.0%	0	0	0	0	0	39.6	0
	TOTAL		12,630	7,314	57.9%	86,768	516	415	949	6,599	78.9	53

ALL-TIME CAREER RUSHERS ————

	PLAYER	YEARS	RSH	YDS	AVG	LONG	TDs	100-YD GAMES		PLAYER	YEARS	RSH	YDS	AVG	LONG	TDs	100-YD Games
1	Stewart, Jonathan	2008-2017	1,699	7,318	4.3	69t	51	16	32	Ismail, Raghib	1996-1998	15	154	10.3	36	1	0
2	Williams, DeAngelo	2006-2014	1,432	6,846	4.8	77	46	18	33	Weinke, Chris	2001-2006	54	148	2.7	23	6	0
3	Newton, Cam	2011-2019	934	4,806	5.1	72t	58	3	34	Brown, Corey	2014-2016	16	139	8.7	28	0	0
4	Foster, DeShaun	2002-2007	851	3,336	3.9	71	10	7	35	Sutton, Tyrell	2009-2010	25	139	5.6	32	0	0
5	McCaffrey, Christian	2017-2019	535	2,592	4.8	84t	20	10	36	Workman, Vince	1995	35	139	4.0	14	1	0
6	Biakabutuka, Tshimanga	1996-2001	611	2,530	4.1	67t	14	7	37	LaFell, Brandon	2010-2013	6	110	18.3	60	0	0
7	Davis, Stephen	2003-2005	522	2,085	4.0	40	20	7	38	Anderson, C.J.	2018	22	105	4.8	22	0	0
8	Lane, Fred	1997-1999	502	2,001	4.0	50	13	6	39	Bonnafon, Reggie	2019	11	95	8.6	59	1	0
9	Johnson, Anthony	1995-1999	482	1,795	3.7	29	7	6	40	Fasani, Randy	2002	18	95	5.3	19	0	0
10	Goings, Nick	2001-2008	400	1,470	3.7	57t	6	5	41	Thomas, Blair	1995	22	90	4.1	13	0	0
11	Tolbert, Mike	2012-2016	289	992	3.4	29	13	0	42	Hetherington, Chris	1999-2001	30	84	2.8	14	2	0
12	Hoover, Brad	2000-2009	284	961	3.4	35	3	1	43	Reaves, Darrin	2014	31	78	2.5	9	0	0
13	Moore, Derrick	1995	195	740	3.8	53t	4	2	44	Muhammad, Muhsin	1996-2004	11	64	5.8	20	0	0
14	Smith, Lamar	2002	209	737	3.5	59	7	1	45	Baldwin, Randy	1995	23	61	2.7	9	0	0
15	Huntley, Richard	2001	165	665	4.0	25	2	1	46	Smart, Rod	2002-2005	27	61	2.3	6	0	0
16	Whittaker, Fozzy	2014-2018	121	536	4.4	25	2	1	47	Carr, David	2007	17	59	3.5	15	0	0
17	Goodson, Mike	2009-2011	125	501	4.0	45	3	2	48	Clausen, Jimmy	2010-2012	23	57	2.5	11	0	0
18	Artis-Payne, Cameron	2015-2018	118	491	4.2	43	5	0	49	Harris, Joey	2004	15	53	3.5	19	0	0
19	Smith, Steve	2001-2013	57	387	6.8	39	2	0	50	Ogbonnaya, Chris	2014	14	50	3.6	9	1	0
20	Brown, Dee	2002	102	360	3.5	24	4	1	51	Robertson, Jamal	2004-2005	14	41	2.9	11	1	0
21	Beuerlein, Steve	1996-2000	109	305	2.8	20	3	0	52	Allen, Kyle	2018-2019	19	40	2.1	10	1	0
22	Delhomme, Jake	2003-2009	152	260	1.7	13	5	0	53	Philyaw, Dino	1996	12	38	3.2	8	1	0
23	Collins, Kerry	1995-1998	107	217	2.0	21	4	0	54	Lewis, Jeff	1999-2000	12	37	3.1	19	0	0
24	Griffith, Howard	1995-1996	77	204	2.6	15	2	0	55	Wright, Jarius	2018-2019	3	32	10.7	34	0	0
25	Moore, DJ	2018-2019	15	197	13.1	32	0	0	56	Heinicke, Taylor	2018	5	31	6.2	19	0	0
26	Samuel, Curtis	2017-2019	18	194	10.8	33	3	0	57	Vaughan, Josh	2010-2011	10	31	3.1	9	1	0
27	Ginn Jr., Ted	2013, 15-16	22	187	8.5	43	0	0	58	Carruth, Rae	1996-1999	7	27	3.9	6	0	0
28	Oliver, Winslow	1996-1998	48	183	3.8	16	0	0	59	Clay, Kaelin	2017	2	27	13.5	29	0	0
29	Floyd, William	1998-2000	79	182	2.3	16	7	0	60	Moore, Matt	2007-2010	20	27	1.4	8	0	0
30	Christian, Bob	1995-1996	41	158	3.9	17	0	0	61	Bates, Michael	1996-2000	8	25	3.1	12	0	0
31	Greene, Scott	1996-1997	45	157	3.5	10t	1	0	62	Armah, Alex	2017-2019	13	24	1.8	4	3	0

ALL-TIME CAREER RUSHERS —

	PLAYER	YEARS	RSH	YDS	AVG	LONG	TDs	100-YD GAMES
63	Craig, Dameyune	1999-2001	5	24	4.8	13	0	0
64	Shelton, Eric	2005-2006	8	23	2.9	9	0	0
65	Anderson, Derek	2011-2017	25	22	0.9	8	0	0
66	Fiammetta, Tony	2009-2010	7	22	3.1	11	0	0
67	Testaverde, Vinny	2007	9	22	2.4	16	0	0
68	Metcalf, Eric	1999	2	20	10.0	17	0	0
69	Montgomery, Joe	2002	7	20	2.9	5	0	0
70	Shepard, Russell	2017	2	19	9.5	11	0	0
71	Carter, Drew	2004-2007	2	18	9.0	11	0	0
72	Bennett, Brandon	2004	6	17	2.8	11	1	0
73	Cadet, Travaris	2018	11	17	1.5	5	0	0
74	Pilares, Kealoha	2011-2012	1	17	17.0	5	0	0
75	Cotchery, Jerricho	2014-2015	1	16	16.0	16	0	0
76	Jeffers, Patrick	1999-2001	2	16	8.0	23	0	0
77	Adams, Joe	2012	3	13	4.3	5	0	0
78	Brockel, Richie	2011-2015	4	13	3.3	7t	1	0
79	Peete, Rodney	2002-2004	23	13	0.6	10	0	0
80	Byrd, Damiere	2016-2018	1	12	12.0	12	0	0
81	Edwards, Armanti	2010-2013	2	12	6.0	7	0	0
82	Hoard, Leroy	1996	5	11	2.2	5	0	0
83	Jarrett, Dwayne	2007-2010	1	11	11.0	11	0	0
84	Felton, Jerome	2011	3	10	3.3	4	0	0
85	Scarlett, Jordan	2019	4	9	2.3	6	0	0
86	Stone, Dwight	1995-1998	2	9	4.5	6	0	0
87	Lytle, Matt	2001	2	8	4.0	4	0	0
88	Barner, Kenjon	2013	6	7	1.2	2	0	0
89	Colbert, Kerry	2004-2007	1	6	6.0	6	0	0
90	Jones, Colin	2012-2019	1	5	5.0	5	0	0
91	Senn, Jordan	2010-2013	1	5	5.0	5	0	0
92	Smith, Armond	2012-2013	7	5	0.7	5	0	0
93	Johnson, Keyshawn	2006	1	4	4.0	4	1	0
93	Murphy, Louis	2012	1	3	3.0	3	0	0

	PLAYER	YEARS	RSH	YDS	AVG	LONG	TDs	100-YD GAMES
94	Haynes, Alex	2007	3	3	1.0	3	0	0
95	Murphy, Louis	2012	1	3	3.0	3	0	0
96	Reich, Frank	1995	1	3	3.0	3	0	0
97	Basanez, Brett	2006	1	2	2.0	2	0	0
98	Gettis, David	2010-2012	3	2	0.7	19	0	0
99	Guliford, Eric	1995	2	2	1.0	1	0	0
100	Avant, Jason	2014	1	1	1.0	1	0	0
101	Green, Willie	1995-1996	1	1	1.0	1	0	0
102	Proehl, Ricky	2003-2005	2	1	0.5	9	0	0
103	Baker, Jason	2005-2011	1	0	0.0	0	0	0
104	Poole, Tauren	2014	1	0	0.0	0	0	0
105	Sauerbrun, Todd	2001-2004	1	0	0.0	0	0	0
106	Nortman, Brad	2012-2015	1	-1	-1.0	-1	0	0
107	Webb, Joe	2014-2016	1	-1	-1.0	-1	0	0
108	Bono, Steve	1999	2	-2	-1.0	-1	0	0
109	Byrd, Isaac	2000-2002	2	-2	-1.0	-2	0	0
110	Presley, De'Andre	2014	1	-2	-2.0	-2	0	0
111	Rosario, Dante	2007-2010	1	-2	-2.0	-2	0	0
112	McCown, Josh	2008	4	-3	-0.8	0	0	0
113	Carrier, Mark	1995-1998	3	-4	-1.3	4	0	0
114	Hankton, Karl	2000-2006	2	-4	-2.0	2	0	0
115	Nakamura, Haruki	2012	1	-4	-4.0	-4	0	0
116	Walter, Ken	1997-2000	5	-5	-1.0	-5	0	0
	TOTAL		11,082	45,968	4.1	77	337	94

———— ALL-TIME CAREER RECEIVERS —————

	PLAYER	YEARS	REC	YDS	AVG	LONG	TDs	100-YD GAMES		PLAYER	YEARS	REC	YDS	AVG	LONG	TDs	100-YD GAMES
1	Smith, Steve	2001-2013	836	12,197	14.6	80t	67	43	32	Johnson, Keyshawn	2006	70	815	11.6	40	4	1
2	Muhammad, Muhsin	1996-04; 2008-09	696	9,255	13.3	72t	50	27	33	Dickson, Ed	2014-2017	67	807	12.0	64	5	1
3	Olsen, Greg	2011-2019	602	6,352	10.6	78t	39	11	34	Carruth, Rae	1997-1999	62	804	13.0	52	4	2
4	Walls, Wesley	1996-2002	324	3,902	12.0	54	44	3	35	Biakabutuka, Tshimanga	1996-2001	77	789	10.2	47	3	0
5	Carrier, Mark	1995-1998	176	2,547	14.5	66t	13	5	36	Tolbert, Mike	2012-2016	94	771	8.2	40	6	0
6	Benjamin, Kelvin	2014-2017	168	2,424	14.4	51	18	5	37	Wright, Jarius	2018-2019	59	637	10.8	33	1	0
7	LaFell, Brandon	2010-2013	167	2,385	14.3	91t	13	2	38	Gettis, David	2010-2012	37	508	13.7	88	3	1
8	Funchess, Devin	2015-2018	161	2,233	13.9	52	21	2	39	Naanee, Legedu	2011	44	467	10.6	28	1	0
9	Ginn Jr., Ted	2013, 2015-2016	134	2,047	15.3	88t	19	2	40	Shockey, Jeremy	2011	37	455	12.3	29	4	0
10	McCaffrey, Christian	2017-2019	246	2,035	8.3	38	14	4	41	Guliford, Eric	1995	29	444	15.3	49	1	0
11	Hayes, Donald	1998-2001	132	1,855	14.1	56t	7	2	42	Jarrett, Dwayne	2007-2010	35	428	12.2	30t	1	0
12	Ismail, Raghib	1996-1998	117	1,657	14.2	62	10	5	43	Floyd, William	1998-2000	62	416	6.7	25	2	0
13	Williams, DeAngelo	2006-2014	178	1,621	9.1	72t	7	1	44	Bersin, Brenton	2014-2017	32	415	13.0	30	1	0
15	Moore, DJ	2018-2019	117	1,567	13.4	82	3	3	45	Whittaker, Fozzy	2014-2018	47	397	8.4	28t	2	0
14	Green, Willie	1995-1996	93	1,496	16.1	89t	9	5	46	Murphy, Louis	2012	25	336	13.4	55	1	0
16	Colbert, Keary	2004-2007	109	1,424	13.1	63	7	2	47	Gaines, Michael	2004-2006	31	335	10.8	38	2	0
17	Mangum, Kris	1997-2006	151	1,424	9.4	35	9	0	48	Thomas, Ian	2018-2019	36	333	9.3	31	2	0
18	Proehl, Ricky	2003-2005	86	1,327	15.4	69	8	2	49	Goodson, Mike	2009-2011	43	329	7.7	32	0	0
19	Stewart, Jonathan	2008-2017	162	1,295	8.0	55t	7	1	50	Barnidge, Gary	2008-2012	18	320	17.8	55	1	0
20	Jeffers, Patrick	1999-2001	77	1,209	15.7	88t	12	5	51	Griffith, Howard	1995-1996	38	286	7.5	21	2	0
22	Samuel, Curtis	2017-2019	92	1,072	11.7	53t	9	0	52	Greene, Scott	1996-1997	42	284	6.8	25	2	0
21	Cotchery, Jerricho	2014-2015	87	1,065	12.2	59	4	0	53	Lane, Fred	1997-1999	43	275	6.4	23	0	0
23	Hoover, Brad	2000-2009	145	1,046	7.2	34	6	0	54	Hankton, Karl	2000-2006	20	267	13.4	31	0	0
24	Brown, Corey	2014-2016	79	1,019	12.9	47t	7	0	55	Christian, Bob	1995-1996	29	255	8.8	23	1	0
25	Foster, DeShaun	2002-2007	126	996	7.9	47	4	0	56	Hetherington, Chris	1999-2001	37	240	6.5	19	1	0
26	Carter, Drew	2004-2007	71	977	13.8	49	8	2	57	Davis, Stephen	2003-2005	21	236	11.2	25	0	0
27	King, Jeff	2006-2010	112	923	8.2	31	9	0	58	Shepard, Russell	2017	17	202	11.9	40t	1	0
28	Byrd, Isaac	2000-2002	73	897	12.3	42	4	0	59	Avant, Jason	2014	21	201	9.6	22	1	0
29	Rosario, Dante	2007-2010	82	894	10.9	54	5	0	60	Oliver, Winslow	1996-1998	21	191	9.1	29	0	0
30	Goings, Nick	2001-2008	110	880	8.0	37	3	0	61	Smith, Torrey	2018	17	190	11.2	35	2	0
31	Johnson, Anthony	1995-1999	103	816	7.9	55	2	0	62	Hackett, DJ	2008	13	181	13.9	37	0	0

- ALL-TIME CAREER RECEIVERS ————

	PLAYER	YEARS	REC	YDS	AVG	LONG	TDs	100-YD GAMES		PLAYER	YEARS	REC	YDS	AVG	LONG	TDs	100-YD Games
63	Metzelaars, Pete	1995	20	171	8.6	27	3	0	95	Newton, Cam	2011-2019	1	33	33.0	27	0	0
64	Smith, Lamar	2002	20	167	8.4	58	0	0	96	Campbell, Matt	1995-2000	3	32	10.7	12	0	0
65	Broughton, Luther	1997-1998; 2001	8	164	20.5	68t	1	0	97	Jones, Mark	2008	2	32	16.0	19	0	0
66	Seidman, Mike	2003-2006	18	158	8.8	27	2	0	98	Reaves, Darrin	2014	5	31	6.2	16	0	0
67	Beebe, Don	1995	14	152	10.9	24	1	0	99	Hartsock, Ben	2011-2013	2	30	15.0	25	0	0
68	Metcalf, Eric	1999	11	133	12.1	33	0	0	100	Brockel, Richie	2011-2015	4	25	6.3	12	0	0
69	Sutton, Tyrell	2009-2010	18	132	7.3	14	0	0	101	Anderson, C.J.	2018	1	24	24.0	24	1	0
70	Byrd, Damiere	2016-2018	12	129	10.8	21	2	0	102	Felton, Jerome	2011	2	24	12.0	17	0	0
71	Mills, Ernie	1997	11	127	11.5	37	1	0	103	Hogan, Chris	2019	3	24	8.0	12	0	0
72	Wiggins, Jermaine	2002-2003	16	125	7.8	23	2	0	104	Thomas, Blair	1995	3	24	8.0	14	0	0
73	Edwards, Armanti	2010-2013	5	121	24.2	82	0	0	105	Tillman, Lawyer	1995	2	22	11.0	12	0	0
74	Clowney, David	2010	6	102	17.0	31	0	0	108	Webb, Joe	2014-2016	2	19	9.5	16	0	0
75	Huntley, Richard	2001	21	101	4.8	23	1	0	107	Bonnafon, Reggie	2019	4	18	4.5	7	0	0
76	Artis-Payne, Cameron	2015-2018	10	86	8.6	20	0	0	108	Stone, Dwight	1995-1998	2	18	9.0	11	0	0
77	Brown, Dee	2002	17	86	5.1	15	1	0	109	Smart, Rod	2002-2005	4	16	4.0	5	0	0
78	Gardner, Rod	2005	9	84	9.3	15	1	0	110	Dyson, Kevin	2003	2	15	7.5	9	0	0
79	Manhertz, Chris	2016-2019	5	79	15.8	50t	1	0	111	Haynes, Alex	2007	3	14	4.7	6	0	0
80	Workman, Vince	1995	13	74	5.7	14	0	0	112	Moore, Derrick	1995	4	12	3.0	5	0	0
81	Moore, Kenny	2008-2009	6	59	9.8	22	0	0	113	Armah, Alex	2017-2019	3	11	3.7	5	0	0
82	Clay, Kaelin	2017	5	57	11.4	15	0	0	114	Barner, Kenjon	2013, 2018	3	10	3.3	5	0	0
83	Crawford, Casey	2000-2001	5	57	11.4	16	1	0	115	Simonson, Scott	2015-2017	1	10	10.0	10	0	0
84	Hixon, Domenik	2013	7	55	7.9	14t	1	0	116	White, DeAndrew	2019	1	8	8.0	8	0	0
85	Kinchen, Brian	1999-2000	6	52	8.7	26t	2	0	117	Adams, Joe	2012	1	7	7.0	7	0	0
86	Rasby, Walter	1995-1997	6	48	8.0	15	0	0	118	Martin, Charly	2009-2010	1	6	6.0	6	0	0
87	Uwaezuoke, Iheanyi	2000	4	46	11.5	21	0	0	119	Shelton, Eric	2006	1	6	6.0	6	0	0
88	Williams, Brandon	2013-2015	4	44	11.0	16	0	0	120	•	2018	1	5	5.0	5	0	0
89	Pilares, Kealoha	2011-2012	2	42	21.0	36t	1	0	121	Ajirotutu, Seyi	2011	1	4	4.0	4	0	0
90	Bates, Michael	1996-2000	6	40	6.7	23	0	0	122	Craig, Dameyune	1999-2001	2	4	2.0	4	0	0
91	Fauria, Christian	2007	5	39	7.8	16	2	0	123	Dennis, Mark	1995-1996	1	3	3.0	3	0	0
92	Biddle, Taye	2006	3	37	12.3	22	0	0	124	Gross, Jordan	2003-13	0	1	0.0	1	0	0
93	Robinson, Ryne	2007-2008	4	35	8.8	12	0	0	125	Collins, Kerry	1995-1998	1	-11	-11.0	-11	0	0
94	Fiammetta, Tony	2009-2010	5	34	6.8	11	0	0		TOTAL		7,404	86,764	11.7	91t	516	137

ALL-TIME CAREER INTERCEPTORS ———

	PLAYER	YEARS	INTS	YDS	AVG	LG	TDs		PLAYER	YEARS	INTS	YDS	AVG	LG	TDs
1	Gamble, Chris	2004-2012	27	326	12.1	61t	2	31	Wallace, Al	2002-2006	4	96	24.0	53	0
2	Davis, Eric	1996-2000	25	226	9.0	56t	2	31	Brady, Jeff	1998	4	85	21.3	43	0
3	Kuechly, Luke	2012-2019	18	153	8.5	32t	1	31	Branch, Colin	2003-2006	4	79	19.8	76	0
4	Minter, Mike	1997-2006	17	421	24.8	62	4	31	Mitchell, Mike	2013	4	63	15.8	38	0
5	Marshall, Richard	2006-2010	14	315	22.5	73	2	31	Harper, Roman	2014-2015	4	43	10.8	31t	1
5	Evans, Doug	1998-2001	14	162	11.6	49	1	37	McKyer, Tim	1995	3	99	33.0	96t	1
7	Lucas, Ken	2005-2008	13	158	12.2	43	0	37	McCree, Marlon	2005	3	73	24.3	46	0
7	Davis, Thomas	2005-2018	13	79	6.1	31	0	37	White, Melvin	2013-2014	3	32	10.7	23	0
9	Godfrey, Charles	2008-2014	11	179	16.3	38	1	37	Cook, Toi	1996-1997	3	28	9.3	22	0
9	Coleman, Kurt	2015-2017	11	146	13.3	37	2	37	Worley, Daryl	2016-2017	3	22	7.3	22	0
9	Grant, Deon	2000-2003	11	137	12.5	43	0	37	Cooper, Deke	2002; 2007	3	19	6.3	19	0
12	Beason, Jon	2007-2013	9	107	11.9	44	0	37	Jones, Colin	2012-2019	3	15	5.0	10	0
12	Manning, Ricky	2003-2005	9	99	11.0	30	1	37	Anderson, James	2006-2012	3	6	2.0	5	0
14	Bradberry, James	2016-2019	8	53	6.6	29	0	37	Lester, Robert	2013-2014	3	5	1.7	5	0
14	Munnerlyn, Captain	2009-13; 17-18	8	232	29.0	74t	5	46	Cason, Antoine	2014	2	81	40.5	80	0
16	Norman, Josh	2012-2015	7	172	24.6	46t	2	46	Cockrell, Ross	2018-2019	2	70	35.0	37	0
16	Maxie, Brett	1995-1996	7	94	13.4	49	0	46	Fields, Mark	2002-2004	2	51	25.5	30	0
16	Witherspoon, Will	2002-2005	7	93	13.3	35	1	46	Florence, Drayton	2013	2	40	20.0	38t	1
16	Cota, Chad	1995-1997	7	91	13.0	35	0	46	Nakamura, Haruki	2012	2	39	19.5	21	0
16	Jackson, Donte	2018-2019	7	25	3.6	25	0	46	Buckner, Brentson	2001-2005	2	37	18.5	29	0
16	Mills, Sam	1995-1997	7	86	12.3	36t	1	46	Alexander, Brent	1998-1999	2	18	9.0	18	0
16	Martin, Sherrod	2009-2012	7	85	12.1	34	0	46	Greene, Kevin	1996,98-99	2	18	9.0	18	0
23	Hitchcock, Jimmy	2000-2001	6	181	30.2	88t	1	46	Wells, Dean	1999-2001	2	15	7.5	14	0
23	Peppers, Julius	2002-09; 2017-18	6	177	29.5	97	2	46	McDaniel, Emmanuel	2002	2	13	6.5	13	0
23	Terrell, Pat	1995-1997	6	39	6.5	21	0	46	Cousin, Terry	2002	2	4	2.0	4	0
26	Morgan, Dan	2001-2007	5	56	11.2	22	0	46	Gilbert, Sean	1998-2002	2	4	2.0	4	0
26	Adams, Mike	2017-2018	5	53	10.6	40	0	46	Benwikere, Bené	2014-2016	2	1	0.5	1	0
26	Harris, Chris	2007-2009	5	49	9.8	30	0	46	Williams, Shaun	2006	2	1	0.5	1	0
26	Poole, Tyrone	1995-1997	5	43	8.6	35	0	46	Tillman, Charles	2015	2	0	0.0	0	0
26	Howard, Reggie	2001-2003	5	37	7.4	16	0	61	Stanford, R.J.	2010-2011	1	53	53.0	53	0
31	Boston, Tre	2014-2016; 2019	4	133	33.3	84t	1	61	Smith, Rod	1995-96,97-98	1	43	43.0	43	0

	PLAYER	YEARS	INTS	YDS	AVG	LG	TDs
61	Lofton, Steve	1995-96,98-99	1	42	42.0	42	0
61	Reid, Eric	2018-2019	1	39	39.0	39	0
61	DeCoud, Thomas	2014	1	35	35.0	35	0
61	McDowell, Bubba	1995	1	33	33.0	33	0
61	Kragen, Greg	1995-1997	1	29	29.0	29	0
61	Edwards, Dwan	2012-2015	1	27	27.0	27	0
61	Richardson, Damien	1998-2004	1	27	27.0	27	0
61	McClain, Robert	2010; 15-16	1	24	24.0	24	0
61	Veland, Tony	1998	1	24	24.0	24	0
61	Allen, Brian	2002-2004	1	21	21.0	21	0
61	Senn, Jordan	2009-2013	1	21	21.0	21	0
61	Nelson, Jonathan	2011	1	20	20.0	20	0
61	Williams, Teddy	2015-2017	1	19	19.0	19	0
61	Moorehead, Kindal	2003-2007	1	17	17.0	17	1
61	Thompson, Shaq	2015-2019	1	12	12.0	12	0
61	Barrow, Micheal	1997-1999	1	10	10.0	10	0
61	Burton, Shane	2002-2003	1	10	10.0	10	0
61	Hawkins, Artrell	2004	1	9	9.0	9	0
61	Kesier, Thomas	2011-2012	1	9	9.0	9	0
61	Klein, A.J.	2013-2015	1	8	8.0	8	0
61	Morton, Christian	2006	1	8	8.0	8	0
61	Ealy, Kony	2014-2016	1	7	7.0	7	0
61	McGill, Lenny	1998	1	6	6.0	6	0
61	Johnson, Ed	2010	1	5	5.0	5	0
61	Manuel, Marquand	2007	1	4	4.0	4	0
61	Lloyd, Greg	1998	1	3	3.0	3	0
61	King, Shawn	1995-1998	1	1	1.0	1	0
61	Lathon, Lamar	1995-1998	1	1	1.0	1	0
61	Anderson, Rashard	2000-2001	1	0	0.0	0	0
61	Brown, Everette	2009-2010	1	0	0.0	0	0
61	Diggs, Na'il	2006-2009	1	0	0.0	0	0
61	Elliott, Javien	2019	1	0	0.0	0	0

	PLAYER	YEARS	INTS	YDS	AVG	LG	TDs
61	Navies, Hannibal	2000-2002	1	0	0.0	0	0
61	Obada, Efe	2018-2019	1	0	0.0	0	0
61	Pieri, Damon	1995-1997	1	0	0.0	0	0
61	Robinson, Eugene	2000	1	0	0.0	0	0
61	Rucker, Mike	1999-2007	1	0	0.0	0	0
61	Thomas, Josh	2011-13	1	0	0.0	0	0
61	Towns, Lester	2000-2003	1	0	0.0	0	0
61	Williams, Jay	2000-2002	1	0	0.0	0	0
61	Woodall, Lee	2000	1	0	0.0	0	0
61	Pugh, Jordan	2010-2011	1	-2	-2.0	-2	0
	TOTAL		398	5,503	13.8	97	31

THE LAST TIME

500 YARDS TOTAL OFFENSE

By Panthers: 548 vs. Miami 11/13/17

Playoffs: Has never happened

By Opponents: 534 at Seattle 12/4/16

Playoffs: Has never happened

400 YARDS TOTAL OFFENSE

By Panthers: 401 at Green Bay 11/10/19

Playoffs: 467 vs. Arizona 1/24/16

By Opponents: 407 at Tampa Bay (London) 10/13/19

Playoffs: 410 at New Orleans 1/7/18

200 YARDS RUSHING OFFENSE

By Panthers: 285 vs. Jacksonville 10/6/19 Playoffs: 223 at New York Giants 1/8/06 By Opponents: 232 at San Francisco 10/27/19

Playoffs: 201 at Green Bay 1/12/97

300 YARDS PASSING IN A GAME BY A PLAYER

By Panthers: 325, Kyle Allen vs. Atlanta 11/17/19 Playoffs: 335, Cam Newton vs. Arizona 1/24/16

By Opponents: 311, Matt Ryan vs. Atlanta 11/17/19
Playoffs: 376, Drew Brees at New Orleans 1/7/18

400 YARDS PASSING IN A GAME BY A PLAYER

By Panthers: 432. Cam Newton vs. Green Bay 9/18/11

Playoffs: Has never happened

By Opponents: 400, Jamies Winston at Tampa Bay (London) 10/13/19

Playoffs: Has never happened

3 TOUCHDOWN PASSES IN A GAME BY A PLAYER

By Panthers: Kyle Allen at Arizona 9/22/19 Playoffs: Jake Delhomme at Chicago 1/15/06

By Opponents: Ben Roethlisberger at Pittsburgh 11/8/18

Playoffs: Russell Wilson vs. Seattle 1/17/16

4 TOUCHDOWN PASSES IN A GAME BY A PLAYER

By Panthers: Kyle Allen at Arizona 9/22/19

Playoffs: Has never happened

By Opponents: Ben Roethlisberger at Pittsburgh 11/8/18

Playoffs: Has never happened

5 TOUCHDOWN PASSES IN A GAME BY A PLAYER

By Panthers: Cam Newton at New York Giants 12/20/15

Playoffs: Has never happened

By Opponents: Ben Roethlisberger at Pittsburgh 11/8/18

Playoffs: Has never happened

100 YARDS RECEIVING IN A GAME BY A PLAYER

By Panthers: 121, Christian McCaffrey vs. Atlanta 11/17/19
Playoffs: 107, Greg Olsen and 101, Christian McCaffrey at New Orleans

1/7/10

1///10

By Opponents: 143, Calvin Ridley vs. Atlanta 11/17/19

200 YARDS RECEIVING IN A GAME BY A PLAYER

By Panthers: 201, Steve Smith vs. Minnesota 10/30/05

Playoffs: 218, Steve Smith at Chicago 1/15/06

By Opponents: 300, Julio Jones at Atlanta 10/2/16

Playoffs: Has never happened

100 YARDS RECEIVING IN A GAME BY TWO PLAYERS

By Panthers: 122, Greg Olsen and 108, Kelvin Benjamin vs. San

Francisco 9/18/16

Playoffs: 107, Greg Olsen and 101, Christian McCaffrey at New Orleans 1/7/18

By Opponents: 107, Tyler Lockett and 103, David Moore vs. Seattle

11/25/18

Playoffs: Has never happened

100 YARDS RECEIVING IN A GAME BY TWO PLAYERS AND 100 YARDS RUSHING BY A PLAYER

By Panthers: 122, Greg Olsen and 108, Kelvin Benjamin; and 100,

Fozzy Whittaker vs. San Francisco 9/18/16

Playoffs: 135, Steve Smith and 103, Muhsin Muhammad

vs. Dallas 1/3/04 and 104, Stephen Davis

By Opponents: Has never happened Playoffs: Has never happened

100 YARDS RECEIVING IN A GAME BY TWO Players, 100 Yards Rushing by a player and 300 Yards Passing by a player in a game

By Panthers: 122, Greg Olsen and 108, Kelvin Benjamin; 100, Fozzy

Whittaker; and 353, Cam Newton vs. San Francisco

9/18/16

Playoffs: Has never happened

By Opponents: Chris Carter (138) and Randy Moss (106)

receiving; Robert Smith (103) rushing; and Daunte Culpepper (357) passing at

Minnesota 11/19/00

Playoffs: Has never happened

100 YARDS RECEIVING AND 100 YARDS RUSHING BY SAME PLAYER IN A GAME

By Panthers: Christian McCaffrey (125 rush, 112 receiving) vs. Seattle

11/25/18

Playoffs: Has never happened
By Opponents: Has never happened
Playoffs: Has never happened

50 YARDS RECEIVING, 50 YARDS RUSHING, 50 YARDS PASSING BY SAME Player in a game

By Panthers: Christian McCaffrey (53 rush, 67 receiving, 50 passing)

vs. New Orleans 12/17/18

Playoffs: Has never happened
By Opponents: Has never happened
Playoffs: Has never happened

3 TOUCHDOWN RECEPTIONS IN A GAME BY A PLAYER

By Panthers: Steve Smith vs. Houston 9/16/07

Playoffs: Has never happened

By Opponents: Hakeem Nicks at New York Giants 9/12/10

Playoffs: Has never happened

100 YARDS RUSHING IN A GAME BY A PLAYER

By Panthers: 108, Christian McCaffrey at Green Bay 11/10/19

Playoffs: 106, Jonathan Stewart vs. Seattle 1/17/16

By Opponents: 105, Tevin Coleman at San Francisco 10/27/19

Playoffs: 132, Shaun Alexander at Seattle 1/22/06

100 YARDS RUSHING IN A GAME BY TWO PLAYERS

By Panthers: 152, DeAngelo Williams and 110, Jonathan

Stewart at Tampa Bay 10/18/09

Playoffs: Has never happened

By Opponents: 147, Le'Veon Bell and 118, LeGarrette Blount vs.

Pittsburgh 9/21/14

Playoffs: Has never happened

100 YARDS RUSHING IN A GAME BY TWO PLAYERS AND 100 YARDS RECEIVING BY A PLAYER

By Panthers: 186, DeAngelo Williams and 115, Jonathan

Stewart and 117, Steve Smith vs. Tampa Bay

12/8/08

Playoffs: Has never happened
By Opponents: Has never happened
Playoffs: Has never happened

200 YARDS RUSHING IN A GAME BY A PLAYER

By Panthers: 210, DeAngelo Williams at New Orleans 12/30/12

Playoffs: Has never happened

By Opponents: 205, Matt Forte at Chicago 10/2/11

Playoffs: Has never happened

3 TOUCHDOWNS RUSHING IN A GAME BY A PLAYER

By Panthers: Jonathan Stewart vs. Minnesota 12/10/17

Playoffs: Has never happened

By Opponents: Aaron Jones at Green Bay 11/10/19

Playoffs: Has never happened

4 TOUCHDOWNS RUSHING IN A GAME BY A PLAYER

By Panthers: DeAngelo Williams at NY Giants 12/21/08

Playoffs: Has never happened

By Opponents: Tevin Coleman at San Francisco 10/27/19

Playoffs: Has never happened

2 INTERCEPTIONS IN A GAME BY A PLAYER

By Panthers: James Bradberry at Tampa Bay (London) 10/13/19

Playoffs: Kurt Coleman vs. Arizona 1/24/16
By Opponents: Robert Alford at Atlanta 10/2/16

Playoffs: Has never happened

3 INTERCEPTIONS IN A GAME BY A PLAYER

By Panthers: Deon Grant at Minnesota 9/22/02
Playoffs: Ricky Manning at Philadelphia 1/18/04
Pty Opponents Andrew Adams at Tampa Psy 12/2

By Opponents: Andrew Adams at Tampa Bay 12/2/18

Playoffs: Has never happened

3 OR MORE SACKS IN A GAME BY A PLAYER

By Panthers: 3, Mario Addison at Arizona 9/22/19

Playoffs: 3, Kony Ealy vs. Denver 2/7/16

By Opponents: 3, Nick Bosa at San Francisco 10/27/19

Playoffs: Has never happened

PUNT RETURNED FOR A TOUCHDOWN IN A GAME BY A PLAYER

By Panthers: 60, Kaelin Clay at New York Jets 11/26/17

Playoffs: 59, Steve Smith at Seattle 1/22/06

By Opponents: 78, Kenjon Barner vs. Atlanta 11/17/19

Playoffs: Has never happened

2 PUNTS RETURNED FOR A TOUCHDOWN IN A GAME BY A PLAYER

By Panthers: 87, 61 Steve Smith vs. Cincinnati 12/8/02

Playoffs: Has never happened

By Opponents: 82, 75 Darrien Gordon at Denver 11/9/97

Playoffs: Has never happened

KICKOFF RETURNED FOR A TOUCHDOWN IN A GAME BY A PLAYER

By Panthers: 103, Damiere Byrd vs. Tampa Bay 12/24/17

Playoffs: Has never happened

By Opponents: 99, Andre Roberts vs. Washington 11/22/15

Playoffs: Has never happened

INTERCEPTION RETURNED FOR A TOUCHDOWN IN A GAME BY A PLAYER

By Panthers: 8, Kurt Coleman at Atlanta 10/2/16 Playoffs: 22, Luke Kuechly vs. Arizona 1/24/16

By Opponents: 76, Eddie Jackson at Chicago 10/22/17 Playoffs: 90. Kam Chancellor at Seattle 1/10/15

FUMBLE RETURNED FOR A TOUCHDOWN IN A GAME BY A PLAYER

By Panthers: Brian Burns vs. Jacksonville, 10/6/19

Playoffs: Has never happened

By Opponents: Eddie Jackson at Chicago 10/22/17

Playoffs: Malik Jackson vs. Denver 2/7/16

TWO DEFENSIVE RETURNS FOR TOUCHDOWN IN A GAME

By Panthers: Kurt Coleman 36-yard interception return, Luke Kuechly

32-yard interception return at Dallas 11/26/15

Playoffs: Has never happened

By Opponents: Eddie Jackson 75-yard fumble return, Eddie Jackson 76-yard

interception return at Chicago 10/22/17

Playoffs: Has never happened

PUNT BLOCKED

By Panthers: Jermaine Carter, Jr. blocks Johnny Hekker vs. Los Angeles

Rams 9/8/19

Playoffs: Has never happened

By Opponents: Adam Thielen blocks Brad Nortman, returned for

touchdown and Jasper Brinkley blocks Brad Nortman, returned for touchdown by Everson Griffen at Minnesota

11/30/14

Playoffs: Has never happened

PUNT BLOCKED FOR A TOUCHDOWN

By Panthers: Michael Bates blocks Matt Turk recovered by

Dwight Stone in end zone vs. Washington 12/13/98

Playoffs: Has never happened

By Opponents: Adam Thielen blocks Brad Nortman, returned for

touchdown and Jasper Brinkley blocks Brad Nortman, returned for touchdown by Everson Griffen at Minnesota

11/30/14

Playoffs: Has never happened

PUNT BLOCKED FOR A SAFETY

By Panthers: Greg Hardy blocks Matt Dodge punt out of end

zone at New York Giants 9/12/10

Playoffs: Has never happened
By Opponents: Has never happened
Playoffs: Has never happened

PAT KICK MISSED

By Panthers: Joey Slye vs. Jacksonville 10/6/19

Playoffs: John Kasay at Chicago 1/15/06

By Opponents: Greg Joseph at Cleveland 12/9/18

Playoffs: Has never happened

PAT KICK BLOCKED

By Panthers: Julius Peppers blocks Matt Bryant kick vs. Tampa Bay 12/8/08

Playoffs: Has never happened

By Opponents: Dane Cruikshank blocks Joey Slye kick vs. Tennessee

11/3/19

Playoffs: Has never happened

BLOCKED PAT RETURNED FOR TWO POINT CONVERSION

By Panthers: Has never happened Playoffs: Has never happened

By Opponents: Stephone Anthony returns Graham Gano PAT attempt

blocked by Kevin Williams at New Orleans 12/06/15

Playoffs: Has never happened

SAFETY SCORED

By Panthers: Bruce Irvin sacked Jimmy Garoppolo in the end zone

at San Francisco 10/27/19

Playoffs: Has never happened

By Opponents: Cam Newton sacked in the end zone by Danielle Hunter

vs. Minnesota 9/25/16

Playoffs: Brad Nortman tackled in the end zone by Justin Bethel vs.

Arizona 1/3/15

FIELD GOAL BLOCKED

By Panthers: Kawann Short blocks Connor Barth's 52-yard field goal

attempt at Chicago

Playoffs: Shane Burton blocks Adam Vinatieri 36-yard field goal

attempt at New England 2/1/04

By Opponents: Calais Campbell blocks Joey Slye's

56-yard field goal attempt vs. Jacksonville 10/6/19

Playoffs: Has never happened

BLOCKED FIELD GOAL RETURNED FOR TOUCHDOWN

By Panthers: Doug Evans returns John Carney 37-yard field goal 54

yards vs. San Diego 12/17/00 (kick blocked by Jay

Williams)

Playoffs: Has never happened

By Opponents: Aeneas Williams returns John Kasay 37-yard field goal

72 yards vs. Arizona 11/19/95 (kick blocked by Seth

Joyner)

Playoffs: Has never happened

TWO POINT ATTEMPT MADE

By Panthers: Christian McCaffrey run at San Francisco 10/27/19
Playoffs: Cam Newton pass to Mike Tolbert vs. Arizona 1/24/16
By Opponents: Jameis Winston pass to Mike Evans at Tampa Bay

Giants, 10/13/19

Playoffs: Peyton Manning pass to Bennie Fowler vs. Denver 1/7/16

TWO POINT ATTEMPT FAILED

By Panthers: Kyle Allen pass attempt failed at Green Bay 11/10/19
Playoffs: Jake Delhomme pass attempt failed vs. Arizona 1/10/08
By Opponents: Matt Ryan pass attempt failed vs. Atlanta 11/17/19

Playoffs: Troy Aikman pass incomplete vs. Dallas 1/5/97

TWO POINT CONVERSION ATTEMPT RETURNED FOR DEFENSIVE TWO POINTS

By Panthers: Donte Jackson intercepted Drew Brees and returned for

conversion score vs. New Orleans 12/17/18

Playoffs: Has never happened
By Opponents: Has never happened
Playoffs: Has never happened

40 POINTS SCORED IN A GAME

By Panthers: 42, vs. Tampa Bay 11/4/18

Playoffs: 49, vs. Arizona 1/24/16

By Opponents: 51, at San Francisco 10/27/19

Playoffs: Has never happened

50 POINTS SCORED IN A GAME

By Panthers: 52, vs. Cincinnati 12/8/02

Playoffs: Has never happened

By Opponents: 51, at San Francisco 10/27/19

Playoffs: Has never happened

SHUTOUT SCORED IN A GAME

By Panthers: 38-0 vs. Atlanta Falcons 12/13/15

Playoffs: 23-0 at New York Giants 1/8/06 By Opponents: 41-0 vs. Atlanta 11/24/02

Playoffs: Has never happened



UPDATED PLAYER BIOGRAPHIES

QUARTERBACKS







1ST NFL SEASON 2ND PANTHERS SEASON

TRANSACTIONS: Signed as an undrafted rookie free agent by Carolina (5/10/18)... Waived by Carolina (9/1/18)...Signed to Carolina practice squad (9/2/18)...Released from Carolina practice squad (9/10/18)...Signed to Carolina practice squad (10/30/18)... Signed to active roster (12/20/18).

SINGLE-GAME CAREER HIGHS

PASS ATTEMPTS	43	at Green Bay (11/10/19)
PASS COMPLETIONS	28	at Green Bay (11/10/19)
COMPLETION PCT (min 20)	73.1	at Arizona (9/22/19)
PASSING YARDS	307	at Green Bay (11/10/19)
PASSING TDS	4	at Arizona (9/22/19)
INTERCEPTIONS	3	at San Francisco (10/27/19)
LONG PASS	52	2x, last vs. Jacksonville (10/6/19)

2019 GAME-BY-GAME

Opponent	GP/GS	ATT	CMP	PCT	YDS	TD	INT	LNG	RSH	YDS	TD	RTG S	SK/YDS
vs LA Rams					DID N	OT P	LAY						
vs Tampa Bay					DID N	OT P	LAY						
at Arizona	1/1	26	19	73.1	261	4	0	52t	3	-1	0	144.4	2/21
at Houson	1/1	34	24	70.6	232	0	0	27	0	0	0	89.3	3/29
vs Jacksonville	1/1	30	17	56.7	181	1	0	52	1	4	0	85.6	3/21
at Tampa Bay	1/1	32	20	62.5	227	2	0	30	3	3	0	104.6	2/18
at San Francisco	1/1	37	19	51.4	158	0	3	24	0	0	0	29.9	7/58
vs Tennessee	1/1	32	17	53.1	232	2	1	32	3	-4	0	84.4	3/18
at Green Bay	1/1	43	28	65.1	307	1	1	38	3	12	0	84.2	3/26
vs Atlanta	1/1	50	31	62.0	325	0	4	31	1	7	0	47.5	5/55
Total	8/8	284	175	61.6	1,923	10	9	52t	14	21	0	80.2	28/241

ALLEN CAREER STATISTICS

YR	Team	GP/GS	ATT	CMP	PCT	YDS	TD	INT	LNG	RSH	YDS	TD	RTG SK/YDS
2018	Carolina	2/1	31	20	64.5	266	2	0	53	5	19	1	113.1 0/0
2019	Carolina	8/8	284	175	61.6	1923	10	9	52t	14	21	0	80.2 28/241
Total		10/9	315	195	61.9	2,189	12	9	53	19	40	1	83.4 28/241





GB

ROOKIE NFL SEASON ROOKIE PANTHERS SEASON

TRANSACTIONS: Drafted by the Carolina Panthers in the third round of the 2019 Draft (100th overall).

2019 GAME-BY-GAME

	u												
Opponent	GP/GS	ATT	CMP	PCT	YDS	TD	INT	LNG	RSH	YDS	TD	RTG	SK/YDS
vs LA Rams				INAC	TIVE								
vs Tampa Bay				INAC	TIVE								
at Arizona				DID N	NOT PL	AY							
at Houston				DID N	NOT PL	AY							
vs Jacksonville				DID N	NOT PL	AY							
at Tampa Bay				DID N	NOT PL	AY							
at San Francisco				DID N	NOT PL	AY							
vs Tennessee				DID N	NOT PL	AY							
at Green Bay				DID N	NOT PL	AY							
vs Atlanta				DID N	NOT PL	AY							
Total	0/0	0	0	0	0	0	0	0	0	0	0	-	0/0

GRIER CAREER STATISTICS

YR	Team	GP/GS	ATT	CMP	PCT	YDS	TD	INT	LNG	RSH	YDS	TD	RTG	SK/YDS
2019	Carolina	0/0	0	0	0	0	0	0	0	0	0	0	-	0
Total		0/0	0	0	0	0	0	0	0	0	0	0	-	0

RUNNING BACKS







3RD NFL SEASON 3RD PANTHERS SEASON

TRANSACTIONS: Selected in the sixth round (192nd overall) of the NFL Draft by Carolina (4/29/17).

2019 GAME-BY-GAME

Opponent	G/GS	RSH	YDS	AVG	LNG	TD	REC	YDS	AVG	LNG	TD
vs LA Rams	1/0	1	1	1.0	1	1	0	0	-	-	0
vs Tampa Bay	1/0	0	0	-	-	0	0	0	-	-	0
at Arizona	1/0	1	4	4.0	4	0	1	2	2.0	2	0
at Houston	1/0	0	0	-	-	0	0	0	-	-	0
vs Jacksonville	1/0	0	0	-	-	0	1	4	4.0	4	0
at Tampa Bay	1/0	2	4	2.0	3	0	0	0	-	-	0
at San Francisco	1/0	0	0	-	-	0	0	0	-	-	0
vs Tennessee	1/0	0	0	-	-	0	0	0	-	-	0
at Green Bay	1/1	0	0	-	-	0	0	0	-	-	0
vs Atlanta	1/0	0	0	-	-	0	0	0	-	-	0
Total	10/1	4	9	2.3	4	1	2	6	3.0	4	0

ARMAH CAREER STATISTICS

YR	Team	G/GS	RSH	YDS	AVG	LNG	TD	REC	YDS	AVG	LNG	TD
2017	Carolina	9/0	0	0	-	-	0	0	0	-	-	0
2018	Carolina	16/2	9	15	1.7	4	2	1	5	5.0	5	0
2019	Carolina	10/1	4	9	2.3	4	1	2	6	3.0	4	0
Total		35/3	13	24	1.8	4	3	3	11	4.0	5	0

SINGLE-GAME CAREER HIGHS

2	2x, last at Tampa Bay (10/13/19)
4	3x, last at Tampa Bay (10/13/19)
4	2x, last vs. New York Giants (10/7/18)
1	3x, last vs. Los Angeles Rams (9/8/19)
1	2x, last vs. Jacksonville (10/6/19)



BONNAFON 6'0" // 215 LOUISVILLE LOUISVILLE, KY 39 RB

1ST NFL SEASON 2ND PANTHERS SEASON

TRANSACTIONS: Signed as an undrafted rookie free agent by Carolina (5/10/18)...Waived by Carolina (9/1/18)...Signed to Carolina practice squad (9/2/18).

2019 GAME-BY-GAME

Opponent	G/GS	RSH	YDS	AVG	LNG	TD	REC	YDS	AVG	LNG	TD
vs LA Rams	1/0	0	0	-	-	0	0	0	-	-	0
vs Tampa Bay	1/0	0	0	-	-	0	0	0	-	-	0
at Arizona	1/0	2	5	2.5	4	0	0	0	-	-	0
at Houston	1/0	0	0	-	-	0	0	0	-	-	0
vs Jacksonville	1/0	5	80	16.0	59t	1	0	0	-	-	0
at Tampa Bay	1/0	0	0	-	-	0	0	0	-	-	0
vs San Francisco	1/0	1	4	4.0	4	0	1	3	3.0	3	0
vs Tennessee	1/0	3	6	2.0	4	0	1	7	7.0	7	0
at Green Bay	1/0	0	0	-	-	0	0	0	-	-	0
vs Atlanta	1/0	0	0	-	-	0	2	8	4.0	6	0
Total	10/0	11	95	8.6	59t	1	4	18	4.5	7	0

BONNAFON CAREER STATISTICS

YR	Team	G/GS	RSH	YDS	AVG	LNG	TD	REC	YDS	AVG	LNG	TD
2018	Carolina	0/0	0	0	-	-	0	0	0	-	-	0
2019	Carolina	10/0	11	95	8.6	59t	1	2	10	5.0	7	0
Total		10/0	11	95	8.6	59t	1	2	10	5.0	7	0

SINGLE-GAME CAREER HIGHS

RUSH ATTEMPTS	5	vs. Jacksonville (10/6/19)
RUSHING YARDS	80	vs. Jacksonville (10/6/19)
LONG RUSH	59t	vs. Jacksonville (10/6/19)
RUSHING TDS	1	vs. Jacksonville (10/6/19)



3RD NFL SEASON 3RD PANTHERS SEASON

TRANSACTIONS: Drafted by Carolina in the first round (8th overall) of the 2017 NFL Draft.

SINGLE-SEASON NFL RECORDS

- 107 receptions, most by a running back in NFL history (2018)
- First player in NFL history with 50 rushing and 50 receiving yards in five consecutive games (Weeks 9-13, 2018)
- Second player in NFL history with 50 yards rushing, receiving and passing in same game (vs. New Orleans 12/17/18)
- Third player in NFL history with over 1,000 rushing yards and 100 receptions in single season (2018)
- Third player in NFL history with at least 1,500 career rushing and 1,500 career receiving yards in his first two seasons (2017-18)
- First rookie running back in NFL history with at least 70 receptions and five receiving touch-downs (2017)

SINGLE-SEASON FRANCHISE RECORDS

- 1,965 scrimmage yards (2018), most by any player
- 107 receptions (2018), most by any player (2018)
- 867 receiving yards (2018), most by a running back
- 6 receiving touchdowns (2018), most by a running back
- 41 receiving first downs (2018), most by a running back
- 851 yards after the catch (2018), most by any player since stat became available in 2010
- Holds rookie single-season records from 2017 for most receptions (80), scrimmage yards (1,086), yards after catch (593) and first downs (57) by any player

SINGLE-GAME FRANCHISE RECORDS

- ullet 14 receptions at Atlanta (9/16), most by a running back and tied franchise record for most by any Panther
- 112 receiving yards vs. Seattle (11/25), the most by a running back
- 237 scrimmage yards vs. Jacksonville (10/6), the most by any player
- First player in franchise history with 100 rushing and 100 receiving yards in same game in franchise history (vs. Seattle, 11/25)
- First non-quarterback with a touchdown pass in franchise history (vs. New Orleans 12/17)
- His 10 receptions against Philadelphia (10/12/17) were most by a rookie in single game in franchise history
- Most scrimmage yards (117), receiving yards (101) and longest reception (56) by a rookie in a playoff game

CAREER FRANCHISE RECORDS

- Holds franchise record for most scrimmage yards (3,051) by any player in first two seasons as a Panther.
- Most career receptions (218), receiving touchdowns (12), and receiving first downs (94) by a running back.
- First in career receiving yards (1,650) by a running back in franchise history.

2019 GAME-BY-GAME

Opponent	G/GS	RSH	YDS	AVG	LNG	TD	REC	YDS	AVG	LNG	TD
vs LA Rams	1/1	19	128	6.7	23	2	10	81	8.1	17	0
vs Tampa Bay	1/1	16	37	2.3	10	0	2	16	8.0	10	0
at Arizona	1/1	24	153	6.4	76t	1	3	35	11.7	18	0
at Houston	1/1	27	93	3.4	13	1	10	86	8.6	27	0
vs Jacksonville	1/1	19	176	9.3	84t	2	6	61	10.2	18t	1
at Tampa Bay	1/1	22	31	1.4	10	1	4	26	6.5	25t	1
at San Francisco	1/1	14	117	8.4	40t	1	4	38	9.5	24	0
vs Tennessee	1/1	24	146	6.1	58t	2	3	20	6.7	10	1
at Green Bay	1/1	20	108	5.4	18	1	6	33	5.5	11	0
vs Atlanta	1/1	14	70	5.0	18	0	11	121	11.0	23	0
Total	10/10	199	1,059	5.3	84t	11	59	517	8.8	27t	3

McCAFFREY CAREER STATISTICS

		ΚU	12HI	NG					RECEIVING	
Year	Team	GP	GS	Att	Yds	Avg	Lg	TD	No Yds Avg Lg TD	
2017	Carolina	16	10	117	435	3.7	40	2	80 651 8.1 37 5	
2018	Carolina	16	16	219	1098	5.0	59	7	107 867 8.1 38 6	
2019	Carolina	10	10	199	1059	5.0	84t	11	59 517 8.8 27t 3	
Totals		42	36	535	2,592	4.8	84t	20	246 2,035 8.3 38 14	
KICKOFF RETURNS									PUNT RETURNS	
Year	Team	No		Yds	Avg	Lg	TD	No	Yds Avg FC Lg TD	

0 22

162 7.4

162 7.4

9 21 0

Λ

58 19.3 21 0 22

19.3 21

SINGLE-GAME CAREER HIGHS

58


3

Carolina

2017

Totals

TOTAL SCRIMMAGE YARDS	237	2x, last vs. Jacksonville (10/6/19)
RUSH ATTEMPTS	28	vs. Cincinnati (9/23/18)
RUSHING YARDS	184	vs. Cincinnati (9/23/18)
LONG RUSH	84t	vs. Jacksonville (10/6/19)
RUSHING TDS	2	5x, last vs. Tennessee (11/3/19)
RECEPTIONS	14	2x, last vs. Atlanta (11/17/19)
RECEIVING YARDS	121	vs. Atlanta (11/17/19)
LONG RECEPTION	38	vs. Seattle (11/25/18)
RECEIVING TDS	2	at Pittsburgh (11/8/18)
PUNT RETURN LONG	25	vs. Philadelphia (10/12/17)
KICKOFF RETURN LONG	21	at New England (10/1/17)







ROOKIE NFL SEASON ROOKIE PANTHERS SEASON

TRANSACTIONS: Drafted in the fifth round (154th overall) of the 2019 NFL Draft by Carolina.

2019 GAME-BY-GAME

Opponent	G/GS	RSH	YDS	AVG	LNG	TD	REC	YDS	AVG	LNG	TD
vs LA Rams	1/0	0	0	-	-	0	0	0	-	-	0
vs Tampa Bay				DID N	OT PLAY	,					
at Arizona				DID N	OT PLAY	'					
at Houston	1/0	0	0	-	-	0	0	0	-	-	0
vs Jacksonville	1/0	0	0	-	-	0	0	0	-	-	0
at Tampa Bay	1/0	0	0	-	-	0	0	0	-	-	0
at San Francisco	1/0	4	9	2.3	6	0	0	0	-	-	0
vs Tennessee	1/0	0	0	-	-	0	0	0	-	-	0
at Green Bay	1/0	0	0	-	-	0	0	0	-	-	0
vs Atlanta	1/0	0	0	-	-	0	0	0	-	-	0
Total	8/0	4	9	2.3	6	0	0	0	0	0	0

Additional Stats: Special Teams vs Jacksonville 1 Tackle

SCARLETT CAREER STATISTICS

YR	Team	G/GS	RSH	YDS	AVG	LNG	TD	REC	YDS	AVG	LNG	TD
2019	Carolina	8/0	4	9	2.3	6	0	0	0	0	0	0
Total		8/0	4	9	2.3	6	0	0	0	0	0	0

WIDE RECEIVERS







MOORE SINGLE-GAME CAREER HIGHS

RECEPTIONS	9	vs. Tampa Bay (9/12/19)
RECEIVING YARDS	157	at Detroit (11/18/18)
RECEIVING TDs	1	2x, last at Detroit (11/18/18)
LONGEST RECEPTION	82	at Detroit (11/18/18)
RUSHING YARDS	39	vs. Baltimore (10/28/18)
RUSHING LONG	32	vs. Tampa Bay (11/4/18)
LONG PUNT RETURN	15	vs. Dallas (9/9/18)
LONG KICK RETURN	32	vs. Seattle (11/25/18)

2ND NFL SEASON 2ND PANTHERS SEASON

TRANSACTIONS: Drafted by the Carolina Panthers in the first round of the 2018 Draft (24th overall).

NFL RANKINGS

- Led all NFL wide receivers with 7.7 average yards after catch in 2018.
- Led all rookie wide receivers with 960 scrimmage yards in 2018.
- Ranked second among all wide receivers with 172 rushing yards.

SINGLE-SEASON FRANCHISE RECORDS

• Set franchise record for most rushing yards by a wide receiver in a single season in 2018 (172).

SINGLE-GAME FRANCHISE RECORDS

- Set franchise record for most receiving yards (157) in a single game by a rookie at Detroit in Week 11 (11/18/18)...Also completed second longest pass play with an 82-yard catch in the same game
- Totaled 248 receiving yards in back-to-back games (at Detroit, 11/18/18 and vs. Seattle 11/25/18), marking the most receiving yards by a rookie wide receiver over a two-game stretch in franchise history.

HONORS

• PFWA All-Rookie Team (2018)

2019 GAME-BY-GAME

Opponent	G/GS	REC	YDS	AVG	LNG	TD
vs LA Rams	1/1	7	76	10.9	15	0
vs Tampa Bay	1/1	9	89	9.9	18	0
at Arizona	1/1	1	52	52.0	52t	1
at Houston	1/1	3	44	14.7	16	0
vs Jacksonville	1/1	6	91	15.2	52	0
at Tampa Bay	1/1	7	73	10.4	23	0
at San Francisco	1/1	5	38	7.6	10	0
vs Tennessee	1/1	7	101	14.4	32	0
at Green Bay	1/1	9	120	13.3	38	0
vs Atlanta	1/1	8	95	11.9	31	0
Total	10/10	62	779	12.6	52t	1

MOORE CAREER STATISTICS

RECEIVING								RUS	HING				
	Year	Team	GP/GS	No	Yds	Avg	Lg	TD	No	Yds	Avg	Lg	TD
	2018	Carolina	16/10	55	788	14.3	82	2	13	172	13.2	32	0
	2019	Carolina	10/10	62	779	12.6	52t	1	2	25	12.5	13	0
	Total		26/20	117	1,567	13.4	82	3	14	184	12.9	32	0

		KICKOFF RETURNS								
Year	Team	No	Yds	Avg	Lg	TD				
2018	Carolina	5	119	23.8	32	0				
Total		5	119	23.8	32	Λ				



SAMUEL 5'11" // 195 OHIO STATE BROOKLYN, N.Y.



3RD NFL SEASON 3RD PANTHERS SEASON

TRANSACTIONS: Selected in the second round (40th overall) of the NFL Draft by Carolina (4/28/17)...Placed on injured reserve with broken ankle (11/24/17)...Placed on non-football injury list (ankle) (7/25/18)...Passed physical (8/1/18).

2019 GAME-BY-GAME

	RECEIVING						RUSHING				
Opponent	G/GS	REC	YDS	AVG	LNG	TD	Att	Yds	Avg	Lg	TD
vs LA Rams	1/1	3	32	10.7	16	0	0	0	-	-	0
vs Tampa Bay	1/1	5	91	18.2	44	0	1	2	2	2	0
at Arizona	1/1	5	53	10.6	15	1	0	0	-	-	0
at Houston	1/1	3	32	10.7	16	0	1	1	1.0	1	0
vs Jacksonville	1/1	3	19	6.3	7	0	2	25	12.5	16	0
at Tampa Bay	1/1	4	70	17.5	30	1	1	8	8.0	8	0
at San Francisco	1/1	4	46	11.5	20	0	1	8	8.0	8	0
vs Tennessee	1/1	3	64	21.3	32	1	1	10	10.0	10	0
at Green Bay	1/0	4	35	8.8	15	1	0	0	-	-	0
vs Atlanta	1/1	4	25	6.3	14	0	0	0	-	-	0
Total	10/9	38	467	123	44	4	6	46	77	16	1

SAMUEL CAREER STATISTICS

RECEIVING							RUS	HING					
Year	Team	GP	GS	No	Yds	Avg	Lg	TD	No	Yds	Avg	Lg	TD
2017	Carolina	9	4	15	115	7.7	23	0	4	64	16.0	31	0
2018	Carolina	13	8	39	494	12.7	53t	5	8	84	10.5	33t	2
2019	Carolina	10	9	38	467	12.3	44	4	6	46	7.7	16	1
Totals		32	21	92	1,076	11.7	53t	9	18	194	10.8	33t	3

KICKOFF RETURNS

Year	Team	No	Yds	Avg	Lg	TD
2017	Carolina	10	221	22.1	33	0
2018	Carolina	10	209	20.9	32	0
Totals		20	430	21.5	33	0

SINGLE-GAME CAREER HIGHS

RECEPTIONS	7	vs. Atlanta (12/23/18)
RECEIVING YARDS	91	vs. Tampa Bay (9/12/19)
RECEIVING TDS	1	5x, last at Arizona (9/22/19)
RUSH ATTEMPTS	2	2x, last vs. New Orleans (12/17/18)
RUSHING YARDS	33	vs. Tampa Bay (11/4/18)
RUSHING LONG	33	vs. Tampa Bay (11/4/18)
RECEIVING TDS	1	7x, last at Tampa Bay (10/13/19)
RUSHING TDS	1	3x, last at Tampa Bay (10/13/19)



DEANDREW WHITE
6'0" // 195
ALABAMA
HOUSTON, TEXAS





WRIGHT 5'10" // 191 ARKANSAS WARREN, ARK



2ND NFL SEASON 2ND PANTHERS SEASON

TRANSACTIONS: Signed as an undrafted free agent by San Francisco (5/5/15)...Waived by San Francisco (9/3/16)...Signed to New England practice squad (9/14/16)...Waived by New England (6/22/17)...Signed as a free agent with Houston (8/11/7)...Waived injured with Houston (8/14/17)...Signed to Houston practice squad (11/29/17)...Signed to active roster by Houston (12/5/17)...Waived by Houston (8/13/18)...Claimed off waivers by Denver (8/14/18)... Waived by Denver (9/1/18)...Signed to Carolina practice squad (9/11/18)...Signed to Carolina practice squad (12/5/18)...Signed to reserve future contract with Carolina (12/31/18)...Waived by Carolina (8/31/19)...Signed to Carolina practice squad (9/1/19).

2019 GAME-BY-GAME

Opponent	G/GS	REC	YDS	AVG	LNG	TD
at San Francisco	1/0	1	8	8.0	8	0
vs Tennessee	1/0	0	0	-	-	0
at Green Bay	1/0	0	0	-	-	0
vs Atlanta	1/0	0	0	-	-	0
Total	4/0	1	8	8.0	8	0

WHITE CAREER STATISTICS

RECEIVING						
Year Team	GP/GS	No	Yds	Avg	Lg	TD
2019 Carolina	3/0	1	8	8.0	8	0
Totals	3/0	1	8	8.0	8	0
KICKOFF RETUR						
Year Team	Att	Yds	Avg	Lg	TD	
2019 Carolina	1 8	174	21.8	36	0	
Totals	8	174	21.8	36	0	

8TH NFL SEASON 2ND PANTHERS SEASON

TRANSACTIONS: Selected by the Minnesota Vikings in the fourth round (134th overall) of 2012 Draft...Signed contract extension with Minnesota (9/10/15)...Renegotiated contract with Minnesota (9/2/17)...Terminated as a vested veteran with Minnesota (3/17/18)...Signed as a free agent by the Carolina Panthers (3/20/18).

2019 GAME-BY-GAME

Opponent	G/GS	REC	YDS	AVG	LNG	TD
vs LA Rams	1/0	1	14	14.0	14	0
vs Tampa Bay	1/0	2	15	7.5	9	0
at Arizona	1/1	2	38	19.0	33	0
at Houston	1/0	5	59	11.8	27	0
vs Jacksonville	1/0	1	6	6.0	6	0
at Tampa Bay	1/1	1	6	6.0	6	0
at San Francisc	0 1/1	2	12	2.0	10	0
vs Tennessee	1/0	0	0	-	-	0
at Green Bay	1/0	1	21	21.0	21	0
vs Atlanta	1/1	1	19	19.0	19	0
Total	10/4	16	190	11.9	33	0

WRIGHT CAREER STATISTICS

RECEIVING

r Team	GP/GS	No	Yds	Avg	Lg	TD
2 Minnesota	7/1	22	310	14.1	65	2
3 Minnesota	16/3	26	434	16.7	42	3
4 Minnesota	16/7	42	588	14.0	87	2
5 Minnesota	16/3	34	442	13.0	52	0
.6 Minnesota	8/1	11	67	6.1	11	1
.7 Minnesota	16/0	18	198	11.0	30	2
8 Carolina	16/6	43	447	10.4	33	1
9 Carolina	10/4	16	190	11.9	33	0
als	105/25	212	2,676	12.6	87	11
SHING						
r Team	Att	Yds	Avg	Lg	TD	
2 Minnesota	2	11	5.5	8	0	
4 Minnesota	5	71	14.2	27	0	
5 Minnesota	1	29	29.0	29	0	
8 Carolina	3	32	10.7	34	0	
als	10	150	13.0	34	0	
ais	10	100	13.0	34	U	
KOFF RETURNS	10	130	13.0	34	U	
	Att	Yds	Avg	J4 Lg	TD	
	3 Minnesota 4 Minnesota 5 Minnesota 6 Minnesota 7 Minnesota 8 Carolina 9 Carolina als SHING IT Team 2 Minnesota 4 Minnesota 5 Minnesota	3 Minnesota 16/3 4 Minnesota 16/7 5 Minnesota 16/3 6 Minnesota 8/1 7 Minnesota 16/0 8 Carolina 10/4 9 Carolina 10/4 als 105/25 SHING Att 2 Minnesota 2 4 Minnesota 5 5 Minnesota 1	3 Minnesota 16/3 26 4 Minnesota 16/7 42 5 Minnesota 16/3 34 6 Minnesota 8/1 11 7 Minnesota 16/0 18 8 Carolina 16/6 43 9 Carolina 10/4 16 als 105/25 212 SHING IT Team Att Yds 2 Minnesota 2 11 4 Minnesota 5 71 5 Minnesota 1 29	3 Minnesota 16/3 26 434 4 Minnesota 16/7 42 588 5 Minnesota 16/3 34 442 6 Minnesota 8/1 11 67 7 Minnesota 16/0 18 198 8 Carolina 16/6 43 447 9 Carolina 10/4 16 190 als 105/25 212 2,676 SHING tr Team Att Yds Avg 2 Minnesota 2 11 5.5 4 Minnesota 5 71 14.2 5 Minnesota 1 29 29.0	2 Minnesota 7/1 22 310 14.1 3 Minnesota 16/3 26 434 16.7 4 Minnesota 16/7 42 588 14.0 5 Minnesota 16/3 34 442 13.0 6 Minnesota 8/1 11 67 6.1 7 Minnesota 16/0 18 198 11.0 8 Carolina 16/6 43 447 10.4 9 Carolina 10/4 16 190 11.9 als 105/25 212 2,676 12.6 SHING or Team Att Yds Avg Lg 2 Minnesota 2 11 5.5 8 4 Minnesota 5 71 14.2 27 5 Minnesota 1 29 29.0 29	2 Minnesota 7/1 22 310 14.1 65 3 Minnesota 16/3 26 434 16.7 42 4 Minnesota 16/7 42 588 14.0 87 5 Minnesota 16/3 34 442 13.0 52 6 Minnesota 8/1 11 67 6.1 11 7 Minnesota 16/0 18 198 11.0 30 8 Carolina 16/6 43 447 10.4 33 9 Carolina 10/4 16 190 11.9 33 105/25 212 2,676 12.6 87 SHING rr Team Att Yds Avg Lg TD 2 Minnesota 2 11 5.5 8 0 4 Minnesota 5 71 14.2 27 0 5 Minnesota 1 29 29.0 29 0

SINGLE-GAME CAREER HIGHS

Totals

RECEPTIONS	8	vs. Atlanta (9/28/14)
RECEIVING YARDS	132	vs. Atlanta (9/28/14)
LONG RECEPTION	87	vs. N.Y. Jets (12/7/14)
RECEIVING TDS	2	at Seattle (11/17/13)
LONG TD RECEPTION	87	vs. N.Y. Jets (12/7/14)



2ND NFL SEASON 1ST PANTHERS SEASON

TRANSACTIONS: Signed a reserve future contract with Minnesota (1/3/18)...Waived by Minnesota (8/31/19)...Claimed off waivers by Carolina (9/1/19).

2019 GAME-BY-GAME

Opponent	G/GS	REC	YDS	AVG	LNG	TD
vs LA Rams			INAC	TIVE		
vs Tampa Bay			INAC	TIVE		
at Arizona			INAC	TIVE		
at Houston			INAC	TIVE		
vs Jacksonville	1/0	0	0	-	-	0
at Tampa Bay	1/0	0	0	-	-	0
at San Francisco	1/0	0	0	-	-	0
vs Tennessee	1/0	0	0	-	-	0
at Green Bay			INAC	TIVE		
vs Atlanta			INAC	TIVE		
Total	4/0	0	0	-	-	0

ZYLSTRA CAREER STATISTICS

RECEIVING

Year Team	GP/GS	No	Yds	Avg	Lg	TD
2018 Minneso	ota 16/0	1	23	23.0	23	0
2019 Carolina	a 4/0	0	0	-	-	0
Totals	20/0	1	23	23.0	23	0

TIGHT ENDS







4TH NFL SEASON 4TH PANTHERS SEASON

TRANSACTIONS: Signed as a free agent by Buffalo (12/30/14)...Waived by Buffalo (8/19/15)...Signed as a free agent by New Orleans (8/24/15)...Waived by New Orleans (9/5/15)...Signed to practice squad by New Orleans (9/7/15)...Signed as a free agent by New Orleans (1/5/16)...Waived by New Orleans (10/15/16)...Claimed off waivers by Carolina (10/17/16)...Placed on injured reserve with an ankle injury (1/2/18)...Placed on physically unable to perform list (7/25/18)...Passed physical, cleared to active roster (8/31/18)... Signed two-year contract with Carolina (1/29/19).

2019 GAME-BY-GAME

Opponent	G/GS	REC	YDS	AVG	LNG	TD
vs LA Rams	1/1	0	0	-	-	0
vs Tampa Bay	1/1	0	0	-	-	0
at Arizona	1/0	0	0	-	-	0
at Houston	1/1	0	0	-	-	0
vs Jacksonville			INAC	TIVE		
at Tampa Bay	1/0	0	0	-	-	0
at San Francisco	1/0	0	0	-	-	0
vs Tennessee	1/1	0	0	-	-	0
at Green Bay	1/1	0	0	-	-	0
vs Atlanta	1/0	0	0	-	-	0
Total	9/5	0	0	-	-	0

MANHERTZ CAREER STATISTICS

RECEIVING

Year	Team	GP	GS	No	Yds	Avg	Lg	TD
2016	N.O. / Car.	7	2	1	10	10.0	10	0
2017	Carolina	16	4	2	17	8.5	11	0
2018	Carolina	16	4	2	52	26.0	50t	1
2019	Carolina	9	5	0	0	-	-	0
Totals		48	15	5	79	15.8	50t	1

SINGLE-GAME CAREER HIGHS

RECEPTIONS	1	5x, last vs. New Orleans (12/17/18)
RECEIVING YARDS	50	vs. New Orleans (12/17/18)
LONG RECEPTION	50	vs. New Orleans (12/17/18)







13TH NFL SEASON 9TH PANTHERS SEASON

TRANSACTIONS: Selected in the first round (31st overall) of the NFL Draft by Chicago (4/28/07)...Traded by Chicago to Carolina in exchange for a 2012 third-round draft choice (7/29/11)...Signed to contract extension by Carolina (7/31/11)...Signed to contract extension by Carolina (3/6/15)...Placed on injured reserve (foot) by Carolina (9/19/17)...Activated from injured reserve to active roster (11/24/17)...Placed on injured reserve with foot injury (12/518).

NFL RANKINGS

- Fifth tight end in NFL history to surpass 8,000 career receiving yards.
- Ranks fifth in NFL history for receiving yards among tight ends (8,138)...Currently ranks third in career receiving yards among active tight ends.
- Ranks fifth all-time in receptions (690) among tight ends in NFL history.
- Ranked eighth all-time in receiving touchdowns (59) among tight ends.
- In 2017, saw streak of 160 consecutive games played and 82 consecutive games started come to an end after Week Two vs. Buffalo (9/17/17) due to foot injury...Both streaks were the second-longest among active NFL tight ends at the time.
- In 2016, became the first tight end in NFL history to record 1,000 receiving yards in three consecutive seasons.

NFL POSTSEASON RANKINGS

• Ranks eighth in NFL history for receiving yards (631) and 11th (41) in receptions among tight ends in the postseason...His 70.1 receiving yards per game ranks fifth among tight ends with at least five postseason games.

FRANCHISE RANKINGS

- Stands as franchise all-time leading tight end in terms of receiving yards, receptions and 100-yard receiving games...Ranks second among franchise tight ends in receiving touchdowns, behind Wesley Walls (44).
- Holds franchise record for most receiving yards in a single season by a tight end (1,104), set in 2015.
- Holds franchise record for most receptions in a single season by a tight end (84), set in 2014
- Holds franchise record for single-game receiving yards by a tight end with 181, set vs. Tampa Bay (10/10/16).
- Owns the top five single-season receptions totals and five of the top six single-season receiving yards totals by a tight end in team history.
- Ranks third in franchise history in receiving yards and receptions, regardless of position.
- Ranks fourth in franchise history in receiving touchdowns, regardless of position.
- In 2017, saw streak of 160 consecutive games played and 82 consecutive games started come to an end after Week Two vs. Buffalo (9/17/17) due to foot injury...82 consecutive starts was third-longest streak in franchise history.

FRANCHISE POSTSEASON RANKINGS

- Ranks second in franchise history in receiving yards (488) and receptions (35) in the postseason, regardless of position.
- Has two 100-yard receiving games in the postseason, tied for second-most in franchise history.
- Holds franchise record for most receiving yards (113) and receptions (8) by a tight end in single postseason game.

OLSEN CONTINUED...

HONORS

- Pro Bowl (2016, 2015, 2014)
- AP All-Pro Second Team (2016, 2015)
- PFWA AII-NFC (2016, 2015, 2014)
- Pro Football Weekly All-Rookie Team (2007)
- Walter Payton NFL Man of the Year Finalist (2017, 2016)

2019 GAME-BY-GAME

Opponent	G/GS	REC	YDS	AVG	LNG	TD
vs LA Rams	1/1	4	36	9.0	14	0
vs Tampa Bay	1/1	6	110	18.3	41	0
at Arizona	1/1	6	75	12.5	20	2
at Houston	1/1	2	5	2.5	3	0
vs Jacksonville	1/1	0	0	0.0	0	0
at Tampa Bay	1/1	4	52	13.0	18	0
at San Francisco	1/1	2	13	6.5	9	0
vs Tennessee	1/1	3	40	13.3	23	0
at Green Bay	1/1	8	98	12.3	18	0
vs Atlanta	1/1	5	57	11.4	26	0
Total	10/10	40	486	12.2	41	2

OLSEN CAREER STATISTICS

RECE	IVING
Vear	Tea

Year	Team	GP	GS	No	Yds	Avg	Lg	TD
2007	Chicago	14	4	39	391	10.0	31	2
2008	Chicago	16	7	54	574	10.6	52	5
2009	Chicago	16	15	60	612	10.2	41	8
2010	Chicago	16	13	41	404	9.9	39t	5
2011	Carolina	16	13	45	540	12.0	44t	5
2012	Carolina	16	16	69	843	12.2	47t	5
2013	Carolina	16	16	73	816	11.2	31	6
2014	Carolina	16	16	84	1008	12.0	38	6
2015	Carolina	16	16	77	1104	14.3	52	7
2016	Carolina	16	16	80	1073	13.4	78t	3
2017	Carolina	7	7	17	191	11.2	30t	1
2018	Carolina	9	9	27	291	10.8	23	4
2019	Carolina	10	10	40	486	12.2	41	2
Totals		184	158	706	8,333	11.8	78t	59

SINGLE-GAME CAREER HIGHS

10 2x, last vs. Tampa Bay (12/14/14) RECEPTIONS RECEIVING YARDS 181 vs. Tampa Bay (10/10/16) LONG RECEPTION 78 vs. San Francisco (09/18/16) 3 vs. Arizona (11/8/09) RECEIVING TDS LONG TD RECEPTION 78 vs. San Francisco (09/18/16)







4TH NFL SEASON **4TH PANTHERS SEASON**

TRANSACTIONS: Drafted by the Carolina Panthers in the fourth round of the 2018 Draft (101st overall).

2019 GAME-BY-GAME

Opponent	G/GS	REC	YDS	AVG	LNG	TD
vs LA Rams	1/0	0	0	-	-	0
vs Tampa Bay	1/0	0	0	-	-	0
at Arizona	1/0	0	0	-	-	0
at Houston	1/0	0	0	-	-	0
vs Jacksonville	1/1	0	0	-	-	0
at Tampa Bay	1/0	0	0	-	-	0
at San Francisco	1/0	0	0	-	-	0
vs Tennessee	1/0	0	0	-	-	0
at Green Bay	1/0	0	0	-	-	0
vs Atlanta	1/0	0	0	-	-	0
Total	10/1	0	0	-	-	0

THOMAS CAREER STATISTICS

RECEIVING

Year	Team	GP	GS	No	Yds	Avg	Lg	TD
2018	Carolina	16	6	36	333	9.3	31	2
2019	Carolina	10	1	0	0	-	-	0
Totals		26	7	36	333	9.3	31	2

SINGLE-GAME CAREER HIGHS

RECEPTIONS	9	at Cleveland (12/9/18)
RECEIVING YARDS	77	at Cleveland (12/9/18)

2x, last at New Orleans (12/30/18) TOUCHDOWNS LONG RECEPTION at New Orleans (12/30/18) 31

OFFENSIVE LINE








ROOKIE NFL SEASON ROOKIE PANTHERS SEASON

TRANSACTIONS: Drafted in the sixth round (212th overall) in the 2019 NFL Draft by Carolina.

2019

vs Los Angeles (9/8): Served as a reseve lineman and saw action on special teams...vs Tampa Bay (9/12): Saw action on special teams and as an extra lineman in jumbo packages... at Arizona (9/22): Inactive...at Houston (9/29): Served as a reserve lineman...vs Jacksonville (10/6): Made first career start at left tackle and saw action on special teams...Helped clear running lanes for an offense that averaged a franchise-record 10.6 yards per rush...at Tampa Bay (10/13): Started at left tackle...at San Francisco (10/27): Saw significant playing time on the offensive line, majority at left tackle...vs Tennessee (11/3): Started at left tackle and helped clear running lanes to produce two rushing touchdowns...at Green Bay (11/10): Started at left tackle and saw action on special teams...vs Atlanta (11/17): Inactive.







ROOKIE NFL SEASON ROOKIE PANTHERS SEASON

TRANSACTIONS: Drafted in the second round (37th overall) of the 2019 NFL Draft by Carolina.

2019

vs Los Angeles (9/8/19): Inactive...vs Tampa Bay (9/12): Inactive...at Arizona (9/22): Saw action on the offensive line and on special teams...at Houston (9/29): Made first career NFL start... Started at left tackle and saw action on special teams...vs Jacksonville (10/6): Inactive...at Tampa Bay (10/13): Inactive...at San Francisco (10/27): Inactive...vs Tennessee (11/3): Inactive...at Green Bay (11/10): Inactive...vs Atlanta (11/17): Started at left tackle.



LARSEN
6'4" // 325
UTAH STATE
SANDY, UTAH



4TH NFL SEASON 4TH PANTHERS SEASON

TRANSACTIONS: Signed as an undrafted rookie free agent by Miami (5/13/14)...Waived by Miami (8/26/14)...Signed as a free agent by Washington (2/10/15)... Waived by Washington (9/5/15)... Signed as a free agent by Carolina (1/6/16)...Waived by Carolina (10/8/16)...Signed to practice squad by Carolina (10/11/16)...Signed as a free agent from practice squad by Carolina (11/4/16).

2019

vs Los Angeles (9/8): Served as a reseve lineman and saw action on special teams...vs Tampa Bay (9/12): Served as a reseve lineman and saw action on special teams...at Arizona (9/22): Saw action on special teams and as an extra lineman in jumbo packages...at Houston (9/29): Served as a reserve lineman and saw action on special teams...vs Jacksonville (10/6): Saw action on special teams...at Tampa Bay (10/13): Saw action on special teams...at San Francisco (10/27): Saw action at center and on special teams...vs Tennessee (11/3): Saw action on special teams...at Green Bay (11/10): Saw action on special teams...vs Atlanta (11/17): Saw action on special teams...







3RD NFL SEASON 3RD PANTHERS SEASON

TRANSACTIONS: Selected in the second round (64th overall) of the 2017 NFL Draft by Carolina (4/28/17)

2019

vs Los Angeles (9/8/19): Started at right tackle and provided running lanes for the Panthers to record 127 rushing yards...vs Tampa Bay (9/12): Started at right tackle...at Arizona (9/22): Started at right tackle and saw action on special teams...Helped clear running lanes for the Panthers to record 173 yards on the ground...at Houston (9/29): Started at right tackle and saw action on special teams...vs Jacksonville (10/6): Started at right tackle and helped block for an offense that produced 285 yards on the ground and averaged a franchise-record 10.6 yards per rush...at Tampa Bay (10/13): Started at right tackle...at San Francisco (10/27): Started at left tackle and switched to right tackle after the first drive...vs Tennessee (11/3): Started at right tackle and helped clear running lanes to produce 156 yards on the ground...at Green Bay (11/10): Started at right tackle and helped block for an offense that gained 120 rushing yards... vs Atlanta (11/17): Started at right tackle and saw action on special teams.



VAN ROTEN
6'6" // 330
PENN
MINEOLA, N.Y.





PARADIS
6'3" // 300
BOISE STATE
COUNCIL, IDAHO



5TH NFL SEASON 3RD PANTHERS SEASON

TRANSAGTIONS: Signed as an undrafted free agent by Green Bay (7/25/12)... Waived by Green Bay (9/1/12)... Placed on Green Bay practice squad (9/2/12)... Activated from the Green Bay practice squad (10/13/12)... Designated injured reserve by Green Bay (10/15/13)... Waived by Green Bay (2/12/14)... Signed by Seattle (2/14/14)... Waived by Seattle (8/27/14)... Signed as a free agent by Jacksonville (2/27/17)... Waived by Jacksonville (5/1/17)... Signed as a free agent by Carolina (7/25/17)... Signed contract extension with Carolina (1/29/17).

2019

vs Los Angeles (9/8/19): Started at left guard and provided running lanes for the Panthers to record 127 rushing yards...vs Tampa Bay (9/12): Started at left guard...at Arizona (9/22): Started at left guard and saw limited action on special teams...at Houston (9/29): Started at left guard and saw action on special teams...vs Jacksonville (10/6): Started at left guard... Helped clear running lanes for an offense that averaged a franchise-record 10.6 yards per rush... at Tampa Bay (10/13): Started at right guard...at San Francisco (10/27): Started at left guard and helped provider running lanes for the offense to average 6.8 yards per rush...vs Tennessee (11/3): Started at left guard and helped clear running lanes to produce 156 rushing yards and two touchdowns on the ground...at Green Bay (11/10): Started at left guard and helped block for an offense that gained 120 rushing yards...vs Atlanta (11/17): Started at left guard.







6TH NFL SEASON 6TH PANTHERS SEASON

TRANSACTIONS: Selected in the third round (92nd overall) of the NFL Draft by Carolina (5/9/14)...Signed to contract extension by Carolina (7/21/17).

NFL RANKINGS

• With four career Pro Bowl appearances, Turner is tied for the most by any active NFL guard.

HONORS

• 4x Pro Bowl (2018, 2017, 2016, 2015)

2019

vs Los Angeles (9/8/19): Started at right guard and provided running lanes for the Panthers to record 127 rushing yards...vs Tampa Bay (9/12): Started at right guard...at Arizona (9/22): Started at right guard and was a part of an offensive line that helped produce 173 yards on the ground...at Houston (9/29): Inactive...vs Jacksonville (10/6): Inactive...at Tampa Bay (10/13): Inactive...at San Francisco (10/27): Started at right guard and helped provide running lanes for the offense to average 6.8 yards per rush...vs Tennessee (11/3): Started at right guard and was a part of an offensive line that produced 156 yards and two touchdowns on the ground... at Green Bay (11/10): Started at right guard and helped block for an offense that gained 120 rushing yards...vs Atlanta (11/17): Started at right guard.

5TH NFL SEASON 1ST PANTHERS SEASON

TRANSACTIONS: Drafted by Denver in the sixth round (207th overall) of the 2014 Draft...Waived by Denver (8/30/14)...Signed to Denver practice squad (8/31/14)...Signed by Denver to a future contract (1/12/15)...Placed on injured reserve by Denver (leg) (11/12/18)...Signed as an unrestricted free agent by Carolina (3/14/19).

201

vs Los Angeles (9/8/19): Started at center and provided running lanes for the Panthers to record 127 rushing yards...vs Tampa Bay (9/12): Started at center...at Arizona (9/22): Started at center and saw limited action on special teams, while helping accumulate 173 rushing yards...at Houston (9/29): Started at left guard and saw action on special teams...vs Jacksonville (10/6): Started at center and helped pave the way for a rushing attack to average a franchise-record 10.6 yards per rush...at Tampa Bay (10/13): Started at center...at San Francisco (10/27): Started at centerand helped provide running lanes for the offense to average 6.8 yards per rush...vs Tennessee (11/3): Started at center and was a part of an offensive line that produced 156 yards and two touchdowns on the ground...at Green Bay (11/10): Started at center and helped block for an offense that gained 120 rushing yards...vs Atlanta (11/17): Started at center.







5TH NFL SEASON 5TH PANTHERS SEASON

TRANSACTIONS: Selected in the fourth round (102nd overall) of the NFL Draft by Carolina (5/2/15).

HONORS

AP All-Pro Second Team (2017)

2019

vs Los Angeles (9/8/19): Started at left tackle and provided running lanes for the Panthers to record 127 rushing yards...vs Tampa Bay (9/12): Started at right tackle...at Arizona (9/22): Started at left tackle and saw limited reps on special teams, while contributing to a unit that gained 173 yards on the ground...at Houston (9/29): Started at right guard while also contributing on special teams...vs Jacksonville (10/6): Started at right guard and helped clear running lanes for an offense that averaged a franchise-record 10.6 yards per rush...at Tampa Bay (10/13): Started at right guard...at San Francisco (10/27): Started at right tackle...vs Tennessee (11/3): Saw action at tackle and on special teams...at Green Bay (11/10): Saw action at right tackle in the second half and helped block for an offense that gained 120 rushing yards...vs Atlanta (11/17): Saw action at tackle and on special teams.

SPECIALISTS





44 LS

12TH NFL SEASON 11TH PANTHERS SEASON

TRANSACTIONS: Signed as an undrafted rookie free agent by Green Bay (5/2/08)... Placed on injured reserve by Green Bay with an injured left knee (8/31/08)... Traded by Green Bay to Carolina in exchange for a 2011 conditional draft choice (4/13/09)... Signed to contract extension by Carolina (2/8/12)... Signed to contract extension by Carolina (2/17/16).

HONORS

• Pro Bowl (2013)

FRANCHISE RANKINGS

• 170 regular season games played are the most by a long snapper in franchise history and fourth-most among all-time Panthers.

2019 GAME-BY-GAME

vs Los Angeles (9/8): Snapped on all field goals and PAT attempts...vs Tampa Bay (9/12): Snapped on all field goals and PAT attempts...at Arizona (9/22): Snapped on all field goals and PAT attempts...at Houston (9/29): Snapped on all field goals and PAT attempts...at Tampa Bay (10/13): Snapped on all field goals and PAT attempts...at Tampa Bay (10/13): Snapped on all field goals and PAT attempts...at San Francisco (10/27): Snapped on the only field goal attempt...vs Tennessee (11/3): Snapped on all field goals and PAT attempts...at Green Bay (11/10): Snapped on the only field goal attempt and PAT attempt...vs Atlanta (11/17): Snapped on the only field goal attempt.







4TH NFL SEASON 4TH PANTHERS SEASON

TRANSACTIONS: Signed as an undrafted rookie free agent by Oakland (6/5/14)... Waived by Oakland (8/7/14)... Signed to practice squad by Oakland (12/24/14)... Signed as a free agent by St. Louis (1/5/15)... Waived by St. Louis (9/1/15)... Signed as a free agent by Carolina (4/5/16)... Waived by Carolina (6/8/16)... Signed as a free agent by Baltimore (7/30/16)... Waived by Baltimore (8/3/16)... Signed as a free agent by Indianapolis (8/6/16)... Waived by Indianapolis (8/15/16)... Signed as a free agent by Cleveland (8/31/16)... Waived by Cleveland (9/4/16)... Signed as a free agent by Cleveland (9/6/16)... Terminated from practice squad by Cleveland (9/22/16)... Signed to practice squad by Atlanta (10/5/16)... Terminated from practice squad by Atlanta (10/10/16)... Signed as a free agent by Carolina (11/14/16).

FRANCHISE RANKINGS

- Set franchise record for highest net punting average (42.4) in single season in 2017.
- Tied for third-fewest touchbacks (4) among qualifying punters in single season in 2017.

2019 GAME-BY-GAME

	P/S	NO	YDS	AVG	TB	IN20	LG	BLK	NET
vs Los Angeles	1/0	4	193	48.3	1	1	58	0	38.5
vs Tampa Bay	1/0	5	253	50.6	0	2	57	0	46.4
at Arizona	1/0	3	145	48.3	0	1	53	0	41.7
at Houston	1/0	4	158	39.5	0	3	52	0	35.0
vs Jacksonville	1/0	5	238	47.6	0	3	57	0	44.2
at Tampa Bay	1/0	7	350	50.0	0	2	54	0	48.3
at San Francisco	1/0	7	313	44.7	0	1	56	0	37.7
vs Tennessee	1/0	4	155	38.8	0	3	48	0	36.0
at Green Bay	1/0	3	122	40.7	1	1	48	0	34.0
vs Atlanta	1/0	4	187	46.8	0	0	48	0	27.3
TOTALS	10/0	46	2.114	46.8	2	17	58	0	39.8

Additional Stats: Special Teams vs Tampa Bay 1 Tackle







ROOKIE NFL SEASON ROOKIE PANTHERS SEASON

2019 GAME-BY-GAME

ZUIJ GAME-D	I-UAM									
	PTS	PAT	FG	1-19	20-29	30-39	40-49	50 +	Long	Kicks
vs Los Angeles	9	3-3	2-3	-	-	-	1-1	1-2	52	53WR,46,52
vs Tampa Bay	12	0-0	4-4	-	-	2-2	-	2-2	54	32, 37, 54, 51
at Arizona	8	5-5	1-1	-	-	1-1	-	-	36	36
at Houston	10	1-1	3-3	-	1-1	-	1-1	1-1	55	48, 55, 26
vs Jacksonville	4	4-5	0-2	-	-	-	0-1	0-1	-	56B, 46WR
at Tampa Bay	13	4-4	3-5	-	1-1	-	2-3	0-1	49	49, 60WR, 46, 29, 41WR
at San Francisco	3	0-0	1-1	-	-	-	1-1	-	41	41
vs Tennessee	3	3-4	1-2	-	-	1-1	0-1	-	35	35, 49WL
at Green Bay	4	1-1	1-1	-	-	1-1	0-1	1-1	50	50
vs Atlanta	3	0-0	1-1	-	-	2-2	0-1	1-1	50	31
ZIATOT	66	21-23	17-23	_	2-2	3-3	5-8	5-8	55	

DEFENSIVE LINE



ADDISON
6'3" // 260
IROY
TARRANT, ALA.

97
LB/DE

9TH NFL SEASON 8TH PANTHERS SEASON

TRANSACTIONS: Signed as an undrafted rookie free agent by Chicago (7/27/11)... Waived by Chicago (11/21/11)...Claimed off waivers by Indianapolis (11/22/11)...Waived by Indianapolis (10/1/12)...Signed to practice squad by Indianapolis (10/3/12)...Signed as a free agent from Indianapolis' practice squad by Washington (10/9/12)...Waived by Washington (11/28/12)...Signed to practice squad by Washington (11/30/12)...Signed as a free agent from Washington's practice squad by Carolina (12/4/12)...Signed to contract extension by Carolina (6/18/14)...Signed to contract extension by Carolina (2/27/17).

2019 GAME-BY-GAME

Opponent	G/GS	TOT	T	Α	SACK	YDS	INT	LG	TD	PD	FF	FR	Yds	TD
vs LA Rams	1/1	0	0	0	0.0	0.0	0	0	0	0	0	0	0	0
vs Tampa Bay	1/1	2	0	2	0.5	5.0	0	0	0	0	0	0	0	0
at Arizona	1/1	3	3	0	3.0	17.0	0	0	0	0	0	0	0	0
at Houston	1/1	5	4	1	2.0	10.0	0	0	0	0	0	0	0	0
vs Jacksonville	1/1	3	1	2	1.0	10.0	0	0	0	0	1	0	0	0
at Tampa Bay	1/1	2	2	0	0.0	0.0	0	0	0	0	0	0	0	0
at San Francisco	1/1	3	1	2	0.0	0.0	0	0	0	0	0	0	0	0
vs Tennessee					INACTI	/E								
at Green Bay	1/1	2	0	2	0.5	0.5	0	0	0	0	0	0	0	0
vs Atlanta	1/1	3	2	1	1.0	7.0	0	0	0	1	1	0	0	0
TOTALS	9/9	23	13	10	8.0	49.5	0	0	0	1	2	0	0	0

ADDISON CAREER STATISTICS

YR	Team	G/GS	TOT	T	Α	SACK	YDS	INT	LG	TD	PD	FF	FR	Yds	TD
2011	Chi./Ind	6/0	5	1	4	0.0	0.0	0	0	0	0	0	0	0	0
2012	Ind./Was./Car.	12/1	4	4	0	1.0	5.0	0	0	0	0	1	1	0	0
2013	Carolina	16/2	14	8	6	2.5	20.5	0	0	0	0	1	1	0	0
2014	Carolina	16/0	21	13	8	6.5	59.5	0	0	0	0	1	2	0	0
2015	Carolina	14/0	19	11	8	6.0	27.0	0	0	0	1	0	0	0	0
2016	Carolina	14/1	26	21	5	9.5	49.5	0	0	0	1	2	1	0	0
2017	Carolina	16/16	50	35	15	11.0	70.5	0	0	0	0	2	0	0	0
2018	Carolina	16/16	40	29	11	9.0	30.0	0	0	0	0	2	0	0	0
2019	Carolina	9/9	23	13	10	8.0	49.5	0	0	0	1	2	0	0	0
Total		118/44	202	137	67	53 5	319 5	n	n	n	3	11	5	n	Π

SINGLE-GAME CAREER HIGHS

TACKLES	6	vs. New Orleans (9/24/17)
SACKS	3.0	2x, last at Arizona (9/22/19)
FORCED FUMBLES	1	10x, last vs. Atlanta (11/17/19)
FUMBLE RECOVERIES	1	5x, last vs. New Orleans (11/17/16)



BURNS BURNS 6'5" // 250 FLORIDA STATE FORT LAUDERDALE, FLA.



ROOKIE NFL SEASON ROOKIE PANTHERS SEASON

TRANSACTIONS: Drafted by the Carolina Panthers in the first round of the 2019 Draft (16th overall).

2019 GAME-BY-GAME

Opponent	G/GS	TOT	T	Α	SACK	YDS	INT	LG	TD	PD	FF	FR	Yds	TD
vs LA Rams	1/1	2	1	1	0.0	0.0	0	0	0	0	0	0	0	0
vs Tampa Bay	1/1	2	2	0	1.0	0.0	0	0	0	0	0	0	0	0
at Arizona	1/1	5	4	1	1.0	11.0	0	0	0	0	0	0	0	0
at Houston	1/1	4	2	2	0.5	4.0	0	0	0	0	0	0	0	0
vs Jacksonville	1/0	3	1	2	1.0	6.0	0	0	1	0	1	1	56	1
at Tampa Bay	1/0	1	1	0	1.0	4.0	0	0	0	0	0	0	0	0
at San Francisco	1/0	1	0	1	0.0	0.0	0	0	0	0	0	0	0	0
vs Tennessee	1/1	0	0	0	0.0	0.0	0	0	0	0	0	0	0	0
at Green Bay	1/0	1	1	0	0.0	0.0	0	0	0	0	0	0	0	0
vs Atlanta	1/0	2	1	1	0.0	0.0	0	0	0	0	0	0	0	0
TOTALS	10/5	21	13	8	4.5	25.0	0	0	1	0	1	1	56	1



VERVON BUTLER 6'4" // 330 LOUISIANA TECH SUMMIT, MISS.



4TH NFL SEASON 4TH PANTHERS SEASON

TRANSACTIONS: Selected in the first round (30th overall) of the NFL Draft by Carolina (4/28/16).

2019 GAME-BY-GAME

Opponent vs LA Rams vs Tampa Bay	G/GS	TOT	T	A	SACK INACT INACT		INT	LG	TD	PD	FF	FR	Yds	TD
at Arizona	1/0	0	0	0	0.0	0.0	0	0	0	0	0	0	0	0
at Houston	1/1	1	1	0	1.0	3.0	0	0	0	0	1	0	0	0
vs Jacksonville	1/0	2	1	1	0.0	0.0	0	0	0	0	0	0	0	0
at Tampa Bay	1/1	2	2	0	2.0	14.0	0	0	0	0	2	0	0	0
at San Francisco	1/0	5	4	1	0.0	0.0	0	0	0	0	0	0	0	0
vs Tennessee	1/1	1	1	0	0.0	0.0	0	0	0	0	0	0	0	0
at Green Bay	1/1	4	2	2	1.0	7.0	0	0	0	0	0	0	0	0
vs Atlanta	1/1	1	1	0	0.0	0.0	0	0	0	0	0	0	0	0
TOTALS	8/5	16	12	4	4.0	24.0	0	0	0	0	3	0	0	0

BUTLER CAREER STATISTICS

YR	Team	G/GS	TOT	T	Α	SACK	YDS	INT	LG	TD	PD	FF	FR	Yds	TD
2016	Carolina	10/0	11	8	3	1.5	11.0	0	0	0	2	0	1	0	0
2017	Carolina	14/0	14	10	4	0.0	0.0	0	0	0	1	0	0	0	0
2018	Carolina	14/0	21	10	11	0.5	0.0	0	0	0	0	0	1	0	0
2019	Carolina	8/5	16	12	4	4.0	24.0	0	0	0	0	3	0	0	0
Total		46/5	62	40	22	6.0	39.0	0	0	0	3	3	2	0	0

SINGLE-GAME CAREER HIGHS

TACKLES	3	3x, last vs. Tampa Bay (11/4/18)
SACKS	1.0	at Houston (9/29/19)

PASSES DEFENSED 1 3x, last at New York Jets (11/26/17)
FUMBLE RECOVERIES 1 2x, last vs Baltimore (10/28/18)













8TH NFL SEASON **IST PANTHERS SEASON**

TRANSACTIONS: Selected in the first round (15th overall) of the NFL Draft by Seattle **TRANSACTIONS:** Drafted by the Carolina Panthers in the fourth round of the 2018 (4/26/12)...Signed as an unrestricted free agent by Oakland (3.10/16)...Released by Draft (136th overall). Oakland (11/3/18)...Signed as a free agent by Atlanta (11/8/18)...Signed as an unrestricted free agent by Carolina (3/19/19).

2019 GAME-BY-GAME

Opponent	G/GS	TOT	T	Α	SACK	YDS	INT	LG	TD	PD	FF	FR	Yds	TD
vs LA Rams					INACT	IVE								
vs Tampa Bay					INACT	IVE								
at Arizona					INACT	IVE								
at Houston	1/0	2	2	0	1.0	4.0	0	0	0	0	0	0	0	0
vs Jacksonville	1/1	2	1	1	0.0	0.0	0	0	0	0	0	0	0	0
at Tampa Bay	1/1	3	1	2	0.5	1.5	0	0	0	0	0	1	0	0
at San Francisco	1/1	5	4	1	2.0	13.0	0	0	0	0	0	0	0	0
vs Tennessee	1/1	1	0	1	0.0	0.0	0	0	0	0	0	0	0	0
at Green Bay	1/1	3	2	1	0.0	0.0	0	0	0	0	0	0	0	0
vs Atlanta	1/1	2	1	1	0.0	0.0	0	0	0	0	0	0	0	0
TOTALS	7/6	17	11	7	3.5	18.0	0	0	0	0	0	1	0	0

IRVIN CAREER STATISTICS

YR	Team	G/GS	Tot	T	Α	Sack	Yds	INT	Yds	Lg	TD	PD	FF	FR	Yds
2012	Seattle	16/0	16	10	6	8	60	0	0	0	0	0	1	1	35
2013	Seattle	12/12	40	31	9	2	16	1	8	8	0	2	1	0	0
2014	Seattle	15/13	38	24	14	6.5	45.5	2	84	49	2	3	1	0	0
2015	Seattle	15/12	38	22	16	5.5	42.5	0	0	0	0	2	1	1	1
2016	Oakland	16/16	57	47	10	7	37	0	0	0	0	1	6	0	0
2017	Oakland	16/16	58	38	20	8	30.5	0	0	0	0	3	4	0	0
2018	Oak/AtI	16/9	19	16	3	6.5	56.5	0	0	0	0	0	1	0	0
2019	Carolina	7/6	17	11	7	3.5	18.0	0	0	0	0	0	1	1	0
Total		113/84	284	199	85	47.0	306	3	92	49	2	11	15	3	36

SINGLE-GAME CAREER HIGHS

TACKLES 10 vs. Houston (11/21/16) 2.0 8x, last at Kansas City (12/10/17) SACKS INTERCEPTIONS 1 3x, last vs. St. Louis (12/28/14) FORCED FUMBLES 1 15x, last vs. LA Rams (9/10/18) PASSES DEFENSED 1 11x, last at Philadelphia (12/25/17)

2ND NFL SEASON **2ND PANTHERS SEASON**

2019 GAME-BY-GAME

G/GS	TOT	T	Α	SACK	YDS	INT	LG	TD	PD	FF	FR	Yds	TD
1/0	0	0	0	0.0	0.0	0	0	0	0	0	0	0	0
1/0	3	0	3	0.0	0.0	0	0	0	0	0	0	0	0
1/0	3	2	1	0.0	0.0	0	0	0	0	0	0	0	0
1/0	0	0	0	0.0	0.0	0	0	0	0	0	0	0	0
1/0	1	1	0	0.0	0.0	0	0	0	0	0	1	0	0
1/0	0	0	0	0.0	0.0	0	0	0	0	0	0	0	0
1/0	2	0	2	0.0	0.0	0	0	0	0	0	0	0	0
1/0	1	1	0	1.0	7.0	0	0	0	0	0	0	0	0
1/0	0	0	0	0.0	0.0	0	0	0	0	0	0	0	0
1/0	0	0	0	0.0	0.0	0	0	0	0	0	0	0	0
10/0	10	4	6	1.0	7.0	0	0	0	0	0	1	0	0
	1/0 1/0 1/0 1/0 1/0 1/0 1/0 1/0 1/0	1/0 0 1/0 3 1/0 3 1/0 0 1/0 1 1/0 0 1/0 2 1/0 1 1/0 0 1/0 0	1/0 0 0 1/0 3 0 1/0 3 2 1/0 0 0 1/0 1 1 1/0 0 0 1/0 2 0 1/0 1 1 1/0 0 0 1/0 1 1 1/0 0 0 1/0 0 0	1/0 0 0 0 1/0 3 0 3 1/0 3 2 1 1/0 0 0 0 1/0 1 1 0 1/0 0 0 0 1/0 2 0 2 1/0 1 1 0 1/0 0 0 0 1/0 0 0 0	1/0 0 0 0 0.0 1/0 3 0 3 0.0 1/0 3 2 1 0.0 1/0 0 0 0.0 0.0 1/0 1 1 0 0.0 1/0 2 0 2 0.0 1/0 1 1 0 1.0 1/0 0 0 0 0.0 1/0 0 0 0 0.0	1/0 0 0 0.0 0.0 0.0 1/0 3 0 3 0.0 0.0 1/0 3 2 1 0.0 0.0 1/0 0 0 0.0 0.0 1/0 1 1 0 0.0 0.0 1/0 0 0 0 0.0 0.0 1/0 2 0 2 0.0 0.0 1/0 1 1 0 1.0 7.0 1/0 0 0 0 0.0 0.0 1/0 0 0 0 0.0 0.0	1/0 0 0 0 0.0 0.0 0 1/0 3 0 3 0.0 0.0 0 1/0 3 2 1 0.0 0.0 0 1/0 0 0 0 0.0 0.0 0 1/0 1 1 0 0.0 0.0 0 1/0 0 0 0 0.0 0.0 0 1/0 2 0 2 0.0 0.0 0 1/0 0 0 0 0.0 0.0 0 1/0 0 0 0 0.0 0.0 0	1/0 0 0 0.0 0.0 0.0 0	$\begin{array}{cccccccccccccccccccccccccccccccccccc$	1/0 0 0 0 0.0 0.0 0 </th <th>1/0 0 0 0.0 0.0 0.0 0</th> <th>$\begin{array}{cccccccccccccccccccccccccccccccccccc$</th> <th>$\begin{array}{cccccccccccccccccccccccccccccccccccc$</th>	1/0 0 0 0.0 0.0 0.0 0	$\begin{array}{cccccccccccccccccccccccccccccccccccc$	$\begin{array}{cccccccccccccccccccccccccccccccccccc$

HAYNES CAREER STATISTICS

YR	Team	G/GS	TOT	T	Α	SACK	YDS	INT	LG	TD	PD	FF	FR	Yds	
2018	Carolina	4/0	1	1	1	0.0	0.0	0	0	0	0	0	0	0	
2019	Carolina	10/0	10	4	6	1.0	7.0	0	0	0	0	0	0	0	
Total		14/0	11	5	7	1.0	7.0	0	0	0	0	0	0	0	

SINGLE-GAME CAREER HIGHS

TACKLES at Arizona (9/22/19) **FUMBLE RECOVERIES** vs. Jacksonville (10/6/19)







8TH NFL SEASON 6TH PANTHERS SEASON

TRANSACTIONS: Signed as an undrafted rookie free agent by New England (4/29/10)...Signed to contract extension by New England (8/22/12)...Waived/non-football illness by New England (5/15/13)...Claimed off waivers by Jacksonville (5/16/13)... Waived by Jacksonville (9/1/13)...Signed as a free agent by Kansas City (11/20/13)... Signed as a free agent by Jacksonville (12/23/13)... Signed as a free agent by Kansas City (8/30/14)... Released by Kansas City (8/30/14)... Signed as a free agent by Carolina (12/15/14)...Re-signed as an unrestricted free agent by Carolina (9/27/16)...Re-signed as an unrestricted free agent by Carolina (3/15/17)... Re-signed as an unrestricted free agent with Carolina (4/15/19).

2019 GAME-BY-GAME

Opponent	G/GS	TOT	T	Α	SACK	YDS	INT	LG	TD	PD	FF	FR	Yds	TD
vs LA Rams	1/0	1	0	1	0.0	0.0	0	0	0	0	0	0	0	0
vs Tampa Bay	1/0	0	0	0	0.0	0.0	0	0	0	0	0	0	0	0
at Arizona	1/0	0	0	0	0.0	0.0	0	0	0	0	0	0	0	0
at Houston	1/0	1	1	0	0.0	0.0	0	0	0	1	0	0	0	0
vs Jacksonville	1/0	0	0	0	0.0	0.0	0	0	0	1	0	0	0	0
at Tampa Bay	1/0	1	1	0	0.0	0.0	0	0	0	0	0	0	0	0
at San Francisco	1/0	1	1	0	0.0	0.0	0	0	0	0	0	0	0	0
vs Tennessee	1/0	1	1	0	0.0	0.0	0	0	0	0	0	0	0	0
at Green Bay	1/0	1	0	1	0.0	0.0	0	0	0	0	0	0	0	0
vs Atlanta				INACTIVE										
TOTALS	9/0	6	4	2	0.0	0.0	0	0	0	2	0	0	0	0

LOVE CAREER STATISTICS

YR	Team	G/GS	TOT	T	Α	SACK	YDS	INT	LG	TD	PD	FF	FR	Yds
2010	N.E.	9/1	7	5	2	1.0	4.0	0	0	0	1	0	0	0
2011	N.E	16/13	33	20	13	3.0	14.0	0	0	0	0	0	1	0
2012	N.E.	16/11	25	11	14	1.5	4.0	0	0	0	0	0	0	0
2013	K.C./Jac.	2/0	4	1	3	0.0	0.0	0	0	0	0	0	0	0
2014	Carolina	0/0	0	0	0	0.0	0.0	0	0	0	0	0	0	0
2015	Carolina	15/2	19	13	6	3.0	23.0	0	0	0	0	0	1	0
2016	Carolina	10/1	19	11	8	1.5	11.0	0	0	0	0	1	1	0
2017	Carolina	16/0	16	10	6	3.5	26.5	0	0	0	0	0	0	0
2018	Carolina	16/2	23	16	7	1.5	8.5	0	0	0	1	3	2	0
2019	Carolina	9/0	6	4	2	0.0	0.0	0	0	0	2	0	0	0
Total		109/30	152	91	61	15.0	91.0	0	0	0	4	4	5	0

SINGLE-GAME CAREER HIGHS

TACKLES	4	8x, last at Tampa Bay (1/1/17)
SACKS	1.0	11x, last vs. Minnesota (12/10/17)
FUMBLE RECOVERIES	1	4x, last vs. Atlanta (12/23/18)
FORCED FUMBLES	1	3x, last vs. Atlanta (12/23/18)







10TH NFL SEASON 1ST PANTHERS SEASON

TRANSACTIONS: Selected in the first round (third overall) of the 2010 NFL Draft by Tampa Bay (4/22/10)...Placed on injured reserve with Tampa Bay (12/13/10)... Placed on injured reserve with Tampa Bay (11/7/11)...Placed on injured reserve with Tampa Bay (12/16/14)...Terminated as a vested veteran by Tampa Bay (5/21/19)...Signed as a free agent with Carolina (5/31/19).

NFL RANKINGS

- Since entering the league in 2010, McCoy ranks fourth in sacks (54.5), fourth in tackles for loss (79), fourth in QB hurries (140), fourth in pass deflections (22) and seventh in forced fumbles (6) among defensive tackles.
- Over the last six seasons, McCoy is the only defensive tackle in the NFL to tally at least six sacks every year.
- McCoy has 123 starts since 2010, ranking second among all defensive tackles in starts.

HONORS

- Pro Bowl (2017, 2016, 2015, 2014, 2013, 2012)
- AP All-Pro First Team (2013)
- AP AII-Pro Second Team (2016, 2014)
- Sporting News All-Pro First Team (2014, 2013)
- PFWA AII-NFL (2013, 2012)
- PFWA AII-NFC (2014)
- AP All-Pro First Team (2013)

2019 GAME-BY-GAME

Opponent	G/GS	TOT	T	Α	SACK	YDS	INT	LG	TD	PD	FF	FR	Yds	TD
vs LA Rams	1/1	1	0	1	0.0	0.0	0	0	0	0	0	0	0	0
vs Tampa Bay	1/1	4	3	1	0.0	0.0	0	0	0	0	0	0	0	0
at Arizona	1/1	2	2	0	0.0	0.0	0	0	0	0	0	0	0	0
at Houston	1/1	0	0	0	0.0	0.0	0	0	0	0	0	0	0	0
vs Jacksonville	1/1	4	3	1	0.0	0.0	0	0	0	0	0	0	0	0
at Tampa Bay	1/1	4	2	2	2.5	11.5	0	0	0	1	0	0	0	0
at San Francisco	1/1	2	2	0	0.0	0.0	0	0	0	0	0	0	0	0
vs Tennessee	1/1	3	3	0	0.0	0.0	0	0	0	0	0	0	0	0
at Green Bay	1/1	4	2	2	0.5	0.5	0	0	0	0	0	0	0	0
vs Atlanta	1/1	4	3	1	1.0	6.0	0	0	0	1	0	0	0	0
TOTALS	10/10	28	20	8	4.0	18.0	0	0	0	1	0	0	0	0

McCOY CAREER STATISTICS

Year	leam	GP/GS	lot	1	Α	Sack	Yds	INI	Yds	Lg	IJ	PIJ	H	FK	Yds	
2010	Tampa Bay	13/13	43	27	16	3.0	22.0	0	0	0	0	5	1	0	0	
2011	Tampa Bay	6/6	13	12	1	1.0	6.0	0	0	0	0	0	1	0	0	
2012	Tampa Bay	16/16	30	24	6	5.0	35.0	0	0	0	0	2	1	1	0	
2013	Tampa Bay	16/16	50	35	15	9.5	71.5	0	0	0	0	4	0	1	0	
2014	Tampa Bay	13/13	35	28	7	8.5	60.5	1	0	0	0	3	1	0	0	
2015	Tampa Bay	15/15	34	26	8	8.5	59.5	0	0	0	0	1	0	0	0	
2016	Tampa Bay	15/15	34	26	8	7.0	51.0	0	0	0	0	5	2	2	0	
2017	Tampa Bay	15/15	47	33	14	6.0	34.0	0	0	0	0	1	0	0	0	
2018	Tampa Bay	14/14	28	17	11	6.0	40.5	0	0	0	0	1	0	0	0	
2019	Carolina	10/10	28	20	8	4.0	18.0	0	0	0	0	1	0	0	0	
Totals		133/133	325	240	85	58.5	398.0	0	0	0	0	23	6	4	0	

SINGLE-GAME CAREER HIGHS

 TACKLES
 8
 vs. Carolina (9/7/14)

 SACKS
 3.0
 vs. Atlanta (11/17/13)

 PASSES DEFENSED
 2
 2x, last at Atlanta (9/11/15)

 FORCED FUMBLES
 1
 6x, last vs. Atlanta (11/3/16)

 FUMBLE RECOVERIES1
 4x, last at Kansas City (11/20/16)







ROOKIE NFL SEASON ROOKIE PANTHERS SEASON

TRANSACTIONS: Drafted by Carolina in the fourth round (115th overall) of the 2019 NFL Draft.

2019 GAME-BY-GAME

Opponent	G/GS	TOT	T	Α	SACK	YDS	INT	LG	TD	PD	FF	FR	Yds	TD
vs LA Rams	1/0	0	0	0	0.0	0.0	0	0	0	0	0	0	0	0
vs Tampa Bay	1/0	0	0	0	0.0	0.0	0	0	0	0	0	0	0	0
at Arizona	1/0	2	2	0	2.0	13.0	0	0	0	0	0	0	0	0
at Houston	1/0	0	0	0	0.0	0.0	0	0	0	0	0	0	0	0
vs Jacksonville	1/0	1	1	0	0.0	0.0	0	0	0	0	0	0	0	0
at Tampa Bay						INACT	IVE							
at San Francisco						INACT	IVE							
vs Tennessee						INACT	IVE							
at Green Bay						INACT	IVE							
vs Atlanta						INACT	IVE							
TOTALS	5/0	3	3	0	2.0	13.0	0	0	0	0	0	0	0	0







2ND NFL SEASON 2ND PANTHERS SEASON

TRANSACTIONS: Signed as a free agent by Dallas (4/1/15)... Waived by Dallas (9/5/15)... Signed to practice squad by Dallas (9/23/15)... Terminated from practice squad by Dallas (10/7/15)... Signed to practice squad by Dallas (12/2/15)... Signed as a free agent by Dallas (1/4/16)... Waived by Dallas (3/2/16)... Signed as a free agent by Kansas City (3/9/16)... Waived by Kansas City (6/7/16)... Signed as a free agent by Atlanta (7/28/16)... Waived by Atlanta (8/27/16)... Assigned to Carolina practice squad as part of International Player Pathway Program by NFL (5/30/17)... Waived by Carolina (9/1/17)... Signed to Carolina practice squad (9/3/17)... Signed reserve future contract with Carolina (1/8/18)... Signed one-year contract with Carolina (1/23/19).

HUNUES

• NFC Defensive Player of the Week (2018, Week 3)

2019 GAME-BY-GAME

Opponent	G/GS	TOT	T	Α	SACK	YDS	INT	LG	TD	PD	FF	FR	Yds	TD
vs LA Rams	1/0	4	2	2	0.0	0.0	0	0	0	0	0	0	0	0
vs Tampa Bay	1/0	1	1	0	0.0	0.0	0	0	0	0	0	0	0	0
at Arizona	1/0	1	1	0	0.0	0.0	0	0	0	0	0	0	0	0
at Houston	1/0	2	1	1	0.0	0.0	0	0	0	0	0	0	0	0
vs Jacksonville	1/0	1	0	1	0.0	0.0	0	0	0	0	0	0	0	0
at Tampa Bay	1/0	0	0	0	0.0	0.0	0	0	0	0	0	0	0	0
at San Francisco	1/0	2	2	0	0.0	0.0	0	0	0	0	0	0	0	0
vs Tennessee	1/0	1	1	0	0.0	0.0	0	0	0	0	0	0	0	0
at Green Bay	1/0	1	1	0	0.0	0.0	0	0	0	0	0	0	0	0
vs Atlanta	1/0	0	0	0	0.0	0.0	0	0	0	0	0	0	0	0
TOTALS	10/0	13	9	4	0.0	0.0	0	0	0	0	0	0	0	0

OBADA CAREER STATISTICS

YR	Team	G/GS	TOT	T	Α	SACK	YDS	INT	LG	TD	PD	FF	FR	Yds
2018	Carolina	10/0	8	6	2	2.0	18.0	1	0	0	3	0	0	0
2019	Carolina	10/0	13	9	4	0.0	0.0	0	0	0	0	0	0	0
Total		19/0	21	15	6	2.0	18.0	1	0	0	3	0	0	0

SINGLE-GAME CAREER HIGHS

TACKLES	2	vs. Cincinnati (9/23/18)
SACKS	1.0	2x, last at Tampa Bay (12/2/18)
INTERCEPTIONS	1	vs. Cincinnati (9/23/18)







8TH NFL SEASON 2ND PANTHERS SEASON

TRANSACTIONS: Selected by the Kansas City Chiefs in the first round (11th overall) of the 2012 NFL Draft...Signed by the Atlanta Falcons as an unrestricted free agent (3/16/17)...Signed by the Panthers as an unrestricted free agent (3/16/18).

HONORS

- 2x Pro Bowl (2014, 2013)
- AP Second Team All-Pro (2013)

2019 GAME-BY-GAME

Opponent	G/GS	TOT	T	Α	SACK	YDS	INT	LG	TD	PD	FF	FR	Yds	TD
vs LA Rams	1/0	3	2	1	0.0	0.0	0	0	0	0	0	0	0	0
vs Tampa Bay	1/0	2	2	0	1.0	9.0	0	0	0	0	0	0	0	0
at Arizona	1/0	3	2	1	0.0	0.0	0	0	0	0	0	0	0	0
at Houston	1/1	1	1	0	0.0	0.0	0	0	0	0	0	0	0	0
vs Jacksonville	1/1	2	1	1	0.0	0.0	0	0	0	0	0	0	0	0
at Tampa Bay	1/1	2	2	0	1.0	4.0	0	0	0	0	0	0	0	0
at San Francisco	1/1	1	1	0	0.0	0.0	0	0	0	0	0	0	0	0
vs Tennessee	1/1	3	2	1	1.0	7.0	0	0	0	0	0	0	0	0
at Green Bay	1/1	0	0	0	0.0	0.0	0	0	0	0	0	0	0	0
vs Atlanta	1/1	1	1	0	1.0	6.0	0	0	0	0	0	0	0	0
TOTALS	10/7	18	14	4	4.0	26.0	0	0	0	0	0	0	0	0

POE CAREER STATISTICS

Year	Team	GP/GS	Tot	T	Α	Sack	Yds	INT	Lg	TD	PD	FF	FR	Yds	TD
2012	Kansas City	16/16	38	28	10	0.0	0.0	0	0	0	4	0	0	0	0
2013	Kansas City	15/15	51	43	8	4.5	30.5	0	0	0	4	0	0	0	0
2014	Kansas City	16/16	45	37	8	6.0	30.5	0	0	0	1	0	0	0	0
2015	Kansas City	15/13	39	29	10	1.0	2.0	0	0	0	0	1	1	0	0
2016	Kansas City	16/16	27	18	9	1.5	2.5	0	0	0	3	1	0	0	0
2017	Atlanta	16/16	39	23	16	2.5	17.5	0	0	0	2	0	0	0	0
2018	Carolina	16/16	32	14	18	1.0	6.0	0	0	0	0	0	0	0	0
2019	Carolina	10/7	18	14	4	4.0	22.0	0	0	0	0	0	0	0	0
Totals		120/115	289	206	83	20.5	111.0	0	0	0	14	2	1	0	0

SINGLE-GAME CAREER HIGHS

TACKLES	9	at Buffalo (11/3/13)
SACKS	2.0	vs. Dallas (9/15/13)
PASSES DEFENSED	2	vs. Miami (12/15/17)

FORCED FUMBLES 1 2x, last vs. Tennessee (12/18/16) FUMBLE RECOVERIES 1 2x, last vs. Houston (1/9/15)

LINEBACKERS



CARTER JR.
6'1" // 225
MARYLAND
ROCKVILLE, MD.



KUECHLY
6'3" // 238
BOSTON COLLEGE
CINCINNATI, OHIO



2ND NFL SEASON 2ND PANTHERS SEASON

TRANSACTIONS: Drafted by the Carolina Panthers in the fifth round of the 2018 Draft (161st overall).

2019 GAME-BY-GAME

Opponent	G/GS	TOT	T	Α	SACK	YDS	INT	LG	TD	PD	FF	FR	Yds	TD
vs LA Rams	1/1	3	2	1	0.0	0.0	0	0	0	0	0	0	0	0
vs Tampa Bay	1/1	2	0	2	0.5	5.0	0	0	0	0	0	0	0	0
at Arizona	1/0	0	0	0	0.0	0.0	0	0	0	0	0	0	0	0
at Houston	1/1	6	5	1	0.0	0.0	0	0	0	1	0	0	0	0
vs Jacksonville	1/0	0	0	0	0.0	0.0	0	0	0	0	0	0	0	0
at Tampa Bay	1/0	0	0	0	0.0	0.0	0	0	0	0	0	0	0	0
at San Francisco	1/1	0	0	0	0.0	0.0	0	0	0	0	0	0	0	0
vs Tennessee	1/0	0	0	0	0.0	0.0	0	0	0	0	0	0	0	0
at Green Bay	1/0	0	0	0	0.0	0.0	0	0	0	0	0	0	0	0
vs Atlanta	1/0	1	1	0	0.0	0.0	0	0	0	0	0	0	0	0
TOTALS	10/4	12	8	4	0.5	5.0	0	0	0	1	0	0	0	0

Additional Stats: Special Teams vs LA Rams 1 Tackle

CARTER CAREER STATISTICS

Year	Team	GP/GS	Tot	T	Α	Sacl	k Yds	INT	Yds	Lg	TD	PD	FF	FR	Yds
2018	Carolina	16/1	12	6	6	0.0	0.0	0	0	0	0	0	0	0	0
2019	Carolina	10/5	12	8	4	0.5	5.0	0	0	0	0	1	0	0	0
Totals		26/6	24	14	10	0.5	5.0	Π	N	N	N	1	n	n	Λ

SINGLE-GAME CAREER HIGHS

TACKLES 6 at New Orleans (12/30/18)

8TH NFL SEASON 8TH PANTHERS SEASON

TRANSACTIONS: Selected in the first round (9th overall) of the NFL Draft by Carolina (4/26/12)...Signed to contract extension by Carolina (9/11/15).

HONORS

- 5x AP All-Pro First-Team (2018, 2017, 2015, 2014, 2013)
- 6x Pro Bowl (2018, 2017, 2016, 2015, 2014, 2013)
- 6x Sporting News All-Pro (2018, 2017, 2016, 2015, 2014, 2013)
- NFL Art Rooney Sportsmanship Award Winner (2017)
- AP All-Pro Second-Team (2016)
- 4x PFWA AII-NFC (2017, 2015, 2014, 2013)
- 3x Sports Illustrated All-Pro (2018, 2014, 2013)
- AP Defensive Player of the Year (2013)
- NFL 101 NFC Defensive Player of the Year (2013)
- Sporting News Defensive Player of the Year (2013)
- AP Defensive Rookie of the Year (2012)
- PFWA Defensive Rookie of the Year (2012)
- 5x NFC Defensive Player of the Week (2017, Week 12; 2015, Week 12; 2013, Weeks 10 and 16: 2012, Week 14)
- NFL Defensive Rookie of the Month (2012, December)

NFL RANKINGS

- Leads the NFL with 1,038 tackles (based on press box statistics) since entering the league in 2012. Holds the NFL record for the most tackles by any player through his first eight NFL seasons.
- Led the NFL in tackles in 2012 and 2014...In 2012, he became the first rookie since San Francisco's Patrick Willis (2007) to lead the NFL in tackles.
- Tied NFL single-game record with 24 tackles (based on press box statistics) vs. New Orleans (12/22/13), previously accomplished by David Harris for the New York Jets (11/4/07).
- Recorded 18 interceptions since entering the league in 2012, the most among NFL linebackers.
- Leads all NFL linebackers with 26 total takeaways (18 interceptions, 8 opponent fumble recoveries) since 2012.

FRANCHISE RANKINGS

- Set Panthers single-season record with 205 tackles (coaches film) in 2012.
- Second in franchise history in career tackles (coaches film).
- Owns three of the top five single-season tackle totals in team history.
- Only player in franchise history with more than 100 tackles in each of his first seven seasons as a Panther.
- Amassed a team-record 26 tackles in Panthers' 17-13 playoff-clinching win vs.
 New Orleans (12/22/13).
- Ranks third all-time with 18 interceptions and third with 26 takeaways.

KUECHLY CONTINUED...

2019 GAME-BY-GAME

Opponent	G/GS	TOT	T	Α	SACK	YDS	INT	LG	TD	PD	FF	FR	Yds	TD
vs LA Rams	1/1	8	4	4	0.0	0.0	0	0	0	1	0	0	0	0
vs Tampa Bay	1/1	18	9	9	0.0	0.0	0	0	0	1	0	0	0	0
at Arizona	1/1	12	9	3	0.0	0.0	0	0	0	0	0	0	0	0
at Houston	1/1	8	3	5	0.0	0.0	0	0	0	0	0	0	0	0
vs Jacksonville	1/1	13	4	9	0.0	0.0	0	0	0	1	0	0	0	0
at Tampa Bay	1/1	6	4	2	0.0	0.0	1	25	0	2	0	0	0	0
at San Francisco	1/1	12	7	5	0.0	0.0	1	1	0	0	0	0	0	0
vs Tennessee	1/1	6	4	2	0.0	0.0	0	0	0	2	0	0	0	0
at Green Bay	1/1	5	2	3	0.0	0.0	0	0	0	0	0	0	0	0
vs Atlanta	1/1	9	5	4	0.0	0.0	0	0	0	0	0	0	0	0
TOTALS	10/10	97	51	46	0.0	0.0	2	26	0	7	0	0	0	0

KUECHLY CAREER STATISTICS

Year	Team	GP/GS	Tot	T	Α	Sack	Yds	INT	Yds	Lg	TD	PD	FF	FR	Yds
2012	Carolina	16/16	205	135	70	1.0	4.0	2	22	25	0	5	0	3	9
2013	Carolina	16/16	176	115	61	2.0	15.0	4	33	30	0	5	0	0	0
2014	Carolina	16/16	166	124	42	3.0	19.0	1	0	0	0	12	1	1	0
2015	Carolina	13/13	137	110	27	1.0	5.0	4	48	32t	1	5	2	1	0
2016	Carolina	10/10	112	88	24	2.0	16.0	1	1	1	0	6	1	0	0
2017	Carolina	15/15	134	108	26	1.5	6.0	3	23	23	1	4	1	3	34
2018	Carolina	16/16	156	122	34	2.0	8.0	1	0	0	0	6	2	1	0
2019	Carolina	10/10	97	54	46	0.0	0.0	2	26	25	0	7	0	0	0
Totals	;	112/112	1,183	853	330	12.5	73.0	18	153	32t	2	50	7	9	43

SINGLE-GAME CAREER HIGHS

TACKLES	26	vs. New Orleans (12/22/13)
SACKS	2.0	at Minnesota (11/30/14)
INTERCEPTIONS	2	vs Dallas (11/26/15)
PASSES DEFENSED	2	5x, last at Tampa Bay (12/2/

PASSES DEFENSED 2 5x, last at Tampa Bay (12/2/18) FORCED FUMBLES 2 at Cleveland (12/9/18)

FUMBLE RECOVERIES 1 9x, last at Tampa Bay (12/2/18)



ROOKIE NFL SEASON ROOKIE PANTHERS SEASON

TRANSACTIONS: Signed as an undrafted free agent with Carolina (5/10/19).

Additional Stats: Special Teams vs Tampa Bay 1 Tackle

2019 GAME-BY-GAME

	Opponent	G/GS	TOT	T	Α	SACK	YDS	INT	LG	TD	PD	FF	FR	Yds	TD
	vs LA Rams					INACTI	VE								
	vs Tampa Bay	1/0	0	0	0	0.0	0.0	0	0	0	0	0	0	0	0
	at Arizona	1/0	0	0	0	0.0	0.0	0	0	0	0	0	0	0	0
	at Houston					INACTI	VE								
	vs Jacksonville	1/0	0	0	0	0.0	0.0	0	0	0	0	0	0	0	0
	at Tampa Bay	1/0	0	0	0	0.0	0.0	0	0	0	0	0	0	0	0
	at San Francisco	1/0	0	0	0	0.0	0.0	0	0	0	0	0	0	0	0
	vs Tennessee					INACTI	VE								
	at Green Bay					INACTI	VE								
vs Atlanta						INACTI	VE								
	TOTALS	5/0	Ο	Π	Π	0.0	0.0	Π	Π	Π	Π	Π	Π	Π	Π







2ND NFL SEASON 2ND PANTHERS SEASON

TRANSACTIONS: Drafted by the Carolina Panthers in the seventh round of the 2018 Draft (234th overall).

Additional Stats: Special Teams at Arizona 1 Tackle

2019 GAME-BY-GAME

Opponent	G/GS	TOT	T	Α	SACK	YDS	INT	LG	TD	PD	FF	FR	Yds	TD
vs LA Rams	1/0	0	0	0	0.0	0.0	0	0	0	0	0	0	0	0
vs Tampa Bay	1/0	0	0	0	0.0	0.0	0	0	0	0	0	0	0	0
at Arizona	1/0	0	0	0	0.0	0.0	0	0	0	0	0	0	0	0
at Houston	1/0	0	0	0	0.0	0.0	0	0	0	0	0	0	0	0
vs Jacksonville	1/0	0	0	0	0.0	0.0	0	0	0	0	0	0	0	0
at Tampa Bay	1/0	0	0	0	0.0	0.0	0	0	0	0	0	0	0	0
at San Francisco	1/0	0	0	0	0.0	0.0	0	0	0	0	0	0	0	0
vs Tennessee	1/0	0	0	0	0.0	0.0	0	0	0	0	0	0	0	0
at Green Bay	1/0	0	0	0	0.0	0.0	0	0	0	0	0	0	0	0
vs Atlanta	1/0	0	0	0	0.0	0.0	0	0	0	0	0	0	0	0
TOTALS	10/0	0	0	0	0.0	0.0	0	0	0	0	0	0	0	0

SMITH CAREER STATISTICS

Year	Team	GP/GS	Tot	T	Α	Sack	Yds	INT	Yds	Lg	TD	PD	FF	FR	Yds
2018	Carolina	3/0	1	1	0	0.0	0.0	0	0	0	0	0	0	0	0
2019	Carolina	10/0	0	0	0	0.0	0.0	0	0	0	0	0	0	0	0
Totals		13/0	1	1	0	0.0	0.0	0	0	0	0	0	0	0	0



SHAP THOMPSON 6'0" // 230 WASHINGTON SACRAMENTO, CALLE



5TH NFL SEASON 5TH PANTHERS SEASON

TRANSACTIONS: Selected in the first round (25th overall) of the NFL Draft by Carolina (4/30/15)...Placed on injured reserve (shoulder) (12/20/18).

2019 GAME-BY-GAME

Opponent	G/GS	TOT	T	Α	SACK	YDS	INT	LG	TD	PD	FF	FR	Yds	TD
vs LA Rams	1/1	9	7	2	0.0	0.0	0	0	0	1	0	0	0	0
vs Tampa Bay	1/1	9	4	5	0.0	0.0	0	0	0	0	0	0	0	0
at Arizona	1/1	14	9	5	1.0	4.0	0	0	0	0	0	0	0	0
at Houston	1/1	12	8	4	1.0	7.0	0	0	0	1	0	0	0	0
vs Jacksonville	1/1	10	7	3	0.0	0.0	0	0	0	0	0	0	0	0
at Tampa Bay	1/1	6	4	2	0.0	0.0	0	0	0	0	0	0	0	0
at San Francisco	1/1	5	2	3	0.0	0.0	0	0	0	0	0	0	0	0
vs Tennessee	1/1	11	10	1	1.0	7.0	0	0	0	0	0	0	0	0
at Green Bay	1/1	5	2	3	0.0	0.0	0	0	0	0	0	0	0	0
at Green Bay	1/1	5	2	3	0.0	0.0	0	0	0	1	0	0	0	0
TOTALS	10/10	86	55	31	3.0	18.0	0	0	0	3	0	0	0	0

THOMPSON CAREER STATISTICS

Year	Team	GP/GS	Tot	T	Α	Sack	Yds	INT	Yds	Lg	TD	PD	FF	FR	Yds	
2015	Carolina	14/10	61	42	19	1.0	0.0	0	0	0	0	4	0	0	0	
2016	Carolina	14/12	70	56	14	0.0	0.0	1	12	12	0	3	0	2	9	
2017	Carolina	14/14	75	56	19	2.0	15.0	0	0	0	0	1	0	0	0	
2018	Carolina	13/10	79	51	28	3.5	19.0	0	0	0	0	1	1	0	0	
2019	Carolina	10/10	86	55	31	3.0	18.0	0	0	0	0	3	0	0	0	
Totals		65/56	379	264	115	9.5	52.0	1	12	12	0	12	1	2	9	

SINGLE-GAME CAREER HIGHS

TACKLES	13	vs. Baltimore (10/28/18)
SACKS	1.0	7x, last at Arizona (9/22/19)
INTERCEPTIONS	1	vs. San Diego (12/11/16)
FUMBLE DECOVERIES	1	On Last us Can Francisco (0/10/

FUMBLE RECOVERIES 1 2x, last vs. San Francisco (9/18/16)

DEFENSIVE BACKS



6TH NFL SEASON 4TH PANTHERS SEASON

TRANSACTIONS: Drafted by Carolina in the fourth round (128th overall) of the 2014 NFL Draft...Waived by Carolina (5/2/17)...Signed with Los Angeles Chargers (5/15/17)... Signed with Arizona (7/25/18)...Signed with Carolina (7/31/19).

2019 GAME-BY-GAME

Opponent	G/GS	TOT	T	Α	SACK	YDS	INT	LG	TD	PD	FF	FR	Yds	TD
vs LA Rams	1/1	9	7	2	0.0	0.0	0	0	0	0	0	0	0	0
vs Tampa Bay	1/1	4	3	1	0.0	0.0	0	0	0	0	0	0	0	0
at Arizona	1/1	4	4	0	0.0	0.0	0	0	0	1	0	0	0	0
at Houston	1/1	1	1	0	0.0	0.0	0	0	0	1	0	0	0	0
vs Jacksonville	1/1	5	3	2	0.0	0.0	0	0	0	1	0	0	0	0
at Tampa Bay	1/1	3	1	2	0.0	0.0	0	0	0	0	0	0	0	0
at San Francisco	1/1	7	7	0	0.0	0.0	0	0	0	0	0	0	0	0
vs Tennessee	1/1	4	4	0	0.0	0.0	0	0	0	0	0	0	0	0
at Green Bay	1/1	5	4	1	0.0	0.0	0	0	0	0	0	0	0	0
vs Atlanta	1/1	8	8	0	0.0	0.0	0	0	0	1	0	0	0	0
TOTALS	10/10	50	42	8	0.0	0.0	0	0	0	4	0	0	0	0

BOSTON CAREER STATISTICS

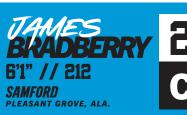
Year	Team	GP/GS	Tot	T	Α	Sack	Yds	INT	Yds	Lg	TD	PD	FF	FR	Yds
2014	Carolina	11/5	23	15	8	0	0	1	84	84	1	3	0	0	0
2015	Carolina	16/1	21	15	6	0	0	0	0	0	0	0	0	0	0
2016	Carolina	15/10	52	38	14	2	19	2	29	22	0	7	0	0	0
2017	LA Chargers	16/15	79	56	23	0	0	5	49	25	0	8	0	0	0
2018	Arizona	14/13	85	71	14	0	0	3	9	9	0	9	1	1	0
2019	Carolina	10/10	50	42	8	0	0	0	0	0	0	4	0	0	0
Totals		82/54	307	249	74	2	19	11	171	84	1	31	1	1	0

SINGLE-GAME CAREER HIGHS

TACKLES	9	vs. Los Angeles Rams (9/8/19)
INTERCEPTIONS	1	4x, last vs. New Orleans (12/23/18)
PASSES DEFENSED	4	3x, last vs. Atlanta (12/23/18)
FORCED FUMBLES	1	3x, last vs. New Orleans (12/23/18)
		0 111 (44 (05 (40)

SACKS 1 vs. Seattle (11/25/18)





4TH NFL SEASON 4TH PANTHERS SEASON

TRANSACTIONS: Selected in the second round (62nd overall) of the NFL Draft by Carolina (4/29/16).

2019 GAME-BY-GAME

Opponent	G/GS	TOT	T	Α	SACK	YDS	INT	LG	TD	PD	FF	FR	Yds	TD
vs LA Rams	1/1	4	2	2	1.0	3.0	1	0	0	2	0	0	0	0
vs Tampa Bay	1/1	3	3	1	0.0	0.0	0	0	0	0	0	0	0	0
at Arizona	1/1	2	2	0	0.0	0.0	0	0	0	1	0	0	0	0
at Houston	1/1	5	4	1	0.0	0.0	0	0	0	0	0	0	0	0
vs Jacksonville	1/1	4	4	0	0.0	0.0	0	0	0	4	0	0	0	0
at Tampa Bay	1/1	10	10	0	0.0	0.0	2	0	0	0	0	0	0	0
at San Francisco	1/1	3	2	1	0.0	0.0	0	0	0	0	0	0	0	0
vs Tennessee	1/1	3	2	1	0.0	0.0	0	0	0	0	0	0	0	0
at Green Bay						INACT	IVE							
vs Atlanta	1/1	7	0	0	0.0	0.0	0	0	0	0	0	0	0	0
TOTALS	9/9	39	26	5	1.0	3.0	3	0	0	7	0	0	0	0


BRADBERRY CAREER STATISTICS

Year	Team	GP/GS	Tot	T	Α	Sack	Yds	INT	Yds	Lg	TD	PD	FF	FR	Yds
2016	Carolina	13/13	60	55	5	0.0	0.0	2	21	16	0	11	0	0	0
2017	Carolina	16/16	74	66	8	1.0	7.0	2	3	0	0	12	2	0	0
2018	Carolina	16/16	69	57	12	1.0	9.0	1	29	29	0	20	1	0	0
2019	Carolina	9/9	39	26	5	1.0	3.0	3	0	0	0	7	0	0	0
Totals		54/54	242	204	30	3.0	13.0	8	53	29	0	50	3	0	0

SINGLE-GAME CAREER HIGHS

TACKLES	10	last at Tampa Bay (10/13/19, London)
INTERCEPTIONS	2	at Tampa Bay (10/13/19, London)
PASSES DEFENSED	4	4x, last vs. Jacksonville (10/6/19)
FORCED FUMBLES	1	3x, last vs. New Orleans (12/23/18)
SACKS	1	vs. Seattle (11/25/18)





47 CB

6TH NFL SEASON 2ND PANTHERS SEASON

TRANSACTIONS: Drafted in the fourth round (109th overall) of the 2014 Draft by Buffalo (8/31/14)...Released by Buffalo (8/31/15)...Signed as a free agent by Pittsburgh (9/5/15)...Signed contract extension with Pittsburgh (1/22/16)...Signed restricted free agent tender with Pittsburgh (4/17/17)...Traded to the New York Giants in exchange for a 2018 seventh-round draft pick (9/3/17)...Signed as an unrestricted free agent by Carolina (3/23/18)...Placed on injured reserve by Carolina (broken leg) (8/1/18).

2019 GAME-BY-GAME


Opponent	G/GS	TOT	T	Α	SACK	YDS	INT	LG	TD	PD	FF	FR	Yds	TD
vs LA Rams	1/0	1	1	0	0.0	0.0	0	0	0	0	0	0	0	0
vs Tampa Bay	1/0	0	0	0	0.0	0.0	0	0	0	0	0	0	0	0
at Arizona	1/1	6	5	1	0.0	0.0	0	0	0	0	0	0	0	0
at Houston	1/1	2	1	1	0.0	0.0	1	37	0	1	0	0	0	0
vs Jacksonville	1/1	8	8	0	0.0	0.0	0	0	0	1	0	0	0	0
at Tampa Bay	1/1	3	2	1	0.0	0.0	1	33	0	2	0	0	0	0
at San Francisco	1/1	0	0	0	0.0	0.0	0	0	0	0	0	0	0	0
vs Tennessee	1/1	7	7	0	0.0	0.0	0	0	0	0	0	0	0	0
at Green Bay	1/1	5	5	0	0.0	0.0	0	0	0	0	0	0	0	0
vs Atlanta					INACTI	VE								
TOTALS	9/6	32	29	3	0.0	0.0	2	37	0	3	0	0	0	0

COCKRELL CAREER STATISTICS

0001						,,,									
Year	Team	GP/GS	Tot	T	Α	Sack	Yds	INT	Yds	Lg	TD	PD	FF	FR	Yds
2014	Buffalo	7/1	1	1	0	0	0	0	0	0	0	0	0	0	0
2015	Pittsburgh	15/7	44	34	10	0	0	2	62	37	0	11	1	1	0
2016	Pittsburgh	16/16	62	47	15	0	0	0	0	0	0	14	0	1	0
2017	N.Y. Giants	16/9	50	37	13	0	0	3	1	1	0	11	0	0	0
2018	Carolina						injure	ed rese	rve - le	g					
2019	Carolina	9/6	32	29	3	0.0	0.0	2	70	37	0	3	0	0	0
Totals		63/37	189	148	41	0.0	0.0	7	133	37	0	40	1	2	0

SINGLE-GAME CAREER HIGHS

TACKLES8vs. Miami (1/8/17)INTERCEPTIONS2at Arizona (12/31/17)PASSES DEFENSED4vs. Washington (11/23/17)FUMBLE RECOVERIES13x, last vs. Kansas City (10/1/16)







4TH NFL SEASON 1ST PANTHERS SEASON

TRANSACTIONS: Signed as an undrafted free agent with Tampa Bay (5/26/16)... Waived by Tampa Bay (9/3/16)... Signed to Tampa Bay practice squad (9/4/16)... Signed to Tampa Bay active roster from practice squad (11/23/16)... Waived by Tampa Bay (9/1/18)... Signed to Tampa Bay practice squad (9/2/18)... Signed to Tampa Bay active roster from practice squad (9/8/18)... Waived by Tampa Bay (10/23/18)... Signed to Tampa Bay practice squad (10/25/18)... Signed to Tampa Bay active roster from practice squad (10/31/18)... Signed as a free agent with Carolina (6/5/19).

2019 GAME-BY-GAME

Opponent	G/GS	TOT	T	A	SACK	YDS	INT	LG	TD	PD	FF	FR	Yds	TD
vs LA Rams	1/0	4	3	1	0.0	0.0	0	0	0	1	0	0	0	0
vs Tampa Bay	1/0	1	1	0	0.0	0.0	0	0	0	0	0	0	0	0
at Arizona	1/0	0	0	0	0.0	0.0	0	0	0	0	0	0	0	0
at Houston	1/0	4	2	2	0.5	4.0	0	0	0	0	0	0	0	0
vs Jacksonville	1/1	4	4	0	0.0	0.0	0	0	0	0	0	0	0	0
at Tampa Bay	1/0	6	6	0	0.0	0.0	1	0	0	1	0	0	0	0
at San Francisco	1/0	0	0	0	0.0	0.0	0	0	0	0	0	0	0	0
vs Tennessee	1/0	1	1	0	0.0	0.0	0	0	0	0	0	0	0	0
at Green Bay	1/0	4	3	1	0.0	0.0	0	0	0	0	0	0	0	0
vs Atlanta	1/0	2	2	0	0.0	0.0	0	0	0	0	0	0	0	0
TOTALS	10/1	26	22	4	0.5	4.0	1	0	0	2	0	0	0	0

ELLIOTT CAREER STATISTICS

GP/GS	Tot	T	Α	Sack	Yds	INT	Yds	Lg	TD	PD	FF	FR	Yds	
6/1	10	8	2	0.0	0.0	0	0	0	0	1	0	0	0	
15/1	5	5	0	0.0	0.0	0	0	0	0	0	0	0	0	
15/5	24	22	2	0.0	0.0	1	50	50	0	1	0	0	0	
10/1	26	22	4	0.5	4.0	1	0	0	0	2	0	0	0	
46/8	65	57	8	0.5	4.0	1	50	50	0	4	0	0	0	
		6/1 10 15/1 5 15/5 24 10/1 26	6/1 10 8 15/1 5 5 15/5 24 22 10/1 26 22	6/1 10 8 2 15/1 5 5 0 15/5 24 22 2 10/1 26 22 4	6/1 10 8 2 0.0 15/1 5 5 0 0.0 15/5 24 22 2 0.0 10/1 26 22 4 0.5	6/1 10 8 2 0.0 0.0 15/1 5 5 0 0.0 0.0 15/5 24 22 2 0.0 0.0 10/1 26 22 4 0.5 4.0	6/1 10 8 2 0.0 0.0 0 15/1 5 5 0 0.0 0.0 0 15/5 24 22 2 0.0 0.0 1 10/1 26 22 4 0.5 4.0 1	6/1 10 8 2 0.0 0.0 0 0 15/1 5 5 0 0.0 0.0 0 0 15/5 24 22 2 0.0 0.0 1 50 10/1 26 22 4 0.5 4.0 1	6/1 10 8 2 0.0 0.0 0 0 0 15/1 5 5 0 0.0 0.0 0 0 0 15/5 24 22 2 0.0 0.0 1 50 50 10/1 26 22 4 0.5 4.0 1 0 0	6/1 10 8 2 0.0 0.0 0 0 0 0 15/1 5 5 0 0.0 0.0 0 0 0 0 15/5 24 22 2 0.0 0.0 1 50 50 0 10/1 26 22 4 0.5 4.0 1 0 0	6/1 10 8 2 0.0 0.0 0 0 0 0 1 15/1 5 5 0 0.0 0.0 0 0 0 0 0 0 15/5 24 22 2 0.0 0.0 1 50 50 0 1 10/1 26 22 4 0.5 4.0 1 0 0 0 2	6/1 10 8 2 0.0 0.0 0 0 0 0 1 0 15/1 5 5 0 0.0 0.0 0 0 0 0 0 0 15/5 24 22 2 0.0 0.0 1 50 50 0 1 10/1 26 22 4 0.5 4.0 1 0 0 0 2	6/1 10 8 2 0.0 0.0 0 0 0 0 1 0 0 15/1 5 5 0 0.0 0.0 0 0 0 0 0 0 0 15/5 24 22 2 0.0 0.0 1 50 50 0 1 0 0 10/1 26 22 4 0.5 4.0 1 0 0 0 2 0 0	6/1 10 8 2 0.0 0.0 0 0 0 1 0 0 0 0 1 1 0 0 0 1 1 1 1



2ND NFL SEASON 2ND PANTHERS SEASON

TRANSACTIONS: Drafted by the Carolina Panthers in the third round of the 2018 Draft (85th overall).

2019 GAME-BY-GAME

Opponent	G/GS	TOT	T	Α	SACK	YDS	INT	LG	TD	PD	FF	FR	Yds	TD
vs LA Rams	1/0	1	0	1	0.0	0.0	0	0	0	1	0	0	0	0
vs Tampa Bay						INACT	IVE							
at Arizona						INACT	IVE							
at Houston	1/0	0	0	0	0.0	0.0	0	0	0	0	0	0	0	0
vs Jacksonville	1/0	0	0	0	0.0	0.0	0	0	0	0	0	0	0	0
at Tampa Bay	1/0	0	0	0	0.0	0.0	0	0	0	0	0	0	0	0
at San Francisco	1/0	0	0	0	0.0	0.0	0	0	0	0	0	0	0	0
vs Tennessee	1/0	0	0	0	0.0	0.0	0	0	0	0	0	0	0	0
at Green Bay	1/0	0	0	0	0.0	0.0	0	0	0	0	0	0	0	0
vs Atlanta	1/0	0	0	0	0.0	0.0	0	0	0	0	0	0	0	0
TOTALS	7/0	1	0	1	0.0	0.0	0	0	0	1	0	0	0	0

GAULDEN CAREER STATISTICS

Year	Team	GP/GS	Tot	T	Α	Sack	Yds	INT	Yds	Lg	TD	PD	FF	FR	Yds
2018	Carolina	14/0	12	10	2	0.0	0.0	0	0	0	0	1	0	0	0
2019	Carolina	7/0	1/0	1	0	1.0	0.0	0	0	0	0	1	0	0	0
Totals		21/0	13	11	2	0.0	0.0	0	0	0	0	2	0	0	0

SINGLE-GAME CAREER HIGHS

TACKLES 3 vs. New York Giants (10/7/18)



JACKSON 5'10" // 180 LSU METARIE, LA.



2ND NFL SEASON 2ND PANTHERS SEASON

TRANSACTIONS: Drafted by the Carolina Panthers in the second round of the 2018 Draft (55th overall).

FRANCHISE RANKINGS

- Became first player in franchise history to return a two-point conversion attempt for a defensive score, intercepting New Orleans' Drew Brees in Week 15 (12/17/18) and returning it 98 yards.
- His four interceptions as a rookie in 2018 were second-most in franchise history behind Chris Gamble's six picks in 2004.

2019 GAME-BY-GAME

Opponent	G/GS	TOT	T	Α	SACK	YDS	INT	LG	TD	PD	FF	FR	Yds	TD
vs LA Rams	1/1	3	3	0	0.0	0.0	0	0	0	1	0	0	0	0
vs Tampa Bay	1/1	4	4	0	0.0	0.0	0	0	0	0	0	0	0	0
at Arizona	1/1	7	7	0	0.0	0.0	2	25	0	2	0	0	0	0
at Houston						INACT	IVE							
vs Jacksonville						INACT	IVE							
at Tampa Bay						INACT	IVE							
at San Francisco	1/0	2	2	0	0.0	0.0	0	0	0	0	0	0	0	0
vs Tennessee	1/1	1	1	0	0.0	0.0	0	0	0	0	0	0	0	0
at Green Bay	1/1	4	4	0	0.0	0.0	0	0	0	0	0	0	0	0
vs Atlanta	1/1	4	4	0	0.0	0.0	0	0	0	0	0	0	0	0
TOTALS	7/6	25	25	0	0.0	0.0	2	25	0	3	0	0	0	0

Additional Stats: Special Teams


vs Tampa Bay 1 Fumble Recovered

JACKSON CAREER STATISTICS

Year	leam	GP/GS	lot	1	Α	Sack	Yds	INI	Yds	Lg	עו	PU	FF	FR	Yds
2018	Carolina	16/16	83	75	8	1.0	8.0	4	0	0	0	7	1	0	0
2019	Carolina	7/6	25	25	0	0.0	0.0	2	25	25	0	3	0	0	0
Totals		23/22	108	100	8	1.0	8.0	6	25	25	0	10	1	0	0

SINGLE-GAME CAREER HIGHS

TACKLES9at New Orleans (12/30/18)FORCED FUMBLES1at Atlanta (9/16/18)INTERCEPTIONS22x, last at Arizona (9/22/19)PASSES DEFENSED23x, last at Arizona (9/22/19)







9TH NFL SEASON 8TH PANTHERS SEASON

TRANSACTIONS: Selected in the sixth round (190th overall) of the NFL Draft by San Francisco (4/30/11)...Waived by San Francisco (9/13/11)...Signed to practice squad by San Francisco (9/15/11)...Signed as a free agent from practice squad by San Francisco (10/4/11)...Traded by San Francisco to Carolina in exchange for a 2014 seventh-round draft choice (8/31/12)...Signed to contract extension by Carolina (6/18/14)...Signed to contract extension by Carolina (3/7/17)...Signed two-year contract with Carolina (3/11/19).

2019 GAME-BY-GAME

Opponent	G/GS	TOT	T	Α	SACK	YDS	INT	LG	TD	PD	FF	FR	Yds	TD
vs LA Rams	1/0	0	0	0	0.0	0.0	0	0	0	0	0	0	0	0
vs Tampa Bay	1/0	0	0	0	0.0	0.0	0	0	0	0	0	0	0	0
at Arizona	1/0	0	0	0	0.0	0.0	0	0	0	0	0	0	0	0
at Houston	1/0	0	0	0	0.0	0.0	0	0	0	0	0	0	0	0
vs Jacksonville	1/0	0	0	0	0.0	0.0	0	0	0	0	0	0	0	0
at Tampa Bay	1/0	0	0	0	0.0	0.0	0	0	0	0	0	0	0	0
at San Francisco	1/0	0	0	0	0.0	0.0	0	0	0	0	0	0	0	0
vs Tennessee	1/0	0	0	0	0.0	0.0	0	0	0	0	0	0	0	0
at Green Bay	1/0	1	1	0	0.0	0.0	0	0	0	0	0	0	0	0
vs Atlanta	1/0	1	1	0	0.0	0.0	0	0	0	0	0	0	0	0
TOTALS	10/0	0	0	0	0.0	0.0	0	0	0	0	0	0	0	0

Additional Stats: Special Teams at Arizona 1 Tackle

JONES CAREER STATISTICS

Year	Team	GP/GS	Tot	T	Α	Sack	Yds	INT	Yds	Lg	TD	PD	FF	FR	Yds
2011	San Francisco	13/0	0	0	0	0.0	0.0	0	0	0	0	0	0	0	0
2012	Carolina	15/0	3	2	1	0.0	0.0	0	0	0	0	0	0	0	0
2013	Carolina	16/0	1	1	0	0.0	0.0	0	0	0	0	0	0	0	0
2014	Carolina	16/2	20	19	1	1.0	6.0	0	0	0	0	4	1	0	0
2015	Carolina	15/3	17	14	3	0.0	0.0	1	0	0	0	0	0	0	0
2016	Carolina	14/1	2	1	1	0.0	0.0	0	0	0	0	0	0	0	0
2017	Carolina	16/7	21	14	7	0.0	0.0	1	10	0	0	2	0	0	0
2018	Carolina	16/1	14	12	2	0.0	0.0	1	5	0	1	1	0	1	0
2019	Carolina	10/0	1	1	0	0.0	0.0	0	0	0	0	0	0	0	0
Totals		131/14	79	64	9	1.0	6.0	3	15	0	1	7	1	1	0

SINGLE-GAME CAREER HIGHS

TACKLES 8 vs. Cincinnati (9/23/18)

INTERCEPTIONS 1 3x, last at New Orleans (12/30/18)

FORCED FUMBLES 1 at Tampa Bay (12/14/14)
PASSES DEFENSED 2 at Tampa Bay (12/14/14)







7TH NFL SEASON 2ND PANTHERS SEASON

TRANSACTIONS: Drafted by San Francisco in the first round (18th overall) of the 2013 NFL Draft (4/25/13)...Placed on injured reserve with San Francisco (11/23/16)...Signed as a free agent with Carolina (9/27/18).

HONORS

- Pro Bowl (2013)
- PFWA All-Rookie Team (2013)

2019 GAME-BY-GAME

Opponent	G/GS	TOT	T	Α	SACK	YDS	INT	LG	TD	PD	FF	FR	Yds	TD
vs LA Rams	1/1	5	4	1	0.0	0.0	0	0	0	0	0	0	0	0
vs Tampa Bay	1/1	3	2	1	0.0	0.0	0	0	0	0	0	0	0	0
at Arizona	1/1	8	6	2	1.0	1.0	0	0	0	0	0	0	0	0
at Houston	1/1	7	5	2	0.0	0.0	0	0	0	1	0	1	0	0
vs Jacksonville	1/1	10	9	1	0.0	0.0	0	0	0	3	0	1	0	0
at Tampa Bay	1/1	8	6	2	0.0	0.0	0	0	0	0	0	0	0	0
at San Francisco	1/1	10	10	0	1.0	6.0	0	0	0	0	0	0	0	0
vs Tennessee	1/1	12	12	0	1.0	6.0	0	0	0	0	0	0	0	0
at Green Bay	1/1	8	8	0	0.0	0.0	0	0	0	0	0	0	0	0
vs Atlanta	1/1	8	8	0	0.0	0.0	0	0	0	0	0	0	0	0
TOTALS	10/10	79	70	9	2.0	7.0	0	0	0	4	0	2	0	0

REID CAREER STATISTICS

	Year	Team	GP/GS	Tot	T	Α	Sack	Yds	INT	Yds	Lg	TD	PD	FF	FR	Yds
	2013	San Francisco	16/16	92	69	23	0.0	0.0	4	54	53	0	11	0	1	0
	2014	San Francisco	15/15	55	39	16	0.0	0.0	3	138	73	0	7	0	0	0
	2015	San Francisco	16/16	81	59	22	1.0	3.0	0	0	0	0	7	1	0	0
	2016	San Francisco	10/10	81	55	26	0.0	0.0	1	13	13	0	5	1	0	0
	2017	San Francisco	13/12	66	52	14	0.0	0.0	2	0	0	0	4	0	1	0
	2018	Carolina	13/13	73	68	5	1.0	6.0	1	39	39	0	5	0	0	0
	2019	Carolina	10/10	79	70	9	2.0	7.0	0	0	0	0	4	0	2	0
	Totals		92/91	454	383	71	4.0	16.0	11	244	73	0	43	2	5	0

4x, last at Tampa Bay (12/2/18)

SINGLE-GAME CAREER HIGHS

PASSES DEFENSED

IACKLES	13	2x, fast at Seattle (9/25/16)
SACKS	1.0	3x, last at Arizona (9/22/19)
INTERCEPTIONS	1	11x, last vs. Tampa Bay (11/4/18)
LONG INT RETURN	73	at Seattle (12/14/14)
FORCED FUMBLES	1	2x, last vs Arizona (10/6/16)
FUMBLE RECOVERIES	1	3x, last vs. Jacksonville (10/6/19)

CAROLINA PANTHERS