

NEWORLEANS ALEANS ANS 2023

NEW ORLEANS SAINTS WEEKLY MEDIA INFORMATION GUIDE

JACKSONVILLE JAGUARS vs. NEW ORLEANS SAINTS OCTOBER 19, 2023 @ CAESARS SUPERDOME

GAME INFORMATION. ROSTERS. DEPTH CHART STATISTICS. MINIBIOS



GAME RELEASE

JACKSONVILLE JAGUARS (4-2) VS.

NEW ORLEANS SAINTS (3-3)

GAME #7

THURSDAY, OCTOBER 19, 2023 – 7:15 P.M. (CST)

CAESARS SUPERDOME – NEW ORLEANS, LA.

TV: Prime Video (WDSU 6 locally) – Al Michaels (play-by-play), Kirk Herbstreit (color analyst) and Kaylee Hartung (sideline)

LOCAL RADIO: WWL (870 AM and 105.3 FM) – Mike Hoss (play-by-play), Deuce McAllister (color analyst) and Jeff Nowak (sideline)

NATIONAL RADIO: Westwood One – Kevin Kugler (play-by-play) and Mike Mayock (color analyst)

SPANISH LANGUAGE RADIO: KGLA (830 AM and 105.7 FM) – Mario Jerez (play-by-play), Juan Carlos Ramos (color analyst) and Victor Quinonez (sideline)



<u>THE MATCHUP</u>

The New Orleans Saints (3-3) will make their home Thursday Night Football debut on the NFL's Amazon Prime Video package when they host the Jacksonville Jaguars (4-2) on Oct. 19 at the Caesars Superdome.

The Saints are coming off a 20-13 loss to the Houston Texans at NRG Stadium. QB **Derek Carr** had his highest yardage total in his first six contests as New Orleans' signal-caller, as he finished the contest completing 32 of 50 passing attempts for 353 yards with one touchdown and one interception and added one carry of two yards for a first down. Carr's 353 yards passing marked his tenth-highest output as a pro and his 35th-career 300-plus yard passing game. Carr spread the ball to seven different receivers.

The second-year wideout duo of **Chris Olave** and **Rashid Shaheed** showed the ability to make explosive plays in the passing game. Olave caught seven passes for 96 yards, as he leads the team in receiving and receiving yardage through six games with 32 receptions for 414 yards. Shaheed exploded for with receptions for 85 yards, including a 51-yard grab and a first quarter 34-yard touch-

down, paired with two carries for 18 yards and a 19-yard kickoff return. Shaheed ranks second in the NFL with 757 all-purpose yards.

Defensively, LB **Demario Davis** led the Saints with seven tackles, one sack, two stops for loss, two quarterback hits and one pass defense. Up front, DE **Carl Granderson** finished with six tackles, one takedown, two stops for loss and one quarterback hit. Fourth-year LB **Zack Baun** recorded his first career interception. The Black and Gold tightened up in the second half, giving up just three points, allowing only 23 rushing yards on 11 attempts and 58 yards through the air.

The Jaguars are coming off a 37-20 win over the Indianapolis Colts at EverBank Stadium. Jacksonville had two touchdowns through the air and two on the ground, while they picked off Colts QB **Gardner Minshew** three times. The Saints and Jaguars are tied for second in the NFL with eight interceptions.

This Week In The NFC South: The Tampa Bay Buccaneers (3-2) will host the Atlanta Falcons (3-3) at Raymond James Stadium on Sunday at 12:00 p.m. CT, while the Carolina Panthers (0-6) will have a Week Seven bye.

THE COACHES

Dennis Allen was hired as the 17th head coach in New Orleans Saints history on February 8, 2022. Now in his 28th year coaching and 21st in the NFL, Allen has spent 13 seasons in New Orleans in two separate stints, including the six-and-a half campaigns (2015-21) as the team's defensive coordinator prior to being promoted to head coach. He succeeded Sean Payton, who coached the team for 16 seasons, including the 2009 campaign, when Allen was secondary coach and ended with the Super Bowl XLIV championship. When Allen took control of a Black and Gold defense in Week 11 of the 2015 season that was ranked 32nd both in opponent net yards per game and opponent points per game, he methodically molded a unit that has finished in the top 10 in both categories each of the last three years. From 2017 to the present, New Orleans is the only defense in the NFL to rank in the top five in the National Football League in both opponent rushing yards per game and sacks.

In his first year as head coach of the Saints, Allen guided New Orleans through the challenge of significant injuries at several positions to win three of their last four games after a Week 14 bye and give up 20 or fewer points in the final eight contests of the season, ten points apiece in the final three.

Carrying over to the 2023 season, where New Orleans currently has a 3-3 record, a stingy Saints defense is ranked fifth in the NFL in opponent net yards per game and sixth in the league in opponent points per game.

Before rejoining the Saints coaching staff in 2015, Allen served as head coach of the Oakland Raiders from 2012-14 and as defensive coordinator of the Denver Broncos in 2011. Prior to his first stint in New Orleans from 2006-10, Allen was also an assistant with the Atlanta Falcons from 2002-05, where he received his NFL coaching start.

Over the course of his coaching career in New Orleans, Allen has coached linebacker Demario Davis and defensive end Cameron Jordan to career seasons. Davis has led the team in tackles in every campaign since signing with the club as an unrestricted free agent in 2018 and has garnered *AP* All-Pro honors four straight times. Since Allen returned to New Orleans in 2015, his 87.5 sacks rank third in the NFL.

Allen played safety at Texas A&M from 1992-95, where he started the final 21 games of his college career before being signed as an undrafted free agent by the Buffalo Bills in 1996. Prior to entering the National Football League coaching ranks in 2002, Allen served as a graduate assistant at his alma mater from 1996-99 and as secondary coach at the University of Tulsa from 2000-2001. He earned a bachelor of business administration degree and a master's in kinesiology from Texas A&M.

Raised in Hurst, Texas, Allen and his wife, Alisson, have a daughter, Layla and a son, Garrison.

Doug Pederson was hired as the eighth head coach in Jaguars history on February 3, 2022. Following a 3-14 season in 2021, Pederson took over the Jaguars and led Jacksonville to a 9-8 regular season record, an AFC South title, and a 27-0 comeback playoff victory against the Los Angeles Chargers in his first year. In 2023, the Jaguars have a 4-2 record, as they lead the AFC South.

Prior to coming to Jacksonville in 2022, Pederson served as the head coach of the Philadelphia Eagles from 2016-2020. Under his watch, the Eagles had a record of 46-39-1, including three straight playoff appearances (2017-19), two NFC East titles (2017 and 2019), and in 2017 led the franchise to its first ever Super Bowl Championship- a 41-33 victory over the New England Patriots.

Before getting his first head coaching opportunity with the Eagles, Pederson served as offensive coordinator of the Kansas City Chiefs where he was instrumental in the best years of quarterback Alex Smith's career and a 31-17 regular season record. From 2011-12, he served as quarterbacks coach for the Eagles and helped Michael Vick become the second signal-caller in franchise history to throw for 3,000 yards and rush for 500 yards in consecutive years in 2011.

Pederson enjoyed a 12-year National Football League career, playing quarterback for the Green Bay Packers, Miami Dolphins, Philadelphia Eagles and Cleveland Browns after originally being signed by the Dolphins as an undrafted free agent in 1991. He was a part of Packers teams that won Super Bowl XXXI, two NFC Championships (1996 and 1997) and six division titles. In addition, he was coached by three of the most successful coaches in NFL history- Don Shula, Mike Holmgren and Andy Reid.

He started three years at quarterback for Northeast Louisiana (UL Monroe) University, totaling 6,445 yards passing and 33 touchdown passes. He began his coaching career in Shreveport, LA at Calvary Baptist Academy from 2005-08.

A Native of Bellingham, Washington, Pederson was born on Jan. 31, 1968. He and his wife, Jeannie, have three sons, Drew, Josh and Joel.

<u>NEW ORLEANS – JACKSONVILLE</u> STATISTICAL COMPARISON

2023 NFL Rankings

	<u>Saints</u>	<u>Jaguars</u>
Record	3-3	4-2
Scoring Avg. (NFL Rank)	18.2 (24)	23.7 (10)
Opp. Scoring Avg. (NFL Rank)	16.0 (6)	20.3 (15)
Total Off. (NFL Rank)	312.5 (20)	337.3 (13
Rushing Off. (NFL Rank)	95.8 (23)	113.5 (16
Passing Off. (NFL Rank)	216.7 (15)	223.8 (12
Total Def. (NFL Rank)	278.3 (5)	345.7 (21
Rushing Def. (NFL Rank)	96.3 (9)	75.3 (3)
Passing Def. (NFL Rank)	182.0 (5)	270.3 (31
Kickoff Return Avg. (NFL Rank)	20.4 (21)	25.8 (6)
Punt Return Avg. (NFL Rank)	18.3 (2)	10.1 (13)
Turnover Margin (NFL Rank)	+2 (12t)	+7 (2)
Penalties	43	28
Penalty Yards	406	210
Opp. Penalties	42	44
Opp. Penalty Yards	320	409

SERIES HISTORY

The Saints have the upper hand in the regular season series against the Jaguars including winning the last four matchups and holding a 5-2 overall lead. New Orleans won the first ever meeting between the two clubs 17-13 in 1996 at the Superdome before dropping the next two contests 41-23 in 1999 and 20-19 in 2003, both at Jackson-ville. New Orleans has hosted the Jaguars in 2015, 2007 and 1996 while Jacksonville has hosted the other four contests in 1999, 2003, 2011 and 2019. In an October 13, 2019 meeting at TIAA Bank Field, two sacks by DE Cameron Jordan and an interception by CB Marshon Lattimore led a suffocating New Orleans defensive effort that didn't surrender a touchdown for the first time since 2017 as the Saints won 13-6, driving for a fourth quarter touchdown behind QB Teddy Bridgewater.

SAINTS-JAGUARS CONNECTIONS

Saints Offensive Line Coach **Doug Marrone** served on Jacksonville's staff from 2015-20, coaching two games as interim head coach in 2016 before being promoted to head coach in 2017. He guided the Jags to the AFC Championship Game at the end of the 2017 season after finishing with a 10-6 record. His 2017 team was tied for the NFL's biggest win/loss improvement (plus-seven) among first-year head coaches and earned him AFC Coach of the Year recognition from the NFL 101

Awards. During Marrone's tenure in Jacksonville, the Jags were among the NFL leaders in rushing yards, ranking 10th in combined rushing yards with 7,212. In four seasons as the head coach of the Jaguars, Marrone coached six players to nine Pro Bowl selections and five players to six All-Pro selections. He coached the Jags offensive line for two years prior to becoming the head coach. Marrone and Jacksonville Senior Defensive Assistant Bob Sutton served on the same New York Jets coaching staff from 2002-05...Saints LB Ty Summers played for Jacksonville in 2022...New Orle-3) ans DT Bryan Bresee and Jacksonville QB Trevor Law-6) rence and RB Travis Etienne were teammates at Clemson in 2020. Etienne prepped at Jennings (La.) HS...New Orleans Head Coach Dennis Allen and Jaguars Quarterbacks Coach Mike McCoy served on the same Denver Broncos coaching staff in 2011...Saints Secondary Coach 1) Marcus Robertson and Jaguars Running Backs Coach Bernie Parmalee served on the same Oakland staff from 2015-16. Robertson and Jaguars Defensive Line Coach Brenston Buckner served on the same Arizona Cardinals staff from 2020-21.. Jaguars Assistant Running Backs Coach Tyler Tettleton served as an offensive analyst at LSU in 2020...New Orleans Defensive Coordinator Joe Woods, Robertson and Jaguars Offensive Line Coach Phil Rauscher served on the same Broncos Staff. Woods...New Orleans Tight Ends Coach Clancy Barone and Jacksonville Outside Linebackers Coach Bill Shuey and Passing Game Coordinator Deshea Townsend served on the same Chicago Bears staff from 2019-21...Saints Offensive Coordinator Pete Carmichael Jr.'s late father Pete Carmichael Sr., served as an assistant with the Jaguars from 1995-99...Jacksonville Assistant Offensive Line Coach **Todd Washington** tutored Saints G/T **James** Hurst when he served in the same position in Baltimore from 2014-16...New Orleans DB J.T. Gray and Jaguars P Logan Cooke were college teammates at Mississippi State. Cooke prepped at Columbia (Miss.) Academy...Jacksonville RB D'Ernest Johnson participated in the Saints rookie minicamp in 2018...New Orleans CB Paulson Adebo and Jaguars OL Walker Little were college teammates at Stanford. Little was tutored by Saints Assistant Offensive Line Coach Kevin Carberry at Stanford from 2018-20...Carberry also tutored Jaguars G Brendan Scherff in Washington from 2016-17, where he was assistant Offensive Line Coach...Jaguars WR Tim Jones prepped at Biloxi (Miss.) HS and played at Southern Mississippi...New Orleans QB Derek Carr and TE Foster Moreau played with Jaguars WR Zay Jones with the Raiders from 2019-21...Saints CB Isaac Yiadom and Jaguars TE Evan Engram were teammates with the New York Giants in 2020. Woods Tutored both Yiadom and Jaguars DE **Adam Gotsis** as defensive coordinator in Denver...New Orleans CB Marshon Lattimore, WR Chris Olave and LB Pete Werner played with Jaguars TE Luke Farrell at Ohio State...New Orleans CB Lonnie Johnson, T Landon Young and Jacksonville DE/LB Josh Allen, WR Lynn Bowden and C Luke Fortner were college teammates at Kentucky...Jaguars T Cam Robinson prepped at West Monroe High School...Saints QB Jameis Winston, played at Florida State University, capturing the 2013 Heisman Trophy for the Seminoles...New Orleans G/C Max Garcia played at the University of Florida. CONTINUED ON NEXT PAGE

SAINTS-JAGUARS CONNECTIONS

Saints LB Zack Baun and Jaguars G Cole Van Lanen were teammates at Wisconsin from 2017-19...Johnson and Jaguars DE Angelo Blackston were teammates in Houston in 2019. New Orleans TE Jimmy Graham and Bears LB Caleb Johnson and Blackston were teammates in Chicago in 2021. Graham and Jaguars DE Roy Robertson-Harris were Bears teammates in 2020...Saints S Marcus Maye, DE Kyle Phillips and DT Nathan Shepherd played with Jacksonville NT Folorunso Fatukasi with the New York Jets from 2018-21...Saints Defensive Line Coach Todd Grantham was defensive coordinator at Florida from 2018-21. Winston and Jacksonville NT Jeremiah Ledbetter were teammates in Tampa Bay in 2019...Moreau and Jaguars LB K'Lavon Chaisson were teammates at LSU...Saints LB Nephi Sewell played with Jacksonville LB Devin Lloyd at Utah...Saints DE Carl Granderson played with Jaguars LB Chad Muma and S Andrew Wingard at Wyoming...Saints G/C Cesar Ruiz and Jaguars S Andre Cisco were teammates at IMG Academy...Hurst played with Jaguars CB Darious Williams in Baltimore in 2018...Saints G/C Erik McCoy played at Texas A&M with Jaguars WR Christian Kirk.

LAST REGULAR SEASON MEETING

New Orleans Saints 13, Jacksonville Jaguars 6; October 13, 2019 @ TIAA Bank Field – The Saints won their fourth consecutive game and improved their record on the season to 5-1, despite missing quarterback **Drew Brees** throughout the winning streak defeating Jacksonville in a contest dominated by both defense and special teams, with timely offensive plays mixed in. It marked the first time New Orleans didn't surrender a touchdown in a contest since a 20-0 shutout of the Miami Dolphins in London on October 1, 2017.

The Jaguars won the toss and deferred to receive. The clubs traded punts for their first two possessions. New Orleans jumped out to a 3-0 lead compliments of a 47-yard field goal by kicker **Wil Lutz**. New Orleans took a bend but don't break approach on a Jacksonville drive midway through the second quarter as Jaguars quarterback **Gardner Minshew** completed 12– and 22-yard passes to wide receiver **D.J. Chark**, followed by some nifty runs by running back **Leonard Fournette**. But the Saints kept the Jaguars out of the end zone at their four-yard line and forced a 22-yard **Josh Lambo** field goal to close out the only first half scoring.

New Orleans recorded the game's only takeaway on the first drive of the second half when cornerback **Marshon Lattimore** picked off a pass intended for Chark. The Saints took the lead back on the next drive when Lutz drilled a 21-yard field goal. Midway through the third quarter, Minshew completed a pass for a 23-yard gain to wide

receiver **Dede Westbrook**, that set up a 32-yard Lambo field goal.

Between the third and fourth quarters, New Orleans quarterback **Teddy Bridgewater** drove the offense 75 yards in 11 plays on a drive that lasted 6:22 and he eventually connected with tight end **Jared Cook** on a four-yard touchdown pass to put the Saints ahead for good. New Orleans then defended a Jacksonville drive on downs at the Saints 40 and despite a quick three and out, then forced a Jaguars punt. The Saints then wouldn't give the ball back, holding it for the final 6:09 of the contest, converting three first downs.

Bridgewater threw for 240 yards and wide receiver **Michael Thomas** had eight receptions for 89 yards. Defensive end **Cameron Jordan** recorded two sacks to move into a tie with outside linebacker **Pat Swilling** for third place on the club's all-time list.

HOW DO YOU SAY IT?

SAINTS PRONUNCIATION GUIDE

PLAYERS

CB	Paulson Adebo (uh-DEE-boh)

TE Foster **Moreau** (muh--ROH) WR Chris **Olave** (oh-LAH-vay)

T Andrus Peat (ann-druss pete)

T Ryan **Ramczyk** (RAM-check)

DT Khalen Saunders (KAWL-en)

LB Nephi Sewell (KNEE-fy soo-ul)

CB Alontae Taylor (Alon-tay)

WR Rashid Shaheed (rah-SHEED)

TE Isaac **Yiadom** (YEAH-dum)

COACHES

Senior Offensive Asst. Bob Bicknell (bick-NELL).

Senior Defensive Asst. Peter Giunta (GEN-ta)

TRANSACTIONS (July 20 — Sept. 25)

JULY

- 20 Waived C/G Billy Price.
- **25 –** Signed TE **Jimmy Graham**, C/G **Max Garcia** and G **Trai Turner** to one-year contracts and waived TE **Miller Forristall** and G **Koda Martin**.
- **28 –** Signed LS **Zach Wood** to four-year contract extension.
- **30 –** Re-signed G **Koda Martin** and placed DE **Jabari Zuni- qa** on Reserve/Retired.
- **31 –** Signed DE **Kyle Phillips**. Placed G **Trai Turner** on Injured Reserve.

AUGUST

- **2 –** Signed G **Tommy Kraemer**. Awarded G **Chuck Filiaga** off waivers (Green Bay). Placed LB **Andrew Dowell** on Injured Reserve.
- 3 Placed T Scott Lashley on Injured Reserve.
- 4 Signed DE Cameron Jordan to two-year extension.
- **6 –** Signed WR **Jontre Kirklin** and placed RB **Eno Benjamin** on Injured Reserve.
- 9 Signed TE J.P. Holtz. Waived/injured G Koda Martin.
- **10 –** Placed G Koda Martin on Injured Reserve.
- **11 –** Signed LB **Jaylon Smith** and terminated contract of WR **Keke Coutee**.
- **13 –** Reached an injury settlement with G **Koda Martin**.
- **15 –** Signed RB **Darrel Williams** and terminated contract of WR **James Washington**.
- **22 –** Reached an injury settlement with T **Scott Lashley**. Waived WR **Bryan Edwards**.
- 29 Waived S Johnathan Abram, LB Nick Anderson, WRs Kawaan Baker, Lynn Bowden Jr., Shaq Davis and Jontre Kirklin, FB Jake Bargas, DL Jerron Cage, TE Lucas Krull, DE Niko Lalos, DT Prince Emili, OLs Mark Evans II and Lewis Kidd, G Chuck Filiaga, DB Adrian Frye, P Blake Gillikin, DT Jack Heflin, DB Anthony Johnson, GTommy Kraemer, LB Ellis Merriweather, S Smoke Monday, LB Anthony Orji, DE Kyle Phillips, OLs Alex Pihlstrom and Calvin Throckmorton and DB Troy Pride. Terminated contracts of LB Ryan Connelly, TEs J.P. Holtz and Jesse James, T Storm Norton, CB Bradley Roby, LB Jaylon Smith, LB Ty Summers and RB Darrel Williams. Traded K Wil Lutz to Denver Broncos in exchange for a 2024 seventh round pick. Placed QB

Jake Haener on Reserve/Suspended By Commissioner.

- 30 Signed to practice squad contracts; S Johnathan Abram, WR Lynn Bowden, LB Ryan Connely, WR Shaq Davis, OL Mark Evans DL Jack Heflin, DB Anthony Johnson, WR Jontre Kirklin, G Tommy Kraemer, DE Niko Lalos, RB Ellis Merriweather, T Storm Norton, LB Anfernee Orji, DE Kyle Phillips and LBs Jaylon Smith. and Ty Summers.
- 31 Terminated practice squad contracts of RB Ellis Merriweather and LB Ty Summers and signed RBs Tony Jones Jr. and Jordan Mims to the practice squad.

SEPTEMBER

- 4 Terminated the practice squad contract of OL Mark Evans II and signed TE Tommy Hudson to the practice squad.
- **6** Placed QB **Jake Haener** on Reserve/Suspended By Commissioner.
- **9** Placed WR **Tre'Quan Smith** on Injured Reserve. Standard elevations of practice squad LB **Ryan Connelly** and RB **Tony Jones Jr**. Signed G/C **Cesar Ruiz** to a four-year contract extension.
- 12 Signed WR Lynn Bowden Jr. and DE Kyle Phillips to the active roster from the practice squad, signed DB Faion Hicks, TE Michael Jacobson and LBs Terrell Lewis and Ty Summers to the practice squad, terminated practice squad contract of WR Jontre Kirklin, placed LB Ryan Connelly on practice squad injured Reserve and placed DE Payton Turner on Injured Reserve.
- **18** Standard elevations of practice squad LB **Ty Summers** and RB **Tony Jones Jr**.
- 19 Waived RB Kirk Merritt.
- **20** Signed RB **Tony Jones Jr.** to the active roster from the practice squad, signed DB **Cameron Dantzler Sr.** to the practice squad and placed S **Marcus Maye** on Reserve/ Suspended by Commissioner.
- **21** S LB **Ty Summers** to the active roster from the practice squad and signed RB **Kirk Merritt** to the practice squad.
- 23 Placed RB Jamaal Williams on Injured Reserve, elevated S Johnathan Abram and DB Camron Dantzler Sr. to the active roster. Signed DE Carl Granderson to a four-year contract extension.
- **25** RB **Alvin Kamara** reinstated from Reserve/Suspended by Commissioner.

TRANSACTIONS (Sept. 27 — Oct. 16)

SEPTEMBER

27 – Released WR Tre'Quan Smith from Injured Reserve. T Storm Norton terminated practice squad contract (signed to Atlanta active roster). Terminated practice squad contract of RB Kirk Merritt. Signed QB Jake Luton from Carolina practice squad to active roster. Signed S Daniel Sorensen and OL Mark Evans to the practice squad.

30 – Elevated S **Johnathan Abram** and DB **Camron Dantz-ler Sr.** to the active roster.

OCTOBER

- 2 Terminated practice squad contract of LB **Terrell Lew-** is.
- 4 Signed T Cameron Erving to the practice squad.
- **7** Waived RB **Tony Jones Jr.**. Standard elevations of practice squad S **Johnathan Abram** and **Daniel Sorensen**. Signed practice squad G **Tommy Kraemer** to active roster.
- **9** Terminated practice squad contract of S **Anthony Johnson**, placed WR **Shaq Davis** on Practice Squad Injured Reserve and waived G **Tommy Kraemer**. Activated S **Marcus Maye** from Reserve/Suspended by Commissioner.
- 11 Signed TE J.P. Holtz, WR Jontre Kirklin and G Tommy Kraemer to practice squad.
- **14** Placed FB **Adam Prentice** on Injured Reserve. Standard elevations of practice squad TE **J.P. Holtz** and **Daniel Sorensen**. Signed practice squad RB **Jordan Mims** to active roster.
- 16 Waived QB Jake Luton

TEAM NOTES

NFC SPECIAL TEAMS PLAYER OF THE WEEK

WEEK 5: K Blake Grupe

New Orleans Saints 34, New England Patriots 0 @ Gillette Stadium, Oct. 8, 2023

Finished two-for-two on field goal attempts with a career-long of 54 yards and a 53-yarder and went a perfect 4-for-4 on PAT attempts. Also had five kickoffs sail through the end zone for touchbacks. Grupe was the first Saints kicker to boot two field goals of at least 50 yards in a contest since John Carney (at St. Louis, 9/26/04), only the fifth Saints player to do so overall and only the sixth occurrence.

SCHEDULE/RESULTS

REGULAR SEASON

Date	Opponent	Result/Time/Network
Sept. 1	0 TENNESSEE TITANS	W, 16-15
Sept. 1	8 @ Carolina Panthers	W, 20-17
Sept. 2	3 @ Green Bay Packers	L, 17-18
Oct. 1	TAMPA BAY BUCCAN	IEERS L, 9-26
Oct. 8	@ New England Patrio	ts W, 34-0
Oct. 15	@ Houston Texans	L, 13-20
Oct. 19	JACKSONVILLE JAG	UARS 7:15/Amazon
Oct. 29	@ Indianapolis Colts	Noon/FOX
Nov. 5	CHICAGO BEARS	Noon/CBS
Nov. 12	2 @ Minnesota Vikings	Noon/FOX
Nov. 19	9 BYE	
Nov. 26	6 @ Atlanta Falcons	Noon/FOX
Dec. 3	DETROIT LIONS	Noon/FOX
Dec. 10	CAROLINA PANTHER	S Noon/FOX
Dec. 17	7 NEW YORK GIANTS	Noon/FOX
Dec. 2	1 @ Los Angeles Rams	7:15/Amazon
Dec. 3	1 @ Tampa Bay Buccane	eers NOON/FOX
Jan. 6-	7* ATLANTA FALCONS	TBD

ON DECK

New Orleans will return to action for their fourth consecutive week against an AFC opponent following a "mini-bye, when they play the Indianapolis Colts on Sunday, October 29, at Lucas Oil Field Stadium. The 12:00 p.m. CT contest will be regionally televised on FOX (WVUE FOX 8 locally). New Orleans holds an 8-5 regular season series lead against the Colts, having won the last three, the most recent meeting, a December 16, 2019 34-7 Monday Night Football victory at the Superdome. The Saints' biggest victory against the Colts was a 31-17 Super Bowl XLIV victory over Indianapolis at Sun Life Stadium in Miami Gardens, Fla. on February 7, 2010.

TEAM NOTES

FAMILY TIES

Numerous Saints players, coaches and administrators are not the only members of their families to make a name for themselves in pro football. 23 Saints roster players, coaches or front office staff have relatives who have played, coached or served in the front office in the NFL.

Head Coach Dennis Allen - Late father, Grady Allen, played linebacker for the Atlanta Falcons from 1968-72.

Offensive Coordinator Pete Carmichael - Late father, Pete, served as an NFL assistant from 1994-2003 following a long college coaching career, with the Jacksonville Jaguars (1994-99), Cleveland Browns (2000) and Chicago Bears (2002-03).

Senior Offensive Assistant Bob Bicknell - Father, Jack spent 13 seasons as a head coach in NFL Europe. Brother, Jack Jr. served as an assistant with the New York Giants, Kansas City Chiefs, Pittsburgh Steelers and Miami Dolphins.

Offensive Assistant D.J. Williams - Father, Doug, is a veteran of Washington's front office, who won Super Bowl XXII as their starting quarterback, the pinnacle of a storied 12-year pro football career, which includes him being in the Buccaneers Ring of Honor, also working in the Tampa Bay front office.

Vice President/Assistant General Manager-College Personnel Jeff Ireland – Stepson of Kansas City Chiefs Hall of Fame linebacker/center E.J. Holub. Grandson of Eagles running back and Bears personnel exec. Jim Parmer

National Scout Terry Wooden - Brother, JoJo, is Director of Player Personnel for the Los Angeles Chargers.

Quarterback Derek Carr - Older brother, Derek, was the No. 1 overall pick in 2002 by the Houston Texans and played 11 years with Houston, Carolina, the New York Giants and San Francisco. Uncle, Lon Boyett, played tight end for Tampa Bay, the Raiders and San Francisco.

Linebacker Demario Davis - Late cousin Steve McNair was a former standout quarterback for the Houston Oilers/Tennessee Titans (1995-2005) and Ravens (2006-07).

Tight End Taysom Hill - Brother-in-law, David Nixon played linebacker for the Raiders (2009), Houston Texans (2010) and St. Louis Rams (2010-11).

Defensive Back Jordan Howden - Cousin, Saldin Martin, played with the New York Giants, New York Jets and San Francisco 49ers.

Linebacker D'Marco Jackson - Cousin Maurice Morris played running back for the Seattle Seahawks (2002-08) and the Detroit Lions (2009-11).

Defensive End Cameron Jordan - Father, Steve, had a prolific 13-year career at tight end for the Vikings, with six Pro Bowl selections, being inducted into their Ring of Honor.

Tight End Juwan Johnson - Brother George, played defensive end for eight years in the NFL with the Tampa Bay Buccaneers, Minnesota Vikings, Detroit Lions and Saints.

Center/Guard Erik McCoy - Cousin Jorvoski Lane, played fullback for four years in the NFL with the Miami Dolphins and Tampa Bay Buccaneers.

Guard/Tackle Andrus Peat - Father, Todd, played six NFL seasons with the Phoenix/Arizona Cardinals and the Raiders.

Linebacker Nephi Sewell - One brother, Penei, was the No. 7 overall pick in the 2021 NFL Draft of the Detroit Lions. A second brother, Noah, was a fifth round draft pick of the Chicago Bears in 2023.

Wide Receiver Michael Thomas - Uncle, Keyshwan Johnson, played 12 seasons with the New York Jets, Tampa Bay Buccaneers, Dallas Cowboys and the Carolina Panthers.

Linebacker Pete Werner - Father, Greg, played nine games for the New York Jets in 1989 and went to training camp with the Philadelphia Eagles in 1990.

Running Back Jamaal Williams - Cousin Victor Butler played linebacker for the Dallas Cowboys (2009-12), Saints (2013) and Indianapolis Colts (2014).

Senior Scouting Consultant Scott Campbell - Late father, Marion, played for the 49ers (1954-55) and Eagles (1956-61) as one of the league's last two-way players along the line as a two-time Pro Bowl selection and first-team All-Pro (1960), was a defensive assistant with the Patriots (1962-63), the Minnesota Vikings (1964-66), Los Angeles Rams (1967-68), Eagles (1977-82) and Atlanta Falcons (1969-74) and former head coach of the Eagles (1983-85) and Falcons (1987-89).

Area Scout Joey Vitt - The son of longtime NFL Coach Joe Vitt, who served as assistant head coach/linebackers with the Saints from 2006-16 and is currently assistant head coach of the Denver Broncos.

Area Scout Matt Phillips - The son of longtime Chicago Bears front office member and former team president, Ted Phillips.

TEAM NOTES

2023 PRACTICE SQUAD

The following players make up the New Orleans Saints practice squad:

Player	Pos.	School	Exp.
Johnathan Abram	S	Mississippi State	5
Niko Lalos	DE	Dartmouth	2
Faion Hicks	DB	Wisconsin	1
Michael Jacobson	TE	Iowa State	1
Tommy Hudson	TE	Arizona State	2
Jack Heflin	DL	Iowa	2
Jontre Kirklin	WR	LSU	1
Daniel Sorensen	S	Brigham Young	10
Tommy Kraemer	G	Notre Dame	3
J.P. Holtz	TE	Pittsburgh	6
Mark Evans	T	Arkansas-Pine Bluff	R
Cameron Dantzler Sr.	DB	Mississippi State	4
Anthony Orji	LB	Vanderbilt	R
Jaylon Smith	LB	Notre Dame	7

ROSTER FACTS AND FIGURES

Oldest Saints player: Tight End Jimmy Graham, 36, 10/24/86

Youngest Saint: Running Back Kendre Miller, 21, 6/11/02

Most Seasons as a Saint: Defensive End Cameron Jordan - 13

Most NFL seasons: Jordan and Graham - 13

Most consecutive starts: Linebacker Demario Davis, 25

Consecutive games played: Long snapper Zach Wood, 104

Most playoff experience: Jordan and safety Tyrann Mathieu, 11 games

Heaviest Saint: Tackle Landon Young, 321

Tallest Saint: Graham and Young, 6-7
Shortest Saint: Kicker Blake Grupe, 5-7.

Former first round draft picks: 8 – Jordan, defensive tackle Bryan Bresee, cornerback Marshon Lattimore,

Olave, tackle Trevor Penning, tackle Ryan Ramczyk, Ruiz and quarterback Jameis Winston.

Pro Bowlers: 10 – Graham, defensive back J.T. Gray (special teams), linebacker Demario Davis, wide receiver Michael Thomas, Jordan, running back Alvin Kamara, guard/tackle Andrus Peat, Lattimore, Mathieu and Winston.

Colleges with the most Saints: Ohio State - 4 (Olave, Lattimore, Thomas and linebacker Pete Werner).

Rookies and first-year players: 10

Players with three years or less NFL experience: 19

Players age 30 or older: 11

Players drafted by New Orleans: 23

MY HOMETOWN

Saints players come from 25 states, Australia and Canada. Of the players on the team's roster, California (quarterback Derek Carr, defensive end Isaiah Foskey, defensive end Carl Granderson, defensive back Jordan Howden, wide receiver Chris Olave, running back Jordan Mims, wide receiver/return specialist Rashid Shaheed and wide receiver Michael Thomas) claims the most with nine.

COACHES IN THE NFL

Seven members of the 2023 Saints coaching staff have prior playing experience in the National Football League.

Offensive Line Coach **Doug Marrone** - Played for the Miami Dolphins in 1987 and the Saints in 1989.

Passing Game Coordinator/Quarterbacks Coach **Ronald Curry** - A seventh round draft pick (235th overall) of the Oakland Raiders in 2002 out of the University of North Carolina and played for Oakland from 2002-08, appearing in 76 games with 32 starts, registering 193 receptions for 2,347 yards with 13 TDs.

Assistant Offensive Line Coach **Kevin Carberry** - Prior to entering the coaching ranks, Carberry competed in training camps of the Cleveland Browns (2005) and Carolina Panthers (2006) and spent the 2005 season on the Detroit Lions practice squad. He also played for the Berlin Thunder of NFL Europe in the spring of 2006. From 2007-08, he played in the Arena Football League for the New York Dragons and Philadelphia Soul and was a member of the Soul's 2008 Arena Bowl Championship squad.

CONTINUED ON NEXT PAGE

TEAM NOTES

CONTINUED FROM PREVIOUS PAGE-COACHES IN THE NFL

Offensive Assistant Jahri Evans - Evans was selected by the Saints in the fourth round (108th overall) of the 2006 NFL Draft and spent the first 11 seasons of his 12-year playing career with the Saints. Overall, he started 183 career regular season games at right guard for the Saints (2006-16) and Green Bay Packers (2017), 169 for the Black and Gold. Evans was a six-time Pro Bowl selection, a five-time Associated Press All-Pro and was named to the Pro Football Hall of Fame's 2020's All-Decade Team, as New Orleans finished in the Top Ten in total offense each of the 11 seasons he lined up for the Saints, while the 196 sacks surrendered by the offensive line over the period were the lowest in the NFC and second-lowest in the NFL. After being selected as a consensus All-Rookie in 2006. Evans was a Pro Bowl starter and consensus first-team All -Pro each season from 2009-12. He was inducted into the Saints Hall of Fame in 2020, the Louisiana Sports Hall of Fame in 2022 and was a semifinalist for the Pro Football Hall of Fame's Class of 2023.

Defensive Assistant **Matt Giordano** - Giordano was a fourth round draft pick of the Indianapolis Colts in 2005 and enjoyed a nine-year NFL career with the Colts (2005-08), Green Bay Packers (2009), Saints (2010), Oakland Raiders (2011-12) and St. Louis Rams (2013), starting 30-of-116 career games, accumulating 202 tackles, one sack, 11 interceptions, including two returned for touchdowns, 16 passes defensed, two forced fumbles, 52 special teams stop and one coverage fumble recovery. He also appeared in seven postseason games for the Colts and Packers and was a member of Indianapolis' Super Bowl XLI champion-ship team.

Secondary Coach Marcus Robertson - Robertson played in the NFL for 12 years with the Houston Oilers/Tennessee Titans (1991-00) and the Seattle Seahawks (2001-02) after entering the league with Houston as a fourth-round selection (102nd overall) in the 1991 NFL Draft out of Iowa State. Robertson was a first-team All-Pro at free safety in 1993 and 1997. The Pasadena, Calif. native finished his playing career with the Seattle Seahawks from 2001-02.

Pass Rush Specialist **Brian Young -** Played in the National Football League from 2000-08 with the St. Louis Rams his first four seasons, who originally selected him in the fifth round of the 2000 NFL Draft (139th overall) from Texas-El Paso and final five campaigns with the Saints, playing in 124 games, recording 22.5 career sacks and eight fumble recoveries. career by appearing in 162 games (144 starts), collecting 24 interceptions, 72 passes defensed, 11 fumble recoveries, nine forced fumbles and 795 tackles

(638 solo).

ROSTER ROLL CALL

On the 53-player Saints active roster as of October 15, 35 were on the active roster, a reserve list or the practice squad at the end of the 2022 season. Among newcomers, the roster includes three unrestricted free agents, 13 veteran free agents, six draft picks and three rookie free agents.

Of the players, 20 have less than four years of previous NFL experience, including nine players who were in their first training camp or preseason. The following is a breakdown of New Orleans' roster by years of experience (year entering): 13 years-2, 12 years-1, 11 years-1, 10 years-2, 9 years-3, 8 years-1, 7 years-6, 6 years-3, 5 years-7, 4 years-6, 3 years-4, 2 years-6, 1 year-1 rookies-9.

HIGHER EDUCATION

34 colleges and universities are represented on the Saints 53-man roster. 13 are represented by multiple Saints, four from Ohio State, three from Kentucky and Notre Dame two from LSU, Wisconsin, Kentucky, Fresno State, Miami (Fla.), Oregon, TCU, Stanford, BYU, and Tennessee.

IN THE NFL

The Saints have the second-best regular season record in the NFC and are tied for fourth-best in the NFL since 2006.

NFL REGULAR SEASON RECORDS SINCE 2006

Team	W	L	Т	Pct.
New England Patriots	200	80	0	.714
Green Bay Packers	176	101	2	.631
Pittsburgh Steelers	173	104	2	.624
New Orleans Saints	169	111	0	.604
Baltimore Ravens	169	111	0	.604

Since 2009, New Orleans' 144-88 regular season record is ranked second in the NFC and fourth in the NFL.

NFL REGULAR SEASON RECORDS SINCE 2009

Team	W	L	Т	Pct.
New England Patriots	160	72	0	.690
Green Bay Packers	149	80	2	.649
Pittsburgh Steelers	145	84	2	.632
New Orleans Saints	144	88	0	.621
Baltimore Ravens	140	92	0	.603

TEAM NOTES

POINTS PER GAME

Since 2006, the Saints have averaged 26.9 points per game (7,544 points) in 280 games, second in the NFL. Since 2006, they've scored 20 or more points in 210 contests (75.0%) and 30 or more in 119 (42.5%).

NFL POINTS PER GAME LEADERS SINCE 2006

Team	Pts.	Pts./Gm.
1. New England	7,755	27.7
2. New Orleans	7,544	26.9

SHUTOUT CITY

New Orleans rebounded from a 26-9 loss to Tampa Bay on October 1 with a 34-0 shutout victory over New England on October 8 with significant contributions on defense that played turnover free football, defense that forced three turnovers and special teams that won the field position battle.. The shutout victory was the largest margin of victory in a shutout at New England in their franchise's history. Including a 9-0 win at Tampa Bay on December 9, 2021 and a 24-0 win on October 30, 2022, the Saints are the only NFL team to have three shutouts in the past three seasons. Buffalo and New England (2) are the only other National Football League teams to have multiple shutouts in the past three seasons.

OPPONENT POINTS PER GAME

After ranking in the top 10 in opponent points per game in 2020 and 2021, New Orleans had slipped in 2022 to 31st (28.9 ppg.), going into the Week Eight contest vs. Las Vegas. Since that 24-0 shutout of the Raiders, New Orleans is ranked third in the NFL opponent points per game (15.1 ppg.), moving up to ninth overall to conclude 2022 and ranked sixth in 2023.

NFL OPPONENT POINTS PER GAME LEADERS FROM OCT. 30, 2022 - PRESENT

Team	Pts.	Pts./Gm.
1. San Francisco	231	14.4
2. Baltimore	223	14.9
3. New Orleans	241	15.1

2023 NFL OPPONENT POINTS PER GAME LEADERS

10

Team	Pts.	Pts./Gm.
1. San Francisco	87	14.5
2 . Kansas City	88	14.7
3. Buffalo	89	14.8
4. Baltimore	91	15.2
5. Cleveland	77	15.4
6. New Orleans	96	16.0

Since Head Coach **Dennis Allen**'s second full season in charge of the Saints defense in 2017, New Orleans has ranked first in the NFC and fourth in the NFL in opponent points per game.

NFL OPPONENT POINTS PER GAME LEADERS SINCE 2017

Tea	am	Pts.	Pts./Gm.
1.	Baltimore	1,973	19.0
2.	New England	2,001	19.2
3.	Buffalo	2,031	19.7
4.	New Orleans	2,133	20.5
5.	Pittsburgh	2,137	20.7

STREAKS IN NEW ORLEANS SAINTS HISTORY OF SURRENDERING 20 OR FEWER POINTS

- 1. 11 Games 11/13/22-9/24/23
- 2. 9 Games 9/8/91-11/10/91
- 3. 8 Games 12/16/91-10/11/92

ROAD WARRIORS

Since 2006, the Saints have the best road record in the NFC, second-best in the National Football League at 81-60 (.575).

NFL REGULAR SEASON ROAD RECORDS SINCE 2006

Team	Record
1. New England	91-49
2. New Orleans	81-59
3. Pittsburgh	75-62-1
4. Dallas*	75-63

^{*} Not including Monday night result

CONTINUED ON NEXT PAGE

TEAM NOTES

CONTINUED FROM PREVIOUS PAGE-ROAD WARRIORS

Since 2009, with a 69-48 (.590) road mark, the Saints have the best record in the NFC and second-best in the National Football League.

NATIONAL FOOTBALL LEAGUE REGULAR SEASON ROAD RECORDS SINCE 2009

Team	Record	
1. New England	71-45	
2. New Orleans	69-48	
3. Pittsburgh	62-52-1	
4. Dallas*	62-53	
* Not including Monday night result		

Since 2018, with a 31-14 (.689) road mark, the Saints have the best road record away in the NFC and second-best in the NFL.

NFL REGULAR SEASON ROAD RECORDS SINCE 2018

Team	Record
1. Kansas City	34-9
2. New Orleans	31-14
3. Baltimore	28-16

AT HOME IN THE DOME

Since 2008, the Saints have posted an 82-39 regular season home record, fifth in the NFL. In 2022, New Orleans improved upon their 2021 record at the Caesars Superdome of 2-5, going 4-4 and winning back to back contests at their home stadium for the first time since the middle of the 2020 campaign.

NFL REGULAR SEASON HOME RECORDS SINCE 2008

Team	Record
1. New England	94-27
2. Green Bay	90-27-2
3. Pittsburgh	88-35-1
4. Baltimore	86-36
5. New Orleans	82-39

Below is a breakdown of the club's regular season record on their home turf since 2008:

September	16-10
October	25-6
November	21-10
December	16-13
January	2-2
Playing at noon or before	42-28
Playing between 3:05-3:30	15-3
Playing on prime time	23-10
Played on Thursday	3-2
Played on Friday	1-0
Played on Saturday	1-1
Played on Sunday	65-33
Played on Monday	
Playing against the NFC South	
Played against the NFC (non-NFC South)	33-12
Played against the AFC	14-11
Vs. Arizona	2-0
Vs. Atlanta	10-5
Vs. Baltimore	0-2
Vs. Buffalo	1-1
Vs. Carolina	9-6
Vs. Chicago	2-0
Vs. Cincinnati	0-2
Vs. Cleveland	1-1
Vs. Dallas	3-2
Vs. Denver	0-1
Vs. Detroit	3-2
Vs. Green Bay	3-1
Vs. Indianapolis	5-5
Vs. Houston	2-0
Vs. Jacksonville	1-C
Vs. Kansas City	0-2
Vs. Las Vegas	2-1
Vs. Los Angeles Chargers	3-0
Vs. Los Angeles Rams	
Vs. Tampa Bay	10-6
Vs. Tennessee	
Vs. Washington	2-1

TEAM NOTES

BUCKING THE ODDS

The Saints have a long tradition of finding players as free agents signed after the draft that make an impact immediately or developing their careers initially on the team's practice squad. Several undrafted Saints on the roster play key roles on offense, defense and special teams that the club developed.

Wide Receiver/Return Specialist Rashid Shaheed came to New Orleans as an undrafted free agent out of Weber State in 2022 after being one of the all-time best Division FCS returners and after spending the first five weeks on the practice squad, made an immediate impact, becoming the only Saint to score a touchdown in each of his first two offensive touches. In the December 18 win over Atlanta, he finished with three receptions for 95 yards, with a 68yard touchdown grab from Taysom Hill, the longest play from scrimmage of the season for New Orleans and the fifth-longest receiving TD by a Saints rookie all-time. On the Christmas Eve win at Cleveland in challenging conditions, Shaheed led the team in receiving with four grabs for 41 yards. In the January 1 victory at Philadelphia, he led the team in receiving for the third consecutive week, posting six receptions for 79 yards, including a 58-yard grab to set up a field goal. Overall, he carried four times for 57 yards with a 44-yard touchdown, caught 28 passes for 488 yards (17.4 avg.) with two TDs, returned 20 punts for 193 yards (9.7 avg.) and returned 14 kickoffs for 320 yards (22.9 avg.).

LONGEST SAINTS ROOKIE RECEIVING TDS

Rk	. Rookie, Game	Yds.
1.	Marques Colston, 10/1/06 at Car.	86t
2.	Kenny Stills, 12/29/13 vs. TB	76t
3.	Reggie Bush, 12/3/06 vs. SF	74
4.	Kenny Stills, 10/27/13 vs. Buf.	69t
5.	Rashid Shaheed, 12/18/22 vs. Atl.	68t

In 2023, Shaheed is no longer a secret, as he has caught 16 passes for 298 yards (club-best 18.6 avg., ranked third in the NFL) with a team-leading two touchdowns, including three grabs of 40-or-more yards, while also carrying five times for 28 yards and ranking second in the NFL in punt return average (18.3) and all purpose yards (757). On Sept. 24 in Green Bay, he had his first career punt return for a touchdown, the second-longest scoring return in franchise history (76 yards). This past Sunday vs. Tampa Bay, Shaheed had a 29-yard return, making him the first Saint to have a return of at least 25 yards in back to back con-

tests since Darren Sproles (9/25-10/2/11).

2023 NATIONAL FOOTBALL LEAGUE ALL PURPOSE YARD LEADERS

Rk	. Player	No.
1.	Tyreek Hill, Mia.	828
2.	Rashid Shaheed, NO	757
3.	Christian McCaffrey, SF	730

2023 NFL PUNT RETURN AVERAGE LEADERS

Rk. Player Avg.		
1.	Charlie Jones, Cin.	18.8
2.	Rashid Shaheed, NO	18.3
3.	Devin Duvernay, Bal.	15.2

2023 NFL RECEIVING AVERAGE LEADERS

Rk. Player		Avg.
1.	Tyreek Hill, Mia.	19.4
2.	Nico Collins, Hou.	18.9
3.	Rashid Shaheed, NO	18.6

TE **Juwan Johnson** led his position group with four touch-down receptions in 2021, converting to the position after playing wide receiver in college and starting his Black and Gold career in 2020 as a wideout on the team's practice squad after signing as an undrafted free agent from Oregon. In 2022, he led his position group in receiving with 42 grabs for 508 yards with a club-best and career-high seven receiving touchdowns, tied for third at the position in the National Football League. On January 1, 2023 at Philadelphia, Johnson tied his career-high in receiving with five grabs for 62 yards. Johnson leads the Saints with 11 receiving touchdowns over the past three seasons, while being tied for sixth among league tight ends.

2022 NFL TE RECEIVING TOUCHDOWN LEADERS

Rk. Tight End	No.
1. Travis Kelce, KC	12
2. George Kittle, SF	11
3t. Juwan Johnson, NO	7
3t. Cole Kmet, Chi.	7

Despite missing the last three contests (calf), Johnson is tied for the lead in the team's tight ends group in receiving with seven grabs for 61 yards. **CONTINUED ON NEXT PAGE**

TEAM NOTES

CONTINUED FROM PREVIOUS PAGE-BUCKING THE ODDS

Defensive end **Carl Granderson** played in 15 games in 2021 with three starts and posted 24 tackles and three sacks. In 2022, he posted 53 stops (30 solo) and a careerhigh 5.5 sacks, recovering the first fumble of his career, Dec. 5 at Tampa Bay. In the Christmas Eve win at Cleveland, Granderson, sacked Browns QB Deshaun Watson at the Saints 22-yard line on fourth down with 19 seconds left in the fourth quarter to secure the win. The following week on January 1, 2023 at Philadelphia, he posted two stops, 1.5 sacks, one stop for loss and two quarterback hits, as Granderson posted at least half a takedown in three consecutive weeks for the first time in his career.

Earning the starting right end position in 2023, Granderson has posted 23 tackles, leads the team with 4.5 sacks, tied for 12th in the NFL and has forced a fumble, signing a four-year contract extension on September 23. In Sunday's contest at Houston, Granderson had a standout performance with six tackles, including two stops for loss, one a sack of Texans QB C.J. Stroud in the fourth quarter.

P **Lou Hedley** was signed following the 2023 NFL Draft by the Saints out of the University of Miami, where he played from 2019-22 and punted 206 times for 9,315 yards with a 45.2 gross punting average and 77 inside-the-20. The Australia native, who won the punting job in a punting competition in training camp at 30 years old earned All-ACC second-team honors in 2021 and was selected as a semifinalist for the Ray Guy Award, honoring the nation's top punter. In 2020, Hedley was recognized with *AP* second-team All-American honors and a Ray Guy Award finalist, as the Hurricanes ranked second in the FBS in net punting average. In 2023, he has punted 31 times for 1,339 yards with a 43.2 gross punting average, a 39.8 net and 11 inside the 20-yard line.

Kicker **Blake Grupe** was signed by New Orleans as an undrafted free agent out of Notre Dame, where he played his graduate campaign in 2022, after handling kicking duties at Arkansas State from 2017-21. In 2022, he led the Fighting Irish with 91 points on 14-of-19 field goals and a perfect 49 -for-49 in PATs. The Missouri native was Arkansas State's career record holder in scoring (354), field goals (64) and PATs (162). In the 2023 preseason, Grupe secured a roster spot, by making five-of-six field goal attempts.

In the team's first six games, Grupe has made 13 of 16 field goal attempts and all ten PAT attempts to lead the team with 49 points, with 25 touchbacks on kickoffs.

Grupe enjoyed a standout performance in the Oct. 8 34-0 shutout with a career-long 54-yard field goal and a 53-

yarder and hitting all four PATs to go with five of his seven kickoffs sailing into the end zone for touchbacks. Grupe became the first Saint to boot two field goals of at least 50 yards in a contest since John Carney (at StL, 9/26/04), only the fifth Saint to do so overall and only the sixth occurrence. He earned NFC Special Teams Player of the Week.

Wide Receiver **Keith Kirkwood** originally joined the Saints as an undrafted free agent out of Temple in 2018. The New Jersey native spent the first two months of his rookie season on the New Orleans practice squad, before being signed to the active roster at midseason and recording 13 receptions for 209 yards (16.1 avg.) with two touchdowns. He added one more scoring grab in the NFC Divisional playoff win over Philadelphia to help the Saints advance to the NFC Championship. After spending most of the 2019 campaign on Injured Reserve and playing for Carolina from 2020-21, Kirkwood returned to New Orleans in 2022, where he contributed on offense and special teams. In the 2023 preseason opening win over Kansas City, he caught a four-yard touchdown pass from QB Derek Carr.

NEW ORLEANS SAINTS WHO HAVE JOINED THE TEAM AS UNDRAFTED ROOKIE FREE AGENTS (ON 53-MAN ROSTER)

PLAYER, SCHOOL	SEASON
DB J.T. Gray, Mississippi State	2018
WR Keith Kirkwood, Temple	2018
DE Carl Granderson, Wyoming	2019
TE Juwan Johnson, Oregon	2020
WR/RS Rashid Shaheed, Weber State	2022
LB Nephi Sewell, Utah	2022
K Blake Grupe, Notre Dame	2023
P Lou Hedley, Miami (Fla.)	2023

SAINTS BY THE NUMBERS

- **0** Number of points surrendered by New Orleans in the Oct. 8 31-0 shutout at New England. With the defense under Head Coach Dennis Allen's supervision since 2016, the Saints have had four of the franchise's 17 shutouts. New Orleans is the only team to have three shutouts since 2021. The Saints have had at least one shutout in each of the past three seasons for the first time since the 1987-89 teams (1986-89)
- **1 –** With the Sept. 10 16-15 season-opening win over Tennessee, Allen became the first Saints head coach to win his first two season openers in charge of the team.

TEAM NOTES

CONTINUED FROM PREVIOUS PAGE-SAINTS BY THE NUMBERS

- **2 –** With his 200th career start (regular season and post-season combined) on Dec. 24, 2022 at Cleveland, defensive end Cameron Jordan joined quarterback Drew Brees as only the second Saint reach that milestone. Playing in his 206th career game (regular season and postseason combined) on Sept. 24 at Green Bay, Jordan surpassed punter Thomas Morstead for sole possession of second on the club's games played list. With 197 regular season appearances, Jordan surpassed Pro Football Hall of Fame kicker Morten Anderson on Oct. 8, at New England for second in club records.
- **3 –** With a 76-yard punt return for a touchdown on Sept. 24 at Green Bay, WR/RS Rashid Shaheed had the third-longest touchdown return in franchise history. He is currently ranked second in the NFL in punt return average (18.3) and all-purpose yards (757). With three receptions of 40 yards or more in 2023, Rashid is ranked third in the NFL in receiving average (18.6) and also leads the team with three touchdowns.
- **4 –** The number of times New Orleans has posted a shutout since 2017 following Sunday's 34-0 win at New England. Also the number of Saints players who have appeared in 200 games in a Black and Gold uniform (regular season and postseason combined), with Jordan joining Brees, Morstead and kicker Andersen in 2022.
- **5** The Saints have won a franchise-record five consecutive season openers dating back to the 2019 season. The five-game winning streak for season openers is the longest current running streak in the NFL. Also the career-high number of passes defensed CB Alontae Taylor had on Sept. 24 at Green Bay.
- **6.5** The career-high number of sacks in 2022 by line-backer Demario Davis, who was selected to the Pro Bowl for the first time. Davis has two sacks in 2023 to lead the linebackers and rank second on the team.
- **7 –** The number of Ring of Honor members, including LB Sam Mills who was inducted posthumously on Dec. 2, 2021 at halftime and was inducted into the Pro Football Hall of Fame in 2022 to join former Saints teammates in K Morten Andersen, Jackson and T William Roaf.
- **8 –** After one pick on Sunday at Houston, the number of interceptions by New Orleans in 2023, exceeding their 2022 total through only six games. The eight picks are tied for second in the NFL. Also the number of Pro Bowl selections by Jordan, the most in club history by a defensive player and second in club record books. Among defensive ends, only Reggie White, Bruce Smith and Gino Marchetti

have been selected to more.

- **8.5** The number of sacks by Jordan in the last three games in 2021, the most in the NFL over that period. Also the team-leading number of sacks by Jordan in 2022 when he became the franchise's all-time leader (116 after recording a split sack in the Sept. 10 season opener).
- **9 –** Franchise-record number of consecutive games New Orleans surrendered 18 points or fewer from 11/27/22-9/24/23.
- 11 Franchise-record number of consecutive games New Orleans has surrendered 20 points or fewer from 11/13/22-9/24/23. For the first time in franchise history in 2022, the Saints had streaks of giving up 20 or fewer points in at least five straight games for three consecutive campaigns.
- **11 –** After Jordan's three sacks on Jan. 1, 2023 at Philadelphia to up his season total to 8.5, he became the sixth player in NFL history to record at least seven takedowns in 11 consecutive seasons.
- **12 –** Team-leading number of special teams tackles recorded by DB J.T. Gray in 2022, who has three in 2023 despite missing two games.
- **17.4** Shaheed's 17.4 yards per catch average in 2022 ranked second in the NFC and third in the NFL among players with at least 28 receptions.
- **18.3 –** NFC-leading punt return average by Shaheed, second in the NFL.
- **18.6 –** NFC-leading receiving average by Shaheed in 2023, ranked third in the NFL.
- **19 –** The special teams tackle total by Gray in 2021, which led the NFL.
- **34** The number of years since the club last had shutouts in at least three consecutive seasons (1986-89) after the club has posted shutouts in 2021, 2022 and on Oct. 8 at New England.
- **48 –** The number of sacks by New Orleans in 2022, tied for fifth in the NFL.
- **49 –** The club opened 49th season at the Caesars Superdome on Sept. 10 against the Titans.
- **53** With his 53-yard receiving touchdown on Oct. 20, 2022 at Arizona following up a 44-yard rushing touchdown the prior week, Shaheed become the first Saint to score touchdowns on his first two career offensive touches.
- **757** Shaheed had a career-high 216 all-purpose yards in the Sept. 10 win over Tennessee, the highest total by a Saint since the 2017 regular season finale. He ranks second in the NFL through six contests with 757 all-purpose yards.

CONTINUED ON NEXT PAGE

TEAM NOTES

CONTINUED FROM PREVIOUS PAGE-SAINTS BY THE NUMBERS

- 57 The club's in its 57th season of play.
- 416 Franchise wins (Regular season/postseason).
- **116.5** Career and franchise-record number of sacks by Jordan, first in team records and ranked 23th in NFL. Jordan is five sacks from reaching 22nd, 5.5 from 21st and 6.5 from reaching the top 20.
- **12 –** With three sacks against Atlanta, Nov. 22, 2020, upping his all-time total against the club to 21, Jordan became only the 12th player in NFL history to have 20 sacks against an opponent. Jordan now has 23 takedowns against the Falcons.
- **12.5** With 12.5 sacks in 2021, the sixth double-digit total in his career, Jordan finished tied for seventh in the NFL despite missing one contest under COVID-19 protocols.
- **15** With one sack against Tampa Bay on Oct. 31, 2021, Jordan became the 15th National Football League player with at least 15 takedowns against two different teams. Jordan has 17 sacks against the Buccaneers, the second-most against an opponent.
- **15.5** 2019 sack total by Jordan, ranked third in the NFL. It is tied for the fourth-highest total in franchise history.
- **27 –** After the Jan. 1, 2023 three-sack performance against Philadelphia, the number of career multi-sack games by Jordan, tied with Jackson for first in club record books.
- **28 –** Number of opponents Jordan has a sack against. Jordan has not recorded a sack against Baltimore, Kansas City and the New York Jets.
- **43 –** Team-leading tackle total in 2023 by third-year line-backer Pete Werner.
- **46** Number of players sacked by Jordan in his career after he split a sack of Patriots signal-caller Mac Jones on Oct. 8 at New England. On Thursday night vs. Jackson-ville, Jordan will be looking to make Jaguars signal-caller Trevor Lawrence the 47th player he has sacked.
- **109** Team-leading number of tackles by Davis in 2022, who was selected to the Pro Bowl for the first time. Davis is the third Saint to have 100 stops in five consecutive seasons, has done so in six straight campaigns overall and in nine of his 11 seasons overall.
- **105** Team-leading 2021 tackle total by Davis, as he became the first Saint since safety Roman Harper (2008-12) to have four straight seasons at the century mark and only the second Saint, joining Joe Federspeil to have four straight campaigns exceeding 100 stops.

- **100** Davis was the only NFL linebacker in 2022 to play in 100% of his team's defensive snaps.
- 1,252 Career number of tackles by Davis.
- **148 –** Quarterback Derek Carr has started 148 career games, the most by a signal-caller since 2014.
- **222 –** Number of career touchdown passes by Carr, ranked 37th in the National Football League. With one scoring throw on Thursday night vs. Jacksonville, Carr would move into a tie for 36th with Ryan Fitzpatrick and with two would surpass him.
- **353** Carr's 353 yards passing on Sunday at Houston was the tenth-highest total of his career and his highest passing yardage total as a Saint. Since coming into the NFL in 2014, Carr has thrown for at least 300 yards 35 times.
- **3,331 –** Number of career completions by Carr, ranked 24th all-time.
- **36,521 –** Number of career passing yards by Carr, ranked 30th all-time. With 118 passing yards on Thursday night vs. Jacksonville, Carr will surpass Matt Hasselbeck for 29th.

PRO BOWL PLAYERS COACHED BY DENNIS ALLEN

Allen's coached ten players who've earned 23 Pro Bowl selections as head coach, coordinator and position coach, three who are currently with the club.

PRO BOWL PLAYERS COACHED BY ALLEN AS A HEAD COACH, COORDINATOR OR POSITION COACH

Pos.	Player	Pro Bowls	Years
CB	Champ Bailey	1	2011
LB	Demario Davis	1	2022
S	Brian Dawkins	1	2011
DE	Elvis Dumervil	1	2011
S	Roman Harper	2	2009-10
DE	Cameron Jordan	6	2015, 2017-22
СВ	Marshon Lattimore	4	2017, 2019-21
OLB	Von Miller	1	2011
FB	Marcel Reece	3	2012-14
S	Darren Sharper	1	2009
DE	Will Smith	1	2006
		-	

TEAM NOTES

SAINTS IN 2023 WHEN?

Leading After First Quarter	
Tied After First Quarter	1-1
Trailing After First Quarter	1-0
Leading at Halftime	2-1
Trailing at Halftime	1-2
Leading After Third Quarter	3-1
Trailing After Third Quarter	0-2
Saints Score First	1-2
Opponent Scores First	2-1
Saints 200+ Yards Passing	2-1
Saints 100+ Yards Rushing	2-0
+ 3 Turnover Margin	1-0
+ 1 Turnover Margin	1-1
Even Turnover Margin	1-0
-1 Turnover Margin	0-2
Recording 1 Takeaway	1-3
Recording 3 Takeaways	2-0
Defense Has 3+ Sacks	2-0
Indoors	1-2
Outdoors	2-′
Home Games	1-1
Road Games	2-2
On Artificial Turf	3-2
On Grass	0-1
Allowing 20 Or Fewer Points	3-2
Scoring 20 Or More Points	2-0

PRIME TIME POWER

Since 2006, the Saints have the fourth-best winning percentage in prime time contests (games starting 7 pm or later EST). New Orleans defeated Carolina 2017 on Sept. 18 to even their all-time record on Monday Night Football (25-25). They will also play two Thursday Night Football contests; vs. Jacksonville (Oct. 19) and at the L. A. Rams (Dec. 21).

TOP FIVE NFL PRIME TIME RECORDS SINCE 2006

Team	W	L	Т	Pct.
Seattle Seahawks	38	18	1	.679
Pittsburgh Steelers	52	29	0	.642
New England Patriots	48	28	0	.632
New Orleans Saints	39	25	0	.609
Green Bay Packers	46	35	0	.568

PRACTICE MAKES PERFECT

A spot on the practice squad is another avenue to eventually get onto the active roster and have the opportunity to contribute. Below is an overview of nine key contributors players on the club's Week One 53-man roster with extensive practice squad experience.

TE **Juwan Johnson** was signed by New Orleans out of Oregon, where he spent his graduate transfer season, following the 2020 NFL Draft as a wideout. Recording four receptions for 39 yards in seven contests, Johnson spent the majority of his rookie season on the practice squad. Converted to tight end in 2021 and leading the position group with four touchdowns, Johnson took advantage of his first full offseason strength and conditioning program in 2022, led the tight ends group with 42 receptions for 508 yards with a club-best seven TD grabs, tied for third in the league at his position.

After spending his first three seasons with the Seattle Seahawks, contributing on both defense and special teams,
DB **Ugo Amadi** split the 2022 campaign between the Titans active roster and the Kansas City Chiefs practice squad, also appearing in one contest for Kansas City. Possessing the versatility to play in multiple roles, Amadi secured a roster spot with the Saints in the preseason, recording eight tackles, one interception, two passes defensed and one coverage stop. He has contributed on both defense and special teams in six games.

After splitting his rookie season in 2018 between the practice squad and active roster, DV **J.T. Gray** enjoyed a breakthrough campaign in 2019, when he was selected *AP* second-team All-Pro when he recorded 16 special teams tackles, one blocked punt and one coverage fumble recovery. In 2021, he was selected as a first-team All-Pro and to his first career Pro Bowl (starter), when he led the NFL with 19 special teams tackles (league-leading 16 solo). Gray led the team with 12 special teams stops in 2022, despite missing three games with a hamstring, the third time in four seasons, he has led New Orleans in coverage tackles. He has three stops in 2023.

Signed by Buffalo following the NFL Draft out of Fresno State, RB **Jordan Mims** rushed for 47 yards and one touchdown in the preseason and added 45 yards receiving. Signed to the New Orleans practice squad at the start of the regular season, Mims was signed to the active roster in Week Six and had an assisted special teams tackle in his NFL debut at Houston on Sunday.

CONTINUED ON NEXT PAGE

TEAM NOTES

CONTINUED FROM PREVIOUS PAGE-PRACTICE MAKES PERFECT

Wide receiver/return specialist Rashid Shaheed came to New Orleans as one of the all-time best Division I-AA returners and after spending the first five weeks on the practice squad, made a quick impact on Oct. 16 vs. Cincinnati with a 44-yard rushing TD. With his 53-yard receiving touchdown on October 20 at Arizona, Shaheed became the only Saint to score touchdowns on each of his first two career offensive touches. In addition to finishing with 28 grabs for 488 yards (17.4 avg.) with two touchdowns, Shaheed also handled return duties for New Orleans since being activated, bringing back 20 punts for 193 yards (9.7 avg.). He made big contribution's in the Sept. 10 season opening win over Tennessee with a career-high 216 allpurpose yards, including five receptions for 89 yards, including a 19-yard touchdown and a late fourth quarter 41yard grab to help secure the victory. In the Sept. 18 win over Carolina, he posted four catches for 63 yards (15.8) avg.), including a fourth quarter 45-yard grab. On Sept. 24 at Green Bay, Shaheed had a 76-yard punt return for a touchdown.

In 2023, Shaheed has caught 16 passes for 298 yards (club-best 18.6 avg., ranked third in the NFL) with a team-leading two touchdowns, including three grabs of 40-ormore yards, while also carrying five times for 28 yards and ranking second in the NFL in punt return average (18.3) and all purpose yards (757).

Wide receiver **Keith Kirkwood** originally joined the Saints as an undrafted free agent out of Temple in 2018. The New Jersey native spent the first two months of his rookie season on the New Orleans practice squad, before being signed to the active roster at midseason and recording 13 receptions for 209 yards (16.1 avg.) with two touchdowns. He added one more scoring grab in the NFC Divisional Playoff win over Philadelphia to help the Saints advance to the NFC Championship. After spending most of the 2019 campaign on Injured Reserve and playing for Carolina from 2020-21, Kirkwood returned to New Orleans in 2022, where he has contributed on both offense and special teams.

Linebacker **Nephi Sewell** was signed by New Orleans following the 2022 NFL Draft out of Utah and appeared in four games as a rookie, contributing on special teams, while spending the remainder of the campaign on the practice squad. Sewell has progressed on both defense and special teams and secured a spot on the 53-man roster, posting three coverage tackles, including one on Sunday at Houston and one defensive stop.

Originally a third round draft pick of the Broncos in 2018

out of Boston College, cornerback **Isaac Yiadom** has played in 76 games with 21 starts for Denver, the Giants, Green Bay, Houston and New Orleans and has posted 119 tackles, a split sack, two interceptions, 19 passes defensed, one forced fumble and 24 special teams stops. After starting 2022 with the Texans, Yiadom joined the Saints practice squad midway through the season and upon being signed to the active roster, recorded two special teams stops in six appearances.

In 2023, Yiadom has contributed on both defense and special teams, playing in all six games with one start, recording 12 tackles, one interception, seven passes defensed to tie for second in the NFL and four coverage stops to rank second on the team, only two away from his career-high.

OFFENSIVE NOTES

IN THE NFL

New Orleans' 387.1 net yards per game since 2006 ranks first in the NFL after gaining a season-high 430 total net yards on Sunday at Houston. The 430 were the most since the Saints gained 494 on Oct. 20, 2022 at Arizona.

NATIONAL FOOTBALL LEAGUE NET YARDS PER GAME LEADERS SINCE 2006

Rk. Team	Yds.	Yds./Gm.	
1. New Orleans	108,391	387.1	
2. New England	104,392	372.8	
3. Philadelphia	103,625	370.1	

THROUGH THE AIR

New Orleans' 275.3 net passing yards per game lead the National Football League since 2006. New Orleans' 341 net passing yards on Sunday at Houston were the most since having 409 at Arizona, Oct. 20, 2022.

NATIONAL FOOTBALL LEAGUE NET PASSING YARDS PER GAME SINCE 2006

Rk. Team	Yds.	Yds./Gm.
1. New Orleans	77,071	275.3
2. LA Chargers*	71,653	257.7
3. New England	70,946	253.4

^{*} Not including Monday night result

OFFENSIVE NOTES

YARDAGE RAMPAGE

Since 2006, the Saints have racked up the team's top nine highest single-game net yardage totals. Prior to 2006, New Orleans had only reached 500 yards in seven games. Since then, they've met the mark in 29 contests.

TOP NINE SAINTS TOTAL NET YARDAGE GAMES

Rk.	Opponent	Yds.	Rush	Pass	Date
1.	vs. Dallas	625	242	383	11/10/13
2.	vs. Carolina	617	208	409	1/1/12
3.	vs. NYG	608	103	505	11/1/15
4.	vs. Cin.	595	91	504	11/19/06
5.	vs. Min.	583	264	319	12/25/20
6.	vs. NYG	577	205	172	11/28/11
7.	at Min.	573	161	412	12/18/11
8.	at SF	571	248	323	11/6/16
9.	at Dal.	562	116	446	12/23/12

KEEPING DRIVES GOING

The Saints have converted a National Football Leaguebest 45.0 of their third down attempts since 2006.

NFL THIRD DOWN PCT. LEADERS SINCE 2006

Team	Made	Att.	Pct.
1. New Orleans	1,63 9	3,646	45.0
2. L.A. Chargers*	1,577	3,629	43.5
3. Atlanta	1,576	3,697	42.7

^{*} Not including Monday night result

FIRST DOWNS

The Saints' 6,172 first downs since 2006 are ranked first in the NFC and second in the National Football League.

NFL FIRST DOWN LEADERS SINCE 2006

Tea	am	Tot.	Rush	Pass	Pen
1.	New England	6,240	2,045	3,632	563
2.	New Orleans	6,172	1,817	3,934	421
3.	Philadelphia	5,890	2,037	3,373	480
4.	L.A. Chargers*	5,861	1,653	3,701	507

^{*} Not including Monday night result

FOUR DOWN TERRITORY

Since 2006, the Saints first in the NFC and third in the NFL in fourth down conversion rate.

NATIONAL FOOTBALL LEAGUE FOURTH DOWN PCT. LEADERS SINCE 2006

Rk	a. Team	Conv./Att.	Pct.
1.	New England Patriots	160/276	58.0
2.	Cincinnati Bengals	152/270	56.3
3.	New Orleans Saints	153/275	55.6
4.	Dallas Cowboys*	150/271	55.4
5.	Kansas City Chiefs	143/263	54.4

^{*} Not including Monday night result

HOLDING THE LINE

Since 2006 the Saints have allowed the fewest sacks in the NFL, surrendering only 462 takedowns.

In Sunday's contest at Houston, New Orleans managed to surrender only two sacks despite losing two starting offensive linemen to injury in the contest, part of a challenging season where three different combinations have opened contests.

SACKS ALLOWED IN THE NFL FROM 2006-PRESENT

Rk. Team	
New Orleans	460
New England	532
Indianapolis	533
	New Orleans New England

Ahead is a synopsis of several returning players and newcomers through the draft and free agency to the 2023 Saints offensive line:

Right Tackle Ryan Ramczyk - The Black and Gold used their second first round selection in the 2017 NFL Draft to snag Ramczyk out of the University of Wisconsin, one of the best offensive linemen in the entire draft. After opening all 16 games and both postseason contests in 2017 and being selected as a PFWA All-Rookie, he has been selected as an Associated Press All-Pro selection three times since. After missing seven contests in 2021, Ramczyk rebounded to open the first 16 games in 2022 and continues to anchor the right side of the line.

CONTINUED ON NEXT PAGE

OFFENSIVE NOTES

CONTINUED FROM PREVIOUS PAGE-HOLDING THE LINE

Tackle/Guard James Hurst - A nine-year NFL veteran who was signed as a free agent from Baltimore in 2020, Hurst has 140 career regular season appearances with 85 starts at four different positions on the inside and outside. His versatility came in handy in 2020, as he started two contests at left tackle and one at left guard, while the Saints gained over 200 yards rushing each time. In 2021, Hurst moved into the lineup for eight games at left tackle in place of an injured Armstead, two at left guard in place of an injured Andrus Peat and three at right tackle for an injured Ryan Ramczyk. Hurst started 15 games at left tackle and one at left guard in 2022. In 2023, Hurst has opened four games at left guard, one at left tackle and one at right guard.

Tackle/Guard Andrus Peat - A first round selection (13th overall) in the 2015 NFL Draft out of Stanford, Peat was considered one of the top college linemen in 2014. In nine seasons, he's played in 100 regular season games with 91 starts, opening a contest at every position except center. In 2020, he opened 13 contests at left guard as he was part of the NFC Pro squad for the third consecutive season. In 2021, he opened the first six contests, where New Orleans got off to a 4-2 start before suffering a season-ending pectoral injury. In his return to to the starting lineup in the 2022 season opener in Atlanta, New Orleans rushed for 151 yards. In back-to-back weeks, Peat was a part of rushing efforts of 200-yards plus by the club for the first time since 2020. In 2023, Peat has started one contest at left guard.

Center/Guard Erik McCoy - New Orleans traded up in the second round of the 2019 NFL Draft to select this standout from Texas A&M, who was a three-year starter, anchoring the middle of the Aggies line. In 2018, he was a team captain who paved the way for the SEC's leading rusher and in 2019 was the first Saint in franchise history to start at center in Week One, opening all 16 contests. McCoy has opened all 63 contests he has appeared in at center and signed a five-year contract extension with the team in 2022.

Guard/Center Cesar Ruiz - The hard-working, talented and intelligent lineman is a perfect fit for New Orleans' culture. He was selected with the 24th pick in the 2020 NFL Draft out of the University of Michigan. The three-year letterman played in 36 games in college, starting his last 31 including the final 26 at center, earning All-Big Ten in 2019. Ruiz settled in at right guard in the last 15 games, with nine starts, as well as both postseason contests. When McCoy suffered a lower leg injury in the first quarter

of the 2021 opening win over Green Bay, Ruiz transitioned over to his natural position, where the Saints did not give up a sack in his four starts at center. He returned to right guard on Oct. 25 at Seattle and was the only lineman in 2021 to not miss a start. Ruiz opened 13 games at right guard and one at center in 2022 before suffering a season-ending foot injury Dec. 18, vs. Atlanta. The 46 consecutive starts for Ruiz at the time of his injury was the longest active streak for a Saint. Following an ardent rehab, Ruiz returned to the starting lineup for the season opener on September 10, the day after signing a four-year contract extension.

Tackle Landon Young - A mainstay at left tackle for his entire college career at Kentucky, Young played in 49 contests with 30 starts in his college career. The Lexington, Ky. native was selected by New Orleans in the sixth round of the 2021 NFL Draft and held up to the competition in training camp to snare a roster spot. Young opened one contest at right tackle in 2021 and serves as Ramczyk's backup on the right side, also playing jumbo tight end. In 2022, Young showed versatility. On October 13 at Pittsburgh, he slide over to left tackle for the second half to replace Hurst (concussion) and opened this the November 20 win over the Rams at one of the league's most challenging positions. In the January 1, 2023 win at Philadelphia, Young played the final three guarters in place of Ramczyk (hip) and then started the following week's season finale vs. Carolina.

Tackle Trevor Penning - The club's second first round draft choice (19th overall) in 2022 out of Northern Iowa, the 6-7, 322-pound Penning competed with Hurst for the starting left tackle slot in the preseason before suffering a toe injury. The Clear Lake, Iowa native brings athleticism and extensive college experience to the tackle position, where he played in 37 games with 33 starts. Activated for the second half of the season, Penning served as the club's sixth offensive lineman in jumbo packages and started the season finale at left tackle, carrying over in 2023 to see action at the position in all six contests.

Guard/Center Max Garcia - The nine-year NFL veteran was signed as a free agent at the start of training camp. This versatile lineman has played in 111 regular season games with 60 starts for New Orleans, Arizona and Denver, including opening his first contest of 2023 at left guard on Sunday at Houston. Originally a fourth round draft pick of Denver out of Florida in 2015, who started five contests as a rookie for the Super Bowl 50 champions, Garcia has opened 46 games at right guard, ten at left guard and four at center.

DEFENSIVE NOTES

IN THE NFL

After finishing ranked seventh in 2021, surrendering 318.2 net yards per game, the New Orleans defense returned to the top five again in 2022, ranking fifth, while giving up 314.8 net yards per game. New Orleans and San Francisco are the only two teams to rank in the top ten each of the last three seasons and this marked the third time the Saints have ranked in the top ten in total defense for three straight seasons (1982-84 and 1991-93).

NFL TOTAL DEFENSE LEADERS IN 2022

Team	Yds.	Yds./Gm.
1. San Francisco	5,110	300.6
2. Philadelphia	5,125	301.5
3. Washington	5,178	304.6
4. New York Jets	5,288	311.1
5. New Orleans	5,352	314.8

In 2023, New Orleans is ranked fifth in the NFL in net opponent yards per game.

NATIONAL FOOTBALL LEAGUE TOTAL DEFENSE LEADERS IN 2023

Team	Yds.	Yds./Gm.
1. Cleveland	1,002	200.4
2. Baltimore	1,565	260.8
3. San Francisco	1,668	278.0
4. Atlanta	1,669	278.2
5. New Orleans	1,670	278.3

Since 2017, Allen's second full season in charge of the Saints defense, the team has ranked fourth in the NFL in opponent net yards per game.

NFL TOTAL DEFENSE LEADERS SINCE 2017

Team	Yds.	Yds./Gm.
1. San Francisco	32,578	315.0
2. Buffalo	32,486	315.4
3. Baltimore	33,229	319.5
4. New Orleans	33,704	324.1
5. Pittsburgh	33,607	326.3

TOP OF THE CLASS

The Saints will face their seven consecutive team to start the season with a first round draft pick quarterback Thursday night when they take on **Trevor Lawrence** and the Jacksonville Jaguars. The Saints squared off against two No. 1 overall picks in two of the first four weeks in QBs **Bryce Young** (2023) and **Baker Mayfield** (2018) and will face another first overall pick, when they return home from two straight contests on the road to face Lawrence (2021) and the Jacksonville Jaguars. When you look at New Orleans' first half of the schedule, the first nine opponents feature a quarterback selected in the first round of the NFL Draft. Three were chosen first overall.

Below is a list of quarterbacks the Saints have faced and will face through the first half of the season:

Week	Team	QB	Overall Pick	Year
1	Ten.	Ryan Tannehill	8	2013
2	Car.	Bryce Young	1	2023
3	GB	Jordan Love	26	2020
4	ТВ	Baker Mayfield	1	2018
5	NE	Mac Jones	15	2021
6	Hou.	C.J. Stroud	2	2023
7	Jax.	Trevor Lawrence	1	2021
8	Ind.	Anthony Richardson	4	2023
9.	Chi.	Justin Fields	11	2021

STOPPING THE RUN

New Orleans has ranked third in the NFL in opponent rushing yards per game and fifth in opponent yards per rush since 2017.

2017- NFL OPP. RUSHING YARDS PER GAME

Team	Opp. Rush Yards/Game
1. Bal.	95.5
2. Tenn.	98.5
3. NO	100.2

2017- NFL OPP. RUSHING YARDS PER PLAY

	Team	Opp. Rush Yards/Play
1.	Ten.	3.94
2.	SF	3.96
3.	Ind.	4.02
4.	Bal.	4.06

DEFENSIVE NOTES

CONTINUED FROM PREVIOUS PAGE-STOPPING THE RUN

In 2023, New Orleans is ranked ninth in the NFL in opponent rushing yards per game.

NATIONAL FOOTBALL LEAGUE OPPONENT RUSHING YARDS PER GAME LEADERS IN 2023

Team	Rush Yds./Gm.		
1. Detroit	64.7		
2. Philadelphia	65.8		
3. Jacksonville	75.3		
4. Cleveland	79.0		
5. Seattle	79.2		
6. San Francisco	80.2		
7. Tampa Bay	83.8		
8. Chicago	89.5		
9. New Orleans	96.3		
10. Baltimore	97.7		

AGAINST THE PASS

In 2023, the Saints are ranked fifth in the opponent net passing yards per game (182.0) and second in opponent passer rating (68.2)

NATIONAL FOOTBALL LEAGUE PASS DEFENSE LEADERS IN 2023

Team	Pass Yds.	Pass Yds./Gm.
1. Cleveland	607	121.4
2. Baltimore	979	163.2
2. Dallas*	843	168.6
4. Atlanta	1,147	179.2
5. New Orleans	1,187	182.0

^{*} Not including Monday night result

2023 OPPONENT PASSER RATING LEADERS

Team	Sacks
1. San Francisco	67.2
2. New Orleans	68.2
3. Baltimore	71.4

Competitiveness against opposing quarterbacks and wide receivers has become a mantra of Allen, Defensive Coordinator Joe Woods and the defensive coaching staff. New Orleans' 40 passes defensed (press box totals) are ranked first in the NFL.

2023 NATIONAL FOOTBALL LEAGUE PASS DEFENSED LEADERS (PRESS BOX TOTALS

	Team	Passes Defensed
1.	New Orleans	40
2.	Jacksonville	36
3.	Baltimore	35

SACK ATTACK

Since 2017, New Orleans' 294 sacks are ranked first in the NFC and second in the NFL. With 48 quarterback takedowns recorded in the 2022 season, the Black and Gold have at least 45 sacks in five straight seasons (2018-22) for only the third time in franchise history (1983-87 and 1997-2001), standing tied for streaks for 45-sack seasons since they were recognized as an official statistic in 1982.

NATIONAL FOOTBALL LEAGUE SACK LEADERS FROM 2017-

Team		Sacks
1.	Pittsburgh	330
2.	New Orleans	294
3.	Philadelphia	293
4.	Los Angeles Rams	290
5.	Washington	281

In 2022, New Orleans finished the season tied for fifth in the NFL in quarterback takedowns (48).

2022 NATIONAL FOOTBALL LEAGUE SACK LEADERS

Team	Sacks
1. Philadelphia	70
2. Kansas City	55
3t. New England	54
3t. Dallas	54
5t. New Orleans	48
5t. Baltimore	48

DEFENSIVE NOTES

BALANCED PRODUCTION

Since 2017, the Saints are the only team in the National Football League to rank in the top three in both opponent rushing yards per game and sacks cumulatively over the seven-season period.

YARDAGE LOW

New Orleans' 156 total net yards surrendered in the Oct. 8 34-0 shutout victory at New England were the 19th fewest surrendered in franchise history and the fourth lowest total given up by a team in 2023. It was the lowest surrendered by a road team in 2023.

2023 NFL LOWEST SINGLE GAME YARDAGE TOTALS SURRENDERED

Game	Net Yard
1. Cleveland vs. Tennessee, 9/24	94
2. Cleveland vs. Cincinnati, 9/10	142
3t. San Francisco vs. New York Giants, 9/21	150
4. New Orleans at New England, 10/8	156
5. Baltimore at Cleveland, 10/1	166

IN THE RED ZONE

In 2022, New Orleans' 50.0% red zone touchdown percentage ranked third in the NFC and sixth in the NFL.

This continued in the Sept. 10 season-opening win over Tennessee as New Orleans made stops when they needed them most in the 16-15 victory. In addition to three takeaways outside of the red zone, the Saints held the Titans to just nine points on three red zone trips. The 0.0. opposing red zone touchdown percentage was the best mark in the NFL in Week 1 (min. three opportunities). In 2023, New Orleans is ranked third in the NFC and sixth in the NFL in red zone touchdown percentage.

2022 NFL OPPONENT RED ZONE TD PCT. LEADERS

Team		Driv.	Pts.	TD	TD%
1.	L.A. Rams	54	241	24	44.4
2.	Buffalo	49	195	22	44.9
3.	Baltimore	56	243	26	46.4
4.	N.Y. Jets	46	206	22	47.8
5.	N.Y. Giants	63	288	31	49.2
6.	New Orleans	44	203	22	50.0

2023 NATIONAL FOOTBALL LEAGUE OPPONENT RED ZONE TOUCHDOWN PERCENTAGE LEADERS

Team		Driv.	Pts.	TD	TD%
1.	Tampa Bay	13	42	3	23.1
2.	Baltimore	16	61	4	25.0
3.	Tennessee	23	94	7	30.4
4.	N.Y. Jets	19	81	7	36.8
5.	Atlanta	16	67	7	43.8
6.	New Orleans	17	78	8	47.1
7.	Washington	21	100	10	47.6

THIRD DOWN DEFENSE

New England's 7.1 third down percentage (1-of-14) in the October 8 34-0 shutout win at Gillette Stadium was the lowest third down percentage total in 2023. Currently the Saints are ranked fourth in the NFL in opponent third down percentage.

2023 NFL LOWEST OPPONENT SINGLE GAME THIRD DOWN PERCENTAGE TOTALS

Game		Opp. Third D	own %
1.	New Orleans at New Engla	nd, 10/8	7.1 (1-14)
2t	. Cincinnati vs. Los Angeles R	lams, 9/25	9.1 (1-11)
2t	. Los Angeles Chargers vs. La	s Vegas, 10/1	9.1 (1-11)
4.	Dallas vs. New York Jets, 9/	17	10.0 (1-10)
5t	. Baltimore at Tennessee, 10/	15	11.1 (1-9)
5t	. Buffalo at Washington, 9/24		11.1 (1-9)

2023 NATIONAL FOOTBALL LEAGUE OPPONENT THIRD DOWN CONVERSION PERCENTAGE LEADERS

	Team	Opp. Third Down %
1.	Cleveland	23.1
2.	Atlanta	31.1
3.	Los Angeles Chargers*	31.9
4.	New Orleans	32.1
5.	Detroit	33.3

^{*} Not including Monday night result

DEFENSIVE NOTES

PICK CITY

Interceptions have also been a priority of Allen and Woods in 2023, with the club's eight picks having already exceeded the team's 2022 total of seven. In Thursday night's matchup, New Orleans and Jacksonville are two of the NFL's most opportunistic teams in 2023.

2023 NFL INTERCEPTION LEADERS

	Team	Interceptions
1. 5	San Francisco	10
2t.	New Orleans	8
2t.	Buffalo	8
2t.	Jacksonville	8
2t.	Cincinnati	8
2t.	New York Jets	8
7.	Dallas	7
8t.	Detroit	6
8t.	Tampa Bay	6

SPECIAL TEAMS NOTES

RETURN GAME

New Orleans WR/RS **Rashid Shaheed** has provided a spark to the New Orleans punt return game. Signed as an undrafted free agent in 2023 out of FCS Weber State, Shaheed ranks second in the NFL in punt return average following his 76-yard return for a touchdown at Green Bay on Sept. 24, the team's first punt return for a touchdown since the 2019 campaign.

2023 NFL PUNT RETURN LEADERS

Rk.	Player	Ret.	Yds.	TD	Avg.
1.	Charlie Jones	8	150	1	18.8
2.	Rashid Shaheed	10	165	1	18.3
3.	Devin Duvernay	13	198	0	15.2

COVERAGE UNITS

New Orleans' coverage and block units in 2023 are led by defensive team co-captain DB **J.T. Gray**.

Signed by the Saints following the 2018 NFL Draft out of Mississippi State, Gray enjoyed a banner campaign in 2021. Voted by teammates as the club's special teams captain for the first time, Gray led the NFL with 19 tackles in 16 games, as he was selected as a Pro Bowl starter and

as the team's only first-team *Associated Press* All-Pro. Playing in 70 career games, Gray has career totals of 59 special teams stops, a blocked punt, three fumble recoveries and ten defensive tackles, 2.5 sacks and a pass defense, ranked first on the team with 12 coverage stops in 2022 despite missing three games (hamstring). In 2023, despite missing two games with injuries, he has three coverage stops. Gray has led the Black and Gold in special teams stops in three of the last four seasons.

2021 NFL SPECIAL TEAMS TACKLES LEADERS (PRESS BOX TOTALS)

Rk. Player/Team	Tackles
1. J.T. Gray, NO	19
2. Ashton Dulin, Ind.	17
3t. Nick Bellore, Sea.	15
3t. Cody Davis, NE	15

2021 NFL SOLO SPECIAL TEAMS TACKLES LEADERS (PRESS BOX TOTALS)

Rk. Player/Team	Solo Tackles	
1. J.T. Gray, NO	16	
2. Ashton Dulin, Ind.	12	
3. Henry Black, GB	11	

Gray's 59 tackles since 2018 are tied for second in the league despite missing three contests in 2022 with a hamstring injury two in 2023.

2018-PRESENT NFL SPECIAL TEAMS TACKLES LEADERS

(PRESS BOX TOTALS)

Rk. Player/Team		Tackles
1.	George Odum, IndSF	72
2t.	J.T. Gray, NO	59
2t.	Nick Bellore, Sea.	59
2t.	Justin Bethel, AtlBalNE-Mia.	59
5.	Tyler Matakevich, PitBuf.	55

CONTINUED ON NEXT PAGE

SPECIAL TEAMS NOTES

CONTINUED ON NEXT PAGE-COVERAGE UNITS

A third round draft pick of the Denver Broncos in 2018 out of Boston College, in addition to starting 21 of his 76 career contests on defense and posting 119 tackles, a split sack, two interceptions, 19 passes defensed and a forced fumble, **Isaac Yiadom** has recorded 24 career coverage stops for five teams. Brought up to the active roster during Gray's injury, Yiadom brought a boost to the Saints coverage units with three stops, remaining an integral part of the group after Gray's return to the lineup and re-signing in the offseason. In 2023, Yiadom ranks second on the team with four special teams tackles, only two away from his careerhigh.

One of the club's two third round draft picks in 2020, **Zack Baun**, a former Wisconsin standout, has embraced work on the team's special teams units. He has recorded 20 tackles on coverage, one blocked field goal and 47 defensive stops, one interception and one pass defense. On Sept. 10 at Tennessee, Baun got his hands on a punt that went out of bounds one yard past the line of scrimmage, a game-changing play.

Selected in the fifth round of the 2022 NFL Draft by the Saints out of Appalachian State, LB **D'Marco Jackson** came to New Orleans as the only Football Bowl Subdivision player with more than 200 tackles and 25 stops for loss in the 2020 and 2021 seasons combined. After missing his entire rookie campaign with a hamstring injury, Jackson's hard-working and hard-hitting mentality has proven to be a good fit on the team's coverage units as he leads New Orleans with five stops, tying a career-high with two on October 8 at New England.

The success of the team's coverage units have allowed New Orleans to rank fourth in the NFL in opponent punt return average.

2023 OPPONENT PUNT RETURN AVERAGE LEADERS

Rk.	Team	Opp. Punt Return Avg.
1.	Seattle	3.1
2.	L.A. Chargers*	4.0
3.	Houston	4.8
4.	New Orleans	4.9
5.	Jacksonville	5.6

^{*} Not including Monday night result

QUARTERBACKS

DEREK CARR

- On March 6, 2023 the New Orleans Saints agreed to terms with QB Derek Carr on a four-year contract to solidify the team's quarterback position, He spent the first nine seasons of his NFL career with the Oakland/Las Vegas Raiders. Originally selected in the second round (36th overall) of the 2014 NFL Draft by the Raiders out of Fresno State, the Bakersfield, Calif. native has started all 148 career regular season games he's played in, completing 3,331-of-5,158 passes (64.6 percent) for 36,521 yards with 222 touchdown passes, 102 interceptions and a 91.5 passer rating, while adding 852 rushing yards and six touchdowns. From 2014-22 as a member of the Raiders, Carr was selected to four Pro Bowl Games (2015-17, 2022) and set numerous team passing records including the franchise's career passing yardage and touchdown pass marks and single-season mark in passing yards (4,804 in 2021), as the only signal-caller in the team's history with multiple seasons reaching the 4,000 yard mark. He also holds franchise records from his Raiders tenure for multipletouchdown pass games (69), contests with a passer rating of at least 100.0 (47) and 300-yard passing performances (33).
- Since entering the league in 2014, Carr ranks third in the NFL in completions, fourth in passing yardage and seventh in passing touchdowns. He became the third quarterback in history to pass for 3,000-plus yards in each of his first nine seasons, joining Pro Football Hall of Fame signal-caller Peyton Manning and Russell Wilson. He is just the fourth player in NFL history to reach 35,000 passing yards in his first nine seasons. He has completed 287 passes of 25+ yards since he entered the league in 2014, the fifth-most in the NFL over that span. His 148 starts are the most by a quarterback since 2014.
- Carr enjoyed a successful Saints debut in the Sept. 10 win over Tennessee, when he completed 23-of-33 passes (69.7%) for 305 yards with one touchdown, one interception and a 96.1 passer rating.
- .• Carr helped lead New Orleans to a 20-17 victory at Carolina on Monday Night Football on Sept. 18, when in the second half, he completed a 42-yard pass to Chris Olave and a 45-yard pass to Rashid Shaheed to set up the Saints' two touchdowns.
- .• On Sept. 24 at Green Bay, Carr had completed 13-of-18 (72.2%) of his passes for 103 yards with an eight-yard scoring throw to TE Jimmy Graham and a 104.6 passer rating to help put New Orleans ahead 17-0 over the Packers before being forced to leave in the third quarter with a sprained AC joint injury.
- .• Carr was a model of efficiency in the Oct. 8 34-0 shutout of New England, completing 18-of-26 passes (69.2%) for 183 yards with two touchdowns, zero interceptions and a 114.7 passer rating, his highest as a Saint to date.

.• On Sunday at Houston, Carr finished 32-of-50 passing (64.0 pct.) for 353 yards, one touchdown and one interception, also carrying two yards for a first down. It was the tenth-highest passing yardage total of Carr's career and his highest total as a Saint to date..

WHERE HE RANKS

Since entering the league in 2014, Carr has totaled 36,521 passing yards the fourth best mark in the NFL over that span.

PASSING YARDS SINCE 2014

Yards	QB	Teams
40,065	Tom Brady	NE/TB
39,320	Matt Ryan	Atl./Ind.
37,499	Kirk Cousins	Was./Min
36,521	Derek Carr	Rai./NO
36,302	Matthew Stafford	Det./LAR

After tossing for a season-high 353 yards on Sunday at Houston, Carr's 35 career games of at least 300 yards passing ranks tenth in the NFL since 2014

300-YARD PASSING GAMES SINCE 2014

300-Yard Gam	es Quarterback
54	Tom Brady
52	Matt Ryan
47	Kirk Cousins
45	Drew Brees
43	Patrick Mahomes
40	Philip Rivers
40	Ben Roethlisberger
37	Aaron Rodgers
37	Matthew Stafford
35	Derek Carr

His 222 touchdown passes since 2014 are also the seventh most in the NFL over that span.

TOUCHDOWN PASSES SINCE 2014

Touchdowns	Quarterback
290	Tom Brady
287	Aaron Rodgers
268	Russell Wilson
258	Kirk Cousins
230	Matthew Stafford
228	Matt Ryan
222	Derek Carr
208	Drew Brees
203	Patrick Mahomes

His 3,331 completions since 2014 are also the third-most in the NFL over that span, the most among an active player and 24th in NFL record books.

COMPLETIONS SINCE 2014

Completions	Quarterback
3,575	Tom Brady
3,458	Matt Ryan
3,331	Derek Carr
3,293	Kirk Cousins
3,162	Matthew Stafford

20+ TDS

With 24 touchdown passes in 2022, Derek Carr notched his eighth career season with 20+ passing touchdowns, tied for the second most 20-touchdown seasons by NFL signal-callers since 2014.

SEASONS WITH 20+ PASSING TOUCHDOWNS-SINCE 2014

Rk. Quarterback	Seasons
1. Tom Brady	9
2t. Derek Carr	8
2t. Russell Wilson	8
2t. Matt Ryan	8
2t. Aaron Rodgers	8
2t. Kirk Cousins	8

20+ TDS

Carr is only the sixth player in National Football League history to have eight or more campaigns with 20+ passing touchdowns in their first nine seasons in the league.

SEASONS WITH 20+ PASSING TOUCHDOWNS-FIRST 9 NFL SEASONS

Rk. Quarterback	Seasons
1t. Russell Wilson	9
1t. Peyton Manning	9
1t. Dan Marino	9
4t. Derek Carr	8
4t. Matt Ryan	8
4t. Eli Manning	8

Carr is also currently one of only six quarterbacks with 20+ passing touchdowns in each of the last four seasons (2019 -22), joining Josh Allen, Tom Brady, Patrick Mahomes, Aaron Rodgers and Kirk Cousins.

MULTI-TD GAMES

Carr's 70 career regular season games with multiple passing touchdowns are currently ranked sixth since entering the league in 2014.

GAMES WITH MULTIPLE TOUCHDOWN PASSES SINCE 2014

Rk. Quarterback	No.
1. Aaron Rodgers	92
2. Tom Brady	89
3. Russell Wilson	82
4. Kirk Cousins	80
5. Matthew Stafford	73
6. Derek Carr	70
7t. Philip Rivers	69
7t. Matt Ryan	69

$3,000 \times 9$

Carr is one of just three quarterbacks in NFL history to pass for at least 3,000 yards in each of his first nine seasons in the league.

QUARTERBACKS W/NINE 3,000 YARD SEASONS TO START CAREER

Quarterback	Years
Derek Carr	2014-22
Peyton Manning	1998-2006
Russell Wilson	2012-20

35,000+ IN 9

Carr is one of just four players in National Football League record books to reach 35,000 yards in their first nine seasons.

PASSING YARDS - FIRST NINE SEASONS

Rk	. Quarterback	Yards
1.	Matt Ryan	37,701
1.	Peyton Manning	37,586
3.	Dan Marino	35,386
4.	Derek Carr	35,222

CLUTCH CARR

* Not including Monday night result

Carr has now thrown three passing touchdowns in overtime in his career. Since overtime began in the NFL in 1974, his three passing touchdowns are tied for the second most, only behind Drew Bledsoe's four.

OVERTIME PASSING TOUCHDOWNS-SINCE 1974

Rk. Quarterback		Pass TDs
1.	Drew Bledsoe	4
2t.	Derek Carr	3
2t.	Dak Prescott*	3
2t.	Terry Bradshaw	3

CHUNK PLAYS

Carr owns 295 completions of 20 yards or more over the last six seasons (2018-23), the fourth most in the NFL over that span.

20+ YARD COMPLETIONS - SINCE 2018

Rk. Quarterback	No.
1. Patrick Mahomes	342
2. Jared Goff	308
3. Tom Brady	301
4. Derek Carr	295
5. Aaron Rodgers	272

After tossing completions a 51-yard completion to Rashid Shaheed on Sunday at Houston, Carr owns 86 completions of 40 yards or more in his career, tied for the fourth-most in the NFL over that span (2014-).

40+ YARD COMPLETIONS - SINCE 2014

Rk. Quarterback	No.
1. Russell Wilson	100
2. Aaron Rodgers	93
3. Matthew Stafford	92
4t. Derek Carr	86
4t. Kirk Cousins	86
6. Ben Roethlisberger	84
7. Tom Brady	82

In 2022, Carr led the NFL with 10 touchdown passes for 30+ yards. His 53 career 30-yard touchdown passes since 2014 are the most over that span.

30+ YARD PASSING TDs - 2022 SEASON

Rk. Quarterback	
1. Derek Carr	
2t. Joe Burrow	8
2t. Jalen Hurts	8
2t. Tua Tagovailoa	8
2t. Geno Smith	8

JAMEIS WINSTON

- The 2013 Heisman Trophy winner at Florida State and the first pick in the 2015 NFL Draft, Winston has appeared in 88 games with 80 starts, completing 1,748-of-2,852 passes (61.3%) for 21,941 yards with 139 touchdowns, 97 interceptions and an 87.5 rating, adding 1,220 rushing yards and 11 touchdowns. In 2021, before suffering a season-ending knee injury in Week Eight, Winston completed 95-of-161 passes for 1,170 yards, 14 touchdowns, three interceptions and a 102.8 passer rating, ranked first in the NFL at the time of his injury in touchdown percentage (8.7).
- Serving as the backup to Carr with extensive starting experience, Winston has completed 10-of-17 passes for 101 yards.

TAYSOM HILL

- Hill's brought unheralded versatility to the Saints offense and special teams. A constant participant on special teams from midseason in 2017 to midseason in 2020, as well as the backup signal-caller and as a runner and receiver, in 2018, Hill averaged 24.9 yards per return on 14 kickoff returns, had six coverage stops, second on the team, completed a ten-yard pass on a fake punt and blocked a punt. Overall, Hill carried 37 times for 196 yards (5.3 avg.), third on the team, with two touchdowns and completed three of seven passes for 64 yards. The blocked punt that sparked a division-clinching win at Tampa Bay, earned him Week 14 NFC Special Teams Player of the Week honors. In the postseason, he caught a touchdown, made a special teams tackle and executed a successful fake punt, making significant contributions in all facets as the team advanced to the NFC Championship game for the third time in franchise history.
- In 2019, Hill carried 27 times for 156 yards (5.8 avg.) with a touchdown, catching 19 passes for 234 yards with six TDs, deflecting a punt and posting two coverage stops. He ranked third on the club in touchdowns and third in receiving TDs. After a multi-threat performance Thanksgiving night at Atlanta, when he deflected a punt and caught and rushed for a touchdown. Hill became the first quarterback to rush for and catch a touchdown in the same contest since Jim McMahon (1983). In a valiant postseason effort vs. Minnesota, Hill led the team in rushing with four carries for 50 yards, caught two passes for 25 yards with a TD and completed a 50-yard pass.

- •In 2020, Hill contributed on multiple facets, completing 88of-121 passes (72.7%) for 928 yards with a 98.8 rating, rushing 87 times for 457 (5.3 avg.) yards with eight touchdowns, catching eight passes for 98 yards with a TD and playing on special teams units until Brees' rib injury. Following Brees' injury, Nov. 15, Hill went 3-1 in four starts.
- •In 12 games with nine starts in 2021, providing value at quarterback on offense and special teams, he completed 78-of-134 passes for 978 yards with four touchdowns, carried 70 times for 374 yards (5.3 avg.) with a club-best five touchdowns, caught four passes for 52 yards and added a special teams stop.
- In 2022, Hill assisted the Black and Gold offense in multiple facets. He contributed on both offense and special teams in the season opener at Atlanta, Hill carried four times for a club-best 81 yards (20.3 avg.), including a career-long 57-yard carry, as well as an 11-yard rushing touchdown on the same first quarter drive of his long run. Hill also caught a pass for a two-yard gain and contributed on multiple special teams units both on the coverage and return teams. Overall, he ranked second on the team in rushing with 96 carries for a career-high 575 yards (clubbest 6.0 avg.) with a club-best seven rushing touchdowns, nine catches for 75 yards with two scores, leading the team in total touchdowns, while completing 13-of-19 passes for 240 yards with two touchdown throws and a 146.3 passer rating.
- In 2023, Hill has carried 24 times for 122 yards (5.1 avg.), caught 11 passes for 65 yards and completed all three passing attempts for 25 yards.

HILL MOVES THE CHAINS

Over the past two seasons, Hill has been especially successful moving the chains with his legs with 41 of his 120 rushes going for first downs. The 34.2 rushing first down percentage ranks sixth in the NFL over that time.

NFL LEADERS, RUSHING FIRST DOWN PERCENTAGE, 2022-

	Player	1st Pct.	1st	Att.
1.	Daniel Jones, NYG	45.6	72	158
2.	Josh Allen	45.2	66	146
3.	Jalen Hurts	41.7	95	228
4.	Lamar Jackson	40.7	70	172
5.	Justin Fields	39.1	81	207
6.	Taysom Hill	34.2	41	120

RUNNING BACKS

JAMAAL WILLIAMS

- Signed by the Saints as an unrestricted free agent from Detroit in the offseason, Williams is a talented runner who had a breakout season in 2022, as he led the National Football League and set a Lions single-season franchise record for rushing touchdowns with 17. In 17 games with nine starts for Detroit, Williams added on 262 attempts for 1,066 rushing yards and 12 receptions for 73 yards, producing the first 1,000 yard rushing season of his career.
- The former BYU star's talent came consistently all over the field, as well as in short bursts, as ten of his rushing touchdowns in 2022 came from exactly one yard out, tied for third-most in NFL history. A sound ballcarrier, he went 752 career touches before fumbling the ball and became the league's first active running back to reach 600 carries before fumbling.
- Since being drafted by Green Bay in the fourth round (134th overall) of the 2017 NFL Draft, Williams has played in 92 games with 42 starts, totaling 942 attempts for 3,726 yards and 30 touchdowns, while adding 162 receptions for 1,198 yards and eight touchdowns against only five fumbles.

2022 NATIONAL FOOTBALL LEAGUE RUSHING TOUCHDOWN LEADERS

Rk.	Player	No.
1.	Jamaal Williams	17 .
2t.	Austin Ekeler	13
2t.	Derrick Henry	13
2t.	Jalen Hurts	13

• In the first two games of 2023, Williams rushed for 74 yards and caught a pass for eight yards before being put on Injured Reserve with a hamstring injury.

ALVIN KAMARA

- A talented runner and receiver with a 5-10, 215-pound frame who was selected by the Saints in the third round of the 2017 NFL Draft out of the University of Tennessee, Kamara enjoyed an outstanding rookie campaign. He ranked first on the club and sixth in the NFL in yards from scrimmage (1,554), second on the team in rushing and receiving, carrying 120 times for 728 yards (6.1 avg.) with eight TDs and a two-point conversion, catching 81 passes for 826 yards (10.2 avg.) with five TDs and a kickoff return for a TD for a club rookie record 14 total scores, tied for second in the NFL. Kamara finished first in the NFL in yards per carry.
- •Kamara was the first Saints offensive rookie selected to the Pro Bowl since Rueben Mayes (1986), as an *AP* second team All-Pro (flex), the clubs' first rookie All-Pro since 1993. He was named *The Sporting News* NFL Rookie of the Year and *AP* NFL Offensive Rookie of the Year.

SCRIMMAGE LEADER

Since entering the National Football League in 2017, Kamara ranks third in the league in total yards from scrimmage (9,173). Kamara is the first NFL player since Julio Jones (2014-19) to have six consecutive seasons of at least 1,300 total yards from scrimmage.

NATIONAL FOOTBALL LEAGUE YARDS FROM SCRIMAMGE LEADERS SINCE 2017

Rk.	Player	No.
1.	Derrick Henry	9,494
2.	Christian McCaffrey	9,212
3.	Alvin Kamara	9,173

ALL-PURPOSE LEADER

On Sunday at Houston, Kamara surpassed WR Marques Colston to become the franchise's all-time leader in all-purpose yards.

NEW ORLEANS SAINTS CAREER ALL-PURPOSE YARDAGE LEADERS

Rk. Saint		No.
1.	Alvin Kamara, 2017-	9,831
2.	Marques Colston, 2006-15	9,766
3.	Deuce McAllister, 2001-08	8,931

TOUCHDOWN LEADER

In the Saints' 2020 Christmas Day 52-33 win over the Vikings, Kamara tied the NFL record for total touchdowns and rushing touchdowns (6), as he carried 22 times for a career-high 155 yards (7.0 avg.), adding three receptions for 17 yards for 172 yards from scrimmage. The rushing touchdowns record tied the record held by Ernie Nevers of the Chicago Cardinals since Nov. 28, 1929, while for total touchdowns, Kamara joins Nevers, Cleveland's Dub Jones (Nov. 25, 1951) and Chicago's Gayle Sayers (Dec. 12, 1965). The performance catapulted Kamara to the NFL's touchdown lead, as he joined running back Dalton Hilliard as only the second Saint to lead the league in touchdowns.

2020 NATIONAL FOOTBALL LEAGUE TOUCHDOWN LEADERS

Rk.	Player	No.
1.	Alvin Kamara, NO	21.
2t.	Tyreek Hill, KC	17
2t.	Dalvin Cook, Min.	17
2t.	Davante Adams, GB	17

SAINTS SINGLE SEASON TOUCHDOWN LEADERS

Rk. Saint	
1. Alvin Kamara, 2020	21
2t. Alvin Kamara, 2018	18
2t. Dalton Hilliard, 1989	18

Through his first seven seasons since being drafted, Kamara is the club's all-time leader in multiple touchdown performances.

NEW ORLEANS SAINTS CAREER MULTI-TOUCHDOWN GAMES

Rk. Saint	
1. Alvin Kamara, 2017-	20
2t. Marques Colston, 2006-15	15
2t. Deuce McAllister, 2001-09	15

TOUCHDOWN LEADER

With a two-yard rushing touchdown at the start of the second quarter in the Oct. 8 34-0 shutout of the New England Patriots, Kamara became the franchise's all-time leader with his 73rd career score, doing so in only his seventh season.

NEW ORLEANS SAINTS CAREER TOTAL TD LEADERS

Rk. Saint	No.
1. Alvin Kamara, 2017-	73
2. Marques Colston, 2006-15	72
3. Mark Ingram, 2011-18, 21-	57

THIRD THROUGH FIVE

After Kamara's two-touchdown performance in the 2021 Week Five win over Washington, Kamara's 19 career games with at least two touchdowns are tied with four players for the third-most such games by a player in his first five seasons in NFL history. Only Pro Football Hall of Famers Ladainian Tomlinson (21) and Emmitt Smith (20) had more than Kamara's total from 2017-21.

TEN OF ONE OF EACH

With the one rushing TD, two receiving TD performance on October 30, 2022 vs. Las Vegas, Kamara along with San Francisco's Christian McCaffrey on the same day became the first two players in NFL history to have at least 10 games with at least one rushing and one receiving touchdown in their first seven seasons. One Marshall Faulk (15), Brian Westbrook (12) and McCaffrey (11) have more in NFL records.

67 THROUGH 70

Kamara in his first game returning from a knee injury in the December 12, 2021 30-9 win at the New York Jets rushed 27 times for 120 yards with a score and caught 4 passes for 25 yards. Kamara's touchdown run in the second quarter was the 67th score of his career and tied him for the 2nd-most touchdowns in a player's first 70 games since the league merger behind LaDainian Tomlinson's 68 touchdowns in 67 career games.

ON THE RUN

Kamara finished 2018 ranked second in the National Foot-

ball League with a club-record 14 rushing touchdowns and tied for second with a franchise-best 16 scores on the ground in 2020.

2018 NFL RUSHING TOUCHDOWN LEADERS

Rk.	Player	No
1.	Todd Gurley, LAR	17
2	Alvin Kamara NO	14

2020 NATIONAL FOOTBALL LEAGUE RUSHING TOUCHDOWN LEADERS

Rk.	Player	No.
1.	Derrick Henry, Ten.	17
2t.	Alvin Kamara, NO	16
2t.	Dalvin Cook, Min.	16
2t.	Dalvin Cook, Min.	16

With the Oct. 8 rushing touchdown, Kamara also took over second place in club record books, needing on Thursday night vs. Jacksonville to tie for the franchise lead and two to break.

SAINTS CAREER RUSHING TOUCHDOWN LEADERS

Rk. Saint		No.
1.	Mark Ingram, 2011-18, 2021-22	51
2.	Alvin Kamara, 2017-	50
3	Deuce McAllister, 2001-09	49

The 50 rushing touchdowns since coming into the league in 2017 are also ranked fourth in the National Football League over that period, needing one on Sunday to move into the top three.

RUSHING TOUCHDOWNS SINCE 2017

Rk. Player	No.
1. Derrick Henry, Ten	76
2. Ezekiel Elliott	54
3. Todd Gurley, LAR/Atl.	51
4. Alvin Kamara, NO	50
5. Nick Chubb, Cle.	48
6. Dalvin Cook	47

RECEIVING LEADER

In 2018, Kamara's 81 receptions in only 15 games played after sitting out the regular season finale were ranked fourth in the National Football League among running backs.

MOST RECEPTIONS BY RB-NFL (2018)

Player	Rec.	Yds.	Avg.	TDs
1. Christian McCaffrey, Car.	107	867	8.1	6
2. Saquon Barkley, NYG	91	721	7.9	4
3. James White, NE	87	751	8.6	7
4. Alvin Kamara, NO	81	709	8.8	4

In 14 games in 2019, Kamara finished third in the NFL in receptions by running backs (81). He led New Orleans in rushing, carrying 171 times for 797 yards (4.7 avg.) and five TDs. With 1,330 yards from scrimmage, Kamara joined Deuce McAllister (2002-04) as the second Saint to have 1,300 yards from scrimmage in three consecutive seasons.

MOST RECEPTIONS BY RB-NFL (2019)

Player	Rec.	Yds. Avg.	TDs
1. Christian McCaffrey, Car.	116	1,005 8.7	4
2. Austin Ekeler, LAC	92	993 10.8	8
3. Alvin Kamara, NO	81	533 6.6	1

RECEIVING LEADER

In 2020, Kamara led National Football League running backs in receiving with a club-best 83 receptions for 756 yards and five TDs, first in yards after the catch (742), third in total yards from scrimmage (1,516) and second in first downs (83).

MOST RECEPTIONS BY RUNNING BACK-NFL (2020)

	Running Back	Rec.	Yds.	Avg.	TDs
1.	Alvin Kamara, NO	83	756	9.1	5
2.	J.D. McKissic, Was.	80	589	7.4	2

2020 NFL YARDS AFTER THE CATCH LEADERS

Rk.	Player	No.
1.	Alvin Kamara, NO	742
2.	Darren Waller, LV	576

Kamara ranks first in Saints history among running backs in receptions, receiving yards and receiving touchdowns.

RB RECEPTIONS IN NEW ORLEANS SAINTS HISTORY

Player	Seasons	Receptions	
Alvin Kamara	2017-	443	
Pierre Thomas	2007-14	327	

RB RECEIVING YARDS IN SAINTS HISTORY

Player Alvin Kamara	Seasons 2017-	Receiving Yards 3,786
Pierre Thomas	2007-14	2,608

RB TOUCHDOWN RECEPTIONS IN SAINTS HISTORY

Player Alvin Kamara	Seasons 2017-	Receiving TDs 22
Darren Sproles	2011-13	16
Dalton Hilliard	1986-93	14
Wayne Wilson	1979-86	14

Since entering the league in 2017, Kamara's 453 receptions and 3,839 receiving yards rank second among running backs, while his 23 receiving touchdowns are third.

RB RECEPTIONS SINCE 2017

Player	Team	Receptions
Christian McCaffrey	Carolina-SF	465
Alvin Kamara	New Orleans	453
Austin Ekeler*	LA Chargers	393

RUNNING BACK RECEIVING YARDS SINCE 2017

Player Christian McCaffrey	Team Carolina	Receiving Yards 3,933
Alvin Kamara	New Orleans	3,839
Austin Ekeler*	LA Chargers	3,495

RB RECEIVING TOUCHDOWNS SINCE 2017

Player Austin Ekeler*	Team LA Chargers	Receiving TDs 29
Christian McCaffrey	Carolina	24
Alvin Kamara	New Orleans	22
* Not including Manday	wieds was uit	

^{*} Not including Monday night result

VERSATILE THREAT

In 2020, Kamara carried 187 times for a club-best and career-high 932 yards (5.0 avg.) with a franchise-record 16 TDs, becoming the second Saint to reach double-digits in rushing scores in two seasons. He caught a team-high 83 passes for a club-best 756 yards and five TDs, leading the team in rushing, receiving and receiving yardage.

2020 NFL YARDS FROM SCRIMMAGE LEADERS

	Player	Team	Total Yds.	Rush	Rec.
1.	Derrick Henry	Ten.	2,141	2,027	114
2.	Dalvin Cook	Min.	1,918	1,557	361
3.	Alvin Kamara	NO	1,688	932	756

SAINTS SINGLE SEASON YARDS FROM SCRIMMAGE LEADERS

	Saint	Year	Total Yds.	Rush	Rec.
1.	Deuce McAllister	2003	2,157	1,641	516
2.	George Rogers	1981	1,800	1,674	126
3.	Dalton Hilliard	1989	1776	1,262	514
4.	Ricky Williams	2001	1,756	1,245	511
5.	Deuce McAllister	2002	1,740	1,388	352
6.	Michael Thomas	2019	1,716	1,725	-9
7.	Alvin Kamara	2020	1,688	932	756

2020 NFL FIRST DOWNS LEADERS

I	Player	Team	First Dns.	Rush	Receive
1.	Dalvin Cook	Min.	108	91	17
2.	Derrick Henry	Ten.	102	98	4
3.	Alvin Kamara	NO	93	58	35

NFL 2020 ALL-PURPOSE YARD LEADERS

Rk	. Player	No.
1.	Derrick Henry, Ten	2,141
2.	Dalvin Cook	1,918
3.	Alvin Kamara, NO	1,732

Kamara's 44 regular season games of 100+ scrimmage yards since 2017 are tied for second in the NFL:

MOST 100+ TOTAL YARDS FROM SCRIMMAGE GAMES SINCE 2017

Rk	. Player	No.
1.	Christian McCaffrey, CarSF	47
2t.	Alvin Kamara, NO	44
2t.	Derrick Henry, Ten	44

WIDE RECEIVERS

CHRIS OLAVE

· A talented wide receiver who became one of the most prolific receivers in Buckeyes history, Olave played in 47 games and caught 176 passes for 2,711 yards (15.4 avg.) with 35 touchdowns. Olave's 35 career touchdown receptions set an Ohio State program record and ranks fourth in Big Ten history. His 11 career 100-yard games also ranks second in school history. Olave entered the starting lineup in 2019 with immediate results. He helped lead the Buckeyes to three consecutive Big Ten championships (2018-2020) and back-to-back College Football Playoff appearances (2019, 2020). In the 2020 CFP Semifinal vs. Clemson, Olave had a career night, hauling in six passes for 132 yards and two touchdowns in a 49-28 win, securing a bid to play in the championship game. Olave seamlessly integrated into the Saints offense following a standout senior campaign, where he caught 65 passes for 936 yards (14.4 avg.) and 13 touchdowns, tied for sixth nationally, as he was selected as an AFCA first-team All-American and a consensus second-team All-American.

•Following a September, where he captured NFL Offensive Rookie of the Month honors with 17 grabs for a league rookie-best 268 yards, including scoring receiving touchdowns in back to back contests, Olave led the team in receiving, yards per catch and receiving yardage with 72 grabs for 1,042 yards (14.5 avg.) with four touchdowns along with a successful two-point conversion, ranking second among rookies in receiving yardage and tied for second in catches and third down grabs (26). Olave became the first Saints rookie since Danny Abramowicz (1967) to lead the team in receiving, receiving yardage and yards per catch in his first campaign. The receiving yardage total was second all-time among Saints rookies, as he was only the third Black and Gold rookie to reach 1,000.

1,000 CLUB

Chris Olave became the 24th player since the 1970 AFL-NFL merger to record 1,000 receiving yards in his rookie season in 2022, recording 1,042.

Player/Season	Receiving Yards
Ja'Marr Chase, 2021	1,455
Justin Jefferson, 2020	1,400
Anquan Boldin, 2003	1,377
Randy Moss, 1998	1,317
Odell Beckham Jr. 2014	1,305
Michael Clayton, 2004	1,193
Michael Thomas, 2016	1,137
Terry Glenn, 1996	1,132
Bill Brooks, 1986	1,131
Garrett Wilson, 2022	1,103
Amari Cooper, 2015	1,070
Ernest Givins, 1986	1,062
A.J. Green, 2011	1,057
Mike Evans, 2014	1,051
A.J. Brown, 2019	1,051
Keenan Allen, 2013	1,046
Chris Olave, 2022	1,042
Joey Galloway, 1995	1,039
Marques Colston, 2006	1,038
Kyle Pitts, 2021	1,026
Jaylen Waddle, 2021	1,015
Cris Collinsworth, 1981	1,009
Kelvin Benjamin, 2014	1,008
John Jefferson, 1978	1,001

BY THE NUMBERS

- **2 -** With 72 receptions for 1,042 yards (14.5 avg.), Olave joined Danny Abramowicz (1967), as the second Saints rookie to lead the team in receiving, receiving yardage and yards per catch in his rookie campaign with the club.
- **3** In 2023, Olave will be looking to join WRs Marques Colston (2006-07) and Michael Thomas (2016-17) to become only the third Saint to open his career with back-to-back

- 1,000-yard receiving campaigns.
- **5** Number of 100-yard receiving games by Olave, the most recent a 104-yard effort on Sept. 24 at Green Bay, his second of the season. Also number of career touchdown receptions by Olave after he scored his fifth career scoring grab and first of 2023 on a second quarter five-yard catch from Derek Carr on Oct. 8, at New England.
- **5.0** Olave's 5.0 receptions per game since 2022, is the second-most by receivers drafted in the 2022 class, as well as his 1,456 receiving yards.
- **7** Consecutive games where Olave recorded at least four receptions and at least 50 receiving yards from Sept. 18-Nov. 7.
- **9** Career-high number of receptions by Olave, who also had a career-best 147 receiving yards on Sept. 25, 2002 at Carolina
- **11** Selected with the 11th overall pick in the 2022 NFL Draft out of Ohio State, Olave is the highest pick for a Saints wideout since Wes Chandler (third overall) in 1978.
- **12** Olave led all rookies with 12 games with 50-or-more receiving yards, tied for the third-most such games ever by a rookie, trailing only Michael Clayton (14 games in 2004) and Terry Glenn (13 in 1996).
- **25 -** Olave has a 235 receptions in 2023, ranked second on the team.
- **26** Olave's 26 third down receptions were ranked second among NFL rookies in 2022 and was tied for ninth overall in the league.
- **69.5 -** Olave led all NFL rookies with 69.5 receiving yards per game in 2022.
- **72 -** With 72 receptions in 2022, Olave was tied for second among NFL rookies, the fourth-highest total by a Saints rookie all-time.
- **345** With 345 fourth quarter receiving yards in 2022, Olave finished ranked second of all National Football League rookies and was ranked second in the NFC and fifth in the league overall.
- **1,042** With 1,042 receiving yards, Olave was ranked second among National Football League rookies and was the second-highest total all-time for a Saints rookie behind Michael Thomas' 1,137 yards (2016).

ROOKIE RANKS

Chris Olave ranked first among all rookies in receiving yards per game (69.5) and 50-or-more receiving yard games (12), second among all rookies in receiving yards (1,042) and fourth quarter receiving yards (345), tied for second in receptions (72) and third down receptions (26), third with 217 yards after the catch and ranked fourth in yards per catch (14.5).

2022 NFL ROOKIE RECEIVING LEADERS

Rookie	Rec.	Yds.	Avg.	TDs
1. Garrett Wilson, NYJ	83	1,103	13.3.	4
2t. Chris Olave, NO	72	1,042	14.5	4
2t. Drake London, Atl.	72	866 1	12.0	4

STARRY SOPHOMORE

Olave has picked up right where he left off from his rookie campaign in 2023, as he leads the team in receiving yardage with 32 receptions for 414 yards (12.9 avg.) with one touchdown.

MICHAEL THOMAS

• A talented wideout with a 6-3, 212-pound frame who was selected by the Saints in the second round of the 2016 NFL Draft out of Ohio State, Thomas had an outstanding rookie campaign, leading the team with 92 receptions for 1,137 yards and a nine touchdowns. He became the first Saints rookie to break 1,000 yards since Marques Colston (1,038-2006). In 2017, Thomas was New Orleans' receiving leader, making a then-club-record 104 receptions for 1,245 yards with five TDs to rank third in the league and making him only the second player in NFL record books, joining Odell Beckham Jr. to have 90 catches in each of his first two seasons, his 196 grabs being the most by a player in in his first two seasons.

2017 NATIONAL FOOTBALL LEAGUE RECEIVING LEADERS

Player	Rec.	Yds.	Avg.	TD
1. Jarvis Landry	112	987	8.8	9
2. Larry Fitzgerald	109	1,156	10.6	6
3. Michael Thomas	104	1,245	12.0	5

TOP OF THE CHARTS

Thomas picked up where he left off from his standout 2017 in the 2018 opener vs. Tampa Bay. He set a club single-game record with 16 receptions for 180 yards and one touchdown.

NEW ORLEANS SAINTS SINGLE-GAME RECEIVING LEADERS

	Player	Rec.	Yds.	Avg.	TDs
1.	Michael Thomas, 9/8/18	16	180	11.3	1
2.	Tony Galbreath, 9/10/78	14	122	8.7	0

In a November 4. 2018 win vs. The Los Angeles Rams, Thomas had a franchise-record 211 yards receiving, 72 of which came on a late touchdown reception in a 45-35 victory.

NEW ORLEANS SAINTS SINGLE-GAME RECEIVING YARDAGE TOTALS

	Player	Rec.	Yds.	Avg.	TDs
1.	Michael Thomas, 11/4/18	12	211	17.6	1
2.	Wes Chandler, 9/2/79	6	205	34.2	1

Thomas finished 2018 where the Black and Gold advanced to their third NFC Championship game with a league-high 125 receptions for 1,405 yards and nine touchdowns, leading the Black and Gold in all three major receiving categories, breaking his own club record at the time for receptions and setting what was the team record for receiving yards. The receptions total was fifth-most in NFL history at the time before his 2019 record-setting number.

RECORD-SETTING 2019

With 149 receptions for 1,725 yards and nine TDs in 2019, Thomas became the National Football League's single-season receptions leader, repeated as the NFL's receptions leader and added his first receiving yardage crown.

2019 NFL RECEIVING LEADERS

Player	Rec.	Yds.	Avg.	TD
1. Michael Thomas	149	1,725	11.6	9
2. Christian McCaffre	y 116	1,005	8.7	4
3t. Deandre Hopkins	104	1,165	11.2	7
3t. Keenan Allen	104	1,199	11.5	7

RECORD-BREAKING 2019

2019 NFL RECEIVING YARDAGE LEADERS

Player	Rec.	Yds.	Avg.	TD
1. Michael Thomas	149	1,725	11.6	9
2. Julio Jones	99	1,394	14.1	6
3. Chris Godwin	86	1,333	15.5	9

TOP NINE NFL SINGLE-SEASON RECEIVING TOTALS

Player	Rec.	Yds.	Avg.	TD
1. Michael Thomas, 2019	149	1,725	11.6	9
2. Cooper Kupp, 2021	145	1,947	13.4	16
3. Marvin Harrison, 2002	143	1,722	12.0	11
4t. Antonio Brown, 2015	136	1,834	13.5	10
4t. Julio Jones, 2015	136	1,871	13.8	8
6. Antonio Brown, 2014	129	1,698	13.2	13
7. Justin Jefferson, 2022	128	1,809	14.1	8
8. Stefon Diggs, 2020	127	1,535	12.1	8
9. Michael Thomas, 2018	125	1,405	11.2	9

TOPS THROUGH FOUR AND FIVE

With 470 receptions from 2016-19, Michael Thomas has the most receptions through a player's first four seasons. He's the only NFL player through his first four campaigns to have over 400 receptions and 5,000 receiving yards.

RECEPTIONS THROUGH FIRST FOUR NATIONAL FOOTBALL LEAGUE SEASONS

Player	Years	Rec.	Yds.	TDs
Michael Thomas	2016-19	470	5,512	32
Jarvis Landry	2014-17	400	4,038	22

Despite missing nine games in 2020, Thomas became the fastest player in NFL record books to record 500 receptions.

RECEPTIONS THROUGH FIRST FIVE NFL SEASONS

Player	Years	Rec.	Yds.	TDs
Michael Thomas	2016-	510	5,950	32
Jarvis Landry	2014-18	481	5,014	26

BY THE NUMBERS

- 557 Career grabs, the second-highest total in club history and ranked ninth in the league since 2016 despite missing the entire 2021 campaign and all but three games of 2022. His 470 receptions from 2016-19 are the most by a player through his first four seasons and his 510 are the most through a player's first five seasons. Reaching 500 grabs in his 69th career contest, Thomas reached the mark the quickest in NFL record books. Thomas' 557 career receptions rank second in club record books.
- **6,450 -** Career receiving yardage, fourth-highest in club history.
- **35 -** Career receiving touchdowns, the seventh-most in franchise history. Thomas needs two touchdown receptions to tie Danny Abramowicz for sixth.
- **21** 100-yard receiving games, third in team history—including a club-record three games with 180 yards. Thomas reached the century mark a club-record ten times in 2019 and twice in 2020.
- **31 -** The number of contests over the last eight seasons when Thomas has recorded eight or more receptions.
- **352 -** Career receptions that have moved the chains for a first down 63.2 percent of his catches.
- 36 Catches of 25 yards or more.
- **5** Career multiple-touchdown games. Also with the November 24, 2019 101-yards receiving performance vs. Carolina, Thomas surpassed tight end Jimmy Graham (four-2011 and 201313) to become the first player in franchise history with five consecutive games of 100-yards receiving.
- **3 -** The number of quarterbacks Thomas caught passes from in his NFL record-setting 149 grabs in 2019, including Drew Brees, Teddy Bridgewater and Taysom Hill.
- **4 -** Thomas became the first player in NFL history to have 90 receptions in each of his first four NFL seasons.
- **56** On November 10, 2019 vs. Atlanta, in his 56th game, Thomas surpassed Odell Beckham Jr. (61) to become the player to reach 400 catches in the fewest games.
- **9 -** With nine games of at least ten grabs in 2019, Thomas set the NFL single-season record.
- **149 -** NFL-record number of receptions Thomas posted in in 2019, surpassing Marvin Harrison's (143 in 2002).
- **1,725 -** NFL-leading and career-high receiving yardage total in 2019, the seventh-highest single-season total in NFL history.

RETURN TO ACTION

After being sidelined for all but three games in 2022 with a toe injury that required surgery, Thomas has had a successful return to the field in 2023, ranking second on the team in receiving with 31 receptions for 329 yards.

TIGHT ENDS

JUWAN JOHNSON

- The former Penn State and Oregon wideout joined the Saints in 2020 following the NFL Draft and transitioned to tight end his second season. In 2022, the New Jersey native had a breakout campaign as he appeared in 16 games with 12 starts and finished with 42 receptions for 508 yards and a team-best seven touchdown grabs. Johnson's touchdown grab total was tied for third among NFL tight ends.
- In three games in 2023, Johnson is tied for the lead among the Saints tight ends with seven receptions for 61 yards.

FOSTER MOREAU

- •This veteran tight end and New Orleans native enters his fifth NFL season and first with the Black and Gold after spending his first four seasons with the Oakland/Las Vegas Raiders. In his career, Moreau has appeared in 64 regular season games with 37 starts and has recorded 94 receptions for 1,133 yards (12.1 avg.) with 13 touchdowns and has posted at least 30 catches in each of his last two campaigns. In 2022, the former Jesuit High School and LSU standout set career-highs in receptions (33) and receiving yards (420), while adding two touchdowns.
- Moreau got on the scoreboard for the first time as a Saint on Oct. 8 at New England with a fourth quarter six-yard grab. He has seven grabs for 59 yards.

JIMMY GRAHAM

• New Orleans' third round draft choice in 2010 after playing four years of basketball and just one year of football at the University of Miami (Fla.). Graham broke out in his second year with the Saints totaling 99 catches for 1,310 yards with 11 touchdowns and went on to lead the team in receiving for four consecutive seasons. Graham's production has been among the top 10 in NFL history at the tight end position in all three major categories: receptions, yards, and receiving touchdowns. Graham posts career totals of 714 receptions, 8,514 yards, and 86 touchdowns. His 86 receiv-

ing touchdowns rank 4th all time among NFL tight ends, while his 52 touchdowns as a Saint rank 2nd in franchise history. He and Kansas City's Travis Kelce are the only two tight ends in NFL history to have multiple seasons of 1,200-plus receiving yards and 10- plus receiving touchdowns. Graham returns to New Orleans, the location of his most personal and team success, after playing in seven cam-

RECEIVING LEADER

paigns with three other teams.

Saints TE Jimmy Graham's 86 career touchdown receptions rank fourth among tight ends all-time, his 714 receptions seventh and his 8,514 receiving yards eighth.

CAREER TE RECEIVING TD TOTALS

<u>Tight End</u>	Rec.	Yds.	Avg.	<u>TD</u>
1. Antonio Gates	955	11,841	12.4	116
2. Tony Gonzalez	1,325	15,127	11.4	111
3. Rob Gronkowski	621	9,286	15.0	92
4. Jimmy Graham	714	8,514	11.9	86
5. Jason Witten	1,228	13,046	10.6	74

RECEPTIONS BY A TE IN SAINTS HISTORY (SINGLE SEASON)

Tight End, Year	Rec. Yds. Avg.	<u>TD</u>
1. Jimmy Graham, 2011	99 1,310 13.2	11
2. Jimmy Graham, 2013	86 1,215 14.1	16
3t. Jimmy Graham, 2014	85 889 10.5	10
3t. Jimmy Graham, 2012	85 982 11.6	9

RECEPTIONS BY A TIGHT END IN SAINTS HISTORY (ALL-TIME)

Tight End	Rec. Yds. Avg.	<u>TD</u>
1. Jimmy Graham	387 4,760 12.3	52
2. Hoby Brenner	267 3,849 14.4	21

TOUCHDOWN RECEPTIONS IN TEAM HISTORY BY A TIGHT END

	Tight End	Rec.	Yds. Avg.	<u>TD</u>
1.	Jimmy Graham	387	4,760 12.3	52
2.	Henry Childs	207	3,224 15.6	27

RECEIVING LEADER

RECEIVING YARDS BY A TE IN TEAM HISTORY (ALL-TIME)

Tight End	Rec. Yds. Avg.	<u>TD</u>
1. Jimmy Graham	387 4,760 12.3	52
2. Hoby Brenner	267 3,849 14.4	21

DEFENSIVE LINE

CAMERON JORDAN

•New Orleans' first choice in the 2011 NFL Draft (24th overall) out of California, Jordan enjoyed another standout season in 2022, recording 66 tackles, a club-best 8.5 sacks for a loss of 67.5 yards, a team-high 12 stops for loss and 14 quarterback hits, two passes defensed and two forced fumbles to tie for the team lead.

RECORD-BREAKER

Jordan is now ranked first on the club's all-time sack list (116.5) and 23rd on the NFL's list. He has headlined the only defense in the NFL to rank both in the top three in opponent rushing yards per game and sacks over the past seven seasons.

SAINTS ALL-TIME SACK LEADERS (Since 1982)

Rk	. Player, Years	No.
1.	Cameron Jordan, 2011-	116.5
2.	Rickey Jackson, 1982-93	115.0
3.	Wayne Martin, 1989-99	82.5

JORDAN SACK NOTES

After recording only one sack as a rookie in 2011, Jordan immediately picked up his production with eight takedowns in 2012. Jordan's 115.5 sacks since his second season (2012), leads the NFL over that span.

MOST SACKS IN THE NFL SINCE 2012

Rk. Player, Team	No.
1. Cameron Jordan, NO	115.5
2t. Von Miller, DenLAR-Buf.	112
2t. Chandler Jones, NE-AriLV	112

With his three-sack performance on Jan. 1, 2023 at Philadelphia, Jordan became the sixth player since sacks became an official statistic in 1982 to record at least seven takedowns in 11 consecutive seasons, joining Reggie White (14 consecutive seasons), Chris Doleman (13), John Randle (12), Derrick Thomas (11) and Robert Mathis (11).

Jordan's 70 quarterback takedowns since 2017 are ranked second in the NFC and fourth in the NFL.

MOST SACKS IN THE NFL SINCE 2017

Rk. Player, Team	No.
1. T.J. Watt, Pit.	85.5
2. Myles Garrett, Cle.	80
3. Aaron Donald, LAR	77.5
4. Cameron Jordan, NO	70
5. Chris Jones. KC	68.5

Die Dieses Teens

Jordan's 116.5 career sacks are ranked second among active players.

LEADING ACTIVE NFL PLAYERS IN SACKS

KK	. Player	No.
1.	Von Miller	123.5
2.	Cameron Jordan	116.5
3t.	Chandler Jones	112.0
3t.	Justin Houston	112.0

MULTI-SACK GAMES

Jordan has posted 116 career sacks and is the only player to have 90 takedowns and 50 passes defensed. During this time, the Saints own a 57-23 regular season record when he corrals a signal-caller, and they boast a 24-3 mark in a multi-sack performance in the regular season, including a three-sack performance on Jan. 1, 2023 at Philadelphia that made him the franchise's all-time leader in sacks, the same opponent of his first three-sack performance in 2012. With the three-takedown performance against the Eagles, Jordan's 27 multi-sack games are tied for first in franchise record books with Pro Football Hall of Fame linebacker Rickey Jackson's 27, with both of them leading the franchise with six performances of at least three sacks.

CAMERON JORDAN'S MULTIPLE SACK GAMES

<u>Date</u>	<u>Opp.</u>	<u>Tackles</u>	<u>Solo</u>	<u>Asst.</u>	<u>Sacks</u>	<u>Yards</u>
11/5/12	2 vs. Phi	. 3	3	3	3	21
9/22/13	3 vs. Arz	. 7	3	4	2	14
11/21/	13 @ Atl.	7	3	4	2.5	10.5

Yards

93.0 71.0

132.5 42.5 50.0 23.5 16.5

Yards 118.0 131.5 112.5 39.0 39.0 37.0 23.0 26.5 19.0 28.0 13.5 16.0 15.0 11.0 10.0 16.0 15.0 19.0

MULTI-SAC	CK G	4ME	S				<u>Sacks</u>	-
		****				NFC NORTH	13.0	(
CAMERON J	ORDAN	ı'S MU	LTIPLI	E SACK	GAMES	NFC EAST	12.0	7
Date Opp. T	<u>ackles</u>	Solo	Asst.	<u>Sacks</u>	<u>Yards</u>	AFC	23.5	
12/8/13 vs. Car.	5	3	2	2	19	AFC SOUTH	7.5	4
10/26/14 vs. GB	4	3	1	2	15	AFC EAST	6.5	į
12/28/14 @ TB	6	4	2	1.5	9	AFC WEST	5.0	2
10/15/15 vs. Atl.	7	6	1	3	12	AFC NORTH	4.5	
10/25/15 @ Ind.	3	2	1	2	12			
10/15/17 vs. Det.	5	4	1	2	12		BY TEA	M
11/5/17 vs. TB	7	5	2	1.5	9		<u>Sacks</u>	-
11/26/17 @ LAR	4	4	0	2	20	Atlanta	23.0	
12/24/17 vs. Atl.	3	3	0	2	10	Tampa Bay	17.0	
9/16/18 vs. Cle.	2	2	0	2	11	Carolina	13.5	
9/23/18 at Atl.	5	4	1	2	8	Philadelphia	7.0	;
11/22/18 vs. Atl.	4	4	0	2	9	Arizona	5.0	;
11/29/18 @ Dal.	7	3	4	2	10	L.A. Rams	4.0	;
12/9/18 @ TB.	4	4	0	2	21	Detroit	4.0	2
10/13/19 @Jax.	4	3	1	2	12	Minnesota	3.5	2
10/20/19 @Chi.	2	2	0	2	16	Chicago	3.5	
11/17/19@TB	3	1	2	1.5	12	Seattle	3.0	2
11/28/19@Atl.	5	1	6	4	19	San Francisco	2.5	
11/22/20 vs.Atl.	4	0	4	3	14	L.A. Chargers	2.5	
12/19/21 at TB	5	0	5	2	13	Green Bay	2.0	
12/27/21 vs. Mia.	4	2	6	2	9	Cleveland	2.0	
1/2/22 vs. Car.	8	6	2	3.5	21.5	Dallas	2.0	
10/9/22 vs. Sea.	3	3	0	2	23	Washington	2.0	
1/1/23 at Phi.	5	5	0	3	16	Houston	2.0	
JORDAN S	ACK	NO	TES			Miami	2.0	

Cameron Jordan has posted 116.5 sacks overall, first in club record books and 23rd in NFL records. Below is a breakdown of them

BY CONFERENCE AND DIVISION

	<u>Sacks</u>	<u>Yards</u>
NFC	97.0	643.5
NFC SOUTH	53.5	362.0
NFC WEST	14.5	117.5

CONTINUED ON NEXT PAGE

2.0

2.0

2.0

1.5

1.5

1.5

12.0

12.0

5.0

3.5

3.5

9.0

Jacksonville

Indianapolis

Tennessee

Pittsburgh

New England

Denver

MULTI-SACK GAMES

CONTINUED FROM PREVIOUS PAGE-JORDAN SACK NOTES

BY TEAM

	<u>Sacks</u>	<u>Yards</u>
Buffalo	1.0	13.0
N.Y. Giants	1.0	6.0
Cincinnati	1.0	2.0
Las Vegas	0.5	2.5

BY PLAYER

DIPLA	NIEK	
	<u>Sacks</u>	<u>Yards</u>
Matt Ryan	23.0	118.0
Jameis Winston	10.0	70.5
Cam Newton	8.0	74.0
Gardner Minshew	5.0	28.0
Jared Goff	4.0	37.0
Matthew Stafford	4.0	23.0
Tom Brady	4.0	24.0
Sam Darnold	3.5	21.5
Josh Freeman	3.0	23.0
Carson Palmer	3.0	23.0
Michael Vick	3.0	21.0
Geno Smith	3.0	28.0
Kirk Cousins	2.5	24.5
Mitchell Trubisky	2.5	20.5
Colin Kaepernick	2.5	13.5
Ryan Tannehill	2.5	12.5
Dak Prescott	2.0	10.0
Tyrod Taylor	2.0	11.0
Kyler Murray	2.0	16.0
Andrew Luck	2.0	12.0
Josh McCown	1.5	9.0
Baker Mayfield	1.0	10.0
Brian Hoyer	1.0	10.0
Jacoby Brissett	1.0	0.0
Ben Roethlisberger	1.0	0.0

	<u>Sacks</u>	<u>Yards</u>
Jay Cutler	1.0	10.0
Thad Lewis	1.0	13.0
Kendall Hinton	1.0	1.0
Teddy Bridgewater	1.0	7.0
Eli Manning	1.0	6.0
Trevor Siemian	1.0	4.0
Sam Bradford	1.0	5.0
Andy Dalton	1.0	2.0
Alex Smith	1.0	6.0
Jalen Hurts	1.0	2.0
Philip Rivers	1.0	7.0
Tua Tagovailoa	1.0	9.0
Deshaun Watson	1.0	5.0
Will Grier	1.0	7.0
Nick Foles	1.0	8.0
Justin Herbert	0.5	4.0
Derek Carr	0.5	2.5
Kenny Pickett	0.5	3.5
Mac Jones	0.5	4.0

MR. 200

Dec. 24, 2022 at Cleveland, Jordan played in his 200th career game (regular season/postseason combined) in a Black and Gold uniform, moving him into third place on the club's games played list. The following week at Philadelphia, Jan. 1, 2023, Jordan also started his 200th career game, joining Drew Brees as only the second player to start 200 games in Black and Gold uniform. On Sept. 24 at Green Bay, Jordan played in his 206th game, passing P Thomas Morstead for sole possession of second in club record books.

MOST GAMES PLAYED IN SAINTS HISTORY (REGULAR SEASON AND POSTSEASON COMBINED)

Rk. Player		No.
1.	Drew Brees	245
2. (Cameron Jordan	209
3. T	homas Morstead	205
4. I	Morten Andersen	200

Jaguars vs. Saints: Week 7

VERSATILE DEFENDER

Jordan's the only NFL defender to record at least 300 tackles, 60 sacks, 75 stops for loss and 90 quarterback hits since 2017. Since 2017, Jordan has posted 357 stops, 70 sacks, 87 tackles for loss and 128 QB hits.

FOUR IN A ROW

Jordan's had three consecutive contests of at least one sack in 2013, 2014, 2016, 2017-19 and 2021-22. With at least one sack in the final four contests of 2021, Jordan did so twice in a season for the first time. In the 2021 finale at Atlanta, when Jordan dropped Falcons signal-caller Matt Ryan for the 23rd time, he finished the campaign with least one takedown in four consecutive games for the second time in his career, which matched a stretch from October 6-October 27, 2019. In the Oct. 9 win vs. Seattle, with two sacks of Seahawks QB Geno Smith, Jordan recorded takedowns in three consecutive games for the ninth season with his three-game streak in the 2022 campaign.

TACKLES FOR LOSS

Jordan's 87 tackles for loss since 2017 rank second in the NFC and third in the National Football League over that period.

MOST TACKLES FOR LOSS IN THE NFL SINCE 2017

Rk. Player, Team	No.
1. Aaron Donald, LAR	111
2. T.J. Watt, Pit.	95
3. Cameron Jordan, NO	87
4. Matt Judon, BalNE	83
5. Myles Garrett, Cle.	82
6. Danielle Hunter, Min.	77
7t. Cameron Heyward, Pit.	73
7t. Maxx Crosby, LV	73
9. Demario Davis, NYJ-NO	72
10. Von Miller, DenLAR-Buf.	70

IRON MAN

Until missing the Dec. 12, 2021 contest at the New York Jets on the Reserve/COVID-19 list, Jordan had enjoyed the longest active games played streak among position players

and the longest games started streak. Missing one contest in 2022 due an eye injury, Jordan has played in at least 16 games in each of his 12 previous seasons, missing only two contests.

CONSECUTIVE REGULAR SEASON GAMES PLAYED BY ACTIVE DEFENSIVE LINEMEN THROUGH DEC. 9, 2021

Rk. DL		Team	No.
1.	Cameron Jordan	NO	172
2t.	DaQuan Jones	Car.	60
2t.	B.J. Hill	Cin.	60

CONSECUTIVE REGULAR SEASON GAMES PLAYED BY ACTIVE POSITION PLAYERS THROUGH DEC. 9, 2021

Rk	. Defensive Player	Team	No.
1.	Cameron Jordan	NO	172
2.	Demario Davis	NYJ-NO	156
3.	Duron Harmon	NE-DetAtl.	139

CONSECUTIVE REGULAR SEASON GAMES STARTED AMONG ACTIVE DEFENSIVE ENDS THROUGH 12/9/21

Rk	. Defensive End	Team	No.
1.	Cameron Jordan	NO	157
2.	Maxx Crosby	LV.	36

In the 2020 regular season finale, Jordan's consecutive games started streak became the longest in Saints records.

MOST CONSECUTIVE REGULAR SEASON GAMES STARTED BY NEW ORLEANS SAINTS PLAYERS

Rk	. Saint	Dates	No.
1.	Cameron Jordan	(1/2/12-12/2/21)	157
2.	Wayne Martin	(9/19/91-1/2/99)	144
3.	Jahri Evans	(9/10/06-9/15/13)	114

MOST CONSECUTIVE REGULAR SEASON GAMES PLAYED BY NEW ORLEANS SAINTS PLAYERS

Rk	k. Saint	Dates	No.
1.	Cameron Jordan	(9/8/11-12/2/21)	172
2.	Jim Dombrowski	(10/25/87-11/3/96)	148

IRON MAN

On Oct. 8 at New England, Jordan took over second place overall in club record books for games played and is scheduled to play in his 200th career contest on October 29 at Indianapolis

SAINTS ALL-TIME GAMES PLAYED (REG. SEASON)

Rk	. Saint	Years	No.
1.	Drew Brees	2006-20	228
2.	Cameron Jordan	2011-	198
3.	Morten Andersen	1982-94	196
4.	Rickey Jackson	1982-93	195

PRO BOWL LEADER

With eight Pro Bowl appearances as a Saint, no defensive player has more selections than Jordan in franchise record books and Jordan is ranked second in team records

SAINTS ALL-TIME PRO BOWL SELECTIONS

Rk. Saint	Pro Bowl Selections
1. Drew Brees	12
2. Cameron Jordan	8
3 . William Roaf	7
4t. Morten Andersen	6
4t. Jahri Evans	6
4t. Rickey Jackson	6

YEAR BY YEAR

In addition to being the franchise's all-time sack leader, Jordan has led the Saints in takedowns a franchise-best nine times (2012-13, 2015-19, 2021-22).

MOST SEASONS LEADING SAINTS IN SACKS

Player	Seasons	Sacks
Cameron Jordan	9	115.5
Rickey Jackson	5	115
Pat Swilling	5	76.5

LINEBACKERS

DEMARIO DAVIS

• This dependable and sure-tackling defender joined the New Orleans Saints in 2018 after spending his first six National Football League seasons with the New York Jets and Cleveland Browns. For his career, the Brandon, Miss. native has appeared in 183 career regular season games with 169 starts for the Jets (2012-15, 2017), Cleveland (2016) and the Saints (2018-), recording 1,252 stops (809 solo), 38 sacks, three interceptions, 53 passes defensed, three forced fumbles, seven fumble recoveries and 24 special teams tackles. With a club-best seven stops on Jan. 1, 2023 at Philadelphia, Davis joined Bobby Wagner and Lavonte David as only the third active NFL player with 1,200 stops.

•In 2018, Davis opened all 16 contests and led the team with 110 stops (74 solo), five sacks to lead the linebackers, four passes defensed, two forced fumbles and one fumble recovery. Davis' abilities to diagnose and tackle played a key role in New Orleans ranking second in the NFL in opponent rushing yards per game and opponent rushing yards per play. Participating in the postseason for the first time, Davis led the defense with 22 stops (15 solo), an interception in the NFC Championship and a pass defense. In 2019, he posted 111 stops, ranked first on the club, four sacks, one interception and 11 passes defensed to help spur the league's fourth-ranked run defense.

•In 2020, Davis filled up the stat sheet with a team-leading 119 tackles (74 solo), four sacks and six passes defensed, becoming the first Saint to lead the team in tackles in three consecutive seasons since Jonathan Vilma (2008-10).

2020 NEW ORLEANS SAINTS TACKLE LEADERS

Rk	. Saint	No.
1.	Demario Davis	119
2.	Malcolm Jenkins	91
3.	C.J. Gardner-Johnson	65

•In 2021 Davis led the team in tackles for the fourth consecutive season with 105 stops (70 solo), three sacks and seven passes defensed, With 105 stops in 2021, Davis became the first Saint to reach the century mark in four consecutive seasons since S Roman Harper (2008-12) and joined Joe Federspeil as only the second Saint to exceed 100 stops in four consecutive seasons.

2021 NEW ORLEANS SAINTS TACKLE LEADERS

Rk.	Saint	No.
1.	Demario Davis	105
2.	Malcolm Jenkins	79
3.	Marcus Williams	74

• In 2022, Davis led the team in stops for the fifth straight season as he posted 109 tackles (53 solo), a career-high 6.5 sacks, one interception, six passes defensed and one fumble recovery as he was selected to the Pro Bowl Games for the first time in his career. He joined Federspiel and Harper as the third Saint to have 100 stops in five straight seasons, has done so in his last six campaigns and his ninth season overall of his 11-year NFL career.

2022 NEW ORLEANS SAINTS TACKLE LEADERS

Rk.	Saint	No.
1.	Demario Davis	109
2.	Tyrann Mathieu	91
3.	Pete Werner	79
4.	Kaden Elliss	74
5.	Cameron Jordan	66

CONSECUTIVE SEASONS W/ 100 TACKLES BY A SAINT

(SAINTS DID NOT TRACK TACKLES BEFORE 1975)

Player	Consec. Seasons	Tackles
Joe Federspiel	6 (1975-80)	818
Demario Davis	5 (2018-22)	554
Roman Harper	5 (2008-12)	573

Davis is one of the National Football League's three leading active tacklers.

ACTIVE NFL TACKLE LEADERS

Player	Seasons	Tackles
Bobby Wagner	12 (2012-)	1,576
Lavonte David	12 (2012-)	1,564
Demario Davis	12 (2012-)	1,252

IRON MAN

Davis who had never missed a game in his career until December 27, 2021 vs. Miami due to COVID-19 protocols, ranks as one of the league's most durable defenders, while playing one of the game's most physically demanding positions. His 158 consecutive games played streak was the longest in the NFL by a position player and his 79 straight games started were the most at his position. In 2022, Davis was one of three Black and Gold starting defenders to open every contest, joining safety Tyrann Mathieu and defensive tackle David Onyemata. More impressive, he was the only linebacker in the NFL to play in every defensive snap for his teams.

PETE WERNER

- New Orleans selected this three-year starter from Ohio State in the second round of the 2021 NFL Draft. The Indianapolis native finished his college career playing in 47 career games with 35 starts, recording 185 tackles (111 solo), 16 stops for loss, four sacks, 11 passes defensed, four forced fumbles and two fumble recoveries. Werner helped power the Buckeyes to the College Football Playoff championship game as a senior in 2020, when he was voted by Big Ten coaches as a first-team All-Conference selection and a Butkus Award semifinalist, posting 54 tackles, 2.5 stops for loss, one sack and two forced fumbles. Werner made his second career start Oct. 3 vs. the Giants and recorded a ten tackles. With 13 stops in Week Five at Washington, he became the first Saints rookie defender to reach double-digit totals in back-to-back games. He ranked fifth on the team with 59 tackles.
- Werner enjoyed a standout 2022 season, appearing in 12 games with 11 starts at weakside linebacker and ranked third on the team and second at the linebacker position, despite missing five games, with 79 tackles (55 solo), three stop for loss, three passes defensed, two forced fumbles and one special teams tackle.
- Werner got off to an impressive start for the 2023 season, finishing second on the team with eight stops in the Sept. 10 season-opening win over Tennessee, one stop for loss and a split sack, his first career takedown. He recorded his first career interception this past Sunday in a 34-0 shutout at New England. Leading or tying for the team lead in stops in the last three contests, Werner has a club-best 43 stops, a split sack, one interception, one pass defense and one quarterback hit for the season from the weakside position.

Jaguars vs. Saints: Week 7

SECONDARY

S TYRANN MATHIEU

 This versatile, hard-hitting, playmaking safety and New Orleans native returned home, signing after the draft and brings extensive experience to the secondary. Mathieu was selected by the Arizona Cardinals in the third round (69th overall) in the 2013 NFL Draft out of LSU and has played for the Cardinals (2013-17), Houston Texans (2018), Kansas City Chiefs (2019-21) and now the Saints. In 11 NFL seasons, he has played in 152 regular season games with 143 starts and has posted career totals of 719 tackles (597 solo), 42 stops for loss, ten sacks for a loss of 78 yards, 30 interceptions for 406 returns yards, four brought back for touchdowns, 93 passes defensed, four forced fumbles, seven fumble recoveries and five special teams stops. Mathieu has been selected to three Pro Bowls, three Associated Press All-Pro teams and the Pro Football Hall of Fame's 2010's All-Decade Team.

NOSE FOR THE BALL

Mathieu came to New Orleans after starting all 16 games he played in for Kansas City in 2021 and recording 76 tackles, one sack, a career-high three fumble recoveries, one sack and two interceptions to earn his second consecutive Pro Bowl selection. With a team-leading three picks and one fumble recovery, adding up to a team-best four takeaways to go with a career-high 91 tackles (club-best 64 solo) to rank third on the team and first in the secondary.

Mathieu's 30 picks since coming into the league in 2013 are ranked fourth in the NFL after Sunday's 27-yard return for a touchdown, his first as a Saint. 2022 marked the fourth consecutive season that he led the team he played for in picks.

NFL INTERCEPTION LEADERS (2013-PRESENT)

Rk. Player	Interceptions
1t. Marcus Peters	32
1t. Tashaun Gipson Sr.	32
3. Harrison Smith	31
4. Tyrann Mathieu	30
5t. Stephon Gilmore	29
5t. Xavien Howard	29
7. Justin Simmons	28
8t. Darius Slay	27
8t. Kevin Byard	27

CB MARSHON LATTIMORE

.•Selected by the Saints in the first round (11th overall) of the 2017 NFL Draft, Lattimore started all 13 games he appeared in. He totaled 53 tackles (44 solo), a forced fumble, one fumble recovery, five interceptions for 85 yards and 18 passes defensed, as he became the youngest Saint (21 years old) ever selected to the Pro Bowl and was selected as the *AP* NFL Defensive Rookie of the Year.

• In 2018, Lattimore opened all 16 contests and posted a career-high 59 tackles (49 solo), two interceptions, 12 passes defensed, a club-best four forced fumbles (tied for fourth in the NFL) and three fumble recoveries returned for

91 yards, leading the team in takeaways and tied for the NFL lead in defensive fumble recoveries, the highest total among defensive backs.

- A standout 2019 campaign by Lattimore resulted in him being voted to the Pro Bowl, the only Saints cornerback to ever be selected multiple times. Lattimore started all 14 games he played in and posted 57 stops, one interception and ranked first on the team with 14 passes defensed.
- .• In 2020, he posted a career-high 62 tackles (52 solo), two interceptions and 11 passes defensed as he was voted to the Pro Bowl for the third time.
- .• After signing a contract extension in 2021, Lattimore continued to fulfill high expectations as he posted 68 stops, three picks, a career-high 19 passes defensed, ranked third in the NFL and one fumble recovery, being selected to his fourth Pro Bowl.
- .• After missing ten games (abdomen) in 2022, Lattimore returned to action Jan. 1, 2023 at Philadelphia and made an instant impact, tying for the team lead with six solo tackles, a team-high two passes defensed and returning an interception 12 yards for a touchdown for New Orleans' first defensive score of the season. He started all seven games he appeared in and posted 21 stops, the pick for a score and four passes defensed.
- .• To open 2023, Lattimore came up with a standout performance in the season-opening win over Tennessee. In addition to his 15th career pick, to move him into a tie for eighth place in club record books in interceptions, he also had four passes defensed, the third time in his career, he has deflected at least four throws in a contest.

GET A HAND UP

Lattimore's 84 passes defensed since entering the NFL in 2017 are the most by a Saint and ranked third in the league despite missing ten games in 2022.

PASSES DEFENSED IN THE NFL SINCE 2017

(Press Box Stats)

Rk. Defender	PD
1. James Bradberry, CarNYG-Phi.	93
2. Darius Slay, DetPhi.	89
3. Marshon Lattimore, NO	84
4. Xavien Howard, Mia.	81
5. Jalen Ramsey, Jax-LAR	78

2021 NFL PASS DEFENSED LEADERS

(Press Box Stats)

3.	Marshon Lattimore, NO	19
2.	Trevon Diggs, Dal.	21
1.	J.C. Jackson, NE	23
Rk	. Defender, Team	PD

CB PAULSON ADEBO

- New Orleans' third round selection (76th overall) in the 2021 NFL Draft out of Stanford, Adebo overcame not playing college football in 2020 to make significant contributions to the Saints secondary in his first season with the club. The Texas native finished his college career playing in 22 games with 21 starts for Stanford and recording 97 tackles, 34 passes defensed and eight interceptions, earning All-Pac 12 honors in both 2018 and 2019.
- Adebo showed his development by opening opposite Lattimore in the 2021 regular season opening win vs. Green Bay and returning a pick 33 yards in the third quarter to become the first Saints defender to have an interception in his NFL debut since LB James Allen vs. Tampa Bay on September 8, 2002. He then added a second pick in the Week Five win at Washington. With a pick in the regular season finale at Atlanta, Adebo finished his rookie campaign ranked fifth on the club with 63 tackles (54 solo), tied for first with three picks and added eight passes defensed and two special teams stops.

- Adebo fought off injuries and played in 13 games with 12 starts to lead the team's corners with 60 tackles (51 solo) and added seven passes defensed for the NFL's second-ranked club in opponent passing yards per game.
- •Sharpened by an extensive training camp competition, Adebo recorded his first interception since his rookie year in the season-opening win over Tennessee and a fumble recovery in a Monday night win at Carolina. After missing two games (hamstring), Adebo came back to action in the Oct. 8 34-0 shutout of New England and had two passes defensed

CB ALONTAE TAYLOR

- .•Selected by the Saints in the second round (49th overall) of the 2022 NFL Draft out of Tennessee, Taylor shook off early injuries to play in 13 games with nine starts and posted 45 tackles (38 solo) and a club-best 11 passes defensed.
- Moving to the nickel position in 2023, has 27 tackles and and seven passes defensed playing in the nickel, tied for second in the NFL.

Taylor's pass defense total was ranked fourth among NFL rookies.

2022 NFL ROOKIE PASS DEFENSED LEADERS

(Press Box Stats)

Rk	k. Rookie, Team	PD
1.	Sauce Gardner, NYJ	20
2.	Tariq Woolen, Sea.	16
3.	Martin Emerson Jr., Cle.	15
4.	Alontae Taylor, NO	11

He was the first rookie since Lattimore to lead the Saints in pass breakups (11), and only the fourth rookie in team history to do so (Saints did not track passes defensed before 1980).

NEW ORLEANS SAINTS ROOKIES TO LEAD DEFENSE IN PASSES DEFENSED

Player, Season	PD
Marshon Lattimore, 2017	18
Robert Massey, 1989	18
Dave Waymer, 1980	18
Alontae Taylor, 2022	11

TRIPLE TROUBLE

seven tackles and one sack.

In 2023, Taylor, Lattimore and teammate Isaac Yiadom are among league leaders in passes defensed.

2023 NFL PASS DEFENSED LEADERS

(Press Box Stats)

Rk. Rookie, Team	PD
1. Darious Williams, Jax.	9
2t. Alontae Taylor, NO	7
2t. Isaac Yiadom, NO	7
2t. Levi Wallace, Pit.	7
2t. Byron Murphy Jr.	7
2t. Devon Witherspoon	7
2t. Reed Blankenship, Phi.	7
8t. Marshon Lattimore, NO	6
8t. Marshon Lattimore, NO 8t. Rasul Douglas, GB	6 6
8t. Rasul Douglas, GB	6
8t. Rasul Douglas, GB 8t. A.J. Epenesa, Buf.	6 6
8t. Rasul Douglas, GB 8t. A.J. Epenesa, Buf. 8t. Patrick Peterson, Pit.	6 6 6
8t. Rasul Douglas, GB 8t. A.J. Epenesa, Buf. 8t. Patrick Peterson, Pit. 8t. Patrick Surtain II, Den.	6 6 6

S MARCUS MAYE

.•Originally a second round draft pick of the New York Jets in 2017 out of the University of Florida, Maye is a seven-year NFL veteran who has recorded career totals of 385 tackles (270 solo), 4.5 sacks, seven interceptions, 27 passes defensed, five forced fumbles and one fumble recovery in 73 career games, all starts. Despite missing five contests in 2022, Maye recorded 60 tackles and one forced fumble. Maye is coming off a pair of performances in back-to-back contests, where he has led the team with a total of 18 tackles, adding two passes defensed in the December 18 win over Atlanta. 18 months removed from Achilles surgery, Maye will team with Mathieu for a formidable safety tandem.

.•At the start of the third quarter of September 10 seasonopening win over Tennessee, May recorded his first interception of a Saint, when he picked off Titans QB Ryan Tannehill to extinguish a potential scoring drive. In the Sept. 18 win over Carolina, he tied for the team lead with

CB Paulson Adebo (3)

HOW THE SAINTS WERE BUILT

• 2011 T Landon Young (6) DRAFT **FREE AGENTS** DE Cameron Jordan (1a) DE Tanoh Kpassagnon (UFA-KC) • 2015 • 2022 DRAFT DRAFT Andrus Peat (1a) WR Chris Olave (1a) T Trevor Penning (1b) • 2016 CB Alontae Taylor (2) DRAFT LB D'Marco Jackson (5) **FREE AGENTS** WR Michael Thomas (2a) WR Keith Kirkwood (FA) • 2017 S Tyrann Mathieu (FA) DRAFT S Marcus Maye (UFA-NYJ) WR Rashid Shaheed (Rookie FA) CB Marshawn Lattimore (1a) LB Nephi Sewell (Rookie FA) T Ryan Ramczyk (1b) RB Alvin Kamara (3a) LB Ty Summers (FA) **FREE AGENTS** CB Isaac Yiadom (FA) LS Zach Wood (FA) **WAIVERS** • 2023 DRAFT QB Taysom Hill (GB) DT Bryan Bresee (1) 2018 DE Isaiah Foskey (2) **FREE AGENTS** RB Kendre Miller (3) LB Demario Davis (UFA-NYJ) OL Nick Saldiveri (4a) DB J.T. Gray (Rookie FA) DB Jordan Howden (5) WR **A.T. Perry** (6) • 2019 DRAFT **FREE AGENTS** C/G Erik McCoy (2) S Ugo Amadi (FA) **FREE AGENTS** WR Lynn Bowden (FA) DE Carl Granderson (Rookie FA) QB Derek Carr (FA) G/C Max Garcia (FA) • 2020 TE Jimmy Graham (FA) K Blake Grupe (Rookie FA) C/G Cesar Ruiz (1) LB Zack Baun (3a) P Lou Hedley (Rookie FA) FREE AGENTS DB Lonnie Johnson Jr. (UFA-Ten.) OL James Hurst (FA) QB Jake Luton (FA) TE Juwan Johnson (Rookie FA) RB Jordan Mims (FA) DL Malcolm Roach (Rookie FA) TE Foster Moreau (FA) QB Jameis Winston (UFA-TB DE Kyle Phillips (FA) DT Khalen Saunders (UFA-KC) DT Nathan Shepherd (UFA-NYJ) 2021 DRAFT LB Pete Werner (2)

73 MAX GARCIA G/C

HEIGHT: 6-4 WEIGHT: 309

COLLEGE: FLORIDA

JOINED SAINTS: FA-23

NFL EXPERIENCE: 9

BORN: 10/9/91

NFL CAREER – Garcia has played in 105 regular-season games with 59 starts and in 4 postseason games with one start and was a member of the Broncos team that won Super Bowl 50 in his rookie season after he was selected by Denver in the fourth round of the NFL Draft out of Florida. This versatile lineman has started 46 games at right guard, nine at left guard and four at center in the regular season with his lone playoff start coming at right guard, allowing him to compete at all three interior positions after signing with New Orleans at the start of training camp. In 2022, he appeared in 12 games with seven starts at right guard for Arizona.

CAREER TRANSACTIONS – Signed by the New Orleans Saints to a one-year contract, 7/25/23; Signed off the Giants' practice squad by the Arizona Cardinals, 9/10/22; Signed to the Giants practice squad, 9/2/22; Released by the Giants, 8/31/22; Signed by the Giants to a one-year contract (UFA-Arz.), 3/28/22; Re-signed by Arizona to a one-year contract, 3/25/21; Re-signed by Arizona to a one-year contract, 3/24/20; Activated by Arizona off PUPL, 11/6/19; Placed by Arizona on PUPL, 8/31/19; Signed by the Cardinals to a one-year contract (UFA-Den.), 3/14/19; Placed by Denver on Injured Reserve, 11/20/18; Signed by the Broncos to a four-year contract, 5/13/15; Selected by the Broncos in the fourth round (133rd overall) of the 2015 NFL Draft.

2022 - Spent the season with the Cardinals after being signed off the Giants' practice squad in week one. Appeared in 12 games with five starts at right guard and two at left guard, allowing only one sack...Received first start of season in Thursday Night victory vs. New Orleans, Oct. 22, when Cardinals rushed for 127 yards and two touchdowns. **2021** – Appeared in 15 games for Arizona with 11 starts, including seven at right guard and four at center. Opened NFC Wild Card Playoff loss at Los Angeles Rams at right guard, 1/17/22. **2020** – Appeared in 14 games for the Cardinals, seeing the majority of his snaps on special teams. 2019 - Appeared in seven games for Arizona after starting the season on PUP from a knee injury the prior season, seeing the majority of his snaps on special teams. 2018 -Saw action in nine games for the Denver Broncos, starting his last four appearances, allowing only one sack... Suffered a season-ending knee injury vs. Houston, Nov. 4.

2017 – Played and started all 16 games for Broncos at right guard. 2016 – Played and started all 16 games at left guard for Denver. 2015 – Played in 16 games for Denver in his rookie campaign, making five starts, including the last three regular season contests at left guard. Played in all three postseason contests.

COLLEGE – Began his collegiate career at Maryland before transferring to University of Florida...Played in 39 games with 37 starts at the two schools...Started at left-tackle, guard and center...In 2014, voted second-team All-SEC after starting all 13 games at center following offseason transition from tackle to left guard...Twice named SEC Lineman of the week...In his first season with Florida in 2013, started all 12 games and saw action at both left tackle and guard...Redshirted in 2012...Started 12 games at left tackle for Maryland in 2011...Majored in Family, Youth and Community Sciences.

PERSONAL – Attended Norcross (Ga.) HS, where he was named honorable mention Class 5A All-Georgia as a senior...Also competed in the shot put and discus events and traveled to Australia in the summer of 2009 to compete in a World Track meet.

80 JIMMY GRAHAM TE

HEIGHT: 6-7 WEIGHT: 265

COLLEGE: MIAMI (Fla.)
JOINED SAINTS: FA-23

NFL EXPERIENCE: 13

BORN: 11/24/86

NFL CAREER - New Orleans' third round draft choice in 2010 after playing four years of basketball and just one year of football at the University of Miami (Fla.). Graham broke out in his second year with the Saints totaling 99 catches for 1,310 yards with 11 touchdowns and went on to lead the team in receiving for four consecutive seasons. Graham's production has been among the top 10 in NFL history at the tight end position in all three major categories: receptions, yards, and receiving touchdowns. Graham posts career totals of 713 receptions, 8,506 yards, and 85 touchdowns. His 85 receiving touchdowns rank 4th all time among NFL tight ends, while his 51 touchdowns as a Saint rank 2nd in franchise history. He and Kansas City's Travis Kelce are the only two tight ends in NFL history to have multiple seasons of 1200- plus receiving yards and 10- plus receiving touchdowns. Graham returns to New Orleans, the location of his most personal and team success

CONTINUED ON NEXT PAGE

CONTINUED FROM PREVIOUS PAGE-JIMMY GRAHAM

HONORS – 2020: Team nominee for Walter Payton NFL Man of the Year; 2017: Pro Bowl; 2016: Pro Bowl; 2014: Pro Bowl; 2013: Pro Bowl; First-team *AP* All-Pro; All-Pro (CBSSports.com, ESPN.com, *Sports Illustrated* and *The Sporting News*); PFWA All-NFL and All-NFC; NFC Offensive Player of the Week (Week 3); NFC Offensive Player of the Month (September). 2012: NFC Offensive Player of the Week (Week 10); 2011: Pro Bowl starter; Second-team *Associated Press* All-Pro; *Pro Football Weekly*/PFWA All-NFC; Ed Block Courage Award (Saints recipient).

CAREER TRANSACTIONS – Signed to a one-year contract by the Saints , 7/25/23; Signed to a two-year contract with the Bears. 3/18/20; Released by the Packers, 3/12/2020; Signed to a three-year contract with the Packers (UFA-Sea.), 3/16/18; Placed by Seahawks on Injured Reserve, 11/30/15;Traded to the Seahawks in exchange for C Max Unger and a first round draft pick, 3/10 2015; Resigned to a four- year contract by the Saints, 7/15/14; Designated franchise player by New Orleans, 3/3/14; Agreed to terms on a four-year contract with New Orleans, 7/28/10; Selected by the Saints in the third round (95th overall) of the 2010 NFL Draft.

2021 - Appeared in 15 games with six starts totaling 14 receptions for 167 yards (11.9 avg.) and three touchdowns in second season in Chicago...Caught a season-long 28yard pass at Pittsburgh, Nov. 8... Recorded a season-high 34 yards on two receptions and a touchdown against Detroit, Nov. 25...Posted two receptions for 30 yards and a touchdown in a win at Seattle, Dec. 26. 2020 - Appeared in all 16 games with 15 starts in his first season with Chicago; led the Bears with eight receiving touchdowns and was third on the team with 50 receptions for 456 yards...Walter Payton Man of the Year team nominee...Hauled in a season-high six catches for 60 yards and two touchdowns at Atlanta, Sept. 27...Posted six catches for 55 yards and a touchdown at Tennessee, Nov. 8...Recorded a seasonhigh 69 yards on four receptions, including a season-long 30 yard reception to go along with two touchdowns at Jacksonville, Dec. 27. The two TD receptions marked his 17th career multi-touchdown game. Reeled in two passes for 25 yards, including a 19-yard touchdown reception in the NFC Wild Card playoff at New Orleans, 1/10/21. 2019 - Appeared in all 16 games with ten starts in final season with Green Bay, racking up 38 receptions for 447 yards and three TDs...Posted a season-high six catches for 61 yards and a TD vs Philadelphia, Sept. 26...Recorded four catches for 65 yards and a TD against Detroit, Oct. 14...Played in both playoff games: Caught three passes for 49 yards in a divisional round victory against Seattle, 1/12/20...Had four receptions for 59 yards, including a long of 42 yards, in

NFC Championship at San Francisco, 1/19/20. 2018 - Appeared in all 16 games with 12 starts in his first season with Packers. Second on team with 55 receptions for 636 yards and two touchdowns...Recorded ninth-most receiving yards and catches among NFL tight ends. Led team in receiving with 95 yards on six catches against Minnesota, Sept. 16...Posted season-high 104 yards on five receptions vs. San Francisco, Oct. 15, his first 100 yard receiving game since 2016; Season-high 54 yard grab at the end of the first quarter... Hauled in season high eight receptions for 50 yards against Arizona, Dec. 2. 2017 - Played in all 16 games with 10 starts posting 57 receptions for 527 yards and 10 touchdowns in final season in Seattle...Led all NFL tight ends in TD receptions and earned fifth Pro Bowl selection...All 10 of his receiving touchdowns came inside the red zone, most in league... Recorded a seasonhigh 72 yards on seven catches at Tennessee, Sept. 24... Hauled in two touchdowns on six receptions at Arizona, Nov. 9...Tied season-high with seven catches for 58 yards and one touchdown against Atlanta, Nov. 20. 2016 - Appeared in all 16 games with 15 starts, setting Seattle tight end records with 65 receptions for 923 yards...ranked No. 1 among NFL tight ends in yards per catch with a careerhigh 14.2 average and No. 3 in receiving yards...Tied for second among NFL tight ends with three games of 100plus receiving yards...Was selected to his fourth career Pro Bowl...Started both playoff games totaling six receptions for 59 yards and a touchdown...Recorded six catches for 100 yards and a TD against San Francisco, Sept. 25... Eclipsed the 100-yard mark for the second straight game reeling in game highs with six catches and 113 yards at New York Jets, Oct. 2...Led the Seahawks with six receptions for 89 yards against Atlanta, Oct. 16...Posted a season-high eight catches for 103 yards and two touchdowns vs. Buffalo, Nov. 7, becoming the first TE in team history with eight-plus catches, 100-plus yards, and two TD catches in a game...Hauled in six passes for 63 yards and touchdown against Carolina, Dec. 4. 2015 - Started all 11 games he appeared in; his first season with the Seahawks was cut short (knee)...Caught 48 passes for 605 yards and two TDs...Recorded six receptions for 51 yards and one TD in Seahawks debut at St. Louis, Sept. 13...Led team with seven receptions for 83 yards and a touchdown against Chicago, Sept. 27...Posted season-high eight catches and tied franchise single-game record for a TE with 140 yards receiving vs. Carolina, Oct. 18... Team highs with seven receptions for 75 yards at Dallas, Nov. 1...Tied for second on team with four catches for 75 yards including a 36-yard reception against Pittsburgh, Nov. 29.

CONTINUED ON NEXT PAGE

CONTINUED FROM PREVIOUS PAGE-JIMMY GRAHAM

2014 – Appeared in 16 games with 13 starts. Led team in receiving for fourth consecutive season and finished second in NFL in receiving among TEs with 85 catches for 889 yards and 10 TDs. Led team with eight receptions for 82 yards at Atlanta, Sept. 7...Tied career-high with 10 receptions for 118 yards and two TDs at Cleveland, Sept.14, his 10th multiple touchdown game and 13th career game with 100+ yards...Team-high eight receptions for game-high 86 yards and a TD at Dallas, Sept. 28...Second on team with five receptions for 59 yards and a 22-yard TD vs. Green Bay, Oct. 26...Had game-high seven receptions for 83 yards with a TD at Carolina, Oct. 30...Led team and tied career-high with 10 receptions for 76 yards and two TDs vs. San Francisco, Nov. 9...Hauled in six receptions for 47 yards and two TDs vs. Baltimore, Nov. 24...Tied for team lead with five receptions for game-high 87 yards at Chicago, Dec. 15...Tied for team lead with six receptions for 53 yards and a TD vs. Atlanta, Dec. 21. 51st career TD, gaining sole possession of second place on team's all-time list. First Saint to have three seasons with double-digit TD grabs...Started and led team with game-high six receptions for 54 yards at Tampa Bay, Dec. 28. 2013 - Enjoyed one of the most prolific campaigns for a TE, leading team in receiving for third consecutive season with 86 receptions for 1,215 yards (14.1 avg.) with team-record 16 TDs, second-highest receiving TD total for a tight end all-time, which led the NFL in scoring grabs, second in scoring among non -kickers...Led TDs in virtually every receiving category, while overall, ranked 13th in NFL in receptions, 15th in receiving yardage and tied for 11th in third down receptions (25). Tied club record for 100-yard receiving games (6), tied for most in NFL records for a TE...Started and caught four receptions for 45 yards and a TD vs. Atlanta, Sept. 8... Started and finished with ten receptions for career-high 179 yards with a TD at Tampa Bay, Sept. 15...Started and caught nine passes for game-high 134 yards and two TDs vs. Arizona, Sept. 22, earning NFC Offensive Player of the Week...Capped month hauling in four passes for 100 yards and two TDs as he became the first Saints TE to be named NFC Offensive Player of the Month, as his 413 receiving yards over the final three games of month is tied with Shannon Sharpe (1996) and Dave Kocourek (1961) for highest total by a TE in a three-game span...At Chicago, Oct. 6, hauled in ten receptions for 135 yards (13.5 avg.), as he tied NFL-record streak of four consecutive games with over 100-yards receiving by a TE. 548 receiving yards during streak were the most by a TE over any four-game span in a single season...Caught three passes for 37 yards and two TDs vs. Buffalo, Oct. 27...Started and posted nine receptions for 116 yards with two TDs to lead team in catches, vardage and TDs at N.Y. Jets, Nov. 3... Caught five passes

for 59 yards vs. Dallas, Nov. 10...Started and caught teamleading six passes for 41 yards vs. San Francisco, Nov. 17...Started and led team in receiving, catching five passes for 100 yards, including a 44-yard TD at Atlanta, Nov. 21. With sixth 100-yard receiving game of season, tied franchise record and NFL single-season mark for a tight end (Tony Gonzalez - 2000, 04)...Led team in receiving with 42 yards, while hauling in a TD to set then-team-mark with 12 scores at Seattle, Dec. 2...Had six receptions for 58 yards with two TDs, surpassing the 1,000 yards receiving mark for second time in three seasons vs. Carolina, Dec. 8... Started and tied for team receiving lead with five grabs for 73 yards, including a five-yard TD at Carolina, Dec. 22... Started and caught five passes for 71 yards and a TD vs. Tampa Bay, Dec. 29...In two postseason contests with one start, recorded four receptions for 52 yards (13.0 avg.). 2012 - Played in 15 games with nine starts and led team in receiving with 85 receptions for 982 yards with nine TDs. Third on team in receiving yardage and second in TD receptions. Tied for 13th in the NFL in receiving, third at his position. Among tight ends, yardage total ranked second and touchdown total tied for second. With at least one touchdown in the first three games, carrying over from the last three contests of 2011, Graham's six-game streak of touchdown receptions set a team record, while he tied for the longest streak in touchdowns. The six-game touchdown reception streak tied for second-longest among TEs since the 1970 AFL-NFL merger. 2012 - Vs. Washington, Sept. 9, started and tied for team-lead with six receptions for 85 yards (14.2 avg.) with a TD...Started at Carolina, Sept. 16 and caught seven passes for 71 yards with a TD...Started and hauled in four receptions for 16 yards with a TD vs. Kansas City, Sept. 23...Made seven receptions for 76 yards at Green Bay, Sept. 30...Inactive (ankle) at Tampa Bay, Oct. 21...At Denver, Oct. 28, made five receptions for 63 yards with a TD...Vs. Philadelphia, Nov. 5, led team with eight receptions for 72 yards and a TD...Most explosive game of career to date vs. Atlanta, Nov. 11, when he caught seven passes for 146 yards (20.9 avg.) and tied career-best with two TDs. Yardage total highest by Saints TE in a game. Named NFC Offensive Player of the Week for first time...Started and led team in receptions with six catches for 29 yards and a TD at Oakland, Nov. 18... Caught four passes for 59 yards (14.8 avg.) at Atlanta, Nov. 29...Finished with five receptions for 56 yards at N.Y. Giants, Dec. 9...Started and recorded five receptions for 69 yards (13.8 avg.) vs. Tampa Bay, Dec. 16...Hauled in seven passes for 88 yards at Dallas, Dec. 23, but his biggest play was when he recovered a fumble by Marques Colston in overtime that set up the game-winning field goal...In finale vs. Carolina, Dec. 30, led team in receiving with nine catches for 115 yards and a TD.

CONTINUED FROM PREVIOUS PAGE-JIMMY GRAHAM

2011 - Enjoyed the most prolific season by a TE in franchise history to date in all categories. Played in all 16 games with 11 starts, leading team in catches, yardage and scoring grabs with a then-club record 99 receptions for 1,310 yards (13.2 avg.) with 11 touchdowns as he was selected a Pro Bowl starter, second-team AP All-Pro and the team winner of the Ed Block Courage Award. Receiving touchdown total was tied for first in club record books at the time. Yardage total ranked fourth. Yardage total was ranked second all-time in NFL history for tight ends, while receptions total tied for third and scoring grab total was then tied for eighth. Also set team record for a tight end with seven or more receptions in seven games and at least six in 10 contests and set a club mark for all Saints by having at least 50 yards receiving in 14 games (now tied with Michael Thomas-2019). Contributed to an offense that produced an NFL-record 7,474 net yards and club record 416 first downs...In postseason, finished with 12 receptions for 158 yards (16.6 avg.) with a team-best three TDs...In NFL opener at Green Bay, Sept. 8, had four receptions for 56 yards, including a fourth quarter five-yard TD grab... Finished with six receptions for 79 yards (13.2 avg.) in home opener vs. Chicago, Sept. 18...Had first career 100yard game, when he finished with four grabs for a teambest 100 yards (25.0 avg.) with a TD vs. Houston, Sept. 25. Fourth quarter 27-yard scoring grab ignited a 23-point fourth quarter...Set career-highs in catches (has equaled four additional times), yardage (since broken) and receiving long at Jacksonville, Oct. 2, when he grabbed ten balls for 132 yards (13.2 avg.), including a 59-yard grab, with one TD...Became first Saints TE to have three straight 100yard games when he led New Orleans in receiving and yardage with eight grabs for 129 yards at Carolina, Oct. 9... Became the first Saint and only the second TE since the 1970 AFL-NFL merger to have four straight games of 100 yards receiving when he had seven grabs for a game-high 124 yards at Tampa Bay, Oct. 16. This capped a four-game period where Graham had 29 receptions for 485 yards with two TDs...Caught two TDs as part of six receptions for 54 yards vs. Indianapolis, Oct. 23, his second career multiple-TD game...Finished with seven receptions for 82 yards, including a second quarter 21-yard scoring grab at Atlanta, Nov. 13...Had second two-TD performance of the season and third of his career to date as he tied for the team lead with eight catches for 84 yards vs. N.Y. Giants, Nov. 28... Caught eight passes for 89 yards on Sunday night vs. Detroit, Dec. 4, to become the first Saints tight end to surpass 1,000 yards receiving...Shook off an early fumble to record seven receptions for 70 yards with a second quarter oneyard TD at Minnesota, Dec. 18...Had four receptions for 42 yards, including a second guarter nine-yard TD near the

end of the first half to give New Orleans a 21-10 halftime lead vs. Atlanta, Dec. 26. It was the tenth TD grab of the season for Graham, giving him the club record for a tight end...Vs. Carolina, 1/1/12, Graham had eight receptions for 97 yards and a TD. For a brief moment, Graham held the NFL record for receiving yards in a season by a TE (1,310) before New England's Rob Gronkowski caught a 23-yard pass in the final two minutes at Buffalo to up his season total to 1,327...In NFL postseason debut in the NFC Wild Card Playoff vs. Detroit, third quarter three-yard TD grab opened up a 24-14 lead. Tied for team lead in receiving with seven catches for 55 yards. Reception total was the highest by a Saints TE in a postseason contest...In the NFC Divisional playoff at San Francisco, Graham finished with five receptions for 103 yards with two TDs, the latter two being franchise playoff records for a TE. Graham's 66yard fourth quarter scoring reception, the longest for a Saints TE in a postseason contest, had given New Orleans a lead with under two minutes left...In the Pro Bowl, finished with five receptions for 74 yards, including a second quarter two-yard TD pass from Drew Brees. 2010 - Appeared in 15 games with five starts and had 31 receptions for 356 yards with five TDs...Added a three-yard rush and a special teams tackle...Reception and yardage total third all-time among Saints rookie tight ends and receiving TD total second...Caught four of his TDs in a three-week span from weeks 15-17...Recorded one special teams stop and made an athletic play to save a ball on a punt from going out of bounds that was recovered by LS Jason Kyle to set up a TD vs. Atlanta, Sept. 26...Converted a third down with a three-yard rush vs. Carolina, Oct. 3...Made first career start in two-TE set at Arizona, Oct. 10...Made first career catch, an 11-yard grab at Tampa Bay, Oct. 17...Caught four passes for 38 yards and recovered a fumble on a Saints punt return and advanced ball 20 yards vs. Cleveland, Oct. 24...Started and had three receptions for 49 yards, including his first career TD, a 19-yard grab, at Carolina, Nov. 7 field goal...Filled in for an injured Jeremy Shockey and had five receptions for 72 yards vs. Seattle, Nov. 21...Caught three passes for 72 yards, including a career-long 52-yard grab to set up a field goal before halftime at Cincinnati, Dec. 5...Had five receptions for 29 yards, including 18-yard and one-yard TD grabs in first multiple-score game at Baltimore, Dec. 19...Started in three-TE set and had game-winning six-yard TD with 3:24 left on Monday night at Atlanta, Dec. 27...Started and had two receptions for 15 yards, including a four-yard TD in regular season finale vs. Tampa Bay, 1/2/11, before departing with a season-ending ankle injury.

CONTINUED FROM PREVIOUS PAGE-JIMMY GRAHAM

COLLEGE – Appeared in 13 games with one start in a multiple-TD set in only season of college football and made 17 receptions for 213 yards (12.5 avg.) with five TDs... Appeared in 120 games with 39 starts for basketball team as a four-year letterwinner and averaged 4.2 points per game and 4.2 rebounds per game, while his 104 blocked shots ranked eighth in school history when he finished his career...Two-time Academic All-ACC...Earned business degree with a double major in marketing and management.

PERSONAL - Attended Charis Preparatory (Goldsboro, N.C.) Academy, where he played basketball, football, baseball and tennis...On the hardwood, earned All-American honorable mention from Street & Smith Magazine, in addition to garnering All-State and conference and team Most Valuable Player honors...As a senior, averaged 20.7 points, 13.8 rebounds and 4.6 blocks per game...During his junior season, grabbed 15.1 rebounds and scored an average of 18.2 points per game...Earned his pilot's license in 2012; has earned several ratings and flies aerobatics, seaplanes and helicopters...The only two NFL games Graham had ever attended prior to being drafted by the Saints was a 2008 New Orleans-Oakland contest at the Superdome and Super Bowl XLIV...A former foster child, has provided both financial and in-person support to Boys Town Louisiana...Supported Second Harvest Food Bank of Greater New Orleans and the Toys for Tots program.

33 JORDAN MIMS RB FRESNO STATE (5-10, 206)

NFL Experience: R

Signed by New Orleans to active roster, 10/14/23...Signed to New Orleans practice squad, 8/31/21...Waived by Buffalo, 8/29/23...Signed by Buffalo as an undrafted free agent...Played at Fresno State from 2017-22, where he had 3,285 yards rushing, fourth on school's all-time list, on 679 carries and 37 touchdowns while averaging 4.8 yards per carry...Also caught 91 passes for 971 yards and 8 TDs...Earned first-team All-Mountain west Honors in 2022 with 261 carries for 1,372 yards and 18 TDs, becoming the first Bulldog to top the 1,000-yard mark since 2014...Added 21 receptions for 126 yards and a TD...In his final collegiate game, earned the Jimmy Kimmel LA Bowl MVP honors with a career-high 209 rushing yards on 18 carries vs. Washington State (12/17/22)... Averaged 7.6 yards per carry in a 15-114 rushing performance at USC (9/17/22)...In 2021, registered 719 rushing yards on 127 carries and 6 TDs, while catching 25 passes for 324 yards and 4 scores in 13 games...Logged 186 yards rushing at San Diego State (10/30/21) to go along with 2 rushing scores...Raced for a career-long 84-yard touchdown run vs. New Mexico (12/12/20)...Started 3 games as a true freshman in 2017

and posted 627 rushing yards on 151 carries...Earned an undergraduate degree in mass communication and journal-ism-advertising and a master's degree in education curriculum...Competed in football, track and field and basketball at Menlo-Atherton (Calif.) HS...As a junior, Mims earned the 49ers High School Player of the Week honors for a 321-yard performance in a 31-10 win over Aragon...Lists Christian McCaffrey as his favorite athlete growing up.

91 KYLE PHILLIPS DE

HEIGHT: 6-4 WEIGHT: 277

COLLEGE: TENNESSEE

JOINED SAINTS: FA-23

NFL EXPERIENCE: 4

BORN: 10/20/95

NFL CAREER – Phillips was originally signed by the Jets as a rookie free agent in 2019, out of Tennessee. Nashville native played in 29 games with eight starts for Jets (2019-21) and has career totals of 68 tackles (44 solo), 2.5 sacks, 23 stops for loss and a pass defense. In 2019, snared a roster spot and played in 15 games with four starts. He recorded 42 tackles, including a team-leading 18 for loss (coaches stats) to go with 1.5 sacks. In 2021, Returned to action from a season-ending ankle injury in 2020 and finished with 15 tackles, one sack and two stops for loss in 2021.

CAREER TRANSACTIONS – Signed by Saints, 7/31/23; Activated by the Jets off Reserve/Non-Football Injury (COVID-19), 1/6/22; Placed by the Jets on Reserve/Non-Football Injury (COVID-19), 1/2/22; Activated off PUP, 11/17/21; Placed by the Jets on PUP, 8/31/21; Placed by the Jets on Injured Reserve (ankle), 10/28/20; Signed by New York Jets as undrafted free agent, 5/10/19.

2021 – Appeared in seven games for Jets with one start, recording 15 tackles with a stop for loss and a sack...

Dropped Taysom Hill for a nine-yard loss vs. New Orleans, Dec. 12, to go with three tackles (two solo). 2020 – Appeared in seven games for Jets, recording 11 tackles with three stops for loss. Week Seven ankle injury sidelined Phillips for rest of season. 2019 – Appeared in 15 games for the Jets with four starts, recording 42 tackles (31 solo), 1.5 sacks and a pass defense. Became one of two undrafted rookies to start at least four games for Jets. Had teamleading 18 tackles for loss.

CONTINUED ON NEXT PAGE

CONTINUED FROM PREVIOUS PAGE-KYLE PHILLIPS

COLLEGE - In his four years at Tennessee, Phillips appeared in 41 games with 21 starts on the defensive line and recorded 114 total tackles, including 16 for loss, 8.0 sacks, nine passes defensed, one interception returned for a touchdown and one forced and recovered fumble during that time...As senior (2018), posted career-best 56 tackles and finished second on team in sacks (five) and tackles for loss (eight) after appearing in all 12 games and added four passes defensed, a forced fumble, a recovered fumble and a blocked kick...Three-time Academic All-SEC selection was named a semifinalist for the second annual Jason Witten Collegiate Man of the Year Award following his senior year, presented to a Division I football player that demonstrates leadership, sportsmanship and integrity on and off the field. Additionally, Phillips took part in a 13-day study abroad trip to Vietnam after he was inducted into the 2016-17 VOLeaders Academy Class...Graduated with a degree in Communication Studies.

PERSONAL – Attended Hillsboro (Nashville, Tenn.) HS, where as a senior he recorded 58 tackles (22.5 for loss) with 13 sacks and was named All-Midstate as well as one of *The Tennessean...*Four-star recruit and played in the 2015 All-American Bowl...Mother, Theresa, served as athletic director of Tennessee State from 2002-19, previously serving as their women's basketball coach from 1989-2000 after a playing career at Vanderbilt...In his time with Jets, Was selected by the Jets equipment staff as the 2019 Bill Hampton Award winner, which is given annually to a Jets rookie who displays the most friendly, courteous, and neat behavior in the locker room.

NEW ORLEANS SAINTS AL	PHABE	TICAL	ROST	ER (as of <u>1</u> 0	0/16/2	3)	
No. Name	Pos.	Ht.	Wt.		Ехр.	College	H.S. Hometown
29 Adebo, Paulson	СВ	6-1	192	7/3/99	3	Stanford	Mansfield, Texas
0 Amadi, Ugo	S	5-9	201	5/16/97	5	Oregon	Nashville, Tenn.
53 Baun, Zack 5 Bowden Jr., Lynn	LB WR	6-3 6-1	225 204	12/30/96 10/14/97	4 3	Wisconsin Kentucky	Brown Deer, Wis. Warren, Ohio
90 Bresee, Bryan	DT	6-5	305	10/6/01	R	Clemson	Damascus, Md.
4 Carr, Derek	QB	6-3	215	3/28/91	10	Fresno State	Bakersfield, Calif.
56 Davis, Demario 55 Foskey, Isaiah	LB DE	6-2 6-5	248 265	1/11/89 10/30/00	12 R	Arkansas State Notre Dame	Brandon, Miss. Concord, Calif.
73 Garcia, Max	G	6-4	309	11/9/91	9	Florida	Norcross, Ga.
80 Graham, Jimmy	TE	6-7	265	10/24/86	13	Miami (Fla.)	Goldsboro, N.C.
96 Granderson, Carl	DE	6-5	261	12/18/96	5	Wyoming	Sacramento, Calif.
48 Gray, J.T. 19 Grupe, Blake	DB K	6-0 5-7	202 156	1/18/96 11/5/98	6 R	Mississippi State Notre Dame	Clarksdale, Miss. Sedalia, Mo.
39 Hedley, Lou	P	6-4	220	6/27/93	R	Miami (Fla.)	Mandurah, Au.
7 Hill, Taysom	QB	6-2	221	8/23/90	7	Brigham Young	Pocatello, Idaho
31 Howden, Jordan	DB	6-0	209 310	5/14/00	R 10	Minnesota	San Diego, Calif.
74 Hurst, James 52 Jackson, D'Marco	OL LB	6-5 6-1	233	12/17/91 7/20/98	2	North Carolina Appalachian State	Plainfield, Ind. Spartanburg, S.C.
28 Johnson Jr., Lonnie	СВ	6-2	213	11/4/95	5	Kentucky	Gary, Ind.
83 Johnson, Juwan	TE	6-4	231	9/13/96	4	Oregon	Glassboro, N.J.
94 Jordan, Cameron 41 Kamara, Alvin	DE RB	6-4 5-10	287 215	7/10/89 7/25/95	13 7	California Tennessee	Chandler, Ariz. Atlanta, Ga.
18 Kirkwood, Keith	WR	6-3	210	12/26/94	4	Temple	Neptune Township, N.J.
92 Kpassagnon, Tanoh	DE	6-7	289	6/14/94	7	Villanova	Ambler, Pa.
23 Lattimore, Marshon	CB	6-0	192	5/20/96	7	Ohio State	Cleveland, Ohio
16 Luton, Jake 32 Mathieu, Tyrann	QB S	6-6 5-9	224 190	4/11/96 5/13/92	2 11	Oregon State LSU	Marysville, Wash. New Orleans, La.
6 Maye, Marcus	S	6-0	207	3/9/93	7	Florida	Melbourne, Fla.
78 McCoy, Erik	C/G	6-4	303	8/27/97	5	Texas A&M	Lufkin, Texas
25 Miller, Kendre	RB RB	6-0 6-0	220 205	6/11/02 6/16/99	R R	TCU Fresno State	Mount Enterprise, Texas Atherton, Calif.
33 Mims, Jordan 87 Moreau, Foster	TE	6-4	250	5/6/97	5	LSU	New Orleans, La.
12 Olave, Chris	WR	6-0	187	6/27/00	2	Ohio State	San Marcos, Calif.
75 Peat, Andrus	G/T	6-7	316	11/4/93	9	Stanford	Tempe, Ariz
70 Penning, Trevor	T WR	6-7 6-5	325 205	5/15/99 10/26/99	2 R	Northern Iowa Wake Forest	Mason City, Iowa Lake Worth, Fla.
17 Perry, A.T. 91 Phillips, Kyle	DE	6-3 6-4	205	5/5/97	4	Tennessee	Nashville, Tenn.
71 Ramczyk, Ryan	T	6-6	314	4/22/94	7	Wisconsin	Stevens Point, Wis.
97 Roach, Malcolm	DL	6-3	290	6/9/98	4	Texas	Baton Rouge, La.
51 Ruiz, Cesar 64 Saldiveri, Nick	C/G OL	6-4 6-6	316 316	6/14/99 8/14/00	4 R	Michigan Old Dominion	Camden, N.J. Monroe. N.C.
99 Saunders, Khalen	DT	6-0	324	8/9/96	5	Western Illinois	St. Louis, Mo.
45 Sewell, Nephi	LB	6-0	228	12/19/98	1	Utah	St. George, Utah
22 Shaheed, Rashid	WR/RS		180	8/31/98	2	Weber State	San Diego, Calif.
93 Shepherd, Nathan 42 Summers, Ty	DT LB	6-4 6-1	315 241	10/9/93 12/31/95	6 5	Fort Hays State TCU	Ajax, Ontario, Canada San Antonio, Texas
1 Taylor, Alontae	CB	6-1	199	12/3/98	2	Tennessee	Manchester, Tenn.
13 Thomas, Michael	WR	6-3	212	3/3/93	8	Ohio State	Woodland Hills, Calif.
20 Werner, Pete 2 Winston, Jameis	LB QB	6-3 6-4	242 231	6/5/98 1/6/94	3 9	Ohio State Florida State	Indianapolis, Ind. Hueytown, Ala.
49 Wood, Zach	LS	6-3	255	1/10/93	7	Southern Methodist	Rowlett, Texas
27 Yiadom, Isaac	CB	6-1	188	2/20/96	6	Boston College	Worcester, Mass.
67 Young, Landon	Т	6-7	321	8/21/97	3	Kentucky	Lexington, Ky.
Players on Active Roster: (53)							
Practice Squad: (15) 24 Abram, Johnathan	S	6-0	205	10/25/06	5	Mississippi State	Columbia, Miss.
24 Abram, Johnathan 11 Dantzler, Cameron	S DB	6-0 6-2	205 188	10/25/96 9/3/98	5 4	Mississippi State	Hammond, La.
77 Erving, Cameron	T	6-5	315	8/23/92	9	Florida State	Norman Park, Ga.
68 Evans II, Mark	OL	6-4	295	10/11/99	R	Arkansas Pine Bluff	Houston, Texas
95 Heflin, Jack 30 Hicks, Faion	DT DB	6-3 5-10	304 192	3/8/98 9/2/98	2 1	lowa Wisconsin	Prophetstown, III. Pembroke Pines. Fla.
84 Holtz, J.P.	TE	6-3	255	8/28/93	5	Pittsburgh	Pittsburgh, Penn.
89 Hudson, Tommy	TE	6-5	255	2/22/97	2	Arizona State	San Jose, Calif.
86 Jacobson, Michael 85 Kirklin, Jontre	TE	6-7	244	4/4/97	1	Iowa State	Waukee, Iowa
62 Kraemer, Tommy	WR G	6-0 6-6	184 316	10/9/98 4/16/98	1 3	LSU Notre Dame	Lutcher, La. Cincinnati. Ohio
57 Lalos, Niko	DE	6-5	269	6/25/97	2	Dartmouth	Akron, Ohio
58 Orji, Anfernee	LB	6-2	230	10/6/00	R	Vanderbilt	Rockwall, Texas
54 Smith, Jaylon 26 Sorensen, Daniel	LB S	6-2 6-2	240 208	6/14/95 3/5/90	7 10	Notre Dame Brigham Young	Fort Wayne, Ind. Colton, Calif.
	Ü	0.2	200	0/0/00	10	Digitalii Foding	Conton, Cam.
Reserve/Injured: (7) 26 Benjamin, Eno	RB	5-9	207	4/13/99	3	Arizona State	Wylie, Texas
43 Connelly, Ryan	LB	6-2	234	10/3/95	4	Wisconsin	Eden Prairie, Minn.
46 Prentice, Adam	FB	6-0	245	1/16/97	3	South Carolina	Clovis, Calif.
50 Dowell, Andrew	LB	6-1	225	11/16/96	4	Michigan State	Lakewood, Ohio
98 Turner, Payton 59 Turner, Trai	DE G	6-6 6-3	270 320	1/7/99 6/14/93	3 9	Houston LSU	Houston, Texas New Orleans, La.
21 Williams, Jamaal	RB	6-0	224	4/3/95	7	Brigham Young	Fontana, Calif.
Practice Squad Injured: (1) 88 Davis, Shaq	WR	6-5	215	2/8/00	R	South Carolina State	Summerville, S.C.
Reserve/Suspended: (1)							
3 Haener, Jake	QB	6-1	200	3/10/99	R	Fresno State	Danville, Calif.
HEAD COACH: DENNIS ALLEN	A seistant	e: Clanc	, Baron	o (Tight Ends)	Bob 5	Ricknell (Senior Offensive A	ssistant) Kadi Rurne (Mida

HEAD COACH: DENNIS ALLEN. Assistants: Clancy Barone (Tight Ends), Bob Bicknell (Senior Offensive Assistant), Kodi Burns (Wide Receivers), Kevin Carberry (Assistant Offensive Line), Pete Carmichael (Offensive Coordinator), Ronald Curry (Passing Game Coordinator)/Quarterbacks), Jahri Evans (Offensive Assistant), Phil Galiano (Assistant Special Teams), Matt Giordano (Defensive Assistant), Peter Giunta (Senior Defensive Assistant), Todd Grantham (Defensive Line), Adam Gristick (Defensive Assistant), Michael Hodges (Linebackers), Doug Marrone (Offensive Line), Mike Martinez (Assistant to the Head Coach), Kevin Petry (Offensive Assistant), Darren Rizzi (Assistant Head Coach/Special Teams Coordinator), Marcus Robertson (Secondary), Joel Thomas (Running Backs), Jordan Traylor (Offensive Assistant), D.J. Williams (Offensive Assistant), Joe Woods (Defensive Coordinator), Brian Young (Pass Rush Specialist).

NEW ORLEANS SAINTS NU	JMERIC	AL RO	STER	(as c	of 10	/16/23)						
No. Name	Pos.	Ht.	Wt.			College	H.S. Hometown	How Acquired	GP	GS	DNP	IA
0 Ugo Amadi	S	5-9	201	26	5	Oregon	Nashville, Tenn.	FA-23	6	0	0	0
1 Alontae Taylor	СВ	6-1	199	24	2	Tennessee	Manchester, Tenn.	D2-22	6	3	0	0
2 Jameis Winston	QB	6-4	231	29	9	Florida State	Hueytown, Ala.	UFA-20 (TB)	3	0	3	0
4 Derek Carr 5 Lynn Bowden Jr.	QB WR	6-3 6-1	215 204	32 26	10 3	Fresno State Kentucky	Bakersfield, Calif. Warren, Ohio	FA-23 FA-23	6 4	6 0	0	0 1
6 Marcus Maye	S	6-0	207	30	7	Florida	Melbourne, Fla.	UFA-22 (NYJ)	3	3	0	0
7 Taysom Hill	QB	6-2	221	33	7	Brigham Young	Pocatello, Idaho	WAI-17 (GB)	6	3	0	0
12 Chris Olave	WR	6-0	187	23	2	Ohio State	San Marcos, Calif.	D1a-22	6	4	0	0
13 Michael Thomas	WR	6-3	212	30	8	Ohio State	Woodland Hills, Calif.	D2a-16	6	4	0	0
16 Jake Luton 17 A.T. Perry	QB WR	6-6 6-6	224 205	27 23	2 R	Oregon State Wake Forest	Marysville, Wash.	FA-23 D6-23	0	0	0	3 6
18 Keith Kirkwood	WR	6-3	210	28	4	Temple	Lake Worth, Fla. Neptune Township, N.J.	FA-22	6	2	0	0
19 Blake Grupe	K	5-7	156	24	R	Notre Dame	Sedalia, Mo.	FA-23	6	0	0	0
20 Pete Werner	LB	6-3	242	25	3	Ohio State	Indianapolis, Ind.	D2-21	6	6	0	0
22 Rashid Shaheed	WR/RS	6-0	180	25	2	Weber State	San Diego, Calif.	FA-22	6	4	0	0
23 Marshon Lattimore	CB	6-0	192	27	7	Ohio State	Cleveland, Ohio	D1a-17	6	6	0	0
25 Kendre Miller	RB CB	6-0	220	21 27	R 6	TCU	Mount Enterprise, Texas	D3-23	4 6	0 1	0	2
27 Isaac Yiadom 28 Lonnie Johnson Jr.	CB	6-1 6-2	188 213	27	5	Boston College Kentucky	Worcester, Mass. Gary, Ind.	FA-22 UFA-23 (TEN)	4	0	0	2
29 Paulson Adebo	CB	6-1	192	24	3	Stanford	Mansfield, Texas	D3-21	4	4	0	2
31 Jordan Howden	DB	6-0	209	23	R	Minnesota	San Diego, Calif.	D5-23	5	2	0	1
32 Tyrann Mathieu	S	5-9	190	31	11	LSU	New Orleans, La.	UFA-22 (KC)	6	6	0	0
33 Jordan Mims	RB	6-0	205	24	R	Fresno State	Atherton, Calif.	FA-23	1	0	0	0
39 Lou Hedley	P PP	6-4	220	30	R	Miami (Fla.)	Mandurah, Au.	FA-23	6	0	0	0
41 Alvin Kamara 42 Ty Summers	RB LB	5-10 6-1	215 241	28 27	7 5	Tennessee TCU	Atlanta, Ga. San Antonio. Texas	D3a-17 FA-22	3 5	3	0	0
45 Nephi Sewell	LB	6-0	228	24	1	Utah	St. George, Utah	FA-22 FA-22	6	0	0	0
48 J.T. Gray	DB	6-0	202	27	6	Mississippi State	Clarksdale, Miss.	FA-18	4	0	0	2
49 Zach Wood	LS	6-3	255	30	7	Southern Methodist	Rowlett, Texas	FA-17	6	0	0	0
51 Cesar Ruiz	C/G	6-4	316	24	4	Michigan	Camden, N.J.	D1-20	5	5	0	1
52 D'Marco Jackson 53 Zack Baun	LB LB	6'1 6-3	233 225	25 26	2 4	Appalachian State Wisconsin	Spartanburg, S.C. Brown Deer, Wis.	D5-22 D3a-20	6 6	0 4	0	0
55 Isaiah Foskey	DE	6-5	265	22	4 R	Notre Dame	Concord, Calif.	D3a-20 D2-23	5	0	0	1
56 Demario Davis	LB	6-2	248	34	12	Arkansas State	Brandon, Miss.	UFA-18 (NYJ)	6	6	0	0
64 Nick Saldiveri	OL	6-6	316	23	R	Old Dominion	Monroe. N.C.	D4a-23	3	0	0	3
67 Landon Young	T	6-7	321	26	3	Kentucky	Lexington, Ky.	D6-21	4	0	0	2
70 Trevor Penning	T -	6-7	325	24	2	Northern Iowa	Mason City, Iowa	D1b-22	6	5	0	0
71 Ryan Ramczyk 73 Max Garcia	T G	6-6 6-4	314 309	29 31	7 9	Wisconsin Florida	Stevens Point, Wis. Norcross, Ga.	D1b-17 FA-23	6 6	6 1	0	0
74 James Hurst	OL	6-5	310	31	10	North Carolina	Plainfield, Ind.	FA-20	6	6	0	0
75 Andrus Peat	G/T	6-7	316	29	9	Stanford	Tempe, Ariz.	D1a-15	5	1	0	1
78 Erik McCoy	C/G	6-4	303	26	5	Texas A&M	Lufkin, Texas	D2-19	6	6	0	0
80 Jimmy Graham	TE	6-7	265	37	13	Miami (Fla.)	Goldsboro, N.C.	FA-23	6	0	0	0
83 Juwan Johnson	TE	6-4	231	27	4	Oregon	Glassboro, N.J.	FA-20	3	3	1	2
87 Foster Moreau 90 Bryan Bresee	TE DT	6-4 6-5	250 305	26 22	5 R	LSU Clemson	New Orleans, La. Damascus, Md.	FA-23 D1-23	4 6	4 1	0	2
91 Kyle Phillips	DE	6-4	277	26	4	Tennessee	Nashville, Tenn.	FA-23	0	0	0	5
92 Tanoh Kpassagnon	DE	6-7	289	29	7	Villanova	Ambler, Pa.	UFA-21 (KC)	6	0	0	0
93 Nathan Shepherd	DT	6-4	315	30	6	Fort Hays State	Ajax, Ontario, Canada	UFA-23 (NYJ)	6	6	0	0
94 Cameron Jordan	DE	6-4	287	34	13	California	Chandler, Ariz.	D1a-11	6	6	0	0
96 Carl Granderson 97 Malcolm Roach	DE DL	6-5 6-3	261 290	26 25	5 4	Wyoming	Sacramento, Calif.	FA-19 FA-20	6 6	6 0	0	0
99 Khalen Saunders	DT	6-0	324	27	5	Texas Western Illinois	Baton Rouge, La. St. Louis, Mo.	UFA-23 (KC)	6	6	0	0
Players on Active Roster: (53)							,					
Practice Squad: (15)												
11 Cameron Dantzler	DB	6-2	188	25	4	Mississippi State	Hammond, La.	FA-23	2	0	0	0
24 Johnathan Abram	S	6-0	205	26	5	Mississippi State	Columbia, Miss.	UFA-23 (SEA)	3	1	0	0
26 Daniel Sorensen 30 Faion Hicks	S DB	6-2 5-10	208 192	33 25	10 1	Brigham Young Wisconsin	Colton, Calif. Pembroke Pines, Fla.	FA-23 FA-23	2	0	0	0
54 Jaylon Smith	LB	6-2	240	25 28	7	Notre Dame	Fort Wavne, Ind.	FA-23 FA-23	0	0	0	0
57 Niko Lalos	DE	6-5	269	26	2	Dartmouth	Akron, Ohio	FA-23	0	0	0	0
58 Anfernee Orji	LB	6-2	230	23	R	Vanderbilt	Rockwall, Texas	FA-23	0	0	0	0
62 Tommy Kraemer	G	6-6	316	25	3	Notre Dame	Cincinnati, Ohio	FA-23	0	0	0	0
68 Mark Evans II	OL T	6-4	295	24	R	Arkansas Pine Bluff	Houston, Texas	FA-23	0	0	0	0
77 Cameron Erving 84 J.P. Holtz	T TE	6-5 6-3	315 255	31 30	9 5	Florida State Pittsburgh	Norman Parl, Ga. Pittsburgh, Penn.	FA-23 FA-23	0 1	0	0	0
85 Jontre Kirklin	WR	6-0	184	25	ວ 1	LSU	Lutcher, La.	FA-23 FA-23	0	0	0	0
86 Michael Jacobson	TE	6-7	244	26	1	Iowa State	Waukee, Iowa	FA-23	0	0	0	0
89 Tommy Hudson	TE	6-5	255	26	2	Arizona State	San Jose, Calif.	FA-23	0	0	0	0
95 Jack Heflin	DT	6-3	304	25	2	Iowa	Prophetstown, III.	FA-23	0	0	0	0
Reserve/Injured: (7)		0.5	 .		_	D. I. V	F . 6		_	_	_	_
21 Jamaal Williams	RB	6-0	224	28	7	Brigham Young	Fontana, Calif.	UFA-23 (DET)	2	2	0	0
26 Eno Benjamin	RB LB	5-9 6-2	207 234	24 28	3 4	Arizona State Wisconsin	Wylie, Texas Eden Prairie, Minn	WAI-22 (HOU)	0 1	0	0	0
43 Ryan Connelly 46 Adam Prentice	FB	6-2 6-0	234	28	3	Wisconsin South Carolina	Eden Prairie, Minn. Clovis, Calif.	FA-23 WAI-21 (DEN)	1 5	1	0	0
50 Andrew Dowell	LB	6-1	225	26	4	Michigan State	Lakewood, Ohio	FA-19	0	0	0	0
59 Trai Turner	G	6-3	320	30	9	LSU	New Orleans, La.	FA-23	0	0	0	0
98 Payton Turner	DE	6-6	270	24	3	Houston	Houston, Texas	D1-21	1	0	0	0
Practice Squad Injured: (1) 88 Shaq Davis	WR	6-5	215	23	R	South Carolina State	Summerville, S.C.	FA-23	0	0	0	0
Reserve/Suspended: (1) 3 Jake Haener	QB	6-1	200	24	R	Fresno State	Danville, Calif.	D4b-23	0	0	0	0

HEAD COACH: DENNIS ALLEN. Assistants: Clancy Barone (Tight Ends), Bob Bicknell (Senior Offensive Assistant), Kodi Burns (Wide Receivers), Kevin Carberry (Assistant Offensive Line), Pete Carmichael (Offensive Coordinator), Ronald Curry (Passing Game Coordinator/Quarterbacks), Jahri Evans (Offensive Assistant), Phil Galiano (Assistant Special Teams), Matt Giordano (Defensive Assistant), Peter Giunta (Senior Defensive Assistant), Todd Grantham (Defensive Line), Adam Gristick (Defensive Assistant), Michael Hodges (Linebackers), Doug Marrone (Offensive Line), Mike Martinez (Assistant to the Head Coach), Kevin Petry (Offensive Assistant), Darren Rizzi (Assistant Head Coach/Special Teams Coordinator), Marcus Robertson (Secondary), Joel Thomas (Running Backs), Jordan Traylor (Offensive Assistant), D.J. Williams (Offensive Assistant), Joe Woods (Defensive Coordinator), Brian Young (Pass Rush Specialist).

New Orleans Saints Unofficial Depth Chart (as of 10/16/23)

OFFENSE

WR	13 Michael Thomas	22 Rashid Shaheed	17 <u>A.T. Perry</u>	
LT	70 Trevor Penning	67 Landon Young		
LG	74 James Hurst	75 Andrus Peat	64 <u>Nick Saldiveri</u>	
С	78 Erik McCoy	73 Max Garcia		
RG	51 Cesar Ruiz	64 Nick Saldiveri		
RT	71 Ryan Ramczyk	67 Landon Young		
TE	83 Juwan Johnson	87 Foster Moreau	80 Jimmy Graham	
WR	12 Chris Olave	18 Keith Kirkwood	5 Lynn Bowden Jr.	
QB	4 Derek Carr	2 Jameis Winston	7 Taysom Hill	16 Jake Luton
RB	41 Alvin Kamara	25 <u>Kendre Miller</u>	33 <u>Jordan Mims</u>	
FB				
DEFENSE				
RDE	96 Carl Granderson	55 <u>Isaiah Foskey</u>	91 Kyle Phillips	
DT	99 Khalen Saunders	97 Malcolm Roach		
DT	93 Nathan Shepherd	90 Bryan Bresee		
LDE	94 Cameron Jordan	92 Tanoh Kpassagnon		
WILL	20 Pete Werner	45 Nephi Sewell		
MLB	56 Demario Davis	52 D'Marco Jackson		
SAM	53 Zack Baun	42 Ty Summers		
LCB	29 Paulson Adebo	27 Isaac Yiadom		
SS	6 Marcus Maye	31 <u>Jordan Howden</u>	48 J.T. Gray	
FS	32 Tyrann Mathieu	28 Lonnie Johnson Jr.	0 Ugo Amadi	
RCB	23 Marshon Lattimore	1 Alontae Taylor		

SPECIAL TEAMS

P 39	Lou Hedley
K 19	Blake Grupe
KO 19	Blake Grupe
LS 49	Zach Wood
H 39	Lou Hedley
PR 22	Rashid Shaheed
KR 22	Rashid Shaheed

```
WON 3, LOST 3
                                              * RUSHING
                                                                        No. Yds
                                                                                  Ava Lona TD
                                      70,024 Kamara
09/10 W 16-15
                Tennessee
                                                                        52
                                                                            199
                                                                                   3.8
                                                                                       1.3
                                                                                             1
09/18 W 20-17
               at Carolina
                                      72,709 Hill
                                                                        24
                                                                             122
                                                                                   5.1
09/24 L 17-18
                at Green Bay
                                                                        27
                                      78,043 Williams
                                                                              74
                                                                                   2.7
                                                                                        11
                                                                                             0
                                       70,003 Miller
10/01 L 9-26
                 Tampa Bay
                                                                        24
                                                                              73
                                                                                   3.0
                                                                                        10
                                                                                             0
10/08 W 34- 0
                at New England
                                     64,628 Jones
                                                                        21
                                                                              70
                                                                                   3.3
                                                                                       19
                                                                                             2
                                      71,810 Shaheed
                                                                                       12
10/15 L 13-20
                 at Houston
                                                                         5
                                                                              29
                                                                                   5.8
                                                                                             \cap
10/19
                 Jacksonville
                                              Carr
                                                                        11
                                                                              7
                                                                                   0.6
                                                                                         7
                                                                                             0
10/29
                                                                              5
                                                                                       5
                 at Indianapolis
                                             Prentice
                                                                                  5.0
                                                                                             0
                                                                         1
11/05
                 Chicago
                                             Winston
                                                                         3
                                                                             -4
                                                                                  -1.3
                                                                                       -1
                                                                                             \cap
                                                                             575
11/12
                 at Minnesota
                                              TEAM
                                                                       168
                                                                                  3.4
                                                                                        19
                                                                                             3
                                                                                  3.9 26
11/26
                                                                             578
                at Atlanta
                                             OPPONENTS
                                                                       149
                                                                                             1
12/03
                Detroit
                                             * RECEIVING
                                                                       No. Yds
                                                                                  Ava Lona
12/10
                 Carolina
                                              Olave
                                                                        32
                                                                             414
                                                                                  12.9
                                                                                       45
                                                                                             1
12/17
                 N.Y. Giants
                                              Thomas
                                                                        31
                                                                             329
                                                                                  10.6
                                                                                        26
                                                                                             \cap
12/21
                                                                        23
                                                                             86
                                                                                  3.7
                                                                                       15
                 at L.A. Rams
                                              Kamara
12/31
                 at Tampa Bay
                                                                        16
                                                                             298
                                                                                       51
                                                                                             2
                                              Shaheed
                                                                                  18.6
01/07
                 Atlanta
                                              Hill
                                                                        11
                                                                             6.5
                                                                                  5.9
                                                                                        11
                                                                                             \cap
                                 Opp.
                      N.O.
                                              Miller
                                                                         7
                                                                              71
                                                                                  10.1
                                                                                       33
                                                                                       27
                          110
                                      99
TOTAL FIRST DOWNS
                                              J. Johnson
                                                                         7
                                                                                  8.7
                                                                                             0
                                                                              61
                                              Moreau
 Rushing
                           36
                                       28
                                                                         7
                                                                              59
                                                                                  8.4
                                                                                        17
                                                                                             1
                           65
                                       55
                                             Jones
                                                                              21
                                                                                   5.3
                                                                                       10
                                                                                             0
 Passing
                                                          TM
                            9
                                      16
                                              Williams
                                                                              7
  Penalty
                                                                         2
                                                                                   3 5
                                                                                        5
                                                                                             \cap
                        34/90
  3rd Down: Made/Att
                                   27/84
                                                                              8
                                                                                   8.0
                                              Graham
                                                                         1
                                                                                         8t
                                                                                             1
  3rd Down Pct.
                         37.8
                                    32.1
                                             Prentice
                                                                         1
                                                                              5
                                                                                   5.0
                                                                                         5
                                                                                             \cap
                          2/5
                                      2/6
  4th Down: Made/Att
                                             Kirkwood
                                                                         1
                                                                              1
                                                                                  1.0
                                                                                        1
                                                                                             \cap
  4th Down Pct.
                           40.0
                                      33.3
                                              TEAM
                                                                       143 1425
                                                                                  10.0
                                                                                        51
                                                                                             5
                                                                                             7
POSSESSION AVG.
                        31:28
                                   28:32
                                             OPPONENTS
                                                                       113 1187
                                                                                       46
                                                                                 10.5
                                   1670
TOTAL NET YARDS
                        1875
                                             * INTERCEPTIONS
                                                                       No. Yds
                                                                                  Avg Long TD
                                     278.3
                                             Mathieu
 Avg. Per Game
                          312.5
                                                                        1
                                                                            27
                                                                                 27.0
                                                                                        27t
 Total Plays
                          407
                                     364
                                             Baun
                                                                        1
                                                                             10
                                                                                 10.0
                                                                                        10
                                                                                             0
 Avg. Per Play
                           4.6
                                      4.6
                                              Mave
                                                                        1
                                                                             5
                                                                                  5.0
                                                                                        5
                                                                                             0
NET YARDS RUSHING
                          575
                                     578
                                              Adebo
                                                                             Ω
                                                                                  0.0
                                                                                         Ω
                                                                                             Ω
                                                                        1
 Avg. Per Game
                           95.8
                                      96.3
                                              L. Johnson
                                                                        1
                                                                              \cap
                                                                                  0.0
                                                                                         \cap
                                                                                             \cap
                          168
  Total Rushes
                                     149
                                              Lattimore
                                                                        1
                                                                                  0.0
                                                                                       0
                         1300
                                    1092
                                                                                  0.0
NET YARDS PASSING
                                              Werner
                                                                        1
                                                                             Ω
                                                                                             0
                                 182.0
13/95
 Avg. Per Game
                         216.7
                                    182.0
                                             Yiadom
                                                                        1
                                                                             Ω
                                                                                  0.0
                                                                                             0
  Sacked/Yards Lost 19/125
                                                                             42
                                                                                        27t
                                             TEAM
                                                                        8
                                                                                  5.3
 Gross Yards
Att./Completions
                      1425
220/143
                                             OPPONENTS
                                   1187
                                                                            2.5
                                                                                  6.3
                                                                                       11
                                                                                             0
                                                                        4
                                 202/113
                                             * PUNTING
                                                                 No. Yds Avg Net TB In Lg B
                                             Hedley
                      65.0
 Completion Pct.
                                55.9
                                                                 31 1339 43.2 39.8 2 11 55 0
                                                                 31 1339 43.2 39.8 2 11 55 0
29 1279 44.1 37.7 1 15 63 0
                                             TEAM
  Had Intercepted
                           4
                                       8
                                  29/44.1
                        31/43.2
                                              OPPONENTS
PUNTS/AVERAGE
                       31/39.8
NET PUNTING AVG.
                                   29/37.7
                                             * PUNT RETURNS
                                                                     Ret FC Yds Avg Long TD
                                                                      9 12 165 18.3 76t 1
9 12 165 18.3 76t 1
13 8 64 4.9 14 0
                                              Shaheed
PENALTIES/YARDS
                       43/406
                                  42/320
FUMBLES/BALL LOST
                          5/4
                                    4/2
                                              TEAM
                                              OPPONENTS
TOUCHDOWNS
                           10
                                      8
                                                                       No. Yds Avg Long TD 13 265 20.4 27 0
 Rushing
                            3
                                        1
                                              * KICKOFF RETURNS
                                              Shaheed
                                                                       13 265 20.4
13 265 20.4
  Passing
                                       7
                                                                                        27
 Returns
                            2
                                       Ω
                                             TEAM
                                                                                             \cap
* SCORE BY PERIODS
                      Q1 Q2 Q3 Q4
                                     OT PTS OPPONENTS
                                                                        4 84 21.0
                                                                                        24
                                  1-19 20-29 30-39 40-49 50+
0/ 0 4/ 5 3/ 3 3/ 4 3/ 4
                      30
                          33 26
TEAM
                      16 27
                                        0 96 Grupe
                                                                                          3/4
OPPONENTS
                              6
                                                                 0/ 0 4/ 5 3/ 3 3/ 4 3/ 4
0/ 0 5/ 5 3/ 3 1/ 2 4/ 4
               TD-Ru-Pa-Rt K-PAT FG S PTS TEAM
* SCORING
               0 0 0 0 10/10 13/16 0 49 OPPONENTS
Grupe
                3
                  0
                      2
                         1
                                        0
                                           18 Grupe: (26G, 33G, 52G) (28G, 23G) (25G, 46N) (37G, 32G,
Shaheed
               2 2 0
Jones TM
                        0
                                           12 44G) (54G, 53G) (52N, 48G, 45G, 29N)
                                           6 OPP: (50G, 27G, 31G, 45G, 29G) (52G, 54G, 36G) (38G)
               1 0
1 1
Graham
                         0
                                        \Omega
                      1
                      0
                         0
                                        0
                                           6 (51G, 28G) (48N) (24G, 22G)
Kamara
               1 0 0
                         1
                                        Ω
                                           6
Mathieu
                                           6
Moreau
                1 0 1
                         0
                                        \cap
               1 0 1
10 3 5
Olave
                      1
                         0
                                        0
                                            6
                         2 10/10 13/16 0 109
TEAM
               8 1 7 0 5/5 13/14 0 96
OPPONENTS
2-Pt Conv: TM 0-0, OPP 2-3
SACKS: Granderson 4.5, D. Davis 2,
Bresee 1.5, Jordan 1, Maye 1, Shepherd 1,
Taylor 1, Kpassagnon 0.5, Werner 0.5, TM 13,
OPP 19
FUM/LOST: Baun 1/1, Carr 1/1, Prentice 1/1,
Shaheed 1/1, Williams 1/0
* PASSING
                          Att Cmp Yds Cmp% Yds/Att TD
                                                           TD% Int Int% Long Sack/Lost Rating
                          200 130 1299 65.0 6.50 5
17 10 101 58.8 5.94 0
                                                           2.5 3 1.5 51 17/114 85.4
0.0 1 5.9 28 1/ 8 51.3
Carr
                                                                               1/ 8
1/ <sup>3</sup>
Winston
```

25 100.0 8.33

143 1425 65.0 6.48

113 1187 55.9 5.88

3

220

202

3

Hill

TEAM

OPPONENTS

0.0

2.3 4 3.5 8

0.0

4.0

1.8 51

13

46

0

5

7

3 101.4

83.2

68.2

19/ 125

13/ 95

New Orleans Saints 2023 Defensive Stats

				Regular	Defens	ive Pl	lays						Spec	ial Te	eams		N	liscella	aneou	IS
Name	TKL	AST	TOT	SACK	YDS	TFL	QH	IN	PD	FF	FR	TKL	AST	FF	FR	BL	TKL	AST	FF	FR
Werner, Pete	24	19	43	0.5	4	0	1	1	1	0	0	0	0	0	0	0	0	0	0	0
Davis, Demario	24	17	41	2	17	4	5	0	2	0	0	0	0	0	0	0	0	0	0	0
Lattimore, Marshon	24	6	30	0	0	1	0	1	6	0	0	0	0	0	0	0	0	0	0	0
Taylor, Alontae	22	5	27	1	14	4	1	0	7	0	0	0	0	0	0	0	0	0	0	0
Mathieu, Tyrann	13	10	23	0	0	0	0	1	3	0	0	0	0	0	0	0	0	0	0	0
Granderson, Carl	13	10	23	4.5	35	7	9	0	0	1	0	0	0	0	0	0	0	0	0	0
Saunders, Khalen	8	13	21	0	0	0	1	0	0	0	0	0	0	0	0	0	0	0	0	0
Jordan, Cameron	7	10	17	1	4	1	4	0	2	0	1	0	0	0	0	0	0	0	0	0
Maye, Marcus	13	4	17	1	0	0	0	1	1	0	0	0	0	0	0	0	0	0	0	0
Roach, Malcolm	3	13	16	0	0	2	1	0	1	0	0	0	0	0	0	0	0	0	0	0
Shepherd, Nathan	4	9	13	1	6	1	2	0	0	0	0	0	0	0	0	0	0	0	0	0
Yiadom, Isaac	8	4	12	0	0	0	0	1	7	0	0	3	0	0	0	0	0	0	0	0
Adebo, Paulson	9	1	10	0	0	0	0	1	3	0	1	0	0	0	0	0	0	0	0	0
Baun, Zack	5	4	9	0	0	0	0	1	1	0	0	0	0	0	0	0	0	0	0	0
Foskey, Isaiah	4	4	8	0	0	0	0	0	0	0	0	0	0	0	0	0	0	0	0	0
Abram, Johnathan	3	5	8	0	0	0	0	0	0	0	0	0	0	0	0	0	0	0	0	0
Bresee, Bryan	5	2	7	1.5	11	3	4	0	1	0	0	0	0	0	0	0	0	0	0	0
Howden, Jordan	3	4	7	0	0	0	0	0	2	0	0	0	0	0	0	0	0	0	0	0
Kpassagnon, Tanoh	2	2	4	0.5	4	0	3	0	0	0	0	0	0	0	0	0	0	0	0	0
Sewell, Nephi	1	0	1	0	0	0	0	0	0	0	0	2	1	0	0	0	0	0	0	0
Turner, Payton	0	1	1	0	0	0	0	0	0	0	0	0	0	0	0	0	0	0	0	0
Johnson Jr., Lonnie	0	1	1	0	0	0	0	1	2	0	0	2	0	0	0	0	0	0	0	0
Gray, J.T.	0	1	1	0	0	0	0	0	0	0	0	2	1	0	0	0	0	0	0	0
Amadi, Ugo	0	0	0	0	0	0	0	0	1	0	0	0	0	0	0	0	0	0	0	0
Hill, Taysom	0	0	0	0	0	0	0	0	0	0	0	1	0	0	0	0	0	0	0	0
Jackson, D'Marco	0	0	0	0	0	0	0	0	0	0	0	1	4	0	0	0	0	0	0	0
Wood, Zach	0	0	0	0	0	0	0	0	0	0	0	0	2	0	0	0	0	0	0	0
Summers, Ty	0	0	0	0	0	0	0	0	0	0	0	1	0	0	0	0	0	0	0	0
Mims, Jordan	0	0	0	0	0	0	0	0	0	0	0	0	1	0	0	0	0	0	0	0
Prentice, Adam	0	0	0	0	0	0	0	0	0	0	0	0	1	0	0	0	0	0	0	0
Johnson, Juwan	0	0	0	0	0	0	0	0	0	0	0	0	0	0	0	0	1	0	0	0
Jones Jr., Tony	0	0	0	0	0	0	0	0	0	0	0	0	0	0	0	0	1	0	0	0
Thomas, Michael	0	0	0	0	0	0	0	0	0	0	0	0	0	0	0	0	1	0	0	0
Williams, Jamaal	0	0	0	0	0	0	0	0	0	0	0	0	0	0	0	0	0	0	0	1
Totals	195	145	340	13	95	23	31	8	40	1	2	12	10	0	0	0	3	0	0	1

Defense: TKL: tackle, AST: assist, TOT: total, INT: interception, PD: pass defense, FF: forced fumble, FR: fumble recovery

Special Teams: BL: kicks blocked.

			20	23 N	lew C	rlear	ıs Sa	ints	Gan	ne Pa	artic	ipati	on					
	9/10	9/18	9/24	10/1	10/8	10/15	10/19	10/29	11/5	11/12	11/26	12/3	12/10	12/17	12/21	12/31	TBD	Regular Season
Name	TEN	@CAR	@GB	TB	@NE	@HOU	JAX	@IND	CHI	@MIN	@ATL	DET	CAR	NYG	@LAR	@TB	ATL	GP-GS-DNP-IA
Abram, Johnathan	PS	PS	PL	ST	PL	PS												3-1-0-0
Adebo, Paulson	ST	ST	IA	IA	ST	ST												4-4-0-2
Amadi, Ugo	PL	PL	PL	PL	PL	PL												6-0-0-0
Baun, Zack	ST	ST	PL	ST	PL	ST												6-4-0-0
Benjamin, Eno	IR	IR	IR	IR	IR	IR												0-0-0-0
Bowden Jr., Lynn	PS	IA	PL	PL	PL	PL												4-0-0-1
Bresee, Bryan	PL	PL	PL	PL	PL	PL												6-0-0-0
Carr, Derek	ST	ST	ST	ST	ST	ST												6-6-0-0
Connelly, Ryan	PL	IR	IR	IR	IR	IR									-			1-0-0-0 2-0-0-0
Dantzler, Cameron Davis, Demario	XXX	XXX ST	PL ST	PL ST	PS ST	PS ST									-			5-5-0-0
Davis, Shaq	PS	PS	PS	PS	PS	IR							-		-			0-0-0-0
Dowell, Andrew	IR	IR	IR	IR	IR	IR									-			0-0-0-0
Foskey, Isaiah	IA	PL	PL	PL	PL	PL												5-0-0-1
Garcia, Max	PL	PL	PL	PL	PL	ST									l			6-1-0-0
Graham, Jimmy	PL	PL	PL	ST	PL	PL												6-1-0-0
Granderson, Carl	ST	ST	ST	ST	ST	ST												6-6-0-0
Gray, J.T.	IA	PL	PL	PL	PL	IA												4-0-0-2
Grupe, Blake	PL	PL	PL	PL	PL	PL												6-0-0-0
Haener, Jake	SUSP	SUSP	SUSP	SUSP	SUSP	SUSP												0-0-0-0
Hedley, Lou	PL	PL	PL	PL	PL	PL												6-0-0-0
Heflin, Jack	PS	PS	PS	PS	PS	PS												0-0-0-0
Hill, Taysom	PL	ST	PL	ST	PL	ST												6-3-0-0
Holtz, J.P.						PL												1-0-0-0
Howden, Jordan	PL	PL	ST	IA	ST	PL												5-2-0-1
Hudson, Tommy	PS	PS	PS	PS	PS	PS												0-0-0-0
Hurst, James	ST	ST	ST	ST	ST	ST												6-6-0-0
Jackson, D'Marco	PL	PL	PL	PL	PL	PL												6-0-0-0
Johnson Jr., Lonnie	PL	PL	PL	PL	IA	IA												4-0-0-2
Johnson, Anthony	PS	PS	PS	PS	PS	XXX												0-0-0-0
Johnson, Juwan	ST	ST	ST	DNP	IA	IA												3-3-1-2
Jones Jr., Tony	PL	PL	ST	PL	XXX	XXX												4-1-0-0
Jordan, Cameron	ST	ST	ST	ST	ST	ST							-		-			6-6-0-0
Kamara, Alvin	SUSP	SUSP	SUSP	ST	ST	ST PS							-		-			3-3-0-0
Kirklin, Jontre	PS PL	PL	XXX	XXX	PL	PL												0-0-0-0
Kirkwood, Keith Kpassagnon, Tanoh	PL	PL	ST PL	ST PL	PL	PL							-		-			6-2-0-0 6-0-0-0
Kraemer, Tommy	PS	PS	PS	PS	PL	PS												1-0-0-0
Lalos, Niko	PS	PS	PS	PS	PS	PS												0-0-0-0
Lattimore, Marshon	ST	ST	ST	ST	ST	ST												6-6-0-0
Luton, Jake				IA	IA	IA												0-0-0-3
Mathieu, Tyrann	ST	ST	ST	ST	ST	ST												6-6-0-0
Maye, Marcus	ST	ST	SUSP	SUSP	SUSP	ST												3-3-0-0
McCoy, Erik	ST	ST	ST	ST	ST	ST												6-6-0-0
Merritt, Kirk	PL	IA	PS	XXX	XXX	XXX												1-0-0-1
Miller, Kendre	IA	IA	PL	PL	PL	PL												4-0-0-2
Mims, Jordan	PS	PS	PS	PS	PS	PL												1-0-0-0
Moreau, Foster	ST	ST	IA	IA	ST	PL												4-3-0-2
Norton, Storm	PS	PS	PS	XXX	XXX	XXX												0-0-0-0
Olave, Chris	ST	PL	PL	ST	ST	ST												6-3-0-0
Orji, Anfernee	PS	PS	PS	PS	PS	PS							-		-			0-0-0-0
Peat, Andrus	PL	PL	PL	ST	IA	PL							-		-			5-1-0-1
Penning, Trevor Perry, A.T.	ST	ST IA	ST	ST	ST	PL IA							 		<u> </u>			6-5-0-0 0-0-0-6
Phillips, Kyle	PS	IA IA	IA IA	IA IA	IA IA	IA IA							 		 			0-0-0-6
Prentice, Adam	PL	PL	ST	PL	PL	IR							l -		1			5-1-0-0
Ramczyk, Ryan	ST	ST	ST	ST	ST	ST							l		l			6-6-0-0
Roach, Malcolm	PL	PL	PL	PL	PL	PL							1					6-0-0-0
Ruiz, Cesar	ST	ST	ST	IA	ST	ST												5-5-0-1
Saldiveri, Nick	IA	IA	IA	PL	PL	PL												3-0-0-3
Saunders, Khalen	ST	ST	ST	ST	ST	ST												6-6-0-0
Sewell, Nephi	PL	PL	PL	PL	PL	PL												6-0-0-0
Shaheed, Rashid	PL	PL	ST	PL	ST	ST												6-3-0-0
Shepherd, Nathan	ST	ST	ST	ST	ST	ST												6-6-0-0
Smith, Jaylon	PS	PS	PS	PS	PS	PS											$oxed{oxed}$	0-0-0-0
Smith, Tre'Quan	IR	IR	IR	XXX	XXX	XXX											$ldsymbol{\square}$	0-0-0-0
Sorensen, Daniel	L		L	PS	PS	PL							<u> </u>		<u> </u>		\vdash	1-0-0-0
Summers, Ty	XXX	PL	PL	PL	PL	PL							<u> </u>		<u> </u>		$\vdash \vdash$	5-0-0-0
Taylor, Alontae	PL	PL	ST	ST	ST	PL							 		 		 	6-3-0-0
Thomas, Michael	ST	ST	PL	PL	ST	ST							<u> </u>		<u> </u>		\vdash	6-4-0-0
Turner, Payton	PL	IR	IR	IR	IR	IR							<u> </u>		<u> </u>		\vdash	1-0-0-0
Turner, Trai	IR	IR	IR	IR	IR	IR							 		 		\vdash	0-0-0-0
Werner, Pete	ST	ST ST	ST IR	ST	ST	ST							 		 		\vdash	6-6-0-0
Williams, Jamaal Winston, Jameis	DNP	DNP	PL	PL	PL	IR DNP							-		1		\vdash	2-2-0-0 3-0-3-0
Wood, Zach	PL	PL	PL	PL	PL	PL							 		 		\vdash	6-0-0-0
Yiadom, Isaac	PL	PL	ST	PL	PL	PL							l -		1			6-1-0-0
Young, Landon	PL	PL	PL	PL	IA	IA							1		l -			4-0-0-2
	r -	_			GENI								•		•			
	1																	

 DNP=Did Not Play
 RC=Reserve/COVID

 IA=Inactive
 OP=Opt Out

 IR=Injured Reserve
 RS=Reserve/Suspended

 PL=Played
 SUSP=Suspension

 YXX=Not With Team
 XXX=Not With Team

 ST=Started
 RE=Roster Exemption

2023 New Orleans Saints Game-By-Game Starters

Date	Орр.	WR	LT	LG	С	RG	RT	TE	WR	QB	RB	FB
9/10	TEN	Thomas	Penning	Hurst	McCoy	Ruiz	Ramczyk	Johnson	Olave	Carr	Williams	Moreau (TE)
9/18	@CAR	Thomas	Penning	Hurst	McCoy	Ruiz	Ramczyk	Johnson	Hill (TE)	Carr	Williams	Moreau (TE)
9/24	@GB	Kirkwood	Penning	Hurst	McCoy	Ruiz	Ramczyk	Johnson	Shaheed	Carr	Jones Jr.	Prentice
10/1	TB	Kirkwood	Penning	Peat	McCoy	Hurst	Ramczyk	Graham	Olave	Carr	Kamara	Hill (TE)
10/8	@NE	Thomas	Penning	Hurst	McCoy	Ruiz	Ramczyk	Moreau	Olave	Carr	Kamara	Shadeed (WR)
10/15	@HOU	Thomas	Hurst	Garcia	McCoy	Ruiz	Ramczyk	Hill	Olave	Carr	Kamara	Shaheed (WR)
10/19	JAX											
10/29	@IND											
11/5	CHI											
11/12	@MIN											
11/26	@ATL											
12/3	DET											
12/10	CAR											
12/17	NYG											
12/21	@LAR											
12/31	@TB											
TBD	ATL											

							DEFENSE					
Date	Орр.	LDE	LDT	RDT	RDE	WLB	MLB	SAM	LCB	RCB	SS	FS
9/10	TEN	Jordan	Saunders	Shepherd	Granderson	Werner	Davis	Baun	Adebo	Lattimore	Maye	Mathieu
9/18	@CAR	Jordan	Saunders	Shepherd	Granderson	Werner	Davis	Baun	Adebo	Lattimore	Maye	Mathieu
9/24	@GB	Jordan	Saunders	Shepherd	Granderson	Werner	Davis	Taylor (CB)	Yiadom	Lattimore	Howden	Mathieu
10/1	TB	Jordan	Saunders	Shepherd	Granderson	Werner	Davis	Baun	Taylor	Lattimore	Abram	Mathieu
10/8	@NE	Jordan	Saunders	Shepherd	Granderson	Werner	Davis	Taylor (CB)	Adebo	Lattimore	Howden	Mathieu
10/15	@HOU	Jordan	Saunders	Shepherd	Granderson	Werner	Davis	Baun	Adebo	Lattimore	Maye	Mathieu
10/19	JAX											
10/29	@IND											
11/5	CHI											
11/12	@MIN											
11/26	@ATL											
12/3	DET											
12/10	CAR											
12/17	NYG											
12/21	@LAR											
12/31	@TB											
TBD	ATL											

					N/ACTIV	3.0			
Date	Орр.	Inactive	Inactive	Inactive	Inactive	Inactive	Inactive	Inactive	Inactive
9/10	TEN	Perry	Miller	Gray	Foskey	Saldiveri			
9/18	@CAR	Perry	Miller	Merritt	Phillips	Saldiveri	Bowden		
9/24	@GB	Adebo	Perry	Moreau	Phillips	Saldiveri			
10/1	TB	Adebo	Perry	Moreau	Phillips	Ruiz	Howden	Luton	
10/8	@NE	Johnson	Perry	Johnson Jr.	Young	Peat	Phillips	Luton	
10/15	@HOU								
10/19	JAX								
10/29	@IND								
11/5	СНІ								
11/12	@MIN								
11/26	@ATL								
12/3	DET								
12/10	CAR								
12/17	NYG								
12/21	@LAR								
12/31	@TB								
TBD	ATL								

2023 New Orleans Saints Game-By-Game

	Saints																																						
			First D	own	s		c	Offense		N	et Rushi	ing			Net Pa	assin	9			Fui	mb.	P	en.		Punt	s			Ret	turns				TD's		PAT	FG	2P	ТОР
Game	Pts	т	R	Pa	Pe	,	Att	Yards	Avg.	Att	Yards	Avg.	Α	С	Yds	TD	Int	Sk	Yds	#	Lst	#	Yds	#	Yds	Avg.	Р	Yds	ко	Yds	Int	Yds	Ru	Pa	Ret	M/A	M/A	M/A	
TEN	16	15	2	12	1		64	351	5.5	27	69	2.6	33	23	282	1	1	4	23	2	1	7	45	5	241	48.2	2	6	5	110	3	5	0	1	0	1/1	3/3	0/0	28:40
@CAR	20	23	10	11	2		74	341	4.6	33	134	4.1	37	22	207	0	1	4	29	0	0	3	32	5	210	42.0	1	16	2	47	0	0	2	0	0	2/2	2/2	0/0	32:49
@GB	17	15	5	9	1		60	252	4.2	22	77	3.5	34	23	175	1	0	4	29	0	0	7	102	7	293	41.9	1	76	2	32	0	0	0	1	1	2/2	1/2	0/0	27:25
TB	9	16	4	9	3		61	197	3.2	19	70	3.7	39	24	127	0	1	3	13	2	2	7	58	4	162	40.5	2	45	2	39	1	0	0	0	0	0/0	3/3	0/0	28:49
@NE	34	17	6	11	0		70	304	4.3	42	136	3.2	26	18	168	2	0	2	15	0	0	12	86	7	307	43.9	3	22	1	18	2	27	1	2	1	2/2	4/4	0/0	39:34
@HOU	13	24	9	13	2		78	430	5.5	25	89	3.6	51	33	357	1	1	2	16	1	1	7	83	3	126	42.0	0	0	1	19	1	10	0	1	0	1/1	2/4	0/0	31:33
JAX	0	0	0	0	0		0	0	0.0	0	0	0.0	0	0	0	0	0	0	0	0	0	0	0	0	0	0.0	0	0	0	0	0	0	0	0	0	0/0	0/0	0/0	00:00
@ND	0	0	0	0	0		0	0	0.0	0	0	0.0	0	0	0	0	0	0	0	0	0	0	0	0	0	0.0	0	0	0	0	0	0	0	0	0	0/0	0/0	0/0	00:00
CHI	0	0	0	0	0		0	0	0.0	0	0	0.0	0	0	0	0	0	0	0	0	0	0	0	0	0	0.0	0	0	0	0	0	0	0	0	0	0/0	0/0	0/0	00:00
@MN	0	0	0	0	0		0	0	0.0	0	0	0.0	0	0	0	0	0	0	0	0	0	0	0	0	0	0.0	0	0	0	0	0	0	0	0	0	0/0	0/0	0/0	00:00
@ATL	0	0	0	0	0		0	0	0.0	0	0	0.0	0	0	0	0	0	0	0	0	0	0	0	0	0	0.0	0	0	0	0	0	0	0	0	0	0/0	0/0	0/0	00:00
DET	0	0	0	0	0		0	0	0.0	0	0	0.0	0	0	0	0	0	0	0	0	0	0	0	0	0	0.0	0	0	0	0	0	0	0	0	0	0/0	0/0	0/0	00:00
CAR	0	0	0	0	0		0	0	0.0	0	0	0.0	0	0	0	0	0	0	0	0	0	0	0	0	0	0.0	0	0	0	0	0	0	0	0	0	0/0	0/0	0/0	00:00
NYG	0	0	0	0	0		0	0	0.0	0	0	0.0	0	0	0	0	0	0	0	0	0	0	0	0	0	0.0	0	0	0	0	0	0	0	0	0	0/0	0/0	0/0	00:00
@LAR	0	0	0	0	0		0	0	0.0	0	0	0.0	0	0	0	0	0	0	0	0	0	0	0	0	0	0.0	0	0	0	0	0	0	0	0	0	0/0	0/0	0/0	00:00
@ ТВ	0	0	0	0	0		0	0	0.0	0	0	0.0	0	0	0	0	0	0	0	0	0	0	0	0	0	0.0	0	0	0	0	0	0	0	0	0	0/0	0/0	0/0	00:00
ATL	0	0	0	0	0	L	0	0	0.0	0	0	0.0	0	0	0	0	0	0	0	0	0	0	0	0	0	0.0	0	0	0	0	0	0	0	0	0	0/0	0/0	0/0	00:00
Totals	109	110	36	65	9	4	407	1875	4.6	168	575	3.4	220	143	1316	5	4	19	125	5	4	43	406	31	1339	43.2	9	165	13	265	7	42	3	5	2	8/8	15/18	0/0	31:28

								Opponents																															
			First D	Down	s		Offe	nse		N	et Rushi	ing			Net P	assin	9			Fui	mb.	P	en.		Punt	s			Ret	turns				TD's		PAT	FG	2P	ТОР
Game	Pts	т	R	Pa	Pe	At	tt Ya	rds	Avg.	Att	Yards	Avg.	Α	С	Yds	TD	Int	Sk	Yds	#	Lst	#	Yds	#	Yds	Avg.	Р	Yds	ко	Yds	Int	Yds	Ru	Pa	Ret	M/A	M/A	M/A	
TEN	16	15	5	8	3	59	9 2	35	4.8	22	104	4.7	34	16	181	0	3	3	17	0	0	6	45	3	107	35.7	4	37	0	0	1	10	0	0	0	0/0	5/5	0/0	31:20
@CAR	17	14	4	8	2	56	6 2	39	4.3	19	100	5.3	33	22	139	1	0	4	14	1	1	6	35	5	239	47.8	2	15	0	0	1	11	0	1	0	0/0	3/3	1/1	27:11
@GB	18	21	5	13	5	71	1 3	40	4.8	26	95	3.7	44	22	245	1	1	1	14	0	0	11	90	4	153	38.3	3	4	1	24	0	0	1	1	0	2/2	1/1	1/1	32:35
ТВ	26	21	6	13	2	67	7 3	53	5.3	33	114	3.5	33	25	239	3	1	1	7	0	0	11	91	4	190	47.5	1	7	0	0	1	4	0	3	0	2/2	2/2	0/1	31:11
@NE	0	8	1	4	3	51	1 1	56	3.1	18	45	2.5	31	15	111	0	2	2	21	2	1	5	30	8	353	44.1	2	1	2	42	0	0	0	0	0	0/0	0/1	0/0	20:26
@нои	20	19	7	9	3	60	0 2	97	5.0	31	120	3.9	27	13	177	2	1	2	22	0	0	3	29	5	237	47.4	0	0	1	18	1	0	0	2	0	2/2	2/2	0/0	28:27
JAX	0	0	0	0	0	0) ()	0.0	0	0	0.0	0	0	0	0	0	0	0	0	0	0	0	0	0	0.0	0	0	0	0	0	0	0	0	0	0/0	0/0	0/0	00:00
@ND	0	0	0	0	0	0) ()	0.0	0	0	0.0	0	0	0	0	0	0	0	0	0	0	0	0	0	0.0	0	0	0	0	0	0	0	0	0	0/0	0/0	0/0	00:00
CHI	0	0	0	0	0	0) ()	0.0	0	0	0.0	0	0	0	0	0	0	0	0	0	0	0	0	0	0.0	0	0	0	0	0	0	0	0	0	0/0	0/0	0/0	00:00
@MIN	0	0	0	0	0	0) ()	0.0	0	0	0.0	0	0	0	0	0	0	0	0	0	0	0	0	0	0.0	0	0	0	0	0	0	0	0	0	0/0	0/0	0/0	00:00
@ATL	0	0	0	0	0	0) ()	0.0	0	0	0.0	0	0	0	0	0	0	0	0	0	0	0	0	0	0.0	0	0	0	0	0	0	0	0	0	0/0	0/0	0/0	00:00
DET	0	0	0	0	0	0) ()	0.0	0	0	0.0	0	0	0	0	0	0	0	0	0	0	0	0	0	0.0	0	0	0	0	0	0	0	0	0	0/0	0/0	0/0	00:00
CAR	0	0	0	0	0	0) ()	0.0	0	0	0.0	0	0	0	0	0	0	0	0	0	0	0	0	0	0.0	0	0	0	0	0	0	0	0	0	0/0	0/0	0/0	00:00
NYG	0	0	0	0	0	0) ()	0.0	0	0	0.0	0	0	0	0	0	0	0	0	0	0	0	0	0	0.0	0	0	0	0	0	0	0	0	0	0/0	0/0	0/0	00:00
@LAR	0	0	0	0	0	0) ()	0.0	0	0	0.0	0	0	0	0	0	0	0	0	0	0	0	0	0	0.0	0	0	0	0	0	0	0	0	0	0/0	0/0	0/0	00:00
@ТВ	0	0	0	0	0	0) ()	0.0	0	0	0.0	0	0	0	0	0	0	0	0	0	0	0	0	0	0.0	0	0	0	0	0	0	0	0	0	0/0	0/0	0/0	00:00
ATL	0	0	0	0	0	0) ()	0.0	0	0	0.0	0	0	0	0	0	0	0	0	0	0	0	0	0	0.0	0	0	0	0	0	0	0	0	0	0/0	0/0	0/0	00:00
Totals	97	98	28	55	18	36	64 16	70	4.6	149	578	3.9	202	113	1092	7	8	13	95	3	2	42	320	29	1279	44.1	12	64	4	84	4	25	1	7	0	6/6	13/24	2/3	28:32

2023 SUPERLATIVES

2020 001 21(2)(111720					
NEW ORLEANS SAINTS					
Category		High		Low	
POINTS	34	at NE, 10/8/23	9	vs TB, 10/1/23	
TOTAL FIRST DOWNS	24	at HOU, 10/15/23	15	2x, Last at GB, 9/24/23	
RUSHING FIRST DOWNS	10	at CAR, 9/18/23	2	vs TEN, 9/10/23	
PASSING FIRST DOWNS	13	at HOU, 10/15/23	9	2x, Last vs TB, 10/1/23	
PENALTY FIRST DOWNS	3	vs TB, 10/1/23	0	at NE, 10/8/23	
3RD DOWN CONVERSIONS	7	2x, Last at CAR, 9/18/23	4	at GB, 9/24/23	
4TH DOWN CONVERSIONS	1	2x, Last vs TB, 10/1/23	0	4x, Last at HOU, 10/15/23	
TOTAL NET YARDS	430	at HOU, 10/15/23	252	at GB, 9/24/23	
TOTAL PLAYS	78	at HOU, 10/15/23	60	at GB, 9/24/23	
NET RUSHING YARDS	136	at NE, 10/8/23	69	vs TEN, 9/10/23	
RUSHING ATTEMPTS	42	at NE, 10/8/23	19	vs TB, 10/1/23	
NET PASSING YARDS	341	at HOU, 10/15/23	127	vs TB, 10/1/23	
PASS ATTEMPTS	51	at HOU, 10/15/23	26	at NE, 10/8/23	
PASS COMPLETIONS	33	at HOU, 10/15/23	18	at NE, 10/8/23	
INTERCEPTIONS	1	4x, Last at HOU, 10/15/23	0	2x, Last at NE, 10/8/23	
TIMES SACKED	4	3x, Last at GB, 9/24/23	2	2x, Last at HOU, 10/15/23	
PUNTS	7	2x, Last at NE, 10/8/23	3	at HOU, 10/15/23	
PENALTIES	12	at NE, 10/8/23	3	at CAR, 9/18/23	
PENALTY YARDS	102	at GB, 9/24/23	32	at CAR, 9/18/23	
FUMBLES	2	2x, Last vs TB, 10/1/23	0	3x, Last at NE, 10/8/23	
FUMBLES LOST	2	vs TB, 10/1/23	0	3x, Last at NE, 10/8/23	
TOUCHDOWNS	4	at NE, 10/8/23	0	vs TB, 10/1/23	
RUSHING	2	at CAR, 9/18/23	0	4x, Last at HOU, 10/15/23	
PASSING	2	at NE, 10/8/23	0	2x, Last vs TB, 10/1/23	
RETURNS	1	2x, Last at NE, 10/8/23	0	4x, Last at HOU, 10/15/23	
TIME OF POSSESSION	39:24	at NE, 10/8/23	27:25	at GB, 9/24/23	

OPPONENTS					
Category		High		Low	
POINTS	26	vs TB, 10/1/23	0	at NE, 10/8/23	
TOTAL FIRST DOWNS	21	2x, Last vs TB, 10/1/23	8	at NE, 10/8/23	
RUSHING FIRST DOWNS	7	at HOU, 10/15/23	1	at NE, 10/8/23	
PASSING FIRST DOWNS	13	2x, Last vs TB, 10/1/23	4	at NE, 10/8/23	
PENALTY FIRST DOWNS	3	4x, Last at HOU, 10/15/23	2	2x, Last vs TB, 10/1/23	
3RD DOWN CONVERSIONS	8	2x, Last vs TB, 10/1/23	1	at NE, 10/8/23	
4TH DOWN CONVERSIONS	1	2x, Last at GB, 9/24/23	0	3x, Last vs NE, 10/8/23	
TOTAL NET YARDS	353	vs TB, 10/1/23	156	at NE, 10/8/23	
TOTAL PLAYS	71	at GB, 9/24/23	51	at NE, 10/8/23	
NET RUSHING YARDS	120	at HOU, 10/15/23	45	at NE, 10/8/23	
RUSHING ATTEMPTS	33	vs TB, 10/1/23	18	at NE, 10/8/23	
NET PASSING YARDS	245	at GB, 9/24/23	111	at NE, 10/8/23	
PASS ATTEMPTS	44	at GB, 9/24/23	27	at HOU, 10/15/23	
PASS COMPLETIONS	25	vs TB, 10/1/23	13	at HOU, 10/15/23	
INTERCEPTIONS	3	vs TEN, 9/10/23	0	at CAR, 9/18/23	
TIMES SACKED	4	at CAR 9/18/23	1	2x, Last vs TB, 10/1/23	
PUNTS	8	at NE, 10/8/23	3	vs TEN, 9/10/23	
PENALTIES	11	2x, Last vs TB, 10/1/23	3	at HOU, 10/15/23	
PENALTY YARDS	91	vs TB, 10/1/23	29	at HOU, 10/15/23	
FUMBLES	2	at NE, 10/8/23	0	4x, Last at HOU, 10/15/23	
FUMBLES LOST	1	2x, Last at NE, 10/8/23	0	4x, Last at HOU, 10/15/23	
TOUCHDOWNS	3	vs TB, 10/1/23	0	2x, Last at NE, 10/8/23	
RUSHING	1	at GB, 9/24/23	 0	4x, Last at NE, 10/8/23	
PASSING	3	vs TB, 10/1/23	 0	2x, Last at NE, 10/8/23	
RETURNS	0		 0	6x, Last at HOU, 10/15/23	
TIME OF POSSESSION	32:35	at GB, 9/24/23	 20:26	at NE, 10/8/23	

CATEGORY	SAINTS			OPPOI	NENTS	
PASS ATTEMPTS	50	Derek Carr	at HOU, 10/15/23	44	Jordan Love	at GB, 9/24/23
PASS COMPLETIONS	32	Derek Carr	at HOU, 10/15/23	25	B. Mayfield	vs TB, 10/1/23
ROSS PASSING YARDS	353	Derek Carr	at HOU, 10/15/23	259	Jordan Love	vs TEN, 9/10/23
COMPLETION PERCENTAGE	69.7%	Derek Carr	vs TEN, 9/10/23	78.1%	B. Mayfield	vs TB, 10/1/23
OUCHDOWN PASSES	2	Derek Carr	at NE, 10/8/23	3	B. Mayfield	vs TB, 10/1/23
ASSES HAD INTERCEPTED	1	D. Carr (3x) / J. Winston	4x, Last at HOU, 10/15/23	3	Ryan Tannehill	vs TEN, 9/10/23
USHING ATTEMPTS	22	Alvin Kamara	at NE, 10/8/23	15	D. Henry/ R. White	2x, Last vs TB, 10/1/23
ARDS RUSHING	80	Alvin Kamara	at NE, 10/8/23	63	Derrick Henry	vs TEN, 9/10/23
RUSHING TOUCHDOWNS	2	Tony Jones Jr.	at CAR 9/18/23	1	Jordan Love	at GB, 9/24/23
ONGEST RUN FROM SCRIMMAGE	19	T. Hill/ T. Jones Jr.	2x, Last at GB, 9/24/23	24	Jordan Love	at GB, 9/24/23
ECEPTIONS	13	Alvin Kamara	vs TB, 10/1/23	8	Chris Godwin	vs TB, 10/1/23
ECEIVING YARDS	112	Chris Olave	vs TEN, 9/10/23	114	Chris Godwin	vs TB, 10/1/23
ECEIVING TOUCHDOWNS	1	R. Shaheed (2x)/ J. Graham/ C. Olave/ F. Moreau	5x, Last at HOU, 10/15/23	1	en/ R. Doubs/ D. Thompkins, C. Otton, T. Palmer/ D. Schultz, R.	4x, Last at HOU, 10/15/23
ONGEST PASS RECEPTION	51	R. Shaheed	at HOU, 10/15/23	46	Derrick Henry	vs TEN, 9/10/23
OTAL YARDS FROM SCRIMMAGE	112	Chris Olave	vs TEN, 9/10/23	119	Derrick Henry	vs TEN, 9/10/23
IELD GOALS	3	Blake Grupe (2x)	2x, Last vs TB, 10/1/23	5	Nick Folk	vs TEN, 9/10/23
ONGEST FIELD GOAL ATTEMPT	54	Blake Grupe	at NE, 10/8/23	54	Eddie Pineiro	at CAR, 9/18/23
ONGEST FIELD GOAL MADE	54	Blake Grupe	at NE, 10/8/23	54	Eddie Pineiro	at CAR, 9/18/23
UNTS	7	Lou Hedley (2x)	2x, Last at NE, 10/8/23	8	Bryce Baringer	at NE, 10/8/23
ONGEST PUNT	55	Lou Hedley	at NE, 10/8/23	63	J. Camarda/ C. Johnston	2x, Last at HOU, 10/15/23
ONGEST PUNT RETURN	76	Rashid Shaheed	at GB, 9/24/23	14	Kearis Jackson	vs TEN, 9/10/23
ONGEST KICKOFF RETURN	27	Rashid Shaheed	vs TEN, 9/10/23	24	Keisean Nixon	at GB, 9/24/23
ACKLES	11	Pete Werner	at GB, 9/24/23	15	Blake Cashman	at HOU,10/15/23
NTERCEPTIONS	1	Lattimore, P. Adebo / L. Johnson Jr./ I. Yiadom/ T. Mathieu, P. We	6x, Last at HOU, 10/15/23	1	A. Hooker/ V. Bell/ D. Delaney/ Steven Nelson	4x, Last at HOU, 10/15/23
ONGEST INTERCEPTION RETURN	27	Tyrann Mathieu	at NE, 10/8/23	11	Vonn Bell	at CAR, 9/18/23
LONGEST FUMBLE RETURN	0	P. Adebo/ C. Jordan	2x, Last at NE, 10/8/23	0	A. Hooker/ V. Vea, A. Winfield	2x, Last vs TB, 10/1/23

2023 BIG GAMES

SAINTS					
300-Yard Passers		100-Yard Rushers		100-Yard Receivers	
Derek Carr			112	Chris Olave	vs TEN, 9/10/23
Derek Carr			104	Chris Olave	at GB, 9/24/23
		·			
OPPONENTS					
300-Yard Passers		100-Yard Rushers		100-Yard Receivers	
			114	Objects Objects	
			114	Chris Godwin	vs TB, 10/1/23
	1		114	Chris Godwin	vs 1B, 10/1/23
			114	Chris Goawin	vs TB, 10/1/23
			114	Chris Godwin	vs 1B, 10/1/23
			114	Criss Godwin	vs 1B, 10/1/23

2023 NEW ORLEANS SAINTS SUPPLEMENTAL STATISTICS

DRIVE ENGINEERING

SAIN	TS														
Date	Орр.	Drives	TD	FG	Miss FG	Punt	Bk Punt	Fumble	INT	Downs	Safety	Half	Game	Off.Pts.	Score Pct.
9/10	TEN	12	1	3	0	5	0	1	1	0	0	0	0	16	33.3%
9/18	@CAR	11	2	2	0	5	0	0	1	0	0	0	1	20	36.4%
9/24	@GB	10	1	1	1	7	0	0	0	0	0	0	0	10	20.0%
10/1	TB	11	0	3	0	4	0	2	1	0	0	1	0	9	27.3%
10/8	@NE	14	3	2	0	7	0	0	0	0	0	1	1	27	35.7%
10/15	@HOU	10	1	2	2	3	0	0	1	1	0	0	0	13	30.0%
10/19	JAX	0	0	0	0	0	0	0	0	0	0	0	0	0	#DIV/0!
10/29	@IND	0	0	0	0	0	0	0	0	0	0	0	0	0	#DIV/0!
11/5	CHI	0	0	0	0	0	0	0	0	0	0	0	0	0	#DIV/0!
11/12	@MIN	0	0	0	0	0	0	0	0	0	0	0	0	0	#DIV/0!
11/26	@ATL	0	0	0	0	0	0	0	0	0	0	0	0	0	#DIV/0!
12/3	DET	0	0	0	0	0	0	0	0	0	0	0	0	0	#DIV/0!
12/10	CAR	0	0	0	0	0	0	0	0	0	0	0	0	0	#DIV/0!
12/17	NYG	0	0	0	0	0	0	0	0	0	0	0	0	0	#DIV/0!
12/21	@LAR	0	0	0	0	0	0	0	0	0	0	0	0	0	#DIV/0!
12/31	@TB	0	0	0	0	0	0	0	0	0	0	0	0	0	#DIV/0!
TBD	ATL	0	0	0	0	0	0	0	0	0	0	0	0	0	#DIV/0!
То	tals	68	8	13	3	31	0	3	4	1	0	2	2	95	30.9%

OPPO	ONENT	'S													
Date	Орр.	Drives	TD	FG	Miss FG	Punt	Bk Punt	Fumble	INT	Downs	Safety	Half	Game	Off.Pts.	Score Pct.
9/10	TEN	12	0	5	0	3	1	0	3	0	0	0	0	15	41.7%
9/18	@CAR	11	1	3	0	5	0	1	0	0	0	1	0	17	36.4%
9/24	@GB	12	2	1	0	4	0	0	1	2	0	1	1	18	25.0%
10/1	TB	11	3	2	0	0	0	0	1	0	0	0	1	26	45.5%
10/8	@NE	14	0	0	1	8	0	1	2	2	0	0	0	0	0.0%
10/15	@HOU	12	2	2	0	5	0	0	1	0	0	1	1	20	33.3%
10/19	JAX	0	0	0	0	0	0	0	0	0	0	0	0	0	#DIV/0!
10/29	@IND	0	0	0	0	0	0	0	0	0	0	0	0	0	#DIV/0!
11/5	CHI	0	0	0	0	0	0	0	0	0	0	0	0	0	#DIV/0!
11/12	@MIN	0	0	0	0	0	0	0	0	0	0	0	0	0	#DIV/0!
11/26	@ATL	0	0	0	0	0	0	0	0	0	0	0	0	0	#DIV/0!
12/3	DET	0	0	0	0	0	0	0	0	0	0	0	0	0	#DIV/0!
12/10	CAR	0	0	0	0	0	0	0	0	0	0	0	0	0	#DIV/0!
12/17	NYG	0	0	0	0	0	0	0	0	0	0	0	0	0	#DIV/0!
12/21	@LAR	0	0	0	0	0	0	0	0	0	0	0	0	0	#DIV/0!
12/31	@TB	0	0	0	0	0	0	0	0	0	0	0	0	0	#DIV/0!
TBD	ATL	0	0	0	0	0	0	0	0	0	0	0	0	0	#DIV/0!
То	tals	72	8	13	1	25	1	2	8	4	0	3	3	96	29.2%

INSIDE THE RED ZONE

	SAINTS Date Opp. No. TD FG MFG INT Fumble Downs Punt Half End Reg Game TD% Score Pct. Points														
Date	Opp.	No.	TD	FG	MFG	INT	Fumble	Downs	Punt	Half	End Reg	Game	TD%	Score Pct.	Points
9/10	TEN	4	1	2	0	0	0	0	0	0	0	1	25%	75%	13
9/18	@CAR	4	2	2	0	0	0	0	0	0	0	0	50%	!00%	20
9/24	@GB	2	1	1	0	0	0	0	0	0	0	0	50%	100%	10
10/1	TB	2	0	2	0	0	0	0	0	0	0	0	0%	100%	6
10/8	@NE	4	3	0	0	0	0	0	0	0	0	1	75%	75%	21
10/15	@HOU	3	0	1	1	0	0	1	0	0	0	0	0%	33.33%	3
10/19	JAX	0	0	0	0	0	0	0	0	0	0	0	0	0	0
10/29	@IND	0	0	0	0	0	0	0	0	0	0	0	0	0	0
11/5	CHI	0	0	0	0	0	0	0	0	0	0	0	0	0	0
11/12	@MIN	0	0	0	0	0	0	0	0	0	0	0	0	0	0
11/26	@ATL	0	0	0	0	0	0	0	0	0	0	0	0	0	0
12/3	DET	0	0	0	0	0	0	0	0	0	0	0	0	0	0
12/10	CAR	0	0	0	0	0	0	0	0	0	0	0	0	0	0
12/17	NYG	0	0	0	0	0	0	0	0	0	0	0	0	0	0
12/21	@LAR	0	0	0	0	0	0	0	0	0	0	0	0	0	0
12/31	@TB	0	0	0	0	0	0	0	0	0	0	0	0	0	0
TBD	ATL	0	0	0	0	0	0	0	0	0	0	0	0	0	0
То	tals	19	7	8	1	0	0	1	0	0	0	2	36.8%	78.9%	73

OPP	DNENT	S													
Date	Opp.	No.	TD	FG	MFG	INT	Fumble	Downs	Punt	Half	End Reg	Game	TD%	Score Pct.	Points
9/10	TEN	3	0	3	0	0	0	0	0	0	0	0	0%	100%	9
9/18	@CAR	3	1	1	0	0	1	0	0	0	0	0	33.33%	66.67%	11
9/24	@GB	3	2	0	0	0	0	1	0	0	0	0	66.67%	66.67%	15
10/1	TB	4	3	1	0	0	0	0	0	0	0	0	75%	100%	26
10/8	@NE	0	0	0	0	0	0	0	0	0	0	0	0	0	0
10/15	@HOU	4	2	2	0	0	0	0	0	0	0	0	50%	100%	20
10/19	JAX	0	0	0	0	0	0	0	0	0	0	0	0	0	
10/29	@IND	0	0	0	0	0	0	0	0	0	0	0	0	0	
11/5	CHI	0	0	0	0	0	0	0	0	0	0	0	0	0	
11/12	@MIN	0	0	0	0	0	0	0	0	0	0	0	0	0	
11/26	@ATL	0	0	0	0	0	0	0	0	0	0	0	0	0	
12/3	DET	0	0	0	0	0	0	0	0	0	0	0	0	0	
12/10	CAR	0	0	0	0	0	0	0	0	0	0	0	0	0	
12/17	NYG	0	0	0	0	0	0	0	0	0	0	0	0	0	
12/21	@LAR	0	0	0	0	0	0	0	0	0	0	0	0	0	
12/31	@TB	0	0	0	0	0	0	0	0	0	0	0	0	0	
TBD	ATL	0	0	0	0	0	0	0	0	0	0	0	0	0	
To	tals	17	8	7	0	0	1	1	0	0	0	0	47.1%	88.2%	81

2023 NEW ORLEANS SAINTS SCORING PLAYS

SAINTS	SCO	RING	PLAYS					
Орр	Qtr	Time		Plays	Yards	Time	Saints	Opp.
vs TEN	1	10:18	B. Grupe 26 yd. Field Goal	9	67	3:22	3	3
vs TEN	2	7:37	B. Grupe 33 yd. Field Goal	7	14	2:!7	6	6
vs TEN	3		B. Grupe 52 yd. Field Goal	7	60	3:30	9	9
vs TEN	3		R. Shaheed 19 yd. pass from D. Carr	5	33	1:45	16	9
at CAR	1		B. Grupe 28 yd. Field Goal	15	65	6:28	3	3
at CAR	2		B. Grupe 23 yd. Field Goal	12	51	4:23	6	3
at CAR	3		T. Jones Jr. 2 yd run	10	75	6:14	13	6
at CAR	4	3:14	T. Jones Jr. 2 yd run	6	79	2:16	20	9
at GB	1		J. Graham 8 yd. pass from D. Carr	9	56	4:04	7	0
at GB	2		R. Shaheed 76 yd. Punt Return				14	0
at GB	2		B. Grupe 25 yd. Field Goal	14	82	4:24	17	0
vs TB	1		B. Grupe 37 yd. Field Goal	11	56	5:40	3	0
vs TB	3		B. Grupe 32 yd. Field Goal	12	57	7:09	6	14
vs TB	4	8:29	B. Grupe 44 yd. Field Goal	14	49	5:02	9	17
at NE	1	7:02	T. Mathieu 27 yd. interception return				7	0
at NE	2		A. Kamara 2 yd. run	8	62	4:16	14	0
at NE	2		C. Olave 5 yd. pass from D. Carr	5	59	2:35	21	0
at NE	3		B. Grupe 54 yd. Field Goal	4	6	2:26	24	0
at NE	4		F. Moreau 6 yd pass from D. Carr	6	31	3:04	31	0
at NE	4	5:43	B. Grupe 53 yd. Field Goal	4	2	1:32	34	0
at HOU	1		R. Shaheed 34 yd. pass from D. Carr	9	75	3:28	7	7
at HOU	2		B. Grupe 48 yd. Field Goal	13	46	2:38	10	17
at HOU	3		B. Grupe 45 yd. Field Goal	10	48	4:44	13	20
Scoring I	otals:	10 IDs	5 pass, 3 rush, 2 return, 0 safeties), 13 FGs - 109 pts					

OPPON	ENT:	SCOR	NG PLAYS					
Орр	Qtr	Time		Plays	Yards	Time	Saints	Opp.
vs TEN	1	13:40	N. Folk 50 yd. Field Goal	4	-8	1:16	0	3
vs TEN	1		N. Folk 27 yd. Field Goal	11	66	7:11	3	6
vs TEN	2		N. Folk 31 yd. Field Goal	7	57	2:49	6	9
vs TEN	4		N. Folk 45 yd. Field Goal	12	48	5:11	16	12
vs TEN	4		N. Folk 29 yd. Field Goal	9	62	4:25	16	15
at CAR	1	7:04	E. Piniero 52 yd. Field Goal	9	31	4:53	0	3
at CAR	3	9:10	E. Pineiro 54 yd. Field Goal	4	5	1:15	6	6
at CAR	4		E. Pineiro 36 yd. Field Goal	11	62	7:17	13	9
at CAR	4	1:16	A. Thielen 3 yd. pass from B. Young (B. young- A. Thielen Pass)	11	75	1:58	20	17
at GB	4	11:00	A Carlson 38 yd. Field Goal	7	46	1:50	17	3
at GB	4		J. Love 1 yd. run (J. Love- S. Toure Pass)	7	80	1:29	17	11
at GB	4	2:56	R. Doubs 8 yd. pass from J. Love	9	80	2:27	17	18
vs TB	2	5:19	C. Otton 4 yd. pass from B. Mayfield	17	87	8:51	3	7
vs TB	2	0:19	T. Palmer 1 yd. pass from B. Mayfield	2	6	0:10	3	14
vs TB	4	13:31	C. McLaughlin 51 yd. Field Goal	6	42	2:18	6	17
vs TB	4		D. Thompkins 5 yd. pass from B. Mayfield (Pass Failed)	10	75	4:45	9	23
vs TB	4	2:24	C. McLaughlin 28 yd. Field Goal	4	9	0:58	9	26
at HOU	1		D. Schultz 1 yd. pass from C.J. Stroud	6	59	2:15	0	7
at HOU	2	10:28	K. Fairbairn 24 yd. Field Goal	11	70	4:45	7	10
at HOU	2		R. Woods 6 yd. pass from C.J. Stroud	10	65	6:11	7	17
at HOU	3		K. Fairbairn 22 yd. Field Goal	6	46	2:09	10	20
Scoring	Fotals:	8 TDs	(7 pass, 1 rush, 0 returns, 0 safeties), 13 FGs - 96 pts					

GOAL-TO-GO SITUATIONS

SAINTS															
Date	Opp.	No.	TD	FG	MFG	INT	Fumble	Downs	Punt	Half	End Reg	Game	TD%	Score Pct.	Points
9/10	TEN	1	0	0	0	0	0	0	0	0	0	1	0.0%	0.0%	0
9/18	@CAR	3	2	1	0	0	0	0	0	0	0	0	66.7%	100.0%	17
9/24	@GB	1	0	1	0	0	0	0	0	0	0	0	0.0%	100.0%	3
10/1	TB	0	0	0	0	0	0	0	0	0	0	0			0
10/8	@NE	3	3	0	0	0	0	0	0	0	0	0	100.0%	100.0%	21
10/15	@HOU	0	0	0	0	0	0	0	0	0	0	0			0
10/19	JAX														
10/29	@IND														
11/5	CHI														
11/12	@MIN														
11/26	@ATL														
12/3	DET														
12/10	CAR														
12/17	NYG														
12/21	@LAR														
12/31	@TB														
TBD	ATL														
Tota	ıls	8	5	2	0	0	0	0	0	0	0	1	62.5%	87.5%	41

OPPONE	NTS														
Date	Opp.	No.	TD	FG	MFG	INT	Fumble	Downs	Punt	Half	End Reg	Game	TD%	Score Pct.	Points
9/10	TEN	0	0	0	0	0	0	0	0	0	0	0			0
9/18	@CAR	1	1	0	0	0	0	0	0	0	0	0	100.0%	100.0%	8
9/24	@GB	1	1	0	0	0	0	0	0	0	0	0	100.0%	100.0%	8
10/1	TB	3	3	0	0	0	0	0	0	0	0	0	100.0%	100.0%	20
10/8	@NE	0	0	0	0	0	0	0	0	0	0	0			0
10/15	@HOU	3	2	1	0	0	0	0	0	0	0	0	66.7%	100.0%	17
10/19	JAX														
10/29	@IND														
11/5	CHI														
11/12	@MIN														
11/26	@ATL														
12/3	DET														
12/10	CAR														
12/17	NYG														
12/21	@LAR														
12/31	@TB														
TBD	ATL														
Tota	ls	8	7	1	0	0	0	0	0	0	0	0	87.5%	100.0%	53

		TAKE	AWAYS		GIVE	AWAY	S		
		INT	Fum	Total	INT	Fum	Total	+/-	Rec
9/10	TEN	3	0	3	1	1	2	1	W
9/18	@CAR	0	1	1	1	0	1	0	W
9/24	@GB	1	0	1	0	0	0	1	L
10/1	TB	1	0	1	1	2	3	-2	L
10/8	@NE	2	1	3	0	0	0	3	W
10/15	@HOU	1	0	1	1	1	2	-1	L
10/19	JAX								
10/29	@IND								
11/5	CHI								
11/12	@MIN								
11/26	@ATL								
12/3	DET								
12/10	CAR								
12/17	NYG								
12/21	@LAR								
12/31	@TB								
TBD	ATL								
Tota	ls	8	2	10	4	4	8	2	(3-3)

3rd DOW	N CON	/ERSION	IS
SAINTS			
3rd &	Made	Att.	Percent
1	6	9	66.7%
2	5	7	60.0%
3	4	6	66.7%
4	2	6	33.3%
5	3	5	60.0%
6	3	6	50.0%
7	5	8	62.5%
8	3	8	37.5%
9	1	11	9.1%
10+	3	23	13.0%
Totals	35	89	39.3%

OPPONE	NTS		
3rd &	Made	Att.	Percent
1	4	7	57.1%
2	1	5	20.0%
3	2	7	28.6%
4	5	7	71.4%
5	2	8	25.0%
6	4	9	44.4%
7	3	7	42.9%
8	1	4	25.0%
9	0	5	0.0%
10+	5	25	20.0%
Totals	27	84	32.1%

BLOCKS				
	FGs	PATs	Punts	Total
Saints	0	0	1	1
Opp.	0	0	0	0

4th DOWN CONVERSIONS												
	Made	Att.	Pct.									
Saints Opp.	2	5	40.0%									
Орр.	1	6	16.7%									

SCORING BY QUARTERS

SAINTS								OPPONE	NTS						
Date	Орр.	1st	2nd	3rd	4th	ОТ	Total	Date	Орр.	1st	2nd	3rd	4th	OT	Total
9/10	TEN	3	3	10	0		16	9/10	TEN	6	3	0	6		15
9/18	@CAR	3	3	7	7		20	9/18	@CAR	3	0	3	11		17
9/24	@GB	7	10	0	0		17	9/24	@GB	0	0	0	18		18
10/1	TB	3	0	3	3		9	10/1	TB	0	14	0	12		26
10/8	@NE	7	14	3	10		34	10/8	@NE	0	0	0	0		0
10/15	@HOU	7	3	3	0		13	10/15	@HOU	7	10	3	0		20
10/19	JAX						0	10/19	JAX						0
10/29	@IND						0	10/29	@IND						0
11/5	CHI						0	11/5	CHI						0
11/12	@MIN						0	11/12	@MIN						0
11/26	@ATL						0	11/26	@ATL						0
12/3	DET						0	12/3	DET						0
12/10	CAR						0	12/10	CAR						0
12/17	NYG						0	12/17	NYG						0
12/21	@LAR						0	12/21	@LAR						0
12/31	@TB						0	12/31	@TB						0
TBD	ATL						0	TBD	ATL						0
Totals		30	33	26	20	0	109	Totals		16	27	6	47	0	96

2023 NEW ORLEANS SAINTS TURNOVER TABLE

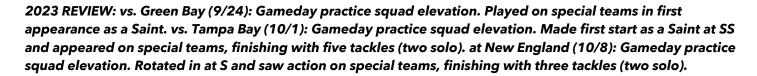
Inn		SIVEAWAYS Turnover	Spot*	Result
Opp vs TEN		R. Tannehill intercepted by M. Lattimore	NO 41	Punt
vs TEN		R. Tannehill intercepted by M. Maye	NO 1	Field Goal
vs TEN		R. Tannehill intercepted by M. Maye	_	Touchdown
at CAR		B. Young fumble (C. Granderson), recovered by P. Adebo	NO 23	
		J. Love intercepted by L. Johnson Jr.	NO 38	Punt
at GB				Punt
vs TB		B. Mayfield intercepted by I. Yiadom	NO 1	Fumble
at NE		M. Jones intercepted by T. Mathieu, returned for 27 yd. Touchdown	NE 27	Touchdown
at NE		M. Jones fumble (aborted), recovered by C. Jordan	NE 29	Field Goal
at NE		M. Jones intercepted by P. Werner	NE 31	Touchdown
at HOU	1	C.J. Stroud intercepted by Z. Baun	NO 45	Fumble
Sointe T	okoo	way Totals: 10 Takeaways (8 interceptions, 2 fumbles, 0 muffed kicks), 27 poin	to (2 TDc 2 F	
		AWAYS	15 (3 105, 2 1	·G)
Орр	Qtr	Turnover	Spot*	Result
vs TEN	1	R. Shaheed fumble (A. Hooker), recovered by A. Hooker	NO 24	Field Goal
vs TEN	2	D. Carr intercepted by A. Hooker	TEN 12	End of Half
at CAR	2	D. Carr intercepted by V. Bell	NO 37	Fumble
vs TB	2	A. Prentice fumble (A. Winfield), recovered by A. Winfield	NO 6	Touchdown
vs TB	4	D. Carr fumble (V. Vea), recovered by L. Hall	NO 19	Field Goal
vs TB vs TB		J. Winston intercepted by D. Delaney		Field Goal End of Game
vs TB	4	J. Winston intercepted by D. Delaney	TB 42	
	4	J. Winston intercepted by D. Delaney Z. Baun fumble (N. Collins), recovered by T. Howard	TB 42	End of Game Touchdown
vs TB at HOU	4	J. Winston intercepted by D. Delaney	TB 42 HOU 45	End of Game
vs TB at HOU	4	J. Winston intercepted by D. Delaney Z. Baun fumble (N. Collins), recovered by T. Howard	TB 42 HOU 45	End of Game Touchdown
vs TB at HOU	4	J. Winston intercepted by D. Delaney Z. Baun fumble (N. Collins), recovered by T. Howard	TB 42 HOU 45	End of Game Touchdown
vs TB at HOU	4	J. Winston intercepted by D. Delaney Z. Baun fumble (N. Collins), recovered by T. Howard	TB 42 HOU 45	End of Game Touchdown
vs TB at HOU	4	J. Winston intercepted by D. Delaney Z. Baun fumble (N. Collins), recovered by T. Howard	TB 42 HOU 45	End of Game Touchdown
/s TB at HOU	4	J. Winston intercepted by D. Delaney Z. Baun fumble (N. Collins), recovered by T. Howard	TB 42 HOU 45	End of Game Touchdown
/s TB at HOU	4	J. Winston intercepted by D. Delaney Z. Baun fumble (N. Collins), recovered by T. Howard	TB 42 HOU 45	End of Game Touchdown
vs TB at HOU	4	J. Winston intercepted by D. Delaney Z. Baun fumble (N. Collins), recovered by T. Howard	TB 42 HOU 45	End of Game Touchdown
vs TB at HOU	4	J. Winston intercepted by D. Delaney Z. Baun fumble (N. Collins), recovered by T. Howard	TB 42 HOU 45	End of Game Touchdown
vs TB at HOU	4	J. Winston intercepted by D. Delaney Z. Baun fumble (N. Collins), recovered by T. Howard	TB 42 HOU 45	End of Game Touchdown
vs TB at HOU	4	J. Winston intercepted by D. Delaney Z. Baun fumble (N. Collins), recovered by T. Howard	TB 42 HOU 45	End of Game Touchdown
vs TB at HOU	4	J. Winston intercepted by D. Delaney Z. Baun fumble (N. Collins), recovered by T. Howard	TB 42 HOU 45	End of Game Touchdown
vs TB at HOU	4	J. Winston intercepted by D. Delaney Z. Baun fumble (N. Collins), recovered by T. Howard	TB 42 HOU 45	End of Game Touchdown
vs TB at HOU	4	J. Winston intercepted by D. Delaney Z. Baun fumble (N. Collins), recovered by T. Howard	TB 42 HOU 45	End of Game Touchdown
vs TB at HOU	4	J. Winston intercepted by D. Delaney Z. Baun fumble (N. Collins), recovered by T. Howard	TB 42 HOU 45	End of Game Touchdown
vs TB at HOU	4	J. Winston intercepted by D. Delaney Z. Baun fumble (N. Collins), recovered by T. Howard	TB 42 HOU 45	End of Game Touchdown

Opponent Takeaway Totals: 8 Takeaways (4 interceptions, 4 fumbles, 0 muffed kicks), 20 points (2 TDs, 2 FGs)
*Spot where the turnover was made

24 Johnathan Abram

Pos.: S Ht.: 6-0 Wt.: 205 Exp.: 5 College: Mississippi State

Regular Season Career GP/GS: (46/37); 2023: (3/1)



ADDITIONAL STATS: Special Teams Tackles - (2020, 7), (2021, 2), (2022, 2); Total: 11.

CAREER HIGHS: Tackles – 13, at Carolina (9/13/20); Solo Tackles – 9 (2x), last vs. LA Chargers (9/11/22); Fumble Recoveries – 1 (2x), last vs. Philadelphia (10/24/21); Special Teams Tackles – 3, at LA Chargers (11/8/20); Passes Defensed – 1 (14x), last at NY Jets (1/1/23); Interceptions – 1 (3x), last at Denver (10/17/21).

24 S J	24 S Jonathan Abram														
Date	Орр.	GP	ST	Solo	Ast	Total	Sac	k/Yds	INT	Yds	PD	FF	FR		
9/24	@GB	Χ		0	0	0	0.0	0.0	0	0	0	0	0		
10/1	ТВ	X	Х	1	4	5	0.0	0.0	0	0	0	0	0		
10/8	@ NE	Х		2	1	3	0.0	0.0	0	0	0	0	0		
2023	Season	3	1	3	5	8	0.0	0.0	0	0	0	0	0		
Saints	s Career	3	1	3	5	8	0.0	0.0	0	0	0	0	0		
Caree	r Totals	46	37	165	99	264	0.0	0.0	3	35	14	0	2		

29 Paulson Adebo

Pos.: CB Ht.: 6-1 Wt.: 192 Exp.: 3 College: Stanford

Regular Season Career GP/GS: (34/33); 2023: (4/4)

2023 REVIEW: vs. Tennessee (9/10): Started at LCB. Recorded two solo tackles, a pass defense, and delivered a crucial interception off QB Ryan Tannehill in the second half, as the secondary helped force Tannehill to have a career-low 28.8 passer rating. at Carolina (9/18): Started at LCB and recorded four tackles (three solo) and had his first career fumble recovery off a strip sack by DE Carl Granderson. at Green Bay (9/24): Inactive (hamstring). vs. Tampa Bay (10/1): Inactive (hamstring). at New England (10/8): Started at LCB, recording three solo tackles and two pass breakups. Helped lead the Saints defense to a 34-0 shutout win against the Patriots in their own stadium in franchise history with New Orleans surrendering only 111 net passing yards. at Houston (10/15): Started at LCB, recording one solo tackles.

ADDITIONAL STATS: Special Teams Tackles - (2021, 3); Total: 3.

CAREER HIGHS: Tackles – 8 (3x), last vs. Las Vegas (10/30/22); Solo Tackles – 8, vs. Minnesota (10/2/22); Special Teams Tackles – 1 (2x), last vs. Miami (12/27/21); Passes Defensed – 2 (3x), last at New England (10/8/23); Interceptions – 1 (4x), last at Tennessee (9/10/23); Fumble Recoveries – 1, at Carolina (9/18/23).





29 CB	Paulson A	debo											
Date	Орр.	GP	GP ST Solo Ast Total Sack/Yds INT/Yds PD FF FR									FR	
9/10	TEN	X	X	2	0	2	0.0	0.0	1	0	1	0	0
9/18	@ CAR	X	X	3	1	4	0.0	0.0	0	0	0	0	1
9/24	@GB						ı	nactive	,				
10/1	TB						ı	nactive	•				
10/8	@ NE	X	X	3	0	3	0.0	0.0	0	0	2	0	0
10/15	@ HOU	X	X	1	0	1	0.0	0.0	0	0	0	0	0
2023	Season	4	4 4 9 1 10 0.0 0.0 1 0 3 0 1										
Caree	er Totals	34	34 33 114 19 133 0.0 0.0 4 50 18 0 1										

0 Ugo Amadi

Pos.: S Ht.: 5-9 Wt.: 205 Exp.: 5 College: Oregon

Regular Season Career GP/GS: (56/12); 2023: (6/0)

2023 REVIEW: vs. Tennessee (9/10): Rotated in at nickel in his first game action with the Black and Gold and recorded one pass defense. at Carolina (9/18): Played on special teams. at Green Bay (9/24): Played on special teams. vs. Tampa Bay (10/1): Played on special teams. at New England (10/8): Played at S and on special teams. at Houston (10/15): Appeared on special teams.

ADDITIONAL STATS: Special Teams Tackles - (2019, 10), (2020, 5), (2021, 3), (2022, 1); Total: 19.

CAREER HIGHS: Tackles – 9, vs. Jacksonville (10/31/21); Solo Tackles – 8 (2x), last vs. Jacksonville (10/31/21); Special Teams Tackles – 2, vs. Arizona (12/22/19); Passes Defensed – 2 (4x), last at Houston (12/21/21); Interceptions – 1, vs. Detroit (1/2/22).

0 S Ug	o Amadi												
Date	Орр.	GP	ST	Solo	Ast	Total	Sac	k/Yds	INT	Mds	PD	FF	FR
9/10	TEN	Χ		0	0	0	0.0	0.0	0	0	1	0	0
9/18	@CAR	Χ		0	0	0	0.0	0.0	0	0	0	0	0
9/24	@GB	Χ		0	0	0	0.0	0.0	0	0	0	0	0
10/1	ТВ	Χ		0	0	0	0.0	0.0	0	0	0	0	0
10/8	@ NE	Χ		0	0	0	0.0	0.0	0	0	0	0	0
10/15	@HOU	Χ		0	0	0	0.0	0.0	0	0	0	0	0
2023	Season	6	0	0	0	0	0.0	0.0	0	0	1	0	0
Saints	Career	6	0	0	0	0	0.0	0.0	0	0	1	0	0
Caree	r Totals	56	12	92	20	112	0.0	0.0	1	12	14	2	0

53 Zack Baun

Pos.: LB Ht.: 6-3 Wt.: 225 Exp.: 4 College: Wisconsin

2

Regular Season Career GP/GS: (51/12); 2023: (6/4)

2023 REVIEW: vs. Tennessee (9/10): Started at SLB and played on special teams. Put his hands on the ball to set up a one-yard punt. at Carolina (9/18): Started at SLB and played on special teams. at Green Bay (9/24): Rotated in at SLB and on special teams. vs. Tampa Bay (10/1): Started at SLB and played on special teams. Finished with four tackles (3 solo). at New England (10/8): Played in his 50th NFL game, rotating in at LB and on special teams.

at Houston (10/15): Started at SLB, finishing with five tackles (2 solo), his first career pass breakup, and recorded his first career interception off QB CJ Stroud, also losing a fumble on the interception return.

ADDITIONAL STATS: Special Teams Tackles - (2020, 4), (2021, 8) (2022, 8); Total: 20; Blocked Field Goal Recoveries - (2021, 1).

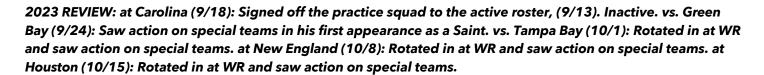
CAREER HIGHS: Tackles – 7 (2x), last vs. Miami (12/27/21); Solo Tackles – 6, last vs. Miami (12/27/21); Special Teams Tackles – 2 (3x), last vs. Cincinnati (10/16/22); Passes Defensed – 1, at Houston (10/15/23); Interceptions – 1, at Houston (10/15/23).

53 LB 2	Zack Baun												
Date	Орр.	GP	ST	Solo	Ast	Total	Sac	k/Yds	INT.	/Yds	PD	FF	FR
9/10	TEN	Х	Х	0	0	0	0.0	0.0	0	0	0	0	0
9/18	@CAR	Χ	Х	0	0	0	0.0	0.0	0	0	0	0	0
9/24	@GB	Х		0	0	0	0.0	0.0	0	0	0	0	0
10/1	ТВ	Х	Х	3	1	4	0.0	0.0	0	0	0	0	0
10/8	@ NE	Х		0	0	0	0.0	0.0	0	0	0	0	0
10/15	@HOU	Х	Х	2	3	5	0.0	0.0	1	10	1	0	0
2023	Season	6	4	5	4	9	0.0	0.0	1	10	1	0	0
Caree	r Totals	51	12	30	17	47	0.0	0.0	1	10	1	0	0

5 Lynn Bowden Jr.

Pos.: WR Ht.: 6-1 Wt.: 204 Exp.: 3 College: Kentucky

Regular Season Career GP/GS: (15/4); 2023: (4/0)



CAREER HIGHS: Receptions – 8, at Buffalo (1/3/21); Receiving Yards – 82, vs. Kansas City (12/13/20); Long Reception – 22, vs. Kansas City (12/13/22).

5 WR L	ynn Bow	den Jr												
				Receiving										
Date	Орр.	GP	ST	Rec	Yds	Avg.	Lg	TD						
9/18	@CAR		Inactive											
9/24	@GB	Х		0	0	0.0	0	0						
10/1	ТВ	Х		0	0	0.0	0	0						
10/8	@NE	Х		0	0	0.0	0	0						
10/15	@HOU	Х		0	0	0.0	0	0						
2023 S	Season	4	0	0	0	0.0	0	0						
Saints	Career	4	0	0	0	0.0	0	0						
Career	Totals	15	4	28	211	7.5	22	0						



90 Bryan Bresee

Pos.: DT Ht.: 6-5 Wt.: 305 Exp.: R College: Clemson

Regular Season Career GP/GS: (6/0); 2023: (6/0)

2023 REVIEW: vs. Tennessee (9/10): Played at DT in NFL debut, recording one assisted tackle, two QB hurries and a half-sack. at Carolina (9/18): Played at DT and registered a QB hurry. at Green Bay (9/24): Played at DT and on special teams. Registered two solo tackles and a pass defense. vs. Tampa Bay (10/1): Played at DT. Finished with a four tackles (three solo), three stops for loss, a QB hit and his first full sack. at New England (10/8): Rotated in at DT. at Houston (10/15): Rotated in at DT.

CAREER HIGHS: Tackles – 4, vs. Tampa Bay (10/1/23); Solo Tackles – 3, vs. Tampa Bay (10/1/23); Tackles For Loss – 3, vs. Tampa Bay (10/1/23); Sacks – 1, vs. Tampa Bay (10/1/23); Passes Defensed – 1, at Green Bay (9/24/23).

90 DT	Bryan Bre	see											
Date	Орр.	GP	ST	Solo	Ast	Total	Sac	k/Yds	INT	Yds	PD	FF	FR
9/10	TEN	Х		0	1	1	0.5	4.0	0	0	0	0	0
9/18	@CAR	Х		0	0	0	0.0	0.0	0	0	0	0	0
9/24	@GB	Х		2	0	2	0.0	0.0	0	0	1	0	0
10/1	TB	Х		3	1	4	1.0	7.0	0	0	0	0	0
10/8	@ NE	Х		0	0	0	0.0	0.0	0	0	0	0	0
10/15	@HOU	Х		0	0	0	0.0	0.0	0	0	0	0	0
2023	Season	6	0	5	2	7	1.5	11.0	0	0	1	0	0
Caree	r Totals	6	0	5	2	7	1.5	11.0	0	0	1	0	0

4 Derek Carr

Pos.: QB Ht.: 6-3 Wt.: 215 Exp.: 10 College: Fresno State

Regular Season Career GP/GS: (148/148); 2023: (6/6)

yards with a TD and an INT. With his 143rd start since coming into the league in 2014, surpassed Tom Brady for most starts since that season. Carr had completions of 45 yards to WR Chris Olave and 41-yards to WR/RS Rashid Shaheed, bringing his 83 completions of 40-yards or more to sixth in the NFL among active QBs since coming into the league in 2014. His 305 yards brought him to 35,527 career passing yards, ranking 31st all-time in the NFL record books, surpassing Jim Kelly. His 23 completions brought his career total to 3,224, which rank 26th all-time in NFL record books, surpassing Matt Hasselbeck. Carr also became the 37th player to start a contest at the position for New Orleans and the 12th to win his first start with the club. at Carolina (9/18): Started and finished 21-of-36 passing for 228 yards and one interception. With his 228 passing yards, Carr surpassed Alex Smith in all-time passing yards with 35,755, ranking 30th all-time in league history. Monday night's win also marked the fourth time Carr has led a team to a 2-0 start, previously doing so in 2017, 2020, and 2021 as a member of the Raiders. Improved his record as a starter on Monday Night Football to 7-4. at Green Bay (9/24): Started and completed 13-of-18 passes (72.2 pct.) for 103 yards and a TD with a 104.6 passer rating. After being sacked in the third quarter, Suffered shoulder injury and did not return to the game. vs. Tampa Bay (10/1): Started and completed 23-of-37 passes for 127 yards. at New England (10/8): Started at QB and completed 18-for-26 passes (69.2 pct.) for 183 yards, 2 TDs, and a 114.7 passer rating. Carr completed passes to nine different

Saints receivers and improved his record against New England to 2-3 and had his first victory against Patriots at

2023 REVIEW: vs. Tennessee (9/10): Started in Saints debut, completing 23-of-33 passes (69.7 pct.) for 305





Gillette Stadium. Passed Dan Fouts for 24th all-time in completions. at Houston (10/15): Started, finishing 32-of-50 passing (64.0 pct.) for 353 yards, a TD and an interception. Also carried once for two yards for a first down. Tenth-highest passing yardage total of career and highest total to date as a Saint.

CAREER HIGHS: Attempts – 59, at Tampa Bay (10/30/16); Completions – 40, at Tampa Bay (10/30/16); Completion Pct. – 91.20 (31-for-34), vs. Philadelphia (10/24/21); Passing Yards – 513, at Tampa Bay (10/30/16); Long Pass – 87, at LA Chargers (12/31/17); Interceptions – 3 (4x), last at Pittsburgh (12/24/22); Passing TDs – 4 (6x), last vs. Cleveland (9/30/18); Passer Rating – 140.2, vs. San Francisco (12/7/14); Rushes – 7 (2x), last vs. Denver (10/2/22); Rushing Yards – 58, vs. Houston (9/14/14); Long Rush – 41, vs. Houston (9/14/14); Rushing TDs – 1 (6x), last vs. Miami (12/26/20).

4 QB Derek Carr																	
				Passing									Rushing				
Date	Орр.	GP	ST	Comp	Att	Pct.	Yards	TD	INT	Lg	Rating	Att	Yds	Avg.	Lg	TD	
9/10	TEN	Х	Х	23	33	69.7%	305	1	1	45	96.1	3	4	1.3	7	0	
9/18	@CAR	Х	X	21	36	58.3%	228	0	1	45	65.5	3	-4	-0.8	-1	0	
9/24	@GB	Х	Х	13	18	72.2%	103	1	0	27	104.6	0	0	0.0	0	0	
10/1	ТВ	Х	Х	23	37	62.2%	127	0	0	20	68.2	2	1	0.5	2	0	
10/8	@NE	Х	Х	18	26	69.2%	183	2	0	33	114.7	2	4	2.0	5	0	
10/15	@HOU	Х	Х	32	50	64.0%	353	1	1	51	83.2	1	2	2.0	2	0	
2023	2023 Season		6	130	200	65.0%	1,299	5	3	51	80.1	11	7	0.6	7	0	
Saints Career		6	6	130	200	65.0%	1,299	5	3	51	80.1	11	7	0.6	7	0	
Career Totals		148	148	3,331	5,158	64.6%	36,521	222	102	87	91.5	289	852	2.9	41	6	

43 Ryan Connelly

Pos.: LB Ht.: 6-2 Wt.: 234 Exp.: 4 College: Wisconsin



Regular Season Career GP/GS: (32/3); 2023: (1/1)

2023 REVIEW: vs. Tennessee (9/10): Gameday elevation from the practice squad. Rotated in at LB and on special teams. Placed on Injured Reserve (knee), 9/13.

ADDITIONAL STATS: Special Teams Tackles - (2020, 5), (2021, 3); Total: 8.

CAREER HIGHS: Tackles – 7, at Tampa Bay (9/22/19); Solo Tackles – 3 (2x), vs. Buffalo (9/15/19) and vs. Washington (9/29/19); Sacks – 1, vs. Washington (9/29/19); Interceptions – 1 (2x), at Tampa Bay (9/22/19) and vs. Washington (9/29/19); Passes Defensed – 1 (2x), at Tampa Bay (9/22/19) and vs. Washington (9/29/19).

43 LB Ryan Connelly													
Date	ate Opp.		ST	Solo	Ast	Total	Sack/Yds		INT/Yds		PD	FF	FR
9/10	TEN	Х		0	0	0	0.0	0.0	0	0	0	0	0
2023 Season		1	0	0	0	0	0.0	0.0	0	0	0	0	0
Saints	1	0	0	0	0	0.0	0.0	0	0	0	0	0	
Caree	32	3	11	10	21	1.0	2.0	2	18	2	0	0	



Regular Season Career GP/GS: (37/26); 2023: (2/0)

2023 REVIEW: vs. Green Bay (9/24): Signed to the practice squad, (9/20). Gameday elevation from the practice squad. Appeared on special teams in his first game as a Saint. vs. Tampa Bay (10/1): Gameday elevation from the practice squad. Appeared on special teams.

CAREER HIGHS: Tackles – 7, at Tampa Bay (9/22/19); Solo Tackles – 3 (2x), vs. Buffalo (9/15/19) and vs. Washington (9/29/19); Sacks – 1, vs. Washington (9/29/19); Interceptions – 1 (2x), at Tampa Bay (9/22/19) and vs. Washington (9/29/19); Passes Defensed – 1 (2x), at Tampa Bay (9/22/19) and vs. Washington (9/29/19).

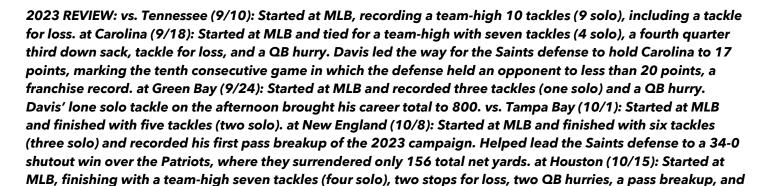
11 CB C	Cameron Da	ntzler											
Date	Орр.	GP	ST	Solo	Ast	Total	Sac	k/Yds	INT.	/Yds	PD	FF	FR
9/24	@GB	Χ		0	0	0	0.0	0.0	0	0	0	0	0
10/1	ТВ	Х		0	0	0	0.0	0.0	0	0	0	0	0
2023	Season	2	0	0	0	0	0.0	0.0	0	0	0	0	0
Saints	Career	2	0	0	0	0	0.0	0.0	0	0	0	0	0
Caree	r Totals	37	26	125	23	148	0.0	0.0	3	0	17	3	2

56 Demario Davis

a sack.

Pos.: LB Ht.: 6-2 Wt.: 248 Exp.: 12 College: Arkansas

Regular Season Career GP/GS: (183/169); 2023: (6/6)



ADDITIONAL STATS: Special Teams Tackles - (2012, 16); (2013, 6); (2014, 2); Total: 24.

CAREER HIGHS: Tackles – 15, vs. Kansas City (12/20/20); Solo Tackles – 11 (2x), vs. Pittsburgh (11/9/14) and vs. Miami (9/24/17); Sacks – 2 (4x), last vs. Cincinnati (10/16/22); Interceptions – 1 (3x), last at Tampa Bay (12/5/22); Passes Defensed – 4, at Tampa Bay (11/17/19); Forced Fumbles – 1 (3x), last vs. Atlanta (11/22/18); Fumble Recoveries – 1 (7x), last vs. Tampa Bay (9/18/22).



56 LB	Demario D	avis											
Date	Орр.	GP	ST	Solo	Ast	Total	Sac	k/Yds	INT	/Yds	PD	FF	FR
9/10	TEN	Х	Х	9	1	10	0.0	0.0	0	0	0	0	0
9/18	@CAR	Χ	Х	4	3	7	1.0	5.0	0	0	0	0	0
9/24	@GB	Х	Х	1	2	3	0.0	0.0	0	0	0	0	0
10/1	TB	Х	Х	2	3	5	0.0	0.0	0	0	0	0	0
10/8	@ NE	Χ	Х	3	3	6	0.0	0.0	0	0	1	0	0
10/15	@HOU	Χ	Х	4	3	7	1.0	12.0	0	0	1	0	0
2023	Season	6	6	23	15	38	2.0	17.0	0	0	2	0	0
Saints	Career	87	87	380	212	592	24.5	190.5	2	5	36	2	2
Caree	r Totals	183	169	809	443	1252	38.0	282.0	3	5	53	3	7

55 Isaiah Foskey

Pos.: DE Ht.: 6-5 Wt.: 265 Exp.: R College: Notre Dame

Regular Season Career GP/GS: (5/0); 2023: (5/0)

2023 REVIEW: vs. Tennessee (9/10): Inactive. at Carolina (9/18): Played on defense and special teams in NFL debut. at Green Bay (9/24): Rotated in at DE and played on special teams. Recorded first NFL stats, finishing with four tackles (three solo). vs. Tampa Bay (10/1): Played on defense and on special teams, recording three tackles (one solo). at New England (10/8): Played on defense and special teams, recording one assisted tackle. at Houston (10/15): Rotated in at DE and saw action on special teams.

CAREER HIGHS: Tackles – 4, at Green Bay (9/24/23); Solo Tackles – 3, at Green Bay (9/24/23).

55 DE	Isaiah Fos	key											
Date	Орр.	GP	ST	Solo	Ast	Total	Sac	k/Yds	INT	Yds	PD	FF	FR
9/10	TEN							nactive)				
9/18	@CAR	Χ		0	0	0	0.0	0.0	0	0	0	0	0
9/24	@GB	Х		3	1	4	0.0	0.0	0	0	0	0	0
10/1	ТВ	Х		1	2	3	0.0	0.0	0	0	0	0	0
10/8	@ NE	Х		0	1	1	0.0	0.0	0	0	0	0	0
10/15	@HOU	Х		0	0	0	0.0	0.0	0	0	0	0	0
2023	Season	5	0	4	4	8	0.0	0.0	0	0	0	0	0
Caree	r Totals	5	0	4	4	8	0.0	0.0	0	0	0	0	0

73 Max Garcia

Pos.: G Ht.: 6-4 Wt.: 309 Exp.: 9 College: Florida

Regular Season Career GP/GS: (111/60); 2023: (6/1)

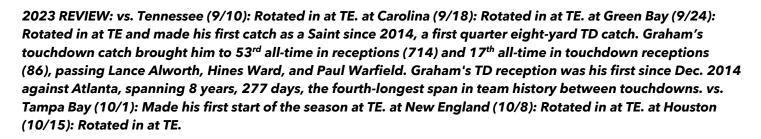
2023 REVIEW: vs. Tennessee (9/10): Saw action on special teams. at Carolina (9/18): Played on special teams. at Green Bay (9/24): Saw action on special teams. vs. Tampa Bay (10/1): Rotated in at RG and saw action on special teams. at New England (10/8): Rotated in at T in the jumbo package, RG and also saw action on special teams. at Houston (10/15): Made his first start as a Saint at LG.



80 Jimmy Graham

Pos.: TE Ht.: 6-7 Wt.: 265 Exp.: 13 College: Miami (Fla.)

Regular Season Career GP/GS: (190/134); 2023: (6/1)



CAREER HIGHS: Receptions – 10 (5x), last vs. San Francisco (11/9/14); Receiving Yards – 179, at Tampa Bay (9/15/13); Long Reception – 59, at Jacksonville (10/2/11); Receiving TDs – 2 (17x), last at Jacksonville (12/27/20).

80 TE J	mmy Gra	aham						
					Rec	eiving		
Date	Opp.	GP	ST	Rec	Yds	Avg.	Lg	TD
9/10	TEN	X		0	0	0.0	0	0
9/18	@CAR	Χ		0	0	0.0	0	0
9/24	@GB	Χ		1	8	8.0	8	1
10/1	ТВ	Х	Х	0	0	0.0	0	0
10/8	@NE	Χ		0	0	0.0	0	0
10/15	@HOU	Х		0	0	0.0	0	0
2023 8	eason	6	1	1	8	8.0	8	1
Saints	Career	84	52	387	4,760	12.3	59	53
Career	Totals	190	134	714	8,514	11.9	59	86

96 Carl Granderson

Pos.: DE Ht.: 6-5 Wt.: 261 Exp.: 5 College: Wyoming

Regular Season Career GP/GS: (60/13); 2023: (6/6)

2023 REVIEW: vs. Tennessee (9/10): Started at RDE, recording three tackles (1 solo), 1.5 sacks, a tackle for loss, and four QB hurries. at Carolina (9/18): Started at RDE, recording two solo tackles, a sack, 2 QB hurries, a tackle for loss, and a sack/forced fumble on QB Bryce Young. at Green Bay (9/24): Started at RDE and saw action on special teams, recording four tackles (two solo). vs. Tampa Bay (10/1): Started at RDE and saw action on special teams, finishing with four tackles (two solo). at New England (10/8): Started at RDE, finishing with four tackles (three solo), three tackles for loss, two QB hits, and a sack. Helped lead the Saints defense to a 34-0 shutout win over the Patriots, while surrendering only 156 total net yards. at Houston (10/15): Started at RDE, recording six tackles (three solo), two stops for loss, a QB hit, and a sack...Tied for 12th in the NFL in sacks.

ADDITIONAL STATS: Blocked Field Goals - (2021, 1); Total: 1; Special Teams Tackles - (2021, 1); Total: 1.

CAREER HIGHS: Tackles – 7 (2x), vs. L.A. Rams (11/20/22) and vs. Atlanta (12/18/22); Solo Tackles – 5, vs. Cleveland (12/24/22); Tackles for Loss – 3 (2x), last at New England (10/8/23); Sacks – 2, at Carolina (1/3/21).





Forced Fumbles -1 (3x), vs. Tampa Bay (9/13/20), at Atlanta (12/6/20) and at Carolina (9/18/23); Fumble Recoveries -1, at Tampa Bay (12/5/22); Passes Defensed -1, vs. Green Bay, (9/27/20). Blocked Field Goals -1, at Carolina (9/19/21).

96 DE	Carl Grand	lersor	1										
Date	Орр.	GP	ST	Solo	Ast	Total	Sac	k/Yds	INT.	/Yds	PD	FF	FR
9/10	TEN	Χ	Х	1	2	3	1.5	9.0	0	0	0	0	0
9/18	@CAR	Χ	Х	2	0	2	1.0	3.0	0	0	0	1	0
9/24	@GB	Х	Х	2	2	4	0.0	0.0	0	0	0	0	0
10/1	ТВ	Χ	Х	2	2	4	0.0	0.0	0	0	0	0	0
10/8	@NE	Χ	Х	3	1	4	1.0	13.0	0	0	0	0	0
10/15	@HOU	Χ	Х	3	3	6	1.0	10.0	0	0	0	0	0
2023	Season	6	6	13	10	23	4.5	35.0	0	0	0	1	0
Caree	r Totals	60	13	72	52	124	19.0	131.5	0	0	1	3	1

48 J.T. Gray

Pos.: DB Ht.: 6-0 Wt.: 202 Exp.: 6 College: Mississippi State



Regular Season Career GP/GS: (71/0); 2023: (4/0)

2023 REVIEW: vs. Tennessee (9/10): Inactive (shoulder). at Carolina (9/18): Made his season debut on special teams, recording one tackle. at Green Bay (9/24): Saw action on special teams and recorded two tackles. vs. Tampa Bay (10/1): Played at S and on special teams, finishing with one assisted tackle. at New England (10/8): Played on special teams before departing in third quarter (hamstring). at Houston (10/15): Inactive (hamstring).

ADDITIONAL STATS: Special Teams Tackles – (2018, 2); (2019, 16); (2020, 7), (2021, 19), (2022, 12), (2023, 3); Total: 59; Special Teams Fumble Recoveries – (2019, 1); Total: 1.

CAREER HIGHS: Tackles – 2 (2x), last at Carolina (9/25/22); Solo Tackles – 1 (6x), last vs. Carolina (1/8/23); Passes Defensed – 1, at Carolina (1/3/21); Sacks – 1 (2x), vs Seattle (10/9/22) and vs. Carolina (1/8/23); Special Teams Tackles – 3 (2x), last vs. Minnesota (10/2/2); Blocked Punts – 1, at Chicago (10/20/19); Special Teams Fumble Recoveries – 1, vs. Carolina (11/24/19).

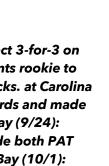
48 DB	J.T. Gray												
Date	Орр.	GP	ST	Solo	Ast	Total	Sac	k/Yds	INT	Yds	PD	FF	FR
9/10	TEN							nactive	9				
9/18	@CAR	Х		0	0	0	0.0	0.0	0	0	0	0	0
9/24	@GB	Х		0	0	0	0.0	0.0	0	0	0	0	0
10/1	TB	Х		0	1	1	0.0	0.0	0	0	0	0	0
10/8	@ NE	Х		0	0	0	0.0	0.0	0	0	0	0	0
10/15	@HOU							nactive)				
2023	Season	4	0	0	1	1	0.0	0.0	0	0	0	0	0
Caree	r Totals	71	0	6	5	11	2.5	12.5	0	0	1	0	0

MINI BIOS &

19 Blake Grupe

Pos.: K Ht.: 5-7 Wt.: 156 Exp.: R College: Notre Dame

Regular Season Career GP: (6); 2023: (6)



2023 REVIEW: vs. Tennessee (9/10): Handled the kicking duties in his NFL debut. Finished a perfect 3-for-3 on FG attempts, with a long of 52 yards, and made his lone extra point attempt. Became the first Saints rookie to kick three field goals in his NFL debut. Had all five kickoffs sail through the end zone for touchbacks. at Carolina (9/18): Handled the kicking duties. Finished a perfect 2-for-2 on FG attempts with a long of 28 yards and made both PAT attempts. Also had all five kickoffs sail through the end zone for touchbacks. at Green Bay (9/24): Handled the kicking duties. Finished one-for-two on FG attempts with a long of 25 yards and made both PAT attempts. Also had three of his four kickoffs sail through the end zone for touchbacks. vs. Tampa Bay (10/1): Handled the kicking duties. Finished 3-of-3 on field goal attempts with a long of 44. Also had all four of his kickoffs sail through the end zone for touchbacks. at New England (10/8): Handled the kicking duties. Finished two-for-two on field goal attempts with a long of 54 yards, setting a new career-long, and went a perfect 4-for-4 on PAT attempts. Also had five kickoffs sail through the end zone for touchbacks. First Saint since John Carney (9/26/04 at St. Louis) to kick two field goals of at least 50 yards in a contests, fifth Saint over and sixth occurrence in franchise history. Selected as the NFC Special Teams Player of the Week for first time in career. at Houston (10/15): Handled kicking duties. Finished two-for-four on field goal attempts with a long of 48 yards, and went one-for-one on his lone PAT attempt. Also had three kickoffs sail through the end zone for touchbacks.

ADDITIONAL STATS: Touchbacks – (2023, 25); Total: 25.

CAREER HIGHS: Field Goals Made – 3 (2x), vs. Tampa Bay (10/1/23) and vs. Tennessee (9/10/23); Field Goal Attempts – 3 (2x), vs. Tampa Bay (10/1/23) and vs. Tennessee (9/10/23); Longest Field Goal Made – 54, at New England (10/8/23); PATs Made – 4, at New England (10/8/23); PATs Attempted – 4, at New England (10/8/23); Points – 10 (2x), at New England (10/8/23) and vs. Tennessee (9/10/23); Touchbacks – 5 (3x), last at New England (10/8/23).

19 K Bla	ke Grupe																			
				F	ield Goals			1-	19	20-	-29	30)-39	40	-49	50	0+	PA	ιTs	
Date	Орр.	GP	М	Α	Pct.	Lg	Blk	M	Α	M	Α	М	Α	М	Α	M	Α	M	Α	Pts
9/10	TEN	Х	3	3	100.0%	52	0	0	0	1	1	1	1	0	0	1	1	1	1	10
9/18	@CAR	Х	2	2	100.0%	28	0	0	0	2	2	0	0	0	0	0	0	2	2	8
9/24	@GB	Х	1	2	50.0%	25	0	0	0	1	1	0	0	0	1	0	0	2	2	5
10/1	ТВ	Х	3	3	100.0%	44	0	0	0	0	0	2	2	1	1	0	0	0	0	9
10/8	@NE	Х	2	2	100.0%	54	0	0	0	0	0	0	0	0	0	2	2	4	4	10
10/15	@HOU	Х	2	4	50.0%	48	0	0	0	0	1	0	0	2	2	0	1	1	1	7
2023 \$	Season	6	13	16	81.3%	54	0	0	0	4	5	3	3	3	4	3	4	10	10	49
Caree	r Totals	6	13	16	81.3%	54	0	0	0	4	5	3	3	3	4	3	4	10	10	49

3 Jake Haener

Pos.: QB Ht.: 6-1 Wt.: 200 Exp.: R College: Fresno State

Regular Season Career GP: (0); 2023: (0)

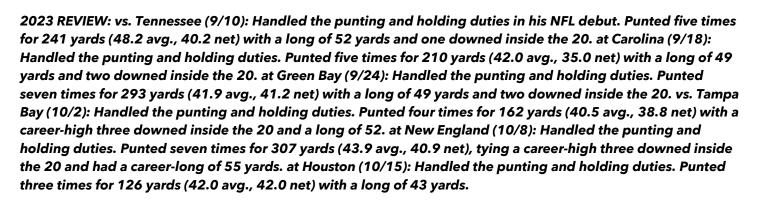
2023 REVIEW: vs. Tennessee (9/10): Placed on Reserve/Suspended by Commissioner list, (9/8).

3 QB Ja	ake Haene	er														
							Passing						F	Rushing		
Date	Орр.	GP	ST	Comp	Att	Pct.	Yards	TD	INT	Lg	Rating	Att	Yds	Avg.	Lg	TD
9/10	TEN					Res	erve/Suspe	nded b	y Com	miss	ioner					
9/18	@CAR				Reserve/Suspended by Commissioner											
9/24	@GB			Reserve/Suspended by Commissioner												
10/1	ТВ					Res	erve/Suspe	nded b	y Com	miss	ioner					
10/8	@NE					Res	erve/Suspe	nded b	y Com	miss	ioner					
10/15	@HOU					Res	erve/Suspe	nded b	y Com	miss	ioner					
2023	Season	0	0	0	0	#DIV/0!	0	0	0	0	0.0	0	0	#DIV/0!	0	0
Caree	r Totals	0	0	0	0	#DIV/0!	0	0	0	0	0.0	0	0	#DIV/0!	0	0

39 Lou Hedley

Pos.: P Ht.: 6-4 Wt.: 220 Exp.: R College: Miami (Fla.)





CAREER HIGHS: Punts - 7 (2x), at New England (10/8/23) and at Green Bay (9/24/23); Yards - 307, at New England (10/8/23); Gross Punting Average - 48.2, at Tennessee (9/10/23); Net Punting Average - 42, at Houston (10/15/23). Punts Inside the 20-Yard Line - 3 (2x), at New England (10/8/23) and vs. Tampa Bay (10/1/23); Longest Punt - 55, at New England (10/8/23).

39 P Lo	u Hedley									
Date	Орр.	GP	No	Yds	Avg	Net	TB	In20	Lg	Blk
9/10	TEN	Х	5	241	48.2	40.2	0	1	52	0
9/18	@CAR	Х	5	210	42.0	35.0	1	2	49	0
9/24	@GB	Х	7	293	41.9	41.2	0	2	49	0
10/1	TB	Х	4	162	40.5	38.8	0	3	52	0
10/8	@NE	Х	7	307	43.9	40.9	1	3	55	0
10/15	@HOU	Х	3	126	42.0	42.0	0	0	43	0
2023 \$	Season	6	31	1,339	43.2	39.7	2	11	55	0
Caree	r Totals	6	31	1,339	43.2	39.7	2	11	55	0



7 Taysom Hill

Pos.: QB Ht.: 6-2 Wt.: 221 Exp.: 7 College: Brigham Young



Regular Season Career GP/GS: (87/37); 2023: (6/3)

2023 REVIEW: vs. Tennessee (9/10): Rotated in at QB and saw action on special teams. Rushed three times for four yards and recorded one special teams tackle. at Carolina (9/18): Started at WR and saw action at QB, RB, TE, and on special teams. Finished the game 1-for-1 passing for 8 yards, had nine carries for 75 yards, and caught one pass for -1 yards. at Green Bay (9/24): Saw action on offense and special teams, appearing at QB, RB, and TE. Rushed four times for 12 yards and caught one pass for 9 yards. vs. Tampa Bay (10/1): Started at WR and appeared at QB, TE and special teams. Rushed four times for ten yards, caught one pass for seven yards, and completed his lone pass attempt for 13 yards. at New England (10/8): Rotated in at QB, TE, and on special teams. Caught one pass for one yard and rushed three times for 19 yards. at Houston (10/15): Started at TE and appeared at QB, WR, and on special teams. Finished one-of-one passing for four yards, rushed once for two yards and caught a career-best seven passes for 49 yards.

ADDITIONAL STATS: Special Teams Tackles – (2017, 4), (2018, 6), (2019, 2), (2021, 1); (2023, 1); Total: 14; Blocked Punts – (2018, 1); Total: 1.

CAREER HIGHS: Passing Attempts – 41, vs. Dallas (12/2/21); Completions – 28, at Philadelphia (12/13/20); Passing Yards – 291, at Philadelphia (12/13/20); Long Completion – 70, vs. Dallas (12/2/21); Passing TDs – 2 (3x), last vs. Dallas (12/2/21); Interceptions – 4, vs. Dallas (12/2/21); Receptions – 7, at Houston (10/15/23); Receiving Yards – 63, vs. Arizona (10/27/19); Long Reception – 45, at Carolina (12/29/19); Receiving TDs – 1 (9x), last at Tampa Bay (12/5/22); Rushes – 14, at Atlanta (12/6/20); Rushing Yards – 112, vs. Seattle (10/9/22); Long Rush – 60, vs. Seattle (10/9/22); Rushing TDs – 3, vs. Seattle (10/9/22); Kickoff Returns – 3 (2x), vs. Seattle (10/9/22) and at Atlanta (9/23/18); Kickoff Return Yards – 69, vs. Seattle (10/9/22); Long Kickoff Return – 47, vs. Cleveland (10/6/18); Special Teams Tackles – 2 (2x), last at Baltimore (10/21/18); Special Teams Fumble Recoveries – 1, vs. Seattle (10/9/22); Total: 1; Blocked Punts – 1, at Tampa Bay (12/9/18).

7 QB Ta	aysom Hi	II																			
					R	ushing				Rec	eiving						Pas	sing			
Date	Орр.	GP	ST	Att	Yds	Avg.	Lg	TD	Rec	Yds	Avg.	Lg	TD	Comp	Att	Pct.	Yards	TD	INT	Lg	Rating
9/10	TEN	Х		3	4	1.3	4	0	0	0	0.0	0	0	0	0	0%	0	0	0	0	0
9/18	@CAR	Х	Χ	9	75	8.3	19	0	1	-1	-1.0	-1	0	1	1	100%	8	0	0	8	100
9/24	@GB	Х		4	12	3.0	6	0	1	9	9.0	9	0	0	0	0%	0	0	0	0	0
10/1	ТВ	Х	Χ	4	10	2.5	4	0	1	7	7.0	7	0	1	1	100%	13	0	0	13	118.8
10/8	@NE	Х		3	19	6.3	12	0	1	1	1.0	1	0	0	0	0%	0	0	0	0	0
10/15	@HOU	Х	Χ	1	2	2.0	2	0	7	49	7.0	11	0	1	1	100%	4	0	0	4	83.3
2023 5	Season	6	3	24	122	5.1	19	0	11	65	5.9	11	0	3	3	100%	25	0	0	13	109.4
Career	Totals	87	37	341	1,880	5.5	60t	23	54	530	9.8	45t	9	188	290	64.8%	2,290	10	8	70t	88.8

86 J.P. Holtz

Pos.: TE Ht.: 6-3 Wt.: 255 Exp.: 5 College: Pittsburgh

Regular Season Career GP/GS: (51/10); 2023: (1/0)

2023 REVIEW: at Houston (10/15): Signed to the practice squad, (10/11). Gameday elevation from the practice squad. Rotated in at FB.

CAREER HIGHS: Receptions – 3, vs. Dallas (12/5/19); Receiving Yards – 56, vs. Dallas (12/5/19); Long Reception – 30, vs. Dallas (12/5/19); Receiving TDs – 0.

86 TE J	.P. Holtz							
					Rec	eiving		
Date	Opp.	GP	ST	Rec	Yds	Avg.	Lg	TD
10/15	@HOU	Х		0	0	0.0	0	0
2023 S	eason	1	0	0	0	0.0	0	0
Saints	Career	7	2	0	0	0.0	0	0
Career	Totals	51	10	7	91	13.0	30	0

31 Jordan Howden

Pos.: DB Ht.: 6-0 Wt.: 209 Exp.: R College: Minnesota

Regular Season Career GP/GS: (5/2); 2023: (5/2)

2023 REVIEW: vs. Tennessee (9/10): Rotated in at S and saw action on special teams in his NFL debut. at Carolina (9/18): Rotated in at S and saw action on special teams. at Green Bay (9/24): Made his first career start at SS in place of Marcus Maye and recorded four tackles (one solo). vs. Tampa Bay (10/1): Inactive (finger). at New England (10/8): Started at SS and saw action on special teams, finishing with one solo tackle and two pass breakups, including one to setup an interception by LB Pete Werner. Helped lead the Saints defense to a 34-0 shutout win at New England, surrendering only 111 net passing yards. at Houston (10/15): Rotated in at S and saw action on special teams. Finished with two tackles (two solo).

31 DB	Jordan Ho	wden											
Date	Орр.	GP	ST	Solo	Ast	Total	Sac	k/Yds	INT	/Yds	PD	FF	FR
9/10	TEN	Χ		0	0	0	0.0	0.0	0	0	0	0	0
9/18	@CAR	Χ		0	0	0	0.0	0.0	0	0	0	0	0
9/24	@GB	Х	Х	1	3	4	0.0	0.0	0	0	0	0	0
10/1	ТВ							nactive	•				
10/8	@ NE	Χ	Х	1	0	1	0.0	0.0	0	0	2	0	0
10/15	@HOU	Χ		1	1	2	0.0	0.0	0	0	0	0	0
2023	Season	5	2	3	4	7	0.0	0.0	0	0	2	0	0
Caree	r Totals	5	2	3	4	7	0.0	0.0	0	0	2	0	0





74 James Hurst

Pos.: OL Ht.: 6-5 Wt.: 310 Exp.: 10 College: North Carolina

Regular Season Career GP/GS: (141/86); 2023: (6/6)

2023 REVIEW: vs. Tennessee (9/10): Started at LG. at Carolina (9/18): Started at LG, blocking for a rushing attack that gained 134 yards and two touchdowns. at Green Bay (9/24): Started at LG. Moved to RG for the remainder of the contest during the second quarter after Cesar Ruiz left (concussion). vs. Tampa Bay (10/1): Started at RG. at New England (10/8): Started at LG. at Houston (10/15): Started at LT. Left the game with an ankle injury in the second quarter and did not return.

52 D'Marco Jackson

Pos.: LB Ht.: 6-1 Wt.: 233 Exp.: 2 College: Appalachian State

Regular Season Career GP/GS: (6/0); 2023: (6/0)

2023 REVIEW: vs. Tennessee (9/10): Saw action on special teams in his NFL debut, recording two special teams tackles. at Carolina (9/18): Saw action on special teams. Recovered the onside kick at the end of the game to help New Orleans seal the victory and start 2-0 for the first time since 2013. at Green Bay (9/24): Saw action on special teams. vs. Tampa Bay (10/1): Saw action on special teams and recorded one tackle. at New England (10/8): Saw action on special teams and recorded two tackles. at Houston (10/15): Saw action on special teams.

ADDITIONAL STATS: Special Teams Tackles - (2023, 5); Total: 5.

52 LB I	D'Marco Ja	acksoı	n										
Date	Орр.	GP	ST	Solo	Ast	Total	Sac	k/Yds	INT	Mds	PD	FF	FR
9/10	TEN	Х		0	0	0	0.0	0.0	0	0	0	0	0
9/18	@CAR	Х		0	0	0	0.0	0.0	0	0	0	0	0
9/24	@GB	Х		0	0	0	0.0	0.0	0	0	0	0	0
10/1	TB	Х		0	0	0	0.0	0.0	0	0	0	0	0
10/8	@ NE	Х		0	0	0	0.0	0.0	0	0	0	0	0
10/15	@ HOU	Х		0	0	0	0.0	0.0	0	0	0	0	0
2023	Season	6	0	0	0	0	0.0	0.0	0	0	0	0	0
Caree	r Totals	6	0	0	0	0	0.0	0.0	0	0	0	0	0

83 Juwan Johnson

Pos.: TE Ht.: 6-4 Wt.: 233 Exp.: 4 College: Oregon

Regular Season Career GP/GS: (40/21); 2023: (3/3)

2023 REVIEW: vs. Tennessee (9/10): Started in opener, catching three passes for 36 yards. at Carolina (9/18): Started and caught two passes for 13 yards. at Green Bay (9/24): Started and caught two passes for 12 yards. vs. Tampa Bay (10/1): Dressed but did not play due to a calf injury. at New England (10/8): Inactive (calf). at Houston (10/15): Inactive (calf).

ADDITIONAL STATS: Special Teams Tackles - (2022, 1); Total: 1.





CAREER HIGHS: Receptions – 5 (3x), at Arizona (10/20/22), at Pittsburgh (11/13/22) and at Philadelphia (1/1/23); Receiving Yards – 67, vs. Atlanta (12/18/22); Long Reception – 41, vs. Baltimore (11/7/22); TD Receptions – 2 (3x), last vs. Atlanta (12/18/22). Special Teams Tackles – 1, at Carolina (9/25/22).

83 TE J	uwan Joh	nson						
					Rec	eiving		
Date	Орр.	GP	ST	Rec	Yds	Avg.	Lg	TD
9/10	TEN	Х	Х	3	36	12.0	27	0
9/18	@CAR	Х	Х	2	13	6.5	8	0
9/24	@GB	Х	Х	2	12	6.0	7	0
10/1	ТВ		Dre	ssed	but did	not p	lay	
10/8	@NE			I	nactive)		
10/15	@HOU			I	nactive)		
2023 5	Season	3	3	7	61	8.7	27	0
Career	Totals	40	21	66	767	11.6	42	11

28 Lonnie Johnson Jr.

Pos.: CB Ht.: 6-2 Wt.: 213 Exp.: 5 College: Kentucky

Regular Season Career GP/GS: (60/19); 2023: (4/0)

2023 REVIEW: vs. Tennessee (9/10): Saw action on special teams in his Saints debut, recording one tackle. at Carolina (9/18): Saw action on special teams, recording one tackle. at Green Bay (9/24): Saw action on special teams and rotated in at safety. Recorded one assisted tackle, one pass defense, and an interception, the first of his Saints tenure. vs. Tampa Bay (10/1): Rotated in at safety and also saw action on special teams, recording one pass defense. Left with a hamstring injury in the second quarter. at New England (10/8): Inactive (hamstring). at Houston (10/15): Inactive (hamstring).

ADDITIONAL STATS: Special Teams Tackles - (2019, 3); (2020, 6), (2021, 4), (2022, 2); (2023, 2); Total: 17.

CAREER HIGHS: Tackles – 11, vs. Cincinnati (12/27/20); Solo Tackles – 7 (2x), at Indianapolis (10/20/19) and at Indianapolis (12/20/20); Interceptions – 1 (4x), last at Green Bay (9/24/23); Long Interception Return – 32, at Buffalo (10/3/21); Interception Return TDs – 0; Passes Defensed – 2, at Kansas City (10/13/19); Special Teams Tackles – 2 (2x), last at Chicago (12/13/20).

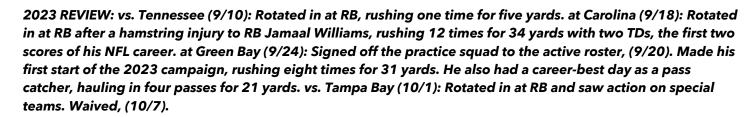
28 CB	Lonnie Joh	nson	Jr.										
Date	Орр.	GP	ST	Solo	Ast	Total	Sac	k/Yds	INT	Yds	PD	FF	FR
9/10	TEN	Χ		0	0	0	0.0	0.0	0	0	0	0	0
9/18	@CAR	Χ		0	0	0	0.0	0.0	0	0	0	0	0
9/24	@GB	Х		0	1	1	0.0	0.0	1	0	1	0	0
10/1	ТВ	Х		0	0	0	0.0	0.0	0	0	1	0	0
10/8	@ NE							nactive	•				
10/15	@ HOU							nactive					
2023	Season	4	0	0	1	1	0.0	0.0	1	0	2	0	0
Saints	Career	4	0	0	1	1	0.0	0.0	1	0	2	0	0
Caree	r Totals	60	19	122	47	169	0.0	0.0	4	47	15	0	0



34 Tony Jones Jr.

Pos.: RB Ht.: 5-11 Wt.: 224 Exp.: 3 College: Notre Dame

Regular Season Career GP/GS: (22/6); 2023: (4/1)



ADDITIONAL STATS: Miscellaneous Tackles - (2023, 1); Total: 1.

CAREER HIGHS: Rushes – 16, vs. Buffalo (11/25/21); Rushing Yards – 50, vs. Green Bay (9/12/21); Long Rush – 19, at Green Bay (9/24/23); Rushing TDs – 2, at Carolina (9/18/23); Receptions – 4, at Green Bay (9/24/23); Receiving Yards – 21, at Green Bay (9/24/23); Long Reception – 19, at N.Y. Jets (12/12/21).

34 RB T	ony Jone	es Jr.											
					F	Rushing				Rec	eiving		
Date	Opp.	GP	ST	Att	Yds	Avg.	Lg	TD	Rec	Yds	Avg.	Lg	TD
9/10	TEN	Х		1	5	5.0	5	0	0	0	0.0	0	0
9/18	@CAR	Х		12	34	2.8	6	2	0	0	0.0	0	0
9/24	@GB	Х	Х	8	31	3.9	19	0	4	21	5.3	10	0
10/1	ТВ	Х		0	0	0.0	0	0	0	0	0.0	0	0
2023 S	Season	4	1	21	70	3.3	19	2	4	21	5.3	10	0
Saints	Career	18	6	80	233	2.9	19	2	11	62	5.6	19	0
Career	Totals	22	6	88	249	2.8	19	2	14	80	5.7	19	0

94 Cameron Jordan

Pos.: DE Ht.: 6-4 Wt.: 287 Exp.: 13 College: California

Regular Season Career GP/GS: (198/197); 2023: (6/6)

2023 REVIEW: vs. Tennessee (9/10): Started at LDE, recording five tackles (2 solo), a half sack, two pass defenses and a QB hurry, leading a defensive line that forced Titans QB Ryan Tannehill into a career-low 28.8 passer rating. at Carolina (9/18): Started at LDE and played in his 205th career game (regular season/postseason combined), moving him into a tie with P Thomas Morstead for second place on the team's games played list. Finished Monday night's contest with four tackles (one solo) along with a QB hurry. at Green Bay (9/24): Started at LDE. Sunday's contest marked Jordan's 206th game as a Saint (regular season/postseason combined), passing Morstead for sole possession of second place on the franchise's all-time games played list. Also made his 195th regular season appearance in Green Bay, putting him in a tie for third with HOF LB Rickey Jackson for regular season games played by a Saint. vs. Tampa Bay (10/1): Started at LDE and registered four tackles (four solo) and a QB hit. Made his 196th regular season appearance, the most by a Saints defender and tied for second in franchise history with Pro Football Hall of Fame K Morten Andersen. at New England (10/8): Started at LDE, recording two tackles, a half sack, a QB hit, and a fumble recovery, his first of the 2023 campaign. Patriots QB Mac Jones is the 46th player Jordan has dropped. Helped lead the Saints defense to a 34-0 shutout win at





New England, surrendering only 156 total net yards. at Houston (10/15): Started at LDE, recording two tackles (one solo) with one TFL, reaching 750 career stops.

ADDITIONAL STATS: Blocked Field Goals - (2015, 1); Total: 1.

CAREER HIGHS: Tackles – 13, vs. Washington (9/9/12); Sacks – 4, at Atlanta (11/28/19); Interceptions – 1 (2x), last vs. Detroit (10/15/17); Long Interception Return – 6, at Pittsburgh (11/30/14); Interception Return TDs – 1, vs. Detroit (10/15/17); Passes Defensed – 4, vs. N.Y. Jets (12/17/17); Forced Fumbles – 1 (15x), last at Philadelphia (1/1/23); Fumble Recoveries – 1 (11x), last at New England (10/8/23); Blocked Field Goals – 1, vs. Atlanta (1/3/16).

94 DE	Cameron J	ordar											
Date	Орр.	GP	ST	Solo	Ast	Total	Sack	:/Yds	INT	/Yds	PD	FF	FR
9/10	TEN	Χ	Χ	2	3	5	0.5	0.0	0	0	2	0	0
9/18	@CAR	Χ	Χ	1	3	4	0.0	0.0	0	0	0	0	0
9/24	@GB	Χ	Х	0	0	0	0.0	0.0	0	0	0	0	0
10/1	ТВ	Χ	Χ	3	1	4	0.0	0.0	0	0	0	0	0
10/8	@ NE	Χ	Χ	0	2	2	0.5	4.0	0	0	0	0	1
10/15	@HOU	Χ	Χ	1	1	2	0.0	0.0	0	0	0	0	0
2023	Season	6	6	7	10	17	1.0	4.0	0	0	2	0	1
Caree	r Totals	198	197	466	284	750	116.5	775.5	2	6	62	15	11

62 Tommy Kraemer

Pos.: G Ht.: 6-6 Wt.: 316 Exp.: 3 College: Notre Dame

Regular Season Career GP/GS: (10/3); 2023: (1/0)

2023 REVIEW: at New England (10/8): Signed off the practice squad to the active roster, (10/7). Rotated in at LG and saw action on special teams in his Saints debut. Waived, (10/10). Re-signed to the practice squad, (10/11).

41 Alvin Kamara

Pos.: RB Ht.: 5-10 Wt.: 215 Exp.: 7 College: Tennessee

Regular Season Career GP/GS: (91/61); 2023: (3/3)

2023 REVIEW: vs. Tennessee (9/10): Placed on Reserve/Suspended by Commissioner, (9/3). vs. Tampa Bay (10/1): Activated off the Suspension list, (9/25). Started at RB in his season debut, rushing 11 times for 51 yards and caught a team-high 13 passes for 33 yards. Moved past WR Quinn Early into tenth place in club record books in receiving yardage (3,786). at New England (10/8): Started at RB, rushing 22 times for 80 yards, a TD, and also caught three passes for 17 yards. With his rushing TD, Kamara became the Saints all-time leader with 73 career touchdowns, passing RB Deuce McCallister and joined RB Mark Ingram II as the second Saint in franchise history to record 50 rushing touchdowns. at Houston (10/15): Started at RB, rushing 19 times for 68 yards and caught seven passes for 36 yards.

ADDITIONAL STATS: Kickoff Returns for Touchdowns – (2017, 1); Total: 1; Two-Point Conversions – (2017, 1), (2018, 3); Total: 4; Fumble Recoveries – (2020, 2), (2021, 1); Total: 3; Miscellaneous Tackles – (2020, 1), (2021, 1); Total: 2.



CAREER HIGHS: Receptions – 15, at Atlanta (9/23/18); Receiving Yards – 139, vs. Green Bay (9/27/20); Long Reception – 54, vs. Seattle (10/9/22); Receiving TDs – 2 (2x), vs. Green Bay (9/27/20) and vs. Las Vegas (10/30/22); Rushes – 30, at Atlanta (1/9/22); Rushing Yards – 155, vs. Minnesota (12/25/20); Long Rush – 74, at L.A. Rams (11/26/17); Rushing TDs – 6-Tied NFL Record, vs. Minnesota (12/25/20); Total TDs – 6 - Tied NFL Record, vs. Minnesota (12/25/20); Punt Returns – 3 (4x), last at Washington (10/10/21); Punt Return Yards – 32, at Tampa Bay (11/17/19); Long Punt Return – 27, at Tampa Bay (11/17/19); Kickoff Returns – 4, at Tampa Bay (12/31/17); Kickoff Return Yards – 155, at Tampa Bay (12/31/17); Long Kickoff Return – 106, at Tampa Bay (12/31/17); Total TDs – 6-Tied NFL Record, vs. Minnesota (12/25/20).

41 RB A	Alvin Kam	nara											
					Rus	hing				F	Receiving		
Date	Opp.	GP	ST	Att	Yds	Avg.	Lg	TD	Rec	Yds	Avg.	Lg	TD
9/10	TEN		Reserve/Suspended by Commissioner										
9/18	@CAR		Reserve/Suspended by Commissioner										
9/24	@GB		Reserve/Suspended by Commissioner										
10/1	ТВ	Χ	Х	11	51	4.6	13	0	13	33	2.5	12	0
10/8	@NE	Χ	Х	22	80	3.6	10	1	3	17	5.7	12	0
10/15	@HOU	Х	Х	19	68	3.6	13	0	7	36	5.1	15	0
2023 S	eason	3	3	52	199	3.8	13	1	23	86	3.7	15	0
Career	Totals	91	61	1,187	5,334	4.5	74	50	453	3,839	8.5	54	22

18 Keith Kirkwood

Pos.: WR Ht.: 6-3 Wt.: 210 Exp.: 4 College: Temple

Regular Season Career GP/GS: (23/4); 2023: (5/2)

2023 REVIEW: vs. Tennessee (9/10): Rotated in at WR. at Carolina (9/18): Rotated in at WR. at Green Bay (9/24): Made his first start of the 2023 campaign and saw action on special teams. vs. Tampa Bay (10/1): Started at WR and saw action on special teams. at New England (10/8): Rotated in at WR, catching one pass for a yard. at Houston (10/15): Rotated in at WR.

ADDITIONAL STATS: Special Teams Tackles - (2018, 1); Total: 1.

CAREER HIGHS: Receptions – 3 (2x), last at N.Y. Giants (10/24/21); Receiving Yards – 45, at Cincinnati (11/18/18); Long Reception – 42, at Cincinnati (11/11/18); Receiving TDs – 1 (2x), vs. Atlanta (11/22/18) and at Dallas (11/29/18); Special Teams Tackles – 1, at Cincinnati (11/18/18).

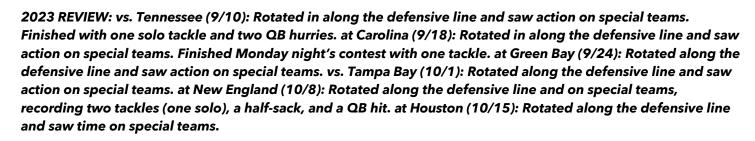
18 WR	Keith Kir	kwoo	d					
					Rec	eiving		
Date	Opp.	GP	ST	Rec	Yds	Avg.	Lg	TD
9/10	TEN	Х		0	0	0.0	0	0
9/18	@CAR	Х		0	0	0.0	0	0
9/24	@GB	Х	Х	0	0	0.0	0	0
10/1	ТВ	Х	Х	0	0	0.0	0	0
10/8	@NE	Х		1	1	1.0	1	0
10/15	@HOU	Х		0	0	0.0	0	0
2023 5	eason	6	2	1	1	1.0	1	0
Saints	Career	21	4	17	241	14.2	42	2
Career	Totals	24	4	20	258	12.9	42	2



92 Tanoh Kpassagnon

Pos.: DE Ht.: 6-7 Wt.: 289 Exp.: 7 College: Villanova

Regular Season Career GP/GS: (90/34); 2023: (6/0)



ADDITIONAL STATS: Special Teams Tackles - (2017, 1); Total: 1; Blocked Field Goals - (2019, 1); Total: 1.

CAREER HIGHS: Tackles – 7, at Denver (12/31/17); Solo Tackles – 5, vs. Baltimore (11/7/22); Sacks – 2 (2x), at Denver (12/31/17) and vs. Green Bay (10/27/19); Passes Defensed – 1 (7x), last at Washington (10/10/21); Forced Fumbles – 1, at Oakland (11/29/18); Fumble Recoveries – 1, at Tennessee (11/10/19); Special Teams Tackles – 1, at N.Y. Jets (12/3/17).

92 DE	Tanoh Kpa	assagr	on										
Date	Орр.	GP	ST	Solo	Ast	Total	Sac	k/Yds	INT	Yds	PD	FF	FR
9/10	TEN	Х		1	0	1	0.0	0.0	0	0	0	0	0
9/18	@CAR	Х		0	1	1	0.0	0.0	0	0	0	0	0
9/24	@GB	Х		0	0	0	0.0	0.0	0	0	0	0	0
10/1	ТВ	Х		0	0	0	0.0	0.0	0	0	0	0	0
10/8	@ NE	Х		1	1	2	0.5	4.0	0	0	0	0	0
10/15	@ HOU	Х		0	0	0	0.0	0.0	0	0	0	0	0
2023	Season	6	0	2	2	4	0.5	4.0	0	0	0	0	0
Saint	s Career	29	10	31	19	50	6.5	55.0	0	0	2	1	0
Care	er Totals	90	34	82	42	124	13.5	122.0	0	0	7	2	1

23 Marshon Lattimore

Pos.: CB Ht.: 6-0 Wt.: 192 Exp.: 7 College: Ohio State

Regular Season Career GP/GS: (86/86); 2023: (6/6)

2023 REVIEW: vs. Tennessee (9/10): Started, recording two solo tackles, four passes defensed, and an interception, the 15th of his career to move into a tie for eighth in club record books. at Carolina (9/18): Started, recording five tackles (three solo) along with a pass breakup. at Green Bay (9/24): Started, recording seven tackles (four solo) and one pass defense. vs. Tampa Bay (10/1): Started, finishing with five solo tackles. at New England (10/8): Started, finishing with five tackles (four solo). Helped lead the Saints defense to a 34-0 shutout win, where they gave up only 111 net passing yards. at Houston (10/15): Started, recording a team-high six solo tackles with one stop for loss.

CAREER HIGHS: Tackles – 12, at Seattle (9/22/19); Solo Tackles – 10, at. Seattle (9/22/19); Interceptions – 1 (15x), last vs. Tennessee (9/10/23); Long Interception Return – 33, at Atlanta (12/7/17); Passes Defensed – 6, at





Washington (10/10/21); Forced Fumbles – 1 (5x), last at Tampa Bay (11/29/18); Fumble Recoveries – 1 (5x), last at Tampa Bay (12/19/21).

23 CB	Marshon I	Lattim	ore										
Date	Орр.	GP	ST	Solo	Ast	Total	Sac	k/Yds	INT	/Yds	PD	FF	FR
9/10	TEN	Х	Х	2	0	2	0.0	0.0	1	0	4	0	0
9/18	@CAR	Х	Х	3	2	5	0.0	0.0	0	0	1	0	0
9/24	@GB	Х	Х	4	3	7	0.0	0.0	0	0	1	0	0
10/1	TB	Х	Х	5	0	5	0.0	0.0	0	0	0	0	0
10/8	@ NE	Х	Х	4	1	5	0.0	0.0	0	0	0	0	0
10/15	@ HOU	Х	Х	6	0	6	0.0	0.0	0	0	0	0	0
2023	Season	6	6	24	6	30	0.0	0.0	1	0	6	0	0
Caree	r Totals	86	86	289	68	357	0.0	0.0	15	145	84	5	5

16 Jake Luton

Pos.: QB Ht.: 6-6 Wt.: 224 Exp.: 1 College: Oregon State

Regular Season Career GP/GS: (3/3); 2023: (0/0)

2023 REVIEW: vs. Tampa Bay (10/1): Signed off Carolina practice squad to active roster, (9/26). Inactive. at New England (10/8): Inactive. at Houston (10/15): Inactive.

16 QB.	Jake Luton															
							Passing						F	Rushing		
Date	Орр.	GP	ST	Comp	Att	Pct.	Yards	TD	INT	Lg	Rating	Att	Yds	Avg.	Lg	TD
10/1	ТВ							Inactiv	е							
10/8	@NE							Inactiv	е							
10/15	@HOU							Inactiv	е							
2023	Season	0	0	0	0	#DIV/0!	0	0	0	0	0.0	0	0	#DIV/0!	0	0
Saints	s Career	0	0	0	0	#DIV/0!	0	0	0	73t	0.0	0	0	#DIV/0!	0	0
Caree	r Totals	3	3	60	110	54.5%	624	2	6	73t	54.5	1	13	13.0	13	0

32 Tyrann Mathieu

Pos.: S Ht.: 5-9 Wt.: 190 Exp.: 11 College: Louisiana State

Regular Season Career GP/GS: (152/143); 2023: (6/6)

2023 REVIEW: vs. Tennessee (9/10): Started at FS in the season opener and recorded five tackles (3 solo) to surpass 700 career stops. at Carolina (9/18): Started at FS and recorded five tackles (three solo) to help lead the Saints defense to hold Carolina to 17 points, marking the tenth consecutive game in which the defense held an opponent to less than 20 points, a franchise record. at Green Bay (9/24): Started at FS, recording four tackles (two solo) and one pass defense. vs. Tampa Bay (10/1): Started at FS in his 150th regular season appearance, finishing with five tackles (three solo). at New England (10/8): Started at FS, recording one tackle, defending one pass and had an interception returned 27 yards for a TD. Mathieu's pick-six was his first TD as a Saint and marked the second consecutive contest against the Patriots that the Saints have recorded an interception returned for a touchdown after Malcolm Jenkins did so in the last contest against the Patriots on Sept. 26, 2021. The last time the Saints defense accomplished this feat against was Tampa Bay, when Marcus Williams had a 55-yard int return on Nov. 17, 2019 and Janoris Jenkins had a 36-yard return on Sept. 13, 2020. Helped lead the



Saints defense to a 34-0 shutout win, while surrendering only 111 net passing yards. at Houston (10/15): Started at FS and recorded three tackles (two solo) with a pass defense.

ADDITIONAL STATS: Special Teams Tackles - (2013, 1), (2017, 4); Total: 5.

CAREER HIGHS: Tackles – 13, at San Francisco (11/25/15); Solo Tackles – 11 (2x), at San Francisco (11/25/15) and vs. San Francisco (10/1/17); Tackles for Loss – 3, vs. Baltimore (10/26/15); Sacks – 1 (11x), last vs. Atlanta (12/18/22); Interceptions – 2 (3x), last at Baltimore (9/19/21); Interceptions Returned for Touchdowns – 1 (4x), last at New England (10/8/23); Passes Defensed – 3 (5x), last at Baltimore (9/19/21); Forced Fumbles – 1 (5x), last vs. Carolina (1/8/23); Fumble Recoveries – 1 (7x), last at Atlanta (9/11/22); Special Teams Tackles - 1 (5x), last at Seattle (12/31/17).

32 S T	yrann Mat	hieu											
Date	Орр.	GP	ST	Solo	Ast	Total	Sac	k/Yds	II	VT/Yds	PD	FF	FR
9/10	TEN	Х	Χ	3	2	5	0.0	0.0	0	0	0	0	0
9/18	@CAR	Х	Х	3	2	5	0.0	0.0	0	0	0	0	0
9/24	@GB	Х	Х	2	2	4	0.0	0.0	0	0	1	0	0
10/1	TB	Х	Х	3	2	5	0.0	0.0	0	0	0	0	0
10/8	@ NE	Х	Х	0	1	1	0.0	0.0	1	27	1	0	0
10/15	@HOU	Х	Х	2	1	3	0.0	0.0	0	0	1	0	0
2023	Season	6	6	13	10	23	0.0	0.0	1	27	3	0	0
Saints	Career	23	23	77	37	114	1.0	0.0	4	71	11	1	1
Caree	r Totals	152	143	597	123	720	11.0	78.0	30	406	93	5	7

6 Marcus Maye

Pos.: S Ht.: 6-0 Wt.: 207 Exp.: 7 College: Florida

Regular Season Career GP/GS: (73/73); 2023: (3/3)

2023 REVIEW: vs. Tennessee (9/10): Started at SS, recording six tackles (five solo), one pass defense, and a crucial interception to stop the Titans offensive momentum. at Carolina (9/18): Started at SS and tied a teamhigh with seven tackles (team-high six solo) and a sack, helping lead Saints defense to hold Carolina to 17 points, marking the tenth consecutive game in which the defense held an opponent to less than 20 points, a franchise record. at Green Bay (9/24): Placed on Reserve/Suspended by Commissioner, (9/20). at Houston (10/15): Activated off Reserve/Suspended by Commissioner, (10/9). Started at SS and recorded four tackles (two solo).

CAREER HIGHS: Tackles – 12, at New England (10/24/21); Solo Tackles – 8 (3x), last at Tampa Bay (12/5/22); Sacks – 2, at Buffalo (9/13/20); Tackles for Loss – 2 (2x), at Buffalo (9/13/20) and vs. New England (9/19/21); Interceptions – 1 (7x), last vs. Tennessee (9/10/23); Passes Defensed – 2 (5x), last vs. Atlanta (12/18/22); Forced Fumbles – 1 (5x), last at Atlanta (9/11/22); Fumble Recoveries – 1, vs. Las Vegas (12/6/20).



6 S Ma	arcus Maye	9											
Date	Орр.	GP	ST	Solo	Ast	Total	Sac	k/Yds	INT	Mds	PD	FF	FR
9/10	TEN	Χ	Х	5	1	6	0.0	0.0	1	5	1	0	0
9/18	@CAR	Χ	Х	6	1	7	1.0	0.0	0	0	0	0	0
9/24	@GB				Res	erve/S	usper	nded by	/ Cor	nmis	sioner	-	
10/1	ТВ				Res	erve/S	usper	nded by	/ Cor	nmiss	sioner		
10/8	@ NE		Reserve/Suspended by Commissioner Reserve/Suspended by Commissioner Reserve/Suspended by Commissioner										
10/15	@HOU	Χ	Х	2	2	4	0.0	0.0	0	0	0	0	0
2023	Season	3	3	13	4	17	1.0	0.0	1	5	1	0	0
Saints	s Career	13	13	55	22	77	1.0	0.0	1	5	3	1	0
Caree	r Totals	73	73	276	109	385	4.5	19.0	7	153	27	5	1

78 Erik McCoy

Pos.: C/G Ht.: 6-4 Wt.: 315 Exp.: 5 College: Texas A&M

Regular Season Career GP/GS: (63/63); 2023: (6/6)

2023 REVIEW: vs. Tennessee (9/10): Started at C. at Carolina (9/18): Started at C, blocking for a rushing attack that gained 134 yards and two touchdowns. at Green Bay (9/24): Started at C. vs. Tampa Bay (10/1): Started at C. at New England (10/8): Started at C. at Houston (10/15): Started at C.

33 Kirk Merritt

Pos.: RB Ht.: 6-1 Wt.: 214 Exp.: 1 College: Arkansas State

Regular Season Career GP/GS: (8/0); 2023: (1/0)

2023 REVIEW: vs. Tennessee (9/10): Saw action on special teams. at Carolina (9/18): Inactive. Waived, (9/19). Re-signed to the practice squad, (9/21). Practice Squad contract terminated, (9/26).

33 RB	Kirk Meı	ritt											
						Rushing	j			Rec	eiving	J	
Date	Орр.	GP	ST	Att	Yds	Avg.	Lg	TD	Rec	Yds	Avg.	Lg	TD
9/10	TEN	Х		0	0	0.0	0	0	0	0	0.0	0	0
9/18	@CAR						Ina	ctiv	е				
2023 5	Season	1	0	0	0	0.0	0	0	0	0	0.0	0	0
Saints	Saints Career			0	0	0.0	23	0	0	0	0.0	0	0
Career	Totals	8	0	0	0	0.0	44t	0	1	13	13.0	13	0

25 Kendre Miller

Pos.: RB Ht.: 6-0 Wt.: 220 Exp.: R College: TCU

Regular Season Career GP/GS: (4/0); 2023: (4/0)

2023 REVIEW: vs. Tennessee (9/10): Declared inactive (hamstring). at Carolina (9/18): Declared inactive (hamstring). at Green Bay (9/24): Made his NFL debut, leading the team in rushing with nine attempts for 34 yards. Also caught one pass for no gain. vs. Tampa Bay (10/1): Rotated in at RB, finishing with one carry for three yards and a reception for five yards. at New England (10/8): Rotated in at RB, rushing 12 times for 37 yards and





tied for a team-high in receptions with four catches for 53 yards. at Houston (10/15): Rotated in at RB, rushing twice for -1 yard and caught one pass for 13 yards.

CAREER HIGHS: Rushes – 12, at New England (10/8/23); Rushing Yards – 37, at New England (10/8/23); Long Rush – 10, at Green Bay (9/24/23); Receptions – 4, at New England (10/8/23); Receiving Yards – 53, at New England (10/8/23); Long Reception – 33, at New England (10/8/23).

25 RB k	Kendre M	liller											
					F	Rushing				Rec	eiving		
Date	Орр.	GP	ST	Att	Yds	Avg.	Lg	TD	Rec	Yds	Avg.	Lg	TD
9/10	TEN						Inact	ive					
9/18	@CAR						Inact	ive					
9/24	@GB	Х		9	34	3.8	10	0	1	0	0.0	0	0
10/1	ТВ	X		1	3	3.0	3	0	1	5	5.0	5	0
10/8	@NE	Х		12	37	3.1	8	0	4	53	13.3	33	0
10/15	@HOU	Х		2	-1	-0.5	3	0	1	13	13.0	13	0
2023 S	eason	4	0	24	73	3.0	10	0	7	71	10.1	33	0
Career	Totals	4	0	24	73	3.0	10	0	7	71	10.1	33	0

33 Jordan Mims

Pos.: RB Ht.: 6-0 Wt.: 205 Exp.: R College: Fresno State

Regular Season Career GP/GS: (1/0); 2023: (1/0)

2023 REVIEW: at Houston (10/15): Signed off the practice squad to the active roster, (10/14). Saw action on special teams and recorded one tackle.

ADDITIONAL STATS: Special Teams Tackles – (2023, 1); Total: 1.

33 RB J	ordan M	ims											
						Rushing				Rec	eiving		
Date	Орр.	GP	ST	Att	Yds	Avg.	Lg	TD	Rec	Yds	Avg.	Lg	TD
10/15	@HOU	Х		0	0	0.0	0	0	0	0	0.0	0	0
2023 S	2023 Season 1			0	0	0.0	0	0	0	0	0.0	0	0
Career	Totals	1	0	0	0	0.0	0	0	0	0	0.0	0	0

87 Foster Moreau

Pos.: TE Ht.: 6-4 Wt.: 250 Exp.: 5 College: Louisiana State

Regular Season Career GP/GS: (65/37); 2023: (4/3)

2023 REVIEW: vs. Tennessee (9/10): Started. at Carolina (9/18): Started and caught two passes for 20 yards, his first receptions as a member of the Black and Gold. at Green Bay (9/24): Inactive (ankle). vs. Tampa Bay (10/1): Inactive (ankle). at New England (10/8): Started, catching one pass for a six-yard TD, his first as a Saint. at Houston (10/15): Rotated in at TE, finishing with four receptions for 33 yards.

ADDITIONAL STATS: Special Teams Tackles – (2019, 3), (2020, 2), (2021, 2); Total: 7.



CAREER HIGHS: Receptions – 7, at Cleveland (12/20/21); Receiving Yards – 67, vs. Denver (12/26/21); Long Reception – 47t, vs. Indianapolis (12/13/20); Receiving TDs – 1 (13x), last at New England (10/8/23).

87 TE F	oster Mo	reau										
					Rec	eiving						
Date	Орр.	GP	ST	Rec	Yds	Avg.	Lg	TD				
9/10	TEN	X	X	0	0	0.0	0	0				
9/18	@CAR	X	X	2	20	10.0	14	0				
9/24	@GB Inactive											
10/1	ТВ			ı	nactive	!						
10/8	@NE	Х	Х	1	6	6.0	6t	1				
10/15	@HOU	Χ		4	33	8.3	17	0				
2023 S	eason	4	3	7	59	8.4	14	1				
Saints	Career	4	3	7	59	8.4	14	1				
Career	Totals	65	37	98	1,166	11.9	47t	13				

12 Chris Olave

Pos.: WR Ht.: 6-0 Wt.: 187 Exp.: 2 College: Ohio State

Regular Season Career GP/GS: (21/14); 2023: (6/5)

2023 REVIEW: vs. Tennessee (9/10): Started and led the team in receiving in opener, hauling in eight passes for 112 yards. at Carolina (9/18): Started and caught six passes for a team-high 86 yards, including a third quarter 42-yard grab. at Green Bay (9/24): Led team in receiving with eight catches for 104 yards, his second game 100-yard game of the 2023 campaign and fifth career. vs. Tampa Bay (10/1): Started and finished with a four-yard catch. at New England (10/8): Started, recording two catches for 12 yards and a TD, his first of 2023. at Houston (10/15): Stated at WR and led the team in receiving, finishing with seven catches for 96 yards.

ADDITIONAL STATS: Two-Point Conversions – (2022, 1); Total: 1.

CAREER HIGHS: Receptions – 9, at Carolina (9/25/22); Receiving Yards – 147, at Carolina (9/25/22); Long Reception – 53, vs. Los Angeles Rams (11/20/22); Receiving TDs – 1 (5x), last at New England (10/8/23).

12 WR	Chris Ola	ive						
					Rec	eiving		
Date	Орр.	GP	ST	Rec	Yds	Avg.	Lg	TD
9/10	TEN	Х	Х	8	112	14.0	45	0
9/18	@CAR	Х	Х	6	86	14.3	42	0
9/24	@GB	Х		8	104	13.0	28	0
10/1	ТВ	Х	Х	1	4	4.0	4	0
10/8	@NE	Х	Х	2	12	6.0	7	1
10/15	@HOU	Х	Х	7	96	13.7	24	0
2023 5	eason	6	5	32	414	12.9	45	1
Career	Totals	21	14	104	1,456	14.0	53t	5



75 Andrus Peat

Pos.: G/T Ht.: 6-7 Wt.: 316 Exp.: 9 College: Stanford

Regular Season Career GP/GS: (100/91); 2023: (5/1)

2023 REVIEW: vs. Tennessee (9/10): Saw action on special teams. at Carolina (9/18): Saw action on offense and special teams. at Green Bay (9/24): Saw action along the offensive line and on special teams. Shifted to LG in the second quarter after Cesar Ruiz left the game due to a concussion. vs. Tampa Bay (10/1): Made his first start of the 2023 campaign at LG. Left the game in third quarter with a concussion. at New England (10/8): Inactive (concussion). at Houston (10/15): Rotated in at LG and saw action on special teams in his 100th career NFL game.

70 Trevor Penning

Pos.: T Ht.: 6-7 Wt.: 325 Exp.: 2 College: Northern Iowa

Regular Season Career GP/GS: (12/6); 2023: (6/5)

2023 REVIEW: vs. Tennessee (9/10): Started at LT. at Carolina (9/18): Started at LT, blocking for a rushing attack that gained 134 yards and two TDs. at Green Bay (9/24): Started at LT. vs. Tampa Bay (10/1): Started at LT. at New England (10/8): Started at LT, blocking for a rushing attack that gained a season-high 136 yards. at Houston (10/15): Played at LT after James Hurst left the contest in the second quarter with an ankle injury.

17 A.T. Perry

Pos.: WR Ht.: 6-5 Wt.: 205 Exp.: R College: Wake Forest

Regular Season Career GP/GS: (0/0); 2023: (0/0)

2023 REVIEW: vs. Tennessee (9/10): Inactive. at Carolina (9/18): Inactive. at Green Bay (9/24): Inactive. vs. Tampa Bay (10/1): Inactive. at New England (10/8): Inactive. at Houston (10/15): Inactive.

17 WR	A.T. Perr	у											
					Rec	eiving							
Date	Орр.	GP	ST	Rec	Yds	Avg.	Lg	TD					
9/10	TEN			I	nactive	,							
9/18													
9/24	@GB			I	nactive)							
10/1	TB			ı	nactive)							
10/8	@NE			ı	nactive)							
10/15	@HOU			I	nactive)							
2023 S	eason	0	0	0	0	0.0	0	0					
Career	Totals	0	0	0	0	0.0	0	0					





91 Kyle Phillips

Pos.: DE Ht.: 6-4 Wt.: 277 Exp.: 4 College: Tennessee

Regular Season Career GP/GS: (29/8); 2023: (0/0)

2023 REVIEW: at Carolina (9/18): Signed off the practice squad to the active roster, (9/13). Inactive. at Green Bay (9/24): Inactive. vs. Tampa Bay (10/1): Inactive. at New England (10/8): Inactive. at Houston (10/15): Inactive.

CAREER HIGHS: Tackles – 7 (2x), vs. Dallas (10/13/19) and vs. New England (10/21/19); Solo Tackles – 4, vs. New England (10/21/19); Passes Defensed – 1, at Philadelphia (10/6/19).

91 DE	Kyle Philli	os														
Date	Орр.	GP	ST	Solo	Ast	Total	Sac	k/Yds	INT.	Yds	PD	FF	FR			
9/18	@CAR							nactive	•							
9/24	@GB		Inactive													
10/1	TB		Inactive													
10/8	@ NE		Inactive													
10/15	@HOU							nactive	•							
2023	Season	0	0	0	0	0	0.0	0.0	0	0	0	0	0			
Saints	Career	0	0	0	0	0	0.0	0.0	0	0	0	0	0			
Caree	r Totals	29	8	34	31	65	2.5	14.0	0	0	1	0	0			

46 Adam Prentice

Pos.: RB Ht.: 6-0 Wt.: 245 Exp.: 3 College: South Carolina

Regular Season Career GP/GS: (23/6); 2023: (5/1)

2023 REVIEW: vs. Tennessee (9/10): Saw action on offense and special teams. Recorded one tackle. at Carolina (9/18): Saw action on offense and special teams. at Green Bay (9/24): Made his first start of the 2023 campaign at FB and saw action on special teams. vs. Tampa Bay (10/1): Appeared at FB and on special teams, finishing with one carry for five yards and a fumble. at New England (10/8): Saw action at FB and on special teams before departing in third quarter (knee). Placed on Injured Reserve, (10/14).

ADDITIONAL STATS: Miscellaneous Tackles – (2021, 1); Total: 1; Special Teams Tackles – (2021, 1); (2022, 3) (2023, 1); Total: 5.

CAREER HIGHS: Receptions – 1, (6x) last at Philadelphia (1/1/23); Receiving Yards – 10, vs. Buffalo (11/25/21); Long Reception – 10, vs. Buffalo (11/25/21); Rushes – 2, at Cleveland (12/24/22); Rushing Yards – 5 (2x), at Cleveland (12/24/22) and vs. Tampa Bay (10/2/23); Long Rush – 5, vs. Tampa Bay (10/1/23); Rushing TDs – 0; Total Yards From Scrimmage – 10, vs. Buffalo (11/25/21).





46 RB A	Adam Pre	ntice											
					F	Rushing				Rec	eiving		
Date	Орр.	GP	ST	Att	Yds	Avg.	Lg	TD	Rec	Yds	Avg.	Lg	TD
9/10	TEN	Х		0	0	0.0	0	0	0	0	0.0	0	0
9/18	@CAR	Х		0	0	0.0	0	0	0	0	0.0	0	0
9/24	@GB	Х	X	0	0	0.0	0	0	0	0	0.0	0	0
10/1	ТВ	Х		1	5	5.0	5	0	0	0	0.0	0	0
10/8	@NE	Х		0	0	0.0	0	0	0	0	0.0	0	0
10/15	@HOU					Res	erve/	Injur	ed		•		
2023 8	2023 Season 5				5	5.0	5	0	0	0	0.0	0	0
Career	Totals	23	6	8	19	2.4	5	0	6	25	4.2	0	0

71 Ryan Ramcyzk

Pos.: T Ht.: 6-6 Wt.: 314 Exp.: 7 College: Wisconsin

Regular Season Career GP/GS: (95/95); 2023: (6/6)

2023 REVIEW: vs. Tennessee (9/10): Started at RT. at Carolina (9/18): Started at RT, blocking for a rushing attack that gained 134 yards and two TDs. at Green Bay (9/24): Started at RT. vs. Tampa Bay (10/1): Started at RT. at New England (10/8): Started at RT. at Houston (10/15): Started at RT. Left game at end of fourth quarter after being evaluated for a concussion.

97 Malcolm Roach

Pos.: DL Ht.: 6-3 Wt.: 290 Exp.: 4 College: Texas

Regular Season Career GP/GS: (35/5); 2023: (6/0)

2023 REVIEW: vs. Tennessee (9/10): Rotated in on defense and special teams, recording two assisted tackles. at Carolina (9/18): Rotated in on defense and special teams, recording two assisted tackles. at Green Bay (9/24): Rotated in on defense and on special teams, recording two tackles (one solo) with a stop for loss. vs. Tampa Bay (10/1): Rotated in on defense and special teams, finishing with career-high eight tackles (two solo), a QB hit, and a stop for loss. at New England (10/8): Rotated in on defense and special teams, recording two tackles and one pass defense, the second of his career in 34-0 shutout win. at Houston (10/15): Rotated in on defense and special teams.

CAREER HIGHS: Tackles – 8, vs. Tampa Bay (10/1/23); Solo Tackles – 5, at Pittsburgh (11/13/22); Sacks – 1, at Pittsburgh (11/13/22); Interceptions – 1, at Carolina (9/19/21); Passes Defensed – 1 (2x), last at New England (10/8/23).

97 DL	Malcolm R	loach											
Date	Орр.	GP	ST	Solo	Ast	Total	Sac	k/Yds	INT	Yds	PD	FF	FR
9/10	TEN	Χ		0	2	2	0.0	0.0	0	0	0	0	0
9/18	@CAR	Х		0	2	2	0.0	0.0	0	0	0	0	0
9/24	@GB	Χ		1	1	2	0.0	0.0	0	0	0	0	0
10/1	ТВ	Χ		2	6	8	0.0	0.0	0	0	0	0	0
10/8	@ NE	Χ		0	2	2	0.0	0.0	0	0	1	0	0
10/15	@HOU	Χ		0	0	0	0.0	0.0	0	0	0	0	0
2023	Season	6	0	3	13	16	0.0	0.0	0	0	1	0	0
Caree	r Totals	35	5	28	40	68	1.0	3.0	1	5	2	0	0





51 Cesar Ruiz

Pos.: C/G Ht.: 6-4 Wt.: 316 Exp.: 4 College: Michigan

Regular Season Career GP/GS: (51/45); 2023: (5/5)

2023 REVIEW: vs. Tennessee (9/10): Started at RG. at Carolina (9/18): Started at RG. at Green Bay (9/24): Started at RG. Left the game in second quarter after suffering a concussion. vs. Tampa Bay (10/1): Declared inactive (concussion). at New England (10/8): Started at RG in his 50th career NFL game. at Houston (10/15): Started at RG and also saw action at RT after Ryan Ramczyk left game (concussion evaluation).

64 Nick Saldiveri

Pos.: OL Ht.: 6-6 Wt.: 316 Exp.: R College: Old Dominion

Regular Season Career GP/GS: (3/0); 2023: (3/0)

2023 REVIEW: vs. Tennessee (9/10): Inactive. at Carolina (9/18): Inactive. at Green Bay (9/24): Inactive. vs. Tampa Bay (10/1): Made his NFL debut, appearing on special teams. at New England (10/8): Appeared on offense for the first time at T in the jumbo package and rotated in on special teams. at Houston (10/15): Played at RG late in the fourth quarter and also saw action on special teams.

99 Khalen Saunders

Pos.: DT Ht.: 6-0 Wt.: 324 Exp.: 5 College: Western Illinois

Regular Season Career GP/GS: (44/11); 2023: (6/6)

2023 REVIEW: vs. Tennessee (9/10): Started at DT in his Saints debut and recorded one solo tackle. at Carolina (9/18): Started at DT and recorded four tackles (three solo). at Green Bay (9/24): Started at DT, recording four tackles and a QB hurry. vs. Tampa Bay (10/1): Started at DT, recording five assisted tackles. at New England (10/8): Started at DT, recording two tackles (1 solo). Helped lead the Saints defense to a 34-0 shutout where they gave up only 45 rushing yards on 18 attempts (2.5 avg.). at Houston (10/15): Started at DT and recorded five tackles (three solo).

CAREER HIGHS: Tackles – 8, at Indianapolis (9/5/22); Solo Tackles – 3 (3x), last vs. Tennessee (11/6/22); Sacks – 1 (4x), last vs. Denver (1/1/23); Interceptions – 0; Passes Defensed – 1 (2x), last at Houston (12/8/22).

99 DT	Khalen Sa	under	s										
Date	Орр.	GP	ST	Solo	Ast	Total	Sac	k/Yds	INT.	Mds	PD	FF	FR
9/10	TEN	Χ	Х	1	0	1	0.0	0.0	0	0	0	0	0
9/18	@CAR	Χ	Х	3	1	4	0.0	0.0	0	0	0	0	0
9/24	@GB	Х	Х	0	4	4	0.0	0.0	0	0	0	0	0
10/1	ТВ	Χ	Х	0	5	5	0.0	0.0	0	0	0	0	0
10/8	@ NE	Χ	Х	1	1	2	0.0	0.0	0	0	0	0	0
10/15	@HOU	Χ	Х	3	2	5	0.0	0.0	0	0	0	0	0
2023	Season	6	6	8	13	21	0.0	0.0	0	0	0	0	0
Saints	Career	6	6	8	13	21	0.0	0.0	0	0	0	0	0
Caree	r Totals	44	11	48	54	102	4.5	22.5	0	0	2	0	0







45 Nephi Sewell

Pos.: LB Ht.: 6-0 Wt.: 228 Exp.: 1 College: Utah

Regular Season Career GP/GS: (10/0); 2023: (6/0)

2023 REVIEW: vs. Tennessee (9/10): Saw action on special teams. at Carolina (9/18): Saw action on special teams. at Green Bay (9/24): Saw action on special teams and recorded two tackles. vs. Tampa Bay (10/1): Saw action on special teams. at New England (10/8): Saw action on special teams and rotated in at LB, recording his first solo tackle of his NFL career. at Houston (10/15): Saw action on special teams and recorded one tackle.

ADDITIONAL STATS: Special Teams Tackles - (2023, 3); Total: 3.

45 LB I	Nephi Sew	rell											
Date	Орр.	GP	ST	Solo	Ast	Total	Sac	k/Yds	INT.	Yds	PD	FF	FR
9/10	TEN	Χ		0	0	0	0.0	0.0	0	0	0	0	0
9/18	@CAR	Χ		0	0	0	0.0	0.0	0	0	0	0	0
9/24	@GB	Χ		0	0	0	0.0	0.0	0	0	0	0	0
10/1	ТВ	Χ		0	0	0	0.0	0.0	0	0	0	0	0
10/8	@ NE	Χ		1	0	1	0.0	0.0	0	0	0	0	0
10/15	@HOU	Χ		0	0	0	0.0	0.0	0	0	0	0	0
2023	Season	6	0	1	0	1	0.0	0.0	0	0	0	0	0
Caree	r Totals	10	0	1	0	1	0.0	0.0	0	0	0	0	0

22 Rashid Shaheed

Pos.: WR Ht.: 6-0 Wt.: 180 Exp.: 2 College: Weber State

Regular Season Career GP/GS: (18/9); 2023: (6/3)

2023 REVIEW: vs. Tennessee (9/10): Rotated in at WR and handled the return duties. Caught five passes for 89 yards with a TD, rushed two times for 11 yards, returned two punts for six yards and five kickoffs for 110 yards for a career-high 216 all-purpose yards. at Carolina (9/18): Rotated in at WR and handled the return duties, catching four passes for 63 yards, returning two kicks for 47 yards and returning a punt for 16 yards. at Green Bay (9/24): Started at WR and handled the return duties. Rushed one time for no gain, returned two kicks for 32 yards, and returned one punt for a 76-yard touchdown. Shaheed's punt return was the first by a Saint since a 53-yard return by Deonte Harty at Seattle in 2019. Shaheed's punt return was also the third longest in franchise history behind Michael Lewis (Oct. 13, 2002 at Washington) and Tyrone Hughes (Dec. 26, 1993 at Philadelphia), who are tied for the franchise lead with 83-yard TD returns. vs. Tampa Bay (10/1): Rotated at WR and handled the return duties. Caught three passes for 33 yards, returned two kicks for 39 yards, and two punts for 45 yards, including a 29-yard run back. at New England (10/8): Rotated in at WR and handled return duties. Finished with two catches for 28 yards, returned three punts for 22 yards, and had a 18-yard kickoff return. at Houston (10/15): Started at WR and handled the return duties. Finished with two catches for 85 yards, two carries for 18 yards and had one kick return for 19 yards for 122 all-purpose yards.

ADDITIONAL STATS: Punt Returns TDs - (2023, 1); Total: 1.





CAREER HIGHS: Receptions – 6, vs. Philadelphia (1/1/23); Receiving Yards – 95, vs. Atlanta (12/18/22); Long Reception – 68t, vs. Atlanta (12/18/22); Receiving TDs – 1 (3x), last vs. Tennessee (9/13/23); Rushing Attempts – 1 (4x), last at Carolina (1/8/23), Rushing Yards – 44, vs. Cincinnati (10/16/22); Punt Returns – 4, vs. L.A. Rams (11/20/22); Punt Return Yards – 76, at Green Bay (9/24/23); Long Punt Return – 76, at Green Bay (9/24/23); Kickoff Returns – 4, at Pittsburgh (11/13/22); Kickoff Return Yards – 93, at Pittsburgh (11/13/22); Long Kickoff Return – 31, at Pittsburgh (11/13/22); All-Purpose Yards (Rushing, Receiving, Kickoff Return, Punt Return) – 216, vs. Tennessee (9/10/23).

22 WR	Rashid S	hahee	ed																				
					ı	Rushing				Rec	eiving				Punt	Return	s			Kicko	ff Retu	rns	
Date	Opp.	GP	ST	Att	Yds	Avg.	Lg	TD	Rec	Yds	Avg.	Lg	TD	Ret	Yds	Avg.	Lg	TD	Ret	Yds	Avg.	Lg	TD
9/10	TEN	X		2	11	5.5	6	0	5	89	17.8	41	1	2	6	3.0	6	0	5	110	22.0	27	0
9/18	@CAR	X		0	0	0.0	0	0	4	63	15.8	45	0	1	16	16.0	16	0	2	47	23.5	25	0
9/24	@GB	Х	Χ	1	0	0.0	0	0	0	0	0.0	0	0	1	76	76.0	76	1	2	32	16.0	17	0
10/1	ТВ	Х		0	0	0.0	0	0	3	33	11.0	12	0	2	45	22.5	29	0	2	39	19.5	22	0
10/8	@NE	Х	Х	0	0	0.0	0	0	2	28	14.0	25	0	3	22	7.3	12	0	1	18	18.0	18	0
10/15	@HOU	Х	Х	2	18	9.0	12	0	2	85	42.5	51	0	0	0	0.0	0	0	1	19	19.0	19	0
2023 5	Season	6	3	5	29	5.8	12	0	16	298	18.6	51	1	9	165	18.3	76	1	13	265	20.4	27	0
Career	Totals	18	9	9	86	9.6	44t	1	44	786	17.9	68t	3	29	358	12.3	76	1	27	585	21.7	31	0

93 Nathan Shepherd

Pos.: DT Ht.: 6-4 Wt.: 315 Exp.: 6 College: Fort Hayes State



2023 REVIEW: vs. Tennessee (9/10): Started at DT in his Saints debut. at Carolina (9/18): Started at DT, recording two tackles, two QB hurries, a tackle for loss, and a sack, the first quarterback takedown of his Saints tenure. at Green Bay (9/24): Started at DT, recording one tackle. vs. Tampa Bay (10/1): Started at DT, recording four tackles (1 solo). at New England (10/8): Started at DT, recording two tackles (one solo). Helped lead the Saints defense to a 34-0 shutout win where they gave up only 45 yards rushing on 18 carries (2.5 avg.). at Houston (10/15): Started at DT, finishing with a season-high four tackles (one solo).

CAREER HIGHS: Tackles – 5 (2x), vs. Buffalo (11/11/18) and at Buffalo (1/9/22); Solo Tackles – 3 (5x), last vs. Detroit (12/18/22); Tackles for Loss – 3, vs. N.Y. Giants (11/10/19); Sacks – 1 (6x), last at Carolina (9/18/23).

93 DT	Nathan Sh	ephe	rd										
Date	Орр.	GP	ST	Solo	Ast	Total	Sac	k/Yds	INT	/Yds	PD	FF	FR
9/10	TEN	Х	Х	0	0	0	0.0	0.0	0	0	0	0	0
9/18	@CAR	Χ	Х	1	1	2	1.0	6.0	0	0	0	0	0
9/24	@GB	Χ	Х	0	1	1	0.0	0.0	0	0	0	0	0
10/1	ТВ	Χ	Х	1	3	4	0.0	0.0	0	0	0	0	0
10/8	@ NE	Χ	Х	1	1	2	0.0	0.0	0	0	0	0	0
10/15	@ HOU	Χ	Х	1	3	4	0.0	0.0	0	0	0	0	0
2023	Season	6	6	4	9	13	1.0	6.0	0	0	0	0	0
Saints	Career	6	6	4	9	13	1.0	6.0	0	0	0	0	0
Caree	r Totals	79	18	56	61	117	7.0	61.0	0	0	0	0	0



26 Daniel Sorensen

Pos.: S Ht.: 6-1 Wt.: 208 Exp.: 10 College: BYU

Regular Season Career GP/GS: (129/41); 2023: (1/0)

2023 REVIEW: vs. Tampa Bay (9/27): Signed to the practice squad, (9/27). at New England (10/8): Gameday elevation from the practice squad. Rotated in on special teams. at Houston (10/15): Gameday elevation from the practice squad. Saw action on special teams.

ADDITIONAL STATISTICS: Special Teams Tackles – (2014, 7); (2015, 7); (2016, 9); (2017, 1); (2019, 5); (2022, 7), Total: 36; Special Teams Fumble Recoveries – (2016, 1), Total: 1; Blocked Field Goals – (2015, 1), Total: 1

CAREER HIGHS: Tackles – 11, at N.Y. Jets (12/3/17); Solo Tackles – 9, at Philadelphia (10/3/21); Sacks – 1 (4x), at Baltimore (9/19/21); Interceptions – 1 (14x), last vs. Carolina (1/8/23); Passes Defensed – 2 (6x), last at L.A. Chargers (12/16/21); Forced Fumbles – 1 (4x), last vs. Carolina (11/8/20); Fumble Recoveries – 2, vs. Denver (12/25/16).

26 S D	aniel Sore	nsen											
Date	Орр.	GP	ST	Solo	Ast	Total	Sac	k/Yds	INT	Yds	PD	FF	FR
10/8	@ NE	Χ		0	0	0	0.0	0.0	0	0	0	0	0
10/15	@HOU	Х		0	0	0	0.0	0.0	0	0	0	0	0
2023	Season	2	0	0	0	0	0.0	0.0	0	0	0	0	0
Saints	Career	19	2	10	7	17	0.0	0.0	2	50	3	0	0
Caree	r Totals	130	41	298	97	395	4.5	38.0	14	303	36	4	4

42 Ty Summers

Pos.: LB Ht.: 6-1 Wt.: 241 Exp.: 5 College: TCU

Regular Season Career GP/GS: (57/1); 2023: (5/0)

2023 REVIEW: at Carolina (9/18): Signed to practice squad, (9/13), and elevated to active roster for Monday night's contest. Played on special teams. at Green Bay (9/24): Signed off practice squad to active roster, (9/21). Played on special teams. vs. Tampa Bay (10/1): Appeared on special teams. at New England (10/8): Played on special teams, recording one tackle. at Houston (10/15): Played on special teams.

ADDITIONAL STATS: Special Teams Tackles - (2019, 4), (2020, 12), (2021, 5), (2022, 6), (2023, 1); Total: 28.

CAREER HIGHS: Tackles – 9, at New Orleans (9/27/20); Solo Tackles – 6 (2x), at New Orleans (9/27/20) and at Atlanta (10/5/20); Special Teams Tackles – 3, vs. Carolina (12/19/20); Passes Defensed – 1, vs. Tennessee (12/27/20); Fumble Recoveries – 1, at Arizona (10/28/21).






42 LB 1	Гу Summe	rs											
Date	Орр.	GP	ST	Solo	Ast	Total	Sac	k/Yds	INT	/Yds	PD	FF	FR
9/18	@CAR	Χ		0	0	0	0.0	0.0	0	0	0	0	0
9/24	@GB	Х		0	0	0	0.0	0.0	0	0	0	0	0
10/1	ТВ	Х		0	0	0	0.0	0.0	0	0	0	0	0
10/8	@ NE	Χ		0	0	0	0.0	0.0	0	0	0	0	0
10/15	@ HOU	Х		0	0	0	0.0	0.0	0	0	0	0	0
2023	Season	5	0	0	0	0	0.0	0.0	0	0	0	0	0
Saints	Career	8	0	0	0	0	0.0	0.0	0	0	0	0	0
Caree	r Totals	57	1	23	8	31	0.0	0.0	0	0	1	0	1

1 Alontae Taylor

Pos.: CB Ht.: 6-1 Wt.: 199 Exp.: 2 College: Tennessee

Regular Season Career GP/GS: (19/12); 2023: (6/3)



ADDITIONAL STATS: Special Teams Tackles – (2022, 1); Total: 1.

CAREER HIGHS: Tackles -8, at Tampa Bay (12/5/22); Solo Tackles -6 (2x), last at Tampa Bay (12/5/22); Tackles for Loss -2 (2x), at Green Bay (9/24/23) and at Carolina (9/18/23); Passes Defensed -5, at Green Bay (9/24/23); Sacks -1, at Green Bay (9/24/23); Special Teams Tackles -1, at Cleveland (12/24/22).

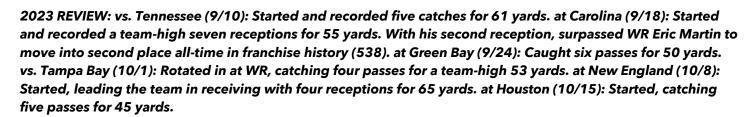
1 CB A	lontae Tay	/lor											
Date	Орр.	GP	ST	Solo	Ast	Total	Sac	k/Yds	INT	/Yds	PD	FF	FR
9/10	TEN	Χ		2	2	4	0.0	0.0	0	0	1	0	0
9/18	@CAR	Χ		5	0	5	0.0	0.0	0	0	1	0	0
9/24	@GB	Χ	Х	5	0	5	1.0	14.0	0	0	5	0	0
10/1	TB	Χ	Х	3	1	4	0.0	0.0	0	0	0	0	0
10/8	@ NE	Χ	Х	4	2	6	0.0	0.0	0	0	0	0	0
10/15	@HOU	Χ		3	0	3	0.0	0.0	0	0	0	0	0
2023	Season	6	3	22	5	27	1.0	14.0	0	0	7	0	0
Caree	r Totals	19	12	60	12	72	1.0	14.0	0	0	18	0	0



13 Michael Thomas

Pos.: WR Ht.: 6-3 Wt.: 212 Exp.: 8 College: Ohio State

Regular Season Career GP/GS: (79/69); 2023: (6/4)



CAREER HIGHS: Receptions – 16, vs. Tampa Bay (9/9/18); Receiving Yards – 211, vs. L.A. Rams (11/4/18); Long Reception – 72, vs. L.A. Rams (11/4/18); Receiving TDs – 2 (5x), last at Atlanta (9/11/22).

13 WR	Michael '	Thom	as					
					Rec	eiving		
Date	Орр.	GP	ST	Rec	Yds	Avg.	Lg	TD
9/10	TEN	Х	Х	5	61	12.2	25	0
9/18	@CAR	Х	Х	7	55	7.9	19	0
9/24	@GB	Х		6	50	8.3	18	0
10/1	ТВ	Х		4	53	13.3	20	0
10/8	@NE	Х	Х	4	65	16.3	26	0
10/15	@HOU	Х	Х	5	45	9.0	16	0
2023 5	Season	6	4	31	329	10.6	26	0
Career	Totals	79	69	557	6,450	11.6	72t	35

98 Payton Turner

Pos.: DE Ht.: 6-6 Wt.: 270 Exp.: 3 College: Houston

Regular Season Career GP/GS: (14/0); 2023: (1/0)

2023 REVIEW: vs. Tennessee (9/10): Rotated in at DE and saw action on special teams. Recorded one tackle before a toe injury in the second quarter knocked him out of the game. Placed on Injured Reserve (toe), (9/13).

ADDITIONAL STATS: Blocked Field Goals – (2022, 1); Total: 1.

CAREER HIGHS: Tackles – 5 (2x), at Carolina (9/19/21) and at Pittsburgh (11/13/22); Solo Tackles – 4, at Carolina (9/19/21) and at Pittsburgh (11/13/22); Sacks – 2, vs. Las Vegas (10/30/22).





98 DE	Payton To	urner											
Date	Орр.	GP	ST	Solo	Ast	Total	Sac	k/Yds	INT	Yds	PD	F	FR
9/10	TEN	1	0	0	1	1	0.0	0.0	0	0	0	0	0
9/18	@ CAR						Rese	rve/Inj	ured				
9/24	@GB		Res erve/Injured										
10/1	ТВ	Reserve/Injured											
10/8	@ NE						Rese	rve/lnj	ured				
10/15	@ HOU						Rese	rve/lnj	ured				
2023	Season 1 0 0 1 1 0.0 0.0 0 0 0 0 0												
Caree	r Totals	14	0	20	9	29	3.0	19.0	0	0	11	0	0

20 Pete Werner

Pos.: LB Ht.: 6-3 Wt.: 242 Exp.: 3 College: Ohio State



2023 REVIEW: vs. Tennessee (9/10): Started at WLB, recording eight tackles (three solo), a half-sack, his first career takedown and a QB hurry. at Carolina (9/18): Started at WLB, tying a team-high seven tackles (three solo), helping lead the Saints defense to hold Carolina to 17 points, marking tenth consecutive game in which the defense held an opponent to less than 20 points, a franchise record. at Green Bay (9/24): Started at WLB, recording a team-high 11 tackles (seven solo). vs. Tampa Bay (10/1): Started at WLB, tying for a team-high eight tackles (five solo). at New England (10/8): Started at WLB, recording three tackles (two solo), one pass defense, and an interception, the first of his NFL career. Helped lead the Saints defense to a 34-0 shutout, surrendering only 156 total net yards. at Houston (10/15): Started at WLB and finished with six tackles (four solo).

ADDITIONAL STATS: Special Teams Tackles – (2021, 2), (2022, 1); Total: 3.

CAREER HIGHS: Tackles – 13, at Washington (10/10/21); Solo Tackles – 11, at Atlanta (9/11/22); Passes Defensed – 1 (3x), last vs. Las Vegas (10/30/22); Interceptions – 1, at New England (10/8/23); Forced Fumbles – 1 (2x), last vs. Seattle (10/9/22).

20 LB P	ete Werne	r											
Date	Орр.	GP	ST	Solo	Ast	Total	Sac	k/Yds	INT.	/Yds	PD	FF	FR
9/10	TEN	Χ	Х	3	5	8	0.5	4.0	0	0	0	0	0
9/18	@CAR	Χ	Х	3	4	7	0.0	0.0	0	0	0	0	0
9/24	@GB	Χ	Х	7	4	11	0.0	0.0	0	0	0	0	0
10/1	ТВ	Х	Х	5	3	8	0.0	0.0	0	0	0	0	0
10/8	@ NE	Χ	Х	2	1	3	0.0	0.0	1	0	1	0	0
10/15	@HOU	Χ	Х	4	2	6	0.0	0.0	0	0	0	0	0
2023	Season	6	6	24	19	43	0.5	4.0	1	0	1	0	0
Caree	r Totals	33	25	115	66	181	0.5	4.0	1	0	4	2	0



21 Jamaal Williams

Pos.: RB Ht.: 6-0 Wt.: 224 Exp.: 7 College: Brigham Young

€

Regular Season Career GP/GS: (92/42); 2023: (2/2)

2023 REVIEW: vs. Tennessee (9/10): Started in his Saints debut. Rushed 18 times for 45 yards and caught two passes for seven yards. at Carolina (9/18): Started and rushed nine times for 29 yards before leaving the game (hamstring) in second quarter. at Green Bay (9/24): Placed on Injured Reserve (hamstring), (9/23).

ADDITIONAL STATS: Two-Point Conversions – (2020, 2), (2022, 1); Total: 3.

CAREER HIGHS: Receptions – 8 (2x), vs. Atlanta (10/5/20) and vs. San Francisco (9/12/21); Receiving Yards – 95, vs. Atlanta (10/5/20); Long Reception – 54t, at Pittsburgh (11/26/17); Receiving TDs – 1 (8x), last at Indianapolis (11/22/20); Rushes – 24, vs. Green Bay (11/6/22); Rushing Yards – 144, vs. Chicago (1/1/23); Long Rush – 58, vs. Chicago (1/1/23); Rushing TDs – 3, at N.Y. Giants (11/20/22); Total TDs – 3, at N.Y. Giants (11/20/22); Total Yards From Scrimmage – 157, vs. Chicago (1/1/23).

21 RB	Jamaal \	Willia	ns										
					R	ushing				Rec	eiving)	
Date	Орр.	GP	ST	Att	Yds	Avg.	Lg	TD	Rec	Yds	Avg.	Lg	TD
9/10	TEN	X	Х	18	45	2.5	11	0	2	7	3.5	5	0
9/18	@CAR	X	Х	9	29	3.2	7	0	0	0	0.0	0	0
9/24	@GB	Reserve/Injured											
10/1	ТВ	Reserve/Injured											
10/8	@NE					Rese	rve/l	njur	ed				
10/15	@HOU					Rese	rve/l	njur	ed				
2023 S	Season	2	2	27	74	2.7	11	0	2	7	3.5	5	0
Saints	Career	2	2	27	74	2.7	11	0	2	7	3.5	5	0
Career	Totals	92	42	942	3,726	4.0	58	30	162	1,198	7.4	54t	8

2 Jameis Winston

Pos.: QB Ht.: 6-4 Wt.: 231 Exp.: 9 College: Florida State



Regular Season Career GP/GS: (89/80); 2023: (3/0)

2023 REVIEW: vs. Tennessee (9/10): Dressed but did not play. at Carolina (9/18): Dressed but did not play. at Green Bay (9/24): Saw his first action of the 2023 campaign after Derek Carr went down with a shoulder injury in the third quarter. Finished 10-of-16 passing for 101 yards with a 80.5 QBR. vs. Tampa Bay (10/1): Rotated in at QB, finishing 0-for-1 passing with an interception. at New England (10/8): Played QB during the fourth quarter and had three kneel downs for -4 yards. at Houston (10/15): Dressed but did not play.

CAREER HIGHS: Attempts – 58, vs. L.A. Rams (9/25/16); Completions – 36, vs L.A. Rams (9/25/16); Completion Pct. – 80.0 (16-for-20), at Chicago (9/30/18); Passing Yards – 458, at Detroit (12/15/19); Long Pass – 72, at Washington (10/10/21); Consecutive Completions – 12 (2x), last vs. N.Y. Giants (10/3/21); Interceptions – 5, vs. Carolina (10/13/19); Passing TDs – 5 (2x), last vs. Green Bay (9/12/21); Passer Rating – 131.6, at Philadelphia

(11/22/15); Rushes – 10, vs. Cleveland (10/21/18); Rushing Yards – 55, vs. Cleveland (10/21/18); Long Rush – 26, vs. Arizona (11/10/19); Rushing TDs – 1 (11x), last vs. Carolina (9/19/21).

2 QB Ja	ameis Wins	ston														
							Passing						F	Rushing		
Date	Орр.	GP	ST	Comp	Att	Pct.	Yards	TD	INT	Lg	Rating	Att	Yds	Avg.	Lg	TD
9/10	TEN						Dressed	but di	d not p	olay						
9/18	@CAR				Dressed but did not play											
9/24	@GB	Х		10	16	62.5%	101	0	0	28	80.5	0	0	0.0	0	0
10/1	ТВ	Х		0	1	0.0%	0	0	1	0	0.0	0	0	0.0	0	0
10/8	@NE	Х		0	0	0.0%	0	0	0	0	0.0	3	-4	-1.3	-1	0
10/15	@HOU						Dressed	but di	d not p	olay						
2023	Season	3	0	10	17	58.8%	101	0	1	28	80.5	3	-4	-1.3	0	0
Saints	s Career	17	10	185	304	60.9%	2,204	18	9	72t	92.7	48	172	3.6	20	1
Caree	r Totals	89	80	1,748	2,852	61.3%	21,941	139	97	72t	87.5	296	1,216	4.1	26	11

49 Zach Wood

Pos.: LS Ht.: 6-3 Wt.: 255 Exp.: 7 College: Southern Methodist

Regular Season Career GP: (104); 2023: (6)

2023 REVIEW: vs. Tennessee (9/10): Handled the snapping duties and recorded one special teams tackle. at Carolina (9/18): Handled the snapping duties in his 100th career game. at Green Bay (9/24): Handled the snapping duties. vs. Tampa Bay (10/1): Handled the snapping duties and recorded one special teams tackle. at New England (10/8): Handled the snapping duties.

ADDITIONAL STATS: Special Teams Tackles - (2018, 1), (2022, 4), (2023, 2); Total: 7.

27 Isaac Yiadom

Pos.: CB Ht.: 6-1 Wt.: 188 Exp.: 6 College: Boston College

Regular Season Career GP/GS: (76/21); 2023: (6/1)

2023 REVIEW: vs. Tennessee (9/10): Rotated in at CB and on special teams. Recorded one special teams tackle and one pass defense, which led to a Marcus Maye interception. at Carolina (9/18): Saw action on defense and special teams. at Green Bay (9/24): Made his first start as a Saint at CB in place of the injured Paulson Adebo and played on special teams. Recorded five tackles (two solo), a career-best four passes defensed, and made a special teams tackle. vs. Tampa Bay (10/1): Rotated in at CB and on special teams. Finished with six tackles (five solo), defended two passes, and had his first interception as a Saint. at New England (10/8): Rotated in at CB and on special teams, recording one special teams tackle. at Houston (10/15): Rotated in at CB and on special teams, recording one solo tackle and one special teams tackle.

ADDITIONAL STATS: Special Teams Tackles – (2018, 6), (2019, 5), (2020, 1), (2021, 3), (2022, 2), (2023, 4); Total: 24.



CAREER HIGHS: Tackles – 8 (3x), last vs. Tampa Bay (11/2/20); Solo Tackles – 8, at Tampa Bay (11/2/20); Sacks – 0.5, at Washington (11/8/20); Passes Defensed – 4, at Green Bay (9/24/23); Forced Fumbles – 1, at Los Angeles Rams (10/4/20); Interceptions – 1 (2x), vs. Los Angeles Chargers (12/30/18) and vs. Tampa Bay (10/1/23).

27 CB	Isaac Yiad	om											
Date	Орр.	GP	ST	Solo	Ast	Total	Sac	k/Yds	INT	/Yds	PD	FF	FR
9/10	TEN	Х		0	0	0	0.0	0.0	0	0	1	0	0
9/18	@CAR	Х		0	0	0	0.0	0.0	0	0	0	0	0
9/24	@GB	Х	Х	2	3	5	0.0	0.0	0	0	4	0	0
10/1	ТВ	Х		5	1	6	0.0	0.0	1	0	2	0	0
10/8	@ NE	Х		0	0	0	0.0	0.0	0	0	0	0	0
10/15	@ HOU	Х		1	0	1	0.0	0.0	0	0	0	0	0
2023	Season	6	1	8	4	12	0.0	0.0	1	0	7	0	0
Saints	Career	12	1	8	4	12	0.0	0.0	1	0	7	0	0
Caree	r Totals	76	21	84	35	119	0.5	7.5	2	4	19	1	0

67 Landon Young

Houston (10/15): Inactive (hip).

Pos.: T Ht.: 6-7 Wt.: 321 Exp.: 3 College: Kentucky

Regular Season Career GP/GS: (31/3); 2023: (4/0)

2023 REVIEW: vs. Tennessee (9/10): Saw action on special teams. at Carolina (9/18): Saw action on offense and special teams. at Green Bay (9/24): Saw action at T in the jumbo package and on special teams. vs. Tampa Bay (10/1): Saw action at T in the jumbo package and on special teams. at New England (10/8): Inactive (hip). at



National Football League Game Summary

NFL Copyright © 2023 by The National Football League. All rights reserved. This summary and play-by-play is for the express purpose of assisting media in their

coverage of the game; any other use of this material is prohibited without the written permission of the National Football League. Date: Sunday, 10/15/2023 Start Time: 12:03 PM CDT **New Orleans Saints at Houston Texans** at NRG Stadium, Houston, TX Game Day Weather -Temp: 67° F (19.4° C) Humidity: 53%, Wind: N 14 mph Game Weather: Sunny Retractable Roof - Closed on Artificial Turf Outdoor Weather: Clear Officials -Referee: Eck, Alan (76) Umpire: Slaughter, Tab (110) Down Judge: Bowers, Derick (74) Field Judge: Jenkins, John (117) Side Judge: Shaw, Dale (104) Line Judge: Bryan, Fred (11) Back Judge: Meyer, Greg (78) Replay Official: Crudup, Denise (0) Lineups **New Orleans Saints Houston Texans** Offense Defense Offense Defense WR 22 R.Shaheed RDE 96 C.Granderson WR 2 R.Woods DE 51 W.Anderson QB 7 T.Hill 99 K.Saunders TF 84 T.Quitoriano 96 M.Collins 74 J.Hurst 93 N.Shepherd 78 L.Tunsil 98 S.Rankins LDE LG 73 M.Garcia 94 C.Jordan 71 T.Howard DF 52 J.Greenard C 78 E.McCoy WILL 20 P.Werner 68 J.Patterson 53 B.Cashman 69 S.Mason 51 C.Ruiz MLB 56 D.Davis RG 39 H.To'oTo'o RG SAM RT 71 R.Ramczvk SAM 53 Z.Baun RT 77 G.Fant CB 0 S.Griffin 29 P.Adebo 13 M.Thomas I CB WR 12 N.Collins CB 21 S.Nelson 12 C.Olave SS 6 M.Maye OB 7 C.Stroud S 1 J.Ward QB 4 D.Carr FS 32 T.Mathieu FΒ 47 A.Beck S 23 E.Murray RCB 23 M.Lattimore 31 D.Pierce 5 J.Pitre RB 41 A.Kamara **Substitutions Substitutions** S 0 U.Amadi, CB 1 A.Taylor, RB 5 L.Bowden, WR 18 K.Kirkwood, K 19 B.Grupe, WR 8 J.Metchie, TE 9 B.Jordan, P 11 C.Johnston, K 15 K.Fairbairn, WR 19 RB 25 K.Miller, S 26 D.Sorensen, CB 27 I.Yiadom, DB 31 J.Howden, RB 33 X.Hutchinson, CB 20 K.Hollman, RB 22 M.Boone, S 25 G.Arnold, RB 26 D.Singletary, S 29 M.Stewart, LB 35 J.Hansen, CB 37 D.Ross, LB 42 C.Littleton, J.Mims, P 39 L.Hedley, LB 42 T.Summers, LB 45 N.Sewell, LS 49 Z.Wood, LB 52 D.Jackson, DE 55 I.Foskey, OL 64 N.Saldiveri, OT 70 T.Penning, G/T 75 LB 43 N.Hewitt, LS 46 J.Weeks, LB 48 C.Harris, DE 55 J.Hughes, C/G 63 A.Peat, TE 80 J.Graham, TE 86 J.Holtz, TE 87 F.Moreau, DT 90 B.Bresee, DE M.Deiter, T 74 J.Jones, T 76 A.Deculus, WR 85 N.Brown, TE 86 D.Schultz, DE 92 T.Kpassagnon, DL 97 M.Roach 92 D.Horton, DT 93 K.Hinish, DT 94 K.Davis Did Not Play -Did Not Play -QB 2 J.Winston QB 10 D.Mills Not Active Not Active QB 16 J.Luton, WR 17 A.Perry, CB 28 L.Johnson, DB 48 J.Gray, T 67 L.Young, WR 3 N.Dell, CB 4 T.Thomas, LB 6 D.Perryman, 3QB 18 C.Keenum, RB 33 TE 83 J.Johnson, DE 91 K.Phillips D.Ogunbowale, G 64 N.Broeker Field Goals (made () & missed) _ 52WR (48) (45) 29WL B.Grupe K.Fairbairn (24)(22)2 3 OT 1 4 **Total** 7 3 3 0 0 VISITOR: **New Orleans Saints** 13 7 10 3 0 0 20 HOME: **Houston Texans** Scoring Plays Time Play Description (Extra Point) (Drive Info) Visitor **Team** Otr Home Texans 1 3:41 D.Schultz 1 yd. pass from C.Stroud (K.Fairbairn kick) (6-59, 2:15) n 7 0:13 R.Shaheed 34 vd. pass from D.Carr (B.Grupe kick) (9-75, 3:28) 7 7 Saints 1 7 2 10 Texans 10:28 K.Fairbairn 24 yd. Field Goal (11-70, 4:45) Texans 2 2:56 R.Woods 6 yd. pass from C.Stroud (K.Fairbairn kick) (10-65, 6:11) 17 2 0:18 B.Grupe 48 yd. Field Goal (13-46, 2:38) 10 Saints 17 Texans 3 7:01 K.Fairbairn 22 yd. Field Goal (6-46, 2:09) 10 20 3 Saints 2:17 B.Grupe 45 yd. Field Goal (10-48, 4:44) 13 20

Time: 3:05

Paid Attendance: 71,810

New Orleans Saints vs Houston Texans 10/15/2023 at NRG Stadium

Final Individual Statistics

		New	Orlea	ns Sa	aints								Но	ustor	1 Texa	ans			
RUSHING				ATT	YDS	AVG		LG	TD	RUSH	IING				ATT	YDS	AVG	LG	TD
A.Kamara				19	68	3.6		13	0	D.Sing	gletary				12	58	4.8	17	0
R.Shaheed				2	18	9.0		12	0	D.Pier	ce				13	34	2.6	8	0
D.Carr				1	2	2.0		2	0	X.Huto	chinso	า			2	15	7.5	12	0
T.Hill				1	2	2.0		2	0	M.Boo	ne				1	11	11.0	11	0
K.Miller				2	-1	-0.5		3	0	C.Stro	ud				3	2	0.7	2	0
Total				25	89	3.6		13	0	Total					31	120	3.9	17	0
PASSING		ATT	СМР	YDS	SK/YD	TD	LG	IN	RT	PASS	ING		ATT	СМР	YDS	SK/YD	TD L	G IN	RT
D.Carr		50	32	353	2/16	1	51	1	83.2	C.Stro	ud		27	13	199	2/22	2 3	4 1	82.2
T.Hill		1	1	4	0/0	0	4	0	83.3										
Total		51	33	357	2/16	1	51	1	83.5	Total			27	13	199	2/22	2 3	4 1	82.2
PASS REC	EIVING		TAR	REC	YDS	AVG		LG	TD	PASS	RECE	IVING		TAR	REC	YDS	AVG	LG	TD
C.Olave			10	7	96	13.7		24	0	N.Coll	ins			6	4	80	20.0	28	0
T.Hill			8	7	49	7.0		11	0	D.Sch	ultz			7	4	61	15.3	31	1
A.Kamara			8	7	36	5.1		15	0	N.Brov	wn			5	2	37	18.5	34	0
M.Thomas			8	5	45	9.0		16	0	B.Jord	lan			1	1	11	11.0	11	0
F.Moreau			4	4	33	8.3		17	0	R.Woo	ods			3	1	6	6.0	6	1
R.Shaheed			6	2	85	42.5		51	1	D.Sing	gletary			2	1	4	4.0	4	0
K.Miller			2	1	13	13.0		13	0										
Total			46	33	357	10.8		51	1	Total				24	13	199	15.3	34	2
INTERCEF	PTIONS			NO	YDS	AVG		LG	TD	INTE	RCEP	TIONS			NO	YDS	AVG	LG	TD
Z.Baun				1	10	10.0		10	0	S.Nels	on				1	0	0.0	0	0
Total				1	10	10.0		10	0	Total					1	0	0.0	0	0
PUNTING		NO	YDS	AVG	NET	ТВ	I	N20	LG	PUNT			NO	YDS	AVG	NET	ТВ	IN20	LG
L.Hedley		3	126	42.0	42.0	0		0	43	C.Johr	nston		5	237	47.4	43.4	1	3	63
Total		3	126	42.0	42.0	0		0	43	Total			5	237	47.4	43.4	1	3	63
PUNT RET	URNS		NO	YDS	AVG	FC	1	LG	TD	PUNT	RETU	JRNS		NO	YDS	AVG	FC	LG	TD
R.Shaheed			0	0	0.0	2		0	0	R.Woo	ods			1	0	0.0	1	0	0
[DOWNED]			2	0	0.0	0		0	0	[OUT	OF BO	UNDS]		1	0	0.0	0	0	0
[TOUCHBA	CK]		1	0	0.0	0		0	0										
Total			0	0	0.0	2		0	0	Total				1	0	0.0	1	0	0
KICKOFF	RETURNS		NO	YDS	AVG	FC		LG	TD			ETURNS		NO	YDS	AVG	FC	LG	TD
R.Shaheed			1	19	19.0	0		19	0	D.Sing				1	18	18.0	0	18	0
[TOUCHBA	CK]		4	0	0.0	0		0	0	[TOUC	CHBAC	K]		3	0	0.0	0	0	0
Total			1	19	19.0	0		19	0	Total				1	18	18.0	0	18	0
	New Orleans UMBLES	Saints			FUM	LOS	ST	OV	VN-REC	YDS	TD	FORCED	OPP	-REC	YDS	TD	OUT-E	BDS	
- 7	Z.Baun				1		1		0		0	0		0	0	0		0	
	otal				1		1		0		0	0		0	0	0		0	
	Houston Texa	ans			FUM	LOS	ST	OV	VN-REC	YDS	TD	FORCED	ОРР	-REC	YDS	TD	OUT-E	BDS	
- N	N.Collins				0		0		0	0	0	1		0	0	0		0	
	.Howard				0		0		0	-	0	0		1	0	0		0	
	Total				0		0		0		0	1		1	0	0		0	
-					_				-	-		_			-	-			

New Orleans Saints vs Houston Texans 10/15/2023 at NRG Stadium

Final Team Statistics

	Visitor Saints	Home Texans
TOTAL FIRST DOWNS	24	19
By Rushing	9	7
By Passing	13	9
By Penalty	2	3
THIRD DOWN EFFICIENCY	6-15-40.0%	4-11-36.4%
FOURTH DOWN EFFICIENCY	0-2-0.0%	0-0-0.0%
TOTAL NET YARDS	430	297
Total Offensive Plays (inc. times thrown passing)	78	60
Average gain per offensive play	5.5	5.0
NET YARDS RUSHING	89	120
Total Rushing Plays	25	31
Average gain per rushing play	3.6	3.9
Tackles for a loss-number and yards	4-10	4-9
NET YARDS PASSING	341	177
Times thrown - yards lost attempting to pass	2-16	2-22
Gross yards passing	357	199
PASS ATTEMPTS-COMPLETIONS-HAD INTERCEPTED	51-33-1	27-13-1
Avg gain per pass play (inc.# thrown passing)	6.4	6.1
KICKOFFS Number-In End Zone-Touchbacks	4-4-3	5-5-4
PUNTS Number and Average	3-42.0	5-47.4
Had Blocked	0	0
FGs - PATs Had Blocked	0-0	0-0
Net Punting Average	42.0	43.4
TOTAL RETURN YARDAGE (Not Including Kickoffs)	10	0
No. and Yards Punt Returns	0-0	1-0
No. and Yards Kickoff Returns	1-19	1-18
No. and Yards Interception Returns	1-10	1-0
PENALTIES Number and Yards	7-83	3-29
FUMBLES Number and Lost	1-1	0-0
TOUCHDOWNS	1	2
Rushing	0	0
Passing	1	2
EXTRA POINTS Made-Attempts	1-1	2-2
Kicking Made-Attempts	1-1	2-2
FIELD GOALS Made-Attempts	2-4	2-2
RED ZONE EFFICIENCY	0-3-0%	2-4-50%
GOAL TO GO EFFICIENCY	0-0-0%	2-3-67%
SAFETIES	0	0
FINAL SCORE	13	20
TIME OF POSSESSION	31:33	28:27

New Orleans Saints vs Houston Texans 10/15/2023 at NRG Stadium

Ball Possession And Drive Chart

New Orleans Saints

#	Time Recd	Time Lost		How Ball Obtained	Drive Began	# Play	Yds Gain	Yds Pen	Net Yds	1st Down	Last Scrm	How Given Up
1	11:13	6:40	4:33	Punt	NO 20	9	46	0	46	3	HST 34	Missed FG
2	3:41	0:13		Kickoff	NO 25	9	75	0	75	4	HST 34	Touchdown
3	10:28	9:07		Kickoff	NO 19	3	4	0	4	0	NO 23	Punt
4	2:56	0:18	2:38	Kickoff	NO 25	13	61	-15	46	3	HST 29	Field Goal
5	15:00	11:32	3:28	Kickoff	NO 25	5	15	-10	5	1	NO 30	Punt
6	9:55	9:10	0:45	Punt	NO 7	3	0	0	0	0	NO 7	Punt
7	7:01	2:17		Kickoff	NO 25	10	58	-10	48	3	* HST 27	Field Goal
8	0:42	11:07	4:35		NO 31	11	58	0	58	4	* HST 11	Missed FG
9	8:07	4:31	3:36	Punt	NO 14	7	73	0	73	2	* HST 15	Downs
10	2:41	0:16	2:25	Punt	NO 15	12	40	21	61	4	HST 24	Interception

(206) Average NO 21

Housto		

#	Time Recd	Time Lost		How Ball Obtained	Drive Began	# Play	Yds Gain	Yds Pen	Net Yds	1st Down	Last Scrm	How Given Up
1	15:00	11:13	3:47	Kickoff	HST 9	8	39	0	39	2	HST 48	Punt
2	6:40	5:56	0:44	Missed FG	HST 42	2	2	0	2	0	HST 44	Interception
3	5:56	3:41		Fumble	HST 41	6	59	0	59	3	* NO 1	Touchdown
4	0:13	10:28		Kickoff	HST 25	11	70	0	70	4	* NO 5	Field Goal
5	9:07	2:56	6:11	Punt	HST 35	10	65	0	65	5	* NO 6	Touchdown
6	0:18	0:00	0:18	Kickoff	HST 25	1	3	0	3	0	HST 25	End of Half
7	11:32	9:55	1:37	Punt	HST 29	3	1	0	1	0	HST 30	Punt
8	9:10	7:01	2:09	Punt	50	6	32	14	46	2	* NO 4	Field Goal
9	2:17	0:42		Kickoff	HST 25	3	-2	0	-2	0	HST 23	Punt
10	11:07	8:07		Missed FG	HST 20	5	22	5	27	2	HST 47	Punt
11	4:31	2:41	1:50	Downs	HST 13	5	6	29	35	1	HST 48	Punt
12	0:16	0:00	0:16	Interception	HST 2	2	0	0	0	0	HST 1	End of Game

(316) Average HST 26

^{*} inside opponent's 20

Time of	Possession by Quarter	1st	2nd	3rd	4th	ОТ	Total
Visitor	New Orleans Saints	8:01	3:59	9:39	9:54		31:33
Home	Houston Texans	6:59	11:01	5:21	5:06		28:27

Kickoff Drive No.-Start Average Saints: 5 - NO 24 Texans: 4 - HST 21

Final Defensive Statistics

New Orleans Saints		Regular Defensive Plays										S	pecial '		Misc					
	TKL	AST	СОМВ	SK	/ YDS	TFL	Q	IN	PD	FF	FR	TKL	AST	FF	FR	BL	TKL	AST	FF	FR
D.Davis	4	3	7	1	12	2	2	0	1	0	0	0	0	0	0	0	0	0	0	0
M.Lattimore	6	0	6	0	0	1	0	0	0	0	0	0	0	0	0	0	0	0	0	0
P.Werner	4	2	6	0	0	0	0	0	0	0	0	0	0	0	0	0	0	0	0	0
C.Granderson	3	3	6	1	10	2	1	0	0	0	0	0	0	0	0	0	0	0	0	0
K.Saunders	3	2	5	0	0	0	0	0	0	0	0	0	0	0	0	0	0	0	0	0
Z.Baun	2	3	5	0	0	0	0	1	1	0	0	0	0	0	0	0	0	0	0	0
M.Maye	2	2	4	0	0	0	0	0	0	0	0	0	0	0	0	0	0	0	0	0
N.Shepherd	1	3	4	0	0	0	0	0	0	0	0	0	0	0	0	0	0	0	0	0
A.Taylor	3	0	3	0	0	0	0	0	0	0	0	0	0	0	0	0	0	0	0	0
T.Mathieu	2	1	3	0	0	0	0	0	1	0	0	0	0	0	0	0	0	0	0	0
J.Howden	1	1	2	0	0	0	0	0	0	0	0	0	0	0	0	0	0	0	0	0
C.Jordan	1	1	2	0	0	1	0	0	0	0	0	0	0	0	0	0	0	0	0	0
I.Yiadom	1	0	1	0	0	0	0	0	0	0	0	1	0	0	0	0	0	0	0	0
P.Adebo	1	0	1	0	0	0	0	0	0	0	0	0	0	0	0	0	0	0	0	0
N.Sewell	0	0	0	0	0	0	0	0	0	0	0	1	0	0	0	0	0	0	0	0
J.Mims	0	0	0	0	0	0	0	0	0	0	0	0	1	0	0	0	0	0	0	0
M.Thomas	0	0	0	0	0	0	0	0	0	0	0	0	0	0	0	0	1	0	0	0
Total	34	21	55	2	22	6	3	1	3	0	0	2	1	0	0	0	1	0	0	0

TKL = Tackle AST = Assist COMB = Combined QH=QB Hit IN = Interception PD = Pass Defense FF = Forced Fumble FR = Fumble Recovery

Houston Texans		Regular Defensive Plays									Special Teams							Misc				
	TKL	AST	СОМВ	SK	/ YDS	TFL	QН	IN	PD	FF	FR	TKL	AST	FF	FR	BL	TKL	AST	FF	FR		
B.Cashman	9	6	15	0	0	2	1	0	2	0	0	0	0	0	0	0	0	0	0	0		
J.Ward	5	2	7	0	0	0	0	0	0	0	0	0	0	0	0	0	0	0	0	0		
J.Pitre	6	0	6	0	0	0	0	0	0	0	0	0	0	0	0	0	0	0	0	0		
S.Rankins	5	1	6	1	11	2	1	0	0	0	0	0	0	0	0	0	0	0	0	0		
S.Nelson	5	1	6	0	0	0	0	1	1	0	0	0	0	0	0	0	0	0	0	0		
H.To'oTo'o	5	1	6	0	0	0	0	0	0	0	0	0	0	0	0	0	0	0	0	0		
S.Griffin	4	2	6	0	0	0	0	0	0	0	0	0	0	0	0	0	0	0	0	0		
W.Anderson	3	1	4	0	0	0	2	0	0	0	0	0	0	0	0	0	0	0	0	0		
M.Stewart	3	0	3	0	0	0	0	0	0	0	0	0	0	0	0	0	0	0	0	0		
J.Greenard	2	1	3	0.5	2.5	0	3	0	0	0	0	0	0	0	0	0	0	0	0	0		
J.Hughes	2	1	3	0	0	0	0	0	0	0	0	0	0	0	0	0	0	0	0	0		
C.Harris	1	2	3	0	0	0	0	0	0	0	0	0	0	0	0	0	0	0	0	0		
M.Collins	0	3	3	0.5	2.5	0	1	0	0	0	0	0	0	0	0	0	0	0	0	0		
K.Hinish	1	0	1	0	0	1	0	0	0	0	0	0	0	0	0	0	0	0	0	0		
K.Davis	1	0	1	0	0	0	0	0	0	0	0	0	0	0	0	0	0	0	0	0		
N.Hewitt	0	0	0	0	0	0	0	0	0	0	0	1	0	0	0	0	0	0	0	0		
N.Collins	0	0	0	0	0	0	0	0	0	0	0	0	0	0	0	0	1	0	1	0		
T.Howard	0	0	0	0	0	0	0	0	0	0	0	0	0	0	0	0	0	0	0	1		
Total	52	21	73	2	16	5	8	1	3	0	0	1	0	0	0	0	1	0	1	_1		

Scoring Plays

Visitor Home

0 - 0

2-3-67%

HST 30

1 - 1

0-0-0%

NO 22

First Half Summary

	PERIOD SCORES		TIME OF POSSESSION
Saints	7 3 = 10	Saints	12:00
Texans	7 10 = 17	Texans	18:00

Time Play Description (Extra Point) (Drive Info)

Qtr

Fumbles-Number and Lost

Red Zone Efficiency

Average Drive Start

Team

	_					
Texans	1	3:41	D.Schultz 1 yd. pass from C.Stroud (K.Fairbairn kick) (6-59, 2:15)		0	7
Saints	1	0:13	R.Shaheed 34 yd. pass from D.Carr (B.Grupe kick) (9-75, 3:28)		7	7
Texans	2	10:28	K.Fairbairn 24 yd. Field Goal (11-70, 4:45)		7	10
Texans	2	2:56	R.Woods 6 yd. pass from C.Stroud (K.Fairbairn kick) (10-65, 6:11)		7	17
Saints	2	0:18	B.Grupe 48 yd. Field Goal (13-46, 2:38)		10	17
				New Orleans Saints	Houston Tex	ans
TOTAL FIR	ST DOWN	IS		10		14
First D	owns Rus	shing-Pas	sing-by Penalty	4 - 6 - 0	6 - 8	3 - 0
THIRD DO	WN EFFIC	IENCY		4-7-57.1%	4-6-66	.7%
TOTAL NE	T YARDS			186	:	238
Total	Offensive	Plays		32		37
NET YARD	S RUSHIN	IG		29		97
NET YARD	S PASSIN	IG		157		141
Gross	Yards Pa	ssing		157		141
Times	thrown-ya	ards lost a	attempting to pass	0-0		0-0
Pass Atten	npts-Com	pletions-	Had Intercepted	23 - 16 - 0	17 - 10) - 1
Punts-Num	ber and A	verage		1 - 42.0	1 - 5	52.0
Penalties-N	lumber ar	nd Yards		2 - 15	1	1 - 8

	Ne	w Orlea	ans Sai	ints					Houston Texans											
RUSHING			ATT	YDS	AVG	ì	LG	TD	RUSHING			ATT	YDS	AVG	6	LG	TD			
A.Kamara			6	28	4.7	7	13	0	D.Singletary			9	53	5.9	9	17	0			
D.Carr			1	2	2.0)	2	0	D.Pierce			8	28	3.5	5	8	0			
K.Miller			2	-1	-0.5	5	3	0	M.Boone			1	11	11.0)	11	0			
									X.Hutchinson			1	3	3.0)	3	0			
									C.Stroud			1	2	2.0)	2	0			
Total			9	29	3.2	2	13	0	Total			20	97	4.9	9	17	0			
PASSING	ATT	СМР	YDS	SK/YD	TD	LG	IN	RT	PASSING	ATT	СМР	YDS	SK/YD	TD	LG	IN	RT			
D.Carr	23	16	157	0/0	1	34	0	103.0	C.Stroud	17	10	141	0/0	2	34	1	100.4			
Total	23	16	157	0/0	1	34	0	103.0	Total	17	10	141	0/0	2	34	1	100.4			
PASS RECEIVING		TAR	REC	YDS	AVG	ì	LG	TD	PASS RECEIVING		TAR	REC	YDS	AVG	3	LG	TD			
T.Hill		7	6	41	6.8	3	11	0	N.Collins		3	3	63	21.0)	28	0			
A.Kamara		3	3	17	5.7	7	15	0	N.Brown		4	2	37	18.5	5	34	0			
C.Olave		5	2	24	12.0)	13	0	D.Schultz		4	2	20	10.0)	19	1			
M.Thomas		2	2	24	12.0)	16	0	B.Jordan		1	1	11	11.0)	11	0			
R.Shaheed		2	1	34	34.0)	34	1	R.Woods		1	1	6	6.0)	6	1			
K.Miller		1	1	13	13.0)	13	0	D.Singletary		2	1	4	4.0)	4	0			
								•												
F.Moreau		1	1	4	4.0)	4	0												

New Orleans Saints		Regular Defensive Plays										Spe		Misc						
	TKL	AST	СОМВ	SK	/ YDS	TFL	Q	IN	PD	FF	FR	TKL	AST	FF	FR	BL	TKL	AST	FF	FR
M.Lattimore	5	0	5	0	0	1	0	0	0	0	0	0	0	0	0	0	0	0	0	0
P.Werner	3	2	5	0	0	0	0	0	0	0	0	0	0	0	0	0	0	0	0	0
D.Davis	2	3	5	0	0	0	1	0	0	0	0	0	0	0	0	0	0	0	0	0
T.Mathieu	2	1	3	0	0	0	0	0	1	0	0	0	0	0	0	0	0	0	0	0
Total	12	6	18	0	0	1	1	0	1	0	0	0	0	0	0	0	0	0	0	0

First Half Summary

Houston Texans		Regular Defensive Plays											Special Teams							Misc				
	TKL	AST	СОМВ	SK	/ YDS	TFL	QH	IN	PD	FF	FR	TKL	AST	FF	FR	BL	TKL	AST	FF	FR				
B.Cashman	4	2	6	0	0	1	0	0	1	0	0	0	0	0	0	0	0	0	0	0				
J.Pitre	4	0	4	0	0	0	0	0	0	0	0	0	0	0	0	0	0	0	0	0				
J.Ward	3	1	4	0	0	0	0	0	0	0	0	0	0	0	0	0	0	0	0	0				
H.To'oTo'o	2	1	3	0	0	0	0	0	0	0	0	0	0	0	0	0	0	0	0	0				
Total	13	4	17	0	0	1	0	0	1	0	0	0	0	0	0	0	0	0	0	0				

First Quarter Play By Play 10/15/2023

NO wins the coin toss and elects to defer. HST elects to Receive, and NO elects to defend the south goal.

B.Grupe kicks 66 yards from NO 35 to HST -1. D.Singletary to HST 19 for 20 yards (N.Sewell, J.Mims).

PENALTY on HST-M.Stewart, Offensive Holding, 8 yards, enforced at HST 17.

Houston Texans at 15:00, (1st play from scrimmage 14	4:56)
--	-------

	1-10-HST 9	(14:56) C.Stroud scrambles left end to HST 11 for 2 yards (Z.Baun).	
	2-8-HST 11	(14:22) (Shotgun) D.Pierce left guard to HST 13 for 2 yards (D.Davis; K.Saunders).	
	3-6-HST 13	(13:38) (Shotgun) C.Stroud pass short left to D.Schultz to HST 32 for 19 yards (J.Howden).	P1
	1-10-HST 32	(13:00) (No Huddle, Shotgun) C.Stroud pass incomplete short right to D.Schultz.	
	2-10-HST 32	(12:57) (Shotgun) C.Stroud pass short middle to N.Collins to HST 43 for 11 yards (A.Taylor).	P2
	1-10-HST 43	(12:11) D.Pierce left tackle to HST 48 for 5 yards (N.Shepherd, Z.Baun).	
	2-5-HST 48	(11:34) (Shotgun) C.Stroud pass incomplete short left.	
	3-5-HST 48	(11:28) (Shotgun) C.Stroud pass incomplete deep left to N.Brown [D.Davis].	
	4-5-HST 48	(11:21) C.Johnston punts 52 yards to end zone, Center-J.Weeks, Touchback.	
Tir	meout at 11:13		

Timeout at 11:13.

1 10 NO 20

New Orleans Saints at 11:13

1-10-NO 20	(11:13) D.Carr pass short middle to A.Kamara to NO 35 for 15 yards (B.Cashman; H.To'oTo'o).	P1
<u>1-10-NO 35</u>	(10:42) A.Kamara left end to NO 32 for -3 yards (B.Cashman).	
2-13-NO 32	(10:07) D.Carr pass short right to K.Miller pushed ob at NO 45 for 13 yards (C.Harris).	P2
<u>1-10-NO 45</u>	(9:24) (Shotgun) D.Carr pass short right to F.Moreau to NO 49 for 4 yards (B.Cashman) [W.Anderson].	
2-6-NO 49	(8:51) A.Kamara left tackle to HST 38 for 13 yards (J.Pitre).	R3
<u>1-10-HST 38</u>	(8:15) (Shotgun) K.Miller right end to HST 42 for -4 yards (K.Hinish).	
2-14-HST 42	(7:37) D.Carr pass incomplete deep right to C.Olave.	
3-14-HST 42	(7:31) (Shotgun) D.Carr pass short left to T.Hill to HST 34 for 8 yards (H.To'oTo'o, J.Ward).	
4-6-HST 34	(6:45) B.Grupe 52 yard field goal is No Good, Wide Right, Center-Z.Wood, Holder-L.Hedley.	

Timeout at 06:40.

1 10 HST 42

Houston Texans at 6:40

1-10-HST 42	(6:40) (Shotgun) D.Singletary left guard to HST 44 for 2 yards (K.Saunders).
2-8-HST 44	(6:05) (Shotsun) C Stroud pass short right intended for D Schultz INTERCEPTED by Z Baun at NO 45, Z Baun to HST 45 for 10 va

(N.Collins). FUMBLES (N.Collins), RECOVERED by HST-T.Howard at HST 41.

Houston Texans at 5:56

1-10-HST 41	(5:56) D.Singletary left tackle to HST 45 for 4 yards (D.Davis).	
2-6-HST 45	(5:20) D.Singletary left end pushed ob at NO 38 for 17 yards (T.Mathieu).	R3
1-10-NO 38	(4:44) C.Stroud pass incomplete short middle to D.Singletary.	
2-10-NO 38	(4:39) C.Stroud pass deep left to N.Brown to NO 4 for 34 yards (T.Mathieu).	P4
<u>1-4-NO 4</u>	(3:54) (Shotgun) X.Hutchinson left end pushed ob at NO 1 for 3 yards (P.Werner).	
2-1-NO 1	(3:45) C.Stroud pass short right to D.Schultz for 1 yard, TOUCHDOWN.	P5
	K.Fairbairn extra point is GOOD, Center-J.Weeks, Holder-C.Johnston.	

Timeout at 03:41.

NO 0 HST 7, 6 plays, 59 yards, 2:15 drive, 11:19 elapsed

K.Fairbairn kicks 65 yards from HST 35 to end zone, Touchback.

New Orleans Saints at 3:41

1-10-NO 25	(3:41) A.Kamara right tackle to NO 32 for 7 yards (J.Pitre, C.Harris).	
2-3-NO 32	(3:07) (Shotgun) K.Miller right tackle to NO 35 for 3 yards (W.Anderson).	R4
<u>1-10-NO 35</u>	(2:34) (Shotgun) D.Carr pass incomplete deep right to T.Hill (B.Cashman).	
2-10-NO 35	(2:26) (Shotgun) D.Carr pass short middle to M.Thomas to HST 49 for 16 yards (J.Pitre). HST-E.Murray was injured during the play. He is Out.	P5
Timeout at 02:15.		
1-10-HST 49	(2:02) (Shotgun) D.Carr pass short middle to M.Thomas to HST 41 for 8 yards (S.Nelson).	
2-2-HST 41	(1·28) A Kamara right end to HST 37 for 4 yards (B Cashman: M Collins)	R6

(1:28) A.Kamara right end to HST 37 for 4 yards (B.Cashman; M.Collins).

P7

1-10-HST 37 (:58) (Shotgun) D.Carr pass incomplete short left to R.Shaheed.

2-10-HST 37 (:54) A.Kamara left guard to HST 34 for 3 yards (S.Rankins).

(:18) (Shotgun) D.Carr pass deep middle to R.Shaheed for 34 yards, TOUCHDOWN. 3-7-HST 34

B.Grupe extra point is GOOD, Center-Z.Wood, Holder-L.Hedley.

NO 7 HST 7, 9 plays, 75 yards, 3:28 drive, 14:47 elapsed

 $B. Grupe\ kicks\ 65\ yards\ from\ NO\ 35\ to\ end\ zone,\ Touchback.$

Houston Texans at 0:13

1-10-HST 25 (:13) (Shotgun) D.Pierce left guard to HST 32 for 7 yards (D.Davis).

END OF QUARTER		First Downs				Efficiencies		
	Score	Poss	R	P	\mathbf{X}	T	3 Down	4 Down
New Orleans Saints	7	8:01	3	4	0	7	1/2	0/0
Houston Texans	7	6:59	1	4	0	5	1/2	0/0

	New Orleans Saints vs Houston Texans at NRG Stadium	
Play By Play	Second Quarter	10/15/2023
Houston Texans con	tinued.	
2-3-HST 32	(15:00) (Shotgun) D.Pierce up the middle to HST 36 for 4 yards (P.Werner; D.Davis).	R6
1-10-HST 36	(14:25) (Shotgun) C.Stroud pass short middle to B.Jordan to HST 47 for 11 yards (M.Lattimore).	P7
1-10-HST 47	(13:48) (Shotgun) M.Boone left end pushed ob at NO 42 for 11 yards (M.Maye).	R8
<u>1-10-NO 42</u>	(13:18) (Shotgun) D.Pierce left end to NO 36 for 6 yards (M.Lattimore).	
2-4-NO 36	(12:42) (Shotgun) C.Stroud pass incomplete short left.	
3-4-NO 36	(12:37) (Shotgun) C.Stroud pass deep right to N.Collins ran ob at NO 12 for 24 yards.	P9
1-10-NO 12	(11:56) D.Singletary right guard to NO 9 for 3 yards (K.Saunders, P.Werner).	
2-7-NO 9	(11:17) (Shotgun) C.Stroud pass short right to D.Singletary to NO 5 for 4 yards (P.Adebo).	
3-3-NO 5	(10:38) (Shotgun) C.Stroud pass incomplete short right to N.Brown (T.Mathieu).	
4-3-NO 5	(10:30) K.Fairbairn 24 yard field goal is GOOD, Center-J.Weeks, Holder-C.Johnston.	
Timeout at 10:28.		
	NO 7 HST 10, 11 plays, 70 yards, 4:45 drive, 4:32 elapsed	
K.Fairbairn kicks 65	yards from HST 35 to NO 0. R.Shaheed to NO 19 for 19 yards (N.Hewitt).	
New Orleans Saints	at 10:28, (1st play from scrimmage 10:24)	
1-10-NO 19	(10:24) D.Carr pass incomplete deep left to C.Olave. NO-J.Hurst was injured during the play. His return is Questionable.	
Timeout at 10:19.		
2-10-NO 19	(10:19) (Shotgun) A.Kamara up the middle to NO 23 for 4 yards (H.To'oTo'o).	
3-6-NO 23	(9:44) (Shotgun) D.Carr pass short right to A.Kamara pushed ob at NO 23 for no gain (J.Ward).	
4-6-NO 23	(9:13) L.Hedley punts 42 yards to HST 35, Center-Z.Wood, out of bounds.	
Timeout at 09:07.		
Houston Texans at	9:07	
1-10-HST 35	(9:07) C.Stroud pass deep right to N.Collins to NO 37 for 28 yards (M.Lattimore).	P10
<u>1-10-NO 37</u>	(8:28) D.Singletary left tackle to NO 26 for 11 yards (M.Lattimore).	R11
<u>1-10-NO 26</u>	(7:48) (Shotgun) D.Singletary left tackle to NO 19 for 7 yards (M.Maye, D.Davis).	
2-3-NO 19	(7:10) (Shotgun) D.Singletary left guard to NO 17 for 2 yards (P.Werner).	
3-1-NO 17	(6:31) D.Singletary left guard to NO 14 for 3 yards (P.Werner).	R12
<u>1-10-NO 14</u>	(5:52) D.Singletary right tackle to NO 10 for 4 yards (N.Shepherd; C.Jordan).	
2-6-NO 10	(5:13) D.Pierce right tackle to NO 2 for 8 yards (M.Maye; C.Granderson).	R13
<u>1-2-NO 2</u>	(4:28) D.Pierce left guard to NO 5 for -3 yards (C.Jordan, T.Mathieu).	
2-5-NO 5	(3:46) D.Pierce right guard to NO 6 for -1 yards (M.Lattimore).	
	Timeout #1 by HST at 02:59.	
3-6-NO 6	(2:59) (Shotgun) C.Stroud pass short middle to R.Woods for 6 yards, TOUCHDOWN.	P14
	K.Fairbairn extra point is GOOD, Center-J.Weeks, Holder-C.Johnston.	
Timeout at 02:56.		
	NO 7 HST 17, 10 plays, 65 yards, 6:11 drive, 12:04 elapsed	
K.Fairbairn kicks 65	yards from HST 35 to end zone, Touchback.	
New Orleans Saints	at 2:56	
1-10-NO 25	(2:56) (Shotgun) D.Carr pass short right to T.Hill to NO 31 for 6 yards (M.Stewart).	
2-4-NO 31	(2:36) (No Huddle, Shotgun) D.Carr pass short left to A.Kamara pushed ob at NO 33 for 2 yards (J.Ward).	
3-2-NO 33	(2:03) (Shotgun) D.Carr pass short middle to C.Olave to NO 46 for 13 yards (J.Pitre).	P8
Two-Minute Warnin	g S	
<u>1-10-NO 46</u>	(1:58) (Shotgun) D.Carr pass short right to T.Hill pushed ob at HST 49 for 5 yards (J.Ward).	
2-5-HST 49	(1:52) (No Huddle, Shotgun) D.Carr pass short right to T.Hill pushed ob at HST 45 for 4 yards (B.Cashman).	
3-1-HST 45	(1:47) (No Huddle) D.Carr up the middle to HST 43 for 2 yards (S.Rankins).	R9
1-10-HST 43	(1:27) (No Huddle, Shotgun) D.Carr pass incomplete short right.	
2-10-HST 43	(1:21) (Shotgun) D.Carr pass short left to T.Hill pushed ob at HST 36 for 7 yards (B.Cashman).	
3-3-HST 36	(1:15) (Shotgun) D.Carr pass short right to C.Olave pushed ob at HST 25 for 11 yards (S.Griffin).	P10
	Timeout #1 by NO at 01:09.	
1-10-HST 25	(1:09) (Shotgun) D.Carr pass incomplete short left.	

PENALTY on NO-D.Carr, Intentional Grounding, 10 yards, enforced at HST 25. 10 second runoff by rule.

2-20-HST 35	(:45) (Shotgun) D.Carr pass short middle to T.Hill to HST 24 for 11 yards (M.Stewart).
3-9-HST 24	(:26) (No Huddle, Shotgun) D.Carr pass incomplete deep right to C.Olave [J.Greenard].

4-9-HST 24 (:22) (Field Goal formation) PENALTY on NO-M.Garcia, False Start, 5 yards, enforced at HST 24 - No Play.

4-14-HST 29 (:22) B.Grupe 48 yard field goal is GOOD, Center-Z.Wood, Holder-L.Hedley.

NO 10 HST 17, 13 plays, 46 yards, 2:38 drive, 14:42 elapsed

B.Grupe kicks 65 yards from NO 35 to end zone, Touchback.

Houston Texans at 0:18

1-10-HST 25 (:18) (Shotgun) C.Stroud pass short left to N.Brown to HST 28 for 3 yards (C.Granderson).

END OF QUARTER		First Downs				Efficiencies		
	Score	Poss	R	P	\mathbf{X}	T	3 Down	4 Down
New Orleans Saints	10	3:59	1	2	0	3	3/5	0/0
Houston Texans	17	11:01	5	4	0	9	3/4	0/0

Play By Play Third Quarter 10/15/2023

NO elects to Receive, and HST elects to defend the North goal.

K.Fairbairn kicks 65 yards from HST 35 to end zone, Touchback.

New	Orleans	Saints	at	15:00

1-10-NO 25	(15:00) (Shotgun) D.Carr pass short right to C.Olave to NO 32 for 7 yards (C.Harris; S.Griffin).	
2-3-NO 32	(14:20) A.Kamara left guard to NO 39 for 7 yards (S.Nelson; B.Cashman).	R11
<u>1-10-NO 39</u>	(13:42) A.Kamara right tackle to NO 39 for no gain (J.Greenard).	
2-10-NO 39	(13:06) (Shotgun) D.Carr pass incomplete short left to C.Olave [K.Davis]. HST-S.Griffin was injured during the play.	
	PENALTY on NO-T.Penning, Offensive Holding, 10 yards, enforced at NO 39 - No Play.	
2-20-NO 29	(13:00) (Shotgun) D.Carr pass short right to A.Kamara to NO 35 for 6 yards (B.Cashman).	
3-14-NO 35	(12:23) (Shotgun) D.Carr sacked at NO 30 for -5 yards (sack split by J.Greenard and M.Collins).	
4-19-NO 30	(11:40) L.Hedley punts 41 yards to HST 29, Center-Z.Wood. R.Woods to HST 29 for no gain (I.Yiadom).	

Timeout at 11:32.

Houston Texans at 11:32

3-9-HST 30 (10:12) (Shotgun) C.Stroud pass incomplete short right to R.Woods.	1-10-HST 29	(11:32) D.Pierce right end to HST 29 for no gain (N.Shepherd; C.Granderson).
	2-10-HST 29	(10:53) D.Pierce left tackle to HST 30 for 1 yard (N.Shepherd; Z.Baun).
4-9-HST 30 (10:08) C.Johnston punts 63 yards to NO 7, Center-J.Weeks, downed	3-9-HST 30	(10:12) (Shotgun) C.Stroud pass incomplete short right to R.Woods.
	4-9-HST 30	(10:08) C.Johnston punts 63 yards to NO 7, Center-J.Weeks, downed by HST-D.Ross.

Timeout at 09:55.

New Orleans Saints at 9:55

1-10-NO 7	(9:55) A.Kamara up the middle to NO 7 for no gain (W.Anderson).
2-10-NO 7	(9:25) (Shotgun) D.Carr pass incomplete short right to K.Miller [W.Anderson].
3-10-NO 7	(9:20) (Shotgun) D.Carr pass incomplete short right to A.Kamara.
4-10-NO 7	(9:17) L.Hedley punts 43 yards to 50, Center-Z.Wood, fair catch by R.Woods.

Houston Texans at 9:10

 		
1-10-50	(9:10) C.Stroud pass deep left to D.Schultz to NO 19 for 31 yards (Z.Baun).	P15
<u>1-10-NO 19</u>	(8:26) D.Singletary left guard to NO 15 for 4 yards (M.Lattimore, Z.Baun).	
2-6-NO 15	(8:00) (Shotgun) C.Stroud pass incomplete short left to N.Collins.	
	PENALTY on NO-M.Lattimore, Defensive Pass Interference, 14 yards, enforced at NO 15 - No Play.	X16
<u>1-1-NO 1</u>	(7:56) (Shotgun) C.Stroud pass incomplete short left to D.Schultz (D.Davis).	
2-1-NO 1	(7:53) D.Pierce left guard to NO 4 for -3 yards (C.Granderson).	
3-4-NO 4	(7:13) (Shotgun) C.Stroud pass incomplete short right to N.Brown.	
4-4-NO 4	(7:03) K.Fairbairn 22 yard field goal is GOOD, Center-J.Weeks, Holder-C.Johnston.	

Timeout at 07:01.

NO 10 HST 20, 6 plays, 46 yards, 1 penalty, 2:09 drive, 7:59 elapsed

K.Fairbairn kicks 65 yards from HST 35 to end zone, Touchback.

New Orleans Saints at 7:01

1-10-NO 25	(7:01) A.Kamara right guard to NO 28 for 3 yards (J.Hughes).	
2-7-NO 28	(6:25) D.Carr pass deep right to F.Moreau to NO 45 for 17 yards (H.To'oTo'o).	P12
<u>1-10-NO 45</u>	(5:49) D.Carr pass short right to M.Thomas to HST 46 for 9 yards (S.Griffin).	
2-1-HST 46	(5:20) A.Kamara left tackle to HST 44 for 2 yards (S.Rankins, W.Anderson).	R13
<u>1-10-HST 44</u>	(4:48) R.Shaheed left end ran ob at HST 38 for 6 yards (H.To'oTo'o).	
2-4-HST 38	(4:16) (Shotgun) D.Carr pass deep right to C.Olave to HST 14 for 24 yards (J.Ward).	P14
<u>1-10-HST 14</u>	(3:37) (Shotgun) D.Carr pass incomplete short right.	
	PENALTY on NO-E.McCoy, Offensive Holding, 10 yards, enforced at HST 14 - No Play.	
1-20-HST 24	(3:30) (Shotgun) D.Carr pass short middle to T.Hill to HST 16 for 8 yards (H.To'oTo'o).	
2-12-HST 16	(2:51) (Shotgun) D.Carr sacked at HST 27 for -11 yards (S.Rankins).	
	Penalty on NO-T.Penning, Tripping, declined.	
3-23-HST 27	(2:25) (Shotgun) D.Carr pass incomplete short left to R.Shaheed (B.Cashman).	
4-23-HST 27	(2:21) B.Grupe 45 yard field goal is GOOD, Center-Z.Wood, Holder-L.Hedley.	

NO 13 HST 20, 10 plays, 48 yards, 4:44 drive, 12:43 elapsed

B.Grupe kicks 65 yards from NO 35 to end zone, Touchback.

Houston Texans at 2:17

1-10-HST 25	(2:17) C.Stroud sacked at HST 13 for -12 yards (D.Davis).
2-22-HST 13	(1:35) (Shotgun) C.Stroud pass short left to D.Schultz to HST 23 for 10 yards (A.Taylor).
3-12-HST 23	(:54) (Shotgun) C.Stroud pass incomplete short middle to N.Collins.
4-12-HST 23	(:49) C.Johnston punts 46 yards to NO 31, Center-J.Weeks, fair catch by R.Shaheed.

New Orleans Saints at 0:42

1-10-NO 31 (:42) D.Carr pass deep right to C.Olave ran ob at 50 for 19 yards (S.Griffin).

1-10-50 (:12) A.Kamara left end pushed ob at HST 45 for 5 yards (S.Nelson).

END OF QUARTER		F	irst D	owns		Efficiencies		
	Score	Poss	R	P	\mathbf{X}	T	3 Down	4 Down
New Orleans Saints	13	9:39	2	3	0	5	0/3	0/0
Houston Texans	20	5:21	0	1	1	2	0/3	0/0

P15

Play By Play	Fourth Quarter	10/15/2023
New Orleans Saints	s continued.	
2-5-HST 45	(15:00) (Shotgun) T.Hill pass short left to M.Thomas to HST 41 for 4 yards (M.Stewart).	
3-1-HST 41	(14:23) (Shotgun) A.Kamara up the middle to HST 36 for 5 yards (B.Cashman).	R16
1-10-HST 36	(13:49) A.Kamara right tackle to HST 38 for -2 yards (S.Rankins, J.Hughes).	
2-12-HST 38	(13:08) (No Huddle, Shotgun) D.Carr pass short middle to C.Olave pushed ob at HST 25 for 13 yards (J.Pitre).	P17
1-10-HST 25	(12:32) R.Shaheed right end ran ob at HST 13 for 12 yards (J.Pitre).	R18
1-10-HST 13	(11:53) (Shotgun) T.Hill right guard to HST 11 for 2 yards (J.Greenard).	
2-8-HST 11	(11:20) (Shotgun) D.Carr pass incomplete short right.	
3-8-HST 11	(11:14) (Shotgun) D.Carr pass incomplete short middle to M.Thomas.	
4-8-HST 11	(11:10) B.Grupe 29 yard field goal is No Good, Wide Left, Center-Z.Wood, Holder-L.Hedley.	
Timeout at 11:07.		
Houston Texans a	± 11:07	
1-10-HST 20	(11:07) (Shotgun) D.Singletary up the middle to HST 23 for 3 yards (C.Granderson; K.Saunders).	
2-7-HST 23	(10:31) (Shotgun) C.Stroud pass incomplete short middle to N.Brown.	
	PENALTY on NO-P.Werner, Defensive Pass Interference, 5 yards, enforced at HST 23 - No Play.	X17
1-10-HST 28	(10:27) X.Hutchinson left end to HST 40 for 12 yards (K.Saunders).	R18
1-10-HST 40	(9:40) (Shotgun) C.Stroud pass incomplete deep left to R.Woods.	
2-10-HST 40	(9:35) C.Stroud sacked at HST 30 for -10 yards (C.Granderson).	
2 10 1151 .0	Penalty on HST, Illegal Shift, declined.	
3-20-HST 30	(9:01) (Shotgun) C.Stroud pass short left to N.Collins to HST 47 for 17 yards (M.Maye; J.Howden).	
4-3-HST 47	(8:18) C.Johnston punts 39 yards to NO 14, Center-J.Weeks, downed by HST-J.Hansen.	
Timeout at 08:07.	(0.16) C.Johnston punts 37 yards to 140 14, center 3. Weeks, downed by 1151 3. Hansen.	
New Orleans Sain	is at 8:07	
1-10-NO 14	(8:07) (Shotgun) D.Carr pass deep left to R.Shaheed to HST 35 for 51 yards (S.Nelson).	P19
1-10-HST 35	(7:38) (No Huddle) A.Kamara up the middle to HST 29 for 6 yards (B.Cashman, M.Collins).	11)
2-4-HST 29	(7:04) A.Kamara left tackle to HST 21 for 8 yards (B.Cashman).	R20
1-10-HST 21	(6:28) A.Kamara right guard to HST 14 for 7 yards (K.Davis, S.Rankins).	K20
2-3-HST 14	(5:52) A.Kamara left tackle to HST 14 for no gain (J.Hughes, B.Cashman).	
2-3-1131 14	Timeout #1 by HST at 05:19.	
2 2 HCT 14	·	
3-3-HST 14	(5:19) (Shotgun) A.Kamara up the middle to HST 15 for -1 yards (B.Cashman, J.Ward).	
4-4-HST 15	(4:37) (Shotgun) D.Carr pass short right to A.Kamara to HST 13 for 2 yards (S.Griffin, B.Cashman).	
Houston Texans at		
1-10-HST 13	(4:31) (Shotgun) D.Pierce left guard to HST 18 for 5 yards (A.Taylor).	
2-5-HST 18	(3:48) (No Huddle, Shotgun) D.Pierce left guard to HST 21 for 3 yards (P.Werner).	
3-2-HST 21	(3:06) (Shotgun) C.Stroud pass incomplete deep right to N.Brown.	
<u>1-10-50</u>	PENALTY on NO-P.Adebo, Defensive Pass Interference, 29 yards, enforced at HST 21 - No Play. Penalty on NO-K.Saunders, Roughing the Passer, declined. (3:01) D.Singletary right tackle to HST 48 for -2 yards (D.Davis).	X19
	Timeout #1 by NO at 02:57.	
2-12-HST 48	(2:57) (Shotgun) C.Stroud pass incomplete short right to N.Collins.	
3-12-HST 48	(2:54) (Shotgun) C.Stroud pass incomplete short left.	
4-12-HST 48	(2:48) C.Johnston punts 37 yards to NO 15, Center-J.Weeks, fair catch by R.Shaheed.	
New Orleans Sain	ts at 2:41	
1-10-NO 15	(2:41) (Shotgun) D.Carr pass short right to F.Moreau to NO 19 for 4 yards.	
2-6-NO 19	(2:35) (No Huddle, Shotgun) D.Carr pass short right to F.Moreau to NO 27 for 8 yards (W.Anderson).	P21
<u>1-10-NO 27</u>	(2:18) (No Huddle, Shotgun) D.Carr pass short right to A.Kamara to NO 36 for 9 yards (S.Griffin; B.Cashman).	
Two-Minute Warni	ng	
2-1-NO 36	(2:00) (Shotgun) D.Carr pass incomplete deep right to R.Shaheed. NO-R.Shaheed was injured during the play.	
3-1-NO 36	(1:55) (Shotgun) D.Carr pass incomplete deep right to M.Thomas.	
	PENALTY on HST-S.Griffin, Defensive Pass Interference, 16 yards, enforced at NO 36 - No Play.	X22
1-10-HST 48	(1:50) (Shotgun) D.Carr pass short left to M.Thomas to HST 40 for 8 yards (S.Nelson).	•
	, , , G. , I I	

	New Officials Saints vs Houston Texans at TWO Stadium	
2-2-HST 40	(1:28) (No Huddle, Shotgun) D.Carr pass short left to A.Kamara pushed ob at HST 37 for 3 yards (B.Cashman).	
	PENALTY on HST-S.Griffin, Illegal Contact, 5 yards, enforced at HST 40 - No Play.	X23
<u>1-10-HST 35</u>	(1:20) (Shotgun) D.Carr pass short middle to A.Kamara to HST 33 for 2 yards (J.Ward).	
2-8-HST 33	(:59) (No Huddle, Shotgun) D.Carr pass incomplete short right.	
	Timeout #2 by NO at 00:53.	
3-8-HST 33	(:53) (Shotgun) D.Carr pass short left to C.Olave to HST 24 for 9 yards (S.Nelson).	P24
<u>1-10-HST 24</u>	(:35) (No Huddle, Shotgun) D.Carr pass incomplete deep right.	
2-10-HST 24	(:30) (Shotgun) D.Carr pass incomplete deep left to M.Thomas [J.Greenard].	
3-10-HST 24	(:26) (Shotgun) D.Carr pass incomplete deep right to R.Shaheed.	
4-10-HST 24	(:21) (Shotgun) D.Carr pass incomplete deep left to M.Thomas (S.Nelson) [B.Cashman]. The Replay Official reviewed the incomplete pass ruling, and the play was REVERSED. (Shotgun) D.Carr pass deep left intended for M.Thomas INTERCEPTED by S.Nelson [B.Cashman] at HST 2. S.Nelson pushed ob at HST 2 for no gain (M.Thomas).	
Houston Texans at	0:16	
1-10-HST 2	(:16) C.Stroud kneels to HST 1 for -1 yards.	
	Timeout #3 by NO at 00:15	

Н

Timeout #3 by NO at 00:15.

2-11-HST 1 (:15) C.Stroud left end to HST 2 for 1 yard (I.Yiadom).

END OF QUARTER		Time	F	irst D	owns		Efficiencies		
	Score	Poss	R	P	X	T	3 Down	4 Down	
New Orleans Saints	13	9:54	3	4	2	9	2/5	0/2	
Houston Texans	20	5:06	1	0	2	3	0/2	0/0	

Miscellaneous Statistics Report

New Orleans Saints vs Houston Texans 10/15/2023 at NRG Stadium

Ten Longest Plays for New Orleans Saints

Yards	Qtr	Play Start	Play Description
51	4	1-10-NO 14	(8:07) (Shotgun) D.Carr pass deep left to R.Shaheed to HST 35 for 51 yards (S.Nelson).
34	1	3-7-HST 34	(:18) (Shotgun) D.Carr pass deep middle to R.Shaheed for 34 yards, TOUCHDOWN.
24	3	2-4-HST 38	(4:16) (Shotgun) D.Carr pass deep right to C.Olave to HST 14 for 24 yards (J.Ward).
19	3	1-10-NO 31	(:42) D.Carr pass deep right to C.Olave ran ob at 50 for 19 yards (S.Griffin).
17	3	2-7-NO 28	(6:25) D.Carr pass deep right to F.Moreau to NO 45 for 17 yards (H.To'oTo'o).
16	1	2-10-NO 35	(2:26) (Shotgun) D.Carr pass short middle to M.Thomas to HST 49 for 16 yards (J.Pitre). HST-E.Murray was injured during the play. He is Out.
15	1	1-10-NO 20	(11:13) D.Carr pass short middle to A.Kamara to NO 35 for 15 yards (B.Cashman; H.To'oTo'o).
13	1	2-13-NO 32	(10:07) D.Carr pass short right to K.Miller pushed ob at NO 45 for 13 yards (C.Harris).
13	1	2-6-NO 49	(8:51) A.Kamara left tackle to HST 38 for 13 yards (J.Pitre).
13	2	3-2-NO 33	(2:03) (Shotgun) D.Carr pass short middle to C.Olave to NO 46 for 13 yards (J.Pitre).

Ten Longest Plays for Houston Texans

Yards	Qtr	Play Start	Play Description
34	1	2-10-NO 38	(4:39) C.Stroud pass deep left to N.Brown to NO 4 for 34 yards (T.Mathieu).
31	3	1-10-50	(9:10) C.Stroud pass deep left to D.Schultz to NO 19 for 31 yards (Z.Baun).
28	2	1-10-HST 35	(9:07) C.Stroud pass deep right to N.Collins to NO 37 for 28 yards (M.Lattimore).
24	2	3-4-NO 36	(12:37) (Shotgun) C.Stroud pass deep right to N.Collins ran ob at NO 12 for 24 yards.
19	1	3-6-HST 13	(13:38) (Shotgun) C.Stroud pass short left to D.Schultz to HST 32 for 19 yards (J.Howden).
17	1	2-6-HST 45	(5:20) D.Singletary left end pushed ob at NO 38 for 17 yards (T.Mathieu).
17	4	3-20-HST 30	(9:01) (Shotgun) C.Stroud pass short left to N.Collins to HST 47 for 17 yards (M.Maye; J.Howden).
12	4	1-10-HST 28	(10:27) X.Hutchinson left end to HST 40 for 12 yards (K.Saunders).
11	1	2-10-HST 32	(12:57) (Shotgun) C.Stroud pass short middle to N.Collins to HST 43 for 11 yards (A.Taylor).
11	2	1-10-HST 36	(14:25) (Shotgun) C.Stroud pass short middle to B.Jordan to HST 47 for 11 yards (M.Lattimore).

Touchdown Sco	oring Information	Offense	Defense	Special Teams
VISITOR	New Orleans Saints	1	0	0
HOME	Houston Texans	2	0	0

Player Scoring Information

Club	Player	TD	Rush TD	Rec K TD	O TD	Punt In TD	nt TD	Fum TD	Misc TD	FG	ХP	2Pt Rush	2Pt Rec	Sfty	Points
NO	B.Grupe	0	0	0	0	0	0	0	0	2	1	0	0	0	7
NO	R.Shaheed	0	0	1	0	0	0	0	0	0	0	0	0	0	6
HST	K.Fairbairn	0	0	0	0	0	0	0	0	2	2	0	0	0	8
HST	D.Schultz	0	0	1	0	0	0	0	0	0	0	0	0	0	6
HST	R.Woods	0	0	1	0	0	0	0	0	0	0	0	0	0	6

Possession Detail	First H	alf	Second Half		Game	•
	Visitor	Home	Visitor	Home	Visitor	Home
Largest Lead	0	10	0	10	0	10
Drives Leading	0	2	0	6	0	8
Time of Possession Leading	0:00	6:29	0:00	10:27	0:00	16:56
Largest Deficit	-10	0	-10	0	-10	0
Drives Trailing	3	0	6	0	9	0
Time of Possession Trailing	7:27	0:00	19:33	0:00	27:00	0:00
Times Score Tied Up		1		0		1
Lead Changes		2		0		2

TEXANS NUMERICAL

	EXANS NUMERICAL
NO.	NAME POS.
0	NAME POS. Shaquill Griffin
1	Jimmie WardS
2	Robert WoodsWR
3	Tank DellWR
4	Tavierre ThomasCB
5	Jalen PitreS
6	Denzel PerrymanI B
7	C.J. Stroud 08
8	John Metchie IIIWR
9	Brevin JordanTE
10	Davis Mills OB
11	Cameron JohnstonP
12	Nico CollinsWR
15	Ka'imi FairbairnK
18	Case KeenumQB
19	Xavier HutchinsonWR
20	Ka'dar HollmanCB
21	Steven NelsonCB
22	Mike BooneRB
23	Eric MurrayS Grayland ArnoldS
25	Grayland ArnoldS
26	Devin SingletaryRB
27	Alex AustinCB
29	M.J. StewartS
31	Dameon PierceRB
33	Dare OgunbowaleRB
35	Jake HansenLB
39	Henry To'oTo'oLB
42	Cory LittletonLB Neville HewittLB
43	Neville HewittLB
46	Jon WeeksLS
47	Andrew BeckFB
48	Christian HarrisLB
51	Will Anderson JrDE Jonathan GreenardDE
52	
53 55	Blake CashmanLB
63	Jerry HughesDE Michael Deiter
64	Nick BroekerG
68	Jarrett Patterson
69	Shaq MasonG
71	Tytus HowardT
74	Josh JonesT
76	Austin DeculusT
77	George FantT
78	Laremy Tungil T
84	Laremy TunsilT Teagan QuitorianoTE
86	Dalton SchultzTE
92	Dylan HortonDE
93	Kurt HinishDT
94	Khalil DavisDT
96	Maliek CollinsDT
98	Sheldon RankinsDT

TEXANS PRACTICE SOUAD

Ш	EXAND PRALIILE DŲI	UAU
NO.	NAME	POS.
13	Jason Verrett	CB
28	Gerrid Doaks	RB
32	Garret Wallow	LB
36	Brandon Hill	S
37	D'Angelo Ross	CB
38	Cobi Francis	CB
40	Dalton Keene	
56	Kerry Hyder Jr	DE
60	Dieter Eiselen	G
75	Adedayo Odeleye*	DE
79	Jimmy Morrissey	C
82	Steven Sims	
88	Johnny Johnson III	WR
89	Jared Wayne	
90	Ali Gaye	
95	Derek Rivers	DĒ
97	Michael Dwumfour	DT



HOUSTON TEXANS VS. NEW ORLEANS SAINTS SUNDAY, OCTOBER 15, 2023 NRG STADIUM - HOUSTON, TEXAS - 12:00 P.M. CT



TEXANS OFFENSE

QB	7 C.J. Stroud	10 Davis Mills	18 Case Keenum
RB	31 Dameon Pierce	26 Devin Singletary	22 Mike Boone
			33 Dare Ogunbowale
FB	47 Andrew Beck		
WR	2 Robert Woods	8 John Metchie III	
WR	12 Nico Collins	3 Tank Dell	19 Xavier Hutchinson
TE	86 Dalton Schultz	84 Teagan Quitoriano	9 Brevin Jordan
LT	78 Laremy Tunsil	74 Josh Jones	76 Austin Deculus
LG	74 Josh Jones	<u>68 Jarrett Patterson</u>	63 Michael Deiter
C	<u>68 Jarrett Patterson</u>	63 Michael Deiter	
RG	69 Shaq Mason	<u>64 Nick Broeker</u>	
RT	71 Tytus Howard	77 George Fant	

SAINTS DEFENSE

RDE	96 Carl Granderson	55 Isaiah Foskey	91 Kyle Phillips
DT	99 Khalen Saunders	97 Malcolm Roach	
DT	93 Nathan Shepherd	90 Bryan Bresee	
LDE	94 Cameron Jordan	92 Tanoh Kpassagnon	
WILL	20 Pete Werner	45 Nephi Sewell	
MLB	56 Demario Davis	52 D'Marco Jackson	
SAM	53 Zack Baun	42 Ty Summers	
LCB	29 Paulson Adebo	27 Isaac Yiadom	
SS	6 Marcus Maye	31 Jordan Howden	48 J.T. Gray
FS	32 Tyrann Mathieu	28 Lonnie Johnson Jr.	O Ugo Amadi
RCB	23 Marshon Lattimore	e 1 Alontae Taylor	

TEXANS SPECIALISTS

PR	3 Tank Dell
H	11 Cameron Johnston
LS	46 Jon Weeks
K	15 Ka'imi Fairbairn
P	11 Cameron Johnston

Rookies bold & underlined

KR 22 Mike Boone

TEXANS PRONUNCIATIONS

Nick Broeker BROKEer	Dare OgunbowaleDARR-ay
Maliek Collinsmah-LEEK	oh-GOON-bo-WALL-aye
Ka'imi Fairbairnkuh-EE-me FAIR-bairn	Jalen Pitre
George Fant FANT	Teagan Quitoriano Kwi-tore-ee-on-o
Jonathan Greenard gruh-NARD	Sheldon Rankins RAINK-ins
Kurt HinishHINE-ish	Henry To'oTo'o Toe-oh-Toe-oh

TODAY'S OFFICIALS

ı		
	Referee	Alan Eck (76)
	Umpire	Tab Slaughter (110)
	Down Judge	Fred Bryan (11)
	Line Judge	Robin DeLorenzo (134)
	Field Judge	<mark>J</mark> ohn Jenkins (117)
	Side Judge	Dale Shaw (104)
	Back Judge	Greg Meyer (82)
	Replay Official	Denise Crudup
	Replay Assistant	Gerald Frye

TEXANS DEFENSE

DE	51 Will Anderson Jr.	92 Dylan Horton	
DT	96 Maliek Collins	94 Khalil Davis	
DT	98 Sheldon Rankins	93 Kurt Hinish	
DE	52 Jonathan Greenard	55 Jerry Hughes	
WILL	48 Christian Harris	42 Cory Littleton	
MIKE	6 Denzel Perryman	43 Neville Hewitt	
SAM	39 Henry To'oTo'o	53 Blake Cashman	35 Jake Hansen
NKL	4 Tavierre Thomas	25 Grayland Arnold	
CB	O Shaquill Griffin	20 Ka'dar Hollman	
CB	21 Steven Nelson	27 Alex Austin	
S	1 Jimmie Ward	29 M.J. Stewart	
S	5 Jalen Pitre	23 Eric Murray	25 Grayland Arnold
	e.	UNTE DEFENCE	

SAINTS OFFENSE

		MINIO OII END	
WR	13 Michael Thomas	22 Rashid Shaheed	17 A.T. Perry
LT	70 Trevor Penning	67 Landon Young	
LG	74 James Hurst	75 Andrus Peat	<u>64 Nick Saldiveri</u>
C	78 Erik McCoy	73 Max Garcia	
RG	51 Cesar Ruiz	<u>64 Nick Saldiveri</u>	
RT	71 Ryan Ramczyk	67 Landon Young	
TE	83 Juwan Johnson	87 Foster Moreau	80 Jimmy Graham
WR	12 Chris Olave	18 Keith Kirkwood	5 Lynn Bowden Jr.
QB	4 Derek Carr	2 Jameis Winston	7 Taysom Hill
			16 Jake Luton
RB	41 Alvin Kamara	25 Kendre Miller	

SAINTS SPECIALISTS

P	<u>39 Lou Hedley</u>
K	19 Blake Grupe
LS	49 Zach Wood
H	39 Lou Hedley
PR	22 Rashid Shaheer
KR	22 Rashid Shaheer

46 Adam Prentice

SAINTS PRONUNCIATIONS

Paulson Adebouh-DEE-boh	Tyrann MathieuTy-ren/MATH-you
Ugo Amadi 00-goh / ah-MAH-dee	Foster MoreauMuh-ROH
Zack Baun BAWN	Chris Olaveoh-LAH-vay
Bryan Breseebruh-ZEE	Andrus PeatANN-druss / PEET
Demario Davisduh-MAR-ee-oh	Ryan RamczykRAM-check
Isaiah FoskeyFAW-skee	Cesar RuizSEE-zarr/ROO-eez
Blake GrupeGROOP-ee	Khalen SaundersKAWL-en
Jake Haener HAY-ner	Nephi Sewell NEE-fy/S00-uhl
Alvin Kamarakuh-MAIR-Uh	Rashid Shaheed rah-SHEED/shah-HEED
Tanoh KpassagnonTAWN-oh PASS-en-yoh	Alontae Tayloruh-LAWN-tay
Jake LutonLoo-ten	Isaac YiadomYEAH-dumm
Alvin Kamarakuh-MAIR-Uh Tanoh KpassagnonTAWN-oh PASS-en-yoh	Rashid Shaheed rah-SHEED/shah-H Alontae Tayloruh-LAWN-

SAINTS NUMERICAL

NO.	NAME Ugo Amadi	PO!
0	Ugo Amadi	
1	Alontae laylor	اناا
ż	Jameis Winston	П
4	Derek Carr Lynn Bowden Jr	Q
5	Lynn Bowden Jr	W
6	Marcus Maye	
7 12	Taysom Hill Chris Olave	ال اللا
13	Michael Thomas	۱۷۷
16	.lake Luton	 ≀⊓
17	Jake Luton A.T. Perry	V W
18	Keith Kirkwood	W
19	Blake Grupe	
20	Pete Werner	Ll
22	Rashid Shaheed	. WR/R
23	Marshon Lattimore	CI
25	Kendre Miller	Rl
27	Isaac Yiadom	CI
28	Lonnie Johnson Jr	CI
29	Paulson Adebo	CI
31	Jordan Howden	DI
32	Tyrann Mathieu	
39	Lou Hedley	
41	Alvin Kamara	KI
42 45	Ty Summers	Ll
45 46	Nephi Sewell Adam Prentice	Ll
46 48	J.T. Gray	ודדו וח
49	7ach Wood	الا ا ا
51	Zach Wood Cesar Ruiz	r./ı
52	D'Marco Jackson	
53	7ack Raun	
55	Isaiah Foskey	D
56	Isaiah Foskey Demario Davis	Ī
64	Nick Galdiveri	П
67	Landon Young	
70	Trevor Penning	
71	Ryan Ramczyk Max Garcia	
73	Max Garcia	
74	James Hurst	0,
75 70	Andrus Peat	/ئال
78 80	Erik McCoy Jimmy Graham	ا/نا
83 80	Juwan Johnson	I
87	Foster Moreau	I T
90	Bryan Bresee	יו ח
91	Kyle Phillips	 N
92	Tanoh Kpassagnon	n
93	Nathan Shepherd	D
94	Cameron Jordan	D
96	Carl Granderson	D
97	Malcolm Roach	D
99	Khalen Saunders	D
	EXINTE DOAPTIPE COL	AD

SAINTS PRACTICE SQUAD

NO.	NAME	POS
11	Cameron Dantzler	DB
24	Johnathan Abram	S
26	Daniel Sorensen	S
30	Faion Hicks	DB
37	Jordan Mims	
54	Jaylon Smith	LB
57	Niko Lalos	DE
58	Anfernee Orji	LB
62	Tommy Kraemer	
68	Mark Évans II	
77	Cameron Erving	T
84	J.P. Holtz	TE
85	Jontre Kirklin	WR
86	Michael Jacobson	TE
89	Tommy Hudson	TE
95	Jack Heflin	DT

TEXANS ALPHA

NO. NAME POS. 51 Anderson Jr., Will DE 25 Arnold, Grayland S 27 Austin, Alex CB 47 Beck, Andrew FB 22 Boone, Mike RB 64 Broeker, Nick G 63 Cashman, Blake LB 96 Collins, Maliek DT 12 Collins, Nico WR 94 Davis, Khalil DT 76 Deculus, Austin T 3 Dell, Tank WR 63 Deiter, Michael C/G 15 Fairbairn, Ka'imi K 67 Fant, George T 52 Greenard, Jonathan DE 0 Griffin, Shaquill CB 35 Hansen, Jake LB 48 Harris, Christian LB 48 Harris, Christian LB 49 Hothinsh, Kurt DT 20 Hollman		IEAANS ALPHA	
51 Anderson Jr., Will DE 25 Arnold, Grayland S 27 Austin, Alex CB 47 Beck, Andrew FB 22 Boone, Mike RB 64 Broeker, Nick G 53 Cashman, Blake LB 96 Collins, Maliek DT 12 Collins, Mico WR 94 Davis, Khalil DT 76 Deculus, Austin T 3 Dell, Tank WR 63 Deiter, Michael C/G 15 Fairbairn, Ka'imi K 77 Fant, George T 52 Greenard, Jonathan DE 63 Hansen, Jake LB 44 Harris, Christian LB 45 Hansen, Jake LB 48 Harris, Christian LB 43 Hewitt, Neville LB 93 Hinish, Kurt DT 90 Horto	NO.	NAME	POS.
25 Arnold, Grayland S 27 Austin, Alex CB 47 Beck, Andrew FB 22 Boone, Mike RB 64 Broeker, Nick G 53 Cashman, Blake LB 96 Collins, Mico WR 94 Davis, Khalil DT 76 Deculus, Austin T 3 Dell, Tank WR 63 Deiter, Michael C/G 15 Fairbairn, Ka'imi K 77 Fant, George T 52 Greenard, Jonathan DE 6 Griffin, Shaquill CB 35 Hansen, Jake LB 48 Harris, Christian LB 48 Harris, Christian LB 43 Hewitt, Neville LB 43 Hewitt, Neville LB 93 Hinish, Kurt DT 20 Hollman, Ka'dar CB 92 Hort		Anderson Jr., Will	DE
27 Austin, Alex	25	Arnold, Grayland	S
47 Beck, Andrew. FB 22 Boone, Mike RB 64 Broeker, Nick G 53 Cashman, Blake LB 96 Collins, Maliek DT 12 Collins, Nico WR 49 Davis, Khalil DT 50 Deculus, Austin T 3 Dell, Tank WR 63 Deiter, Michael C/6 15 Fairbairn, Ka'imi K 77 Fant, George T 52 Greenard, Jonathan DE 0 Griffin, Shaquill CB 35 Hansen, Jake LB 48 Harris, Christian LB 43 Hewitt, Neville LB 93 Hinish, Kurt DT 20 Horton, Dylan DE 71 Howard, Tytus T 55 Hughes, Jerry DE 19 Hutchinson, Xavier WR 11 Johnst		Austin. Alex	CB
22 Boone, Mike RB 64 Broeker, Nick G 53 Cashman, Blake LB 96 Collins, Maliek DT 12 Collins, Nico WR 94 Davis, Khalil DT 76 Deculus, Austin T 3 Dell, Tank WR 63 Deiter, Michael C/6 15 Fairbairn, Ka'imi K 77 Fant, George T 52 Greenard, Jonathan DE 0 Griffin, Shaquill CB 35 Hansen, Jake LB 48 Harris, Christian LB 43 Hewitt, Neville LB 93 Hinish, Kurt DT 20 Hollman, Ka'dar CB 92 Horton, Dylan DE 71 Howard, Tytus T 55 Hughes, Jerry DE 74 Johnes, Josh T 9 Hutchinson,		Reck Andrew	FR
64 Broeker, Nick G 53 Cashman, Blake LB 96 Collins, Maliek DT 12 Collins, Nico WR 94 Davis, Khalil DT 76 Deculus, Austin T 3 Dell, Tank WR 63 Deiter, Michael C/G 15 Fairbairn, Ka'imi K 77 Fant, George T 52 Greenard, Jonathan DE 0 Griffin, Shaquill CB 35 Hansen, Jake LB 48 Harris, Christian LB 43 Hewitt, Neville LB 93 Hinish, Kurt DT 20 Hollman, Ka'dar CB 92 Horton, Dylan DE 71 Howard, Tytus T 55 Hughes, Jerry DE 71 Howard, Tytus T 75 Hughes, Jerry DE 74 Jones, J		Roone Mike	PR
53 Cashman, Blake LB 96 Collins, Maliek DT 12 Collins, Nico WR 94 Davis, Khalil DT 76 Deculus, Austin T 3 Dell, Tank WR 63 Deiter, Michael C/G 15 Fairbairn, Ka'imi K 77 Fant, George T 52 Greenard, Jonathan DE 0 Griffin, Shaquill CB 35 Hansen, Jake LB 48 Harris, Christian LB 48 Harris, Christian LB 43 Hewitt, Neville LB 93 Hinish, Kurt DT 20 Hollman, Ka'dar CB 92 Horton, Dylan DE 71 Howard, Tytus T 75 Hughes, Jerry DE 71 Howard, Tytus T 75 Hughes, Jerry DE 74 Jon		Broeker Nick	KB
96 Collins, Maliek DT 12 Collins, Nico WR 94 Davis, Khalil DT 76 Deculus, Austin T 3 Dell, Tank WR 63 Deiter, Michael C/G 15 Fairbairn, Ka'imi K 77 Fant, George T 52 Greenard, Jonathan DE 0 Griffin, Shaquill CB 35 Hansen, Jake LB 48 Harris, Christian LB 48 Harris, Christian LB 43 Hewitt, Neville LB 43 Hewitt, Neville LB 43 Hewitt, Neville LB 33 Hinish, Kurt DT 20 Hollman, Ka'dar CB 92 Horton, Dylan DE 71 Howard, Tytus T 55 Hughes, Jerry DE 9 Hutchinson, Xavier WR 11		Cashman Blake	I B
12 Collins, Nico			
94 Davis, Khalil DT 76 Deculus, Austin T 3 Delt, Tank WR 63 Deiter, Michael C/6 15 Fairbairn, Ka'imi K 77 Fant, George T 52 Greenard, Jonathan DE 0 Griffin, Shaquill CB 35 Hansen, Jake LB 48 Harris, Christian LB 43 Hewitt, Neville LB 43 Hewitt, Neville LB 93 Hinish, Kurt DT 20 Hollman, Ka'dar CB 92 Horton, Dylan DE 71 Howard, Tytus T 92 Horton, Dylan DE 71 Howard, Tytus T 92 Horton, Dylan DE 71 Howard, Tytus T 92 Horton, Dylan DE 71 Hutchinson, Xavier WR 11 John			
76 Deculus, Austin T 3 Dell, Tank WR 63 Deiter, Michael C/6 15 Fairbairn, Ka'imi K 77 Fant, George T 52 Greenard, Jonathan DE 0 Griffin, Shaquill CB 35 Hansen, Jake LB 48 Harris, Christian LB 43 Hewitt, Neville LB 93 Hinish, Kurt DT 20 Hollman, Ka'dar CB 92 Horton, Oylan DE 71 Howard, Tytus T 55 Hughes, Jerry DE 19 Hutchinson, Xavier WR 11 Johnston, Cameron P 74 Jones, Josh T 9 Jordan, Brevin TE 18 Keenum, Case QB 42 Littleton, Cory LB 8 Metchie III, John WR 10		Navis Khalil	nt
3 Dell, Tank		Neculus Austin	T
63 Deiter, Michael C/G 15 Fairbairn, Ka'imi K 77 Fant, George T 52 Greenard, Jonathan DE 0 Griffin, Shaquill CB 35 Hansen, Jake LB 48 Harris, Christian LB 48 Harris, Christian LB 43 Hewitt, Neville LB 44 Hewitt, Neville LB 52 Holdman, Ka'dar CB 52 Holdman, Ka'dar CB 53 Hudhan, Ka'dar CB 54 Hutchinson, Xavier WR 75 Hudhen, Ka'dar CB 76 Hutchinson, Xavier WR 77 Jones, Josh T <			
15 Fairbairn, Ka'imi			
77 Fant, George T 52 Greenard, Jonathan DE 0 Griffin, Shaquill CB 35 Hansen, Jake LB 48 Harris, Christian LB 48 Hewitt, Neville LB 93 Hinish, Kurt DT 20 Hollman, Ka'dar CB 92 Horton, Dylan DE 71 Howard, Tytus T 55 Hughes, Jerry DE 19 Hutchinson, Xavier WR 11 Johnston, Cameron P 74 Jones, Josh T 9 Jordan, Brevin TE 18 Keenum, Case QB 42 Littleton, Cory LB 69 Mason, Shaq G 8 Metchie III, John WR 10 Mills, Davis QB 21 Nelson, Steven CB 33 Ogunbowale, Dare RB 68 Patterson, Jarrett C/6 6 Perryman, Denzel LB 31 Pierce, Dameon RB 5 Pitre, Jalen S 84 Quitoriano, Teagan TE 28 Stewart, M.J		Fairhairn. Ka'imi	K
52 Greenard, Jonathan. DE 0 Griffin, Shaquill. CB 35 Hansen, Jake. LB 48 Harris, Christian. LB 43 Hewitt, Neville. LB 93 Hinish, Kurt. DT 20 Hollman, Ka'dar. CB 92 Horton, Dylan. DE 71 Howard, Tytus. T 55 Hughes, Jerry. DE 19 Hutchinson, Xavier. WR 11 Johnston, Cameron. P 74 Jones, Josh. T 9 Jordan, Brevin. TE 18 Keenum, Case. QB 42 Littleton, Cory. LB 59 Mason, Shaq. G 8 Metchie III, John. WR 10 Mills, Davis. QB 21 Nelson, Steven. CB 33 Ogunbowale, Dare. RB 84 Patterson, Jarrett. C/6		Fant. Genroe	T
0 Griffin, Shaquill CB 35 Hansen, Jake LB 48 Harris, Christian LB 43 Hewitt, Neville LB 93 Hinish, Kurt DT 20 Hollman, Ka'dar CB 92 Horton, Dylan DE 71 Howard, Tytus T 55 Hughes, Jerry DE 19 Hutchinson, Xavier WR 11 Johnston, Cameron P 74 Jones, Josh T 9 Jordan, Brevin TE 18 Keenum, Case QB 42 Littleton, Cory LB 69 Mason, Shaq G 68 Metchie III, John WR 10 Mills, Davis QB 23 Murray, Eric S 21 Nelson, Steven CB 33 Ogunbowale, Dare RB 68 Patterson, Jarrett C/G 6 Perryman, Denzel LB 31 Pierce, Dameon RB 5 Pitre, Jalen S 5 Quitoriano, Teagan TE 98 Rankins, Sheldon DT 86 Schultz, Dalton	52	Greenard. Jonathan	DF
35 Hansen, Jake		Griffin. Shaquill	CB
48 Harris, Christian	_		
43 Hewitt, Neville LB 93 Hinish, Kurt DT 20 Hollman, Ka'dar CB 92 Horton, Dylan DE 71 Howard, Tytus T 55 Hughes, Jerry DE 19 Hutchinson, Xavier WR 11 Johnston, Cameron P 74 Jones, Josh T 9 Jordan, Brevin TE 18 Keenum, Case QB 42 Littleton, Cory LB 69 Mason, Shaq GB 8 Metchie III, John WR 10 Mills, Davis QB 23 Murray, Eric S 21 Nelson, Steven CB 33 Ogunbowale, Dare RB 68 Patterson, Jarrett C/6 6 Perryman, Denzel LB 31 Pierce, Dameon RB 5 Pitre, Jalen S 84 Quitoriano, Teagan TE 98 Rohlitz, Dalton TE <		Harris. Christian	LB
93 Hinish, Kurt	43	Hewitt. Neville	I B
20 Hollman, Ka'dar		Hinish, Kurt	DT
92 Horton, Dylan		Hollman. Ka'dar	CB
71 Howard, Tytus T 55 Hughes, Jerry DE 19 Hutchinson, Xavier WR 11 Johnston, Cameron P 74 Jones, Josh T 9 Jordan, Brevin TE 18 Keenum, Case QB 42 Littleton, Cory LB 69 Mason, Shaq G 8 Metchie III, John WR 10 Mills, Davis QB 23 Murray, Eric S 21 Nelson, Steven CB 33 Ogunbowale, Dare RB 68 Patterson, Jarrett C/G 6 Perryman, Denzel LB 31 Pierce, Dameon RB 5 Pitre, Jalen S 84 Quitoriano, Teagan TE 98 Rankins, Sheldon DT 86 Schultz, Dalton TE 26 Singletary, Devin RB 29 <	92	Horton, Ovlan	DE
55 Hughes, Jerry	71	Howard. Tytus	T
19 Hutchinson, Xavier WR 11 Johnston, Cameron P 74 Jones, Josh T 9 Jordan, Brevin TE 18 Keenum, Case QB 42 Littleton, Cory LB 69 Mason, Shaq G 6 Metchie III, John WR 10 Mills, Davis QB 23 Murray, Eric S 21 Nelson, Steven CB 33 Ogunbowale, Dare RB 68 Patterson, Jarrett C/G 6 Perryman, Denzel LB 31 Pierce, Dameon RB 5 Pitre, Jalen S 5 Pitre, Jalen S 5 Pitre, Jalen S 8 Quitoriano, Teagan TE 98 Rankins, Sheldon DT 86 Schultz, Dalton TE 26 Singletary, Devin RB 29 Ste		Hughes, Jerry	DE
11 Johnston, Cameron P 74 Jones, Josh T 9 Jordan, Brevin TE 18 Keenum, Case QB 42 Littleton, Cory LB 69 Mason, Shaq G 8 Metchie III, John WR 10 Mills, Davis QB 23 Murray, Eric S 21 Nelson, Steven CB 33 Ogunbowale, Dare RB 68 Patterson, Jarrett C/G 6 Perryman, Denzel LB 31 Pierce, Dameon RB 5 Pitre, Jalen S 8 Quitoriano, Teagan TE 98 Roult, Jalen S 98 Schultz, Dalton		Hutchinson, Xavier	WR
74 Jones, Josh	11	Johnston, Cameron	Р
9 Jordan, Brevin	74		
42 Littleton, Cory	9		
69 Mason, Shaq	18	Keenum, Case	QB
69 Mason, Shaq	42	Littleton, Cory	ĹB
8 Metchie III, John WR 10 Mills, Davis QB 23 Murray, Eric S 21 Nelson, Steven CB 33 Ogunbowale, Dare RB 68 Patterson, Jarrett C/G 6 Perryman, Denzel LB 31 Pierce, Dameon RB 5 Pitre, Jalen S 84 Quitoriano, Teagan TE 98 Rankins, Sheldon DT 86 Schultz, Dalton TE 26 Singletary, Devin RB 29 Stewart, M.J S 7 Stroud, C.J QB 4 Thomas, Tavierre CB 39 To'To'o, Henry LB 7 Tunsil, Laremy T 1 Ward, Jimmie S 46 Weeks, Jon LS	69	Mason. Shao	G
10 Mills, Davis QB 23 Murray, Eric S 21 Nelson, Steven CB 33 Ogunbowale, Dare RB 68 Patterson, Jarrett C/G 6 Perryman, Denzel LB 31 Pierce, Dameon RB 5 Pitre, Jalen S 84 Quitoriano, Teagan TE 98 Rankins, Sheldon DT 86 Schultz, Dalton TE 26 Singletary, Devin RB 29 Stewart, M.J. S 7 Stroud, C.J. QB 4 Thomas, Tavierre CB 39 To'oTo'o, Henry LB 78 Tunsil, Laremy T 1 Ward, Jimmie S 46 Weeks, Jon LS	8	Metchie III, John	WR
23 Murray, Eric S 21 Nelson, Steven CB 33 Ogunbowale, Dare RB 68 Patterson, Jarrett C/G 6 Perryman, Denzel LB 31 Pierce, Dameon RB 5 Pitre, Jalen S 84 Quitoriano, Teagan TE 98 Rankins, Sheldon DT 86 Schultz, Dalton TE 26 Singletary, Devin RB 29 Stewart, M.J. S 7 Stroud, C.J. QB 4 Thomas, Tavierre CB 39 To'oTo'o, Henry LB 78 Tunsil, Laremy T 1 Ward, Jimmie S 46 Weeks, Jon LS	10	Mills, Davis	QB
21 Nelson, Steven CB 33 Ogunbowale, Dare RB 68 Patterson, Jarrett C/G 6 Perryman, Denzel LB 31 Pierce, Dameon RB 5 Pitre, Jalen S 84 Quitoriano, Teagan TE 98 Rankins, Sheldon DT 86 Schultz, Dalton TE 26 Singletary, Devin RB 29 Stewart, M.J. S 7 Stroud, C.J. QB 4 Thomas, Tavierre CB 39 To'oTo'o, Henry LB 78 Tunsil, Laremy T 1 Ward, Jimmie S 46 Weeks, Jon LS	23	Murray, Eric	S
68 Patterson, Jarrett C/6 6 Perryman, Denzel LB 31 Pierce, Dameon RB 5 Pitre, Jalen S 84 Quitoriano, Teagan TE 98 Rankins, Sheldon DT 86 Schultz, Dalton TE 26 Singletary, Devin RB 29 Stewart, M.J. S 7 Stroud, C.J. QB 4 Thomas, Tavierre CB 39 To'oTo'o, Henry LB 78 Tunsil, Laremy T 1 Ward, Jimmie S 46 Weeks, Jon LS	21	Nelson, Steven	CB
6 Perryman, Denzel		Ogunbowale, Dare	RB
31 Pierce, Dameon RB 5 Pitre, Jalen S 84 Quitoriano, Teagan TE 98 Rankins, Sheldon DT 86 Schultz, Dalton TE 26 Singletary, Devin RB 29 Stewart, M.J S 7 Stroud, C.J DB 4 Thomas, Tavierre CB 39 To'oTo'o, Henry LB 78 Tunsil, Laremy T 1 Ward, Jimmie S 46 Weeks, Jon LS	68	Patterson, Jarrett	C/G
5 Pitre, Jalen S 84 Quitoriano, Teagan TE 98 Rankins, Sheldon DT 86 Schultz, Dalton TE 26 Singletary, Devin RB 29 Stewart, M.J S 7 Stroud, C.J QB 4 Thomas, Tavierre CB 39 To'oTo'o, Henry LB 78 Tunsil, Laremy T 1 Ward, Jimmie S 46 Weeks, Jon LS		Perryman, Denzel	LB
84 Quitoriano, Teagan	31	Pierce, Dameon	RB
98 Rankins, Sheldon DT 86 Schultz, Dalton TE 26 Singletary, Devin RB 29 Stewart, M.J. S 7 Stroud, C.J. QB 4 Thomas, Tavierre CB 39 To'oTo'o, Henry LB 78 Tunsil, Laremy T 1 Ward, Jimmie S 46 Weeks, Jon LS			
86 Schultz, Dalton	84	Quitoriano, Teagan	TE
26 Singletary, Devin RB 29 Stewart, M.J. S 7 Stroud, C.J. QB 4 Thomas, Tavierre CB 39 To'oTo'o, Henry LB 78 Tunsil, Laremy T 1 Ward, Jimmie S 46 Weeks, Jon LS			
29 Stewart, M.J. S 7 Stroud, C.J. QB 4 Thomas, Tavierre CB 39 To'oTo'o, Henry LB 78 Tunsil, Laremy T 1 Ward, Jimmie S 46 Weeks, Jon LS		Schultz, Dalton	TE
7 Stroud, C.J		Singletary, Devin	RB
4 Thomas, Tavierre		Stewart, M.J	S
39 To'oTo'o, HenryT 78 Tunsil, LaremyT 1 Ward, Jimmie		Stroud, C.J	QB
39 To'oTo'o, HenryT 78 Tunsil, LaremyT 1 Ward, Jimmie		Thomas, Tavierre	CB
1 Ward, JimmieS 46 Weeks, JonLS		To'oTo'o, Henry	LB
46 Weeks, JonLS			
46 Weeks, JonLS 2 Woods, RobertWR			
2 Woods, RobertWR		Weeks, Jon	LS
	2	Woods, Robert	WR

TEVAND DOAPTIPE CHIIAN

Ш	EXANS PRACTICE	SŲUAU
NO.	NAME	POS.
28	Doaks, Gerrid	RB
97	Dwumfour, Michael	DT
60	Eiselen. Dieter	G
38	Francis, Cobi	CB
90	Gaye, Ali	DE
36	Hill, Brandon	S
56	Hyder Jr., Kerry	DE
88	Johnson III, Johnny	WR
40	Keene, Dalton	
79	Morrissey, Jimmy	C
75	Odeleve*. Adedavo	DE
95	Rivers, Derek	DE
37	Ross, D'Angelo	CB
82	Sims, Steven	WR
13	Verrett, Jason	CB
32	Wallow, Garret	LB
89	Wayne, Jared	WR

		HOUS	STON	TEXANS		;	
NO.	NAME	POS.	HT.	WT.	AGE	EXP.	COLLEGE
0	Shaquill Griffin	CB	6-0	198	28	7	UCF
1	Jimmie Ward	S	5-11	195	32	10	Northern Illinois
2	Robert Woods	WR	6-0	195	31	11	USC
3	Tank Dell	WR	5-10	165	23	R	Houston
4	Tavierre Thomas	CB	5-10	205	27	6	Ferris State
5	Jalen Pitre	S	5-11	198	24	2	Baylor
6	Denzel Perryman	LB	5-11	225	30	9	Miami (Fla.)
7	C.J. Stroud	QB	6-3	218	22	R	Ohio State
8	John Metchie III	WR	5-11	187	23	1	Alabama
9	Brevin Jordan	TE	6-3	245	23	3	Miami (Fla.)
10	Davis Mills	QB	6-4	225	24	3	Stanford
11	Cameron Johnston	P	5-11	194	31	6	Ohio State
12	Nico Collins	WR	6-4	215	24	3	Michigan
15	Ka'imi Fairbairn	K	6-0	183	29	8	UCLA
18	Case Keenum	QB	6-1	215	35	11	Houston
19	Xavier Hutchinson	WR	6-3	205	23	R	Iowa State
20	Ka'dar Hollman	CB	6-0	196	29	3	Toledo
21	Steven Nelson	CB	5-11	194	30	9	Oregon State
22	Mike Boone	RB	5-10	205	28	6	Cincinnati
	Eric Murray	S	5-11	199	29	8	Minnesota
25	Grayland Arnold	S	5-10	187	26	4	Baylor
26	Devin Singletary	RB	5-7	203	26	5	Florida Atlantic
27		CB	6-1	191	55	R	Oregon State
29	M.J. Stewart	S	5-11	200	28	6	North Carolina
31	Dameon Pierce	RB	5-10	218	23	2	Florida
33	Dare Ogunbowale	RB	5-11	205	29	5	Wisconsin
35	Jake Hansen	LB	6-1	235	25	5	Illinois
39	Henry To'oTo'o	LB	6-2	228	22	R	Alabama
42	Cory Littleton	LB	6-3	228	29	8	Washington
43	Neville Hewitt	LB	6-2	234	30	9	Marshall
46	Jon Weeks	LS	5-10	242	37	14	Baylor
47		FB	6-3	255	27	5	Texas
48 51	Christian Harris	LB DE	6-1	226	22 22	2 R	Alabama
52	Will Anderson Jr.		6-4 6-3	243 263	26	к 4	Alabama Florida
53	Jonathan Greenard Blake Cashman	DE LB	6-1	237	27	5	Minnesota
55	Jerry Hughes	DE	6-2	254	35	14	TCU
63	Michael Deiter	C/G	6-6	315	27	5	Wisconsin
64	Nick Broeker	G	6-4	305	23	R	Mississippi
68	Jarrett Patterson	C/G	6-4	310	24	R	Notre Dame
	Shaq Mason	G	6-1	310	30	9	Georgia Tech
	Tytus Howard	Ī	6-5	322	27	5	Alabama State
74	Josh Jones	Ť	6-7	310	26	4	Houston
	Austin Deculus	Ť	6-5	321	24	2	LSU
	George Fant	Ť	6-4	310	31	8	Western Kentucky
	Laremy Tunsil	Ť	6-5	313	29	8	Mississippi
84	Teagan Quitoriano	ΤE	6-6	258	23	2	Oregon State
86	Dalton Schultz	TE	6-5	244	27	6	Stanford
92	Dylan Horton	DE	6-4	275	23	Ř	TCU
	Vurt Uinich	DT.	C_3	200	21	יי	Notro Domo

HEAD COACH: DeMeco Ryans

93 Kurt Hinish

94 Khalil Davis

96 Maliek Collins

98 Sheldon Rankins

ASSISTANT COACHES: Matt Burke (Defensive Coordinator), Bobby Slowik (Offensive Coordinator), Frank Ross (Special Teams Coordinator), Stephen Adegoke (Safeties), Danny Barrett (Assistant Head Coach/Running Backs), Ben Bolling (Defensive Assistant), Will Burnham (Assistant Special Teams), Jacques Cesaire (Defensive Line), Shane Day (Senior Offensive Assistant), Jarrod James (Offensive Assistant), Jerrod Johnson (Quarterbacks), Chris Kiffin (Linebackers), Bill Lazor (Senior Offensive Assistant), Ben McDaniels (Wide Receivers/Passing Game Coordinator), DeNarius McGhee (Offensive Assistant), Rvan Milus (Defensive Assistant), Jake Moreland (Tight Ends), Jake Olson (Assistant to the Coaches), Cole Popovich (Assistant Offensive Line), Chris Strausser (Offensive Line), Cory Undlin (Defensive Passing Game Coordinator), Dino Vasso (Defensive Backs), Leander Wallace (Offensive Quality Control), Rod Wright (Assistant Defensive Line).

300

308

310

305

24

27

28

29

2

3

8

8

Notre Dame

Nebraska

Nebraska

Louisville

DT

DT

DT

DT

6-2

6-1

6-2

6-3

NEW ORLEANS SAINTS							
NO.	NAME	POS.	HT.	WT.		EXP.	COLLEGE
0	Ugo Amadi	S	5-9	201	26	5	Oregon
1	Alontae Taylor	CB	6-1	199	24	2	Tennessee
5	Jameis Winston	QB	6-4	231	29	9	Florida State
4	Derek Carr	QB	6-3	215	32	10	Fresno State
5	Lynn Bowden Jr.	WR	6-1	204	26	3	Kentucky
6	Marcus Maye	S	6-0	207	30	7	Florida
7	Taysom Hill	QB	6-2	221	33	7	Brigham Young
12	Chris Olave	WR	6-0	187	23	2	Ohio State
	Michael Thomas	WR	6-3	212	30	8	Ohio State
16		QB	6-6	224	27	2	Oregon State
17	A.T. Perry	WR	6-6	205	23	R	Wake Forest
	Keith Kirkwood	WR	6-3	210	28	4	Temple
19	•	K	5-7	156	24	R	Notre Dame
50	Pete Werner	LB ,	6-3	242	25	3	Ohio State
55	Rashid Shaheed	WR/R		180	25	2	Weber State
23	Marshon Lattimore	CB	6-0	192	27	7	Ohio State
25	Kendre Miller	RB	6-0	550	21	R	TCU
27		CB	6-1	188	27	6	Boston College
28	Lonnie Johnson Jr.	CB	6-2	213	27	5	Kentucky
29	Paulson Adebo	CB	6-1	192	24	3	Stanford
31	Jordan Howden	DB	6-0	209	23	R	Minnesota
32	,	S	5-9	190	31	11	LSU
39	Lou Hedley	P	6-4	550	30	R	Miami (Fla.)
41		RB	5-10	215	28	7	Tennessee
42	Ty Summers	LB	6-1	241	27	5	TCU
45	Nephi Sewell	LB	6-0	228	24	1	Utah
46		FB	6-0	245	26	3	South Carolina
48	J.T. Gray	DB	6-0	505	27	6	Mississippi State
49	Zach Wood	LS	6-3	255	30	7	Southern Methodist
51		C/G	6-4	316	24	4	Michigan
52	D'Marco Jackson	LB	6-1	233	25	5	Appalachian State
53	Zack Baun	LB	6-3	225	26	4	Wisconsin
	Isaiah Foskey	DE	6-5	265	22	R	Notre Dame
56		LB	6-2	248	34	12	Arkansas State
64	Nick Saldiveri	OL	6-6	316	23	R	Old Dominion
	Landon Young	T	6-7	321	26	3	Kentucky
70	Trevor Penning	T	6-7	325	24	2	Northern Iowa
71	, ,	T	6-6	314	29	7	Wisconsin
	Max Garcia	G	6-4	309	31	9	Florida
74	James Hurst	OL	6-5	310	31	10	North Carolina
75	Andrus Peat	G/T	6-7	316	29	9	Stanford
78	Erik McCoy	C/G	6-4	303	26	5	Texas A&M
80	Jimmy Graham	TE	6-7	265	36	13	Miami (Fla.)
83	Juwan Johnson	TE	6-4	231	27	4	Oregon
87		TE	6-4	250	26	5	LSU
90	Bryan Bresee	DT	6-5	305	55	R	Clemson
91	Kyle Phillips	DE	6-4	277	26	4	Tennessee
92	Tanoh Kpassagnon	DE	6-7	289	29	7	Villanova
93	Nathan Shepherd	DT	6-4	315	30	6	Fort Hays State
94	Cameron Jordan	DE	6-4	287	34	13	California
96	Carl Granderson	DE	6-5	261	26	5	Wyoming
97	Malcolm Roach	DL	6-3	290	25	4	Texas
99	Khalen Saunders	DT	6-0	324	27	5	Western Illinois

HEAD COACH: Dennis Allen

ASSISTANT COACHES: Clancy Barone (Tight Ends), Bob Bicknell (Senior Offensive Assistant), Kodi Burns (Wide Receivers), Kevin Carberry (Assistant Offensive Line), Pete Carmichael (Offensive Coordinator), Ronald Curry (Passing Game Coordinator/Quarterbacks), Jahri Evans (Offensive Assistant), Phil Galiano (Assistant Special Teams), Matt Giordano (Defensive Assistant), Peter Giunta (Senior Defensive Assistant), Todd Grantham (Defensive Line), Adam Gristick (Defensive Assistant), Michael Hodges (Linebackers), Doug Marrone (Offensive Line), Mike Martinez (Assistant to the Head Coach), Kevin Petry (Offensive Assistant), Darren Rizzi (Assistant Head Coach/Special Teams Coordinator), Marcus Robertson (Secondary), Joel Thomas (Running Backs), Jordan Traylor (Offensive Assistant), D.J. Williams (Offensive Assistant), Joe Woods (Defensive Coordinator), Brian Young (Pass Rush Specialist).

SAINTS ALPHA

NO NAME

NO.	NAME Adebo, Paulson	POS
29	Adebo, Paulson	CE
0	Amadi, Ugo	9
53	Baun, Zack	LB
5	Bowden Jr., Lynn	WR
90	Bresee, Bryan	nt
4	Carr, Derek	ПЯ
56	Davis, Demario	QC
55	Foskey, Isaiah	
73		
RN	Garcia, Max	 TE
	Graham, Jimmy	I E
96	Granderson, Carl	
48	Gray, J.T	DE
19	Grupe, Blake	K
39	Hedley, Lou	<u>.</u>
7	Hill, Taysom	QB
31	Howden, Jordan	DE
74	Hurst, James	OL
52	Jackson, D'Marco	LB
28	Johnson Jr., Lonnie	
83	Johnson, Juwan	TE
94	Jordan, Cameron	DE
41	Kamara, Alvin	RE
18	Kirkwood, Keith	WR
92	Kpassagnon, Tanoh	DE
23	Lattimore, Marshon	CB
16	Luton, Jake	QB
32	Mathieu. Tvrann	9
6	Mave. Marcus	9
78	Maye, Marcus McCoy, Erik	C/G
25	Miller, Kendre	ŔB
87	Moreau, Foster	ТЕ
12	Olave, Chris	WR
75	Peat, Andrus	
70	Penning, Trevor	T
17	Perry, A.T	WR
91	Phillips, Kyle	DF
46	Prentice, Adam	FF
71	Ramczyk, Ryan	I
97	Roach, Malcolm	nı
51	Ruiz, Cesar	r./F
64	Saldiveri, Nick	J, L
99	Saunders, Khalen	דת
45	Sewell, Nephi	I A
22	Shaheed, Rashid\	ND/DC
93	Shepherd, Nathan	אווי, ונט דח
42	Summers, Ty	DI
1	Taylor Alontao	 PP
13	Taylor, Alontae Thomas, Michael	60 W
50	Werner, Pete	VV
5	Winston, Jameis	L
49	Wood, Zach	VC
27	Yiadom, Isaac	La
67	Young, Landon	60 T
u,	roung, candon	1
	SAINTS PRACTICE SQUA	n_
	JAIM I J PRAL I ILE SŲUA	Ш

NO.	NAME	POS.
24	Abram, Johnathan	S
11	Dantzler, Cameron	DB
77	Erving, Cameron	T
68	Evans II, Mark	OL
95	Heflin, Jack	DT
30	Hicks, Faion	
84	Holtz, J.P	TE
89	Hudson, Tommy	TE
86	Jacobson, Michael	TE
85	Kirklin, Jontre	WR
62	Kraemer, Tommy	G
57	Lalos, Niko	DE
37	Mims, Jordan	
58	Orji, Anfernee	LB
54	Smith, Jaylon	
26	Sorensen, Daniel	