

# NEWORLEANS ALEANS ANS 2023

NEW ORLEANS SAINTS WEEKLY MEDIA INFORMATION GUIDE

INDIANAPOLIS COLTS vs. NEW ORLEANS SAINTS OCTOBER 29, 2023 @ LUCAS OIL STADIUM

GAME INFORMATION . ROSTERS . DEPTH CHART STATISTICS . MINIBIOS

The number of the construction of the construc



## GAME RELEASE

## NEW ORLEANS SAINTS (3-4) AT INDIANAPOLIS COLTS (3-4)



SUNDAY, OCTOBER 29, 2023 – 12:00 P.M. (CST) LUCAS OIL STADIUM – INDIANAPOLIS, IND.

**TV**: FOX (WVUE FOX 8 locally) – Kevin Kugler (play-by-play), Mark Sanchez (color analyst) and Laura Okmin (sideline)

**LOCAL RADIO:** WWL (870 AM and 105.3 FM) – Mike Hoss (play-by-play), Deuce McAllister (color analyst) and Jeff Nowak (sideline)

**SPANISH LANGUAGE RADIO:** KGLA (830 AM and 105.7 FM) – Mario Jerez (play-by-play) and Juan Carlos Ramos and Victor Quinonez (color analysts)



## **THE MATCHUP**

The New Orleans Saints (3-4), will play another hungry team that has lost their last two contests, when they travel to Indianapolis to face the Colts (3-4) on Sunday at Lucas Oil Stadium. Kickoff is 12:00 p.m. Despite losing their last two, both by seven points, New Orleans sits behind Atlanta (4-3) and Tampa Bay (3-3) in a tightly contested NFC South race. Indianapolis is trying to break their losing streak after losing rookie QB **Anthony Richardson** to a shoulder injury in a Week Five win over the Tennessee Titans.

Last Thursday night at the Caesars Superdome, New Orleans rebounded from a 24-9 third quarter deficit to Jacksonville to tie the score at 24-24 in the fourth quarter, before dropping a 31-24 heartbreaker. Jaguars WR **Christian Kirk**'s fourth quarter 44-yard touchdown reception from third-year QB **Trevor Lawrence** was the difference, as New Orleans was unable to reach the end zone late in the fourth quarter despite reaching the Jacksonville six-yard line. In the first half, Jacksonville produced a pair of rushing touchdowns from RB **Travis Etienne** in the first half, including a 17-yard run early in the second quarter to give the Jaguars a 14-6 lead that turned into a 17-9 halftime edge after traded field goals. In the second half, Jacksonville jumped out to a 24-9 third quarter lead after a 24-yard

Foyesade Oluokun interception return, but Saints QB Derek Carr engineered a 16-play, 75-yard drive that ended with a one-yard rushing touchdown by QB Taysom Hill early in the fourth quarter. After the teams traded punts, New Orleans DT Nathan Shepherd stopped Etienne for no gain on a fourth and one situation and the Saints answered with a three-play, 53-yard drive that ended with a 17-yard touchdown pass from Carr to WR Michael Thomas followed by a successful two-point conversion reception by RB Alvin Kamara to tie the score with 3:08 left in the contest. Kamara set a club record with his fifth career two-point conversion and had 153 total yards from scrimmage.

The Saints and the Colts have met 13 times in the regular season with New Orleans holding an 8-5 edge. The clubs also faced off in Super Bowl XLIV, where New Orleans came away with a 31-17 win on Feb. 7, 2010. Since the Colts franchise departed Baltimore, the Saints have posted a 3-1 record in contests played in Indianapolis.

This Week In The NFC South: The Tampa Bay Buccaneers (3-3) will play at the Buffalo Bills (4-3) on Thursday Night Football at 7:15 p.m. CT, the Atlanta Falcons (4-3) play at the Tennessee Titans (2-4) on Sunday at Nissan Stadium at noon CT, while the Carolina Panthers (0-6) will host the Houston Texans (3-3) on Sunday at Bank of America Stadium at noon CT.

## THE COACHES

Dennis Allen was hired as the 17th head coach in New Orleans Saints history on February 8, 2022. Now in his 28th year coaching and 21st in the NFL, Allen has spent 13 seasons in New Orleans in two separate stints, including the six-and-a half campaigns (2015-21) as the team's defensive coordinator prior to being promoted to head coach. He succeeded Sean Payton, who coached the team for 16 seasons, including the 2009 campaign, when Allen was secondary coach and ended with the Super Bowl XLIV championship. When Allen took control of a Black and Gold defense in Week 11 of the 2015 season that was ranked 32nd both in opponent net yards per game and opponent points per game, he methodically molded a unit that has finished in the top 10 in both categories each of the last three years. From 2017 to the present, New Orleans is the only defense in the NFL to rank in the top five in the National Football League in both opponent rushing yards per game and sacks.

In his first year as head coach of the Saints, Allen guided New Orleans through the challenge of significant injuries at several positions to win three of their last four games after a Week 14 bye and give up 20 or fewer points in the final eight contests of the season, ten points apiece in the final three.

Carrying over to the 2023 season, , a stingy Saints defense is ranked fourth in the NFL in opponent net yards per game and seventh in the league in opponent points per game.

Before rejoining the Saints coaching staff in 2015, Allen served as head coach of the Oakland Raiders from 2012-14 and as defensive coordinator of the Denver Broncos in 2011. Prior to his first stint in New Orleans from 2006-10, Allen was also an assistant with the Atlanta Falcons from 2002-05, where he received his NFL coaching start.

Over the course of his coaching career in New Orleans, Allen has coached linebacker Demario Davis and defensive end Cameron Jordan to career seasons. Davis has led the team in tackles in every campaign since signing with the club as an unrestricted free agent in 2018 and has garnered *AP* All-Pro honors four straight times. Since Allen returned to New Orleans in 2015, his 87.5 sacks rank third in the NFL.

Allen played safety at Texas A&M from 1992-95, where he started the final 21 games of his college career before being signed as an undrafted free agent by the Buffalo Bills in 1996. Prior to entering the National Football League coaching ranks in 2002, Allen served as a graduate assistant at his alma mater from 1996-99 and as secondary coach at the University of Tulsa from 2000-2001. He earned a bachelor of business administration degree and a master's in kinesiology from Texas A&M.

Raised in Hurst, Texas, Allen and his wife, Alisson, have a daughter, Layla and a son, Garrison.

**Shane Steichen** was hired as head coach of the Indianapolis Colts on Feb. 14, 2023. He has 13 years of coaching experience, including the last 12 seasons in the NFL. Steichen served as the offensive coordinator of the Philadelphia Eagles the last two seasons and helped the team reach Super Bowl LVII in 2022.

During his two seasons as Eagles offensive coordinator, Steichen coordinated an offense that ranked first in the NFL in rushing yards per game (153.6), rushing yards (5,224) and rushing touchdowns (57) over that time frame. Philadelphia also tied for first in fewest interceptions (19) and third in fourth-down conversion percentage (58.92). Additionally the Eagles offense set single-season franchise records in third-down conversion percentage in back-to-back seasons.

In 2022, Steichen guided a Philadelphia offense that finished in the top 10 in numerous categories, including, including yards per game (389.1-third), points per game (28.1-third), rushing yards per game (147.6-fifth), passing yards per game (241.5-ninth), fewest turnovers (19-tied – fifth), first downs per game (22.6-third), third down percentage (franchise-record 45.95-fourth), fourth-down percentage (68.75-fourth), red zone percentage (67.80-third), goal -to-go percentage (82.35-fifth), points scored on their first offensive possession (62-fifth) and plays of 10+ yards (253 -second). The Eagles were one of just two teams to finish in the top 10 in rushing yards per game and passing yards per game. Philadelphia led the NFL eight total Pro Bowl selections, including six on offense and four offensive *AP* All-Pro selections.

In his first season with the Eagles, Steichen orchestrated the NFL's most productive rushing offense, as Philadelphia led the league with a franchise-record 2,715 rushing vards.

Prior to Philadelphia, Steichen spent seven seasons (2014-20) with the Los Angeles/San Diego Chargers where he served as offensive coordinator (2020), interim offensive coordinator (2019), quarterbacks coach (2016-18) and offensive quality control/wde receivers (2014-15). The Chargers offense finished in the top 10 in passing yards per game in each of his seven years on the offensive staff, including the league's best in 2017

In 2013, Steichen assisted the quarterbacks as an offensive quality control coach with the Cleveland Browns. He began his NFL career as a defensive assistant with the Chargers (2011-12) after spending one season as a full-time offensive assistant at Louisville (2010). Steichen also served as an offensive graduate assistant (2008-09) and student graduate assistant (2007) at his alma mater, Nevada-Las Vegas.

A four-year letterman (2003-06) at Nevada-Las Vegas, Steichen left as the school's 12th all-time leading passer with 2,755 yards and 22 touchdowns. He also registered 399 rushing yards and five touchdowns.

A Native of Sacramento, Calif., Steichen was born on May 11, 1985. He and his wife, Nina, have a son and a daughter, Stella.

## NEW ORLEANS - INDIANAPOLIS STATISTICAL COMPARISON

2023 NFL Rankings

	<u>Saints</u>	<u>Colts</u>
Record	3-4	3-4
Scoring Avg. (NFL Rank)	19.0 (24)	25.4 (10)
Opp. Scoring Avg. (NFL Rank)	18.1 (6)	27.3 (15)
Total Off. (NFL Rank)	326.0 (20)	361.1 (13)
Rushing Off. (NFL Rank)	98.1 (23)	124.0 (16)
Passing Off. (NFL Rank)	227.9 (15)	237.1 (12)
Total Def. (NFL Rank)	285.7 (4)	351.3 (21)
Rushing Def. (NFL Rank)	98.7 (9)	118.7 (3)
Passing Def. (NFL Rank)	187.0 (5)	232.6 (31)
Kickoff Return Avg. (NFL Rank)	20.4 (21)	19.0 (6)
Punt Return Avg. (NFL Rank)	18.3 (2)	10.5 (13)
Turnover Margin (NFL Rank)	+3 (10t)	-2 (18t)
Penalties	46	48
Penalty Yards	440	356
Opp. Penalties	47	29
Opp. Penalty Yards	362	258

## SERIES HISTORY

The Saints lead the all-time series with the Indianapolis Colts, 8-5 in the regular season, while also picking up the 31-17 victory in Super Bowl XLIV. The two clubs first played in New Orleans' inaugural season in 1967, when the Colts were still based in Baltimore. The last 11 contests have taken place since the Colts relocated to Indianapolis in 1984. Of the 13 regular season contests between the two clubs, five have been decided by six points or less, with New Orleans winning four including escaping Lucas Oil Field Stadium with a 27-21 win on October 25, 2015. The Saints' longest winning streak in the series was a five -game stretch from 1986-2001. Including the Super Bowl XLIV victory, the Saints have won the last four contests, the last being the 2019 win, a 34-7 Monday night victory.

Date	Result	Site	Att.
12/10/67	L, 10-30	Memorial Stadium	60,238
10/19/69	L, 10-30	Tulane Stadium	80,636
9/30/73	L, 10-14	Memorial Stadium	52,293
10/12/86	W, 17-14	Hoosier Dome	53,512
12/24/89	W, 41-6	Superdome	49,009
11/12/95	W, 17-14	Superdome	44,122
9/27/98	W, 19-13ot	RCA Dome	48,480
11/18/01	W, 34-20	Superdome	70,020

Date	Result	Site	Att.
9/28/03	L, 21-55	Superdome	70,020
9/6/07	L, 10-41	RCA Dome	57,361
2/7/10*	W, 31-17	Sun Life Stadium	74,059
10/23/11	W, 62-7	Superdome	73,012
10/25/15	W,27-21	Lucas Oil Stadium	66,420
12/16/19	W, 34-7	Superdome	73,053

Super Bowl XLIV

## **SERIES FAST FACTS**

### TEAM

Saints' Largest Margin of Victory: 55 points, Saints won 62-7 on October 23, 2011 at the Mercedes-Benz Superdome.

Colts' Largest Margin of Victory: 34 points, Colts won 55-21 on September 28, 2003 at Superdome.

Current Series Streak: Saints won last three contests, October 23, 2011-.

Saints' Longest Win Streak: Five games, 10/12/86-11/18/01.

Colts' Longest Win Streak: Three games, 12/10/67-9/30/73.

Most Points by Saints in a Game: 62 points (franchise record), Saints won 62-7 on October 23, 2011 at Mercedes -Benz Superdome.

Most Points by Colts in a Game: 55 points, Colts won 55-21 on September 28, 2003 at Superdome.

Most Combined Points (Both Teams): 76 points, Colts won 55-21 on September 28, 2003 at Superdome.

Fewest Points by Saints in a Game: 10 points (three times), Colts won 41-10 on Sept. 6, 2007 at RCA Dome (most recent).

Fewest Points by Colts in a Game: 6 points, Saints won 41-6 on December 24, 1989 at Superdome.

Fewest Combined Points (Both Teams): 24 points, Colts won 14-10 on Sept. 30, 1973 at Memorial Stadium.

## SAINTS SUPERLATIVES VS. COLTS

A look at the top individual performances for Saints players against the Colts in the previous 13 meetings b1tween the two clubs.

## **RUSHING YARDAGE vs. COLTS (100+yards)**

- Running Back Lamar Smith 157 yards on 31 carries, @ RCA Dome, September 27, 1998.
- Running Back Mark Ingram 143 yards on 14 carries, one touchdown @ Lucas Oil Stadium, October 25, 2015.
- Running Back Ricky Williams 120 yards on 28 carries, one touchdown, @ the Louisiana Superdome, November 18, 2001.
- Running Back Rueben Mayes 108 yards on 22 carries, @ Hoosier Dome, October 12, 1986.
- Running Back Deuce McAllister 101 yards on 17 carries, one touchdown, @ the Louisiana Superdome, September 28, 2003.

## PASSING YARDAGE vs. COLTS (300+yards)

- Quarterback Drew Brees 31 of 35 (88.6%) for 325 yards, five touchdowns, zero interceptions and a 144.9 passer rating, @ Mercedes-Benz Superdome, October 23, 2011.
- Quarterback Drew Brees 29 of 30 (96.7%) for 307 yards, four touchdowns, zero interceptions and a 148.9 passer rating, @ Mercedes-Benz Superdome, December 16, 2019.

## **RECEIVING YARDAGE vs. COLTS (100+yards)**

- Wide Receiver Joe Horn Eight receptions for 148 yards, @ the Louisiana Superdome, November 18, 2001.
- Wide Receiver Michael Thomas 12 receptions for 128 yards, @ Mercedes-Benz Superdome, December 16, 2019.
- Wide Receiver Danny Abramowicz Nine receptions for 115 yards, @ Tulane Stadium, October 18, 1969.

## SAINTS-COLTS CONNECTIONS

Saints LB **Pete Werner** was a standout OLB at Cathedral (Ind.) HS...As a senior, he finished third for the *Indianapolis Star*'s Mr. Football honors and earned the Star's state's top linebacker award. Werner and Colts RB **Trey Sermon** were college teammates at Ohio State...New Orleans DE

Isaiah Foskey and K Blake Grupe were college teammates at Notre Dame. In 2022, Grupe was tutored by Colts Special Teams Coordinator Brian Mason with the Fighting Irish...Saints Defensive Assistant Matt Giordano excelled at safety and on special teams for the Colts from 2005-08...Saints Defensive Line Coach Todd Grantham served in the same position for the Colts from 1999-2001...New Orleans Head Coach **Dennis Allen** and Colts Defensive Backs Coach Ron Milus served on the same Texas A&M coaching staff in 1999 and Denver Broncos coaching staff in 2011, when Allen was defensive coordinator, with Colts Linebackers Coach/Run Game Coordinator Richard Smith also serving on the defensive staff...Saints Running Backs Coach Joel Thomas served as running backs coach at Purdue from 2006-08 and as a graduate assistant from 2000-01...Saints Offensive Line Coach Doug Marrone served on Indianapolis Defensive Coordinator Gus Bradley's coaching staff in Jacksonville from 2015-16, when he was head coach of the Jaguars...Saints Assistant Head Coach/Special Teams Coordinator Darren Rizzi tutored Colts Assistant Special Teams Coach Joe Hastings on special teams with the Miami Dolphins in 2013. Rizzi and Colts Offensive Line Coach Tony Sparano Jr. served on the same Miami Dolphins staff in 2011. Sparano served on Marrone's Jaguars coaching staff from 2017-20, when he was head coach in Jacksonville. Indianapolis DT Taven Bryan and QB Gardner Minshew played for Marrone in Jacksonville. Bryan played for Saints Defensive Coordinator Joe Woods when he served in the same position in Cleveland in 2022. Saints LB Demario Davis and Minshew both attended Brandon (Miss.) HS...Colts Defensive Quality Control Coach Brent Jackson is a Lafayette native, who served on the Louisiana-Lafayette Coaching Staff from 2015-18...New Orleans Senior Offensive Assistant Bob **Bicknell** served on the same Cincinnati Bengals coaching staff with Colts Assistant Defensive Line Coach Matt Raich in 2018...Saints Secondary Coach Marcus RobertsonTurner and Colts Quarterbacks Coach Cam Turner served on the same Arizona Cardinals...Indianapolis Offensive Line Coach Chris Watt played for New Orleans in 2017 and was an assistant at Tulane in 2021...Colts Wide Receivers Coach Reggie Wayne was a standout at John Ehret (Marrero, La.) HS...New Orleans LB Nephi Sewell and Colts S Julian Blackmon and RB Zack Moss were teammates at Utah in 2019...New Orleans TE Jimmy Graham, RB Jamaal Williams and Colts CB Tony Brown were teammates in Green Bay from 2018-19...New Orleans DL Malcolm Roach and Colts QB Sam Ehlinger were college teammates at Texas...New Orleans DB Lonnie Johnson Jr. prepped at Gary (Ind.) West Side HS...New Orleans WR Keith Kirkwood and Indianapolis DE Jake Martin were college teammates at Temple. Johnson and Martin were teammates in Houston from 2019-21. CONTINUED ON NEXT PAGE

## **SAINTS-COLTS CONNECTIONS**

New Orleans DT Nathan Shepherd and Martin were teammates with the New York Jets in 2022...New Orleans C/G Cesar Ruiz and Colts LB Cameron McGrone and DE Kwity Paye were college teammates at Michigan....New Orleans LB Zack Baun and Colts RB Jonathan Taylor were college teammates at Wisconsin...Saints QB Jameis Winston played with Indianapolis K Matt Gay with the Tampa Bay Buccaneers in 2019...Saints TE Juwan Johnson and Colts C/G Will Fries were college teammates at Penn State...Saints CB Marshon Lattimore and WR Michael Thomas played with Indianapols DE Tyquan Lewis at Ohio State.

## HOW DO YOU SAY IT?

### SAINTS PRONUNCIATION GUIDE

### **PLAYERS**

СВ	Paulson <b>Adebo</b> (uh-DEE-boh)
DB	Ugo Amadi (ooh-go uh-MAH-dee)
LB	Zack Baun (BONN)
WR	Lynn <b>Bowden</b> (BOH-den)
DT	Bryan Bresee (bruh-ZEE)
LB	Demario Davis (duh-MAR-ee-oh)
DE	Isaiah <b>Foskey</b> (FAW-skee)
K	Blake <b>Grupe</b> (GROOP-ee)
DE	Tanoh Kpassagnon (tawn-oh pass-N-yo)
_	Towns and BASAIS and (to DENINAATILISMA)

**Tyrann Mathieu** (ty-REN MATH-you) S ΤE Foster Moreau (muh--ROH) Chris Olave (oh-LAH-vay) WR Т Andrus Peat (ann-druss pete) Т Ryan Ramczyk (RAM-check) DT Khalen Saunders (KAWL-en) LB Nephi Sewell (KNEE-fy soo-ul) CB Alontae Taylor (Alon-tay) WR Rashid Shaheed (rah-SHEED) ΤE Isaac Yiadom (YEAH-dum)

### **COACHES**

Senior Offensive Asst. Bob Bicknell (bick-NELL).

Senior Defensive Asst. Peter Giunta (GEN-ta)

## TRANSACTIONS (July 20 — Aug. 30)

### JULY

- 20 Waived C/G Billy Price.
- **25 –** Signed TE **Jimmy Graham**, C/G **Max Garcia** and G **Trai Turner** to one-year contracts and waived TE **Miller Forristall** and G **Koda Martin**.

- 28 Signed LS **Zach Wood** to four-year contract extension
- **30 –** Re-signed G **Koda Martin** and placed DE **Jabari Zuni- qa** on Reserve/Retired.
- **31 –** Signed DE **Kyle Phillips**. Placed G **Trai Turner** on Injured Reserve.

### **AUGUST**

- **2 –** Signed G **Tommy Kraemer**. Awarded G **Chuck Filiaga** off waivers (Green Bay). Placed LB **Andrew Dowell** on Injured Reserve.
- 3 Placed T Scott Lashley on Injured Reserve.
- **4 –** Signed DE **Cameron Jordan** to two-year extension.
- **6 –** Signed WR **Jontre Kirklin** and placed RB **Eno Benjamin** on Injured Reserve.
- 9 Signed TE J.P. Holtz. Waived/injured G Koda Martin.
- 10 Placed G Koda Martin on Injured Reserve.
- **11 –** Signed LB **Jaylon Smith** and terminated contract of WR **Keke Coutee**.
- 13 Reached an injury settlement with G Koda Martin.
- **15 –** Signed RB **Darrel Williams** and terminated contract of WR **James Washington**.
- **22 –** Reached an injury settlement with T **Scott Lashley**. Waived WR **Bryan Edwards**.
- 29 Waived S Johnathan Abram, LB Nick Anderson, WRs Kawaan Baker, Lynn Bowden Jr., Shaq Davis and Jontre Kirklin, FB Jake Bargas, DL Jerron Cage, TE Lucas Krull, DE Niko Lalos, DT Prince Emili, OLs Mark Evans II and Lewis Kidd, G Chuck Filiaga, DB Adrian Frye, P Blake Gillikin, DT Jack Heflin, DB Anthony Johnson, GTommy Kraemer, LB Ellis Merriweather, S Smoke Monday, LB Anthony Orji, DE Kyle Phillips, OLs Alex Pihlstrom and Calvin Throckmorton and DB Troy Pride. Terminated contracts of LB Ryan Connelly, TEs J.P. Holtz and Jesse James, T Storm Norton, CB Bradley Roby, LB Jaylon Smith, LB Ty Summers and RB Darrel Williams. Traded K Wil Lutz to Denver Broncos in exchange for a 2024 seventh round pick. Placed QB Jake Haener on Reserve/Suspended By Commissioner.
- 30 Signed to practice squad contracts; S Johnathan Abram, WR Lynn Bowden, LB Ryan Connely, WR Shaq Davis, OL Mark Evans DL Jack Heflin, DB Anthony Johnson, WR Jontre Kirklin, G Tommy Kraemer, DE Niko Lalos, RB Ellis Merriweather, T Storm Norton, LB Anfernee Orji, DE Kyle Phillips and LBs Jaylon Smith. and Ty Summers.

## TRANSACTIONS (Aug. 31 — Oct. 23)

**31** – Terminated practice squad contracts of RB **Ellis Merriweather** and LB **Ty Summers** and signed RBs **Tony Jones Jr.** and **Jordan Mims** to the practice squad.

### **SEPTEMBER**

- **4** Terminated the practice squad contract of OL **Mark Evans II** and signed TE **Tommy Hudson** to the practice squad.
- **6** Placed QB **Jake Haener** on Reserve/Suspended By Commissioner.
- **9** Placed WR **Tre'Quan Smith** on Injured Reserve. Standard elevations of practice squad LB **Ryan Connelly** and RB **Tony Jones Jr**. Signed G/C **Cesar Ruiz** to a four-year contract extension.
- 12 Signed WR Lynn Bowden Jr. and DE Kyle Phillips to the active roster from the practice squad, signed DB Faion Hicks, TE Michael Jacobson and LBs Terrell Lewis and Ty Summers to the practice squad, terminated practice squad contract of WR Jontre Kirklin, placed LB Ryan Connelly on practice squad injured Reserve and placed DE Payton Turner on Injured Reserve.
- 18 Standard elevations of practice squad LB Ty Summers and RB Tony Jones Jr.
- 19 Waived RB Kirk Merritt.
- **20** Signed RB **Tony Jones Jr.** to the active roster from the practice squad, signed DB **Cameron Dantzler Sr.** to the practice squad and placed S **Marcus Maye** on Reserve/ Suspended by Commissioner.
- **21** S LB **Ty Summers** to the active roster from the practice squad and signed RB **Kirk Merritt** to the practice squad.
- **23** Placed RB **Jamaal Williams** on Injured Reserve, elevated S **Johnathan Abram** and DB **Camron Dantzler Sr.** to the active roster. Signed DE **Carl Granderson** to a four-year contract extension.
- **25** RB **Alvin Kamara** reinstated from Reserve/Suspended by Commissioner.
- 27 Released WR Tre'Quan Smith from Injured Reserve. T Storm Norton terminated practice squad contract (signed to Atlanta active roster). Terminated practice squad contract of RB Kirk Merritt. Signed QB Jake Luton from Carolina practice squad to active roster. Signed S Daniel Sorensen and OL Mark Evans to the practice squad.
- 30 Elevated S Johnathan Abram and DB Camron Dantz-

ler Sr. to the active roster.

### **OCTOBER**

- 2 Terminated practice squad contract of LB Terrell Lewis
- 4 Signed T Cameron Erving to the practice squad.
- 7 Waived RB **Tony Jones Jr.**. Standard elevations of practice squad S **Johnathan Abram** and **Daniel Sorensen**. Signed practice squad G **Tommy Kraemer** to active roster.
- **9** Terminated practice squad contract of S **Anthony Johnson**, placed WR **Shaq Davis** on Practice Squad Injured Reserve and waived G **Tommy Kraemer**. Activated S **Marcus Maye** from Reserve/Suspended by Commissioner.
- 11 Signed TE J.P. Holtz, WR Jontre Kirklin and G Tommy Kraemer to practice squad.
- **14** Placed FB **Adam Prentice** on Injured Reserve. Standard elevations of practice squad TE **J.P. Holtz** and **Daniel Sorensen**. Signed practice squad RB **Jordan Mims** to active roster.
- **16** Waived QB **Jake Luton**. Reinstated QB **Jake Haener** from Reserve/Suspended By Commissioner.
- **19** Signed G **Tommy Kraemer** to the active roster from the practice squad, standard practice squad elevations of T **Cameron Erving** and LB **Jaylon Smith**, waived RB **Jordan Mims** and activated RB **Jamaal Williams** from Injured Reserve.
- 20 Waived G Tommy Kraemer.
- 23 Signed RB Jordan Mims to the practice squad.

## **HONORS**

### NFC SPECIAL TEAMS PLAYER OF THE WEEK

WEEK 5: K Blake Grupe

New Orleans Saints 34, New England Patriots 0 @ Gillette Stadium, Oct. 8, 2023

Finished two-for-two on field goal attempts with a career-long of 54 yards and a 53-yarder and went a perfect 4-for-4 on PAT attempts. Also had five kickoffs sail through the end zone for touchbacks. Grupe was the first Saints kicker to boot two field goals of at least 50 yards in a contest since John Carney (at St. Louis, 9/26/04), only the fifth Saints player to do so overall and only the sixth occurrence.

## SCHEDULE/RESULTS

### **REGULAR SEASON**

Date	Opponent	Result/Time/Network
Sept. 10	TENNESSEE TITANS	W, 16-15
Sept. 18	3 @ Carolina Panthers	W, 20-17
Sept. 23	3 @ Green Bay Packers	L, 17-18
Oct. 1	TAMPA BAY BUCCAN	EERS L, 9-26
Oct. 8	@ New England Patriot	s W, 34-0
Oct. 15	@ Houston Texans	L, 13-20
Oct. 19	JACKSONVILLE JAGU	JARS L, 24-31
Oct. 29	@ Indianapolis Colts	Noon/FOX
Nov. 5	CHICAGO BEARS	Noon/CBS
Nov. 12	@ Minnesota Vikings	Noon/FOX
Nov. 19	BYE	
Nov. 26	@ Atlanta Falcons	Noon/FOX
Dec. 3	DETROIT LIONS	Noon/FOX
Dec. 10	CAROLINA PANTHER	S Noon/FOX
Dec. 17	NEW YORK GIANTS	Noon/FOX
Dec. 21	@ Los Angeles Rams	7:15/Amazon
Dec. 31	@ Tampa Bay Buccane	eers NOON/FOX
Jan. 6-7	* ATLANTA FALCONS	TBD

## **TEAM NOTES**

### **FAMILY TIES**

Numerous Saints players, coaches and administrators are not the only members of their families to make a name for themselves in pro football. 23 Saints roster players, coaches or front office staff have relatives who have played, coached or served in the front office in the NFL.

**Head Coach Dennis Allen** - Late father, Grady Allen, played linebacker for the Atlanta Falcons from 1968-72.

Offensive Coordinator Pete Carmichael - Late father, Pete, served as an NFL assistant from 1994-2003 following a long college coaching career, with the Jacksonville Jaguars (1994-99), Cleveland Browns (2000) and Chicago Bears (2002-03).

Senior Offensive Assistant Bob Bicknell - Father, Jack spent 13 seasons as a head coach in NFL Europe. Brother, Jack Jr. served as an assistant with the New York Giants, Kansas City Chiefs, Pittsburgh Steelers and Miami Dolphins.

Offensive Assistant D.J. Williams - Father, Doug, is a veteran of Washington's front office, who won Super Bowl XXII as their starting quarterback, the pinnacle of a storied 12-year pro football career, which includes him being in the Buccaneers Ring of Honor, also working in the Tampa Bay front office.

Vice President/Assistant General Manager-College Personnel Jeff Ireland – Stepson of Kansas City Chiefs Hall of Fame linebacker/center E.J. Holub. Grandson of Eagles running back and Bears personnel exec. Jim Parmer

**National Scout Terry Wooden** - Brother, JoJo, is Director of Player Personnel for the Los Angeles Chargers.

**Quarterback Derek Carr -** Older brother, Derek, was the No. 1 overall pick in 2002 by the Houston Texans and played 11 years with Houston, Carolina, the New York Giants and San Francisco. Uncle, Lon Boyett, played tight end for Tampa Bay, the Raiders and San Francisco.

**Linebacker Demario Davis -** Late cousin Steve McNair was a former standout quarterback for the Houston Oilers/ Tennessee Titans (1995-2005) and Ravens (2006-07).

**Tight End Taysom Hill** - Brother-in-law, David Nixon played linebacker for the Raiders (2009), Houston Texans (2010) and St. Louis Rams (2010-11).

**Defensive Back Jordan Howden** - Cousin, Saldin Martin, played with the New York Giants, New York Jets and San Francisco 49ers. **CONTINUED ON NEXT PAGE** 

## **TEAM NOTES**

### **CONTINUED FROM PREVIOUS PAGE-FAMILY TIES**

**Linebacker D'Marco Jackson -** Cousin Maurice Morris played running back for the Seattle Seahawks (2002-08) and the Detroit Lions (2009-11).

**Defensive End Cameron Jordan -** Father, Steve, had a prolific 13-year career at tight end for the Vikings, with six Pro Bowl selections, being inducted into their Ring of Honor.

**Tight End Juwan Johnson -** Brother George, played defensive end for eight years in the NFL with the Tampa Bay Buccaneers, Minnesota Vikings, Detroit Lions and Saints.

**Center/Guard Erik McCoy -** Cousin Jorvoski Lane, played fullback for four years in the NFL with the Miami Dolphins and Tampa Bay Buccaneers.

**Guard/Tackle Andrus Peat** - Father, Todd, played six NFL seasons with the Phoenix/Arizona Cardinals and the Raiders.

**Linebacker Nephi Sewell** - One brother, Penei, was the No. 7 overall pick in the 2021 NFL Draft of the Detroit Lions. A second brother, Noah, was a fifth round draft pick of the Chicago Bears in 2023.

**Wide Receiver Michael Thomas** - Uncle, Keyshwan Johnson, played 12 seasons with the New York Jets, Tampa Bay Buccaneers, Dallas Cowboys and the Carolina Panthers.

**Linebacker Pete Werner** - Father, Greg, played nine games for the New York Jets in 1989 and went to training camp with the Philadelphia Eagles in 1990.

Running Back Jamaal Williams - Cousin Victor Butler played linebacker for the Dallas Cowboys (2009-12), Saints (2013) and Indianapolis Colts (2014).

Senior Scouting Consultant Scott Campbell - Late father, Marion, played for the 49ers (1954-55) and Eagles (1956-61) as one of the league's last two-way players along the line as a two-time Pro Bowl selection and first-team All-Pro (1960), was a defensive assistant with the Patriots (1962-63), the Minnesota Vikings (1964-66), Los Angeles Rams (1967-68), Eagles (1977-82) and Atlanta Falcons (1969-74) and former head coach of the Eagles (1983-85) and Falcons (1987-89).

**Area Scout Joey Vitt** - The son of longtime NFL Coach Joe Vitt, who served as assistant head coach/linebackers with the Saints from 2006-16 and is currently assistant

head coach of the Denver Broncos.

**Area Scout Matt Phillips** - The son of longtime Chicago Bears front office member and former team president, Ted Phillips.

**VP/Player Development Fred McAfee** - The cousin of former Los Angeles Rams running back Marcus Dupree.

### **2023 PRACTICE SQUAD**

The following players make up the New Orleans Saints practice squad:

Player	Pos.	School	Ехр.
Johnathan Abram	S	Mississippi State	5
Niko Lalos	DE	Dartmouth	2
Faion Hicks	DB	Wisconsin	1
Michael Jacobson	TE	Iowa State	1
Tommy Hudson	TE	Arizona State	2
Jack Heflin	DL	Iowa	2
Jontre Kirklin	WR	LSU	1
Daniel Sorensen	S	Brigham Young	10
J.P. Holtz	TE	Pittsburgh	6
Mark Evans	Т	Arkansas-Pine Bluff	R
Cameron Dantzler Sr.	DB	Mississippi State	4
Anthony Orji	LB	Vanderbilt	R
Jaylon Smith	LB	Notre Dame	7
Jordan Mims	RB	Fresno State	R

### **ROSTER FACTS AND FIGURES**

Oldest Saints player: Tight End Jimmy Graham, 36, 10/24/86

**Youngest Saint**: Running Back Kendre Miller, 21, 6/11/02

**Most Seasons as a Saint:** Defensive End Cameron Jordan - 13

Most NFL seasons: Jordan and Graham - 13

Most consecutive starts: Linebacker Demario Davis,

**Consecutive games played:** Long snapper Zach Wood, 105

### **CONTINUED ON NEXT PAGE**

## TEAM NOTES

Most playoff experience: Jordan and safety Tyrann

Mathieu, 11 games

Heaviest Saint: Tackle Landon Young, 321

**Tallest Saint:** Graham and Young, 6-7 **Shortest Saint:** Kicker Blake Grupe, 5-7.

**Former first round draft picks:** 8 – Jordan, defensive tackle Bryan Bresee, cornerback Marshon Lattimore, Olave, tackle Trevor Penning, tackle Ryan Ramczyk, Ruiz and guarterback Jameis Winston.

**Pro Bowlers:** 10 – Graham, defensive back J.T. Gray (special teams), linebacker Demario Davis, wide receiver Michael Thomas, Jordan, running back Alvin Kamara, guard/tackle Andrus Peat, Lattimore, Mathieu and Winston.

**Colleges with the most Saints:** Ohio State - 4 (Olave, Lattimore, Thomas and linebacker Pete Werner).

Rookies and first-year players: 9

Players with three years or less NFL experience: 20

Players age 30 or older: 11

Players drafted by New Orleans: 23

### MY HOMETOWN

Saints players come from 25 states, Australia and Canada. Of the players on the team's roster, California (quarterback Derek Carr, defensive end Isaiah Foskey, defensive end Carl Granderson, defensive back Jordan Howden, wide receiver Chris Olave, quarterback Jake Haener, wide receiver/return specialist Rashid Shaheed, wide receiver Michael Thomas and running back Jamaal Williams) claims the most with ten.

### **COACHES IN THE NFL**

Seven members of the 2023 New Orleans Saints coaching staff have prior playing experience in the National Football League.

Offensive Line Coach **Doug Marrone** - Played for the Miami Dolphins in 1987 and the Saints in 1989.

Passing Game Coordinator/Quarterbacks Coach **Ronald Curry** - A seventh round draft pick (235th overall) of the Oakland Raiders in 2002 out of the University of North Carolina and played for Oakland from 2002-08, appearing in 76 games with 32 starts, registering 193 receptions for 2,347 yards with 13 TDs.

Assistant Offensive Line Coach **Kevin Carberry** - Prior to entering the coaching ranks, Carberry competed in training camps of the Cleveland Browns (2005) and Carolina Panthers (2006) and spent the 2005 season on the Detroit Lions practice squad. He also played for the Berlin Thunder of NFL Europe in the spring of 2006. From 2007-08, he played in the Arena Football League for the New York Dragons and Philadelphia Soul and was a member of the Soul's 2008 Arena Bowl Championship squad.

Offensive Assistant Jahri Evans - Evans was selected by the Saints in the fourth round (108th overall) of the 2006 NFL Draft and spent the first 11 seasons of his 12-year playing career with the Saints. Overall, he started 183 career regular season games at right guard for the Saints (2006-16) and Green Bay Packers (2017), 169 for the Black and Gold. Evans was a six-time Pro Bowl selection, a five-time Associated Press All-Pro and was named to the Pro Football Hall of Fame's 2020's All-Decade Team, as New Orleans finished in the Top Ten in total offense each of the 11 seasons he lined up for the Saints, while the 196 sacks surrendered by the offensive line over the period were the lowest in the NFC and second-lowest in the NFL. After being selected as a consensus All-Rookie in 2006, Evans was a Pro Bowl starter and consensus first-team All -Pro each season from 2009-12. He was inducted into the Saints Hall of Fame in 2020, the Louisiana Sports Hall of Fame in 2022 and was a semifinalist for the Pro Football Hall of Fame's Class of 2023.

Defensive Assistant **Matt Giordano** - Giordano was a fourth round draft pick of the Indianapolis Colts in 2005 and enjoyed a nine-year NFL career with the Colts (2005-08), Green Bay Packers (2009), Saints (2010), Oakland Raiders (2011-12) and St. Louis Rams (2013), starting 30-of-116 career games, accumulating 202 tackles, one sack, 11 interceptions, including two returned for touchdowns, 16 passes defensed, two forced fumbles, 52 special teams stop and one coverage fumble recovery. He also appeared in seven postseason games for the Colts and Packers and was a member of Indianapolis' Super Bowl XLI championship team.

Secondary Coach **Marcus Robertson** - Robertson played in the NFL for 12 years with the Houston Oilers/Tennessee Titans (1991-00) and the Seattle Seahawks (2001-02) after entering the league with Houston as a fourth-round selection (102nd overall) in the 1991 NFL Draft out of Iowa State. Robertson was an *Associated Press* first-team All-Pro at free safety in 1993 and 1997. The Pasadena, Calif. native finished his playing career with the Seattle Seahawks from 2001-02.

### **CONTINUED ON NEXT PAGE**

## **TEAM NOTES**

## CONTINUED FROM PREVIOUS PAGE-COACHES IN THE NFL

Pass Rush Specialist **Brian Young -** Played in the National Football League from 2000-08 with the St. Louis Rams his first four seasons, who originally selected him in the fifth round of the 2000 NFL Draft (139th overall) from Texas-El Paso and final five campaigns with the Saints, playing in 124 games, recording 22.5 career sacks and eight fumble recoveries. career by appearing in 162 games (144 starts), collecting 24 interceptions, 72 passes defensed, 11 fumble recoveries, nine forced fumbles and 795 tackles (638 solo).

## **ROSTER ROLL CALL**

On the 53-player Saints active roster as of October 15, 35 were on the active roster, a reserve list or the practice squad at the end of the 2022 season. Among newcomers, the roster includes four unrestricted free agents, 13 veteran free agents, six draft picks and three rookie free agents.

Of the players, 29 have less than four years of previous NFL experience, including eight players who were in their first training camp or preseason. The following is a breakdown of New Orleans' roster by years of experience (year entering): 13 years-2, 12 years-1, 11 years-1, 10 years-2, 9 years-3, 8 years-1, 7 years-7, 6 years-3, 5 years-7, 4 years-6, 3 years-4, 2 years-6, 1 year-1 rookies-8.

### **HIGHER EDUCATION**

34 colleges and universities are represented on the Saints 53-man roster. 13 are represented by multiple Saints, four from Ohio State, two from Kentucky and Notre Dame, LSU, Wisconsin, Kentucky, Miami (Fla.), Oregon, TCU, Stanford, BYU, and Tennessee.

### IN THE NFL

The Saints have the second-best regular season record in the NFC and fifth-best in the NFL since 2006.

### **NFL REGULAR SEASON RECORDS SINCE 2006**

Team	W	L	T	Pct.
New England Patriots	201	80	0	.715
Green Bay Packers	176	102	2	.632
Pittsburgh Steelers	174	104	2	.629
Baltimore Ravens	170	111	0	.605
New Orleans Saints	169	112	0	.601

Since 2009, New Orleans' 144-89 regular season record is ranked second in the NFC and fourth in the National Football League.

## NATIONAL FOOTBALL LEAGUE REGULAR SEASON RECORDS SINCE 2009

Team	W	L	T	Pct.
New England Patriots	161	72	0	.691
Green Bay Packers	149	81	2	.651
Pittsburgh Steelers	146	84	2	.641
New Orleans Saints	144	89	0	.618
Baltimore Ravens	141	92	0	.605

### **POINTS PER GAME**

Since 2006, the Saints have averaged 26.9 points per game (7,568 points) in 281 games, second in the National Football League. Since 2006, they've scored 20 or more points in 211 contests (75.1%) and 30 or more in 119 (42.5%).

## NATIONAL FOOTBALL LEAGUE POINTS PER GAME LEADERS SINCE 2006

Team	Pts.	Pts./Gm.
1. New England	7,784	27.7
2. New Orleans	7,568	26.9
3. Green Bav	7,231	25.8

### SHUTOUT CITY

New Orleans rebounded from a 26-9 loss to Tampa Bay on October 1 with a 34-0 shutout victory over New England on October 8 with significant contributions on defense that played turnover free football, defense that forced three turnovers and special teams that won the field position battle.. The shutout victory was the largest margin of victory in a shutout at New England in their franchise's history. Including a 9-0 win at Tampa Bay on December 9, 2021 and a 24-0 win on October 30, 2022, the Saints are the only NFL team to have three shutouts in the past three seasons. Buffalo and New England (2) are the only other National Football League teams to have multiple shutouts in the past three seasons.

## **TEAM NOTES**

## **OPPONENT POINTS PER GAME**

After ranking in the top 10 in opponent points per game in 2020 and 2021, New Orleans had slipped in 2022 to 31st (28.9 ppg.), going into the Week Eight contest vs. Las Vegas. Since that 24-0 shutout of the Raiders, New Orleans is ranked third in the NFL opponent points per game (16.0 ppg.), moving up to ninth overall to conclude 2022 and ranked seventh in 2023.

## NFL OPPONENT POINTS PER GAME LEADERS FROM OCT. 30, 2022 - PRESENT

Te	am	Pts.	Pts./Gm.
1.	Baltimore	229	14.3
1.	San Francisco	253	14.9
3.	New Orleans	272	16.0

### 2023 NFL OPPONENT POINTS PER GAME LEADERS

Team	Pts.	Pts./Gm.
1. Baltimore	97	13.9
2 . Kansas City	105	15.0
3. San Francisco	109	15.6
4. Dallas	100	16.7
5. Buffalo	118	16.9
6. Tampa Bay	104	17.3
7. New Orleans	127	18.1

<sup>\*</sup> Not including Monday night result

Since Head Coach **Dennis Allen**'s second full season in charge of the Saints defense in 2017, New Orleans has ranked first in the NFC and fourth in the NFL in opponent points per game.

## NFL OPPONENT POINTS PER GAME LEADERS SINCE 2017

Te	am	Pts.	Pts./Gm.
1.	Baltimore	1,979	18.8
2.	New England	2,026	19.3
3.	Buffalo	2,060	19.8
4.	New Orleans	2,164	20.6
5.	Pittsburgh	2,154	20.7
6.			

## STREAKS IN NEW ORLEANS SAINTS HISTORY OF SURRENDERING 20 OR FEWER POINTS

- 1. 11 Games 11/13/22-9/24/23
- 2. 9 Games 9/8/91-11/10/91
- 3. 8 Games 12/16/91-10/11/92

### **ROAD WARRIORS**

Since 2006, the Saints have the best road record in the NFC, second-best in the National Football League at 81-60 (.575).

### NFL REGULAR SEASON ROAD RECORDS SINCE 2006

Team	Record
1. New England	91-49
2. New Orleans	81-60
3. Pittsburgh	76-62-1
4. Dallas	76-63

Since 2009, with a 69-48 (.590) road mark, the Saints have the best record in the NFC and second-best in the National Football League.

## NATIONAL FOOTBALL LEAGUE REGULAR SEASON ROAD RECORDS SINCE 2009

Team	Record
1. New England	71-45
2. New Orleans	69-48
3. Pittsburgh	63-52-1
4. Dallas	63-53

Since 2018, with a 31-14 (.689) road mark, the Saints have the best road record away in the NFC and second-best in the NFL.

### **NFL REGULAR SEASON ROAD RECORDS SINCE 2018**

Team	Record
1. Kansas City	34-9
2. New Orleans	31-14
3. Baltimore	28-16

## **TEAM NOTES**

## AT HOME IN THE DOME

Since 2008, the Saints have posted an 82-39 regular season home record, fifth in the NFL. In 2022, New Orleans improved upon their 2021 record at the Caesars Superdome of 2-5, going 4-4 and winning back to back contests at their home stadium for the first time since the middle of the 2020 campaign.

## NFL REGULAR SEASON HOME RECORDS SINCE 2008

Team	Record
1. New England	95-27
2. Green Bay	90-27-2
3. Pittsburgh	88-35-1
4. Baltimore	87-36
5. New Orleans	82-40

Below is a breakdown of the club's regular season record on their home turf since 2008:

September	16-10
October	25-7
November	21-10
December	16-13
January	2-2
Playing at noon or before	42-28
Playing between 3:05-3:30	15-3
Playing on prime time	23-11
Played on Thursday	3-3
Played on Friday	1-0
Played on Saturday	1-1
Played on Sunday	65-33
Played on Monday	11-6
Playing against the NFC South	29-17
Played against the NFC (non-NFC South)	33-12
Played against the AFC	14-12
Vs. Arizona	2-0
Vs. Atlanta	10-5
Vs. Baltimore	0-2
Vs. Buffalo	1-1
Vs. Carolina	9-6
Vs. Chicago	2-0
Vs. Cincinnati	0-2
Vs. Cleveland	1-1
Vs. Dallas	3-2
Vs. Denver	0-1
Vs. Detroit	3-2
Vs. Green Bay	
Vs. Indianapolis	2-0
Vs. Houston	2-0

Vs. Jacksonville	1-1
Vs. Kansas City	0-2
Vs. Las Vegas	2-1
Vs. Los Angeles Chargers	3-0
Vs. Los Angeles Rams	4-0
Vs. Tampa Bay	10-6
Vs. Tennessee	1-1
Vs. Washington	2-1

12

### **BUCKING THE ODDS**

The Saints have a long tradition of finding players as free agents signed after the draft that make an impact immediately or developing their careers initially on the team's practice squad. Several undrafted Saints on the roster play key roles on offense, defense and special teams that the club developed.

Wide Receiver/Return Specialist Rashid Shaheed came to New Orleans as an undrafted free agent out of Weber State in 2022 after being one of the all-time best Division FCS returners and after spending the first five weeks on the practice squad, made an immediate impact, becoming the only Saint to score a touchdown in each of his first two offensive touches. In the December 18 win over Atlanta, he finished with three receptions for 95 yards, with a 68yard touchdown grab from Taysom Hill, the longest play from scrimmage of the season for New Orleans and the 3 fifth-longest receiving TD by a Saints rookie all-time. On the Christmas Eve win at Cleveland in challenging conditions, Shaheed led the team in receiving with four grabs for 41 yards. In the January 1 victory at Philadelphia, he led the team in receiving for the third consecutive week, posting six receptions for 79 yards, including a 58-yard grab to set up a field goal. Overall, he carried four times for 57 yards with a 44-yard touchdown, caught 28 passes for 488 yards (17.4 avg.) with two TDs, returned 20 punts for 193 yards (9.7 avg.) and returned 14 kickoffs for 320 yards (22.9 avg.).

### LONGEST SAINTS ROOKIE RECEIVING TDS

Rk	. Rookie, Game	Yds.
1.	Marques Colston, 10/1/06 at Car.	86t
2.	Kenny Stills, 12/29/13 vs. TB	76t
3.	Reggie Bush, 12/3/06 vs. SF	74
4.	Kenny Stills, 10/27/13 vs. Buf.	69t
5.	Rashid Shaheed, 12/18/22 vs. Atl.	68t

## **TEAM NOTES**

## CONTINUED FROM PREVIOUS PAGE-BUCKING THE ODDS

In 2023, Shaheed is no longer a secret, as he has caught 20 passes for 326 yards (club-best 16.3 avg., ranked tenth in the NFL) with a team-leading two touchdowns, including three grabs of 40-or-more yards, while also carrying six times for 33 yards and ranking second in the NFL in punt return average (18.3) and fourth in all purpose yards (789). On Sept. 24 in Green Bay, he had his first career punt return for a touchdown, the second-longest scoring return in franchise history (76 yards). Oct. 1, vs. Tampa Bay, Shaheed had a 29-yard return, making him the first Saint to have a return of at least 25 yards in back to back contests since Darren Sproles (9/25-10/2/11).

## 2023 NATIONAL FOOTBALL LEAGUE ALL PURPOSE YARD LEADERS

Rk	. Player	No.
1.	Tyreek Hill, Mia.	916
2.	Christian McCaffrey, SF	826
3.	A.J. Brown, Phi	809
3.	Rashid Shaheed, NO	789

### 2023 NFL PUNT RETURN AVERAGE LEADERS

Rk. Player Avg.		
1.	Charlie Jones, Cin.	18.8
2.	Rashid Shaheed, NO	18.3
3.	Devin Duvernay, Bal.	15.2

TE **Juwan Johnson** led his position group with four touchdown receptions in 2021, converting to the position after playing wide receiver in college and starting his Black and Gold career in 2020 as a wideout on the team's practice squad after signing as an undrafted free agent from Oregon. In 2022, he led his position group in receiving with 42 grabs for 508 yards with a club-best and career-high seven receiving touchdowns, tied for third at the position in the National Football League. On January 1, 2023 at Philadelphia, Johnson tied his career-high in receiving with five grabs for 62 yards. Johnson leads the Saints with 11 receiving touchdowns over the past three seasons, while being tied for sixth among league tight ends.

## 2022 NFL TIGHT END RECEIVING TOUCHDOWN LEADERS

RK. Fight End	NO
1. Travis Kelce, KC	12
2. George Kittle, SF	11
3t. Juwan Johnson, NO	7
3t. Cole Kmet, Chi.	7

Missing four contests (calf), Johnson has seven grabs for 61 yards and his anticipated return will be a boost to the position group.

Defensive end **Carl Granderson** played in 15 games in 2021 with three starts and posted 24 tackles and three sacks. In 2022, he posted 53 stops (30 solo) and a careerhigh 5.5 sacks, recovering the first fumble of his career, Dec. 5 at Tampa Bay. In the Christmas Eve win at Cleveland, Granderson, sacked Browns QB Deshaun Watson at the Saints 22-yard line on fourth down with 19 seconds left in the fourth quarter to secure the win. The following week on January 1, 2023 at Philadelphia, he posted two stops, 1.5 sacks of QB Gardner Minshew, one stop for loss and two quarterback hits, as Granderson posted at least half a takedown in three consecutive weeks for the first time in his career.

Earning the starting right defensive end position in 2023, Granderson has posted 29 tackles, leads the team with 4.5 sacks, and has forced a fumble and recovered one, signing a four-year contract extension on September 23. In Thursday night's contest vs. Jacksonville, Granderson had another standout performance with six tackles (career-high tying five solo) and his first fumble recovery of the season.

P **Lou Hedley** was signed following the 2023 NFL Draft by the Saints out of the University of Miami, where he played from 2019-22 and punted 206 times for 9,315 yards with a 45.2 gross punting average and 77 inside-the-20. The Australia native, who won the punting job in a punting competition in training camp at 30 years old earned All-ACC second-team honors in 2021 and was selected as a semifinalist for the Ray Guy Award, honoring the nation's top punter. In 2020, Hedley was recognized with *AP* second-team All-American honors and a Ray Guy Award finalist, as the Hurricanes ranked second in the FBS in net punting average. In 2023, he has punted 35 times for 1,508 yards with a 43.1 gross punting average, a 40.0 net and 13 inside the 20-yard line.

### **CONTINUED ON NEXT PAGE**

## **TEAM NOTES**

## CONTINUED FROM PREVIOUS PAGE-BUCKING THE ODDS

Kicker **Blake Grupe** was signed by New Orleans as an undrafted free agent out of Notre Dame, where he played his graduate campaign in 2022, after handling kicking duties at Arkansas State from 2017-21. In 2022, he led the Fighting Irish with 91 points on 14-of-19 field goals and a perfect 49 -for-49 in PATs. The Missouri native was Arkansas State's career record holder in scoring (354), field goals (64) and PATs (162). In the 2023 preseason, Grupe secured a roster spot, by making five-of-six field goal attempts.

In the team's first seven games, Grupe has made 16 of 20 field goal attempts and all 11 PAT attempts to lead the team with 59 points, with 31 touchbacks on kickoffs.

Grupe enjoyed a standout performance in the Oct. 8 34-0 shutout with a career-long 54-yard field goal and a 53-yarder and hitting all four PATs to go with five of his seven kickoffs sailing into the end zone for touchbacks. Grupe became the first Saint to boot two field goals of at least 50 yards in a contest since John Carney (at StL, 9/26/04), only the fifth Saint to do so overall and only the sixth occurrence. He earned NFC Special Teams Player of the Week.

Wide Receiver **Keith Kirkwood** originally joined the Saints as an undrafted free agent out of Temple in 2018. The New Jersey native spent the first two months of his rookie season on the New Orleans practice squad, before being signed to the active roster at midseason and recording 13 receptions for 209 yards (16.1 avg.) with two touchdowns. He added one more scoring grab in the NFC Divisional playoff win over Philadelphia to help the Saints advance to the NFC Championship. After spending most of the 2019 campaign on Injured Reserve and playing for Carolina from 2020-21, Kirkwood returned to New Orleans in 2022, where he contributed on offense and special teams. In the 2023 preseason opening win over Kansas City, he caught a four-yard touchdown pass from QB Derek Carr.

## NEW ORLEANS SAINTS WHO HAVE JOINED THE TEAM AS UNDRAFTED ROOKIE FREE AGENTS (ON 53-MAN ROSTER)

PLAYER, SCHOOL	SEASON
DB J.T. Gray, Mississippi State	2018
WR Keith Kirkwood, Temple	2018
DE Carl Granderson, Wyoming	2019
TE Juwan Johnson, Oregon	2020
WR/RS Rashid Shaheed, Weber State	2022
LB Nephi Sewell, Utah	2022

PLAYER, SCHOOL	SEASON
K Blake Grupe, Notre Dame	2023
P Lou Hedley, Miami (Fla.)	2023

### SAINTS BY THE NUMBERS

- **0** Number of points surrendered by New Orleans in the Oct. 8 31-0 shutout at New England. With the defense under Head Coach Dennis Allen's supervision since 2016, the Saints have had four of the franchise's 17 shutouts. New Orleans is the only team to have three shutouts since 2021. The Saints have had at least one shutout in each of the past three seasons for the first time since the 1987-89 teams (1986-89)
- **1 –** With the Sept. 10 16-15 season-opening win over Tennessee, Allen became the first Saints head coach to win his first two season openers in charge of the team.
- 2 With his 200th career start (regular season and post-season combined) on Dec. 24, 2022 at Cleveland, defensive end Cameron Jordan joined quarterback Drew Brees as only the second Saint reach that milestone. Playing in his 206th career game (regular season and postseason combined) on Sept. 24 at Green Bay, Jordan surpassed punter Thomas Morstead for sole possession of second on the club's games played list. With 197 regular season appearances, Jordan surpassed Pro Football Hall of Fame kicker Morten Anderson on Oct. 8, at New England for second in club records. Jordan will become only the second Saint to play in 200 regular season contests on Sunday at Indianapolis.
- **3 –** With a 76-yard punt return for a touchdown on Sept. 24 at Green Bay, wide receiver/return specialist Rashid Shaheed had the third-longest touchdown return in franchise history. He is currently ranked second in the National Football League in punt return average (18.3) and fourth in all-purpose yards (789). With three receptions of 40 yards or more in 2023, Rashid is ranked tenth in the NFL in receiving average (16.3) and also leads the team with three touchdowns.
- **4 –** The number of times New Orleans has posted a shutout since 2017 following the October 8, 34-0 win at New England. Also the number of Saints players who have appeared in 200 games in a Black and Gold uniform (regular season and postseason combined), with Jordan joining Brees, Morstead and kicker Andersen in 2022.
- **5 –** The Saints have won a franchise-record five consecutive season openers dating back to the 2019 season. The five-game winning streak for season openers is the longest current running streak in the NFL. Also the career-high number of passes defensed CB Alontae Taylor had on Sept. 24 at Green Bay. **CONTINUED ON NEXT PAGE**

## **TEAM NOTES**

## CONTINUED FROM PREVIOUS PAGE-SAINTS BY THE NUMBERS

- **6.5** The career-high number of sacks in 2022 by line-backer Demario Davis, who was selected to the Pro Bowl for the first time. Davis has two sacks in 2023 to lead the linebackers and rank second on the team.
- **7 –** The number of Ring of Honor members, including LB Sam Mills who was inducted posthumously on Dec. 2, 2021 at halftime and was inducted into the Pro Football Hall of Fame in 2022 to join former Saints teammates in K Morten Andersen, Jackson and T William Roaf.
- **8 –** The number of interceptions by New Orleans in 2023, exceeding their 2022 total through only seven games. The eight picks are tied for third in the NFL. Also the number of Pro Bowl selections by Jordan, the most in club history by a defensive player and second in club record books. Among defensive ends, only Reggie White, Bruce Smith and Gino Marchetti have been selected to more.
- **8.5** The number of sacks by Jordan in the last three games in 2021, the most in the NFL over that period. Also the team-leading number of sacks by Jordan in 2022 when he became the franchise's all-time leader (116 after recording a split sack in the Sept. 10 season opener).
- **9 –** Franchise-record number of consecutive games New Orleans surrendered 18 points or fewer from 11/27/22-9/24/23.
- 11 Franchise-record number of consecutive games New Orleans surrendered 20 points or fewer from 11/13/22-9/24/23. For the first time in franchise history in 2022, the Saints had streaks of giving up 20 or fewer points in at least five straight games for three consecutive campaigns. Also after Jordan's three sacks on Jan. 1, 2023 at Philadelphia to up his season total to 8.5, he became the sixth player in NFL history to record at least seven takedowns in 11 consecutive seasons.
- **12 –** With three sacks against Atlanta, Nov. 22, 2020, upping his all-time total against the club to 21, Jordan became only the 12th player in NFL history to have 20 sacks against an opponent. Jordan now has 23 takedowns against the Falcons.
- **12.5** With 12.5 sacks in 2021, the sixth double-digit total in his career, Jordan finished tied for seventh in the NFL despite missing one contest under COVID-19 protocols.
- **15** With one sack against Tampa Bay on Oct. 31, 2021, Jordan became the 15th National Football League player with at least 15 takedowns against two different teams. Jordan has 17 sacks against the Buccaneers, the second-most against an opponent.

**15.5** – 2019 sack total by Jordan, ranked third in the NFL. It is tied for the fourth-highest total in franchise history.

15

- **17.4** Shaheed's 17.4 yards per catch average in 2022 ranked second in the NFC and third in the NFL among players with at least 28 receptions.
- **18.3 –** NFC-leading punt return average by Shaheed, second in the NFL.
- **27** After the Jan. 1, 2023 three-sack performance against Philadelphia, the number of career multi-sack games by Jordan, tied with Jackson for first in club record books.
- **28 –** Number of opponents Jordan has a sack against. Jordan has not recorded a sack against Baltimore, Kansas City and the New York Jets.
- **34** The number of years since the club last had shutouts in at least three consecutive seasons (1986-89) after the club has posted shutouts in 2021, 2022 and on Oct. 8 at New England.
- **35 –** RB Alvin Kamara's 35 receptions in 2023 lead NFL tailbacks.
- **46** Number of players sacked by Jordan in his career after he split a sack of Patriots signal-caller Mac Jones on Oct. 8 at New England.
- **47 –** Team-leading tackle total in 2023 by third-year line-backer Pete Werner.
- **49 –** The club opened 49th season at the Caesars Superdome on Sept. 10 against the Titans.
- **53** With his 53-yard receiving touchdown on Oct. 20, 2022 at Arizona following up a 44-yard rushing touchdown the prior week, Shaheed become the first Saint to score touchdowns on his first two career offensive touches.
- **789** Shaheed had a career-high 216 all-purpose yards in the Sept. 10 win over Tennessee, the highest total by a Saint since the 2017 regular season finale. He ranks fourth in the NFL through seven contests with 757 all-purpose yards.
- **57 –** The club's in its 57th season of play.
- 416 Franchise wins (Regular season/postseason).
- **100 –** Demario Davis was the only NFL linebacker in 2022 to play in 100% of his team's defensive snaps.
- **105** Team-leading 2021 tackle total by Davis, as he became the first Saint since safety Roman Harper (2008-12) to have four straight seasons at the century mark and only the second Saint, joining Joe Federspeil to have four straight campaigns exceeding 100 stops.

## **CONTINUED ON NEXT PAGE**

## **TEAM NOTES**

## CONTINUED FROM PREVIOUS PAGE-SAINTS BY THE NUMBERS

**109** – Team-leading number of tackles by Davis in 2022, who was selected to the Pro Bowl for the first time. Davis is the third Saint to have 100 stops in five consecutive seasons, has done so in six straight campaigns overall and in nine of his 11 seasons overall.

**116.5** – Career and franchise-record number of sacks by Jordan, first in team records and ranked 23th in NFL. Jordan is five sacks from reaching 22nd, 5.5 from 21st and 6.5 from reaching the top 20.

**149 –** Quarterback Derek Carr has started 149 career games, the most by a signal-caller since 2014.

**223** – Number of career touchdown passes by Carr, tied for 36th all-time with Ryan Fitzpatrick and with one on Sunday at Indianapolis would surpass him.

1,256 - Career number of tackles by Davis.

**353** – Carr's 353 yards passing on October 15 at Houston was the tenth-highest total of his career and his highest passing yardage total as a Saint. Since coming into the NFL in 2014, Carr has thrown for at least 300 yards 36 times, including 301 on Thursday night vs. Jacksonville.

**3,364 –** Number of career completions by Carr, ranked 24th all-time.

**36,822 –** Number of career passing yards by Carr, ranked 29th all-time, surpassing Matt Hasselbeck on Thursday night vs. Jacksonville.

## PRO BOWL PLAYERS COACHED BY DENNIS ALLEN

Allen's coached ten players who've earned 23 Pro Bowl selections as head coach, coordinator and position coach, three who are currently with the club.

## PRO BOWL PLAYERS COACHED BY ALLEN AS A HEAD COACH, COORDINATOR OR POSITION COACH

Pos. CB LB S DE S DE CB OLB	Player Champ Bailey Demario Davis Brian Dawkins Elvis Dumervil Roman Harper Cameron Jordan Marshon Lattimore Von Miller	1	Years 2011 2022 2011 2011 2009-10 2015, 2017-22 2017, 2019-21 2011
	=	4 1 3 1 1 1 1 1 1 1 1 1 1 1 1 1 1 1 1 1	•

### **SAINTS IN 2023 WHEN?**

Leading After First Quarter	1-2
Tied After First Quarter	1-1
Trailing After First Quarter	1-1
Leading at Halftime	2-1
Trailing at Halftime	1-3
Leading After Third Quarter	3-1
Trailing After Third Quarter	0-3
Saints Score First	1-2
Opponent Scores First	2-2
Saints 200+ Yards Passing	2-2
Saints 100+ Yards Rushing	2-1
+ 3 Turnover Margin	1-0
+ 1 Turnover Margin	1-2
Even Turnover Margin	1-0
-1 Turnover Margin	0-2
Recording 1 Takeaway	1-3
Recording 2 Takeaways	0-1
Recording 3 Takeaways	2-0
Defense Has 3+ Sacks	2-0
Indoors	1-3
Outdoors	2-1
Home Games	1-2
Road Games	2-2
On Artificial Turf	3-3
On Grass	0-1
Allowing 20 Or Fewer Points	3-2
Scoring 20 Or More Points	2-1

### PRIME TIME POWER

Since 2006, the Saints have the fourth-best winning percentage in prime time contests (games starting 7 pm or later EST). New Orleans defeated Carolina 20-17 on Sept. 18 to even their all-time record on Monday Night Football (25-25). After Thursday's 31-24 loss to Jacksonville, New Orleans is scheduled to close out their 2023 prime time slate at the L. A. Rams (Thursday, Dec. 21).

### **TOP FIVE NFL PRIME TIME RECORDS SINCE 2006**

Team	W	L	Т	Pct.
Seattle Seahawks	38	18	1	.679
Pittsburgh Steelers	52	29	0	.642
New England Patriots	48	28	0	.632
New Orleans Saints	39	26	0	.600
Green Bay Packers	46	35	0	.568

## **TEAM NOTES**

## **PRACTICE MAKES PERFECT**

A spot on the practice squad is another avenue to eventually get onto the active roster and have the opportunity to contribute. Below is an overview of eight key contributors players on the club's 53-man roster with extensive practice squad experience.

TE **Juwan Johnson** was signed by New Orleans out of Oregon, where he spent his graduate transfer season, following the 2020 NFL Draft as a wideout. Recording four receptions for 39 yards in seven contests, Johnson spent the majority of his rookie season on the practice squad. Converted to tight end in 2021 and leading the position group with four touchdowns, Johnson took advantage of his first full offseason strength and conditioning program in 2022, led the tight ends group with 42 receptions for 508 yards with a club-best seven TD grabs, tied for third in the league at his position.

After spending his first three seasons with the Seattle Seahawks, contributing on both defense and special teams, DB **Ugo Amadi** split the 2022 campaign between the Titans active roster and the Kansas City Chiefs practice squad, also appearing in one contest for Kansas City. Possessing the versatility to play in multiple roles, Amadi secured a roster spot with the Saints in the preseason, recording eight tackles, one interception, two passes defensed and one coverage stop. He has contributed on both defense with one tackle and on special teams in all seven games.

After splitting his rookie season in 2018 between the practice squad and active roster, DB **J.T. Gray** enjoyed a breakthrough campaign in 2019, when he was selected *AP* second-team All-Pro when he recorded 16 special teams tackles, one blocked punt and one coverage fumble recovery. In 2021, he was selected as a first-team All-Pro and to his first career Pro Bowl (starter), when he led the NFL with 19 special teams tackles (league-leading 16 solo). Gray led the team with 12 special teams stops in 2022, despite missing three games with a hamstring, the third time in four seasons, he has led New Orleans in coverage tackles. He has three stops in 2023.

WR/RS **Rashid Shaheed** came to New Orleans as one of the all-time best Division I-AA returners and after spending the first five weeks on the practice squad, made a quick impact on Oct. 16 vs. Cincinnati with a 44-yard rushing TD. With his 53-yard receiving touchdown on October 20 at Arizona, Shaheed became the only Saint to score touchdowns on each of his first two career offensive touches. In addition to finishing with 28 grabs for 488 yards (17.4 avg.) with two touchdowns, Shaheed also handled return duties

for New Orleans since being activated, bringing back 20 punts for 193 yards (9.7 avg.). He made big contribution's in the Sept. 10 season opening win over Tennessee with a career-high 216 all-purpose yards, including five receptions for 89 yards, including a 19-yard touchdown and a late fourth quarter 41-yard grab to help secure the victory. In the Sept. 18 win over Carolina, he posted four catches for 63 yards (15.8 avg.), including a fourth quarter 45-yard grab. On Sept. 24 at Green Bay, Shaheed had a 76-yard punt return for a touchdown.

In 2023, Shaheed has caught 20 passes for 326 yards (club-best 16.3 avg., tenth in the NFL) with a team-leading two touchdowns, including three grabs of 40-or-more yards, while also carrying six times for 33 yards and ranking second in the NFL in punt return average (18.3) and fourth all purpose yards (789).

WR **Keith Kirkwood** originally joined the Saints as an undrafted free agent out of Temple in 2018. The New Jersey native spent the first two months of his rookie season on the New Orleans practice squad, before being signed to the active roster at midseason and recording 13 receptions for 209 yards (16.1 avg.) with two touchdowns. He added one more scoring grab in the NFC Divisional Playoff win over Philadelphia to help the Saints advance to the NFC Championship. After spending most of the 2019 campaign on Injured Reserve and playing for Carolina from 2020-21, Kirkwood returned to New Orleans in 2022, where he has contributed on both offense and special teams.

LB **Nephi Sewell** was signed by New Orleans following the 2022 NFL Draft out of Utah and appeared in four games as a rookie, contributing on special teams, while spending the remainder of the campaign on the practice squad. Sewell has progressed on both defense and special teams and secured a spot on the 53-man roster, posting fourth coverage tackles and one defensive stop

Originally a third round draft pick of the Broncos in 2018 out of Boston College, CB **Isaac Yiadom** has played in 77 games with 21 starts for Denver, the Giants, Green Bay, Houston and New Orleans and has posted 120 tackles, a split sack, two interceptions, 19 passes defensed, one forced fumble and 24 special teams stops. After starting 2022 with the Texans, Yiadom joined the Saints practice squad midway through the season and upon being signed to the active roster, recorded two special teams stops in six appearances.

In 2023, Yiadom has contributed on both defense and special teams, playing in all seven games with one start, recording 13 tackles, one interception, seven passes defensed to tie for fourth in the NFL and four coverage stops to rank second on the team, only two away from his career -high.

## **OFFENSIVE NOTES**

### IN THE NFL

New Orleans' 387.2 net yards per game since 2006 ranks first in the NFL after back-to-back performances of at least 400 net yards for the first time since games five and six of the 2020 season.

## NATIONAL FOOTBALL LEAGUE NET YARDS PER GAME LEADERS SINCE 2006

Rk. Team	Yds.	Yds./Gm.
1. New Orleans	108,798	387.2
2. New England	104,756	372.8
3. Philadelphia	103,980	370.1

### THROUGH THE AIR

New Orleans' 275.3 net passing yards per game lead the National Football League since 2006.

## NATIONAL FOOTBALL LEAGUE NET PASSING YARDS PER GAME SINCE 2006

Rk. Team	Yds.	Yds./Gm.
1. New Orleans	77,366	275.3
2. LA Chargers	72,091	257.5
3. New England	71,214	253.4

## YARDAGE RAMPAGE

Since 2006, the Saints have racked up the team's top nine highest single-game net yardage totals. Prior to 2006, New Orleans had only reached 500 yards in seven games. Since then, they've met the mark in 29 contests.

## **TOP NINE SAINTS TOTAL NET YARDAGE GAMES**

Rk.	Opponent	Yds.	Rush	Pass	Date
1.	vs. Dallas	625	242	383	11/10/13
2.	vs. Carolina	617	208	409	1/1/12
3.	vs. NYG	608	103	505	11/1/15
4.	vs. Cin.	595	91	504	11/19/06
5.	vs. Min.	583	264	319	12/25/20
6.	vs. NYG	577	205	172	11/28/11
7.	at Min.	573	161	412	12/18/11
8.	at SF	571	248	323	11/6/16
9.	at Dal.	562	116	446	12/23/12

### **FIRST DOWNS**

The Saints' 6,172 first downs since 2006 are ranked first in the NFC and second in the National Football League.

### **NFL FIRST DOWN LEADERS SINCE 2006**

Te	am	Tot.	Rush	Pass	Pen
1.	New England	6,261	2,051	3,645	565
2.	New Orleans	6,197	1,825	3,949	423
3.	Philadelphia	5.916	2.049	3.384	483

### **FOUR DOWN TERRITORY**

Since 2006, the Saints first in the NFC and third in the NFL in fourth down conversion rate after converting four of six on Thursday night vs. Jacksonville.

## NATIONAL FOOTBALL LEAGUE FOURTH DOWN PCT. LEADERS SINCE 2006

Rk. Team	Conv./Att.	Pct.
1. New England Patriots	160/276	58.0
2. Cincinnati Bengals	152/270	56.3
3. New Orleans Saints	157/281	55.9
4. Dallas Cowboys	151/273	55.3
5. Kansas City Chiefs	143/263	54.4

### **HOLDING THE LINE**

Since 2006 the Saints have allowed the fewest sacks in the NFL, surrendering only 463 takedowns.

In Thursday night's contest vs. Jacksonville, New Orleans managed to surrender only one sack, despite missing two starters due to injury, part of a challenging season where four different combinations have opened contests.

### SACKS ALLOWED IN THE NFL FROM 2006-PRESENT

Rk. Team		Sacks
1.	New Orleans	463
2.	New England	533
3.	Indianapolis	537

On the following page is a synopsis of several returning players and newcomers through the draft and free agency to the 2023 Saints offensive line:

### **CONTINUED ON NEXT PAGE**

## OFFENSIVE NOTES

Saints at Colts: Week 8

RT Ryan Ramczyk - The Black and Gold used their second first round selection in the 2017 NFL Draft to snag Ramczyk out of Wisconsin, one of the best offensive linemen in the entire draft. After opening all 16 games and both postseason contests in 2017 and being selected as a PFWA All-Rookie, he has been selected as an AP All-Pro selection three times since. After missing seven contests in 2021, Ramczyk rebounded to open the first 16 games in 2022 and continues to anchor the right side of the line.

T/G James Hurst - A nine-year NFL veteran who was signed as a free agent from Baltimore in 2020, Hurst has 140 career regular season appearances with 85 starts at four different positions on the inside and outside. His versatility came in handy in 2020, as he started two contests at left tackle and one at left guard, while the Saints gained over 200 yards rushing each time. In 2021, Hurst moved into the lineup for eight games at left tackle in place of an injured Armstead, two at left guard in place of an injured Andrus Peat and three at right tackle for an injured Ryan Ramczyk. Hurst started 15 games at left tackle and one at left guard, one at left tackle and one at right guard.

T/G Andrus Peat - A first round selection (13th overall) in the 2015 NFL Draft out of Stanford, Peat was considered one of the top college linemen in 2014. In nine seasons, he's played in 100 regular season games with 91 starts, opening a contest at every position except center. In 2020, he opened 13 contests at left guard as he was part of the NFC Pro squad for the third consecutive season. In 2021, he opened the first six contests, where New Orleans got off to a 4-2 start before suffering a season-ending pectoral injury. In his return to to the starting lineup in the 2022 season opener in Atlanta, New Orleans rushed for 151 yards. In back-to-back weeks, Peat was a part of rushing efforts of 200-yards plus by the club for the first time since 2020. In 2023, Peat has started one contest at left guard and one at left tackle.

C/G Erik McCoy - New Orleans traded up in the second round of the 2019 NFL Draft to select this standout from Texas A&M, who was a three-year starter, anchoring the middle of the Aggies line. In 2018, he was a team captain who paved the way for the SEC's leading rusher and in 2019 was the first Saint in franchise history to start at center in Week One, opening all 16 contests. McCoy has opened all 64 contests he has appeared in at center and signed a five-year contract extension with the team in 2022.

**G/C Cesar Ruiz -** The hard-working, talented and intelligent lineman is a perfect fit for New Orleans' culture. He was selected with the 24th pick in the 2020 NFL Draft out

of the University of Michigan. The three-year letterman played in 36 games in college, starting his last 31 including the final 26 at center, earning All-Big Ten in 2019. Ruiz settled in at right guard in the last 15 games, with nine starts, as well as both postseason contests. When McCoy suffered a lower leg injury in the first quarter of the 2021 opening win over Green Bay, Ruiz transitioned over to his natural position, where the Saints did not give up a sack in his four starts at center. He returned to right guard on Oct. 25 at Seattle and was the only lineman in 2021 to not miss a start. Ruiz opened 13 games at right guard and one at center in 2022 before suffering a season-ending foot injury Dec. 18, vs. Atlanta. The 46 consecutive starts for Ruiz at the time of his injury was the longest active streak for a Saint. Following an ardent rehab, Ruiz returned to the starting lineup for the season opener on September 10, the day after signing a four-year contract extension.

**T Landon Young -** A mainstay at left tackle for his college career at Kentucky, Young played in 49 contests with 30 starts in his college career. The Lexington, Ky. native was selected by New Orleans in the sixth round of the 2021 NFL Draft and held up to the competition in training camp to snare a roster spot. Young opened one contest at right tackle in 2021 and serves as Ramczyk's backup on the right side, also playing jumbo tight end. In 2022, Young showed versatility. On October 13 at Pittsburgh, he slide over to left tackle for the second half to replace Hurst (concussion) and opened this the November 20 win over the Rams at one of the league's most challenging positions. In the January 1, 2023 win at Philadelphia, Young played the final three quarters in place of Ramczyk (hip) and then started the following week's finale vs. Carolina.

T Trevor Penning - The club's second first round draft choice (19th overall) in 2022 out of Northern Iowa, the 6-7, 322-pound Penning competed with Hurst for the starting left tackle slot in the preseason before suffering a toe injury. The Clear Lake, Iowa native brings athleticism and extensive college experience to the tackle position, where he played in 37 games with 33 starts. Activated for the second half of the season, Penning served as the club's sixth offensive lineman in jumbo packages and started the season finale at left tackle, carrying over in 2023 to see action at the position in six-of-seven contests played.

**G/C Max Garcia** - The nine-year NFL veteran was signed as a free agent at the start of training camp. This versatile lineman has played in 112 regular season games with 61 starts for New Orleans, Arizona and Denver, including opening the last two contests at left guard. Originally a fourth round draft pick of Denver out of Florida in 2015, who started five contests as a rookie for the Super Bowl 50 champions, Garcia has opened 46 games at right guard, 11 at left guard and four at center.

## DEFENSIVE NOTES

### IN THE NFL

After finishing ranked seventh in 2021, surrendering 318.2 net yards per game, the New Orleans defense returned to the top five again in 2022, ranking fifth, while giving up 314.8 net yards per game. New Orleans and San Francisco are the only two teams to rank in the top ten each of the last three seasons and this marked the third time the Saints have ranked in the top ten in total defense for three straight seasons (1982-84 and 1991-93).

### **NFL TOTAL DEFENSE LEADERS IN 2022**

Team	Yds.	Yds./Gm.
1. San Francisco	5,110	300.6
2. Philadelphia	5,125	301.5
3. Washington	5,178	304.6
4. New York Jets	5,288	311.1
5. New Orleans	5,352	314.8

In 2023, New Orleans is ranked fourth in the NFL in net opponent yards per game.

## NATIONAL FOOTBALL LEAGUE TOTAL DEFENSE LEADERS IN 2023

Team	Yds.	Yds./Gm.
1. Cleveland	1,458	243.0
2. Baltimore	1,902	271.7
3. Atlanta	1,998	285.4
4. New Orleans	2,000	285.7
5. Dallas	1,732	288.7

Since 2017, Allen's second full season in charge of the Saints defense, the team has ranked fourth in the NFL in opponent net yards per game.

## **NFL TOTAL DEFENSE LEADERS SINCE 2017**

Team	Yds.	Yds./Gm.
1. Buffalo	32,850	315.9
1. San Francisco	33,210	316.3
3. Baltimore	33,566	319.7
4. New Orleans	34,034	324.1
5. Pittsburgh	33,961	326.5

### **TOP OF THE CLASS**

The Saints face seven consecutive teams to start the season facing a first round draft pick quarterback Thursday night when they took on **Trevor Lawrence** and the Jackson-ville Jaguars. The Saints squared off against two No. 1 overall picks in two of the first four weeks in QBs **Bryce Young** (2023) and **Baker Mayfield** (2018) and will faced a third first overall pick in Lawrence (2021).

Below is a list of quarterbacks the Saints have faced and through the first seven games of the season:

Week	Team	QB	Overall Pick	Year
1	Ten.	Ryan Tannehill	8	2013
2	Car.	Bryce Young	1	2023
3	GB	Jordan Love	26	2020
4	ТВ	Baker Mayfield	1	2018
5	NE	Mac Jones	15	2021
6	Hou.	C.J. Stroud	2	2023
7	Jax.	Trevor Lawrence	1	2021

### STOPPING THE RUN

New Orleans has ranked third in the NFL in opponent rushing yards per game and fourth in opponent yards per rush since 2017.

## 2017- NATIONAL FOOTBALL LEAGUE OPPONENT RUSHING YARDS PER GAME

Team	Opp. Rush Yards/Game
1. Bal.	95.4
2. Tenn.	98.5
3. NO	100.3

## 2017- NATIONAL FOOTBALL LEAGUE OPPONENT RUSHING YARDS PER PLAY

	Team	Opp. Rush Yards/Play
1.	Ten.	3.94
2.	SF	3.95
3.	Ind.	4.02
4.	NO	4.07
5.	Bal.	4.08

## DEFENSIVE NOTES

## CONTINUED FROM PREVIOUS PAGE-STOPPING THE RUN

In 2023, New Orleans is ranked ninth in the NFL in opponent rushing yards per game.

## NATIONAL FOOTBALL LEAGUE OPPONENT RUSHING YARDS PER GAME LEADERS IN 2023

Team	Rush Yds./Gm.
1. Philadelphia	62.9
2. Detroit	76.3
3. San Francisco	79.3
4. Jacksonville	80.6
5. Chicago	82.3
6. Seattle	87.2
7. Cleveland	93.8
8. Atlanta	95.3
9. Baltimore	95.7
10. Tampa Bay	95.8
11. LAC	96.8
10. New Orleans	98.7

### **AGAINST THE PASS**

In 2023, the Saints are ranked fourth in the NFL in the opponent net passing yards per game (187.0) and second in opponent passer rating (72.6)

## NATIONAL FOOTBALL LEAGUE PASS DEFENSE LEADERS IN 2023

Team	Pass Yds.	Pass Yds./Gm.
1. Cleveland	895	149.2
2. Baltimore	1,232	176.0
3. Dallas	1,062	177.0
4. New Orleans	1,309	187.0
5. Las Vegas	1,312	187.4

### 2023 OPPONENT PASSER RATING LEADERS

Team	Sacks
1. Baltimore	70.8
2. New Orleans	72.6
3. San Francisco	73.7

Competitiveness against opposing quarterbacks and wide receivers has become a mantra of Allen, Defensive Coordinator Joe Woods and the defensive coaching staff. New Orleans' 45 passes defensed (press box totals) are tied for first in the NFL.

## 2023 NATIONAL FOOTBALL LEAGUE PASS DEFENSED LEADERS (PRESS BOX TOTALS

Team	Passes Defensed
1t. New Orleans	45
1t. Jacksonville	45
3. Baltimore	41

### **SACK ATTACK**

Since 2017, New Orleans' 297 sacks are ranked second in the NFC and third in the NFL. With 48 quarterback takedowns recorded in the 2022 season, the Black and Gold have at least 45 sacks in five straight seasons (2018-22) for only the third time in franchise history (1983-87 and 1997-2001), standing tied for streaks for 45-sack seasons since they were recognized as an official statistic in 1982.

## NATIONAL FOOTBALL LEAGUE SACK LEADERS FROM 2017-

	Team	Sacks
1.	Pittsburgh	332
2.	Philadelphia	297
3.	New Orleans	294
4.	Los Angeles Rams	292
5.	Washington	285

In 2022, New Orleans finished the season tied for fifth in the NFL in quarterback takedowns (48).

### 2022 NATIONAL FOOTBALL LEAGUE SACK LEADERS

Team	Sacks
1. Philadelphia	70
2. Kansas City	55
3t. New England	54
3t. Dallas	54
5t. New Orleans	48
5t. Baltimore	48

## **DEFENSIVE NOTES**

### **BALANCED PRODUCTION**

Since 2017, the Saints are the only team in the NFL to rank in the top three in both opponent rushing yards per game and sacks cumulatively over the seven-season period.

## YARDAGE LOW

New Orleans' 156 total net yards surrendered in the Oct. 8 34-0 shutout victory at New England were the 19th fewest surrendered in franchise history and the fourth lowest total given up by a team in 2023. It was the lowest surrendered by a road team in 2023.

## 2023 NFL LOWEST SINGLE GAME YARDAGE TOTALS SURRENDERED

Game	Net Yards
1. Cleveland vs. Tennessee, 9/24	94
2. Cleveland vs. Cincinnati, 9/10	142
3t. San Francisco vs. New York Giants, 9/21	I 150
4. New Orleans at New England, 10/8	156
5. Baltimore at Cleveland, 10/1	166

### THIRD DOWN DEFENSE

Camo

New England's 7.1 third down percentage (1-of-14) in the October 8 34-0 shutout win at Gillette Stadium was the second-lowest third down percentage total in 2023. Currently the Saints are ranked first in the NFC and second in the NFL in opponent third down percentage.

## 2023 NFL LOWEST OPPONENT SINGLE GAME THIRD DOWN PERCENTAGE TOTALS

Onn Third Down %

Gaine	Орр. Піна Б	OWII /0
1. New York Giants vs. W	/ashington, 10/22	6.7 (1-15)
2. New Orleans at New	England, 10/8	7.1 (1-14)
3t. Cincinnati vs. Los Ang	eles Rams, 9/25	9.1 (1-11)
3t. Los Angeles Chargers	vs. Las Vegas, 10/1	9.1 (1-11)
5. Dallas vs. New York Jo	ets, 9/17	10.0 (1-10)

## 2023 NATIONAL FOOTBALL LEAGUE OPPONENT THIRD DOWN CONVERSION PERCENTAGE LEADERS

	Team	Opp. Third Down %
1.	Cleveland	27.5
2.	New Orleans	30.5

### **PICK CITY**

Interceptions have also been a priority of Allen and Woods in 2023, with the club's eight picks having already exceeded the team's 2022 total of seven, tied for third in the NFL

### **2023 NFL INTERCEPTION LEADERS**

Team	Interceptions
1. San Francisco	11
2. Jacksonville	9
3t. New Orleans	8
3t. Buffalo	8
3t. Cincinnati	8
3t. New York Jets	8
3t. Dallas	8

## SPECIAL TEAMS NOTES

### **RETURN GAME**

New Orleans WR/RS **Rashid Shaheed** has provided a spark to the New Orleans punt return game. Signed as an undrafted free agent in 2023 out of FCS Weber State, Shaheed ranks second in the NFL in punt return average following his 76-yard return for a touchdown at Green Bay on Sept. 24, the team's first punt return for a touchdown since the 2019 campaign.

### **2023 NFL PUNT RETURN LEADERS**

Rk. Player		Ret.	Yds.	TD	Avg.
1.	Charlie Jones	8	150	1	18.8
2.	Rashid Shaheed	10	165	1	18.3
3.	Devin Duvernay	13	198	0	15.2

## **COVERAGE UNITS**

New Orleans' coverage and block units in 2023 are led by defensive team co-captain DB **J.T. Gray**. Signed by the Saints following the 2018 NFL Draft out of Mississippi State, Gray enjoyed a banner campaign in 2021. Voted by teammates as the club's special teams captain for the first time, Gray led the NFL with 19 tackles in 16 games, as he was selected as a Pro Bowl starter and as the team's only first-team *Associated Press* All-Pro. Playing in 70 career games, Gray has career totals of 59 special teams stops, a blocked punt, three fumble recoveries and ten defensive tackles, 2.5 sacks and a pass defense, ranked first on the team with 12 coverage stops in 2022 despite missing three games (hamstring). In 2023, he has three coverage stops.

## SPECIAL NOTES

## CONTINUED FROM PREVIOUS PAGE-COVERAGE UNITS

## 2021 NFL SPECIAL TEAMS TACKLES LEADERS (PRESS BOX TOTALS)

Rk. Player/Team	Tackles
1. J.T. Gray, NO	19
2. Ashton Dulin, Ind.	17
3t. Nick Bellore, Sea.	15
3t. Cody Davis, NE	15

## 2021 NFL SOLO SPECIAL TEAMS TACKLES LEADERS (PRESS BOX TOTALS)

Rk. Player/Team	Solo Tackles
1. J.T. Gray, NO	16
2. Ashton Dulin, Ind.	12
3. Henry Black, GB	11

Gray's 59 tackles since 2018 are tie third for in the league despite missing three contests in 2022 with a hamstring injury and three in 2023.

## 2018-PRESENT NFL SPECIAL TEAMS TACKLES LEADERS

## (PRESS BOX TOTALS)

Rk. Player/Team		Tackles
1.	George Odum, IndSF	74
2.	Nick Bellore, Sea.	60
3t.	J.T. Gray, NO	59
3t.	Justin Bethel, AtlBalNE-Mia.	59
5.	Tyler Matakevich, PitBuf.	55

A third round draft pick of the Denver Broncos in 2018 out of Boston College, in addition to starting 21 of his 77 career contests on defense and posting 119 tackles, a split sack, two interceptions, 19 passes defensed and a forced fumble, **Isaac Yiadom** has recorded 24 career coverage stops for five teams. Brought up to the active roster during Gray's injury, Yiadom brought a boost to the Saints coverage units with three stops, remaining an integral part of the group after Gray's return to the lineup and re-signing in the offseason. In 2023, Yiadom ranks second on the team with

four special teams tackles, only two away from his careerhigh.

One of the club's two third round draft picks in 2020, **Zack Baun**, a former Wisconsin standout, has embraced work on the team's special teams units. He has recorded 20 tackles on coverage, one blocked field goal and 50 defensive stops, one interception and one pass defense. On Sept. 10 at Tennessee, Baun got his hands on a punt that went out of bounds one yard past the line of scrimmage, a game-changing play.

Selected in the fifth round of the 2022 NFL Draft by the Saints out of Appalachian State, LB **D'Marco Jackson** came to New Orleans as the only Football Bowl Subdivision player with more than 200 tackles and 25 stops for loss in the 2020 and 2021 seasons combined. After missing his entire rookie campaign with a hamstring injury, Jackson's hard-working and hard-hitting mentality has proven to be a good fit on the team's coverage units as he leads New Orleans with five stops, tying a career-high with two on October 8 at New England.

DB **Lonnie Johnson** was signed by New Orleans as an free agent in the offseason after spending his first three seasons with the Houston Texans and the 2022 campaign with the Tennessee Titans. Johnson has posted 17 career special teams stops, including two with New Orleans in 2023. On Thursday night at Jacksonville, Johnson had a fumble recovery off a muffed punt for his first career special teams takeaway.

Signed as an undrafted free agent in 2022 out of Utah, Sewell appeared in four games on special teams as a rookie. In 2023, the sure tackler secured a spot on the team's coverage units and is tied for second on the team with four stops to go with one defensive tackle.

The success of the team's coverage units have allowed

New Orleans to rank third in the NFL in opponent punt return average.

### 2023 OPPONENT PUNT RETURN AVERAGE LEADERS

Rk	. Team	Opp. Punt Return Avg.
1.	Seattle	3.3
2.	Houston	4.8
3.	New Orleans	4.9
4.	Jacksonville	5.6
5.	Las Vegas	5.6

## **QUARTERBACKS**

### **DEREK CARR**

- On March 6, 2023 the New Orleans Saints agreed to terms with QB Derek Carr on a four-year contract to solidify the team's quarterback position, He spent the first nine seasons of his NFL career with the Oakland/Las Vegas Raiders. Originally selected in the second round (36th overall) of the 2014 NFL Draft by the Raiders out of Fresno State, the Bakersfield, Calif. native has started all 149 career regular season games he's played in, completing 3,364-of-5,213 passes (64.5 percent) for 36,822 yards with 223 touchdown passes, 103 interceptions and a 91.3 passer rating, while adding 866 rushing yards and six touchdowns. From 2014-22 as a member of the Raiders, Carr was selected to four Pro Bowl Games (2015-17, 2022) and set numerous team passing records including the franchise's career passing yardage and touchdown pass marks span. and single-season mark in passing yards (4,804 in 2021). as the only signal-caller in the team's history with multiple seasons reaching the 4,000 yard mark. He also holds franchise records from his Raiders tenure for multipletouchdown pass games (69), contests with a passer rating of at least 100.0 (47) and 300-yard passing performances (33).
- '• Since entering the league in 2014, Carr ranks third in the NFL in completions, fourth in passing yardage and seventh in passing touchdowns. He became the third quarterback in history to pass for 3,000-plus yards in each of his first nine seasons, joining Pro Football Hall of Fame signal-caller Peyton Manning and Russell Wilson. He is just the fourth player in NFL history to reach 35,000 passing yards in his first nine seasons. He has completed 287 passes of 25+ yards since he entered the league in 2014, the fifth-most in the NFL over that span. His 149 starts are the most by a quarterback since 2014.
- Carr enjoyed a successful Saints debut in the Sept. 10 win over Tennessee, when he completed 23-of-33 passes (69.7%) for 305 yards with one touchdown, one interception and a 96.1 passer rating.
- .• Carr helped lead New Orleans to a 20-17 victory at Carolina on Monday Night Football on Sept. 18, when in the second half, he completed a 42-yard pass to Chris Olave and a 45-yard pass to Rashid Shaheed to set up the Saints' two touchdowns.
- .• On Sept. 24 at Green Bay, Carr had completed 13-of-18 (72.2%) of his passes for 103 yards with an eight-yard scoring throw to TE Jimmy Graham and a 104.6 passer rating to help put New Orleans ahead 17-0 over the Packers before being forced to leave in the third quarter with a sprained AC joint injury.
- .• Carr was a model of efficiency in the Oct. 8 34-0 shutout of New England, completing 18-of-26 passes (69.2%) for 183 yards with two touchdowns, zero interceptions and a 114.7 passer rating, his highest as a Saint to date.

- .• On Oct. 15 at Houston, Carr finished 32-of-50 passing (64.0 pct.) for 353 yards, one touchdown and one interception, also carrying two yards for a first down. It was the tenth-highest passing yardage total of Carr's career and his highest total as a Saint to date.
- .• On Thursday vs. Jacksonville, Carr completed 33-of-55 passes for 301 yards with a 17-yard touchdown pass to WR Michael Thomas, as he became the first Saints passer to have back-to-back weeks of at least 300 yards passing since Drew Brees in Weeks 14 and 15 of the 2019 campaign.

## WHERE HE RANKS

Since entering the league in 2014, Carr has totaled 36,521 passing yards the fourth best mark in the NFL over that span.

### **PASSING YARDS SINCE 2014**

Yards	QB	Teams
40,065	Tom Brady	NE/TB
39,320	Matt Ryan	Atl./Ind.
37,877	Kirk Cousins	Was./Min
36,822	Derek Carr	Rai./ <b>NO</b>
36,533	Matthew Stafford	Det./LAR

After tossing for a season-high 301 yards on Thursday night vs. Jacksonville, Carr's 36 career games of at least 300 yards passing ranks tenth in the NFL since 2014

### **300-YARD PASSING GAMES SINCE 2014**

300-Yard Gam	es Quarterback
54	Tom Brady
52	Matt Ryan
48	Kirk Cousins
45	Drew Brees
43	Patrick Mahomes
40	Philip Rivers
40	Ben Roethlisberger
37	Aaron Rodgers
37	Matthew Stafford
36	Derek Carr

## WHERE HE RANKS

His 223 touchdown passes since 2014 are also the seventh most in the NFL over that span.

### **TOUCHDOWN PASSES SINCE 2014**

Touchdowns	Quarterback
290	Tom Brady
287	Aaron Rodgers
269	Russell Wilson
260	Kirk Cousins
231	Matthew Stafford
228	Matt Ryan
223	Derek Carr
208	Drew Brees
203	Patrick Mahomes

His 3,364 completions since 2014 are also the third-most in the NFL over that span, the most among an active player and 24th in NFL record books.

### **COMPLETIONS SINCE 2014**

Completions	Quarterback
3,575	Tom Brady
3,458	Matt Ryan
3,364	Derek Carr
3,328	Kirk Cousins
3,176	Matthew Stafford

## 20+ TDS

With 24 touchdown passes in 2022, Derek Carr notched his eighth career season with 20+ passing touchdowns, tied for the second most 20-touchdown seasons by NFL signal-callers since 2014.

### **SEASONS WITH 20+ PASSING TDS-SINCE 2014**

Rk. Quarterback	Seasons
1. Tom Brady	9
2t. Derek Carr	8
2t. Russell Wilson	8
2t. Matt Ryan	8
2t. Aaron Rodgers	8
2t. Kirk Cousins	8

Carr is only the sixth player in National Football League history to have eight or more campaigns with 20+ passing touchdowns in their first nine seasons in the league.

## SEASONS WITH 20+ PASSING TOUCHDOWNS-FIRST 9 NFL SEASONS

Rk. Quarterback	Seasons
1t. Russell Wilson	9
1t. Peyton Manning	9
1t. Dan Marino	9
4t. Derek Carr	8
4t. Matt Ryan	8
4t. Eli Manning	8

Carr is also currently one of only six quarterbacks with 20+ passing touchdowns in each of the last four seasons (2019 -22), joining Josh Allen, Tom Brady, Patrick Mahomes, Aaron Rodgers and Kirk Cousins.

## **MULTI-TD GAMES**

Carr's 70 career regular season games with multiple passing touchdowns are currently ranked sixth since entering the league in 2014.

## GAMES WITH MULTIPLE TOUCHDOWN PASSES SINCE 2014

Rk. Quarterback	No.
1. Aaron Rodgers	92
2. Tom Brady	89
3. Russell Wilson	82
4. Kirk Cousins	81
5. Matthew Stafford	73
6. Derek Carr	70

## 3,000 X 9

Carr is one of just three quarterbacks in NFL history to pass for at least 3,000 yards in each of his first nine seasons in the league.

## QUARTERBACKS W/NINE 3,000 YARD SEASONS TO START CAREER

Quarterback	Years
Derek Carr	2014-22
Peyton Manning	1998-2006
Russell Wilson	2012-20

## 35,000+ IN 9

Carr is one of just four players in National Football League record books to reach 35,000 yards in their first nine seasons.

### **PASSING YARDS - FIRST NINE SEASONS**

Rk. Quarterback		Yards
1.	Matt Ryan	37,701
1.	Peyton Manning	37,586
3.	Dan Marino	35,386
4.	Derek Carr	35,222

## **CLUTCH CARR**

Carr has now thrown three passing touchdowns in overtime in his career. Since overtime began in the NFL in 1974, his three passing touchdowns are tied for the second most, only behind Drew Bledsoe's four.

### **OVERTIME PASSING TOUCHDOWNS-SINCE 1974**

Rk. Quarterback		Pass TDs
1.	Drew Bledsoe	4
2t.	Derek Carr	3
2t.	Dak Prescott	3
2t.	Terry Bradshaw	3

## **CHUNK PLAYS**

Carr owns 295 completions of 20 yards or more over the last six seasons (2018-23), the fourth most in the NFL over that span.

### 20+ YARD COMPLETIONS - SINCE 2018

Rk. Quarterback	No.
1. Patrick Mahomes	347
2. Jared Goff	310
3. Tom Brady	301
4. Derek Carr	296
5. Aaron Rodgers	272

Carr owns 86 completions of 40 yards or more in his career, the fifth-most in the National Football League over that span (2014-).

### 40+ YARD COMPLETIONS - SINCE 2014

26

Rk. Quarterback	No.
1. Russell Wilson	100
2. Aaron Rodgers	93
3. Matthew Stafford	92
4. Kirk Cousins	87
5. Derek Carr	86
6. Ben Roethlisberger	84
7. Tom Brady	82

In 2022, Carr led the NFL with 10 touchdown passes for 30+ yards. His 53 career 30-yard touchdown passes since 2014 are the most over that span.

### 30+ YARD PASSING TDs - 2022 SEASON

Rk. Quarterback	No
1. Derek Carr	10
2t. Joe Burrow	8
2t. Jalen Hurts	8
2t. Tua Tagovailoa	8
2t. Geno Smith	8

### **JAMEIS WINSTON**

- The 2013 Heisman Trophy winner at Florida State and the first pick in the 2015 NFL Draft, Winston has appeared in 88 games with 80 starts, completing 1,748-of-2,852 passes (61.3%) for 21,941 yards with 139 touchdowns, 97 interceptions and an 87.5 rating, adding 1,220 rushing yards and 11 touchdowns. In 2021, before suffering a season-ending knee injury in Week Eight, Winston completed 95-of-161 passes for 1,170 yards, 14 touchdowns, three interceptions and a 102.8 passer rating, ranked first in the NFL at the time of his injury in touchdown percentage (8.7).
- · Serving as the backup to Carr with extensive starting experience, Winston has completed 10-of-17 passes for 101 yards.

### **TAYSOM HILL**

- · Hill's brought unheralded versatility to the Saints offense and special teams. A constant participant on special teams from midseason in 2017 to midseason in 2020, as well as the backup signal-caller and as a runner and receiver, in 2018, Hill averaged 24.9 yards per return on 14 kickoff returns, had six coverage stops, second on the team, completed a ten-yard pass on a fake punt and blocked a punt. Overall, Hill carried 37 times for 196 yards (5.3 avg.), third on the team, with two touchdowns and completed three of seven passes for 64 yards. The blocked punt that sparked a division-clinching win at Tampa Bay, earned him Week 14 NFC Special Teams Player of the Week honors. In the postseason, he caught a touchdown, made a special teams tackle and executed a successful fake punt, making significant contributions in all facets as the team advanced to the NFC Championship game for the third time in franchise history.
- In 2019, Hill carried 27 times for 156 yards (5.8 avg.) with a touchdown, catching 19 passes for 234 yards with six TDs, deflecting a punt and posting two coverage stops. He ranked third on the club in touchdowns and third in receiving TDs. After a multi-threat performance Thanksgiving night at Atlanta, when he deflected a punt and caught and rushed for a touchdown. Hill became the first quarterback to rush for and catch a touchdown in the same contest since Jim McMahon (1983). In a valiant postseason effort vs. Minnesota, Hill led the team in rushing with four carries for 50 yards, caught two passes for 25 yards with a TD and completed a 50-yard pass.
- •In 2020, Hill contributed on multiple facets, completing 88of-121 passes (72.7%) for 928 yards with a 98.8 rating, rushing 87 times for 457 (5.3 avg.) yards with eight touchdowns, catching eight passes for 98 yards with a TD and playing on special teams units until Brees' rib injury. Following Brees' injury, Nov. 15, Hill went 3-1 in four starts.
- •In 12 games with nine starts in 2021, providing value at quarterback on offense and special teams, he completed 78-of-134 passes for 978 yards with four touchdowns, carried 70 times for 374 yards (5.3 avg.) with a club-best five touchdowns, caught four passes for 52 yards and added a special teams stop.
- In 2022, Hill assisted the Black and Gold offense in multiple facets. He contributed on both offense and special teams in the season opener at Atlanta, Hill carried four times for a club-best 81 yards (20.3 avg.), including a career-long 57-yard carry, as well as an 11-yard rushing touchdown on the same first quarter drive of his long run. Hill also caught a pass for a two-yard gain and contributed on multiple special teams units both on the coverage and return teams. Overall, he ranked second on the team in rushing with 96 carries for a career-high 575 yards (club-

best 6.0 avg.) with a club-best seven rushing touchdowns, nine catches for 75 yards with two scores, leading the team in total touchdowns, while completing 13-of-19 passes for 240 yards with two touchdown throws and a 146.3 passer rating.

 In 2023, Hill has carried 29 times for 140 yards (4.8 avg.), scoring his first touchdown of the season on a one-yard carry Thursday night at Jacksonville. He has also caught 15 passes for 115 yards and completed all three passing attempts for 25 yards, while adding one special teams tackle.

## **RUNNING BACKS**

## **ALVIN KAMARA**

- A talented runner and receiver with a 5-10, 215-pound frame who was selected by the Saints in the third round of the 2017 NFL Draft out of the University of Tennessee, Kamara enjoyed an outstanding rookie campaign. He ranked first on the club and sixth in the NFL in yards from scrimmage (1,554), second on the team in rushing and receiving, carrying 120 times for 728 yards (6.1 avg.) with eight TDs and a two-point conversion, catching 81 passes for 826 yards (10.2 avg.) with five TDs and a kickoff return for a TD for a club rookie record 14 total scores, tied for second in the NFL. Kamara finished first in the NFL in yards per carry.
- •Kamara was the first Saints offensive rookie selected to the Pro Bowl since Rueben Mayes (1986), as an *AP* second team All-Pro (flex), the clubs' first rookie All-Pro since 1993. He was named *The Sporting News* NFL Rookie of the Year and *AP* NFL Offensive Rookie of the Year.

## SCRIMMAGE LEADER

Since entering the National Football League in 2017, Kamara ranks second in the league in total yards from scrimmage (9,326). Kamara is the first NFL player since Julio Jones (2014-19) to have six consecutive seasons of at least 1,300 total yards from scrimmage. Kamara surpassed Christian McCaffrey for second in Week Seven with a 153-yard performance against Jacksonville on Thursday night.

## NATIONAL FOOTBALL LEAGUE YARDS FROM SCRIMANGE LEADERS SINCE 2017

Rk.	Player	No.
1.	Derrick Henry	9,494
2.	Alvin Kamara	9,326
3.	Christian McCaffrey	9,308

## **ALL-PURPOSE LEADER**

The franchise's all-purpose yardage leader, Kamara needs 16 yards on Sunday at Indianapolis to become the first Saint with 10,000 career all-purpose yards.

## NEW ORLEANS SAINTS CAREER ALL-PURPOSE YARDAGE LEADERS

Rk. Saint		No.
1.	Alvin Kamara, 2017-	9,984
2.	Marques Colston, 2006-15	9,766
3.	Deuce McAllister, 2001-08	8,931

## **TOUCHDOWN LEADER**

In the Saints' 2020 Christmas Day 52-33 win over the Vikings, Kamara tied the NFL record for total touchdowns and rushing touchdowns (6), as he carried 22 times for a career-high 155 yards (7.0 avg.), adding three receptions for 17 yards for 172 yards from scrimmage. The rushing touchdowns record tied the record held by Ernie Nevers of the Chicago Cardinals since Nov. 28, 1929, while for total touchdowns, Kamara joins Nevers, Cleveland's Dub Jones (Nov. 25, 1951) and Chicago's Gayle Sayers (Dec. 12, 1965). The performance catapulted Kamara to the NFL's touchdown lead, as he joined running back Dalton Hilliard as only the second Saint to lead the league in touchdowns.

## 2020 NATIONAL FOOTBALL LEAGUE TOUCHDOWN LEADERS

Rk.	Player	No.
1.	Alvin Kamara, NO	<b>21</b> .
2t.	Tyreek Hill, KC	17
2t.	Dalvin Cook, Min.	17
2t.	Davante Adams, GB	17

### SAINTS SINGLE SEASON TOUCHDOWN LEADERS

Rk	. Saint	No.
1.	Alvin Kamara, 2020	21
2t.	Alvin Kamara, 2018	18
2t.	Dalton Hilliard, 1989	18

Through his first seven seasons since being drafted, Kamara is the club's all-time leader in multiple touchdown performances.

## NEW ORLEANS SAINTS CAREER MULTI-TOUCHDOWN GAMES

Rk. Saint		No.
1. Alvin K	amara, 2017-	20
2t. Marque	es Colston, 2006-15	15
2t. Deuce	McAllister, 2001-09	15

With a two-yard rushing touchdown at the start of the second quarter in the Oct. 8 34-0 shutout of the New England Patriots, Kamara became the franchise's all-time leader with his 73rd career score, doing so in only his seventh season.

### **NEW ORLEANS SAINTS CAREER TOTAL TD LEADERS**

RK. Saint	
1. Alvin Kamara, 2017-	73
2. Marques Colston, 2006-15	72
3. Mark Ingram, 2011-18, 21-	57

## THIRD THROUGH FIVE

After Kamara's two-touchdown performance in the 2021 Week Five win over Washington, Kamara's 19 career games with at least two touchdowns are tied with four players for the third-most such games by a player in his first five seasons in NFL history. Only Pro Football Hall of Famers Ladainian Tomlinson (21) and Emmitt Smith (20) had more than Kamara's total from 2017-21.

## TEN OF ONE OF EACH

With the one rushing touchdown, two receiving touchdown performance in an October 30, 2022 victory vs. the Las Vegas Raiders, Kamara along with San Francisco's Christian McCaffrey on the same day became the first two players in National Football League history to have at least 10 games with at least one rushing and one receiving touchdown in their first seven seasons. Only Marshall Faulk (15), Brian Westbrook (12) and McCaffrey (12) have more in league record books.

## 67 THROUGH 70

Kamara in his first game returning from a knee injury in the December 12, 2021 30-9 win at the New York Jets rushed 27 times for 120 yards with a score and caught 4 passes for 25 yards. Kamara's touchdown run in the second quarter was the 67<sup>th</sup> score of his career and tied him for the 2<sup>nd</sup>-most touchdowns in a player's first 70 games since the league merger behind LaDainian Tomlinson's 68 touchdowns in 67 career games.

## ON THE RUN

Kamara finished 2018 ranked second in the National Football League with a club-record 14 rushing touchdowns and tied for second with a franchise-best 16 scores on the ground in 2020.

### 2018 NFL RUSHING TOUCHDOWN LEADERS

Rk.	Player	No.
1.	Todd Gurley, LAR	17
2.	Alvin Kamara, NO	14

## 2020 NATIONAL FOOTBALL LEAGUE RUSHING TOUCHDOWN LEADERS

Rk.	Player	No.
1.	Derrick Henry, Ten.	17
2t.	Alvin Kamara, NO	16
2t.	Dalvin Cook, Min.	16
2t.	Dalvin Cook, Min.	16

With the Oct. 8 rushing touchdown, Kamara also took over second place in club record books, needing one on Sunday at Indianapolis to tie for the franchise lead and two to break.

### SAINTS CAREER RUSHING TOUCHDOWN LEADERS

Rk. Saint	No.
1. Mark Ingram, 2011-18, 2021-22	51
2. Alvin Kamara, 2017-	50
3. Deuce McAllister, 2001-09	49
2. Alvin Kamara, 2017-	50

The 50 rushing touchdowns since coming into the league in 2017 are also ranked fourth in the National Football League over that period, needing one on Sunday to move into the top three.

### **RUSHING TOUCHDOWNS SINCE 2017**

Rk. Player	No.
1. Derrick Henry, Ten	76
2. Ezekiel Elliott	55
3. Todd Gurley, LAR/Atl.	51
4. Alvin Kamara, NO	50
5. Nick Chubb, Cle.	48
6. Dalvin Cook	47

## **DUAL THREAT**

After Thursday night's 12-reception performance against Jacksonville, Kamara has posted two double-digit catch performances in the same season for the first time. Kamara's seven career games of ten or more catches is tied for second in NFL history.

## MOST GAMES WITH 10-PLUS RECEPTIONS, RUNNING BACKS, NFL HISTORY

Rk.	Player	Games
1.	Christian McCaffrey, Car./SF	11
2t.	Alvin Kamara, NO	7
2t.	Austin Ekeler, LAC	7
3t.	LaDainian Tomlinson, SD	6
3t.	Larry Centers, Ari./Was./Buf./NE	6

The dual-threat weapon also has ten career games with a rushing and receiving touchdown, tied for No. 6 in NFL history and first in Saints history.

## MOST GAMES WITH A RUSHING TOUCHDOWN AND RECEIVING TOUCHDOWN, NFL HISTORY

Rk.	Player	Games
1.	Marshall Faulk, Ind./StL	15
2t.	Christian McCaffrey, Car./SF	12
2t.	Brian Westbrook, Phi./SF	12
2t.	Lenny Moore, Bal. Colts	12
5.	Jim Brown, Cle.	11
6t.	Alvin Kamara, NO	10
6t.	Austin Ekeler, LAC	10

## RECEIVING LEADER

In 2018, Kamara's 81 receptions in only 15 games played after sitting out the regular season finale were ranked fourth in the National Football League among running backs.

### **MOST RECEPTIONS BY RB-NFL (2018)**

Player	Rec.	Yds.	Avg.	TDs
1. Christian McCaffrey, Car.	107	867	8.1	6
2. Saquon Barkley, NYG	91	721	7.9	4
3. James White, NE	87	751	8.6	7
4. Alvin Kamara, NO	81	709	8.8	4

In 14 games in 2019, Kamara finished third in the NFL in receptions by running backs (81). He led New Orleans in rushing, carrying 171 times for 797 yards (4.7 avg.) and five TDs. With 1,330 yards from scrimmage, Kamara joined Deuce McAllister (2002-04) as the second Saint to have 1,300 yards from scrimmage in three consecutive seasons.

### **MOST RECEPTIONS BY RB-NFL (2019)**

	Player	Rec.	Yds.	Avg.	TDs
1.	Christian McCaffrey, Car.	116	1,005	8.7	4
2.	Austin Ekeler, LAC	92	993	10.8	8
3.	Alvin Kamara, NO	81	533	6.6	1

In 2020, Kamara led National Football League running backs in receiving with a club-best 83 receptions for 756 yards and five TDs, first in yards after the catch (742), third in total yards from scrimmage (1,516) and second in first downs (83).

### **MOST RECEPTIONS BY RUNNING BACK-NFL (2020)**

	Running Back	Rec.	Yds.	Avg.	TDs
1.	Alvin Kamara, NO	83	756	9.1	5
2.	J.D. McKissic, Was.	80	589	7.4	2

## 2020 NFL YARDS AFTER THE CATCH LEADERS

Rk.	Player	No.
1.	Alvin Kamara, NO	742
2.	Darren Waller, LV	576

receiving with 35 receptions for 177 yards.

## **MOST RECEPTIONS BY RUNNING BACK-NFL (2023)**

	Running Back	Rec.	Yds.	Avg.	TDs
1.	Alvin Kamara, NO	35	177	5.1	0
2t.	Josh Jacobs, LV	26	215	8.3	2
2t.	Christian McCaffrey, SF	26	228	8.8	3
2t.	Bijan Robinson, Atl.	26	189	7.3	2
2t.	D'Andre Swift, Phi.	26	128	4.9	1

Kamara ranks first in Saints history among running backs in receptions, receiving yards and receiving touchdowns.

### **RB RECEPTIONS IN NEW ORLEANS SAINTS HISTORY**

Player	Seasons	Receptions
Alvin Kamara	2017-	465
Pierre Thomas	2007-14	327

### **RB RECEIVING YARDS IN SAINTS HISTORY**

Player Alvin Kamara	Seasons 2017-	Receiving Yards 3,930
Pierre Thomas	2007-14	2,608

### **RB TOUCHDOWN RECEPTIONS IN SAINTS HISTORY**

Player Alvin Kamara	Seasons 2017-	Receiving TDs 22
Darren Sproles	2011-13	16
Dalton Hilliard	1986-93	14
Wayne Wilson	1979-86	14

Since entering the league in 2017, Kamara's 475 receptions and 3,930 receiving yards rank second among running backs, while his 22 receiving touchdowns are third. On Thursday night vs. Jacksonville, Kamara pulled into 25th all-time among running backs.

### **RB RECEPTIONS SINCE 2017**

Player	Team	Receptions
Christian McCaffrey	Carolina-SF	468
Alvin Kamara	New Orleans	465
Austin Ekeler	LA Chargers	398

## RECEIVING LEADER

## **RUNNING BACK RECEIVING YARDS SINCE 2017**

<b>Player</b> Christian McCaffrey	<b>Team</b> Carolina	Receiving Yards 3,984
Alvin Kamara	New Orleans	3,930
Austin Ekeler*	LA Chargers	3,531

### **RB RECEIVING TOUCHDOWNS SINCE 2017**

Player	Team	Receiving TDs
Austin Ekeler	LA Chargers	29
Christian McCaffrey	Carolina	25
Alvin Kamara	<b>New Orleans</b>	22

## **VERSATILE THREAT**

In 2020, Kamara carried 187 times for a club-best and career-high 932 yards (5.0 avg.) with a franchise-record 16 TDs, becoming the second Saint to reach double-digits in rushing scores in two seasons. He caught a team-high 83 passes for a club-best 756 yards and five TDs, leading the team in rushing, receiving and receiving yardage.

### 2020 NFL YARDS FROM SCRIMMAGE LEADERS

	Player	Team	Total Yds.	Rush	Rec.
1.	Derrick Henry	Ten.	2,141	2,027	114
2.	Dalvin Cook	Min.	1,918	1,557	361
3.	Alvin Kamara	NO	1,688	932	756

## SAINTS SINGLE SEASON YARDS FROM SCRIMMAGE LEADERS

	Saint	Year	Total Yds.	Rush	Rec.
1.	Deuce McAllister	2003	2,157	1,641	516
2.	George Rogers	1981	1,800	1,674	126
3.	Dalton Hilliard	1989	1776	1,262	514
4.	Ricky Williams	2001	1,756	1,245	511
5.	Deuce McAllister	2002	1,740	1,388	352
6.	Michael Thomas	2019	1,716	1,725	-9
7.	Alvin Kamara	2020	1,688	932	756

### 2020 NFL FIRST DOWNS LEADERS

F	Player	Team	First Dns.	Rush	Receive
1.	Dalvin Cook	Min.	108	91	17
2.	Derrick Henry	Ten.	102	98	4
3.	Alvin Kamara	NO	93	58	35

### **NFL 2020 ALL-PURPOSE YARD LEADERS**

Rk. Player	No.
1. Derrick Henry, Ten	2,141
2. Dalvin Cook	1,918
3. Alvin Kamara, NO	1,732

Kamara's 45 regular season games of 100+ scrimmage yards since 2017 are ranked second in the NFL:

## MOST 100+ TOTAL YARDS FROM SCRIMMAGE GAMES SINCE 2017

RK	Rk. Player	
1.	Christian McCaffrey, CarSF	47
2.	Alvin Kamara, NO	45
3.	Derrick Henry, Ten	44

### **JAMAAL WILLIAMS**

- Signed by the Saints as an unrestricted free agent from Detroit in the offseason, Williams is a talented runner who had a breakout season in 2022, as he led the National Football League and set a Lions single-season franchise record for rushing touchdowns with 17. In 17 games with nine starts for Detroit, Williams added on 262 attempts for 1,066 rushing yards and 12 receptions for 73 yards, producing the first 1,000 yard rushing season of his career.
- The former BYU star's talent came consistently all over the field, as well as in short bursts, as ten of his rushing touchdowns in 2022 came from exactly one yard out, tied for third-most in NFL history. A sound ballcarrier, he went 752 career touches before fumbling the ball and became the league's first active running back to reach 600 carries before fumbling.
- Since being drafted by Green Bay in the fourth round (134th overall) of the 2017 NFL Draft, Williams has played in 93 games with 42 starts, totaling 947 attempts for 3,740 yards and 30 touchdowns, while adding 162 receptions for 1,198 yards and eight touchdowns against only five fumbles.

## **TOUCHDOWN LEADER**

## 2022 NATIONAL FOOTBALL LEAGUE RUSHING TOUCHDOWN LEADERS

Rk.	Player	No.
1.	Jamaal Williams	<b>17</b> .
2t.	Austin Ekeler	13
2t.	Derrick Henry	13
2t.	Jalen Hurts	13

 In the first three games of 2023, Williams has rushed for 88 yards and caught two passes for seven yards.

## **WIDE RECEIVERS**

### **CHRIS OLAVE**

- A talented wide receiver who became one of the most prolific receivers in Buckeyes history, Olave played in 47 games and caught 176 passes for 2,711 yards (15.4 avg.) with 35 touchdowns. Olave's 35 career touchdown receptions set an Ohio State program record and ranks fourth in Big Ten history. His 11 career 100-yard games also ranks second in school history. Olave entered the starting lineup in 2019 with immediate results. He helped lead the Buckeyes to three consecutive Big Ten championships (2018-2020) and back-to-back College Football Playoff appearances (2019, 2020). In the 2020 CFP Semifinal vs. Clemson, Olave had a career night, hauling in six passes for 132 yards and two touchdowns in a 49-28 win, securing a bid to play in the championship game. Olave seamlessly integrated into the Saints offense following a standout senior campaign, where he caught 65 passes for 936 yards (14.4 avg.) and 13 touchdowns, tied for sixth nationally, as he was selected as an AFCA first-team All-American and a consensus second-team All-American.
- •Following a September, where he captured NFL Offensive Rookie of the Month honors with 17 grabs for a league rookie-best 268 yards, including scoring receiving touchdowns in back to back contests, Olave led the team in receiving, yards per catch and receiving yardage with 72 grabs for 1,042 yards (14.5 avg.) with four touchdowns along with a successful two-point conversion, ranking second among rookies in receiving yardage and tied for second in catches and third down grabs (26). Olave became the first Saints rookie since Danny Abramowicz (1967) to lead the team in receiving, receiving yardage and yards per catch in his first campaign. The receiving yardage total was

second all-time among Saints rookies, as he was only the third Black and Gold rookie to reach 1,000.

## 1,000 CLUB

Chris Olave became the 24th player since the 1970 AFL-NFL merger to record 1,000 receiving yards in his rookie season in 2022, recording 1,042.

Player/Season	Receiving Yards
Ja'Marr Chase, 2021	1,455
Justin Jefferson, 2020	1,400
Anquan Boldin, 2003	1,377
Randy Moss, 1998	1,317
Odell Beckham Jr. 2014	1,305
Michael Clayton, 2004	1,193
Michael Thomas, 2016	1,137
Terry Glenn, 1996	1,132
Bill Brooks, 1986	1,131
Garrett Wilson, 2022	1,103
Amari Cooper, 2015	1,070
Ernest Givins, 1986	1,062
A.J. Green, 2011	1,057
Mike Evans, 2014	1,051
A.J. Brown, 2019	1,051
Keenan Allen, 2013	1,046
Chris Olave, 2022	1,042
Joey Galloway, 1995	1,039
Marques Colston, 2006	1,038
Kyle Pitts, 2021	1,026
Jaylen Waddle, 2021	1,015
Cris Collinsworth, 1981	1,009
Kelvin Benjamin, 2014	1,008
John Jefferson, 1978	1,001

## BY THE NUMBERS

- **2 -** With 72 receptions for 1,042 yards (14.5 avg.), Olave joined Danny Abramowicz (1967), as the second Saints rookie to lead the team in receiving, receiving yardage and yards per catch in his rookie campaign with the club.
- **3** In 2023, Olave will be looking to join WRs Marques Colston (2006-07) and Michael Thomas (2016-17) to become only the third Saint to open his career with back-to-back 1,000-yard receiving campaigns.
- **5** Number of 100-yard receiving games by Olave, the most recent a 104-yard effort on Sept. 24 at Green Bay, his second of the season. Also number of career touchdown receptions by Olave after he scored his fifth career scoring grab and first of 2023 on a second quarter five-yard catch from Derek Carr on Oct. 8, at New England.
- **5.0** Olave's 5.0 receptions per game since 2022, is the second-most by receivers drafted in the 2022 class, as well as his 1,513 receiving yards.
- **7 -** Consecutive games where Olave recorded at least four receptions and at least 50 receiving yards from Sept. 18-Nov. 7.
- **9** Career-high number of receptions by Olave, who also had a career-best 147 receiving yards on Sept. 25, 2002 at Carolina.
- **11** Selected with the 11th overall pick in the 2022 NFL Draft out of Ohio State, Olave is the highest pick for a Saints wideout since Wes Chandler (third overall) in 1978.
- **12** Olave led all rookies with 12 games with 50-or-more receiving yards, tied for the third-most such games ever by a rookie, trailing only Michael Clayton (14 games in 2004) and Terry Glenn (13 in 1996).
- **26** Olave's 26 third down receptions were ranked second among NFL rookies in 2022 and was tied for ninth overall in the league.
- **39 -** Olave has a 39 receptions in 2023, ranked first on the team.
- **69.5 -** Olave led all NFL rookies with 69.5 receiving yards per game in 2022.
- **72 -** With 72 receptions in 2022, Olave was tied for second among NFL rookies, the fourth-highest total by a Saints rookie all-time.
- **345** With 345 fourth quarter receiving yards in 2022, Olave finished ranked second of all National Football League rookies and was ranked second in the NFC and fifth in the league overall.
- 1,042 With 1,042 receiving yards, Olave was ranked sec-

ond among National Football League rookies and was the second-highest total all-time for a Saints rookie behind Michael Thomas' 1,137 yards (2016).

## **ROOKIE RANKS**

Chris Olave ranked first among all rookies in receiving yards per game (69.5) and 50-or-more receiving yard games (12), second among all rookies in receiving yards (1,042) and fourth quarter receiving yards (345), tied for second in receptions (72) and third down receptions (26), third with 217 yards after the catch and ranked fourth in yards per catch (14.5).

### 2022 NFL ROOKIE RECEIVING LEADERS

Rookie	Rec.	Yds. Avg.	TDs
1. Garrett Wilson, NYJ	83	1,103 13.3.	4
2t. Chris Olave, NO	72	1,042 14.5	4
2t. Drake London, Atl.	72	866 12.0	4

## STARRY SOPHOMORE

Olave has picked up right where he left off from his rookie campaign in 2023, as he leads the team in receiving and receiving yardage with 39 receptions for 471 yards (12.1 avg.) with one touchdown.

### **MICHAEL THOMAS**

• A talented wideout with a 6-3, 212-pound frame who was selected by the Saints in the second round of the 2016 NFL Draft out of Ohio State, Thomas had an outstanding rookie campaign, leading the team with 92 receptions for 1,137 yards and a nine touchdowns. He became the first Saints rookie to break 1,000 yards since Marques Colston (1,038-2006). In 2017, Thomas was New Orleans' receiving leader, making a then-club-record 104 receptions for 1,245 yards with five TDs to rank third in the league and making him only the second player in NFL record books, joining Odell Beckham Jr. to have 90 catches in each of his first two seasons, his 196 grabs being the most by a player in in his first two seasons.

## 2017 NATIONAL FOOTBALL LEAGUE RECEIVING LEADERS

Player	Rec.	Yds.	Avg.	TD
1. Jarvis Landry	112	987	8.8	9
2. Larry Fitzgerald	109	1,156	10.6	6
3. Michael Thomas	104	1,245	12.0	5

## **TOP OF THE CHARTS**

Thomas picked up where he left off from his standout 2017 in the 2018 opener vs. Tampa Bay. He set a club single-game record with 16 receptions for 180 yards and one touchdown.

## NEW ORLEANS SAINTS SINGLE-GAME RECEIVING LEADERS

	Player	Rec.	Yds.	Avg.	TDs
1.	Michael Thomas, 9/8/18	16	180	11.3	1
2.	Tony Galbreath, 9/10/78	14	122	8.7	0

In a November 4. 2018 win vs. The Los Angeles Rams, Thomas had a franchise-record 211 yards receiving, 72 of which came on a late touchdown reception in a 45-35 victory.

## NEW ORLEANS SAINTS SINGLE-GAME RECEIVING YARDAGE TOTALS

	Player	Rec.	Yds.	Avg.	TDs
1.	Michael Thomas, 11/4/18	12	211	17.6	1
2.	Wes Chandler, 9/2/79	6	205	34.2	1

Thomas finished 2018 where the Black and Gold advanced to their third NFC Championship game with a league-high 125 receptions for 1,405 yards and nine touchdowns, leading the Black and Gold in all three major receiving categories, breaking his own club record at the time for receptions and setting what was the team record for receiving yards. The receptions total was fifth-most in NFL history at the time before his 2019 record-setting number.

## **RECORD-SETTING 2019**

With 149 receptions for 1,725 yards and nine TDs in 2019, Thomas became the National Football League's single-season receptions leader, repeated as the NFL's receptions leader and added his first receiving yardage crown.

## **2019 NFL RECEIVING LEADERS**

Player	Rec.	Yds.	Avg.	TD
1. Michael Thomas	149	1,725	11.6	9
2. Christian McCaffrey	116	1,005	8.7	4
3t. Deandre Hopkins	104	1,165	11.2	7
3t. Keenan Allen	104	1,199	11.5	7

### 2019 NFL RECEIVING YARDAGE LEADERS

Player	Rec.	Yds. Avg.	TD
1. Michael Thomas	149	1,725 11.6	9
2. Julio Jones	99	1,394 14.1	6
3. Chris Godwin	86	1,333 15.5	9

### TOP NINE NFL SINGLE-SEASON RECEIVING TOTALS

Player		Yds.	Avg.	TD
1. Michael Thomas, 2019	149	1,725	11.6	9
2. Cooper Kupp, 2021	145	1,947	13.4	16
3. Marvin Harrison, 2002	143	1,722	12.0	11
4t. Antonio Brown, 2015	136	1,834	13.5	10
4t. Julio Jones, 2015	136	1,871	13.8	8
6. Antonio Brown, 2014	129	1,698	13.2	13
7. Justin Jefferson, 2022	128	1,809	14.1	8
8. Stefon Diggs, 2020	127	1,535	12.1	8
9. Michael Thomas, 2018	125	1,405	11.2	9

## TOPS THROUGH FOUR AND FIVE

With 470 receptions from 2016-19, Michael Thomas has the most receptions through a player's first four seasons. He's the only NFL player through his first four campaigns to have over 400 receptions and 5,000 receiving yards.

## RECEPTIONS THROUGH FIRST FOUR NATIONAL FOOTBALL LEAGUE SEASONS

Player	Years	Rec.	Yds.	TDs
Michael Thomas	2016-19	470	5,512	32
Jarvis Landry	2014-17	400	4,038	22

Despite missing nine games in 2020, Thomas became the fastest player in NFL record books to record 500 receptions.

### RECEPTIONS THROUGH FIRST FIVE NFL SEASONS

Player	Years	Rec.	Yds.	TDs
Michael Thomas	2016-	510	5,950	32
Jarvis Landry	2014-18	481	5.014	26

## **BY THE NUMBERS**

- **560** Career grabs, the second-highest total in club history and ranked ninth in the league since 2016 despite missing the entire 2021 campaign and all but three games of 2022. His 470 receptions from 2016-19 are the most by a player through his first four seasons and his 510 are the most through a player's first five seasons. Reaching 500 grabs in his 69th career contest, Thomas reached the mark the quickest in NFL record books. Thomas' 560 career receptions rank second in club record books.
- **6,492 -** Career receiving yardage, fourth-highest in club history.
- **21 -** 100-yard receiving games, third in team history—including a club-record three games with 180 yards. Thomas reached the century mark a club-record ten times in 2019 and twice in 2020.
- **31 -** The number of contests over the last eight seasons when Thomas has recorded eight or more receptions.
- **354 -** Career receptions that have moved the chains for a first down 63.2 percent of his catches.
- **36** Career receiving touchdowns, the seventh-most in franchise history after recording a 17-yard touchdown grab on Thursday night at Jacksonville. Thomas needs one touchdown reception to tie Danny Abramowicz for sixth and two to tie Lance Moore for fifth. Also number of catches of 25 yards or more.
- **5** Career multiple-touchdown games. Also with the November 24, 2019 101-yards receiving performance vs. Carolina, Thomas surpassed tight end Jimmy Graham (four-2011 and 201313) to become the first player in franchise history with five consecutive games of 100-yards receiving.
- **3** The number of quarterbacks Thomas caught passes from in his NFL record-setting 149 grabs in 2019, including Drew Brees, Teddy Bridgewater and Taysom Hill.
- **4 -** Thomas became the first player in NFL history to have 90 receptions in each of his first four NFL seasons.
- **56** On November 10, 2019 vs. Atlanta, in his 56th game, Thomas surpassed Odell Beckham Jr. (61) to become the player to reach 400 catches in the fewest games.
- **9 -** With nine games of at least ten grabs in 2019, Thomas set the NFL single-season record.
- **149 -** NFL-record number of receptions Thomas posted in in 2019, surpassing Marvin Harrison's (143 in 2002).
- **1,725 -** NFL-leading and career-high receiving yardage total in 2019, the seventh-highest single-season total in NFL history.

## **RETURN TO ACTION**

After being sidelined for all but three games in 2022 with a toe injury that required surgery, Thomas has had a successful return to the field in 2023, ranking third on the team in receiving with 34 receptions for 371 yards with one touchdown.

## **TIGHT ENDS**

### **JUWAN JOHNSON**

- The former Penn State and Oregon wideout joined the Saints in 2020 following the NFL Draft and transitioned to tight end his second season. In 2022, the New Jersey native had a breakout campaign as he appeared in 16 games with 12 starts and finished with 42 receptions for 508 yards and a team-best seven touchdown grabs. Johnson's touchdown grab total was tied for third among National Football League tight ends.
- In three games in 2023, Johnson has seven receptions for 61 yards. After missing the last four contests with a calf injury, Johnson's return to practice and eventual play is anticipated.

### **FOSTER MOREAU**

- •This veteran tight end and New Orleans native enters his fifth National Football League season and first with the Black and Gold after spending his first four seasons with the Oakland/Las Vegas Raiders. In his career, Moreau has appeared in 66 regular season games with 38 starts and has recorded 101 receptions for 1,199 yards (11.9 avg.) with 13 touchdowns and has posted at least 30 catches in each of his last two campaigns. In 2022, the former Jesuit High School and LSU standout set career-highs in receptions (33) and receiving yards (420), while adding two touchdowns.
- Moreau got on the scoreboard for the first time as a Saint on Oct. 8 at New England with a fourth quarter six-yard grab. He has ten grabs for 92 yards to lead the tight ends corps in receiving.

#### JIMMY GRAHAM

 New Orleans' third round draft choice in 2010 after playing four years of basketball and just one year of football at the University of Miami (Fla.). Graham broke out in his second year with the Saints totaling 99 catches for 1,310 yards with 11 touchdowns and went on to lead the team in receiv- 2 ing for four consecutive seasons. Graham's production has been among the top 10 in NFL history at the tight end position in all three major categories: receptions, yards, and receiving touchdowns. Graham posts career totals of 714 receptions, 8,514 yards, and 86 touchdowns. His 86 receiving touchdowns rank 4<sup>th</sup> all time among NFL tight ends, while his 52 touchdowns as a Saint rank 2<sup>nd</sup> in franchise history. He and Kansas City's Travis Kelce are the only two tight ends in NFL history to have multiple seasons of 1,200plus receiving yards and 10- plus receiving touchdowns. Graham returns to New Orleans, the location of his most personal and team success, after playing in seven campaigns with three other teams.

## RECEIVING LEADER

Saints TE Jimmy Graham's 86 career touchdown receptions rank fourth among tight ends all-time, his 714 receptions seventh and his 8,514 receiving yards eighth.

#### CAREER TE RECEIVING TD TOTALS

	Tight End	Rec.	Yds.	Avg.	<u>TD</u>
1.	Antonio Gates	955	11,841	12.4	116
2.	Tony Gonzalez	1,325	15,127	11.4	111
3.	Rob Gronkowski	621	9,286	15.0	92
4.	Jimmy Graham	714	8,514	11.9	86
5.	Jason Witten	1,228	13,046	10.6	74

# RECEPTIONS BY A TE IN SAINTS HISTORY (SINGLE SEASON)

Tight End, Year	Rec. Yds. Avg.	<u>TD</u>
1. Jimmy Graham, 2011	99 1,310 13.2	11
2. Jimmy Graham, 2013	86 1,215 14.1	16
3t. Jimmy Graham, 2014	85 889 10.5	10
3t. Jimmy Graham, 2012	85 982 11.6	9

# RECEPTIONS BY A TIGHT END IN SAINTS HISTORY (ALL-TIME)

36

Tight End	Rec. Yds. Avg.	<u>TD</u>
1. Jimmy Graham	387 4,760 12.3	52
2. Hoby Brenner	267 3,849 14.4	21

# TOUCHDOWN RECEPTIONS IN TEAM HISTORY BY A TIGHT END

	Tight End	Rec.	Yds. Avg.	<u>TD</u>
1.	Jimmy Graham	387	4,760 12.3	52
2.	Henry Childs	207	3,224 15.6	27

## RECEIVING YARDS BY A TE IN TEAM HISTORY (ALL-TIME)

Tight End	Rec. Yds. Avg.	<u>TD</u>
1. Jimmy Graham	387 4,760 12.3	52
2. Hoby Brenner	267 3,849 14.4	21

## **DEFENSIVE LINE**

#### **CAMERON JORDAN**

•New Orleans' first choice in the 2011 NFL Draft (24th overall) out of California, Jordan enjoyed another standout season in 2022, recording 66 tackles, a club-best 8.5 sacks for a loss of 67.5 yards, a team-high 12 stops for loss and 14 quarterback hits, two passes defensed and two forced fumbles to tie for the team lead.

## RECORD BREAKER

Jordan is now ranked first on the club's all-time sack list (116.5) and 23rd on the NFL's list. He has headlined the only defense in the NFL to rank both in the top three in opponent rushing yards per game and sacks over the past seven seasons.

#### SAINTS ALL-TIME SACK LEADERS

(Since 1982)

Rk	No.	
1.	Cameron Jordan, 2011-	116.5
2.	Rickey Jackson, 1982-93	115.0
3.	Wavne Martin, 1989-99	82.5

## JORDAN SACK NOTES

After recording only one sack as a rookie in 2011, Jordan immediately picked up his production with eight takedowns in 2012. Jordan's 115.5 sacks since his second season (2012), leads the NFL over that span.

### **MOST SACKS IN THE NFL SINCE 2012**

Rk. Player, Team	No.
1. Cameron Jordan, NO	115.5
2t. Von Miller, DenLAR-Buf.	112
2t. Chandler Jones, NE-AriLV	112

With his three-sack performance on Jan. 1, 2023 at Philadelphia, Jordan became the sixth player since sacks became an official statistic in 1982 to record at least seven takedowns in 11 consecutive seasons, joining Reggie White (14 consecutive seasons), Chris Doleman (13), John Randle (12), Derrick Thomas (11) and Robert Mathis (11).

Jordan's 70 quarterback takedowns since 2017 are ranked second in the NFC and fourth in the NFL.

### MOST SACKS IN THE NFL SINCE 2017

Rk. Player, Team	No.
1. T.J. Watt, Pit.	85.5
2. Myles Garrett, Cle.	82
3. Aaron Donald, LAR	77.5
4.Cameron Jordan, NO	70
5. Chris Jones, KC	68.5

Jordan's 116.5 career sacks are ranked second among active players.

### LEADING ACTIVE NFL PLAYERS IN SACKS

Rk. Player	No.
1. Von Miller	123.5
2. Cameron Jordan	116.5
3. Justin Houston	112.0

## **MULTI-SACK GAMES**

Jordan has posted 116.5 career sacks and is the only active player to have 90 takedowns and 50 passes defensed. During this time, the Saints own a 57-23 regular season record when he corrals a signal-caller, and they boast a 24-3 mark in a multi-sack performance in the regular season,

including a three-sack performance on Jan. 1, 2023 at Philadelphia that made him the franchise's all-time leader in sacks, the same opponent of his first three-sack performance in 2012. With the three-takedown performance against the Eagles, Jordan's 27 multi-sack games are tied for first in franchise record books with Pro Football Hall of Fame linebacker Rickey Jackson's 27, with both of them leading the franchise with six performances of at least three sacks.

## **CAMERON JORDAN'S MULTIPLE SACK GAMES**

<u>Date</u>	<u>Opp.</u>	<u>Tackles</u>	<u>Solo</u>	Asst.	<u>Sacks</u>	<u>Yards</u>
11/5/12	2 vs. Phi.	3	3	3	3	21
9/22/13	3 vs. Arz.	. 7	3	4	2	14
11/21/	13 @ Atl.	7	3	4	2.5	10.5
12/8/13	3 vs. Ca	r. 5	3	2	2	19
10/26/	14 vs. GE	3 4	3	1	2	15
12/28/	14 @ TI	3 6	4	2	1.5	9
10/15/	15 vs. Atl	. 7	6	1	3	12
10/25/	15 @ Ind	d. 3	2	1	2	12
10/15/	17 vs. De	t. 5	4	1	2	12
11/5/17	vs. TB	7	5	2	1.5	9
11/26/	17 @ LA	R 4	4	0	2	20
12/24/	17 vs. Atl	. 3	3	0	2	10
9/16/18	3 vs. Cle	. 2	2	0	2	11
9/23/18	3 at Atl.	5	4	1	2	8
11/22/	18 vs. Atl.	4	4	0	2	9
11/29/	18 @ Da	l. 7	3	4	2	10
12/9/18	3 @ TB.	4	4	0	2	21
10/13/	19 @Jax.	4	3	1	2	12
10/20/	19 @Chi.	2	2	0	2	16
11/17/	19@TB	3	1	2	1.5	12
11/28/	19@Atl.	5	1	6	4	19
11/22/2	20 vs.Atl.	4	0	4	3	14
12/19/2	21 at TB	5	0	5	2	13
12/27/2	21 vs. Mia	a. 4	2	6	2	9
1/2/22	vs. Car.	8	6	2	3.5	21.5
10/9/22	2 vs. Sea	. 3	3	0	2	23
1/1/23	at Phi.	5	5	0	3	16

JORDAN SACK NOTES				<u>Sacks</u>	<u>Yards</u>
Cameron Jordan has posted 116.5 sacks overall, first in club record books and 23rd in NFL records. Below is a breakdown of them			Indianapolis	2.0	12.0
			Denver	2.0	5.0
			Tennessee	1.5	3.5
BY CONFERENCE			Pittsburgh	1.5	3.5
	<u>Sacks</u>	<u>Yards</u>	New England	1.5	9.0
NFC	97.0	643.5	Buffalo	1.0	13.0
NFC SOUTH	53.5	362.0	N.Y. Giants	1.0	6.0
NFC WEST	14.5	117.5	Cincinnati	1.0	2.0
NFC NORTH	13.0	93.0	Las Vegas	0.5	2.5
NFC EAST	12.0	71.0			
AFC	23.5	132.5	BY PL	AYER	
AFC SOUTH	7.5	42.5		<u>Sacks</u>	<u>Yards</u>
AFC EAST	6.5	50.0	Matt Ryan	23.0	118.0
AFC WEST	5.0	23.5	Jameis Winston	10.0	70.5
AFC NORTH	4.5	16.5	Cam Newton	8.0	74.0
			Gardner Minshew	5.0	28.0
	BY TEAM		Jared Goff	4.0	37.0
	<u>Sacks</u>	<u>Yards</u>	Matthew Stafford	4.0	23.0
Atlanta	23.0	118.0	Tom Brady	4.0	24.0
Tampa Bay	17.0	131.5	Sam Darnold	3.5	21.5
Carolina	13.5	112.5	Josh Freeman	3.0	23.0
Philadelphia	7.0	39.0	Carson Palmer	3.0	23.0
Arizona	5.0	39.0	Michael Vick	3.0	21.0
L.A. Rams	4.0	37.0	Geno Smith	3.0	28.0
Detroit	4.0	23.0	Kirk Cousins	2.5	24.5
Minnesota	3.5	26.5	Mitchell Trubisky	2.5	20.5
Chicago	3.5	19.0	Colin Kaepernick	2.5	13.5
Seattle	3.0	28.0	Ryan Tannehill	2.5	12.5
San Francisco	2.5	13.5	Dak Prescott	2.0	10.0
L.A. Chargers	2.5	16.0	Tyrod Taylor	2.0	11.0
Green Bay	2.0	15.0	Kyler Murray	2.0	16.0
Cleveland	2.0	11.0	Andrew Luck	2.0	12.0
Dallas	2.0	10.0	Josh McCown	1.5	9.0
Washington	2.0	16.0	Baker Mayfield	1.0	10.0
Houston	2.0	15.0	Brian Hoyer	1.0	10.0
Miami	2.0	19.0	•		
Jacksonville	2.0	12.0	CONTINUED ON NEXT PAG	E	

## JORDAN SACK NOTES

# CONTINUED FROM PREVIOUS PAGE-JORDAN SACK NOTES

#### **BY PLAYER**

<u>Sacks</u>	<u>Yards</u>
1.0	0.0
1.0	0.0
1.0	10.0
1.0	13.0
1.0	1.0
1.0	7.0
1.0	6.0
1.0	4.0
1.0	5.0
1.0	2.0
1.0	6.0
1.0	2.0
1.0	7.0
1.0	9.0
1.0	5.0
1.0	7.0
1.0	8.0
0.5	4.0
0.5	2.5
0.5	3.5
0.5	4.0
	1.0 1.0 1.0 1.0 1.0 1.0 1.0 1.0 1.0 1.0

## MR. 200

Dec. 24, 2022 at Cleveland, Jordan played in his 200th career game (regular season/postseason combined) in a Black and Gold uniform, moving him into third place on the club's games played list. The following week at Philadelphia, Jan. 1, 2023, Jordan also started his 200th career game, joining Drew Brees as only the second player to start 200 games in Black and Gold uniform. On Sept. 24 at Green Bay, Jordan played in his 206th game, passing P Thomas Morstead for sole possession of second in club record books. This Sunday, Jordan will become only the second Saint and first defensive Saints player to play in 200 career regular season contests.

# MOST GAMES PLAYED IN SAINTS HISTORY (REGULAR SEASON AND POSTSEASON COMBINED)

1 (1)	i layer	110.
1.	Drew Brees	245
2.	Cameron Jordan	210
3.	Thomas Morstead	205
4.	Morten Andersen	200

Rk Player

# MOST GAMES PLAYED IN SAINTS HISTORY (REGULAR SEASON)

Rk. Player		No.
1.	Drew Brees	228
2.	Cameron Jordan	199
3.	Morten Andersen	196
4.	Rickey Jackson	195
5.	Thomas Morstead	190

## **VERSATILE DEFENDER**

Jordan's the only NFL defender to record at least 300 tackles, 60 sacks, 75 stops for loss and 90 quarterback hits since 2017. Since 2017, Jordan has posted 359 stops, 70 sacks, 87 tackles for loss and 128 QB hits.

## **FOUR IN A ROW**

Jordan's had three consecutive contests of at least one sack in 2013, 2014, 2016, 2017-19 and 2021-22. With at least one sack in the final four contests of 2021, Jordan did so twice in a season for the first time. In the 2021 finale at Atlanta, when Jordan dropped Falcons signal-caller Matt Ryan for the 23rd time, he finished the campaign with least one takedown in four consecutive games for the second time in his career, which matched a stretch from October 6-October 27, 2019. In the Oct. 9 win vs. Seattle, with two sacks of Seahawks QB Geno Smith, Jordan recorded takedowns in three consecutive games for the ninth season with his three-game streak in the 2022 campaign.

## TACKLES FOR LOSS

Jordan's 87 tackles for loss since 2017 rank second in the NFC and third in the National Football League over that period.

#### MOST TACKLES FOR LOSS IN THE NFL SINCE 2017

Rk. Player, Team	No.
1. Aaron Donald, LAR	111
2. T.J. Watt, Pit.	95
3. Cameron Jordan, NO	87
4t. Matt Judon, BalNE	83
4t. Myles Garrett, Cle.	83
6. Danielle Hunter, Min.	78
7. Maxx Crosby, LV	74
8. Cameron Heyward, Pit.	73
9. Demario Davis, NYJ-NO	72
10. Von Miller, DenLAR-Buf.	70

## IRON MAN

Until missing the Dec. 12, 2021 contest at the New York Jets on the Reserve/COVID-19 list, Jordan had enjoyed the longest active games played streak among position players and the longest games started streak. Missing one contest in 2022 due an eye injury, Jordan has played in at least 16 games in each of his 12 previous seasons, missing only two contests.

## CONSECUTIVE REGULAR SEASON GAMES PLAYED BY ACTIVE DEFENSIVE LINEMEN THROUGH DEC. 9, 2021

	Team	No.
eron Jordan	NO	172
uan Jones	Car.	60
Hill	Cin.	60
		·

## CONSECUTIVE REGULAR SEASON GAMES PLAYED BY ACTIVE POSITION PLAYERS THROUGH DEC. 9, 2021

Rk.	Defensive Player	Team	No.
1.	Cameron Jordan	NO	172
2.	<b>Demario Davis</b>	NYJ-NO	156
3.	Duron Harmon	NE-DetAtl.	139

# CONSECUTIVE REGULAR SEASON GAMES STARTED AMONG ACTIVE DEFENSIVE ENDS THROUGH 12/9/21

40

Rk	. Defensive End	Team	No.
1.	Cameron Jordan	NO	157
2.	Maxx Crosby	LV.	36

In the 2020 regular season finale, Jordan's consecutive games started streak became the longest in Saints records.

## MOST CONSECUTIVE REGULAR SEASON GAMES STARTED BY NEW ORLEANS SAINTS PLAYERS

Rk	. Saint	Dates	No.
1.	Cameron Jordan	(1/2/12-12/2/21)	157
2.	Wayne Martin	(9/19/91-1/2/99)	144
3.	Jahri Evans	(9/10/06-9/15/13)	114

# MOST CONSECUTIVE REGULAR SEASON GAMES PLAYED BY NEW ORLEANS SAINTS PLAYERS

Rk	. Saint	Dates	No.
1.	Cameron Jordan	(9/8/11-12/2/21)	172
2.	Jim Dombrowski	(10/25/87-11/3/96)	148

## PRO BOWL LEADER

With eight Pro Bowl appearances as a Saint, no defensive player has more selections than Jordan in franchise record books and Jordan is ranked second in team records

## SAINTS ALL-TIME PRO BOWL SELECTIONS

Rk. Saint	<b>Pro Bowl Selections</b>	
1. Drew Brees	12	
2. Cameron Jordan	8	
3 . William Roaf	7	
4t. Morten Andersen	6	
4t. Jahri Evans	6	
4t. Rickey Jackson	6	

## YEAR BY YEAR

In addition to being the franchise's all-time sack leader, Jordan has led the Saints in takedowns a franchise-best nine times (2012-13, 2015-19, 2021-22).

#### MOST SEASONS LEADING SAINTS IN SACKS

Player	Seasons	Sacks
Cameron Jordan	9	115.5
Rickey Jackson	5	115
Pat Swilling	5	76.5

## **LINEBACKERS**

## **DEMARIO DAVIS**

- This dependable and sure-tackling defender joined the New Orleans Saints in 2018 after spending his first six National Football League seasons with the New York Jets and Cleveland Browns. For his career, the Brandon, Miss. native has appeared in 184 career regular season games with 170 starts for the Jets (2012-15, 2017), Cleveland (2016) and the Saints (2018-), recording 1,256 stops (809 solo), 38 sacks, three interceptions, 53 passes defensed, three forced fumbles, seven fumble recoveries and 24 special teams tackles. With a club-best seven stops on Jan. 1, 2023 at Philadelphia, Davis joined Bobby Wagner and Lavonte David as only the third active NFL player with 1,200 stops.
- •In 2018, Davis opened all 16 contests and led the team with 110 stops (74 solo), five sacks to lead the linebackers, four passes defensed, two forced fumbles and one fumble recovery. Davis' abilities to diagnose and tackle played a key role in New Orleans ranking second in the NFL in opponent rushing yards per game and opponent rushing yards per play. Participating in the postseason for the first time, Davis led the defense with 22 stops (15 solo), an interception in the NFC Championship and a pass defense.
- •In 2019, he posted 111 stops, ranked first on the club, four sacks, one interception and 11 passes defensed to help spur the league's fourth-ranked run defense.
- •In 2020, Davis filled up the stat sheet with a team-leading 119 tackles (74 solo), four sacks and six passes defensed, becoming the first Saint to lead the team in tackles in three consecutive seasons since Jonathan Vilma (2008-10).

### 2020 NEW ORLEANS SAINTS TACKLE LEADERS

Rk. Saint		No.
1.	Demario Davis	119
2.	Malcolm Jenkins	91
3	C.J. Gardner-Johnson	65

•In 2021 Davis led the team in tackles for the fourth consecutive season with 105 stops (70 solo), three sacks and seven passes defensed, With 105 stops in 2021, Davis became the first Saint to reach the century mark in four consecutive seasons since S Roman Harper (2008-12) and joined Joe Federspeil as only the second Saint to exceed 100 stops in four consecutive seasons.

#### 2021 NEW ORLEANS SAINTS TACKLE LEADERS

Rk. Saint		No.
1.	<b>Demario Davis</b>	105
2.	Malcolm Jenkins	79
3.	Marcus Williams	74

• In 2022, Davis led the team in stops for the fifth straight season as he posted 109 tackles (53 solo), a career-high 6.5 sacks, one interception, six passes defensed and one fumble recovery as he was selected to the Pro Bowl Games for the first time in his career. He joined Federspiel and Harper as the third Saint to have 100 stops in five straight seasons, has done so in his last six campaigns and his ninth season overall of his 11-year NFL career.

### 2022 NEW ORLEANS SAINTS TACKLE LEADERS

Rk. Saint				
1.	Demario Davis	109		
2.	Tyrann Mathieu	91		
3	Pete Werner	79		

# CONSECUTIVE SEASONS W/ 100 TACKLES BY A SAINT

### (SAINTS DID NOT TRACK TACKLES BEFORE 1975)

Player	Consec. Seasons	Tackles
Joe Federspiel	6 (1975-80)	818
Demario Davis	5 (2018-22)	554
Roman Harper	5 (2008-12)	573

Davis is one of the National Football League's three leading active tacklers.

### **ACTIVE NFL TACKLE LEADERS**

Player	Seasons	Tackles
Bobby Wagner	12 (2012-)	1,585
Lavonte David	12 (2012-)	1,577
Demario Davis	12 (2012-)	1,256

## **IRON MAN**

Davis who had never missed a game in his career until December 27, 2021 vs. Miami due to COVID-19 protocols, ranks as one of the league's most durable defenders, while playing one of the game's most physically demanding positions. His 158 consecutive games played streak was the longest in the NFL by a position player and his 79 straight games started were the most at his position. In 2022, Davis was one of three Black and Gold starting defenders to open every contest, joining safety Tyrann Mathieu and defensive tackle David Onyemata. More impressive, he was the only linebacker in the NFL to play in every defensive snap for his teams.

### **PETE WERNER**

- New Orleans selected this three-year starter from Ohio State in the second round of the 2021 NFL Draft. The Indianapolis native finished his college career playing in 47 career games with 35 starts, recording 185 tackles (111 solo), 16 stops for loss, four sacks, 11 passes defensed, four forced fumbles and two fumble recoveries. Werner helped power the Buckeyes to the College Football Playoff championship game as a senior in 2020, when he was voted by Big Ten coaches as a first-team All-Conference selection and a Butkus Award semifinalist, posting 54 tackles, 2.5 stops for loss, one sack and two forced fumbles. Werner made his second career start Oct. 3 vs. the Giants and recorded a ten tackles. With 13 stops in Week Five at Washington, he became the first Saints rookie defender to reach double-digit totals in back-to-back games. He ranked fifth on the team with 59 tackles.
- Werner enjoyed a standout 2022 season, appearing in 12 games with 11 starts at weakside linebacker and ranked third on the team and second at the linebacker position, despite missing five games, with 79 tackles (55 solo), three stop for loss, three passes defensed, two forced fumbles and one special teams tackle.

• Werner got off to an impressive start for the 2023 season, finishing second on the team with eight stops in the Sept. 10 season-opening win over Tennessee, one stop for loss and a split sack, his first career takedown. He recorded his first career interception this on October 8 in a 34-0 shutout at New England. Leading or tying for the team lead in stops in the last three contests, Werner has a club-best 47 stops, a split sack, one interception, one pass defense and one quarterback hit for the season from the weakside position. He heads into a homecoming on Sunday, where the Indianapolis native prepped at Cathedral High School.

42

## **SECONDARY**

#### **S TYRANN MATHIEU**

· This versatile, hard-hitting, playmaking safety and New Orleans native returned home, signing after the draft and brings extensive experience to the secondary. Mathieu was selected by the Arizona Cardinals in the third round (69th overall) in the 2013 NFL Draft out of LSU and has played for the Cardinals (2013-17), Houston Texans (2018), Kansas City Chiefs (2019-21) and now the Saints. In 11 NFL seasons, he has played in 153 regular season games with 144 starts and has posted career totals of 722 tackles (600 solo), 42 stops for loss, ten sacks for a loss of 78 yards, 30 interceptions for 406 returns yards, four brought back for touchdowns, 93 passes defensed, four forced fumbles, seven fumble recoveries and five special teams stops. Mathieu has been selected to three Pro Bowls, three Associated Press All-Pro teams and the Pro Football Hall of Fame's 2010's All-Decade Team.

## NOSE FOR THE BALL

Mathieu came to New Orleans after starting all 16 games he played in for Kansas City in 2021 and recording 76 tackles, one sack, a career-high three fumble recoveries, one sack and two interceptions to earn his second consecutive Pro Bowl selection. With a team-leading three picks and one fumble recovery, adding up to a team-best four takeaways to go with a career-high 91 tackles (club-best 64 solo) to rank third on the team and first in the secondary.

Mathieu's 30 picks since coming into the league in 2013 are tied for fourth in the NFL.

## **NFL INTERCEPTION LEADERS (2013-PRESENT)**

nterceptions
2
2
1
0
0

### **CB MARSHON LATTIMORE**

.•Selected by the Saints in the first round (11th overall) of the 2017 NFL Draft, Lattimore started all 13 games he appeared in. He totaled 53 tackles (44 solo), a forced fumble, one fumble recovery, five interceptions for 85 yards and 18 passes defensed, as he became the youngest Saint (21 years old) ever selected to the Pro Bowl and was selected as the AP NFL Defensive Rookie of the Year.

- · In 2018, Lattimore opened all 16 contests and posted a career-high 59 tackles (49 solo), two interceptions, 12 passes defensed, a club-best four forced fumbles (tied for fourth in the NFL) and three fumble recoveries returned for 91 yards, leading the team in takeaways and tied for the NFL lead in defensive fumble recoveries, the highest total among defensive backs.
- A standout 2019 campaign by Lattimore resulted in him being voted to the Pro Bowl, the only Saints cornerback to ever be selected multiple times. Lattimore started all 14 games he played in and posted 57 stops, one interception and ranked first on the team with 14 passes defensed.
- .• In 2020, he posted a career-high 62 tackles (52 solo), two interceptions and 11 passes defensed as he was voted to the Pro Bowl for the third time.
- .• After signing a contract extension in 2021, Lattimore continued to fulfill high expectations as he posted 68 stops, three picks, a career-high 19 passes defensed, ranked third . New Orleans' third round selection (76th overall) in the in the NFL and one fumble recovery, being selected to his fourth Pro Bowl.
- .• After missing ten games (abdomen) in 2022, Lattimore returned to action Jan. 1, 2023 at Philadelphia and made an instant impact, tying for the team lead with six solo tackles, a team-high two passes defensed and returning an interception 12 yards for a touchdown for New Orleans' first defensive score of the season. He started all seven games he appeared in and posted 21 stops, the pick for a score and four passes defensed.
- . To open 2023, Lattimore came up with a standout performance in the season-opening win over Tennessee. In addition to his 15th career pick, to move him into a tie for eighth place in club record books in interceptions, he also had four passes defensed, the third time in his career, he has deflected at least four throws in a contest.

## **GET A HAND ON**

Lattimore's 85 passes defensed since entering the NFL in 2017 are the most by a Saint and ranked third in the league despite missing ten games in 2022. In 2023, Lattimore is tied for the team lead and fourth in the NFL with seven passes defensed.

## PASSES DEFENSED IN THE NFL SINCE 2017

## (Press Box Stats)

Rk. Defender	PD
1. James Bradberry, CarNYG-Phi.	93
2. Darius Slay, DetPhi.	91
3. Marshon Lattimore, NO	85
4. Xavien Howard, Mia.	81
5. Jalen Ramsey, Jax-LAR	78

#### 2021 NFL PASS DEFENSED LEADERS

## (Press Box Stats)

3.	Marshon Lattimore, NO	19
2.	Trevon Diggs, Dal.	21
1.	J.C. Jackson, NE	23
Rk	. Defender, Team	PD

## **CB PAULSON ADEBO**

- 2021 NFL Draft out of Stanford, Adebo overcame not playing college football in 2020 to make significant contributions to the Saints secondary in his first season with the club. The Texas native finished his college career playing in 22 games with 21 starts for Stanford and recording 97 tackles, 34 passes defensed and eight interceptions, earning All-Pac 12 honors in both 2018 and 2019.
- Adebo showed his development by opening opposite Lattimore in the 2021 regular season opening win vs. Green Bay and returning a pick 33 yards in the third quarter to become the first Saints defender to have an interception in his NFL debut since LB James Allen vs. Tampa Bay on September 8, 2002. He then added a second pick in the Week Five win at Washington. With a pick in the regular season finale at Atlanta, Adebo finished his rookie campaign ranked fifth on the club with 63 tackles (54 solo), tied for first with three picks and added eight passes defensed and two special teams stops.

44

- Adebo fought off injuries and played in 13 games with 12 starts to lead the team's corners with 60 tackles (51 solo) and added seven passes defensed for the NFL's secondranked club in opponent passing yards per game.
- •Sharpened by an extensive training camp competition, Adebo recorded his first interception since his rookie year in the season-opening win over Tennessee and a fumble recovery in a Monday night win at Carolina. After missing two games (hamstring), Adebo came back to action in the Oct. 8 34-0 shutout of New England and had two passes defensed. On Thursday night at Jacksonville, he posted a club-best seven tackles, a team-high two passes defensed and one forced fumble.

#### **CB ALONTAE TAYLOR**

- .•Selected by the Saints in the second round (49<sup>th</sup> overall) of the 2022 NFL Draft out of Tennessee, Taylor shook off early injuries to play in 13 games with nine starts and posted 45 tackles (38 solo) and a club-best 11 passes defensed.
- Moving to the nickel position in 2023, Taylor has 33 tackles and seven passes defensed playing in the nickel, tied for fourth in the NFL and for the teame lead.

Taylor's pass defense total was ranked fourth among NFL rookies.

## GET A HAND UP

## 2022 NFL ROOKIE PASS DEFENSED LEADERS

(Press Box Stats)

Rk. Rookie, Team					
1.	Sauce Gardner, NYJ	20			
2.	Tariq Woolen, Sea.	16			
3.	Martin Emerson Jr., Cle.	15			
4.	Alontae Taylor, NO	11			

He was the first rookie since Lattimore to lead the Saints in pass breakups (11), and only the fourth rookie in team history to do so (Saints did not track passes defensed before 1980).

## NEW ORLEANS SAINTS ROOKIES TO LEAD DEFENSE IN PASSES DEFENSED

Player, Season	PD
Marshon Lattimore, 2017	18
Robert Massey, 1989	18
Dave Waymer, 1980	18
Alontae Taylor, 2022	11

#### **S MARCUS MAYE**

- .•Originally a second round draft pick of the New York Jets in 2017 out of the University of Florida, Maye is a seven-year NFL veteran who has recorded career totals of 388 tackles (270 solo), 4.5 sacks, seven interceptions, 27 passes defensed, five forced fumbles and one fumble recovery in 74 career games, all starts. Despite missing five contests in 2022, Maye recorded 60 tackles and one forced fumble. Maye is coming off a pair of performances in back-to-back contests, where he has led the team with a total of 18 tackles, adding two passes defensed in the December 18 win over Atlanta. 18 months removed from Achilles surgery, Maye will team with Mathieu for a formidable safety tandem.
- .•At the start of the third quarter of September 10 seasonopening win over Tennessee, May recorded his first interception of a Saint, when he picked off Titans QB Ryan Tannehill to extinguish a potential scoring drive. In the Sept. 18 win over Carolina, he tied for the team lead with seven tackles and one sack.

LB Pete Werner (2)
CB Paulson Adebo (3)

## HOW THE SAINTS WERE BUILT

• 2011 T Landon Young (6) DRAFT **FREE AGENTS** DE Cameron Jordan (1a) DE Tanoh Kpassagnon (UFA-KC) • 2015 • 2022 DRAFT DRAFT Andrus Peat (1a) WR Chris Olave (1a) T Trevor Penning (1b) • 2016 CB Alontae Taylor (2) DRAFT LB D'Marco Jackson (5) **FREE AGENTS** WR Michael Thomas (2a) WR Keith Kirkwood (FA) • 2017 S Tyrann Mathieu (FA) DRAFT S Marcus Maye (UFA-NYJ) WR Rashid Shaheed (Rookie FA) CB Marshawn Lattimore (1a) LB Nephi Sewell (Rookie FA) T Ryan Ramczyk (1b) RB Alvin Kamara (3a) LB Ty Summers (FA) **FREE AGENTS** CB Isaac Yiadom (FA) LS Zach Wood (FA) **WAIVERS** • 2023 DRAFT QB Taysom Hill (GB) DT Bryan Bresee (1) 2018 DE Isaiah Foskey (2) **FREE AGENTS** RB Kendre Miller (3) LB Demario Davis (UFA-NYJ) OL Nick Saldiveri (4a) DB J.T. Gray (Rookie FA) QB Jake Haener (4b) DB Jordan Howden (5) • 2019 DRAFT WR A.T. Perry (6) **FREE AGENTS** C/G Erik McCoy (2) S Ugo Amadi (FA) **FREE AGENTS** DE Carl Granderson (Rookie FA) WR Lynn Bowden (FA) QB Derek Carr (FA) • 2020 G/C Max Garcia (FA) TE Jimmy Graham (FA) C/G Cesar Ruiz (1) LB Zack Baun (3a) K Blake Grupe (Rookie FA) FREE AGENTS P Lou Hedley (Rookie FA) OL James Hurst (FA) DB Lonnie Johnson Jr. (UFA-Ten.) TE Juwan Johnson (Rookie FA) TE Foster Moreau (FA) DE Kyle Phillips (FA) DL Malcolm Roach (Rookie FA) QB Jameis Winston (UFA-TB DT Khalen Saunders (UFA-KC) DT Nathan Shepherd (UFA-NYJ) RB Jamaal Williams (UFA-GB) 2021 DRAFT

## PLAYER BIOS NOT IN MEDIA GUIDE

73 MAX GARCIA G/C

HEIGHT: 6-4 WEIGHT: 309

COLLEGE: FLORIDA

**JOINED SAINTS: FA-23** 

**NFL EXPERIENCE: 9** 

BORN: 10/9/91

NFL CAREER – Garcia has played in 105 regular-season games with 59 starts and in 4 postseason games with one start and was a member of the Broncos team that won Super Bowl 50 in his rookie season after he was selected by Denver in the fourth round of the NFL Draft out of Florida. This versatile lineman has started 46 games at right guard, nine at left guard and four at center in the regular season with his lone playoff start coming at right guard, allowing him to compete at all three interior positions after signing with New Orleans at the start of training camp. In 2022, he appeared in 12 games with seven starts at right guard for Arizona.

CAREER TRANSACTIONS – Signed by the New Orleans Saints to a one-year contract, 7/25/23; Signed off the Giants' practice squad by the Arizona Cardinals, 9/10/22; Signed to the Giants practice squad, 9/2/22; Released by the Giants, 8/31/22; Signed by the Giants to a one-year contract (UFA-Arz.), 3/28/22; Re-signed by Arizona to a one-year contract, 3/25/21; Re-signed by Arizona to a one-year contract, 3/24/20; Activated by Arizona off PUPL, 11/6/19; Placed by Arizona on PUPL, 8/31/19; Signed by the Cardinals to a one-year contract (UFA-Den.), 3/14/19; Placed by Denver on Injured Reserve, 11/20/18; Signed by the Broncos to a four-year contract, 5/13/15; Selected by the Broncos in the fourth round (133<sup>rd</sup> overall) of the 2015 NFL Draft.

2022 - Spent the season with the Cardinals after being signed off the Giants' practice squad in week one. Appeared in 12 games with five starts at right guard and two at left guard, allowing only one sack...Received first start of season in Thursday Night victory vs. New Orleans, Oct. 22, when Cardinals rushed for 127 yards and two touchdowns. **2021** – Appeared in 15 games for Arizona with 11 starts, including seven at right guard and four at center. Opened NFC Wild Card Playoff loss at Los Angeles Rams at right guard, 1/17/22. **2020** – Appeared in 14 games for the Cardinals, seeing the majority of his snaps on special teams. 2019 - Appeared in seven games for Arizona after starting the season on PUP from a knee injury the prior season, seeing the majority of his snaps on special teams. 2018 -Saw action in nine games for the Denver Broncos, starting his last four appearances, allowing only one sack... Suffered a season-ending knee injury vs. Houston, Nov. 4.

2017 – Played and started all 16 games for Broncos at right guard. 2016 – Played and started all 16 games at left guard for Denver. 2015 – Played in 16 games for Denver in his rookie campaign, making five starts, including the last three regular season contests at left guard. Played in all three postseason contests.

COLLEGE – Began his collegiate career at Maryland before transferring to University of Florida...Played in 39 games with 37 starts at the two schools...Started at left-tackle, guard and center...In 2014, voted second-team All-SEC after starting all 13 games at center following offseason transition from tackle to left guard...Twice named SEC Lineman of the week...In his first season with Florida in 2013, started all 12 games and saw action at both left tackle and guard...Redshirted in 2012...Started 12 games at left tackle for Maryland in 2011...Majored in Family, Youth and Community Sciences.

**PERSONAL** – Attended Norcross (Ga.) HS, where he was named honorable mention Class 5A All-Georgia as a senior...Also competed in the shot put and discus events and traveled to Australia in the summer of 2009 to compete in a World Track meet.

80 JIMMY GRAHAM TE

HEIGHT: 6-7 WEIGHT: 265

COLLEGE: MIAMI (Fla.)
JOINED SAINTS: FA-23

**NFL EXPERIENCE: 13** 

**BORN: 11/24/86** 

NFL CAREER - New Orleans' third round draft choice in 2010 after playing four years of basketball and just one year of football at the University of Miami (Fla.). Graham broke out in his second year with the Saints totaling 99 catches for 1,310 yards with 11 touchdowns and went on to lead the team in receiving for four consecutive seasons. Graham's production has been among the top 10 in NFL history at the tight end position in all three major categories: receptions, yards, and receiving touchdowns. Graham posts career totals of 713 receptions, 8,506 yards, and 85 touchdowns. His 85 receiving touchdowns rank 4th all time among NFL tight ends, while his 51 touchdowns as a Saint rank 2<sup>nd</sup> in franchise history. He and Kansas City's Travis Kelce are the only two tight ends in NFL history to have multiple seasons of 1200- plus receiving yards and 10- plus receiving touchdowns. Graham returns to New Orleans, the location of his most personal and team success

### **CONTINUED ON NEXT PAGE**

## PLAYER BIOS NOT IN MEDIA GUIDE

#### CONTINUED FROM PREVIOUS PAGE-JIMMY GRAHAM

HONORS – 2020: Team nominee for Walter Payton NFL Man of the Year; 2017: Pro Bowl; 2016: Pro Bowl; 2014: Pro Bowl; 2013: Pro Bowl; First-team *AP* All-Pro; All-Pro (CBSSports.com, ESPN.com, *Sports Illustrated* and *The Sporting News*); PFWA All-NFL and All-NFC; NFC Offensive Player of the Week (Week 3); NFC Offensive Player of the Month (September). 2012: NFC Offensive Player of the Week (Week 10); 2011: Pro Bowl starter; Second-team *Associated Press* All-Pro; *Pro Football Weekly*/PFWA All-NFC; Ed Block Courage Award (Saints recipient).

CAREER TRANSACTIONS – Signed to a one-year contract by the Saints , 7/25/23; Signed to a two-year contract with the Bears. 3/18/20; Released by the Packers, 3/12/2020; Signed to a three-year contract with the Packers (UFA-Sea.), 3/16/18; Placed by Seahawks on Injured Reserve, 11/30/15; Traded to the Seahawks in exchange for C Max Unger and a first round draft pick, 3/10 2015; Resigned to a four- year contract by the Saints, 7/15/14; Designated franchise player by New Orleans, 3/3/14; Agreed to terms on a four-year contract with New Orleans, 7/28/10; Selected by the Saints in the third round (95<sup>th</sup> overall) of the 2010 NFL Draft.

2021 - Appeared in 15 games with six starts totaling 14 receptions for 167 yards (11.9 avg.) and three touchdowns in second season in Chicago...Caught a season-long 28yard pass at Pittsburgh, Nov. 8... Recorded a season-high 34 yards on two receptions and a touchdown against Detroit, Nov. 25...Posted two receptions for 30 yards and a touchdown in a win at Seattle, Dec. 26. 2020 - Appeared in all 16 games with 15 starts in his first season with Chicago; led the Bears with eight receiving touchdowns and was third on the team with 50 receptions for 456 yards...Walter Payton Man of the Year team nominee...Hauled in a season-high six catches for 60 yards and two touchdowns at Atlanta, Sept. 27...Posted six catches for 55 yards and a touchdown at Tennessee, Nov. 8...Recorded a seasonhigh 69 yards on four receptions, including a season-long 30 yard reception to go along with two touchdowns at Jacksonville, Dec. 27. The two TD receptions marked his 17th career multi-touchdown game. Reeled in two passes for 25 yards, including a 19-yard touchdown reception in the NFC Wild Card playoff at New Orleans, 1/10/21. 2019 - Appeared in all 16 games with ten starts in final season with Green Bay, racking up 38 receptions for 447 yards and three TDs...Posted a season-high six catches for 61 yards and a TD vs Philadelphia, Sept. 26...Recorded four catches for 65 yards and a TD against Detroit, Oct. 14...Played in both playoff games: Caught three passes for 49 yards in a divisional round victory against Seattle, 1/12/20...Had four receptions for 59 yards, including a long of 42 yards, in

NFC Championship at San Francisco, 1/19/20. 2018 - Appeared in all 16 games with 12 starts in his first season with Packers. Second on team with 55 receptions for 636 yards and two touchdowns...Recorded ninth-most receiving yards and catches among NFL tight ends. Led team in receiving with 95 yards on six catches against Minnesota, Sept. 16...Posted season-high 104 yards on five receptions vs. San Francisco, Oct. 15, his first 100 yard receiving game since 2016; Season-high 54 yard grab at the end of the first quarter... Hauled in season high eight receptions for 50 yards against Arizona, Dec. 2. 2017 - Played in all 16 games with 10 starts posting 57 receptions for 527 yards and 10 touchdowns in final season in Seattle...Led all NFL tight ends in TD receptions and earned fifth Pro Bowl selection...All 10 of his receiving touchdowns came inside the red zone, most in league... Recorded a seasonhigh 72 yards on seven catches at Tennessee, Sept. 24... Hauled in two touchdowns on six receptions at Arizona, Nov. 9...Tied season-high with seven catches for 58 yards and one touchdown against Atlanta, Nov. 20. 2016 - Appeared in all 16 games with 15 starts, setting Seattle tight end records with 65 receptions for 923 yards...ranked No. 1 among NFL tight ends in yards per catch with a careerhigh 14.2 average and No. 3 in receiving yards...Tied for second among NFL tight ends with three games of 100plus receiving yards...Was selected to his fourth career Pro Bowl...Started both playoff games totaling six receptions for 59 yards and a touchdown...Recorded six catches for 100 yards and a TD against San Francisco, Sept. 25... Eclipsed the 100-yard mark for the second straight game reeling in game highs with six catches and 113 yards at New York Jets, Oct. 2...Led the Seahawks with six receptions for 89 yards against Atlanta, Oct. 16...Posted a season-high eight catches for 103 yards and two touchdowns vs. Buffalo, Nov. 7, becoming the first TE in team history with eight-plus catches, 100-plus yards, and two TD catches in a game...Hauled in six passes for 63 yards and touchdown against Carolina, Dec. 4. 2015 - Started all 11 games he appeared in; his first season with the Seahawks was cut short (knee)...Caught 48 passes for 605 yards and two TDs...Recorded six receptions for 51 yards and one TD in Seahawks debut at St. Louis, Sept. 13...Led team with seven receptions for 83 yards and a touchdown against Chicago, Sept. 27...Posted season-high eight catches and tied franchise single-game record for a TE with 140 yards receiving vs. Carolina, Oct. 18... Team highs with seven receptions for 75 yards at Dallas, Nov. 1...Tied for second on team with four catches for 75 yards including a 36-yard reception against Pittsburgh, Nov. 29.

## **CONTINUED ON NEXT PAGE**

## PLAYER BIOS NOT IN MEDIA GUIDE

#### CONTINUED FROM PREVIOUS PAGE-JIMMY GRAHAM

**2014** – Appeared in 16 games with 13 starts. Led team in receiving for fourth consecutive season and finished second in NFL in receiving among TEs with 85 catches for 889 yards and 10 TDs. Led team with eight receptions for 82 yards at Atlanta, Sept. 7...Tied career-high with 10 receptions for 118 yards and two TDs at Cleveland, Sept.14, his 10<sup>th</sup> multiple touchdown game and 13<sup>th</sup> career game with 100+ yards...Team-high eight receptions for game-high 86 yards and a TD at Dallas, Sept. 28...Second on team with five receptions for 59 yards and a 22-yard TD vs. Green Bay, Oct. 26...Had game-high seven receptions for 83 yards with a TD at Carolina, Oct. 30...Led team and tied career-high with 10 receptions for 76 yards and two TDs vs. San Francisco, Nov. 9...Hauled in six receptions for 47 yards and two TDs vs. Baltimore, Nov. 24...Tied for team lead with five receptions for game-high 87 yards at Chicago, Dec. 15... Tied for team lead with six receptions for 53 yards and a TD vs. Atlanta, Dec. 21. 51st career TD, gaining sole possession of second place on team's all-time list. First Saint to have three seasons with double-digit TD grabs...Started and led team with game-high six receptions for 54 yards at Tampa Bay, Dec. 28. 2013 - Enjoyed one of the most prolific campaigns for a TE, leading team in receiving for third consecutive season with 86 receptions for 1,215 yards (14.1 avg.) with team-record 16 TDs, second-highest receiving TD total for a tight end all-time, which led the NFL in scoring grabs, second in scoring among non -kickers...Led TDs in virtually every receiving category, while overall, ranked 13th in NFL in receptions, 15th in receiving yardage and tied for 11th in third down receptions (25). Tied club record for 100-yard receiving games (6), tied for most in NFL records for a TE...Started and caught four receptions for 45 yards and a TD vs. Atlanta, Sept. 8... Started and finished with ten receptions for career-high 179 yards with a TD at Tampa Bay, Sept. 15...Started and caught nine passes for game-high 134 yards and two TDs vs. Arizona, Sept. 22, earning NFC Offensive Player of the Week...Capped month hauling in four passes for 100 yards and two TDs as he became the first Saints TE to be named NFC Offensive Player of the Month, as his 413 receiving yards over the final three games of month is tied with Shannon Sharpe (1996) and Dave Kocourek (1961) for highest total by a TE in a three-game span...At Chicago, Oct. 6, hauled in ten receptions for 135 yards (13.5 avg.), as he tied NFL-record streak of four consecutive games with over 100-yards receiving by a TE. 548 receiving yards during streak were the most by a TE over any four-game span in a single season...Caught three passes for 37 yards and two TDs vs. Buffalo, Oct. 27...Started and posted nine receptions for 116 yards with two TDs to lead team in catches, vardage and TDs at N.Y. Jets, Nov. 3... Caught five passes

for 59 yards vs. Dallas, Nov. 10...Started and caught teamleading six passes for 41 yards vs. San Francisco, Nov. 17...Started and led team in receiving, catching five passes for 100 yards, including a 44-yard TD at Atlanta, Nov. 21. With sixth 100-yard receiving game of season, tied franchise record and NFL single-season mark for a tight end (Tony Gonzalez - 2000, 04)...Led team in receiving with 42 yards, while hauling in a TD to set then-team-mark with 12 scores at Seattle, Dec. 2...Had six receptions for 58 yards with two TDs, surpassing the 1,000 yards receiving mark for second time in three seasons vs. Carolina, Dec. 8... Started and tied for team receiving lead with five grabs for 73 yards, including a five-yard TD at Carolina, Dec. 22... Started and caught five passes for 71 yards and a TD vs. Tampa Bay, Dec. 29...In two postseason contests with one start, recorded four receptions for 52 yards (13.0 avg.). 2012 - Played in 15 games with nine starts and led team in receiving with 85 receptions for 982 yards with nine TDs. Third on team in receiving yardage and second in TD receptions. Tied for 13th in the NFL in receiving, third at his position. Among tight ends, yardage total ranked second and touchdown total tied for second. With at least one touchdown in the first three games, carrying over from the last three contests of 2011, Graham's six-game streak of touchdown receptions set a team record, while he tied for the longest streak in touchdowns. The six-game touchdown reception streak tied for second-longest among TEs since the 1970 AFL-NFL merger. 2012 - Vs. Washington, Sept. 9, started and tied for team-lead with six receptions for 85 yards (14.2 avg.) with a TD...Started at Carolina, Sept. 16 and caught seven passes for 71 yards with a TD...Started and hauled in four receptions for 16 yards with a TD vs. Kansas City, Sept. 23...Made seven receptions for 76 yards at Green Bay, Sept. 30...Inactive (ankle) at Tampa Bay, Oct. 21...At Denver, Oct. 28, made five receptions for 63 yards with a TD...Vs. Philadelphia, Nov. 5, led team with eight receptions for 72 yards and a TD...Most explosive game of career to date vs. Atlanta, Nov. 11, when he caught seven passes for 146 yards (20.9 avg.) and tied career-best with two TDs. Yardage total highest by Saints TE in a game. Named NFC Offensive Player of the Week for first time...Started and led team in receptions with six catches for 29 yards and a TD at Oakland, Nov. 18... Caught four passes for 59 yards (14.8 avg.) at Atlanta, Nov. 29...Finished with five receptions for 56 yards at N.Y. Giants, Dec. 9...Started and recorded five receptions for 69 yards (13.8 avg.) vs. Tampa Bay, Dec. 16...Hauled in seven passes for 88 yards at Dallas, Dec. 23, but his biggest play was when he recovered a fumble by Marques Colston in overtime that set up the game-winning field goal...In finale vs. Carolina, Dec. 30, led team in receiving with nine catches for 115 yards and a TD.

48

## PLAYER BIOS NOT IN MEDIA GUIDE

#### CONTINUED FROM PREVIOUS PAGE-JIMMY GRAHAM

2011 - Enjoyed the most prolific season by a TE in franchise history to date in all categories. Played in all 16 games with 11 starts, leading team in catches, yardage and scoring grabs with a then-club record 99 receptions for 1,310 yards (13.2 avg.) with 11 touchdowns as he was selected a Pro Bowl starter, second-team AP All-Pro and the team winner of the Ed Block Courage Award. Receiving touchdown total was tied for first in club record books at the time. Yardage total ranked fourth. Yardage total was ranked second all-time in NFL history for tight ends, while receptions total tied for third and scoring grab total was then tied for eighth. Also set team record for a tight end with seven or more receptions in seven games and at least six in 10 contests and set a club mark for all Saints by having at least 50 yards receiving in 14 games (now tied with Michael Thomas-2019). Contributed to an offense that produced an NFL-record 7,474 net yards and club record 416 first downs...In postseason, finished with 12 receptions for 158 yards (16.6 avg.) with a team-best three TDs...In NFL opener at Green Bay, Sept. 8, had four receptions for 56 yards, including a fourth quarter five-yard TD grab... Finished with six receptions for 79 yards (13.2 avg.) in home opener vs. Chicago, Sept. 18...Had first career 100yard game, when he finished with four grabs for a teambest 100 yards (25.0 avg.) with a TD vs. Houston, Sept. 25. Fourth quarter 27-yard scoring grab ignited a 23-point fourth quarter...Set career-highs in catches (has equaled four additional times), yardage (since broken) and receiving long at Jacksonville, Oct. 2, when he grabbed ten balls for 132 yards (13.2 avg.), including a 59-yard grab, with one TD...Became first Saints TE to have three straight 100yard games when he led New Orleans in receiving and yardage with eight grabs for 129 yards at Carolina, Oct. 9... Became the first Saint and only the second TE since the 1970 AFL-NFL merger to have four straight games of 100 yards receiving when he had seven grabs for a game-high 124 yards at Tampa Bay, Oct. 16. This capped a four-game period where Graham had 29 receptions for 485 yards with two TDs...Caught two TDs as part of six receptions for 54 yards vs. Indianapolis, Oct. 23, his second career multiple-TD game...Finished with seven receptions for 82 yards, including a second quarter 21-yard scoring grab at Atlanta, Nov. 13...Had second two-TD performance of the season and third of his career to date as he tied for the team lead with eight catches for 84 yards vs. N.Y. Giants, Nov. 28... Caught eight passes for 89 yards on Sunday night vs. Detroit, Dec. 4, to become the first Saints tight end to surpass 1,000 yards receiving...Shook off an early fumble to record seven receptions for 70 yards with a second quarter oneyard TD at Minnesota, Dec. 18...Had four receptions for 42 yards, including a second guarter nine-yard TD near the

end of the first half to give New Orleans a 21-10 halftime lead vs. Atlanta, Dec. 26. It was the tenth TD grab of the season for Graham, giving him the club record for a tight end...Vs. Carolina, 1/1/12, Graham had eight receptions for 97 yards and a TD. For a brief moment, Graham held the NFL record for receiving yards in a season by a TE (1,310) before New England's Rob Gronkowski caught a 23-yard pass in the final two minutes at Buffalo to up his season total to 1,327...In NFL postseason debut in the NFC Wild Card Playoff vs. Detroit, third quarter three-yard TD grab opened up a 24-14 lead. Tied for team lead in receiving with seven catches for 55 yards. Reception total was the highest by a Saints TE in a postseason contest...In the NFC Divisional playoff at San Francisco, Graham finished with five receptions for 103 yards with two TDs, the latter two being franchise playoff records for a TE. Graham's 66yard fourth quarter scoring reception, the longest for a Saints TE in a postseason contest, had given New Orleans a lead with under two minutes left...In the Pro Bowl, finished with five receptions for 74 yards, including a second quarter two-yard TD pass from Drew Brees. 2010 - Appeared in 15 games with five starts and had 31 receptions for 356 yards with five TDs...Added a three-yard rush and a special teams tackle...Reception and yardage total third all-time among Saints rookie tight ends and receiving TD total second...Caught four of his TDs in a three-week span from weeks 15-17...Recorded one special teams stop and made an athletic play to save a ball on a punt from going out of bounds that was recovered by LS Jason Kyle to set up a TD vs. Atlanta, Sept. 26...Converted a third down with a three-yard rush vs. Carolina, Oct. 3...Made first career start in two-TE set at Arizona, Oct. 10...Made first career catch, an 11-yard grab at Tampa Bay, Oct. 17...Caught four passes for 38 yards and recovered a fumble on a Saints punt return and advanced ball 20 yards vs. Cleveland, Oct. 24...Started and had three receptions for 49 yards, including his first career TD, a 19-yard grab, at Carolina, Nov. 7 field goal...Filled in for an injured Jeremy Shockey and had five receptions for 72 yards vs. Seattle, Nov. 21...Caught three passes for 72 yards, including a career-long 52-yard grab to set up a field goal before halftime at Cincinnati, Dec. 5...Had five receptions for 29 yards, including 18-yard and one-yard TD grabs in first multiple-score game at Baltimore, Dec. 19...Started in three-TE set and had game-winning six-yard TD with 3:24 left on Monday night at Atlanta, Dec. 27...Started and had two receptions for 15 yards, including a four-yard TD in regular season finale vs. Tampa Bay, 1/2/11, before departing with a season-ending ankle injury.

## PLAYER BIOS NOT IN MEDIA GUIDE

### CONTINUED FROM PREVIOUS PAGE-JIMMY GRAHAM

**COLLEGE** – Appeared in 13 games with one start in a multiple-TD set in only season of college football and made 17 receptions for 213 yards (12.5 avg.) with five TDs... Appeared in 120 games with 39 starts for basketball team as a four-year letterwinner and averaged 4.2 points per game and 4.2 rebounds per game, while his 104 blocked shots ranked eighth in school history when he finished his career...Two-time Academic All-ACC...Earned business degree with a double major in marketing and management.

PERSONAL - Attended Charis Preparatory (Goldsboro, N.C.) Academy, where he played basketball, football, baseball and tennis...On the hardwood, earned All-American honorable mention from Street & Smith Magazine, in addition to garnering All-State and conference and team Most 1.5 sacks and a pass defense. Became one of two undraft-Valuable Player honors...As a senior, averaged 20.7 points, 13.8 rebounds and 4.6 blocks per game...During his junior season, grabbed 15.1 rebounds and scored an average of 18.2 points per game...Earned his pilot's license in 2012; has earned several ratings and flies aero- COLLEGE - In his four years at Tennessee, Phillips apbatics, seaplanes and helicopters...The only two NFL games Graham had ever attended prior to being drafted by the Saints was a 2008 New Orleans-Oakland contest at the Superdome and Super Bowl XLIV...A former foster child, has provided both financial and in-person support to Boys Town Louisiana...Supported Second Harvest Food Bank of Greater New Orleans and the Toys for Tots program.

91 KYLE PHILLIPS DE

**HEIGHT: 6-4 WEIGHT: 277** 

**COLLEGE: TENNESSEE** 

JOINED SAINTS: FA-23

**NFL EXPERIENCE: 4** 

BORN: 10/20/95

**NFL CAREER** – Phillips was originally signed by the Jets as a rookie free agent in 2019, out of Tennessee. Nashville native played in 29 games with eight starts for Jets (2019-21) and has career totals of 68 tackles (44 solo), 2.5 sacks, 23 stops for loss and a pass defense. In 2019, snared a roster spot and played in 15 games with four starts. He recorded 42 tackles, including a team-leading 18 for loss (coaches stats) to go with 1.5 sacks. In 2021, Returned to action from a season-ending ankle injury in 2020 and finished with 15 tackles, one sack and two stops for loss in 2021.

**CAREER TRANSACTIONS** – Signed by Saints, 7/31/23; Activated by the Jets off Reserve/Non-Football Injury (COVID-19), 1/6/22; Placed by the Jets on Reserve/Non-Football Injury (COVID-19), 1/2/22; Activated off PUP, 11/17/21; Placed by the Jets on PUP, 8/31/21; Placed by the Jets on Injured Reserve (ankle), 10/28/20; Signed by New York Jets as undrafted free agent, 5/10/19.

**2021** – Appeared in seven games for Jets with one start, recording 15 tackles with a stop for loss and a sack... Dropped Taysom Hill for a nine-yard loss vs. New Orleans, Dec. 12, to go with three tackles (two solo). 2020 - Appeared in seven games for Jets, recording 11 tackles with three stops for loss. Week Seven ankle injury sidelined Phillips for rest of season. **2019** – Appeared in 15 games for the Jets with four starts, recording 42 tackles (31 solo), ed rookies to start at least four games for Jets. Had teamleading 18 tackles for loss.

peared in 41 games with 21 starts on the defensive line and recorded 114 total tackles, including 16 for loss, 8.0 sacks, nine passes defensed, one interception returned for a touchdown and one forced and recovered fumble during that time...As senior (2018), posted career-best 56 tackles and finished second on team in sacks (five) and tackles for loss (eight) after appearing in all 12 games and added four passes defensed, a forced fumble, a recovered fumble and a blocked kick...Three-time Academic All-SEC selection was named a semifinalist for the second annual Jason Witten Collegiate Man of the Year Award following his senior year, presented to a Division I football player that demonstrates leadership, sportsmanship and integrity on and off the field. Additionally, Phillips took part in a 13-day study abroad trip to Vietnam after he was inducted into the 2016-17 VOLeaders Academy Class...Graduated with a degree in Communication Studies.

PERSONAL - Attended Hillsboro (Nashville, Tenn.) HS, where as a senior he recorded 58 tackles (22.5 for loss) with 13 sacks and was named All-Midstate as well as one of The Tennessean...Four-star recruit and played in the 2015 All-American Bowl...Mother, Theresa, served as athletic director of Tennessee State from 2002-19, previously serving as their women's basketball coach from 1989-2000 after a playing career at Vanderbilt...In his time with Jets, Was selected by the Jets equipment staff as the 2019 Bill Hampton Award winner, which is given annually to a Jets rookie who displays the most friendly, courteous, and neat behavior in the locker room.

NEW ORLEANS SAINTS A	ΙΡΗΔR	FTICAL	ROS	TFR (as of	10/24	/23)	
No. Name	Pos.	Ht.	Wt.	Born	Exp.	College	H.S. Hometown
29 Adebo, Paulson	CB	6-1	192	7/3/99	3	Stanford	Mansfield, Texas
0 Amadi, Ugo	S	5-9	201	5/16/97	5	Oregon	Nashville, Tenn.
53 Baun, Zack	LB	6-3	225	12/30/96	4	Wisconsin	Brown Deer, Wis.
5 Bowden Jr., Lynn 90 Bresee, Bryan	WR DT	6-1 6-5	204 305	10/14/97 10/6/01	3 R	Kentucky Clemson	Warren, Ohio Damascus, Md.
4 Carr, Derek	QB	6-3	215	3/28/91	10	Fresno State	Bakersfield, Calif.
56 Davis, Demario	LB	6-2	248	1/11/89	12	Arkansas State	Brandon, Miss.
55 Foskey, Isaiah	DE G	6-5	265	10/30/00	R 9	Notre Dame	Concord, Calif.
73 Garcia, Max 80 Graham, Jimmy	TE	6-4 6-7	309 265	11/9/91 10/24/86	9 13	Florida Miami (Fla.)	Norcross, Ga. Goldsboro, N.C.
96 Granderson, Carl	DE	6-5	261	12/18/96	5	Wyoming	Sacramento, Calif.
48 Gray, J.T.	DB	6-0	202	1/18/96	6	Mississippi State	Clarksdale, Miss.
19 Grupe, Blake 3 Haener, Jake	K QB	5-7 6-1	156 200	11/5/98 3/10/99	R R	Notre Dame Fresno State	Sedalia, Mo. Danville, Calif.
39 Hedley, Lou	P	6-4	220	6/27/93	R	Miami (Fla.)	Mandurah, Au.
7 Hill, Taysom	QB	6-2	221	8/23/90	7	Brigham Young	Pocatello, Idaho
31 Howden, Jordan	DB	6-0	209	5/14/00	R	Minnesota	San Diego, Calif.
74 Hurst, James 52 Jackson, D'Marco	OL LB	6-5 6-1	310 233	12/17/91 7/20/98	10 2	North Carolina Appalachian State	Plainfield, Ind. Spartanburg, S.C.
28 Johnson Jr., Lonnie	CB	6-2	213	11/4/95	5	Kentucky	Gary, Ind.
83 Johnson, Juwan	TE	6-4	231	9/13/96	4	Oregon	Glassboro, N.J.
94 Jordan, Cameron	DE	6-4	287	7/10/89	13	California	Chandler, Ariz.
41 Kamara, Alvin 18 Kirkwood, Keith	RB WR	5-10 6-3	215 210	7/25/95 12/26/94	7 4	Tennessee Temple	Atlanta, Ga. Neptune Township, N.J.
92 Kpassagnon, Tanoh	DE	6-7	289	6/14/94	7	Villanova	Ambler, Pa.
23 Lattimore, Marshon	СВ	6-0	192	5/20/96	7	Ohio State	Cleveland, Ohio
32 Mathieu, Tyrann	S	5-9	190	5/13/92	11	LSU	New Orleans, La.
6 Maye, Marcus 78 McCoy, Erik	S C/G	6-0 6-4	207 303	3/9/93 8/27/97	7 5	Florida Texas A&M	Melbourne, Fla. Lufkin, Texas
25 Miller, Kendre	RB	6-0	220	6/11/02	R	TCU	Mount Enterprise, Texas
87 Moreau, Foster	TE	6-4	250	5/6/97	5	LSU	New Orleans, La.
12 Olave, Chris 75 Peat, Andrus	WR G/T	6-0 6-7	187 316	6/27/00 11/4/93	2 9	Ohio State Stanford	San Marcos, Calif. Tempe, Ariz
70 Penning, Trevor	T	6-7	325	5/15/99	2	Northern Iowa	Mason City, Iowa
17 Perry, A.T.	WR	6-5	205	10/26/99	R	Wake Forest	Lake Worth, Fla.
91 Phillips, Kyle	DE T	6-4	277	5/5/97	4	Tennessee	Nashville, Tenn.
71 Ramczyk, Ryan 97 Roach, Malcolm	T DL	6-6 6-3	314 290	4/22/94 6/9/98	7 4	Wisconsin Texas	Stevens Point, Wis. Baton Rouge, La.
51 Ruiz, Cesar	C/G	6-4	316	6/14/99	4	Michigan	Camden, N.J.
64 Saldiveri, Nick	OL	6-6	316	8/14/00	R	Old Dominion	Monroe. N.C.
99 Saunders, Khalen	DT LB	6-0 6-0	324 228	8/9/96	5 1	Western Illinois Utah	St. Louis, Mo.
45 Sewell, Nephi 22 Shaheed, Rashid	WR/RS		180	12/19/98 8/31/98	2	Weber State	St. George, Utah San Diego, Calif.
93 Shepherd, Nathan	DT	6-4	315	10/9/93	6	Fort Hays State	Ajax, Ontario, Canada
42 Summers, Ty	LB	6-1	241	12/31/95	5	TCU	San Antonio, Texas
1 Taylor, Alontae 13 Thomas, Michael	CB WR	6-1 6-3	199 212	12/3/98 3/3/93	2 8	Tennessee Ohio State	Manchester, Tenn. Woodland Hills, Calif.
20 Werner, Pete	LB	6-3	242	6/5/98	3	Ohio State	Indianapolis, Ind.
21 Williams, Jamaal	RB	6-0	224	4/3/95	7	Brigham Young	Fontana, Calif.
2 Winston, Jameis	QB LS	6-4 6-3	231 255	1/6/94 1/10/93	9	Florida State Southern Methodist	Hueytown, Ala. Rowlett. Texas
49 Wood, Zach 27 Yiadom, Isaac	CB	6-1	188	2/20/96	7 6	Boston College	Worcester, Mass.
67 Young, Landon	Т	6-7	321	8/21/97	3	Kentucky	Lexington, Ky.
Players on Active Roster: (53)							
Practice Squad: (15)							
24 Abram, Johnathan	S	6-0	205	10/25/96	5	Mississippi State	Columbia, Miss.
11 Dantzler, Cameron	DB	6-2	188	9/3/98	4	Mississippi State	Hammond, La.
77 Erving, Cameron 68 Evans II, Mark	T OL	6-5 6-4	315 295	8/23/92 10/11/99	9 R	Florida State Arkansas Pine Bluff	Norman Park, Ga. Houston, Texas
95 Heflin, Jack	DT	6-3	304	3/8/98	2	lowa	Prophetstown, III.
30 Hicks, Faion	DB	5-10	192	9/2/98	1	Wisconsin	Pembroke Pines, Fla.
84 Holtz, J.P. 89 Hudson, Tommy	TE TE	6-3 6-5	255 255	8/28/93 2/22/97	5 2	Pittsburgh Arizona State	Pittsburgh, Penn. San Jose, Calif.
86 Jacobson, Michael	TE	6-7	244	4/4/97	1	Iowa State	Waukee, lowa
85 Kirklin, Jontre	WR	6-0	184	10/9/98	1	LSU	Lutcher, La.
57 Lalos, Niko	DE	6-5	269	6/25/97	2	Dartmouth	Akron, Ohio
33 Mims, Jordan 58 Orji, Anfernee	RB LB	6-0 6-2	205 230	6/16/99 10/6/00	R R	Fresno State Vanderbilt	Atherton, Calif. Rockwall, Texas
54 Smith, Jaylon	LB	6-2	240	6/14/95	7	Notre Dame	Fort Wayne, Ind.
26 Sorensen, Daniel	S	6-2	208	3/5/90	10	Brigham Young	Colton, Calif.
Reserve/Injured: (6)	DC	F. C	00-	4146165	_	A :- C: :	W.F. T
26 Benjamin, Eno 43 Connelly, Ryan	RB LB	5-9 6-2	207 234	4/13/99 10/3/95	3 4	Arizona State Wisconsin	Wylie, Texas Eden Prairie, Minn.
46 Prentice, Adam	FB	6-0	245	1/16/97	3	South Carolina	Clovis, Calif.
50 Dowell, Andrew	LB	6-1	225	11/16/96	4	Michigan State	Lakewood, Ohio
98 Turner, Payton 59 Turner, Trai	DE G	6-6 6-3	270 320	1/7/99 6/14/93	3 9	Houston LSU	Houston, Texas New Orleans, La.
Practice Squad Injured: (1)	5	0-0	UZU	UI 1710U	J	200	HOW Officialis, La.
88 Davis, Shaq	WR	6-5	215	2/8/00	R	South Carolina State	Summerville, S.C.

HEAD COACH: DENNIS ALLEN. Assistants: Clancy Barone (Tight Ends), Bob Bicknell (Senior Offensive Assistant), Kodi Burns (Wide Receivers), Kevin Carberry (Assistant Offensive Line), Pete Carmichael (Offensive Coordinator), Ronald Curry (Passing Game Coordinator/Quarterbacks), Jahri Evans (Offensive Assistant), Phil Galiano (Assistant Special Teams), Matt Giordano (Defensive Assistant), Peter Giunta (Senior Defensive Assistant), Todd Grantham (Defensive Line), Adam Gristick (Defensive Assistant), Michael Hodges (Linebackers), Doug Marrone (Offensive Line), Mike Martinez (Assistant to the Head Coach), Kevin Petry (Offensive Assistant), Darren Rizzi (Assistant Head Coach/Special Teams Coordinator), Marcus Robertson (Secondary), Joel Thomas (Running Backs), Jordan Traylor (Offensive Assistant), D.J. Williams (Offensive Assistant), Joe Woods (Defensive Coordinator), Brian Young (Pass Rush Specialist).

NEW ORLEANS SAINTS	. EVDE	-11-11	0E E	00TED ( f	10/04	(00)	
NEW ORLEANS SAINTS							
No. Name 80 Jimmy Graham	Pos. TE	<b>Ht</b> . 6-7	Wt. 265	Birthdate 10/24/86	Exp. 13	College Miami (Fla.)	H.S. Hometown Goldsboro, N.C.
94 Cameron Jordan	DE	6-4	287	7/10/89	13	California	Chandler, Ariz.
56 Demario Davis	LB	6-2	248	1/11/89	12	Arkansas State	Brandon, Miss.
32 Tyrann Mathieu	S	5-9	190	5/13/92	11	LSU	New Orleans, La.
4 Derek Carr	QB	6-3	215	3/28/91	10	Fresno State North Carolina	Bakersfield, Calif. Plainfield, Ind.
74 James Hurst 73 Max Garcia	OL G	6-5 6-4	310 309	12/17/91 11/9/91	10 9	Florida	Norcross, Ga.
75 Andrus Peat	G/T	6-7	316	11/4/93	9	Stanford	Tempe, Ariz
2 Jameis Winston	QB	6-4	231	1/6/94	9	Florida State	Hueytown, Ala.
13 Michael Thomas	WR	6-3	212	3/3/93	8	Ohio State	Woodland Hills, Calif.
7 Taysom Hill 41 Alvin Kamara	QB RB	6-2 5-10	221	8/23/90 7/25/95	7 7	Brigham Young Tennessee	Pocatello, Idaho Atlanta, Ga.
92 Tanoh Kpassagnon	DE	6-7	289	6/14/94	7	Villanova	Ambler, Pa.
23 Marshon Lattimore	СВ	6-0	192	5/20/96	7	Ohio State	Cleveland, Ohio
6 Marcus Maye	S	6-0	207	3/9/93	7	Florida	Melbourne, Fla.
71 Ryan Ramczyk	T	6-6	314	4/22/94	7	Wisconsin	Stevens Point, Wis.
21 Jamaal Williams 49 Zach Wood	RB LS	6-0 6-3	224 255	4/3/95 1/10/93	7 7	Brigham Young Southern Methodist	Fontana, Calif. Rowlett, Texas
48 J.T. Gray	DB	6-0	202	1/18/96	6	Mississippi State	Clarksdale, Miss.
93 Nathan Shepherd	DT	6-4	315	10/9/93	6	Fort Hays State	Ajax, Ontario, Canada
27 Isaac Yiadom	CB	6-1	188	2/20/96	6	Boston College	Worcester, Mass.
Ugo Amadi     Carl Granderson	S DE	5-9 6-5	201 261	5/16/97 12/18/96	5 5	Oregon Wyoming	Nashville, Tenn. Sacramento, Calif.
78 Erik McCoy	C/G	6-4	303	8/27/97	5	Texas A&M	Lufkin, Texas
87 Foster Moreau	TE	6-4	250	5/6/97	5	LSU	New Orleans, La.
28 Lonnie Johnson Jr.	CB	6-2	213	11/4/95	5	Kentucky	Gary, Ind.
99 Khalen Saunders	DT	6-0	324	8/9/96	5	Western Illinois	St. Louis, Mo.
42 Ty Summers 53 Zack Baun	LB LB	6-1 6-3	241 225	12/31/95 12/30/96	5 4	TCU Wisconsin	San Antonio, Texas Brown Deer, Wis.
83 Juwan Johnson	TE	6-4	231	9/13/96	4	Oregon	Glassboro, N.J.
18 Keith Kirkwood	WR	6-3	210	12/26/94	4	Temple	Neptune Township, N.J.
91 Kyle Phillips	DE	6-4	277	5/5/97	4	Tennessee	Nashville, Tenn.
97 Malcolm Roach	DL	6-3	290	6/9/98	4	Texas	Baton Rouge, La.
51 Cesar Ruiz 29 Paulson Adebo	C/G CB	6-4 6-1	316 192	6/14/99 7/3/99	4	Michigan Stanford	Camden, N.J. Mansfield. Texas
5 Lynn Bowden Jr.	WR	6-1	204	10/14/97	3	Kentucky	Warren, Ohio
20 Pete Werner	LB	6-3	242	6/5/98	3	Ohio State	Indianapolis, Ind.
67 Landon Young	T	6-7	321	8/21/97	3	Kentucky	Lexington, Ky.
52 D'Marco Jackson	LB	6-1	233	7/20/98	2	Appalachian State	Spartanburg, S.C.
12 Chris Olave 70 Trevor Penning	WR T	6-0 6-7	187 325	6/27/00 5/15/99	2	Ohio State Northern Iowa	San Marcos, Calif. Mason City, Iowa
22 Rashid Shaheed	WR/RS		180	8/31/98	2	Weber State	San Diego, Calif.
1 Alontae Taylor	СВ	6-1	199	12/3/98	2	Tennessee	Manchester, Tenn.
45 Nephi Sewell	LB	6-0	228	12/19/98	1	Utah	St. George, Utah
90 Bryan Bresee	DT	6-5	305	10/6/01	R	Clemson	Damascus, Md.
55 Isaiah Foskey 19 Blake Grupe	DE K	6-5 5-7	265 156	10/30/00 11/5/98	R R	Notre Dame Notre Dame	Concord, Calif. Sedalia, Mo.
3 Jake Haener	QB	6-1	200	3/10/99	R	Fresno State	Danville, Calif.
39 Lou Hedley	Р	6-4	220	6/27/93	R	Miami (Fla.)	Mandurah, Au.
31 Jordan Howden	DB	6-0	209	5/14/00	R	Minnesota	San Diego, Calif.
25 Kendre Miller 17 A.T. Perry	RB WR	6-0 6-5	220 205	6/11/02 10/26/99	R R	TCU Wake Forest	Mount Enterprise, Texas Lake Worth, Fla.
64 Nick Saldiveri	OL	6-6	316	8/14/00	R	Old Dominion	Monroe, N.C.
Players on Active Roster: (5	3)						
Practice Squad: (15)							
26 Daniel Sorensen	S	6-2	208	3/5/90	10	Brigham Young	Colton, Calif.
77 Cameron Erving	T	6-5	315	8/23/92	9	Florida State	Norman Park, Ga.
54 Jaylon Smith	LB	6-2	240	6/14/95	7	Notre Dame	Fort Wayne, Ind.
24 Johnathan Abram	S TE	6-0	205 255	10/25/96 8/28/93	5 5	Mississippi State	Columbia, Miss. Pittsburgh, Penn.
84 J.P. Holtz 11 Cameron Dantzler	DB	6-3 6-2	188	9/3/98	4	Pittsburgh Mississippi State	Hammond, La.
95 Jack Heflin	DT	6-3	304	3/8/98	2	Mississippi State Iowa	Prophetstown, III.
89 Tommy Hudson	TE	6-5	255	2/22/97	2	Arizona State	San Jose, Calif.
57 Niko Lalos	DE	6-5	269	6/25/97	2	Dartmouth	Akron, Ohio
30 Faion Hicks 86 Michael Jacobson	DB TE	5-10 6-7	192 244	9/2/98 4/4/97	1 1	Wisconsin Iowa State	Pembroke Pines, Fla. Waukee, Iowa
85 Jontre Kirklin	WR	6-0	184	10/9/98	1	LSU	Lutcher, La.
68 Mark Evans II	OL	6-4	295	10/11/99	R	Arkansas Pine Bluff	Houston, Texas
33 Jordan Mims	RB	6-0	205	6/16/99	R	Fresno State	Atherton, Calif.
58 Anfernee Orji	LB	6-2	230	10/6/00	R	Vanderbilt	Rockwall, Texas
Reserve/Injured: (6)							
59 Trai Turner	G	6-3	320	6/14/93	9	LSU	New Orleans, La.
43 Ryan Connelly	LB	6-2	234	10/3/95	4	Wisconsin	Eden Prairie, Minn.
46 Adam Prentice	FB	6-0	245	1/16/97	3	South Carolina	Clovis, Calif.
50 Andrew Dowell	LB PR	6-1 5-0	225	11/16/96	4 3	Michigan State Arizona State	Lakewood, Ohio
26 Eno Benjamin 98 Payton Turner	RB DE	5-9 6-6	207 270	4/13/99 1/7/99	3	Houston	Wylie, Texas Houston, Texas
		- 0	•		-	====:	
Practice Squad Injured: (1)	ME	۰.	045	0/0/00	_	O#b O!' O' '	0
88 Shaq Davis	WR	6-5	215	2/8/00	R	South Carolina State	Summerville, S.C.

HEAD COACH: DENNIS ALLEN. Assistants: Clancy Barone(Tight Ends), Bob Bicknell (Senior Offensive Assistant), Kodi Burns (Wide Receivers), Kevin Carberry (Assistant Offensive Line), Pete Carmichael (Offensive Coordinator), Ronald Curry (Passing Game Coordinator/Quarterbacks), Jahri Evans (Offensive Assistant), Phil Galiano (Assistant Special Teams), Matt Giordano (Defensive Assistant), Peter Giunta (Senior Defensive Assistant), Todd Grantham (Defensive Line), Adam Gristick (Defensive Assistant), Michael Hodges (Linebackers), Doug Marrone (Offensive Line), Mike Martinez (Assistant to the Head Coach), Kevin Petry (Offensive Assistant), Darren Rizzi (Assistant Head Coach/Special Teams Coordinator), Marcus Robertson (Secondary), Joel Thomas (Running Backs), Jordan Traylor (Offensive Assistant), D.J. Williams (Offensive Assistant), Joe Woods (Defensive Coordinator), Brian Young (Pass Rush Specialist).

NEW ORLEANS SAINTS N	UMERIC	ALR	овты	R (as	of 1	0/24/23)						
No. Name	Pos.	Ht.	Wt.	•		College	H.S. Hometown	How Acquired	GP	GS	DNP	ΙA
0 Ugo Amadi	S	5-9	201	26	5	Oregon	Nashville, Tenn.	FA-23	7	0	0	0
1 Alontae Taylor	CB	6-1	199	24	2	Tennessee	Manchester, Tenn.	D2-22	7	4	0	0
2 Jameis Winston 3 Jake Haener	QB QB	6-4 6-1	231 200	29 24	9 R	Florida State Fresno State	Hueytown, Ala. Danville, Calif.	UFA-20 (TB) D4b-23	3 0	0	4 0	0
4 Derek Carr	QB	6-3	215	32	10	Fresno State	Bakersfield, Calif.	FA-23	7	7	0	0
5 Lynn Bowden Jr.	WR	6-1	204	26	3	Kentucky	Warren, Ohio	FA-23	5	0	0	1
6 Marcus Maye	S	6-0	207	30	7	Florida	Melbourne, Fla.	UFA-22 (NYJ)	4	4	0	0
7 Taysom Hill	QB	6-2	221	33	7	Brigham Young	Pocatello, Idaho	WAI-17 (GB)	7	4	0	0
12 Chris Olave 13 Michael Thomas	WR WR	6-0 6-3	187 212	23 30	2 8	Ohio State Ohio State	San Marcos, Calif. Woodland Hills, Calif.	D1a-22 D2a-16	7 7	5 5	0	0
17 A.T. Perry	WR	6-6	205	24	R	Wake Forest	Lake Worth, Fla.	D6-23	0	0	0	7
18 Keith Kirkwood	WR	6-3	210	28	4	Temple	Neptune Township, N.J.	FA-22	7	2	0	0
19 Blake Grupe	K	5-7	156	24	R	Notre Dame	Sedalia, Mo.	FA-23	7	0	0	0
20 Pete Werner	LB	6-3	242	25	3	Ohio State	Indianapolis, Ind.	D2-21	7	7	0	0
21 Jamaal Williams 22 Rashid Shaheed	RB WR/RS	6-0 6.0	224 180	28 25	7 2	Brigham Young Weber State	Fontana, Calif. San Diego, Calif.	UFA-23 (DET) FA-22	3 7	2 4	0	0
23 Marshon Lattimore	CB	6-0	192	27	7	Ohio State	Cleveland, Ohio	D1a-17	7	7	0	0
25 Kendre Miller	RB	6-0	220	21	R	TCU	Mount Enterprise, Texas	D3-23	5	0	0	2
27 Isaac Yiadom	CB	6-1	188	27	6	Boston College	Worcester, Mass.	FA-22	7	1	0	0
28 Lonnie Johnson Jr.	СВ	6-2	213	27	5	Kentucky	Gary, Ind.	UFA-23 (TEN)	5	0	0	2
29 Paulson Adebo 31 Jordan Howden	CB DB	6-1	192	24 23	3 R	Stanford	Mansfield, Texas	D3-21	5	5 2	0	2
32 Tyrann Mathieu	S	6-0 5-9	209 190	23 31	11	Minnesota LSU	San Diego, Calif. New Orleans, La.	D5-23 UFA-22 (KC)	6 7	7	0	0
39 Lou Hedley	P	6-4	220	30	R	Miami (Fla.)	Mandurah, Au.	FA-23	7	0	0	0
41 Alvin Kamara	RB	5-10	215	28	7	Tennessee	Atlanta, Ga.	D3a-17	4	4	0	0
42 Ty Summers	LB	6-1	241	27	5	TCU	San Antonio, Texas	FA-22	6	0	0	0
45 Nephi Sewell	LB	6-0	228	24	1	Utah	St. George, Utah	FA-22	7	0	0	0
48 J.T. Gray 49 Zach Wood	DB LS	6-0 6-3	202 255	27 30	6 7	Mississippi State Southern Methodist	Clarksdale, Miss. Rowlett. Texas	FA-18 FA-17	4 7	0	0	3 0
51 Cesar Ruiz	C/G	6-4	316	24	4	Michigan	Camden, N.J.	D1-20	6	6	0	1
52 D'Marco Jackson	LB	6'1	233	25	2	Appalachian State	Spartanburg, S.C.	D5-22	7	0	0	0
53 Zack Baun	LB	6-3	225	26	4	Wisconsin	Brown Deer, Wis.	D3a-20	7	4	0	0
55 Isaiah Foskey	DE	6-5	265	22	R	Notre Dame	Concord, Calif.	D2-23	6	0	0	1
56 Demario Davis	LB OL	6-2	248	34 23	12	Arkansas State	Brandon, Miss.	UFA-18 (NYJ)	7 4	7 0	0	0
64 Nick Saldiveri 67 Landon Young	T	6-6 6-7	316 321	23 26	R 3	Old Dominion Kentucky	Monroe. N.C. Lexington, Ky.	D4a-23 D6-21	4	0	0	3
70 Trevor Penning	Ť	6-7	325	24	2	Northern Iowa	Mason City, Iowa	D1b-22	7	5	0	0
71 Ryan Ramczyk	Т	6-6	314	29	7	Wisconsin	Stevens Point, Wis.	D1b-17	6	6	0	1
73 Max Garcia	G	6-4	309	31	9	Florida	Norcross, Ga.	FA-23	7	2	0	0
74 James Hurst	OL	6-5	310	31	10	North Carolina	Plainfield, Ind.	FA-20	6	6	0	1
75 Andrus Peat	G/T	6-7	316	29	9	Stanford	Tempe, Ariz.	D1a-15	6	2	0	1
78 Erik McCoy	C/G TE	6-4 6-7	303 265	26 37	5 13	Texas A&M	Lufkin, Texas Goldsboro, N.C.	D2-19 FA-23	7 7	7 0	0	0
80 Jimmy Graham 83 Juwan Johnson	TE	6-4	231	27	4	Miami (Fla.) Oregon	Glassboro, N.J.	FA-23 FA-20	3	3	1	3
87 Foster Moreau	TE	6-4	250	26	5	LSU	New Orleans, La.	FA-23	5	5	0	2
90 Bryan Bresee	DT	6-5	305	22	R	Clemson	Damascus, Md.	D1-23	7	1	0	0
91 Kyle Phillips	DE	6-4	277	26	4	Tennessee	Nashville, Tenn.	FA-23	0	0	0	6
92 Tanoh Kpassagnon 93 Nathan Shepherd	DE DT	6-7 6-4	289 315	29 30	7 6	Villanova Fort Hays State	Ambler, Pa.	UFA-21 (KC)	7 7	0 7	0	0
94 Cameron Jordan	DE	6-4	287	34	13	California	Ajax, Ontario, Canada Chandler, Ariz.	UFA-23 (NYJ) D1a-11	7	7	0	0
96 Carl Granderson	DE	6-5	261	26	5	Wyoming	Sacramento, Calif.	FA-19	7	7	0	0
97 Malcolm Roach	DL	6-3	290	25	4	Texas	Baton Rouge, La.	FA-20	7	0	0	0
99 Khalen Saunders	DT	6-0	324	27	5	Western Illinois	St. Louis, Mo.	UFA-23 (KC)	7	7	0	0
Players on Active Roster: (53)												
Practice Squad: (15)												
11 Cameron Dantzler	DB	6-2	188	25	4	Mississippi State	Hammond, La.	FA-23	2	0	0	0
24 Johnathan Abram	S	6-0	205	27	5	Mississippi State	Columbia, Miss.	UFA-23 (SEA)	3	1	0	0
26 Daniel Sorensen 30 Faion Hicks	S DB	6-2 5-10	208 192	33 25	10 1	Brigham Young Wisconsin	Colton, Calif. Pembroke Pines, Fla.	FA-23 FA-23	2	0	0	0
33 Jordan Mims	RB	6-0	205	24	R	Fresno State	Atherton, Calif.	FA-23	1	0	0	0
54 Jaylon Smith	LB	6-2	240	28	7	Notre Dame	Fort Wayne, Ind.	FA-23	0	0	1	0
57 Niko Lalos	DE	6-5	269	26	2	Dartmouth	Akron, Ohio	FA-23	0	0	0	0
58 Anfernee Orji	LB	6-2	230	23	R	Vanderbilt	Rockwall, Texas	FA-23	0	0	0	0
68 Mark Evans II 77 Cameron Erving	OL T	6-4 6-5	295 315	24 31	R 9	Arkansas Pine Bluff Florida State	Houston, Texas Norman Parl, Ga.	FA-23 FA-23	0 1	0 1	0	0
84 J.P. Holtz	TE	6-3	255	30	5	Pittsburgh	Pittsburgh, Penn.	FA-23 FA-23	1	0	0	0
85 Jontre Kirklin	WR	6-0	184	25	1	LSU	Lutcher, La.	FA-23	0	0	0	0
86 Michael Jacobson	TE	6-7	244	26	1	Iowa State	Waukee, Iowa	FA-23	0	0	0	0
89 Tommy Hudson 95 Jack Heflin	TE DT	6-5 6-3	255 304	26 25	2	Arizona State Iowa	San Jose, Calif. Prophetstown, III.	FA-23 FA-23	0	0	0	0
Reserve/Injured: (6)												
26 Eno Benjamin	RB	5-9	207	24	3	Arizona State	Wylie, Texas	WAI-22 (HOU)	0	0	0	0
43 Ryan Connelly	LB	6-2	234	28	4	Wisconsin	Eden Prairie, Minn.	FA-23	1	0	0	0
46 Adam Prentice	FB	6-0	245	26	3	South Carolina	Clovis, Calif.	WAI-21 (DEN)	5	1	0	0
50 Andrew Dowell 59 Trai Turner	LB G	6-1 6-3	225 320	26 30	4 9	Michigan State LSU	Lakewood, Ohio New Orleans, La.	FA-19 FA-23	0	0	0	0
98 Payton Turner	DE	6-6	270	24	3	Houston	Houston, Texas	D1-21	1	0	0	0
Practice Squad Injured: (1)												
88 Shaq Davis	WR	6-5	215	23	R	South Carolina State	Summerville, S.C.	FA-23	0	0	0	0

HEAD COACH: DENNIS ALLEN. Assistants: Clancy Barone(Tight Ends), Bob Bicknell (Senior Offensive Assistant), Kodi Burns (Wide Receivers), Kevin Carberry (Assistant Offensive Line), Pete Carmichael (Offensive Coordinator), Ronald Curry (Passing Game Coordinator/Quarterbacks), Jahri Evans (Offensive Assistant), Phil Galiano (Assistant Special Teams), Matt Giordano (Defensive Assistant), Peter Giunta (Senior Defensive Assistant), Todd Grantham (Defensive Line), Adam Gristick (Defensive Assistant), Michael Hodges (Linebackers), Doug Marrone (Offensive Line), Mike Martinez (Assistant to the Head Coach), Kevin Petry (Offensive Assistant), Darren Rizzi (Assistant Head Coach/Special Teams Coordinator), Marcus Robertson (Secondary), Joel Thomas (Running Backs), Jordan Traylor (Offensive Assistant), D.J. Williams (Offensive Assistant), Joe Woods (Defensive Coordinator), Brian Young (Pass Rush Specialist).

## New Orleans Saints Unofficial Depth Chart (as of 10/24/23)

## **OFFENSE**

WR	13 Michael Thomas	17 <u>A.T. Perry</u>		
LT	70 Trevor Penning	67 Landon Young		
LG	74 James Hurst	75 Andrus Peat	64 <u>Nick Saldiveri</u>	
С	78 Erik McCoy	73 Max Garcia		
RG	51 Cesar Ruiz	64 <u>Nick Saldiveri</u>		
RT	71 Ryan Ramczyk	67 Landon Young		
TE	83 Juwan Johnson	87 Foster Moreau	80 Jimmy Graham	
WR	12 Chris Olave	18 Keith Kirkwood		
QB	4 Derek Carr	2 Jameis Winston	7 Taysom Hill	3 <u>Jake Haener</u>
WR	22 Rashid Shaheed	5 Lynn Bowden Jr.		
RB	41 Alvin Kamara	21 Jamaal Williams	25 <u>Kendre Miller</u>	
DEFENSE				
RDE	96 Carl Granderson	55 <u>Isaiah Foskey</u>	91 Kyle Phillips	
DT	99 Khalen Saunders	97 Malcolm Roach		
DT	93 Nathan Shepherd	90 <u>Bryan Bresee</u>		
LDE	94 Cameron Jordan	92 Tanoh Kpassagnon		
WILL	20 Pete Werner	45 Nephi Sewell		
MLB	56 Demario Davis	52 D'Marco Jackson		
SAM	53 Zack Baun	42 Ty Summers		
LCB	29 Paulson Adebo	27 Isaac Yiadom		
SS	6 Marcus Maye	31 <u>Jordan Howden</u>	48 J.T. Gray	
FS	32 Tyrann Mathieu	28 Lonnie Johnson Jr.	0 Ugo Amadi	
RCB	23 Marshon Lattimore	1 Alontae Taylor		
0050141 ==	• • • • • • • • • • • • • • • • • • • •			

## **SPECIAL TEAMS**

Р	39 Lou Hedley
K	19 <u>Blake Grupe</u>
KO	19 <u>Blake Grupe</u>
LS	49 Zach Wood
Н	39 Lou Hedley
PR	22 Rashid Shaheed
KR	22 Rashid Shaheed

```
WON 3, LOST 4
                                             * RUSHING
                                                                      No. Yds
                                                                                Ava Lona TD
09/10 W 16-15
                                     70,024 Kamara
               Tennessee
                                                                      69
                                                                          261
                                                                                3.8
                                                                                    17
                                                                                          1
09/18 W 20-17
               at Carolina
                                     72,709 Hill
                                                                      29
                                                                          140
                                                                                 4.8
                at Green Bay
                                     78,043 Williams
09/24 L 17-18
                                                                      32
                                                                           88
                                                                                     11
                                                                                           0
                                                                                2.8
10/01 L 9-26
                Tampa Bay
                                     70,003 Miller
                                                                      24
                                                                           73
                                                                                3.0
                                                                                     10
                                                                                           0
10/08 W 34- 0
                at New England
                                     64,628 Jones
                                                                      21
                                                                                3.3
                                                                                    19
                                                                                           2
                                                                                    12
                                     71,810 Shaheed
10/15 L 13-20
               at Houston
                                                                       6
                                                                           33
                                                                                5.5
                                                                                           \cap
                                     70,009 Carr
                                                                           21
10/19 L 24-31
                Jacksonville
                                                                      14
                                                                                1.5
                                                                                     10
                                                                                           0
                                                                           5
                at Indianapolis
10/29
                                            Prentice
                                                                                5.0
                                                                                     5
                                                                       1
                                                                                           0
                                                                                     -1
11/05
                Chicago
                                            Winston
                                                                       3
                                                                           -4
                                                                               -1.3
                                                                                           \cap
11/12
                at Minnesota
                                            TEAM
                                                                     199
                                                                           687
                                                                                3.5
                                                                                     19
                                                                                           4
                                                                                3.9 26
11/26
                                                                     175
                at Atlanta
                                            OPPONENTS
                                                                           691
                                                                                           3
12/03
                Detroit
                                            * RECEIVING
                                                                     No. Yds
                                                                                Ava Long TD
12/10
                Carolina
                                            Olave
                                                                      39
                                                                          471
                                                                               12.1
                                                                                     45
                                                                                           1
12/17
                                                                          177
                N.Y. Giants
                                            Kamara
                                                                      35
                                                                                5.1
                                                                                     21
                                                                                           \cap
12/21
                                                                      34
                                                                          371
                                                                               10.9 26
                at L.A. Rams
                                            Thomas
12/31
                                                                      20
                                                                           326
                                                                               16.3
                                                                                     51
                at Tampa Bay
                                            Shaheed
                                                                                           2
01/07
                Atlanta
                                            Hill
                                                                      15
                                                                           115
                                                                                7.7
                                                                                     19
                                                                                           0
                                            Moreau
                                                                      10
                                                                           92
                                                                                9.2 18
                                Opp.
                                                                                    33
                                   117
                                                                           71
TOTAL FIRST DOWNS
                         135
                                            Miller
                                                                       7
                                                                               10.1
                                                                                           0
 Rushing
                          44
                                     3.5
                                            J. Johnson
                                                                       7
                                                                            61
                                                                                8.7
                                                                                     2.7
                                                                                           0
                                            Jones
                           80
                                     64
                                                                           21
                                                                                5.3
                                                                                     10
                                                                                           0
 Passing
                                                        TM
                                     18
                                            Williams
                                                                            7
 Penalty
                          11
                                                                       2
                                                                                3.5
                                                                                      5
                                                                                           \cap
  3rd Down: Made/Att
                       37/108
                                   29/95
                                                                            8
                                            Graham
                                                                       1
                                                                                8.0
                                                                                      8t
                                                                                           1
                                   30.5
 3rd Down Pct.
                         34.3
                                                                            5
                                                                                5.0
                                            Prentice
                                                                       1
                                                                                           \cap
                                    3/8
  4th Down: Made/Att
                         6/11
                                            Kirkwood
                                                                       1
                                                                            1
                                                                                1.0
                                                                                     1
                                                                                           \cap
  4th Down Pct.
                          54.5
                                     37.5
                                            TEAM
                                                                     176 1726
                                                                                 9.8
                                                                                     51
                                                                                           6
                                  27:51
POSSESSION AVG.
                                            OPPONENTS
                                                                     134 1404 10.5
                                                                                     46
                       32:09
                                                                                           8
                       2282
                                  2000
TOTAL NET YARDS
                                            * INTERCEPTIONS
                                                                     No. Yds
                                                                               Avg Long TD
                                            Mathieu
 Avg. Per Game
                         326.0
                                    285.7
                                                                      1
                                                                          27
                                                                              27.0
                                                                                     27t
                                                                                          1
 Total Plays
                                    420
                         494
                                            Baun
                                                                      1
                                                                          10
                                                                              10.0
                                                                                     10
                                                                                           0
 Avg. Per Play
                          4.6
                                     4.8
                                            Mave
                                                                      1
                                                                           5
                                                                               5.0
                                                                                      5
NET YARDS RUSHING
                         687
                                    691
                                            Adebo
                                                                           Ω
                                                                               0.0
                                                                                      Ω
                                                                                           Ω
                                                                      1
 Avg. Per Game
                          98.1
                                     98.7
                                            L. Johnson
                                                                      1
                                                                           \cap
                                                                               0.0
                                                                                      Ω
                                                                                           \cap
                         199
  Total Rushes
                                    175
                                            Lattimore
                                                                               0.0
                        1595
                                   1309
NET YARDS PASSING
                                            Werner
                                                                      1
                                                                           Ω
                                                                               0.0
                                                                                      Ω
                                                                                           0
                                                                                     0
 Avg. Per Game
                        227.9
                                   187.0
                                            Yiadom
                                                                      1
                                                                           Ω
                                                                               0.0
                                                                                           0
 Sacked/Yarus Gross Yards
                                  13/95
                                                                                     27t
 Sacked/Yards Lost 20/131
                                            TEAM
                                                                       8
                                                                          42
                                                                               5.3
                     1726
275/176
                                            OPPONENTS
                                  1404
                                                                      5
                                                                          49
                                                                               9.8
                                                                                     2.4 t
                                                                                          1
                                232/134
                                            * PUNTING
                                                               No. Yds Avg Net TB In Lg
                                            Hedley
                     64.0
                                57.8
 Completion Pct.
                                                               35 1508 43.1 39.9 2 13 62 0
                                                               35 1508 43.1 39.9 2 13 62 0 34 1503 44.2 38.8 1 19 63 0
                           5
                                            TEAM
 Had Intercepted
                                     8
                       35/43.1
                                  34/44.2
                                            OPPONENTS
PUNTS/AVERAGE
                      35/39.9
NET PUNTING AVG.
                                  34/38.8
                                            * PUNT RETURNS
                                                                   Ret FC Yds Avg Long TD
                                            Shaheed
                                                                     9 15 165 18.3 76t 1
PENALTIES/YARDS
                      46/440
                                 47/362
                                                                    9 15 165 18.3 76t
15 9 73 4.9 14
FUMBLES/BALL LOST
                         6/4
                                    6/4
                                            TEAM
                                                                                      76t 1
                                            OPPONENTS
TOUCHDOWNS
                          12
                                     12
 Rushing
                           4
                                      3
                                             * KICKOFF RETURNS
                                                                     No. Yds Avg Long TD
                                                                     13 265 20.4
13 265 20.4
 Passing
                           6
                                      8
                                            Shaheed
                                                                              20.4 27
                                                                                     27
 Returns
                           2
                                      1
                                            TEAM
                                                                                          \cap
* SCORE BY PERIODS
                         Q2 Q3 Q4
                                    OT PTS OPPONENTS
                                                                      4 84 21.0
                     Q1
                                                                                     24
                            29
                                 1-19 20-29 30-39 40-49 50+
0/ 0 5/ 6 4/ 4 4/ 5 3/ 5
                      33
                          36
TEAM
                                      0 127 Grupe
                                                                                       3/5
OPPONENTS
                      23
                          37
                             13
                                 54
              TD-Ru-Pa-Rt K-PAT
                                 FG S PTS TEAM
                                                               0/0 5/6 4/4 4/5 3/5
* SCORING
               0 0 0 0 11/11 16/20 0 59 OPPONENTS
                                                               0/0 5/5 3/3 2/3 4/4
Grupe
               3
                  0
                     2
                        1
                                      0
                                         18 Grupe: (26G, 33G, 52G) (28G, 23G) (25G, 46N) (37G, 32G,
Shaheed
               2 2 0
Jones TM
                       Ο
                                         12 44G) (54G, 53G) (52N, 48G, 45G, 29N) (51N, 23G, 35G, 42G)
              1 1 0
1 0 1
                                         8 OPP: (50G,27G,31G,45G,29G)(52G,54G,36G)(38G)
                        0
                                      0
Kamara
                        0
                                      0
                                          6 (51G, 28G) (48N) (24G, 22G) (43G)
Graham
               1 1 0
Hill
                       0
                                      Ω
Mathieu
               1 0 0
                        1
                                       \cap
                                          6
               1 0 1
1 0 1
Moreau
                         0
                                       0
                        0
Olave
                                       \cap
                                           6
Thomas
               1 0 1 0
                                       0
                                          6
              12  4  6  2 11/11 16/20 0 133
12  3  8  1  9/ 9 14/15 0 127
TEAM
                        2 11/11 16/20 0 133
OPPONENTS
2-Pt Conv: Kamara, TM 1-1, OPP 2-3
SACKS: Granderson 4.5, D. Davis 2,
Bresee 1.5, Jordan 1, Maye 1, Shepherd 1,
Taylor 1, Kpassagnon 0.5, Werner 0.5, TM 13,
OPP 20
FUM/LOST: Carr 2/1, Baun 1/1, Prentice 1/1,
Shaheed 1/1, Williams 1/0
* PASSING
                         Att Cmp Yds Cmp% Yds/Att TD
                                                         TD% Int Int% Long Sack/Lost Rating
Carr
                          255 163 1600 63.9 6.27 6
                                                         2.4 4 1.6 51
                                                                           18/ 120 82.8
                                                          0.0 1
                                                                  5.9
                                                                             1/ 8
                                                                                      51.3
Winston
                          17
                               10 101 58.8 5.94
                                                     Ω
                                                                       2.8
```

25 100.0

275 176 1726 64.0 6.28 6

232 134 1404 57.8 6.05 8

3

3

Hill

TEAM

OPPONENTS

8.33

0

0.0

2.2 5

3.4 8

0

0.0

1.8 51

3.4 46

13

1/

20/ 131

13/ 95

3

101.4

81.3

72.6

## **New Orleans Saints 2023 Defensive Stats**

				Regular	Defens	ive Pl	ays						Spec	ial Te	eams		N	liscell	aneou	JS
Name	TKL	AST	TOT	SACK	YDS	TFL	QH	IN	PD	FF	FR	TKL	AST	FF	FR	BL	TKL	AST	FF	FR
Werner, Pete	28	19	47	0.5	4	0	1	1	1	0	0	0	0	0	0	0	0	0	0	0
Davis, Demario	27	18	45	2	17	4	5	0	2	0	0	0	0	0	0	0	0	0	0	0
Taylor, Alontae	27	6	33	1	14	4	1	0	7	0	0	0	0	0	0	0	0	0	0	0
Lattimore, Marshon	25	7	32	0	0	1	0	1	7	0	0	0	0	0	0	0	0	0	0	0
Granderson, Carl	18	11	29	4.5	35	8	9	0	0	1	1	0	0	0	0	0	0	0	0	0
Mathieu, Tyrann	16	10	26	0	0	0	0	1	3	0	0	0	0	0	0	0	0	0	0	0
Saunders, Khalen	9	13	22	0	0	0	1	0	0	0	0	0	0	0	0	0	0	0	0	0
Maye, Marcus	13	7	20	1	0	0	0	1	1	0	0	0	0	0	0	0	0	0	0	0
Roach, Malcolm	6	14	20	0	0	3	1	0	1	0	0	0	0	0	0	0	0	0	0	0
Jordan, Cameron	7	12	19	1	4	1	4	0	3	0	1	0	0	0	0	0	0	0	0	0
Adebo, Paulson	14	3	17	0	0	0	0	1	5	1	1	0	0	0	0	0	0	0	0	0
Shepherd, Nathan	5	9	14	1	6	1	2	0	0	0	0	0	0	0	0	0	0	0	0	0
Yiadom, Isaac	9	4	13	0	0	0	0	1	7	0	0	4	0	0	0	0	0	0	0	0
Baun, Zack	7	5	12	0	0	0	0	1	1	0	0	0	0	0	0	0	0	0	0	0
Foskey, Isaiah	4	4	8	0	0	0	0	0	0	0	0	0	0	0	0	0	0	0	0	0
Abram, Johnathan	3	5	8	0	0	0	0	0	0	0	0	0	0	0	0	0	0	0	0	0
Howden, Jordan	3	5	8	0	0	0	0	0	2	0	0	0	0	0	0	0	0	0	0	0
Bresee, Bryan	5	2	7	1.5	11	3	4	0	2	0	0	0	0	0	0	0	0	0	0	0
Kpassagnon, Tanoh	2	2	4	0.5	4	0	3	0	0	0	0	0	0	0	0	0	0	0	0	0
Amadi, Ugo	1	0	1	0	0	0	0	0	1	0	0	0	0	0	0	0	0	0	0	0
Sewell, Nephi	1	0	1	0	0	0	0	0	0	0	0	3	1	0	0	0	0	0	0	0
Turner, Payton	0	1	1	0	0	0	0	0	0	0	0	0	0	0	0	0	0	0	0	0
Johnson Jr., Lonnie	0	1	1	0	0	0	0	1	2	0	0	2	0	0	1	0	0	0	0	0
Gray, J.T.	0	1	1	0	0	0	0	0	0	0	0	2	1	0	0	0	0	0	0	0
Hill, Taysom	0	0	0	0	0	0	0	0	0	0	0	1	0	0	0	0	0	0	0	0
Jackson, D'Marco	0	0	0	0	0	0	0	0	0	0	0	1	4	0	0	0	0	0	0	0
Wood, Zach	0	0	0	0	0	0	0	0	0	0	0	0	2	0	0	0	0	0	0	0
Summers, Ty	0	0	0	0	0	0	0	0	0	0	0	1	0	0	0	0	0	0	0	0
Mims, Jordan	0	0	0	0	0	0	0	0	0	0	0	0	1	0	0	0	0	0	0	0
Prentice, Adam	0	0	0	0	0	0	0	0	0	0	0	0	1	0	0	0	0	0	0	0
Johnson, Juwan	0	0	0	0	0	0	0	0	0	0	0	0	0	0	0	0	1	0	0	0
Erving, Cameron	0	0	0	0	0	0	0	0	0	0	0	0	0	0	0	0	0	0	0	1
Jones Jr., Tony	0	0	0	0	0	0	0	0	0	0	0	0	0	0	0	0	1	0	0	0
Thomas, Michael	0	0	0	0	0	0	0	0	0	0	0	0	0	0	0	0	1	0	0	0
Williams, Jamaal	0	0	0	0	0	0	0	0	0	0	0	0	0	0	0	0	0	0	0	1
Totals	230	159	389	13	95	25	31	8	45	2	3	14	10	0	1	0	3	0	0	2

Defense: TKL: tackle, AST: assist, TOT: total, INT: interception, PD: pass defense, FF: forced fumble, FR: fumble recovery

Special Teams: BL: kicks blocked.

			20	23 N	ew C	rlear	ıs Sa	ints	Gan	ne Pa	artic	ipati	on					
	9/10	9/18	9/24	10/1	10/8	10/15	10/19	10/29	11/5	11/12	11/26	12/3	12/10	12/17	12/21	12/31	TBD	Regular Season
Name	TEN	@CAR	@GB	TB	@NE	@HOU	JAX	@IND	CHI	@MIN	@ATL	DET	CAR	NYG	@LAR	@TB	ATL	GP-GS-DNP-IA
Abram, Johnathan	PS	PS	PL	ST	PL	PS	PS											3-1-0-0
Adebo, Paulson	ST PL	ST PL	IA PL	IA PL	ST PL	ST PL	ST PL											5-5-0-2 7-0-0-0
Amadi, Ugo Baun, Zack	ST	ST	PL	ST	PL	ST	PL											7-4-0-0
Benjamin, Eno	IR.	IR	IR	IR	IR	IR	IR											0-0-0-0
Bowden Jr., Lynn	PS	IA	PL	PL	PL	PL	PL											5-0-0-1
Bresee, Bryan	PL	PL	PL	PL	PL	PL	PL											7-0-0-0
Carr, Derek	ST	ST	ST	ST	ST	ST	ST											7-7-0-0
Connelly, Ryan	PL XXX	IR XXX	IR PL	IR PL	IR PS	IR PS	IR PS											1-0-0-0 2-0-0-0
Dantzler, Cameron Davis, Demario	ST	ST	ST	ST	ST	ST	ST											7-7-0-0
Davis, Shaq	PS	PS	PS	PS	PS	IR	IR											0-0-0-0
Dowell, Andrew	IR	IR	IR	IR	IR	IR	IR											0-0-0-0
Erving, Cameron	XXX	XXX	XXX	XXX	PS	PS	ST											1-1-0-0
Evans II, Mark	XXX	XXX	XXX	PS	PS	PS	PS											0-0-0-0
Foskey, Isaiah	IA PL	PL	PL	PL	PL	PL	PL											6-0-0-1
Garcia, Max Graham, Jimmy	PL	PL PL	PL PL	PL ST	PL PL	ST PL	ST PL											7-2-0-0 7-1-0-0
Granderson, Carl	ST	ST	ST	ST	ST	ST	ST											7-7-0-0
Gray, J.T.	IA	PL	PL	PL	PL	IA	IA											4-0-0-3
Grupe, Blake	PL	PL	PL	PL	PL	PL	PL											7-0-0-0
Haener, Jake	SUSP	SUSP	SUSP	SUSP	SUSP	SUSP	SUSP											0-0-0-0
Hedley, Lou	PL	PL	PL	PL	PL	PL	PL											7-0-0-0
Heflin, Jack	PS XXX	PS	PS PS	PS	PS PS	PS PS	PS								<b>!</b>		-	0-0-0-0
Hicks, Faion Hill, Taysom	PL	PS ST	PS PL	PS ST	PS PL	ST	PS ST								l			0-0-0-0 7-4-0-0
Holtz, J.P.	XXX	XXX	XXX	XXX	XXX	PL	PS								l -			1-0-0-0
Howden, Jordan	PL	PL	ST	IA	ST	PL	PL											6-2-0-1
Hudson, Tommy	PS	PS	PS	PS	PS	PS	PS											0-0-0-0
Hurst, James	ST	ST	ST	ST	ST	ST	IA											6-6-0-1
Jackson, D'Marco	PL	PL	PL	PL	PL	PL	PL											7-0-0-0
Jacobson, Michael Johnson Jr., Lonnie	XXX PL	PS PL	PS PL	PS PL	PS IA	PS IA	PS PL											0-0-0-0 5-0-0-1
Johnson, Anthony	PS	PS	PS	PS	PS	XXX	XXX											0-0-0-0
Johnson, Juwan	ST	ST	ST	DNP	IA	IA	IA											3-3-1-3
Jones Jr., Tony	PL	PL	ST	PL	XXX	XXX	XXX											4-1-0-0
Jordan, Cameron	ST	ST	ST	ST	ST	ST	ST											7-7-0-0
Kamara, Alvin	SUSP	SUSP	SUSP	ST	ST	ST	ST											4-4-0-0
Kirklin, Jontre	PS PL	XXX	XXX	XXX	XXX	PS	PS PL											0-0-0-0
Kirkwood, Keith Kpassagnon, Tanoh	PL	PL PL	ST PL	ST PL	PL PL	PL PL	PL											7-2-0-0 7-0-0-0
Kraemer, Tommy	PS	PS	PS	PS	PL	PS	PL											2-0-0-0
Lalos, Niko	PS	PS	PS	PS	PS	PS	PS											0-0-0-0
Lattimore, Marshon	ST	ST	ST	ST	ST	ST	ST											7-7-0-0
Luton, Jake	XXX	XXX	XXX	IA	IA	IA	XXX											0-0-0-3
Mathieu, Tyrann	ST	ST ST	SUSP	SUSP	SUSP	ST ST	ST											7-7-0-0 4-4-0-0
Maye, Marcus McCoy, Erik	ST	ST	ST	ST	ST	ST	ST											7-7-0-0
Merritt, Kirk	PL	IA	PS	XXX	XXX	XXX	XXX											1-0-0-1
Miller, Kendre	IA	IA	PL	PL	PL	PL	PL											5-0-0-2
Mims, Jordan	PS	PS	PS	PS	PS	PL	XXX											1-0-0-0
Moreau, Foster	ST	ST	IA	IA	ST	PL	ST											5-4-0-2
Norton, Storm Olave, Chris	PS ST	PS PL	PS PL	ST	XXX	ST	XXX											0-0-0-0 7-5-0-0
Orji, Anfernee	PS	PS	PS	PS	PS	PS	PS											0-0-0-0
Peat, Andrus	PL	PL	PL	ST	IA	PL	ST											6-2-0-1
Penning, Trevor	ST	ST	ST	ST	ST	PL	PL											7-5-0-0
Perry, A.T.	IA	IA	IA	IA	IA	IA	IA											0-0-0-7
Phillips, Kyle	PS	IA DI	IA	IA	IA	IA	IA								<u> </u>			0-0-0-6
Prentice, Adam Ramczyk, Ryan	PL ST	PL ST	ST ST	PL ST	PL ST	IR ST	IR IA								-			5-1-0-0 6-6-0-1
Roach, Malcolm	PL	PL	PL	PL	PL	PL	PL											7-0-0-0
Ruiz, Cesar	ST	ST	ST	IA	ST	ST	ST											6-6-0-1
Saldiveri, Nick	IA	IA	IA	PL	PL	PL	PL											4-0-0-3
Saunders, Khalen	ST	ST	ST	ST	ST	ST	ST											7-7-0-0
Sewell, Nephi	PL PL	PL PL	PL et	PL	PL	PL et	PL PL								<b>!</b>			7-0-0-0
Shaheed, Rashid Shepherd, Nathan	ST	ST	ST ST	PL ST	ST	ST ST	ST				$\vdash$				l			7-3-0-0 7-7-0-0
Smith, Jaylon	PS	PS	PS	PS	PS	PS	DNP								l -			0-0-1-0
Smith, Tre'Quan	IR	IR	IR	XXX	XXX	XXX	XXX								1			0-0-0-0
Sorensen, Daniel	XXX	XXX	XXX	PS	PS	PL	PS											1-0-0-0
Summers, Ty	XXX	PL	PL	PL	PL	PL	PL											6-0-0-0
Taylor, Alontae	PL	PL	ST	ST	ST	PL	ST								<u> </u>			7-4-0-0
Thomas, Michael Turner, Payton	ST PL	ST IR	PL IR	PL IR	ST	ST IR	ST IR								<b> </b>			7-5-0-0 1-0-0-0
Turner, Payton Turner, Trai	IR	IR IR	IR IR	IR IR	IR IR	IR IR	IR IR								l			0-0-0-0
Werner, Pete	ST	ST	ST	ST	ST	ST	ST								1			7-7-0-0
Williams, Jamaal	ST	ST	IR	IR	IR	IR	PL											3-2-0-0
Winston, Jameis	DNP	DNP	PL	PL	PL	DNP	DNP											3-0-4-0
Wood, Zach	PL	PL	PL	PL	PL	PL	PL											7-0-0-0
Yiadom, Isaac	PL	PL	ST	PL	PL	PL	PL				$\vdash$				<u> </u>			7-1-0-0
Young, Landon	PL	PL	PL	PL	IA GENI	IA	IA											4-0-0-3

### 2023 New Orleans Saints Game-By-Game Starters

Date	Орр.	WR	LT	LG	С	RG	RT	TE	WR	QB	RB	FB
9/10	TEN	Thomas	Penning	Hurst	McCoy	Ruiz	Ramczyk	Johnson	Olave	Carr	Williams	Moreau (TE)
9/18	@CAR	Thomas	Penning	Hurst	McCoy	Ruiz	Ramczyk	Johnson	Hill (TE)	Carr	Williams	Moreau (TE)
9/24	@GB	Kirkwood	Penning	Hurst	McCoy	Ruiz	Ramczyk	Johnson	Shaheed	Carr	Jones Jr.	Prentice
10/1	TB	Kirkwood	Penning	Peat	McCoy	Hurst	Ramczyk	Graham	Olave	Carr	Kamara	Hill (TE)
10/8	@NE	Thomas	Penning	Hurst	McCoy	Ruiz	Ramczyk	Moreau	Olave	Carr	Kamara	Shadeed (WR)
10/15	@HOU	Thomas	Hurst	Garcia	McCoy	Ruiz	Ramczyk	Hill	Olave	Carr	Kamara	Shaheed (WR)
10/19	JAX	Thomas	Peat	Garcia	McCoy	Ruiz	Irving	Hill	Olave	Carr	Kamara	Moreau (TE)
10/29	@IND											
11/5	CHI											
11/12	@MIN											
11/26	@ATL											
12/3	DET											
12/10	CAR											
12/17	NYG											
12/21	@LAR											
12/31	@TB											
TBD	ATL											

							DEFENSE					
Date	Орр.	LDE	LDT	RDT	RDE	WLB	MLB	SAM	LCB	RCB	SS	FS
9/10	TEN	Jordan	Saunders	Shepherd	Granderson	Werner	Davis	Baun	Adebo	Lattimore	Maye	Mathieu
9/18	@CAR	Jordan	Saunders	Shepherd	Granderson	Werner	Davis	Baun	Adebo	Lattimore	Maye	Mathieu
9/24	@GB	Jordan	Saunders	Shepherd	Granderson	Werner	Davis	Taylor (CB)	Yiadom	Lattimore	Howden	Mathieu
10/1	TB	Jordan	Saunders	Shepherd	Granderson	Werner	Davis	Baun	Taylor	Lattimore	Abram	Mathieu
10/8	@NE	Jordan	Saunders	Shepherd	Granderson	Werner	Davis	Taylor (CB)	Adebo	Lattimore	Howden	Mathieu
10/15	@HOU	Jordan	Saunders	Shepherd	Granderson	Werner	Davis	Baun	Adebo	Lattimore	Maye	Mathieu
10/19	JAX	Jordan	Saunders	Shepherd	Granderson	Werner	Davis	Taylor (CB)	Adebo	Lattimore	Maye	Mathieu
10/29	@IND											
11/5	СНІ											
11/12	@MIN											
11/26	@ATL											
12/3	DET											
12/10	CAR											
12/17	NYG											
12/21	@LAR											
12/31	@TB											
TBD	ATL											

					N/ACTIV	3.0			
Date	Орр.	Inactive	Inactive	Inactive	Inactive	Inactive	Inactive	Inactive	Inactive
9/10	TEN	Perry	Miller	Gray	Foskey	Saldiveri			
9/18	@CAR	Perry	Miller	Merritt	Phillips	Saldiveri	Bowden		
9/24	@GB	Adebo	Perry	Moreau	Phillips	Saldiveri			
10/1	ТВ	Adebo	Perry	Moreau	Phillips	Ruiz	Howden	Luton	
10/8	@NE	Johnson	Perry	Johnson Jr.	Young	Peat	Phillips	Luton	
10/15	@HOU	Johnson	Perry	Johnson Jr.	Phillips	Young	Gray	Luton	
10/19	JAX	Johnson	Perry	Gray	Hurst	Young	Phillips	Ramczyk	
10/29	@IND								
11/5	CHI								
11/12	@MIN								
11/26	@ATL								
12/3	DET								
12/10	CAR								
12/17	NYG								
12/21	@LAR								
12/31	@TB								
TBD	ATL								

#### 2023 New Orleans Saints Game-By-Game

																	8	aint	S																			
			First D	owns	s		Offense	,	N	et Rushi	ng			Net Pa	assin	9			Fui	mb.	P	en.		Punt	s			Ret	turns				TD's	P/	ΑT	FG	2P	ТОР
Game	Pts	т	R	Pa	Pe	Att	Yards	Avg.	Att	Yards	Avg.	Α	С	Yds	TD	Int	Sk	Yds	#	Lst	#	Yds	#	Yds	Avg.	Р	Yds	ко	Yds	Int	Yds	Ru	Pa R	et M	/A	M/A	M/A	
TEN	16	15	2	12	1	64	351	5.5	27	69	2.6	33	23	282	1	1	4	23	2	1	7	45	5	241	48.2	2	6	5	110	3	5	0	1 (	1.	/1	3/3	0/0	28:40
@CAR	20	23	10	11	2	74	341	4.6	33	134	4.1	37	22	207	0	1	4	29	0	0	3	32	5	210	42.0	1	16	2	47	0	0	2	0 (	2	/2	2/2	0/0	32:49
@GB	17	15	5	9	1	60	252	4.2	22	77	3.5	34	23	175	1	0	4	29	0	0	7	102	7	293	41.9	1	76	2	32	0	0	0	1	2	/2	1/2	0/0	27:25
тв	9	16	4	9	3	61	197	3.2	19	70	3.7	39	24	127	0	1	3	13	2	2	7	58	4	162	40.5	2	45	2	39	1	0	0	0 0	0.	/0	3/3	0/0	28:49
@NE	34	17	6	11	0	70	304	4.3	42	136	3.2	26	18	168	2	0	2	15	0	0	12	86	7	307	43.9	3	22	1	18	2	27	1	2	1 4,	/4	2/2	0/0	39:34
@HOU	13	24	9	13	2	78	430	5.5	25	89	3.6	51	33	341	1	1	2	16	1	1	7	83	3	126	42.0	0	0	1	19	1	10	0	1 (	1.	/1	2/4	0/0	31:33
JAX	24	25	8	15	2	87	407	4.7	31	112	3.6	55	33	295	1	1	1	6	1	0	3	34	4	169	42.3	0	0	0	0	0	0	1	1 (	1.	/1	3/4	1/1	36:10
@ND	0	0	0	0	0	0	0	0.0	0	0	0.0	0	0	0	0	0	0	0	0	0	0	0	0	0	0.0	0	0	0	0	0	0	0	0 /	0.	/0	0/0	0/0	00:00
CHI	0	0	0	0	0	0	0	0.0	0	0	0.0	0	0	0	0	0	0	0	0	0	0	0	0	0	0.0	0	0	0	0	0	0	0	0 /	0.	/0	0/0	0/0	00:00
@MIN	0	0	0	0	0	0	0	0.0	0	0	0.0	0	0	0	0	0	0	0	0	0	0	0	0	0	0.0	0	0	0	0	0	0	0	0 (	0.	/0	0/0	0/0	00:00
@ATL	0	0	0	0	0	0	0	0.0	0	0	0.0	0	0	0	0	0	0	0	0	0	0	0	0	0	0.0	0	0	0	0	0	0	0	0 (	0.	/0	0/0	0/0	00:00
DET	0	0	0	0	0	0	0	0.0	0	0	0.0	0	0	0	0	0	0	0	0	0	0	0	0	0	0.0	0	0	0	0	0	0	0	0 (	0.	/0	0/0	0/0	00:00
CAR	0	0	0	0	0	0	0	0.0	0	0	0.0	0	0	0	0	0	0	0	0	0	0	0	0	0	0.0	0	0	0	0	0	0	0	0 /	0.	/0	0/0	0/0	00:00
NYG	0	0	0	0	0	0	0	0.0	0	0	0.0	0	0	0	0	0	0	0	0	0	0	0	0	0	0.0	0	0	0	0	0	0	0	0 (	0.	/0	0/0	0/0	00:00
@LAR	0	0	0	0	0	0	0	0.0	0	0	0.0	0	0	0	0	0	0	0	0	0	0	0	0	0	0.0	0	0	0	0	0	0	0	0 (	0.	/0	0/0	0/0	00:00
@ТВ	0	0	0	0	0	0	0	0.0	0	0	0.0	0	0	0	0	0	0	0	0	0	0	0	0	0	0.0	0	0	0	0	0	0	0	0 /	0.	/0	0/0	0/0	00:00
ATL	0	0	0	0	0	0	0	0.0	0	0	0.0	0	0	0	0	0	0	0	0	0	0	0	0	0	0.0	0	0	0	0	0	0	0	0 1	0.	/0	0/0	0/0	00:00
Totals	133	135	44	80	11	494	2282	4.6	199	687	3.5	275	176	1595	6	5	20	131	6	4	46	440	35	1508	43.1	9	165	13	265	7	42	4	6 2	11	/11	16/20	1/1	33:34

																0	pp	one	ent:	•																		
			First D	own	s		Offense	,	N	et Rushi	ing			Net P	assing	9			Fu	nb.	P	en.		Punt	s			Ret	turns				TD's		PAT	FG	2P	ТОР
Game	Pts	т	R	Pa	Pe	Att	Yards	Avg.	Att	Yards	Avg.	Α	С	Yds	TD	Int	Sk	Yds	#	Lst	#	Yds	#	Yds	Avg.	Р	Yds	ко	Yds	Int	Yds	Ru	Pa F	Ret	M/A	M/A	M/A	
TEN	16	15	5	8	3	59	285	4.8	22	104	4.7	34	16	181	0	3	3	17	0	0	6	45	3	107	35.7	4	37	0	0	1	10	0	0	0	0/0	5/5	0/0	31:20
@CAR	17	14	4	8	2	56	239	4.3	19	100	5.3	33	22	139	1	0	4	14	1	1	6	35	5	239	47.8	2	15	0	0	1	11	0	1	0	0/0	3/3	1/1	27:11
ggs	18	21	5	13	5	71	340	4.8	26	95	3.7	44	22	245	1	1	1	14	0	0	11	90	4	153	38.3	3	4	1	24	0	0	1	1	0	1/1	1/1	1/1	32:35
ТВ	26	21	6	13	2	67	353	5.3	33	114	3.5	33	25	239	3	1	1	7	0	0	11	91	4	190	47.5	1	7	0	0	1	4	0	3	0	2/2	2/2	0/1	31:11
@NE	0	8	1	4	3	51	156	3.1	18	45	2.5	31	15	111	0	2	2	21	2	1	5	30	8	353	44.1	2	1	2	42	0	0	0	0	0	0/0	0/1	0/0	20:26
@нои	20	19	7	9	3	60	297	5.0	31	120	3.9	27	13	177	2	1	2	22	0	0	3	29	5	237	47.4	0	0	1	18	1	0	0	2	0	2/2	2/2	0/0	28:27
JAX	31	18	7	9	2	56	330	5.9	26	113	4.3	30	21	217	1	0	0	0	2	2	5	42	5	224	44.8	2	9	0	0	1	24	2	1	1	4/4	1/1	0/0	23:50
@ND	0	0	0	0	0	0	0	0.0	0	0	0.0	0	0	0	0	0	0	0	0	0	0	0	0	0	0.0	0	0	0	0	0	0	0	0	0	0/0	0/0	0/0	00:00
CHI	0	0	0	0	0	0	0	0.0	0	0	0.0	0	0	0	0	0	0	0	0	0	0	0	0	0	0.0	0	0	0	0	0	0	0	0	0	0/0	0/0	0/0	00:00
@MIN	0	0	0	0	0	0	0	0.0	0	0	0.0	0	0	0	0	0	0	0	0	0	0	0	0	0	0.0	0	0	0	0	0	0	0	0	0	0/0	0/0	0/0	00:00
@ATL	0	0	0	0	0	0	0	0.0	0	0	0.0	0	0	0	0	0	0	0	0	0	0	0	0	0	0.0	0	0	0	0	0	0	0	0	0	0/0	0/0	0/0	00:00
DET	0	0	0	0	0	0	0	0.0	0	0	0.0	0	0	0	0	0	0	0	0	0	0	0	0	0	0.0	0	0	0	0	0	0	0	0	0	0/0	0/0	0/0	00:00
CAR	0	0	0	0	0	0	0	0.0	0	0	0.0	0	0	0	0	0	0	0	0	0	0	0	0	0	0.0	0	0	0	0	0	0	0	0	0	0/0	0/0	0/0	00:00
NYG	0	0	0	0	0	0	0	0.0	0	0	0.0	0	0	0	0	0	0	0	0	0	0	0	0	0	0.0	0	0	0	0	0	0	0	0	0	0/0	0/0	0/0	00:00
@LAR	0	0	0	0	0	0	0	0.0	0	0	0.0	0	0	0	0	0	0	0	0	0	0	0	0	0	0.0	0	0	0	0	0	0	0	0	0	0/0	0/0	0/0	00:00
@ТВ	0	0	0	0	0	0	0	0.0	0	0	0.0	0	0	0	0	0	0	0	0	0	0	0	0	0	0.0	0	0	0	0	0	0	0	0	0	0/0	0/0	0/0	00:00
ATL	0	0	0	0	0	0	0	0.0	0	0	0.0	0	0	0	0	0	0	0	0	0	0	0	0	0	0.0	0	0	0	0	0	0	0	0	0	0/0	0/0	0/0	00:00
Totals	128	116	35	64	20	420	2000	4.8	175	691	3.9	232	134	1309	8	8	13	95	5	4	47	362	34	1503	44.2	14	73	4	84	5	49	3	8	1	9/9	14/15	2/3	27:51

## **2023 SUPERLATIVES**

LOLO GOI LILLATIVE					
NEW ORLEANS SAINTS					
Category		High		Low	
POINTS	34	at NE, 10/8/23	9	vs TB, 10/1/23	
TOTAL FIRST DOWNS	25	vs JAX, 10/19/23	15	2x, Last at GB, 9/24/23	
RUSHING FIRST DOWNS	10	at CAR, 9/18/23	2	vs TEN, 9/10/23	
PASSING FIRST DOWNS	15	vs JAX, 10/19/23	9	2x, Last vs TB, 10/1/23	
PENALTY FIRST DOWNS	3	vs TB, 10/1/23	0	at NE, 10/8/23	
3RD DOWN CONVERSIONS	7	2x, Last at CAR, 9/18/23	3	vs JAX, 10/19/23	
4TH DOWN CONVERSIONS	4	vs JAX, 10/19/23	0	4x, Last at HOU, 10/15/23	
TOTAL NET YARDS	430	at HOU, 10/15/23	252	at GB, 9/24/23	
TOTAL PLAYS	87	vs JAX, 10/19/23	60	at GB, 9/24/23	
NET RUSHING YARDS	136	at NE, 10/8/23	69	vs TEN, 9/10/23	
RUSHING ATTEMPTS	42	at NE, 10/8/23	19	vs TB, 10/1/23	
NET PASSING YARDS	341	at HOU, 10/15/23	127	vs TB, 10/1/23	
PASS ATTEMPTS	55	vs JAX, 10/19/23	26	at NE, 10/8/23	
PASS COMPLETIONS	33	2x, Last vs JAX, 10/19/23	18	at NE, 10/8/23	
INTERCEPTIONS	1	5x, Last vs JAX, 10/19/23	0	2x, Last at NE, 10/8/23	
TIMES SACKED	4	3x, Last at GB, 9/24/23	1	vs JAX, 10/19/23	
PUNTS	7	2x, Last at NE, 10/8/23	3	at HOU, 10/15/23	
PENALTIES	12	at NE, 10/8/23	3	2x, Last vs JAX, 10/19/23	
PENALTY YARDS	102	at GB, 9/24/23	32	at CAR, 9/18/23	
FUMBLES	2	2x, Last vs TB, 10/1/23	0	3x, Last at NE, 10/8/23	
FUMBLES LOST	2	vs TB, 10/1/23	0	4x, Last vs JAX, 10/19/23	
TOUCHDOWNS	4	at NE, 10/8/23	0	vs TB, 10/1/23	
RUSHING	2	at CAR, 9/18/23	0	4x, Last at HOU, 10/15/23	
PASSING	2	at NE, 10/8/23	0	2x, Last vs TB, 10/1/23	
RETURNS	1	2x, Last at NE, 10/8/23	 0	5x, Last vs JAX, 10/19/23	
TIME OF POSSESSION	39:24	at NE, 10/8/23	 27:25	at GB, 9/24/23	

OPPONENTS					
Category		High		Low	
POINTS	31	vs JAX, 10/19/23	0	at NE, 10/8/23	
TOTAL FIRST DOWNS	21	2x, Last vs TB, 10/1/23	8	at NE, 10/8/23	
RUSHING FIRST DOWNS	7	2x, Last vs JAX, 10/19/23	1	at NE, 10/8/23	
PASSING FIRST DOWNS	13	2x, Last vs TB, 10/1/23	4	at NE, 10/8/23	
PENALTY FIRST DOWNS	3	4x, Last at HOU, 10/15/23	2	3x, Last vs JAX, 10/19/23	
3RD DOWN CONVERSIONS	8	2x, Last vs TB, 10/1/23	1	at NE, 10/8/23	
4TH DOWN CONVERSIONS	1	3x, Last vs JAX, 10/19/23	0	3x, Last vs NE, 10/8/23	
TOTAL NET YARDS	353	vs TB, 10/1/23	156	at NE, 10/8/23	
TOTAL PLAYS	71	at GB, 9/24/23	51	at NE, 10/8/23	
NET RUSHING YARDS	120	at HOU, 10/15/23	45	at NE, 10/8/23	
RUSHING ATTEMPTS	33	vs TB, 10/1/23	18	at NE, 10/8/23	
NET PASSING YARDS	245	at GB, 9/24/23	111	at NE, 10/8/23	
PASS ATTEMPTS	44	at GB, 9/24/23	27	at HOU, 10/15/23	
PASS COMPLETIONS	25	vs TB, 10/1/23	13	at HOU, 10/15/23	
INTERCEPTIONS	3	vs TEN, 9/10/23	0	at CAR, 9/18/23	
TIMES SACKED	4	at CAR 9/18/23	0	vs JAX, 10/19/23	
PUNTS	8	at NE, 10/8/23	3	vs TEN, 9/10/23	
PENALTIES	11	2x, Last vs TB, 10/1/23	3	at HOU, 10/15/23	
PENALTY YARDS	91	vs TB, 10/1/23	29	at HOU, 10/15/23	
FUMBLES	2	2x, Last vs JAX, 10/19/23	0	4x, Last at HOU, 10/15/23	
FUMBLES LOST	2	vs JAX, 10/19/23	0	4x, Last at HOU, 10/15/23	
TOUCHDOWNS	4	vs JAX, 10/19/23	0	2x, Last at NE, 10/8/23	
RUSHING	2	vs JAX, 10/19/23	0	4x, Last at NE, 10/8/23	
PASSING	3	vs TB, 10/1/23	0	2x, Last at NE, 10/8/23	
RETURNS	1	vs JAX, 10/19/23	0	6x, Last at HOU, 10/15/23	
TIME OF POSSESSION	32:35	at GB, 9/24/23	20:26	at NE, 10/8/23	

CATEGORY	SAINTS	ENT INDIVIDUAL GAME SUPERLATIVES		OPPOI	MENTS	
PASS ATTEMPTS	55 55	Derek Carr	vs.JAX. 10/19/23	44	Jordan Love	at GB, 9/24/23
PASS COMPLETIONS	33	Derek Carr	vs JAX, 10/19/23	25	B. Mayfield	vs TB, 10/1/23
GROSS PASSING YARDS	353	Derek Carr	at HOU, 10/15/23	259	Jordan Love	vs TEN, 9/10/23
	69.7%	Derek Carr	vs TEN. 9/10/23	78.1%	B. Mayfield	vs TB, 10/1/23
COMPLETION PERCENTAGE	2	Derek Carr	at NE. 10/8/23	3	B. Mayfield	vs TB, 10/1/23
FOUCHDOWN PASSES						
PASSES HAD INTERCEPTED	1 00	D. Carr (4x) / J. Winston	5x, Last vs JAX, 10/19/23	3	Ryan Tannehill	vs TEN, 9/10/23
RUSHING ATTEMPTS	22	Alvin Kamara	at NE, 10/8/23	15	D. Henry/ R. White	2x, Last vs TB, 10/1/23
YARDS RUSHING	80	Alvin Kamara	at NE, 10/8/23	63	Derrick Henry	vs TEN, 9/10/23
RUSHING TOUCHDOWNS	2	Tony Jones Jr.	at CAR 9/18/23	2	Travis Etienne	vs JAX, 10/19/23
LONGEST RUN FROM SCRIMMAGE	19	T. Hill/ T. Jones Jr.	2x, Last at GB, 9/24/23	26	Trevor Lawrence	vs JAX, 10/19/23
RECEPTIONS	13	Alvin Kamara	vs TB, 10/1/23	8	Chris Godwin	vs TB, 10/1/23
RECEIVING YARDS	112	Chris Olave	vs TEN, 9/10/23	114	Chris Godwin	vs TB, 10/1/23
RECEIVING TOUCHDOWNS	1	R. Shaheed (2x)/ J. Graham/ C. Olave/ F. Moreau/ M. Thomas	6x, Last vs JAX, 10/19/23	1	R. Doubs/ D. Thompkins, C. Otton, T. Palmer/ D. Schultz, R. Wo	5x, Last vs JAX, 10/19/23
LONGEST PASS RECEPTION	51	R. Shaheed	at HOU, 10/15/23	46	Derrick Henry	vs TEN, 9/10/23
TOTAL YARDS FROM SCRIMMAGE	153	Alvin Kamara	vs JAX, 10/19/23	119	Derrick Henry	vs TEN, 9/10/23
FIELD GOALS	3	Blake Grupe (3x)	3x, Last vs JAX, 10/19/23	5	Nick Folk	vs TEN, 9/10/23
LONGEST FIELD GOAL ATTEMPT	54	Blake Grupe	at NE, 10/8/23	54	Eddie Pineiro	at CAR, 9/18/23
LONGEST FIELD GOAL MADE	54	Blake Grupe	at NE, 10/8/23	54	Eddie Pineiro	at CAR, 9/18/23
PUNTS	7	Lou Hedley (2x)	2x, Last at NE, 10/8/23	8	Bryce Baringer	at NE, 10/8/23
LONGEST PUNT	62	Lou Hedley	vs JAX, 10/19/23	63	J. Camarda/ C. Johnston	2x, Last at HOU, 10/15/23
LONGEST PUNT RETURN	76	Rashid Shaheed	at GB, 9/24/23	14	Kearis Jackson	vs TEN, 9/10/23
LONGEST KICKOFF RETURN	27	Rashid Shaheed	vs TEN, 9/10/23	24	Keisean Nixon	at GB, 9/24/23
TACKLES	11	Pete Werner	at GB, 9/24/23	15	Blake Cashman	at HOU,10/15/23
INTERCEPTIONS	1	Lattimore, P. Adebo / L. Johnson Jr./ I. Yiadom/ T. Mathieu, P. We	6x, Last at HOU, 10/15/23	1	A. Hooker/ V. Bell/ D. Delaney/ S. Nelson/ F. Oluokun	5x, Last vs JAX, 10/19/23
LONGEST INTERCEPTION RETURN	27	Tyrann Mathieu	at NE, 10/8/23	24	Foyesade Oluokun	vs JAX, 10/19/23
LONGEST FUMBLE RETURN	0	P. Adebo/ C. Jordan/ C. Granderson, L. Johnson	3x, Last vs JAX, 10/19/23	0	A. Hooker/ V. Vea, A. Winfield	2x, Last vs TB, 10/1/23

2023 BIG GAMES

LOZO DIO GAMILO					
SAINTS					
300-Yard Passers		100-Yard Rushers		100-Yard Receivers	
Derek Carr vs TN, 9/10/23	305		112	Chris Olave	vs TEN, 9/10/23
Derek Carr at HOU, 10/15/23	353		104	Chris Olave	at GB, 9/24/23
Derek Carr vs JAX, 10/19/23	301				
PPONENTS					
300-Yard Passers		100-Yard Rushers		100-Yard Receivers	
	Т	100-Yard Rushers	114	100-Yard Receivers Chris Godwin	vs TB, 10/1/23
	-	100-Yard Rushers	114		vs TB, 10/1/23
		100-Yard Rushers	114		vs TB, 10/1/23
		100-Yard Rushers	114		vs TB, 10/1/23
		100-Yard Rushers	114		vs TB, 10/1/23
		100-Yard Rushers	114		vs TB, 10/1/23

## 2023 NEW ORLEANS SAINTS SUPPLEMENTAL STATISTICS

## DRIVE ENGINEERING

SAIN	TS														
Date	Орр.	Drives	TD	FG	Miss FG	Punt	<b>Bk Punt</b>	Fumble	INT	Downs	Safety	Half	Game	Off.Pts.	Score Pct.
9/10	TEN	12	1	3	0	5	0	1	1	0	0	0	0	16	33.3%
9/18	@CAR	11	2	2	0	5	0	0	1	0	0	0	1	20	36.4%
9/24	@GB	10	1	1	1	7	0	0	0	0	0	0	0	10	20.0%
10/1	TB	11	0	3	0	4	0	2	1	0	0	1	0	9	27.3%
10/8	@NE	14	3	2	0	7	0	0	0	0	0	1	1	27	35.7%
10/15	@HOU	10	1	2	2	3	0	0	1	1	0	0	0	13	30.0%
10/19	JAX	14	2	3	1	4	0	0	1	2	0	1	0	24	35.7%
10/29	@IND	0	0	0	0	0	0	0	0	0	0	0	0	0	#DIV/0!
11/5	CHI	0	0	0	0	0	0	0	0	0	0	0	0	0	#DIV/0!
11/12	@MIN	0	0	0	0	0	0	0	0	0	0	0	0	0	#DIV/0!
11/26	@ATL	0	0	0	0	0	0	0	0	0	0	0	0	0	#DIV/0!
12/3	DET	0	0	0	0	0	0	0	0	0	0	0	0	0	#DIV/0!
12/10	CAR	0	0	0	0	0	0	0	0	0	0	0	0	0	#DIV/0!
12/17	NYG	0	0	0	0	0	0	0	0	0	0	0	0	0	#DIV/0!
12/21	@LAR	0	0	0	0	0	0	0	0	0	0	0	0	0	#DIV/0!
12/31	@TB	0	0	0	0	0	0	0	0	0	0	0	0	0	#DIV/0!
TBD	ATL	0	0	0	0	0	0	0	0	0	0	0	0	0	#DIV/0!
То	tals	82	10	16	4	35	0	3	5	3	0	3	2	119	31.7%

OPPO	ONENT	'S													
Date	Орр.	Drives	TD	FG	Miss FG	Punt	<b>Bk Punt</b>	Fumble	INT	Downs	Safety	Half	Game	Off.Pts.	Score Pct.
9/10	TEN	12	0	5	0	3	1	0	3	0	0	0	0	15	41.7%
9/18	@CAR	11	1	3	0	5	0	1	0	0	0	1	0	17	36.4%
9/24	@GB	12	2	1	0	4	0	0	1	2	0	1	1	18	25.0%
10/1	TB	11	3	2	0	0	0	0	1	0	0	0	1	26	45.5%
10/8	@NE	14	0	0	1	8	0	1	2	2	0	0	0	0	0.0%
10/15	@HOU	12	2	2	0	5	0	0	1	0	0	1	1	20	33.3%
10/19	JAX	12	3	1	0	5	0	1	0	1	0	0	1	24	33.3%
10/29	@IND	0	0	0	0	0	0	0	0	0	0	0	0	0	#DIV/0!
11/5	CHI	0	0	0	0	0	0	0	0	0	0	0	0	0	#DIV/0!
11/12	@MIN	0	0	0	0	0	0	0	0	0	0	0	0	0	#DIV/0!
11/26	@ATL	0	0	0	0	0	0	0	0	0	0	0	0	0	#DIV/0!
12/3	DET	0	0	0	0	0	0	0	0	0	0	0	0	0	#DIV/0!
12/10	CAR	0	0	0	0	0	0	0	0	0	0	0	0	0	#DIV/0!
12/17	NYG	0	0	0	0	0	0	0	0	0	0	0	0	0	#DIV/0!
12/21	@LAR	0	0	0	0	0	0	0	0	0	0	0	0	0	#DIV/0!
12/31	@TB	0	0	0	0	0	0	0	0	0	0	0	0	0	#DIV/0!
TBD	ATL	0	0	0	0	0	0	0	0	0	0	0	0	0	#DIV/0!
То	tals	84	11	14	1	30	1	3	8	5	0	3	4	120	29.8%

## INSIDE THE RED ZONE

SAIN															
Date	Opp.	No.	TD	FG	MFG	INT	Fumble	Downs	Punt	Half	End Reg	Game	TD%	Score Pct.	Points
9/10	TEN	4	1	2	0	0	0	0	0	0	0	1	25%	75%	13
9/18	@CAR	4	2	2	0	0	0	0	0	0	0	0	50%	!00%	20
9/24	@GB	2	1	1	0	0	0	0	0	0	0	0	50%	100%	10
10/1	TB	2	0	2	0	0	0	0	0	0	0	0	0%	100%	6
10/8	@NE	4	3	0	0	0	0	0	0	0	0	1	75%	75%	21
10/15	@HOU	3	0	1	1	0	0	1	0	0	0	0	0%	33.33%	3
10/19	JAX	5	2	2	0	0	0	1	0	0	0	0	40%	80%	21
10/29	@IND	0	0	0	0	0	0	0	0	0	0	0	0	0	0
11/5	CHI	0	0	0	0	0	0	0	0	0	0	0	0	0	0
11/12	@MIN	0	0	0	0	0	0	0	0	0	0	0	0	0	0
11/26	@ATL	0	0	0	0	0	0	0	0	0	0	0	0	0	0
12/3	DET	0	0	0	0	0	0	0	0	0	0	0	0	0	0
12/10	CAR	0	0	0	0	0	0	0	0	0	0	0	0	0	0
12/17	NYG	0	0	0	0	0	0	0	0	0	0	0	0	0	0
12/21	@LAR	0	0	0	0	0	0	0	0	0	0	0	0	0	0
12/31	@TB	0	0	0	0	0	0	0	0	0	0	0	0	0	0
TBD	ATL	0	0	0	0	0	0	0	0	0	0	0	0	0	0
То	tals	24	9	10	1	0	0	2	0	0	0	2	37.5%	79.2%	94

OPPO	DNENT	s													
Date	Opp.	No.	TD	FG	MFG	INT	Fumble	Downs	Punt	Half	End Reg	Game	TD%	Score Pct.	Points
9/10	TEN	3	0	3	0	0	0	0	0	0	0	0	0%	100%	9
9/18	@CAR	3	1	1	0	0	1	0	0	0	0	0	33.33%	66.67%	11
9/24	@GB	3	2	0	0	0	0	1	0	0	0	0	66.67%	66.67%	15
10/1	TB	4	3	1	0	0	0	0	0	0	0	0	75%	100%	26
10/8	@NE	0	0	0	0	0	0	0	0	0	0	0	0	0	0
10/15	@HOU	4	2	2	0	0	0	0	0	0	0	0	50%	100%	20
10/19	JAX	2	2	0	0	0	0	0	0	0	0	0	100%	100%	14
10/29	@IND	0	0	0	0	0	0	0	0	0	0	0	0	0	
11/5	CHI	0	0	0	0	0	0	0	0	0	0	0	0	0	
11/12	@MIN	0	0	0	0	0	0	0	0	0	0	0	0	0	
11/26	@ATL	0	0	0	0	0	0	0	0	0	0	0	0	0	
12/3	DET	0	0	0	0	0	0	0	0	0	0	0	0	0	
12/10	CAR	0	0	0	0	0	0	0	0	0	0	0	0	0	
12/17	NYG	0	0	0	0	0	0	0	0	0	0	0	0	0	
12/21	@LAR	0	0	0	0	0	0	0	0	0	0	0	0	0	
12/31	@TB	0	0	0	0	0	0	0	0	0	0	0	0	0	
TBD	ATL	0	0	0	0	0	0	0	0	0	0	0	0	0	
То	tals	19	10	7	0	0	1	1	0	0	0	0	52.6%	89.5%	95

## 2023 NEW ORLEANS SAINTS SCORING PLAYS

Орр	Qtr	Time		Plays	Yards	Time	Saints	Opp
vs TEN	1	10:18	B. Grupe 26 yd. Field Goal	9	67	3:22	3	3
/s TEN	2	7:37	B. Grupe 33 yd. Field Goal	7	14	2:!7	6	6
/s TEN	3		B. Grupe 52 yd. Field Goal	7	60	3:30	9	9
/s TEN	3	1:23	R. Shaheed 19 yd. pass from D. Carr	5	33	1:45	16	9
t CAR	1	0:36	B. Grupe 28 yd. Field Goal	15	65	6:28	3	3
t CAR	2	9:52	B. Grupe 23 yd. Field Goal	12	51	4:23	6	3
at CAR	3		T. Jones Jr. 2 yd run	10	75	6:14	13	6
at CAR	4	3:14	T. Jones Jr. 2 yd run	6	79	2:16	20	9
t GB	1	6:40	J. Graham 8 yd. pass from D. Carr	9	56	4:04	7	0
t GB	2		R. Shaheed 76 yd. Punt Return				14	0
at GB	2	0:06	B. Grupe 25 yd. Field Goal	14	82	4:24	17	0
s TB	1	9:20	B. Grupe 37 yd. Field Goal	11	56	5:40	3	0
s TB	3	0:49	B. Grupe 32 yd. Field Goal	12	57	7:09	6	14
s TB	4	8:29	B. Grupe 44 yd. Field Goal	14	49	5:02	9	17
at NE	1	7:02	T. Mathieu 27 yd. interception return				7	0
at NE	2	14:23	A. Kamara 2 yd. run	8	62	4:16	14	0
at NE	2	10:47	C. Olave 5 yd. pass from D. Carr	5	59	2:35	21	0
at NE	3	11:34	B. Grupe 54 yd. Field Goal	4	6	2:26	24	0
at NE	4		F. Moreau 6 yd pass from D. Carr	6	31	3:04	31	0
at NE	4	5:43	B. Grupe 53 yd. Field Goal	4	2	1:32	34	0
at HOU	1	0:13	R. Shaheed 34 yd. pass from D. Carr	9	75	3:28	7	7
at HOU	2		B. Grupe 48 yd. Field Goal	13	46	2:38	10	17
at HOU	3	2:17	B. Grupe 45 yd. Field Goal	10	48	4:44	13	20
/s JAX	1	1:26	B. Grupe 23 yd. Field Goal	6	12	2:10	3	7
/s JAX	2	1:57	B. Grupe 35 yd. Field Goal	8	29	3:44	6	14
/s JAX	3	9:49	B. Grupe 42 yd. Field Goal	11	52	5:11	9	17
/s JAX	4	14:21	T. Hill 1 yd. run	16	75	7:26	16	24
vs JAX	4	6:38	M. Thomas 17 yd. Pass from D. Carr (D. Carr- A. Kamara Pass)	3	53	0:51	24	24
Scoring 7	Totals:	12 TDs (	(6 pass, 4 rush, 2 return, 0 safeties), 16 FGs - 133 pts					

			ING PLAYS					
Орр	Qtr	Time	Play	Plays	Yards	Time	Saints	Орр.
vs TEN	1		N. Folk 50 yd. Field Goal	4	-8	1:16	0	3
vs TEN	1	3:07	N. Folk 27 yd. Field Goal	11	66	7:11	3	6
vs TEN	2	1:40	N. Folk 31 yd. Field Goal	7	57	2:49	6	9
vs TEN	4		N. Folk 45 yd. Field Goal	12	48	5:11	16	12
vs TEN	4	2:17	N. Folk 29 yd. Field Goal	9	62	4:25	16	15
at CAR	1	7:04	E. Piniero 52 yd. Field Goal	9	31	4:53	0	3
at CAR	3	9:10	E. Pineiro 54 yd. Field Goal	4	5	1:15	6	6
at CAR	4		E. Pineiro 36 yd. Field Goal	11	62	7:17	13	9
at CAR	4	1:16	A. Thielen 3 yd. pass from B. Young (B. young- A. Thielen Pass)	11	75	1:58	20	17
at GB	4	11:00	A Carlson 38 yd. Field Goal	7	46	1:50	17	3
at GB	4	6:58	J. Love 1 yd. run (J. Love- S. Toure Pass)	7	80	1:29	17	11
at GB	4	2:56	R. Doubs 8 yd. pass from J. Love	9	80	2:27	17	18
vs TB	2	5:19	C. Otton 4 yd. pass from B. Mayfield	17	87	8:51	3	7
vs TB	2	0:19	T. Palmer 1 yd. pass from B. Mayfield	2	6	0:10	3	14
vs TB	4	13:31	C. McLaughlin 51 yd. Field Goal	6	42	2:18	6	17
vs TB	4	3:44	D. Thompkins 5 yd. pass from B. Mayfield (Pass Failed)	10	75	4:45	9	23
vs TB	4	2:24	C. McLaughlin 28 yd. Field Goal	4	9	0:58	9	26
at HOU	1	3:41	D. Schultz 1 yd. pass from C.J. Stroud	6	59	2:15	0	7
at HOU	2	10:28	K. Fairbairn 24 yd. Field Goal	11	70	4:45	7	10
at HOU	2	2:56	R. Woods 6 yd. pass from C.J. Stroud	10	65	6:11	7	17
at HOU	3	7:01	K. Fairbairn 22 yd. Field Goal	6	46	2:09	10	20
vs JAX	1	9:44	T. Etienne 2 yd. run	10	75	5:16	0	7
vs JAX	2	13:09	T. Etienne 17 yd. run	7	75	3:17	3	14
vs JAX	2	0:32	B. McManus 43 yd. Field Goal	10	50	1:25	6	17
vs JAX	3	6:47	F. Oluokun 24 yd. Interception return				9	24
vs JAX	4	3:08	C. Kirk 44 yd. pass from T. Lawrence	2	46	0:37	24	31
Scoring	Totals:	12 TDs	s (8 pass, 3 rush, 1 returns, 0 safeties), 14 FGs - 127 pts					

### GOAL-TO-GO SITUATIONS

SAINTS Date	Opp.	No.	TD	FG	MFG	INT	Fumble	Downs	Punt	Half	End Reg	Game	TD%	Score Pct.	Points
9/10	TEN	1	0	0	0	0	0	0	0	0	0	1	0.0%	0.0%	0
9/18	@CAR	3	2	1	0	0	0	0	0	0	0	0	66.7%	100.0%	17
9/24	@GB	1	0	1	0	0	0	0	0	0	0	0	0.0%	100.0%	3
10/1	TB	0	0	0	0	0	0	0	0	0	0	0			0
10/8	@NE	3	3	0	0	0	0	0	0	0	0	0	100.0%	100.0%	21
10/15	@HOU	0	0	0	0	0	0	0	0	0	0	0			0
10/19	JAX	3	1	1	0	0	0	1	0	0	0	0	33.3%	66.7%	10
10/29	@IND														
11/5	CHI														
11/12	@MIN														
11/26	@ATL														
12/3	DET														
12/10	CAR														
12/17	NYG														
12/21	@LAR														
12/31	@TB														
TBD	ATL														
Tota	ıls	11	6	3	0	0	0	1	0	0	0	1	54.5%	81.8%	51

<b>OPPONE</b>	NTS														
Date	Opp.	No.	TD	FG	MFG	INT	Fumble	Downs	Punt	Half	End Reg	Game	TD%	Score Pct.	Points
9/10	TEN	0	0	0	0	0	0	0	0	0	0	0			0
9/18	@CAR	1	1	0	0	0	0	0	0	0	0	0	100.0%	100.0%	8
9/24	@GB	1	1	0	0	0	0	0	0	0	0	0	100.0%	100.0%	8
10/1	TB	3	3	0	0	0	0	0	0	0	0	0	100.0%	100.0%	20
10/8	@NE	0	0	0	0	0	0	0	0	0	0	0			0
10/15	@HOU	3	2	1	0	0	0	0	0	0	0	0	66.7%	100.0%	17
10/19	JAX	2	2	0	0	0	0	0	0	0	0	0	100.0%	100.0%	14
10/29	@IND														
11/5	CHI														
11/12	@MIN														
11/26	@ATL														
12/3	DET														
12/10	CAR														
12/17	NYG														
12/21	@LAR														
12/31	@TB														
TBD	ATL														
Tota	ıls	10	9	1	0	0	0	0	0	0	0	0	90.0%	100.0%	67

		TAKE	AWAYS		GIVE	AWAY	S		
		INT	Fum	Total	INT	Fum	Total	+/-	Rec
9/10	TEN	3	0	3	1	1	2	1	W
9/18	@CAR	0	1	1	1	0	1	0	W
9/24	@GB	1	0	1	0	0	0	1	L
10/1	TB	1	0	1	1	2	3	-2	L
10/8	@NE	2	1	3	0	0	0	3	W
10/15	@HOU	1	0	1	1	1	2	-1	L
10/19	JAX	0	2	2	1	0	1	1	L
10/29	@IND								
11/5	CHI								
11/12	@MIN								
11/26	@ATL								
12/3	DET								
12/10	CAR								
12/17	NYG								
12/21	@LAR								
12/31	@TB								
TBD	ATL								
Tota	ls	8	4	12	5	4	9	3	(3-4)

3rd DOW	N CON	/ERSION	ıs
SAINTS			
3rd &	Made	Att.	Percent
1	6	10	60.0%
2	6	9	60.0%
3	5	8	62.5%
4	3	10	30.0%
5	3	7	42.9%
6	2	10	20.0%
7	5	10	50.0%
8	3	9	33.3%
9	1	11	9.1%
10+	3	25	12.0%
Totals	37	109	33.9%

OPPONE	NTS		
3rd &	Made	Att.	Percent
1	4	8	50.0%
2	1	6	16.7%
3	3	9	33.3%
4	5	8	62.5%
5	2	8	25.0%
6	4	10	40.0%
7	4	8	50.0%
8	1	5	20.0%
9	0	5	0.0%
10+	5	28	17.9%
Totals	29	95	30.5%

BLOCKS				
	FGs	PATs	Punts	Total
Saints	0	0	1	1
Opp.	0	0	0	0

4th DOW	N CON	/ERSI	ONS
	Made	Att.	Pct.
Saints	6	11	54.5%
Opp.	3	8	37.5%

#### SCORING BY QUARTERS

SAINTS								OPPONE	NTS						
Date	Орр.	1st	2nd	3rd	4th	OT	Total	Date	Орр.	1st	2nd	3rd	4th	ОТ	Total
9/10	TEN	3	3	10	0		16	9/10	TEN	6	3	0	6		15
9/18	@CAR	3	3	7	7		20	9/18	@CAR	3	0	3	11		17
9/24	@GB	7	10	0	0		17	9/24	@GB	0	0	0	18		18
10/1	TB	3	0	3	3		9	10/1	TB	0	14	0	12		26
10/8	@NE	7	14	3	10		34	10/8	@NE	0	0	0	0		0
10/15	@HOU	7	3	3	0		13	10/15	@HOU	7	10	3	0		20
10/19	JAX	3	3	3	15		24	10/19	JAX	7	10	7	7		31
10/29	@IND						0	10/29	@IND						0
11/5	CHI						0	11/5	CHI						0
11/12	@MIN						0	11/12	@MIN						0
11/26	@ATL						0	11/26	@ATL						0
12/3	DET						0	12/3	DET						0
12/10	CAR						0	12/10	CAR						0
12/17	NYG						0	12/17	NYG						0
12/21	@LAR						0	12/21	@LAR						0
12/31	@TB						0	12/31	@TB						0
TBD	ATL						0	TBD	ATL						0
Totals		33	36	29	35	0	133	Totals		23	37	13	54	0	127

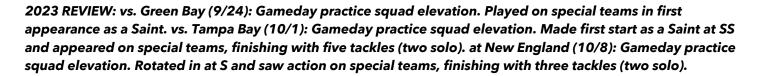
## 2023 NEW ORLEANS SAINTS TURNOVER TABLE

PPONE	NT C	SIVEAWAYS		
pp	Qtr	Turnover	Spot*	Result
s TEN		R. Tannehill intercepted by M. Lattimore	NO 41	Punt
TEN		R. Tannehill intercepted by M. Maye	NO 1	Field Goal
TEN		R. Tannehill intercepted by P. Adebo	TEN 33	Touchdown
CAR		B. Young fumble (C. Granderson), recovered by P. Adebo	NO 23	Punt
GB		J. Love intercepted by L. Johnson Jr.	NO 38	Punt
тВ		B. Mayfield intercepted by I. Yiadom	NO 1	Fumble
NE		M. Jones intercepted by T. Mathieu, returned for 27 yd. Touchdown	NE 27	Touchdown
NE		M. Jones fumble (aborted), recovered by C. Jordan	NE 29	Field Goal
NE		M. Jones intercepted by P. Werner	NE 31	Touchdown
HOU		C.J. Stroud intercepted by Z. Baun	NO 45	Fumble
JAX	1	C. Kirk fumble (P. Adebo), recovered by C. Granderson	NO 40	Punt
JAX	1	T. Campbell muff punt, recovered by L. Johnson	JAX 19	Field Goal
		way Totals: 12 Takeaways (8 interceptions, 3 fumbles, 1 muffed kicks), 30 points	s (3 TDs, 3 F	·G)
		AWAYS		
р	Qtr	Turnover	Spot*	Result
TEN	1	R. Shaheed fumble (A. Hooker), recovered by A. Hooker	NO 24	Field Goal
TEN		D. Carr intercepted by A. Hooker		End of Half
CAR		D. Carr intercepted by V. Bell	NO 37	Fumble
ТВ		A. Prentice fumble (A. Winfield), recovered by A. Winfield	NO 6	Touchdown
ТВ		D. Carr fumble (V. Vea), recovered by L. Hall	NO 19	Field Goal
TB	4	J. Winston intercepted by D. Delaney	TB 42	End of Game
HOU		Z. Baun fumble (N. Collins), recovered by T. Howard		Touchdown
HOU		D. Carr intercepted by S. Nelson	HOU 2	End of Game
JAX	3	D. Carr intercepted by F. Oluokun, returned for 24 yd. Touchdown	NO 24	Touchdown
	1			
			1	
			-	

## 24 Johnathan Abram

Pos.: S Ht.: 6-0 Wt.: 205 Exp.: 5 College: Mississippi State

Regular Season Career GP/GS: (46/37); 2023: (3/1)



ADDITIONAL STATS: Special Teams Tackles - (2020, 7), (2021, 2), (2022, 2); Total: 11.

CAREER HIGHS: Tackles – 13, at Carolina (9/13/20); Solo Tackles – 9 (2x), last vs. LA Chargers (9/11/22); Fumble Recoveries – 1 (2x), last vs. Philadelphia (10/24/21); Special Teams Tackles – 3, at LA Chargers (11/8/20); Passes Defensed – 1 (14x), last at NY Jets (1/1/23); Interceptions – 1 (3x), last at Denver (10/17/21).

24 S J	nathan Al	oram											
Date	Орр.	GP	ST	Solo	Ast	Total	Sac	k/Yds	INT	Mds	PD	FF	FR
9/24	@GB	Χ		0	0	0	0.0	0.0	0	0	0	0	0
10/1	ТВ	Χ	Х	1	4	5	0.0	0.0	0	0	0	0	0
10/8	@ NE	Χ		2	1	3	0.0	0.0	0	0	0	0	0
2023	Season	3	1	3	5	8	0.0	0.0	0	0	0	0	0
Saints	Career	3	1	3	5	8	0.0	0.0	0	0	0	0	0
Caree	r Totals	46	37	165	99	264	0.0	0.0	3	35	14	0	2

### 29 Paulson Adebo

Pos.: CB Ht.: 6-1 Wt.: 192 Exp.: 3 College: Stanford

Regular Season Career GP/GS: (35/34); 2023: (5/5)

2023 REVIEW: vs. Tennessee (9/10): Started at LCB. Recorded two solo tackles, a pass defense, and delivered a crucial interception off QB Ryan Tannehill in the second half, as the secondary helped force Tannehill to have a career-low 28.8 passer rating. at Carolina (9/18): Started at LCB and recorded four tackles (three solo) and had his first career fumble recovery off a strip sack by DE Carl Granderson. at Green Bay (9/24): Inactive (hamstring). vs. Tampa Bay (10/1): Inactive (hamstring). at New England (10/8): Started at LCB, recording three solo tackles and two pass breakups. Helped lead the Saints defense to a 34-0 shutout win against the Patriots in their own stadium in franchise history with New Orleans surrendering only 111 net passing yards. at Houston (10/15): Started at LCB, recording one solo tackle. vs. Jacksonville (10/19): Started at LCB. Finished with a team-high seven tackles (five solo), two pass breakups, and forced his first career fumble.

ADDITIONAL STATS: Special Teams Tackles - (2021, 3); Total: 3.

CAREER HIGHS: Tackles – 8 (3x), last vs. Las Vegas (10/30/22); Solo Tackles – 8, vs. Minnesota (10/2/22); Special Teams Tackles – 1 (2x), last vs. Miami (12/27/21); Passes Defensed – 2 (4x), last vs. Jacksonville (10/19/23); Interceptions – 1 (4x), last at Tennessee (9/10/23); Forced Fumbles – 1, vs. Jacksonville (10/19/23); Fumble Recoveries – 1, at Carolina (9/18/23).

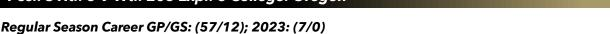




29 CB	Paulson A	debo													
Date	Орр.	GP	ST	Solo	Ast	Total	Sac	k/Yds	INT	Mds	PD	FF	FR		
9/10	TEN	X	X	2	0	2	0.0	0.0	1	0	1	0	0		
9/18	@ CAR	Х	X	3	1	4	0.0	0.0	0	0	0	0	1		
9/24	@ GB		Inactive												
10/1	TB		Inactive  Inactive												
10/8	@ NE	X	X	3	0	3	0.0	0.0	0	0	2	0	0		
10/15	@ HOU	Х	X	1	0	1	0.0	0.0	0	0	0	0	0		
10/19	JAX	Х	X	5	2	7	0.0	0.0	0	0	2	1	0		
2023	Season	5	5 5 14 3 17 0.0 0.0 1 0 5 1									1			
Caree	er Totals	35	34	119	21	140	0.0	0.0	4	50	20	1	1		

0 Ugo Amadi

Pos.: S Ht.: 5-9 Wt.: 205 Exp.: 5 College: Oregon



2023 REVIEW: vs. Tennessee (9/10): Rotated in at nickel in his first game action with the Black and Gold and recorded one pass defense. at Carolina (9/18): Played on special teams. at Green Bay (9/24): Played on special teams. vs. Tampa Bay (10/1): Played on special teams. at New England (10/8): Played at S and on special teams. at Houston (10/15): Appeared on special teams. vs. Jacksonville (10/19): Rotated in at S and appeared on special teams, recording his first tackle on the season.

ADDITIONAL STATS: Special Teams Tackles - (2019, 10), (2020, 5), (2021, 3), (2022, 1); Total: 19.

CAREER HIGHS: Tackles – 9, vs. Jacksonville (10/31/21); Solo Tackles – 8 (2x), last vs. Jacksonville (10/31/21); Special Teams Tackles – 2, vs. Arizona (12/22/19); Passes Defensed – 2 (4x), last at Houston (12/21/21); Interceptions – 1, vs. Detroit (1/2/22).

0 S Ug	o Amadi												
Date	Орр.	GP	ST	Solo	Ast	Total	Sac	k/Yds	INT	Yds	PD	FF	FR
9/10	TEN	Χ		0	0	0	0.0	0.0	0	0	1	0	0
9/18	@CAR	Χ		0	0	0	0.0	0.0	0	0	0	0	0
9/24	@GB	Χ		0	0	0	0.0	0.0	0	0	0	0	0
10/1	ТВ	Χ		0	0	0	0.0	0.0	0	0	0	0	0
10/8	@ NE	Χ		0	0	0	0.0	0.0	0	0	0	0	0
10/15	@ HOU	Х		0	0	0	0.0	0.0	0	0	0	0	0
10/19	JAX	Χ		1	0	1	0.0	0.0	0	0	0	0	0
2023	Season	7	0	1	0	1	0.0	0.0	0	0	1	0	0
Saints	Career	7	0	1	0	1	0.0	0.0	0	0	1	0	0
Caree	r Totals	57	12	93	20	113	0.0	0.0	1	12	14	2	0

53 Zack Baun

Pos.: LB Ht.: 6-3 Wt.: 225 Exp.: 4 College: Wisconsin

Regular Season Career GP/GS: (52/12); 2023: (7/4)



2023 REVIEW: vs. Tennessee (9/10): Started at SLB and played on special teams. Put his hands on the ball to set up a one-yard punt. at Carolina (9/18): Started at SLB and played on special teams. at Green Bay (9/24): Rotated

in at SLB and on special teams. vs. Tampa Bay (10/1): Started at SLB and played on special teams. Finished with four tackles (three solo). at New England (10/8): Played in 50<sup>th</sup> NFL game, rotating in at LB and on special teams. at Houston (10/15): Started at SLB, finishing with five tackles (two solo), his first career pass breakup, and recorded his first career interception off QB C.J. Stroud, also losing a fumble on the interception return. vs. Jacksonville (10/19): Rotated in at LB and appeared on special teams. Finished with three tackles (two solo).

ADDITIONAL STATS: Special Teams Tackles - (2020, 4), (2021, 8) (2022, 8); Total: 20; Blocked Field Goal Recoveries - (2021, 1).

CAREER HIGHS: Tackles – 7 (2x), last vs. Miami (12/27/21); Solo Tackles – 6, last vs. Miami (12/27/21); Special Teams Tackles – 2 (3x), last vs. Cincinnati (10/16/22); Passes Defensed – 1, at Houston (10/15/23); Interceptions – 1, at Houston (10/15/23).

53 LB 2	Zack Baun												
Date	Орр.	GP	ST	Solo	Ast	Total	Sac	k/Yds	INT.	/Yds	PD	FF	FR
9/10	TEN	Χ	Х	0	0	0	0.0	0.0	0	0	0	0	0
9/18	@CAR	Χ	Х	0	0	0	0.0	0.0	0	0	0	0	0
9/24	@GB	Х		0	0	0	0.0	0.0	0	0	0	0	0
10/1	ТВ	Χ	Х	3	1	4	0.0	0.0	0	0	0	0	0
10/8	@ NE	Х		0	0	0	0.0	0.0	0	0	0	0	0
10/15	@ HOU	Χ	Х	2	3	5	0.0	0.0	1	10	1	0	0
10/19	JAX	Χ		2	1	3	0.0	0.0	0	0	0	0	0
2023	Season	7	4	7	5	12	0.0	0.0	1	10	1	0	0
Caree	er Totals	52	12	32	18	50	0.0	0.0	1	10	1	0	0

5 Lynn Bowden Jr.

Pos.: WR Ht.: 6-1 Wt.: 204 Exp.: 3 College: Kentucky

Regular Season Career GP/GS: (16/4); 2023: (5/0)

2023 REVIEW: at Carolina (9/18): Signed off the practice squad to the active roster, (9/13). Inactive. vs. Green Bay (9/24): Saw action on special teams in his first appearance as a Saint. vs. Tampa Bay (10/1): Rotated in at WR and saw action on special teams. at New England (10/8): Rotated in at WR and saw action on special teams. at Houston (10/15): Rotated in at WR and saw action on special teams. vs. Jacksonville (10/19): Rotated in at WR and saw action on special teams.

CAREER HIGHS: Receptions – 8, at Buffalo (1/3/21); Receiving Yards – 82, vs. Kansas City (12/13/20); Long Reception – 22, vs. Kansas City (12/13/22).

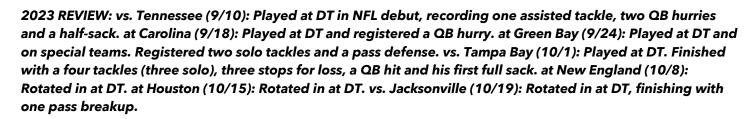


5 WR L	5 WR Lynn Bowden Jr.													
					Rec	eiving								
Date	Opp.	GP ST Rec Yds Avg. Lg												
9/18	@CAR			I	nactive	,	-							
9/24	@GB	Х	X 0 0 0.0 0 0											
10/1	ТВ	Х	X 0 0 0.0 0 0											
10/8	@NE	Х		0	0	0.0	0	0						
10/15	@HOU	X		0	0	0.0	0	0						
10/19	JAX	Х		0	0	0.0	0	0						
2023 S	Season	5	0	0	0	0.0	0	0						
Saints	Career	5	0	0	0	0.0	0	0						
Career	Totals	16	4	28	211	7.5	22	0						

90 Bryan Bresee

Pos.: DT Ht.: 6-5 Wt.: 305 Exp.: R College: Clemson

Regular Season Career GP/GS: (7/0); 2023: (7/0)



CAREER HIGHS: Tackles – 4, vs. Tampa Bay (10/1/23); Solo Tackles – 3, vs. Tampa Bay (10/1/23); Tackles For Loss - 3, vs. Tampa Bay (10/1/23); Sacks - 1, vs. Tampa Bay (10/1/23); Passes Defensed - 1 (2x), vs. Jacksonville (10/19/23) and at Green Bay (9/24/23).

90 DT	Bryan Bre	see											
Date	Орр.	GP	ST	Solo	Ast	Total	Sac	k/Yds	INT.	Yds	PD	FF	FR
9/10	TEN	Χ		0	1	1	0.5	4.0	0	0	0	0	0
9/18	@CAR	Χ		0	0	0	0.0	0.0	0	0	0	0	0
9/24	@GB	Х		2	0	2	0.0	0.0	0	0	1	0	0
10/1	ТВ	Х		3	1	4	1.0	7.0	0	0	0	0	0
10/8	@ NE	Х		0	0	0	0.0	0.0	0	0	0	0	0
10/15	@ HOU	Х		0	0	0	0.0	0.0	0	0	0	0	0
10/19	JAX	Χ		0	0	0	0.0	0.0	0	0	1	0	0
2023	Season	7	0	5	2	7	1.5	11.0	0	0	2	0	0
Caree	r Totals	7	0	5	2	7	1.5	11.0	0	0	2	0	0

4 Derek Carr

Pos.: QB Ht.: 6-3 Wt.: 215 Exp.: 10 College: Fresno State

Regular Season Career GP/GS: (149/149); 2023: (7/7)



2023 REVIEW: vs. Tennessee (9/10): Started in Saints debut, completing 23-of-33 passes (69.7 pct.) for 305 yards with a TD and an INT. With his 143<sup>rd</sup> start since coming into the league in 2014, surpassed Tom Brady for most starts since that season. Carr had completions of 45 yards to WR Chris Olave and 41-yards to WR/RS Rashid

Shaheed, bringing his 83 completions of 40-yards or more to sixth in the NFL among active QBs since coming into the league in 2014. His 305 yards brought him to 35,527 career passing yards, ranking 31st all-time in the NFL record books, surpassing Jim Kelly. His 23 completions brought his career total to 3,224, which rank 26th all-time in NFL record books, surpassing Matt Hasselbeck. Carr also became the 37th player to start a contest at the position for New Orleans and the 12th to win his first start with the club. at Carolina (9/18): Started and finished 21-of-36 passing for 228 yards and one interception. With his 228 passing yards, Carr surpassed Alex Smith in all-time passing yards with 35,755, ranking 30th all-time in league history. Monday night's win also marked the fourth time Carr has led a team to a 2-0 start, previously doing so in 2017, 2020, and 2021 as a member of the Raiders. Improved his record as a starter on Monday Night Football to 7-4. at Green Bay (9/24): Started and completed 13-of-18 passes (72.2 pct.) for 103 yards and a TD with a 104.6 passer rating. After being sacked in the third quarter, Suffered shoulder injury and did not return to the game. vs. Tampa Bay (10/1): Started and completed 23-of-37 passes for 127 yards. at New England (10/8): Started at QB and completed 18for-26 passes (69.2 pct.) for 183 yards, 2 TDs, and a 114.7 passer rating. Carr completed passes to nine different Saints receivers and improved his record against New England to 2-3 and had his first victory against Patriots at Gillette Stadium. Passed Dan Fouts for 24th all-time in completions. at Houston (10/15): Started, finishing 32-of-50 passing (64.0 pct.) for 353 yards, a TD and an interception. Also carried once for two yards for a first down. Tenth-highest passing yardage total of career and highest total to date as a Saint. vs. Jacksonville (10/19): Started and completed 33-of-55 passes (60.0 pct.) for 301 yards, a TD and an interceptions. Also had three carries for 14 yards...First back-to-back performances of 300+ passing yards since Weeks six and seven of the 2021 season and first back-to-back performances of 300+ passing yards by a Saints signal-caller since Drew Brees in Weeks 14 and 15 of the 2019 campaign. Moved into a tie with Ryan Fitzpatrick for 36th place all-time in touchdown passes.

CAREER HIGHS: Attempts – 59, at Tampa Bay (10/30/16); Completions – 40, at Tampa Bay (10/30/16); Completion Pct. – 91.20 (31-for-34), vs. Philadelphia (10/24/21); Passing Yards – 513, at Tampa Bay (10/30/16); Long Pass – 87, at LA Chargers (12/31/17); Interceptions – 3 (4x), last at Pittsburgh (12/24/22); Passing TDs – 4 (6x), last vs. Cleveland (9/30/18); Passer Rating – 140.2, vs. San Francisco (12/7/14); Rushes – 7 (2x), last vs. Denver (10/2/22); Rushing Yards – 58, vs. Houston (9/14/14); Long Rush – 41, vs. Houston (9/14/14); Rushing TDs – 1 (6x), last vs. Miami (12/26/20).

4 QB D	erek Carr															
							Passing						R	Rushing		
Date	Орр.	GP	ST	Comp	Att	Pct.	Yards	TD	INT	Lg	Rating	Att	Yds	Avg.	Lg	TD
9/10	TEN	X	X	23	33	69.7%	305	1	1	45	96.1	3	4	1.3	7	0
9/18	@CAR	Х	Х	21	36	58.3%	228	0	1	45	65.5	3	-4	-0.8	-1	0
9/24	@GB	Х	Х	13	18	72.2%	103	1	0	27	104.6	0	0	0.0	0	0
10/1	тв	Х	Х	23	37	62.2%	127	0	0	20	68.2	2	1	0.5	2	0
10/8	@NE	Х	Х	18	26	69.2%	183	2	0	33	114.7	2	4	2.0	5	0
10/15	@HOU	Х	Х	32	50	64.0%	353	1	1	51	83.2	1	2	2.0	2	0
10/19	JAX	Х	Х	33	55	60.0%	301	1	1	21	73.4	3	14	4.7	10	0
2023	Season	7	7	163	255	63.9%	1,600	6	4	51	85.4	14	21	1.5	10	0
Saints	Career	7	7	163	255	63.9%	1,600	6	4	51	85.4	14	21	1.5	10	0
Caree	r Totals	149	149	3,364	5,213	64.5%	36,822	223	103	87	91.5	292	866	3.0	41	6

## 43 Ryan Connelly

Pos.: LB Ht.: 6-2 Wt.: 234 Exp.: 4 College: Wisconsin



Regular Season Career GP/GS: (32/3); 2023: (1/1)

2023 REVIEW: vs. Tennessee (9/10): Gameday elevation from the practice squad. Rotated in at LB and on special teams. Placed on Injured Reserve (knee), 9/13.

ADDITIONAL STATS: Special Teams Tackles – (2020, 5), (2021, 3); Total: 8.

CAREER HIGHS: Tackles – 7, at Tampa Bay (9/22/19); Solo Tackles – 3 (2x), vs. Buffalo (9/15/19) and vs. Washington (9/29/19); Sacks – 1, vs. Washington (9/29/19); Interceptions – 1 (2x), at Tampa Bay (9/22/19) and vs. Washington (9/29/19); Passes Defensed – 1 (2x), at Tampa Bay (9/22/19) and vs. Washington (9/29/19).

43 LB F	Ryan Conne	elly											
Date			ST	Solo	Ast	Total	Sac	k/Yds	INT	Yds	PD	FF	FR
9/10	TEN	Х		0	0	0	0.0	0.0	0	0	0	0	0
2023	Season	1	0	0	0	0	0.0	0.0	0	0	0	0	0
Saints	Career	1	0	0	0	0	0.0	0.0	0	0	0	0	0
Caree	Career Totals		3	11	10	21	1.0	2.0	2	18	2	0	0

## 11 Cameron Dantzler

Pos.: CB Ht.: 6-2 Wt.: 188 Exp.: 4 College: Mississippi State



Regular Season Career GP/GS: (37/26); 2023: (2/0)

2023 REVIEW: vs. Green Bay (9/24): Signed to the practice squad, (9/20). Gameday elevation from the practice squad. Appeared on special teams in his first game as a Saint. vs. Tampa Bay (10/1): Gameday elevation from the practice squad. Appeared on special teams.

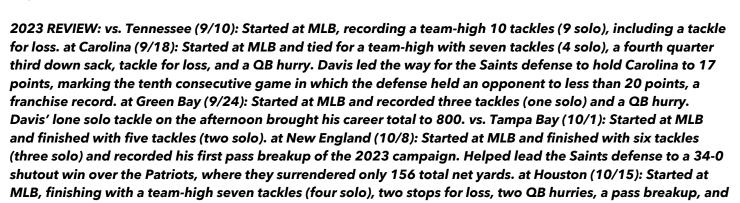
CAREER HIGHS: Tackles – 7, at Tampa Bay (9/22/19); Solo Tackles – 3 (2x), vs. Buffalo (9/15/19) and vs. Washington (9/29/19); Sacks – 1, vs. Washington (9/29/19); Interceptions – 1 (2x), at Tampa Bay (9/22/19) and vs. Washington (9/29/19); Passes Defensed – 1 (2x), at Tampa Bay (9/22/19) and vs. Washington (9/29/19).

11 CB (	11 CB Cameron Dantzler													
Date	Орр.	GP	ST	Solo	Ast	Total	Sac	k/Yds	INT.	Yds	PD	FF	FR	
9/24	@GB	Χ		0	0	0	0.0	0.0	0	0	0	0	0	
10/1	ТВ	Х		0	0	0	0.0	0.0	0	0	0	0	0	
2023	Season	2	0	0	0	0	0.0	0.0	0	0	0	0	0	
Saints	Career	2	0	0	0	0	0.0	0.0	0	0	0	0	0	
Caree	r Totals	37	26	125	23	148	0.0	0.0	3	0	17	3	2	

### 56 Demario Davis

Pos.: LB Ht.: 6-2 Wt.: 248 Exp.: 12 College: Arkansas

Regular Season Career GP/GS: (184/170); 2023: (7/7)



ADDITIONAL STATS: Special Teams Tackles - (2012, 16); (2013, 6); (2014, 2); Total: 24.

a sack. vs. Jacksonville (10/19): Started at MLB, recording four tackles (three solo).

CAREER HIGHS: Tackles – 15, vs. Kansas City (12/20/20); Solo Tackles – 11 (2x), vs. Pittsburgh (11/9/14) and vs. Miami (9/24/17); Sacks – 2 (4x), last vs. Cincinnati (10/16/22); Interceptions – 1 (3x), last at Tampa Bay (12/5/22); Passes Defensed – 4, at Tampa Bay (11/17/19); Forced Fumbles – 1 (3x), last vs. Atlanta (11/22/18); Fumble Recoveries – 1 (7x), last vs. Tampa Bay (9/18/22).

56 LB I	Demario D	avis											
Date	Орр.	GP	ST	Solo	Ast	Total	Sac	k/Yds	INT	Yds	PD	FF	FR
9/10	TEN	Х	Х	9	1	10	0.0	0.0	0	0	0	0	0
9/18	@CAR	Х	Х	4	3	7	1.0	5.0	0	0	0	0	0
9/24	@GB	Х	Х	1	2	3	0.0	0.0	0	0	0	0	0
10/1	ТВ	Х	Х	2	3	5	0.0	0.0	0	0	0	0	0
10/8	@ NE	Х	Х	3	3	6	0.0	0.0	0	0	1	0	0
10/15	@ HOU	Х	Х	4	3	7	1.0	12.0	0	0	1	0	0
10/19	JAX	Х	Χ	3	1	4	0.0	0.0	0	0	0	0	0
2023	Season	7	7	26	16	42	2.0	17.0	0	0	2	0	0
Saints	s Career	88	88	383	213	596	24.5	190.5	2	5	36	2	2
Caree	r Totals	184	170	812	444	1256	38.0	282.0	3	5	53	3	7

### 77 Cameron Erving

Pos.: T Ht.: 6-5 Wt.: 315 Exp.: 9 College: Florida State

Regular Season Career GP/GS: (96/57); 2023: (1/1)

2023 REVIEW: Signed to the practice squad, (10/4). vs. Jacksonville (10/19): Gameday elevation from the practice squad. Made his first start as a Saint at RT, recovering one fumble.





55 Isaiah Foskey

Pos.: DE Ht.: 6-5 Wt.: 265 Exp.: R College: Notre Dame

A CO

Regular Season Career GP/GS: (6/0); 2023: (6/0)

2023 REVIEW: vs. Tennessee (9/10): Inactive. at Carolina (9/18): Played on defense and special teams in NFL debut. at Green Bay (9/24): Rotated in at DE and played on special teams. Recorded first NFL stats, finishing with four tackles (three solo). vs. Tampa Bay (10/1): Played on defense and on special teams, recording three tackles (one solo). at New England (10/8): Played on defense and special teams, recording one assisted tackle. at Houston (10/15): Rotated in at DE and saw action on special teams. vs. Jacksonville (10/19): Rotated in at DE and appeared on special teams.

CAREER HIGHS: Tackles – 4, at Green Bay (9/24/23); Solo Tackles – 3, at Green Bay (9/24/23).

55 DE	Isaiah Fosl	key											
Date	Орр.	GP	ST	Solo	Ast	Total	Sac	k/Yds	INT	Yds	PD	FF	FR
9/10	TEN					-		nactive	•				
9/18	@CAR	Х		0	0	0	0.0	0.0	0	0	0	0	0
9/24	@GB	Х		3	1	4	0.0	0.0	0	0	0	0	0
10/1	ТВ	Х		1	2	3	0.0	0.0	0	0	0	0	0
10/8	@ NE	Х		0	1	1	0.0	0.0	0	0	0	0	0
10/15	@HOU	Х		0	0	0	0.0	0.0	0	0	0	0	0
10/19	JAX	Х		0	0	0	0.0	0.0	0	0	0	0	0
2023	Season	6	0	4	4	8	0.0	0.0	0	0	0	0	0
Caree	er Totals	6	0	4	4	8	0.0	0.0	0	0	0	0	0

73 Max Garcia

Pos.: G Ht.: 6-4 Wt.: 309 Exp.: 9 College: Florida



Regular Season Career GP/GS: (112/61); 2023: (7/2)

2023 REVIEW: vs. Tennessee (9/10): Saw action on special teams. at Carolina (9/18): Played on special teams. at Green Bay (9/24): Saw action on special teams. vs. Tampa Bay (10/1): Rotated in at RG and saw action on special teams. at New England (10/8): Rotated in at T in the jumbo package, RG and also saw action on special teams. at Houston (10/15): Made his first start as a Saint at LG. vs. Jacksonville (10/19): Started at LG.

80 Jimmy Graham

Pos.: TE Ht.: 6-7 Wt.: 265 Exp.: 13 College: Miami (Fla.)



Regular Season Career GP/GS: (191/134); 2023: (7/1)

2023 REVIEW: vs. Tennessee (9/10): Rotated in at TE. at Carolina (9/18): Rotated in at TE. at Green Bay (9/24): Rotated in at TE and made his first catch as a Saint since 2014, a first quarter eight-yard TD catch. Graham's touchdown catch brought him to 53<sup>rd</sup> all-time in receptions (714) and 17<sup>th</sup> all-time in touchdown receptions (86), passing Lance Alworth, Hines Ward, and Paul Warfield. Graham's TD reception was his first since Dec. 2014 against Atlanta, spanning 8 years, 277 days, the fourth-longest span in team history between touchdowns. vs.

Tampa Bay (10/1): Made his first start of the season at TE. at New England (10/8): Rotated in at TE. at Houston (10/15): Rotated in at TE. vs. Jacksonville (10/19): Rotated in at TE.

CAREER HIGHS: Receptions – 10 (5x), last vs. San Francisco (11/9/14); Receiving Yards – 179, at Tampa Bay (9/15/13); Long Reception – 59, at Jacksonville (10/2/11); Receiving TDs – 2 (17x), last at Jacksonville (12/27/20).

80 TE Ji	mmy Gr	aham						
					Rec	eiving		
Date	Орр.	GP	ST	Rec	Yds	Avg.	Lg	TD
9/10	TEN	Х		0	0	0.0	0	0
9/18	@CAR	Х		0	0	0.0	0	0
9/24	@GB	Х		1	8	8.0	8	1
10/1	ТВ	Х	Х	0	0	0.0	0	0
10/8	@NE	Х		0	0	0.0	0	0
10/15	@HOU	Х		0	0	0.0	0	0
10/19	JAX	Х		0	0	0.0	0	0
2023 S	eason	7	1	1	8	8.0	8	1
Saints	Career	85	52	387	4,760	12.3	59	53
Career	Totals	191	134	714	8,514	11.9	59	86

### 96 Carl Granderson

Pos.: DE Ht.: 6-5 Wt.: 261 Exp.: 5 College: Wyoming

Regular Season Career GP/GS: (61/14); 2023: (7/7)

2023 REVIEW: vs. Tennessee (9/10): Started at RDE, recording three tackles (1 solo), 1.5 sacks, a tackle for loss, and four QB hurries. at Carolina (9/18): Started at RDE, recording two solo tackles, a sack, 2 QB hurries, a tackle for loss, and a sack/forced fumble on QB Bryce Young. at Green Bay (9/24): Started at RDE and saw action on special teams, recording four tackles (two solo). vs. Tampa Bay (10/1): Started at RDE and saw action on special teams, finishing with four tackles (two solo). at New England (10/8): Started at RDE, finishing with four tackles (three solo), three tackles for loss, two QB hits, and a sack. Helped lead the Saints defense to a 34-0 shutout win over the Patriots, while surrendering only 156 total net yards. at Houston (10/15): Started at RDE, recording six tackles (three solo), two stops for loss, a QB hit, and a sack. After his six weeks, Granderson is tied for 12<sup>th</sup> in the NFL in sacks with 4.5 on the season. vs. Jacksonville (10/19): Started at RDE, recording six tackles (tied a career high with five solo stops), a tackle for loss, and recovered a fumble, his first of the season.

ADDITIONAL STATS: Blocked Field Goals – (2021, 1); Total: 1; Special Teams Tackles – (2021, 1); Total: 1.

CAREER HIGHS: Tackles – 7 (2x), vs. L.A. Rams (11/20/22) and vs. Atlanta (12/18/22); Solo Tackles – 5 (2x), vs. Jacksonville (10/19/23) and vs. Cleveland (12/24/22); Tackles for Loss – 3 (2x), last at New England (10/8/23); Sacks – 2, at Carolina (1/3/21). Forced Fumbles – 1 (3x), vs. Tampa Bay (9/13/20), at Atlanta (12/6/20) and at Carolina (9/18/23); Fumble Recoveries – 1 (2x), vs. Jacksonville (10/19/23) and at Tampa Bay (12/5/22); Passes Defensed – 1, vs. Green Bay, (9/27/20). Blocked Field Goals – 1, at Carolina (9/19/21).

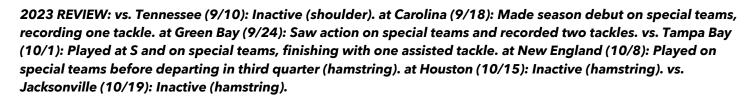


96 DE	Carl Grand	lersor	1										
Date	Орр.	GP	ST	Solo	Ast	Total	Sac	k/Yds	INT	/Yds	PD	FF	FR
9/10	TEN	Х	Х	1	2	З	1.5	9.0	0	0	0	0	0
9/18	@CAR	Х	Х	2	0	2	1.0	3.0	0	0	0	1	0
9/24	@GB	Х	Х	2	2	4	0.0	0.0	0	0	0	0	0
10/1	ТВ	Χ	Х	2	2	4	0.0	0.0	0	0	0	0	0
10/8	@ NE	Х	Х	3	1	4	1.0	13.0	0	0	0	0	0
10/15	@ HOU	Х	Х	3	3	6	1.0	10.0	0	0	0	0	0
10/19	JAX	Χ	Х	5	1	6	0.0	0.0	0	0	0	0	1
2023	Season	7	7	18	11	29	4.5	35.0	0	0	0	1	1
Caree	r Totals	61	14	77	53	130	19.0	131.5	0	0	1	3	2

48 J.T. Gray

Pos.: DB Ht.: 6-0 Wt.: 202 Exp.: 6 College: Mississippi State





ADDITIONAL STATS: Special Teams Tackles – (2018, 2); (2019, 16); (2020, 7), (2021, 19), (2022, 12), (2023, 3); Total: 59; Special Teams Fumble Recoveries – (2019, 1); Total: 1.

CAREER HIGHS: Tackles – 2 (2x), last at Carolina (9/25/22); Solo Tackles – 1 (6x), last vs. Carolina (1/8/23); Passes Defensed – 1, at Carolina (1/3/21); Sacks – 1 (2x), vs Seattle (10/9/22) and vs. Carolina (1/8/23); Special Teams Tackles – 3 (2x), last vs. Minnesota (10/2/2); Blocked Punts – 1, at Chicago (10/20/19); Special Teams Fumble Recoveries – 1, vs. Carolina (11/24/19).

48 DB	J.T. Gray												
Date	Орр.	GP	ST	Solo	Ast	Total	Sac	k/Yds	INT	Yds	PD	FF	FR
9/10	TEN						I	nactive	•				
9/18	@ CAR	Х		0	0	0	0.0	0.0	0	0	0	0	0
9/24	@GB	Х											
10/1	ТВ	Х		0	1	1	0.0	0.0	0	0	0	0	0
10/8	@ NE	Х		0	0	0	0.0	0.0	0	0	0	0	0
10/15	@ HOU						I	nactive	•				
10/19	JAX						I	nactive	•				
2023	Season	4	0	0	1	1	0.0	0.0	0	0	0	0	0
Caree	r Totals	71	0	6	5	11	2.5	12.5	0	0	1	0	0



### 19 Blake Grupe

Pos.: K Ht.: 5-7 Wt.: 156 Exp.: R College: Notre Dame

Regular Season Career GP: (7); 2023: (7)



2023 REVIEW: vs. Tennessee (9/10): Handled the kicking duties in his NFL debut. Finished a perfect three-forthree on field goal attempts, with a long of 52 yards, and made his lone extra point attempt. Became first Saints rookie to kick three field goals in NFL debut. Had all five kickoffs sail through the end zone for touchbacks. at Carolina (9/18): Handled the kicking duties. Finished a perfect two-for-two on FG attempts with a long of 28 yards and made both PAT attempts. Also had all five kickoffs sail through the end zone for touchbacks. at Green Bay (9/24): Handled the kicking duties. Finished one-for-two on field goal attempts with a long of 25 yards and made both PAT attempts. Also had three of his four kickoffs sail through the end zone for touchbacks. vs. Tampa Bay (10/1): Handled the kicking duties. Finished three-of-three on field goal attempts with a long of 44 yards. Also had all four of his kickoffs sail through the end zone for touchbacks. at New England (10/8): Handled the kicking duties. Finished two-for-two on field goal attempts with a long of 54 yards, setting a new career-long, and went a perfect 4-for-4 on PAT attempts. Also had five kickoffs sail through the end zone for touchbacks. First Saint since John Carney (9/26/04 at St. Louis) to kick two field goals of at least 50 yards in a contests, fifth Saint over and sixth occurrence in franchise history. Selected as the NFC Special Teams Player of the Week for first time in career. at Houston (10/15): Handled the kicking duties. Finished two-for-four on field goal attempts with a long of 48 yards, and went one-for-one on his lone PAT attempt. Also had three kickoffs sail through the end zone for touchbacks. vs. Jacksonville (10/19): Handled the kicking duties. Finished three-for-four on field goal attempts with a long of 42 yards, and went one-for-one on his lone PAT attempt. Also had a career-high six kickoffs sail through the end zone for touchbacks.

ADDITIONAL STATS: Touchbacks - (2023, 31); Total: 31.

CAREER HIGHS: Field Goals Made -3 (3x), last vs. Jacksonville (10/19/23); Field Goal Attempts -4 (2x), vs. Jacksonville (10/19/23) and at Houston (10/15/23); Longest Field Goal Made -54, at New England (10/8/23); PATs Made -4, at New England (10/8/23); Points -10 (3x), last vs. Jacksonville (10/19/23); Touchbacks -6, vs. Jacksonville (10/19/23).

19 K Bla	ke Grupe																			
				Fi	ield Goals			1-	19	20-	29	30	)-39	40	-49	50	)+	PA	Ts	
Date	Орр.	GP	M	Α	Pct.	Lg	Blk	M	Α	M	Α	М	Α	M	Α	M	Α	M	Α	Pts
9/10	TEN	Х	3	3	100.0%	52	0	0	0	1	1	1	1	0	0	1	1	1	1	10
9/18	@CAR	Х	2	2	100.0%	28	0	0	0	2	2	0	0	0	0	0	0	2	2	8
9/24	@GB	Х	1	2	50.0%	25	0	0	0	1	1	0	0	0	1	0	0	2	2	5
10/1	ТВ	Х	3	3	100.0%	44	0	0	0	0	0	2	2	1	1	0	0	0	0	9
10/8	@NE	Х	2	2	100.0%	54	0	0	0	0	0	0	0	0	0	2	2	4	4	10
10/15	@HOU	Х	2	4	50.0%	48	0	0	0	0	1	0	0	2	2	0	1	1	1	7
10/19	JAX	Х	3	4	75.0%	42	0	0	0	1	1	1	1	1	1	0	1	1	1	10
2023	Season	7	16	20	80.0%	54	0	0	0	5	6	4	4	4	5	3	5	11	11	59
Caree	r Totals	7	16	20	80.0%	54	0	0	0	5	6	4	4	4	5	3	5	11	11	59

3 Jake Haener

Pos.: QB Ht.: 6-1 Wt.: 200 Exp.: R College: Fresno State



Regular Season Career GP: (0); 2023: (0)

2023 REVIEW: vs. Tennessee (9/10): Placed on Reserve/Suspended by Commissioner list, (9/8). vs. Jacksonville (10/19): Activated off Reserve/Suspended By Commissioner, (10/16), with team holding roster exemption through Week Seven.

3 QB Ja	ake Haen	er														
							Passing						F	Rushing		
Date	Орр.	GP	ST	Comp	Att	Pct.	Yards	TD	INT	Lg	Rating	Att	Yds	Avg.	Lg	TD
9/10	TEN					Res	erve/Suspe	nded b	y Com	miss	ioner					
9/18	@CAR					Res	erve/Suspe	nded b	y Com	miss	ioner					
9/24	@GB			Reserve/Suspended by Commissioner												
10/1	ТВ			Reserve/Suspended by Commissioner  Reserve/Suspended by Commissioner												
10/8	@NE					Res	erve/Suspe	nded b	y Com	miss	ioner					
10/15	@HOU					Res	erve/Suspe	nded b	y Com	miss	ioner					
10/19	JAX															
2023	Season	0	0	0	0	#DIV/0!	0	0	0	0	0.0	0	0	#DIV/0!	0	0
Caree	r Totals	0	0	0	0	#DIV/0!	0	0	0	0	0.0	0	0	#DIV/0!	0	0

39 Lou Hedley

Pos.: P Ht.: 6-4 Wt.: 220 Exp.: R College: Miami (Fla.)

Regular Season Career GP: (7); 2023: (7)



2023 REVIEW: vs. Tennessee (9/10): Handled the punting and holding duties in NFL debut. Punted five times for 241 yards (48.2 avg., 40.2 net) with a long of 52 yards and one downed inside the 20. at Carolina (9/18): Handled the punting and holding duties. Punted five times for 210 yards (42.0 avg., 35.0 net) with a long of 49 yards and two downed inside the 20-yard line. at Green Bay (9/24): Handled punting and holding duties. Punted seven times for 293 yards (41.9 avg., 41.2 net) with a long of 49 yards and two downed inside the 20-yard line. vs. Tampa Bay (10/2): Handled the punting and holding duties. Punted four times for 162 yards (40.5 avg., 38.8 net) with a career-high three downed inside the 20-yard line and a long of 52. at New England (10/8): Handled the punting and holding duties. Punted seven times for 307 yards (43.9 gross avg., 40.9 net), tying a career-high three downed inside the 20-yard line and had a long of 55 yards. at Houston (10/15): Handled punting and holding duties. Punted three times for 126 yards (42.0 gross avg., 42.0 net) with a long of 43 yards. vs. Jacksonville (10/19): Handled the punting and holding duties. Punted four times for 169 yards (42.3 avg., 42.0 net) with a career-long of 62 yards, with two downed inside the 20-yard line.

CAREER HIGHS: Punts - 7 (2x), at New England (10/8/23) and at Green Bay (9/24/23); Yards - 307, at New England (10/8/23); Gross Punting Average - 48.2, at Tennessee (9/10/23); Net Punting Average - 42, at Houston (10/15/23). Punts Inside the 20-Yard Line - 3 (2x), at New England (10/8/23) and vs. Tampa Bay (10/1/23); Longest Punt - 62, vs. Jacksonville (10/19/23).

39 P Lo	u Hedley									
Date	Орр.	GP	No	Yds	Avg	Net	TB	In20	Lg	Blk
9/10	TEN	Х	5	241	48.2	40.2	0	1	52	0
9/18	@CAR	Х	5	210	42.0	35.0	1	2	49	0
9/24	@GB	Х	7	293	41.9	41.2	0	2	49	0
10/1	TB	Х	4	162	40.5	38.8	0	3	52	0
10/8	@NE	Х	7	307	43.9	40.9	1	3	55	0
10/15	@HOU	Х	3	126	42.0	42.0	0	0	43	0
10/19	JAX	Х	4	169	42.3	42.0	0	2	62	0
2023 \$	Season	7	35	1,508	43.1	40.0	2	13	62	0
Caree	r Totals	7	35	1,508	43.1	40.0	2	13	62	0

7 Taysom Hill

Pos.: QB Ht.: 6-2 Wt.: 221 Exp.: 7 College: Brigham Young



Regular Season Career GP/GS: (88/38); 2023: (7/4)

2023 REVIEW: vs. Tennessee (9/10): Rotated in at QB and saw action on special teams. Rushed three times for four yards and recorded one special teams tackle. at Carolina (9/18): Started at WR and saw action at QB, RB, TE, and on special teams. Finished the game 1-for-1 passing for 8 yards, had nine carries for 75 yards, and caught one pass for -1 yards. at Green Bay (9/24): Saw action on offense and special teams, appearing at QB, RB, and TE. Rushed four times for 12 yards and caught one pass for 9 yards. vs. Tampa Bay (10/1): Started at WR and appeared at QB, TE and special teams. Rushed four times for ten yards, caught one pass for seven yards, and completed his lone pass attempt for 13 yards. at New England (10/8): Rotated in at QB, TE, and on special teams. Caught one pass for one yard and rushed three times for 19 yards. at Houston (10/15): Started at TE and appeared at QB, WR, and on special teams. Finished one-of-one passing for four yards, rushed once for two yards and caught a career-best seven passes for 49 yards. vs. Jacksonville (10/19): Started at WR and appeared on offense and special teams. Finished with five carries for 18 yards and a TD, his first of the season, and caught four passes for 50 yards. Hill's touchdown run was the 24<sup>th</sup> of his career, which now ranks eighth all-time in franchise history.

ADDITIONAL STATS: Special Teams Tackles – (2017, 4), (2018, 6), (2019, 2), (2021, 1); (2023, 1); Total: 14; Blocked Punts – (2018, 1); Total: 1.

CAREER HIGHS: Passing Attempts – 41, vs. Dallas (12/2/21); Completions – 28, at Philadelphia (12/13/20); Passing Yards – 291, at Philadelphia (12/13/20); Long Completion – 70, vs. Dallas (12/2/21); Passing TDs – 2 (3x), last vs. Dallas (12/2/21); Interceptions – 4, vs. Dallas (12/2/21); Receptions – 7, at Houston (10/15/23); Receiving Yards – 63, vs. Arizona (10/27/19); Long Reception – 45, at Carolina (12/29/19); Receiving TDs – 1 (10x), last vs. Jacksonville (10/19/23); Rushes – 14, at Atlanta (12/6/20); Rushing Yards – 112, vs. Seattle (10/9/22); Long Rush – 60, vs. Seattle (10/9/22); Rushing TDs – 3, vs. Seattle (10/9/22); Kickoff Returns – 3 (2x), vs. Seattle (10/9/22) and at Atlanta (9/23/18); Kickoff Return Yards – 69, vs. Seattle (10/9/22); Long Kickoff Return – 47, vs. Cleveland (10/6/18); Special Teams Tackles – 2 (2x), last at Baltimore (10/21/18); Special Teams Fumble Recoveries – 1, vs. Seattle (10/9/22); Total: 1; Blocked Punts – 1, at Tampa Bay (12/9/18).

7 QB Ta	aysom Hi																				
					R	ushing				Rec	eiving						Pas	sing			
Date	Opp.	GP	ST	Att	Yds	Avg.	Lg	TD	Rec	Yds	Avg.	Lg	TD	Comp	Att	Pct.	Yards	TD	INT	Lg	Rating
9/10	TEN	Х		3	4	1.3	4	0	0	0	0.0	0	0	0	0	0%	0	0	0	0	0
9/18	@CAR	Х	Х	9	75	8.3	19	0	1	-1	-1.0	-1	0	1	1	100%	8	0	0	8	100
9/24	@GB	Х		4	12	3.0	6	0	1	9	9.0	9	0	0	0	0%	0	0	0	0	0
10/1	ТВ	Х	Х	4	10	2.5	4	0	1	7	7.0	7	0	1	1	100%	13	0	0	13	118.8
10/8	@NE	Х		3	19	6.3	12	0	1	1	1.0	1	0	0	0	0%	0	0	0	0	0
10/15	@HOU	Х	Χ	1	2	2.0	2	0	7	49	7.0	11	0	1	1	100%	4	0	0	4	83.3
10/19	JAX	Х	Х	5	18	3.6	6	1	4	50	12.5	19	0	0	0	0%	0	0	0	0	0
2023 8	Season	7	4	29	140	4.8	19	1	15	115	7.7	19	0	3	3	100%	25	0	0	13	109.4
Career	Totals	88	38	346	1,898	5.5	60t	24	58	580	10.0	45t	9	188	290	64.8%	2,290	10	8	70t	88.8

### 84 J.P. Holtz

Pos.: TE Ht.: 6-3 Wt.: 255 Exp.: 5 College: Pittsburgh

Regular Season Career GP/GS: (51/10); 2023: (1/0)

2023 REVIEW: at Houston (10/15): Signed to the practice squad, (10/11). Gameday elevation from the practice squad. Rotated in at FB.

CAREER HIGHS: Receptions – 3, vs. Dallas (12/5/19); Receiving Yards – 56, vs. Dallas (12/5/19); Long Reception – 30, vs. Dallas (12/5/19); Receiving TDs – 0.

84 TE J	P. Holtz							
					Rec	eiving		
Date	Орр.	GP	ST	Rec	Yds	Avg.	Lg	TD
10/15	@HOU	Х		0	0	0.0	0	0
2023 5	Season	1	0	0	0	0.0	0	0
Saints	Career	7	2	0	0	0.0	0	0
Career	Totals	51	10	7	91	13.0	30	0

### 31 Jordan Howden

Pos.: DB Ht.: 6-0 Wt.: 209 Exp.: R College: Minnesota

Regular Season Career GP/GS: (6/2); 2023: (6/2)

2023 REVIEW: vs. Tennessee (9/10): Rotated in at S and saw action on special teams in his NFL debut. at Carolina (9/18): Rotated in at S and saw action on special teams. at Green Bay (9/24): Made his first career start at SS in place of Marcus Maye and recorded four tackles (one solo). vs. Tampa Bay (10/1): Inactive (finger). at New England (10/8): Started at SS and saw action on special teams, finishing with one solo tackle and two pass breakups, including one to setup an interception by LB Pete Werner. Helped lead the Saints defense to a 34-0 shutout win at New England, surrendering only 111 net passing yards. at Houston (10/15): Rotated in at S and saw action on special teams. Finished with two tackles (1 solo). vs. Jacksonville (10/19): Rotated in at S and saw action on special teams, finishing with one tackle.





31 DB	Jordan Ho	wden												
Date	Орр.	GP	ST	Solo	Ast	Total	Sac	k/Yds	INT.	Yds	PD	FF	FR	
9/10	TEN	Χ		0	0	0	0.0	0.0	0	0	0	0	0	
9/18	@CAR	Χ		0	0	0	0.0	0.0	0	0	0	0	0	
9/24	@GB	Χ	Х	1	3	4	0.0	0.0	0	0	0	0	0	
10/1	ТВ		Inactive											
10/8	@ NE	Χ	Х	1	0	1	0.0	0.0	0	0	2	0	0	
10/15	@HOU	Χ		1	1	2	0.0	0.0	0	0	0	0	0	
10/19	JAX	Χ		0	1	1	0.0	0.0	0	0	0	0	0	
2023	Season	6	2	3	5	8	0.0	0.0	0	0	2	0	0	
Caree	er Totals	6	2	3	5	8	0.0	0.0	0	0	2	0	0	

### 74 James Hurst

Pos.: OL Ht.: 6-5 Wt.: 310 Exp.: 10 College: North Carolina

Regular Season Career GP/GS: (141/86); 2023: (6/6)

2023 REVIEW: vs. Tennessee (9/10): Started at LG. at Carolina (9/18): Started at LG, blocking for a rushing attack that gained 134 yards and two touchdowns. at Green Bay (9/24): Started at LG. Moved to RG for the remainder of the contest during the second quarter after Cesar Ruiz left (concussion). vs. Tampa Bay (10/1): Started at RG. at New England (10/8): Started at LG. at Houston (10/15): Started at LT. Left the game with an ankle injury in the second quarter and did not return. vs. Jacksonville (10/19): Inactive (ankle).

### 52 D'Marco Jackson

Pos.: LB Ht.: 6-1 Wt.: 233 Exp.: 2 College: Appalachian State

Regular Season Career GP/GS: (7/0); 2023: (7/0)

2023 REVIEW: vs. Tennessee (9/10): Saw action on special teams in his NFL debut, recording two special teams tackles. at Carolina (9/18): Saw action on special teams. Recovered the onside kick at the end of the game to help New Orleans seal the victory and start 2-0 for the first time since 2013. at Green Bay (9/24): Saw action on special teams. vs. Tampa Bay (10/1): Saw action on special teams and recorded one tackle. at New England (10/8): Saw action on special teams and recorded two tackles. at Houston (10/15): Saw action on special teams. vs. Jacksonville (10/19): Saw action on special teams.

ADDITIONAL STATS: Special Teams Tackles - (2023, 5); Total: 5.

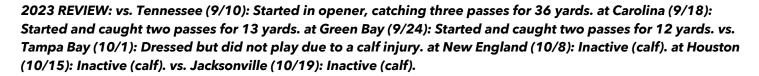
52 LB	D'Marco	Jacl	ksoi	1									
Date	Орр.	GP	ST	Solo	Ast	Total	Sacl	c/Yds	INT	/Yds	PD	FF	FR
9/10	TEN	Х		0	0	0	0.0	0.0	0	0	0	0	0
9/18	@CAR	Х		0	0	0	0.0	0.0	0	0	0	0	0
9/24	@GB	Х		0	0	0	0.0	0.0	0	0	0	0	0
10/1	ТВ	Х		0	0	0	0.0	0.0	0	0	0	0	0
10/8	@NE	Х		0	0	0	0.0	0.0	0	0	0	0	0
10/15	@HOU	Х		0	0	0	0.0	0.0	0	0	0	0	0
10/19	JAX	Х		0	0	0	0.0	0.0	0	0	0	0	0
2023	Season	7	0	0	0	0	0.0	0.0	0	0	0	0	0
Care	er Totals	7	0	0	0	0	0.0	0.0	0	0	0	0	0



### 83 Juwan Johnson

Pos.: TE Ht.: 6-4 Wt.: 233 Exp.: 4 College: Oregon

Regular Season Career GP/GS: (40/21); 2023: (3/3)



ADDITIONAL STATS: Special Teams Tackles - (2022, 1); Total: 1.

CAREER HIGHS: Receptions – 5 (3x), at Arizona (10/20/22), at Pittsburgh (11/13/22) and at Philadelphia (1/1/23); Receiving Yards – 67, vs. Atlanta (12/18/22); Long Reception – 41, vs. Baltimore (11/7/22); TD Receptions – 2 (3x), last vs. Atlanta (12/18/22). Special Teams Tackles – 1, at Carolina (9/25/22).

83 TE .	luwan Jo	hnso	n								
					Rec	eiving	J				
Date	Орр.	GP	ST	Rec	Yds	Avg.	Lg	TD			
9/10	TEN	X	Х	3	36	12.0	27	0			
9/18	@CAR	X X 2 13 6.5 8 0									
9/24	@GB	X X 2 12 6.0 7 0									
10/1	ТВ		Dre	ssed	but did	not p	lay				
10/8	@NE			l	nactive	)					
10/15	@HOU			lı	nactive	)					
10/19	JAX			l	nactive	)					
2023 5	Season	3	3	7	61	8.7	27	0			
Career	Totals	40	21	66	767	11.6	42	11			

28 Lonnie Johnson Jr.

Pos.: CB Ht.: 6-2 Wt.: 213 Exp.: 5 College: Kentucky

Regular Season Career GP/GS: (60/19); 2023: (4/0)

2023 REVIEW: vs. Tennessee (9/10): Saw action on special teams in his Saints debut, recording one tackle. at Carolina (9/18): Saw action on special teams, recording one tackle. at Green Bay (9/24): Saw action on special teams and rotated in at safety. Recorded one assisted tackle, one pass defense, and an interception, the first of his Saints tenure. vs. Tampa Bay (10/1): Rotated in at safety and also saw action on special teams, recording one pass defense. Left with a hamstring injury in the second quarter. at New England (10/8): Inactive (hamstring). at Houston (10/15): Inactive (hamstring). vs. Jacksonville (10/19): Saw action on special teams, finishing with a fumble recovery.

ADDITIONAL STATS: Special Teams Tackles – (2019, 3); (2020, 6), (2021, 4), (2022, 2); (2023, 2); Total: 17; Special Teams Fumble Recoveries – (2023, 1); Total: 1.





CAREER HIGHS: Tackles – 11, vs. Cincinnati (12/27/20); Solo Tackles – 7 (2x), at Indianapolis (10/20/19) and at Indianapolis (12/20/20); Interceptions – 1 (4x), last at Green Bay (9/24/23); Long Interception Return – 32, at Buffalo (10/3/21); Passes Defensed – 2, at Kansas City (10/13/19); Special Teams Tackles – 2 (2x), last at Chicago (12/13/20); Special Teams Fumble Recoveries – 1, vs. Jacksonville (10/19/23).

28 CB	Lonnie Joh	nson	Jr.										
Date	Орр.	GP	ST	Solo	Ast	Total	Sac	k/Yds	INT	/Yds	PD	FF	FR
9/10	TEN	Х		0	0	0	0.0	0.0	0	0	0	0	0
9/18	@CAR	Х		0	0	0	0.0	0.0	0	0	0	0	0
9/24	@GB	Х		0	1	1	0.0	0.0	1	0	1	0	0
10/1	ТВ	Х		0	0	0	0.0	0.0	0	0	1	0	0
10/8	@ NE		Inactive										
10/15	@HOU							nactive	•				
10/19	JAX	Χ		0	0	0	0	0	0	0	0	0	0
2023	Season	5	0	0	1	1	0.0	0.0	1	0	2	0	0
Saints	Career	5	0	0	1	1	0.0	0.0	1	0	2	0	0
Caree	r Totals	61	19	122	47	169	0.0	0.0	4	47	15	0	0

34 Tony Jones Jr.

Pos.: RB Ht.: 5-11 Wt.: 224 Exp.: 3 College: Notre Dame

**Æ** 

Regular Season Career GP/GS: (22/6); 2023: (4/1)

2023 REVIEW: vs. Tennessee (9/10): Rotated in at RB, rushing one time for five yards. at Carolina (9/18): Rotated in at RB after a hamstring injury to RB Jamaal Williams, rushing 12 times for 34 yards with two TDs, the first two scores of his NFL career. at Green Bay (9/24): Signed off the practice squad to the active roster, (9/20). Made his first start of the 2023 campaign, rushing eight times for 31 yards. He also had a career-best day as a pass catcher, hauling in four passes for 21 yards. vs. Tampa Bay (10/1): Rotated in at RB and saw action on special teams. Waived, (10/7).

ADDITIONAL STATS: Miscellaneous Tackles – (2023, 1); Total: 1.

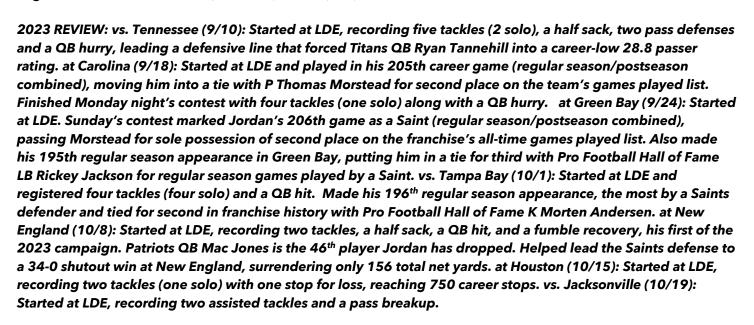
CAREER HIGHS: Rushes – 16, vs. Buffalo (11/25/21); Rushing Yards – 50, vs. Green Bay (9/12/21); Long Rush – 19, at Green Bay (9/24/23); Rushing TDs – 2, at Carolina (9/18/23); Receptions – 4, at Green Bay (9/24/23); Receiving Yards – 21, at Green Bay (9/24/23); Long Reception – 19, at N.Y. Jets (12/12/21).

34 RB T	ony Jone	es Jr.											
					R	Rushing				Rec	eiving		
Date	Opp.	GP	ST	Att	Yds	Avg.	Lg	TD	Rec	Yds	Avg.	Lg	TD
9/10	TEN	Х		1	5	5.0	5	0	0	0	0.0	0	0
9/18	@CAR	Х		12	34	2.8	6	2	0	0	0.0	0	0
9/24	@GB	Х	Х	8	31	3.9	19	0	4	21	5.3	10	0
10/1	ТВ	Х		0	0	0.0	0	0	0	0	0.0	0	0
2023 8	Season	4	1	21	70	3.3	19	2	4	21	5.3	10	0
Saints	Career	18	6	80	233	2.9	19	2	11	62	5.6	19	0
Career	Totals	22	6	88	249	2.8	19	2	14	80	5.7	19	0

### 94 Cameron Jordan

Pos.: DE Ht.: 6-4 Wt.: 287 Exp.: 13 College: California

Regular Season Career GP/GS: (199/198); 2023: (7/7)



ADDITIONAL STATS: Blocked Field Goals – (2015, 1); Total: 1.

CAREER HIGHS: Tackles – 13, vs. Washington (9/9/12); Sacks – 4, at Atlanta (11/28/19); Interceptions – 1 (2x), last vs. Detroit (10/15/17); Long Interception Return – 6, at Pittsburgh (11/30/14); Interception Return TDs – 1, vs. Detroit (10/15/17); Passes Defensed – 4, vs. N.Y. Jets (12/17/17); Forced Fumbles – 1 (15x), last at Philadelphia (1/1/23); Fumble Recoveries – 1 (11x), last at New England (10/8/23); Blocked Field Goals – 1, vs. Atlanta (1/3/16).

94 DE	Cameron J	lordar	1										
Date	Орр.	GP	ST	Solo	Ast	Total	Sack	:/Yds	INT.	/Yds	PD	FF	FR
9/10	TEN	Χ	Χ	2	3	5	0.5	0.0	0	0	2	0	0
9/18	@CAR	Χ	Χ	1	3	4	0.0	0.0	0	0	0	0	0
9/24	@GB	Χ	Χ	0	0	0	0.0	0.0	0	0	0	0	0
10/1	ТВ	Χ	Χ	3	1	4	0.0	0.0	0	0	0	0	0
10/8	@ NE	Χ	Χ	0	2	2	0.5	4.0	0	0	0	0	1
10/15	@HOU	Χ	Χ	1	1	2	0.0	0.0	0	0	0	0	0
10/19	JAX	Χ	Χ	0	2	2	0.0	0.0	0	0	1	0	0
2023	Season	7	7	7	12	19	1.0	4.0	0	0	3	0	1
Caree	er Totals	199	198	466	286	752	116.5	775.5	2	6	63	15	11



### 62 Tommy Kraemer

Pos.: G Ht.: 6-6 Wt.: 316 Exp.: 3 College: Notre Dame

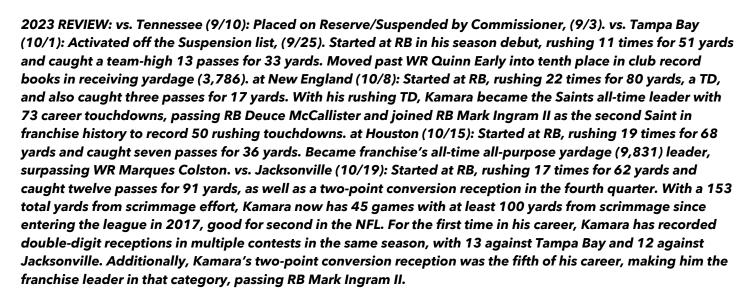
Regular Season Career GP/GS: (11/3); 2023: (2/0)

2023 REVIEW: at New England (10/8): Signed off the practice squad to the active roster, (10/7). Rotated in at LG and saw action on special teams in his Saints debut. Waived, (10/10). Re-signed to the practice squad, (10/11). vs. Jacksonville (10/19): Signed off the practice squad to the active roster, (10/19). Appeared on special teams.

41 Alvin Kamara

Pos.: RB Ht.: 5-10 Wt.: 215 Exp.: 7 College: Tennessee

Regular Season Career GP/GS: (92/62); 2023: (4/4)



ADDITIONAL STATS: Kickoff Returns for Touchdowns – (2017, 1); Total: 1; Two-Point Conversions – (2017, 1), (2018, 3), (2023, 1); Total: 5; Fumble Recoveries – (2020, 2), (2021, 1); Total: 3; Miscellaneous Tackles – (2020, 1), (2021, 1); Total: 2.

CAREER HIGHS: Receptions – 15, at Atlanta (9/23/18); Receiving Yards – 139, vs. Green Bay (9/27/20); Long Reception – 54, vs. Seattle (10/9/22); Receiving TDs – 2 (2x), vs. Green Bay (9/27/20) and vs. Las Vegas (10/30/22); Rushes – 30, at Atlanta (1/9/22); Rushing Yards – 155, vs. Minnesota (12/25/20); Long Rush – 74, at L.A. Rams (11/26/17); Rushing TDs – 6-Tied NFL Record, vs. Minnesota (12/25/20); Total TDs – 6 - Tied NFL Record, vs. Minnesota (12/25/20); Punt Returns – 3 (4x), last at Washington (10/10/21); Punt Return Yards – 32, at Tampa Bay (11/17/19); Long Punt Return – 27, at Tampa Bay (11/17/19); Kickoff Returns – 4, at Tampa Bay (12/31/17); Kickoff Return Yards – 155, at Tampa Bay (12/31/17); Long Kickoff Return – 106t, at Tampa Bay (12/31/17); Total TDs – 6-Tied NFL Record, vs. Minnesota (12/25/20).

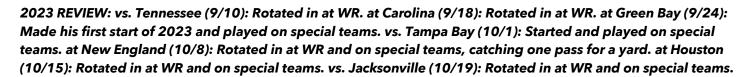


41 RB A	Alvin Kan	nara													
					Rus	hing				R	Receiving				
Date	Opp.	GP	ST	Att	Yds	Avg.	Lg	TD	Rec	Yds	Avg.	Lg	TD		
9/10	TEN				Rese	rve/Su	spend	led by	/ Comr	nissione	r				
9/18	@CAR				Rese	rve/Su	spend	ded by	/ Comr	nissione	r				
9/24	@GB			Reserve/Suspended by Commissioner											
10/1	TB	Χ	Х	· · · · · · · · · · · · · · · · · · ·											
10/8	@NE	Χ	Х	22	80	3.6	10	1	3	17	5.7	12	0		
10/15	@HOU	Χ	Х	19	68	3.6	13	0	7	36	5.1	15	0		
10/19	JAX	Х	Х	17	62	3.6	17	0	12	91	7.6	21	0		
2023 8	Season	4	4	69	261	3.8	17	1	35	177	5.1	21	0		
Career	Totals	92	62	1,204	5,396	4.5	74	50	465	3,930	8.5	54	22		

### 18 Keith Kirkwood

Pos.: WR Ht.: 6-3 Wt.: 210 Exp.: 4 College: Temple

Regular Season Career GP/GS: (24/4); 2023: (6/2)



ADDITIONAL STATS: Special Teams Tackles – (2018, 1); Total: 1.

CAREER HIGHS: Receptions – 3 (2x), last at N.Y. Giants (10/24/21); Receiving Yards – 45, at Cincinnati (11/18/18); Long Reception – 42, at Cincinnati (11/11/18); Receiving TDs – 1 (2x), vs. Atlanta (11/22/18) and at Dallas (11/29/18); Special Teams Tackles – 1, at Cincinnati (11/18/18).

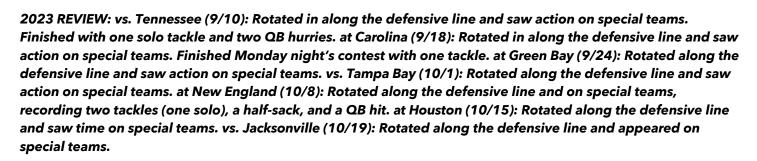
18 WR	Keith Kir	kwoo	d					
					Rec	eiving		
Date	Opp.	GP	ST	Rec	Yds	Avg.	Lg	TD
9/10	TEN	Х		0	0	0.0	0	0
9/18	@CAR	Х		0	0	0.0	0	0
9/24	@GB	Х	Х	0	0	0.0	0	0
10/1	ТВ	Х	Х	0	0	0.0	0	0
10/8	@NE	Х		1	1	1.0	1	0
10/15	@HOU	Х		0	0	0.0	0	0
10/19	JAX	Х		0	0	0.0	0	0
2023 S	Season	7	2	1	1	1.0	1	0
Saints	Career	22	4	17	241	14.2	42	2
Career	Totals	25	4	20	258	12.9	42	2



### 92 Tanoh Kpassagnon

Pos.: DE Ht.: 6-7 Wt.: 289 Exp.: 7 College: Villanova

Regular Season Career GP/GS: (91/34); 2023: (7/0)



ADDITIONAL STATS: Special Teams Tackles – (2017, 1); Total: 1; Blocked Field Goals – (2019, 1); Total: 1.

CAREER HIGHS: Tackles – 7, at Denver (12/31/17); Solo Tackles – 5, vs. Baltimore (11/7/22); Sacks – 2 (2x), at Denver (12/31/17) and vs. Green Bay (10/27/19); Passes Defensed – 1 (7x), last at Washington (10/10/21); Forced Fumbles – 1, at Oakland (11/29/18); Fumble Recoveries – 1, at Tennessee (11/10/19); Special Teams Tackles – 1, at N.Y. Jets (12/3/17).

92 DE	Tanoh Kpa	issagn	on										
Date	Орр.	GP	ST	Solo	Ast	Total	Sac	k/Yds	INT.	/Yds	PD	FF	FR
9/10	TEN	Х		1	0	1	0.0	0.0	0	0	0	0	0
9/18	@CAR	Х		0	1	1	0.0	0.0	0	0	0	0	0
9/24	@GB	Х		0	0	0	0.0	0.0	0	0	0	0	0
10/1	ТВ	Х		0	0	0	0.0	0.0	0	0	0	0	0
10/8	@ NE	Х		1	1	2	0.5	4.0	0	0	0	0	0
10/15	@ HOU	Х		0	0	0	0.0	0.0	0	0	0	0	0
10/19	JAX	Х		0	0	0	0.0	0.0	0	0	0	0	0
2023	Season	7	0	2	2	4	0.5	4.0	0	0	0	0	0
Saints	Career	30	10	31	19	50	6.5	55.0	0	0	2	1	0
Caree	r Totals	91	34	82	42	124	13.5	122.0	0	0	7	2	1

### 23 Marshon Lattimore

defense.

Pos.: CB Ht.: 6-0 Wt.: 192 Exp.: 7 College: Ohio State

Regular Season Career GP/GS: (87/87); 2023: (7/7)

2023 REVIEW: vs. Tennessee (9/10): Started, recording two solo tackles, four passes defensed, and an interception, the 15<sup>th</sup> of his career to move into a tie for eighth in club record books. at Carolina (9/18): Started, recording five tackles (three solo) along with a pass breakup. at Green Bay (9/24): Started, recording seven tackles (four solo) and one pass defense. vs. Tampa Bay (10/1): Started, finishing with five solo tackles. at New England (10/8): Started, finishing with five tackles (four solo). Helped lead the Saints defense to a 34-0 shutout win, where they gave up only 111 net passing yards. at Houston (10/15): Started, recording a team-high six solo tackles with one stop for loss. vs. Jacksonville (10/19): Started, finished with two tackles (one solo) and one pass





CAREER HIGHS: Tackles – 12, at Seattle (9/22/19); Solo Tackles – 10, at. Seattle (9/22/19); Interceptions – 1 (15x), last vs. Tennessee (9/10/23); Long Interception Return – 33, at Atlanta (12/7/17); Passes Defensed – 6, at Washington (10/10/21); Forced Fumbles – 1 (5x), last at Tampa Bay (11/29/18); Fumble Recoveries – 1 (5x), last at Tampa Bay (12/19/21).

23 CB	Marshon L	.attim	ore										
Date	Орр.	GP	ST	Solo	Ast	Total	Sac	k/Yds	INT	Mds	PD	FF	FR
9/10	TEN	Χ	Х	2	0	2	0.0	0.0	1	0	4	0	0
9/18	@CAR	Х	Х	3	2	5	0.0	0.0	0	0	1	0	0
9/24	@GB	Х	Х	4	3	7	0.0	0.0	0	0	1	0	0
10/1	ТВ	Х	Х	5	0	5	0.0	0.0	0	0	0	0	0
10/8	@ NE	Х	Х	4	1	5	0.0	0.0	0	0	0	0	0
10/15	@HOU	Х	Х	6	0	6	0.0	0.0	0	0	0	0	0
10/19	JAX	Х	Х	1	1	2	0.0	0.0	0	0	1	0	0
2023	Season	7	7	25	7	32	0.0	0.0	1	0	7	0	0
Caree	er Totals	87	87	290	69	359	0.0	0.0	15	145	85	5	5

16 Jake Luton

Pos.: QB Ht.: 6-6 Wt.: 224 Exp.: 1 College: Oregon State



Regular Season Career GP/GS: (3/3); 2023: (0/0)

2023 REVIEW: vs. Tampa Bay (10/1): Signed off Carolina practice squad to active roster, (9/26). Inactive. at New England (10/8): Inactive. at Houston (10/15): Inactive. Waived, (10/16).

16 QB.	Jake Luton															
							Passing						F	Rushing		
Date	Орр.	GP	ST	Comp	Att	Pct.	Yards	TD	INT	Lg	Rating	Att	Yds	Avg.	Lg	TD
10/1	ТВ							Inactiv	е							
10/8	@NE				Inactive											
10/15	@HOU							Inactiv	е							
2023	Season	0	0	0	0	#DIV/0!	0	0	0	0	0.0	0	0	#DIV/0!	0	0
Saints	s Career	0	0	0	0 0 #DIV/0! 0 0 0 73t 0.0 0 0 #DIV/0! 0 0											
Caree	r Totals	3	3	60	110	54.5%	624	2	6	73t	54.5	1	13	13.0	13	0

### 32 Tyrann Mathieu

Pos.: S Ht.: 5-9 Wt.: 190 Exp.: 11 College: Louisiana State



Regular Season Career GP/GS: (153/144); 2023: (7/7)

2023 REVIEW: vs. Tennessee (9/10): Started at FS in the season opener and recorded five tackles (3 solo) to surpass 700 career stops. at Carolina (9/18): Started at FS and recorded five tackles (three solo) to help lead the Saints defense to hold Carolina to 17 points, marking the tenth consecutive game in which the defense held an opponent to less than 20 points, a franchise record. at Green Bay (9/24): Started at FS, recording four tackles (two solo) and one pass defense. vs. Tampa Bay (10/1): Started at FS in his 150<sup>th</sup> regular season appearance, finishing with five tackles (three solo). at New England (10/8): Started at FS, recording one tackle, defending one pass and had an interception returned 27 yards for a TD. Mathieu's pick-six was his first TD as a Saint and

marked the second consecutive contest against the Patriots that the Saints have recorded an interception returned for a touchdown after Malcolm Jenkins did so in the last contest against the Patriots on Sept. 26, 2021. The last time the Saints defense accomplished this feat against was Tampa Bay, when Marcus Williams had a 55-yard int return on Nov. 17, 2019 and Janoris Jenkins had a 36-yard return on Sept. 13, 2020. Helped lead the Saints defense to a 34-0 shutout win, while surrendering only 111 net passing yards. at Houston (10/15): Started at FS and recorded three tackles (two solo) with a pass defense. vs. Jacksonville (10/19): Started at FS and finished with three solo tackles, reaching 600 solo stops for his career.

ADDITIONAL STATS: Special Teams Tackles – (2013, 1), (2017, 4); Total: 5.

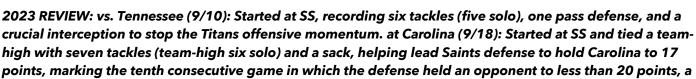
CAREER HIGHS: Tackles – 13, at San Francisco (11/25/15); Solo Tackles – 11 (2x), at San Francisco (11/25/15) and vs. San Francisco (10/1/17); Tackles for Loss – 3, vs. Baltimore (10/26/15); Sacks – 1 (11x), last vs. Atlanta (12/18/22); Interceptions – 2 (3x), last at Baltimore (9/19/21); Interceptions Returned for Touchdowns – 1 (4x), last at New England (10/8/23); Passes Defensed – 3 (5x), last at Baltimore (9/19/21); Forced Fumbles – 1 (5x), last vs. Carolina (1/8/23); Fumble Recoveries – 1 (7x), last at Atlanta (9/11/22); Special Teams Tackles - 1 (5x), last at Seattle (12/31/17).

32 S T	yrann Mat	hieu											
Date	Орр.	GP	ST	Solo	Ast	Total	Sac	k/Yds	11	NT/Yds	PD	FF	FR
9/10	TEN	Х	Х	3	2	5	0.0	0.0	0	0	0	0	0
9/18	@CAR	Х	Х	3	2	5	0.0	0.0	0	0	0	0	0
9/24	@GB	Х	Х	2	2	4	0.0	0.0	0	0	1	0	0
10/1	ТВ	Х	Х	3	2	5	0.0	0.0	0	0	0	0	0
10/8	@ NE	Х	Х	0	1	1	0.0	0.0	1	27	1	0	0
10/15	@ HOU	Х	Х	2	1	3	0.0	0.0	0	0	1	0	0
10/19	JAX	Х	Х	3	0	3	0.0	0.0	0	0	0	0	0
2023	Season	7	7	16	10	26	0.0	0.0	1	27	3	0	0
Saints	s Career	24	24	80	37	117	1.0	0.0	4	71	11	1	1
Caree	er Totals	153	144	600	123	723	11.0	78.0	30	406	93	5	7

6 Marcus Maye

Pos.: S Ht.: 6-0 Wt.: 207 Exp.: 7 College: Florida

Regular Season Career GP/GS: (74/74); 2023: (4/4)



points, marking the tenth consecutive game in which the defense held an opponent to less than 20 points, a franchise record. at Green Bay (9/24): Placed on Reserve/Suspended by Commissioner, (9/20). at Houston (10/15): Activated off Reserve/Suspended by Commissioner, (10/9). Started at SS and recorded four tackles (two solo). vs. Jacksonville (10/19): Started at SS, finishing with three tackles.

CAREER HIGHS: Tackles – 12, at New England (10/24/21); Solo Tackles – 8 (3x), last at Tampa Bay (12/5/22); Sacks – 2, at Buffalo (9/13/20); Tackles for Loss – 2 (2x), at Buffalo (9/13/20) and vs. New England (9/19/21); Interceptions – 1 (7x), last vs. Tennessee (9/10/23); Passes Defensed – 2 (5x), last vs. Atlanta (12/18/22); Forced Fumbles – 1 (5x), last at Atlanta (9/11/22); Fumble Recoveries – 1, vs. Las Vegas (12/6/20).




6 S Ma	rcus Maye	9											
Date	Орр.	GP	X X 5 1 6 0.0 0.0 1 5 1 0 0  X X 6 1 7 1.0 0.0 0 0 0 0 0 0  Reserve/Suspended by Commissioner  Reserve/Suspended by Commissioner										
9/10	TEN	Χ	Х	5	1	6	0.0	0.0	1	5	1	0	0
9/18	@CAR	Χ	Х	6	1	7	1.0	0.0	0	0	0	0	0
9/24	@GB												
10/1	ТВ		· · · · · · · · · · · · · · · · · · ·										
10/8	@ NE		Reserve/Suspended by Commissioner										
10/15	@ HOU	Χ	Х	2	2	4	0.0	0.0	0	0	0	0	0
10/19	JAX	Χ	Х	0	3	3	0.0	0.0	0	0	0	0	0
2023	Season	A A 0 0 0 0 0 0 0 0 0 0						0	0				
Saints	s Career	14	14	55	25	80	1.0	0.0	1	5	3	1	0
Caree	er Totals	74	74	276	112	388	4.5	19.0	7	153	27	5	1

78 Erik McCoy

Pos.: C/G Ht.: 6-4 Wt.: 315 Exp.: 5 College: Texas A&M

Regular Season Career GP/GS: (64/64); 2023: (7/7)



33 Kirk Merritt

Pos.: RB Ht.: 6-1 Wt.: 214 Exp.: 1 College: Arkansas State

Regular Season Career GP/GS: (8/0); 2023: (1/0)

2023 REVIEW: vs. Tennessee (9/10): Saw action on special teams. at Carolina (9/18): Inactive. Waived, (9/19). Re-signed to the practice squad, (9/21). Practice Squad contract terminated, (9/26).

33 RB	Kirk Meı	ritt											
					F	Rushing	J			Rec	eiving		
Date	Орр.	GP	ST	Att	Yds	Avg.	Lg	TD	Rec	Yds	Avg.	Lg	TD
9/10	TEN	Х		0	0	0.0	0	0	0	0	0.0	0	0
9/18	@CAR						Ina	ctiv	е				
2023 5	2023 Season		0	0	0	0.0	0	0	0	0	0.0	0	0
Saints	Saints Career 5		0	0	0	0.0	23	0	0	0	0.0	0	0
Career	Totals	8	0	0	0	0.0	44t	0	1	13	13.0	13	0

25 Kendre Miller

Pos.: RB Ht.: 6-0 Wt.: 220 Exp.: R College: TCU

Regular Season Career GP/GS: (4/0); 2023: (4/0)

2023 REVIEW: vs. Tennessee (9/10): Declared inactive (hamstring). at Carolina (9/18): Declared inactive (hamstring). at Green Bay (9/24): Made his NFL debut, leading the team in rushing with nine attempts for 34 yards. Also caught one pass for no gain. vs. Tampa Bay (10/1): Rotated in at RB, finishing with one carry for three yards and a reception for five yards. at New England (10/8): Rotated in at RB, rushing 12 times for 37 yards and





tied for a team-high in receptions with four catches for 53 yards. at Houston (10/15): Rotated in at RB, rushing twice for -1 yard and caught one pass for 13 yards. vs. Jacksonville (10/19): Rotated in at RB.

CAREER HIGHS: Rushes – 12, at New England (10/8/23); Rushing Yards – 37, at New England (10/8/23); Long Rush – 10, at Green Bay (9/24/23); Receptions – 4, at New England (10/8/23); Receiving Yards – 53, at New England (10/8/23); Long Reception – 33, at New England (10/8/23).

25 RB K	Kendre M	liller													
					F	Rushing				Rec	eiving				
Date	Орр.	GP	ST	Att	Yds	Avg.	Lg	TD	Rec	Yds	Avg.	Lg	TD		
9/10	TEN						Inact	ive							
9/18	@CAR		Inactive												
9/24	@GB	Х	X 9 34 3.8 10 0 1 0 0.0 0 0												
10/1	ТВ	Х													
10/8	@NE	Х		12	37	3.1	8	0	4	53	13.3	33	0		
10/15	@HOU	Χ		2	-1	-0.5	3	0	1	13	13.0	13	0		
10/19	JAX	Х										0			
2023 S	Season	5	0	24	73	3.0	10	0	7	71	10.1	33	0		
Career	Totals	5	0	24	73	3.0	10	0	7	71	10.1	33	0		

33 Jordan Mims

Pos.: RB Ht.: 6-0 Wt.: 205 Exp.: R College: Fresno State

Regular Season Career GP/GS: (1/0); 2023: (1/0)

2023 REVIEW: at Houston (10/15): Signed off the practice squad to the active roster, (10/14). Saw action on special teams and recorded one tackle. Waived, (10/19).

ADDITIONAL STATS: Special Teams Tackles - (2023, 1); Total: 1.

33 RB J	ordan M	ims											
						Rushing	J			Rec	eiving		
Date	Орр.	GP	ST	Att	Yds	Avg.	Lg	TD	Rec	Yds	Avg.	Lg	TD
10/15	10/15 @HOU X			0	0	0.0	0	0	0	0	0.0	0	0
2023 S	2023 Season 1 (		0	0	0	0.0	0	0	0	0	0.0	0	0
Career	Totals	1	0	0	0	0.0	0	0	0	0	0.0	0	0

87 Foster Moreau

Pos.: TE Ht.: 6-4 Wt.: 250 Exp.: 5 College: Louisiana State

Regular Season Career GP/GS: (66/38); 2023: (5/4)

2023 REVIEW: vs. Tennessee (9/10): Started. at Carolina (9/18): Started and caught two passes for 20 yards, his first receptions as a member of the Black and Gold. at Green Bay (9/24): Inactive (ankle). vs. Tampa Bay (10/1): Inactive (ankle). at New England (10/8): Started, catching one pass for a six-yard TD, his first as a Saint. at Houston (10/15): Rotated in at TE, finishing with four receptions for 33 yards. vs. Jacksonville (10/19): Started at

TE, recording three catches for 33 yards.



ADDITIONAL STATS: Special Teams Tackles – (2019, 3), (2020, 2), (2021, 2); Total: 7.

CAREER HIGHS: Receptions – 7, at Cleveland (12/20/21); Receiving Yards – 67, vs. Denver (12/26/21); Long Reception – 47t, vs. Indianapolis (12/13/20); Receiving TDs – 1 (13x), last at New England (10/8/23).

87 TE F	oster Mo	reau						
					Rec	eiving		
Date	Opp.	GP	ST	Rec	Yds	Avg.	Lg	TD
9/10	TEN	Х	Х	0	0	0.0	0	0
9/18	@CAR	Х	Х	2	20	10.0	14	0
9/24	@GB			I	nactive			
10/1	ТВ			1	nactive	!		
10/8	@NE	Х	Х	1	6	6.0	6t	1
10/15	@HOU	Х		4	33	8.3	17	0
10/19	JAX	Х	Х	3	33	11.0	18	0
2023 S	eason	5	4	10	92	9.2	18	1
Saints	Career	5	4	10	92	9.2	18	1
Career	Totals	66	38	101	1,199	11.9	47t	13

12 Chris Olave

Pos.: WR Ht.: 6-0 Wt.: 187 Exp.: 2 College: Ohio State

Regular Season Career GP/GS: (22/15); 2023: (7/6)

2023 REVIEW: vs. Tennessee (9/10): Started and led the team in receiving in opener, hauling in eight passes for 112 yards. at Carolina (9/18): Started and caught six passes for a team-high 86 yards, including a third quarter 42-yard grab. at Green Bay (9/24): Led team in receiving with eight catches for 104 yards, his second game 100-yard game of the 2023 campaign and fifth career. vs. Tampa Bay (10/1): Started and finished with a four-yard catch. at New England (10/8): Started, recording two catches for 12 yards and a TD, his first of 2023. at Houston (10/15): Started and led the team in receiving, finishing with seven catches for 96 yards. vs. Jacksonville (10/19): Started and finished with seven catches for 57 yards.

ADDITIONAL STATS: Two-Point Conversions – (2022, 1); Total: 1.

CAREER HIGHS: Receptions – 9, at Carolina (9/25/22); Receiving Yards – 147, at Carolina (9/25/22); Long Reception – 53, vs. Los Angeles Rams (11/20/22); Receiving TDs – 1 (5x), last at New England (10/8/23).

12 WR	Chris Ola	ve						
					Rec	eiving		
Date	Орр.	GP	ST	Rec	Yds	Avg.	Lg	TD
9/10	TEN	Х	Х	8	112	14.0	45	0
9/18	@CAR	Х	Х	6	86	14.3	42	0
9/24	@GB	Х		8	104	13.0	28	0
10/1	ТВ	Х	Х	1	4	4.0	4	0
10/8	@NE	Х	Х	2	12	6.0	7	1
10/15	@HOU	Х	Х	7	96	13.7	24	0
10/19	JAX	Х	Х	7	57	8.1	14	0
2023 8	Season	7	6	39	471	12.1	45	1
Career	Totals	22	15	111	1,513	13.6	53t	5



### 75 Andrus Peat

Pos.: G/T Ht.: 6-7 Wt.: 316 Exp.: 9 College: Stanford

Regular Season Career GP/GS: (101/92); 2023: (6/2)

2023 REVIEW: vs. Tennessee (9/10): Saw action on special teams. at Carolina (9/18): Saw action on offense and special teams. at Green Bay (9/24): Saw action along the offensive line and on special teams. Shifted to LG in the second quarter after Cesar Ruiz left the game due to a concussion. vs. Tampa Bay (10/1): Made his first start of the 2023 campaign at LG. Left the game in third quarter with a concussion. at New England (10/8): Inactive (concussion). at Houston (10/15): Rotated in at LG and saw action on special teams in his 100<sup>th</sup> career NFL game. vs. Jacksonville (10/19): Started at LT for the first time since 2018.

### 70 Trevor Penning

Pos.: T Ht.: 6-7 Wt.: 325 Exp.: 2 College: Northern Iowa

Regular Season Career GP/GS: (13/6); 2023: (7/5)

2023 REVIEW: vs. Tennessee (9/10): Started at LT. at Carolina (9/18): Started at LT, blocking for a rushing attack that gained 134 yards and two TDs. at Green Bay (9/24): Started at LT. vs. Tampa Bay (10/1): Started at LT. at New England (10/8): Started at LT, blocking for a rushing attack that gained a season-high 136 yards. at Houston (10/15): Played at LT after James Hurst left the contest in the second quarter with an ankle injury. vs. Jacksonville (10/19): Rotated in at T in the jumbo package and saw action on special teams.

### 17 A.T. Perry

Pos.: WR Ht.: 6-5 Wt.: 205 Exp.: R College: Wake Forest

Regular Season Career GP/GS: (0/0); 2023: (0/0)

2023 REVIEW: vs. Tennessee (9/10): Inactive. at Carolina (9/18): Inactive. at Green Bay (9/24): Inactive. vs. Tampa Bay (10/1): Inactive. at New England (10/8): Inactive. at Houston (10/15): Inactive. vs. Jacksonville (10/19): Inactive.

17 WR	A.T. Perr	у						
					Rec	eiving		
Date	Орр.	GP	ST	Rec	Yds	Avg.	Lg	TD
9/10	TEN			I	nactive	)		
9/18	@CAR			I	nactive	)		
9/24	@GB			I	nactive	)		
10/1	TB			I	nactive	)		
10/8	@NE			I	nactive	)		
10/15	@HOU			I	nactive	)		
10/19	JAX			I	nactive	!		
2023 5	Season	0	0	0	0	0.0	0	0
Career	Totals	0	0	0	0	0.0	0	0





### 91 Kyle Phillips

Pos.: DE Ht.: 6-4 Wt.: 277 Exp.: 4 College: Tennessee

Regular Season Career GP/GS: (29/8); 2023: (0/0)

2023 REVIEW: at Carolina (9/18): Signed off the practice squad to the active roster, (9/13). Inactive. at Green Bay (9/24): Inactive. vs. Tampa Bay (10/1): Inactive. at New England (10/8): Inactive. at Houston (10/15): Inactive. vs. Jacksonville (10/19): Inactive.

CAREER HIGHS: Tackles – 7 (2x), vs. Dallas (10/13/19) and vs. New England (10/21/19); Solo Tackles – 4, vs. New England (10/21/19); Passes Defensed – 1, at Philadelphia (10/6/19).

91 DE	Kyle Philli	os													
Date	Орр.	GP	ST	Solo	Ast	Total	Sac	k/Yds	INT.	Yds	PD	FF	FR		
9/18	@CAR							nactive	)						
9/24	@GB							nactive	)						
10/1	TB		Inactive												
10/8	@ NE		Inactive												
10/15	@HOU							nactive	)						
10/19	JAX							nactive	)						
2023	2023 Season 0 0 0 0 0 0 0.0 0.0 0 0 0 0														
Saints Career 0 0 0 0 0 0 0.0 0.0 0 0 0 0															
Caree	r Totals	29	8	34	31	65	2.5	14.0	0	0	1	0	0		

### **46 Adam Prentice**

Pos.: RB Ht.: 6-0 Wt.: 245 Exp.: 3 College: South Carolina

Regular Season Career GP/GS: (23/6); 2023: (5/1)

2023 REVIEW: vs. Tennessee (9/10): Saw action on offense and special teams. Recorded one tackle. at Carolina (9/18): Saw action on offense and special teams. at Green Bay (9/24): Made his first start of the 2023 campaign at FB and saw action on special teams. vs. Tampa Bay (10/1): Appeared at FB and on special teams, finishing with one carry for five yards and a fumble. at New England (10/8): Saw action at FB and on special teams before departing in third quarter (knee). Placed on Injured Reserve, (10/14).

ADDITIONAL STATS: Miscellaneous Tackles – (2021, 1); Total: 1; Special Teams Tackles – (2021, 1); (2022, 3) (2023, 1); Total: 5.

CAREER HIGHS: Receptions – 1, (6x) last at Philadelphia (1/1/23); Receiving Yards – 10, vs. Buffalo (11/25/21); Long Reception – 10, vs. Buffalo (11/25/21); Rushes – 2, at Cleveland (12/24/22); Rushing Yards – 5 (2x), at Cleveland (12/24/22) and vs. Tampa Bay (10/2/23); Long Rush – 5, vs. Tampa Bay (10/1/23); Rushing TDs – 0; Total Yards From Scrimmage – 10, vs. Buffalo (11/25/21).





46 RB	Adam Pr	entic	е										
					F	Rushing				Rec	eiving	J	
Date	Орр.	GP	ST	Att	Yds	Avg.	Lg	TD	Rec	Yds	Avg.	Lg	TD
9/10	TEN	Χ		0	0	0.0	0	0	0	0	0.0	0	0
9/18	@CAR	Χ										0	
9/24	@GB	Χ										0	
10/1	ТВ	Х		1	5	5.0	5	0	0	0	0.0	0	0
10/8	@NE	Х		0	0	0.0	0	0	0	0	0.0	0	0
10/15	@HOU					Res	erve	/Inju	red				
10/19	JAX					Res	erve	/Inju	red				
2023 5	Season	5	1	1	5	5.0	5	0	0	0	0.0	0	0
Career	Totals	23	6	8	19	2.4	5	0	6	25	4.2	0	0

71 Ryan Ramcyzk

Pos.: T Ht.: 6-6 Wt.: 314 Exp.: 7 College: Wisconsin

Regular Season Career GP/GS: (95/95); 2023: (6/6)

2023 REVIEW: vs. Tennessee (9/10): Started at RT. at Carolina (9/18): Started at RT, blocking for a rushing attack that gained 134 yards and two TDs. at Green Bay (9/24): Started at RT. vs. Tampa Bay (10/1): Started at RT. at New England (10/8): Started at RT. at Houston (10/15): Started at RT. Left game at end of fourth quarter after being evaluated for a concussion. vs. Jacksonville (10/19): Inactive (concussion).

### 97 Malcolm Roach

Pos.: DL Ht.: 6-3 Wt.: 290 Exp.: 4 College: Texas

Regular Season Career GP/GS: (36/5); 2023: (7/0)

2023 REVIEW: vs. Tennessee (9/10): Rotated in on defense and special teams, recording two assisted tackles. at Carolina (9/18): Rotated in on defense and special teams, recording two assisted tackles. at Green Bay (9/24): Rotated in on defense and on special teams, recording two tackles (one solo) with a stop for loss. vs. Tampa Bay (10/1): Rotated in on defense and special teams, finishing with career-high eight tackles (two solo), a QB hit, and a stop for loss. at New England (10/8): Rotated in on defense and special teams, recording two tackles and one pass defense, the second of his career in 34-0 shutout win. at Houston (10/15): Rotated in on defense and special teams. vs. Jacksonville (10/19): Rotated in on defense and special teams, finishing with four tackles (three solo), including a tackle for loss.

CAREER HIGHS: Tackles – 8, vs. Tampa Bay (10/1/23); Solo Tackles – 5, at Pittsburgh (11/13/22); Sacks – 1, at Pittsburgh (11/13/22); Interceptions – 1, at Carolina (9/19/21); Passes Defensed – 1 (2x), last at New England (10/8/23).



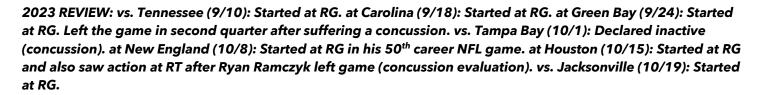


97 DL I	Malcolm R	oach											
Date	Орр.	GP	ST	Solo	Ast	Total	Sac	k/Yds	INT.	/Yds	PD	FF	FR
9/10	TEN	Χ		0	2	2	0.0	0.0	0	0	0	0	0
9/18	@CAR	Х		0	2	2	0.0	0.0	0	0	0	0	0
9/24	@GB	Χ		1	1	2	0.0	0.0	0	0	0	0	0
10/1	ТВ	Х		2	6	8	0.0	0.0	0	0	0	0	0
10/8	@ NE	Х		0	2	2	0.0	0.0	0	0	1	0	0
10/15	@ HOU	Χ		0	0	0	0.0	0.0	0	0	0	0	0
10/19	JAX	Х		3	1	4	0.0	0.0	0	0	0	0	0
2023	Season	7	0	6	14	20	0.0	0.0	0	0	1	0	0
Caree	r Totals	36	5	31	41	72	1.0	3.0	1	5	2	0	0

51 Cesar Ruiz

Pos.: C/G Ht.: 6-4 Wt.: 316 Exp.: 4 College: Michigan

Regular Season Career GP/GS: (52/46); 2023: (6/6)



64 Nick Saldiveri

Pos.: OL Ht.: 6-6 Wt.: 316 Exp.: R College: Old Dominion

Regular Season Career GP/GS: (4/0); 2023: (4/0)

2023 REVIEW: vs. Tennessee (9/10): Inactive. at Carolina (9/18): Inactive. at Green Bay (9/24): Inactive. vs. Tampa Bay (10/1): Made his NFL debut, appearing on special teams. at New England (10/8): Appeared on offense for the first time at T in the jumbo package and rotated in on special teams. at Houston (10/15): Played at RG late in the fourth quarter and also saw action on special teams. vs. Jacksonville (10/19): Rotated in at T in the jumbo package and also saw action on special teams.

99 Khalen Saunders

Pos.: DT Ht.: 6-0 Wt.: 324 Exp.: 5 College: Western Illinois

Regular Season Career GP/GS: (42/12); 2023: (7/7)

2023 REVIEW: vs. Tennessee (9/10): Started at DT in his Saints debut and recorded one solo tackle. at Carolina (9/18): Started at DT and recorded four tackles (three solo). at Green Bay (9/24): Started at DT, recording four tackles and a QB hurry. vs. Tampa Bay (10/1): Started at DT, recording five assisted tackles. at New England (10/8): Started at DT, recording two tackles (1 solo). Helped lead the Saints defense to a 34-0 shutout where they gave up only 45 rushing yards on 18 attempts (2.5 avg.). at Houston (10/15): Started at DT and recorded five tackles (three solo). vs. Jacksonville (10/19): Started at DT and saw action at FB on offense in the red zone package. Finished with one solo tackle.





CAREER HIGHS: Tackles – 8, at Indianapolis (9/5/22); Solo Tackles – 3 (3x), last vs. Tennessee (11/6/22); Sacks – 1 (4x), last vs. Denver (1/1/23); Interceptions – 0; Passes Defensed – 1 (2x), last at Houston (12/8/22).

99 DT	Khalen Sau	under	s										
Date	Орр.	GP	ST	Solo	Ast	Total	Sac	k/Yds	INT.	Yds	PD	FF	FR
9/10	TEN	Χ	Х	1	0	1	0.0	0.0	0	0	0	0	0
9/18	@CAR	Χ	Х	3	1	4	0.0	0.0	0	0	0	0	0
9/24	@GB	Х	Х	0	4	4	0.0	0.0	0	0	0	0	0
10/1	ТВ	Χ	Х	0	5	5	0.0	0.0	0	0	0	0	0
10/8	@ NE	Х	Х	1	1	2	0.0	0.0	0	0	0	0	0
10/15	@HOU	Χ	Х	3	2	5	0.0	0.0	0	0	0	0	0
10/19	JAX	Х	Х	1	0	1	0.0	0.0	0	0	0	0	0
2023	Season	7	7	9	13	22	0.0	0.0	0	0	0	0	0
Saints	s Career	7	7	9	13	22	0.0	0.0	0	0	0	0	0
Caree	r Totals	45	12	49	54	103	4.5	22.5	0	0	2	0	0

45 Nephi Sewell

Pos.: LB Ht.: 6-0 Wt.: 228 Exp.: 1 College: Utah

Regular Season Career GP/GS: (11/0); 2023: (7/0)

2023 REVIEW: vs. Tennessee (9/10): Saw action on special teams. at Carolina (9/18): Saw action on special teams. at Green Bay (9/24): Saw action on special teams and recorded two tackles. vs. Tampa Bay (10/1): Saw action on special teams. at New England (10/8): Saw action on special teams and rotated in at LB, recording his first solo tackle of his NFL career. at Houston (10/15): Saw action on special teams and recorded one tackle. vs. Jacksonville (10/19): Saw action on special teams. Finished with one tackle.

ADDITIONAL STATS: Special Teams Tackles - (2023, 4); Total: 4.

45 LB I	Nephi Sew	rell											
Date	Орр.	GP	ST	Solo	Ast	Total	Sac	k/Yds	INT	Mds	PD	FF	FR
9/10	TEN	Х		0	0	0	0.0	0.0	0	0	0	0	0
9/18	@CAR	Х		0	0	0	0.0	0.0	0	0	0	0	0
9/24	@GB	Х		0	0	0	0.0	0.0	0	0	0	0	0
10/1	ТВ	Х		0	0	0	0.0	0.0	0	0	0	0	0
10/8	@ NE	Х		1	0	1	0.0	0.0	0	0	0	0	0
10/15	@ HOU	Χ		0	0	0	0.0	0.0	0	0	0	0	0
10/19	JAX	Х		0	0	0	0.0	0.0	0	0	0	0	0
2023	Season	7	0	1	0	1	0.0	0.0	0	0	0	0	0
Caree	r Totals	11	0	1	0	1	0.0	0.0	0	0	0	0	0

22 Rashid Shaheed

Pos.: WR Ht.: 6-0 Wt.: 180 Exp.: 2 College: Weber State

Regular Season Career GP/GS: (19/9); 2023: (7/3)



2023 REVIEW: vs. Tennessee (9/10): Rotated in at WR and handled the return duties. Caught five passes for 89 yards with a TD, rushed two times for 11 yards, returned two punts for six yards and five kickoffs for 110 yards for a career-high 216 all-purpose yards. at Carolina (9/18): Rotated in at WR and handled the return duties,

catching four passes for 63 yards, returning two kicks for 47 yards and returning a punt for 16 yards. at Green Bay (9/24): Started at WR and handled the return duties. Rushed one time for no gain, returned two kicks for 32 yards, and returned one punt for a 76-yard touchdown. Shaheed's punt return was the first by a Saint since a 53-yard return by Deonte Harty at Seattle in 2019. Shaheed's punt return was also the third longest in franchise history behind Michael Lewis (Oct. 13, 2002 at Washington) and Tyrone Hughes (Dec. 26, 1993 at Philadelphia), who are tied for the franchise lead with 83-yard TD returns. vs. Tampa Bay (10/1): Rotated at WR and handled the return duties. Caught three passes for 33 yards, returned two kicks for 39 yards, and two punts for 45 yards, including a 29-yard run back. at New England (10/8): Rotated in at WR and handled return duties. Finished with two catches for 28 yards, returned three punts for 22 yards, and had a 18-yard kickoff return. at Houston (10/15): Started at WR and handled the return duties. Finished with two catches for 85 yards, including a 51-yard TD grab, along with a career-high two carries for 18 yards and one kick return for 19 yards. Shaheed led the Saints offense with 122 all-purpose yards. vs. Jacksonville (10/19): Rotated in at WR and handled the return duties. Caught four passes for 28 yards and rushed one time for 4 yards.

ADDITIONAL STATS: Punt Returns TDs - (2023, 1); Total: 1.

CAREER HIGHS: Receptions – 6, vs. Philadelphia (1/1/23); Receiving Yards – 95, vs. Atlanta (12/18/22); Long Reception – 68t, vs. Atlanta (12/18/22); Receiving TDs – 1 (3x), last vs. Tennessee (9/13/23); Rushing Attempts – 2, at Houston (10/15/23), Rushing Yards – 44, vs. Cincinnati (10/16/22); Punt Returns – 4, vs. L.A. Rams (11/20/22); Punt Return Yards – 76, at Green Bay (9/24/23); Long Punt Return – 76, at Green Bay (9/24/23); Kickoff Return Yards – 93, at Pittsburgh (11/13/22); Long Kickoff Return – 31, at Pittsburgh (11/13/22); All-Purpose Yards (Rushing, Receiving, Kickoff Return, Punt Return) – 216, vs. Tennessee (9/10/23).

22 WR	Rashid S	hahee	ed																				
						Rushing				Rec	eiving				Punt	Return	ıs			Kicko	ff Retu	ırns	
Date	Орр.	GP	ST	Att	Yds	Avg.	Lg	TD	Rec	Yds	Avg.	Lg	TD	Ret	Yds	Avg.	Lg	TD	Ret	Yds	Avg.	Lg	TD
9/10	TEN	Х		2	11	5.5	6	0	5	89	17.8	41	1	2	6	3.0	6	0	5	110	22.0	27	0
9/18	@CAR	Х		0	0	0.0	0	0	4	63	15.8	45	0	1	16	16.0	16	0	2	47	23.5	25	0
9/24	@GB	Х	Х	1	0	0.0	0	0	0	0	0.0	0	0	1	76	76.0	76	1	2	32	16.0	17	0
10/1	ТВ	Х		0	0	0.0	0	0	3	33	11.0	12	0	2	45	22.5	29	0	2	39	19.5	22	0
10/8	@NE	Х	Х	0	0	0.0	0	0	2	28	14.0	25	0	3	22	7.3	12	0	1	18	18.0	18	0
10/15	@HOU	Х	Х	2	18	9.0	12	0	2	85	42.5	51	1	0	0	0.0	0	0	1	19	19.0	19	0
10/19	JAX	Х		1	4	4.0	4	0	4	28	7.0	12	0	0	0	0.0	0	0	0	0	0.0	0	0
2023 5	Season	7	3	6	33	5.5	12	0	20	326	16.3	51	2	9	165	18.3	76	1	13	265	20.4	27	0
Career	Totals	19	9	10	90	9.0	44t	1	48	814	17.0	68t	4	29	358	12.3	76	1	27	585	21.7	31	0

93 Nathan Shepherd

Pos.: DT Ht.: 6-4 Wt.: 315 Exp.: 6 College: Fort Hayes State

**€** 

Regular Season Career GP/GS: (80/19); 2023: (7/7)

2023 REVIEW: vs. Tennessee (9/10): Started at DT in his Saints debut. at Carolina (9/18): Started at DT, recording two tackles, two QB hurries, a tackle for loss, and a sack, the first quarterback takedown of his Saints tenure. at Green Bay (9/24): Started at DT, recording one tackle. vs. Tampa Bay (10/1): Started at DT, recording four tackles (1 solo). at New England (10/8): Started at DT, recording two tackles (one solo). Helped lead the Saints defense to a 34-0 shutout win where they gave up only 45 yards rushing on 18 carries (2.5 avg.). at Houston (10/15): Started at DT, finishing with a season-high four tackles (one solo). vs. Jacksonville (10/19): Started at DT and recorded one solo tackle.

CAREER HIGHS: Tackles – 5 (2x), vs. Buffalo (11/11/18) and at Buffalo (1/9/22); Solo Tackles – 3 (5x), last vs. Detroit (12/18/22); Tackles for Loss – 3, vs. N.Y. Giants (11/10/19); Sacks – 1 (6x), last at Carolina (9/18/23).

93 DT	Nathan Sh	ephe	rd										
Date	Орр.	GP	ST	Solo	Ast	Total	Sac	k/Yds	INT	/Yds	PD	FF	FR
9/10	TEN	Х	Х	0	0	0	0.0	0.0	0	0	0	0	0
9/18	@CAR	Х	Х	1	1	2	1.0	6.0	0	0	0	0	0
9/24	@GB	Χ	Х	0	1	1	0.0	0.0	0	0	0	0	0
10/1	ТВ	Х	Х	1	3	4	0.0	0.0	0	0	0	0	0
10/8	@ NE	Х	Х	1	1	2	0.0	0.0	0	0	0	0	0
10/15	@HOU	Χ	Х	1	3	4	0.0	0.0	0	0	0	0	0
10/19	JAX	Х	Х	1	0	1	0.0	0.0	0	0	0	0	0
2023	Season	7	7	5	9	14	1.0	6.0	0	0	0	0	0
Saints	s Career	7	7	5	9	14	1.0	6.0	0	0	0	0	0
Caree	r Totals	80	19	57	61	118	7.0	61.0	0	0	0	0	0

54 Jaylon Smith

Pos.: LB Ht.: 6-2 Wt.: 240 Exp.: 7 College: Notre Dame

Regular Season Career GP/GS: (87/69); 2023: (0/0)

2023 REVIEW: Signed to the practice squad, (8/30). vs. Jacksonville (10/19): Gameday elevation from the practice squad. Dressed but did not play.

CAREER HIGHS: Tackles – 14 (3x), last vs. N.Y. Giants (10/11/20); Solo Tackles – 9 (2x), at Indianapolis (12/16/18) and at N.Y. Giants (1/3/21); Sacks – 1 (10x), last at Minnesota (12/24/22); Interceptions – 1 (2x), vs. Washington (12/29/19) and vs. Washington (11/26/20); Passes Defensed – 3 (2x), at Chicago (12/5/19) and vs. Washington (12/29/19); Forced Fumbles – 1 (6x), last vs. Philadelphia (10/20/19); Forced Fumbles – 1 (6x), last vs. Houston (11/13/22).

54 LB.	54 LB Jaylon Smith													
Date	Орр.	GP	ST	Solo	Ast	Total	Sac	k/Yds	INT	Yds	PD	FF	FR	
10/19	JAX					Dre	essed	but did	not	play				
2023	2023 Season		0	0	0	0	0.0	0.0	0	0	0	0	0	
Saints	Saints Career		0	0	0	0	0.0	0.0	0	0	0	0	0	
Caree	Career Totals		69	376	248	624	11.0	67.5	2	43	21	6	6	

26 Daniel Sorensen

Pos.: S Ht.: 6-1 Wt.: 208 Exp.: 10 College: BYU

Regular Season Career GP/GS: (130/41); 2023: (2/0)

2023 REVIEW: Signed to the practice squad, (9/27). at New England (10/8): Gameday elevation from the practice squad. Rotated in on special teams. at Houston (10/15): Gameday elevation from the practice squad. Saw action on special teams.



ADDITIONAL STATISTICS: Special Teams Tackles – (2014, 7); (2015, 7); (2016, 9); (2017, 1); (2019, 5); (2022, 7), Total: 36; Special Teams Fumble Recoveries – (2016, 1), Total: 1; Blocked Field Goals – (2015, 1), Total: 1

CAREER HIGHS: Tackles – 11, at N.Y. Jets (12/3/17); Solo Tackles – 9, at Philadelphia (10/3/21); Sacks – 1 (4x), at Baltimore (9/19/21); Interceptions – 1 (14x), last vs. Carolina (1/8/23); Passes Defensed – 2 (6x), last at L.A. Chargers (12/16/21); Forced Fumbles – 1 (4x), last vs. Carolina (11/8/20); Fumble Recoveries – 2, vs. Denver (12/25/16).

26 S Daniel Sorensen													
Date	Орр.	GP	ST	Solo	Ast	Total	Sac	k/Yds	INT	Yds	PD	FF	FR
10/8	@ NE	Х		0	0	0	0.0	0.0	0	0	0	0	0
10/15	@ HOU	Х		0	0	0	0.0	0.0	0	0	0	0	0
2023	Season	2	0	0	0	0	0.0	0.0	0	0	0	0	0
Saints Career		19	2	10	7	17	0.0	0.0	2	50	3	0	0
Career Totals		130	41	298	97	395	4.5	38.0	14	303	36	4	4

### **42 Ty Summers**

Pos.: LB Ht.: 6-1 Wt.: 241 Exp.: 5 College: TCU



2023 REVIEW: at Carolina (9/18): Signed to practice squad, (9/13), and elevated to active roster for Monday night's contest. Played on special teams. at Green Bay (9/24): Signed off practice squad to active roster, (9/21). Played on special teams. vs. Tampa Bay (10/1): Appeared on special teams. at New England (10/8): Played on special teams, recording one tackle. at Houston (10/15): Played on special teams. vs. Jacksonville (10/19): Played on special teams.

ADDITIONAL STATS: Special Teams Tackles - (2019, 4), (2020, 12), (2021, 5), (2022, 6), (2023, 1); Total: 28.

CAREER HIGHS: Tackles – 9, at New Orleans (9/27/20); Solo Tackles – 6 (2x), at New Orleans (9/27/20) and at Atlanta (10/5/20); Special Teams Tackles – 3, vs. Carolina (12/19/20); Passes Defensed – 1, vs. Tennessee (12/27/20); Fumble Recoveries – 1, at Arizona (10/28/21).

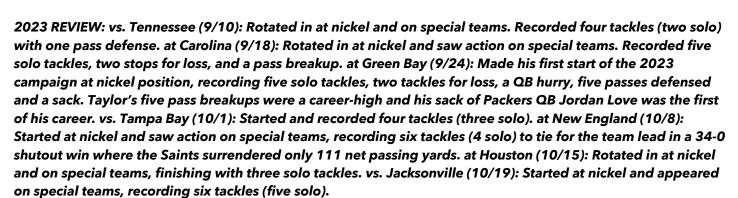
42 LB Ty Summers													
Date	Орр.	GP	ST	Solo	Ast	Total	Sac	k/Yds	INT	/Yds	PD	FF	FR
9/18	@CAR	Χ		0	0	0	0.0	0.0	0	0	0	0	0
9/24	@GB	Χ		0	0	0	0.0	0.0	0	0	0	0	0
10/1	ТВ	Χ		0	0	0	0.0	0.0	0	0	0	0	0
10/8	@ NE	Х		0	0	0	0.0	0.0	0	0	0	0	0
10/15	@HOU	Х		0	0	0	0.0	0.0	0	0	0	0	0
10/19	JAX	Х		0	0	0	0.0	0.0	0	0	0	0	0
2023	Season	6	0	0	0	0	0.0	0.0	0	0	0	0	0
Saints Career		9	0	0	0	0	0.0	0.0	0	0	0	0	0
Career Totals		58	1	23	8	31	0.0	0.0	0	0	1	0	1



### 1 Alontae Taylor

Pos.: CB Ht.: 6-1 Wt.: 199 Exp.: 2 College: Tennessee

Regular Season Career GP/GS: (20/13); 2023: (7/4)



ADDITIONAL STATS: Special Teams Tackles - (2022, 1); Total: 1.

CAREER HIGHS: Tackles -8, at Tampa Bay (12/5/22); Solo Tackles -6 (2x), last at Tampa Bay (12/5/22); Tackles for Loss -2 (2x), at Green Bay (9/24/23) and at Carolina (9/18/23); Passes Defensed -5, at Green Bay (9/24/23); Sacks -1, at Green Bay (9/24/23); Special Teams Tackles -1, at Cleveland (12/24/22).

1 CB A	lontae Tay	lor											
Date	Орр.	GP	ST	Solo	Ast	Total	Sac	Sack/Yds		Yds	PD	FF	FR
9/10	TEN	Χ		2	2	4	0.0	0.0	0	0	1	0	0
9/18	@CAR	Х		5	0	5	0.0	0.0	0	0	1	0	0
9/24	@GB	Х	Х	5	0	5	1.0	14.0	0	0	5	0	0
10/1	ТВ	Χ	Х	3	1	4	0.0	0.0	0	0	0	0	0
10/8	@ NE	Χ	Х	4	2	6	0.0	0.0	0	0	0	0	0
10/15	@ HOU	Х		3	0	3	0.0	0.0	0	0	0	0	0
10/19	JAX	Χ	Х	5	1	6	0.0	0.0	0	0	0	0	0
2023	2023 Season		4	27	6	33	1.0	14.0	0	0	7	0	0
Caree	r Totals	20	13	65	13	78	1.0	14.0	0	0	18	0	0

### 13 Michael Thomas

Pos.: WR Ht.: 6-3 Wt.: 212 Exp.: 8 College: Ohio State

Regular Season Career GP/GS: (80/70); 2023: (7/5)

2023 REVIEW: vs. Tennessee (9/10): Started and recorded five catches for 61 yards. at Carolina (9/18): Started and recorded a team-high seven receptions for 55 yards. With his second reception, surpassed WR Eric Martin to move into second place all-time in franchise history (538). at Green Bay (9/24): Caught six passes for 50 yards. vs. Tampa Bay (10/1): Rotated in at WR, catching four passes for a team-high 53 yards. at New England (10/8): Started, leading the team in receiving with four receptions for 65 yards. at Houston (10/15): Started, catching five passes for 45 yards. vs. Jacksonville (10/19): Started, finishing with three receptions for 42 yards, including a 17-yard touchdown grab, his first of the season.





CAREER HIGHS: Receptions – 16, vs. Tampa Bay (9/9/18); Receiving Yards – 211, vs. L.A. Rams (11/4/18); Long Reception – 72, vs. L.A. Rams (11/4/18); Receiving TDs – 2 (5x), last at Atlanta (9/11/22).

13 WR Michael Thomas													
					Rec	eiving							
Date	Opp.	GP	ST	Rec	Yds	Avg.	Lg	TD					
9/10	TEN	Х	Х	5	61	12.2	25	0					
9/18	@CAR	Х	Х	7	55	7.9	19	0					
9/24	@GB	Х		6	50	8.3	18	0					
10/1	ТВ	Х		4	53	13.3	20	0					
10/8	@NE	Х	Х	4	65	16.3	26	0					
10/15	@HOU	Х	Х	5	45	9.0	16	0					
10/19	JAX	Х	Х	3	42	14.0	17t	0					
2023 8	eason	7	5	34	371	10.9	26	0					
Career	Totals	80	70	560	6,492	11.6	72t	35					

98 Payton Turner

Pos.: DE Ht.: 6-6 Wt.: 270 Exp.: 3 College: Houston

Regular Season Career GP/GS: (14/0); 2023: (1/0)

2023 REVIEW: vs. Tennessee (9/10): Rotated in at DE and saw action on special teams. Recorded one tackle before a toe injury in the second quarter knocked him out of the game. Placed on Injured Reserve (toe), (9/13).

ADDITIONAL STATS: Blocked Field Goals – (2022, 1); Total: 1.

CAREER HIGHS: Tackles – 5 (2x), at Carolina (9/19/21) and at Pittsburgh (11/13/22); Solo Tackles – 4, at Carolina (9/19/21) and at Pittsburgh (11/13/22); Sacks – 2, vs. Las Vegas (10/30/22).

98 DE Payton Turner													
Date	Орр.	GP	ST	Solo	Ast	Total	Sack/Yds		INT	Yds	PD	FF	FR
9/10	TEN	1	0	0	1	1	0.0	0.0	0	0	0	0	0
9/18	@ CAR		Res erve/Injured										
9/24	@ GB		Res erve/Injured										
10/1	ТВ		Res erve/Injured										
10/8	@ NE						Rese	rve/lnj	ured				
10/15	@ HOU						Rese	rve/lnj	ured				
10/19	JAX		Res erve/Injured										
2023 Season   1   0   0   1   1   0.0						0.0	0.0	0	0	0	0	0	
Caree	r Totals	14	0	20	9	29	3.0	19.0	0	0	11	0	0

20 Pete Werner

Pos.: LB Ht.: 6-3 Wt.: 242 Exp.: 3 College: Ohio State



2023 REVIEW: vs. Tennessee (9/10): Started at WLB, recording eight tackles (three solo), a half-sack, his first career takedown and a QB hurry. at Carolina (9/18): Started at WLB, tying a team-high seven tackles (three solo), helping lead the Saints defense to hold Carolina to 17 points, marking tenth consecutive game in which the defense held an opponent to less than 20 points, a franchise record. at Green Bay (9/24): Started at WLB, recording a team-high 11 tackles (seven solo). vs. Tampa Bay (10/1): Started at WLB, tying for a team-high eight tackles (five solo). at New England (10/8): Started at WLB, recording three tackles (two solo), one pass defense, and an interception, the first of his NFL career. Helped lead the Saints defense to a 34-0 shutout, surrendering only 156 total net yards. at Houston (10/15): Started at WLB and finished with six tackles (four solo). vs. Jacksonville (10/19): Started at WLB, finishing with four tackles.

ADDITIONAL STATS: Special Teams Tackles - (2021, 2), (2022, 1); Total: 3.

CAREER HIGHS: Tackles – 13, at Washington (10/10/21); Solo Tackles – 11, at Atlanta (9/11/22); Passes Defensed – 1 (3x), last vs. Las Vegas (10/30/22); Interceptions – 1, at New England (10/8/23); Forced Fumbles – 1 (2x), last vs. Seattle (10/9/22).

20 LB P	ete Werne	r											
Date	Орр.	GP	ST	Solo	Ast	Total	Sac	k/Yds	INT.	/Yds	PD	FF	FR
9/10	TEN	Χ	Х	3	5	8	0.5	4.0	0	0	0	0	0
9/18	@CAR	Х	Х	3	4	7	0.0	0.0	0	0	0	0	0
9/24	@GB	Х	Х	7	4	11	0.0	0.0	0	0	0	0	0
10/1	ТВ	Х	Х	5	3	8	0.0	0.0	0	0	0	0	0
10/8	@ NE	Х	Х	2	1	3	0.0	0.0	1	0	1	0	0
10/15	@ HOU	Х	Х	4	2	6	0.0	0.0	0	0	0	0	0
10/19	JAX	Х	Х	4	0	4	0.0	0.0	0	0	0	0	0
2023	2023 Season		7	28	19	47	0.5	4.0	1	0	1	0	0
Caree	er Totals	34	26	119	66	185	0.5	4.0	1	0	4	2	0

### 21 Jamaal Williams

Pos.: RB Ht.: 6-0 Wt.: 224 Exp.: 7 College: Brigham Young

Regular Season Career GP/GS: (93/42); 2023: (3/2)

2023 REVIEW: vs. Tennessee (9/10): Started in his Saints debut. Rushed 18 times for 45 yards and caught two passes for seven yards. at Carolina (9/18): Started and rushed nine times for 29 yards before leaving the game (hamstring) in second quarter. at Green Bay (9/24): Placed on Injured Reserve (hamstring), (9/23). vs. Jacksonville (10/19): Activated off Injured Reserve, (10/19). Rotated in at RB, rushing five times for 14 yards.

ADDITIONAL STATS: Two-Point Conversions – (2020, 2), (2022, 1); Total: 3.

CAREER HIGHS: Receptions – 8 (2x), vs. Atlanta (10/5/20) and vs. San Francisco (9/12/21); Receiving Yards – 95, vs. Atlanta (10/5/20); Long Reception – 54t, at Pittsburgh (11/26/17); Receiving TDs – 1 (8x), last at Indianapolis (11/22/20); Rushes – 24, vs. Green Bay (11/6/22); Rushing Yards – 144, vs. Chicago (1/1/23); Long Rush – 58, vs. Chicago (1/1/23); Rushing TDs – 3, at N.Y. Giants (11/20/22); Total TDs – 3, at N.Y. Giants (11/20/22); Total Yards From Scrimmage – 157, vs. Chicago (1/1/23).



21 RB J	21 RB Jamaal Williams													
					R	ushing				Rec	eiving	ı		
Date	Орр.	GP	ST	Att	Yds	Avg.	Lg	TD	Rec	Yds	Avg.	Lg	TD	
9/10	TEN	Х	Х	18	45	2.5	11	0	2	7	3.5	5	0	
9/18	@CAR	Х	Х	9	29	3.2	7	0	0	0	0.0	0	0	
9/24	@GB					Rese	rve/lı	njure	ed					
10/1	ТВ		Reserve/Injured											
10/8	@NE					Rese	rve/lı	njure	ed					
10/15	@HOU					Rese	rve/lı	njure	ed					
10/19	JAX	Х		5	14	2.8	4	0	0	0	0.0	0	0	
2023 S	2023 Season			32	88	2.8	11	0	2	7	3.5	5	0	
Saints	Saints Career			32	88	2.8	11	0	2	7	3.5	5	0	
Career	Career Totals			947	3,740	3.9	58	30	162	1,198	7.4	54t	8	

2 Jameis Winston

Pos.: QB Ht.: 6-4 Wt.: 231 Exp.: 9 College: Florida State



Regular Season Career GP/GS: (89/80); 2023: (3/0)

2023 REVIEW: vs. Tennessee (9/10): Dressed but did not play. at Carolina (9/18): Dressed but did not play. at Green Bay (9/24): Saw his first action of the 2023 campaign after Derek Carr went down with a shoulder injury in the third quarter. Finished 10-of-16 passing for 101 yards with a 80.5 QBR. vs. Tampa Bay (10/1): Rotated in at QB, finishing 0-for-1 passing with an interception. at New England (10/8): Played QB during the fourth quarter and had three kneel downs for -4 yards. at Houston (10/15): Dressed but did not play. vs. Jacksonville (10/19):

CAREER HIGHS: Attempts – 58, vs. L.A. Rams (9/25/16); Completions – 36, vs L.A. Rams (9/25/16); Completion Pct. – 80.0 (16-for-20), at Chicago (9/30/18); Passing Yards – 458, at Detroit (12/15/19); Long Pass – 72, at Washington (10/10/21); Consecutive Completions – 12 (2x), last vs. N.Y. Giants (10/3/21); Interceptions – 5, vs. Carolina (10/13/19); Passing TDs – 5 (2x), last vs. Green Bay (9/12/21); Passer Rating – 131.6, at Philadelphia (11/22/15); Rushes – 10, vs. Cleveland (10/21/18); Rushing Yards – 55, vs. Cleveland (10/21/18); Long Rush – 26, vs. Arizona (11/10/19); Rushing TDs – 1 (11x), last vs. Carolina (9/19/21).

2 QB Ja	ameis Wins	ston														
							Passing						R	Rushing		
Date	Орр.	GP	ST	Comp	Att	Pct.	Yards	TD	INT	Lg	Rating	Att	Yds	Avg.	Lg	TD
9/10	TEN						Dressed	but die	d not p	olay						
9/18	@CAR				Dressed but did not play											
9/24	9/24 @GB X 10 16 62.5%		101	0	0	28	80.5	0	0	0.0	0	0				
10/1	10/1 TB X			0	1	0.0%	0	0	1	0	0.0	0	0	0.0	0	0
10/8	@NE	Х		0	0	0.0%	0	0	0	0	0.0	3	-4	-1.3	-1	0
10/15	@HOU						Dressed	but die	d not p	olay						
10/19	JAX						Dressed	but die	d not p	olay						
2023	2023 Season		0	10	17	58.8%	101	0	1	28	80.5	3	-4	-1.3	0	0
Saints	Saints Career		10	185	304	60.9%	2,204	18	9	72t	92.7	48	172	3.6	20	1
Caree	r Totals	89	80	1,748	2,852	61.3%	21,941	139	97	72t	87.5	296	1,216	4.1	26	11



Pos.: LS Ht.: 6-3 Wt.: 255 Exp.: 7 College: Southern Methodist



Regular Season Career GP: (105); 2023: (7)

2023 REVIEW: vs. Tennessee (9/10): Handled the snapping duties and recorded one special teams tackle. at Carolina (9/18): Handled the snapping duties in his 100<sup>th</sup> career game. at Green Bay (9/24): Handled the snapping duties. vs. Tampa Bay (10/1): Handled the snapping duties and recorded one special teams tackle. at New England (10/8): Handled the snapping duties. at Houston (10/15): Handled the snapping duties. vs. Jacksonville (10/19): Handled the snapping duties.

ADDITIONAL STATS: Special Teams Tackles - (2018, 1), (2022, 4), (2023, 2); Total: 7.

27 Isaac Yiadom

Pos.: CB Ht.: 6-1 Wt.: 188 Exp.: 6 College: Boston College



Regular Season Career GP/GS: (77/21); 2023: (7/1)

2023 REVIEW: vs. Tennessee (9/10): Rotated in at CB and on special teams. Recorded one special teams tackle and one pass defense, which led to a Marcus Maye interception. at Carolina (9/18): Saw action on defense and special teams. at Green Bay (9/24): Made his first start as a Saint at CB in place of the injured Paulson Adebo and played on special teams. Recorded five tackles (two solo), a career-best four passes defensed, and made a special teams tackle. vs. Tampa Bay (10/1): Rotated in at CB and on special teams. Finished with six tackles (five solo), defended two passes, and had his first interception as a Saint. at New England (10/8): Rotated in at CB and on special teams, recording one special teams tackle. at Houston (10/15): Rotated in at CB and on special teams, recording one solo tackle and one special teams tackle. vs. Jacksonville (10/19): Rotated in at CB and appeared on special teams, recording one solo tackle.

ADDITIONAL STATS: Special Teams Tackles – (2018, 6), (2019, 5), (2020, 1), (2021, 3), (2022, 2), (2023, 4); Total: 24.

CAREER HIGHS: Tackles – 8 (3x), last vs. Tampa Bay (11/2/20); Solo Tackles – 8, at Tampa Bay (11/2/20); Sacks – 0.5, at Washington (11/8/20); Passes Defensed – 4, at Green Bay (9/24/23); Forced Fumbles – 1, at Los Angeles Rams (10/4/20); Interceptions – 1 (2x), vs. Los Angeles Chargers (12/30/18) and vs. Tampa Bay (10/1/23).

27 CB	Isaac Yiado	om											
Date	Орр.	GP	ST	Solo	Ast	Total	Sac	k/Yds	INT.	Yds	PD	FF	FR
9/10	TEN	Χ		0	0	0	0.0	0.0	0	0	1	0	0
9/18	@CAR	Χ		0	0	0	0.0	0.0	0	0	0	0	0
9/24	@GB	Χ	Х	2	3	5	0.0	0.0	0	0	4	0	0
10/1	ТВ	Χ		5	1	6	0.0	0.0	1	0	2	0	0
10/8	@ NE	Χ		0	0	0	0.0	0.0	0	0	0	0	0
10/15	@ HOU	Χ		1	0	1	0.0	0.0	0	0	0	0	0
10/19	JAX	Χ		1	0	1	0.0	0.0	0	0	0	0	0
2023	2023 Season		1	9	4	13	0.0	0.0	1	0	7	0	0
Saints Career		13	1	9	4	13	0.0	0.0	1	0	7	0	0
Caree	Career Totals		21	85	35	120	0.5	7.5	2	4	19	1	0



Regular Season Career GP/GS: (30/3); 2023: (4/0)

2023 REVIEW: vs. Tennessee (9/10): Saw action on special teams. at Carolina (9/18): Saw action on offense and special teams. at Green Bay (9/24): Saw action at T in the jumbo package and on special teams. vs. Tampa Bay (10/1): Saw action at T in the jumbo package and on special teams. at New England (10/8): Inactive (hip). at Houston (10/15): Inactive (hip). vs. Jacksonville (10/19): Inactive (hip).





### JACKSONVILLE JAGUARS AT NEW ORLEANS SAINTS

OCTOBER 19. 2023 · CAESARS SUPERDOME · NEW ORLEANS. LA · 7:15 PM CT



64 Nick Saldiveri



### JACKSONVILLE JAGUARS No. Name . . . . . Pos. CALVIN RIDLEY . . . . . . . . . . WR TRAVIS ETIENNE JR.....RB RAYSHAWN JENKINS ..... S C.J. BEATHARD . . . . . QB TANK BIGSBY . . . . . RB ZAY JONES......WR LOGAN COOKE . . . . . . P 10 BRANDON McManus ..... K CHRISTIAN KIRK . . . . . . . . WR ELIJAH COOKS . . . . . . . . . . WR 14 TIM JONES . . . . . . . . . . . . . WR TREVOR LAWRENCE......QB 16 EVAN ENGRAM . . . . . . TE 20 JaMycal Hasty ..... RB 23 FOYESADE OLUOKUN.....LB 25 D'ERNEST JOHNSON . . . . . . RB 26 Antonio Johnson . . . . . . . . . S MONTARIC BROWN ......CB 31 DARIOUS WILLIAMS.....CB 32 TYSON CAMPBELL.....CB 33 DEVIN LLOYD . . . . . LB TRE HERNDON . . . . . . . . . CB 37 JAMAL AGNEW . . . . . . . . . . . . . . . . . . WR 41 JOSH ALLEN.....OLB 44 TRAVON WALKER . . . . . . . OLB K'LAVON CHAISSON . . . . . OLB 46 Ross Matiscik ..... LS CHAD MUMA.....LB SHAQUILLE QUARTERMAN . . . . LB 50 YASIR ABDULLAH .....OLB CALEB JOHNSON ..... LB 57 BRANDON SCHERFF.....OL 69 TYLER SHATLEY ..... OL 70 COLE VAN LANEN.....OL 72 WALKER LITTLE . . . . . . . . OL 73 BLAKE HANCE . . . . . . . . . OL 74 CAM ROBINSON ..... OL 77 ANTON HARRISON..... OL REN RAPTON

78	BEN BARTCH OL
79	LUKE FORTNER OL
85	BRENTON STRANGE TE
89	LUKE FARRELL TE
90	ANGELO BLACKSON DT
91	DAWUANE SMOOT OLB
93	Tyler LacyDL
94	FOLORUNSO FATUKASIDL
95	ROY ROBERTSON-HARRIS DL
96	ADAM GOTSISDL
99	JEREMIAH LEDBETTERDL
	JAGUARS PRACTICE SQUAD
12	NATHAN ROURKE QB
18	SETH WILLIAMSWR
24	SNOOP CONNER RB
27	AMANI ORUWARIYE CB
29	TEVAUGHN CAMPBELLCB
35	AYO OYELOLA S
40	ERICK HALLETT II CB
47	DE'SHAAN DIXON DL
54	D.J. COLEMAN DE
55	DEQUAN JACKSON LB
60	DARRYL WILLIAMS OL
64	COY CRONK OL
67	CHANDLER BREWER OL
83	JACOB HARRIS
87	JOSH PEDERSONTE
92	ESEZI OTOMEWODL
97	Ross Blacklock DL

### SAINTS defense RDE 96 CARLGRANDERSON 55 Isaiah Foskev 91 Kyle Phillips DT 99 KHALEN SAUNDERS 97 Malcolm Roach DT 93 NATHAN SHEPHERD 90 Bryan Bresee LDE 94 CAMERON JORDAN 92 Tanoh Kpassagnon WILL 20 PETE WERNER 45 Nephi Sewell MLB 56 DEMARIO DAVIS 52 D'Marco Jackson SAM 53 ZACK BAUN 42 Ty Summers LCB 29 PAULSON ADEBO 27 Isaac Yiadom **6 MARCUS MAYE** 31 Jordan Howden 48 J.T. Gray 32 TYRANN MATHIEU 28 Lonnie Johnson Jr. 0 Ugo Amadi RCB 23 MARSHON LATTIMORE 1 Alontae Taylor

-							
			JAGU.	A	. <b>RS</b> offens	e	
Ī	WR	0	CALVIN RIDLEY	14	Elijah Cooks		
	LT	74	CAM ROBINSON	73	Blake Hance		
	LG	72	WALKER LITTLE	69	Tyler Shatley	78	Ben Bartch
	С	79	LUKE FORTNER				
	RG	68	BRANDON SCHERFF				
	RT	77	ANTON HARRISON	70	Cole Van Lanen		
	TE	17	EVAN ENGRAM				
	TE	89	LUKE FARRELL	85	Brenton Strange		
	QB	16	TREVOR LAWRENCE	3	C.J. Beathard		
	RB	1	TRAVIS ETIENNE JR.	4	Tank Bigsby	25	D'Ernest Johnson
						22	JaMycal Hasty
	WR	13	CHRISTIAN KIRK	39	Jamal Agnew		
	WR	7	ZAY JONES	15	Tim Jones		

### JAGUARS specialists

I	K	10	<b>BRANDON McMANU</b>
I	н	9	LOGAN COOKE
I	LS	46	ROSS MATISCIK
I	Р	9	LOGAN COOKE
I	PR	39	JAMAL AGNEW
I	KR	39	JAMAL AGNEW

### JAGUARS pronunciations

OLB Yasir Abdullah (YA-seer)
QB C.J. Beathard (BETH-urd)
CB Tevaughn Campbell (tuh-VAUGHN)
OLB KLavon Chaisson (KAY-kh-von CHASE-or)
DL De Shaan Dixon (DEE-shawn)
RB Travis Ettenne Jr. (ETN)
TE Luke Farrell (FAIR-ull)
DL Folorunso Fatukasi
(fow-low-RUNE-so faa-too-KAH-see)
DL Adam Gotsis (GOT-sis)
RB JaMycal Hasty (juh-MY-kuhl)
CB Tre Hemdon (Tray)

LS Ross Matiscik (MATTA-sick)
LB Chad Muma (MOO-ma)
LB Foyesade Oluokun
) (Foy-eh-sa-day oh-LOU-a-kuhn)
CB Amani Onwariye (oh-rue-WARR-ee-A)
DL Esezi Otomewo
(uh-SAY-zee oh-TOE-may-woh)
S Ayo Oyelola (EYE-oh Oy-YAY-lola)
OL Brandon Scherff (SCHER-eff)
OLB Dawuane Smoot (duh-WAHN)
OLB Travon Walker (TRAY-von)
S Andrew Wingard (WING-urd) S Andrew Wingard (WING-urd)

GAME OFFICIALS Referee: Land Clark (130); Umpire: Paul King (121);

Underlined = Rookie

Down Judge: Tom Stephan (68); Line Judge: Brian Bolinger (40); Field Judge: Jabir Walker (26); Side Judge: Dominique Pender (114); Back Judge: Brad Freeman (88); Replay Official: Bob Hubbell; Replay Assistant: Jim Van Geffen.

### 71 RYAN RAMCZYK 67 Landon Young 83 JUWAN JOHNSON 87 Foster Moreau 80 Jimmy Graham WR 12 CHRIS OLAVE 18 Keith Kirkwood 4 DEREK CARR 2 Jameis Winston 7 Taysom Hill 3 Jake Haener WR 22 RASHID SHAHEED 5 Lynn Bowden Jr. 41 ALVIN KAMARA 25 Kendre Miller 33 Jordan Mims

SAINTS offense

67 Landon Young

75 Andrus Peat

73 Max Garcia

64 Nick Saldiveri

WR 13 MICHAEL THOMAS 17 A.T. Perry

70 TREVOR PENNING

74 JAMES HURST

78 ERIK McCOY

**RG 51 CESAR RUIZ** 

NT 94 FOLORUNSO FATUKASI 99 Jeremiah Ledbetter  DE 95 ROYROBERTSON-HARRIS 90 Angelo Blackson  DE 96 ADAM GOTSIS 93 Tyler Lacy  WILL 41 JOSH ALLEN 91 Dawuane Smoot 56 Yasir Abdullah  SAM 44 TRAVON WALKER 45 K'Lavon Chaisson  LB 23 FOYESADE OLUOKUN 50 Shaquille Quarterman  LB 33 DEVIN LLOYD 48 Chad Muma 57 Caleb Johnson  CB 31 DARIOUS WILLIAMS  CB 32 TYSON CAMPBELL 30 Montaric Brown  CB 37 TRE HERNDON  FS 5 ANDRE CISCO 20 Daniel Thomas 26 Antonio Johnson
DE 95 ROYROBERTSONHARRIS 90 Angelo Blackson  DE 96 ADAM GOTSIS 93 Tyler Lacy  WILL 41 JOSH ALLEN 91 Dawuane Smoot 56 Yasir Abdullah  SAM 44 TRAVON WALKER 45 K'Lavon Chaisson  LB 23 FOYESADEOLUOKUN 50 Shaquille Quarterman  LB 33 DEVIN LLOYD 48 Chad Muma 57 Caleb Johnson  CB 31 DARIOUS WILLIAMS  CB 32 TYSON CAMPBELL 30 Montaric Brown  CB 37 TRE HERNDON
DE 96 ADAM GOTSIS 93 Tyler Lacy WILL 41 JOSH ALLEN 91 Dawuane Smoot 56 Yasir Abdullah SAM 44 TRAVON WALKER 45 K'Lavon Chaisson LB 23 FOYESADE OLUOKUN 50 Shaquille Quarterman LB 33 DEVIN LLOYD 48 Chad Muma 57 Caleb Johnson CB 31 DARIOUS WILLIAMS CB 32 TYSON CAMPBELL 30 Montaric Brown CB 37 TRE HERNDON
WILL 41 JOSH ALLEN 91 Dawuane Smoot 56 Yasir Abdullah SAM 44 TRAVON WALKER 45 K'Lavon Chaisson LB 23 FOYESADE OLUOKUN 50 Shaquille Quarterman LB 33 DEVIN LLOYD 48 Chad Muma 57 Caleb Johnson CB 31 DARIOUS WILLIAMS CB 32 TYSON CAMPBELL 30 Montaric Brown CB 37 TRE HERNDON
SAM 44 TRAVON WALKER 45 K'Lavon Chaisson  LB 23 FOYESADEOLUOKUN 50 Shaquille Quarterman  LB 33 DEVIN LLOYD 48 Chad Muma 57 Caleb Johnson  CB 31 DARIOUS WILLIAMS  CB 32 TYSON CAMPBELL 30 Montaric Brown  CB 37 TRE HERNDON
LB 23 FOYESADEOLUOKUN 50 Shaquille Quarterman  LB 33 DEVIN LLOYD 48 Chad Muma 57 Caleb Johnson  CB 31 DARIOUS WILLIAMS  CB 32 TYSON CAMPBELL 30 Montaric Brown  CB 37 TRE HERNDON
LB 33 DEVIN LLOYD 48 Chad Muma 57 Caleb Johnson CB 31 DARIOUS WILLIAMS CB 32 TYSON CAMPBELL 30 Montaric Brown CB 37 TRE HERNDON
CB 31 DARIOUS WILLIAMS CB 32 TYSON CAMPBELL 30 Montaric Brown CB 37 TRE HERNDON
CB 32 TYSON CAMPBELL 30 Montaric Brown CB 37 TRE HERNDON
CB 37 TRE HERNDON
FS 5 ANDRE CISCO 20 Daniel Thomas 26 Antonio Johnson

### SAINTS specialists

2 RAYSHAWN JENKINS 42 Andrew Wingard

Р	39	<b>LOU HEDLEY</b>
K	19	<b>BLAKE GRUPE</b>
KO	19	<b>BLAKE GRUPE</b>
LS	49	ZACH WOOD
Н	39	<b>LOU HEDLEY</b>
PR	22	RASHID SHAHEED
KR	22	RASHID SHAHEED

**SAINTS** pronunciations

CB Paulson Adebo (uh-DEE-boh)
DB Ugo Amadi (ooh-go ah-MAH-dee)
LB Zack Baun (BAWN)
DT Bryan Bresee (bruh-ZEE)
LB Demario Davis (duh-MAR-ee-oh)
DE Isaiah Foskey (FAW-skee)
K Blake Grupe (GROOP-ee)
RB Alvin Kamara (Kuh-MAIR-Uh)
DE Tanoh Kpassagnon (Tawn-ch/Pass-en-yoh)
S Tyrann Mathieu (Ty-ren /MATH-you)
TE Foster Moreau (Muh-ROH)

G/I Andrus Peat (ANN-Gruss) / PEE1 )
T Ryan Ramczyk (Ram-check)
C/G Cesar Ruiz (Caesar Roo-ease)
DT Khalen Saunders (KAVIL-en)
LB Nephi Sewell (NEE-fy / SOO-uhl)
WR Rashid Shaheed

	it's what we do! I PAPER.
	ew Orleans Saints
No.	Name Pos.
0	Ugo Amadi
1	ALONTAE TAYLOR CB
2	JAMEIS WINSTONQB
3	JAKE HAENERQB
4	DEREK CARR QB
5	LYNN BOWDEN JR WR
6	MARCUS MAYE
7 12	TAYSOM HILL QB
13	CHRIS OLAVEWR MICHAEL THOMASWR
17	A.T. PERRYWR
18	KEITH KIRKWOOD WR
19	BLAKE GRUPE K
20	PETE WERNER LB
22	RASHID SHAHEED WR/RS
23	Marshon Lattimore CB
25	KENDRE MILLER RB
27	ISAAC YIADOM
28	LONNIE JOHNSON JR CB
29 31	PAULSON ADEBOCB
32	JORDAN HOWDEN
33	JORDAN MIMSRB
39	Lou Hedley P
41	ALVIN KAMARARB
42	Ty Summers LB
45	NEPHI SEWELL LB
48	$J.T.~Gray~\dots\dots DB$
49	ZACH WOODLS
51	CESAR RUIZ C/G
52	D'MARCO JACKSON LB
53 55	ZACK BAUN LB
ວວ 56	ISAIAH FOSKEYDE DEMARIO DAVISLB
64	NICK SALDIVERI OL
67	LANDON YOUNGT
70	TREVOR PENNING
71	RYAN RAMCZYKT
73	Max Garcia G
74	JAMES HURSTOL
75	ANDRUS PEAT
78	ERIK McCoy C/G
80 83	JIMMY GRAHAM TE JUWAN JOHNSON TE
87	FOSTER MOREAU TE
90	BRYAN BRESEEDT
91	KYLE PHILLIPS DE
92	TANOH KPASSAGNON DE
93	NATHAN SHEPHERD DT
94	CAMERON JORDAN DE
96	CARL GRANDERSON DE
97	MALCOLM ROACHDL
99	KHALEN SAUNDERS DT
	SAINTS PRACTICE SQUAD
11	CAMERON DANTZLERDB
24	JOHNATHAN ABRAM
26	DANIEL SORENSEN
30	FAION HICKS DB
54	JAYLON SMITH LB
57	Niko LalosDE
58	ANFERNEE ORJI LB
62	TOMMY KRAEMER
68	MARK EVANS IIOL
77	CAMERON ERVINGT
84	J.P. HOLTZ TE

JONTRE KIRKLIN . . . . . . . . . WR

MICHAEL JACOBSON . . . . . TE

TOMMY HUDSON . . . . . TE

JACK HEFLIN . . . . . . . DT

### JACKSONVILLE JAGUARS

No. Name

No.	NAME Po	s.
56	ABDULLAH, YASIROI	В
39	AGNEW, JAMALW	/R
41	ALLEN, JOSH OL	_B
78	BARTCH, BEN	DL
3	BEATHARD, C.J	QΒ
4	BIGSBY, TANK F	RB
90	BLACKSON, ANGELO	TC
30	Brown, Montaric	В
32	CAMPBELL, TYSON	
45	Chaisson, K'LavonOl	B
5	Cisco, Andre	.S
9	COOKE, LOGAN	.P
14	Cooks, ElijahW	/R
17	Engram, Evan	ΓΕ
1	ETIENNE JR., TRAVIS F	RB
89	FARRELL, LUKE	
94	FATUKASI, FOLORUNSO [	DL
79	FORTNER, LUKE	DL
96	Gotsis, Adam	DL
73	HANCE, BLAKE	DL
77	HARRISON, ANTON	DL
22	HASTY, JAMYCAL F	RB
37	HERNDON, TRE	В
2	JENKINS, RAYSHAWN	.S
26	JOHNSON, ANTONIO	.S
57	JOHNSON, CALEB L	В
25	JOHNSON, D'ERNEST F	
15	JONES, TIMW	/R
7	JONES, ZAYW	/R
13	KIRK, CHRISTIANW	/R
93	LACY, TYLER	DL
16	Lawrence, Trevor	QΒ
99	LEDBETTER, JEREMIAH	DL
72	LITTLE, WALKER	DL
33	LLOYD, DEVIN	_B
46	MATISCIK, Ross I	_S
10	McManus, Brandon	K
48	Muma, Chad L	_B
23	OLUOKUN, FOYESADE	
50	QUARTERMAN, SHAQUILLE L	
0	RIDLEY, CALVINW	
95	ROBERTSON-HARRIS, ROY	
74	ROBINSON, CAM	
68	SCHERFF, BRANDON	DL
69	SHATLEY, TYLER	
91	SMOOT, DAWUANEOL	
85	STRANGE, BRENTON	
20	THOMAS, DANIEL	
70	VAN LANEN, COLE	
44	WALKER, TRAVONOL	
31	WILLIAMS, DARIOUS	
12	WINGARD ANDREW	S



WINGARD, ANDREW.....S

### JAGUARS PRACTICE SQUAD

91	BLACKLOCK, ROSS
67	Brewer, Chandler O
29	CAMPBELL, TEVAUGHN C
54	COLEMAN, D.J D
24	CONNER, SNOOPR
64	CRONK, COY O
47	Dixon, De'Shaan D
40	HALLETT II, ERICKC
33	HARRIS, JACOBW
55	JACKSON, DEQUAN L
27	ORUWARIYE, AMANI C
92	OTOMEWO, ESEZI D
35	OYELOLA, AYO
87	PEDERSON, JOSH T
12	ROURKE, NATHAN Q

WILLIAMS, DARRYL.....OL

### Jacksonville Jaguars

Pos. Ht. Wt. Age Exp. College

					Age	Exp.	College	H.S. Hometown	
0	Calvin Ridley	WR	6-1	190	28	5	Alabama	Fort Lauderdale, Fla.	
1	Travis Etienne Jr.	RB	5-10		24	3	Clemson	Jennings, La.	
2	Rayshawn Jenkins	S	6-1	200	29	7	Miami (Fla.)	St. Petersburg, Fla.	
3	C.J. Beathard	QB	6-2	215	29	7	Iowa	Franklin, Tenn.	
4	Tank Bigsby	Bigsby RB 5-11 215 21 R Auburn		Auburn	LaGrange, Ga.				
5	Andre Cisco	e Cisco S 6-0 210 23 3 Syracuse		Queens, N.Y.					
7	Zay Jones	ay Jones WR 6-2 200 28 7 East Carolina		East Carolina	Austin, Texas				
9	Logan Cooke	Р	6-5	230	28	6	Mississippi State	Darbun, Miss.	
10	Brandon McManus	K	6-3	201	32	10	Temple	Lansdale, Pa.	
13	Christian Kirk	WR	5-11	200	26	6	Texas A&M	Scottsdale, Ariz.	
14	Elijah Cooks	WR	6-4	215	25	R	San Jose State	Atascadero, Calif.	
15	Tim Jones	WR	6-1	200	25	2	Southern Mississippi	Biloxi, Miss.	
16	Trevor Lawrence	QB	6-6	220	24	3	Clemson	Cartersville, Ga.	
17	Evan Engram	TE	6-3	240	29	7	Mississippi	Powder Springs, Ga.	
20	Daniel Thomas	s	5-10	215	25	4	Auburn	Montgomery, Ala.	
22	JaMycal Hasty	RB	5-8	205	27	4	Baylor	Longview, Texas	
23	Foyesade Oluokun	LB	6-2	230	28	6	Yale	St. Louis, Mo.	
25	D'Ernest Johnson	RB	5-10	208	27	5	South Florida	Immokalee, Fla.	
26	Antonio Johnson	S	6-2	198	21	R	Texas A&M	East St. Louis, III.	
30	Montaric Brown	СВ	6-0	190	24	2	Arkansas	Ashdown, Ark.	
31	Darious Williams	СВ	5-9	187	30	6	Alabama-Birmingham	Jacksonville, Fla.	
32	Tyson Campbell	СВ	6-1	195	23	3	Georgia	Miramar, Fla.	
33	Devin Lloyd	LB	6-3	235	25	2	Utah	Chula Vista, Calif.	
37	Tre Herndon	СВ	5-11	190	27	6	Vanderbilt	Chattanooga, Tenn.	
						7		•	
39	Jamal Agnew	WR	5-10		28		San Diego	San Diego, Calif.	
41	Josh Allen	OLB	6-5	255	26	5	Kentucky	Montclair, N.J.	
42	Andrew Wingard	S	6-0	200	26	5	Wyoming	Arvada, Colo.	
44	Travon Walker	OLB	6-5	272	22	2	Georgia	Thomaston, Ga.	
45	K'Lavon Chaisson	OLB	6-3	245	24	4	LSU	Houston, Texas	
46	Ross Matiscik	LS	6-0	240	27	4	Baylor	McKinney, Texas	
48	Chad Muma	LB	6-3	239	24	2	Wyoming	Lone Tree, Colo.	
50	Shaquille Quarterman	LB	6-0	240	25	4	Miami (Fla.)	Orange Park, Fla.	
56	Yasir Abdullah	OLB	6-1	240	23	R	Louisville	Miramar, Fla.	
57	Caleb Johnson	LB	6-2	220	25	3	Houston Baptist	Point Loma, Calif.	
68	Brandon Scherff	OL	6-5	315	31	9	Iowa	Denison, Iowa	
69	Tyler Shatley	OL	6-3	305	32	10	Clemson	Icard, N.C.	
70	Cole Van Lanen	OL	6-5	312	25	3	Wisconsin	Green Bay, Wis.	
72	Walker Little	OL	6-7	325	24	3	Stanford	Houston, Texas	
73	Blake Hance	OL	6-5	310	27	3	Northwestern	Jacksonville, III.	
74	Cam Robinson	OL	6-6	335	28	7	Alabama	West Monroe, La.	
77	Anton Harrison	OL	6-4	315	21	R	Oklahoma	Washington, D.C.	
78	Ben Bartch	OL	6-6	315	25	4	St. John's (Minn.)	Dayton, Ore.	
79	Luke Fortner	OL	6-4	307	25	2	Kentucky	Sylvania, Ohio	
85	Brenton Strange	TE	6-4	253	22	R	Penn State	Parkersburg, W. Va.	
89	Luke Farrell	TE	6-5	250	26	3	Ohio State	Perry, Ohio	
90	Angelo Blackson	DT	6-4	319	30	6	Auburn	Bear, Del.	
91	Dawuane Smoot	OLB	6-3	275	28	7	Illinois	Groveport, Ohio	
93	Tyler Lacy	DL	6-4	279	23	R	Oklahoma State	Sachse, Texas	
94	Folorunso Fatukasi	DL	6-4	318	28	6	Connecticut	Far Rockaway, N.Y.	
95	Roy Robertson-Harris	DL	6-5	290	30	7	Texas-El Paso	Oakland, Calif.	
96	Adam Gotsis	DL	6-4	290	31	8	Georgia Tech	Melbourne, Australia	
99	Jeremiah Ledbetter	DL	6-3	299	29	6	Arkansas	Gainesville, Ga.	
HEAD COACH: DOUG PEDERSON     Assistant Coaches: Press Taylor (Offensive Coordinator), Mike Caldwell (Defensive Coordinator), Heath Farwell (Special Teams Coordinator), Richard Angulo (Tight Ends Coach), Andrew Breiner (Assistant Quarterbacks Coach), Greg Austin (Offensive Quality Control), Nick Holz (Passing Game Coordinator), Chad Hall (Wide Receivers Coach), Mike McCoy (Quarterbacks Coach), Bernie Parmalee (Running Backs Coach), Phil Rauscher (Offensive Line Coach), Tyler Tettleton (Assistant Wide Receivers Coach), Todd Washington (Assistant Offensive Line Coach), Nick Williams (Offensive Quality Control Coach), Brentson Buckner (Defensive Line Coach), Sean Cullina (Defensive Quality Control Coach), Rortick Reilly (Defensive Quality Control Coach), Rory Segrest (Assistant Defensive Line Coach), Bill Shuey (Outside Linebackers Coach), Bob Sutton (Senior Defensive Assistant), Deshea Townsend (Passing Game Coordinator/Comerbacks Coach), Luke Thompson (Assistant Special Teams Coach), Cedric Scott (Director of Strength and Conditioning). Ethan Gold (Assistant Strength and Conditioning Coach), Kevin Maxen (Assistant Strength and Conditioning Coach).									

### New Orleans Saints

New Orleans Saints

55

73

96 48

19

83

23

6

70

42

13 20

95

30

29

85

57

FOSKEY, ISAIAH .....DE

 HAENER, JAKE
 QB

 HEDLEY, LOU
 P

 HILL, TAYSOM
 QB

 HOWDEN, JORDAN
 DB

 HURST, JAMES
 OL

 JACKSON, D'MARCO
 LB

 JOHNSON JR., LONNIE
 CB

 JOHNSON, JUWAN
 TE

 JORDAN, CAMERON
 DE

 KAMARA, ALVIN
 RB

 KIRKWOOD, KEITH
 WR

 KPASSAGNON, TANOH
 DE

 LATTIMORE, MARSHON
 CB

 McCoy, Erik.
 C/G

 Miller, Kendre
 RB

 Miss, Jordan
 RB

 Moreau, Foster
 TE

 OLAVE, Chris
 WR

 Peat, Andrus
 G/T

 PENNING, TREVOR.
 T

 PERRY, A.T.
 WR

 PHILLIPS, KYLE.
 DE

 RAMCZYK, RYAN
 T

 ROACH, MALCOLM
 DL

 RUIZ, CESAR
 C/G

 SALDIVERI, NICK
 OL

 SAUNDERS, KHALEN
 DT

 SEWELL, NEPHI.
 LB

 SHAHEED, RASHID.
 WR/RS

 SHEPHERD, NATHAN
 DT

SUMMERS, TY....LB
TAYLOR, ALONTAE....CB
THOMAS, MICHAEL...WR

WERNER, PETE......LB
WINSTON, JAMEIS.....QB
WOOD, ZACH.....LS

YIADOM, ISAAC......B

YOUNG, LANDON.....T

 SAINTS PRACTICE SQUAD

 ABRAM, JOHNATHAN
 S

 DANTZLER, CAMERON
 DB

 ERVING, CAMERON
 ...

 T
 EVANS II, MARK
 OL

HEFLIN, JACK......DT

 HICKS, FAION
 DB

 HOLTZ, J.P.
 TE

 HUDSON, TOMMY
 TE

JACOBSON, MICHAEL ..... TE

KIRKLIN, JONTRE .....WR

KRAEMER, TOMMY ..... G

Lalos, Niko ..... DE

ORJI, ANFERNEE.....LB

SMITH, JAYLON.....LB

No.	Name	Pos.	Ht.	Wt.	Age	Evn	College	H.S. Hometown
0	Ugo Amadi	S	5-9	201	26	Exp. 5	Oregon	Nashville, Tenn.
1	Alontae Taylor	СВ	6-1	199	24	2	Tennessee	Manchester, Tenn.
2	Jameis Winston	QB	6-4	231	29	9	Florida State	Hueytown, Ala.
3	Jake Haener	QB	6-1	200	24	R	Fresno State	Danville, Calif.
4	Derek Carr	QB	6-3	215	32	10	Fresno State	Bakersfield, Calif.
5	Lynn Bowden Jr.	WR	6-1	204	26	3	Kentucky	Warren, Ohio
6	Marcus Maye	S	6-0	207	30	7	Florida	Melbourne, Fla.
7	Taysom Hill	QB	6-2	221	33	7	Brigham Young	Pocatello, Idaho
, 12	Chris Olave	WR	6-0	187	23	2	Ohio State	San Marcos, Calif.
13	Michael Thomas	WR	6-3	212	30	8	Ohio State	Woodland Hills, Calif.
17	A.T. Perry	WR	6-6	205	23	R	Wake Forest	Lake Worth, Fla.
18	Keith Kirkwood	WR	6-3	210	28	4		Neptune Township, N.J.
19	Blake Grupe	K	5-7	156	24	R	Notre Dame	Sedalia, Mo.
20	Pete Werner	LB	6-3	242	25	3	Ohio State	Indianapolis, Ind.
22	Rashid Shaheed	WR/RS		180	25	2	Weber State	San Diego, Calif.
23	Marshon Lattimore	CB	6-0	192	27	7	Ohio State	Cleveland, Ohio
	Kendre Miller	RB	6-0	220	21	r R		•
25 27						6		Mount Enterprise, Texas Worcester, Mass.
27	Isaac Yiadom Lonnie Johnson Jr.	CB	6-1	188	27	5	Boston College	,
28		СВ	6-2	213	27		Kentucky	Gary, Ind.
29	Paulson Adebo	СВ	6-1	192	24	3	Stanford	Mansfield, Texas
31	Jordan Howden	DB	6-0	209	23	R	Minnesota	San Diego, Calif.
32	Tyrann Mathieu	S	5-9	190	31	11	LSU	New Orleans, La.
33	Jordan Mims	RB -	6-0	205	24	R	Fresno State	Atherton, Calif.
39	Lou Hedley	P	6-4	220	30	R	Miami (Fla.)	Mandurah, Au.
41	Alvin Kamara	RB	5-10	215	28	7	Tennessee	Atlanta, Ga.
42	Ty Summers	LB	6-1	241	27	5	TCU	San Antonio, Texas
45	Nephi Sewell	LB	6-0	228	24	1	Utah	St. George, Utah
48	J.T. Gray	DB	6-0	202	27	6	Mississippi State	Clarksdale, Miss.
49	Zach Wood	LS	6-3	255	30	7	Southern Method	
51	Cesar Ruiz	C/G	6-4	316	24	4	Michigan	Camden, N.J.
52	D'Marco Jackson	LB	6'1	233	25	2	Appalachian State	e Spartanburg, S.C.
53	Zack Baun	LB	6-3	225	26	4	Wisconsin	Brown Deer, Wis.
55	Isaiah Foskey	DE	6-5	265	22	R	Notre Dame	Concord, Calif.
56	Demario Davis	LB	6-2	248	34	12	Arkansas State	Brandon, Miss.
64	Nick Saldiveri	OL	6-6	316	23	R	Old Dominion	Monroe. N.C.
67	Landon Young	T	6-7	321	26	3	Kentucky	Lexington, Ky.
70	Trevor Penning	Т	6-7	325	24	2	Northern Iowa	Mason City, Iowa
71	Ryan Ramczyk	Т	6-6	314	29	7	Wisconsin	Stevens Point, Wis.
73	Max Garcia	G	6-4	309	31	9	Florida	Norcross, Ga.
74	James Hurst	OL	6-5	310	31	10	North Carolina	Plainfield, Ind.
75	Andrus Peat	G/T	6-7	316	29	9	Stanford	Tempe, Ariz.
78	Erik McCoy	C/G	6-4	303	26	5	Texas A&M	Lufkin, Texas
80	Jimmy Graham	TE	6-7	265	36	13	Miami (Fla.)	Goldsboro, N.C.
83	Juwan Johnson	TE	6-4	231	27	4	Oregon	Glassboro, N.J.
87	Foster Moreau	TE	6-4	250	26	5	LSU	New Orleans, La.
90	Bryan Bresee	DT	6-5	305	22	R	Clemson	Damascus, Md.
91	Kyle Phillips	DE	6-4	277	26	4	Tennessee	Nashville, Tenn.
92	Tanoh Kpassagnon	DE	6-7	289	29	7	Villanova	Ambler, Pa.
93	Nathan Shepherd	DT	6-4	315	30	6	Fort Hays State	Ajax, Ontario, Canada
94	Cameron Jordan	DE	6-4	287	34	13	California	Chandler, Ariz.
96	Carl Granderson	DE	6-5	261	26	5	Wyoming	Sacramento, Calif.
97	Malcolm Roach	DL	6-3	290	25	4	Texas	Baton Rouge, La.
99	Khalen Saunders	DT	6-0	324	27	5	Western Illinois	St. Louis, Mo.
	D COACH: DENNIS							
Assista	nt Coaches: Clancy	Barone	(Tight E	Ends).	Bob Bi	cknell (S	enior Offensive Ass	istant), Kodi Burns (Wide

Receivers), Kevin Carberry (Assistant Offensive Line), Pete Carmichael (Offensive Coordinator), Ronald Curry

(Passing Game Coordinator/Quarterbacks), Jahri Evans (Offensive Assistant), Phil Galiano (Assistant Special Teams), Matt Giordano (Defensive Assistant), Peter Giunta (Senior Defensive Assistant), Todd Grantham (Defensive Line),

Adam Gristick (Defensive Assistant), Michael Hodges (Linebackers), Doug Marrone (Offensive Line), Mike Martinez

(Assistant to the Head Coach), Kevin Petry (Offensive Assistant), Darren Rizzi (Assistant Head Coach/Special Teams

Coordinator), Marcus Robertson (Secondary), Joel Thomas (Running Backs), Jordan Traylor (Offensive Assistant),

D.J. Williams (Offensive Assistant), Joe Woods (Defensive Coordinator), Brian Young (Pass Rush Specialist)

### **National Football League Game Summary**

NFL Copyright © 2023 by The National Football League. All rights reserved. This summary and play-by-play is for the express purpose of assisting media in their coverage of the game; any other use of this material is prohibited without the written permission of the National Football League.

Start Time: 7:15 PM CDT Date: Thursday, 10/19/2023 **Jacksonville Jaguars at New Orleans Saints** 

at Caesars Superdome, New Orleans, LA

Game Day Weather -

Temp: 79° F (26.1° C) Humidity: 57%, Wind: S 8 mph Game Weather: Partly Cloudy Closed Stadium on UBU Speed Series S5 Turf

Outdoor Weather: Partly Cloudy

Officials -

Referee: Clark, Land (130) Umpire: King, Paul (121) Down Judge: Stephan, Tom (68) Line Judge: Bolinger, Brian (40) Field Judge: Walker, Jabir (26) Side Judge: Pender, Dominique (114)

Back Judge: Freeman, Brad (88) Replay Official: Hubbell, Bob (0)

#### Lineups

		Jacksonville Jaguars	;				New	V Orleans Saints		
	Offense			Defense			Offense			Defense
WR	0 C.Ridley	DL	94	F.Fatukasi	TE	7	T.Hill	DE	96	C.Granderson
LT	74 C.Robinson	DE	95	R.Robertson-Harris	TE	87	F.Moreau	DT	99	K.Saunders
LG	69 T.Shatley	DL	99	J.Ledbetter	LT	75	A.Peat	DT	93	N.Shepherd
С	79 L.Fortner	WILL	41	J.Allen	LG	73	M.Garcia	LDE	94	C.Jordan
RG	68 B.Scherff	SAM	44	T.Walker	С	78	E.McCoy	WILL	20	P.Werner
RT	77 A.Harrison	LB	33	D.Lloyd	RG	51	C.Ruiz	MLB	56	D.Davis
TE	17 E.Engram	LB	23	F.Oluokun	RT	77	C.Erving	LCB	29	P.Adebo
WR	39 J.Agnew	СВ	31	Dari.Williams	WR	12	C.Olave	SS	6	M.Maye
WR	13 C.Kirk	FS	5	A.Cisco	WR	13	M.Thomas	FS	32	T.Mathieu
QB	16 T.Lawrence	SS	2	R.Jenkins	QB	4	D.Carr	RCB	23	M.Lattimore
RB	1 T.Etienne	СВ	30	M.Brown	RB	41	A.Kamara	СВ	1	A.Taylor

#### **Substitutions Substitutions**

RB 4 T.Bigsby, P 9 L.Cooke, K 10 B.McManus, WR 14 E.Cooks, WR 15 T.Jones, S 20 D.Thomas, RB 25 D.Johnson, S 26 A.Johnson, DB 29 T.Campbell, CB 37 T.Herndon, S 42 A.Wingard, OLB 45 K.Chaisson, LS 46 R.Matiscik, LB 48 C.Muma, LB 50 S.Quarterman, LB 57 C.Johnson, OL 70 C.Van Lanen, OL 73 B.Hance, OL 78 B.Bartch, TE 85 B.Strange, TE 89 L.Farrell, DL 90 A.Blackson, OLB 91 D.Smoot, DE 93 T.Lacy, DL 96 A.Gotsis

S 0 U.Amadi, RB 5 L.Bowden, WR 18 K.Kirkwood, K 19 B.Grupe, RB 21 J.Williams, WR/RS 22 R.Shaheed, RB 25 K.Miller, CB 27 I.Yiadom, CB 28 L.Johnson, DB 31 J.Howden, P 39 L.Hedley, LB 42 T.Summers, LB 45 N.Sewell, LS 49 Z.Wood, LB 52 D.Jackson, LB 53 Z.Baun, DE 55 I.Foskey, G 62 T.Kraemer, OL 64 N.Saldiveri, OT 70 T.Penning, TE 80 J.Graham, DT 90 B.Bresee, DE 92 T.Kpassagnon, DL 97 M.Roach

Did Not Play Did Not Play -

QB 2 J.Winston, LB 59 J.Smith QB 3 C.Beathard

> Not Active Not Active

WR 7 Z.Jones, 3QB 12 N.Rourke, RB 22 J.Hasty, CB 32 Ty.Campbell, LB 56 Y.Abdullah, OL 72 W.Little

WR 17 A.Perry, DB 48 J.Gray, T 67 L.Young, T 71 R.Ramczyk, OL 74 J.Hurst, TE 83 J.Johnson, DE 91 K.Phillips

$_{-}$ Field Goals (made ( ) & missed)	_ Field	Goals	(made (	() &	missed)
--	---------	-------	---------	------	---------

B.McManus	(43)	B.Grupe			51WR (23) (3	5) (42)	
		1	2	3	4	ОТ	Total
VISITOR:	Jacksonville Jaguars	7	10	7	7	0	31
HOME:	New Orleans Saints	3	3	3	15	0	24

#### Scoring Plays

Team	Qtr	Time	Play Description (Extra Point) (Drive Info)	Visitor	Home
Jaguars	1	9:44	T.Etienne 2 yd. run (B.McManus kick) (10-75, 5:16)	7	0
Saints	1	1:26	B.Grupe 23 yd. Field Goal (6-12, 2:10)	7	3
Jaguars	2	13:09	T.Etienne 17 yd. run (B.McManus kick) (7-75, 3:17)	14	3
Saints	2	1:57	B.Grupe 35 yd. Field Goal (8-29, 3:44)	14	6
Jaguars	2	0:32	B.McManus 43 yd. Field Goal (10-50, 1:25)	17	6
Saints	3	9:49	B.Grupe 42 yd. Field Goal (11-52, 5:11)	17	9
Jaguars	3	6:47	F.Oluokun 24 yd. interception return (B.McManus kick)	24	9
Saints	4	14:21	T.Hill 1 yd. run (B.Grupe kick) (16-75, 7:26)	24	16
Saints	4	6:38	M.Thomas 17 yd. pass from D.Carr (D.Carr-A.Kamara pass) (3-53, 0:51)	24	24

### **National Football League Game Summary**

NFL Copyright © 2023 by The National Football League. All rights reserved. This summary and play-by-play is for the express purpose of assisting media in their coverage of the game; any other use of this material is prohibited without the written permission of the National Football League.

Jaguars 4 3:08 C.Kirk 44 yd. pass from T.Lawrence (B.McManus kick) (2-46, 0:37)

31 24

Paid Attendance: 70,009 Time: 3:10

## **Final Individual Statistics**

	Jacks	onvil	le Jac	iuars								New	/ Orle	ans S	aints			
RUSHING			ATT	YDS	AVG		LG	TD	RUSH	IING				ATT	YDS	AVG	LG	TD
T.Lawrence			8	59	7.4		26	0	A.Kan	nara				17	62	3.6	17	0
T.Etienne			14	53	3.8		17	2	T.Hill					5	18	3.6	6	1
T.Bigsby			2	2	1.0		2	0	J.Willi	ams				5	14	2.8	4	0
C.Ridley			1	0	0.0		0	0	D.Car	r				3	14	4.7	10	0
J.Agnew			1	-1	-1.0		-1	0	R.Sha	heed				1	4	4.0	4	0
Total			26	113	4.3		26	2	Total					31	112	3.6	17	1
PASSING	ATT	СМР	YDS	SK/YD	TD	LG	IN	RT	PASS	ING		ATT	СМР	YDS	SK/YD	TD L	.G IN	RT
T.Lawrence	29	20	204	0/0	1	44	0	100.4	D.Car	r		55	33	301	1/6	1 2	21 1	73.4
L.Cooke	1	1	13	0/0	0	13	0	118.8										
Total	30	21	217	0/0	1	44	0	101.7	Total			55	33	301	1/6	1	21 1	73.4
PASS RECEIVING		TAR	REC	YDS	AVG		LG	TD	PASS	RECE	IVING		TAR	REC	YDS	AVG	LG	TD
C.Kirk		6	6	90	15.0		44	1	A.Kan	nara			14	12	91	7.6	21	0
E.Engram		7	5	45	9.0		21	0	C.Olav	ve			15	7	57	8.1	14	0
J.Agnew		6	4	36	9.0		14	0	T.Hill				5	4	50	12.5	19	0
T.Etienne		5	3	24	8.0		15	0	R.Sha	heed			8	4	28	7.0	12	0
T.Jones		2	2	17	8.5		13	0	M.Thc				7	3	42	14.0	17	1
C.Ridley		4	1	5	5.0		5	0	F.Mor				4	3	33	11.0	18	0
Total		30	21	217	10.3		44	1	Total				53	33	301	9.1	21	1
INTERCEPTIONS			NO	YDS	AVG		LG	TD	INTE	RCEP	TIONS			NO	YDS	AVG	LG	TD
F.Oluokun			1	24	24.0		24	1	-									
Total			1	24	24.0		24	1	Total					0	0	0	0	0
PUNTING	NO	YDS	AVG	NET	ТВ	I	N20	LG	PUNT	ΓING		NO	YDS	AVG	NET	ТВ	IN20	LG
L.Cooke	5	224	44.8	44.8	0		4	54	L.Hed	lley		4	169	42.3	40.0	0	2	62
Total	5	224	44.8	44.8	0		4	54	Total			4	169	42.3	40.0	0	2	62
PUNT RETURNS		NO	YDS	AVG	FC		LG	TD	PUNT	RET	JRNS		NO	YDS	AVG	FC	LG	TD
J.Agnew		1	9	9.0	1		9	0	R.Sha	heed			0	0	0.0	3	0	0
T.Campbell		1	0	0.0	0		0	0	[DOW	/NED]			1	0	0.0	0	0	0
[DOWNED]		1	0	0.0	0		0	0	[OUT	OF BC	UNDS]		1	0	0.0	0	0	0
Total		2	9	4.5	1		9	0	Total				0	0	0.0	3	0	0
KICKOFF RETURNS		NO	YDS	AVG	FC		LG	TD	KICK	OFF R	ETURNS		NO	YDS	AVG	FC	LG	TD
[TOUCHBACK]		6	0	0.0	0		0	0	[TOU	CHBAC	K]		6	0	0.0	0	0	0
Total		0	0	0.0	0		0	0	Total				0	0	0.0	0	0	0
Jacksonville	a Jaguai	s																
FUMBLES				FUM	LOS	ST	OV	VN-REC	YDS	TD	FORCED	OPP	-REC	YDS	TD	OUT-	BDS	
T.Campbell				1		1		0	0	0	0		0	0	0		0	
C.Kirk				1		1		0	0	0	0		0	0	0		0	
D.Smoot				C	)	0		0	0	0	1		0	0	0		0	
Total				2	2	2		0	0	0	1		0	0	0		0	
New Orlean	s Saints	;																
FUMBLES				FUM	LOS	ST	OV	VN-REC	YDS	TD	FORCED	OPP	-REC	YDS	TD	OUT-	BDS	
D.Carr				1		0		0	0	0	0		0	0	0		0	
C.Erving				C	)	0		1	0	0	0		0	0	0		0	
P.Adebo				C	)	0		0	0	0	1		0	0	0		0	
C.Grandersor	1			C	)	0		0	0	0	0		1	0	0		0	
L.Johnson				C	)	0		0	0	0	0		1	0	0		0	
T						^			_	_			_	_	_		•	

Total

## **Final Team Statistics**

	Visitor Jaguars	Home Saints
TOTAL FIRST DOWNS		25
By Rushing	7	8
By Passing	9	15
By Penalty	2	2
THIRD DOWN EFFICIENCY	2-11-18.2%	3-18-16.7%
FOURTH DOWN EFFICIENCY	1-2-50.0%	4-6-66.7%
TOTAL NET YARDS	330	4-0-00.7 %
Total Offensive Plays (inc. times thrown passing)	56	40 <i>7</i> 87
Average gain per offensive play	5.9	4.7
NET YARDS RUSHING	113	112
	26	31
Total Rushing Plays	4.3	3.6
Average gain per rushing play  Tackles for a loss-number and yards	4.3 2-3	
NET YARDS PASSING	2-3	2-3 295
	0-0	295 1-6
Times thrown - yards lost attempting to pass	217	301
Gross yards passing PASS ATTEMPTS-COMPLETIONS-HAD INTERCEPTED	30-21-0	55-33-1
	7.2	5.3
Avg gain per pass play (inc.# thrown passing)  KICKOFFS Number-In End Zone-Touchbacks	6-6-6	5.5 6-6-6
	6-0-0 5-44.8	6-6-6 4-42.3
PUNTS Number and Average  Had Blocked	0	
FGs - PATs Had Blocked	•	0 0-0
	0-0	
Net Punting Average	44.8	40.0
TOTAL RETURN YARDAGE (Not Including Kickoffs)  No. and Yards Punt Returns	33	0
	2-9	0-0
No. and Yards Rickoff Returns	0-0 1-24	0-0 0-0
No. and Yards Interception Returns PENALTIES Number and Yards		
	5-42 2-2	3-34 1-0
FUMBLES Number and Lost TOUCHDOWNS		_
	4 2	2
Rushing		
Passing Interceptions	1	1
	•	
EXTRA POINTS Made-Attempts	4-4	2-2
Kicking Made-Attempts	4-4	1-1
Passing Made-Attempts	0-0	1-1
FIELD GOALS Made-Attempts	1-1	3-4
RED ZONE EFFICIENCY	2-2-100%	2-5-40%
GOAL TO GO EFFICIENCY	1-1-100%	1-3-33%
SAFETIES	0	0
FINAL SCORE	31	24
TIME OF POSSESSION	23:50	36:10

## **Ball Possession And Drive Chart**

#### **Jacksonville Jaguars**

#	Time Recd	Time Lost		How Ball Obtained	Drive Began	# Play	Yds Gain	Yds Pen	Net Yds	1st Down	Last Scrm	How Given Up
1	15:00	9:44	5:16	Kickoff	JAX 25	10	75	0	75	6	* NO 2	Touchdown
2	5:16	5:02		Missed FG	JAX 41	1	19	0	19	0	JAX 41	Fumble
3	1:26	13:09		Kickoff	JAX 25	7	70	5	75	5	* NO 17	Touchdown
4	10:43	9:47	0:56	Downs	JAX 45	3	0	0	0	0	JAX 45	Punt
5	7:17	5:41	1:36	Punt	JAX 18	3	7	0	7	0	JAX 25	Punt
6	1:57	0:32	1:25	Kickoff	JAX 25	10	55	-5	50	3	NO 25	Field Goal
7	9:49	7:39		Kickoff	JAX 25	3	14	-5	9	0	JAX 34	Punt
8	14:21	11:29		Kickoff	JAX 25	4	14	0	14	1	JAX 39	Punt
9	10:27	7:29	2:58	Punt	JAX 26	6	8	19	27	1	NO 47	Downs
10	6:38	4:30	2:08	Kickoff	JAX 25	5	26	0	26	1	NO 49	Punt
11	3:45	3:08	0:37	Punt	NO 46	2	46	0	46	1	NO 44	Touchdown
12	0:21	0:00	0:21	Downs	JAX 7	3	-4	0	-4	0	JAX 4	End of Game

(341) Average JAX 28

#	Time Recd	Time Lost		How Ball Obtained	Drive Began	# Play	Yds Gain	Yds Pen	Net Yds	1st Down	Last Scrm	How Given Up
1	9:44	5:16	4:28	Kickoff	NO 25	11	43	0	43	3	JAX 32	Missed FG
2	5:02	3:36	1:26	Fumble	NO 41	3	4	0	4	0	NO 45	Punt
3	3:36	1:26	2:10	Muffed Punt	JAX 17	6	12	0	12	1	* JAX 5	Field Goal
4	13:09	10:43	2:26	Kickoff	NO 25	6	31	0	31	1	JAX 44	Downs
5	9:47	7:17	2:30	Punt	NO 13	5	26	15	41	2	JAX 46	Punt
6	5:41	1:57	3:44	Punt	JAX 46	8	29	0	29	1	* JAX 17	Field Goal
7	0:32	0:00	0:32	Kickoff	NO 25	1	-6	0	-6	0	NO 25	End of Half
8	15:00	9:49	5:11	Kickoff	NO 25	11	62	-10	52	3	JAX 23	Field Goal
9	7:39	6:47	0:52	Punt	NO 13	3	0	0	0	0	NO 13	Interception
10	6:47	14:21	7:26	Kickoff	NO 25	16	73	2	75	7	* JAX 1	Touchdown
11	11:29	10:27	1:02	Punt	NO 7	3	5	0	5	0	NO 12	Punt
12	7:29	6:38	0:51	Downs	NO 47	3	53	0	53	3	* JAX 17	Touchdown
13	4:30	3:45	0:45	Punt	NO 10	3	6	0	6	0	NO 16	Punt
14	3:08	0:21	2:47	Kickoff	NO 25	12	69	0	69	4	* JAX 6	Downs

(418) Average NO 30

<sup>\*</sup> inside opponent's 20

Time of	Possession by Quarter	1st	2nd	3rd	4th	ОТ	Total
Visitor	Jacksonville Jaguars	6:56	5:48	2:10	8:56		23:50
Home	New Orleans Saints	8:04	9:12	12:50	6:04		36:10

Jaguars: 6 - JAX 25

Saints: 6 - NO 25

Kickoff Drive No.-Start Average

## **Final Defensive Statistics**

Jacksonville Jaguars			Re	egular	Defens	ive Pl	ays					S		Misc						
	TKL	AST	СОМВ	SK	/ YDS	TFL	Q	IN	PD	FF	FR	TKL	AST	FF	FR	BL	TKL	AST	FF	FR
F.Oluokun	9	5	14	0	0	0	0	1	2	0	0	0	0	0	0	0	0	0	0	0
D.Lloyd	5	6	11	0	0	0	0	0	1	0	0	0	0	0	0	0	0	0	0	0
R.Jenkins	3	6	9	0	0	0	0	0	0	0	0	0	0	0	0	0	0	0	0	0
T.Herndon	5	2	7	0	0	0	1	0	2	0	0	0	0	0	0	0	0	0	0	0
A.Blackson	5	1	6	0	0	2	0	0	0	0	0	0	0	0	0	0	0	0	0	0
Dari.Williams	4	1	5	0	0	0	0	0	2	0	0	0	0	0	0	0	0	0	0	0
A.Wingard	4	1	5	0	0	0	0	0	0	0	0	0	0	0	0	0	0	0	0	0
M.Brown	3	1	4	0	0	0	0	0	2	0	0	0	0	0	0	0	0	0	0	0
J.Ledbetter	0	3	3	0	0	0	0	0	0	0	0	0	0	0	0	0	0	0	0	0
D.Smoot	2	0	2	1	6	0	1	0	0	1	0	0	0	0	0	0	0	0	0	0
A.Gotsis	2	0	2	0	0	0	1	0	0	0	0	0	0	0	0	0	0	0	0	0
J.Allen	1	1	2	0	0	0	3	0	0	0	0	0	0	0	0	0	0	0	0	0
R.Robertson-Harris	1	1	2	0	0	0	1	0	0	0	0	0	0	0	0	0	0	0	0	0
F.Fatukasi	1	1	2	0	0	0	0	0	0	0	0	0	0	0	0	0	0	0	0	0
A.Cisco	1	1	2	0	0	0	0	0	0	0	0	0	0	0	0	0	0	0	0	0
T.Lacy	1	0	1	0	0	0	0	0	0	0	0	0	0	0	0	0	0	0	0	0
T.Walker	0	1	1	0	0	0	0	0	0	0	0	0	0	0	0	0	0	0	0	0
Total	47	31	78	1	6	2	7	1	9	1	0	0	0	0	0	0	0	0	0	0

TKL = Tackle AST = Assist COMB = Combined QH=QB Hit IN = Interception PD = Pass Defense FF = Forced Fumble FR = Fumble Recovery

<b>New Orleans Saints</b>		Regular Defensive Plays										Special Teams							Misc			
	TKL	AST	СОМВ	SK	/ YDS	TFL	QН	IN	PD	FF	FR	TKL	AST	FF	FR	BL	TKL	AST	FF	FR		
P.Adebo	5	2	7	0	0	0	0	0	2	1	0	0	0	0	0	0	0	0	0	0		
C.Granderson	5	1	6	0	0	1	0	0	0	0	1	0	0	0	0	0	0	0	0	0		
A.Taylor	5	1	6	0	0	0	0	0	0	0	0	0	0	0	0	0	0	0	0	0		
P.Werner	4	0	4	0	0	0	0	0	0	0	0	0	0	0	0	0	0	0	0	0		
D.Davis	3	1	4	0	0	0	0	0	0	0	0	0	0	0	0	0	0	0	0	0		
M.Roach	3	1	4	0	0	1	0	0	0	0	0	0	0	0	0	0	0	0	0	0		
T.Mathieu	3	0	3	0	0	0	0	0	0	0	0	0	0	0	0	0	0	0	0	0		
Z.Baun	2	1	3	0	0	0	0	0	0	0	0	0	0	0	0	0	0	0	0	0		
M.Maye	0	3	3	0	0	0	0	0	0	0	0	0	0	0	0	0	0	0	0	0		
M.Lattimore	1	1	2	0	0	0	0	0	1	0	0	0	0	0	0	0	0	0	0	0		
C.Jordan	0	2	2	0	0	0	0	0	1	0	0	0	0	0	0	0	0	0	0	0		
U.Amadi	1	0	1	0	0	0	0	0	0	0	0	0	0	0	0	0	0	0	0	0		
I.Yiadom	1	0	1	0	0	0	0	0	0	0	0	0	0	0	0	0	0	0	0	0		
K.Saunders	1	0	1	0	0	0	0	0	0	0	0	0	0	0	0	0	0	0	0	0		
N.Shepherd	1	0	1	0	0	0	0	0	0	0	0	0	0	0	0	0	0	0	0	0		
J.Howden	0	1	1	0	0	0	0	0	0	0	0	0	0	0	0	0	0	0	0	0		
B.Bresee	0	0	0	0	0	0	0	0	1	0	0	0	0	0	0	0	0	0	0	0		
N.Sewell	0	0	0	0	0	0	0	0	0	0	0	1	0	0	0	0	0	0	0	0		
L.Johnson	0	0	0	0	0	0	0	0	0	0	0	0	0	0	1	0	0	0	0	0		
C.Erving	0	0	0	0	0	0	0	0	0	0	0	0	0	0	0	0	0	0	0	1		
Total	35	14	49	0	0	2	0	0	5	1	1	1	0	0	1	0	0	0	0	1		

## **First Half Summary**

Jaguars			RIOD S 7	10 = 1	7			Ja	aguars	6			· <b>-</b>	OF POS 12:44								
Saints				3 = 6					aints					17:16								
									Scori	ng P	lays -											
Team (	Qtr <sup>-</sup>	Time	Play D	escript	ion (Ext	ra Poi:	nt) (D	rive	Info	)									٧	'isitor	Н	lome
Jaguars	1	9:44	T.Etieni	ne 2 yd.	run (B.M	lcManu	s kick)	(10	)-75, 5	:16)										7	,	0
Saints	1	1:26	B.Grupe	e 23 yd.	Field Go	al (6-12	2, 2:10	))												7	,	3
Jaguars	2 1	L3:09	T.Etieni	ne 17 ye	d. run (B.	McMan	us kicl	k) (7	7-75, 3	:17)										14		3
Saints	2	1:57	B.Grupe	e 35 yd.	Field Go	al (8-29	9, 3:44	1)												14		6
Jaguars	2	0:32	B.McMa	nus 43	yd. Field	Goal (	10-50,	1:25	5)											17	,	6
														Jackso	nville	Jaguar	S	1	New O	rleans	Sair	nts
TOTAL FIRST																1						8
First Down	ns Rushin	g-Pass	ing-by F	Penalty												5 - 8 -	1				- 6	
THIRD DOWN E	EFFICIEN	CY													2-0	6-33.3%				1-8	-12.5	5%
TOTAL NET YA																22	6					39
Total Offer	,	'S														3						37
NET YARDS RU																6						45
NET YARDS PA																15						94
Gross Yar		Ū														15						00
Times thro				-												0-						1-6
Pass Attempts-	_		lad Inte	rcepted	t											! - 16 -					- 11	_
Punts-Number		_														2 - 39.				2	2 - 34	
Penalties-Numl																3 - 3						- 5
Fumbles-Numb		ost													_	2 - :						- 0
Red Zone Effici	-														2-	2-100%					0-2-0	
Average Drive	Start															JAX 3	0 ———				NO	38 ——
		Jac	ksonvil	le Jagı	ıars										New	Orlear	ns Sair	nts				
RUSHING				ATT	YDS	AVG	L	LG	TD	R	USHI	NG					ATT	YDS	AVC	3	LG	TE
T.Lawrence				2	35	17.5	:	26	0	J.	Williar	ns					4	14	3.	5	4	(
T.Etienne				7	30	4.3	1	17	2	D	.Carr						2	13	6.	5	10	(
T.Bigsby				2	2	1.0		2	0		.Kama	ra					7	8	1.3	1	6	(
											.Hill						1	6	6.0	)	6	(
										R	.Shahe	eed					1	4	4.0	)	4	(
Total				11	67	6.1	:	26	2	T	otal						15	45	3.0	0	10	(
PASSING		ATT	СМР	YDS	SK/YD	TD	LG I	N	RT	P	ASSI	NG		A	TT	СМР	YDS	SK/YD	TD	LG	IN	R
T.Lawrence		21	15	146	0/0	0	21	0	90.6	D	.Carr				21	11	100	1/6	0	21	0	65.
L.Cooke		1	1	13	0/0	0	13	0 1	118.8													
Total		22	16	159	0/0	0	21	0	92.8	T	otal				21	11	100	1/6	0	21	0	65.6
PASS RECEIVI	ING		TAR	REC	YDS	AVG	ı	LG	TD	P	ASS F	RECE	IVING			TAR	REC	YDS	AVC	3	LG	TE
C.Kirk			5	5	46	9.2		19	0	Α	.Kama	ra				8	7	60	8.0	5	21	(
E.Engram			6	4	42	10.5	:	21	0	С	.Olave					7	2	17	8.	5	14	(
1 Agnour			6	4	36	9.0		14	0	F	.Morea	ıu				1	1	18	18.0	)	18	(
J.Agnew			4	2	22	11.0		15	0	R	.Shahe	eed				3	1	5	5.0	)	5	(
T.Etienne			1	1	13	13.0		13	0	M	I.Thom	nas				2	0	0	0.0	)	0	(
-			22	16	159	9.9		21	0	Т	otal					21	11	100	9.	1	21	(
T.Etienne					Regu	lar De	fensiv	ve P	lays					Spe	cial T	eams			M	1isc		
T.Etienne T.Jones Total	iguars				itegu						DD.	FF	FR	TKL	AST	FF						ED
T.Etienne T.Jones Total	guars	тк	L AS	T CON	_	K /	YDS '	TFL	Q	IN	PD	гг			70.	ГГ	FR	BL TK	L A	ST	FF	FR
T.Etienne T.Jones Total	guars	тк	( <b>L AS</b> )	<b>T CON</b>	_	<b>6K /</b>	<b>YDS</b> -	TFL (	-	<b>IN</b> 0	1	0	0	0		0	<b>FR</b> 0	<b>BL TK</b>	( <b>L A</b>	<b>ST</b> 0	<b>FF</b> 0	<b>FK</b>
T.Etienne T.Jones Total Jacksonville Ja	guars	тк			4B S				0 0				1	0 0	(			1				
T.Etienne T.Jones Total  Jacksonville Ja  D.Lloyd	guars	тк	3 2	5	<b>1B</b> S	0	0	C	0 0	0	1	0	0		(	0 0	0	0	0	0	0	0
T.Etienne T.Jones Total  Jacksonville Ja  D.Lloyd R.Jenkins	guars	тк	3 2	5 3	4 <b>B</b> 8	0	0 0	0	0 0	0 0	1 0	0 0	0 0	0	(	0 0	0 0	0   0	0	0 0	0 0	0 0

## **First Half Summary**

<b>New Orleans Saints</b>		Regular Defensive Plays						Special Teams						Misc						
	TKL	AST	СОМВ	SK	/ YDS	TFL	QH	IN	PD	FF	FR	TKL	AST	FF	FR	BL	TKL	AST	FF	FR
A.Taylor	4	1	5	0	0	0	0	0	0	0	0	0	0	0	0	0	0	0	0	0
P.Adebo	3	1	4	0	0	0	0	0	0	1	0	0	0	0	0	0	0	0	0	0
D.Davis	3	0	3	0	0	0	0	0	0	0	0	0	0	0	0	0	0	0	0	0
P.Werner	3	0	3	0	0	0	0	0	0	0	0	0	0	0	0	0	0	0	0	0
Total	13	2	15	0	0	0	0	0	0	1	0	0	0	0	0	0	0	0	0	0

First Quarter **Play By Play** 10/19/2023

NO wins the coin toss and elects to defer. JAX elects to Receive, and NO elects to defend the south goal.

B.Grupe kicks 65 yards from NO 35 to end zone, Touchback.

#### Jacksonville Jaguars at 15:00

1-10-JAX 25	(15:00) (Shotgun) T.Etienne left tackle to JAX 25 for no gain (D.Davis).	
2-10-JAX 25	(14:26) (Shotgun) T.Lawrence pass short left to E.Engram to JAX 46 for 21 yards (M.Lattimore; M.Maye).	P1
<u>1-10-JAX 46</u>	(13:45) (Shotgun) T.Lawrence pass short right to T.Etienne to NO 39 for 15 yards (D.Davis).	P2
<u>1-10-NO 39</u>	(13:07) (Shotgun) T.Etienne right tackle to NO 35 for 4 yards (M.Roach).	
2-6-NO 35	(12:28) (Shotgun) T.Lawrence scrambles up the middle to NO 26 for 9 yards (A.Taylor). NO-A.Taylor was injured during the play. His return is Probable.	R3
<u>1-10-NO 26</u>	(11:51) (Shotgun) T.Lawrence pass incomplete short left to E.Engram.	
2-10-NO 26	(11:47) (Shotgun) T.Lawrence pass short left to E.Engram to NO 23 for 3 yards (C.Granderson).	
3-7-NO 23	(11:05) (Shotgun) T.Lawrence pass short right to C.Kirk to NO 16 for 7 yards (U.Amadi, M.Maye).	P4
<u>1-10-NO 16</u>	(10:27) (Shotgun) T.Lawrence pass short middle to J.Agnew to NO 2 for 14 yards (P.Adebo).	P5
<u>1-2-NO 2</u>	(9:48) (Shotgun) T.Etienne left guard for 2 yards, TOUCHDOWN.	R6
	B.McManus extra point is GOOD, Center-R.Matiscik, Holder-L.Cooke.	

Timeout at 09:44.

#### JAX 7 NO 0, 10 plays, 75 yards, 5:16 drive, 5:16 elapsed

B.McManus kicks 65 yards from JAX 35 to end zone, Touchback.

#### New Orleans Saints at 9:44

1-10-NO 25	(9:44) (Shotgun) D.Carr pass incomplete short middle to A.Kamara.	
2-10-NO 25	(9:40) A.Kamara left guard to NO 31 for 6 yards (R.Jenkins; R.Robertson-Harris).	
3-4-NO 31	(9:08) (Shotgun) D.Carr pass short middle to A.Kamara to NO 36 for 5 yards (T.Herndon).	P1
<u>1-10-NO 36</u>	(8:32) (Shotgun) T.Hill left end pushed ob at NO 42 for 6 yards (R.Jenkins).	
2-4-NO 42	(7:57) D.Carr scrambles right end pushed ob at JAX 48 for 10 yards (A.Blackson).	R2
<u>1-10-JAX 48</u>	(7:17) A.Kamara right end to JAX 49 for -1 yards (A.Blackson).	
2-11-JAX 49	(6:44) (Shotgun) D.Carr pass short left to C.Olave to JAX 35 for 14 yards (M.Brown).	P3
<u>1-10-JAX 35</u>	(6:10) A.Kamara right tackle to JAX 32 for 3 yards (R.Robertson-Harris).	
2-7-JAX 32	(5:31) (Shotgun) D.Carr pass incomplete short middle to C.Olave (F.Oluokun).	
3-7-JAX 32	(5:26) (Shotgun) D.Carr pass incomplete short right to C.Olave (T.Herndon) [T.Herndon].	
4-7-JAX 32	(5:21) B.Grupe 51 yard field goal is No Good, Wide Right, Center-Z.Wood, Holder-L.Hedley.	
Timeout at 05:16.		

#### Jacksonville Jaguars at 5:16

1-10-JAX 41 (5:16) (Shotgun) T.Lawrence pass deep left to C.Kirk to NO 39 for 20 yards (P.Adebo). FUMBLES (P.Adebo), touched at NO 40, RECOVERED by NO-C.Granderson at NO 41.

#### New Orleans Saints at 5:02

1-10-NO 41	(5:02) A.Kamara right end to NO 42 for 1 yard (J.Ledbetter; T.Walker).
2-9-NO 42	(4:27) D.Carr pass short middle to C.Olave to NO 45 for 3 yards (D.Lloyd).
3-6-NO 45	(3:49) (Shotgun) D.Carr pass incomplete deep middle to R.Shaheed.
4-6-NO 45	(3:44) L.Hedley punts 40 yards to JAX 15, Center-Z.Wood. T.Campbell MUFFS catch, touched at JAX 19, RECOVERED by NO-L.Johnson at JAX 17. JAX-J.Agnew was injured during the play. His return is Probable.
Timeout at 03:36	

Timeout at 03:36.

#### New Orleans Saints at 3:36

1-10-JAX 17	(3:36) J.Williams left guard to JAX 13 for 4 yards (D.Lloyd; R.Jenkins).	
2-6-JAX 13	(3:00) (Shotgun) D.Carr pass short left to A.Kamara to JAX 6 for 7 yards (D.Lloyd; M.Brown).	P4
<u>1-6-JAX 6</u>	(2:21) A.Kamara left guard to JAX 5 for 1 yard (F.Fatukasi; D.Lloyd).	
2-5-JAX 5	(1:42) T.Penning reported in as eligible. D.Carr pass incomplete short right to R.Shaheed.	
3-5-JAX 5	(1:33) (Shotgun) D.Carr pass incomplete short left to M.Thomas (M.Brown).	
4-5-JAX 5	(1:29) B.Grupe 23 yard field goal is GOOD, Center-Z.Wood, Holder-L.Hedley.	
Timeout at 01:26.		

#### JAX 7 NO 3, 6 plays, 12 yards, 2:10 drive, 13:34 elapsed

B.Grupe kicks 65 yards from NO 35 to end zone, Touchback.

1-10-JAX 25 (1:26) (Shotgun) T.Etienne left guard to JAX 30 for 5 yards (P.Werner).
2-5-JAX 30 (:47) (Shotgun) T.Bigsby right guard to JAX 32 for 2 yards (C.Granderson; C.Jordan).

3-3-JAX 32 (:06) (Shotgun) T.Lawrence pass short right to C.Kirk ran ob at JAX 41 for 9 yards.

END OF QUARTER		Time	F	irst D	owns		Effici	encies
	Score	Poss	R	P	$\mathbf{X}$	T	3 Down	4 Down
Jacksonville Jaguars	7	6:56	2	5	0	7	2/2	0/0
New Orleans Saints	3	8:04	1	3	0	4	1/4	0/0

P7

**Second Quarter Play By Play** 10/19/2023 Jacksonville Jaguars continued. 1-10-JAX 41 (15:00) (Shotgun) T.Lawrence pass short left to J.Agnew to 50 for 9 yards (A.Taylor). 2 - 1 - 50(14:26) (Shotgun) T.Etienne right guard to NO 48 for 2 yards (C.Granderson). **R8** 1-10-NO 48 (13:44) (Shotgun) T.Lawrence scrambles left end ran ob at NO 22 for 26 yards (T.Mathieu). R9 PENALTY on NO-A. Taylor, Defensive Holding, 5 yards, enforced at NO 22. X10 (13:17) T.Etienne left end for 17 yards, TOUCHDOWN. 1-10-NO 17 R11 B.McManus extra point is GOOD, Center-R.Matiscik, Holder-L.Cooke. Timeout at 13:09. JAX 14 NO 3, 7 plays, 75 yards, 1 penalty, 3:17 drive, 1:51 elapsed B.McManus kicks 65 yards from JAX 35 to end zone, Touchback. New Orleans Saints at 13:09 1-10-NO 25 (13:09) (Shotgun) D.Carr pass short right to R.Shaheed pushed ob at NO 30 for 5 yards (Dari. Williams). 2-5-NO 30 P5 (12:42) (Shotgun) D.Carr pass deep right to F.Moreau pushed ob at NO 48 for 18 yards (R.Jenkins). 1-10-NO 48 (12:09) J.Williams left tackle to JAX 48 for 4 yards (F.Oluokun; D.Lloyd). 2-6-JAX 48 (11:36) J.Williams right tackle to JAX 44 for 4 yards (D.Lloyd). 3-2-JAX 44 (10:53) (No Huddle, Shotgun) D.Carr pass incomplete deep left to M.Thomas (Dari.Williams). (10:47) (Shotgun) D.Carr pass incomplete short left to C.Olave (D.Lloyd). 4-2-JAX 44 Penalty on NO-M.Thomas, Offensive Pass Interference, declined. Timeout at 10:43. Jacksonville Jaguars at 10:43 1-10-JAX 45 (10:43) (Shotgun) T.Etienne left guard to JAX 45 for no gain (M.Roach). 2-10-JAX 45 (10:01) (Shotgun) T.Lawrence pass incomplete short right to T.Etienne (C.Jordan). 3-10-JAX 45 (9:57) (Shotgun) T.Lawrence pass incomplete short left to E.Engram. 4-10-JAX 45 (9:53) L.Cooke punts 42 yards to NO 13, Center-R.Matiscik, fair catch by R.Shaheed. Timeout at 09:47. New Orleans Saints at 9:47 1-10-NO 13 (9:47) D.Carr pass short middle to A.Kamara ran ob at NO 34 for 21 yards (J.Allen). P6 1-10-NO 34 (9:14) A.Kamara right guard to NO 32 for -2 yards (A.Blackson). PENALTY on JAX-A.Blackson, Unnecessary Roughness, 15 yards, enforced at NO 32. X7 (8:42) R.Shaheed left end pushed ob at JAX 49 for 4 yards (D.Lloyd). 1-10-NO 47 (8:06) T.Penning reported in as eligible. D.Carr pass short right to A.Kamara to JAX 46 for 3 yards (Dari.Williams). 2-6-JAX 49 3-3-JAX 46 (7:28) (Shotgun) D.Carr pass incomplete short left to C.Olave (T.Herndon). 4-3-JAX 46 (7:24) L.Hedley punts 28 yards to JAX 18, Center-Z.Wood, fair catch by J.Agnew. Timeout at 07:17. Jacksonville Jaguars at 7:17 1-10-JAX 18 (7:17) (Shotgun) T.Lawrence pass short left to T.Etienne to JAX 25 for 7 yards (P.Werner). 2-3-JAX 25 (6:38) (Shotgun) T.Bigsby right tackle to JAX 25 for no gain (D.Davis, M.Roach). 3-3-JAX 25 (5:54) (Shotgun) T.Lawrence pass incomplete short left to J.Agnew. 4-3-JAX 25 (5:50) L.Cooke punts 36 yards to NO 39, Center-R.Matiscik, fair catch by R.Shaheed. PENALTY on JAX-A. Johnson, Fair Catch Interference, 15 yards, enforced at NO 39. New Orleans Saints at 5:41 1-10-JAX 46 (5:41) (Shotgun) D.Carr pass short middle to A.Kamara to JAX 42 for 4 yards (F.Oluokun; J.Ledbetter). 2-6-JAX 42 (5:03) A.Kamara left guard to JAX 42 for no gain (F.Oluokun, A.Cisco). 3-6-JAX 42 (4:19) (Shotgun) D.Carr pass short middle to A.Kamara to JAX 39 for 3 yards (F.Oluokun) [R.Robertson-Harris]. 4-3-JAX 39 (3:33) (Shotgun) D.Carr pass short right to A.Kamara pushed ob at JAX 22 for 17 yards (R.Jenkins; D.Lloyd) [J.Allen]. P8 (3:03) J.Williams left guard to JAX 20 for 2 yards (A.Blackson). 1-10-JAX 22 2-8-JAX 20 (2:25) (Shotgun) D.Carr pass incomplete short right to C.Olave. (2:21) (Shotgun) D.Carr scrambles right end ran ob at JAX 17 for 3 yards (D.Smoot). 3-8-JAX 20 Two-Minute Warning

4-5-JAX 17 (2:00) B.Grupe 35 yard field goal is GOOD, Center-Z.Wood, Holder-L.Hedley.

#### JAX 14 NO 6, 8 plays, 29 yards, 3:44 drive, 13:03 elapsed

B.Grupe kicks 65 yards from NO 35 to end zone, Touchback.

#### Jacksonville Jaguars at 1:57

1-10-JAX 25	(1:57) (Shotgun) T.Lawrence pass short right to C.Kirk pushed ob at JAX 35 for 10 yards (A.Taylor).	P12
1-10-JAX 35	(1:52) (Shotgun) T.Lawrence pass short left to E.Engram pushed ob at JAX 46 for 11 yards (P.Werner).	P13
1-10-JAX 46	(1:47) (Shotgun) PENALTY on JAX-E.Engram, False Start, 5 yards, enforced at JAX 46 - No Play.	
1-15-JAX 41	(1:47) (Shotgun) T.Lawrence pass short right to J.Agnew ran ob at NO 49 for 10 yards (P.Adebo; A.Taylor).	
2-5-NO 49	(1:43) (Shotgun) T.Lawrence pass incomplete short right to T.Etienne (B.Bresee).	
3-5-NO 49	(1:38) (Shotgun) T.Lawrence pass short left to J.Agnew to NO 46 for 3 yards (Z.Baun).	
	Timeout #1 by NO at 01:33.	
4-2-NO 46	(1:33) (Punt formation) L.Cooke pass short left to T.Jones to NO 33 for 13 yards (I.Yiadom, J.Howden).	P14
<u>1-10-NO 33</u>	(:50) (Shotgun) T.Lawrence pass short middle to E.Engram to NO 26 for 7 yards (A.Taylor).	
	Timeout #1 by JAX at 00:46.	
2-3-NO 26	(:46) (Shotgun) T.Lawrence pass short right to C.Kirk pushed ob at NO 25 for 1 yard (P.Adebo).	
3-2-NO 25	(:41) (Shotgun) T.Lawrence pass deep left intended for J.Agnew INTERCEPTED by M.Lattimore at NO 7. M.Lattimore to NO 7 for no gain (J.Agnew).  The Replay Official reviewed the interception ruling, and the play was REVERSED.  (Shotgun) T.Lawrence pass incomplete deep left to J.Agnew (M.Lattimore).	
4-2-NO 25	(:36) B.McManus 43 yard field goal is GOOD, Center-R.Matiscik, Holder-L.Cooke.	_

#### JAX 17 NO 6, 10 plays, 50 yards, 1:25 drive, 14:28 elapsed

B.McManus kicks 65 yards from JAX 35 to end zone, Touchback.

#### New Orleans Saints at 0:32

1-10-NO 25 (:32) (Shotgun) D.Carr sacked at NO 19 for -6 yards (D.Smoot). FUMBLES (D.Smoot) [D.Smoot], recovered by NO-C.Erving at NO 19.

END OF QUARTER		Time	F	irst D	owns		Efficiencies		
	Score	Poss	R	P	X	T	3 Down	4 Down	
Jacksonville Jaguars	17	5:48	3	3	1	7	0/4	1/1	
New Orleans Saints	6	9:12	0	3	1	4	0/4	1/2	

Play By Play Third Quarter 10/19/2023

NO elects to Receive, and JAX elects to defend the North goal.

B.McManus kicks 65 yards from JAX 35 to end zone, Touchback.

#### New Orleans Saints at 15:00

1-10-NO 25	(15:00) D.Carr pass short right to C.Olave ran ob at NO 39 for 14 yards.	P9
<u>1-10-NO 39</u>	(14:38) A.Kamara left guard to NO 40 for 1 yard (J.Allen; R.Jenkins).	
2-9-NO 40	(13:59) D.Carr pass short right to F.Moreau to NO 45 for 5 yards (T.Herndon).	
3-4-NO 45	(13:24) (Shotgun) D.Carr pass short left to R.Shaheed to NO 48 for 3 yards (F.Oluokun).	
4-1-NO 48	(12:47) A.Kamara left guard to JAX 35 for 17 yards (M.Brown).	R10
1-10-JAX 35	(12:10) (Shotgun) D.Carr pass short right to C.Olave to JAX 29 for 6 yards (T.Herndon).	
2-4-JAX 29	(11:31) (Shotgun) T.Hill left tackle to JAX 23 for 6 yards (A.Cisco).	R11
1-10-JAX 23	(10:49) D.Carr pass incomplete short left.	
2-10-JAX 23	(10:45) (Shotgun) D.Carr pass incomplete short right to F.Moreau (D.Lloyd).	
	PENALTY on NO-A.Peat, Offensive Holding, 10 yards, enforced at JAX 23 - No Play.	
2-20-JAX 33	(10:40) (Shotgun) D.Carr pass incomplete short left to A.Kamara.	
3-20-JAX 33	(10:37) (Shotgun) D.Carr pass short right to F.Moreau to JAX 23 for 10 yards (R.Jenkins; T.Herndon).	
4-10-JAX 23	(9:53) B.Grupe 42 yard field goal is GOOD, Center-Z.Wood, Holder-L.Hedley.	
Timeout at 09:49.		

#### JAX 17 NO 9, 11 plays, 52 yards, 5:11 drive, 5:11 elapsed

B.Grupe kicks 65 yards from NO 35 to end zone, Touchback.

#### Jacksonville Jaguars at 9:49

1-10-JAX 25	(9:49) (Shotgun) PENALTY on JAX-L.Fortner, False Start, 5 yards, enforced at JAX 25 - No Play.
1-15-JAX 20	(9:49) (Shotgun) T.Lawrence pass short left to C.Ridley to JAX 25 for 5 yards (P.Werner).
2-10-JAX 25	(9:09) (Shotgun) T.Lawrence pass short left to T.Jones to JAX 29 for 4 yards (M.Lattimore).
3-6-JAX 29	(8:33) (Shotgun) T.Etienne right end to JAX 34 for 5 yards (Z.Baun; C.Jordan).
4-1-JAX 34	(7:46) L.Cooke punts 53 yards to NO 13, Center-R.Matiscik, out of bounds.

Timeout at 07:39.

#### New Orleans Saints at 7:39

1-10-NO 13 (7:39) J.Williams left guard to NO 13 for no gain (F.Fatukasi, F.Oluokun).

2-10-NO 13 (7:04) (Shotgun) D.Carr pass incomplete short right to M.Thomas.

3-10-NO 13 (7:00) (Shotgun) D.Carr pass short middle intended for R.Shaheed INTERCEPTED by F.Oluokun (Dari.Williams) at NO 24. F.Oluokun for 24 yards, TOUCHDOWN.

#### Jacksonville Jaguars at 6:47

B.McManus extra point is GOOD, Center-R.Matiscik, Holder-L.Cooke.

Timeout at 06:47.

#### JAX 24 NO 9, 0 plays, 24 yards, 0:00 drive, 8:13 elapsed

B.McManus kicks 65 yards from JAX 35 to end zone, Touchback.

#### New Orleans Saints at 6:47

1-10-NO 25	(6:47) (Shotgun) D.Carr pass short left to M.Thomas to NO 33 for 8 yards (M.Brown).	
2-2-NO 33	(6:24) (No Huddle, Shotgun) D.Carr pass short left to A.Kamara to NO 41 for 8 yards (A.Blackson).	P12
1-10-NO 41	(5:59) (No Huddle, Shotgun) D.Carr pass short right to R.Shaheed ran ob at JAX 47 for 12 yards (Dari.Williams).	P13
<u>1-10-JAX 47</u>	(5:20) (No Huddle, Shotgun) D.Carr pass short right to T.Hill pushed ob at JAX 40 for 7 yards (Dari.Williams).	
2-3-JAX 40	(4:59) (No Huddle, Shotgun) D.Carr pass short right to C.Olave ran ob at JAX 33 for 7 yards.	P14
<u>1-10-JAX 33</u>	(4:40) (No Huddle, Shotgun) D.Carr pass short left to A.Kamara to JAX 30 for 3 yards (F.Oluokun).	
2-7-JAX 30	(4:08) (No Huddle, Shotgun) D.Carr scrambles up the middle to JAX 29 for 1 yard (T.Lacy).	
3-6-JAX 29	(3:41) (No Huddle, Shotgun) D.Carr pass short middle to A.Kamara to JAX 25 for 4 yards (F.Oluokun) [J.Allen].	
4-2-JAX 25	(3:03) (Shotgun) A.Kamara left end pushed ob at JAX 15 for 10 yards (T.Herndon, J.Ledbetter).	R15
<u>1-10-JAX 15</u>	(2:26) A.Kamara right tackle to JAX 9 for 6 yards (D.Lloyd; R.Jenkins). JAX-A.Cisco was injured during the play.	
2-4-JAX 9	(1:54) (Shotgun) T.Hill right end to JAX 8 for 1 yard (F.Oluokun; A.Blackson).	
3-3-JAX 8	(1:13) (Shotgun) N.Saldiveri, T.Penning and K.Saunders reported in as eligible. T.Hill left end pushed ob at JAX 4 for 4 yards (A.Wingard).	R16
<u>1-4-JAX 4</u>	(:49) (Shotgun) D.Carr pass incomplete short left to F.Moreau.	

X17

PENALTY on JAX-R.Jenkins, Unnecessary Roughness, 2 yards, enforced at JAX 4 - No Play.

 $\underline{\text{1-2-JAX 2}} \hspace{1cm} \text{(:43) T.Penning and K.Saunders reported in as eligible. A.Kamara right tackle to JAX 2 for no gain (A.Gotsis).}$ 

2-2-JAX 2 (:05) T.Penning and K.Saunders reported in as eligible. A.Kamara left guard to JAX 1 for 1 yard (F.Oluokun; A.Wingard). INJURY UPDATE: JAX 5-A.Cisco, cramps, QUESTIONABLE to return.

END OF QUARTER		Time			owns		Efficiencies		
	Score	Poss	R	P	X	T	3 Down	4 Down	
Jacksonville Jaguars	24	2:10	0	0	0	0	0/1	0/0	
New Orleans Saints	9	12:50	4	4	1	9	1/5	2/2	

**Fourth Quarter Play By Play** 10/19/2023

New Orleans Saints continued.

3-1-JAX 1 (15:00) A.Kamara left end pushed ob at JAX 1 for no gain (D.Lloyd).

4-1-JAX 1 (14:24) (Shotgun) N.Saldiveri, T.Penning and K.Saunders reported in as eligible. T.Hill left end for 1 yard, TOUCHDOWN. R18

R15

B.Grupe extra point is GOOD, Center-Z.Wood, Holder-L.Hedley.

#### JAX 24 NO 16, 16 plays, 75 yards, 1 penalty, 7:26 drive, 0:39 elapsed

B.Grupe kicks 65 yards from NO 35 to end zone, Touchback.

#### Jacksonville Jaguars at 14:21

1-10-JAX 25	(14:21) T.Etienne left end pushed ob at JAX 36 for 11 yards (T.Mathieu).
<u>1-10-JAX 36</u>	(13:44) (Shotgun) T.Lawrence scrambles left end to JAX 40 for 4 yards (C.Granderson).
2-6-JAX 40	(12:59) (Shotgun) T.Etienne left tackle to JAX 38 for -2 yards (M.Roach).
3-8-JAX 38	(12:13) (Shotgun) T.Lawrence scrambles up the middle to JAX 39 for 1 yard (Z.Baun).

4-7-JAX 39 Timeout at 11:29.

#### New Orleans Saints at 11:29

1-10-NO 7	(11:29) (Shotgun) A.Kamara left tackle to NO 7 for no gain (F.Oluokun).
2-10-NO 7	(11:08) (No Huddle, Shotgun) D.Carr pass short right to C.Olave to NO 12 for 5 yards (T.Herndon; Dari.Williams).
3-5-NO 12	(10:44) (No Huddle, Shotgun) D.Carr pass incomplete deep right to C.Olave.

(11:37) L.Cooke punts 54 yards to NO 7, Center-R.Matiscik, downed by JAX-D.Thomas.

4-5-NO 12 (10:39) L.Hedley punts 62 yards to JAX 26, Center-Z.Wood, downed by NO-L.Johnson.

(7:35) (Shotgun) T.Etienne left guard to NO 47 for no gain (N.Shepherd).

#### Jacksonville Jaguars at 10:27

1-10-JAX 26	(10:27) (Shotgun) J.Agnew left end to JAX 25 for -1 yards (C.Granderson).	
2-11-JAX 25	(9:45) (Shotgun) T.Lawrence pass incomplete deep right to C.Ridley (P.Adebo).	
3-11-JAX 25	(9:40) (Shotgun) T.Lawrence pass incomplete deep right to J.Agnew.	
	PENALTY on NO-P.Adebo, Defensive Pass Interference, 19 yards, enforced at JAX 25 - No Play.	X16
<u>1-10-JAX 44</u>	(9:35) (Shotgun) T.Etienne right guard to JAX 48 for 4 yards (K.Saunders).	
2-6-JAX 48	(9:02) (Shotgun) T.Etienne right end to NO 47 for 5 yards (M.Maye; P.Adebo).	
3-1-NO 47	(8:25) T.Etienne right end to NO 47 for no gain (P.Adebo).	

4-1-NO 47 Timeout at 07:29.

#### New Orleans Saints at 7:29

1-10-NO 47	(7:29) (Shotgun) D.Carr pass short left to M.Thomas to JAX 36 for 17 yards (A.Wingard).	P19
1-10-JAX 36	(7:06) (No Huddle, Shotgun) D.Carr pass deep right to T.Hill to JAX 17 for 19 yards (R.Jenkins).	P20
<u>1-10-JAX 17</u>	(6:42) (No Huddle, Shotgun) D.Carr pass deep left to M.Thomas for 17 yards, TOUCHDOWN.	P21
	TWO-POINT CONVERSION ATTEMPT. D.Carr pass to A.Kamara is complete. ATTEMPT SUCCEEDS.	

#### JAX 24 NO 24, 3 plays, 53 yards, 0:51 drive, 8:22 elapsed

B.Grupe kicks 65 yards from NO 35 to end zone, Touchback.

#### Jacksonville Jaguars at 6:38

1-10-JAX 25	(6:38) (Shotgun) T.Lawrence pass short left to E.Engram to JAX 28 for 3 yards (C.Granderson).	
2-7-JAX 28	(6:00) (Shotgun) T.Lawrence scrambles left end ran ob at NO 49 for 23 yards (T.Mathieu).	R17
<u>1-10-NO 49</u>	(5:22) C.Ridley right end pushed ob at NO 49 for no gain (P.Adebo).	
2-10-NO 49	(4:47) (Shotgun) T.Lawrence pass incomplete short right to C.Ridley.	

#### 4-10-NO 49 (4:36) L.Cooke punts 39 yards to NO 10, Center-R.Matiscik, fair catch by R.Shaheed. New Orleans Saints at 4:30

3-10-NO 49

1-10-NO 10	(4:30) (Shotgun) D.Carr pass incomplete short middle to C.Olave [J.Allen].
2-10-NO 10	(4:24) (Shotgun) D.Carr pass short right to T.Hill to NO 16 for 6 yards (F.Oluokun).
3-4-NO 16	(4:01) (No Huddle, Shotgun) D.Carr pass incomplete deep right to R.Shaheed. NO-D.Carr was injured during the play.
4-4-NO 16	(3:54) L.Hedley punts 39 yards to JAX 45, Center-Z.Wood. J.Agnew ran ob at NO 46 for 9 yards (N.Sewell).

Timeout at 03:45.

#### Jacksonville Jaguars at 3:45

1-10-NO 46 (3:45) (Shotgun) T.Lawrence pass short left to T.Etienne to NO 44 for 2 yards (A.Taylor, D.Davis).

(4:43) (Shotgun) T.Lawrence pass incomplete deep right to C.Ridley (P.Adebo).

2-8-NO 44

(3:19) (Shotgun) T.Lawrence pass short middle to C.Kirk for 44 yards, TOUCHDOWN.

B.McManus extra point is GOOD, Center-R.Matiscik, Holder-L.Cooke.

JAX 31 NO 24, 2 plays, 46 yards, 0:37 drive, 11:52 elapsed	

B.McManus kicks 65 yards from JAX 35 to end zone, Touchback.

Now	Orleans	Sainte	at 3.08

New Orleans Saints	at 3:08	
1-10-NO 25	(3:08) (Shotgun) D.Carr pass short middle to T.Hill to NO 43 for 18 yards (A.Wingard).	P22
<u>1-10-NO 43</u>	(2:46) (No Huddle, Shotgun) D.Carr pass short middle to A.Kamara to JAX 48 for 9 yards (F.Oluokun).	
2-1-JAX 48	(2:22) (No Huddle, Shotgun) D.Carr pass short left to A.Kamara to JAX 41 for 7 yards (F.Oluokun).	P23
Two-Minute Warning		
<u>1-10-JAX 41</u>	(2:00) (Shotgun) D.Carr pass short right to R.Shaheed pushed ob at JAX 33 for 8 yards (T.Herndon).	
2-2-JAX 33	(1:55) (No Huddle, Shotgun) A.Kamara left guard to JAX 18 for 15 yards (A.Wingard).	R24
<u>1-10-JAX 18</u>	(1:34) (No Huddle, Shotgun) D.Carr pass incomplete short right.	
2-10-JAX 18	(1:28) (Shotgun) D.Carr pass short middle to C.Olave to JAX 10 for 8 yards (D.Lloyd).	
3-2-JAX 10	(1:06) (No Huddle, Shotgun) A.Kamara left guard to JAX 6 for 4 yards (A.Gotsis).	R25
<u>1-6-JAX 6</u>	(:40) (No Huddle, Shotgun) D.Carr pass incomplete short left to M.Thomas.	
2-6-JAX 6	(:36) (Shotgun) D.Carr pass incomplete short right to T.Hill [A.Gotsis].	
	Timeout #1 by NO at 00:30.	
3-6-JAX 6	(:30) (Shotgun) D.Carr pass incomplete short left to F.Moreau.	
4-6-JAX 6	(:25) (Shotgun) D.Carr pass incomplete short left to C.Olave (M.Brown).	
Jacksonville Jaguar	s at 0:21	
1 10 IAY 7	(21) T Lawrence kneets to IAV 5 for 2 years	

1-10-JAX 7	(:21) T.Lawrence knee	ls to JAX 5 for -2 yards.

Timeout #2 by NO at 00:18.

2-12-JAX 5 (:18) T.Lawrence kneels to JAX 4 for -1 yards.

Timeout #3 by NO at 00:16.

3-13-JAX 4 (:16) T.Lawrence kneels to JAX 3 for -1 yards.

END OF QUARTER		Time			First Downs			Efficiencies		
	Score	Poss	R	P	X	T	3 Down	4 Down		
Jacksonville Jaguars	31	8:56	2	1	1	4	0/4	0/1		
New Orleans Saints	24	6:04	3	5	0	8	1/5	1/2		

P18

## **Miscellaneous Statistics Report**

#### Jacksonville Jaguars vs New Orleans Saints 10/19/2023 at Caesars Superdome

#### **Ten Longest Plays for Jacksonville Jaguars**

Yards	Qtr	Play Start	Play Description
44	4	2-8-NO 44	(3:19) (Shotgun) T.Lawrence pass short middle to C.Kirk for 44 yards, TOUCHDOWN.
31	2	1-10-NO 48	(13:44) (Shotgun) T.Lawrence scrambles left end ran ob at NO 22 for 26 yards (T.Mathieu). PENALTY on NO-A.Taylor, Defensive Holding, 5 yards, enforced at NO 22.
23	4	2-7-JAX 28	(6:00) (Shotgun) T.Lawrence scrambles left end ran ob at NO 49 for 23 yards (T.Mathieu).
21	1	2-10-JAX 25	(14:26) (Shotgun) T.Lawrence pass short left to E.Engram to JAX 46 for 21 yards (M.Lattimore; M.Maye).
17	2	1-10-NO 17	(13:17) T.Etienne left end for 17 yards, TOUCHDOWN.
15	1	1-10-JAX 46	(13:45) (Shotgun) T.Lawrence pass short right to T.Etienne to NO 39 for 15 yards (D.Davis).
14	1	1-10-NO 16	(10:27) (Shotgun) T.Lawrence pass short middle to J.Agnew to NO 2 for 14 yards (P.Adebo).
13	2	4-2-NO 46	(1:33) (Punt formation) L.Cooke pass short left to T.Jones to NO 33 for 13 yards (I.Yiadom, J.Howden).
11	2	1-10-JAX 35	(1:52) (Shotgun) T.Lawrence pass short left to E.Engram pushed ob at JAX 46 for 11 yards (P.Werner).
11	4	1-10-JAX 25	(14:21) T.Etienne left end pushed ob at JAX 36 for 11 yards (T.Mathieu).

#### **Ten Longest Plays for New Orleans Saints**

Yards	Qtr	Play Start	Play Description
21	2	1-10-NO 13	(9:47) D.Carr pass short middle to A.Kamara ran ob at NO 34 for 21 yards (J.Allen).
19	4	1-10-JAX 36	(7:06) (No Huddle, Shotgun) D.Carr pass deep right to T.Hill to JAX 17 for 19 yards (R.Jenkins).
18	2	2-5-NO 30	(12:42) (Shotgun) D.Carr pass deep right to F.Moreau pushed ob at NO 48 for 18 yards (R.Jenkins).
18	4	1-10-NO 25	(3:08) (Shotgun) D.Carr pass short middle to T.Hill to NO 43 for 18 yards (A.Wingard).
17	2	4-3-JAX 39	(3:33) (Shotgun) D.Carr pass short right to A.Kamara pushed ob at JAX 22 for 17 yards (R.Jenkins; D.Lloyd) [J.Allen].
17	3	4-1-NO 48	(12:47) A.Kamara left guard to JAX 35 for 17 yards (M.Brown).
17	4	1-10-NO 47	(7:29) (Shotgun) D.Carr pass short left to M.Thomas to JAX 36 for 17 yards (A.Wingard).
17	4	1-10-JAX 17	(6:42) (No Huddle, Shotgun) D.Carr pass deep left to M.Thomas for 17 yards, TOUCHDOWN.
15	4	2-2-JAX 33	(1:55) (No Huddle, Shotgun) A.Kamara left guard to JAX 18 for 15 yards (A.Wingard).
14	1	2-11-JAX 49	(6:44) (Shotgun) D.Carr pass short left to C.Olave to JAX 35 for 14 yards (M.Brown).

Touchdown So	oring Information	Offense	Defense	Special Teams
VISITOR	Jacksonville Jaguars	3	1	0
HOME	New Orleans Saints	2	0	0

#### **Player Scoring Information**

Club	Player	TD	Rush TD	Rec Ko	O TD	Punt In TD	t TD	Fum TD	Misc TD	FG	ХP	2Pt Rush	2Pt Rec	Sfty	Points
JAX	T.Etienne	0	2	0	0	0	0	0	0	0	0	0	0	0	12
JAX	B.McManus	0	0	0	0	0	0	0	0	1	4	0	0	0	7
JAX	C.Kirk	0	0	1	0	0	0	0	0	0	0	0	0	0	6
JAX	F.Oluokun	0	0	0	0	0	1	0	0	0	0	0	0	0	6
NO	B.Grupe	0	0	0	0	0	0	0	0	3	1	0	0	0	10
NO	T.Hill	0	1	0	0	0	0	0	0	0	0	0	0	0	6
NO	M.Thomas	0	0	1	0	0	0	0	0	0	0	0	0	0	6
NO	A.Kamara	0	0	0	0	0	0	0	0	0	0	0	1	0	2

Possession Detail	First H	alf	Second I	Half	Game		
	Visitor	Home	Visitor	Home	Visitor	Home	
Largest Lead	11	0	15	0	15	0	
Drives Leading	5	0	4	0	9	0	
Time of Possession Leading	7:28	0:00	8:21	0:00	15:49	0:00	
Largest Deficit	0	-11	0	-15	0	-15	
Drives Trailing	0	7	0	6	0	13	
Time of Possession Trailing	0:00	17:16	0:00	18:09	0:00	35:25	
Times Score Tied Up		0		1		1	
Lead Changes		1		1		2	



GREG BENSEL \* SENIOR VICE PRESIDENT OF COMMUNICATIONS

# NEW ORLEANS SAINTS VS JACKSONVILLE JAGUARS THURSDAY, OCTOBER 19, 2023 • CAESERS SUPERDOME SAINTS POSTGAME NOTES

- The New Orleans Saints fell the Jacksonville Jaguars 31-24 Thursday.
- With the loss, the Saints fall to 3-4 on the year. New Orleans returns to action to face the Indianapolis Colts on Sunday, October 29 in Indianapolis. Kickoff from Lucas Oil Stadium is set for noon central with the game regionally televised on FOX (WVUE FOX 8 locally).
- The Saints finished with 407 yards total net yards while surrendering 330 yards to Jacksonville.
- New Orleans compiled a season-high 18 points and 268 yards in the second half.
- The Saints held Jacksonville to just two conversions on 11 attempts.
- The Saints converted four fourth downs on six attempts.
- QB **Derek Carr** finished with 301 yards, one touchdown and one interception on 33-of-55 (60.0 pct.) passing. It was Carr's 36<sup>th</sup> career game of at least 300-yards passing
- Carr tied Ryan Fitzpatrick for 36<sup>th</sup> all-time in touchdown passes, now at 223. He also surpassed Matt Hasselbeck to move into 29<sup>th</sup> in all-time career passing yards (36,822).
- QB Taysom Hill scored a fourth quarter touchdown on fourth-and-one 0:39 into the fourth quarter, his first score of the season. Hill finished with four receptions for 50 yards and five carries for 18 yards and a touchdown.
- The touchdown was Hill's 24<sup>th</sup> career rushing score, and he is now in eighth place on the New Orleans all-time rushing touchdown list.
- The Saints held the ball for 12:50 in the third quarter. They had their longest touchdown drive of the season in the third/fourth quarter as well, going 75 yards in 16 plays and taking up 7:26 of the game clock.
- RB Alvin Kamara currently leads all National Football League running backs in receptions with 35, adding 12 catches Thursday for 91 yards. This is the second time this season Kamara has had 10+ catches, the first time in his career he's had multiple double-digit catch games in a single season.
- Kamara rushed for a game-high 62 yards on 17 carries.
- Thursday was Kamara's 45<sup>th</sup> game with at least 100 yards from scrimmage since 2017, the second most in the NFL over that period.
- Kamara also scored the game-tying two-point conversion, giving him five two-point conversions in his career and becoming the Saints all-time leader in that department.
- RB Jamaal Williams returned to the lineup tonight after being activated from Injured Reserve.
   Williams finished with five carries for 14 yards.
- WR Chris Olave led the team in receiving with seven catches for 57 yards.
- WR **Michael Thomas** scored a 17-yard touchdown (his first of the season) in the fourth quarter to tie the game. Thomas finished with three catches for 42 yards and the touchdown.
- CB Paulson Adebo forced a fumble by Jaguars WR Christian Kirk in the first quarter which was recovered by DE Carl Granderson. Adebo finished the game with a team-leading seven tackles, while Granderson added six total tackles.
- The Saints forced a second turnover on a special teams play, as CB Lonnie Johnson recovered a Jamal Agnew fumble.
- S Tyrann Mathieu had three total tackles, achieving 600 takedowns for his career.
- K Blake Grupe made three-of-four field goals, including a long of 42 yards.
- P Lou Hedley booted a career-long 63-yard punt in the fourth quarter.
- LS **Zach Wood** played in his 105<sup>th</sup> career game, moving him into a tie for 46<sup>th</sup> on the all-time Saints' games played list with RB Pierre Thomas and DL Willie Whitehead.

## POSTGAME NOTES

TEAM	STATS	1.
Stats	JAX	N.O.
1st Downs	18	25
3rd Downs	2/11	3/18
Net Yards	330	407
Total Plays	56	87
Rush Net	113	112
Pass Net	217	295
Penalties	5-42	3-34
Turnovers	2	1
Punts	5	4
TDs	4	2
FGs	1-1	3-4
ТОР	23:50	36:10

### Player Stats

#### **PASSING**

T. Lawrence: 20/29, 204 yds., 1 TD, 100.4 rtg.

#### Rushing

T. Etienne Jr.: 14 att., 53 yds., 2 TD

#### RECEIVING

C. Kirk: 6 rec., 90 yds., 1 TD E. Engram: 5 rec., 45 yds. J. Agnew: 4 rec., 36 yds.

### T. Etienne Jr.: 3 rec., 24 yds.

#### Defense

F. Oluokun: 14 TT (9 solo), 2 PD, 1 INT, 1 TD D. Lloyd: 11 TT (5 solo), 1 PD R. Jenkins: 9 TT (3 solo) T. Herndon: 7 TT (5 solo), 2 PD, 1

A. Blackson: 6 TT (5 solo), 2 TFL D. Williams: 5 TT (4 solo), 2 PD



### JACKSONVILLE JAGUARS AT NEW ORLEANS SAINTS Thursday, Oct. 19 I 8:15 p.m. est I caesars superdome



TE OT

G OT WR DF

#### GAME RECAP

- The Jacksonville Jaguars defeated the New Orleans Saints, 31-24. Tonight's win marks the first road win against the Saints in franchise history. The Jaguars are 5-2 this season with a 3-0 road record and carry a four-game winning streak, marking the team's best start through Week 7 since 2007.
- In the first half, Jacksonville held New Orleans to six points. This is the sixth time this season the Jaguars defense has not allowed more than seven points in the first half.
- With tonight's victory, Head Coach Doug Pederson is now 8-0 in Thursday night games and 15-7 in prime time games.

#### **PLAYER NOTES**

- QB Trevor Lawrence completed 20 of 29 passes for 204 yards and a touchdown with a 100.4 rating. Lawrence's 20 completions puts him over 900 completions in his career.
- RB Travis Etienne Jr. recorded 14 rushing attempts for 53 yards and two touchdowns. His two touchdowns makes him the first player in team history to rush for multiple touchdowns in three consecutive games. Etienne also ties James Stewart (1999) for the most rushing touchdowns scored in a single game against the Saints in franchise history with two.
- LB Foyesade Oluokun posted his sixth interception of his career and his first-career pick-six. This
  is the first pick-six recorded on a Thursday in Jaguars history and the second pick-six on Thursday
  Night Football this season. Oluokun also posted 14 total tackles (nine solo), marking his fifth time
  recording double-digit tackles this season. His 14 total tackles are the most total tackles in a single
  game against the Saints in team history.
- With 1:33 left in the first half, P Logan Cooke successfully converted his sixth-career fake punt on a 13-yard pass to WR Tim Jones for a first down. This is the first time the Jaguars have attempted a fake punt since Week 16 of the 2021 season.
- WR Christian Kirk has recorded six receptions for 90 yards and a touchdown in tonight's matchup.
  His 39 receptions this season are the fifth-most among wide receivers through Week 7 in franchise
  history.
- K Brandon McManus' 43-yard field goal and four extra points in tonight's game puts him over 1,000 career-points across 151 games since 2014.
- CB Darious Williams posted five total tackles (four solo) and two passes defensed. His 11 passes defensed ranks first in the NFL.

JAGUARS INACTIVES	100	SAINTS INACTIVES
7 Zay Jones	WR	48 J.T. Gray
22 JaMycal Hasty	RB	83 Juwan Johnson
32 Tyson Campbell	CB	67 Landon Young
56 Yasir Abdullah	OLB	74 James Hurst
72 Walker Little	OL	71 Ryan Ramczyk
12 Nathan Rourke	QB	17 A.T. Perry
		91 Kyle Phillips



# JACKSONVILLE JAGUARS VS. NEW ORLEANS SAINTS THURSDAY, OCTOBER 19, 2023 • CAESARS SUPERDOME SAINTS HEAD COACH DENNIS ALLEN

(Opening Statement) "Obviously disappointed with the loss. I do think there were some things I saw in the game that were good to see. I thought our offense kind of responded there in the second half. I think right now, our team is too inconsistent right now and that's what's causing us problems so we'll have to work to get that corrected. We got 10 days to get it done."

(On Jacksonville's last touchdown) "We ran a quarters coverage and the guy ran a good route on Tyrann (Mathieu) and sometimes that can happen in that coverage, you kind of get drained on the other side of the field. That's what I saw. I didn't see the finish and where everybody else was. I saw the route. I was watching that because I kind of thought that might be something that they would do and look, he (Christian Kirk) ran a great route and won."

(On third downs) "I thought third down was a big down in the game. You're not going to win a lot of games if you're not able to convert on third down. We were able to convert with fourth downs. But that area has to be better. Obviously, we didn't finish in the red zone as well as we would have but if you're 50% of the red zone, in the National Football League, you're going to end up being one of the better red zone teams. There was some improvement there. I still think there's some things that we can be better at. I think there were some opportunities there that we just missed on. I think we're a lot closer, but we're still not there yet. And we're going to keep grinding until we get there."

(On the extra days off) "There's a good little reset here. I told the team in there to get a little reset. So, we'll reset and evaluate a lot of different things over the next four or five days as we're starting to get into our next opponent. We'll figure out how we play a little better and be more consistent. I think that's if I had one word to say in terms of where we're at as a team is just, we're a little inconsistent. That's the challenge. We have to become a more consistent football team."

(On the offensive line) "I thought the offensive line overall held up pretty good. I thought for Andrus Peat not to have played left tackle (in five years), I mean, I heard this morning it was 2018, so I thought he thought he did a good job. I thought Cam Erving stepped in and did a nice job at right tackle. Obviously Max Garcia playing left guard for us. I thought our offensive line, overall, I thought they did a pretty good job."

(On the pass play in the red zone) "I think there's times where that can be a good play and we didn't execute it and certainly if we had we'd be feeling differently, but we didn't get it done."

(On kickstarting the offense with uptempo) "No, that was kind of the one thing that we kind of talked about probably midway through the third quarter. We just said hey, look, let's get into some uptempo and see if we can kind of jumpstart this thing a little bit. We did and, and I thought our guys executed. If that was probably the most positive I could take out of what we did offensively it was sitting down a little something that. They can't live in that all game every game. You have to be able to do some other things, but it's nice to know that if you'd have to get to that you can get to it."

(On Lou Hedley's lack of consistency) "I think he has to be more consistent. I can say that about a lot of our guys, that we have to be more consistent. I think there are a lot of guys that need to be (more) consistent."

(On Hedley's final punt of the game) "We need a better kick there."

(On Derek Carr and receivers not seeing eye to eye on some plays) "I think that's frustrating. That is probably one of the things that I'm most frustrated about is just that part of that inconsistency. We have got to...somehow, someway, we have to get those guys on the same page. There's a lot that goes into that."

(On the offense's inconsistency) "Well, I certainly think that we need to be better. And again, (I) think the last couple of weeks, we've been able to do a lot of good things and yet there's going to be a handful of plays in the game that potentially could be the difference makers in the game. That's where we have to be better.

(On if they switched anything up on the defense) "Not a lot. There are a couple things we changed up. I thought they did a good job early on with gadget plays and things of that nature that ended up getting some yards. Overall, I thought we did a good job of stopping their run game. We have to do a better job of not letting the quarterback scramble. We have to do a better job of that. That was probably the thing defensively, that was the black eye on the whole thing. When you look at their rushing yards and what they were able to do rushing, a majority of that was the quarterback running the ball so that has to be better. I thought early on we didn't quite...I don't think we were as consistent defensively; I don't think we executed quite as good as we needed to. I think they beat us on a couple of plays that I would have liked to have seen us do better. We probably got to maybe a little bit more coverage as the game wore on. It kind of got into mode where they really trying to throw the ball it seemed like a little bit."

(On Carr's consistency) "I wouldn't say, much like I've said about a lot of our guys on our team, I think there's some things that he did really well. I think there's was a little bit of inconsistency. I think that overall is...that's part of the group. I think each and every one of us individually needs to be more consistent and I think if we're able to do that, then collectively as a group we'll be more consistent.

(On what Carr could do to improve consistency) "We're not going to to try to point fingers at anybody. We all got to be better. I think that's something that we're going to continue to work on."

(On if there were sideline communication issues) "No."



# JACKSONVILLE JAGUARS VS. NEW ORLEANS SAINTS THURSDAY, OCTOBER 19, 2023 • CAESARS SUPERDOME JAGUARS HEAD COACH DOUG PEDERSON

(On the overall game): "No. 1 the biggest stat that matters to me is the scoreboard, right? The fact that we won the game. Now with that being said, I mentioned to the team that we had some guys who were banged up going into this game. Each man had to step in that gap. Everybody had to lift each other up. I credit our offensive line. Other than the scrambles where (Trevor Lawrence) got tackled, I think he stayed pretty clean in the pocket for the whole day. His performance, gutting it out like he did, Brandon Scherff gutting it out like he did, so many guys on a short week battling injury. To sacrifice that for the football team says a lot about the character of these guys. I am so proud of them for doing that. Trevor's obviously one of those guys. Kind of everything else goes away – the fact that they gutted it out and made the plays down the stretch that we needed to, bust a route in the end zone on fourth down. Jamal (Agnew)'s punt return, did a great job of anticipating that. The fake punt. Christian (Kirk) and his touchdown in the end. There were a lot of individual efforts that were good to see. Just a lot of credit to those guys in the locker room."

(On Montaric "Buster" Brown): "I thought he did some good things. He's a young player, a second-year player for us. We were missing Tyson Campbell, so it's next man up, and Buster's the next man. He's worked hard to put himself in this position. He works hard in practice. It's not always going to be perfect or pretty or all of that, but you know what? He made plays when he needed to, and that's the most important thing. Really proud of the way he played today."

(On if he thought Trevor Lawrence would play today): "I wouldn't say 100 percent. It's not my decision to make. It's Trevor's, how he feels. He was feeling good last night, and he was feeling good today during his workout. I trust my players. I'm going to do what's right, but at the same time, if a player, in this case Trevor, feels like he can go, I'm going to trust that."

(On Trevor Lawrence setting career-highs in rushing yards with a sprained knee): "It just again shows the type of person he is and the unselfishness he has. I saw it last year when he got injured. He got injured in the Detroit game, and he battled injury throughout the rest of the year and gutted that out. This is different. This is a short week. On Monday, I would have told you he was not playing in this football game, but that's not who Trevor is. Again, I'm proud of his effort – the ability to escape the pocket and run. Fortunately, they were straight-ahead runs. He didn't have to cut too much. A lot of gutsy performances out there, and his is probably the No. 1."

(On the team's resiliency): "Listen, this is a good football team that we played tonight. They're a well-coached, disciplined group. They're aggressive on defense, and they've got every weapon on offense. We talked about it this week. It's a 60-minute football game, and that's what you've got to do. Guys own their jobs and do their role, and that's all I ask them to do. They did that. Don't do any more or any less. I challenged them to be great. They don't have to be perfect. Just be great. Have great passion, have great energy. They did that tonight."

(On having a long week to prepare for Pittsburgh): "We have to take advantage of the next three days. Players have got to get healthy and live in the training room and all of that, but at the same time, I want them to kind of take this mini-break, this mini-bye and coaches do the same thing, kind of get away, clear their heads. We have one more road game coming up, and then give them even more of a break. We just have to be smart with the next couple of days, anticipating getting some guys back next week that have been missing. We'll do the right thing and look forward to that."

(On the offensive lull at the end of the game): "Good defense. We didn't execute very well, but they played better defense—stunting a little more up front, taking away some of the inside zones. They just did a nice job on defense. We got to look at this film and make those adjustments, make those corrections as we move forward."

(On the offense opening the game and playing aggressively at the start): "I just think the guys are gelling together. They're coming together as an offense. You know, we were able to run the ball successfully in a couple of those drives there. Trevor (Lawrence) was pretty accurate with his throws. Guys were making plays on some third downs. It just comes down to execution, you know? The last couple of weeks we were able to do that. Obviously, the end result was points."

(On defensive play): "The defense has been playing outstanding all season long. They played great again tonight. It's rare you're on the negative side of the turnover margin and still win the football game. To hold them to field goals early, that was big. The guys came ready to play. Mike (Caldwell) had a great plan for them. They executed that plan pretty well. My hats off to the defense."

(On the  $4^{\text{th}}$ -and-inches play): "We just got beat. We just got beat. Credit them."

(On if there was a thought to challenge): "It was confirmed. It was confirmed upstairs. There was no thought to challenge."



## JACKSONVILLE JAGUARS VS. NEW ORLEANS SAINTS THURSDAY, OCTOBER 19, 2023 • CAESARS SUPERDOME SAINTS QB DEREK CARR

(On the frustrating slow start) "The slow start. I have been showing my emotions a little too much on my sleeve. I have got to kind of chill out and that's me holding myself accountable because that's not going to help anything. Just trying to be a calming influence in those moments especially during moments of heightened frustration- I can be that presence to calm everybody down."

(On his exchange with Chris Olave) "I wasn't talking to Chris, like the past two weeks I was just talking in general. There were some things that happened today that led to some pretty big negative plays that should never happened and I think that's where my frustration came from"

(On how to correct the unacceptable plays) "I'm going to do everything in my power to fix it, and I know our guys will do everything in that power. It's not malicious or coming from a bad place. It sucks right now. We are finding everything that sucks right now. We are going to point it out and call it out and work on that to get better as leaders-that's our job whether it's really good or really bad. I tell guys all the time we're not playing the scoreboard we're playing against our standard. We have to make sure not only throughout the week we have to meet that standard, but on gameday we have to meet that standard. I'm okay if a guy gets beat or if they make a play, they're going to make plays, but there are some things in football that are completely controllable that I think we can do better"

(On if there were adjustments outside of just the hurry up that helped the offense get going that you can use moving forward) "I hope so, in that moment with the score what it was we had to play like that. I have always been most comfortable playing that way. When those situations happen, I felt fully confident in the plays that Pete (Carmichael), RC (Ronald Curry), Taysom (Hill), Jameis (Winston) and I talked about in the room. When we talk about this is what I'm going to, this is where we get to, this is our plan this week, it was good for us-especially the last quarter and a half, I thought we had life and we were putting pressure (on Jaguars defense). We were the aggressor in that moment."

(On what concepts they can take going forward from the hurry up offense success) "That will be something the coaches look at for sure. There's a lot of moving parts, what are we putting on everybody's plate and what decisions to we make as a whole team not just for us (offense)."

(On teammates picking up Foster Moreau after the game) "It doesn't come down to one play. And our job as brothers, family, teammates is to go rally around him. I've been in that moment where I miss a throw or throw a bad pick (interception), and you feel like everyone hates you. But our job as teammates no matter the situation-good or bad-put our arm around him and keep him pushing. Seeing our teammates react that way (picking him up) shows me that have a good group because I've seen moments like that where everybody just starts pointing fingers at that one play, or if a kicker misses one at the end everyone points at them. There's 160 other plays that could've been changed throughout the game. I have never been a believer that you point a finger just because it happens in that moment. There's so many things we could've done to not even be in that situation.

(On running fade routes in critical moments late in games) "They got us a good touchdown to Mike (Thomas) and then obviously they had a backup in against one of our best players. Looking at things, is there something else we can do there? Different position/route in that moment? We had hit one before so I felt confident in it again going back to it, but it didn't work"

(On if his emotions affected his performance) "No. When I wear my emotions on my sleeve I snap the ball and it's clear. That part is just more as a leader and letting guys see my demeanor. Kind of "hey guys we're good. We'll be there at the end" kind of thing.

(On his performance tonight and so far this season) "We have got to be better. I have got to be better, coaches, everyone. I thought as a team we did a great job fighting back in the second half, but we will all look at the tape and say we can play better. Anyone can stop the tape on a bad performance or

good performance and say, "he should've done this or he should've done that". There has been games where I've thrown for 400 yards and really didn't play good and there's been times where I throw for 180 and thought I played really good. There's so many things that go into it besides showing up on a Monday, stopping the clicker and saying it was this guy or that guy"

(On the offensive line performance despite the shuffling) "Very proud of them. That's a really good front (Jaguars), a lot of moving parts with new guys playing new spots. With everything some guys are dealing with, it's a big ask to have new guys come in and handle those blitzes and that scheme. I'm sure there's a few plays they may want back, but really proud of them."

(On Khalen Saunders at fullback) "If he ever stuck to that, he'd be a really good fullback. We've seen his high school highlights-he's pretty impressive"



#### JACKSONVILLE JAGUARS VS. NEW ORLEANS SAINTS THURSDAY, OCTOBER 19, 2023 • CAESARS SUPERDOME NEW ORLEANS SAINTS PLAYERS

#### **S TYRANN MATHIEU**

(On Coming back but falling short) "Obviously, it's frustrating when you have a slow start to the game. I felt like going to the fourth quarter we were getting some momentum. We just have to find a way to close out the game. We have to finish stronger. There were a lot of opportunities that we left out there. Hats off to those guys for starting fast."

(On settling down after the fast start by Jacksonville) "I think we were just playing our style of defense. We studied those guys as best as we could on the short week. They threw the house at us. They had a couple of screens and a couple of reverses early on. They got 17 points out of it. We felt like we weathered that storm. I think once we settled down we were able to play our style of defense."

(On the Christian Kirk touchdown) "It was a really great play call by those guys. They drained our front side defenders and by the time he caught it, he was full speed ahead. We have got to try to find a way to make a tackle. We missed two or three tackles. If we get him on the ground and hold them to a field goal, then maybe our offense can go down there and punch it in."

(On if he felt Trevor Lawrence would be this mobile with the injury) "Anytime a player has an injury and shows up to the game, then we assume that player's 100 percent. He's an athletic player. He can extend plays and move the pocket. That's a big part of his game."

(On the importance of the next ten days) "Hopefully, we can reset and refocus. We need to look in the mirror. Each one of us individually can be better. We'll have the weekend off to spend time with the family. We need to come back to work with the intent to win. That's really the only thing that matters in this league."

#### **RB ALVIN KAMARA**

(On the offensive line) "The line was fine. I didn't have a problem with the line. We get paid a lot of money to have the next man up mentality. It is what it is. You have to go."

(On going uptempo) "Any week when you go up tempo it catches the defense off guard. They don't have a second to breathe. They can't really do to much defensively. You are moving fast. You just have to get lined up and play. I think that's an advantage to the offense. We like getting into that two-minute or uptempo kind of offense. We have a lot of advantages. I think we left some opportunities out there though. I think there are some matchups that we still have to take advantage of. We have to play matchup ball. It is tough because sometimes I think we are not playing matchup ball. We are just playing."

(On offering words of encouragement to Foster Moreau) "Foster is a pro. Obviously, I did. There are going to be more plays. There are going to be bigger plays out there. I told him that he is blessed for what he has been through. That is nothing. I'm not worried about Foster not making that play. I don't think we should have been in that position right there saying man he should have caught it. Of course he should have caught it. He knows he should have caught it. Anybody in that position should have caught it. We are pros. If there is anyone out there who is uplifting their teammates and doing everything that they can to try to get a win, then it's him. I'm not worried about that. It is what it is. We are on to the next. It's a loss. It is what it is. We are on to the next."

(On teammates taking accountability) "We've been playing this game for a long time. Me, I'm not a ra ra guy. I don't do a lot of talking. If you don't go, then there is nothing that I can say. I can't transfer my energy to you. All I can do is to go out there and say what I need to say. I pick my spots wisely because when I say something I want it to mean something. I don't want to be the guy saying let's go, let's go, let's go. It falls on deaf ears sometimes. What do you do. You have to find a way every day. My message today is that I feel better than ever. We lost, but I'm blessed to be able to play this game. I'm blessed to be healthy. I have a family. I have a daughter. I'm blessed. Obviously, you want to win. I'm blessed that my teammates were protected today. Nobody got seriously hurt. We just have to find a way to win. There is so much more to this game."

#### **TE FOSTER MOREAU**

(On your teammates having your back) "It's tough in front of every man, woman and child that I've ever known. It's a dark place to be. It's the National Football League. It doesn't come down to one play, but it comes down to one play. Our team fought hard. It's unacceptable."

(On the difficulty of the play at the end of the game): "They pay us to do a job. It's routine. It was the right throw. It was the right read. I ran a little short on the route. I thought something different. That's a lack of focus. That's a lack of concentration. It's unacceptable."

(On how close they are to breaking through): "I'll keep it short. I don't know if anyone within 200 miles of this place wants to hear my voice right now. These guys are fighters. They are resilient. This is the right team. We need to take on opportunities. That's what it is."



# JACKSONVILLE JAGUARS VS. NEW ORLEANS SAINTS THURSDAY, OCTOBER 19, 2023 • CAESARS SUPERDOME JACKSONVILLE JAGUARS PLAYERS

#### **QB TREVOR LAWRENCE**

(On what he saw on the game-winning touchdown play) "Yeah, I mean I'm sure you guys asked Christian [Kirk] he kind of did all the work there. It's a play that we run you know we like it out of (an) empty (set) and it's good matchup typically for us with Christian and just read it top down. I gave Evan (Engram) a look, it was split safety and the safety attached Evan and then just had our one on one and Christian ran a great route underneath and honestly just trying to at least get something going and get a get a completion kind of how we played the whole game especially with not wanting to hold the ball back there with my knee (injury) and not take any hits and all that stuff so just wanted to find a completion and get us going and worst case like let's get some points, let's get a field goal. The game was tight at that point. And then Christian ran through it. I thought it was going to be, maybe a tenyard gain. I knew he had 20 on the angle, but then he took off and took it to the house. So that was a great play by him to finish it and see that opportunity and go get it."

(On how his knee held up) "It's good. I mean, golly, it is crazy how you have you have something like that going on and you do not plan on moving a lot and you end up running the ball more than I usually do. So, it's just funny how that works. But, it felt pretty good. I was happy with it and (it) didn't bother me too much. Definitely did not set it back. So, I am really happy with that and that was the goal, to play, find a way to win the game and not set it back and we have ten days now to recover and get ready for Pittsburgh. So it went perfect, honestly."

"There were some questions just because it was a short week. On a short week it's tough to decide on how much you test it and push it because you only have some so much time you want to make it sore for the game. So that was kind of what we were debating is you know, how hard do we push it? Tuesday Wednesday, Monday I wouldn't do anything. It did not feel good at all on Monday. So really our medical team did an amazing job of just kind of getting me to where I could play, and I felt much better than I thought I would on Monday especially, so credit goes to them but yeah. Getting in and moving out there today obviously had some discomfort. Of course, you're going to but felt confident enough to go out there and play and felt like I could, you know, somewhat be myself and go play and I was able to so I'm thankful for those guys for taking care of me.

(On when he found out he was named starter): "I don't know. Like I said, that wasn't the plan. It wasn't the plan, but you know, instincts kind of take over and I'm glad that it was able to hold up and I was able to feel good enough to make those plays. I think those were needed at times. You have to give credit to that Saints defense. They are a good defense. They gave us some tough looks. The guys up front did a heck of a job blocking and giving me opportunities down the field. Then when I needed to scramble, I had clean lanes. And you know, I don't know if that was part of the Saints plan to bring those pressures with me maybe not being able to be as mobile, but the lanes opened up and presented itself and I took advantage."

#### WR CHRISTIAN KIRK

(On his recollection of the game-winning touchdown) "Yeah, it was actually a play that we had ran in London but didn't have the opportunity to hit. It's a play that we know well and in situations like that, it's kind of good for us all but when I motioned over, they had Tyrann Mathieu down low. I didn't think he was going to match me, but you know, after he popped out after the snap, I knew I was running my option route off of him so, it was just really beating him and then Trevor (Lawrence) did a great job stepping up in the pocket and give me an opportunity to catch a run."

(On the offense second-half struggles) "Yeah, we got to be better in the second half, kind of coming out and not going three-and-out. We hit that lull that we have been seeing the past couple of weeks. So, I know this is going to be a point of emphasis for us to not find ourselves in these situations. Especially when you had a lead like we did. When you get into a lull like that you give good teams an opportunity to come back so, that stuff will get us beat ultimately. But I'm just glad we were able to make a play when it mattered. But we definitely have some room for improvement."